## NEW ENGLAND PATRIOTS

# GAME RELEASE



#### REGULAR SEASON WEEK

## NEW ENGLAND PATRIOTS VS. KANSAS CITY CHIEFS

#### **MEDIA SCHEDULE**

#### MONDAY, SEPTEMBER 4

11:30 a.m. Media Workroom Opens
Approx. 12:35 p.m. Media Availability at Practice
[Lower Practice Field – Park in Lot

6 and Enter South End of Field)
n. Player Availability

3:30 p.m.-4:45 p.m. Player Availability
[Open Locker Room]
TBD Tom Brady Press Availability

#### **TUESDAY, SEPTEMBER 5**

8:00 a.m. Media Workroom Opens 9:00-9:15 a.m. Patriots Head Coach Bill Belichick

Press Availability

Approx. 12:10 p.m. Media Availability at Practice

(Lower Practice Field - Park in Lot 6 and Enter South End of Field)

2:00-2:45 p.m. Patriots player availability

(Open Locker Room)

#### WEDNESDAY, SEPTEMBER 6

Walkthrough- No Media Availability

#### **THURSDAY, SEPTEMBER 7**

8:30 p.m. Patriots vs. Kansas City Chiefs

#### FRIDAY, SEPTEMBER 8

TBD Conference Call with Bill Belichick
TBD Conference Call with Matt Patricia
TBD Conference Call with Josh McDaniels

#### **2017 PATRIOTS SCHEDULE**

PRESEASON (1-3)	_			
Thu, Aug. 10		Jacksonville	24-31	L
Sat, Aug 19	at	Houston	23-27	L
Fri. Aug. 25	at	Detroit	30-28	W
Thu, Aug. 31		N.Y. Giants	38-40	L
REGULAR SEASON (O	-0)			
Thu, Sept. 7		Kansas City	8:30 p.m.	NBC
Sun, Sept. 17	at	New Orleans	1:00 p.m.	CBS
Sun, Sept. 24		Houston	1:00 p.m.	CBS
Sun, Oct. 1		Carolina	1:00 p.m.	FOX
Thu, Oct. 5	at	Tampa Bay	8:25 p.m.	
			CBS/NFLN/AN	
Sun, Oct. 15	at	N.Y. Jets	1:00 p.m.	CBS*
Sun, Oct. 22		Atlanta	8:30 p.m.	NBC*
Sun, Oct. 29		L.A. Chargers	1:00 p.m.	CBS*
Sun, Nov. 5		BYE WEEK		
Sun, Nov. 12		Denver	8:30 p.m.	NBC*
Sun, Nov. 19	at	Oakland (Mexico City)	4:25 p.m.	CBS
Sun, Nov. 26		Miami	1:00 p.m.	CBS*
Sun, Dec. 3		Buffalo	1:00 p.m.	CBS*
Mon, Dec. 11		Miami	8:30 p.m.	ESPN
Sun, Dec. 17	at	Pittsburgh	4:25 p.m.	CBS*
Sun, Dec. 24		Buffalo	1:00 p.m.	CBS
Sun, Dec. 31		N.Y. Jets	1:00 p.m.	CBS*

#### **2016 AFC EAST FINAL STANDINGS**

TEAM	W	L	T	PCT.	PF	PA
Y-NEW ENGLAND	14	2	0	.875	441	250
X-Miami Dolphins	10	6	0	.625	363	380
Buffalo Bills	7	9	0	.438	399	378
New York Jets	5	11	0	.313	275	409
Y-Clinched Division X-	Clinche	ed Play	off Sp	ot		

#### **GAME SUMMARY**

NEW ENGLAND PATRIOTS (0-0) vs. Kansas City Chiefs (0-0) Thursday, Sept. 7, 2017 • Gillette Stadium (65,878) • 8:30 p.m. ET

The New England Patriots will begin the defense of their Super Bowl LI Championship this week when they host the Kansas City Chiefs in primetime on Thursday night. The Patriots are the last team to defend their title after winning back-to-back Super Bowls in 2003 and 2004. The NFL's Thursday Night Kickoff began in 2002, and the defending Super Bowl Champion and Control of the Co

The NFL's Thursday Night Kickoff began in 2002, and the defending Super Bowl Champion has hosted every year since 2004. New England is 3-0 when playing in the Thursday Kickoff game as the defending Super Bowl Champion. The Patriots won the first two such contests. New England defeated Indianapolis, 27-24, on Sept. 9, 2004, and Oakland, 30-20, on Sept. 8, 2005, in Thursday games at Gillette Stadium. The Patriots defeated Pittsburgh, 28-21, on Sept. 10, 2015. Overall, the Patriots are 4-0 all-time in season openers after winning the Super Bowl, including a 30-14 Monday Night Football win vs. Pittsburgh on Sept. 9, 2002, the first regular season game at Gillette Stadium.

#### **BROADCAST INFORMATION**

<u>TELEVISION</u>: This week's game will be broadcast by **NBC** and can be seen on **NBC Boston** - 10. Al **Michaels** will handle play-by-play duties with **Cris Collisworth** as the color analyst. **Michael Tafoya** will work from the sidelines. The game will be produced by **Fred Gaudelli** and directed by **Drew Esocoff**.

<u>NATIONAL RADIO:</u> This week's game will be broadcast to a national audience on **Westwood**One. Kevin Harlan and Boomer Esiason will call the game. Tony Boselli will report from the sidelines

**RADIO**: 98.5 FM, The Sports Hub, is the flagship station for the **Patriots Radio Network**. A complete listing of the network's 40 stations can be found in this press release. Playby-play broadcaster **Bob Socci** will call the action along with former Patriots quarterback **Scott Zolak**, who will provide color analysis. The games are produced by **Marc Cappello**.

## NFL KICKOFF WEEKEND & CHAMPIONSHIP MOMENT

This is the 16th consecutive Kickoff celebration to start the season and the 14th time the NFL has saluted the Super Bowl champions with the opening game in their stadium on a Thursday in primetime. As part of the Kickoff events leading up to Super Bowl XL 12 years ago, the NFL incorporated musical performances from Los Angeles (home to the first Super Bowl), Detroit (host of Super Bowl XL) and New England (which won Super Bowl XXXIX). Prior to Thursday's kickoff, the New England Patriots will celebrate their Super Bowl LI Championship with a special pregame ceremony. Fans are encouraged to be in their seats by 8 p.m.

## **WEEK 1 HIGHLIGHTS**

PAGE 12: Patriots opening day notes

PAGE 14: Tom Brady is poised to break yet another NFL record.

**PAGE 17:** The Patriots are tied for most championships (since 2001) and highest winning percentage (since 1994) in major professional sports.

PAGE 26: New England has not lost a regular season home game to a non-division AFC opponent since 2008.

#### MEDIA CONTACTS

#### PATRIOTS MEDIA RELATIONS OFFICE: 508-384-4203

Stacey James, Vice President of Media Relations, staceyj@patriots.com, 508-326-6868

Aaron Salkin, Director of Media Relations, aarons@patriots.com, 508-326-6870

Michael Jurovaty, Asst. Director of Media Relations, mjurovaty@patriots.com, 508-326-6187

Cecily Faenza, Social Media Manager, cecilyf@patriots.com, 774-254-7917

Mark Robbins, Media Relations Coordinator, markr@patriots.com, 508-431-7175

Anne Noland, Media Relations Coordinator, annen@patriots.com, 508-431-7773

GILLETTE STADIUM • ONE PATRIOT PLACE • FOXBOROUGH, MA 02035 TEL: 508-384-9105 • FAX: 508-543-9053 PATRIOTS



## 2017 Final Preseason Offensive Statistics

WON 1, LOST 3			* RUSHING	No.	. Yds	Avg	Long	TD
08/10 L 24-31 Jack	sonville	65,878	Foster	30	92	3.1	17	1
08/19 L 23-27 at H	louston	71,504	Daniels	26	85	3.3	14	0
	etroit	53 <b>,</b> 621		18	77	4.3	14	0
08/31 L 38-40 N.Y.	Giants		Bolden	13	66	5.1	24	0
MOMAI DIDOM DOMAIG	N.E.	Opp.	Gillislee	8 7	38	4.8	27	1
TOTAL FIRST DOWNS Rushing	95 21	85 32	Brissett J. White	4	33 25	4.7 6.3	10 8	1
Passing	65	50	Burkhead	7	20	2.9	8	0
Penalty	9	3	Brady	1	8	8.0	8	0
3rd Down: Made/Att	29/58	21/48	Garoppolo	4	6	1.5	5	0
3rd Down Pct.	50.0	43.8	TEAM	118	450	3.8	27	3
4th Down: Made/Att	2/3	1/3	OPPONENTS	129	548	4.2	79t	6
4th Down Pct.	66.7	33.3	* RECEIVING	No.	Yds	Avg	Long	TD
POSSESSION AVG.	28:43	31:17	Carr	14	153	10.9	23	2
TOTAL NET YARDS	1579	1628	Foster	13	150	11.5	25t	1
Avg. Per Game	394.8	407.0	J. Hollister	12	146	12.2	38	1
Total Plays	275	254	Maye	10	66	6.6	17	1
Avg. Per Play	5.7	6.4	Lucien	9	136	15.1	45	1
NET YARDS RUSHING	450	548	O'Shaughnessy	7	79 32	11.3	23 11	0
Avg. Per Game Total Rushes	112.5 118	137.0 129	Lewis Hogan	5 4	32 70	6.4 17.5	32t	2
NET YARDS PASSING	1129	1080	Edelman	3	52	17.3	23	0
Avg. Per Game	282.3	270.0	Burkhead	3	50	16.7	22t	1
Sacked/Yards Lost	8/40	4/18	Amendola	3	33	11.0	31	0
Gross Yards	1169	1098	Daniels	3	25	8.3	12	0
Att./Completions	149/103	121/83	C. Hollister	2	40	20.0	31	1
Completion Pct.	69.1	68.6	Cotton	2	29	14.5	22	0
Had Intercepted	3	1	Bolden	2	24	12.0	20	0
PUNTS/AVERAGE	15/46.1	16/45.7	Washington	2	24	12.0	15	0
NET PUNTING AVG.	15/38.5	16/39.6	Cooks	2	15	7.5	8	0
PENALTIES/YARDS FUMBLES/BALL LOST	15/153 7/4	23/199 4/2	Mitchell J. White	2	13 12	6.5 6.0	8 8	0
TOUCHDOWNS	13	15	G. Gronkowski	2	11	5.5	10	0
Rushing	3	6	R. Gronkowski	1	9	9.0	9	0
Passing	10	8	TEAM		1169	11.3		10
Returns	0	1	OPPONENTS		1098	13.2	97t	8
Returns * SCORE BY PERIODS	0 <b>Q1 Q2 Q3</b>		OPPONENTS * INTERCEPTIONS					8 <b>TD</b>
* SCORE BY PERIODS TEAM	<b>Q1 Q2 Q3</b> 34 27 17	<b>Q4 OT PTS</b> 37 0 115	* INTERCEPTIONS Rowe	83 <b>No.</b> 1	1098 <b>Yds</b> 18	13.2 <b>Avg</b> 18.0	Long 18	<b>TD</b>
* SCORE BY PERIODS TEAM OPPONENTS	<b>Q1 Q2 Q3</b> 34 27 17 24 44 38	<b>Q4 OT PTS</b> 37 0 115 20 0 126	* INTERCEPTIONS Rowe TEAM	83 <b>No.</b> 1 1	1098 <b>Yds</b> 18 18	13.2 <b>Avg</b> 18.0 18.0	<b>Long</b> 18 18	<b>TD</b> 0 0
* SCORE BY PERIODS TEAM OPPONENTS * SCORING TD-Ru-	<b>Q1 Q2 Q3</b> 34 27 17 24 44 38 -Pa-Rt K-PAT	Q4         OT         PTS           37         0         115           20         0         126           FG S PTS	* INTERCEPTIONS  Rowe TEAM OPPONENTS	83 <b>No.</b> 1 1 3	1098 <b>Yds</b> 18 18 54	13.2 <b>Avg</b> 18.0 18.0 18.0	18 18 18 39	0 0 1
* SCORE BY PERIODS TEAM OPPONENTS * SCORING TD-Ru- Gostkowski 0 0	Q1         Q2         Q3           34         27         17           24         44         38           -Pa-Rt         K-PAT           0         0         11/12	Q4         OT         PTS           37         0         115           20         0         126           FG         S         PTS           8/         9         0         35	* INTERCEPTIONS  Rowe TEAM OPPONENTS * PUNTING No	83 No. 1 1 3	1098 Yds 18 18 54	13.2 Avg 18.0 18.0 18.0	18 18 18 39 In Lg	0 0 1 <b>B</b>
* SCORE BY PERIODS TEAM OPPONENTS * SCORING TD-Ru- Gostkowski 0 0 Carr 2 0	Q1         Q2         Q3           34         27         17           24         44         38           Pa-Rt         K-PAT           0         0         11/12           2         0	Q4         OT         PTS           37         0         115           20         0         126           FG         S         PTS           8/         9         0         35           0         12	* INTERCEPTIONS  Rowe TEAM OPPONENTS  * PUNTING No R. Allen 15	83 No. 1 1 3 . Yds 2	1098 Yds 18 18 54 Avg N 5.1 38	13.2 Avg 18.0 18.0 18.0 Net TB 3.5 0	18 18 39 <b>In Lg</b> 5 57	0 0 1 <b>B</b>
* SCORE BY PERIODS TEAM OPPONENTS * SCORING TD-Ru- Gostkowski 0 0 Carr 2 0 Foster 2 1	Q1         Q2         Q3           34         27         17           24         44         38           Pa-Rt         K-PAT           0         0         11/12           2         0         1           1         0         0	Q4         OT         PTS           37         0         115           20         0         126           FG         S         PTS           8/         9         0         35           0         12         0         12           0         12         0         12	* INTERCEPTIONS  Rowe TEAM OPPONENTS  * PUNTING NO R. Allen 15 TEAM 15	83 No. 1 1 3 • Yds 7 691 46 691 46	1098 Yds 18 18 54 Avg 1 5.1 38 5.1 38	13.2 Avg 18.0 18.0 18.0 18.0 Set TB 3.5 0 3.5 0	18 18 39 <b>In Lg</b> 5 57 5 57	0 0 1 <b>B</b> 0
TEAM OPPONENTS  * SCORING TD-Ru- Gostkowski 0 0 Carr 2 0 Foster 2 1 Hogan 2 0	Q1         Q2         Q3           34         27         17           24         44         38           Pa-Rt         K-PAT           0         0         11/12           2         0         1           1         0         2           0         0         0	Q4         OT         PTS           37         0         115           20         0         126           FG         S         PTS           8/9         0         35           0         12           0         12           0         12           0         12           0         12	* INTERCEPTIONS  Rowe TEAM OPPONENTS  * PUNTING NO R. Allen 15 TEAM 15 OPPONENTS 16	83 No. 1 1 3 . Yds # 691 46 691 46 731 45	1098 Yds 18 18 54 Nyg 1 5.1 38 5.1 38 5.7 39	13.2 Avg 18.0 18.0 18.0 18.0 0.6 18.0 18.0 18.0 18.0 18.0 18.0 18.0 18.0	18 18 39 <b>In Lg</b> 5 57 5 57 2 58	0 0 1 <b>B</b> 0 0
* SCORE BY PERIODS TEAM OPPONENTS * SCORING TD-Ru- Gostkowski 0 0 Carr 2 0 Foster 2 1 Hogan 2 0 Gillislee 1 1	Q1         Q2         Q3           34         27         17           24         44         38           -Pa-Rt         K-PAT           0         0         11/12           2         0           1         0         2           0         0         0	Q4         OT         PTS           37         0         115           20         0         126           FG         S         PTS           8/9         0         35           0         12           0         12           0         12           0         12           0         8	* INTERCEPTIONS  Rowe TEAM OPPONENTS  * PUNTING NO R. Allen 15 TEAM 15 OPPONENTS 16 * PUNT RETURNS	83 No.  1 1 3 Yds F 691 46 691 46 731 45 Ret F0	1098 Yds 18 18 54 Nvg 1 5.1 38 5.7 39 C Yds	13.2 Avg 18.0 18.0 18.0 Net TB 3.5 0 3.5 0 3.6 1	18 18 39  In Lg 5 57 5 57 2 58  Long	0 0 1 <b>B</b> 0 0 0
TEAM OPPONENTS  * SCORING TD-Ru- Gostkowski 0 0 Carr 2 0 Foster 2 1 Hogan 2 0	Q1         Q2         Q3           34         27         17           24         44         38           Pa-Rt         K-PAT           0         0         11/12           2         0         1           1         0         2           0         0         0	Q4         OT         PTS           37         0         115           20         0         126           FG         S         PTS           8/9         0         35           0         12           0         12           0         12           0         12           0         12           0         6	* INTERCEPTIONS  Rowe TEAM OPPONENTS  * PUNTING NO R. Allen 15 TEAM 15 OPPONENTS 16 * PUNT RETURNS C. Jones	83 No. 1 1 3 . Yds # 691 46 691 46 731 45	1098 18 18 54 Avg 1 5.1 38 5.1 38 6.7 39 C Yds	13.2  Avg  18.0 18.0 18.0 18.0  Solution of the state of	18 18 39  In Lg 5 57 5 57 2 58  Long 32	0 0 1 <b>B</b> 0 0
* SCORE BY PERIODS TEAM OPPONENTS * SCORING TD-Ru- Gostkowski 0 0 Carr 2 0 Foster 2 1 Hogan 2 0 Gillislee 1 1 Brissett 1 1	Q1         Q2         Q3           34         27         17           24         44         38           -Pa-Rt         K-PAT           0         0         11/12           2         0           1         0           2         0           0         0           0         0           0         0	Q4         OT         PTS           37         0         115           20         0         126           FG         S         PTS           8/         9         0         35           0         12         0         12           0         12         0         12           0         0         6         0         6           0         6         0         6	* INTERCEPTIONS  Rowe TEAM OPPONENTS  * PUNTING NO R. Allen 15 TEAM 15 OPPONENTS 16 * PUNT RETURNS	83  No.  1 1 3  Yds F 691 46 691 46 731 45  Ret FC 7 2	1098 Yds 18 18 54 Avg N 5.1 38 5.7 39 C Yds 2 71	13.2  Avg 18.0 18.0 18.0 18.0 0.5 0.6 1.5 0.6 1.6 0.6 1.7 0.1 0.1 0.1	18 18 39 In Lg 5 57 5 57 2 58 Lorg 32 4	0 0 1 <b>B</b> 0 0 0 <b>TD</b>
* SCORE BY PERIODS TEAM OPPONENTS * SCORING TD-Ru- Gostkowski 0 0 Carr 2 0 Foster 2 1 Hogan 2 0 Gillislee 1 1 Brissett 1 1 Burkhead 1 0	Q1         Q2         Q3           34         27         17           24         44         38           -Pa-Rt         K-PAT           0         0         11/12           2         0           1         0           2         0           0         0           0         0           1         0	Q4         OT         PTS           37         0         115           20         0         126           FG         S         PTS           8/         9         0         35           0         12         0         12           0         12         0         12           0         6         0         6           0         6         0         6	* INTERCEPTIONS  Rowe TEAM OPPONENTS  * PUNTING No R. Allen 15 TEAM 15 OPPONENTS 16 * PUNT RETURNS C. Jones Likely	83  No.  1 1 1 3  Yds 7 691 46 691 46 731 45  Ret FO 2 2 0	1098 Yds 18 18 54 Avg 1 5.1 38 5.7 39 C Yds 2 71 0 0	13.2  Avg  18.0  18.0  18.0  8.5  0.6  1 10.1  3.5  0.00  0.00	18 18 39  In Lg 5 57 5 57 2 58  Long 32 4 0	0 0 1 <b>B</b> 0 0 0 <b>TD</b> 0
* SCORE BY PERIODS TEAM OPPONENTS  * SCORING TD-Ru- Gostkowski 0 0 Carr 2 0 Foster 2 1 Hogan 2 0 Gillislee 1 1 Brissett 1 1 Burkhead 1 0 C. Hollister 1 0 Lucien 1 0	Q1         Q2         Q3           34         27         17           24         44         38           Pa-Rt         K-PAT           0         0         11/12           2         0           1         0         2           0         0         0           1         0         1           1         0         1	Q4         OT         PTS           37         0         115           20         0         126           FG         S         PTS           8/9         0         35           0         12           0         12           0         12           0         6           0         6           0         6           0         6           0         6           0         6           0         6           0         6           0         6	* INTERCEPTIONS  Rowe TEAM OPPONENTS  * PUNTING NO R. Allen 15 TEAM 15 OPPONENTS 16 * PUNT RETURNS C. Jones Likely Coleman TEAM OPPONENTS	83  No.  1 1 3  Yds F 691 46 691 45 731 45  Ret FC 7 2 2 0 1 0 1 0 2 9 2	1098  Yds  18  18  54  Avg 1  5.1 38  5.7 39  C Yds  7.1  7.2  7.2  7.3  7.4  7.5  7.7  7.7  7.7  7.7  7.7  7.7	13.2  Avg  18.0  18.0  18.0  18.0  Net TB  3.5  0.6  10.1  3.5  0.0  3.5  10.1  12.7	18 18 39  Tn Lg 5 57 2 58  Long 32 4 0 32 41	10 0 0 1 1 8 0 0 0 0 0 1 TD 0 0 0
* SCORE BY PERIODS TEAM OPPONENTS  * SCORING TD-Ru- Gostkowski 0 0 Carr 2 0 Foster 2 1 Hogan 2 0 Gillislee 1 1 Brissett 1 1 Burkhead 1 0 C. Hollister 1 0 Lucien 1 0 Maye 1 0	Q1 Q2 Q3  34 27 17 24 44 38  Pa-Rt K-PAT  0 0 11/12  2 0  1 0  2 0  0 0  1 0  1 0  1 0  1	Q4         OT         PTS           37         0         115           20         0         126           FG         S         PTS           8/9         0         35           0         12           0         12           0         12           0         6           0         6           0         6           0         6           0         6           0         6           0         6           0         6           0         6           0         6           0         6           0         6           0         6	* INTERCEPTIONS  Rowe TEAM OPPONENTS  * PUNTING NO R. Allen 15 TEAM 15 OPPONENTS 16 * PUNT RETURNS C. Jones Likely Coleman TEAM OPPONENTS * KICKOFF RETURNS	83  No.  1 1 3  . Yds F 691 46 691 46 731 45  Ret FC 7 2 2 0 1 0 10 2	1098  Yds  18  18  54  Avg 1  5.1 38  5.7 39  C Yds  7.1  7.2  7.8	13.2  Avg 18.0 18.0 18.0 0 18.0 0 0 0 0 0 0 0 0 0 0 0 0 0 0 0 0 0 0	18 18 39  Tn Lg 5 57 2 58  Long 32 4 0 32 41	TD 0 0 1
* SCORE BY PERIODS TEAM OPPONENTS * SCORING TD-Ru- Gostkowski 0 0 Carr 2 0 Foster 2 1 Hogan 2 0 Gillislee 1 1 Brissett 1 1 Burkhead 1 0 C. Hollister 1 0 J. Hollister 1 0 Maye 1 0 TEAM 13 3	Q1         Q2         Q3           34         27         17           24         44         38           -Pa-Rt         K-PAT           0         0         11/12           2         0         0           1         0         0	Q4         OT         PTS           37         0         115           20         0         126           FG         S         PTS           8/9         0         35           0         12         0         12           0         0         12         0         8           0         6         0         6           0         6         0         6           0         6         0         6           0         6         0         6           0         6         0         6           0         6         0         6           0         6         0         6           0         6         0         6           0         6         0         6           0         6         0         6           0         6         0         6           0         6         0         6           0         6         0         6           0         6         0         6           0         6         0         6	* INTERCEPTIONS  Rowe TEAM OPPONENTS  * PUNTING NO R. Allen 15 OPPONENTS 16  * PUNT RETURNS C. Jones Likely Coleman TEAM OPPONENTS  * KICKOFF RETURNS C. Jones C. Jones	83  No.  1 1 3  Yds F 691 46 731 45  Ret FC 7 2 2 0 1 0 0 10 2 9 2  No. 7	1098  Yds  18 18 54  Avg 1  5.1 38 5.7 39  C Yds  7.1  0 0 0  2 78  2 114  Yds  134	13.2  Avg 18.0 18.0 18.0 18.0 18.0 0.6 1 3.5 0.6 1 3.5 0.6 1 3.5 0.0 1 3.5 0	18 18 39 In Lg 5 57 2 58 Long 32 41 Long 27	TD 0 0 1 1
TEAM OPPONENTS  * SCORING TD-Ru- Gostkowski 0 0 Carr 2 0 Foster 2 1 Hogan 2 0 Gillislee 1 1 Brissett 1 1 Burkhead 1 0 C. Hollister 1 0 J. Hollister 1 0 Lucien 1 0 Maye 1 0 TEAM 13 3 OPPONENTS 15 6	Q1 Q2 Q3  34 27 17 24 44 38  Pa-Rt K-PAT  0 0 11/12 2 0 1 0 2 0 0 0 0 0 1 0 1 0 1 0 1 0 1 0 1 0 1 0 1	Q4         OT         PTS           37         0         115           20         0         126           FG         S         PTS           8/         9         0         35           0         12         0         12           0         12         0         12           0         6         0         6           0         6         0         6           0         6         0         6           0         6         0         6           8/         9         0         115           7/         9         0         126	* INTERCEPTIONS  Rowe TEAM OPPONENTS  * PUNTING NO R. Allen 15 TEAM 15 OPPONENTS 16  * PUNT RETURNS C. Jones Likely Coleman TEAM OPPONENTS  * KICKOFF RETURNS C. Jones Foster	83  No.  1 1 3  Yds F 691 46 731 45  Ret F0 7 2 2 0 1 0 10 2 9 2  No.  7 5	1098  Yds  18 18 54  Avg M 6.1 38 6.7 39 C Yds 7 10 0 78 2 114  Yds  134 106	13.2  Avg 18.0 18.0 18.0 18.0 18.0 0.6 1.0 0.6 1.0 0.6 0.6 1.0 0.7 0.0 0.7 0.8 0.7 0.8 0.7 0.8 0.8 0.8 0.8 0.8 0.8 0.8 0.8 0.8 0.8	18 18 39 In Lg 5 57 2 58 Long 32 4 0 32 41 Long 27 24	TD 0 0 1 1
* SCORE BY PERIODS TEAM OPPONENTS  * SCORING TD-Ru- Gostkowski 0 0 Carr 2 0 Foster 2 1 Hogan 2 0 Gillislee 1 1 Brissett 1 1 Burkhead 1 0 C. Hollister 1 0 J. Hollister 1 0 Lucien 1 0 Maye 1 0 TEAM 13 3 OPPONENTS 15 6 2-Pt Conv: Gillislee,	Q1 Q2 Q3  34 27 17  24 44 38  Pa-Rt K-PAT  0 0 11/12  2 0  1 0  2 0  0 0  1 0  1 0  1 0  1	Q4         OT         PTS           37         0         115           20         0         126           FG         S         PTS           8/         9         0         35           0         12         0         12           0         12         0         12           0         6         0         6           0         6         0         6           0         6         0         6           8/         9         0         115           7/         9         0         126           P         0-0         0         0	* INTERCEPTIONS  Rowe TEAM OPPONENTS  * PUNTING NO R. Allen 15 TEAM 15 OPPONENTS 16  * PUNT RETURNS  C. Jones Likely Coleman TEAM OPPONENTS  * KICKOFF RETURNS C. Jones Foster Lewis	83  No.  1 1 3  Yds F 691 46 731 45  Ret FC 2 0 10 2 10 2 No.  7 5 1	1098  Yds  18 18 18 54  Sin 38  18 17 19 10 10 10 10 10 10 10 10 10 10 10 10 10	13.2  Avg 18.0 18.0 18.0 18.0 18.0 0.6 10.1 0.6 0.6 10.1 0.7 0.6 0.7 0.8 0.7 0.8 0.7 0.8 0.7 0.8 0.8 0.8 0.8 0.8 0.8 0.8 0.8 0.8 0.8	18 18 39 1	TD 0 0 1 1
* SCORE BY PERIODS TEAM OPPONENTS  * SCORING TD-Ru- Gostkowski 0 0 Carr 2 0 Foster 2 1 Hogan 2 0 Gillislee 1 1 Brissett 1 1 Burkhead 1 0 C. Hollister 1 0 J. Hollister 1 0 Lucien 1 0 Maye 1 0 TEAM 13 3 OPPONENTS 15 6 2-Pt Conv: Gillislee, SACKS: Branch 1, Gris	Q1 Q2 Q3  34 27 17  24 44 38  Pa-Rt K-PAT  0 0 11/12  2 0  1 0  2 0  0 0  1 0  1 0  1 0  1	Q4         OT         PTS           37         0         115           20         0         126           FG         S         PTS           8/         9         0         35           0         12         0         12           0         12         0         12           0         6         0         6           0         6         0         6           0         6         0         6           8/         9         0         115           7/         9         0         126           P         0-0         0         0	* INTERCEPTIONS  Rowe TEAM OPPONENTS  * PUNTING NO R. Allen 15 TEAM 15 OPPONENTS 16  * PUNT RETURNS C. Jones Likely Coleman TEAM OPPONENTS  * KICKOFF RETURNS C. Jones Foster Lewis Likely	83  No.  1 1 3  Yds F 691 46 691 46 731 45  Ret FC 7 2 2 1 0 10 2 9 2  No.  7 5 1 1	1098  Yds  18  18  54  Nog N  5.1 38  6.7 39  C Yds  7  0 0 0  7  114  Yds  134  106  29  17	13.2  Avg 18.0 18.0 18.0 18.0 0.6 18.0 3.5 0.6 1.0 3.5 0.6 1.0 1.0 1.0 1.0 1.0 1.0 1.0 1.0 1.0 1.0	18 18 39 1	TD 0 0 1 1
* SCORE BY PERIODS TEAM OPPONENTS  * SCORING TD-Ru- Gostkowski 0 0 Carr 2 0 Foster 2 1 Hogan 2 0 Gillislee 1 1 Brissett 1 1 Burkhead 1 0 C. Hollister 1 0 Lucien 1 0 Maye 1 0 TEAM 13 3 OPPONENTS 15 6 2-Pt Conv: Gillislee, SACKS: Branch 1, Gris TM 4, OPP 8	Q1 Q2 Q3  34 27 17  24 44 38  Pa-Rt K-PAT  0 0 11/12  2 0  1 0  2 0  0 0  1 0  1 0  1 0  1	Q4 OT PTS  37 0 115 20 0 126  FG S PTS  8/ 9 0 35 0 12 0 12 0 12 0 8 0 6 0 6 0 6 0 6 0 6 0 6 8/ 9 0 115 7/ 9 0 126 P 0-0 1, Kilgo 1,	* INTERCEPTIONS  Rowe TEAM OPPONENTS  * PUNTING NO R. Allen 15 OPPONENTS 16  * PUNT RETURNS C. Jones Likely Coleman TEAM OPPONENTS  * KICKOFF RETURNS C. Jones Foster Lewis Likely Lucien	83  No.  1 1 3  Yds # 691 46 691 46 731 45  Ret FC 7 2 2 0 1 0 2 9 2  No.  7 5 1 1 1	1098  Yds  18  18  54  Nvg N  5.1 38  5.7 39  C Yds  70  0 78  114  Yds  134  106  29  17  16	13.2  Avg 18.0 18.0 18.0 18.0 0.5 0.6 1.5 0.6 1.5 0.6 1.7 0.0	18 18 39	TD 0 0 1 1 B 0 0 0 0 0 0 0 0 0 0 0 0 0 0 0
* SCORE BY PERIODS TEAM OPPONENTS  * SCORING TD-Ru- Gostkowski 0 0 Carr 2 0 Foster 2 1 Hogan 2 0 Gillislee 1 1 Brissett 1 1 Burkhead 1 0 C. Hollister 1 0 J. Hollister 1 0 Lucien 1 0 Maye 1 0 TEAM 13 3 OPPONENTS 15 6 2-Pt Conv: Gillislee, SACKS: Branch 1, Gris TM 4, OPP 8 FUM/LOST: Brissett 1/	Q1 Q2 Q3  34 27 17 24 44 38  Pa-Rt K-PAT  0 0 11/12 2 0 1 0 2 0 0 0 0 1 1 0 1 0 1 0 1 0 1 0 1 0 1 0 1	Q4 OT PTS  37 0 115 20 0 126  FG S PTS  8/ 9 0 35 0 12 0 12 0 12 0 8 0 6 0 6 0 6 0 6 0 6 0 6 8/ 9 0 115 7/ 9 0 126 P 0-0 1, Kilgo 1,	* INTERCEPTIONS  Rowe TEAM OPPONENTS  * PUNTING NO R. Allen 15 OPPONENTS 16  * PUNT RETURNS C. Jones Likely Coleman TEAM OPPONENTS  * KICKOFF RETURNS C. Jones Lewis Likely Lucien TEAM	83  No.  1 1 3  Yds F 691 46 691 46 731 45  Ret FC 7 2 2 0 1 0 2 9 2  No.  7 5 1 1 1 15	1098  Yds  18  18  54  Nog N  5.1 38  5.7 39  C Yds  70  2 71  4 Yds  134  106  29  17  16  302	13.2  Avg 18.0 18.0 18.0 18.0 0.6 18.5 0.6 1.5 0.6 1.7 3.5 0.0 8.7 12.7 Avg I 19.1 21.2 29.0 16.0 20.1	18 18 39 1n Lg 5 57 2 58 Long 32 4 0 32 41 cong 27 24 29 17 16 29	TD 0 0 1 1 B 0 0 0 0 0 0 0 0 0 0 0 0 0 0 0
TEAM OPPONENTS  * SCORING TD-Ru- Gostkowski 0 0 Carr 2 0 Foster 2 1 Hogan 2 0 Gillislee 1 1 Brissett 1 1 Burkhead 1 0 C. Hollister 1 0 J. Hollister 1 0 Maye 1 0 TEAM 13 3 OPPONENTS 15 6 2-Pt Conv: Gillislee, SACKS: Branch 1, Gris TM 4, OPP 8 FUM/LOST: Brissett 1/ Foster 1/1, Garoppolo	Q1 Q2 Q3  34 27 17 24 44 38  Pa-Rt K-PAT  0 0 11/12 2 0 1 0 2 0 0 0 0 1 1 0 1 0 1 0 1 0 1 0 1 0 1 0 1	Q4 OT PTS  37 0 115 20 0 126  FG S PTS  8/ 9 0 35 0 12 0 12 0 12 0 8 0 6 0 6 0 6 0 6 0 6 0 6 0 6 0 6 0 7/ 9 0 126 P 0-0 1, Kilgo 1,	* INTERCEPTIONS  Rowe TEAM OPPONENTS  * PUNTING NO R. Allen 15 OPPONENTS 16  * PUNT RETURNS C. Jones Likely Coleman TEAM OPPONENTS  * KICKOFF RETURNS C. Jones Likely Lucien TEAM OPPONENTS	83  No.  1 1 3  Yds F 691 46 731 45  Ret FC 7 2 2 0 1 0 2 9 2  No.  7 5 1 1 15 11	1098  Yds  18  18  18  54  Yg N  5.1 38  5.7 39  C Yds  71  70  70  70  71  71  71  71  72  73  74  75  76  77  76  77  77  77  77  77  77	13.2  Avg 18.0 18.0 18.0 18.0 18.0 18.0 18.0 18.0	18 18 39  In Leg 5 57 5 57 2 58  Long 32 4 0 32 41 cong 27 24 29 17 16 29 25	TD 0 0 1 E B 0 0 0 0 0 0 0 0 0 0 0 0 0 0 0 0 0 0
TEAM OPPONENTS  * SCORING TD-Ru- Gostkowski 0 0 Carr 2 0 Foster 2 1 Hogan 2 0 Gillislee 1 1 Brissett 1 1 Burkhead 1 0 C. Hollister 1 0 J. Hollister 1 0 Maye 1 0 TEAM 13 3 OPPONENTS 15 6 2-Pt Conv: Gillislee, SACKS: Branch 1, Gris TM 4, OPP 8 FUM/LOST: Brissett 1/ Foster 1/1, Garoppolo G. Gronkowski 1/1, J.	Q1 Q2 Q3  34 27 17 24 44 38  Pa-Rt K-PAT  0 0 11/12 2 0 1 0 2 0 0 0 0 1 1 0 1 0 1 0 1 0 1 0 1 0 1 0 1	Q4 OT PTS  37 0 115 20 0 126  FG S PTS  8/ 9 0 35 0 12 0 12 0 12 0 8 0 6 0 6 0 6 0 6 0 6 0 6 0 6 0 6 0 7/ 9 0 126 P 0-0 1, Kilgo 1,	* INTERCEPTIONS  Rowe TEAM OPPONENTS  * PUNTING NO R. Allen 15 TEAM 15 OPPONENTS 16  * PUNT RETURNS C. Jones Likely Coleman TEAM OPPONENTS  * KICKOFF RETURNS C. Jones Likely Lucien TEAM OPPONENTS  * FIELD GOALS 1-1	83  No.  1 1 3 3  Yds F 691 46 731 45  Ret F0 10 2 0 10 9 2  No. 7 5 1 1 15 11 19 20-25	1098  Yds  18  18  18  5.1 38  5.7 39  C Yds  71  70  71  71  72  73  74  75  76  76  77  77  77  77  77  77  77	13.2  Avg 18.0 18.0 18.0 18.0 18.0 18.0 18.0 18.0	18 18 39  In Lig 5 57 5 57 2 58  Lorg 32 4 0 0 32 41  Lorg 27 24 29 17 16 29 25	TD 0 0 1
TEAM OPPONENTS  * SCORING TD-Ru- Gostkowski 0 0 Carr 2 0 Foster 2 1 Hogan 2 0 Gillislee 1 1 Brissett 1 1 Burkhead 1 0 C. Hollister 1 0 J. Hollister 1 0 Maye 1 0 TEAM 13 3 OPPONENTS 15 6 2-Pt Conv: Gillislee, SACKS: Branch 1, Gris TM 4, OPP 8 FUM/LOST: Brissett 1/ Foster 1/1, Garoppolo	Q1 Q2 Q3  34 27 17 24 44 38  Pa-Rt K-PAT  0 0 11/12 2 0 1 0 2 0 0 0 0 1 1 0 1 0 1 0 1 0 1 0 1 0 1 0 1	Q4 OT PTS  37 0 115 20 0 126  FG S PTS  8/ 9 0 35 0 12 0 12 0 12 0 8 0 6 0 6 0 6 0 6 0 6 0 6 0 6 0 6 0 7/ 9 0 126 P 0-0 1, Kilgo 1,	* INTERCEPTIONS  Rowe TEAM OPPONENTS  * PUNTING NO R. Allen 15 OPPONENTS 16  * PUNT RETURNS C. Jones Likely Coleman TEAM OPPONENTS  * KICKOFF RETURNS C. Jones Likely Lucien TEAM OPPONENTS	83  No.  1 1 3  Yds F 691 46 731 45  Ret FC 7 2 2 0 1 0 10 2 9 2  No.  7 5 1 1 15 11 19 20-25 0 1/ 1	1098  Yds  18  18  18  5.1 38  5.1 38  7.7 39  7.0  7.0  7.1  1.1  1.34  1.06  2.9  1.7  1.6  3.02  2.19  2.30  3.02  3.1  3.02  3.1  3.02  3.03  3.03  3.03  3.03  3.03  3.03  3.03  3.03  3.03	13.2  Avg 18.0 18.0 18.0 18.0 18.0 18.0 18.0 18.0	18	TD 0 0 0 1
TEAM OPPONENTS  * SCORING TD-Ru- Gostkowski 0 0 Carr 2 0 Foster 2 1 Hogan 2 0 Gillislee 1 1 Brissett 1 1 Burkhead 1 0 C. Hollister 1 0 J. Hollister 1 0 Maye 1 0 TEAM 13 3 OPPONENTS 15 6 2-Pt Conv: Gillislee, SACKS: Branch 1, Gris TM 4, OPP 8 FUM/LOST: Brissett 1/ Foster 1/1, Garoppolo G. Gronkowski 1/1, J.	Q1 Q2 Q3  34 27 17 24 44 38  Pa-Rt K-PAT  0 0 11/12 2 0 1 0 2 0 0 0 0 1 1 0 1 0 1 0 1 0 1 0 1 0 1 0 1	Q4 OT PTS  37 0 115 20 0 126  FG S PTS  8/ 9 0 35 0 12 0 12 0 12 0 8 0 6 0 6 0 6 0 6 0 6 0 6 0 6 0 6 0 7/ 9 0 126 P 0-0 1, Kilgo 1,	* INTERCEPTIONS  Rowe TEAM OPPONENTS  * PUNTING NO R. Allen 15 OPPONENTS 16  * PUNT RETURNS C. Jones Likely Coleman TEAM OPPONENTS  * KICKOFF RETURNS C. Jones Likely Lucien TEAM OPPONENTS  * FISHER OF TEAM OPPONENTS	83  No.  1 1 3  . Yds F 691 46 691 46 731 45  Ret FC 7 2 2 0 10 2 9 2  No.  7 5 1 1 1 15 15 11 19 20-25 0 1/1 1 0 1/1	1098  Yds  18  18  54  Nog 1  6.1 38  6.7 39  C Yds  7  9. 78  114  Yds  134  106  29  17  16  302  219  30-3  1/  1/	13.2  Avg 18.0 18.0 18.0 18.0 18.0 18.0 18.0 18.0	18 18 39 17 5 57 5 57 2 58 1000 32 4 0 32 4 0 32 4 1000 32 4 29 17 16 29 25 19 50 4 2/4	TD 0 0 0 1
TEAM OPPONENTS  * SCORING TD-Ru- Gostkowski 0 0 Carr 2 0 Foster 2 1 Hogan 2 0 Gillislee 1 1 Brissett 1 1 Burkhead 1 0 C. Hollister 1 0 J. Hollister 1 0 Maye 1 0 TEAM 13 3 OPPONENTS 15 6 2-Pt Conv: Gillislee, SACKS: Branch 1, Gris TM 4, OPP 8 FUM/LOST: Brissett 1/ Foster 1/1, Garoppolo G. Gronkowski 1/1, J.	Q1 Q2 Q3  34 27 17 24 44 38  Pa-Rt K-PAT  0 0 11/12 2 0 1 0 2 0 0 0 0 1 1 0 1 0 1 0 1 0 1 0 1 0 1 0 1	Q4 OT PTS  37 0 115 20 0 126  FG S PTS  8/ 9 0 35 0 12 0 12 0 12 0 8 0 6 0 6 0 6 0 6 0 6 0 6 0 6 0 6 0 7/ 9 0 126 P 0-0 1, Kilgo 1,	* INTERCEPTIONS  Rowe TEAM OPPONENTS  * PUNTING NO R. Allen 15 TEAM 15 OPPONENTS 16  * PUNT RETURNS C. Jones Likely Coleman TEAM OPPONENTS  * KICKOFF RETURNS C. Jones Foster Lewis Likely Lucien TEAM OPPONENTS  * FIELD GOALS 1-: Gostkowski 0/ TEAM 0/	83  No.  1 1 3  . Yds # 691 46 691 46 731 45  Ret FO 7 2 2 0 1 0 2 9 2  No. 7 5 1 1 15 11 15 11 19 20-25 0 1/ 1 0 1/ 1 0 3/ 3	1098  Yds  18  18  54  Nvg N  5.1 38  5.7 39  7.0 0  7.0 0  7.1 16  302  219  30-3  1/3  1/3  3/3	13.2  Avg 18.0 18.0 18.0 18.0 18.0 18.0 19.0 19.0 19.0 19.0 19.0 19.0 19.0 19	18 18 39 1n Lg 5 57 2 58 Long 32 4 0 32 41 cong 27 24 29 17 16 29 25 19 50 4 2 / 4 4 4 2 / 4 1 1 0 / 1	TD 0 0 1 B 0 0 0 0 TD 0 0 0 0 0 0 0 0 0 0 0 0 0 0
TEAM OPPONENTS  * SCORING TD-Ru- Gostkowski 0 0 Carr 2 0 Foster 2 1 Hogan 2 0 Gillislee 1 1 Brissett 1 1 Burkhead 1 0 C. Hollister 1 0 J. Hollister 1 0 Maye 1 0 TEAM 13 3 OPPONENTS 15 6 2-Pt Conv: Gillislee, SACKS: Branch 1, Gris TM 4, OPP 8 FUM/LOST: Brissett 1/ Foster 1/1, Garoppolo G. Gronkowski 1/1, J.	Q1 Q2 Q3  34 27 17 24 44 38  Pa-Rt K-PAT  0 0 11/12 2 0 1 0 2 0 0 0 0 1 1 0 1 0 1 0 1 0 1 0 1 0 1 0 1	Q4 OT PTS  37 0 115 20 0 126  FG S PTS  8/ 9 0 35 0 12 0 12 0 12 0 8 0 6 0 6 0 6 0 6 0 6 0 6 0 6 0 6 0 7/ 9 0 126 P 0-0 1, Kilgo 1,	* INTERCEPTIONS  Rowe TEAM OPPONENTS  * PUNTING NO R. Allen 15 OPPONENTS 16  * PUNT RETURNS C. Jones Likely Coleman TEAM OPPONENTS  * KICKOFF RETURNS C. Jones Foster Lewis Likely Lucien TEAM OPPONENTS  * FIELD GOALS 1- Gostkowski 0/ TEAM 0/ OPPONENTS 0/ Gostkowski: (43G,56N) (55G)	83  No.  1 1 3  Yds F 691 46 731 45  Ret FC 7 2 2 0 1 0 2 9 2  No.  7 5 1 1 15 11 19 20-29 0 1/ 1 0 1/ 1 0 1/ 1 0 3/ 3 (38G,516	1098  Yds  18  18  54  Yg   65.1 38  65.7 39  70  70  70  70  71  70  70  70  70  70	13.2  Avg 18.0 18.0 18.0 18.0 18.0 18.0 18.0 18.0	18 18 39 1n Lg 5 57 2 58 2 58 32 4 0 32 41 27 24 29 17 16 29 25 19 50 4 2/ 4 2/ 1 0/5G,45	TD 0 0 1 B 0 0 0 0 TD 0 0 0 0 0 0 0 0 0 0 0 0 0 0
TEAM OPPONENTS  * SCORING TD-Ru- Gostkowski 0 0 Carr 2 0 Foster 2 1 Hogan 2 0 Gillislee 1 1 Brissett 1 1 Burkhead 1 0 C. Hollister 1 0 J. Hollister 1 0 Maye 1 0 TEAM 13 3 OPPONENTS 15 6 2-Pt Conv: Gillislee, SACKS: Branch 1, Gris TM 4, OPP 8 FUM/LOST: Brissett 1/ Foster 1/1, Garoppolo G. Gronkowski 1/1, J.	Q1 Q2 Q3  34 27 17 24 44 38  Pa-Rt K-PAT  0 0 11/12 2 0 1 0 2 0 0 0 0 1 1 0 1 0 1 0 1 0 1 0 1 0 1 0 1	Q4 OT PTS  37 0 115 20 0 126  FG S PTS  8/ 9 0 35 0 12 0 12 0 12 0 8 0 6 0 6 0 6 0 6 0 6 0 6 0 6 0 6 0 7/ 9 0 126 P 0-0 1, Kilgo 1,	* INTERCEPTIONS  Rowe TEAM OPPONENTS  * PUNTING NO R. Allen 15 OPPONENTS 16  * PUNT RETURNS C. Jones Likely Coleman TEAM OPPONENTS  * KICKOFF RETURNS C. Jones Likely Lucien TEAM OPPONENTS  * FIELD GOALS 1- Gostkowski 0/ TEAM 0/ OPPONENTS 0/ Gostkowski: (43G,56N) (55G) TM: (43G,56N) (38G,51G,	83  No.  1 1 3  Yds F 691 46 731 45  Ret FC 7 2 2 0 10 2 9 2  No.  7 5 1 1 15 11 19 20-25 0 1/ 1 0 1/ 1 0 3/ 3 (38G,516 ,42G) (466	1098  Yds  18  18  18  18  54  Yg N  51  38  57  79  70  70  70  70  70  70  70  70  7	13.2  Avg 18.0 18.0 18.0 18.0 18.0 18.0 18.0 18.0	18 18 39 18 5 57 5 57 2 58 32 4 0 32 41 00000 27 24 29 17 16 29 25 9 50 4 2/ 4 2/ 1 0/ 56, 45 556)	TD 0 0 1 B 0 0 0 0 0 0 0 0 0 0 0 0 0 0 0 0
* SCORE BY PERIODS TEAM OPPONENTS * SCORING TD-Ru- Gostkowski 0 0 Carr 2 0 Foster 2 1 Hogan 2 0 Gillislee 1 1 Brissett 1 1 Burkhead 1 0 C. Hollister 1 0 J. Hollister 1 0 Lucien 1 0 Maye 1 0 TEAM 13 3 OPPONENTS 15 6 2-Pt Conv: Gillislee, SACKS: Branch 1, Gris TM 4, OPP 8 FUM/LOST: Brissett 1/ Foster 1/1, Garoppolc G. Gronkowski 1/1, J. O'Shaughnessy 1/0	Q1 Q2 Q3  34 27 17  24 44 38  Pa-Rt K-PAT  0 0 11/12  2 0  1 0  2 0  0 0  1 0  1 0  1 0  1	Q4         OT         PTS           37         0         115           20         0         126           FG         S         PTS           8/9         0         35           0         12         0         12           0         12         0         8           0         6         0         6           0         6         0         6           0         6         0         6           8/9         0         115         7/9         0         126           P         0-0         1         Kilgo         1         1         1/0 <td>* INTERCEPTIONS  Rowe TEAM OPPONENTS  * PUNTING NO R. Allen 15 TEAM 15 OPPONENTS 16  * PUNT RETURNS C. Jones Likely Coleman TEAM OPPONENTS  * KICKOFF RETURNS C. Jones Foster Lewis Likely Lucien TEAM OPPONENTS  * FIELD GOALS 1- Gostkowski 0/ TEAM 0/ OPPONENTS  * FIELD GOALS 1- Gostkowski: (43G,56N) (55G) TM: (43G,56N) (38G,51G,0PP: (27G,50N,53N) (316)</td> <td>83  No.  1 1 3  Yds F 691 46 731 45  Ret FC 7 2 2 0 1 0 2 0 1 0 10 2 9 2  No.  7 5 1 1 15 11 19 20-25 0 1/ 1 0 3/ 3 (38G,51G ,42G) (46G,35G) ()</td> <td>1098  Yds  18  18  18  5.1 38  5.1 38  6.7 39  70  70  70  71  70  70  70  70  70  70</td> <td>13.2  Avg 18.0 18.0 18.0 18.0 18.0 18.0 18.0 18.0</td> <td>18 18 39 18 18 39 17 19 55 57 55 32 4 0 32 41 29 17 16 29 25 19 4 2/ 4 2/ 1 0/ 56 6,48</td> <td>TD 0 0 1 B 0 0 0 0 0 0 0 0 0 0 0 0 0 0 0 0</td>	* INTERCEPTIONS  Rowe TEAM OPPONENTS  * PUNTING NO R. Allen 15 TEAM 15 OPPONENTS 16  * PUNT RETURNS C. Jones Likely Coleman TEAM OPPONENTS  * KICKOFF RETURNS C. Jones Foster Lewis Likely Lucien TEAM OPPONENTS  * FIELD GOALS 1- Gostkowski 0/ TEAM 0/ OPPONENTS  * FIELD GOALS 1- Gostkowski: (43G,56N) (55G) TM: (43G,56N) (38G,51G,0PP: (27G,50N,53N) (316)	83  No.  1 1 3  Yds F 691 46 731 45  Ret FC 7 2 2 0 1 0 2 0 1 0 10 2 9 2  No.  7 5 1 1 15 11 19 20-25 0 1/ 1 0 3/ 3 (38G,51G ,42G) (46G,35G) ()	1098  Yds  18  18  18  5.1 38  5.1 38  6.7 39  70  70  70  71  70  70  70  70  70  70	13.2  Avg 18.0 18.0 18.0 18.0 18.0 18.0 18.0 18.0	18 18 39 18 18 39 17 19 55 57 55 32 4 0 32 41 29 17 16 29 25 19 4 2/ 4 2/ 1 0/ 56 6,48	TD 0 0 1 B 0 0 0 0 0 0 0 0 0 0 0 0 0 0 0 0
* SCORE BY PERIODS TEAM OPPONENTS  * SCORING TD-Ru- Gostkowski 0 0 Carr 2 0 Foster 2 1 Hogan 2 0 Gillislee 1 1 Brissett 1 1 Burkhead 1 0 C. Hollister 1 0 J. Hollister 1 0 Lucien 1 0 Maye 1 0 TEAM 13 3 OPPONENTS 15 6 2-Pt Conv: Gillislee, SACKS: Branch 1, Gris TM 4, OPP 8 FUM/LOST: Brissett 1/ Foster 1/1, Garoppolo G. Gronkowski 1/1, J. O'Shaughnessy 1/0	Q1 Q2 Q3  34 27 17 24 44 38  Pa-Rt K-PAT  0 0 11/12 2 0 1 0 2 0 0 0 0 1 1 0 1 0 1 0 1 0 1 0 1 0 1 0 1	Q4         OT         PTS           37         0         115           20         0         126           FG         S         PTS           8/9         0         35           0         12         0         12           0         12         0         8           0         6         0         6           0         6         0         6           8/9         0         115         7/9         0         126           P         0-0         1         Kilgo         1,         1/0,           1/0,	* INTERCEPTIONS  Rowe TEAM OPPONENTS  * PUNTING NO R. Allen 15 OPPONENTS 16  * PUNT RETURNS C. Jones Likely Coleman TEAM OPPONENTS  * KICKOFF RETURNS C. Jones Foster Lewis Likely Lucien TEAM OPPONENTS  * FIELD GOALS 1- Gostkowski 0/ TEAM 0/ OPPONENTS 0/ Gostkowski: (43G,56N) (55G) TM: (43G,56N) (38G,51G, OPP: (27G,50N,53N) (310 Yds/Att TD TD% Int	83  No.  1 1 3 . Yds F 691 46 691 46 731 45  Ret FC 7 2 2 0 10 2 9 2  No.  7 5 1 1 1 15 11 19 20-25 0 1/ 1 0 3/ 3 (38G,516 ,42G) (46 G,35G) () Int% Lor	1098  Yds  18  18  54  Nog 16  5.1 38  5.7 39  C Yds  7.0 0  7.0	13.2  Avg 18.0 18.0 18.0 18.0 18.0 0.6 18.0 0.6 19.0 0.6 19.0 0.6 19.0 10.1 19.1 21.2 29.0 17.0 16.0 20.1 19.9 39.40-4 1.4/ 3.1/ (46G,2 6,45G)(31G,27	18 18 18 39 17 5557 557 258 1000 32 4 0 32 4 29 17 16 29 17 16 29 25 4 2/ 4 2/ 10 6 55G, 456 6 7 8 8 18 18 18 18 18 18 18 18 18 18 18 18	TD 0 0 1 B 0 0 0 0 0 0 0 0 0 0 0 0 0 0 0 0
* SCORE BY PERIODS TEAM OPPONENTS  * SCORING TD-Ru- Gostkowski 0 0 Carr 2 0 Foster 2 1 Hogan 2 0 Gillislee 1 1 Brissett 1 1 Burkhead 1 0 C. Hollister 1 0 Lucien 1 0 Maye 1 0 TEAM 13 3 OPPONENTS 15 6 2-Pt Conv: Gillislee, SACKS: Branch 1, Gris TM 4, OPP 8 FUM/LOST: Brissett 1/ Foster 1/1, Garoppolo G. Gronkowski 1/1, J. O'Shaughnessy 1/0	Q1 Q2 Q3  34 27 17 24 44 38  Pa-Rt K-PAT  0 0 11/12 2 0 1 0 2 0 0 0 0 1 1 0 1 0 1 0 1 0 1 0 1 0 1 0 1	Q4         OT         PTS           37         0         115           20         0         126           FG         S         PTS           8/9         0         35           0         12           0         12           0         8           0         6           0         6           0         6           8/9         0           15         7/9           15         7/9           16         10           17         10           10         10           10         10           10         10           11         10           12         10           12         10           13         10           14         10           15         10           15         10           16         10           17         10           10         10           10         10           10         10           11         10           12         10	* INTERCEPTIONS  Rowe TEAM OPPONENTS  * PUNTING NO R. Allen 15 TEAM 15 OPPONENTS 16  * PUNT RETURNS C. Jones Likely Coleman TEAM OPPONENTS  * KICKOFF RETURNS C. Jones Lewis Likely Lucien TEAM OPPONENTS  * FIELD GOALS 1- Gostkowski 0/ OPPONENTS 0/ Gostkowski: (43G,56N) (55G) TM: (43G,56N) (38G,51G, OPP: (27G,50N,53N) (310  Yds/Att TD TD% Int. 3 7.35 3 4.8 1	83  No.  1 1 3 . Yds # 691 46 691 46 731 45  Ret FC 7 2 2 0 10 2 9 2  No.  7 5 1 1 15 11 19 20-25 0 1/ 1 0 3/ 3 (38G,516 ,42G) (46 G,35G) () Int% Lor 1.6 38	1098  Yds  18  18  54  Avg 16  6.1 38  6.7 39  C Yds  71  70  71  71  72  73  74  75  76  77  76  77  77  77  77  77  77	13.2  Avg 18.0 18.0 18.0 18.0 18.0 18.0 18.0 18.0	18 18 39 1n Lg 5 57 2 58 Long 32 4 0 32 41 00 32 41 29 17 16 29 25 19 50 4 2/ 1 0/ 5G, 456 55G) G, 48G Rati 100	TD 0 0 1
* SCORE BY PERIODS TEAM OPPONENTS  * SCORING TD-Ru- Gostkowski 0 0 Carr 2 0 Foster 2 1 Hogan 2 0 Gillislee 1 1 Brissett 1 1 Burkhead 1 0 C. Hollister 1 0 J. Hollister 1 0 Lucien 1 0 Maye 1 0 TEAM 13 3 OPPONENTS 15 6 2-Pt Conv: Gillislee, SACKS: Branch 1, Gris TM 4, OPP 8 FUM/LOST: Brissett 1/ Foster 1/1, Garoppolo G. Gronkowski 1/1, J. O'Shaughnessy 1/0  * PASSING Garoppolo Brissett	Q1 Q2 Q3  34 27 17 24 44 38  Pa-Rt K-PAT  0 0 11/12 2 0 1 0 2 0 0 0 0 1 0 1 0 1 0 1 0 1 0 1 0 1 0 1 0	Q4         OT         PTS           37         0         115           20         0         126           FG         S         PTS           8/9         0         35           0         12           0         12           0         8           0         6           0         6           0         6           8/9         0           17/9         0           12         0           8/9         0           15/7/9         0           12         0           8/9         0           15/7/9         0           11/0         1           11/0         1           11/0         1           11/0         1           12         0           13/9         0           14         463           15/9         0           15/9         0           15/9         0           15/9         0           15/9         0           15/9         0           15/9         0	* INTERCEPTIONS  Rowe TEAM OPPONENTS  * PUNTING NO R. Allen 15 OPPONENTS 16  * PUNT RETURNS C. Jones Likely Coleman TEAM OPPONENTS  * KICKOFF RETURNS C. Jones Likely Lucien TEAM OPPONENTS  * FIELD GOALS TEAM OPPONENTS  * FIELD GOALS (43G,56N) (55G) TM: (43G,56N) (38G,51G, OPP: (27G,50N,53N) (310) Yds/Att TD TD* Int. 3 7.35 3 4.8 1 1 7.50 4 6.5 1	83  No.  1 1 3  . Yds # 691 46 691 46 731 45  Ret FC 7 2 2 0 1 0 2 9 2  No.  7 5 1 1 15 11 19 20-29 0 1/ 1 0 3/ 3 (38G,516 ,42G) (46 G,35G) () Inth Lor 1.6 38 1.6 45	1098  Yds  18  18  54  Solve Property of the control of the contro	13.2  Avg 18.0 18.0 18.0 18.0 18.0 18.0 19.0 19.0 19.0 19.0 19.1 19.1 21.2 29.0 17.0 16.0 20.1 19.9 39 40-4 1 4/ 3 1/ (46G,27 31G,27 31G,27 31K/Lost 1/ 18	18 18 39 1n Lg 5 57 2 58 Long 32 4 0 32 41 cong 27 24 29 17 16 29 25 9 50 4 2/ 4 2/ 1 0/ 5G, 456 55G) 6G, 48G CRati 100. 103.	TD 0 0 1 B 0 0 0 0 0 0 0 0 0 0 0 0 0 0 0 0
* SCORE BY PERIODS TEAM OPPONENTS  * SCORING TD-Ru- Gostkowski 0 0 Carr 2 0 Foster 2 1 Hogan 2 0 Gillislee 1 1 Brissett 1 1 Burkhead 1 0 C. Hollister 1 0 Lucien 1 0 Maye 1 0 TEAM 13 3 OPPONENTS 15 6 2-Pt Conv: Gillislee, SACKS: Branch 1, Gris TM 4, OPP 8 FUM/LOST: Brissett 1/ Foster 1/1, Garoppolo G. Gronkowski 1/1, J. O'Shaughnessy 1/0	Q1 Q2 Q3  34 27 17 24 44 38  Pa-Rt K-PAT  0 0 11/12 2 0 1 0 2 0 0 0 0 1 0 1 0 1 0 1 0 1 0 1 0 1 0 1 0	Q4         OT         PTS           37         0         115           20         0         126           FG         S         PTS           8/9         0         35           0         12           0         12           0         8           0         6           0         6           0         6           8/9         0           17/9         0           12         0           8/9         0           15/7/9         0           12         0           8/9         0           15/7/9         0           11/0         1           11/0         1           11/0         1           11/0         1           12         0           13/9         0           14         463           15/9         0           15/9         0           15/9         0           15/9         0           15/9         0           15/9         0           15/9         0	* INTERCEPTIONS  Rowe TEAM OPPONENTS  * PUNTING NO R. Allen 15 OPPONENTS 16  * PUNT RETURNS C. Jones Likely Coleman TEAM OPPONENTS  * KICKOFF RETURNS C. Jones Likely Lucien TEAM OPPONENTS  * FIELD GOALS 1- Gostkowski 0/ TEAM 0/ OPPONENTS  * FIELD GOALS 1- Gostkowski (43G,56N) (55G) TM: (43G,56N) (38G,51G, OPP: (27G,50N,53N) (31G) Yds/Att TD TD% Int 3 7.35 3 4.8 1 1 7.50 4 6.5 1 1 10.04 3 12.5 1	83  No.  1 1 3 . Yds # 691 46 691 46 731 45  Ret FC 7 2 2 0 10 2 9 2  No.  7 5 1 1 15 11 19 20-25 0 1/ 1 0 3/ 3 (38G,516 ,42G) (46 G,35G) () Int% Lor 1.6 38	1098  Yds  18  18  54  Yg 18  5.1 38  5.7 39  78  78  71  78  78  78  78  78  78  78	13.2  Avg 18.0 18.0 18.0 18.0 18.0 18.0 18.0 18.0	18 18 39 1n Lg 5 57 2 58 Long 32 4 0 32 41 00 32 41 29 17 16 29 25 19 50 4 2/ 1 0/ 5G, 456 55G) G, 48G Rati 100	TD 0 0 1 B 0 0 0 0 0 0 0 0 0 0 0 0 0 0 0 0



## **2017 FINAL PRESEASON DEFENSIVE STATISTICS**

Tackle Statistics based on Play-by-Play

PLAYER	T/	ACKLES	3		SACKS		IN	TERCE	PTIC	NS		FUMBLES				SP	. TEA	MS	SP. TEAMS		
Name	TT	UT	Α	s	Yds	QH	Int	Yds	TD	PD	FF	FR	Yds	TD	TT	UT	Α	FF	FR		
Damarius Travis	19	13	6	0.0	0.0	1	0	0	0	0	1	1	0	0	0	0	0	0	0		
Jonathan Freenv	18	9	9	0.0	0.0	1	0	0	0	1	0	0	0	0	0	0	0	0	0		
Darius Kilgo	15	6	9	1.0	1.0	1	0	0	0	0	0	0	0	0	0	0	0	0	0		
Trevor Bates	13	7	6	0.0	0.0	0	0	0	0	0	0	0	0	0	2	2	0	0	0		
Jordan Richards	11	5	6	0.0	0.0	0	0	0	0	0	0	1	0	0	1	0	1	0	0		
Woodrow Hamilton	10	4	6	0.0	0.0	0	0	0	0	0	0	0	0	0	0	0	0	0	0		
Justin Coleman	9	5	4	0.0	0.0	0	0	0	0	2	0	0	0	0	2	2	0	0	0		
David Harris	9	5	4	0.0	0.0	0	0	0	0	1	0	0	0	0	0	0	0	0	0		
Cyrus Jones	9	6	3	0.0	0.0	0	0	0	0	0	0	0	0	0	0	0	0	0	0		
Jason Thompson	9	5	4	0.0	0.0	0	0	0	0	0	0	0	0	0	1	0	1	0	0		
Kenny Moore II	9	7	2	0.0	0.0	0	0	0	0	1	0	0	0	0	2	2	0	0	0		
Harvey Langi	8	5	3	0.0	0.0	0	0	0	0	0	0	0	0	0	4	3	1	0	0		
Geneo Grissom	8	2	6	1.0	6.0	1	0	0	0	0	0	0	0	0	1	0	1	0	0		
David Jones	8	7	1	0.0	0.0	0	0	0	0	0	0	0	0	0	0	0	0	0	0		
Elandon Roberts	7	3	4	0.0	0.0	0	0	0	0	0	0	0	0	0	1	1	0	0	0		
D.J. Killings	7	6	1	0.0	0.0	0	0	0	0	1	0	0	0	0	0	0	0	0	0		
Josh Augusta	6	1	5	0.0	0.0	0	0	0	0	0	0	0	0	0	0	0	0	0	0		
Alan Branch	6	4	2	1.0	4.0	1	0	0	0	2	0	0	0	0	0	0	0	0	0		
Malcolm Butler	6	6	0	0.0	0.0	0	0	0	0	0	1	0	0	0	0	0	0	0	0		
Will Likely	6	4	2	0.0	0.0	0	0	0	0	1	0	0	0	0	0	0	0	0	0		
Malcom Brown	5	2	3	0.0	0.0	0	0	0	0	0	0	0	0	0	0	0	0	0	0		
Patrick Chung	5	2	3	0.0	0.0	0	0	0	0	2	0	0	0	0	1	1	0	0	0		
Nick Usher	5	3	2	0.0	0.0	0	0	0	0	0	0	0	0	0	0	0	0	0	0		
Vincent Valentine	4	1	3	0.0	0.0	0	0	0	0	0	0	0	0	0	0	0	0	0	0		
Lawrence Guy	4	4	0	1.0	7.0	2	0	0	0	0	0	0	0	0	0	0	0	0	0		
Eric Rowe	4	3	1	0.0	0.0	0	1	18	0	2	0	0	0	0	0	0	0	0	0		
Caleb Kidder	3	1	2	0.0	0.0	0	0	0	0	0	0	0	0	0	0	0	0	0	0		
Devin McCourty	3	2	1	0.0	0.0	0	0	0	0	0	0	0	0	0	0	0	0	0	0		
Adam Butler	3	2	1	0.0	0.0	3	0	0	0	0	0	0	0	0	0	0	0	0	0		
Jonathan Jones	3	3	0	0.0	0.0	0	0	0	0	0	0	0	0	0	1	0	1	0	0		
Kyle Van Noy	3	3	0	0.0	0.0	0	0	0	0	0	0	0	0	0	0	0	0	0	0		
Brooke Ellis	3	2	1	0.0	0.0	0	0	0	0	0	0	0	0	0	0	0	0	0	0		
Deatrich Wise, Jr.	2	0	2	0.0	0.0	0	0	0	0	0	0	0	0	0	0	0	0	0	0		
David Jones	2	0	2	0.0	0.0	0	0	0	0	0	0	0	0	0	0	0	0	0	0		
Trey Flowers	2	1	1	0.0	0.0	0	0	0	0	0	0	0	0	0	0	0	0	0	0		
Stephon Gilmore	2	1	1	0.0	0.0	0	0	0	0	2	0	0	0	0	0	0	0	0	0		
Duron Harmon	1	1	0	0.0	0.0	0	0	0	0	0	0	0	0	0	0	0	0	0	0		
Devin McCourty	1	1	0	0.0	0.0	0	0	0	0	0	0	0	0	0	0	0	0	0	0		
Kony Ealy	1	1	0	0.0	0.0	1	0	0	0	0	0	0	0	0	0	0	0	0	0		
Jacob Hollister	0	0	0	0.0	0.0	0	0	0	0	0	0	0	0	0	2	2	0	0	0		
Joe Cardona	0	0	0	0.0	0.0	0	0	0	0	0	0	0	0	0	1	1	0	0	0		
Sam Cotton	0	0	0	0.0	0.0	0	0	0	0	0	0	0	0	0	1	0	1	0	0		
Ryan Allen	0	0	0	0.0	0.0	0	0	0	0	0	0	0	0	0	1	1	0	0	0		
Brandon King	0	0	0	0.0	0.0	0	0	0	0	0	0	0	0	0	1	1	0	0	0		
	249	143	106	4.0	18.0	11	1	18	0	15	2	2	0	0	22	16	6	0	0		

FUMBLES - LOST (7-4)									
		Own							
	No.	Lost	Rec	O.B.					
Jacoby Brisett	1	1	0	1					
Justin Coleman	1	0	0	0					
D.J. Foster	1	1	0	0					
Jimmy Garoppolo	1	1	0	0					
Glenn Gronkowski	1	1	0	0					
Jacob Hollister	1	0	0	1					
James O'Shaughnessy	1	0	0	1					
Kenny Moore II	0	0	1	0					
	7	4	1	3					

TT-Total Tackles	Int/Yds-Interceptions/Yards Returned	
UT-Unassisted Tackles	PD-Passes Defensed	
A-Assisted Tackles	FF-Forced Fumbles	

	 	 <u> </u>
İ		

BLO	BLOCKED KICKS						
	XP	FG	Р				
Totals	0	0	0				



## **2017 NEW ENGLAND PATRIOTS ROSTER**

AS OF SEPTEMBER 4, 2017

ΔI	DΗΔ	RETTC	AI R	OSTE	D

#	NAME	POS	HT	WT	BORN	ΥR	COLLEGE	H.S. HOMETOWN
83	Allen, Dwayne	TE	6-3	265	2/24/1990	6	Clemson	Fayetteville, N.C.
6	Allen, Ryan	Р	6-2	220	2/28/1990	5	Louisiana Tech	Salem, Ore.
80	Amendola, Danny	WR	5-11	190	11/2/1985	9	Texas Tech	The Woodlands, Texas
60	Andrews, David	С	6-3	295	7/10/1992	3	Georgia	Johns Creek, Ga.
29	Bademosi, Johnson	СВ	6-0	206	7/23/1990	6	Stanford	Silver Springs, Md.
12	Brady, Tom	QB	6-4	225	8/3/1977	18	Michigan	San Mateo, Calif.
97	Branch, Alan	DL	6-6	350	12/29/1984	11	Michigan	Rio Ranch. N.M.
90	Brown, Malcom	DL	6-2	320	2/2/1994	3	Texas	Brenham, Texas
34	Burkhead, Rex	RB	5-10	210	7/2/1990	5	Nebraska	Plano, Texas
70	Butler, Adam	DL	6-5	300	4/12/1994	R	Vanderbilt	Duncanville, Texas
21	Butler, Malcolm	СВ	5-11	190	3/2/1990	4	West Alabama	Vicksburg, Miss.
61	Cannon, Marcus	OL	6-6	335	5/6/1988	7	Texas Christian	Odessa, Texas
49	Cardona, Joe	LS	6-3	245	4/16/1992	3	Navy	El Cajon, Calif.
23	Chung, Patrick	S	5-11	215	8/19/1987	9	Oregon	Rancho Cucamonga, Calif.
14	Cooks, Brandin	WR	5-10	189	9/25/1993	4	Oregon State	Stockton, Calif.
74	Croston, Cole	OL	6-5	315	12/25/1993	R	lowa	Sergeant Bluff, Iowa
46	Develin, James	FB	6-3	255	7/23/1988	5	Brown	Gilbertsville, Pa.
13	Dorsett, Phillip	WR	5-10	185	1/5/1993	3	Miami (Fla.)	Ft. Lauderdale, Fla.
43	Ebner, Nate	DB	6-0	220	12/14/1988	6	Ohio State	Dublin, Ohio
71	Fleming, Cameron	OL	6-6	320	9/3/1992	4	Stanford	Houston, Texas
59	Flowers, Marquis	LB	6-3	250	2/16/1992	4	Arizona	Phoenix, Ariz.
98	Flowers, Trey	DL	6-2	265	8/16/1993	3	Arkansas	Huntsville, Al.
10	Garoppolo, Jimmy	QB	6-2	225	11/2/1991	4	Eastern Illinois	Arlington, III.
35	Gillislee, Mike	RB	5-11	219	11/1/1990	5	Florida	DeLand, Fla.
24	Gilmore, Stephon	CB	6-1	190	9/19/1990	6	South Carolina	Rock Hill, S.C.
3	Gostkowski, Stephen	K	6-1	215	1/28/1984	12	Memphis	Madison, Miss.
87	Gronkowski, Rob	TE	6-6	265	5/14/1989	8	Arizona	Pittsburgh, Pa.
93	Guy, Lawrence	DL	6-4	305	3/17/1990	7	Arizona State	Las Vegas, Nev.
30	Harmon, Duron	DB	6-1	205	1/24/1991	5	Rutgers	Magnolia, Del.
45	Harris, David	LB	6-2	250	1/21/1984	11	Michigan	Grand Rapids, Mich.
54	Hightower, Dont'a	LB	6-3	265	3/12/1990	6	Alabama	Lewisburg, Tenn.
15	Hogan, Chris	WR	6-1	210	10/24/1988	5	Monmouth	Wykoff, N.J.
47	Hollister, Jacob	TE	6-4	239		R	Wyoming	Bend, Ore.
31	Jones, Jonathan	DB	5-10	190	11/18/1993	2	Auburn	Carrollton, Ga.
	,				9/20/1993			,
36	King, Brandon	DB	6-2	220	6/8/1993	3	Auburn	Alabaster, Ala.
48	Langi, Harvey	LB	6-2 5-8	252	9/24/1992	R 6	Brigham Young	South Jordan, Utah
33	Lewis, Dion	RB		195	9/27/1990	4	Pittsburgh	Blairstown, N.J.
55	Marsh, Cassius	DE	6-4	245	7/7/1992		UCLA	Westlake Village, Calif.
69	Mason, Shaq	OL	6-1	310	8/28/1993	3	Georgia Tech	Columbia, Tenn.
58	McClellin, Shea	LB	6-3	250	8/1/1989	6	Boise State	Marsing, Idaho
32	McCourty, Devin	DB	5-10	195	8/13/1987	8	Rutgers	Montvale, N.J.
19	Mitchell, Malcolm	WR	6-1	200	7/20/1993	2	Georgia	Valdosta, Ga.
37	Richards, Jordan	DB	5-11	210	1/21/1993	3	Stanford	Folsom, Calif.
52	Roberts, Elandon	LB	6-0	235	4/22/1994	2	Houston	Port Arthur, Texas
25	Rowe, Eric	DB	6-1	205	10/3/1992	3	Utah	Klein, Texas
18	Slater, Matthew	WR	6-0	205	9/9/1985	10	UCLA	Anaheim, Calif.
77	Solder, Nate	Т	6-8	325	4/12/1988	7	Colorado	Buena Vista, Colo.
62	Thuney, Joe	OL	6-5	305	11/18/1992	2	North Carolina State	Centerville, Ohio
99	Valentine, Vincent	DT	6-3	320	2/23/1994	2	Nebraska	Edwardsville, Ill.
53	Van Noy, Kyle	LB	6-3	243	3/26/1991	4	Brigham Young	Reno, Nev.
68	Waddle, LaAdrian	OL	6-6	315	7/21/1991	5	Texas Tech	Columbus, Texas

#### NUMERICAL ROSTER

#	NUMERICAL ROSTER	200
	NAME	POS
3	Stephen Gostkowski	K
6	Ryan Allen	Р
10	Jimmy Garoppolo	QB
12	Tom Brady	QB
13	Phillip Dorsett	WR
14	Brandin Cooks	WR
15	Chris Hogan	WR
18	Matthew Slater	WR
19	Malcolm Mitchell	WR
21	Malcolm Butler	СВ
23	Patrick Chung	S
24	Stephon Gilmore	CB
25	Eric Rowe	DB
28	James White	RB
29	Johnson Bademosi	CB
30	Duron Harmon	DB
31	Jonathan Jones	DB
32	Devin McCourty	DB
33	Dion Lewis	RB
34	Rex Burkhead	RB
35	Mike Gillislee	RB
36	Brandon King	DB
37	Jordan Richards	DB
43	Nate Ebner	DB
45	David Harris	LB
46	James Develin	FB
47	Jacob Hollister	TE
48	Harvey Langi	LB
49	Joe Cardona	LS
52	Elandon Roberts	LB
53	Kyle Van Noy	LB
54	Dont'a Hightower	LB
55	Cassius Marsh	DE
58	Shea McClellin	LB
59	Marquis Flowers	LB
60	David Andrews	C
61	Marcus Cannon	OL
62	Joe Thuney	OL
68	LaAdrian Waddle	OL
69	Shaq Mason	OL
70	Adam Butler	DL
71	Cameron Fleming	OL
74	Cole Croston	OL
77	Nate Solder	Т
80	Danny Amendola	WR
83	Dwayne Allen	TE
87	Rob Gronkowski	TE
90	Malcom Brown	DL
91	Deatrich Wise, Jr.	DL
93	Lawrence Guy	DL
97	Alan Branch	DL
98	Trey Flowers	DL
99	Vincent Valentine	DT

#### PRACTICE SQUAD

White, James

Wise, Jr., Deatrich

RB

6-5 271

PKAC	LITCE SQUAD							
#	NAME	POS	HT	WT	BORN	YR	COLLEGE	H.S. HOMETOWN
44	Bates, Trevor	LB	6-2	247	8/28/1993	1	Maine	Westbrooke, Me.
64	Ferentz, James	OL	6-2	285	6/5/1989	3	Iowa	Iowa City, Iowa
27	Foster, D.J.	RB	6-0	195	11/22/1993	2	Arizona State	Scottsdale, Ariz.
92	Grissom, Geneo	DL	6-4	265	6/4/1992	3	Oklahoma	Hutchinson,, Kan.
81	Hollister, Cody	WR	6-4	209	11/18/1993	R	Arkansas	Bend, Oreg.
26	Jones, David	DB	6-3	210	12/4/1993	R	Richmond	St. Petersburg, Fla.
75	Karras, Ted	OL	6-4	305	3/15/1993	2	Illinois	Indianapolis, Ind.
96	Kilgo, Darius	DL	6-3	319	12/14/1991	3	Maryland	Matthews, N.C.
39	Travis, Damarius	DB	6-2	215	4/19/1994	R	Minnesota	Pensacola, Fla.

7/26/1994

4 Wisconsin

R Arkansas

Ft. Lauderdale, Fla.

Carrollton, Texas

5-10 205 2/3/1992

PRACTICE SQUAD	
----------------	--

	PRACTICE SQUAD	
#	NAME	POS
26	David Jones	DB
27	D.J. Foster	RB
39	Damarius Travis	DB
44	Trevor Bates	LB
64	James Ferentz	OL
75	Ted Karras	OL
81	Cody Hollister	WR
92	Geneo Grissom	DL
96	Darius Kilgo	DL

#### RESERVE/INJURED LIST

#	NAME	POS	HT	WT	BORN	YR	COLLEGE	H.S. HOMETOWN
11	Edelman, Julian	WR	5-10	200	5/22/1986	9	Kent State	Redwood City, Calif.
41	Jones, Cyrus	CB	5-10	200	11/29/1993	2	Alabama	Baltimore, Md.
95	Rivers, Derek	DE	6-5	250	5/9/1994	R	Youngstown State	Kinston, N.C.
59	Vereen, Corey	DL	6-2	249	6/15/1995	R	Tennessee	Winter Garden, Fla.

#### RESERVE/INJURED LIST

	LOCK V L / INJURED	LIJI
#	NAME	POS
11	Julian Edelman	WR
41	Cyrus Jones	CB
59	Corey Vereen	DL
95	Derek Rivers	DE

#### RESERVE/NON-FOOTBALL INJURY

_	RESERVE/ NON-FOOTBALL INJURY											
	#	NAME	POS	HT	WT	BORN	YR	COLLEGE	H.S. HOMETOWN			
	51	Davis, Keionta	DL	6-4	260	3/1/1994	R	Tennessee-Chattanooga	Chattanooga, Tenn.			
	76	Jelks, Andrew	OL	6-6	307	12/6/1993	R	Vanderbilt	Paris, Tenn.			

#### RESERVE/NON-FOOTBALL INJURY # NAME PO

#	NAME	POS
51	Keionta Davis	DL
76	Andrew Jelks	OL

#### RESERVE/NON-FOOTBALL ILLNESS

	RESERVE/NON 1 GOTBALL TELNESS										
#	NAME	POS	HT	WT	BORN	YR	COLLEGE	H.S. HOMETOWN			
63	Garcia, Tony	OL	6-7	302	12/10/1993	R	Troy	Riverdale, Ga.			

#### RESERVE/NON-FOOTBALL ILLNESS

#	NAME	POS
63	Tony Garcia	OL

#### HEAD COACH: BILL BELICHICK

ASSISTANTS: Steve Belichick, Safeties; Josh Boyer, Cornerbacks; Moses Cabrera, Head Strength and Conditioning; Nick Caley, Tight Ends; Brendan Daly, Defensive Line; Ivan Fears, Running Backs; Brian Flores, Linebackers; James Hardy, Assistant Strength and Conditioning; Joe Judge, Special Teams; Josh McDaniels, Offensive Coordinator/Quarterbacks; Chad O'Shea, Wide Receivers; Matt Patricia, Defensive Coordinator; Dante Scarnecchia, Offensive Line; Jerry Schuplinski, Assistant Quarterbacks; Ray Ventrone, Asst. Special Teams.

	•			Se	ptember -	4, 2017		
#	NAME	POS	HT	WT	AGE	YR	COLLEGE	HOW ACQ.
3	Stephen Gostkowski	K	6-1	215	33	12	Memphis	D4b-06
6	Ryan Allen	Р	6-2	220	27	5	Louisiana Tech	FA-13
10	Jimmy Garoppolo	QB	6-2	225	25	4	Eastern Illinois	D2-14
12	Tom Brady	QB	6-4	225	40	18	Michigan	D6b-00
13	Phillip Dorsett	WR	5-10	185	24	3	Miami (Fla.)	TR (IND)-17
14	Brandin Cooks	WR	5-10	189	23	4	Oregon State	TR (NO)-17
15	Chris Hogan	WR	6-1	210	28	5	Monmouth	RFA (BUF)-16
18	Matthew Slater	WR	6-0	205	31	10	UCLA	D5-08
19	Malcolm Mitchell	WR	6-1	200	24	2	Georgia	D4-16
21	Malcolm Butler	CB	5-11	190	27	4	West Alabama	FA-14
23	Patrick Chung	S	5-11	215	30	9	Oregon	FA-13
24	Stephon Gilmore	СВ	6-1	190	26	6	South Carolina	UFA (BUF)-17
25	Eric Rowe	DB	6-1	205	24	3	Utah	TR (PHI)-16
28	James White	RB	5-10	205	25	4	Wisconsin	D4b-14
29	Johnson Bademosi	СВ	6-0	206	27	6	Stanford	TR (DET)-17
30	Duron Harmon	DB	6-1	205	26	5	Rutgers	D3b-13
31	Jonathan Jones	DB	5-10	190	23	2	Auburn	FA-16
32	Devin McCourty	DB	5-10	195	30	8	Rutgers	D1-10
33	Dion Lewis	RB	5-8	195	26	6	Pittsburgh	FA-15
34	Rex Burkhead	RB	5-10	210	27	5	Nebraska	UFA (CIN)-17
35	Mike Gillislee	RB	5-11	219	26	5	Florida	RFA (BUF)-17
36	Brandon King	DB	6-2	220	24	3	Auburn	FA-15
37	Jordan Richards	DB	5-11	210	24	3	Stanford	D2-15
43	Nate Ebner	DB	6-0	220	28	6	Ohio State	D6-12
45	David Harris	LB	6-2	250	33	11	Michigan	FA-17
46	James Develin	FB	6-3	255	29	5	Brown	FA-12
47	Jacob Hollister	TE	6-4	239	23	R	Wyoming	FA-17
48	Harvey Langi	LB	6-2	252	24	R	Brigham Young	FA-17
49	Joe Cardona	LS	6-3	245	25	3	Navy	D5-15
52	Elandon Roberts	LB	6-0	235	23	2	Houston	D6b-16
53	Kyle Van Noy	LB	6-3	243	26	4	Brigham Young	TR (DET)-16
54	Dont'a Hightower	LB	6-3	265	27	6	Alabama	D1b-12
55	Cassius Marsh	DE	6-4	245	25	4	UCLA	TR (SEA)-17
58	Shea McClellin	LB	6-3	250	28	6	Boise State	UFA (CHI)-16
59	Marquis Flowers	LB	6-3	250	25	4	Arizona	TR (CIN)-17
60	David Andrews	C	6-3	295	25	3	Georgia	FA-15
61	Marcus Cannon	OL	6-6	335	29	7	Texas Christian	D5a-11
62	Joe Thuney	OL OL	6-5	305	29	2	North Carolina State	D3a-16
68	LaAdrian Waddle	OL OL	6-6	315	26	5	Texas Tech	CW (DET)-15
69	Shaq Mason	OL OL	6-1	310	24	3	Georgia Tech	D4c-15
70	Adam Butler	DL	6-5	300	23	R	Vanderbilt	FA-17
70	Cameron Fleming	OL	6-6	320	25 25	к 4	Stanford	D4c-14
74	Cole Croston	OL OL	6-5	315	23	R R	Iowa	FA-17
			6-8	315	23 29	к 7		
77 80	Nate Solder	T WR	6-8 5-11	325 190	31	9	Colorado Texas Tech	D1-11
	Danny Amendola	WK TE		190 265	31 27	6		UFA (STL)-13
83	Dwayne Allen		6-3				Clemson	TR (IND)-17
87	Rob Gronkowski	TE	6-6	265	28	8	Arizona	D2a-10
90	Malcom Brown	DL	6-2	320	23	3	Texas	D1-15
91	Deatrich Wise, Jr.	DL	6-5	271	23	R	Arkansas	D4-17
93	Lawrence Guy	DL	6-4	305	27	7	Arizona State	UFA (BAL)-17
97	Alan Branch	DL	6-6	350	32	11	Michigan	FA-14
98	Trey Flowers	DL	6-2	265	24	3	Arkansas	D4a-15
99	Vincent Valentine	DT	6-3	320	23	2	Nebraska	D3c-16

#### PRACTICE SQUAD

#	NAME	POS	HT	WT	AGE	YR	COLLEGE	HOW ACQ.
26	David Jones	DB	6-3	210	23	R	Richmond	FA-17
27	D.J. Foster	RB	6-0	195	23	2	Arizona State	FA-16
39	Damarius Travis	DB	6-2	215	23	R	Minnesota	FA-17
44	Trevor Bates	LB	6-2	247	24	1	Maine	FA-16
64	James Ferentz	OL	6-2	285	28	3	Iowa	FA-17
75	Ted Karras	OL	6-4	305	24	2	Illinois	D6c-16
81	Cody Hollister	WR	6-4	209	23	R	Arkansas	FA-17
92	Geneo Grissom	DL	6-4	265	25	3	Oklahoma	D3-15
96	Darius Kilgo	DL	6-3	319	25	3	Maryland	CW (DEN)-16

#### RESERVE/INJURED LIST

#	NAME	POS	HT	WT	AGE	YR	COLLEGE	(IR DATE)
11	Julian Edelman	WR	5-10	200	31	9	Kent State	(9/2/2017)
41	Cyrus Jones	CB	5-10	200	23	2	Alabama	(9/2/2017)
59	Corey Vereen	DL	6-2	249	22	R	Tennessee	(6/6/2017)
95	Derek Rivers	DE	6-5	250	23	R	Youngstown State	(9/2/2017)

#### RESERVE/NON-FOOTBALL INJURY

#	NAME	POS	HT	WT	AGE	YR	COLLEGE	(DATE)
51	Keionta Davis	DL	6-4	260	23	R	Tennessee-Chattanooga	(9/2/2017)
76	Andrew Jelks	OL	6-6	307	23	R	Vanderbilt	(9/2/2017)

#### RESERVE/NON-FOOTBALL ILLNESS

#	NAME	POS	НТ	WT	AGE	YR	COLLEGE	(DATE)
63	Tony Garcia	OL	6-7	302	23	R	Trov	(9/2/2017)



## 2017 Positional Roster

NATE   POS   11		•				September 4,			_
	#	NAME	POS	нт	wT			COLLEGE	H S HOMETOWN
97 B Branch, Marchorn DL 6-6 3300 12/29/1984 11 McDiagnin Rep Ranchos, N.H. Branchos, N.H. Bran			POS		VV I	BORN	IK	COLLEGE	H.S. HOMETOWN
20			DL	6-6	350	12/29/1984	11	Michigan	Rio Rancho, N.M.
198   Flowers, Trey   DL   6-2   265   \$81,61993   3   Ariannes   Lundrulle, Alb.	90	Brown, Malcom	DL	6-2	320	2/2/1994	3	Texas	Brenham, Texas
93 GL, Lawence   DL   6-4   205   3171/1950   7 Aniona State   Law Yegas, Nev.   90 Valentine, Vincort   DT   6-3   320   2/21/1959   2 Nothradia   Edwardshile, III.   91 Vince II. Debrith   DF   6-5   271   7/26/1959   4   CAL   Westiske Village, Calif.   91 Vince II. Debrith   DF   6-5   271   7/26/1959   4   CAL   Westiske Village, Calif.   91 Vince II. Debrith   DF   6-5   271   7/26/1959   4   Aniona   Picerick, NIL   91 Vince II. Debrith   DF   205   2/24/1959   5   Aniabama   Levelskurg, Tenn.   91 Harring, Debrith   DF   6-2   250   3/21/1959   6   Aniabama   Levelskurg, Tenn.   93 McCallin, Shea   Law   BF   6-2   250   3/21/1959   6   Boise State   Marsing, Idaho   94 Hagistower, Debrith   DF   6-3   250   3/21/1959   6   Boise State   Marsing, Idaho   95 Rederict, Rendon   Law   BF   2-3   243   3/26/1959   4   Brigham Young   South Packet, University   DF   2072/1959   5   Boise State   Marsing, Idaho   DF   2072/1959   5   Boise State   DF   2072/1959   5   Boise State   DF   2072/1959   6   Boise State   DF   2072/1959   6   Boise State   DF   2072/1959   6   Brigham Young   South Packet, University   DF   2072/1959   6   Brigham Young   DF   2072/1959   6   Brigham Young   DF   2072/1959   7   Brigham Young   D		Butler, Adam				4/12/1994			
Section   Company   Comp									
99 Vesientre, Vincent 91 Wee Jr., Deartich 10 Mee Jr., Deartich 10 Mee Jr., Deartich 11 Wee Jr., Deartich 11 Mee Jr., Deartich 12 September 12 Septe		• • • • • • • • • • • • • • • • • • • •							
19   Web F., Desirich   Display   Computer   Display   Computer   Display									
LINEBACKER (7)   9   Flowers, Planquis   LB   6-3   250   12/11/984   11   Michigan   Grand Ragids, Mich.   6-1   145									
19			DL	0-3	2/1	7/20/1994	K	AIRdiisds	Carrollon, Texas
15			LB	6-3	250	2/16/1992	4	Arizona	Phoenix, Ariz.
15   Hightwey, Darks   Law									
Section   Sect			LB	6-3	265		6	-	
Section   Company   Comp	48	Langi, Harvey	LB	6-2	252		R	Brigham Young	South Jordan, Utah
Sample   S	58	McClellin, Shea	LB	6-3	250	8/1/1989	6	Boise State	Marsing, Idaho
DEFENSIVE BACK (1.1)   29   Baddemos, Johnson   CB   6-0   206   7/23/1990   6   Slanford   Silver Spring, Md.	52	Roberts, Elandon	LB	6-0	235	4/22/1994	2	Houston	Port Arthur, Texas
29   Badernosi, Johnson   CB   6-0   206   7/23/1990   6   Stanford   Silver Spring, Md.			LB	6-3	243	3/26/1991	4	Brigham Young	Reno, Nev.
21 Butler, Makcolm 22 3 Chung, Patrick 32 Chung, Patrick 43 Ebner, Nate 43 Ebner, Nate 43 Ebner, Nate 43 Ebner, Nate 44 Blance, Stephon 65 6-1 20 20 12/H/1988 9 Oregon 75 Chung, Stephon 76 Chung, Stephon 76 Chung, Stephon 76 Chung, Stephon 77 Shorthan 78 Robert, Stephon 78 Chung, Brandon 78 Chung, Brandon 78 Chung, Brandon 78 Chung, Brandon 79 Robert, Device 79 Chung, Brandon 79 Robert, Device 70 Chung, Brandon 70 Robert, Device 70 Chung, Brandon 71 Piening, Cameron 71 Piening, Cameron 71 Piening, Cameron 72 Choston, Chole 73 Chung, Brandon 74 Choston, Chole 75 Nate 76 Nates, Brandon 77 Solder, Nates 77 Solder, Nates 78 Wassel, Elader, Landon 79 Solder, Nates 70 Chung, Brandon 70 Robert, Brandon 70 Robert, Brandon 71 Piening, Cameron 71 Piening, Cameron 72 Chung, Cameron 73 Solder, Nates 74 Choston, Chole 75 Chung, Brandon 75 Solder, Nates 76 Masson, Shaq 76 Nates, Shaq 77 Solder, Nates 78 Wassel, Elader, Landon 79 Solder, Nates 70 Robert, Shad 70 Robert, Shad 71 Piening, Cameron 70 Solder, Nates 71 Piening, Cameron 70 Solder, Nates 71 Piening, Cameron 71 Piening, Cameron 72 Solder, Nates 73 Solder, Nates 74 Choston, Chole 75 Chung, Brandon 75 Solder, Nates 75 Chung, Brandon 76 Nates 77 Solder, Nates 78 Wassel, Elader, Landon 79 Solder, Nates 70 Robert, Robert 70 Solder, Nates 70 Robert, Robert 70 Solder, Nates 71 Piening, Cameron 70 Solder, Nates 71 Piening, Cameron 71 Piening, Cameron 71 Piening, Cameron 72 Solder, Nates 73 Solder, Nates 74 Choston, Chole 75 Solder, Nates 75 Solder, Nates 75 Chung, Robert 76 Wassel 76 Wassel 77 Solder, Nates 77 Solder, Nates 78 Wassel 78 Wassel 78 Wassel 78 Wassel 78 Wassel 79 Wassel 79 Wassel 70 Wassel 7					200	7/22/4000	_	Si	611 G : 141
33 Chung, Patrick  43 Ehner, Nate  40 6 6 0 20 12/14/1988 6 0 Ohio Sate  24 Gilmore, Siephon  25 Carlo Chung, Patrick  44 Gilmore, Siephon  26 6 1 190 9/14/1989 6 0 South Carolina  31 Jones, Jonathan  30 Harmon, Duron  31 Jones, Jonathan  31 Jones, Jonathan  31 Jones, Jonathan  32 McCourty, Devin  32 McCourty, Devin  33 Richards, Jordan  34 Richards, Jordan  35 Ring, Bandon  36 5 11 20 192/1993 3 Jauhum  38 Rudgers  47 Richards, Jordan  48 Fare  48 MAFE  48 Mare  49 Mare  49 Mare  40									
43 Ebner, Nate   DB 6-0   220   12/41/1988   6 Ohio State   Dublin, Ohio Ohio   44 Glimore, Stephon   DB 6-1   109   9/19/1991   5 Rutgers   Magnolia, Del.   47 Almanor, Duron   DB 6-1   205   12/41/1991   5 Rutgers   Magnolia, Del.   48 Almanor, Duron   DB 6-1   205   12/41/1991   5 Rutgers   Magnolia, Del.   49 Almanor, Duron   DB 6-1   205   12/41/1991   5 Rutgers   Magnolia, Del.   40 Almanor, Devin   DB 6-1   201   12/1993   3 Auburn   Almanore, Ala.   41 Almanor, Devin   DB 6-1   201   12/1993   3 Sanford   Folsom, Calif.   42 Folsom, Entre   DB 6-1   201   12/1993   3 Sanford   Folsom, Calif.   43 Rutgers   DB 6-1   201   12/1993   3 Sanford   Folsom, Calif.   44 Croator, David   DB 6-1   201   12/1993   3 Sanford   Folsom, Calif.   45 Almanor   DFENSE (24)   24 Sanford   Marcus   DFENSE (24)   24 Sanford   Marcus   DFENSE (24)   24 Sanford   Marcus   DFENSE (14)   24 Sanford   David   Davi									<del>-</del> -
14 Gilmores, Stephon   CB   6-1   190   91/91/990   5 Nutlyers   Magnolial, Della		=:						-	= :
13   Jones, Jonathan   D8   5-10   190   9/20/1991   2   Aubrum   Alabaster, Ala.									•
13									
22		•						-	
12									
Stribards, Jordan									,
# NAME								-	,
# NAME POS HT WT BORN YR COLLEGE H.S.HOMETOWN OFFENSIVE LINE (5)  40 Andrews, David C 6 6-3 295 7/10/1992 3 Georgia Johns Creek, Ga.  41 Carnon, Marcus C L 6-6 320 9/3/1992 1 Reas Christian Johns Creek, Ga.  42 Croston, Cole C L 6-6 335 5/8/1998 7 Texas Christian Johns Creek, Ga.  43 Saley 1993 3 Georgia Washington, Texas Christian Johns Creek, Ga.  44 Croston, Cole C L 6-6 320 9/3/1992 4 Stanford Houston, Texas Christian Johns Creek, Ga.  45 Mason, Shaq C L 6-6 320 9/3/1992 4 Stanford Houston, Texas Christian Johns Creek, Ga.  46 Mason, Shaq C L 6-6 315 7/21/1998 7 Colorado Buena Vista, Co.  47 Toley, De C L 6-5 305 11/18/1993 3 Ceorgia Tech Columbia, Tenn.  48 Waddle, Laddrian Q L 6-6 315 7/21/1991 5 Texas Tech Columbia, Tenn.  48 Waddle, Laddrian Q L 6-6 315 7/21/1991 5 Texas Tech Columbia, Texas Col	25	Rowe, Eric	DB	6-1	205	10/3/1992	3	Utah	Klein, Texas
### OFFERSIVE LINE (8) 60 Andrews, David C									
60 Andrews, David C 6-3 295 7,101/1992 3 Georgia Johns Creek, Ga. 61 Cannon, Marcus OL 6-6 335 56/1988 7 Texas Christian Odessa, Texas 74 Croston, Cole OL 6-5 315 12/25/1993 R lowa Sergeant Bluff, Iowa 71 Flerning, Cameron OL 6-6 320 9/3/1992 4 Stanford Houston, Texas 74 Croston, Cole OL 6-5 315 12/25/1993 R lowa Sergeant Bluff, Iowa 71 Flerning, Cameron OL 6-6 320 9/3/1992 4 Stanford Houston, Texas 75 Osider, Nate T 6-8 325 4/12/1988 7 Colorado Buera Vista, Co. 10-6 2 Thuney, Joe OL 6-5 305 11/18/1992 P North Carolina State Centerile, Onlio Campon, John Colorado Buera Vista, Co. 10-6 2 Thuney, Joe OL 6-6 315 7/21/1991 5 Texas Tech Columbus, Texas 75 Osider, Nate T 6-8 325 4/12/1988 7 Colorado Buera Vista, Co. 10-6 2 Thuney, Joe OL 6-6 315 7/21/1991 5 Texas Tech Columbus, Texas 75 Osider, Nate T 6-7 305 11/18/1992 P North Carolina State Centerile, Onlio Campono, Jimmy Vista, Co. 11-25 State 1 Columbus, Texas 75 Osider, Nate T 6-7 305 11/18/1992 P Texas Tech Columbus, Texas 75 Osider, Nate T 6-7 305 11/18/1993 P Texas Tech T 75 Osider, Calif. 10 Garopolo, Jimmy Vista, Co. 11-25 State 1 Columbus, Texas 75 Osider, Nate T 6-7 305 11/2/1991 P Texas Tech T 75 Osider, Calif. 11-25 Osider, Calif			POS	HT	WT	BORN	YR	COLLEGE	H.S. HOMETOWN
61 Cannon, Marcus Cole Cole Cole Cole Cole Cole Cole Cole				6.3	205	7/10/1002	-	Consider	John Court Co
The   Constant, Cole   Cole   G-5   315   12/25/1983   R   Iowa   Sergeant Bluff, Iowa								-	
Fleming, Cameron   OL   6-6   320   9/3/1992   4   Stanford   Houston, Texas   6-9   Mason, Shaq   OL   6-1   310   8/28/1993   3   Georgia Tech   Columbia, Trenn.									
Georgia Tech   Columbia, Tenn.									
77 Solder, Nate T 6-8 325 4/12/1988 7 Colorado Buena Vista, Co. 62 Thuney, Joe OL 6-5 305 11/18/1992 2 North Carolina State Centerville, Ohio 68 Waddle, LaAdrian OL 6-6 315 7/21/1991 5 Texas Tech Columbus, Texas Columbus,		-							
Example   Columbus								-	
See   Waddle, LaAdrian   QuarterBaCK (2)   12   Brady, Tom   Q8   6-4   225   8/3/1977   18   Michigan   San Mateo, Calif.   10   Garoppolo, Jimmy   Q8   6-2   225   11/2/1991   4   Eastern Illinois   Arlington Heights, Ill.   William   San Mateo, Calif.   San		,							
QUANTERBACK (2)  12  Brady, Tom QB 6-4 225 8/3/1977 18 Michigan San Mateo, Calif.  10  Garoppolo, Jimmy QB 6-2 225 11/2/1991 4 Eastern Illinois Arlington Heights, Ill.  WIDE RECEIVER (6)  80  Amendola, Danny WR 5-11 190 11/2/1985 9 Texas Tech The Woodlands, Texas Standard, Danny WR 5-10 189 9/25/1993 4 Oregon State Stockton, Calif.  13  Dorsett, Phillip WR 5-10 189 9/25/1993 4 Oregon State Stockton, Calif.  15  Hogan, Chris WR 6-1 210 10/24/1986 5 Mommouth Wykoff, N.J.  19  Mitchell, Malcolm WR 6-1 200 7/20/1993 2 Georgia Valdosta, Ga.  18  Slater, Matthew WR 6-0 205 9/9/1985 10 UCLA Anaheim, Calif.  RUNNING BACK (5)  34  Burkhead, Rex RB 5-10 210 7/21/1990 5 Nebraska Plano, Texas  46  Develin, James FB 6-3 255 7/23/1986 5 Brown Gilbertsville, Pa.  35  Gillislee, Mike RB 5-11 219 1/1/1990 5 Florida DeLand, Fla.  38  Lews, Dion RB 5-8 195 9/27/1990 6 Pittsburgh Blairstown, N.J.  28  White, James RB 5-10 205 2/3/1992 4 Wisconsin Pt. Lauderdale, Fla.  11GHT END (3)  13  Allen, Dwayne TE 6-3 265 2/24/1990 6 Clemson Fayetteville, N.C.  47  Hollister, Jacob TE 6-4 229 11/18/1993 R Wyoming Bend, Ore.  5PECIALISTS (3)  6  Allen, Ryan P 6-2 220 2/28/1990 5 Louislant Tech Salem, Ore.  5PECIALISTS (3)  6 Allen, Ryan P 6-2 220 2/28/1990 5 Louislant Tech Salem, Ore.  5PECIALISTS (3)  6 Allen, Ryan P 6-2 220 2/28/1990 5 Louislant Tech Salem, Ore.  7  SPECIALISTS (3)  6 Allen, Ryan P 6-2 200 5/22/1986 9 Kent State Redwood City, Calif.  3  Gostkowski, Stephen K 6-1 215 1/28/1993 2 Alabama Baltimore, Md.  8  SESERVE/INJURED (4)  11  Edelman, Julian WR 5-10 200 5/22/1986 9 Kent State Redwood City, Calif.  8  NAME POS HT WT BORN YR COLLEGE H.S. HOMETOWN  7  SOLLEGE H.S. HOMETOWN									
10   Garoppolo, Jimmy   QB   6-2   225   11/2/1991   4   Eastern Illinois   Arlington Heights, Ill.   WIDER RECEIVER (6)	QUAR								
## NAME    WIDER RECEIVER (6)	12	Brady, Tom	QB	6-4	225	8/3/1977	18	Michigan	San Mateo, Calif.
80			QB	6-2	225	11/2/1991	4	Eastern Illinois	Arlington Heights, Ill.
14 Cooks, Brandin WR 5-10 189 9/25/1993 4 Oregon State Stockton, Calif. 13 Dorsett, Phillip WR 5-10 185 1/5/1993 3 Miami (Fla.) Ft. Lauderdale, Fla. 14 Hogan, Chris WR 6-1 210 10/24/1988 5 Monmouth Wykoff, N.J. 19 Mitchell, Malcolm WR 6-1 200 7/20/1993 2 Georgia Valdosta, Ga. 18 Slater, Matthew WR 6-0 205 9/9/1985 10 UCLA Anaheim, Calif. 18 Slater, Matthew WR 6-0 205 9/9/1985 10 UCLA Anaheim, Calif. 19 Mitchell, Malcolm WR 6-1 210 10/24/1988 5 Mormouth Wykoff, N.J. 20 Workell, James FB 6-3 255 7/23/1988 5 Brown Gilbertsville, Pa. 21 Sewillsee, Mike RB 5-11 219 1/1/1990 5 Florida DeLand, Fla. 22 White, James RB 5-10 205 2/3/1990 6 Pittsburgh Blairstown, N.J. 23 Lewis, Dion RB 5-8 195 9/27/1990 6 Pittsburgh Blairstown, N.J. 24 White, James RB 5-10 205 2/3/1992 4 Wisconsin Pt. Lauderdale, Fla. 25 White, James RB 5-10 205 2/3/1992 4 Wisconsin Pt. Lauderdale, Fla. 26 White, James RB 5-10 205 2/3/1992 4 Wisconsin Pt. Lauderdale, Fla. 27 Gronkowski, Rob TE 6-3 265 5/14/1989 8 Arizona Pittsburgh, Pa. 27 Hollister, Jacob TE 6-4 239 11/18/1993 R Wyoming Bend, Ore. 28 White, Jacob TE 6-4 239 11/18/1993 R Wyoming Bend, Ore. 29 Watter, Watter RD (3) SPECIALISTS (3) SPECIALISTS (3) SPECIALISTS (3) SPECIALISTS (3) Wyoming Bend, Ore. 29 Cardona, Joe LS 6-3 245 4/16/1992 3 Navy El Cajon, Calif. 30 Gostkowski, Stephen K 6-1 215 1/28/1984 12 Memphis Madison, Miss. 27 ESERVE/INJURED (4)  # NAME POS HT WT BORN YR COLLEGE H.S. HOMETOWN 28 ENERGY (17) URD (4)  11 Edelman, Julian WR 5-10 200 5/22/1986 9 Kent State Redwood City, Calif. 41 Jones, Cyrus CB 5-10 200 11/29/1993 R Tennessee Winter Garden, Fla. 28 ESERVE/INDN-FOOTBALL INJURY (2)  # NAME POS HT WT BORN YR COLLEGE H.S. HOMETOWN 28 ESERVE/NON-FOOTBALL INJURSS (1)  # NAME POS HT WT BORN YR COLLEGE H.S. HOMETOWN 48 HAME POS HT WT BORN YR COLLEGE H.S. HOMETOWN 49 Caldenan, Julian Paris, Tenn.									
13 Dorsett, Phillip WR 5-10 185 1/5/1993 3 Miami (Fla.) Ft. Lauderdale, Fla. WR 6-1 210 10/24/1988 5 Monmouth Wykoff, N.J. 19 Mitchell, Malcolm WR 6-1 200 7/20/1993 2 Georgia Valdosta, Ga. 18 Slater, Matthew WR 6-1 205 9/9/1985 10 UCLA Anaheim, Calif. RUNNING BACK (S)  34 Burkhead, Rex RB 5-10 210 7/2/1990 5 Nebraska Plano, Texas 46 Develin, James FB 6-3 255 7/23/1988 5 Brown Gilbertsville, Pa. 25 Georgia White, James RB 5-11 219 1/1/1990 5 Florida DeLand, Fla. 28 White, James RB 5-10 205 2/3/1992 4 Wisconsin Pt. Lauderdale, Fla. 1914 17/1990 5 Florida DeLand, Fla. 28 White, James RB 5-10 205 2/3/1992 4 Wisconsin Pt. Lauderdale, Fla. 1914 17/1990 5 Florida DeLand, Fla. 28 White, James RB 5-10 205 2/3/1992 4 Wisconsin Pt. Lauderdale, Fla. 1914 17/1990 6 Clemson Fayetteville, N.C. 27/1990 6 Plittsburgh Blairstown, N.J. 28 White, James RB 5-10 205 2/3/1992 4 Wisconsin Pt. Lauderdale, Fla. 1914 17/1990 6 Clemson Fayetteville, N.C. 29/1990 6 Clemson Fayetteville,									•
15								-	
19									
18   Slater, Matthew   WR   6-0   205   9/9/1985   10   UCLA   Anaheim, Calif.   RUNNING BACK (5)									
Burkhead, Rex									
Burkhead, Rex			••••	0.0	200	3/3/1303		0021	ruidileiiii, caiiii
35 Gillislee, Mike RB 5-11 219 1/1/1990 5 Florida DeLand, Fla.  33 Lewis, Dion RB 5-8 195 9/27/1990 6 Pittsburgh Blairstown, N.J.  28 White, James RB 5-10 205 2/3/1992 4 Wisconsin Ft. Lauderdale, Fla.  TIGHT END (3)  83 Allen, Dwayne TE 6-3 265 2/24/1990 6 Clemson Fayetteville, N.C.  87 Gronkowski, Rob TE 6-6 265 5/14/1989 8 Arizona Pittsburgh, Pa.  47 Hollister, Jacob TE 6-4 239 11/18/1993 R Wyoming Bend, Ore.  SPECIALISTS (3)  # NAME POS HT WT BORN YR COLLEGE H.S. HOMETOWN  SPECIALISTS (3)  6 Allen, Ryan P 6-2 220 2/28/1990 5 Louisiana Tech Salem, Ore.  49 Cardona, Joe LS 6-3 245 4/16/1992 3 Navy El Cajon, Calif.  3 Gostkowski, Stephen K 6-1 215 1/28/1984 12 Memphis Madison, Miss.  RESERVE/INJURED (4)  11 Edelman, Julian WR 5-10 200 5/22/1986 9 Kent State Redwood City, Calif.  41 Jones, Cyrus CB 5-10 200 11/29/1993 2 Alabama Baltimore, Md.  49 Sivers, Derek DE 6-5 250 5/9/1994 R Youngstown State Kinston, N.C.  59 Vereen, Corey DL 6-2 249 6/15/1995 R Tennessee Winter Garden, Fla.  RESERVE/NON-FOOTBALL INJURY (2)  51 Davis, Keionta DL 6-4 260 3/1/1994 R Tennessee-Chattanooga Chattanooga, Tenn.  76 Jelks, Andrew OL 6-6 307 12/6/1993 R Vanderbilt Paris, Tenn.  RESERVE/NON-FOOTBALL ILLNESS (1)			RB	5-10	210	7/2/1990	5	Nebraska	Plano, Texas
35 Gillislee, Mike RB 5-11 219 1/1/1990 5 Florida DeLand, Fla.  33 Lewis, Dion RB 5-8 195 9/27/1990 6 Pittsburgh Blairstown, N.J.  28 White, James RB 5-10 205 2/3/1992 4 Wisconsin Ft. Lauderdale, Fla.  TIGHT END (3)  83 Allen, Dwayne TE 6-3 265 2/24/1990 6 Clemson Fayetteville, N.C.  87 Gronkowski, Rob TE 6-6 265 5/14/1989 8 Arizona Pittsburgh, Pa.  88 HAME POS HT WT BORN YR COLLEGE H.S. HOMETOWN  SPECIALISTS (3)  6 Allen, Ryan P 6-2 220 2/28/1990 5 Louisiana Tech Salem, Ore.  49 Cardona, Joe LS 6-3 245 4/16/1992 3 Navy El Cajon, Calif.  3 Gostkowski, Stephen K 6-1 215 1/28/1984 12 Memphis Madison, Miss.  **RESERVE/INJURED (4)**  11 Edelman, Julian WR 5-10 200 5/22/1986 9 Kent State Redwood City, Calif.  41 Jones, Cyrus CB 5-10 200 11/29/1993 2 Alabama Baltimore, Md.  49 Sirvers, Derek DE 6-5 250 5/9/1994 R Youngstown State Kinston, N.C.  59 Vereen, Corey DL 6-2 249 6/15/1995 R Tennessee Winter Garden, Fla.  **RESERVE/NON-FOOTBALL INJURY (2)**  51 Davis, Keionta DL 6-4 260 3/1/1994 R Tennessee-Chattanooga Chattanooga, Tenn.  76 Jelks, Andrew OL 6-6 307 1/26/1993 R Vanderbilt Paris, Tenn.  **RESERVE/NON-FOOTBALL ILLNESS (1)**  **NAME POS HT WT BORN YR COLLEGE H.S. HOMETOWN  **RESERVE/NON-FOOTBALL ILLNESS (1)**  **NAME POS HT WT BORN YR COLLEGE H.S. HOMETOWN  **RESERVE/NON-FOOTBALL ILLNESS (1)**  **NAME POS HT WT BORN YR COLLEGE H.S. HOMETOWN  **RESERVE/NON-FOOTBALL ILLNESS (1)**  **NAME POS HT WT BORN YR COLLEGE H.S. HOMETOWN  **NON-FOOTBALL ILLNESS (1)**  **NAME POS HT WT BORN YR COLLEGE H.S. HOMETOWN  **NON-FOOTBALL ILLNESS (1)**  **NAME POS HT WT BORN YR COLLEGE H.S. HOMETOWN  **NON-FOOTBALL ILLNESS (1)**  **NAME POS HT WT BORN YR COLLEGE H.S. HOMETOWN  **NON-FOOTBALL ILLNESS (1)**  **NAME POS HT WT BORN YR COLLEGE H.S. HOMETOWN  **NON-FOOTBALL ILLNESS (1)**  **NAME POS HT WT BORN YR COLLEGE H.S. HOMETOWN									,
RB	35		RB	5-11	219		5	Florida	DeLand, Fla.
# NAME POS HT WT BORN YR COLLEGE H.S. HOMETOWN  **RESERVE/NON-FOOTBALL IILLINESS (1)**  # NAME POS HT WT BORN YR COLLEGE H.S. HOMETOWN  **RESERVE/NON-FOOTBALL IILLINESS (1)**  # NAME POS HT WT BORN YR COLLEGE H.S. HOMETOWN  **RESERVE/NON-FOOTBALL IILLINESS (1)**  # NAME POS HT WT BORN YR COLLEGE H.S. HOMETOWN	33	Lewis, Dion	RB	5-8	195	9/27/1990	6	Pittsburgh	Blairstown, N.J.
83 Allen, Dwayne TE 6-3 265 2/24/1990 6 Clemson Fayetteville, N.C. 87 Gronkowski, Rob TE 6-6 265 5/14/1989 8 Arizona Pittsburgh, Pa. 47 Hollister, Jacob TE 6-4 239 11/18/1993 R Wyoming Bend, Ore.  SPECIALISTS (3)  # NAME POS HT WT BORN YR COLLEGE H.S. HOMETOWN  SPECIALISTS (3)  6 Allen, Ryan P 6-2 220 2/28/1990 5 Louisiana Tech Salem, Ore.  49 Cardona, Joe LS 6-3 245 4/16/1992 3 Navy El Cajon, Calif. 3 Gostkowski, Stephen K 6-1 215 1/28/1984 12 Memphis Madison, Miss.  RESERVE/INJURED (4)  # NAME POS HT WT BORN YR COLLEGE H.S. HOMETOWN  RESERVE/INJURED (4)  11 Edelman, Julian WR 5-10 200 5/22/1986 9 Kent State Redwood City, Calif. 41 Jones, Cyrus CB 5-10 200 11/29/1993 2 Alabama Baltimore, Md. 95 Rivers, Derek DE 6-5 250 5/9/1994 R Youngstown State Kinston, N.C. 59 Vereen, Corey DL 6-2 249 6/15/1995 R Tennessee Winter Garden, Fla.  RESERVE/NON-FOOTBALL INJURY (2)  # NAME POS HT WT BORN YR COLLEGE H.S. HOMETOWN  NON-FOOTBALL INJURY (2)  # NAME POS HT WT BORN YR COLLEGE H.S. HOMETOWN  RESERVE/NON-FOOTBALL IILLNESS (1)			RB	5-10	205	2/3/1992	4	Wisconsin	Ft. Lauderdale, Fla.
87 Gronkowski, Rob TE 6-6 265 5/14/1989 8 Arizona Pittsburgh, Pa. 47 Hollister, Jacob TE 6-4 239 11/18/1993 R Wyoming Bend, Ore.    ***SPECIALISTS** (3)**   ***IMME*** POS*** HT WT BORN YR COLLEGE H.S. HOMETOWN						n. (c	_		
# NAME POS HT WT BORN YR COLLEGE H.S. HOMETOWN  ***SPECIALISTS (3)**  #**NAME POS HT WT BORN YR COLLEGE H.S. HOMETOWN  **SPECIALISTS (3)**  6 Allen, Ryan P 6-2 220 2/28/1990 5 Louisiana Tech Salem, Ore.  49 Cardona, Joe LS 6-3 245 4/16/1992 3 Navy El Cajon, Calif.  3 Gostkowski, Stephen K 6-1 215 1/28/1984 12 Memphis Madison, Miss.  **RESERVE/INJURED (4)**  #**NAME POS HT WT BORN YR COLLEGE H.S. HOMETOWN  **RESERVE/INJURED (4)**  11 Edelman, Julian WR 5-10 200 5/22/1986 9 Kent State Redwood City, Calif.  41 Jones, Cyrus CB 5-10 200 11/29/1993 2 Alabama Baltimore, Md.  45 Rivers, Derek DE 6-5 250 5/9/1994 R Youngstown State Kinston, N.C.  59 Vereen, Corey DL 6-2 249 6/15/1995 R Tennessee Winter Garden, Fla.  **RESERVE/NON-FOOTBALL INJURY (2)**  #**NAME POS HT WT BORN YR COLLEGE H.S. HOMETOWN  **RESERVE/NON-FOOTBALL INJURY (2)**  **Tennessee-Chattanooga Chattanooga, Tenn.  **RESERVE/NON-FOOTBALL ILLNESS (1)**  **RESERVE/NON-FOOTBALL ILLNESS (1)**  **NAME POS HT WT BORN YR COLLEGE H.S. HOMETOWN  **RESERVE/NON-FOOTBALL ILLNESS (1)**  **RESERVE/NON-FOOTBALL ILLNESS (1)**  **NAME POS HT WT BORN YR COLLEGE H.S. HOMETOWN  **RESERVE/NON-FOOTBALL ILLNESS (1)**  **		· · ·							
# NAME POS HT WT BORN YR COLLEGE H.S. HOMETOWN  SPECIALISTS (3)  6 Allen, Ryan P 6-2 220 2/28/1990 5 Louisiana Tech Salem, Ore.  49 Cardona, Joe LS 6-3 245 4/16/1992 3 Navy El Cajon, Calif.  3 Gostkowski, Stephen K 6-1 215 1/28/1984 12 Memphis Madison, Miss.  **RESERVE/INJURED (4)**  # NAME POS HT WT BORN YR COLLEGE H.S. HOMETOWN  RESERVE/INJURED (4)  11 Edelman, Julian WR 5-10 200 5/22/1986 9 Kent State Redwood City, Calif.  41 Jones, Cyrus CB 5-10 200 11/29/1993 2 Alabama Baltimore, Md.  95 Rivers, Derek DE 6-5 250 5/9/1994 R Youngstown State Kinston, N.C.  59 Vereen, Corey DL 6-2 249 6/15/1995 R Tennessee Winter Garden, Fla.  **RESERVE/NON-FOOTBALL INJURY (2)**  # NAME POS HT WT BORN YR COLLEGE H.S. HOMETOWN  NON-FOOTBALL INJURY (2)  51 Davis, Keionta DL 6-4 260 3/1/1994 R Tennessee-Chattanooga Chattanooga, Tenn.  76 Jelks, Andrew OL 6-6 307 12/6/1993 R Vanderbilt Paris, Tenn.  **RESERVE/NON-FOOTBALL ILLINESS (1)**  **RAME POS HT WT BORN YR COLLEGE H.S. HOMETOWN  **RESERVE/NON-FOOTBALL ILLINESS (1)**  **RESERVE/NO									• ,
# NAME POS HT WT BORN YR COLLEGE H.S. HOMETOWN  SPECIALISTS (3)  6 Allen, Ryan P 6-2 220 2/28/1990 5 Louisiana Tech Salem, Ore. 49 Cardona, Joe LS 6-3 245 4/16/1992 3 Navy El Cajon, Calif. 3 Gostkowski, Stephen K 6-1 215 1/28/1984 12 Memphis Madison, Miss.  **RESERVE/INJURED (4)  # NAME POS HT WT BORN YR COLLEGE H.S. HOMETOWN  RESERVE/INJURED (4)  11 Edelman, Julian WR 5-10 200 5/22/1986 9 Kent State Redwood City, Calif. 41 Jones, Cyrus CB 5-10 200 11/29/1993 2 Alabama Baltimore, Md. 95 Rivers, Derek DE 6-5 250 5/9/1994 R Youngstown State Kinston, N.C. 59 Vereen, Corey DL 6-2 249 6/15/1995 R Tennessee Winter Garden, Fla.  **RESERVE/NON-FOOTBALL INJURY (2)  # NAME POS HT WT BORN YR COLLEGE H.S. HOMETOWN  NON-FOOTBALL INJURY (2)  51 Davis, Keionta DL 6-4 260 3/1/1994 R Tennessee-Chattanooga Chattanooga, Tenn. 76 Jelks, Andrew OL 6-6 307 12/6/1993 R Vanderbilt Paris, Tenn.  **RESERVE/NON-FOOTBALL ILLNESS (1)  **RAME POS HT WT BORN YR COLLEGE H.S. HOMETOWN  **RESERVE/NON-FOOTBALL ILLNESS (1)  **RAME POS HT WT BORN YR COLLEGE H.S. HOMETOWN  **ROMETOWN  **RESERVE/NON-FOOTBALL ILLNESS (1)	47	Hollister, Jacob	ΓE	6-4	239			wyoming	Bend, Ore.
SPECIALISTS (3)	#	NAME	POS	нт	wT			COLLEGE	H.S. HOMETOWN
6 Allen, Ryan P 6-2 220 2/28/1990 5 Louisiana Tech Salem, Ore. 49 Cardona, Joe LS 6-3 245 4/16/1992 3 Navy El Cajon, Calif. 3 Gostkowski, Stephen K 6-1 215 1/28/1984 12 Memphis Madison, Miss.  **RESERVE/INJURED (4)**  #* NAME POS HT WT BORN YR COLLEGE H.S. HOMETOWN  **RESERVE/INJURED (4)**  11 Edelman, Julian WR 5-10 200 5/22/1986 9 Kent State Redwood City, Calif. 41 Jones, Cyrus CB 5-10 200 11/29/1993 2 Alabama Baltimore, Md. 95 Rivers, Derek DE 6-5 250 5/9/1994 R Youngstown State Kinston, N.C. 59 Vereen, Corey DL 6-2 249 6/15/1995 R Tennessee Winter Garden, Fla.  **RESERVE/NON-FOOTBALL INJURY (2)**  #* NAME POS HT WT BORN YR COLLEGE H.S. HOMETOWN  **NON-FOOTBALL INJURY (2)**  51 Davis, Keionta DL 6-4 260 3/1/1994 R Tennessee-Chattanooga Chattanooga, Tenn. 76 Jelks, Andrew OL 6-6 307 12/6/1993 R Vanderbilt Paris, Tenn.  **RESERVE/NON-FOOTBALL ILINESS (1)**  **RESERVE/NON-FOOTBALL ILINESS (1)*			. 05			DOMN			Merrionerowit
49 Cardona, Joe LS 6-3 245 4/16/1992 3 Navy El Cajon, Calif. 3 Gostkowski, Stephen K 6-1 215 1/28/1984 12 Memphis Madison, Miss.  **RESERVE/INJURED (4)  #*NAME POS HT WT BORN YR COLLEGE H.S. HOMETOWN  **I Edelman, Julian WR 5-10 200 5/22/1986 9 Kent State Redwood City, Calif. 41 Jones, Cyrus CB 5-10 200 11/29/1993 2 Alabama Baltimore, Md. 95 Rivers, Derek DE 6-5 250 5/9/1994 R Youngstown State Kinston, N.C. 59 Vereen, Corey DL 6-2 249 6/15/1995 R Tennessee Winter Garden, Fla.  **RESERVE/NON-FOOTBALL INJURY (2)**  #*NAME POS HT WT BORN YR COLLEGE H.S. HOMETOWN  **NON-FOOTBALL INJURY (2)**  51 Davis, Keionta DL 6-4 260 3/1/1994 R Tennessee-Chattanooga Chattanooga, Tenn.  **RESERVE/NON-FOOTBALL INLINESS (1)**  **RESERVE/NON-FOOTBALL ILLNESS (1)**  **RESERVE/NON-FOOTBALL ILLNESS (1)**  **NAME POS HT WT BORN YR COLLEGE H.S. HOMETOWN  **NAME POS HT WT BORN YR COLLEGE H.S. HOMETOWN  **NAME POS HT WT BORN YR COLLEGE H.S. HOMETOWN  **RESERVE/NON-FOOTBALL ILLNESS (1)**  **RESER			Р	6-2	220	2/28/1990	5	Louisiana Tech	Salem, Ore.
Section   Sect									
# NAME POS HT WT BORN YR COLLEGE H.S. HOMETOWN  RESERVE/INJURED (4)  11 Edelman, Julian WR 5-10 200 5/22/1986 9 Kent State Redwood City, Calif. 41 Jones, Cyrus CB 5-10 200 11/29/1993 2 Alabama Baltimore, Md. 45 Rivers, Derek DE 6-5 250 5/9/1994 R Youngstown State Kinston, N.C. 46 Vereen, Corey DL 6-2 249 6/15/1995 R Tennessee Winter Garden, Fla.  RESERVE/NON-FOOTBALL INJURY (2)  # NAME POS HT WT BORN YR COLLEGE H.S. HOMETOWN  NON-FOOTBALL INJURY (2)  51 Davis, Keionta DL 6-4 260 3/1/1994 R Tennessee-Chattanooga Chattanooga, Tenn. 76 Jelks, Andrew OL 6-6 307 12/6/1993 R Vanderbill Paris, Tenn.  RESERVE/NON-FOOTBALL ILLNESS (1)					215	1/28/1984	12	Memphis	- ·
# NAME POS HT WT BORN YR COLLEGE H.S. HOMETOWN    Redwood City, Calif.   Pos HT WT BORN YR Vanderbilt Paris, Tenn.									
Edelman, Julian			POS	HT	WT	BORN	YR	COLLEGE	H.S. HOMETOWN
41 Jones, Cyrus CB 5-10 200 11/29/1993 2 Alabama Baltimore, Md. 95 Rivers, Derek DE 6-5 250 5/9/1994 R Youngstown State Kinston, N.C. 59 Vereen, Corey DL 6-2 249 6/15/1995 R Tennessee Winter Garden, Fla.  **RESERVE/NON-FOOTBALL INJURY (2)**  # NAME POS HT WT BORN YR COLLEGE H.S. HOMETOWN  **NON-FOOTBALL INJURY (2)** 51 Davis, Keionta DL 6-4 260 3/1/1994 R Tennessee-Chattanooga Chattanooga, Tenn. 76 Jelks, Andrew OL 6-6 307 12/6/1993 R Vanderbilt Paris, Tenn.  **RESERVE/NON-FOOTBALL ILLNESS (1)**  **RESERVE/NON-FOOTBALL ILLNESS (1)**  **NAME POS HT WT BORN YR COLLEGE H.S. HOMETOWN  **NAME POS HT WT BORN YR COLLEGE H.S. HOMETOWN  **NAME POS HT WT BORN YR COLLEGE H.S. HOMETOWN			14/2	F 40	202	E/22/4020	_	Kant Chat	Dadward C'ty C-116
95 Rivers, Derek DE 6-5 250 5/9/1994 R Youngstown State Kinston, N.C. 59 Vereen, Corey DL 6-2 249 6/15/1995 R Tennessee Winter Garden, Fla.  **RESERVE/NON-FOOTBALL INJURY (2)**  # NAME POS HT WT BORN YR COLLEGE H.S. HOMETOWN  **NON-FOOTBALL INJURY (2)**  51 Davis, Keionta DL 6-4 260 3/1/1994 R Tennessee-Chattanooga Chattanooga, Tenn. 76 Jelks, Andrew OL 6-6 307 12/6/1993 R Vanderbilt Paris, Tenn.  **RESERVE/NON-FOOTBALL ILLNESS (1)**  # NAME POS HT WT BORN YR COLLEGE H.S. HOMETOWN  **NON-FOOTBALL ILLNESS (1)**  **NAME POS HT WT BORN YR COLLEGE H.S. HOMETOWN  **NON-FOOTBALL ILLNESS (1)**									• • • • • • • • • • • • • • • • • • • •
Second Corey   DL   6-2   249   6/15/1995   R   Tennessee   Winter Garden, Fla.									
# NAME POS HT WT BORN YR COLLEGE H.S. HOMETOWN  NON-FOOTBALL INJURY (2)  51 Davis, Keionta DL 6-4 260 3/1/1994 R Tennessee-Chattanooga Chattanooga, Tenn. 76 Jelks, Andrew OL 6-6 307 12/6/1993 R Vanderbilt Paris, Tenn.  RESERVE/NON-FOOTBALL ILLNESS (1)  # NAME POS HT WT BORN YR COLLEGE H.S. HOMETOWN  NON-FOOTBALL ILLNESS (1)								-	
# NAME POS HT WT BORN YR COLLEGE H.S. HOMETOWN  NON-FOOTBALL INJURY (2)  51 Davis, Keionta DL 6-4 260 3/1/1994 R Tennessee-Chattanooga Chattanooga, Tenn.  76 Jelks, Andrew OL 6-6 307 12/6/1993 R Vanderbill  RESERVE/NON-FOOTBALL ILLNESS (1)  # NAME POS HT WT BORN YR COLLEGE H.S. HOMETOWN  NON-FOOTBALL ILLNESS (1)	55	. 5. 55., 55.6	<i>DL</i>						
NON-FOOTBALL INJURY (2)           51         Davis, Keionta         DL         6-4         260         3/1/1994         R         Tennessee-Chattanooga         Chattanooga, Tenn.           76         Jelks, Andrew         OL         6-6         307         12/6/1993         R         Vanderbilt         Paris, Tenn.           RESERVE/NON-FOOTBALL ILLNESS (1)           #         NAME         POS         HT         WT         BORN         YR         COLLEGE         H.S. HOMETOWN           NON-FOOTBALL ILLNESS (1)         HOMETOWN         NON-FOOTBALL ILLNESS (1)         NON-FOOTBALL ILLNESS (1)         NON-FOOTBALL ILLNESS (1)	#	NAME	POS						H.S. HOMETOWN
76 Jelks, Andrew OL 6-6 307 12/6/1993 R Vanderbilt Paris, Tenn.  RESERVE/NON-FOOTBALL ILLNESS (1)  # NAME POS HT WT BORN YR COLLEGE H.S. HOMETOWN  NON-FOOTBALL ILLNESS (1)									
RESERVE/NON-FOOTBALL ILLNESS (1) # NAME POS HT WT BORN YR COLLEGE H.S. HOMETOWN NON-FOOTBALL ILLNESS (1)	51	Davis, Keionta	DL	6-4	260	3/1/1994	R	Tennessee-Chattanooga	Chattanooga, Tenn.
# NAME POS HT WT BORN YR COLLEGE H.S. HOMETOWN NON-FOOTBALL ILLNESS (1)	76			6-6	307	12/6/1993	R	Vanderbilt	<del>-</del> :
NON-FOOTBALL ILLNESS (1)									
			POS	HT	WT	BORN	YR	COLLEGE	H.S. HOMETOWN
os Garcia, rotty OL 6-7 302 12/10/1993 R Froy Riverdale, Ga.			01	c <del>-</del>	202	10/40/4000	_	Trov	Divordale C-
	03	Garcia, Tony	UL	η- <i>/</i>	302	12/10/1993	К	поу	riverdale, Ga.



## How The Patriots Were Built

UPDATED	: September 4, 2017			DOOKTE AND FIRST VEAR		
YEAR         DRAFTEES (23)           2000         Tom Brady (6b)		VETERAN FREE AGENTS (11)	WAIVERS (1) / <u>TRADES (8)</u>	ROOKIE AND FIRST-YEAR FREE AGENTS (10)		
2006	Stephen Gostkowski (4b)					
2008	Matthew Slater (5)					
2010	Devin McCourty (1) Rob Gronkowski (2a)					
2011	Nate Solder (1) Marcus Cannon (5a)					
2012	Dont'a Hightower (1b) Nate Ebner (6)			James Develin (fa) (CIN)		
2013	Duron Harmon (3b)	Danny Amendola (fa) (DAL)		Ryan Allen (fa)		
2014	Jimmy Garoppolo (2) James White (4b) Cameron Fleming (4c)	Alan Branch (2) (ARI) Patrick Chung (2) (NE)		Malcolm Butler (fa)		
2015	Malcom Brown (1) Jordan Richards (2) Trey Flowers (4a) Shaq Mason (4c) Joe Cardona (5)	Dion Lewis (5) (PHI)	LaAdrian Waddle (fa) CW (DET)	David Andrews (fa) Brandon King (fa)		
		(C) (OT)	5 (0) (1 5)(7)			
2016	Joe Thuney (3a) Vincent Valentine (3c) Malcolm Mitchell (4) Elandon Roberts (6b)	Chris Hogan (fa) (SF) Shea McClellin (1) (CHI)	Eric Rowe (2) (tr-PHI) Kyle Van Noy (2) (tr-DET)	Jonathan Jones (fa)		
2017	Deatrich Wise, Jr. (4)	Rex Burkhead (6) (CIN) Mike Gillislee (5) (BUF) Stephon Gilmore (1) (BUF) Lawrence Guy (7) (GB) David Harris (2) (NYJ)	Dwayne Allen (3) (tr-IND) Johnson Bademosi (fa) (tr-DET) Brandin Cooks (1) (tr-NO) Phillip Dorsett (1) (tr-IND) Marquis Flowers (6) (tr-CIN) Cassius Marsh (4) (tr-SEA)	Adam Butler (fa) Cole Croston (fa) Jacob Hollister (fa) Harvey Langi (fa)		
NOTE: To	am in parenthesis is the play	er's nrior team	RESERVE/NON-FOOTBALL INJURY	RESERVE/INJURED (4)		
(#) – indic	cates round drafted cates non-drafted free agents	·	Keionta Davis (fa) Andrew Jelks (fa)  RESERVE/NON-FOOTBALL ILLNESS Tony Garcia (3b)	Julian Edelman (7a) Cyrus Jones (2) Derek Rivers (3a) Corey Vereen (fa)		



## **UNDFFICIAL DEPTH CHART**

	Unofficial depth chart compiled by Patriots media relations										
WR:	14 Brandin Cooks	<b>OFF</b> 80 Danny Amendola	13 Phillip Dorsett	18 Matthew Slater							
LT:	77 Nate Solder	68 LaAdrian Waddle	13 1 milip Dorsett	10 Matthew States							
LG:	62 Joe Thuney										
C:	60 David Andrews	74 Cole Croston									
RG:		74 Colo Croston									
RT:	69 Shaq Mason	74 Cole Croston									
TE:	61 Marcus Cannon	71 Cameron Fleming	47 Jacob Halliotor								
	87 Rob Gronkowski	83 Dwayne Allen	47 Jacob Hollister								
WR:	15 Chris Hogan	19 Malcolm Mitchell									
QB:	12 Tom Brady	10 Jimmy Garoppolo	4C. James Develia								
RB:	33 Dion Lewis	34 Rex Burkhead	46 James Develin								
RB:	28 James White	35 Mike Gillislee	ENSE								
LE:	93 Lawrence Guy	91 Deatrich Wise, Jr.									
DT:	97 Alan Branch	70 Adam Butler									
DT:	90 Malcom Brown	99 Vincent Valentine									
RE:	98 Trey Flowers	55 Cassius Marsh									
LB:	58 Shea McClellin	52 Elandon Roberts	59 Marquis Flowers								
LB:	54 Dont'a Hightower	53 Kyle Van Noy									
LB:	45 David Harris	48 Harvey Langi									
RCB:	24 Stephon Gilmore	25 Eric Rowe	29 Johnson Bademosi								
LCB:	21 Malcolm Butler	31 Jonathan Jones									
S:	23 Patrick Chung	37 Jordan Richards	43 Nate Ebner								
S:	32 Devin McCourty	30 Duron Harmon	36 Brandon King								
K:	3 Stephen Gostkowski		L TEAMS								
r. P:	6 Ryan Allen										
г. Н:	6 Ryan Allen										
PR:	80 Danny Amendola	13 Phillip Dorsett									
KR:	33 Dion Lewis	18 Matthew Slater	80 Danny Amendola								
LS:	49 Joe Cardona	TO Matthew States	oo Danny Amendola								
LS:	49 Jue Cardona	PRONUNCIA	TION GUIDE								
	/ Amendola	am-men-DOLE-uh	Stephen Gostkowski	gost-COW-ski							
	on Bademosi ardona	BAH-day-mo-see car-DOAN-a	Dont'a Hightower Harvey Langi	don-TAY LONG-ee							
	iis Flowers	mar-KEECE	Cassius Marsh	CASH-iss							
	Gillislee	gil-is-LEE	Joe Thuney	TOO-nee							

Deatrich Wise, Jr.

DEE-tritch

Stephon Gilmore

steph-AHN



## **2017 TRANSACTIONS**

UPDATED: Se	eptember 4, 2017		JULY. 2017	(Continued)	
OI DAILDI G	cptciiibei 4/ 2017		7/27/2017	Kidder, Caleb	Signed
FEBRUARY, 20			7/27/2017	Washington, Tony	Signed
2/7/2017	Barker, Chris	Signed to a future contract	7/30/2017	Ninkovich, Rob	Reserve/Retired
2/7/2017 2/7/2017	Bates, Trevor Douglas, Jamil	Signed to a future contract Signed to a future contract	7/30/2017	Maye, K.J.	Signed
	Farris, Chase	Signed to a future contract	AUGUST, 20	17	
2/7/2017	Gaffney, Tyler	Signed to a future contract	8/13/2017	Davis, Keionta	Signed
	Hamilton, Woodrow	Signed to a future contract	8/13/2017	Thomas, Dwayne	Released
2/7/2017	Kilgo, Darius	Signed to a future contract	8/26/2017	Ealy, Kony	Released
	Lucien, Devin	Signed to a future contract	8/27/2017	Lengel, Matt	Released
2/14/2017	Gronkowski, Glenn	Signed to a future contract	8/27/2017	Kidder, Caleb Bart, Michael	Released Signed
MARCH, 2017	•		8/28/2017 8/28/2017	Kuntz, Christian	Signed
	Vollmer, Sebastian	Released	8/28/2017	Usher, Nick	Signed
3/9/2017	Allen, Dwayne	Acquired Via Trade (Indianapolis)	8/29/2017	Flowers, Marquis	Acquired Via Trade (Cincinnati)
3/10/2017	Gilmore, Stephon	Signed	8/29/2017	Kuntz, Christian	Released
	Harmon, Duron Williams, Michael	Re-signed Re-signed	SEPTEMBER	2017	
	Cooks, Brandin	Acquired Via Trade (New Orleans)	9/1/2017	Coleman, Justin	Traded to Seattle
	Ealy, Kony	Acquired Via Trade (Carolina)	9/2/2017	Brissett, Jacoby	Traded to Indianapolis
	Guy, Lawrence	Signed	9/2/2017	Dorsett, Phillip	Acquired Via Trade (Indianapolis)
3/14/2017	Burkhead, Rex	Signed	9/2/2017	Bademosi, Johnson	Acquired Via Trade (Detroit)
	Hightower, Dont'a	Re-signed	9/2/2017	Marsh, Cassius	Acquired Via Trade (Seattle)
3/16/2017 3/20/2017	Coleman, Justin Gaffney, Tyler	Re-signed Released	9/2/2017 9/2/2017	Edelman, Julian Jones, Cyrus	Placed Reserve/Injured Placed Reserve/Injured
-,,,			9/2/2017	Rivers, Derek	Placed Reserve/Injured
APRIL, 2017			9/2/2017	Jelks, Andrew	Placed on Reserve/Non-Football Injury
4/5/2017	Bolden, Brandon	Re-signed	9/2/2017	Davis, Keionta	Placed on Reserve/Non-Football Injury
4/10/2017	Branch, Alan	Re-signed	9/2/2017	Garcia, Antonio	Placed on Reserve/Non-Football Illness
	Fleming, Cameron	Re-signed	9/2/2017	Augusta, Josh	Released Released
4/12/2017 4/18/2017	King, Brandon Butler, Malcolm	Re-signed Re-signed	9/2/2017 9/2/2017	Bart, Michael Bates, Trevor	Released
	Lengel, Matt	Re-signed	9/2/2017	Bolden, Brandon	Released
	Jackson, Tre'	Released	9/2/2017	Carr, Austin	Released
	Gillislee, Mike	Signed	9/2/2017	Cotton, Sam	Released
	Rivers, Derek	Drafted	9/2/2017	Daniels, LeShun	Released
4/28/2017 4/29/2017	Garcia, Tony O'Shaughnessy, James	Drafted Acquired Via Trade (Kansas City)	9/2/2017 9/2/2017	Douglas, Jamil Ellis, Brooks	Released Released
4/29/2017	Wise Jr., Deatrich	Drafted	9/2/2017	Ferentz, James	Released
4/29/2017	McDermott, Conor	Drafted	9/2/2017	Foster, D.J.	Released
			9/2/2017	Freeny, Jonathan	Released
MAY, 2017	Street Dovin	Claimed off Waivers (IND)	9/2/2017	Grissom, Geneo	Released
	Street, Devin McDermott, Conor	Claimed off Waivers (IND) Signed/Draft Choice	9/2/2017 9/2/2017	Gronkowski, Glenn Hamilton, Woodrow	Released Released
5/5/2017	Augusta, Josh	Signed	9/2/2017	Hollister, Cody	Released
5/5/2017	Butler, Adam	Signed	9/2/2017	Jones, David	Released
	Carr, Austin	Signed	9/2/2017	Karras, Ted	Released
	Croston, Cole Daniels Jr., LeShun	Signed Signed	9/2/2017 9/2/2017	Kilgo, Darius Killings, D.J.	Released Released
	Ellis, Brooks	signed	9/2/2017	King, Jason	Released
	Holliser, Cody	Signed	9/2/2017	Likely, Will	Released
-, -, -	Hollister, Jacob	Signed	9/2/2017	Lucien, Devin	Released
	Jelks, Andrew	Signed	9/2/2017	Maye, K.J.	Released
5/5/2017 5/5/2017	Jones, David Killings, D.J.	Signed Signed	9/2/2017 9/2/2017	McDermott, Conor Moore, Kenny II	Released Released
5/5/2017	King, Jason	Signed	9/2/2017	O'Shaughnessy, James	Released
5/5/2017	Langi, Harvey	Signed	9/2/2017	Rich, Max	Released
5/5/2017	Moore, Kenny II	Signed	9/2/2017	Thompson, Jason	Released
5/5/2017	Rich, Max	Signed	9/2/2017	Travis, Damarius	Released
	Thomas, Dwayne	Signed	9/2/2017	Usher, Nick	Released
5/5/2017 5/5/2017	Thompson, Jason Travis, Damarius	Signed Signed	9/2/2017 9/3/2017	Washington, Tony Bates, Trevor	Released Signed to the practice squad
5/5/2017	Vereen, Corey	Signed	9/3/2017	Ferentz, James	Signed to the practice squad Signed to the practice squad
	Williams, Michael	Released	9/3/2017	Foster, D.J.	Signed to the practice squad
5/17/2017	Housler, Rob	Released	9/3/2017	Grissom, Geneo	Signed to the practice squad
5/18/2017	Cotton, Sam	Signed	9/3/2017	Hollister, Cody	Signed to the practice squad
	Ferentz, James Wise Jr., Deatrich	Signed Signed/Draft Choice	9/3/2017 9/3/2017	Jones, David Karras, Ted	Signed to the practice squad Signed to the practice squad
5/18/2017	Barker, Chris	Released	9/3/2017	Kilgo, Darius	Signed to the practice squad  Signed to the practice squad
5/22/2017	White, DeAndrew	Signed	9/3/2017	Travis, Damarius	Signed to the practice squad
5/24/2017	Street, Devin	Released			
5/25/2017	Hawkins, Andrew	Signed			
TUNE 2242					
JUNE, 2017 6/5/2017	Garcia, Tony	Signed/Draft Choice			
	Likely, Will	Signed			
6/5/2017	Vereen, Corey	Released			
	Vereen, Corey	Placed on Reserve/Injured			
6/6/2017		Signed/Draft Choice			
6/6/2017 6/8/2017	Rivers, Derelk				
6/6/2017 6/8/2017 6/22/2017	Harris, David	Signed			
6/6/2017 6/8/2017					
6/6/2017 6/8/2017 6/22/2017 6/22/2017	Harris, David	Signed			
6/6/2017 6/8/2017 6/22/2017	Harris, David	Signed			









The Patriots and Chiefs will meet for the first time since a 27-20 New England win the AFC Divisional Playoffs on Jan. 16, 2016 at Gillette Stadium. It will be the first regular season meeting since the Patriots suffered a 41-14 loss in a Monday Night Football game played at Kansas City on Sept. 29, 2014.

This week's game will be the third straight Prime-Time game between the two teams. The last two regular season meetings between the two have been played on Monday Night Football with the Patriots taking a 34-3 win at Gillette stadium on Nov. 21, 2011 and falling 41-14 at Arrowhead Stadium in the

Kansas City holds a 17-13-3 edge against New England, including an 11-3-1 advantage in games played in Kansas City and a 5-1 record at Arrowhead Stadium. The Chiefs are 6-10-2 in games played at New England, including 0-3 at Gillette Stadium (0-4 including the postseason).

The two teams played twice a year from 1960 until the 1970 merger and two of the original American Football League teams.

#### KC CHIEFS/DALLAS TEXANS 17, PATRIOTS 13 (3 TIES)

Date	Result	Score	H/A	<u>Stadium</u>
11/18/60	W	42-14	H	Boston University
12/11/60	L	0-34	Α	Cotton Bowl
10/29/61	W	18-17	Α	Cotton Bowl
11/03/61	W	28-21	Н	Boston University
09/08/62	L	28-42	Α	Cotton Bowl
10/12/62	L	7-27	Н	Boston University
11/17/63	T	24-24	Н	Fenway Park
12/14/63	L	3-35	Α	Municipal Stadium
10/23/64	W	24-7	Н	Fenway Park
12/06/64	W	31-24	Α	Municipal Stadium
10/03/65	L	17-27	Α	Municipal Stadium
11/21/65	T	10-10	Н	Fenway Park
09/25/66	L	24-43	Н	Fenway Park
11/20/66	T	27-27	Α	Municipal Stadium
11/12/67	L	10-33	Н	Fenway Park
11/17/68	L	17-31	Α	Municipal Stadium
09/21/69	L	0-31	Н	B.C. Alumni Stadium
10/11/70	L	10-23	Α	Municipal Stadium
09/23/73	L	7-10	Н	Schaefer Stadium
09/18/77	W	21-17	Н	Schaefer Stadium
10/04/81	W	33-17	Н	Schaefer Stadium
12/02/90	L	7-37	Н	Foxboro Stadium
12/13/92	L	20-27	Α	Arrowhead Stadium
10/15/95	L	26-31	Α	Arrowhead Stadium
10/11/98	W	40-10	Н	Foxboro Stadium
10/10/99	L	14-16	Α	Arrowhead Stadium
12/04/00	W	30-24	Н	Foxboro Stadium
09/22/02	W	41-38*	Н	Gillette Stadium
11/22/04	W	27-19	Α	Arrowhead Stadium
11/27/05	L	16-26	Α	Arrowhead Stadium
09/17/08	W	17-10	Н	Gillette Stadium
11/21/11	W	34-3	Н	Gillette Stadium
09/29/14	L	14-41	Α	Arrowhead Stadium

<sup>\*-</sup>Overtime Note: KC Franchise located in Dallas (as Dallas Texans) from 1960-62

POSTSEASON - PATRIOTS 1, KC CHIEFS 0										
Date	Result	Score	H/A	Stadium						
01/16/16	W	27-20	H	Gillette Stadium						

#### WESTERN UNION

The Patriots will play each of the four AFC West teams this season as part of the NFL's scheduling formula. In addition to opening the season against the Chiefs, the Patriots will host the L.A. Chargers (Oct. 29) and travel to play at Denver (Nov. 12) and then square off against Oakland in Mexico City (Nov. 19).

#### NEW ENGLAND TIES

The Patriots have opened the season against the Kansas City Chiefs three previous times and own a 2-1 record in those games.

PATRIOTS VS. KANSAS CITY IN SEASON OPENERS (2-1)

<u>Year</u>	Date	Opponent	<u>Score</u>
1962	09/08	at Dallas Texans	28-42 (L)
1977	09/18	vs. Kansas City	21-17 (W)
2008	09/07	vs. Kansas Citý	17-10 (W)

Tom Brady is slated to start against Kansas City for the seventh time in the regular season and for the eighth time overall. He is 4-2 all-time against the Chiefs in the regular season, including 3-0 at home against the Chiefs.

#### TOM BRADY VS. KANSAS CITY (4-2) (REGULAR SEASON)

Date	Α	С	Yds	% TD	1	Rating	W/L	Score
09/22/02	54	39	410	.722 4	1	110.9	Ŵ	41-38ot
11/22/04	26	17	315	.654 1	0	119.9	W	27-19
11/27/05	40	22	248	.550 1	4	42.5	L	16-26
09/07/08	11	7	76	.636 0	0	83.9	W	17-10
11/21/11	27	15	234	.556 2	0	109.2	W	34-2
09/29/14	23	14	159	.609 1	2	59.9	L	14-41
Totals	181	114	1,442	.630 9	7	88.2		4-2

#### TOM BRADY VS. KANSAS CITY (1-0) (POSTSEASON)

Date	Α	C	Yds	% <b>TD</b>	I Rating	W/L	Score
01/16/16	42	28	302	667.2	0 1035	Ŵ	27-20

2016 Regular Season	New England	Kansas City
Record	14-2	12-4
Divisional Standings	1st	1st
Total Yards Gained	6,180	5,488
Total Offense (Rank)	386.3 (4)	343.0 (20)
Rush Offense	117.0 (7)	109.3 (15)
Pass Offense	269.3 (4)	233.8 (19)
Points Per Game	27.6 (3) 1	24.3 (13)
Total Yards Allowed	5,223 ^	5,896 ` ´
Total Defense	326.4 (8)	368.5 (24)
Rush Defense	88.6 (3t) ´	121.1 (26)
Pass Defense	237.9 (12)	247.4 (18)
Points Allowed/Game	15.6 (1)	19.4 (フੈ)
Possession Avg.	31:13 ´	29:59 1
Sacks Allowed/Yards Lost	24/148	32/174
Sacks Made/Ýards	34/227	28/162
Passing TD/Int (off.)	32/2	19⁄8
Passing TD/Int (def.)	21/13	23/18
Total Touchdowns	51	42
Penalties Against/Yards	93/819	109/848
Punts/Avg.	72/44.7	76/45.1
Field Goals Made/Att.	27/32	31/35
Takeaway/Giveaway Ratio	+12 (3)	+16 (1t)

Home Record	10-6-2
Record in Foxborough	
Schaefer/Sullivan/Foxboro Stadium	4-2-0
Gillette Stadium	
Record in Boston	
Away Record	3-11-1
Record in Kansas City	2-9-1
Municipal Stadium	1-4-1
Arrowhead Stadium	1-5-0
Record in Dallas (Cotton Bowl)	1-2-0
Patriots vs. Chiefs since 1970 AFL-NFL merger	8-8-0
Largest Margin of Victory	11/21/11]
Largest Margin of Defeat	12/11/60



## **PATRIOTS**

#### Patriots vs. Chiefs

#### LAST MEETING: 2015 AFC DIVISIONAL PLAYOFFS PATRIOTS 27, CHIEFS 26

#### January 16, 2016 🛨 Gillette Stadium

 1
 2
 3
 4
 Final

 Kansas City Chiefs
 3
 3
 7
 7
 20

 New England Patriots
 7
 7
 7
 6
 27

QB Tom Brady passed for 302 yards and two touchdowns to TE Rob Gronkowski as New England advanced to the AFC Championship Game for the fifth straight season.

The Patriots drove 80 yards on the opening drive, capped by Brady's 8-ard touchdown pass to Gronkowski. The Chiefs responded with a field goal, and trailed just 7-3 midway through the second quarter, but Brady engineered a 98-yard touchdown drive, highlighted by a 42-yard touchdown pass to WR Keshawn Martin and capped by a 1-yard touchdown run by Brady for a 14-3 lead.

The Chiefs trailed 14-6 and drove to the Patriots' 40 early in the second half, but DE Chandler Jones forced a fumble and LB Dont'a Hightower recovered the ball. Brady went 4-for-4 on the ensuing drive, capped by a 16-yard touchdown pass to Gronkowski for a 21-6 lead.

The Chiefs responded with an 80-yard scoring drive that ended with a 10-yard touchdown pass from QB Alex Smith to pull within 21-13 with 2:12 left in the third quarter. The Patriots answered with field goals on their next two possessions for a 27-13 lead with 10:20 remaining.

The Chiefs drove to the Patriots' 20-yard line and with three minutes

The Chiefs drove to the Patriots' 20-yard line and with three minutes left Smith completed a 19-yard pass before the receiver was tackled at the 1-yard line with all three timeouts remaining. The Chiefs lost some valuable time but di score with 1:13 left to play. Kansas City attempted an onsides kick that was recovered by Gronkowski and the Patriots ran out the clock to secure the win.

WR Julian Edelman finished with 10 receptions for 100 yards.

#### CONNECTIONS

#### **NEW ENGLAND TIES**

- ★ Chiefs LB Kevin Pierre-Louis is from Norwalk, Conn., and attended Boston College, where he started all 44 games at linebacker and is tied for eighth in school history with 360 tackles (214 solos).
- ★ Chiefs RB Anthony Sherman attended North Attleboro (Mass.) HS, just eight miles south of Gillette Stadium, where he was the team captain in football, track and baseball. He was named the Massachusetts Gatorade Player of the Year in 2006 and was thrice named to the Attleboro Sun-Chronicle Allstar team. During his high school career, Sherman rushed for a school-record 2,537 yards and 48 touchdowns. After graduation, Sherman played 51 games at Connecticut, where he rushed for 61 yards on 17 carries and caught 48 passes for 477 yards and a touchdown.
- ★ Chiefs director of player personnel Mike Borgonzi is a native of Everett, Mass., and attended Brown University. He also coached the tight ends at Amherst College in 2002 and served as the assistant recruiting coordinator at Boston College form 2007-08.
- ★ Chiefs director of college scouting Ryan Poles attended Boston College and later worked for his alma mater as a recruiting assistant in 2008-09.
- ★ Chiefs president Mark Donovan played collegiately at Brown University.

#### FORMER PATRIOTS

- ★ Chiefs OL Jordan Devey played for the Patriots from 2013-14. Devey was on the practice squad for the entirety of the 2013 season and saw action in seven games with four starts the following season.
- ★ Chiefs linebackers coach Gary Gibbs attended training camp with the New England Patriots as a rookie free agent in 1975.
- ★ Tommy Brasher, who works on special projects for the Chiefs, was the defensive line coach for the Patriots from 1982-84.
- ★ Chiefs offensive quality control coach Mike Kafka was a quarterback in the league for six years before joining the coaching ranks and spent one season [2013] with the Patriots.
- Chiefs head athletic trainer Rick Burkholder began his career in the NFL with the Patriots as a summer intern in athletic training in 1986.

#### **FORMER CHIEFS**

★ Patriots wide receivers coach Chad O'Shea began his NFL career as a volunteer special teams assistant for the Chiefs in 2003 and was promoted to

#### CONNECTIONS (CONT'D)

special teams/linebackers coach in 2004.

★ Prior to joining the Patriots, character coach/team development Jack Easterby was the team chaplain for the Chiefs from 2011-12.

#### **FORMER NFL TEAMMATES**

- ★ Patriots RB Dion Lewis and WR Danny Amendola played for the Eagles when Chiefs head coach Andy Reid was the head coach and executive vice president of football operations at Philadelphia. Chiefs general manager Brett Veach, tight ends coach Tom Melvin, strength and conditioning coach Barry Rubin, assistant quarterbacks coach Corey Matthaei and statistical analysis coordinator Mike Frazier were also on Reid's staff with the Eagles at the time. Additionally, Lewis played at Philadelphia when Chiefs offensive coordinator Matt Nagy was an assistant coach.
- ★ Patriots WR Danny Amendola and Chiefs wide receivers coach Greg Lewis were teammates together with the Eagles in 2008.
- ★ Patriots WR Danny Amendola and Chiefs secondary/cornerbacks coach Al Harris were teammates together with the St. Louis Rams in 2011.
- Patriots DE Cassius Marsh and Chiefs LB Kevin Pierre-Louis were both drafted by the Seahawks in the fourth round of the 2014 NFL Draft. Marsh was Seattle's 108th overall pick and Pierre-Louis was picked 132nd. The two played together at Seattle from 2014-16.
- ★ Patriots LB David Harris played for the Jets when Chiefs defensive coordinator Bob Sutton was the defensive coordinator (2007-08) and coached the linebackers (2009-12). Chiefs assistant linebackers coach Mark DeLeone and assistant defensive line coach Mike Smith also coached on the defensive staff when Harris played in New York.
- ★ Patriots WR Brandin Cooks played for the Saints when Chiefs wide receivers coach Greg Lewis was an offensive assistant at New Orleans.
- ★ Patriots CB Johnson Bademosi and Chiefs OL Cameron Erving played one season together (2015) with the Cleveland Browns. Bademosi also played with Chiefs OL Mitchell Schwartz at Cleveland from 2012-15.
- ★ Chiefs DL Jarvis Jenkins was teammates with Patriots LB David Harris at the New York Jets in 2016 and with Patriots LB Shea McClellin at Chicago in 2015.
- ★ Patriots CB Stephon Gilmore and RB Mike Gillislee played with Chiefs LB Reggie Ragland at Buffalo in 2016.
- ★ Patriots DB Eric Rowe played with Chiefs DL Bennie Logan at Philadelphia during the 2015 season.
- Patriots RB Dion Lewis was a teammate of Chiefs OL Mitchell Schwartz for two seasons (2013-14) at Cleveland.
- ★ Chiefs running backs coach Eric Bieniemy worked with Patriots wide receivers coach Chad O'Shea and defensive line coach Brendan Daly from 2006-08 when they were members of the Minnesota Vikings coaching staff under Chiefs assistant head coach Brad Childress, who served as the Vikings head coach from 2006-10.
- ★ Patriots LB Shea McClellin played one season with the Bears [2012] when Chiefs special teams coordinator Dave Toub held the same role at Chicago.
- ★ Chiefs offensive line coach Andy Heck was a tackle for the Bears from 1994-98 when Patriots running backs coach Ivan Fears coached the receivers at Chicago.
- ★ Patriots CB Johnson Bademosi was a rookie for the Browns when Chiefs assistant head coach Brad Childress was the offensive coordinator at Cleveland

#### FORMER COLLEGE TEAMMATES

- ★ Patriots WR Brandin Cooks was a college teammate of Chiefs DB Steven Nelson at Oregon State for one season in 2013.
- ★ Patriots WR Malcolm Mitchell and C David Andrews played with Chiefs WR Chris Conley and LB Ramik Wilson at Georgia.
- ★ Patriots WR Matthew Slater played at UCLA when Chiefs running backs coach Eric Bieniemy was a member of the offensive coaching staff for the Bruins.
- igstar Patriots TE Dwayne Allen played with Chiefs DL Jarvis Jenkins at Clemson.
- ★ Patriots LB Kyle Van Noy and Chiefs DB Daniel Sorensen played together at BYU.
- ★ Patriots DB Brandon King and DB Jonathan Jones played with Chiefs LB Dee Ford at Auburn.
- ★ Patriots <mark>OL Shaq Mason</mark> and Chiefs DB D.J. White were teammates together at Georgia Tech.



## ENING DAY

Notes

#### 3-0 IN KICKOFF THURSDAY GAMES

The NFL's Thursday Night Kickoff tradition began in 2002 and the defending Super Bowl Champion has hosted every year since 2004. New England is 3-0 when playing in the Thursday kickoff game as the defending Super Bowl Champion. New England defeated Indianapolis, 27-24, on Sept. 9, 2004, Oakland, 30-20, on Sept. 8, 2005 and Pittsburgh, 28-21 on Sept. 10, 2015 in Thursday games at Gillette Stadium. The Patriots are 4-0 all-time in season openers in the season after winning the Super Bowl, including the 2002 season when New England beat Pittsburgh, 30-14 on Sept. 9, 2002 in an opening day Monday Night Football game.

#### 8 STRAIGHT HOME OPENER WINS

The Super Bowl LI champion New England Patriots, who open the season at home against the defending AFC West champion Kansas City Chiefs, have won their past eight home openers played on Kickoff Weekend. The Patriots are tied for the fourth-most Kickoff Weekend wins among AFC teams (32).

#### AFC TEAMS WITH THE MOST KICKOFF WINS

<u>Team</u>	Kickoff Weekend Wins
Pittsburgh	42
Denver	37
Indianapolis	33
New England	32
LA Chargers	32

#### **SEASON OPENER SUPERLATIVES**

		RUSHING Y	ARDS	3			
Year	Name	Opponent	No	Yds	Avg	LG	TD
1982	Tony Collins	Baltimore	21	137	6.5	54	0
2012	Stevan Ridley	Tennessee	21	125	6.0	17	1
1977	S. Cunningham	Kansas City	23	105	4.6	11	0
1995	Curtis Martin	Cleveland	19	102	5.4	30	1
2013	Shane Vereen	Buffalo	14	101	7.2	21	0
1983	R. Weathers	Baltimore	6	100	16.7	77	1

#### **RECEIVING YARDS** Onnonent No

I Cai	IVAIIIC	Opponent	140	<u>i uə</u>	AVG		<u> </u>
2007	Randy Moss	N.Y. Jets	9	183	20.3	51t	1
1994	Ben Coates	Miami	8	161	20.1	62	2
2011	Wes Welker	Miami	8	160	20.0	99t	2
1989	Cedric Jones	N.Y. Jets	8	148	18.5	36	0
2009	Randy Moss	Buffalo	12	141	11.8	31	0

#### PASSING YARDS

<u>Year</u>	Name	Opponent	Att	Com	Yds	TD	<u>Int</u>
2011	Tom Brady	Miami	48	32	517	4	1
1994	Drew Bledsoe	Miami	51	32	421	4	2
2009	Tom Brady	Buffalo	53	39	378	2	1
1999	Drew Bledsoe	N.Y. Jets	30	21	340	1	1
1997	Drew Bledsoe	San Diego	39	26	340	4	0

Tom Brady's 517 yards passing in the Miami game in 2011 on kickoff weekend was the second best passing day on kickoff weekend in NFL history. Norm Van Brocklin passed for 554 yards for the Los Angeles Rams vs. the New York Yanks on Sept. 28, 1951.

#### **OPENING DAY RECORDS**

#### **OPENING DAY RECORDS FOR THE PATRIOTS**

	W	L	<u> </u>	Pct.	<u>Streak</u>
New England Patriots	32	25	0	.561	W-2
Bill Belichick	15	7	0	.682	W-2
Tom Brady	12	2	0	.857	W-1

#### BELICHICK ON KICKOFF WEEKEND

Bill Belichick is 15-7 (.682) on Kickoff Weekend and his 15 wins are the most among active head coaches. Belichick and Kansas City's Andy Reid [10-8;.556] are the only active head coaches who have won at least 10 Kickoff Weekend games and own an opening weekend winning percentage above .500.

#### **BRADY BEST ON OPENING DAY**

Tom Brady is 12-2 as a starting quarterback on opening day, the best record among any quarterback on opening day in the Super Bowl era.

#### NFL QUARTERBACKS WITH THE BEST RECORD IN **SEASON-OPENING GAMES (SUPER BOWL ERA)**

<u>Player</u>	Season Opening Record	Win Pct.
Tom Brady	12-2	.857
John Elway	12-4	.750
Dan Fouts	9-3	.750
Peyton Manning	g 12-4	.750

#### PATS HAVE BEST RECORD IN PAST 10 YEARS

The Patriots record of 126-34 (.788) over the past 10 seasons is the best in the NFL. Over the past 10 years, only four NFL teams have posted a winning percentage of .600 or better.

#### **BEST RECORDS SINCE 2007**

<u>Team</u>	W	L	T	Pct.
New England	126	34	0	.788
Green Bay	106	53	1	.666
Pittsburgh	103	57	0	.644
Indianapolis	100	60	0	.625

#### **BEST OPENING MONTH RECORD**

No team in the NFL has started off seasons stronger than the Patriots over the past 10 years, as New England has amassed a league-best 25-8 opening record since 2005.

#### **BEST SEPTEMBER RECORDS SINCE 2007**

<u>Team</u>	Wins	Losses	Pct.
New England	25	8	.758
Denver	24	10	.706
Dallas	23	11	.676
Green Bay	23	11	.676
Baltimore	22	12	.647
Arizona	21	13	.618

#### PATRIOTS OPENERS SINCE 2002

DATE		OPP	W/L	SCORE
09/11/	/16	at ARI	Ŵ	23-21

QB Jimmy Garoppolo made his first NFL start when the Patriots opened the 2016 season on Sunday Night Football against the Arizona Cardinals. After losing a 17-7 lead and falling behind 21-20 with 9:46 to play, Garoppolo led the Patriots on what turned out to be a game-winning drive. He finished 24-of-33 for 264 yards with one touchdown and a 32-yard pass to WR Danny Amendola on the game-winning drive to set up á field goal.

#### vs. Pit W

On the night the Patriots celebrated the 2014 Super Bowl win one last time with pregame festivities that included the unveiling of the Super Bowl XLIX banner, QB Tom Brady and TE Rob Gronkowski put on a show by connecting on three touchdown passes to help the Patriots earn a 28-21 victory in a Thursday Night NFL Kickoff Game.

#### at Mia 20-33

New England lost on kickoff weekend for the first time in 10 years after squandering a 20-10 halftime lead in a 33-20 loss at Miami. The Dolphins scored 23 unanswered points in the second half and forced two fumbles on sacks of QB Tom Brady by DE Cameron Wake to lead to 10 points. Miami also limited the Patriots to just five first downs and 67 total yards in the second half.

09/08/13 at Buf W 23-13
Tom Brady helped the Patriots overcome a 21-17 fourth quarter deficit by marching the Patriots 49 yards in 12 plays to set up a game-winning 35-yard field goal by K Stephen Gostkowski with 5 seconds to play for a 23-21 win. During the game-wining drive, Brady twice completed passes to convert on third down to WR Danny Amendola.

#### W 34-13 at Ten

The Patriots' defense held the Titans to just 20 yards rushing on 16 at-



## PENING DAY Notes

#### **OPENERS SINCE 2002 (CONT'D)**

tempts, including holding RB Chris Johnson to only four yards. Rookie DE Chandler Jones forced a fumble on a sack and fellow rookie LB Dont'a Hightower recovered the loose ball and scored on a 6-yard return. RB Stevan Ridley gained 125 yards on 21 carries.

#### at Mia W 38-24

Tom Brady threw for a team-record 517 yards and four touchdowns, including a 99-yard touchdown pass to Wes Welker, and the Patriots started with a victory for the eighth consecutive season.

#### vs. Cin. W

The Patriots took a commanding 24-3 lead that was expanded to 31-3 when Brandon Tate took the second half kickoff 97 yards for a touch-

09/14/09 vs. Buf. W 25-24
Tom Brady threw 2 TDs in the final two minutes to rally the Pats from a 24-13 deficit.

#### vs. KC 09/07/08 W 17-10

The Patriots won their 20th consecutive regular-season game.

#### at NYJ W 38-14

Randy Moss totals 183 yards in Patriots debut.

#### 09/10/06 vs. BUF W 19-17

Fourth-quarter safety by Ty Warren provides winning points.

#### <u>09/08/05 vs. OAK W 30-20</u>

Patriots unveil third Super Bowl banner in Thursday night opener.

#### vs. IND W 27-24

Willie McGinest sack leads to missed Colts FG in final minute.

#### 09/07/03 at BUF L 0-31

Loss sparks 17 wins in next 18 en route to Super Bowl win.

#### vs. PIT W 30-14

Patriots win Gillette Stadium opener, first championship banner raised.

#### ON TOP SINCE REALIGNMENT

In the 15 seasons since realignment in 2002, 28 different teams have won division titles.

The teams that have won their divisions in the 15 seasons since realignment in 2002:

Team	Division Titles	Playoff Seasons
New England	13	13
Indianapolis	9	12
Green Bay	9	12
Seattle	8	11
Pittsburgh	7	10
Denver	6	8
Philadelphia	6	8

#### **BILL BELICHICK ON THURSDAY NIGHT**

Patriots Head Coach Bill Belichick will coach in his 14th game on a Thursday, including his 13th with the Patriots. Belichick is 11-2 all-time when coaching on Thursday, including 3-1 on Thursday Thanksgiving games and 10-2 as head coach of the Patriots in Thursday games.

#### **BELICHICK ON THURSDAY (11-2)**

Date	Opponent	Score	Coaching Position
10/13/94	at Houston	11-8 (W)	Cleveland Head Coach
11/23/00	at Detroit	9-34 (L)	New England Head Coach
11/28/02	at Detroit	20-12 (W)	New England Head Coach
09/09/04	Indianapolis	27-24 (W)	New England Head Coach
09/08/05	Oakland	30-20 (W)	New England Head Coach
11/13/08	NY Jets	31-34 (L) ot	New England Head Coach
11/25/10	at Detroit	45-24 (W)	New England Head Coach
11/22/12	at NY Jets	49-19 (W)	New England Head Coach
09/12/13	NY Jets	13-10 (W)	New England Head Coach
10/16/14	NY Jets	27-25 (W)	New England Head Coach
09/10/15	Pittsburgh	28-21 (W)	New England Head Coach
10/29/15	Miami	36-7 (W)	New England Head Coach
09/22/16	Houston	27-0 (W)	New England Head Coach

#### PATRIOTS ON THURSDAY NIGHT

The Patriots will be playing on Thursday for the 17th time in team history. Five of the Patriots Thursday games were played on Thanksgiving [1984, 2000, 2002, 2010 and 2012]. The Patriots enter this week with a seven-game winning streak on Thursday football games. This season will mark the second time in team history that the Patriots will play two games on Thursday. The Patriots will also play on Thursday on Oct. 5 when they travel to face the Tampa Bay Buccaneers. The 2015 Patriots team also played in two Thursday games.

#### **PATRIOTS ON THURSDAY (11-5)**

Date	Opponent	<u>Score</u>
11/29/1979	at Miami	24-39 (L)
*11/22/1984	Dallas	17-20 (L)
09/11/1986	at NY Jets	20-6 (Ŵ)
10/18/1990	at Miami	10-17 (Lĺ
*11/23/2000	Detroit	9-34 (L)
*11/28/2002	Detroit	20-12 (Ŵĺ
09/09/2004	Indianapolis	27-24 (W)
09/08/2005	Oakland	30-20 (W)
11/13/2008	NY Jets	31-34 ot (L)
*11/25/2010	Detroit	45-24 (Ŵ)
*11/22/2012	NY Jets	49-19 (W)
09/12/2013	NY Jets	13-10 (W)
10/16/2014	NY Jets	27-25 (W)
09/10/2015	Pittsburgh	28-21 (W)
10/29/2015	Miami	36-7 (W)
09/22/2016	Houston	27-0 (W)
*Thanksgiving		• •

#### TOM BRADY ON THURSDAY NIGHT

Tom Brady is 9-0 as a starter in Thursday games and has passed for 2,605 yards with 24 TDs and 2 interceptions.

DATE	GAME	Score
11/28/02	at Detroit	20-12 (W)
09/09/04	Indianapolis	27-24 (W)
09/08/05	Oakland	30-20 (W)
11/25/10	at Detroit	45-24 (W)
11/22/12	at NY Jets	49-19 (W)
09/12/13	NY Jets	13-10 (W)
10/16/14	NY Jets	27-25 (W)
9/10/15	Pittsburgh	28-21 (W)
10/29/15	Miami	36-7 (W)

This week's game is the NFL's 14th consecutive Kickoff celebration to start the season and the 11th time the NFL has saluted the Super Bowl champions with the opening game in their stadium on a Thursday in primetime. As part of the Kickoff events leading up to Super Bowl XL 10 years ago, the NFL incorporated musical performances from Los Angeles (home to the first Super Bowl), Detroit (host of Super Bowl XL) and New England (which won Super Bowl XXXIX).

The NFL's Thursday Night Kickoff tradition began in 2002 and the defending Super Bowl champions has hosted every year since 2004. The Patriots won the first two such contests. New England defeated Indianapolis, 27-24, on Sept. 9, 2004 and Oakland, 30-20, on Sept. 8, 2005 in Thursday games at Gillette Stadium. The Patriots will open the season at home for the first time since 2010, when they hosted the Cincinnati Bengals in the home opener.

#### **PATRIOTS**

- \*The Patriots are tied with Dallas and San Francisco with five Super Bowl wins and need one more Super Bowl win to tie the Pittsburgh Steelers (6) for the most Super Bowl wins in NFL history.
- \*The Patriots have played in the most Super Bowls in NFL history with nine.
- \*The Patriots set an NFL record with eight straight division titles [2009-16] and look to add to that number in 2017.
- \*The Patriots set an NFL record by reaching six straight conference title games (2011-16) and look to add to that total in 2017.
- \*The Patriots are tied with the Dallas Cowboys (1991-96 12 wins) for the most consecutive seasons with at least one playoff win (2011-16 11 wins) with six straight and look to set the NFL record with a playoff win in 2017.
- \*The Patriots have had a winning record for 16 straight seasons [2001-16], tied with San Francisco and Dallas for the most consecutive winning seasons since the 1970 merger and need to have a winning record in 2017 to have the most consecutive winning seasons since the 1970 merger.
- \*The Patriots have made the playoffs for eight straight seasons (2009-16), tied with Green Bay (2009-16), Pittsburgh (1972-79), Los Angeles Rams (1973-80), Dallas (1966-73) and San Francisco (1983-90), and if they make the playoffs in 2017 they will tie Dallas (1975-83) and Indianapolis (2002-10) for the most in NFL history.

#### **BILL BELICHICK**

- \*Belichick has an NFL-best five Super Bowl championships as a head coach. If he wins one more championship he will join George Halas and Curly Lambeau as the only NFL coaches with six championships since the league began postseason play in 1933.
- \*Belichick is tied with Tom Landry and Don Shula for the most postseason games as a head coach with 36 and needs to coach in one more postseason game to set the NFL record.
- \*Belichick set a postseason mark by leading his team to advancement in the playoffs for six straight seasons (2011-16) and looks to add to that mark in 2017.
- \*Belichick enters the 2017 season in fourth place with 263 career victories overall and needs eight victories in 2017 to move past Tom Landry (270) into third place all-time, behind Don Shula (347) and George Halas (324).
- \*Belichick will look to win back-to-back championships for a second time in his career [2003-04] a feat so rare it's been achieved by only two other coaches in history. Chuck Noll did it with the Pittsburgh Steelers in the 1970s [1974-75, 1978-79], and Vince Lombardi did it with the Green Bay Packers in the 1960s [1961-62, 1966-67].

#### TOM BRADY

- \*If Brady reaches 30 or more touchdowns passes in 2017, he will become just the fourth player in NFL history with 30 or more touchdown passes in seven seasons, joining Brett Favre (9), Peyton Manning (9) and Drew Brees (9).
- \*Brady is tied with Peyton Manning, Drew Brees and Aaron Rodgers with four seasons with 35 or more touchdowns and needs to reach 35 touchdowns in 2017 for his fifth season with 35 or more touchdowns, for the most in NFL history.
- \*Brady has passed for 4,000 yards eight times in his career and if he reaches 4,000 yards in 2017, he will be the third player to reach nine seasons with 4,000 yards, joining Peyton Manning (14) and Drew Brees (11).
- \*Brady led the NFL with 36 touchdowns passes in 2015, his fourth time leading the NFL in passing touchdowns. He tied Drew Brees, Len Dawson, Brett Favre, Peyton Manning, Johnny Unitas and Steve Young for most seasons leading the NFL in touchdown passes.
- \*Brady has 183 regular season wins and needs four more to move past Peyton Manning (186) and Brett Favre (186) for the most regular season wins in NFL history by an NFL starting quarterback.
- \*Brady has led the Patriots to eleven 12-win seasons, tied with Peyton Manning for the most 12-win seasons in NFL history and needs to lead the Patriots to a 12-win season in 2017 to set the NFL record.
- \*Tom Brady is tied with Peyton Manning with 27 Player of the Week awards and needs one more to set the NFL record for the most Player of the Week honors.
- \*Brady is tied with Joe Montana with nine games in the postseason with three or more touchdown passes and needs one more to set the NEL record.
- \*Brady is tied with Peyton Manning with 51 career games with three touchdown passes and no interceptions. He needs one such game in 2017 to set the NFL record.
- \*The 2017 season will be Brady's 18th season with the Patriots and he will break a tie with John Brodie (San Francisco) and Dan Marino (Miami) for the most seasons with one team by any NFL quarterback.
- \*Brady has started 235 regular season games at quarterback. With six more starts in 2017 he will move into third all-time for most regular-season starts by a quarterback behind only Brett Favre (298) and Peyton Manning (265). He needs five starts to pass Fran Tarketon (239) and six to pass Dan Marino (240).
- \*Brady has played in 237 NFL regular season games entering the 2017 season, which is seventh all-time among NFL quarterbacks. If he plays in all 16 games in 2017 he will move into fifth place all-time with 253 games played among NFL quarterbacks, behind George Blanda [340], Brett Favre (302), Peyton Manning (266) and Earl Morrall [255].
- \*Brady (12) needs one more Pro Bowl berth to join Tony Gonzalez (14), Peyton Manning (14), Bruce Matthews (14), Ray Lewis (13), Jerry Rice (13) and Reggie White (13) as the only NFL players with at least 13 Pro Bowl berths.

#### STEPHEN GOSTKOWSKI

- \* If Stephen Gostkowski leads the league in scoring in 2017, he will set the NFL mark for most seasons leading the league in scoring with six, moving past Don Hutson (5) and Gino Cappelletti (5). Gostkowski has led the NFL in scoring in 2008, 2012-15.
- \*In 2015, Gostkowski became the first NFL player with four seasons of 150 or more points and can add to that in 2017.
- \*Gostkowski [4] needs one more 30-field goal season to tie David Akers [5] and John Carney [5] for the most in NFL history with five seasons of 30 or more field goals.
- \*Gostkowski has led the NFL in field goals three times (2008, 2013 and 2014) and if he leads the NFL in field goals in 2017, he will join Lou Groza (5), Jack Manders (4), Ward Cuff (4) and Mark Moseley (4) as the only NFL players to lead the NFL in field goals in at least four seasons.
- \*Gostkowski (1,457) enters the 2017 season 23rd in NFL history in total points scored and needs 30 points to reach the top 20.
- \*Gostkowski (160) is third all-time in postseason points, behind Adam Vinatieri (234) and David Akers (175) and will look to add to those numbers in 2017.

#### **MATTHEW SLATER**

\*Matthew Slater has earned six Pro Bowls (2011-16) as a special teams player and needs one more special teams Pro Bowl invitations to match Steve Tasker [1987, 1990-95] for the most special teams Pro Bowl honors in NFL history.

#### **ROB GRONKOWSKI**

- \*Gronkowski (3) needs one more 1,000-yard season to join Tony Gonzalez and Jason Witten for the most 1,000-yard seasons by an NFL tight end with four.
- \*Gronkowski has an NFL-leading five seasons with 10 or more touchdowns by a tight end and can add to his record in 2017.
- \*Gronkowski enters the 2017 season with twenty-three 100 yard games, third in NFL history among tight ends behind Tony Gonzalez [31] and Kellen Winslow [24]. His twenty-three 100 yard games are third in Patriots history, behind the 38 by Stanley Morgan and the 28 by Wes Welker.
- \*Gronkowski and Tom Brady have connected on 67 touchdown passes, second among all quarterback and tight end combinations to the 84 by Philip Rivers and Antonio Gates. The Brady to Gronkowksi connection is tied with Peyton Manning-Reggie Wayne for sixth all-time.
- \*Gronkowski enters the 2017 season with 6,095 receiving yards, 15th all-time among NFL tight ends and needs 475 yards to move into the top 10 among all tight ends in NFL history.
- \*Gronkowski has 6,095 receiving yards and is fourth in Patriots history and needs 272 yards to move past Troy Brown [6,366] into third all-time.
- \*Gronkowski (68) enters the 2017 season third all-time among NFL tight ends with 68 receiving touchdowns, behind the 111 by Antonio Gates and Tony Gonzalez.
- \*Gronkowski enters the 2017 season first among all NFL tight ends with nine postseason touchdowns. Dave Casper and Vernon davis are second with seven.
- \*Gronkowski is tied with Dallas Clark with three postseason 100-yard games and needs one more to tie Vernon Davis and Keith Jackson for the most 100-yard games by a tight end in postseason history with four.
- \*Gronkowski [3] needs one more 100-yard game in the postseason to tie Deion Branch and Julian Edelman for the most in New England postseason history with four.
- \*Gronkowski enters the 2017 season fourth all-time among NFL tight ends with 754 postseason receiving yards, behind Dallas Clark (847), Keith Jackson (834) and Shannon Sharpe (814).
- \*Gronkowski enters the 2017 season fifth all-time among NFL tight ends with 52 postseason receptions, behind Dallas Clark (64), Jay Novacek (62), Shannon Sharpe (62) and Brent Jones (60).

# 

# TEAM NOTES





## KRAFT

#### News & Notes

Since Robert Kraft purchased the team in 1994, the Patriots have experienced one of the most dramatic turnarounds in the history of sports. Now in his 24th season of ownership, Kraft has transformed one of the league's least successful clubs into what observers view as a model NFL franchise. In the five seasons immediately preceding his purchase (1989-93), the Patriots were a moribund team, winning just 19 of 80 games (.238 pct.) and logging the worst record in the NFL over that span. When he bought the franchise on Jan. 21, 1994, Kraft announced his intention to bring a championship to New England,



a championship to New England, a tall order considering the team's previous success rate. But under Kraft's leadership, the Patriots have won more division titles (16), conference crowns (8) and Super Bowl championships (5) than any other NFL team. Super Bowl LI was the eighth Super Bowl appearance since Kraft purchased the team, a period during which no other team has earned more than four berths. In Kraft's 23 seasons, the Patriots have qualified for the playoffs 18 times, more than doubling the franchise's accomplishments during its first 34 seasons. In 2016, Kraft earned his 20th winning season in 23 years of owning the franchise.

	1960-93	Pre-Kraft 1989-93	1994-16
Overall Record	225-276-9	19-61	283-126
Winning Pct.	.450	.238	.692
Super Bowl Titles	0	0	5
Conference Titles	1	0	8
Division Titles	3	0	16
Playoff Seasons	6	0	18
Playoff Record	4-6	_	28-13
Home Playoff Games	1	0	23
Home Playoff Record	0-1	_	20-3

#### **A CHAMPIONSHIP TRADITION**

#### **MULTIPLE LEAGUE CHAMPIONSHIPS SINCE 2001**

		:
	LEAGUE	TITLES
New England Patriots	NFL	
Los Angeles Galaxy	MLS	
Los Angeles Lakers	NBA	
	NBA	
	MLB	
San Francisco Giants	MLB	
HIGHEST WINNING	S PERCENTAGE IN MA	JOR PROFESSIONAL
SDODTS	CINCE 100/ (Dogular	Sesconi

	(	
TEAM L	EAGUE	PCT
New England Patriots	NFL	.693
San Antonio Spurs	NBA	693
	NHL	
Green Bay Packers	NFL	643
Pittsburgh Steelers	NFL	632
	NFL	

#### **253 GAME SELLOUT STREAK**

In the early 1990's, the Patriots seemed destined for relocation until Robert Kraft's purchase of the team rejuvenated local interest. In 1991, the season ticket base was just 17,635, barely enough to support the club. Now, the season tickets are capped and more than 50,000 fans are on a season ticket waiting list. The Patriots have sold out 253 consecutive home games, including playoff and preseason games (dating back to the 1994 season opener).

#### SINCE ROBERT KRAFT PURCHASED THE TEAM IN 1994

TOTAL VICTORIES SINCE 1994 (Regular Season)	
New England Patriots	
Green Bay Packers	236
Pittsburgh Steelers	232
Denver Broncos	224
Indianapolis Colts	221
TOTAL VICTORIES SINCE 1994 (Incl. Postseason)	
New England Patriots	
Green Bay Packers	256
Divide 1 Or 1	
Pittsburgh Steelers	252
Pittsburgh Steelers	252
Pittsburgh Steelers.  Denver Broncos Indianapolis Colts.	238
Denver Broncos	238 235

#### MOST HOME VICTORIES SINCE 1994 (Incl. Postseason)

New England Patriots	
Green Bay Packers	 151
Pittsburgh Steelers	 144
Denver Broncos	 139
Indianapolis Colts	 131
Seattle Seahawks	 131

#### WINNING PERCENTAGE SINCE 1994 (Incl. Postseason)

			•	•
TEAM	W	L	T	PCT.
New England Patriots	283	126	0	.692
Green Bay Packers	256	147	1	.635
Pittsburgh Steelers	252	148	1	.630
Denver Broncos	238	153	0	.609
Indianapolis Colts	235	162	0	.592
Baltimore Ravens	196	162	1	.547

#### **SUPER BOWL CHAMPIONSHIPS SINCE 1994**

New England Patriots	5
Denver Broncos	3
Baltimore Ravens	2
Green Bay Packers	2
Pittsburgh Steelers	2
N.Y. Giants	2

#### **CONFERENCE CHAMPIONSHIPS SINCE 1994**

New England Patriots.	8
Pittsburgh Steelers	4
Denver Broncos	4
Green Bay Packers	3
N.Y. Giants	3
Seattle Seahawks	3

#### **DIVISION CHAMPIONSHIPS SINCE 1994**

	ts	
Green Bay Packers		12
Pittsburgh Steelers .		12
Indianapolis Colts		10

#### PLAYOFF VICTORIES SINCE 1994

New England Patriots	. 28
Pittsburgh Steelers	20
Green Bay Packers	. 20
Baltimore Ravens	. 15
Denver Broncos	14
Indianapolis Colts	14
Seattle Seahawks	13
San Francisco 49ers	12

#### PLAYOFF GAMES PLAYED SINCE 1994

New England Patriots	41
Green Bay Packers	36
Pittsburgh Steelers	33
Indianapolis Colts	29
Seattle Seahawks	24
Philadelphia Eagles	23
Baltimore Ravens	23
Denver Broncos	23
San Francisco 49ers	21

#### **PLAYOFF SEASONS SINCE 1994**

New England Patriots	18
Green Bay Packers	18
Indianapolis Colts	16
Pittsburgh Steelers	15
Philadelphia Eagles	12
Denver Broncos	12
Seattle Seahawks	12

#### **PLAYOFF WINNING PERCENTAGE SINCE 1994**

TEAM	W	L	PCT.
New England Patriots	28	13	683
Baltimore Ravens	15	8	
Denver Broncos	14	9	
Pittsburgh Steelers	20	13	
St. Louis Rams		4	
N.Y. Giants	10	7	
New Orleans Saints		5	





#### ESTABLISHING A WINNING TRADITION

Kraft's winning percentage with the Patriots (.692) since taking over the team in 1994 is the highest among all owners/ownership groups with at least 200 wins (regular and postseason) with one team. He is just one of five owners with at least 200 wins and a winning percentage over .600.

OWNER	TEAM	YEARS	WINNING PCT.
Robert Kraft	Patriots	1994-present	.692
Eddie DeBartalo, Jr.	49ers	1977-1999	.636
Clint Murchison, Jr.	Cowboys	1960-1983	.634
Pat Bowlen	Denver	1984-present	.610
Joe Robbie	Dolphins	1966-1989	.609

#### ALL-TIME POSTSEASON WINS BY AN OWNER

Robert Kraft has 28 career postseason wins, which are the third-most in NFL history.

WINS	OWNERSHIP
36	The Rooney Family, Pittsburgh (1933-present)
34	Green Bay Packers (1919-present)
28	Robert Kraft, New England (1994-present)
24	the Mara Family, N.Y. Giants (1925-present)
22	Eddie DeBartalo, Jr., San Francisco (1977-1999)
21	Al Davis, Oakland/Los Angeles (1972-2011)
21	Bowlen Family, Denver (1984-present)

#### MOST CONFERENCE CHAMPIONSHIPS

The 2016 AFC Championship is the eighth conference championship for Robert Kraft as Patriots owner, more than any other owner in NFL history in the Super Bowl Era (since 1966).

#### MOST CONFERENCE CHAMPIONSHIPS BY AN OWNER IN SUPER BOWL ERA

<u>Owner</u>	Team(s)	Super Bowl Appearances
Robert Kraft	New England	8
Pat Bowlen	Denver	7
Jack Kent Cooke	Washington	5
Al Davis	Oakland/L.A. Raiders	5
Eddie DeBartolo	San Francisco	5
Clint Murchison	Dallas	5
Packers Stockholde	rs Green Bay	5
Joe Robbie	Miami	5

#### A MODEL OF CONSISTENCY

With Bill Belichick in his 17th season as head coach, the Patriots have had just three head coaches since 1994, the fewest number by far of any AFC Fast team

AFC EAST TEAM	HEAD COACHES SINCE 1994	
New England	3	
N.Y. Jets	8	
Buffalo	10	
Miami	11	

#### COACHING CONSISTENCY

Since Kraft took ownership of the team in 1994, the Patriots have had just three head coaches - Bill Parcells (1994-1996), Pete Carroll (1997-1999) and current head coach Bill Belichick (2000-present). The only team with fewer head coaches since 1994 is the Pittsburgh Steelers, who have had two - Bill Cowher (1992-2006) and Mike Tomlin (2007-present).

COMILEI [ 1335-5000]	and Mike Torriin (2007-present).
TEAM	HEAD COACHES SINCE 1994
Pittsburgh	2
New England	3
Baltimore Ravens*	3
* Since 1996	

NFL Average of new head coaches per team since 1994	Patriots
6.4	3

#### TWO DECADES OF WINNING

Robert Kraft has earned 20 winning seasons in 23 years of owning the New England Patirots.

#### **MILESTONE WIN FOR KRAFT**

The victory over the New York Jets (12/21/14) was the 250th win under Robert Kraft. His 250 wins in his first 368 total games tied Chicago's George Halas for the fastest an owner has reached 250 victories.

#### **CONTINUITY BREEDS SUCCESS**

New England is the first team in NFL history to win five Super Bowls with the same owner (Robert Kraft), head coach (Bill Belichick) and quarterback (Tom Brady).

## KRAFT PRODUCES MORE WINS THAN EVERY OTHER PATRIOTS OWNER COMBINED

The Patriots have 283 wins overall under Robert Kraft. He has produced more victories than every other Patriots owner combined. Under Kraft, the Patriots are 283-126 overall since he purchased the team in 1994. Kraft's predecessors in the owner's office went 225-276-9 in the 34 years prior to his purchase of the team.







#### **DECADE-PLUS OF DOMINANCE**

The Patriots regular season record of 148-44 [.771] over the past 12 seasons is the best in the NFL. Over the past 12 years, only five NFL teams have posted a winning percentage of .600 or better. The Patriots are the only team over .700.

#### **BEST RECORDS SINCE 2005**

Team	W	L	T	Pct.
New England	148	44	0	.771
Indianapolis	126	66	0	.656
Pittsburgh	122	70	0	.635
Green Bay	118	73	1	.617
Denver	116	76	0	.604
Seattle	111	80	1	.581
Dallas	110	82	0	.573
Baltimore	109	83	0	.568
New York Giants	107	85	0	.557
San Diego	106	86	0	.552

#### **DIVISIONAL DOMINANCE**

The New England Patriots own a 76-22 (.776) record in regular season AFC East games since the beginning of the 2001 season, compiling the best intra-division record of any team in the NFL.

#### NFL'S TOP DIVISIONAL RECORDS SINCE 2001

Team	W	L	Т	Pct.
New England	76	22	0	.776
Indianapolis	70	28	0	.714
Green Bay	69	28	1	.709
Pittsburgh	69	31	0	.690

#### **AFC EAST DIVISIONAL RECORDS SINCE 2001**

<u>Team</u>	W	L	T	Pct.	Div. Titles	Years
New England	76	22	0	.776	14	2001, 03-07, 09-16
N.Y. Jets	45	53	0	.459	1	2002
Miami	41	57	0	.418	1	2008
Buffalo	35	63	0	.357	0	_

The New England Patriots have won 13 division titles and have 13 playoff berths since realignment in 2002, most in the NFL.

#### MOST DIVISION TITLES SINCE 2002 REALIGNMENT

<u>Team</u>	Division Titles	Playoff Berths
New England	13	13
Green Bay	9	12
Indianapolis	9	12
Seattle	8	11
Pittsburgh	7	10
Philadelphia	6	8

#### EIGHT STRAIGHT DIV. TITLES

The Patriots have won eight straight AFC East titles, the longest streak in NFL history. The Patriots have won 14 of the last 16 AFC East division crowns.

MOST CONSECUTIVE DIVISION TITLES

INDO I COMPECUTIVE F	JIVISIUN IIILES		
<u>Team</u>	Division	Titles	Years
New England Patriots	AFC East	8	2009-16
Los Angeles Rams	NFC West	7	1973-79
Pittsburgh Steelers	AFC Central	6	1974-79
Minnesota Vikings	NFC Central	6	1973-78
Dallas Cowboys	NFL Capitol/NFC East	6	1966-71
Cleveland Browns	American/Eastern Conf.	6	1950-55
New England Patriots	AFC East	5	2003-07
Denver Broncos	AFC West	5	2011-15
Indianapolis Colts	AFC South	5	2003-07
Dallas Čowboys	NFC East	5	1992-96
San Francisco 49ers	NFC West	5	1986-90
Chicago Bears	NFC Central	5	1984-88
Oakland Raiders	AFC West	5	1972-76

## ROAD WARRIORS

Since the start of the 1994 season when Robert Kraft purchased the team, the Patriots have the best regular season road record in the NFL. New England finished with an 8-0 road record in 2016 for the second time in team history. The 2007 team also finished 8-0 on the road.

TEAM	RECORD	PCT.
New England	114-70	620
Pittsburgh	101-83	.549
Indianapolis	98-86	.533
Green Bay	96-88	.522
Denver	94-90	511

#### ROAD WARRIORS II

The 2016 Patriots finished 8-0 on the road for the second time in team history. The only other season the Patriots went undefeated on the road was in 2007 with an 8-0 record. The Patriots join San Francisco (3 times) as the only NFL team with two 8-0 undefeated road seasons.

#### NFL TEAMS THAT HAVE FINISHED WITH AN 8-0 ROAD RECORD

Team	Year
New England	2016
Dallas	2014
New England	2007
St. Louis	2001
San Francisco	1990
San Francisco	1989
San Francisco	1984

#### WINNING THE CLOSE ONES

Since 2001, the New England Patriots own the NFL's best record (including postseason) in games decided by three points or fewer. The Patriots are the only team with a winning percentage above .700 in those games. New England is 7-2 in those close games in the playoffs, the only defeats are a 17-14 loss to the N.Y. Giants in Super Bowl XLII and a 20-18 loss in the 2015 AFC Championship game at Denver.

#### BEST RECORD IN GAMES DECIDED BY 3 POINTS OR FEWER (SINCE 2001; Playoffs Included)

<u>Team</u>	W	L	T	Win Pct
New England Patriots	39	16	0	.709
Indianapolis Colts	40	20	0	.667
Denver Broncos	36	24	0	.600
Chicago Bears	30	23	0	.566
Atlanta Falcons	35	28	1	.556

#### 1ST AFL TEAM TO REACH 500

The Patriots have the most overall wins among the original eight AFL teams. They are the first original AFL team to reach 500 victories.

#### OVERALL VICTORY TOTAL OF ORIGINAL AFL TEAMS (REGULAR AND POSTSEASON)

TEAM	W	L	T
New England Patriots	508	402	9
Denver Broncos	488	412	10
Oakland Raiders	481	420	11





#### MOST 14-WIN SEASONS

The 2016 Patriots finished with a 14-2 record. The Patriots have now won 14 or games in a season five times, the most in NFL history.

#### **PATRIOTS 14-WIN SEASONS**

2003-14-2 2004-14-2 2007-16-0 2010-14-2 2016-14-2

#### MOST SEASONS WITH 14 OR MORE WINS

14-plus win seasons Team New England 5

4 San Francisco 22 Chicago Indianapolis Miami 5 Pittsburgh Washington

#### BOUNCE BACK PATS

Since the beginning of 2003, the Patriots are 42-6 (.875) in regular season games following a loss. They have dropped back-to-back regular season games in 2006, 2009, 2011, 2012 and 2015 (twice). As a starter in his career, Tom Brady is 42-10 in games following a loss.

#### SUCCESS WITH BALL SECURIT'

The 2016 New England Patriots had just 11 turnovers (2 interceptions and 9 fumbles), tied with the 2016 Atlanta team for the second fewest turnovers in a 16-game season. The 2010 Patriots and 2011 San Francisco team own the record with 10 turnovers.

#### **FEWEST GIVEAWAYS IN 16-GAME SEASON**

2011 San Francisco 10 2010 New England 10 2016 New England 11 2016 Atlanta 11 2016 Buffalo 12 2014 Green Bay 13 2014New England 13 2008 Miami 13 2008 New York Giants 13

#### PROTECTING THE BALL

Since 2008, the Patriots lead the NFL with 59 games without turning the ball over. The Patriots are 54-5 in those games.

ZERO TURNOVER GAMES

#### (SINCE 2008)

Rk	Team	Zero-Turnover Games
1.	New England	59
2.	Green Bay	52 46
Эt.	Kansas City	46
Зt.	San Francisco	46
3t. 5.	Seattle	40 39
6.	Indianapolis	39
7t	Baltimore	38
7t.	Carolina	38

#### STRONG SECOND HALF

Since Robert Kraft purchased the franchise in 1994, the New England Patriots own the NFL's best record in the second half of the season. The Patriots are the only team with a winning percentage over .700 over that span.

#### MOST WINS IN THE SECOND HALF SINCE 1994

#### (REGULAR SEASON ONLY)

Team	Ġ	W	L	T	Pct.
New England	184	134	50	0	.728
Green Bay	184	123	60	1	.671
Pittsburgh	184	118	65	1	.644
Indianapolis	184	113	71	0	.614
Denver	184	108	76	0	.587
Seattle	184	105	79	0	.571

#### STELLAR INTER-CONFERENCE RECORD

The New England Patriots own a 48-12 (.800) record vs. NFC teams since realignment in 2002, the best inter-conference record in the NFL during that time.

NFL'S BEST INTER-CONFERENCE RECORD SINCE 2002

				いしに としし
Team	W	L	Т	Pct.
New England	48	12	0	.800
Pittsburgh	40	19	1	.675
Indianapolis	39	21	0	.650
Denver <sup>'</sup>	37	23	0	.617
Cincinnati	35	22	3	.608
Tennessee	35	25	0	.583
Baltimore	35	25	0	.583
Philadelphia	34	25	1	.575
Atlanta <sup>'</sup>	34	25	1	.575
Dallas	34	26	0	.567

#### UNDEFEATED MONTHS

The Patriots have 23 undefeated months since 2000, the most in the NFL during that time period. Indianapolis is second with 15 undefeated months during that time.

#### PATRIOTS UNDEFEATED MONTHS SINCE THE 2000 SEASON (NOT INCLUDING JANUARY)

2001 - December

2003 - October, November, December

2004 - September, November

2005 - December

2006 - October

2007 - September, October, November, December

2008 - December

2010 - October, December

2011 - December 2012 - November

2013 - September

2014 - October

2015 - September, October 2016 - September, December



#### **DEFENSE DOMINATES AGAIN**

The Patriots defense allowed an NFL-low of 15.6 points per game in 2016, marking the 11th season since 2001 that the team kept opponents under 20 points per game, the most in the NFL over that span. The 'only other time the Patriots led the NFL in this category was in 2003 when they finished by allowing just 14.9 points per game.

#### SEASONS ALLOWING 20 POINTS PER GAME OR FEWER SINCE 2001

<u>l eam</u>	Seasons	<u>Years</u>
New England	11	2001, 2003-04, 2006-10, 2014-16
Baltimore	10	2001, 2003-06, 2008-11, 2014
Pittsburgh	10	2001, 2004-08, 2010-12, 2015
Miami	8	2001-03, 2005-06, 2008, 2011-12
Seattle	8	2005, 2007, 2011-16

#### LOW POINT MARK

The Patriots allowed a NFL-low 250 points in 2016

#### FEWEST POINTS ALLOWED BY THE PATRIOTS IN A SEASON

157 in 1982 (9 games)

217 in 1977

236 in 1976

237 in 2006

238 in 2003

250 in 2016

257 in 1963





#### STELLAR SCORING DEFEN

The 2016 Patriots defense allowed just 27 touchdowns, second only to the New York Giants, who allowed 26 touchdowns. It is the seventh time in team history that the Patriots have allowed under 30 touchdowns in a season.

#### FEWEST TOUCHDOWNS ALLOWED IN A SEASON/PATRIOTS HISTORY

1982 - 18 (nine game season)

2003 - 23 2006 - 24 1977 - 26

2001 - 26

2016 - 27

1976 - 29

#### DEFENSE DENIES

The Patriots defense held its opponents under 20 points in 11  $\overline{\text{games in}}$ 2016, tied for the most under Bill Belichick. The Patriots held their opponents under 20 points 11 times in 2001 and 2006.

#### DEFENSE DENIES II

The Patriots led the NFL by allowing just six rushing touchdowns in 2016, tied for the second-lowest total in Patriots history. The Patriots did not allow a rushing touchdown in the final eight games of the 2016 regular season.

#### <u>Fewest Rushing Touchdowns Allowed by the Patriots in a Season</u> 5 - 1991

6 - 2016, 2014, 2009 and 1999

7 - 2007, 2001, 1966

8 - 2015, 2008, 1998, 1977

#### RUSH DEFENSE HOLDS STRON

New England held Cleveland (10/9/16) to just 27 yards rushing for a 1.2-yard average after they entered the game first in the NFL in rushing with an average of 149.3 yards per game. Browns RB Isaiah Crowell entered the game third in the NFL in rushing yards and was held to 22 yards on 13 carries for a 1.7yard average. The Patriots have held the opponent under 30 yards rushing 17 times in team history.

#### FEWEST RUSHING YARDS ALLOWED IN PATRIOTS HISTORY

DATE	OPP	ATT	YDS	AVG.
12/17/61	SD	16	2	0.1
10/11/98	KC	11	14	1.3
12/11/05	BUF	12	14	1.2
10/29/15	MIA	13	15	1.2
11/1/63	HOU	12	19	1.6
11/16/14	IND	16	19	1.2
12/4/88	SEA	19	20	1.1
9/9/12	TEN	16	20	1.3
9/22/63	OAK	10	24	2.4
12/11/77	MIA	19	25	1.3
10/9/16	CLE	22	27	1.2
12/9/61	OAK	10	27	2.7
11/17/68	KC	26	27	1.0
11/4/84	DEN	18	28	1.6
10/2/66	NYJ	18	29	1.6
11/15/70	SD	28	29	1.0
9/22/96	JACK	11	29	2.6

#### A SAFETY FIRST

The Patriots recorded a safety in back-to-back games for the first time in team history in 2016. LB Dont'a Hightower dropped Cincinnati [10/16/16] QB Andy Dalton in the end zone for an 8-yard sack for a safety. At Cleveland [10/9/16] the previous week, Browns QB Cody Kessler fumbled the ball out of the end zone for a safety, forced by a strong rush by Dont'a Hightower. The Patriots recorded their team-record third safety of the 2016 season when DL Malcom Brown registered a tackle in the end zone vs. Baltimore on Dec. 12.

#### **BLOCK PART'**

LB Shea McClellin blocked a first quarter field goal attempt vs. Baltimore on Dec. 12, 2016 for the Patriots third blocked kick of the 2016 season, McClellin blocked an extra point attempt vs. Seattle on Nov. 13 and DL Alan Branch blocked a field goal at the New York Jets on Nov. 27. The block was the first miss of the 2016 season by Baltimore K Justin Tucker. The Patriots three blocked kicks are the most blocked kicks New England has recorded since 2014 when the team recorded five on the year (4 field goals and 1 punt). The Patriots' record for most kicks blocked in a season sits at six in 1975 (2 extra points, 3 field goals and 1 punt), while they have tallied five in season on two occasions (2014 and 1973) and four in a season four times (1974, 1977, 1986, 20021.

#### DEFENSE NETS THIRD SAFET

The Patriots set a new franchise mark with three safeties in 2016. The defense registered safeties sin back-to-back games – at Cleveland (10/9) when QB Cody Kessler fumbled out of the end zone and when LB Dont'a Hightower registered one in the win vs. Cincinnati (10/16) when he sacked QB Andy Dalton in the end zone. DL Malcom Brown then registered the third safety when he dropped Baltimore RB Kenneth Dixon in the end zone on Dec. 12, 2016. The Patriots had two safeties in a season six previous times (1963, 1965, 1967, 1969, 1978 and 1985). The NFL record for most safeties in a season is four by many teams.



#### TAKING CARE OF BALL PAYS OFF

Since 2002, the Patriots are an NFL-best 115-16 when throwing no interceptions

TEARA	CANTONATE	LOINITO	14/1 T	MAIN DOT
TEAM	GAMES WITI	<u> </u>	W-L-T	WIN PCT.
New Eng	land	131	115-16-0	.878
Kansas C	City	116	75-41-0	.647
San Fran	cisco	109	74-34-1	.683
Jacksonv	<i>i</i> ille	106	63-43-0	.594
Philadelp	hia	105	74-31-0	.705
Indianapo	olis	103	87-16-0	.845
Denver		99	76-23-0	.768
San Dieg	0	98	73-25-0	.745
Tennesse	ee	97	70-27-0	.722
Baltimore	е	95	78-17-0	.821





#### **SCORING PACE**

The 2016 Patriots finsihed tied with Green Bay for third with 51 overall touchdowns and 3rd with 441 total points.

MOST PATRIOTS TD/SEASON	MOST PATRIOTS PTS / SEASON
75 in 2007	589 in 2007
67 in 2012	557 in 2012
65 in 2010	518 in 2010
61 in 2011	513 in 2011
52 in 2014	468 in 2014
52 in 2015	465 in 2015
52 in 1980	444 in 2013
52 in 1961	441 in 2016
51 in 2016	441 in 1980
50 in 2009	

#### RECORD SCORING STREAK

The Patriots set an NFL record by scoring in 38 consecutive quarters from Week 1 to Week 11 in 2015.

#### THE MOST CONSECUTIVE REGULATION QUARTERS WITH AT LEAST ONE POINT:

Team	Year(s)	Consec. quarters with points scored
New England	2015	38
St. Louis	1999-2000	31
Indianapolis	2005	31
New England	1993-94	27
Kansas City	2002	27
Oakland	2002	27

#### **RUSH TO VICTORY**

Since 2000, New England is 45-1 in the regular season when a Patriot eclipses 100 yards rushing. The only loss during the Bill Belichick era came at Miami on Dec. 20, 2004, when Corey Dillon rushed for 121 yards on 26 carries and the Patriots lost to the Dolphins, 29-28. Since then, New England is 32-0 with a 100-yard rusher.

#### **TOP-10 TEAM**

The 2016 Patriots ranked fourth in offense and eighth in defense. It is the ninth time in team history and the second straight season that both the offense and defense have finsihed in the top10.

## PATRIOTS SEASONS WITH A TOP 10 OFFENSE AND TOP 10 DEFENSE (SINCE 1970 MERGER)

	(CITACL 1070 INI	
2016	Offense-4	Defense-8
2015	Offense-6	Defense-9
2008	Offense-5	Defense-10
2007	Offense-1	Defense-4
2004	Offense-7	Defense-9
1985	Offense-9	Defense-7
1980	Offense-10	Defense-8
1979	Offense-8	Defense-3
1978	Offense-1	Defense-9

#### INT STREAK ENDS

The Patriots threw their first interception of the 2016 season vs. Seattle in their ninth game, falling one game shy of the NFL record for most games without an interception to start a season.

#### MOST CONSECUTIVE GAMES TO START A SEASON WITHOUT AN INTERCEPTION

9	1960 Cleveland Browns
8	2016 New England Patriots
8	2008 Washington Redskins

#### PATS SET INT RECORD

The 2016 Patriots set an NFL record by going 258 pass attempts to start the season without an interception to surpass the 2008 Washington Redskins, who went 251 pass attempts without an interception to start the season. Jacoby Brissett (55), Jimmy Garoppolo (60) and Tom Brady (143) combined for the record.

#### MOST PASS ATTEMPTS TO START A SEASON WITHOUT AN INTERCEPTION

<u>Team</u>	Pass Attempts
New England Patriots (2016)	258
Washington Redskins (2008)	251

#### PATS SET NEW NFL PICK RECORD

The Patriots set an NFL record by throwing just two interceptions in 2016. The previous NFL record for fewest interceptions thrown in a season by an NFL team since the 1970 merger was five. The 2016 Patriots had just two interceptions in 550 pass attempts.

#### FEWEST INTERCEPTIONS IN A SEASON

Year	Team	Int.	Pass Attempts
2016	New England	2	<b>550</b>
2010	New England	5	507
2011	San Francisco	5	451
1990	Kansas City	5	449
1990	NY Giants	5	398
1966	Green Bay	5	318
1960	Cleveland	5	264

#### BEST TD/INT PCT. IN HISTORY

The 2016 Patriots threw 32 touchdowns and had just two interceptions for an NFL record TD/INT. percentage of 16.0  $\,$ 

#### BEST TOUCHDOWN TO INTERCEPTION PERCENTAGE IN A SINGLE SEASON

BEST TOSSIBOTATE TO HETERIOLI MOITT ENGLITHAGE HEA CHITOLE GLACO					
Year	Team	TDs	INT.	TD/INT Percentage	
2016	Patriots	32	2	16.00	
2010	Patriots	37	5	7.40	
2011	Green Bay	51	8	6.38	
2014	Green Bay	38	6	6.33	
2016	Dallas	24	4	6.00	
2007	Patriots	50	9	5.56	

1	TEAM O	FFENSE	
CATEGORY	STAT	LEAGUE/YEAR	RANK
Points	441	NFL in 2016	3rd
Points	441	Team History	T-8th
First Downs	351	NFL in 2016	T-5th
First Downs	351	Team History	8th
3rd Down Conversions	104	NFL in 2016	2nd
3rd Down Conversions	104	Team History	4th
3rd Down Percentage	45.8	NFL in 2016	4th
Touchdowns	51	Team History	9th
Touchdowns	51	NFL in 2016	T-3rd
Total Yards	6,180	NFL in 2016	4th
Total Yards	6,180	Team History	5th
Rushing Yards	1,872	NFL in 2016	7th
Rushing Touchdowns	19	NFL in 2016	5th
Rushing Touchdowns	19	Team History	T-8th
Rushing First Downs	109	NFL in 2016	6th
Passing Yards	4,456	NFL in 2016	4th
Passing Yards	4,456	Team History	7th
Passer Rating	109.5	NFL in 2016	2nd
Passer Rating	109.5	Team History	3rd
Touchdown Passes	32	NFL in 2016	T-6th
Touchdown Passes	32	Team History	7th
Completion Percentage	66.9	NFL in 2016	6th
Completion Percentage	66.9	Team History	2nd
Turnovers	11	NFL in 2016	T-1st

TEAM DEFENSE					
CATEGORY	STAT	LEAGUE/YEAR	RANK		
Points Allowed	250	NFL in 2016	1st		
Points Allowed	250	Team History	6th		
Rushing TDs Allowed	6	NFL in 2016	1st		
Rushing TDs Allowed	6	Team History	T-2nd		
Rushing Yards Allowed	1,417	NFL in 2016	T-3rd		
Rushing Yards Allowed	1,417	Team History	7th		
Opp. Points Per Game	15.6	NFL in 2016	1st		
Opp. Points Per Game	15.6	Team History	4th		
Opp. Passer Rating	84.4	NFL in 2016	8th		
4th Down Percentage	38.9	NFL in 2016	10th		

11

Plus-12

63.3

Turnovers

Turnover Differential

Red Zone Scoring Pct.

Team History NFL in 2016

NFL in 2016

2nd

3rd

8th

MARTELLUS BENNET					
CATEGORY	STAT	LEAGUE/YEAR	RANK		
Receiving Yards	701	Tight Ends in 2016	9th		
Yards Per Reception	12.7	Tight Ends in 2016	6th		
Receiving Touchdowns	7	Tight Ends in 2016	T-3rd		
Yards After Catch	410	Tight Ends in 2016	2nd		
Average Yards After Catch	7.5	Tight Ends in 2016	2nd		

LEGARRETTE BLOUNT				
CATEGORY	STAT	LEAGUE/YEAR	RANK	
Rushing Yards	1.161	NFL in 2016	8th	
Rushing Yards	1,161	Team History	8th	
Rushing Touchdowns	18	NFL in 2016	1st	
Rushing Touchdowns	18	Team History	1st	
Rushing Attempts Per Game	18.7	NFL in 2016	5th	
Rushing Attempts Per Game	18.7	Team History	9th	
Rushing First Downs	67	NFL in 2016	5th	
Rushing First Downs	67	Team History	5th	
10+ Yard Rushes	29	NFL in 2016	9th	
10+ Yard Rushes	29	Team History	T-4th	

	I SIVI BRADI				
CATEGORY	STAT	LEAGUE/YEAR	RANK		
Passer Rating	112.2	NFL in 2016	2nd		
Passer Rating	112.2	Team History	2nd		
Passing Touchdowns	28	NFL in 2016	T-7th		
Passing Touchdowns	28	Team History	T-8th		
Completion Percentage	67.4	NFL in 2016	5th		
Completion Percentage	67.4	Team History	2nd		
25+ Yard Completions	35	NFL in 2016	T-4th		
25+ Yard Completions	35	Team History	T-5th		
Passing Yards Per Attempt	8.23	NFL in 2016	2nd		
Passing Yards Per Attempt	8.23	Team History	3rd		
Passing Yards Per Completion	12.21	NFL in 2016	6th		
Interception Percentage	0.5	NFL in 2016	1st		
Interception Percentage	0.5	Team History	1st		
TD/Int. Ratio	14.0	NFL in 2016	1st		
TD/Int. Ratio	14.0	Team History	1st		

TOM BRADY

NATE EBNER				
CATEGORY	STAT	LEAGUE/YEAR	RANK	
Special Teams Tackles	19	NFL in 2016	T-1st	

JULIAN EDELMAN

	JEILAIN	BELIVIAN	
CATEGORY	STAT	LEAGUE/YEAR	RANK
Receptions	98	NFL in 2016	4th
Receptions	98	Team History	T-8th
Receptions Per Game	6.1	NFL in 2016	7th
Receptions Per Game	6.1	Team History	T-10th
Yards After Catch	505	NFL in 2016	8th
Yards After Catch	505	Team History	T-10th
		•	

STEPF	IEN G	OSTKOWSKI	
CATEGORY	CTAT	LEACHE (VEAD	BANK
	STAT	LEAGUE/YEAR	
Average Yards Per Return	19.3	NFL in 2016	4th
Average Yards Per Return	19.3	Team History	3rd
Extra Points Made	46	NFL in 2016	T-3rd
Extra Points Made	46	Team History	T-10th
Total Points	127	NFL in 2016	T-8th

CHRIS HOGAN					
CATEGORY	STAT	LEAGUE/YEAR	RANK		
Yards Per Reception	17.9	NFL in 2016	T-1st		

CATEGORY	STAT	LEAGUE/YEAR	RANK
Receptions	60	Running Backs in 2016	3rd
Receiving Yards Per Game	34.4	Running Backs in 2016	3rd
Receiving Touchdowns	5	Running Backs in 2016	T-1st
Yards Per Reception	9.2	Running Backs in 2016	6th
Receptions Per Game	3.8	Running Backs in 2016	3rd
Receiving First Downs	26	Running Backs in 2016	3rd
Yards After Catch	540	NFL in 2016	6th
Average Yards After Catch	9.0	NFL in 2016	5th





#### PATRIOTS

- \*The Patriots passed the Oakland Raiders (5 1973-1977) to become the only team to advance to six straight conference championship games.
- \*The Patriots have won eight straight division titles (2009-16) to move past the Los Angeles Rams (7-1973-79) for the most consecutive division titles in NFL history.
- \*The Patriots have 16 straight winning seasons to tie the San Francisco 49ers (1983-98) and the Dallas Cowboys (1970-85) for the most consecutive winning seasons since the 1970 merger.
- \*The Patriots have qualified for the playoffs for eight straight seasons and became one of six teams in NFL history to play in a postseason game in at least eight consecutive seasons in 2016.
- \*The Patriots have advanced in the postseason for six straight seasons (2011-2016) to match the record of six straight seasons of postseason advancement by the Dallas Cowboys (1991-96).

#### PATRIOTS 2016 CAPTAINS

The Patriots 2016 team captains were elected by their teammates. **OFFENSE** 

★ QB Tom Brady and TE Rob Gronkowski

DEFENSE

★ LB Dont'a Hightower and DB Devin McCourty

SPECIAL TEAMS

Matthew Slater

Brady was selected captain for the 15th time. McCourty and Slater were elected captains for a sixth time, while Gronkowski and Hightower are first time team captains.

#### **2016 HONORS & AWARDS**

#### P RYAN ALLEN

★ AFC Special Teams Player of the Week (Wk. 3 vs. Houston)

#### RB LEGARRETTE BLOUNT

★ AFC Defensive Player of the Month (September)

#### **QB TOM BRADY**

- ★ NFL Pro Bowl (12th selection)
- ★ Associated Press All-Pro: Second Team
- ★ Sporting News Offensive Player of the Year
- ★ Sporting News All-Pro: First Team
- ★ AFC Offensive Player of the Week (Wk 5 at Clev. and Wk 11 SF)
- ★ AFC Offensive Player of the Month (October)
- ★ PFWA All-AFC Team

#### **CB MALCOLM BUTLER**

★ Associated Press All-Pro: Second Team

#### **OL MARCUS CANNON**

★ Associated Press All-Pro: Second Team

#### <u>DB NATE EBNER</u>

★ Associated Press All-Pro: Second Team

#### **WR JULIAN EDELMAN**

★ AFC Offensive Player of the Week (Wk. 17 at Mia.)

#### K STEPHEN GOSTKOWSKI

★ AFC Special Teams Player of the Week (Wk. 1 at Ari. and Week 13 vs. LA)

#### LB DONT'A HIGHTOWER

- ★ NFL Pro Bowl (1st selection)
- ★ Associated Press All-Pro: Second Team
- ★ AFC Defensive Player of the Week (Week 6 vs. Cincinnati)
- ★ PFWA All-AFC Team

#### **DB DEVIN McCOURTY**

- ★ NFL Pro Bowl (3rd selection)
- \* Associated Press All-Pro: Second Team
- ★ PFWA All-AFC Team

#### **ST MATTHEW SLATER**

- ★ NFL Pro Bowl (6th selection)
- ★ Associated Press All-Pro: First Team
- ★ 2017 Bart Starr Award Winner
- ★ PFWA All-NFL Team
- ★ PFWA All-AFC Team

#### **G JOE THUNEY**

★ PFWA All-Rookie Team

#### BILL BELICHICK

- \*Bill Belichick reached his seventh Super Bowl in 2016 to move past Don Shula [6] for the most conference titles.
- \*Belichick has five Super Bowl wins as a head coach to move past Pittsburgh's Chuck Noll for the most Super Bowl wins by a head coach in Super Bowl history.
- \*Belichick won his 14th division title to move past Tom Landry and Don Shula [13] to set the record for most among all head coaches.
- \*Bill Belichick now has 237 regular seasons wins. He is behind Don Shula (328), George Halas (318) and Tom Landry (250).
- \*Belichick set the postseason mark with his six straight season of playoff advancement (2011-2016). Belichick (2003-07), John Harbaugh (2008-12), Mike Holmgren (1993-97), John Madden (1973-77) and Andy Reid (2000-04) won a playoff game in five consecutive seasons.

#### **TOM BRADY**

- \*Tom Brady has 208 wins overall [183 in the regular season and 25 in the postseason) and passed Peyton Manning (200: 186 in the regular season and 14 in the postseason) to become the all-time leader for most wins by an NFL quarterback
- \* Brady (183) is just the third NFL quarterback with 180 career regular season wins, joining Brett Favre [186] and Peyton Manning (186).
- \*Brady threw 28 touchdowns and only two interceptions in 2016 for a TD/INt. ratio of 14.00, the best ever in a single season.
- \*Brady threw just two interceptions in 432 pass attempts in 2016 for an interception percenatge of 0.46, the fourth lowest in NFL history.
- \*Brady became the fifth NFL quarterback to reach 60,000 passing yards in the win at the NY Jets  $\{11/27/16\}$ . He now has 61,582 passing yards, fourth in NFL history.
- \*Brady (27) needs one more AFC Offensive Player of the Week honors to break a tie with Peyton Manning (27) for the most player of the week honors in NFL history.
- \*Brady had his 17th season in 2016 and became the longest tenured Patriots player, surpassing the 16 seasons by Steve Grogan (1975-90).
- \*Brady's 18 seasons with one team are the most by an NFL quarterback with John Brodie (San Francisco) and Dan Marino (Miami) second with 17 seasons.

#### **NATE EBNER**

\*DB Nate Ebner had a team-leading and career best 19 special teams tackles in 2016, which was tied with Miami's Michael Thomas (19) for the NFL lead. He has had 10 or more special teams tackles in each of his five NFL seasons.

#### JULIAN EDELMAN

\*WR Julian Edelman had his second career 1,000-yard receiving season after setting a single season best with 1,106 yards in 2016. He joined Wes Welker [5], Rob Gronkowski (3), Randy Moss (3), Stanley Morgan (3) and Terry Glenn (2) as the only Patriots players with at least two 1,000-yard seasons. Edelman had 1,056 yards receiving in 2013.



#### PATRIOTS ARE MOST FREQUENT SUPER BOWL TEAM OVER LAST 33 YEARS

The Patriots have won nine conference championships since the 1984 season and have more conference titles than any other team over the last 33 years (since 1984). Additionally, the Patriots' eight conference titles over the last 28 years are three more than the next closest team and New England's seven conference titles over the last 18 years are more than any other team.

Most Super Bowl Wins in Last 13 Seasons (2004-2016)
New England
Pittsburgh
N.Y. Giants
6 Other Teams
Most Super Bowl Wins in Last 23 Seasons (1994-2016)
New England
Denver
Pittsburgh
Green Bay
N.Y. Giants
Baltimore
7 Other Teams
Most Super Bowl Wins in Last 33 Seasons (1984-2016)  New England
N.Y. Giants
San Francisco
Dallas
Denver
4 Other Teams
6 Other Teams
U OMICI TEATIS

in Last 10 Seasons (2007-2016)	
New England	4
Denver	2
Pittsburgh	2
N.Y. Giants	2
Seattle	
7 Other Teams	1
Most Conference Championships in Last 13 Seasons (2004-2016)	
New England	5
Pittsburgh	3
Seattle	3
Denver	2
Indianapolis	2
N.Y. Giants	2
8 Other Teams	1
Most Conference Championships in Last 18 Seasons (1999-2016)	
New England	7
Pittsburgh	
N.Y. Giants	3
Seattle	
5 other teams	2

Most Conference Championships in Last 23 Seasons (1994-2016)	
New England	8
Pittsburgh Denver Green Bay N.Y. Giants Seattle 5 Other Teams	3 3
Most Conference Championships in Last 28 Seasons (1989-2016)	
New England	8
Denver Buffalo N.Y. Giants Pittsburgh 3 Other Teams	5 4 4 4
Most Conference Championships in Last 33 Seasons (1984-2016)	_
New England	
Denver N.Y. Giants. San Francisco. Buffalo Pittsburgh 3 Other Teams	5 5 4

#### WHAT HAVE VOILDONE FOR ME LATELY?

Since the 2011 season, the Patriots have maintained their spot atop the NFL in terms of regular season winning percentage and regular season points scored. Since the beginning of the 2011, 2012 and 2013 season, the Patriots have the NFL's highest winning percentage and scored the most points in the NFL.

#### HIGHEST WINNING PERCENTAGE SINCE 2011

TEAM	W	L	Т	PCT.	PF	PA
New England	75	21	0	0.781	2888	2080
Denver	67	29	0	0.698	2566	2025
Green Bay	66	29	1	0.693	2696	2182
Seattle	63	32	1	0.661	2321	1614
Pittsburgh	60	35	1	0.630	2298	1925
Cincinnati	58	36	2	0.615	2274	1886
Carolina	53	42	1	0.557	2337	2117
San Francisco	51	45	0	0.531	2036	1981

#### MOST POINTS SCORED SINCE 2011

Team <mark>New England</mark>	Points
New England	<mark> 2888</mark>
New Orleans	2700
Green Bay	2696
Denver	2566
Dallas	2347
Carolina	2337
Philadelphia	2336
Seattle	2321
Cincinnati	2274

#### HIGHEST WINNING PERCENTAGE SINCE 2012

TEAM	W	L	T	PCT.	PF	PA
New England	62	18	0	0.775	2375	1738
Denver	59	21	0	0.738	2257	1635
Seattle	56	23	1	0.706	2000	1299
Green Bay	51	28	1	0.644	2136	1823
Cincinnati	49	29	2	0.625	1930	1563
Indianapolis	49	31	0	0.613	1950	1892
Carolina	47	32	1	0.594	1931	1688
Arizona	46	33	1	0.581	1846	1711

#### MOST POINTS SCORED SINCE 2012

Team	Points
Team New England	2375
Denver	2257
New Orleans	2153
Green Bay	2136
Seattle	2000
Philadelphia	1940
Carolina	1931
Cincinnati	1930

#### **HIGHEST WINNING PERCENTAGE SINCE 2013**

TEAM	W	L	T	PCT. PF	PA
New England	50	14	0	0.781 1818	1407
Denver	46	18	0	0.719 1776	1346
Seattle	45	18	1	0.711 1588	1054
Arizona	41	22	1	0.648 1596	1354
Carolina	40	23	1	0.633 1574	1325
Cincinnati	39	23	2	0.625 1539	1243

#### MOST POINTS SCORED SINCE 2013

Team														P	oints <mark>1818</mark>	3
New England															1818	3
Denver															1776	3
Green Bay															1703	3
New Orleans.															1692	2
Philadelphia .															1660	כ
Pittsburgh															1637	7
Seattle																





#### THE NUMBERS

WR Chris Hogan caught two 40-yard passes (63 and 43) at Cleveland [10/9/16] to become the first Patriots player to do so in a game since Rob Gronkowski (50 and 49) at Washington (12/11/11).

James White finished third in the NFL among running backs with 60 receptions and 551 yards in 2016.

Stephen Gostkowski executed a successful onside kick vs. Washington [11/08/15] and vs. Philadelphia (12/06/15). It was his third (Cleveland - 12/08/13) and the fourth in team history. The first came when Jim Lee Hunt recovered a Gino Cappelletti kick at the end of the first half in a 26-10 win vs. the NY Jets (9/27/64).

The Patriots became the first team in NFL history in 2014 to earn five straight first-round byes and extended that record with their seventh straight bye in 2016. Dallas and San Francisco earned four straight byes from 1992 through 1995 and Denver earned four straight from 2012-15.

The Patriots and Green Bay Packers are the only teams that have made the playoffs in each of the last eight seasons (2009-16).

14

The Patriots have had a rookie free agent make the 53-man roster for 14 straight seasons, the third most, behind the Chargers (21) and Colts (19). <u>14</u>

RB Dion Lewis is 14-0 in the regular season when he plays as a member of the Patriots. Including the playoffs with Lewis in the lineup, the Patriots are 17-0. <u>16</u>

The Patriots have gone 16 straight seasons without being swept by a division opponent after beating each of the AFC East teams in 2016, extending the longest such streak since the 1970 NFL merger.

The Patriots have won nine or more games in 16 straight seasons, the most seasons of nine or more wins since 2001 in the NFL.

<u>16</u> The Patriots have 16 first-team All-Pro selections via the draft since 2000, which ranks behind only Carolina (18) and Seattle (17). The Patriots 63 Pro Bowl selections via the draft since 2000 is a league-leading total, followed by Dallas (62).

Patriots WR Chris Hogan finished tied for first in the NFL with Washington's DeSean Jackson with a 17.9-yard average in 2016.

Nate Ebner finished tied for first in the NFL with Miami's Michael Thomas [19] with a career best 19 special teams tackles. 20

The Patriots have scored on the final possession of the first half and the opening possession of the second half 20 times since 2009, first in the NFL. New Orleans is second with 14 such scoring drives.

Following a 3-0 record in September and a 4-0 record in December in 2016,

the Patriots now have 23 undefeated months since 2000, the most in the NFL. Indianapolis is second with 15.

The Patriots have won 24 straight regular season home games against non-division AFC opponents. Their last loss to a non-division AFC team was a 33-10 loss vs. Pittsburgh on Nov. 30, 2008.

The Patriots have gone 26 straight games (regular season and postseason) without allowing an opponent to run for 100 or more yards. (last game - Nov. 29, 2015, at Denver).

Rob Gronkowski and Tom Brady have connected on 67 touchdown passes. It is the second most connections between a quarterback and a tight end in NFL history and is sixth overall.

The Patriots have won 87 straight home regular season games when leading at halftime, adding to their NFL record. The last time the Patriots lost at home after leading at halftime was on Dec. 24, 2000, vs. Miami when they lost 27-24 after leading 21-17 at halftime.

#### TOM BRADY BY THE NUMBERS

Brady won his seventh conference title and moved past DL Mike Lodish for the most Super Bowls played with seven in Super Bowl LI. Lodish played in six (four with Buffalo and two with Denver).

#### TOM BRADY BY THE NUMBERS (continued)

5

Brady is the only QB with five Super Bowl wins. He joined Hall of Fame DL Charles Haley (5) as the only other NFL player with five Super Bowl wins.

6

Brady has six seasons with 30 or more touchdown passes.

<u>11</u>

Brady played in his 11th conference championship game in 2016 to move past Gene Upshaw and George Blanda (10) for the most conference championship game appearances.

<u>14</u>

The number of division championships won by Tom Brady, the most division titles ever by a quarterback. Peyton Manning is second with 12.

16

Brady set a Super Bowl record with 16 straight pass completions in Super Bowl XLVI vs. the New York Giants.

The longest streak of consecutive pass completions by Brady in a regular season game (Sept. 10, 2015 vs. Pittsburgh), a team record.

90.6

The percent of quarterback keepers converted by Brady (106 of 117) for first downs (80-of-87 on third-and-2 or less and 26-of-30 on fourth-and-2 or less).

183

Brady has 183 career regular season wins with the Patriots, the most wins by a starting quarterback with one team. Brett Favre is second with 160 with Green Bay.

5

The number of Super Bowl championships the Patriots have won since Robert Kraft purchased the team in 1994. That mark is the highest total in the NFL over that span.

The number of conference championships the Patriots have won since Robert Kraft purchased the team in 1994, an NFL record for most conference championships as an owner.

16

The number of division championships won by the Patriots since Kraft purchased the team in 1994.

18

The number of playoff seasons earned by the Patriots in the 23 seasons since Robert Kraft purchased the team.

41

The number of playoff games the Patriots have appeared in since 1994, the most in the NFL. Green Bay has the second most with 36.

253

The number of consecutive home games that have been sold out, including all playoff and preseason games dating back to the 1994 season opener.

<u> 283</u>

The number of games the Patriots have won since Robert Kraft purchased the franchise in 1994. Prior to Kraft's ownership, the team had won 225 total games in its entire 34-year history from 1960-93.

#### BELICHICK

<u>5</u>

Bill Belichick has won five Super Bowls as a head coach, the most Super Bowl wins by a head coach in NFL history.

4

Bill Belichick is the first coach to lead his team to four 500-point seasons [2007, 2010-12].

Bill Belichick (262 wins) passed Curly Lambeau (229 wins) for sole possession of fourth place on the NFL wins list.

The number of 14-win seasons by Bill Belichick, the most among all NFL coaches.

Super Bowl LI was Belichick's 10th Super Bowl overall, including seven as a head coach and three as an assistant coach.



#### 23RD SEASON AS HEAD COACH • 43RD NFL SEASON


Overall Record: 263-125 [.678] • Regular Season: 237-115 [.673] • Postseason: 26-10 [.722]

With Patriots overall (2000-16): 226-80 (.739)

Super Bowl Titles: 7 [86, 90, 01, 03, 04, 14, 16] • Conf. Titles: 10 [86, 90, 96, 01, 03, 04, 07, 11, 14, 16]

Division Titles: 21 [75, 78, 86, 89, 90, 96, 98, 01, 03, 04, 05, 06, 07, 09, 10, 11, 12, 13, 14, 15, 16]

Bill Belichick is the only head coach in NFL history to win five Super Bowl titles. He won more regular season games [123] and more games overall [136] during a 10-year stretch [2002-11] than any other coach in NFL history. In the 2007 season, Belichick led the Patriots to the fourth undefeated and untied regular season in NFL history and the first since the NFL established a 16-game schedule in 1978. His 43 consecutive years as an NFL coach are second in NFL history to 45 by Tennessee's Dick LeBeau.



## AMONG THE GREATS Bill Belichick has recorded 263 career wins, which are fourth in NFL history. Belichick owns a career winning percentage of .678 which is second all-time,

behind George Halas (.682).

#### TOP WINNING PERCENTAGE AMONG HEAD COACHES WITH AT LEAST 160 WINS (INCL. POSTSEASON)

HEAD COACH	TEAM(S)	YEARS	W	L	Т	PCT.
George Halas	CHI	1920-29,33-41,46-55,58-67	324	151	31	.682
<b>BILL BELICHICK</b>	CLE/NE	1991-95,00-16	263	125	0	.678
Don Shula	BAL/MIA	1963-95	347	173	6	.666
Curly Lambeau	GB/CHI/WAS	1921-53	229	134	22	.630

NOTE: Winning percentage calculated using current NFL rules, counting a tie as a half-win, half-loss.

#### MOVING ON UP

Bill Belichick is in fourth place on the NFL wins list with 263 career wins.

#### MOST WINS NFL COACHES

HEAD COACH	TEAM(S)	YEARS	W	L	T
Don Shula	BAL/MIA	1963-95	347	173	6
George Halas	CHI	1920-29, 33-41, 46-55, 58-67	324	151	31
Tom Landry	DAL	1960-88	270	178	6
BILL BELICHICK	CLE/NE	1991-95,00-16	263	125	0
Curly Lambeau	GB/CHI/WA	AS1921-53	229	134	22

NOTE: Winning percentage calculated using current NFL rules, counting a tie as a half-win, half-loss.

## **SUPER SUCCESS**

Bill Belichick has won five Super Bowls, the most by a head coach.

#### MOST SUPER BOWL VICTORIES

HEAD COACH	TEAM 1	TITLES	<u>SEASONS</u>				
Bill Belichick	New England	5	2001, 2003, 2004, 2014,				
			<mark>2016</mark>				
Chuck Noll	Pittsburgh	4	1974, 1975, 1978, 1979				
Joe Gibbs	Washington	3	1982, 1987, 1991				
Bill Walsh	San Francisco	3	1981, 1984, 1988				
NOTE: Sorted by most recent championship. Super Bowls have determined NFL champion since 1966.							

#### MOST CONSEC. DIVISION TITLES

Bill Belichick is the first NFL coach to lead his team to eight consecutive division titles. Paul Brown (1950-55), Tom Landry (1966-71), Bud Grant (1973-78) and Chuck Noll (1974-79) led their teams to six straight titles.

#### NFL COACHES WITH THE MOST CONSECUTIVE DIVISION TITLES

Head Coach	Teams	Consecutive Division Titles
Bill Belichick	Patriots	8 (2009-2016)
Paul Brown	Cleveland	6 (1950-1955)
Tom Landry	Dallas	6 (1966-1971)
Bud Grant	Minnesota	6 (1973-1978)
Chuck Noll	Pittsburgh	6 (1974-1979)

#### **ELITE COMPANY**

Bill Belichick is one of four NFL head coaches to win five or more championships since the league began postseason play in 1933, but the only one to win five Super Bowls. Belichick joined an exclusive club in which each of the four other members has been enshrined in the Pro Football Hall of Fame.

HEAD COACHES WITH FOUR OR MORE NFL TITLES (Listed alphabetically)

HEAD COACH	CHAMPIONSHIP TEAM(S)
Bill Belichick	5- Patriots (SB XXXVI, XXXVIII, XXXIX, XLIX, LI)
Vince Lombardi	5- Green Bay Packers (1961, 62, 65, SB I, II)
George Halas	6- Chicago Bears (1921, 33, 40, 41, 46, 63)
Curly Lambeau	6- Green Bay Packers (1929, 30, 31, 36, 39, 44)

#### **3X COACH OF THE YEAR**

The Associated Press named Bill Belichick the NFL's Coach of the Year in 2010, the third time that Belichick earned the honor. He was also named Coach of the Year following the 2003 and 2007 seasons, joining Don Shula [4-time winner] and Chuck Knox as the only three-time winners.





#### 200 WINS WITH PATS

Bill Belichick now has 201 career regular season wins with the Patriots, becoming the fifth NFL coach to reach 200 regular season wins with one team.

#### NFL HEAD COACHES WITH THE MOST WINS WITH ONE TEAM

George Halas (Chicago) - 318-148 Don Shula (Miami) - 257-133-2 Tom Landry (Dallas) - 250-162

Curly Lambeau (Green Bay) - 209-104-21

Bill Belichick (Patriots) – 201-71 Chuck Noll (Pittsburgh) – 193-148-1

#### **CAREER MILESTONE FOR BELICHICK**

Belichick (237) is just the sixth NFL head coach to reach 200 career regular-season victories, joining Don Shula (328), George Halas (318), Tom Landry (250), Curly Lambeau (226) and Marty Schottenheimer (200).

#### NUMBER OF GAMES TO 200 REGULAR-SEASON WINS

282 Don Shula

288 George Halas

300 Curly Lambeau

#### 306 Bill Belichick

319 Tom Landry

327 Marty Schottenheimer

Head Coach	Teams	W-L-T (regular season)
Don Shula	Colts/Dolphins	328-156-6
George Halas	Bears	318-148-6
Tom Landry	Cowboys	250-162-6
Bill Belichick	Browns/Patriots	237-115-0
Curly Lambeau	Packers / Cardinals / Reds	skins 226-132-22

#### BETTER THAN AVERAGE

Bill Belichick has led the Patriots to 16 straight winning seasons (2001-2016), second all-time, behind 20 by Tom Landry (1966-85).

#### MOST CONSECUTIVE SEASONS WITH A WINNING RECORD

HEAD COACH	TEAM	YEARS
Tom Landry	Dallas	20 - 1966-1985
Bill Belichick	New England	16 - 2001-2016
Curly Lambeau	Green Bay	14 - 1934-1947
Curly Lambeau	Green Bay	12 - 1921-1932
George Halas	Chicago	10 - 1933-1942
John Madden	Oakland	10 - 1969-1978

#### **10-WIN SEASONS**

Bill Belichick has coached the Patriots to 14 straight seasons with 10 or more wins, adding to his NFL record streak. In 2011, Belichick became the first coach in NFL history with nine straight seasons with at least 10 victories. George Seifert has the second most consecutive 10-win seasons with eight from 1989-1996 for San Francisco.

Bill Belichick passed Don Shula (13) for most 11 win seasons in NFL history after leading the Patriots to 11 wins in 2016, his 14th 11-win season. Belichick has thirteen11-win seasons with New England and one with Cleveland.

#### NFL HEAD COACHES WITH THE MOST 11-WIN SEASONS

Bill Belichick	14
Don Shula	13
Tom Landry	10

#### A DOZEN TIMES

Bill Belichick owns the NFL record among head coaches with 11 seasons of 12 or more wins. He owns the record with seven consecutive 11 win seasons (2010-16) with seven. Tony Dungy (2003-08) and Tom Landry (1976-81) are second with six straight 11-win seasons.

#### NFL HEAD COACHES WITH THE MOST 12-WIN SEASONS

Head Coach	Team(s)	12-win Seasons
Bill Belichick	NE	11
Don Shula	BAL, MIA	8
Tony Dungy	IND	6
Tom Landry	DAL	6
Marty Schottenheimer	CLE, KC, SD	5

#### FIRST WITH 14 WINS IN 5 SEASONS

Bill Belichick guided the Patriots to an NFL-best 14-2 record in 2016, becoming the first head coach ever to win at least 14 regular-season games in five separate seasons. Only four other coaches — San Francisco's George Seifert (3), Washington's Joe Gibbs (2), Chicago's Mike Ditka (2) and Miami's Don Shula (2) - have more than one 14-win season.

#### **BELICHICK'S DIVISIONAL SUCCESS**

HEAD COACHES WITH THE HIGHEST WINNING PERCENTAGE AGAINST **DIVISION OPPONENTS** 

#### (SINCE 1970 - MINIMUM 60 GAMES)

Head Coach	Teams	W-L-T	Win Pct.
Mike McCarthy	Green Bay	48-17-1	.735
George Allen	LA Rams/Washington	42-18-2	.700
Bud Ğrant	. Minnesota	69-31-1	.688
Tom Landry	Dallas	101-46-0	.687
Bill Belichick	Cleveland / New England	93-45-0	.674
Marty Schottenh	eimer CLE/KC/SD/WAS	95-51-0	.651

#### THE HEAD COACHES WITH THE MOST WINS AGAINST DIVISION OPPONENTS SINCE 1970

Head Coach	Teams	Wins vs. Div. Opponents
Don Shula	Miami	132
Tom Landry	Dallas	101
Dan Reeves	DEN/NYG/ATL	95
Marty Schottenheimer	CLE/KĆ/SD/WAS	95
Bill Belichick	CLE/NE	93





#### **DIVISION TITLES RECORD**

Bill Belichick guided the Patriots to the AFC East title in 2016. His 14 division titles are the most by a head coach since the 1970 merger. Don Shula is second with 11 division titles since the merger. Overall, Belichick's 14 division titles are the most in NFL history among NFL head coaches. Shula and Tom Landry are second with 13 titles.

#### **BELICHICK'S PATRIOTS RENAISSANCE**

Once head coach Bill Belichick implemented his coaching design on the Patriots, his approach has given him the best record of any NFL head coach who has coached over 40 games since 2001 (including the postseason).

#### **NFL COACHES' RECORDS SINCE 2001**

COACH	TEAM	W	L	<u> </u>	PCT.
Bill Belichick	New England	221	69	0	.762
Tony Dungy	Tampa Bay/Indianapolis	101	41	0	.711
Jim Harbaugh	San Francisco	49	22	1	.688
Bill Cowher	Pittsburgh	70	35	1	.665
Mike McCarthy	Green Bay	124	69	1	.642
Mike Tomlin	Pittsburgh	111	63	0	.638
Bruce Arians	Arizona	42	24	1	.634
Pete Carroll	Seattle	79	46	1	.631
Mike Martz	St. Louis	46	29	0	.613
Chuck Pagono	Indianapolis	52	34	0	.605
Andy Reid	PHIL/KC	167	109	0	.605

#### **ABOVE THE CENTURY MARK**

Bill Belichick has an overall record of 263-125. He joins Don Shula and George Halas as the only coaches with 100 more wins than losses.

#### MOST WINS NFL COACHES

HEAD COACH	TEAM(S)	RECORD
Don Shula	BAL, MIÁ	347-173-6
George Halas	Chicago	324-151-31
Bill Belichick	CLE, NE	263-125-0

#### 500+ FOR THREE STRAIGHT YEARS

Bill Belichick is the first head coach in NFL history to lead a team to three straight 500-point seasons (2010-12). The Patriots are the first franchise in NFL history to score 500 or more points in four seasons (2007-589, 2010-518, 2011-513 and 2012-557). St. Louis is the only other team to have done it three times (1999-526, 2000-540, 2001-503).

#### 1ST-TIME QBS 6-0 UNDER BELICHICK

Under nead coach Bill Belichick, quarterbacks are 6-0 in their first career stal				
QB	Game	<u>Score</u>		
Todd Philcox	Cleveland at LA Rams (9/20/93)	28-16 (W)		
Eric Zeier	Cleveland at Cincinnati (10/29/95)	29-26 (W)		
Tom Brady	Patriots vs. Indianapolis (9/30/01)	44-13 (W)		
Matt Cassel	Patriots at NY Jets (9/14/08)	19-10 (W)		
Jimmy Garoppolo	Patriots at Arizona (9/11/16)	23-21 (W)		
Jacoby Brissett	Patriots vs. Houston (9/22/16)	27-0 (W)		

#### POSTSEASON PROWESS

#### BEST POSTSEASON RECORDS IN NFL HISTORY

(minimum of 10 games)

COACH	TEAM(S)	W	L	PCT.
Vince Lombardi	GB/WAS	9	1	.900
Tom Flores	Oakland	8	3	.727
Bill Belichick	CLE/NE	26	10	.722
Bill Walsh	San Francisco	10	4	.714
Joe Gibbs	Washington	17	7	.708
Jimmy Johnson	DAL/MIA	9	4	.692

#### MOST POSTSEASON GAMES AS A HEAD COACH

HEAD COACH	GAME
Bill Belichick (Cleveland/New England)	<u>36</u>
Tom Landry (Dallas)	36
Don Shula (Baltimore/Miami)	36

#### **PLAYOFF SUCCESS**

#### MOST PLAYOFF WINS BY AN NFL HEAD COACH

HEAD COACH	TEAM(S)	WINS
Bill Belichick	Cleveland Browns, NE Patriots	<mark>26</mark>
Tom Landry	Dallas Cowboys	20
Don Shula	Baltimore Colts, Miami Dolphins	19
Joe Gibbs	Washington Redskins	17
Chuck Noll	Pittsburgh Steelers	16

#### TEN SB APPEARANCES ARE A RECORD

Super Bowl LI was Bill Belichick's 10th Super Bowl in his career, the most appearances by an NFL coach in history.

#### MOST SUPER BOWL APPEARANCES AS A HEAD COACH OR ASSISTANT

SUPER BOWLS
10 (seven as a head coach)
7 (four as a head coach)
6 (six as head coach)
5 (five as a head coach)
5 (four as a head coach)
5 (four as a head coach)

#### 11 CONFERENCE CHAMPIONSHIP GAMES

Bill Belichick reached his 11th conference championship game as a head coach in 2016, to move past Tom Landry (10) for the most since the 1970 merger.

Head Coach	Conference Championships
Bill Belichick	11
Tom Landry	10
Don Shula	7
Chuck Noll	7
John Madden	6
Bill Cowher	6

#### SUPER COMEBACK

Bill Belichick coached the Patriots back from a 25-point deficit to win Super Bowl Ll. A comeback of that magnitude is extremely rare. There have been 2,656 games where a team led by 25 points or more in NFL history, including the postseason. Teams are 2,647-7-2, a winning percentage of .997.




# M O T

#### NEWS

#### CAREER NOTES

Tom Brady has quarterbacked the Patriots to victories in 183 of his 235 career regular season starts, compiling a .779 winning percentage and giving him the best record of any quarterback in the Super Bowl era (since 1966). Brady's 155 career wins in his first 200 starts are the most in NFL history. Peyton Manning is second with 136 wins in his first 200 career starts.





#### RECORDING SUCCESS

TOP WINNING PERCENTAGE IN SUPER BOWL ERA (Since 1966, Minimum 50 Starts, Regular Season Only)

PLAYER	TEAM(S)	YEARS	W	L	Т	PCT.
TOM BRADY	NE	2000-16	183	52	0	.779
Roger Staubach	DAL	1969-79	85	29	0	.746
Joe Montana	SF/KC	1979-94	117	47	0	.713
Russell Wilson	SEA	2012-16	56	23	1	.706

#### **ACTIVE QUARTERBACKS WINNING PERCENTAGE**

Minimum 32 Starts (two full seasons), Regular Season Only

Triminitari de dua de (uno fam de de de la familia de de de de la familia de de de de la familia de					
QUARTERBACK	TEAM(S)	W	L	Τ	PCT.
TOM BRADY	NE	183	52	0	.779
Russell Wilson	SEA	56	23	1	.706
Ben Roethlisberger	PIT	123	60	0	.672
Aaron Rodgers	GB	90	45	0	.667
TAndrew Luck	IND	43	27	0	.614
Andy Dalton	CIN	56	35	2	.613
Joe Flacco	BAL	83	55	0	.601
Matt Ryan	ATL	85	57	0	.599
Alex Smith	SF/KC	79	56	1	.585
Drew Brees	SD/NO	131	101	0	565
Cam Newton	CAR	51	40	1	.560

#### 11 AFC CHAMPIONSHIP GAME APPEARANCES

The Patriots have reached 11 conference championship games in the Tom Brady - Bill Belichick era (since 2001 with Brady starting at QB). By omitting the season Brady missed due to injury in 2008, the Patriots have made 11 title games in the 15 seasons with Brady as the starter.

#### BRADY ALL-TIME LEADER

MOST CAREER WINS BY AN NFL QUATERBACK (REGULAR SEASON AND POSTSEASON)

Quarterback	Teams	Wins
Tom Brady	NE	208 (183 reg. season/25 postseason)
Peyton Manning	IND/DEN	200 (186 reg. season/14 postseason)
Brett Favre	ATL/GB/NYJ/MIN	199 (186 reg. season/13 postseason)
John Elway	DEN	162 (148 reg. season/14 postseason)

#### SIX 30-TD SEASONS

Brady has six 30-touchdown seasons overall. The only other Patriots quarterback to have a 30-touchdown season was Vito "Babe" Parilli in 1964 when he led the AFL with 31. Brady is one of five quarterbacks in NFL history to have 30 or more touchdown passes in at least six seasons and one of six quarterbacks in NFL history with three or more straight seasons with 30 or more touchdowns.

#### **MOST SEASONS WITH 30-PLUS** TOUCHDOWN DASSES

100011D0VVIV PASSES	
Brett Favre	9
Peyton Manning	9
Drew Brees	9
TOM BRADY	6
Aaron Rodgers	6
Philip Rivers	5
Dan Marino	
Tony Romo	4
Eli Manning	
Kurt Warner	

#### THREE-PLUS STRAIGHT 30

IUUCHDU	WIN SEASUINS
Drew Brees	9 (2008-2016)
Brett Favre	5 (1994-98)
Peyton Manning	5 (2009-10, 12-14
TOM BRADY	3 (2010-2012)
Dan Marino	3 (1984-86)
Aaron Rodgers.	3 (2014-2016)

#### PILING UP THE WINS

Brady is one of three NFL quarterbacks with at least 180 career wins. (Regular season only)

RK	NAME	W	L	Т	PCT.
1t.	Brett Favre	186	112	0	.624
1t.	Peyton Manning	186	79	0	.702
3.	Tom Brady	183	52	0	.779
4.	John Elway	148	82	1	.643
5.	Dan Marino	147	93	0	613
6.	Drew Brees	131	101	0	.565
7.	Fran Tarkenton	124	109	6	.531
8.	Ben Roethlisberger	123	60	0	.672
9.	Johnny Unitas	119	64	4	.647
10.	Joe Montana	117	47	0	.713
11.	Eli Manning	108	91	0	.543
12.	Terry Bradshaw	107	51	0	.677
13.	Warren Moon	102	101	0	.510

#### FOUR 35-TD SEASONS

Brady, who led the NFL in 2015 with 36 touchdowns, is one of four NFL quarterbacks with at least 35 touchdowns passes in four different seasons.

QBS WITH THE MOST 35+ PASSING TOUCHDOWNS IN NFL HISTORY

<u>PLAYER</u>	35+ TD SEASONS
Tom Brady	4 (50-2007, 36-2010, 39-2011, 36-2015
Peyton Manning	4 (49-2004, 37-2012, 55-2013, 39-2014)
Drew Brees	4 (46-2011, 43-2012, 39-2013, 37-2016)
Aaron Rodgers	4 (45-2011, 39-2012, 38-2014, 40-2016).
Brett Favre	3 (38-1995, 39-1996, 35-1997)





#### **BRADY ONE OF 11**

#### NFL PLAYERS TO AVG. 250 YARDS PER GAME

(	Minimum 50 Games)	
PLAYER	TEAM	YARDS/GAME
Drew Brees	SD/NO	283.7
Matthew Stafford	DET	278.0
Peyton Manning	IND/DEN	270.5
Matt Ryan		
Kurt Warner		
Tom Brady		
Aaron Rodgers		
Philip Rivers		
Dan Marino		
Ben Roethlisberge	rPIT	253.0
Carson Palmer		

#### BRADY AT 4,000

Brady reached 4,000 passing yards for the eighth time in his career in 2015. ALL-TIME 4,000 YARD PASSING SEASONS

14 Peyton Manning 11 Drew Brees 8 Tom Brady Philip Rivers 6 Dan Marino 6 Brett Favre 6 Matt Ryan

6

Aaron Rodgers Carson Palmer, Eli Manning and

Matthew Stafford

PATRIUTS	TOP PASSING	YARDS/ SEASUN
Yards	Player	Year
5,235	Tom Brady	2011
4,827	Tom Brady	2012
4,806	Tom Brady	2007
4,770	Tom Brady	2015
4,555	Drew Bledsoe	1994
4,398	Tom Brady	2009
4,343	Tom Brady	2013
4,110	Tom Brady	2005
4,109	Tom Bradý	2014
4 086	Drew Bledsne	1996

#### 26 CAREER 4-TD GAMES

Brady has thrown four or more touchdowns in 26 games - 21 four-TD games, three five-TD games and two six-TD games. The Patriots are 25-1 when Brady throws four or more TD passes. He had two 4-TD games in 2016

#### **MOST GAMES WITH 4+ TOUCHDOWN PASSES**

PLAYER	4+ TD GAMES
1. Peyton Manning	35
2. Drew Brees	31
3. Tom Brady	26
4. Brett Favre	23
5. Dan Marino	21
6. Aaron Rodgers	20
MOST GA	MES WITH 4+ TD

#### S AND NO INTERCEPTIONS MES

<u>PLAYER</u>	GAI
Tom Brady	21
Drew Brees	21
Peyton Manning	18
Aaron Rodgers	15
Brett Favre	12

#### FOR SIX-PLUS

Brady has thrown six touchdowns in a game two times and is one of eight NFL players to have thrown at least six touchdowns in a game two times. Brady threw six touchdowns at Miami (10/21/07) and vs. Tennessee (10/18/09).

#### NFL PLAYERS WITH AT LEAST TWO 6+TD GAMES

PLAYER	6+ TD GAMES
Peyton Manning	3 (Two 6 TD games and one 7 TD Game)
George Blanda	2 games with 7 touchdowns
Y.A. Tittle	2 (1 game with 7 and 1 with 6 TDs)
Drew Brees	2 (1 game with 7 and 1 with 6 TDs)
Tom Brady	2 games with 6 touchdowns
Charley Johnson	2 games with 6 touchdowns
Ben Roethlisberger	2 games with 6 touchdowns
Aaron Rodgers	2 games with 6 touchdowns



Tom Brady (61,582) became the fifth NFL player to reach 60,000 passing yards and is fourth all-time on the NFL's passing list.

<u>Player</u>	Passing yards
1. Peyton Manning	71,940
2. Brett Favre	71,838
3. Drew Brees	66,111
4. Tom Brady	61,582
5. Dan Marino	61,361
6. John Elway	51,475
7. Warren Moon	49,325
8 .Eli Manning	48,214
9. Fran Tarkenton	47,003
10. Ben Roethlisberger	46,814

#### A GOOD RATIO

Brady ranks first in touchdown-to-interception ratio among quarterbacks with 400 career TD passes. He ranks third in TD-to-INT ratio overall, behind only Aaron Rodgers and Russell Wilson.

#### BRADY TOPS 400 CLUB IN TD/INT RATIO NFL All-Time Rank in Parentheses

Player	Touchdowns	Interceptions	Ratio
Tom Brady	456 (4)	152 (57)	3.00 (2)
Peyton Manning	539 (1)	251 (9)	2.15 (7)
Drew Brees	465 (3)	220 (18t)	2.11 (9)
Dan Marino	420 (5)	252 (8)	1.67 (26)
Brett Favre	508 (2)	336 (1)	1.51 (34)

#### 400-TD CLUB

Tom Brady is one of five NFL players with at least 400 career touchdowns. MOST CAREER TOUCHDOWN PASSES

(regular season only) Bold indicates active play

RANK	NAME	TOUCHDOWNS
1.	Peyton Manning	539
2.	Brett Favre	508
3.	Drew Brees	465
<b>4.</b> 5.	Tom Brady	456
5.	Dan Marino	420
6.	Fran Tarkenton	342
7.	Eli Manning	320
8.	Philip Rivers	314
9.	Ben Roethlisberger	301
10.	John Elway	300

#### ONE OF THREE WITH 500 TOTAL TDS; HAS RECORD FOR TD PASSES WITH ONE TEAM

Brady is third in NFL history in all-time touchdown passes (regular season and playoffs) and ranks first for most touchdowns with one team.

ALL-TIME TOUCHDOWN PASS LEADERS (INCLUDING PLAYOFFS)

ALL-I IIVIL	ALL-TIME TOOGTIDOWN PAGG ELADERG (INGEODING FLATOLTO)					
<u>Player</u>	Years	Team(s)	Total TD	Reg. Season	<b>Playoffs</b>	
Peyton Manning	1998-Present	IND/DEN	579	539	40	
Brett Favre	1991-2010	ATL/GB/NYJ/MIN	552	508	44	
Tom Brady	2000-Present	NE	519	456	63	
Drew Brees	2001-present	SD/NO	489	465	24	
Dan Marino	1983-1999	MÍÁ	452	420	32	
Fran Tarkenton	1961-1978	MIN/NYG	353	342	11	
Eli Manning	2004-present	NYĠ	338	320	18	
Aaron Rodgers	2005-present	GB	333	297	36	
John Elway	1983-1998	DEN	327	300	27	

#### MOST TOUCHDOWN PASSES WITH ONE TEAM (INCLUDING PLAYOFFS)

Player		Team(s)		Reg. Season	
Tom Brady	2000-Presen	t NE	519	456	63
Brett Favre	1992-2007	GB	481	442	39
Dan Marino	1983-1999	MIA	452	420	32
Peyton Manning	1998-2010	IND	428	399	29





#### **ECLIPSING 3K**

Brady (3,554) once again reached 3,000 yards in 2016 for his 14th 3,000-yard season.

#### NFL RECORD FOR MOST 3,000-YARD SEASONS

18 Brett Favre
16 Peyton Manning
14 Tom Brady
14 Drew Brees
13 Dan Marino

12 John Elway

#### 12 Eli Manning

#### FRANCHISE LEADING PASSER

#### PATRIOTS ALL-TIME LEADING PASSERS

PLAYER	YEARS	ATT	COMP	YARDS
Tom Brady	2000-16	8,224	5,244	61,582
Drew Bledsoe	1993-01	4,518	2,544	29,657
Steve Grogan	1975-90	3,593	1,879	26,886

#### **NFL FRANCHISE WINS LEADER**

Tom Brady has 183 career regular season wins with the Patriots, the most by a starting quarterback with one team. Brady made his 208th career start against Pittsburgh (9/10/15) when he won his 161st game. It took Brett Favre 253 starts to reach 160 wins with Green Bay.

#### MOST WINS AS A STARTING QUARTERBACK FOR ONE TEAM

<u>Player</u>	Wins	<u>Team</u>
Tom Brady	183	New England
Brett Favre	160	Green Bay
John Elway	148	Denver
Dan Marino	147	Miami
Pevton Manning	141	Indianapolis

#### **BRADY RACKS UP PASSING YARDS**

Brady has 76 NFL games with 300 or more yards passing and the Patriots are 63-13 in those games. He is one of three players with seventy 300-yard games.

#### NFL QUARTERBACK 300-YARD GAMES (\*ACTIVE)

PLAYER	300-YARD GAME
Drew Brees*	106
Peyton Manning	93
Tom Brady*	76
Dan Marino	63
Brett Favre	62
Kurt Warner	52
Dan Fouts	51
Philip Rivers*	51

Brady had a career-best eleven 300-yard games in the 2011 season, tied for third in NFL history behind Drew Brees (13 in 2011) and Peyton Manning (12 in 2013). He had seven 300-yard games in 2015.

## TOP GB HOME STARTING RECORDS (MIN. 75 STARTS) SINCE 1970 MERGER (INCLUDES POSTSEASON)

PLAYER	TEAM(S)	W	L	Т	PCT.
Tom Brady	NE	118	19	0	.861
Terry Bradshaw	PIT	<i>7</i> 5	14	0	.843
John Elwav	DEN	104	25	0	.806

#### **40 GAME-WINNING DRIVES**

Brady has 40 game-winning drives in the fourth quarter or overtime in the regular season.

MOST GAME WINNING DRIVES IN THE FOURTH QUARTER OR OVERTIME
(Regular Season since 1970)

(Regular Season since 1970)				
PLAYER	TEAMS	4TH QTR GAME-WINNING DRIVES		
1. Peyton Manning	IND/DEN	54		
2. Dan Marino	Miami	47		
3. Brett Favre	GB/NYJ/MIN	43		
4t. Tom Brady	New England	40		
4t. John Elway	Denver	40		
6. Drew Brees	SD/NO	38		
7. Warren Moon	HOU/MIN/SE	A/KC 35		

#### **BRADY'S COMEBACKS**

Brady has engineered 51 career game winning performances to lead his team to a victory from a fourth quarter deficit or tie.

TIME REMAINING PASSING STATISTICS									
DATE		OPP.	SCORE	IN REG.	ATT	ЛP	YDS	TD	INT FINAL
02/05/17		ATL**	9-28	15:00	27	21	246	1	0 (ot) 34-28
11/27/16	at	NYJ	13-17	10:17	15	10	132	1	0 22-17
11/15/15	at	NYG	17-23	15:00	18	11	193	1	1 27-26
10/25/15	-	NYJ	16-17	15:00	17	14	150	2	0 30-23
02/01/15		SEA**	14-24	15:00	15	13	124	2	0 28-24
01/10/15		BAL*	28-28	15:00	8	9	72	1	0 35-31
12/21/14	at	NYJ	10-13	15:00	6	3	26	Ö	1 17-13
12/07/14	at	SD	13-14	15:00	8	7	112	1	0 23-14
12/08/13	uı	CLE	3-19	15:00	20	16	142	2	0 27-26
12/01/13	at	HOU	21-24	15:00	12	8	87	0	0 34-31
11/24/13	uı	DEN	21-24	15:00	19	12	100	1	O (ot) 34-31
10/13/13		NO	23-27	1:13	5	7	70	1	0 30-27
09/08/13	at	BUF	20-21	4:31	7	7	36	Ó	0 23-21
10/21/12	aı	NYJ	23-26	1:37	9	13	95	0	O (ot) 29-26
09/30/12	at	BUF	21-21	15:00	7	4	78	2	0 52-28
01/22/12	uı	BAL*	16-20	15:00	6	3	20	0	1 23-20
12/24/11		MIA	17-17	15:00	11	8	120	0	0 27-24
10/16/11		DAL	13-16	5:13	9	11	87	1	0 20-16
12/19/10		GB	21-27	13:49	6	5	82	1	0 31-27
11/25/10	at	DET	24-24	15:00	5	5	86	2	0 45-24
10/17/10	aı	BAL	10-20	14:53	24	16	156	1	1 (ot) 23-20
09/14/09		BUF	13-24	5:32	13	11	112	2	0 25-24
12/29/07	at	NYG	23-28	15:00	12	8	130	1	0 38-35
12/03/07	at	BAL	17-24	14:25	17	7	113	1	0 27-24
11/25/07	uı	PHI	24-28	15:00	16	11	109	Ó	0 31-28
11/04/07	at	IND	10-20	9:42	10	8	144	2	0 24-20
01/14/07	at	SD*	13-21	8:35	14	9	122	1	1 24-21
12/03/06	uı	DET	13-21	13:07	15	14	101	Ó	0 28-21
11/26/06		CHI	10-10	14:46	7	6	98	1	0 17-13
09/10/06		BUF	14-17	15:00	6	3	58	Ó	1 19-17
11/13/05	at	MIA	15-16	2:53	2	2	76	1	0 23-16
10/30/05	uu	BUF	7-16	10:07	4	4	69	Ö	0 21-16
10/09/05	at	ATL	28-28	3:52	2	2	17	0	0 31-28
09/25/05	at	PIT	10-13	14:19	12	12	167	0	0 23-20
02/06/05	uu	PHI**	14-14	15:00	4	2	33	0	0 24-21
10/03/04	at	BUF	17-17	15:00	4	2	8	1	0 31-17
02/01/04	uu	CAR**	29-29	1:08	5	4	47	Ö	0 32-29
01/10/04		TEN*	14-14	15:00	11	6	27	0	0 17-14
11/30/03	at	IND	31-31	10:21	6	3	31	1	0 38-34
11/23/03	at	HST	13-20	3:11	14	10	133	1	O (ot) 23-20
11/03/03	at	DEN	23-26	2:51	4	5	58	1	0 30-26
10/19/03	at	MIA	13-13	15:00	10	7	147	1	O (ot) 19-13
10/05/03	uu	TEN	24-27	4:40	1	1	15	Ö	0 38-30
12/29/02		MIA	13-24	4:59	13	8	69	1	O (ot) 27-24
11/10/02	at	CHI	19-30	5:16	14	9	116	2	0 33-30
09/22/02	uu	KC	38-38	0:00	5	4	46	Ō	O (ot) 41-38
02/03/02		STL**	17-17	1:21	8	5	53	0	0 20-17
01/19/02		OAK*	3-13	15:00	27	20	138	0	O (ot) 16-13
12/16/01	at	BUF	6-9	5:57	13	9	116	0	O (ot) 12-9
12/02/01	at	NYJ	14-16	15:00	7	6	56	0	0 17-16
10/14/01	uu	SD	16-26	8:48	18	13	130	1	O (ot) 29-26
^-Statistics a	re fr								* * Super Bowl

^Statistics are from the time noted until the end of the game \* Divisional Playoffs \*\* Super Bowl





#### LATE GAME WINNER

Brady now has seven career games in which he threw a game-winning touchdown pass in the final minute of the game to turn a Patriots deficit into a Patriots win.

11/10/02 at Chicago\* W 33-30

The Patriots trailed 30-25 when Brady threw a 20-yard touchdown to David Patten with 21 seconds left to give the Patriots a 33-30 win.

\*-Champaign, III.

11/3/03 at Denver W 30-26

The Patriots trailed 26-23 when Brady threw an 18-yard touchdown to David Givens with 30 seconds left to give the Patriots a 30-26 win.

12/3/07 at Baltimore W 27-24

The Patriots trailed 24-20 when Brady threw an 8-yard touchdown to Jabar Gaffney with 44 seconds left to give the Patriots a 27-24 win.

9/14/09 vs. Buffalo W 25-24

The Patriots trailed 24-19 when Brady threw a 16-yard touchdown to Ben Watson with 50 seconds left to give the Patriots a 25-24 win.

10/16/11 vs. Dallas W 20-16

The Patriots trailed 16-13 when Brady threw an 8-yard touchdown pass to Aaron Hernandez with 22 seconds left to give the Patriots a 20-16 win.

10/13/13 vs. New Orleans W 30-27

The Patriots trailed 27-23 when Brady threw a 17-yard touchdown pass to Kenbrell Thompkins with five seconds left to give the Patriots a 30-27 win.

12/08/13 vs. Cleveland W 27-26

The Patriots trailed 26-21 when Brady threw a 1-yard touchdown pass to Danny Amendola with 31 seconds left to give the Patriots a 27-26 win.

#### 51 - THREE TD: NO INT

Tom Brady threw three touchdowns and no interceptions in the 2016 season-finale at Miami (01/01/17) to tie Peyton Manning with 51 such games. The Patriots are 49-2 (.961) in such games.

#### PLAYER MOST GAMES WITH 3+ TO PASSES AND 0 INT.

Tom Brady	51
Peyton Manning	51
Drew Brees	41
Aaron Rodgers	39
Brett Favre	36

#### TOM BRADY'S RECORD AS A STARTER

	REG. SEASON	PLAYOFFS	TOTAL
Overall	183-52	25-9	208-61
Home:	101-16.	17-3.	118-19
Road:	82-36.	8-6*.	90-42
By Yardage Tota	I		
Less than 200:	36-16.	4-1.	40-17
200-299:	84-23.	12-5.	96-28
300 or more:	63-13.	9-3.	72-16
Other Records			
On Artificial Turf:.			
Temp Below 40:.	38-6.	13-2.	
Thanksgiving or la	ater: 69-17.	25-9.	94-26
Leading at Halftin	ne: 142-16.	17-4.	159-20
Leading after 3 G	ltrs:152-9.	16-3.	168-12
Overtime:	9-4.	2-0.	11-4
Passer rating >10	00.0:104-6.	12-0.	116-6
*-Includes seven Supe	r Bowls at neutral sit	es	

#### **12-WIN SEASONS**

Since entering the NFL in 2000, Tom Brady's teams have reached 12 regular-season wins in 11 different seasons, tied with Peyton Manning for the most.

STARTING QBS WITH THE MOST 12-WIN REGULAR SEASONS IN NFL HISTORY

PLAYER	SEASONS
Tom Brady	11
Peyton Manning	11
Brett Favre	6
John Elway	4
.lim Kelly	Δ

#### RECORD TITLE HOLDER

Tom Brady earned his NFL record 14th division championship in 2016.

QUARTERBACK

CAREER DIVISION TITLES

Tom Brady	14
Peyton Manning	12
Joe Montana	9

#### **MOST WINS IN 200 STARTS**

Brady had 155 career regular season wins in his first 200 regular-season starts (.775 win pct.). Peyton Manning is second with 136 victories in his first 200 starts.

#### MOST WINS BY A STARTING QB THROUGH 200 REGULAR SEASON STARTS

<u>Quarterback</u>	Wins Through 200 Star
Tom Brady	155
Peyton Manning	136
Dan Marino	125
John Elway	124

#### **FOURTH TO REACH 5,000 COMPLETIONS**

Tom Brady now has the fourth-most completions by an NFL quarterback,

#### MOST PASS COMPLETIONS IN NFL HISTORY

1. Brett Favre	6,300
2. Peyton Manning	6,125
3. Drew Brees	5,836
4. Tom Brady	5,244
5. Dan Marino	4,967
6. John Elway	4,123
7. Eli Manning	4,072

#### THIRD-BEST QB RATING

PLAYER	YEARS	TEAM	RATING
Aaron Rodgers	2005-16	Green Bay	104.1
Russell Wilson	2012-16	Seattle	99.6
Tom Brady	2000-16	New England	97.2
Tony Romo	2004-15	Dallas	97.1
Steve Young	1985-99	TB/SF	96.8
Peyton Manning	1998-15	IND/DEN	96.5
Drew Brees	2001-16	SD/NO	96.3
Philip Rivers	2004-16	SD	94.7



#### MOST TD THROWS COACH/QB TANDEM

Tom Brady has thrown 456 career touchdowns under head coach Bill Belichick, the most touchdowns among any head coach/starting quarterback tandem.

#### MOST TDS/QB TANDEMS

(Regular Season Only)

Quarterback/Head Coach	Team	Touchdowns
Tom Brady/Bill Belichick	NE	<b>456</b>
Dan Marino/Don Shula	MIA	352
Drew Brees/Sean Payton	NO	342
Aaron Rodgers/Mike Mccarthy	GB	297

#### **BRADY UNDEFEATED AGAINST 7**

Brady is undefeated against seven teams – Atlanta (4-0), Chicago (4-0), Dallas (4-0), Detroit (4-0), Jacksonville (5-0), Minnesota (4-0) and Tampa Bay (3-0). Brady is most successful against Buffalo, with a 26-3 career record and the non-divisional team he has beaten the most is Indianapolis (9-3).

#### **NO PLACE LIKE HOME**

Tom Brady made his 100th career home start against Chicago on Oct. 26, 2014. The win over Chicago gave Brady an 87-13 home record in his first 100 home starts, the best in NFL history since the merger for a quarterback with at least 50 starts.

### BEST HOME REGULAR SEASON STARTING RECORDS (MINIMUM 40 STARTS)

#### BEST HOME REGULAR SEASON STARTING RECORD IN FIRST 100 STARTS

<u>Player</u>	<u> Recora</u>
Tom Brady	87-13 (.870)
Brett Favre	82-18 (.820)
John Elway	77-23 (.770)
Peyton Manning	74-26 (.740)

#### WINNINGEST COACH/QB TANDEM

Bill Belichick and Tom Brady have the best winning percentage and most wins for a head coach/starting quarterback tandem since the 1970 merger.

#### WINNINGEST COACH/QB TANDEMS SINCE 1970

(Regular Season Only - by winning percentage)					
Quarterback/Head Coach	Team	W	L	T	Pct.
Tom Brady/Bill Belichick	NE	183	52	0	.779
Peyton Manning/Tony Dungy	IND	85	27	0	.759
Ken Stabler/John Madden	OAK	60	19	1	.756
Jim McMahon/Mike Ditka	CHI	46	15	0	.754

#### WINNINGEST COACH/QB TANDEMS SINCE 1970 (Regular Season Only – by victories)

Quarterback/Head Coach	Team	W	L	T	Pct.
Tom Brady/Bill Belichick	NE	183	52	0	.779
Terry Bradshaw/Chuck Noll	PIT	107	51	0	.677
Dan Marino/Don Shula	MIA	116	68	0	.630

WINNINGEST COACH/QB TANDEMS
(Notable Combinations)

Quarterback/Head Coach	Wins	Playoff Apps	NFL Titles
Tom Brady/Bill Belichick	183	14	5
Dan Marino/Don Shula	116	7	0
Terry Bradshaw/Chuck Noll	107	10	4
Roger Staubach/Tom Landry	85	10	2
Bart Starr/Vince Lombardi	77	6	5
Joe Montána/Bill Walsh	75	7	3

#### BRADY EXTENDS DIV. TITLE MARK

Tom Brady extended his NFL record by leading the Patriots to their eighth straight division title in 2016.

#### NFL RECORD FOR MOST CONSECUTIVE DIVISION TITLES BY A STARTING QB

<u>Player</u>	Team	Consecutive Division Title
Tom Brady	Patriots	8 (2009-2016)
Terry Bradshaw	Steelers	6 (1974-1979)
Fran Tarkenton	Vikings	6 (1973-1978)

#### NFL RECORD FOR MOST DIVISION TITLES

<u>Player                                    </u>	Career Division Titl
Tom Brady	14
Peyton Manning	12
Joe Montana	9
Brett Favre	8
Terry Bradshaw	7
John Elway	7

#### FRIENDLY CONFINES

Brady is 51-1 at home against the AFC since 2007. His only loss at home against an AFC opponent since 2007 was the season finale in 2014 when the Patriots lost to Buffalo, 17-9, on Dec. 28. 2014.

Since 2007, Brady is 64-6 overall at home in the regular season. That is more wins than six teams have (home and away) combined during that span.

Detroit-63

Tampa Bay - 63

Oakland - 60

Jacksonville - 53 Cleveland - 48

Los Angeles Rams - 46

#### MOST STARTS UNDER ONE HC

Tom Brady made his 185th career start at Carolina on Nov. 18, 2013, all under Bill Belichick. It is the most starts by a quarterback under one head coach in NFL history. Brady surpassed Dan Marino, who had 184 career starts under head coach Don Shula. Brady now has 235 career starts under Belichick.

#### 14 GAMES WITH 300 YARDS, 4 TDS & 0 INTS

Tom Brady had his 14th NFL game with 300 yards, four touchdowns and no interceptions at Buffalo (10/30/16), second in NFL history to the 18 such games by Drew Brees.

#### **NFL RECORD FOR ATTEMPTS BETWEEN INTS**

Tom Brady attempted 358 consecutive regular-season passes without an interception, a streak spanning from Oct. 17, 2010-Sept. 1, 2011. Brady eclipsed Bernie Kosar's record on Dec. 26, 2010 at Buffalo.

#### MOST CONSECUTIVE PASS ATTEMPTS WITHOUT AN INTERCEPTION

358	Tom Brady (Patriots)	2010-11
312	Alex Smith (Kansas City)	2015
308	Bernie Kosar (Cleveland)	1990-91
294	Bart Starr (Green Bay)	1964-65
279	Jeff George (IND/ATL)	1993-94
277	Rich Gannon (Oakland)	2001
271	Jason Campbell (Washington)	2007-08

#### **TIED FOR FIRST IN DISTINCT HONOR**

Tom Brady has earned 27 AFC Player of the Week honors, to tie Peyton Manning for the most in NFL history. Brady was named AFC Offensive Player of the Week for Week 5 and Week 10 in 2016. Brady was named Offensive Player of the Month for October in 2016. It is his 9th Player of the Month award, surpassing Peyton Manning (8) for the most in NFL history.

#### CAREER PLAYER OF THE WEEK AWARDS

<u>Player</u>	Career	Team I	POW Awards
Tom Brady	2000-present	Patriots	<b>27</b>
Peyton Manning	1998-present	Colts/Broncos	27
Dan Marino	1983-1999	Dolphins	18
Brett Favre	1991-2010	Packers, Jets, Vikin	gs 16
John Elway	1983-1998	Broncos	15



#### BEST TD/INT RATIO IN NFL HISTOR'

Tom Brady threw 28 touchdown passes and just two interceptions in 2016 for an NFL-best TD/INT ratio of 14.0.

#### (MIIMUM OF 20 TOUCHDOWNS)

PLAYER	TD/INT	RATIO
Tom Brady (NE-2016)	28/2	14.00
Nick Foles (Philadelphia -2013)	27/2	13.50
Tom Brady (NE-2010)	36/4	9.00
Aaron Rodgers (GB-2014)	38/5	7.60
Aaron Rodgers (GB-2011)	45/6	7.50
Tom Brady (NE-2007)	50/8	6.25

#### MOST GAMES PLAYED AS A PATRIOT

Tom Brady passed Bruce Armstrong at Dallas (10/11/15) with his 213th game played in a Patriot uniform.

<u>Player</u>	Games Played	
Tom Brady	237	
Bruce Armstrong	212	
Julius Adams	206	

#### SECOND PATRIOT WITH 200 STARTS

Tom Brady (235) is the second New England Patriots player to start in at least 200 games. Patriots Hall of Fame OL Bruce Armstrong started in 212 games during his career.

#### 200-PLUS STARTS

Tom Brady is one of nine NFL quarterbacks with at least 200 career starts in the regular season.

#### MOST NFL STARTS BY AN NFL QUARTERBACK

<u>Player</u>	<u>Starts</u>
Brett Favre	298
Peyton Manning	265
Dan Marino	240
Fran Tarkenton	239
Tom Brady	235
Drew Brees	232
John Elway	231
Vinny Testaverde	214
Warren Moon	203

#### **ELITE COMPANY**

Tom Brady (235 starts in the regular season and 34 postseason starts) and Pro Football Hall of Famer Jerry Rice (284 regular season starts and 29 postseason starts) are the only NFL players with at least 200 regular-season starts and at least 25 postseason starts.

#### MOST VALUABLE PLAYERS

#### MOST ASSOCIATED PRESS NFL MVP AWARDS

Peyton Manning 5

Brett Favre 3

#### Tom Brady 2\* (2007 and 2010)

Joe Montana 2 Aaron Rodgers 2\* Johnny Unitas 2 Kurt Warner 2 Steve Young 2

\*Active

Tom Brady owns a 26-3 record against the Buffalo Bills. He has more wins against Buffalo than any other NFL team. The New York Jets are second with 23 wins on Brady's list. Brady's 26 wins against Buffalo are the tied with Brett Favre [26 wins against Detroit) for the most against a single opponent.

MOST WINS BY A STARTING QUARTERBACK AGAINST AN OPPONENT

#### (REGULAR SEASON)

Player	Wins
Tom Brady	26 wins against Buffalo
Brett Favre	26 wins against Detroit
Tom Brady	23 wins against New York Jets
Brett Favre	23 wins against Chicago
Dan Marino	22 wins against Indianapolis

#### 40 YEAR-OLD QUARTERBACKS

Tom Brady will be 40 years of age in his next scheduled start of the 2017 season joining just 12 other quarterbacks since the 1970 merger to start an NFL game past the age of 40. The oldest player to attempt a pass in a game was George Blanda at age 48 as a member of the Oakland Raiders in the final game of his career on Dec. 21, 1975. Blanda finished with one completion on three attempts for 11 yards. He will be the fourth Patriots player to play at 40, joining Doug Flutie (43-2005), Vinny Testaverde (43-2006) and Junior Seau (40-2009).

#### 40 YEAR OLDS TO START AT QB SINCE 1970

<u>Player</u>	Age at Last Start	Date of Last Start
Steve DeBerg/ATL	44 years, 9 mos.	10/25/1998 at NYJ
Warren Moon/KC	44 ýears, O mos.	11/26/2000 at SD
Vinny Testaverde/CAR	44 ýears, O mos.	12/9/2007 at JAX
Doug Flutie/SD	42 ýears, 2 mos.	1/2/2005 vs. KC
Earl Morrall/MIA	41 ýears, 6 mos.	12/1/1975 vs. NE
Brett Favre/MIN	41 ýears, 2 mos.	12/20/2010 vs. CHI
Len Dawson/KC	40 ýears, 5 mos.	12/7/1975 vs. SD
Vince Evans/OAK	40 ýears, 5 mos.	12/3/1995 vs. KC
Johnny Unitas/SD	40 years, 5 mos.	10/7/1973 at PIT
Matt Hasselbéck/IND	40 ýears, 3 mos.	12/27/2015 at MIA
Sonny Jurgensen/WAS	40 ýears, 3 mos.	12/15/1974 vs. CHI
Brad Johnson/DAL	40 ýears, 1 mos.	11/2/2008 at NYG
,	,	, ,

In NFL history, 13 QBs aged 40+ have started at least 1 game.

#### STARTING QUARTERBACKS AT AGE 40-OR-OLDER **NFL HISTORY**

Player	W-L	TD-INT	Rating
Sonny Jurgensen	3-1	11-5	94.5
Brett Favre	13-12	36-25	90.2
Len Dawson	1-4	5-4	90.0
Matt Hasselbeck	5-3	9-5	84.0
Warren Moon	11-14	37-25	80.4
Doug Flutie	3-3	10-4	80.4
Steve DeBerg	0-1	3-1	80.4
Earl Morrall	2-0	6-6	74.2
Vinny Testaverde	8-17	24-32	72.3
Vincé Evans	1-2	6-8	71.5
Charlie Conerly	2-1	7-6	61.8
Johnny Unitas´	1-3	3-7 2-5	40.0
Brad Johnson	1-2	2-5	50.5



#### BRADY HAS LOW INTERCEPTION PCT

Tom Brady threw just two interceptions in 432 pass attempts in 2016 for an int PCT of 0.46, fourth best ever in a single season .

NFL INTERCEPTION PERCENTAGE (150 MIN ATTEMPTS)

Rank	Player	Int. Pct.
1.	Brian Hoyer (CHI) 2016 (200-0)	0.00
2.	Damon Húard (KĆ) 2006`(244-1)	0.41
3.	Josh McCown (CHI) 2013 (224-1)	0.45
4.	Tom Brady (NE) 2016 (432-2) ^	0.46
5.	David Garrard (JAC) 2005 (168-1)	0.60
6.	Nick Foles (PHI) 2013 (317-2)	0.63
7.	Joe Ferguson (BUF) 1976 (151-1)	0.66
8.	Sam Bradford (MIN) 2016 (519-4)	0.77
9.	Tom Brady (NE) 2010 (492-4)	0.81
10.	Dak Presscott (DAL) 2016 (459-4)	0.87
11t.	Steve DeBerg (KC) 1990 (444-4)	0.90
11t.	Sam Bradforď (MIŃ) 2016`(552-5)	0.90

#### **BRADY GOES LONG**

Brady owns eight of the 10 4,000-yard passing seasons in Patriots history.

	OP PASSING YARDS/	
YARDS	PLAYER	YEAR
5,235	Tom Bradv	2011
4,827	Tom Bradý	2012
4.806	Tom Bradý	2007
4.770	Tom Bradý	2015
4,555	Drew Bledsoe	1994
4,398	Tom Brady	2009
4.343	Tom Bradý	2013
4,110	Tom Bradý	2005
4.109	Tom Bradý	2014
4,086	Drew Bledsoe	1996





#### BRADY WINS TOUCHDOWN CROWN

Tom Brady finished the 2015 season with an NFL-leading 36 touchdowns. Brady has led the league in touchdown passes four times in his career (2002-28 tds, 2007-50 tds, 2010-36-tds and 2015-36-tds) and ties Drew Brees, Len Dawson, Brett Favre, Peyton Manning, Johnny Unitas and Steve Young for the most seasons leading the league in touchdown passes with four.

#### CAREER HIGH COMPLETIONS

Tom Brady set a career high in completions in 2015 with 402. Brady's previous best was 401 completions in 2011 and 2012. Brady (3) joins Drew Brees (9), Matt Ryan (4) and Peyton Manning (3) for the most seasons with 400 completions. completions.



#### BRADY THROWS FOR SECOND-HIGHEST TOTAL

Tom Brady threw for 466 yards at Buffalo [9/20/15], the second-highest single-game mark of his career and the most ever against Buffalo, eclipsing the 464 yards by George Blanda in 1961.

MOST PASSING YARDS IN A GAME IN PATRIOTS HISTORY

Player	Date	Орр	Att	Cmp	Yds	TD	Int
Tom Brady	9/12/11	MIÀ	48	32	517	4	1
Tom Bradv	9/20/15	BUF	59	38	466	3	0
Tom Bradý	12/16/12	SF	65	36	443	1	2
Tom Bradv	11/03/13	PITT	33	23	432	4	0
Drew Bledsoe	11/13/94	MIN	70	45	426	3	0
Drew Bledsoe	11/23/98	MIA	54	28	423	2	2
Tom Brady	9/18/11	SD	40	31	423	3	0

#### **50-YARD DOUBLE DOWN**

Brady has thrown at least two 50-yard passes in the same game 11 times in his career. His career best came in 2009 with three 50-yard strikes in one

#### <u>BRADY'S GAMES WITH AT LEAST TWO 50-YARD PASSES</u> 10/9/05 @ Atlanta

**9/05 @ Atlanta** -55t (3Q) Bethel Johnson -51 (1Q) Deion Branch

#### 1/14/06 @ Denver \*AFC Divisional Playoff Round

-73 (4Q) Deion Branch -51 (2Q) Andre' Davis

**12/31/06 @ Tennessee** -62t (3Q) Reche Caldwell -52 (1Q) Corey Dillon

#### 12/9/07 vs. Pittsburgh -63t (2Q) Randy Moss

-56t (3Q) Jabar Gaffney >Flea-flicker w/R. Moss

#### 11/15/09 @ Indianapolis

-63t (2Q) Randy Moss -55 (1Q) Randy Moss

#### 12/06/09 @ Miami

-58t (1Q) Randy Moss -58 (2Q) Wes Welker -81t`(3Q) Sam Aiken

#### 11/22/12 @ NY Jets

-83t (20) Shane Vereen -56t (20) Julian Edelman

11/03/13 vs. Pittsburgh -57 (2Q) Danny Amendola -81t(4Q) Aaron Dobson

#### 11/15/15 at New York Giants

-76t (4Q) Rob Gronkowski -54(4Q) Brandon LaFell

**10/30/16 at Buffalo** -53t [1Q] Chris Hogan -53t[2Q] Rob Gronkowskil

#### 12/04/16 vs. Baltimore

-61 (2Q) James White -79t (4Q) Chris Hogan

#### PASSING YARD PACE

Tom Brady owns one of the eight 5,000-yard passing seasons in NFL history.

#### MOST PASSING YARDS IN A SEASON

Player	Yards
Peyton Manning (2013)	5,477
Dréw Brees (2011)	5,476
Tom Brady (2011)	5,235
Drew Brees (2016)	5,208
Drew Brees (2012)	5,177
Drew Brees (2013)	5,162
Dan Marino (1984)	5,084
Drew Brees (2008)	5,069
Matthew Stafford (2011)	5,038

#### SPREADING THE WEALTH

Brady completed passes to 10 different receivers in the win at Buffalo (10/12/14). It was the 10th time in his career he has completed passes to 10 different receivers in a game and the first time since 12/8/13 vs. Cleveland.

#### **BRADY TD PASS RATE**

Tom Brady threw for 50 touchdown passes in 2007.

#### QUARTERBACKS WITH 40 OR MORE TOUCHDOWN PASSES IN A SEASON

<u>Player</u>	Touchdown Passes
Peyton Manning (2013)	55
Tom Brady (2007)	50
Peyton Manning (2004)	49
Dan Marino (1984)	48
Drew Brees (2011)	46
Aaron Rodgers (2011)	45
Dan Marino (1986)	44
Drew Brees (2012)	43
Matthew Stafford (2011)	41
Kurt Warner (1999)	41
Aaron Rodgers (2016)	40
Andrew Luck (2014)	40

#### THE BRADY SIX

Tom Brady was the seventh quarterback selected in the 2000 NFL Draft QUARTERBACKS TAKEN IN THE 2000 NFL DRAFT

Pick 18 **Player** Chad Pennington Giovanni Carmazzi *Taken By* NY Jets San Francisco 65 3356 75 163 Chris Redman Baltimore Pittsburgh New Orleans Tee Martin Marc Bulger Spergon Wynn Tom Brady Cleveland 6 199 New England

#### **BRADY HANGS 50**

Brady and the Patriots knocked off Jacksonville, 51-17, on Sept. 27, 2015, the eighth time that New England scored at least 50 points in a game started by Brady, the most in NFL history. Pro Football Hall of Famer Len Dawson (6) is second. Brady's eight 50-point games are more than 20 current teams have in their entire history.

Date	Opponent	Score
10/28/07	vs. Washington	52-7
11/18/07	at Buffalo	56-10
10/18/09	vs. Tennessee	59-0
9/30/12	at Buffalo	52-28
11/18/12	vs. Indianapolis	59-24
11/03/13	vs. Pittsburgh	55-31
10/26/14	vs. Chicago	51-23
9/27/15	vs. Jacksonville	51-17

#### 300 IN A HALF

Brady had his fourth 300-yard half and his third 300-yard second half after throwing for 323 yards in the second half vs. Cleveland on Dec. 8, 2013.

YARDS GAME HALF

IANDO	GAIVIL	HALL
367	vs. San Francisco (12-16-12)	2nd half
345	vs. Tennessee (10-18-09) (	1st half
323	vs. Cleveland (12-08-13)	2nd half
306	at Miami (9-12-11)	2nd half





#### BRADY TOPS POSTSEASON STATS LISTS

Tom Brady threw three touchdown passes in the 2014 AFC Divisional Playoff game vs. Baltimore (01/10/15) to move past Joe Montana (45) for the most touchdown passes in the postseason. Brady now had 63 postseason touchdowns.Brady is also the all-time leading passer in the postseason.

NFL ALL-TIME LEADERS: POSTSEASON TOUCHDOWN PASSES

NFL ALL-TIME LEADERS: POSTSEASON TOUCHDOWN PASSES
PLAYER TEAM TOUCHDOWNS
Tom Brady New England 63
Joe Montana San Fran./ Kansas City 45
Brett Favre Green Bay/Minnesota 44
Peyton Manning Indianapolis/ Denver 40
Aaron Rodgers Green Bay 36
Dan Marino Miami 32
Kurt Warner St. Louis/Arizona 31

#### NFL ALL-TIME LEADERS: POSTSEASON TD PASSES, SINGLE GAME

PLAYER	TEAM	GAME	TOUCHDOWNS
Tom Brady	NE	AFC-D: NE vs. DEN '11	6
Daryle Lamonica	OAK	AFC-D: OAK vs. HOU '69	6
Steve Young	SF	SB: SF vs. SD '94	6

NFL ALL-TIME LEADERS: POSTSEASON PASSING YARDS

THE ALL THREE LEADENS. I COTOLAGOR I ACCITED TAILED				
PLAYER	TEAM	YARDS		
Tom Brady	New England	9,094		
Peyton Manning	Indianapolis/Denver	7,339		
Brétt Favre	Green Bay/Minnesota	5,855		
Joe Montana	San Fra <u>n</u> ./Kansas City	5,772		
John_Elway	_Denver	4,964		
Ben Roethlisberger	Pittsburgh	4,787		

#### **NFL ALL-TIME LEADERS: POSTSEASON COMPLETIONS**

PLAYER	TEAM	COMPLETIONS
Tom Brady	New England	831
Peyton Manning	Indianapolis/Denver	649
Brétt Favre	Green Bay/Minnesota	481
Joe Montana	San Fran./Kansas City	460

### NFL ALL-TIME LEADERS: POSTSEASON COMP. PCT., SINGLE GAME

PLAYER	TEAM	GAME	COMP PCT.
Tom Brady	NE	AFC-D: NE vs. JAX '07	92.9 (26-28)
Phil Simms Kurt Warner	NYG ARI	SB: NYG vs. DEN, '86 NFC-WC: ARI vs. GB '09	88.0 (22-25) 87.9 (29-33)
ixui i vvui iici	~! II	141 0 440. Al 11 43. OD 03	U7.5 (L5 00

#### MOST 300-YARD GAMES, POSTSEASON HISTORY

PLAYER	TEAM	300-YARD GAMES
Tom Brady	New England	12
Peyton Manning	Indianapolis/Denver	9
Aaron Rodgers	Green Bay	6
Joe Montaña	SF/Kansas City	6
Kurt Warner	STL/Arizona *	6
Drew Brees	San Diego/New Orleans	6
Dan Fouts	San Diego	5

## NFLALL-TIME LEADERS: POSTSEASON TO PASSES, CONSECUTIVE GAMES

PLAYER	TEAM	GAMES
Brett Favre	GB/MIN	20 (1995-2009)
Tom Brady	NE	18 (2001-2011)
Dan Marino	MIA	13 (1983-1995)

#### **BRADY IN POSTSEASON**

With the win in Super Bowl LI and another MVP award, Brady now has the most Super Bowl wins by a quarterback and the most Super Bowl MVP Awards.

#### **QBs WITH 3 OR MORE SUPER BOWL VICTORIES**

PLAYER	TEAM	WINS
Tom Brady	NE	5
Terry Bradshav	v PIT	4
Joe Montana	SF	4
Troy Aikman	DAL	3

### PLAYERS WITH MULTIPLE SUPER BOWL MVP AWARDS

PLAYER	TEAM	 MVPS
Tom Brady	NE	4
Joe Montana	SF	3
Terry Bradshav	/ PIT	2
Bart Starr	GB	2
Eli Manning	NYG	2

### **BRADY HAS MOST PLAYOFF WINS**

Tom Brady is the winningest quarterback in NFL playoff history among signal callers who have made at least 10 starts.

#### MOST PLAYOFF WINS BY STARTING QB IN NFL HISTORY

PLAYER	TEAM	PLAYOFF WINS
Tom Brady	New England	25
Joe Montana	San Fran./K.C.	16
Terry Bradshaw	Pittsburgh	14
John Elway	Denver	14
Peyton Manning	Indianapolis/Denver	14
Brett Favre	Green Bay	13
Ben Roethlisberger	Pittsburgh	12
Troy Aikman	Dallas	11
Roger Staubach	Dallas	11

## HIGHEST PLAYOFF WIN PCT. BY STARTING QB IN NFL HISTORY (Minimum 10 Starts)

DI AVED	TE 0.04	144		DOT
PLAYER	TEAM	W	L	PCT
Bart Starr	Green Bay	9	1	.900
Jim Plunkett	Oak./L.A. Raiders	8	2	.800
Terry Bradshaw	Pittsburgh	14	5	.737
Tom Brady	New England	25	9	.735
Troy Aikman	Dallas	11	4	.733
Joe Montana	San Fran./K.C.	16	7	.696
Kurt Warner	St. Louis/Arizona	9	4	.692
Russell Wilson	Seattle	8	4	.667
John Elway	Denver	14	7	.667
Joe Flaccó	Baltimore	10	5	.667
Eli Manning	NY Giants	8	4	.667

#### MOST PLAYOFF STARTS BY A QUARTERBACK

PLAYER	TEAM	STARTS
Tom Brady	New England	34
Peyton Manning	Indianapolis/Denver	27
Brett Favre	Green Bay/Minnesota	24
Joe Montana	San Fran./Kansas City	23
John Elway	Denver	21

### **BRADY IN THE SUPER BOWL**

Brady is the all-time leader in Super Bowl passing yards (2,071), completions (207), pass attempts (309) and touchdowns (15). Brady's start in Super Bowl LI was his NFL record seventh Super Bowl start, the most among all NFL players.

#### SUPER BOWL PASSING YARDS

PLAYER	ATT	COMP	YARDS
Tom Brady	309	207	2,071
Kurt Warner	132	83	1,156
Joe Montana	122	83	1,142
John Elway	152	76	1,128
Peyton Manning	155	103	1,001
Terry Bradshaw	84	49	932

#### SUPER BOWL PASSING TOUCHDOWNS

PLAYER	APPEARANCES	TDS
Tom Brady	7	15
Joe Montana	4	11
Terry Bradshaw	4	9
Roger Staubach	4	8
Kurt Warner	3	6
Steve Young	2	6

#### SUPER BOWL STARTS BY A QUARTERBACK

STARTING QB	TEAM	#	APPEARANCES
Tom Brady	NE	7	XXXVI, XXXVIII, XXXIX, XLII,
			XLVI, XLIX, LI
John Elway	DEN	5	XXI, XXII, XXIV, XXXII, XXXIII
Terry Bradshaw	PIT	4	IX, X, XIII, XIV
Jim Kelly	BUF	4	XXV, XXVI, XXVII, XXVIII
Peyton Manning	IND/DEN	4	XLI, XLIV, XLVIII, 50
Joe Montana	SF <sup>′</sup>	4	XVI, XIX, XXIII, XXIV
Roger Staubach	DAL	4	VI, X, XII, XIII





### BRADY'S SEVEN CONFERENCE TITLES ARE THE MOST OF ANY STARTING QB IN SUPER BOWL ERA

The 2016 AFC Championship is Tom Brady's seventh conference title, the most conference titles in NFL history during the Super Bowl Era [since 1966].

#### MOST CONFERENCE CHAMPIONSHIPS AS A STARTING QUARTERBACK IN SUPER BOWL ERA

MOST CONFERENCE CHAMPIONSHIPS AS A STARTING GOARTERDACK IN SOPER BOWLERA						
STARTING QB	TEAM	#	SEASONS	SUPER BOWL APPEARANCES		
Tom Brady	New England	7	2001, 2003, 2004, 2007,	XXXVI, XXXVIII, XXXIX, XLII,		
			2011, 2014, 2016	XLVI, XLIX, LI		
John Elway	Denver	5	1986, 1987, 1989, 1997, 1998	XXI, XXII, XXIV, XXXII, XXXIII		
Terry Bradshaw	Pittsburgh	4	1974, 1975, 1978, 1979	IX, X, XIII, XIV		
Jim Kelly	Buffalo	4	1990, 1991, 1992, 1993	XXV, XXVI, XXVII, XXVIII		
Joe Montana	San Francisco	4	1981, 1984, 1988, 1989	XVI, XIX, XXIII, XXIV		
Roger Staubach	Dallas	4	1971, 1975, 1977, 1978	VI, X, XII, XIII		
Peyton Manning	Indianapolis/Denver	4	2006, 2009, 2013, 2015	XLI, XLIV, XLVIII, 50		
Troy Aikman	Dallas <sup>'</sup>	3	1992, 1993, 1995	XXXVII, XXXVIII, XXX		
Bob Griese	Miami	3	1971, 1972, 1973	VI, VII, VIII		
Ben Roethlisberger	Pittsburgh	3	2005, 2008, 2010	XL, XLIII, XLV		
Fran Tarkenton	Minnesota	3	1973, 1974, 1976	VII, IX, XI		
Kurt Warner	St. Louis/Arizona	3	1999, 2001, 2008	XXXIV. XXXVI. XLIII		

### **SUPER COMBINATION**

New England head coach Bill Belichick and quarterback Tom Brady won their seventh conference championship together in 2016, Three other coach/quarterback duos have qualified for four Super Bowls - Dallas' Tom Landry and Roger Staubach; Buffalo's Marv Levy and Jim Kelly; and Pittsburgh's Chuck Noll and Terry Bradshaw.

#### MOST CONFERENCE CHAMPIONSHIPS BY A HEAD COACH-QUARTERBACK TANDEM

QUARTERBACK	HEAD COACH	TEAM	CONFE	RENCE TITLES	YEARS
Tom Brady	Bill Belichick	New England	7	2001, 2003, 2004, 2007, 2011, 201	<b>4</b> , 2016
Roger Staubach	Tom Landry	Dallas	4	1971, 1975, 197	77, 1978
Jim Kelly	Marv Levy	Buffalo	4	1990, 1991, 199	92, 1993
Terry Bradshaw	Cuck Noll	Pittsburgh	4	1974, 1975, 197	78, 1979

# DIVISION

#### TITLES

14

Tom Brady added to his NFL record with his 14th division championship in 2016. Peyton Manning has the second-most with 12 division titles.

Quarterback	Career Division Titles
Tom Brady	14
Peyton Manning	12
Joé Montana	9
Brett Favre	8
Terry Bradshaw	7
John Elway	7

# BRADY OWNS NFL RECORD FOR MOST CONSECUTIVE DIVISION TITLES

Tom Brady extended an NFL record by leading the Patriots to their eighth straight division title in 2016.

<u>Player</u>	Team	Cons. Division Titles
Tom Brady	Patriots	8 (2009-16)
Terry Bradshaw	Steelers	6 (1974-79)
Fran Tarkenton	Vikinas	6 (1973-78)

### BRADY SET NFL RECORD FOR MOST CONSECUTIVE COMPLETIONS IN SUPER BOWL HISTORY

In Super Bowl XLVI, Brady completed a record 16 straight passes to set a new Super Bowl record. The previous record was held by Joe Montana, who had 13 straight completions in Super Bowl XXIV.

### BRADY SET NFL RECORD WITH HIS 11TH CON-FERENCE CHAMPIONSHIP

Tom Brady appeared in his NFL-record 11th conference championship game in 2016, moving past Gene Upshaw and George Blanda, who played in 10 conference championship games.

### **BRADY POSTSEASON GAMES**

Tom Brady leads the NFL with 34 postseason games.

Player	Teams	Postseason Games
Tom Brady	Patriots	34
Adam Vinatieri	NE/IND	30
Jerry Rice	SF/OAK/SEA	29
D.D. Lewis	Dallas	27
Peyton Manning	IND/DEN	27

#### **GOOD THINGS COME IN THREES**

Tom Brady threw three TD passes in the 2016 AFC Championship Game to tie Joe Montana for the most games with three or more touchdowns in the postseason. New England is 9-0 in those games.

Most 3 TD Pass Playoff Games - Since Merger

Tom Brady	9
Joe Montana	9
Aaron Rodgers	7
Peyton Manning	6
Brett Favre	6





## C DAVID ANDREWS

### **FOOTBALL FAMILY**

David Andrews is the nephew of long-time NFL head coach and player Dan Reeves.

Andrews said the bond between the two is still strong and he still seeks Reeves' advice.

"Not many people in my family know what it's like to play in the NFL," he told the *Boston Globe.* "So he's kind of the only one I can bounce things off or someone who might understand what it's like, so it's definitely cool."

## **WR DANNY AMENDOLA**

### **WEARING TROY BROWN'S #80 JERSEY**

When Danny Amendola joined the Patriots in the 2013 offseason, he was assigned jersey #80, the same number worn by Patriots' Hall of Famer Troy Brown, who finished his career as the team's all-time leading receiver and punt returner.

Said Amendola on wearing Brown's jersey #80: "I talked to (Troy Brown) a little bit before I came here. I told him he's one of the greatest ever, and it's an honor to wear No. 80. I'm going to try to represent it the best I can."

## RB REX BURKHEAD

### **OVERCOMING ADVERSITY**

As a junior at the University of Nebraska, Rex formed a close bond with a 5-year old fan of his, Jack Hoffman, who had been diagnosed with brain cancer. During that 2011 season, Rex wore a wristband with the phrase "Team Jack – Pray" which helped bring pediatric brain cancer into the national spotlight. Burkhead hosted Hoffman for a lunch, provided a personal tour of Memorial Stadium and has since joined the board of directors of the "Team Jack Foundation," which has raised more than \$4 million dollars to fight pediatric brain cancer since 2013. Rex recently hosted a fund raiser this past offseason at his high school alma mater that raised roughly \$45,000. In 2013, Jack Hoffman's touchdown run during Nebraska's spring football scrimmage went viral and earned him an ESPY award.

## **OL MARCUS CANNON**

### **OVERCOMING ADVERSITY**

On April 20, 2011, just days before Texas Christian offensive line prospect Marcus Cannon was to enter the NFL Draft, he was diagnosed with non-Hodgkin's lymphoma, a treatable form of cancer found in lymph tissue. A little more than one week later, the Patriots selected Cannon in the fifth round (138th overall) of the draft with the knowledge of his illness. The Patriots placed Cannon on the Reserve/Non Football Injury list to start the 2011 season while he received treatment and recovered. Cannon was activated to the 53-man roster later that year and is now in his seventh season with the team. Cannon made a full recovery and was named the Patriots 2011 Ed Block Courage Award winner - an annual award presented to select players in the National Football League who are voted by their teammates as role models of inspiration, sportsmanship and courage.

## **WR BRANDIN COOKS**

### **OVERCOMING ADVERSITY**

Brandin Cooks, the youngest of four children, lost his father to a heart attack at the age of six. His mother was forced to pick up a second job at an after school program on top of her regular 3:00 a.m. shift at a local warehouse in order to keep food on the table for the boys. Eager to take some of the burden of raising four boys off his mother, Brandin committed himself to athletics where he excelled at both track and field, as well as football, on his way to earning a scholar-ship to Oregon State University.

## OB JIMMY GARAPPOLO

### **GAROPPOLO MAKES FIRST START**


Jimmy Garoppolo became just the fifth quarterback in the last 30 years to make his first regular season start in a season opening night game (Sept. 11, 2016 vs. Cardinals). Aaron Rodgers was the last (2008, win vs. Minnesota), with Philip Rivers (2006), David Carr (2002) and Brian Griese (1999) before him. Garoppolo finished 24-of-33 for 264 yards with one touchdown.





## TE ROB GRONKOWSKI

### RECEIVING YARDS RECORD



Rob Gronkowski finished the 2011 season with 1,327 receiving yards, surpassing San Diego's Kellen Winslow's 1980 record of 1,290 receiving yards for most receiving yards in a season by a tight end. Gronkowski (1,176) reached 1,000 yards for the third time in 2015 and had 11 touchdowns in 2015 for his fifth season with 10 or more touchdowns. The 1,176 yards led all tight ends in 2015 and is 10th all-time for a tight end in NFL history.

### RECEIVING YARDS RECORD (CONT'D)

#### MOST RECEIVING YARDS BY TIGHT END IN THE NFL

Player	Yards	Year
Rob Gronkowski	1,327	2011
Jimmy Graham (NO)	1,310	2011
Kellen Winslow (SD)	1,290	1980
Tony Gonzalez (KC)	1,258	2004
Todd Christensen (Raiders)	1,247	1983
Jimmy Graham (NO)	1,215	2013
Jackie Smith (STL)	1,205	1967
Tony Gonzalez (KC)	1,203	2000
Pete Retzlaff (PHI)	1,190	1965
Rob Gronkowski	1,176	2015

#### MOST RECEIVING YARDS BY A PATRIOTS TIGHT END

Player	Yards	Year
Rob Gronkowski	1,327	2011
Rob Gronkowski	1,176	2015
Ben Coates	1,174	1994
Rob Gronkowski	1,158	2015
Rob Gronkowski	1,124	2014
Ben Coates Aaron Hernandez Marv Cook Don Hasselbeck	915 910 808 808	1995 2011 1991 1981

#### MOST RECEPTIONS BY A PATRIOTS TIGHT END

MOOT HEEL HORE BY AT ATTROCK HOLL EN				
Rec.	Year			
96	1994			
90	2011			
84	199			
82	2014			
82	1991			
	96 <b>90</b> 84 <b>82</b>			

## GRONKOWSKI JOINS ELITE TE CLUB

Rob Gronkowski eclipsed 1,000 yards receiving and 10+ touchdowns for the third time in his career in 2015 and is the only tight end in NFL history with three 1,000-yard and double-digit TD seasons.

#### TIGHT ENDS WITH TWO 1.000-YARD RECEIVING AT 10+TD SEASONS

	HOLLI FIADO AALLI LAA	IO . ID OLAGOIN		
Player, Team		Season	Rec. Yards	<u>Touchdowns</u>
	Rob Gronkowski, NE	2011	1,327	17
	Jimmy Graham, NO	2011	1,310	11
	Jimmy Graham, NO	2013	1,215	16
	Rob Gronkowski, NE	2015	1,176	11
	Rob Gronkowski, NE	2014	1,124	12

#### GRONKOWSKI DOUBLE-DIGIT TDS

Gronkowski became the first tight end in NFL history to have five seasons with 10 or more touchdowns after reaching double-digit touchdowns in 2015.

## NFL TIGHT ENDS WITH MOST 10-PLUS TOUCHDOWN SEASONS Rob Gronkowski 5-2010 (10), 2011 (18), 2012 (11), 2014 (11), 2015 (11)

Antonio Gates	4
Tony Gonzalez	3
Jimmy Graham	3
Dallas Clark	2
Vernon Davis	2
Shannon Sharpe	2
Wesley Walls	2
Julius Thomas	2

### MOST 10-PLUS TOUCHDOWN SEASONS / PATRIOTS HISTORY

# **5 Rob Gronkowski – 2010-12, 2014-15** 3 Randy Moss – 2007-09 3 Corey Dillon – 2004-06

- 2 BenJarvus Green-Ellis 2010-11
- 2 Curtis Martin 1995-96
- 2 Stanley Morgan 1979, 1986

### **GRONKOWSKI REACHES 1,000 YARDS**

Rob Gronkowski (1,176) reached 1,000 yards in 2015 for the third time in his career. he is one of six NFL tight ends with at least three 1,000-yard seasons. NFL TIGHT ENDS WITH AT LEAST TWO 1,000-YARD SEASONS

Tony Gonzalez	4
Jason Witten	4
Rob Gronkowski	3
Kellen Winslow, Sr.	3
Shannon Sharpe	3
Todd Christensen	3
Greg Olsen	3
Antonio Gates	2
Jimmy Graham	2
Ozzie Newsome	2





#### TIGHT END TD RECORD

Gronkowski set an NFL record for most touchdowns by a tight end with 18 overall touchdowns in 2011 (17 receiving and 1 rushing).

#### MOST TOTAL TDs BY A TIGHT END IN A SINGLE NFL SEASON

18	Rob Gronkowski	NE	2011 (17 pass, 1 rush)
16	Jimmy Graham	NO	2013 (16 pass)
13	Tyler Éifert	CIN	2015 (13 pass)
13	Vernon Davis	SF	2013 (13 pass)
13	Vernon Davis	SF	2009 (13 pass)
13	Antonio Gates	SD	2004 (13 pass)

#### MOST TO RECEPTIONS BY A TIGHT END IN A SINGLE NFL SEASON

17	Rob Gronkowski	NE	2011
16	Jimmy Graham	NO	2013
13	Tyler Éifert	CIN	2015
13	Vernon Davis	SF	2013
13	Vernon Davis	SF	2009
13	Antonio Gates	SD	2004

## TE TD CLUB

Gronkowski now has 68 career touchdown receptions, third all-time by a tight end.

#### MOST TOUCHDOWN RECEPTIONS BY AN NFL TIGHT END

<u>Player</u>	Total Career TDs
Tony Gonzalez	111
Antonio Gates	111
Rob Gronkowski	68
Jason Witten	63
Shannon Sharpe	62
Jerry Smith	60
Jimmy Graham	59
Vernon Davis	57

### BRADY TO GRONK ON REPEAT

THE MOST TD CON	NECTIONS BETWEE	N A QB AND A	TE IN NFL HISTORY		
Quarterback	Tight End	Team T	D Connections		
Philip Rivers	Antonio Gates	San Diego	84		
Tom Brady	Rob Gronkowski	New England	67		
Drew Brees	Jimmy Graham	New Orleans	51		
Drew Bledsoe	Ben Coates	New England	45		
Peyton Manning	Dallas Clark	Indianapolis	44		
Sonny Jurgensen	Jerry Smith	Washington	43		
Dan Fouts	Kellen Winslow	San Diego	41		
John Elway	Shannon Sharpe	Denver	41		
Ben Roethlisberger	Heath Miller <sup>.</sup>	Pittsburgh	41		
Ben Roethlisberger Heath Miller Pittsburgh 41					

Dr	BRADI TO GROWN - OTT PLACE ALL-TIME				
Quarterback	Receiver	Touchdown Connections			
Peyton Manning	Marvin Harrison	112			
Steve Young	Jerry Rice	85			
Philip Rivers	Antonio Gates	84			
Dan Marino	Mark Clayton	79			
Drew Brees	Marques Colston	72			
Tom Brady	Rob Gronkowski	67			
Peyton Manning	Reggie Wayne	67			
Jim Kelly	Andre Reed	65			
Johnny Únitas	Raymond Berry	63			
Aaron Rogers	Jordy Nelson	59			
Brett Favre	Antonio Freeman	57			

#### **DOUBLE-DIGIT TD SEASONS**

Gronkowski is the first tight end in NFL history to have three straight 10-plus touchdown seasons.

CONSECUTIVE 10-PLUS TD SEASON BY A TE/NFL HISTORY

3 Rob Gronkowski	10 in 2010, 18 in 2011, 11 in 2012
2 Antonio Gates	13 in 2004 and 10 in 2005

### THREE STRAIGHT 10-TD SEASONS

Gronkowski had three straight 10-touchdown seasons (10 in 2010, 18 in 2011 and 11 in 2012). Gronkowski joins Randy Moss (2007, 2008 and 2009) and Corey Dillon (2004, 2005, 2006) as the only Patriots with three straight 10-plus touchdown seasons. He is the first Patriots with five 10-plus touchdown seasons overall after reaching 11 touchdowns in 2015.

CONSECUTIVE 10-PLUS TD SEASONS / PATRIOTS HISTORY

### 3 Rob Gronkowski - 2010, 2011, 2012

- 3 Randy Moss 2007, 2008, 2009
- 3 Corey Dillon 2004, 2005, 2006
- 2 BenJarvus Green-Ellis 2010, 2011
- 2 Curtis Martin 1995, 1996

MOST 10-PLUS TOUCHDOWN SEASONS / PATRIOTS HISTORY

#### 5 Rob Gronkowski - 2010, 2011, 2012, 2014 and 2015

- 3 Randy Moss 2007, 2008, 2009
- 3 Corey Dillon 2004, 2005, 2006
- 2 BenJarvus Green-Ellis 2010, 2011
- 2 Curtis Martin 1995, 1996
- 2 Stanley Morgan 1979, 1986

### **GRONK THIRD FASTEST 60 TD REC.**

Rob Gronkowski became the third fastest player in NFL history to total at least 60 receiving touchdowns, reaching the milestone in his 71st career regular season game. Gronkowski is the fastest tight end to reach the milestone.

#### PLAYERS TO REACH 60 CAREER TOUCHDOWN CATCHES IN THE FEWEST GAMES

<u>Player</u>	Team	Fewest Games to 60 Rec.TDs
Lance Alworth	San Diego	64
Jerry Rice	San Francisco	69
Rob Gronkowski	Patriots	71
Tommy McDonald	l Philadelphia	75
Bob Hayes	Dallas	78
Randy Moss	Minnesota	78





### **GRONK GOES OVER 100 AGAIN**

Gronkowski matched his personal best with five 100-yard games in 2015. He also had five in 2011. The NFL record for most 100-yard games in a season by a tight end is six by Tony Gonzalez (2004 and 2000) and Jimmy Graham (2013). The Patriots record for most 100-yard games in a season is nine by Randy Moss (2007) and Stanley Morgan (1986). Gronkowski has three 100-yard games so far in 2016.

#### MOST 100-YARD RECEIVING GAMES IN A SINGLE SEASON BY A TE

Player	Season	100-Yard Games
Tony Gonzalez	2004	6
Tony Gonzalez	2000	6
Jimmy Graham	2013	6
Rob Gronkowski	2015	5
Rob Gronkowski	2011	5

### MOST TD CATCHES BY A PATS TE

#### MOST TD CATCHES IN A SEASON BY A PATRIOTS TE

<u>Player</u>	Year	Rec	Yds	Avg	Lg	TD
Rob Gronkowski	2011	90	1327	14.7	52t	17
Rob Gronkowski	2014	82	1,124	13.7	46t	12
Rob Gronkowski	2015	72	1,176	16.3	76T	11
Rob Gronkowski	2012	55	790	14.4	41	11
Rob Gronkowski	2010	42	546	13	28	10
Ben Coates	1996	62	682	11	84t	9

Gronkowski finished the 2011 season with 90 receptions, posting the 15th season with 90 or more receptions by a tight end in NFL history

#### IN GOOD COMPANY

In 2011, Rob Gronkowski joined Dallas Clark, Jimmy Graham, Tony Gonzalez and Todd Christensen, as the only tight ends in NFL history with 90-plus receptions, 1,000-plus yards and 10-plus touchdown receptions in a single season. TIGHT ENDS WITH 90-PLUS RECEPTIONS, 1000-PLUS YARDS AND 10-PLUS TOUCHDOWNS IN A SEASON

<u>Player</u>	Rec.	Yards	TDs	Year
Rob Gronkowski (NE)	90	1,327	17	2011
Jimmy Graham (NO)	99	1,310	11	2011
Dallas Clark (IND)	100	1,106	10	2009
Tony Gonzalez (KC)	96	1,058	10	2008
Todd Christensen (LAR)	92	1,247	12	1983

#### GRONK NETS 23rd 100-YD GAME

Gronkowski finished with 109 yards in the win at Buffalo (10/30/16) for his 23rd 100-yard receiving game, the third-most 100-yard games by a tight end in NFL history.

### MOST 100-YARD RECEIVING GAMES IN PATRIOTS HISTORY

Stanley Morgan	38
Wes Welker	28
Rob Gronkowski	23
Randy Moss	18

#### MOST 100-YARD GAMES BY A PATRIOTS TIGHT END

Player	100-Yard Games
Rob Gronkowski	23
Ben Coates	9

#### MOST 100-YARD GAMES BY A TIGHT END IN NFL HISTORY

Player	100-Yard Games
Tony Gonzalez	31
Kellen Winslow	24
Rob Gronkowski	23
Jackie Smith	22
Antonio Gates	21
Jason Witten	21
Shannoin Sharpe	19

### SECOND TO ONE

Gronkowski finished the 2011 season with 18 overall touchdowns [17 receiving, 1 rushing], passing Curtis Martin [17 overall in 1996] for the second highest single season total in Patriots history.

### PATRIOTS RECORD BOOK / MOST TOUCHDOWNS IN A SEASON

<u>Player</u>	Season	TDs
Randy Moss	2007	23
Rob Gronkowski	2011	18
LeGarrette Blount	2016	18
Curtis Martin	1996	17

### FINDING A WAY TO SCORE

Rob Gronkowski is tied for the highest touchdown per reception percentage in NFL history among players with at least 200 receptions since the 1970 merger.

<u>Player, Team</u>	Rec	<u>TD</u>	Pct_
Rob Gronkowski, New England	405	68	16.8
Mike Quick, Philadelphia	363	61	16.8
Wesley Walker, New York Jets	438	71	16.2
Randy Moss, MIN, OAK, NE, TEN, SF	982	156	15.9





#### ALL-PURPOSE PLAYER

In 2011, Gronkowski became the second tight end in NFL history to rush for a touchdown, catch a touchdown, record a tackle and return a kickoff in the same season. Bo Scaife was the first to accomplish the feat in 2006 with Tennessee.

#### END ZONE DOUBLE DOWN

Gronkowski's seven games with two or more touchdowns in 2011 are an NFL record for a tight end. Antonio Gates [San Diego in 2004] and Jerry Smith [Washington in 1967] each had four two-touchdown games. Gronkowski has 14 such games in his NFL career.

#### MOST GAMES WITH 2+ TD RECEPTIONS/SEASON

8	Randy Moss (Patriots)	2007
7	Rob Gronkowski (Patriots)	2011
7	Cris Carter (Minnesota)	1995
7	Jerry Rice (San Francisco)	1987

### **MOST TDS SINCE 2010**

Gronkowski's 68 touchdown receptions since the start of the 2010 season are the most in the NFL. His 69 overall touchdowns during that time are tied with Dez Bryant and LeSean McCoy for the most during that time.

MOST TOUCHDOWN RECEPTIONS SINCE 2010

Player	Touchdowns
Rob Gronkowski	68
Dez Bryant	67
Calvin Johnson	62
Jordy Nelson	59
Jimmy Graham	59

MOST TOUCHDOWNS RECEPTIONS BY A TIGHT END SINCE 2010

Player	Touch
Rob Gronkowski	68
Jimmy Graham	59
Antonio Gates	52
Greg Olsen	37
Jason Witten	36
Vernon Davis	35
Julias Thomas	33

### FOUR 3+ TD GAMES

With his three touchdowns against Pittsburgh (9/10/15), Gronkowski tied the Patriots record for most games with three or more touchdowns (4). His four three-touchdown performances are also most in the NFL since 2010.

### MOST GAMES WITH THREE OR MORE TDS (REGULAR SEASON)

4	Rob Gronkowski
4	Randy Moss
2	LeGarrette Blount
2	Billy Lott
2	Curtis Martin
2	Larry Garron
2	Sam Cunningham

#### MOST THREE-TD GAMES SINCE 2010

<u>Player</u>	Team	Games with three or more Rec. TDs.
Rob Gronkowski	Patriots	3
Doug Baldwin	Seahawks	3
Odell Beckham Jr.	NY Giants	2
Victor Cruz	NY Giants	2
Vincent Jackson	San Diego	2
Brandon Marshall	Chicago	2
Jordy Nelson	Green Bay	2
Demaryius Thomas	Denver	2

## WR CHRIS HOGAN

### **UNCONVENTIONAL JOURNEY**

Despite a successful three year lacrosse career at Penn State, Hogan, also a standout football player in high school, said that playing college football was always in the back of his mind. Having redshirted his sophomore year of lacrosse, Hogan had an extra year of athletic eligibility following his fourth academic year at Penn State. As the football itch still lurked in the back of his mind, Chris played his final year of eligibility with the Monmouth football team, and at the end of the season, joined in on some workouts with teammates who were training for the NFL Combine.

"I honestly didn't know if I had what it took to play in the NFL," Hogan wrote in the Tribune. "Still, it was one of those things where I didn't want to look back in five years and be like, 'Man, I wish I would've tried."

Chris did not get invited to compete in that year's Combine, but turned heads during a Pro Day held at Fordham. Later that summer, he signed with the San Francisco 49ers as an undrafted free agent.

## **OL SHAO MASON**

### **UNCONVENTIONAL JOURNEY**

A noted sports fan and basketball enthusiast, Shaq's mother, Alicia McGuire, named him Shaquille Olajuwon Mason in 1993 after her two favorite NBA stars at the time, Shaquille O'Neal and Hakeem Olajuwon. The Tennessee native had the opportunity to meet one of his namesakes at a Memphis Grizzlies game while O'Neal was a member of the Miami Heat, receiving a special meet-and-greet and having his jersey signed.

## WR MALCOLM MITCHELL

### **UNCONVENTIONAL JOURNEY**

A noted sports fan and basketball enthusiast, Shaq's mother, Alicia McGuire, named him Shaquille Olajuwon Mason in 1993 after her two favorite NBA stars at the time, Shaquille O'Neal and Hakeem Olajuwon. The Tennessee native had the opportunity to meet one of his namesakes at a Memphis Grizzlies game while O'Neal was a member of the Miami Heat, receiving a special meet-and-greet and having his jersey signed.

## **WR MATTHEW SLATER**

#### LIKE FATHER LIKE SON

Matthew Slater is one of 10 sons of Hall of Fame members to be drafted in NFL history.

HALL OF FAME FATHERS WITH SONS DRAFTED IN THE NFL

#### Jackie Slater (class of 2001) - son, Matthew Slater (NE)

Bobby Bell (class of 1983) – son, Bobby Bell (NYJ)
Tony Dorsett (class of 1994) – son, Anthony Dorsett (HOU)
Bob Griese (class of 1990) – son, Brian Griese (DEN)
Russ Grimm (class of 2010) – son, Cody Grimm (TB)
Howie Long (class of 2000) – son, Chris Long (STL)
son, Kyle Long (CHI)

Bruce Matthews (class of 2007) - son, Jake Matthews (ATL)
Don Shula (class of 1997) - son, Mike Shula (TB)
Kellen Winslow (class of 1995) - son, Kellen Winslow (CLE)





#### ALL-STAR COMBINATION

Matthew Slater was voted to his sixth straight Pro Bowl in 2016. His father, Jackie Slater, went to seven Pro Bowls. The Slater family's 13 combined Pro Bowls are the second most among father-son contingents to have been voted to at least one Pro Bowl each

#### MOST FATHER AND SON PRO BOWL SELECTIONS

Players	Pro Bowls
Archie (2), Peyton (14) and Eli Manning (3)	19
Jackie (7) and Matthew Slater (6)	<mark>13</mark>

#### ELECTED TEAM LEADER

Patriots wide receiver Matthew Slater has been named to six straight Pro Bowls (2011-16) for his special teams work, but perhaps more revealing of his value to New England is the fact that he was elected a captain by his teammates for the sixth straight season in 2016.

The special teams ace was willing to share his advice on being a great captain with high school football players in a story published by The Boston Globe. "I think first and foremost, you have to be able to put others before yourself. Being a captain and leadership is about serving, and to me, that means a great deal of sacrifice - putting aside personal agendas for the greater common goal. Leadership is equated with sacrifice. I think you have to be willing to do whatever it takes for the unit to succeed. I think you need to lead by example. A lot of times, it's about what you do, not what you say."

#### SLATER'S EMERGENCE WAS SPECIAL

Bill Belichick acknowledged Matthew Slater's role as a gunner on special teams: "Matt is one of the best in the league," Belichick said. "Any time the punt return team has to double somebody, that makes it one less guy they can use somewhere else in the return. He almost always draws two guys out there unless they're in an eight-man rush. Most of the time, there's two guys out there fourth-and-short, where they're trying to protect the box — but he draws a lot of double teams, and deservedly so. He does an outstanding job of covering punts.'

## OL JOE THUNEY

### LIKE FATHER LIKE SON

An Ohio native, Joe Thuney was told he may not have the size to play offensive line in the Big Ten conference for his hometown Ohio State Buckeyes. Settling on North Carolina State, Thuney went on to become a mainstay on the offensive line while also earning his bachelor's degree in accounting in just three years, added an internal affairs degree and also minored in Spanish.

## RB JAMES WHITE

### WHITE HAS CAREER DAY

James White set career highs with 10 receptions and 115 receiving yards vs. Philadelphia (12/6/15). White's 115 receiving yards are the second-highest such total for a Patriots running back since the 1970 AFL-NFL merger, trailing only Shane Vereen's team-record 153 receiving yards vs. Cleveland on Dec. 8, 2013. White's 10 catches are the third highest such total of the Bill Belichick era for a running back (since 2000), trailing only Shane Vereen's club record 12 catches vs. Cleveland on Dec. 8, 2013, and Kevin Faulk's 11 catches vs. Tampa Bay on Sept. 3, 2000.

#### PATRIOTS HISTORY / MOST RECEIVING YARDS IN A GAME BY A RUNNING BACK

Date	Орр	Rec
12/8/2013	Čle	153
11/4/1960	Oak	124
11/25/1960	Hou	123
12/6/2015	Phi	115
12/11/1966	Hou	113
10/27/1985	TB	109
11/10/2002	Chi	109
11/23/2003	Hou	108
10/22/1961	Buf	108
	12/8/2013 11/4/1960 11/25/1960 <b>12/6/2015</b> 12/11/1966 10/27/1985 11/10/2002 11/23/2003	12/8/2013 Cle 11/4/1960 Oak 11/25/1960 Hou 12/6/2015 Phi 12/11/1966 Hou 10/27/1985 TB 11/10/2002 Chi 11/23/2003 Hou

#### PATRIOTS HISTORY / MOST RECEPTIONS IN A GAME BY A RUNNING BACK

Player	Date	Орр	Rec
Shane Vereen	12/8/2013	CLV	12
Tony Collins	11/29/1987	PHI	11
Kevin Faulk	9/3/2000	TB	11
Leroy Thompson	11/13/1994	MIN	11
James White	12/6/2015	PHI	10
Tony Collins Tony Collins Kevin Faulk	11/16/1986 9/28/1986 12/29/2002	LA Rams DEN MIA	10 9 9

#### SUPER BOWL RECORD SETTER

James White set a Super Bowl record with 14 receptions for 110 yards. The previous high was 13 receptions by WR Demaryius Thomas of Denver in Super Bowl XLVII.

#### MOST RECEPTIONS IN A SUPER BOWL/GAME

- <mark>14 James White Super Bowl Ll</mark> 13 Demaryius Thomas Super Bowl XLVII
- 11 Dan Ross Super Bowl XVI
- 11 Jerry Rice Super Bowl XXIX 11 Wes Welker Super Bowl XLII
- 11 Shane Vereen Super Bowl XLIX

White also set a Super Bowl record by scoring 20 points with two rushing touchdowns, one touchdown reception and one two-point conversion.

#### MOST POINTS SCORED IN A SUPER BOWL/GAME

- **20 James White Super Bowl L**l 18 Roger Craig Super Bowl XIX
- 18 Jerry Rice Super Bowl XXIV
- 18 Ricky Watters Super Bowl XXIX 18 Terrell Davis Super Bowl XXXII

#### MOST TOUCHDOWNS IN A SUPER BOWL/GAME

## 3 James White, Super Bowl LI – [2 rushing and 1 receiving] 3 Roger Craig, Super Bowl XIX – (1 rushing, 2 receiving)

- 3 Jerry Rice, Super Bowl XXIV (3 receiving) 3 Ricky Watters, Super Bowl XXIX (1 rushing, 2 receiving) 3 Terrell Davis, Super Bowl XXXII (3 rushing)





## CB MALCOLM BUTLER

#### WHAT'S IN A NAME

During his rookie season in 2014, Malcolm Butler was nicknamed "Strap" by former teammate Jamie Collins, alluding to his ability to so closely cover receivers on the field. Last year, some teammates started calling him "Scrap" for his scrappy style of play, giving Butler two unique, albeit similar-sounding, nicknames.

### **BUTLER HAS FIRST TWO-PICK GAME**

CB Malcolm Butler had his first career two-interception game in the win vs. NY Jets (12/24/16). It is the first time a Patriots player has had two picks in a game since CB Logan Ryan had two interceptions at Baltimore on Dec. 22, 2013.

### THE BUTLER DID IT - THREE TIMES

Butler had three total takeaways with two interceptions and a fumble recovery in the second quarter vs. the NY Jets [12/24/16]. It is the first time that a Patriots player has had three takeaways in the same game since Steve Gregory had two fumble recoveries and an interception at N.Y. Jets [11/22/12].

## **DB NATE EBNER**

#### MAKING THE OLYMPICS



Nate Ebner was selected to the 2016 U.S. Olympic Rugby squad and after he was given an excused leave of absence from his football obligations in Foxboro, suited up for Team USA in Rio de Janeiro last August. The Dublin, Ohio native was introduced to the sport of rugby around the age of six and developed a passion and a talent that stemmed from his father and role model, Jeff Ebner, who played the game at the University of Minnesota. Nate did not play football in high school but was a two-time MVP of the USA Rugby team at the Junior World Cup and a standout on the U19 and U20 national teams.

Although his parents were divorced, Nate and his father remained very close. "We were super tight," Nate told the *Boston Globe.* "I would put my father-son relationship against anyone's. He taught me how to be a man." The two often spent time working together at the family's auto reclamation business, Ebner & Sons in Springfield, Ohio, and would also train in the gym together behind the motto, "Finish Strong," - a message Jeff always preached to his son.

Nate played rugby at Ohio State during his first two years of college, but as an All-American on the school's club team, he decided to walk on to the Buckeyes football team and finish his career with his sights set on reaching the NFL.

### WON CHAMPIONSHIP/OLYMPIANS

Player	Olympics	Event/ Results	Pro Football Champs.
Jim Thorpe	Stockholm 1912	Pentathlon, decathlon 2x Gold Medal	1916, 17, 1919 w/ Canton Bulldogs
Jack Torrance	Berlin 1936	Shot put. Placed 5th	1940 w/ Chicago Bears
Clyde Scott	London 1948	110 hurdles, Silver Medal	1948, 1949 w/ Philadelphia
Bob Hayes	1964 Tokyo	100m, 4x100m relay 2xew Gold Medal	1971 Super Bowl w/ Dallas
Michael Carter	1984 Los Angeles	Shot put, Silver Medal	1985, 1989, 1990 SBs w/ San Francisco
James Trapp	1992 Barcelona	4x100, alternate	2000 SB w/ Baltimore
Nate Ehner	2016 Rin	LLS Bugby team	2014 SR w / New England

## SPECIAL TEAMS LEADER

Nate Ebner had a team-leading and career-high 19 special teams tackles in 2016, which tied for the NFL lead with Miami's Michael Thomas (19). Ebner has had 10 or more tackles in each of his five NFL seasons. [2012-17, 2013-11, 2014-11, 2015-11 and 2016-19].

## **DL TREY FLOWERS**

#### FLOWERS DOUBLES DOWN AGAIN

DL Trey Flowers had three two-sack games in 2016 and in the second-half of last season, he moved into a starting role and was sixth in the NFL with seven sacks in the second half of the year.

#### Most Sacks in Second Half of 2016

Vic Beasley, Jr.	9
Cameron Wake	8.5
Danielle Hunter	8.5
Khalil Mack	8
Oliver Vernon	7.5
Trey Flowers	7

## LB DONT'A HIGHTOWER

#### **WEARING BRUSCHI'S JERSEY #54**

As a first round draft pick, Dont'a Hightower is used to high expectations. Hightower went to training camp with jersey #45 but was switched to jersey #54 prior to the start of his rookie year in 2012. Former LB Tedy Bruschi wore #54 for 13 seasons.

Hightower understands the importance of the number and hopes to live up to its legacy. "I definitely feel honored to be able to wear this number," Hightower said. "I've read that Tedy didn't want it to be retired and he hoped another



linebacker would come in and be able to wear this number and be able to play as well. I feel honored. Tedy was a great player, and he means a lot to this organization. I'm definitely proud to be able to wear this number."



# DEFENSIVE/SPECIAL TEAMS

NOTES

# K STEPHEN GOSTKOWSKI

## HIGHTOWER SETS CAREER HIGH

LB Dont'a Hightower registered a 9-yard sack of Green Bay QB Aaron Rodgers [11/30/14] in the second quarter to set a career high with  $4\frac{1}{2}$  sacks in 2014. He finished the year with six. His previous best was four sacks as a rookie in 2012.

### WINNER ON MULTIPLE LEVELS

Dont'a Hightower and Russell Maryland (2 national championships at University of Miami and three Super Bowl Championships with Dallas) are the only two players with two national championships and two super bowls.

## DB DEVIN McCOURTY

#### DOUBLE TROUBLE: DB DEVIN McCOURTY

After being selected by the Patriots in the first round of the 2010 NFL Draft, DB Devin McCourty became part of a select group in league history. McCourty's identical twin brother, Jason, is a cornerback now with Cleveland was selected in the sixth round of the 2009 NFL Draft by Tennessee. The two are the 12th set of twins to play in the NFL. Devin redshirted for the 2005 season and therefore was a year behind his brother in eligibility. McCourty is the second twin to suit up for the Patriots, after CB Kato Serwanga was a member of the team from 1998-2000. His twin brother, Wasswa, played for San Francisco and Minnesota from 1999-2001. According to McCourty's mother, the two can only be told apart by tiny scars on their faces left by chickenpox. The McCourty twins are one of two active sets of twins playing in the NFL.

Current Twins Playing in the NFL

Devin (NE) and Jason McCourty (CLE)

Maurkice (PIT) and Mike Pouncey (MIA)

### McCOURTY GOES LONG

Devin McCourty had a 104-yard kickoff return for a touchdown vs. N.Y. Jets (10/21/12), the second longest kickoff return in team history. Ellis Hobbs has the longest in team history with a 108-yard return for a touchdown at N.Y. Jets on Sept. 9, 2007. He was named AFC Special Teams Player of the Week for his performance.

Longest Kickoff return in Patriots History

Ellis Hobbs 108TD at New York Jets (9-9-07) **Devin McCourty 104TD vs. New York Jets (10-21-12)** 

### IN GOOD COMPANY

Devin McCourty earned Associated Press All-Pro Second Team honors at safety in 2013 and 2016. He also earned Second Team All-Pro Honors as a rookie in 2010 when he played cornerback. McCourty joins Pro Football Hall of Famers Rod Woodson and Ronnie Lott as the only NFL players to earn All-Pro honors at both safety and cornerback.


#### **BROTHERS TEAM UP FOR A CAUSE**

Devin, along with twin brother and Cleveland Browns defensive back Jason McCourty, has seen first-hand the effects of sickle cell disease. Both their aunt and uncle lived with the disease while their father carried the trait. Devin and Jason partnered with Embrace Kids Foundation to form their own "Tackle Sickle Cell" campaign aiming to educate the public, increase blood donations and raise money and awareness for the fight against sickle cell disease. Devin's work with the local Boston Children's Hospital has helped advance research of the disease with doctors now as close as they've ever been to a cure.

#### FRANCHISE SCORING LEADER

K Stephen Gostkowski became the Patriots alltime leader in points, passing Adam Vinatieri in 2014

<u>Player</u>	Points
Stephen Gostkowski	1,457
Adam Vinatieri	1,158
Gino Cappelletti	1.130



### **NFL SCORING LEADER**

Stephen Gostkowski finished first in the NFL in 2015 with 151 points. Gostkowski has led the NFL in scoring for four straight seasons and is the first NFL player with four seasons of 150 or more points.

#### Patriots Record for Most Points in a Season

158 Stephen Gostkowski, 2013

156 Stephen Gostkowski, 2014

155 Gino Cappelletti, 1964 (includes 7 TDs)

153 Stephen Gostkowski, 2012

151 Stephen Gostkowski, 2015

148 Stephen Gostkowski, 2008

147 Gino Cappelletti, 1961143 Stephen Gostkowski, 2011

#### NFL Record for Most Points by a Kicker

166 David Akers (SF) in 2011

164 Gary Anderson (MIN) in 1998

163 Jeff Wilkins (STL in 2003

161 Mark Moseley (WAS) in 1983

158 Matt Bryant (ATL) in 2016

158 Stephen Gostkowski (NE) in 2013

57 Mike Vanderjagt (Indianapolis) in 2003

156 Stephen Gostkowski (NE) in 2014

153 Stephen Gostkowski (NE) in 2012

151 Stephen Gostkowsk (NE) in 2015

## TEAM FG RECORD

Stephen Gostkowski moved past Adam Vinatieri (263) to become the Patriots all-time leader with 303 career field goals.

#### **MOST FIELD GOALS IN PATRIOTS HISTORY**

INCOLLIE COALCHAIL	
Stephen Gostkowski	303
Adam Vinatieri	263
Gino Cappelletti	176
John Smith	128

### **CONSECUTIVE EXTRA POINTS**

Stephen Gostkowski is first in NFL history for most consecutive extra points made in the regular season.

#### Most Consecutive (Kicking) PATS

#### Stephen Gostkowski, NE, 2006-2016 478 Matt Stover, BAL, IND1996-2009 422 371 Jason Elam, DEN, 1993-2002 371 Jeff Wilkins, STL, 1999-2007 Jay Feely, ATL, NYG, MIA, NYJ, ARZ, CHI, 2002-14 360

Stephen Gostkowski has made 73.1 percent of his field goals (19-for-26) from 50 yards or more, converting the third highest percentage of 50-plus yard field goal attempts in NFL history (minimum 15 attempts).

HIGHEST FIELD G	DALPERCENTA	GE FROM 50	YARDS
Player	FGM	FGA	PCt.
Matt Prater	36	45	80.0
Robbie Gould	23	31	74.2
Stephen Gostkowski	19	26	73.1
Loff \A/ilking	06	26	70 0

#### **EVEN STEPHEN**

Gostkowski has connected on 87.1 percent of his regular-season field goal attempts in his career, the best percentage in Patriots history. Additionally, Gostkowski's 87.2 field goal percentage is fourth-best among NFL kickers all-time.

#### PATRIOTS ALL-TIME LEADERS / FIELD GOAL PCT.

	(Minimum 50 Attempts)			
<u>Player</u>	Years	FGM	FGA	Pct.
Stephen Gostkowski	2006-16	303	348	.871
Adam Vinatieri	1996-05	263	321	.819
Matt Bahr	1993-95	55	72	.764

#### NFL ALL-TIME LEADERS / FIELD GOAL PCT.

	(Minimum 50 Attempts)			
<u>Player</u>	Years	FGM	FGA	Pct.
Justin Tucker	2012-16	168	187	89.8
Dan Bailey	2011-16	171	191	89.5
Steven Hauschka	2008-16	191	219	87.2
Stephen Gostkowski	2006-16	303	348	87.1
Mike Vanderjagt	1998-06	230	266	86.5
Nate Kaeding	2004-12	181	210	86.2
Robbie Gould	2005-16	286	333	85.9
Rob Bironas	2005-13	239	279	85.7
Matt Bryant	2002-16	334	390	85.6
Shayne Graham	2001-15	277	324	85.5

### GOSTKOWSKI HAS TEAM MARK

Gostkowski scored at least one point in 142 straight games, a franchise record. He set the new record in a win vs. Denver on Nov. 24, 2013. The record ended in the shutout loss vs. Buffalo on Oct. 2, 2016.

#### Patriots Record for Most Consecutive Games Scored

Stephen Gostkowski (12/17/06-10/02/16) 142 Adam Vinatieri (11/24/96-12/29/02) 101 John Smith (09/28/75-10/02/80) 101

#### 1.000-POINT BENCHMARK

Stephen Gostkowski [1,457] reached the 1,000 point mark in only his 119th career game. He is the only kicker in NFL history to reach 1,000 career points in fewer than 120 career games played.

#### KICKERS TO REACH 1,000 POINTS IN FEWEST GAMES:

<u>Player</u>	Points	Games
Stephen Gostkowski	1,009	119
Mike Vanderjagt	1,004	126
Jason Elam	1,003	132
Ryan Longwell	1,002	136
Jan Stenerud	1,002	136

### GOSTKOWSKI PILING ON

Stephen Gostkowski is the Patriots' all-time leading scorer in the postseason and is third for the most postseason points all-time.

#### Most Kicking Points in the Postseason

IVIOSUITIO	king i bilios ili bile i botocasori
1. Adam Vinatieri	234
2. David Akers	175
3. Stephen Gostkowski	160
4. Gary Anderson	153
5. Mason Crosby	137
6. George Blanda	115
7. Matt Stover	106
8. Matt Bahr	103

#### MOST FIELD GOALS IN THE POSTSEASON

Adam Vinatieri - 56 David Akers - 39 Gary Anderson - 32 Stephen Gostkowski - 31 Mason Crosby - 26

#### Most Points in the Postseason

1. Adam Vinatieri	234
<ol><li>David Akers</li></ol>	175
3. Stephen Gostkows	
4. Gary Anderson	153
5. Mason Crosby	137
6. Jerry Rice (	132
7t. Emmitt Smith	126
7t. Thurman Thom	as 126
9. George Blanda	115
10. Matt Stover	106
11. Matt Bahr	103
12 Franco Harris	102

### FIVE-TIME LEAGUE LEADER

Gostkowski led the NFL in scoring for the fourth straight season in 2015. He led the NFL with 151 points in 2015,156 points in 2014, 158 points in 2013, 153 points in 2012 and 148 points in 2008. He joins Don Hutson and Gino Cappelletti as the only players to lead the NFL in scoring five times.

## NFL Record for Most Seasons Leading the League in Scoring 5 Stephen Gostkowski (2008, 2012-15)

- 5 Don Hutson Green Bay (1940-44)
- 5 Gino Cappelletti Patriots (1961, 1963-66)
- 3 Earl Clark, Portsmouth (1932), Detroit (1935-36)
- 3 Pat Harder, Chicago Cardinals (1947-49)
- 3 Paul Hornung, Green Bay (1959-61)

#### **GOSTKOWSKI GAME WINNERS**

Gostkowski has seven career regular-season game-winning kicks and one in the playoffs.

#### GOSTKOWSKI'S CAREER GAME-WINNING FIELD GOALS

TIME LEFT	DISTANCE	FINAL SCORE	OPP	DATE
3:44 4th	32	23-21	ARI	09/11/2016
0:01 4th	54	27-16	NYG	11/15/2015
3:12 4th	53	34-31	HOU	12/01/2013
1:56, OT	31	34-31	DEN	11/24/2013
0:05, 4th	35	23-21	BUF	09/08/2013
1:56, OT	35	23-20	BAL	10/17/2010
11:02 OT	48	29-26	NYJ	10/21/2012
1:10, 4th	31	24-21	SD	01/14/2007*
*Postseason				, ,

#### GOSTKOWSKI DRILLS 300TH FG

K Stephen Gostkowski's 29-yard field goal in the first quarter vs. NY Jets (12/24/16) was his 300th career field goal. He is the 30th NFL player to reach 300 career field goals.

#### Most Field Goals Among Active NFL kickers

Adam Vinatieri	530
Sebastian Janikowski	414
Phil Dawson	404
Matt Bryant	334
Josh Brown	319
Stephen Gostkowski	303

### GOSTKOWSKI BREAKS HIS OWN TEAM RECORD

Gostkowski set a Patriots franchise record with 38 field goals in 2013 and now owns the top four field goal seasons in team history.

#### MOST FIELD GOALS MADE IN A SEASON/PATRIOTS

Player	Field Goals	Year
Stephen Gostkowski	38	2013
Stephen Gostkowski	36	2008
Stephen Gostkowski	35	2014
Stephen Gostkowski	33	2015
Tony Franklin	32	1986
Adam Vinatieri	31	2004
Adam Vinatieri	31	1998

### ON THE MARK

Gostkowski made 94.6 percent of his field goals in 2014 (35-of-37), setting a new team record for field goal percenatge in a single season.

### PATRIOTS BEST FIELD GOAL PCT./SEASON

	(Minimum 3	O Attempts)		
<u>Player</u>	Years	FGM	FGA	Pct.
Stephen Gostkowski	2014	35	37	.946
Adam Vinatieri	2004	31	33	.939
Stephen Gostkowski	2013	38	41	.927
Stephen Gostkowski	2015	33	36	.917
Stephen Gostkowski	2008	36	40	.900
Adam Vinatieri	2002	27	30	.900

#### **GOSTKOWSKI KICKS CAREER-LONG FG**

Gostkowski connected on a career-long 57-yard field goal at Dallas on Oct. 11, 2015, to tie a franchise record. Adam Vinatieri kicked a 57-yarder at Chicago on Nov. 10, 2002. Gostkowski's previous long was a 54-yader vs. New Orleans [10/13/13].

### MOST 50-YARD FIELD GOALS IN TEAM HISTORY

Gostkowski has the most 50-yard field goals in New England history.

PATRIOTS RECORD FOR MOST 50 YARD FIELD GOALS

<u>Player</u>	Years	FGM	FGA	Pct.
Stephen Gostkow	ski 2006-16	19	26	73.1
Adam Vinatieri	1996-2005	8	17	47.1
Tony Franklin	1984-87	3	6	50.0

#### **30-PLUS FIELD GOAL SEASONS**

Stephen Gostkowski is on of seven players in NFL history to make 30 or more field goals in at least four different seasons after reaching 30 field goal for the third straight season in 2015.

#### MOST 30 FIELD GOAL SEASONS

<u>Player</u>	Team	Years	<u>Seasons</u>
John Carney	NYG/NO/SD	1993-94, 1999, 2002, 08	3 5
David Akers	SF/PHI	2002, 2008-11	5
Stephen Gostkowski	NÉ	2008, 2013-15	4
Adam Vinatieri	IND/NE	1998, 2004, 2013-14	4
Jay Feely	ARI/NYJ/NYG/ATL	2002, 05, 09, 13	4
Matt Stover	BAL	2000-01, 03, 05	4
Justin Tucker	BAL	2012-13, 2015-16	4

#### FIFTH-MOST FGS IN A SEASON

#### MOST FIELD GOALS MADE IN A SEASON/NFL

Player	Field Goals	Year
David Akers (San Francisco)	44	2011
Neil Rackers (Arizona)	40	2005
Olindo Mare (Miami)	39	1999
Jeff Wilkins (St. Louis)	39	2003
Stephen Gostkowski (Patriots)	38	2013
Justin Tucker (Baltimore)	38	2016
Justin Tucker (Baltimore)	38	2013

### MOST 50-YARD FGS IN A SEASON

Gostkowski was 5-of-6 on 50 yard field goals in 2013, the most by a Patriots player in a single season and was 4-of-5 from 50 yards in 2015. The NFL record for most successful 50-yard field goals in a season is 10 by Blair Walsh in 2012 with Minnesota.

### KICKING A CAREER HIGH

Stephen Gostkowski made five field goals vs. Cincinnati (10/5/14), setting a new single-game career high. Gostkowski's five field goals tied the second highest single-game total in Patriots history, trailing only Gino Cappelletti's six successful field goals on Oct. 4, 1964. The last time a Patriots player had five field goals in a game was on Nov.14, 2004, when Adam Vinatieri had five field goals vs. Buffalo.

#### TWO FROM 50-PLUS

Gostkowski drilled a 51-yard field goal and a 53-yarder vs. Arizona (9/16/12) and connected on two 53-yard field goals at Houston on (12/1/13). He is the first Patriots player to have two 50-yard field goals in the same game.

#### RYAN COMES UP BIG

P Ryan Allen had six of his seven punts downed inside the 20-yard line and helped hold Houston [9/22/16] to no punt return yards. He landed punts at the 11, 10, 10 14, 5 and 4. His only punt that did not land inside the 20, was downed at the 20-yard line. Ryan's previous best was five punts inside the 20-yard line on Oct. 6, 2013, at Cincinnati. He was named AFC Special Teams Player of the Week for his performance.





### **CONSECUTIVE PLAYOFF SEASONS**

The Patriots have have made the playoffs for eight consecutive seasons, one behind the NFL record held by Dallas and Indianapolis

MOST CONSECUTIVE PLAYOFF SEASONS/NFL HISTORY

Dallas Cowboys (1975-83) 9

Indianapolis Colts (2002-10)

New England Patriots (2009-16)

Green Bay Packers (2009-16) Pittsbudrgh Steelers (1972-79) Los Angeles Rams (1973-80)

Dallas (1966-73)
San Francisco (1983-90)
Houston Oilers (1987-93)
San Francisco 49ers (1992-98) 7

### PATRIOTS REACH DOUBLE-DIGIT W'S

New England reached at least 10 regular-season wins for 14 consecutive seasons, joining San Francisco (16) as the only teams to accomplish the feat. Years Consecutive Seasons with 10+ Wins Team

San Francisco	1983-1998	16
New England	2003-2016	14
Indianapolis	2002-2010	9
Dallas	1975-1981	7

### **DIVISIONAL DOMINANCE I**

The Patriots have the highest winning percentage vs. division opponents from November until the end of the season since 2002.

Team	W	L	Т	Pct.
New England	38	11	0	.776
Indianapolis	39	13	0	.750
Green Bay	40	16	1	.714
Pittsburgh	42	18	0	.700
Seattle	34	17	0	.667

#### **TOP 10 OFFENSE**

Since the 1970 merger, the Patriots offense has finished in the top 10 a total of 21 times, including 11 times under Bill Belichick.

er E : sirries, irielaaning : : sirries aria	D. D DO
Year	Rank
2016	4 (386.3)
2015	6 (374.4)
2013	7 (384.5)
2012	1 (427.9)
2011	2 (428.0)
2010	8 (363.8)
2009	3 (397.3)
2008	5 (365.4)
2007	1 (411.3)
2005	7 (352.0
2004	7 (411.3)

### FORCING THE ISSUE

The Patriots lead the NFL with a +188 turnover margin since the 1994 season.

#### **NFL TURNOVER MARGIN SINCE 1994**

Rank	Team	Turnover Margin
1.	New England	+188
2.	Kansas City	+123
3.	Green Bay	+101

### STRONG IN THE SECOND HALF

Since 2001, the Patriots have done a remarkable job of finishing the season strong, compiling an NFL-best 98-27 (.784) record in games on or after Thanksgiving.

### PATRIOTS BEFORE AND AFTER THANKSGIVING SINCE 2001

Season	Pre- i nanksgiving	Post-I nanksgiving	Uveraii
2001	5-5 (.500)	9-0 (1.000)	14-5*
2002	6-5 (.545)	3-2 (1.600)	9-7
2003	9-2 (818)	8-0 (1.00Ó)	17-2*
2004	9-1 (.900)	8-1 (.889) 1	17-2*
2005	6-4 (.600)	5-3 (.625)	11-7*
2006	7-3 (.700)	7-2 (̇.777)	14-5*
2007	10-Ò (1.0Ó0)	8-1 (1.889)	18-1*
2008	7-4 (.636)   ´	4-1 (̇.800)	11-5
2009	7-3 (.700)	3-4 (.429)	10-7*
2010	8-2 (ì.800)	6-1 (.857)^	14-3*
2011	7-3 (.700)	8-1 (.889)	15-4*
2012	7-3 (.700)	6-2 (.750)^	13-5*
2013	8-3 (.727)	5-2 (.833)	13-5*
2014	9-2 ((.818)	6-2 (.750)	15-4*
2015	10-0 (1.000)	3-5 (.375)	13-5*
<u>2016</u>	8-2 (.800)	9-0 (1.000)	<u> 17-2*</u>
Totals	123-42 (.745)	98-27 (.784)	221-69
<b>41111</b>	tt VI I I I		

<sup>\*-</sup>Includes playoffs ^Includes games played on Thanksgiving

#### **BEST RECORDS ON OR AFTER THANKSGIVING SINCE 2001**

(Includes regular-season and playoff games)

<u>Team</u>	W	L	<u> </u>	Pct.
New England	98	27	0	.784
Pittsburgh	80	36	0	.690
Green Bay	74	42	0	.638
Indianapolis	71	44	0	.617
Seattle	68	47	0	.591

### NFL'S BEST AT HOME

Since Gillette Stadium opened in 2002, the Patriots own the NFL's best record at home overall. The Patriots own an overall record of 101-19 (.842) at home in regular season games and a 117-22 (.842) record including playoffs. The Patriots are an NFL-best 161-46 at home since 1994 when Robert Kraft purchased the team.

#### **BEST HOME RECORDS SINCE 2002**

	(including playoffs)			s)
Team	W	L	Ť	Pct.
New England	117	22	0	.842
Seattle	95	36	0	.725
Indianapolis	94	37	0	.718
Pittsburgh .	93	36	1	.719
Baltimore	90	34	0	.726
Green Bay	90	39	1	.696
Denver	87	42	0	.674
Minnesota	77	46	0	.626
Atlanta	76	50	0	.603
Philadelphia	76	53	0	.589
San Diego	76	49	0	.608
Arizona	75	48	1	.609

### SHARP AT GILLETTE

The Patriots concluded a 20-game home winning streak with a 24-20 loss to the New York Giants on Nov. 6, 2011. It was the longest home win streak in team history. The Patriots own an overall record of 101-19 [.842] at Gillette Stadium in regular season games. The NFL record for most consecutive home victories is 27, achieved by Miami from 1971-74.

#### HIGHEST HOME WINNING PCT. SINCE 1970 (MINIMUM 25 GAMES):

<u>Team</u>	Stadium	W-L-T	WIN PCT.
New England	Gillette Stadium	101-19-0	.842
Miami	Orange Bowl	101-22-1	.819
Minnesota	Metropolitan Stadium	n 64-23-1	.733
Pittsburgh	Heinz Field	93-34-1	.730
LA Rams	Memorial Coliseum	53-20-2	.726
LONGEST HOME	WINDING CTDEAU /	DATDINTS L	JICTODY (DEC

HISTORY (REG. SEASON) First Win Last Win Streak Dec. 21, 2008 Oct. 16, 2011 20

18 Dec. 29, 2002 Sept. 8, 2005 16 Dec. 30, 2012 Dec. 28, 2014 12 Nov. 26, 2006 Sept. 7, 2008 10 Sept. 18, 1976 Oct. 30, 1977





### WHAT'S THE POINT?

During the past 17 seasons, the Patriots defense has always ranked higher in points allowed than in yards allowed except for 2007, when both ranked fourth and in 2015.

	Avg. Points Allowed	Avg. Yds Allowed
2016	15.6 (1)	326.4 (8)
2015	19.7 (10)	339.4 (9)
2014	19.5 (8)	344.1 (13)
2013	21.1 (10)	373.1 (26)
2012	20.7 (9t)	373.3 (25)
2011	21.4 (15)	411.1 (31)
2010	19.6 (8)	365.5 (25)
2009	17.8 (5)	320.2 (11)
2008	19.3 (8)	309.0 (10)
2007	17.1 (4)	288.3 (4)
2006	14.8 (2)	294.4 (6)
2005	21.1 (17)	330.2 (26)
2004	16.3 (2t)	310.6 (9)
2003	14.9 (1)	291.6 (7)
2002	21.6 (17)	336.1 (23)
2001	17.0 (6)	334.5 (24)
2000	21.1 (17)	334.6 (20)

#### TOP OFFENSE

The Patriots had finished in the top-10 in offense for seven straight seasons (2007-13), second only to the nine straight by New Orleans (2006-14).

The NFL record for the most consecutive seasons finishing in the top-10 in offense since the merger in 1970 is the San Francisco 49ers with 15 (1982-96).

### IN A RUSH FOR THE END ZONE

Since 2003, the Patriots and Kansas City are the only teams to average more than one rushing touchdown per game. The Patriots have 244 rushing touchdowns in 223 games.

## RUSHING TOUCHDOWNS SINCE 2003 (REGULAR SEASON)

(HEOOLAH OLA	
New England	244
Kansas City	225
Minnesota	213
Philadelphia	212
Carolina	211
San Diego	210
Atlanta	203
New Orleans	202

#### HISTORIC SCORING CLIP

The Patriots had a historic scoring output over a three-game span in October and November 2014. New England tied a team record by scoring 40 or more points in three consecutive games from Oct. 26 to Nov. 16. The Patriots also scored 40 or more in three straight games in 2007. The Patriots have scored 40 or more points 62 times in team history, including 35 times since Bill Belichick became head coach in 2000, and 19 times since 2010.

#### PATRIOTS HISTORY / MOST CONSECUTIVE GAMES WITH 40+ POINTS

	Year	Game 1	Game 2	Game 3
3	2014	10/26/14 (51-23 v. CHI)	11/02/14 (43-21 v. DEN)	11/16/14 (42-20 @ IND)
3	2007	10/14/07 (48-27 @ DAL)	10/21/07 (49-28 @ MIA)	10/28/07 (52-7 v. WAS)
2	1962	09/21/62 (41-16 v. DEN)	10/06/62 (43-14 @ NYT)	
2	2002	09/15/02 (44-7 @ NYJ)	09/22/02 (41-38 v. KC)	
2	2008	12/14/08 (49-26 @ OAK)	12/21/08 (47-7 v. ARZ)	
2	2010	11/25/10 (45-24 @ DET)	12/06/10 (45-3 v. NYJ)	
2	2012	11/18/12 (59-24 v. IND)	11/22/12 (49-19 @ NYJ)	
2	2015	09/20/15 (40-32 @ BUF)	09/27/15 (51-17 vs. JAĆK)	

#### **SCORING FLURRY**

The Patriots scored three touchdowns in a 57-second span during the final two minutes of the first half against Chicago on Oct. 26, 2014 to turn a 17-7 lead into a 38-7 cushion. It was the fastest three-touchdown flurry in the NFL since the Patriots had three touchdowns in 52 seconds against the New York Jets on Nov. 22, 2012. The Patriots are one of three teams to score three touchdowns in under a minute since the 1970 merger, and are the only team to have achieved the feat twice.

#### NFL TEAMS TO SCORE THREE TDS IN LESS THAN 1 MINUTE

2014 New England Patriots vs. Chicago Bears (10-26-14) 2012 New England Patriots at New York Jets (11-22-12) 2002 Seattle Seahawks vs. Minnesota Vikings (9-29-02) 1998 Atlanta Falcons vs. Carolina Panthers (10-4-98)

#### HOW THE PATRIOTS SCORED THREE TOUCHDOWNS IN 57 SECONDS:

- ★ Rob Gronkowski got the scoring started by hauling in a 2-yard touchdown pass from Tom Brady with 1:57 left in the first half to make the score 24-7 and cap off a 10-play, 80-yard drive.
- ★ After the Patriots defense forced a quick three-and-out, a 42-yard Julian Edelman punt return gave New England possession at the Chicago 9-yard line, and Brady found Brandon LaFell for a 9-yard touchdown on the next play to give the Patriots a 31-7 lead with 1:07 left in the first half.
- ★ On the Bears' first play following the LaFell touchdown, Zach Moore forced a Jay Cutler fumble that was recovered by Rob Ninkovich and returned for a 15-yard touchdown and a 38-7 Patriots lead with 55 seconds left in the first half.

### A COMEBACK FOR THE AGES

The Patriots came back from a 24-point deficit to defeat the Broncos, 34-31, in overtime in a Sunday Night Football matchup on Nov. 24, 2013, marking the largest regular season comeback win in team history, after trailing 24-0 at half-time

New England's previous best comeback win was from a 23-0 deficit to win, 38-23, vs. Seattle [9/16/84]. The Patriots also came back from 22 points down to win at the New York Giants, 23-22 [12/21/96]. The Patriots have come from 21 points down to win four times, most recently vs. Buffalo (1/1/12).





### PATRIOTS IN THE PLAYOFFS

The Patriots have qualified for the playoffs 24 times in their 57-year history. Eighteen of those playoff berths have come in the 23 seasons since Robert Kraft purchased the team in 1994, a dramatic contrast to the six total playoff berths the team earned in its first 34 years of existence. The Patriots have won 19 division crowns, including 14 in the last 16 seasons, and have qualified as a Wild Card team four times (1976, 1985, 1994 and 1998). The Patriots also qualified for the playoffs in 1982 during the strike season.

#### **PATRIOTS PLAYOFF SEASONS (24)**

Year	How Qualified	Seed	Record	Result
2016	Division Champions	1	3-0	Super Bowl Champions
2015	Division Champions	2	1-1	AFC Championship Game
2014	Division Champions	1	3-0	Super Bowl Champions
2013	Division Champions	2	1-1	AFC Championship Game
2012	Division Champions	2	1-1	AFC Championship Game
2011	Division Champions	1	2-1	AFC Champions
2010	Division Champions	1	0-1	AFC Divisional Round
2009	Division Champions	3	0-1	Wild Card Round
2007	Division Champions	1	2-1	AFC Champions
2006	Division Champions	4	2-1	AFC Championship Game
2005	Division Champions	4	1-1	AFC Divisional Round
2004	Division Champions	2	3-0	Super Bowl Champions
2003	Division Champions	1	3-0	Super Bowl Champions
2001	Division Champions	2	3-0	Super Bowl Champions
1998	Wild Card	6	0-1	Wild Card Round
1997	Division Champions	3	1-1	AFC Divisional Round
1996	Division Champions	3 2 5	2-1	AFC Champions
1994	Wild Card	5	0-1	Wild Card Round
1986	Division Champions	3	0-1	AFC Divisional Round
1985	Wild Card	5	3-1	AFC Champions
1982*	16-Team Format	7	0-1	First Round
1978	Division Champions	2	0-1	AFC Divisional Round
1976	Wild Card .	4	0-1	AFC Divisional Round
1963	Division Champions	_	1-1	AFL Championship Game
*-Strike Yea	ar	32	2-19 Reco	

### MOST PLAYOFF WINS IN A DECADE

The Patriots won 14 playoff games in the decade from 2000-09, tying the 1970s Pittsburgh Steelers and Dallas Cowboys for the most playoff victories by any NFL team in either the 1930s, 1940s, 1950s, 1960s, 1970s, 1980s, 1990s or 2000s.

#### MOST PLAYOFF VICTORIES IN A DECADE

Team	Decade	Playoff Wins	Championships
New England	2000s	14	2001, 2003, 2004
Dallas	1970s	14	1971, 1977
Pittsburgh	1970s	14	1974, 1975, 1978, 1979
San Francisco	1980s	13	1981, 1984, 1988, 1989
Dallas	1990s	12	1992, 1993, 1995
New England	2009-present	: 11	2014, 2016
Washington	1980s	11	1982, 1987
Buffalo	1990s	10	=
Pittsburgh	2000s	10	2005, 2008

### SUSTAINED PLAYOFF SUCCESS

The Patriots won 11 playoff games from 2003-07, tying the NFL's highest playoff victory total over a five-season span.

### MOST PLAYOFF VICTORIES IN A FIVE-YEAR SPAN

Team	5-Year Span	Playoff Wins	SB Wins
New England Patriots	2003-07	11	2
Dallas Cowboys	1991-95	11	3
Dallas Cowboys	1992-96	11	3
New England Patriots	2001-05	10	3
Pittsburgh Steelers	1974-78	10	3
Pittsburgh Steelers	1975-79	10	3
New England Patriots	2012-16	9	2
Buffalo Bills	1990-94	9	0
Green Bay Packers	1993-97	9	1
Baltimore Ravens	2008-12	9	1

### PATS REACH 50 PLAYOFF GAMES

The Patriots played in their 50th postseason game in the AFC Title Game against Pittsburgh on Jan. 22, 2017 and are now one of five NFL teams with 50 postseason games. Super Bowl 51 was the Patriots 51st playoff game.

#### MOST POSTSEASON GAMES PLAYED

Team	Postseason Games Played
Dallas	61
Pittsburgh	60
Green Bay	56
New England	51
San Francisco	50

### PATRIOTS AT HOME IN THE PLAYOFFS

The Patriots are 20-4 [.833] at home in the playoffs in their history. Twenty-three of the franchise's 24 home playoff games have taken place since Robert Kraft purchased the team 23 years ago. After Kraft bought the team, the Patriots won 11 consecutive home playoff games before experiencing a home less

#### PATRIOTS AT HOME IN THE PLAYOFFS (20-4)

<u>Date</u>	Round	Opponent	W/L	Score
01/22/17	AFC Championship	Pittsburgh	W	36-17
01/14/17	AFC Divisional	Houston	W	34-16
01/16/16	AFC Divisional	Kansas City	W	27-20
01/18/15	AFC Championship	Indianapolis	W	45-7
01/10/15	AFC Divisional	Baltimore	W	35-31
01/11/14	AFC Divisional	Indianapolis	W	43-22
01/20/13	AFC Championship	Baltimore	L	13-28
01/13/13	AFC Divisional	Houston	W	41-28
01/22/12	AFC Championship	Baltimore	W	23-20
01/14/12	AFC Divisional	Denver	W	45-10
01/16/11	AFC Divisional	N.Y. Jets	L	21-28
01/10/10	AFC Wild Card	Baltimore	L	14-33
01/20/08	AFC Championship	San Diego	W	21-12
01/12/08	AFC Divisional	Jacksonville	W	31-20
01/07/07	AFC Wild Card	N.Y. Jets	W	37-16
01/07/06	AFC Wild Card	Jacksonville	W	28-3
01/16/05	AFC Divisional	Indianapolis	W	20-3
01/18/04	AFC Championship	Indianapolis	W	24-14
01/10/04	AFC Divisional	Tennessee	W	17-14
01/19/02	AFC Divisional	Oakland	W	16-13 (OT)
12/28/97	AFC Wild Card	Miami	W	17-3
01/12/97	AFC Championship	Jacksonville	W	20-6
01/05/97	AFC Divisional	Pittsburgh	W	28-3
12/31/78	AFC Divisional	Houston	L	14-31

### PATRIOTS AT HOME IN THE PLAYOFFS

#### NFL LONGEST CONSECUTIVE HOME PLAYOFF WINNING STREAKS

Team	Wins	Seasons
Green Bay Packers	13	1939-2001
New England Patriots	11	1996-2008
Buffalo Bills	9	1988-1995
Washington Redskins	8	1942-1983

## **HOME DOMINANCE**

The Patriots have an 20-4 (.833) all-time record in home playoff games. The Patriots' .833 winning percentage at home in the postseason is second among teams with at least 10 home playoff games. The Patriots are now one of four teams with at least 20 wins at home. Pittsburgh has 21 home wins in the postseason, followed by the Patriots (20), Dallas (20) and San Francisco (20).

TEAM	RECORD	PCT.
Seattle	12-2	.857
New England	20-4	.833
Oakland	19-5	.792
Green Bay	18-5	.783
Denver	17-5	.773
Buffalo	10-3	.769
Washington	13-5	.722
Dallas	20-9	.690
San Francisco	20-9	.690

#### PATRIOTS AT HOME IN THE PLAYOFFS

#### NFL LONGEST CONSECUTIVE HOME PLAYOFF WINNING STREAKS

Team	Wins	Seasons
Green Bay Packers	13	1939-2001
New England Patriots	11	1996-2008
Buffalo Bills	9	1988-1995
Washington Redskins	8	1942-1983





### **ALL-TIME PLAYOFF RESULTS**

The Patriots have compiled a 32-19 record in their 51 playoff games and their .627 playoff winning percentage is second-best in NFL history among teams that have played at least 15 playoff games.

#### PATRIOTS PLAYOFF RECORD BY ROUND

Round	Record
First Round*	0-1
Wild Card Round	4-3
Divisional Round	14-6
AFC Championship	9-4
AFL Championship	0-1
Super Bowl	<u>5-4</u>
Total	32-19

\*1982 Strike Season

## ALL-TIME BEST NFL PLAYOFF RECORDS (Minimum 15 Postseason Games)

Team	Wins	Losses	Win Pct.
Baltimore Ravens	15	8	.652
New England Patriots	32	19	.627
Green Bay Packers	34	22	.607
Pittsburgh Steelers	36	24	.600
San Francisco 49ers	30	20	.600
Oakland/L.A. Raiders	25	19	.568
Carolina Panthers	9	7	.563
Dallas Cowboys	34	27	.557

#### MOST POSTSEASON WINS ALL-TIME

Team	Wins
Pittsburgh Steelers	36
Dallas Cowboys	34
Green Bay Packers	34
New England Patriots	32
San Francisco 49ers	30
Oakland Raiders	25

#### **PATRIOTS PLAYOFF TRENDS**

## PATRIOTS PLAYOFF TRENDS (SINCE 1970 NFL MERGER)

PATRIOTS PLATOFF TREINDS (SINGE 1970 NF	•
All-Time (31-18)	Record
vs. AFC	26-14
vs. NFC	5-4
Home	20-4
Away	6-10
Leading at Halftime	23-4
Trailing at Halftime	5-12
Tied at Halftime	3-2
Leading After 3 Quarters	23-4
Tied After 3 Quarters	3-0
Trailing After 3 Quarters	5-14
Decided by 7 Points or Fewer	13-9
Decided by 3 Points or Fewer	7-4
When Scoring First	23-7
When Not Scoring First	8-11
Positive Turnover Ratio	21-1
Even Turnover Ratio	4-4
Negative Turnover Ratio	6-13
Winning or Even Penalty Ratio	24-3
Losing Penalty Ratio	7-15
With a 100-Yard Rusher	9-0
Without a 100-Yard Rusher	22-18
With a 100-Yard Receiver	16-7
Without a 100-Yard Receiver	15-12
When Allowing a 100-Yard Rusher	4-5
When Not Allowing a 100-Yard Rusher	27-13
When Allowing a 100-Yard Receiver	7-7
When Not Allowing a 100-Yard Receiver	24-10
With a 300-Yard Passer	9-3
Without a 300-Yard Passer	22-15
Allowing a 300-Yard Passer	8-2
Not Allowing a 300-Yard Passer	24-16

# PATRIOTS CLINCH PLAYOFF SPOT FOR 18th TIME IN KRAFT'S 23 YEARS OF OWNERSHIP

New England has now qualified for the playoffs 24 times in its 57-year history. The Patriots have earned 18 of those playoff berths in the 23 seasons since Robert Kraft purchased the team in 1994. New England has won 19 division crowns overall (18 AFC East crowns) and has qualified as a Wild Card team on four occasions (1998, 1994, 1985 and 1976). The Patriots also qualified for the playoffs in 1982 as part of a 16-team tournament following a players' strike.



## ANNUAL ACHIEVEMENTS

The Patriots won more than half of their games for the 16th straight year with a 14-2 record in 2016. They are the first team to win more than half of their games in 16 straight seasons since free agency began in 1993.

The Patriots are the third team to win more than half of their games in 16 straight seasons since the 1970 AFL-NFL merger, joining the 49ers [16 straight from 1983-98] and the Cowboys [16 straight from 1970-85].

The Patriots have now won nine or more games in 20 of the 23 seasons Robert Kraft has owned the team.

### MOST CONSECUTIVE WINNING SEASONS (SINCE 1970 NFL MERGER)

Team	Winning Seasons
New England Patriots (2001-16)	16
San Francisco 49ers (1983-98)	16
Dallas Cowboys (1970-85)	16
Oakland Raiders (1970-80)	11

#### MOST CONSECUTIVE WINNING SEASONS ALL-TIME

Dallas (1966-85)	20
New England (2001-16)	16
San Francisco (1983-98)	16
Oakland (1965-80)	16
Chicago (1930-44)	15
Green Bay (1934-47)	14
Cleveland (1957-69)	13

# PATRIOTS NEAR THE TOP WITH 31 WINNING SEASONS SINCE THE NFL MERGER

The Patriots have 31 winning seasons since the 1970 merger.

#### MOST WINNING SEASONS SINCE THE 1970 MERGER

Pittsburgh	34
New England	31
Dallas	31
Miami	30
Denver	29
Minnesota	28
San Francisco	26

### CONTINUED ADVANCEMENT

#### TEAMS TO WIN AT LEAST ONE PLAYOFF GAME IN CONSECUTIVE SEASONS

TEAMS TO WIN AT LEAST ONE PLAYOFF GAME IN CONSECUTIVE SEASONS			
<u>Team</u>	Consecutive Seasons	Years	Wins
New England Patriots	6	2011-16	11
Dallas Cowboys	6	1991-96	12
Seattle Seahawks	5	2012-16	8
New England Patriots	5	2003-07	11
Baltimore Ravens	5	2008-12	9
Philadelphia Eagles	5	2000-04	7
Green Bay Packers	5	1993-97	9
Oakland Raiders	5	1973-77	7





### **2016 AFC EAST CHAMPIONS**

The Patriots claimed the AFC East Division title for the eighth consecutive season and for the 16th time under Robert Kraft.

**DIVISION CHAMPIONSHIPS SINCE 1994** 

### SIX STRAIGHT CONFERENCE **CHAMPIONSHIP GAMES**

The Patriots advanced to the AFC Championship for the sixth striaght season in 2016, the most consecutive Conference Title appearances by an NFL team in history.

## NFL TEAMS WITH AT LEAST THREE CONSECUTIVE CONFERENCE CHAMPIONSHIP GAME APPEARANCES SINCE 1970 MERGER

OF ANTERONO IN CAME AFFEADAMOED SHADE 1370 MEDGEN			
Team	Years	Results	
New England Patriots	(6) 2011-2016	(3-3) W, L, L,W, L, W	
Oakland Raiders	(5) 1973-1977	[1-4] L, L, L, W, L	
Philadelphia Eagles	(4) 2001-2004	(1-3) L, L, L, W	
Buffalo Bills	(4) 1990-1993	(4-0) W, W, W, W	
Dallas Cowboys	(4) 1970-1973	` (2-2) W, W, L, L	
Dallas Cowboys	(4) 1992-1995	(3-1) W, W, L, W	
San Francisco 49ers	(3) 2011-2013	(1-2) L, W, L	
Dallas Cowboys	(3) 1980-1982	`(O-3) L, L, L	
Green Bay Packers	(3) 1995-1997	(2-1) L, W, W	
Miami Dolphins	(3) 1971-1973	(3-0) W, W, W	
Pittsburgh Steelers	(3) 1974-1976	`(2-1) W, W, L	
San Francisco 49ers	(3) 1992-1994	`(1-2́) L, L, W	
San Francisco 49ers	(3) 1988-1990	(2-1) W, W, L	
St. Louis Rams	(3) 1974-1976	` (Ó-3) L, L, L	

### <u>PATRIOTS EARN ANOTHER BY</u>

The Patriots secured a first round playoff bye in 2016 for the 11th time since 2001-a feat unmatched by any team in the NFL in the last 16 years.

#### MOST SEASONS EARNING A BYE SINCE 2001

New England	
Denver	j
Atlanta	ļ
Chicago	ļ
Pittsburgh	ļ
Seattle	3
Indianapolis	
Philadelphia	}

#### NFL MARK FOR MOST FIRST-ROUND BYES

The Patriots earned a first-round bye in the 2016 NFL playoffs and lead the NFL with 12 first-round byes since the current NFL playoff format was instituted in 1990. The Patriots earned a first-round bye for the seventh consecutive season, becoming the first team in NFL history to do so. Dallas and San Francisco earned four straight byes from 1992 through 1995.

MOST SEASONS EARNING A BYE SINCE 12-TEAM
PLAYOFF FORMAT IN 1990

TEATORT TORINAT IN 1000
New England
Denver8
Pittsburgh8
San Francisco8
MOST FIRST ROUND BYES SINCE 2001
New England11
Denver
Atlanta
Chicago
Pittsburgh4
Indianapolis
Philadelphia
Seattle

#### TITLE TOWN

The Patriots topped the Los Angeles Rams (1973-79) as the only team to win eight straight division titles. Los Angeles won seven straight NFC West titles.

#### MOST CONSECUTIVE DIVISION TITLES

<u>Team</u>	Division	Titles	Years
New England Patriots	AFC East	8	2009-16
Los Angeles Rams	NFC West	7	1973-79
Pittsburgh Steelers	AFC Central	6	1974-79
Minnesota Vikings	NFC Central	6	1973-78
Dallas Cowboys	NFL Capitol/NFC East	6	1966-71
Cleveland Browns	American/Eastern Conf.	6	1950-55
New England Patriots	AFC East	5	2003-07
Denver Broncos	AFC West	5	2011-15
Indianapolis Colts	AFC South	5	2003-07
Dallas Cowboys	NFC East	5	1992-96
San Francisco 49ers	NFC West	5	1986-90
Chicago Bears	NFC Central	5	1984-88
Oakland Raiders	AFC West	5	1972-76

The Patriots have won the AFC East for eight straight seasons, besting the five straight the team won from 2003-07 for the longest streak in AFC East division history. The Patriots have won 14 of the last 16 division crowns. The Patriots have won 16 division titles in the 23 seasons since Robert Kraft bought the team in 1994.

#### MOST CONSECUTIVE AFC EAST TITLES

<u>Team</u>	Streak	Years_
New England Patriots	8	2009-16
New England Patriots	5	2003-07
Buffalo Bills	4	1988-91
Miami Dolphins	4	1981, 1983-85*
Miami Dolphins	4	1971-74
Baltimore Colts	3	1975-77
Buffalo Bills	3	1964-66@

\*Due to 1982 strike, the NFL played just a nine-game season and the standings were not divided into divisions that season. @AFL

### ALL-TIME SUPER BOWL BERTHS

New England advanced to its ninth Super Bowl in franchise history in 2016, a total that is the most Super Bowl berths.

TEAM	S	U	P	ΕĮ	R	В	C	V	VL	S
New England Patriots .				ï						.9
Dallas Cowboys										
Denver Broncos										8
Pittsburgh Steelers										
San Francisco 49ers										
GB, NYG, OAK, WAS, MIA										5

Bill Belichick and Tom Brady are the winningest coach and quarterback tandem in the postseason and continued to build on their success in 2016

Quarterback/Head Coach	Postseason wins
Bill Belichick/Tom Brady	25
Chuck Noll/Terry Bradshaw	14
Tom Landry/Roger Staubach	11





The Patriots Football Network (PFN) is the full portfolio of media offerings from the three-time Super Bowl Champion New England Patriots. PFN provides Patriots content produced both in-house and with media partners spanning print, television, radio and the Internet.

#### PATRIOTS ALL ACCESS

WINE.....Brookfield

The Emmy Award-winning "Patriots All-Access" airs weekly throughout the season on WBZ-TV Channel 4 in Boston and regional affiliates in Hartford, Providence and Springfield, MA, Burlington, VT Portland and Bangor ME. "Patriots All-Access" features exclusive behind-the-scenes access and in-depth weekly features on Patriots players and personnel. Hosted by WBZ's Steve Burton, the show features weekly sit downs with Bill Belichick including the popular "Belestrator" segment where the coach breaks down upcoming opponents with Scott Zolak. The program airs Fridays from 7 p.m.-8 p.m. on WBZ-TV and Sunday from 9 a.m.-10 a.m. on myTV38 in Boston. Check local listings for airtime.



"Patriots All-Access" airs Fridays from 7-8 p.m. on WBZ-TV and Sunday from 9-10 a.m. on myTV38 in Boston. Check local listings for airtime. Check your local listings for airtime.

### PATRIOTS THIS WEEK

PATRIOTS THIS Week: Insider information. Passionate debate. Timely analysis. That's what "Patriots This Week" delivers. The show, hosted by Bob Socci with former Patriots Scott Zolak and Matt Chatham, is a fastpaced, half-hour of football talk. From breaking down the previous contest to game planning the next opponent, there's no better way to get ready for football than "Patriots This Week" — every Saturday night at 10:30 p.m. on Comcast SportsNet

#### PATRIOTS.COM

#### **NEWS**

Patriots.com features daily updates and exclusive content from the writers of *Patriots Football Weekly*, offering everything from breaking news to player features and the popular "Ask PFW" postings.

The Patriots offer video ready for any device with a screen. Live video includes\_every Coach Belichick and Tom Brady press conference, the Dunkin Donuts pregame and Xbox One postgame shows and other events such as special episodes of Patriots All Access and the Patriots Hall of Fame induction ceremony. On demand video ranges from daily news updates, special features, player interviews, game highlights and Patriots Cheerleaders. Video offerings also include exclusive content such as postgame locker room celebrations and "Belichick Breakdowns" where Coach gives his unique insight into opponents and plays. **AÚDIO** 

Live, original radio shows and on demand podcasts produced from the studios at Gillette Stadium are available on Patriots.com, the Patriots app, Tuneln Radio, iTunes and other podcast platforms. The line-up includes "PFW in Progress," the team's flagship show featuring the writers from Patriots Football Weekly, "Patriots Playbook" with John Rooke, The Bob Socci Show, Fantasy Football Champs and the Cover 2 Podcast with Don Banks and Chris Price.

Additional audio content includes, every press conference and conference call, player interviews, Training Camp-cast, Patriots Roster Report, Patriots Prospect Reports and special live NFL Draft shows. Wherever there's a speaker, there's Patriots audio, anytime, anywhere. Check Patriots.com for in-season and out of season schedules.

### **PHOTOS**

The Patriots in-house photographers produce the largest selection of Patriots game action and behind-the-scenes photos in the world. Hundreds of player and cheerleader galleries will keep you clicking!

#### **LIFESTYLE**

The action doesn't stop with the final whistle. That's why the Patriots started its Lifestyle section a few years ago. Find out what the players are doing off the field plus features on fans, fashion, food and fun!

## PATRIOTS MONDAY ON WEE

WEEI Sports Radio broadcasts Patriots Monday each week, offering fans unique insight and analysis from Coach Belichick and Tom Brady in addition to other Patriots players. WEEI will broadcast Patriots Monday live from Gillette Stadium each Monday, kicking off with Kirk &Callahan at 6 a.m.

#### PATRIOTS FRIDAY ON WAAF

WAAF broadcasts Patriots Friday each week, offering fans a look ahead at the weekend's game, match ups and rivalries. Various Patriots players will be featured on air.WAAF will broadcast Patriots Fridays each week throughout the season with Greg Hill from the Hill-Man Morning Radio Show.

## 98.5 THE SPORTS HUB PATRIOTS RADIO NETWORK

98.5 The Sports Hub is the Patriots' flagship station, broadcasting every Patriots game across its FM radio network and featuring broadcasting duo Bob Socci and Scott Zolak. Three hours prior to kickoff, during halftime and after the game, Marc Bertrand and Chris Gasper will be serving up all the pregame and postgame news and notes, including live sound from the postgame press conferences.



FLAGSHIP STAT	ΓΙΟΝ	New Hampshire					
WBZ-FMBoston	98.5 FM	WFNQNashua					
Massachuset	ts	WPKQNorth Conwa	y103.7 FM				
WBZ-FMBoston	98.5 FM	WSAKHampton	102.1 FM				
WAQYSpringfield	102.1 FM	WSHKPortsmouth/Dov	er105.3 FM				
WBEC Pittsfield	1420 AM	WNNH Concord	99.1 FM				
WPKZFitchburg	1280 AM	WLNHLaconia	98.3 FM				
WNAWNorth Adams		WEMJLaconia	1490 AM				
WBSM New Bedford	1420 AM	WINQKeene	98.7 FM				
WPVQGreenfield	95.3 FM	WXXK Lebanon	100.5 FM				
WSARFall River	1480 AM	VV/VIIIECDGHOH	100.01101				
WWFXWorcester	100.1 FM	Vermont					
WXTK Hyannis	95.1 FM	WCPVBurlington	101.3 FM				
WMRC Milford	1490 AM	WDVTRutland	94.5 FM				
VVIVING IVIIIIUI'U	1430 AIVI	WIKENewport	1490 AM				
Maine		WKVT Brattleboro	92.7 FM				
WBLMPortland	102.9 FM	WRFK Barre/Montpelie	r 107.1 FM				
WEBB Augusta	98.5 FM	WSTJ St. Johnsbur					
WEZQBangor	92.9 FM	•	,				
WEGPPresque Isle	1390 AM	Rhode Islan					
•		WPROProvidence	630 AM				
Connecticut		WEANProvidence	99.7 FM				
WTICHartford	1080 AM	New York					
WINYPutnam	1350 AM		104.9 FM				
WMOS New London	102.3 FM	WINU Albany					
WGCHGreenwich	1490 AM	WENUGlens Falls	1410 AM				
WINE Brookfield	940 AM	WHTKRochester	1280 AM				



# WINNINGEST PRO SPORTS TEAM SINCE 1994

#### PATRIOTS ARE WINNINGEST PRO SPORTS FRANCHISE SINCE 1994

Since the 1994 season, the Patriots have won 69.3 percent of their regular season games (255-113), tied for the highest winning percentage in major American professional sports over that period. Since 1994, there have been 147 franchises that have fielded teams in the five major American sports leagues (NFL, MLB, NBA, NHL and MLS).

#### HIGHEST WINNING PERCENTAGE IN MAJOR AMERICAN PROFESSIONAL SPORTS, 1994-PRESENT

(Regular Season - Includes National Football League, Major League Baseball, National Basketball Association, National Hockey League and Major League Soccer)

#### Records updated through games of September 2, 2017

Rk.	Records since 1994	Lg.	W	L	T/OTL	PCT.
1	New England Patriots	NFL	255	113	0	0.693
	San Antonio Spurs	NBA	1275	564	0	0.693
3	Detroit Red Wings	NHL	996	494	246	0.645
4	Green Bay Packers	NFL	236	131	1	0.643
5	Pittsburgh Steelers	NFL	232	135	1	0.632
6	Denver Broncos	NFL	224	144	0	0.609
7	Indianapolis Colts	NFL	221	147	0	0.601
8	New Jersey Devils	NHL	900	598	238	0.587
9	Dallas Stars	NHL	897	602	237	0.585
10	New York Yankees	MLB	2213	1577	0	0.584
11	Los Angeles Lakers	NBA	1070	768	0	0.582
12	Philadelphia Flyers	NHL	867	591	265	0.580
13	Seattle Sounders FC	MLS	134	88	69	0.579
14	Utah Jazz	NBA	1064	774	0	0.579
15	St. Louis Blues	NHL	878	618	239	0.575
16	Oklahoma City/Seattle Thunder	NBA	1054	784	0	0.573
17	Pittsburgh Penguins	NHL	886	639	210	0.571
18	Miami Heat	NBA	1038	790	0	0.568
19	San Jose Sharks	NHL	868	638	230	0.566
20	Colorado Avalanche/Quebec Nordiques	NHL	875	648	213	0.565
21	Boston Bruins	NHL	852	625	259	0.565
22	Dallas Mavericks	NBA	1038	800	0	0.565
23	Washington Capitals	NHL	863	640	232	0.564
24	Houston Rockets	NBA	1034	804	0	0.563
25	Los Angeles Galaxy	MLS	314	230	144	0.561
26	Atlanta Braves	MLB	2099	1692	0	0.554
27	Ottawa Senators	NHL	842	657	237	0.553
28	Indiana Pacers	NBA	1015	822	0	0.553
29	Anaheim Ducks	NHL	832	663	241	0.549
30	Vancouver Canucks	NHL	829	664	243	0.548
31	Nashville Predators	NHL	686	550	196	0.547
32	Chicago Blackhawks	NHL	821	658	248	0.547
33	Philadelphia Eagles	NFL	200	166	1	0.546
34	Boston Red Sox	MLB	2073	1723	0	0.546
35	Minnesota Wild	NHL	607	494	177	0.544
36	Phoenix Suns	NBA	1000	838	0	0.544
37	New York Rangers	NHL	838	685	213	0.544
38	Montreal Canadiens	NHL	824	678	234	0.542
39	Atlanta United FC	MLS	10	8	6	0.542
40	St. Louis Cardinals	MLB	2052	1740	0	0.541
41	Dallas Cowboys	NFL	199	169	0	0.541
42	Baltimore Ravens	NFL	181	154	1	0.540
43	Seattle Seahawks	NFL	198	169	1	0.539
44	Portland TrailBlazers	NBA	991	847	0	0.539
45	Los Angeles Dodgers	MLB	2045	1749	0	0.539
46	Minnesota Vikings	NFL	195	172	1	0.531
47	Cleveland Indians	MLB	2001	1789	0	0.528
48	New York City FC	MLS	39	34	21	0.527
49	Los Angeles/Anaheim/CA Angels	MLB	1994	1803	0	0.525
50	Buffalo Sabres	NHL	793	709	234	0.524

**NOTES:** This analysis uses NFL rules when calculating winning percentage, counting ties as a half-win and a half-loss. For NHL teams, overtime losses (OTL) and ties from 2001-2004 (the NHL abolished ties in 2005-2006 and instituted a shootout system) are counted as ties when calculating winning percentage.

\*The Miami Fusion were contracted following the 2001 MLS season.

#### HIGHEST WINNING PERCENTAGE AMONG BOSTON-AREA MAJOR PROFESSIONAL SPORTS TEAMS, 1994-PRESENT

(Rankings listed below are each team's overall ranking among the 147 major American pro sports teams)

#### Records updated through games of September 2, 2017

Rank	Team	Lg.	W	L	T/OTL	Pct.
1	New England Patriots	NFL	255	113	0	0.693
21	Boston Bruins	NHL	852	625	259	0.565
34	Boston Red Sox	MLB	2073	1723	0	0.546
78	Boston Celtics	NBA	920	917	0	0.501
104	New England Revolution	MLS	259	293	137	0.475