

HANDEN CHANDENER CIS



AFC DIVISIONAL PLAYOFF
NEW ENGLAND PATRIOTS VS. LOS ANGELES CHARGERS



GANGERELEASE AFC DIVISIONAL PLAYOFF NEW ENGLAND PATRIOTS VS. LOS ANGELES CHARGERS



TABLE OF CONTENTS

TEAM INFORMATION	
2018 Rankings	3
2018 Patriots Schedule	
2018 AFC East Standings	3
2018 Regular Season Statistics	
2018 Player Participation	6
2018 Game-By-Game Starters	
Rosters & Depth Chart	
Matchup Notes	15
What to Look for in the Playoffs	
Projected Contributors	21
INDIVIDUAL AND TEAM NOTES	
Robert Kraft	24
Playoff Notes	26
Playoff Inside the Numbers	31
Team & Individual Rankings	32
Regular Season Team Notes	33
Bill Belichick	39
Tom Brady	42
Tom Brady Playoff Notes	51
Patriots Offensive Notes	54
Patriots Defensive Notes	64
Patriots Special Teams Notes	67
Patriots Reference Notes	
Patriots Football Network	72

SECTION II

2018 Patriots Stats Pack

SECTION III

2018 Game Summaries



NEW ENGLAND PATRIOTS

GAMERELEASE

AFC DIVISIONAL PLAYOFF

NEW ENGLAND PATRIOTS VS. LOS ANGELES CHARGERS



2018 RANKINGS

2018 REGULAR SEASON	NEW ENGLAND
Record	11-5
Divisional Standings	1st
Total Yards Gained	6,295
Total Offense (Rank)	393.4 (5)
Rush Offense	127.3 (5)
Pass Offense	266.1 (8)
Points Per Game	27.3 (4)
Touchdowns Scored	51
Third Down Conversion Pct.	40.8
Team Passer Rating	97.8
Total Yards Allowed	5,746
Total Defense (Rank)	359.1 (21)
Rush Defense	112.7 (11)
Pass Defense	246.4 (22)
Points Allowed/Game	20.3 (7)
Touchdowns Allowed	36
Third Down Defense (Pct.)	38.6
Field Goals Made/Attempted	27/32
Possession Avg.	31:05
Sacks Allowed/Yards Lost	21/147
Sacks Made/Yards	30/238
Passing TD/Int. (Off.)	29/11
Passing TD/Int. (Def.)	29/18
Penalties Against/Yards	93/744
Punts/Avg.	64/45.1
Takeaway/Giveaway Ratio	+10 (5)

2018 PATRIOTS SCHEDULE

REGULAR SEASOI	N (11-5)		
Sun., Sept. 9	Houston	27-20	W
Sun., Sept. 16	at Jacksonville	20-31	L
Sun., Sept. 23	at Detroit	10-26	L
Sun., Sept. 30	Miami	38-7	W
Thu., Oct. 4	Indianapolis	38-24	W
Sun., Oct. 14	Kansas City	43-40	W
Sun., Oct. 21	at Chicago	38-31	W
Mon., Oct. 29	at Buffalo	25-6	W
Sun., Nov. 4	Green Bay	31-17	W
Sun., Nov. 11	at Tennessee	10-34	L
Sun., Nov. 18	BYE WEEK		
Sun., Nov. 25	at N.Y. Jets	27-13	W
Sun., Dec. 2	Minnesota	24-10	W
Sun., Dec. 9	at Miami	33-34	L
Sun., Dec. 16	at Pittsburgh	10-17	L
Sun., Dec. 23	Buffalo	24-12	W
Sun., Dec. 30	N.Y. Jets	38-3	W
0040 8	FO FROT OTA	MIDIMA	١

2018 AFC EAST STANDINGS

TEAM	W	L	T	PCT.	PF	PA
NEW ENGLAND	11	5	0	.688	436	325
Miami Dolphins	7	9	0	.438	319	433
Buffalo Bills	6	10	0	.375	269	374
New York Jets	4	12	0	.250	333	441

GAME SUMMARY

NEW ENGLAND PATRIOTS (11-5) vs. LOS ANGELES CHARGERS (12-4) Sunday, Jan. 13, 2019 • Gillette Stadium (65,878) • 1:00 p.m. ET

The New England Patriots earned their ninth consecutive first-round playoff bye after finishing with an 11-5 record and the 2018 AFC East title to earn the second seed in the AFC Playoff field.

The Patriots will host a Divisional Playoff game for the ninth straight season (2010-18), the most in NFL history. Miami is second with five straight (1981-85). Overall, the Patriots will play in their ninth consecutive Divisional Playoff contest, surpassing Dallas (1975-82) and Pittsburgh (1972-79), who played in eight straight. The Patriots have won 15 Divisional Playoff contests and need one more to match Pittsburgh (16) for most in NFL history.

The Patriots are the only team in the NFL that finished the 2018 season undefeated at home. Dating back to last season, the Patriots have now won 15 straight home games, including the postseason.

BROADCAST INFORMATION

TELEVISION: This week's game will be broadcast by **CBS** and can be seen locally on **WBZ-TV Channel 4. Jim Nantz** will handle play-by-play duties with **Tony Romo** as the color analyst. **Tracy Wolfson** and **Jay Feely** will work from the sidelines. The game will be produced by **Jim Rikhoff** and directed by **Mike Arnold**.

NATIONAL RADIO: Sunday's game will be broadcast on **Westwood One** with **Ian Eagle** calling the play-by-play and **Tony Boselli** as analyst. **Hub Arkush** will provide sideline analysis.

LOCAL RADIO: 98.5 The Sports Hub is the flagship station for the Patriots Radio Network. A complete listing of the network's 41 stations can be found in this press release. Play-by-play broadcaster **Bob Socci** will call the action along with former Patriots quarterback **Scott Zolak**, who will provide color analysis. The games are produced by **Marc Cappello**.

BYE-ING IN

The Patriots secured a first-round playoff bye in 2018 for the 13th time since 2001, a feat unmatched by any team in the last 18 years. New England also secured a first-round bye for the ninth consecutive season to extend its NFL record. Dallas and San Francisco earned four straight byes from 1992 through 1995 and Denver had four straight from 2012 through 2015.

MOST SEASONS EARNING A BYE SINCE 2001

Team	Playoff B
New England	13
Denver	
Pittsburgh	5
Atlanta	4
Chicago	4
Philadelphia	

MOST SEASONS EARNING A BYE SINCE 12-TEAM PLAYOFF FORMAT IN 1990

Team New England	Playoff By
Pittsburgh	
Denver	
Can Erancisco	0

PLAYOFF HIGHLIGHTS

PAGE 15: New England Patriots vs. Los Angeles Chargers matchup notes

PAGE 18: What to look for in the playoffs **PAGE 26:** New England Patriots playoff notes

PAGE 51: Tom Brady playoff notes

MEDIA CONTACTS

Stacey James, Vice President of Media Relations, staceyj@patriots.com, 508-326-6868

Aaron Salkin, Director of Media Relations, aarons@patriots.com, 508-326-6870

Michael Jurovaty, Asst. Director of Media Relations, mjurovaty@patriots.com, 508-326-6187

Mark Robbins, Media Relations Coordinator, markr@patriots.com, 508-431-7175

Anne Noland, Media Relations Coordinator, annen@patriots.com, 508-431-7773



2018 REGULAR SEASON OFFENSIVE STATISTICS

WON 11, LOST 5				* RUSHING	No. Yds Avg Long TD
	TT 4		CF 070		
09/09 W 27-20	Houst			Michel	209 931 4.5 34t 6
09/16 L 20-31		acksonville	68,527		94 425 4.5 27t 5
09/23 L 10-26		etroit		C. Patterson	42 228 5.4 27 1
09/30 W 38- 7	Miami	Ĺ	65 , 878	Burkhead	57 186 3.3 12 0
10/04 W 38-24	India	anapolis	65 , 878	Edelman	9 107 11.9 20 0
10/14 W 43-40	Kansa	as City	65 , 878	Barner TM	19 71 3.7 11 0
10/21 W 38-31	at Ch	nicago	62,389	Bradv	23 35 1.5 10 2
10/29 W 25- 6		ıffalo		Dorsett	4 29 7.3 17 0
11/04 W 31-17		n Bay	65,878		4 25 6.3 11 0
		-			
L1/11 L 10-34		ennessee		Develin	6 8 1.3 2t 4
11/25 W 27-13		.Y. Jets	77,982	_	11 -87 2 0
L2/02 W 24-10	Minne	esota	65 , 878	TEAM	478 2037 4.3 34t 18
12/09 L 33-34	at Mi	Lami	66 , 087	OPPONENTS	367 1803 4.9 54t 7
12/16 L 10-17	at Pi	ittsburgh	65,280	* RECEIVING	No. Yds Avg Long TD
12/23 W 24-12	Buffa	-	65,878		87 751 8.6 42 7
12/23 W 24 12 12/30 W 38- 3	N.Y.			Edelman	74 850 11.5 36 6
12/30 W 30- 3	14 . 1 .				
		N.E.	Opp.	Gronkowski	47 682 14.5 42 3
TOTAL FIRST DOWN	NS	365	322	Gordon LG	41 737 18.0 55t 4
Rushing		131	93	Gordon TM	40 720 18.0 55t 3
Passing		206	208	Hogan	35 532 15.2 63t 3
Penalty		28	21	Dorsett	32 290 9.1 20 3
3rd Down: Made	e/Att	82/201	76/197	C. Patterson	21 247 11.8 55t 3
3rd Down Pct.		40.8	38.6	Burkhead	14 131 9.4 25 1
4th Down: Made		7/14	6/16	Develin	12 61 5.1 11 0
4th Down Pct.		50.0	37.5	Michel	7 50 7.1 13 0
POSSESSION AVG.		31:05	28:55	J. Hollister	4 52 13.0 23 0
TOTAL NET YARDS		6295	5746	D. Allen	3 27 9.0 21 0
Avg. Per Game		393.4	359.1	Brady	1 6 6.0 6 0
Total Plays		1073	1002	Hill	1 6 6.0 6 0
Avg. Per Play		5.9	5.7	TEAM	378 4405 11.7 63t 29
NET YARDS RUSHIN		2037	1803	OPPONENTS	370 4181 11.3 75t 29
		127.3	112.7	* INTERCEPTIONS	No. Yds Avg Long TD
Avg. Per Game					
Total Rushes		478	367	Harmon	4 0 0.0 0 0
NET YARDS PASSIN	NG	4258	3943	J. Jones	3 34 11.3 28 0
Avg. Per Game		266.1	246.4	Jackson	3 9 3.0 9 0
Sacked/Yards I	Lost	21/147	30/238	Gilmore	2 0 0.0 0 0
Gross Yards		4405	4181	D. McCourty	1 84 84.0 84t 1
Att./Completic	ons	574/378	605/370	Hightower	1 27 27.0 27 0
Completion Pct		65.9	61.2	Chung	1 2 2.0 2 0
Had Intercepte		11	18	Bentley	1 0 0.0 0 0
mad intercepte	-u		71/40.8	_	
PUNTS/AVERAGE		64/45.1		J. McCourty	1 0 0.0 0 0
PUNTS/AVERAGE NET PUNTING AVG.		64/39.5	71/37.2	Van Noy	1 0 0.0 0 0
PUNTS/AVERAGE NET PUNTING AVG. PENALTIES/YARDS	•	64/39.5 93/744	71/37.2 91/838	Van Noy TEAM	1 0 0.0 0 0 18 156 8.7 84t 1
PUNTS/AVERAGE NET PUNTING AVG. PENALTIES/YARDS FUMBLES/BALL LOS	•	64/39.5 93/744 11/7	71/37.2 91/838 20/10	Van Noy	1 0 0.0 0 0
PUNTS/AVERAGE NET PUNTING AVG. PENALTIES/YARDS FUMBLES/BALL LOS	•	64/39.5 93/744	71/37.2 91/838	Van Noy TEAM	1 0 0.0 0 0 18 156 8.7 84t 1
PUNTS/AVERAGE NET PUNTING AVG. PENALTIES/YARDS FUMBLES/BALL LOS	•	64/39.5 93/744 11/7	71/37.2 91/838 20/10	Van Noy TEAM OPPONENTS	1 0 0.0 0 0 18 156 8.7 84t 1 11 67 6.1 19 0
PUNTS/AVERAGE JET PUNTING AVG. PENALTIES/YARDS TUMBLES/BALL LOS OUCHDOWNS Rushing	•	64/39.5 93/744 11/7 51 18	71/37.2 91/838 20/10 36	Van Noy TEAM OPPONENTS * PUNTING	1 0 0.0 0 0 0 0 1 1 1 1 1 1 1 1 1 1 1 1
PUNTS/AVERAGE JET PUNTING AVG. PENALTIES/YARDS TOUMBLES/BALL LOS TOUCHDOWNS Rushing Passing	•	64/39.5 93/744 11/7 51 18 29	71/37.2 91/838 20/10 36 7 29	Van Noy TEAM OPPONENTS * PUNTING R. Allen TEAM	1 0 0.0 0 0 0 0 1 1 1 1 1 1 1 1 1 1 1 1
PUNTS/AVERAGE VET PUNTING AVG. PENALTIES/YARDS PUMBLES/BALL LOS TOUCHDOWNS Rushing Passing Returns	·	64/39.5 93/744 11/7 51 18 29 4	71/37.2 91/838 20/10 36 7 29	Van Noy TEAM OPPONENTS * PUNTING R. Allen TEAM OPPONENTS	1 0 0.0 0.0 0 0 0 18 156 8.7 84t 1 1 67 6.1 19 0 0 0 0 0 0 0 0 0 0 0 0 0 0 0 0 0 0
PUNTS/AVERAGE NET PUNTING AVG. PENALTIES/YARDS FUMBLES/BALL LOS FOUCHDOWNS Rushing Passing Returns * SCORE BY PERIO	·	64/39.5 93/744 11/7 51 18 29 4 Q1 Q2 Q3	71/37.2 91/838 20/10 36 7 29 0	Van Noy TEAM OPPONENTS * PUNTING R. Allen TEAM OPPONENTS * PUNT RETURNS	1 0 0 0 0 0 0 0 18 156 8 7 8 4t 1 1 1 0 0 0 0 0 0 0
PUNTS/AVERAGE NET PUNTING AVG. PENALTIES/YARDS PUMBLES/BALL LOS COUCHDOWNS Rushing Passing Returns * SCORE BY PERICE	·	64/39.5 93/744 11/7 51 18 29 4 Q1 Q2 Q3 88 157 74	71/37.2 91/838 20/10 36 7 29 0 Q4 OT PTS 117 0 436	Van Noy TEAM OPPONENTS * PUNTING R. Allen TEAM OPPONENTS * PUNT RETURNS Edelman	1
PUNTS/AVERAGE LET PUNTING AVG. PENALTIES/YARDS PUMBLES/BALL LOS OUCHDOWNS Rushing Passing Returns SCORE BY PERIC TEAM DEPONENTS	ST ODS	64/39.5 93/744 11/7 51 18 29 4 Q1 Q2 Q3 88 157 74 80 81 80	71/37.2 91/838 20/10 36 7 29 0 Q4 OT PTS 117 0 436 84 0 325	Van Noy TEAM OPPONENTS * PUNTING R. Allen TEAM OPPONENTS * PUNT RETURNS Edelman C. Jones TM	1
PUNTS/AVERAGE NET PUNTING AVG. PENALTIES/YARDS FUMBLES/BALL LOS FOUCHDOWNS Rushing Passing Returns * SCORE BY PERIC TEAM DEPONENTS	ST ODS	64/39.5 93/744 11/7 51 18 29 4 Q1 Q2 Q3 88 157 74	71/37.2 91/838 20/10 36 7 29 0 Q4 OT PTS 117 0 436	Van Noy TEAM OPPONENTS * PUNTING R. Allen TEAM OPPONENTS * PUNT RETURNS Edelman C. Jones TM	1 0 0.0 0.0 0 18 156 8.7 84t 1 11 67 6.1 19 0 No. Yds Avy Net TB In Lg B 64 2885 45.1 39.5 5 21 66 0 64 2885 45.1 39.5 5 21 66 0 71 2899 40.8 37.2 3 19 57 2 Ret FC Yds Avg Long TD 20 11 154 7.7 25 0 5 1 45 9.0 24 0 1 3 0 0.0 0 0
PUNTS/AVERAGE VET PUNTING AVG. PENALTIES/YARDS PUMBLES/BALL LOS POUCHDOWNS Rushing Passing Returns * SCORE BY PERIO PENAM PPONENTS * SCORING	· ST ODS TD-Ru-l	64/39.5 93/744 11/7 51 18 29 4 Q1 Q2 Q3 88 157 74 80 81 80 PA-Rt K-PAT	71/37.2 91/838 20/10 36 7 29 0 Q4 OT PTS 117 0 436 84 0 325 FG S PTS	Van Noy TEAM OPPONENTS * PUNTING R. Allen TEAM OPPONENTS * PUNT RETURNS Edelman C. Jones TM McCarron	1
PUNTS/AVERAGE LET PUNTING AVG. PENALTIES/YARDS PUMBLES/BALL LOS POUCHDOWNS Rushing Passing Returns ESCORE BY PERIO PENAMENTS SCORING S	. ODS TD-Ru-1 0 0	64/39.5 93/744 11/7 51 18 29 4 Q1 Q2 Q3 88 157 74 80 81 80 Pa-Rt K-PAT 0 0 49/50	71/37.2 91/838 20/10 36 7 29 0 24 OT PTS 117 0 436 84 0 325 FG S PTS 27/32 0 130	Van Noy TEAM OPPONENTS * PUNTING R. Allen TEAM OPPONENTS * PUNT RETURNS Edelman C. Jones TM McCarron TEAM	1 0 0 0 0 0 0 0 0 18 156 8 7 84t 1 1 1 67 6 1 19 0 0 0 0 0 0 0 0 0 0 0 0 0 0 0 0 0
PUNTS/AVERAGE DET PUNTING AVG. DENALTIES/YARDS DUMBLES/BALL LOS COUCHDOWNS Rushing Passing Returns ESCORE BY PERICE DEPONENTS SCORING OSTRONIS DISTRIBUTE TO THE PERICE TO	ST ODS TD-Ru-1 0 0 12 5	64/39.5 93/744 11/7 51 18 29 4 Q1 Q2 Q3 88 157 74 80 81 80 Pa-Rt K-PAT 0 0 49/50 7 0	71/37.2 91/838 20/10 36 7 29 0 Q4 OT PTS 117 0 436 84 0 325 FG S PTS 27/32 0 130 0 72	Van Noy TEAM OPPONENTS * PUNTING R. Allen TEAM OPPONENTS * PUNT RETURNS Edelman C. Jones TM McCarron TEAM OPPONENTS	$\begin{array}{c ccccccccccccccccccccccccccccccccccc$
PUNTS/AVERAGE PUNTING AVG. PENALTIES/YARDS PUMBLES/BALL LOS POUCHDOWNS Rushing Passing Returns SCORE BY PERICE PPONENTS SCOCKING	. ST ODS TD-Ru-1 0 0 12 5 6 0	64/39.5 93/744 11/7 51 18 29 4 Q1 Q2 Q3 88 157 74 80 81 80 Pa-Rt K-PAT 0 0 49/50 7 0 6 0	71/37.2 91/838 20/10 36 7 29 0 Q4 OT PTS 117 0 436 84 0 325 FG S PTS 27/32 0 130 0 72 0 36	Van Noy TEAM OPPONENTS * PUNTING R. Allen TEAM OPPONENTS * PUNT RETURNS Edelman C. Jones TM McCarron TEAM OPPONENTS * KICKOFF RETURNS	1 0 0 0 0 0 0 0 18 156 8 7 8 4t 1 1 10 67 6 1 19 0 0 0 0 0 0 0 0 0
PUNTS/AVERAGE PUNTING AVG. PENALTIES/YARDS FOUCHDOWNS Rushing Passing Returns SCORE BY PERICE PENAM PPPONENTS SOSTKOWSKI White 1 Edelman Michel	DDS TD-Ru-1 0 0 12 5 6 0 6 6 6	64/39.5 93/744 11/7 51 18 29 4 Q1 Q2 Q3 88 157 74 80 81 80 Pa-Rt K-PAT 0 0 49/50 7 0 6 0 0 0	71/37.2 91/838 20/10 36 7 29 0 Q4 OT PTS 117 0 436 84 0 325 FG S PTS 27/32 0 130 0 72 0 36 0 36	Van Noy TEAM OPPONENTS * PUNTING R. Allen TEAM OPPONENTS * PUNT RETURNS Edelman C. Jones TM McCarron TEAM OPPONENTS * KICKOFF RETURNS C. Patterson	1
PUNTS/AVERAGE NET PUNTING AVG. PENALTIES/YARDS FOUGHDOWNS Rushing Passing Returns * SCORE BY PERIO TEAM DPPONENTS * SCORING Gostkowski White Ledelman Michel C. Patterson	DDS TD-Ru-1 0 0 12 5 6 0 6 6 5 1	64/39.5 93/744 11/7 51 18 29 4 Q1 Q2 Q3 88 157 74 80 81 80 Pa-Rt K-PAT 0 0 49/50 7 0 6 0 0 0 3 1	71/37.2 91/838 20/10 36 7 29 0 Q4 OT PTS 117 0 436 84 0 325 FG S PTS 27/32 0 130 0 72 0 36 0 36 0 36	Van Noy TEAM OPPONENTS * PUNTING R. Allen TEAM OPPONENTS * PUNT RETURNS Edelman C. Jones TM McCarron TEAM OPPONENTS * KICKOFF RETURNS C. Patterson Michel	1
PUNTS/AVERAGE VET PUNTING AVG. PENALTIES/YARDS FOUCHDOWNS Rushing Passing Returns * SCORE BY PERIO FEAM DPPONENTS * SCORING Gostkowski White dichel C. Patterson Develin	DDS TD-Ru-1 0 0 0 12 5 6 0 6 6 5 1 4 4 4	64/39.5 93/744 11/7 51 18 29 4 Q1 Q2 Q3 88 157 74 80 81 80 PA-Rt K-PAT 0 0 49/50 7 0 6 0 0 0 3 1 0 0	71/37.2 91/838 20/10 36 7 29 0 Q4 OT PTS 117 0 436 84 0 325 FG S PTS 27/32 0 130 0 72 0 36 0 36 0 36 0 30 0 24	Van Noy TEAM OPPONENTS * PUNTING R. Allen TEAM OPPONENTS * PUNT RETURNS Edelman C. Jones TM McCarron TEAM OPPONENTS * KICKOFF RETURNS C. Patterson Michel Develin	1
PUNTS/AVERAGE LET PUNTING AVG. PENALTIES/YARDS LUMBLES/BALL LOS LOUCHDOWNS Rushing Passing Returns ESCORE BY PERIC LETAM	DDS TD-Ru-1 0 0 12 5 6 0 6 6 5 1	64/39.5 93/744 11/7 51 18 29 4 Q1 Q2 Q3 88 157 74 80 81 80 Pa-Rt K-PAT 0 0 49/50 7 0 6 0 0 0 3 1	71/37.2 91/838 20/10 36 7 29 0 Q4 OT PTS 117 0 436 84 0 325 FG S PTS 27/32 0 130 0 72 0 36 0 36 0 36 0 30 0 24	Van Noy TEAM OPPONENTS * PUNTING R. Allen TEAM OPPONENTS * PUNT RETURNS Edelman C. Jones TM McCarron TEAM OPPONENTS * KICKOFF RETURNS C. Patterson Michel	1
PUNTS/AVERAGE PUNTING AVG. PENALTIES/YARDS PUMBLES/BALL LOS POUCHDOWNS Rushing Passing Returns SCORE BY PERIO PENAM PEPONENTS SCORING Gostkowski White 1 delman dichel C. Patterson Pevelin Gordon LG	DDS TD-Ru-1 0 0 0 12 5 6 0 6 6 5 1 4 4 4	64/39.5 93/744 11/7 51 18 29 4 Q1 Q2 Q3 88 157 74 80 81 80 PA-Rt K-PAT 0 0 49/50 7 0 6 0 0 0 3 1 0 0	71/37.2 91/838 20/10 36 7 29 0 PTS 117 0 436 84 0 325 FG S PTS 27/32 0 130 0 72 0 36 0 36 0 36 0 30 0 24 0 24	Van Noy TEAM OPPONENTS * PUNTING R. Allen TEAM OPPONENTS * PUNT RETURNS Edelman C. Jones TM McCarron TEAM OPPONENTS * KICKOFF RETURNS C. Patterson Michel Develin	1 0 0 0 0 0 0 0 0 18 156 8.7 84t 1 1 1 67 61 19 0 0 0 0 0 0 0 0 0 0 0 0 0 0 0 0 0 0
PUNTS/AVERAGE ET PUNTING AVG. ENALTIES/YARDS PUMBLES/BALL LOS POUCHDOWNS Rushing Passing Returns ESCORE BY PERIO EAM POPONENTS SCORING OSTRONO In the Indicate of the second of the seco	DDS TD-Ru-1 0 0 12 5 6 0 6 6 5 1 4 4 4 0	64/39.5 93/744 11/7 51 18 29 4 Q1 Q2 Q3 88 157 74 80 81 80 PART K-PAT 0 0 49/50 7 0 6 0 0 0 0 0 3 1 0 0 4 0	71/37.2 91/838 20/10 36 7 29 0 Q4 OT PTS 117 0 436 84 0 325 FG S PTS 27/32 0 130 0 72 0 36 0 36 0 36 0 36 0 324 0 24 0 24	Van Noy TEAM OPPONENTS * PUNTING R. Allen TEAM OPPONENTS * PUNT RETURNS Edelman C. Jones TM McCarron TEAM OPPONENTS * KICKOFF RETURNS C. Patterson Michel Develin TEAM	1 0 0 0 0 0 0 0 18 156 8.7 84t 1 1 1 67 61 19 0 0 0 0 0 0 0 0 0 0 0 0 0 0 0 0 0 0
PUNTS/AVERAGE PUNTING AVG. PENALTIES/YARDS PUMBLES/BALL LOS POUCHDOWNS Rushing Passing Returns * SCORE BY PERIO PENAM DPPONENTS * SCORING Gostkowski White Ledelman Michel C. Patterson Develin Gordon LG Gordon TM Dorsett	DDS TD-Ru-1 0 0 0 12 5 6 0 6 6 5 1 4 4 0 3 0 3 0	64/39.5 93/744 11/7 51 18 29 4 Q1 Q2 Q3 88 157 74 80 81 80 PA-Rt K-PAT 0 0 49/50 7 0 6 0 0 0 3 1 0 0 4 0 3 0 3 0	71/37.2 91/838 20/10 36 7 29 0 Q4 OT PTS 117 0 436 84 0 325 FG S PTS 27/32 0 130 0 72 0 36 0 36 0 36 0 30 0 24 0 24 0 18 0 18	Van Noy TEAM OPPONENTS * PUNTING R. Allen TEAM OPPONENTS * PUNT RETURNS Edelman C. Jones TM McCarron TEAM OPPONENTS * KICKOFF RETURNS C. Patterson Michel Develin TEAM OPPONENTS * FIELD GOALS	1 0 0 0 0 0 0 0 0 0 18 156 8.7 84t 1 1 1 67 6.1 19 0 0 0 0 0 0 0 0 0 0 0 0 0 0 0 0 0 0
PUNTS/AVERAGE NET PUNTING AVG. PENALTIES/YARDS FUMBLES/BALL LOS FOUCHDOWNS Rushing Passing Returns * SCORE BY PERIO TEAM DPPONENTS * SCORING Gostkowski White 1 Edelman Michel C. Patterson Develin Gordon LG Gordon TM Dorsett Gronkowski	DDS TD-Ru-1 0 0 12 5 6 0 6 5 1 4 4 4 4 0 3 0 3 0 3 0	64/39.5 93/744 11/7 51 18 29 4 Q1 Q2 Q3 88 157 74 80 81 80 Pa-Rt K-PAT 0 0 49/50 7 0 6 0 0 0 3 1 0 0 4 0 3 0 3 0 3 0 3 0	71/37.2 91/838 20/10 36 7 29 0 Q4 OT PTS 117 0 436 84 0 325 FG S PTS 27/32 0 130 0 72 0 36 0 36 0 36 0 30 0 24 0 24 0 18 0 18	Van Noy TEAM OPPONENTS * PUNTING R. Allen TEAM OPPONENTS * PUNT RETURNS Edelman C. Jones TM McCarron TEAM OPPONENTS * KICKOFF RETURNS C. Patterson Michel Develin TEAM OPPONENTS * FIELD GOALS Gostkowski	1
PUNTS/AVERAGE PUNTING AVG. PENALTIES/YARDS PUNTS/AVERAGE PUNTING AVG. PENALTIES/YARDS PUNCHDOWNS Rushing Passing Returns **SCORE BY PERIC PEAM PPPONENTS **SCORING POSSTROWSKI White 1 Cidelman Michel Patterson Develin Gordon LG Gordon LG Gordon LG Gordon LG Gordon TM Dorsett Gronkowski Hogan	DDS TD-Ru-1 0 0 0 12 5 6 0 6 6 5 1 4 4 4 0 3 3 0 3 0 3 0 3 0 3 0 3 0 3 0	64/39.5 93/744 11/7 51 18 29 4 Q1 Q2 Q3 88 157 74 80 81 80 Pa-Rt K-PAT 0 0 49/50 7 0 6 0 0 0 3 1 0 0 4 0 3 0 3 0 3 0 3 0 3 0	71/37.2 91/838 20/10 36 7 29 0 Q4 OT PTS 117 0 436 84 0 325 FG S PTS 27/32 0 130 0 72 0 36 0 36 0 36 0 30 0 24 0 24 0 18 0 18 0 18	Van Noy TEAM OPPONENTS * PUNTING R. Allen TEAM OPPONENTS * PUNT RETURNS Edelman C. Jones TM McCarron TEAM OPPONENTS * KICKOFF RETURNS C. Patterson Michel Develin TEAM OPPONENTS * FIELD GOALS Gostkowski TEAM	1 0 0 0 0 0 0 0 0 18 156 8 7 84t 1 1 167 67 8 17 Lg B No. Yds Avy Net TB In Lg B 64 2885 45 1 39 5 5 21 66 0 64 2885 45 1 39 5 5 21 66 0 71 2899 40 8 37 2 3 19 57 2 Ret FC Yds Avy Long TD 20 11 154 7.7 25 0 1 65 1 45 9 0 24 0 0 0 0 0 0 0 0 0 0 0 0 0 0 0 0 0
PUNTS/AVERAGE PUNTING AVG. PENALTIES/YARDS PUMBLES/BALL LOS POUCHDOWNS Rushing Passing Returns PESAM PEPONENTS SCORE BY PERIC SCORING POSTROM PERICAN	DDS TD-Ru-1 0 0 0 12 5 6 0 6 6 5 1 4 4 4 0 3 0 3 0 3 0 0 3 0 0 2 2	64/39.5 93/744 11/7 51 18 29 4 Q1 Q2 Q3 88 157 74 80 81 80 Pa-Rt K-PAT 0 0 49/50 7 0 6 0 0 0 3 1 0 0 4 0 3 0 3 0 3 0 3 0 0 0	71/37.2 91/838 20/10 36 7 29 0 PTS 117 0 436 84 0 325 FG S PTS 27/32 0 130 0 72 0 36 0 36 0 36 0 36 0 36 0 24 0 18 0 18 0 18 0 18 0 18	Van Noy TEAM OPPONENTS * PUNTING R. Allen TEAM OPPONENTS * PUNT RETURNS Edelman C. Jones TM McCarron TEAM OPPONENTS * KICKOFF RETURNS C. Patterson Michel Develin TEAM OPPONENTS * FIELD GOALS Gostkowski TEAM OPPONENTS	1
PUNTS/AVERAGE NET PUNTING AVG. PENALTIES/YARDS FUMBLES/BALL LOS FOUCHDOWNS Rushing Passing Returns * SCORE BY PERIO FEAM DEPONENTS * SCORING Gostkowski White 1 Edelman Michel C. Patterson Develin Gordon LG Gordon TM Dorsett Gronkowski Hogan Brady Van Noy	DDS TD-Ru-1 0 0 12 5 6 0 6 6 5 1 4 4 4 0 3 0 3 0 3 0 3 0 2 2 2 0	64/39.5 93/744 11/7 51 18 29 4 Q1 Q2 Q3 88 157 74 80 81 80 Pa-Rt K-PAT 0 0 49/50 7 0 6 0 0 0 0 3 1 0 0 0 4 0 3 0 3 0 3 0 3 0 3 0 0 0 0 0 2	71/37.2 91/838 20/10 36 7 29 0 PTS 117 0 436 84 0 325 FG S PTS 27/32 0 130 0 72 0 36 0 36 0 36 0 36 0 36 0 36 0 36 0 38 0 18 0 18 0 18 0 18 0 18 0 18	Van Noy TEAM OPPONENTS * PUNTING R. Allen TEAM OPPONENTS * PUNT RETURNS Edelman C. Jones TM McCarron TEAM OPPONENTS * KICKOFF RETURNS C. Patterson Michel Develin TEAM OPPONENTS * FIELD GOALS Gostkowski TEAM OPPONENTS Gostkowski: (39G,3	1 0 0 0 0 0 0 0 18 156 8.7 84t 1 1 167 67 6.1 19 0 0
PUNTS/AVERAGE NET PUNTING AVG. PENALTIES/YARDS FUMBLES/BALL LOS TOUCHDOWNS Rushing Passing Returns * SCORE BY PERIO TEAM DIPPONENTS * SCORING Gostkowski White 1 Edelman Michel C. Patterson Develin Gordon LG Gordon TM Dorsett Gronkowski Hogan Brady Van Noy	DDS TD-Ru-1 0 0 0 12 5 6 0 6 6 5 1 4 4 4 0 3 0 3 0 3 0 0 3 0 0 2 2	64/39.5 93/744 11/7 51 18 29 4 Q1 Q2 Q3 88 157 74 80 81 80 Pa-Rt K-PAT 0 0 49/50 7 0 6 0 0 0 3 1 0 0 4 0 3 0 3 0 3 0 3 0 0 0	71/37.2 91/838 20/10 36 7 29 0 PTS 117 0 436 84 0 325 FG S PTS 27/32 0 130 0 72 0 36 0 36 0 36 0 36 0 36 0 36 0 36 0 38 0 18 0 18 0 18 0 18 0 18 0 18	Van Noy TEAM OPPONENTS * PUNTING R. Allen TEAM OPPONENTS * PUNT RETURNS Edelman C. Jones TM McCarron TEAM OPPONENTS * KICKOFF RETURNS C. Patterson Michel Develin TEAM OPPONENTS * FIELD GOALS Gostkowski TEAM OPPONENTS Gostkowski: (39G,3	1 0 0 0 0 0 0 0 18 156 8.7 84t 1 1 167 67 6.1 19 0 0
PUNTS/AVERAGE NET PUNTING AVG. PENALTIES/YARDS FUMBLES/BALL LOS FOUCHDOWNS Rushing Passing Returns * SCORE BY PERIC FEAM DPPONENTS * SCORING Gostkowski White 1 Edelman Michel C. Patterson Develin Gordon LG Gordon LG Gordon LG Gordon TM Dorsett Gronkowski Hogan Brady Van Noy Burkhead	DDS TD-Ru-1 0 0 12 5 6 0 6 6 5 1 4 4 4 0 3 0 3 0 3 0 3 0 2 2 2 0	64/39.5 93/744 11/7 51 18 29 4 Q1 Q2 Q3 88 157 74 80 81 80 Pa-Rt K-PAT 0 0 49/50 7 0 6 0 0 0 0 3 1 0 0 0 4 0 3 0 3 0 3 0 3 0 3 0 0 0 0 0 2	71/37.2 91/838 20/10 36 7 29 0 Q4 OT PTS 117 0 436 84 0 325 FG S PTS 27/32 0 130 0 72 0 36 0 36 0 36 0 36 0 30 0 24 0 24 0 18 0 18 0 18 0 18 0 18 0 18	Van Noy TEAM OPPONENTS * PUNTING R. Allen TEAM OPPONENTS * PUNT RETURNS Edelman C. Jones TM McCarron TEAM OPPONENTS * KICKOFF RETURNS C. Patterson Michel Develin TEAM OPPONENTS * FIELD GOALS Gostkowski TEAM OPPONENTS Gostkowski: (39G,3(45G) (48G,24G,39G,	1 0 0 0 0 0 0 0 18 156 8.7 84t 1 1 167 67 6.1 19 0 0
PUNTS/AVERAGE NET PUNTING AVG. PENALTIES/YARDS FOUCHDOWNS Rushing Passing Returns * SCORE BY PERIC FEAM DEPONENTS * SCORING Gostkowski White 1 Edelman Michel C. Patterson Develin Gordon LG Gordon LG Gordon LG Gordon TM Dorsett Gronkowski Hogan Brady Van Noy Burkhead D. McCourty	DDS TD-Ru-1 0 0 0 12 5 6 0 6 6 5 1 4 4 4 0 3 0 3 0 3 0 3 0 3 0 2 2 2 2 2 2 2 1 0 1 0 1 0 0	64/39.5 93/744 11/7 51 18 29 4 Q1 Q2 Q3 88 157 74 80 81 80 PPART K-PAT 0 0 49/50 7 0 6 0 0 0 3 1 0 0 0 3 1 0 0 0 3 0 3 0 3 0 3 0 3 0 0 0 0 1	71/37.2 91/838 20/10 36 7 29 0 Q4 OT PTS 117 0 436 84 0 325 FG S PTS 27/32 0 130 0 72 0 36 0 36 0 36 0 36 0 30 0 24 0 24 0 18 0 18 0 18 0 18 0 18 0 18 0 18 0 18	Van Noy TEAM OPPONENTS * PUNTING R. Allen TEAM OPPONENTS * PUNT RETURNS Edelman C. Jones TM McCarron TEAM OPPONENTS * KICKOFF RETURNS C. Patterson Michel Develin TEAM OPPONENTS * FIELD GOALS Gostkowski TEAM OPPONENTS Gostkowski: (39G,3 (45G) (48G,24G,39G,25G) (28G) (52G,52N)	1 0 0.0 0 0 0 0 18 156 8.7 84t 1 11 67 6.1 19 0 0 No. Yds Avg Net TB In Lg B 64 2885 45.1 39.5 5 21 66 0 71 2899 40.8 37.2 3 19 57 2 Ret FC Yds Avg Long TD 20 11 154 7.7 25 0 5 1 45 9.0 24 0 1 3 0 0.0 0 0 0 26 15 199 7.7 25 0 25 8 255 10.2 33 0 No. Yds Avg Long TD 23 663 28.8 95t 1 4 77 19.3 26 0 1 15 15.0 15 0 28 755 27.0 95t 1 42 1034 24.6 97 0 1 10/10 4/6 2/5 0/0 11/11 10/10 4/6 2/5 0/0 11/11 10/10 4/6 2/5 0/0 11/11 10/10 4/6 2/5 0/0 4/4 10/12 8/10 3/3 560 (54N,29G,46G) (36G) (20G) 50G,28G) (29G,48N) (42N,32G, FORM)
PUNTS/AVERAGE NET PUNTING AVG. PENALTIES/YARDS FUMBLES/BALL LOS FOUCHDOWNS Rushing Passing Returns * SCORE BY PERIC TEAM DPPONENTS * SCORING Gostkowski White 1 Edelman Michel C. Patterson Develin Gordon LG Gordon LG Gordon TM Dorsett Gronkowski Hogan Brady Van Noy Burkhead D. McCourty TEAM	DDS TD-Ru-1 0 0 0 12 5 6 0 6 6 5 1 4 4 0 3 0 3 0 3 0 3 0 2 2 2 2 2 0 0 1 0 0 51 18 2	64/39.5 93/744 11/7 51 18 29 4 Q1 Q2 Q3 88 157 74 80 81 80 Pa-Rt K-PAT 0 0 49/50 7 0 6 0 0 0 0 3 1 0 0 0 4 0 3 0 3 0 3 0 3 0 3 0 3 0 0 0 0 0 2 1 0 0 1 29 4 49/50	71/37.2 91/838 20/10 36 7 29 0 Q4 OT PTS 117 0 436 84 0 325 FG S PTS 27/32 0 130 0 72 0 36 0 36 0 36 0 36 0 30 0 24 0 24 0 18 0 18 0 18 0 18 0 18 0 18 0 12 0 12 0 6 27/32 0 436	Van Noy TEAM OPPONENTS * PUNTING R. Allen TEAM OPPONENTS * PUNT RETURNS Edelman C. Jones TM McCarron TEAM OPPONENTS * KICKOFF RETURNS C. Patterson Michel Develin TEAM OPPONENTS * FIELD GOALS Gostkowski TEAM OPPONENTS Gostkowski: (39G,3 (45G) (48G,24G,39G,4 (45G) (48G,24G,39G,36) (25G) (28G) (52G,52N) 22G) (33G) (24G) (38G	1 0 0.0 0 0 0 0 18 156 8.7 84t 1 11 67 6.1 19 0 No. Yds Avg Net TB In Lg B 64 2885 45.1 39.5 5 21 66 0 64 2885 45.1 39.5 5 21 66 0 64 2885 45.1 39.5 5 21 66 0 71 2899 40.8 37.2 3 19 57 2 Ret FC Yds Avg Long TD 20 11 154 7.7 25 0 5 1 45 9.0 24 0 1 3 0 0.0 0 0 0 26 15 199 7.7 25 0 25 8 255 10.2 33 0 No. Yds Avg Long TD 23 663 28.8 95t 1 4 77 19.3 26 0 1 15 15.0 15 0 28 755 27.0 95t 1 42 1034 24.6 97 0 1 15 15.0 15 0 0 28 755 27.0 95t 1 42 1034 24.6 97 0 1 1 10/10 4/6 2/5 0/0 11/11 10/10 4/6 2/5 0/0 11/11 10/10 4/6 2/5 0/0 11/11 10/10 4/6 2/5 0/0 4/4 10/12 8/10 3/3 3 50 (54N,29G,46G) (36G) (20G) 50G,28G) (29G) (25G,40G,38G,50N, (34G,32G) (20G,48N) (42N,32G, 1)
PUNTS/AVERAGE NET PUNTING AVG. PENALTIES/YARDS FUMBLES/BALL LOS TOUCHDOWNS Rushing Passing Returns * SCORE BY PERIC TEAM DPPONENTS * SCORING Gostkowski White 1 Edelman Michel C. Patterson Develin Gordon LG Gordon TM Dorosett Gronkowski Hogan Brady Van Noy Burkhead D. McCourty TEAM DPPONENTS 3	DDS TD-Ru-1 0 0 0 12 5 6 0 6 6 6 6 6 5 1 4 4 4 0 3 0 3 0 0 3 0 0 2 2 2 2 2 0 0 1 0 0 51 18 2 36 7 2	64/39.5 93/744 11/7 51 18 29 4 Q1 Q2 Q3 88 157 74 80 81 80 Pa-Rt K-PAT 0 0 49/50 7 0 6 0 0 0 0 3 1 0 0 0 4 0 3 0 3 0 3 0 3 0 3 0 3 0 0 0 0 2 1 0 0 1 29 4 49/50 29 0 34/34	71/37.2 91/838 20/10 36 7 29 0 Q4 OT PTS 117 0 436 84 0 325 FG S PTS 27/32 0 130 0 72 0 36 0 36 0 36 0 36 0 30 0 24 0 24 0 18 0 18 0 18 0 18 0 18 0 18 0 12 0 12 0 6 27/32 0 436	Van Noy TEAM OPPONENTS * PUNTING R. Allen TEAM OPPONENTS * PUNT RETURNS Edelman C. Jones TM McCarron TEAM OPPONENTS * KICKOFF RETURNS C. Patterson Michel Develin TEAM OPPONENTS * FIELD GOALS Gostkowski TEAM OPPONENTS Gostkowski: (39G,3 (45G) (48G,24G,39G, 25G) (28G) (52G,52N) 22G) (33G) (24G) (38G OPP: (42G,36G) (28G	1 0 0.0 0 0 0 18 156 8.7 84t 1 11 67 6.1 19 0 No. Yds Avg Net TB In Lg B 64 2885 45.1 39.5 5 21 66 0 64 2885 45.1 39.5 5 21 66 0 64 2885 45.1 39.5 5 21 66 0 71 2899 40.8 37.2 3 19 57 2 Ret FC Yds Avg Long TD 20 11 154 7.7 25 0 5 1 45 9.0 24 0 1 3 0 0.0 0 0 0 24 0 1 3 0 0.0 0 0 0 24 0 1 3 0 0.0 0 0 0 25 8 255 10.2 33 0 0 No. Yds Avg Long TD 23 663 28.8 95t 1 4 77 19.3 26 0 1 15 15.0 15 0 15 0 28 755 27.0 95t 1 42 1034 24.6 97 0 0 1 15 15.0 15 0 0 28 755 27.0 95t 1 42 1034 24.6 97 0 0 1 15 11 10/10 4/6 2/5 0/0 11/11 10/10 4/6 2/5 0/0 11/11 10/10 4/6 2/5 0/0 4/4 10/12 8/10 3/3 3 56) (54N,29G,46G) (36G) (20G) 50G,28G) (29G) (25G,40G,38G,50N,33G,32G) (20G,48N) (42N,32G,1) (38G,25G,32G,30G) () (38N,54G)
PUNTS/AVERAGE NET PUNTING AVG. PENALTIES/YARDS FUMBLES/BALL LOS FOUCHDOWNS Rushing Passing Returns * SCORE BY PERIO FEAM DEPONENTS * SCORING Gostkowski White 1 Edelman Michel C. Patterson Develin Gordon LG Gordon TM Dorsett Gronkowski Hogan Brady Van Noy Burkhead D. McCourty FEAM DEPONENTS 3 2-Pt Conv: TM 0-	DDS TD-Ru-I 0 0 12 5 6 0 6 6 5 1 4 4 0 3 0 3 0 3 0 3 0 2 2 2 0 1 0 1 0 5 1 18 2 -1, OPI	64/39.5 93/744 11/7 51 18 29 4 Q1 Q2 Q3 88 157 74 80 81 80 Pa-Rt K-PAT 0 0 49/50 7 0 6 0 0 0 0 3 1 0 0 0 4 0 3 0 3 0 3 0 3 0 3 0 3 0 3 0 3 0 0 0 0	71/37.2 91/838 20/10 36 7 29 0 Q4 OT PTS 117 0 436 84 0 325 FG S PTS 27/32 0 130 0 72 0 36 0 36 0 36 0 36 0 36 0 36 0 18 0 18 0 18 0 18 0 18 0 18 0 18 0 18	Van Noy TEAM OPPONENTS * PUNTING R. Allen TEAM OPPONENTS * PUNT RETURNS Edelman C. Jones TM McCarron TEAM OPPONENTS * KICKOFF RETURNS C. Patterson Michel Develin TEAM OPPONENTS * FIELD GOALS Gostkowski TEAM OPPONENTS Gostkowski: (39G,3 (45G) (48G,24G,39G,25G) (28G) (52G,52M) 22G) (33G) (24G) (38G OPP: (42G,36G) (28G (42G,43G,24G,30G) (1 0 0.0 0 0 0 18 156 8.7 84t 1 1 11 67 6.1 19 0 No. Yds Avg Net TB In Lg B 64 2885 45.1 39.5 5 21 66 0 64 2885 45.1 39.5 5 21 66 0 64 2885 45.1 39.5 5 21 66 0 71 2899 40.8 37.2 3 19 57 2 Ret FC Yds Avg Long TD 20 1 154 7.7 25 0 5 1 45 9.0 24 0 1 3 0 0.0 0 0 0 24 0 1 3 0 0.0 0 0 0 24 0 1 3 0 0.0 0 0 0 0 26 15 199 7.7 25 0 25 8 255 10.2 33 0 0 No. Yds Avg Long TD 23 663 28.8 95t 1 4 77 19.3 26 0 1 15 15.0 15 0 28 755 27.0 95t 1 42 1034 24.6 97 0 0 1 15 15.0 15 0 0 28 755 27.0 95t 1 42 1034 24.6 97 0 0 1 10 11 10 10 4 6 2 5 0 0 0 1 11 10 10 4 6 2 5 0 0 0 1 11 10 10 4 6 2 5 0 0 0 0 1 11 1 10 10 4 6 2 5 0 0 0 0 0 0 0 0 0 0 0 0 0 0 0 0 0 0
PUNTS/AVERAGE PUNTING AVG. PENALTIES/YARDS FUNDELS/BALL LOS FOUCHDOWNS Rushing Passing Returns * SCORE BY PERIC FEAM DPPONENTS * SCORING Gostkowski White 1 Edelman Michel C. Patterson Develin Gordon LG Gordon LG Gordon TM Dorsett Gronkowski Hogan Brady Jan Noy Burkhead D. McCourty FEAM DPPONENTS SPECIAL STORY FEAM DPPONENTS SPECIAL STORY FEAM DPPONENTS SPECIAL STORY FEAM DPPONENTS SPECIAL STORY FEAM SPECIAL STORY FEAT SPECIAL S	ODS TD-Ru-1 0 0 12 5 6 0 6 6 5 1 4 4 4 0 3 0 3 0 3 0 3 0 2 2 0 1 0 1 0 51 18 2 36 7 2 -1, OPF 7.5, Wi	64/39.5 93/744 11/7 51 18 29 4 Q1 Q2 Q3 88 157 74 80 81 80 Pa-Rt K-PAT 0 0 49/50 7 0 6 0 0 0 0 3 1 0 0 0 3 0 3 0 3 0 3 0 3 0 3 0 3 0 3 0 3	71/37.2 91/838 20/10 36 7 29 0 Q4 OT PTS 117 0 436 84 0 325 FG S PTS 27/32 0 130 0 72 0 36 0 36 0 36 0 36 0 36 0 36 0 38 0 18 0 18 0 18 0 18 0 18 0 18 0 18 0 1	Van Noy TEAM OPPONENTS * PUNTING R. Allen TEAM OPPONENTS * PUNT RETURNS Edelman C. Jones TM McCarron TEAM OPPONENTS * KICKOFF RETURNS C. Patterson Michel Develin TEAM OPPONENTS * FIELD GOALS Gostkowski TEAM OPPONENTS Gostkowski: (39G,3(45G)(48G,24G,39G,25G)(28G)(52G,52N) 22G)(33G)(24G)(38G) C42G,43G,24G,36G)(28G) C42G,43G,24G,30G)((55G,38G)(48N,39G)	1 0 0.0 0 0 0 18 156 8.7 84t 1 11 67 6.1 19 0 0
PUNTS/AVERAGE NET PUNTING AVG. PENALTIES/YARDS FUMBLES/BALL LOS FOUCHDOWNS Rushing Passing Returns * SCORE BY PERIC TEAM DPPONENTS * SCORING Gostkowski white 1 Edelman Michel C. Patterson Develin Gordon LG Gordon LG Gordon LG Gordon TM Dorsett Gronkowski Hogan Brady Van Noy Burkhead D. McCourty TEAM DPPONENTS 5 DPPONENTS 5 2-Pt Conv: TM 0- SACKS: Flowers 7 SACKS: Flowers 7 SACKS: Flowers 7 SACKS: Flowers 7	ODS TD-Ru-1 0 0 12 5 6 0 6 6 5 1 4 4 4 0 3 0 3 0 3 0 3 0 2 2 0 1 0 1 0 51 18 2 36 7 2 -1, OPF 7.5, Wi	64/39.5 93/744 11/7 51 18 29 4 Q1 Q2 Q3 88 157 74 80 81 80 Pa-Rt K-PAT 0 0 49/50 7 0 6 0 0 0 0 3 1 0 0 0 3 0 3 0 3 0 3 0 3 0 3 0 3 0 3 0 3	71/37.2 91/838 20/10 36 7 29 0 Q4 OT PTS 117 0 436 84 0 325 FG S PTS 27/32 0 130 0 72 0 36 0 36 0 36 0 36 0 36 0 36 0 38 0 18 0 18 0 18 0 18 0 18 0 18 0 18 0 1	Van Noy TEAM OPPONENTS * PUNTING R. Allen TEAM OPPONENTS * PUNT RETURNS Edelman C. Jones TM McCarron TEAM OPPONENTS * KICKOFF RETURNS C. Patterson Michel Develin TEAM OPPONENTS * FIELD GOALS Gostkowski TEAM OPPONENTS Gostkowski: (39G,3(45G)(48G,24G,39G,25G)(28G)(52G,52N) 22G)(33G)(24G)(38G) C42G,43G,24G,36G)(28G) C42G,43G,24G,30G)((55G,38G)(48N,39G)	1 0 0.0 0 0 0 18 156 8.7 84t 1 11 67 6.1 19 0 0
PUNTS/AVERAGE NET PUNTING AVG. PENALTIES/YARDS FUMBLES/BALL LOS TOUCHDOWNS Rushing Passing Returns * SCORE BY PERIO TEAM OPPONENTS * SCORING Gostkowski White 1 Edelman Michel C. Patterson Develin Gordon LG Gordon LG Gordon LG Gordon TM Dorsett Gronkowski Hogan Brady Van Noy Burkhead D. McCourty TEAM OPPONENTS 3 OPPONENTS 3 2 2-Pt Conv: TM OSACKS: Flowers 7 Butler 3, Claybo	ODS TD-Ru-1 0 0 12 5 6 0 6 6 5 1 4 4 4 0 3 0 3 0 3 0 3 0 2 2 0 1 0 1 0 51 18 2 36 7 2 -1, OPF 7.5, Wi	64/39.5 93/744 11/7 51 18 29 4 Q1 Q2 Q3 88 157 74 80 81 80 PA-Rt K-PAT 0 0 49/50 7 0 6 0 0 0 3 1 0 0 0 3 3 0 3 0 3 0 3 0 3 0 3 0 3 0 3 0	71/37.2 91/838 20/10 36 7 29 0 Q4 OT PTS 117 0 436 84 0 325 FG S PTS 27/32 0 130 0 72 0 36 0 36 0 36 0 36 0 36 0 36 0 38 0 18 0 18 0 18 0 18 0 18 0 18 0 18 0 1	Van Noy TEAM OPPONENTS * PUNTING R. Allen TEAM OPPONENTS * PUNT RETURNS Edelman C. Jones TM McCarron TEAM OPPONENTS * KICKOFF RETURNS C. Patterson Michel Develin TEAM OPPONENTS * FIELD GOALS Gostkowski TEAM OPPONENTS Gostkowski: (39G,3 (45G) (48G,24G,39G,25G) (28G) (52G,52N) 22G) (33G) (24G) (38G OPP: (42G,36G) (28G (42G,43G,24G,30G) (655G,38G) (48N,39G) 5, Gilmore 1, Guy 1	1 0 0.0 0 0 0 18 156 8.7 84t 1 11 67 6.1 19 0 19 6.1 19 0 19 64 2885 45.1 39.5 5 21 66 0 64 2885 45.1 39.5 5 21 66 0 64 2885 45.1 39.5 5 21 66 0 64 2885 45.1 39.5 5 21 66 0 71 2899 40.8 37.2 3 19 57 2 7 10 10 10 10 10 10 10 10 10 10 10 10 10
PUNTS/AVERAGE NET PUNTING AVG. PENALTIES/YARDS FUMBLES/BALL LOS TOUCHDOWNS Rushing Passing Returns * SCORE BY PERIO TEAM OPPONENTS * SCORING Gostkowski White 1 Edelman Michel C. Patterson Develin Gordon LG Gordon LG Gordon LG Gordon TM Dorsett Gronkowski Hogan Brady Van Noy Burkhead D. McCourty TEAM OPPONENTS 3 2-Pt Conv: TM SACKS: Flowers 7 Butler 3, Claybo	ODS TD-Ru-1 0 0 12 5 6 0 6 6 5 1 4 4 4 0 3 0 3 0 3 0 3 0 2 2 0 1 0 1 0 51 18 2 36 7 2 -1, OPF 7.5, Wi	64/39.5 93/744 11/7 51 18 29 4 Q1 Q2 Q3 88 157 74 80 81 80 Pa-Rt K-PAT 0 0 49/50 7 0 6 0 0 0 3 1 0 0 0 3 0 3 0 3 0 3 0 3 0 3 0 3 0 3 0 3	71/37.2 91/838 20/10 36 7 29 0 Q4 OT PTS 117 0 436 84 0 325 FG S PTS 27/32 0 130 0 72 0 36 0 36 0 36 0 36 0 30 0 24 0 24 0 18 0 18 0 18 0 18 0 18 0 12 0 6 27/32 0 436 25/29 0 325 n Noy 3.5, J. Jones 1	Van Noy TEAM OPPONENTS * PUNTING R. Allen TEAM OPPONENTS * PUNT RETURNS Edelman C. Jones TM McCarron TEAM OPPONENTS * KICKOFF RETURNS C. Patterson Michel Develin TEAM OPPONENTS * FIELD GOALS Gostkowski TEAM OPPONENTS Gostkowski: (39G, 3(45G) (48G, 24G, 39G, 25G) (28G) (52G, 52N) 22G) (33G) (24G) (38G) (42G, 43G, 43G, 42G, 43G) (42G, 43G, 42G, 43G) (42G, 43G, 42G, 43G) (42G, 43G, 42G, 43G) (42G, 43G, 43G) (42G, 43G) (42G	1 0 0.0 0 0 0 18 156 8.7 84t 1 1167 6.1 19 0 19 6.1 19 0 19 6.4 2885 45.1 39.5 5 21 66 0 64 2885 45.1 39.5 5 21 66 0 64 2885 45.1 39.5 5 21 66 0 64 2885 45.1 39.5 5 21 66 0 71 2899 40.8 37.2 3 19 57 2 8et FC Yds Avg Long TD 20 11 154 7.7 25 0 5 1 45 9.0 24 0 1 3 0 0.0 0 0 0 26 15 199 7.7 25 0 25 8 255 10.2 33 0 80 80 80 80 80 80 80 80 80 80 80 80 8
PUNTS/AVERAGE NET PUNTING AVG. PENALTIES/YARDS FUMBLES/BALL LOS TOUCHDOWNS Rushing Passing Returns * SCORE BY PERIO TEAM OPPONENTS * SCORING Gostkowski White 1 Edelman Michel C. Patterson Develin Gordon LG Gordon LG Gordon TM Dorsett Gronkowski Hogan Brady Van Noy Burkhead D. McCourty TEAM OPPONENTS 3 2-Pt Conv: TM O-SACKS: Flowers 7 Butler 3, Claybo * PASSING Brady * PASSING	ODS TD-Ru-1 0 0 12 5 6 0 6 6 5 1 4 4 4 0 3 0 3 0 3 0 3 0 2 2 0 1 0 1 0 51 18 2 36 7 2 -1, OPF 7.5, Wi	64/39.5 93/744 11/7 51 18 29 4 Q1 Q2 Q3 88 157 74 80 81 80 Pa-Rt K-PAT 0 0 49/50 7 0 6 0 0 0 0 3 1 0 0 0 4 0 3 0 3 0 3 0 3 0 3 0 3 0 3 0 0 0 0 2 1 0 0 1 29 4 49/50 29 0 34/34 2 0-1 ise 4.5, Val 5, Simon 2, Att Cm 570 3	71/37.2 91/838 20/10 36 7 29 0 Q4 OT PTS 117 0 436 84 0 325 FG S PTS 27/32 0 130 0 72 0 36 0 36 0 36 0 36 0 36 0 18 0 18 0 18 0 18 0 18 0 18 0 12 0 6 27/32 0 436 25/29 0 325 n Noy 3.5, J. Jones 1.: P Yds Cmp% 75 4355 65.:	Van Noy TEAM OPPONENTS * PUNTING R. Allen TEAM OPPONENTS * PUNT RETURNS Edelman C. Jones TM McCarron TEAM OPPONENTS * KICKOFF RETURNS C. Patterson Michel Develin TEAM OPPONENTS * FIELD GOALS Gostkowski TEAM OPPONENTS (45G) (48G, 24G, 39G, 3(45G) (48G, 24G, 39G, 22G) (33G) (24G) (38G) OPP: (42G, 36G) (28G) (42G, 43G, 24G, 30G) (655G, 38G) (48N, 39G) (55G, 38G) (58G, 3	1 0 0.0 0 0 0 18 156 8.7 84t 1 11 67 6.1 19 0 19 0 19 6.1 19 0 19 0 19 6.2 19 0 19 6.1 19 0 19 0 19 6.1 19 0 19 0 19 0 19 0 19 0 19 0 19 0 19
PUNTS/AVERAGE PUNTING AVG. PENALTIES/YARDS PUNTS/AVERAGE PUNTING AVG. PENALTIES/YARDS PUMBLES/BALL LOS PUMBLES/BALL LOS PUMBLES/BALL LOS PUMBLES/BALL LOS POUCHDOWNS Rushing Passing Returns PENAM PPPONENTS PENAM PPPONENTS PENAM POPPONENTS POPP	ODS TD-Ru-1 0 0 12 5 6 0 6 6 5 1 4 4 4 0 3 0 3 0 3 0 3 0 2 2 0 1 0 1 0 51 18 2 36 7 2 -1, OPF 7.5, Wi	64/39.5 93/744 11/7 51 18 29 4 Q1 Q2 Q3 88 157 74 80 81 80 Park K-PAT 0 0 49/50 7 0 6 0 0 0 3 1 0 0 0 3 0 3 0 3 0 3 0 3 0 3 0 3 0 0 0 0	71/37.2 91/838 20/10 36 7 29 0 Q4 OT PTS 117 0 436 84 0 325 FG S PTS 27/32 0 130 0 72 0 36 0 36 0 36 0 36 0 36 0 36 0 18 0 18 0 18 0 18 0 18 0 18 0 18 0 18	Van Noy TEAM OPPONENTS * PUNTING R. Allen TEAM OPPONENTS * PUNT RETURNS Edelman C. Jones TM McCarron TEAM OPPONENTS * KICKOFF RETURNS C. Patterson Michel Develin TEAM OPPONENTS * FIELD GOALS Gostkowski TEAM OPPONENTS Gostkowski: (39G,3 (45G) (48G,24G,39G,25G) (28G) (28G,24G,39G,25G) (28G) (55G,52N) 22G) (33G) (24G) (38G) OPP: (42G,36G) (28G) (42G,43G,24G,30G) ((55G,38G) (48N,39G) 5, Gilmore 1, Guy 1 Yds/Att TD TD% I 3 7.64 29 5.1 1 3 7.64 29 5.1 1	1 0 0.0 0 0 0 18 156 8.7 84t 1 1167 6.1 19 0 19 64 2885 45.1 39.5 5 21 66 0 64 2885 45.1 39.5 5 21 66 0 64 2885 45.1 39.5 5 21 66 0 64 2885 45.1 39.5 5 21 66 0 71 2899 40.8 37.2 3 19 57 2 8 8 5 1 45 9.0 24 0 1 3 0 0.0 0 0 0 26 15 199 7.7 25 0 25 8 255 10.2 33 0 10 50 10 10 10 10 10 10 10 10 10 10 10 10 10
UNTS/AVERAGE ET PUNTING AVG. ET PUNTING AVG. ENALTIES/YARDS UMBLES/BALL LOS OUCHDOWNS Rushing Passing Returns SCORE BY PERIC EAM PPONENTS SCORING OSTANO OST	ODS TD-Ru-1 0 0 12 5 6 0 6 6 5 1 4 4 4 0 3 0 3 0 3 0 3 0 2 2 0 1 0 1 0 51 18 2 36 7 2 -1, OPF 7.5, Wi	64/39.5 93/744 11/7 51 18 29 4 Q1 Q2 Q3 88 157 74 80 81 80 Pa-Rt K-PAT 0 0 49/50 7 0 6 0 0 0 0 3 1 0 0 0 3 0 3 0 3 0 3 0 3 0 3 0 3 0 3 0 3	71/37.2 91/838 20/10 36 7 29 0 Q4 OT PTS 117 0 436 84 0 325 FG S PTS 27/32 0 130 0 72 0 36 0 36 0 36 0 36 0 36 0 18 0 18 0 18 0 18 0 18 0 18 0 18 0 18	Van Noy TEAM OPPONENTS * PUNTING R. Allen TEAM OPPONENTS * PUNT RETURNS Edelman C. Jones TM McCarron TEAM OPPONENTS * KICKOFF RETURNS C. Patterson Michel Develin TEAM OPPONENTS * FIELD GOALS Gostkowski TEAM OPPONENTS Gostkowski: (39G,3 (45G) (48G,24G,39G,25G) (28G) (52G,52N) 22G) (33G) (24G) (38G OPP: (42G,36G) (28G (42G,43G,24G,30G) ((55G,38G) (48N,39G) 5, Gilmore 1, Guy 1 Vds/Att TD TD* I 3 7.64 29 5.1 1 3 7.64 29 5.1 1 3 7.64 29 5.1 1 3 7.64 29 5.1 1 3 7.64 29 5.1 1 3 7.64 29 5.1 1 3 7.64 29 5.1 1	1 0 0.0 0 0 0 18 156 8.7 84t 1 11 67 6.1 19 0 19 64 2885 45.1 39.5 5 21 66 0 64 2885 45.1 39.5 5 21 66 0 64 2885 45.1 39.5 5 21 66 0 71 2899 40.8 37.2 3 19 57 2 10 1 1 1 1 1 1 1 1 1 1 1 1 1 1 1 1 1
PUNTS/AVERAGE PUNTING AVG. PENALTIES/YARDS FUMBLES/BALL LOS FOUCHDOWNS Rushing Passing Returns **SCORE BY PERIO FOUCHDOWNS **SCORE BY PERIO FOUCHDOWNS **SCORING FOUCHDOWNS FOUCHDOWNS **SCORING FOUCHDOWNS FO	ODS TD-Ru-1 0 0 12 5 6 0 6 6 5 1 4 4 4 0 3 0 3 0 3 0 3 0 2 2 0 1 0 1 0 51 18 2 36 7 2 -1, OPF 7.5, Wi	64/39.5 93/744 11/7 51 18 29 4 Q1 Q2 Q3 88 157 74 80 81 80 Pa-Rt K-PAT 0 0 49/50 7 0 6 0 0 0 0 3 1 0 0 0 3 0 3 0 3 0 3 0 3 0 3 0 3 0 3 0 3	71/37.2 91/838 20/10 36 7 29 0 Q4 OT PTS 117 0 436 84 0 325 FG S PTS 27/32 0 130 0 72 0 36 0 36 0 36 0 36 0 36 0 36 0 18 0 18 0 18 0 18 0 18 0 18 0 18 0 18	Van Noy TEAM OPPONENTS * PUNTING R. Allen TEAM OPPONENTS * PUNT RETURNS Edelman C. Jones TM McCarron TEAM OPPONENTS * KICKOFF RETURNS C. Patterson Michel Develin TEAM OPPONENTS * FIELD GOALS Gostkowski TEAM OPPONENTS Gostkowski: (39G, 3 (45G) (48G, 24G, 39G, 25G) (28G) (52G, 52N) 22G) (33G) (24G) (38G) (24G, 43G, 24G, 30G) (65G, 38G) (48N, 39G) 5, Gilmore 1, Guy 1 Yds/Att TD TD* I 3 7.64 29 5.1 1 21.50 0 0.0 0 3.50 0 0.0 0 7.67 29 5.1 1	1 0 0.0 0 0 0 18 156 8.7 84t 1 11 67 6.1 19 0 19 10 10 19 10 10 19 10 10 19 10 10 19 10 10 10 10 10 10 10 10 10 10 10 10 10

WWW.PATRIOTS.COM

@PATRIOTS



2018 REGULAR SEASON DEFENSIVE STATISTICS

PLAYER	T	ACKLI	ES		SACKS		IN	TERCE	PTIO	NS		FUM	BLES			SP	. TEA	MS	
Name	Ιπ	UT	Α	S	Yds	QH	Int	Yds	TD	PD	FF	FR	Yds	TD	π	UT	Α	FF	FR
Kyle Van Noy	90	56	34	3.5	28.0	10	1	0	0	2	1	2	46	1	3	1	2	0	0
Patrick Chung	80	51	29	0.5	5.0	2	1	2	0	3	0	1	0	0	3	1	2	0	0
Devin McCourty	75	53	22	0.0	0.0	0	1	84	1	4	1	2	14	0	5	4	1	0	0
Jason McCourty	68	53	15	0.0	0.0	0	1	0	0	10	1	0	0	0	2	1	1	0	0
Elandon Roberts	66	32	34	1.0	7.0	2	0	0	0	4	0	0	0	0	2	1	1	0	0
Lawrence Guy	60	25	35	1.0	9.0	11	0	0	0	0	1	0	0	0	0	0	0	0	0
Trey Flowers	56	32	24	7.5	60.0	21	0	0	0	2	3	0	0	0	0	0	0	0	0
Jonathan Jones	50	39	11	1.5	11.0	2	3	34	0	7	1	0	0	0	6	5	1	0	0
Dont'a Hightower	50	25	25	1.0	9.0	6	1	27	0	1	0	1	0	0	0	0	0	0	0
Stephon Gilmore	45	40	5	1.0	7.0	1	2	0	0	20	2	1	0	0	0	0	0	0	0
Malcom Brown	38	19	19	0.0	0.0	1	0	0	0	0	0	1	0	0	0	0	0	0	0
Duron Harmon	37	31	6	0.0	0.0	1	4	0	0	4	0	1	4	0	0	0	0	0	0
Deatrich Wise Jr.	29	15	14	4.5	25.5	14	0	0	0	0	0	0	0	0	0	0	0	0	0
J.C. Jackson	24	22	2	0.0	0.0	0	3	9	0	6	0	0	0	0	0	0	0	0	0
Danny Shleton	21	10	11	0.0	0.0	1	0	0	0	0	0	0	0	0	0	0	0	0	0
John Simon	18	8	10	2.0	18.0	3	0	0	0	0	0	0	0	0	0	0	0	0	0
Adam Butler	17	8	9	3.0	22.0	3	0	0	0	1	1	0	0	0	0	0	0	0	0
Ja'Whaun Bentley	13	8	5	0.0	0.0	1	1	0	0	1	0	0	0	0	1	1	0	0	0
Adrian Clayborn	11	8	3	2.5	26.5	12	0	0	0	0	1	0	0	0	0	0	0	0	0
Eric Rowe	9	8	1	0.0	0.0	0	0	0	0	1	0	0	0	0	0	0	0	0	0
Keionta Davis	7	5	2	0.0	0.0	2	0	0	0	0	0	0	0	0	0	0	0	0	0
Keion Crossen	7	7	0	0.0	0.0	0	0	0	0	0	0	0	0	0	7	7	0	0	0
Nicholas Grigsby	4	3	1	0.0	0.0	1	0	0	0	0	0	0	0	0	6	4	2	0	0
Derek Rivers	2	2	0	1.0	10.0	1	0	0	0	0	0	0	0	0	0	0	0	0	0
Cyrus Jones	1	0	1	0.0	0.0	0	0	0	0	0	0	0	0	0	0	0	0	0	0
Obi Melifonwu	1	1	0	0.0	0.0	0	0	0	0	0	0	0	0	0	2	2	0	0	0
Ufomba Kamalu	1	0	1	0.0	0.0	0	0	0	0	0	0	0	0	0	0	0	0	0	0
Albert McClellan	1	1	0	0.0	0.0	0	0	0	0	0	0	1	0	0	1	0	1	0	0
Brandon King	0	0	0	0.0	0.0	0	0	0	0	0	0	0	0	0	12	8	4	0	0
Joe Cardona	0	0	0	0.0	0.0	0	0	0	0	0	0	0	0	0	1	1	0	0	0
James Develin	0	0	0	0.0	0.0	0	0	0	0	0	0	0	0	0	4	2	2	1	0
Chris Hogan	0	0	0	0.0	0.0	0	0	0	0	0	0	0	0	0	1	1	0	0	0
Nate Ebner	0	0	0	0.0	0.0	0	0	0	0	0	0	0	0	0	13	4	9	0	0
Cordarrelle Patterson	0	0	0	0.0	0.0	0	0	0	0	0	0	0	0	0	1	1	0	1	0
Dwayen Allen	0	0	0	0.0	0.0	0	0	0	0	0	0	0	0	0	1	1	0	0	0
Ryan Allen	0	0	0	0.0	0.0	0	0	0	0	0	0	0	0	0	1	0	0	0	0
Matthew Slater	0	0	0	0.0	0.0	0	0	0	0	0	0	0	0	0	11	7	4	0	0
Jacob Hollister	0	0	0	0.0	0.0	0	0	0	0	0	0	0	0	0	1	1	0	0	0
Rex Burkhead	0	0	0	0.0	0.0	0	0	0	0	0	0	0	0	0	2	1	1	0	0
Geneo Grissom	0	0	0	0.0	0.0	0	0	0	0	0	0	0	0	0	1	0	1	0	0
ĺ	881	562	319	30.0	238.0	95	18	156	1	66	12	10	64	1	87	54	32	2	0

FUMBLES -	· LOST	(11-7)	
			Own	
	No.	Lost	Rec	O.B.
David Andrews	0	0	2	0
Tom Brady	4	2	0	0
Rex Burkhead	2	1	0	0
Julian Edelman	1	0	1	0
Rob Gronkowski	1	1	0	0
Chris Hogan	0	0	1	0
Riley McCarron	1	1	0	0
Sony Michel	1	1	0	0
Cordarrelle Patterson	1	1	0	0
·	11	7	4	0

KEY						
TT-Total Tackles	Int/Yds-Interceptions/Yards Returned					
UT- Unassisted Tackles	PD-Passes Defensed					
A-Assisted Tackles	FF-Forced Fumbles					

BLOCKED KICKS								
	ΧP	FG	Р					
Dont'a Hightower	0	0	1					
Albert McClellan	0	0	1					
Totals	0	0	2					

MISC. OFFENSIVE STATS										
	Tkl	Ast	FF	FR						
Tom Brady	1	0	0	0						
Rex Burkhead	1	0	0	0						
Marcus Cannon	1	0	0	0						
James Develin	2	0	0	0						
Phillip Dorsett	1	0	0	0						
Julian Edelman	3	1	0	0						
Rob Gronkowski	1	1	0	0						
Chris Hogan	1	0	0	0						
Sony Michel	2	0	0	0						
C. Patterson	1	0	0	0						
LaAdrian Waddle	1	0	0	0						
James White	1	0	0	0						
	16	2	0	0						



NEW ENGLAND PATRIOTS 2018 STATS PACK PATRIOTS PARTICIPATION

Player	3	Re	gular	Sea						IIC.											
Mem. Palmonne	Dlaver	۾	ပ္ပ	NP	A	noı	ΑX	Ē	ΙΙ	ND	ပ္ပ	보	Į,	99	N N	Ξ	Z	IIA	Ļ	Į,	CYN
Alen, Dewysere	riayei	١	9		н	=	l		2	H	×		l	9	ı	1	2	ı		-	Z
Andrews, Dawled	Allen, Dwayne	13	8	0	3	TE			TE	sub	sub		_	TE			Х			TE	TE
Barner, Kenjorn 5 0 0 0 2 2 0 0 1. Ex				_		sub	sub	sub	sub	sub	sub	aub	sub	sub	sub	sub	sub	sub	sub	sub	sub
Bentley, In-What 3						С		С	С	С	С	С	С	С		С	С	С	С	С	С
Brady Tom	· ,	_	_	_			_		sub		sub	sub	sub	sub	Х						
Sevent Freet 16	-			-		_	_		0.0												0.0
Service of Records Service				_	_		_	_					_				_				QB
Barker Addam 16 0 0 0 0 0 0 0 0 0 0 0 0 0 0 0 0 0 0 0			_	-														_	1		DT LT
Suffer Add Add			_		_				LI	LI	LI	LI	LI	LI	LI	LI			_		sub
Cannon, Mercus 13 13 0 0 0 3 8 177 X 171 RT 1 RT 1 RT 1 RT 1 X X 171 RT 1 RT 1 RT 1 X X 2 X 171 RT 1 RT 1 RT 1 X X 2 X 171 RT 1 RT 1 RT 1 RT 1 X X 2 X 171 RT 1 RT 1 RT 1 RT 1 RT 1 X X 2 X 171 RT 1 RT 1 RT 1 RT 1 X X 2 X 171 RT 1 RT 1 RT 1 RT 1 X X 2 X 171 RT 1 RT 1 RT 1 RT 1 X X 2 X 171 RT 1 RT 1 RT 1 RT 1 X X 2 X 171 RT 1 RT 1 RT 1 RT 1 X X 2 X 171 RT 1 RT 1 RT 1 RT 1 X X 2 X 171 RT 1 RT 1 RT 1 X X 2 X 171 RT 1 RT 1 RT 1 X X 2 X 171 RT 1 RT 1 RT 1 X X 2 X 171 RT 1 RT 1 RT 1 X X 2 X 171 RT 1 RT 1 X X 2 X 171 RT 1 RT 1 X X 2 X 171 RT 1 RT 1 X X 2 X 171 RT 1 RT 1 X X 2 X 171 RT 1 RT 1 X X 2 X 171 RT 1 RT 1 X X 2 X 171 RT 1 RT 1 X X 1 X X 1 X X 1 X X X X X X X X X				_			_		sub	sub	sub	sub	sub	sub	sub	sub			-		sub
Cardona, Jose						_		_	_								_			_	RT
Cayborn, Actrian	Cardona, Joe	16	0	0	0		_	-	_								_		1		sub
Coleman, Crorey O O O O O O O O O O O O O O O O O O O	Chung, Patrick	15	14	0	1	S	S	Х	S	S	S	S	S	S	S	S	S	sub	S	S	S
Crossen, Kelon Cote Cote (Cote	Clayborn, Adrian	14	1	0	2	sub	sub	RE	sub	sub	sub	sub	sub	sub	sub	sub	sub	sub	sub	Χ	Χ
Coston Colle	Coleman, Corey	0	0	0			Χ														
Davison, Duke Jr. 0						Χ	_	sub		sub	sub	sub	sub	_	Χ	sub	Χ	Χ	sub	sub	sub
Develin, James	·		_																		
Development			_			sub	RE	sub	X	X	Х	X	sub	RE	RE	_	_	_	-		X
Dorsett_Phillip			_	_		FF									I - ·				-		X
Edelman, Julian						_															FB
Edelman, Julian				_															1		sub
Ferentz, James			_	-		Sub	Sub	Sub	Sub	_		_	_	_	_		_	_			sub
Flowers, Trey				-						VVIX	VVIC	VVIX	VVIX								X
Gilmore, Stephon				_		LE	LE	Х	LE	LE	LE	LE	LE	_	_		_	_	_	_	LE
Gorskowski, Stephen 16 0 0 0 0 0 sub	7	16	16	0	0								_	_			-		1		RCB
Grigsby, Nicholas	Gordon, Josh	11	11	0	1			Х		WR	WR	WR	WR	WR	WR	WR	WR	WR	_		
Grissom, Geneo	Gostkowski, Stephen				0	sub	sub	sub	sub	sub	sub	sub	sub	sub	sub	sub	sub	sub	sub	sub	sub
Gronkowski, Rob	Grigsby, Nicholas		_	_		sub	sub	sub	sub	sub	sub	sub	sub	Χ	sub						
Guy, Lawrence						_			_				_				_				
Harsen, Chad							_	_								_			-		sub
Harmon, Duron	,			_			DT	DT	DT	DT	DT	DT	DT	sub	DT	DT	DT	DT	DT	DT	DT
Hightower, Dont'a	*			_			- vila	-				- D-D							DD		DD
Hill, Jeremy 1 0 0 0 0 Sub	<u> </u>		_	_														_	-		DB
Hogan, Chris		_		_			LB	LB	LB	LB	LB	LB		LB	LB	LB	LLB	LLB	LB	LB	LB
Hollister, Jacob 8			-	-			suh	W/R	suh	WR	WR	suh	suh	WR	suh	WR	suh	suh	suh	WR	WR
Holyer, Brian 5 0 11 0 0 0 0 0 0 0					_										_		_		_		X
Jackson, J.C. 13 5 0 3 X X sub sub xb sub		5	0	11	0									_			_		-		sub
Jones, Cyrus	Humber, Ramon	6	0	0	0													_	-		sub
Jones, Jonathan	Jackson, J.C.	13	5	0	3	Χ	Χ	sub	sub	sub	Χ	sub	sub	sub	sub	sub	DB	DB	DB	LCB	LCB
Ufomba Kamalu	Jones, Cyrus	2	_	-				sub	sub	Χ											
Karras, Ted	*					DB	sub	sub	DB	DB	DB	sub	sub	DB	sub	sub	sub	sub	sub	sub	sub
King, Brandon 15 0 0 1 sub			_	_																	
Mason, Shaq 14 14 0 2 RG RB RB RB RB Sub Sub <td></td> <td>_</td> <td>_</td> <td></td> <td>_</td> <td></td> <td></td> <td>sub</td>		_	_															_			sub
McCarron, Riley 1 0 0 0 sub McClellan, Albert 7 0 0 0 0 S	0	_	_																		sub
McClellan, Albert 7 0 0 0 0 S	<u> </u>	_	_	_		_	RG	RG	RG	RG	RG	RG	RG	X	X	RG	RG	RG	RG	RG	RG
McCourty, Devin 16 16 0 0 S						Sub									suh	suh	suh	suh	suh	suh	sub
McCourty, Jason 16 12 0 0 sub sub LCB L	· · · · · · · · · · · · · · · · · · ·		_			ς.	S	S	S	S	S	S	S	S	_		_	_	_	_	S
Melifonwu, Obi 2 0 1 4 Image: Control of the con									_				_		_		_	_		_	
Michel, Sony 13 8 0 3 X sub RB RB sub RB RB X X Sub RB		2	0	1	4													_			X
Rivers, Derek 6 0 0 10 X X S sub X X Sub Sub Sub Sub Sub X X X X X X X X X X X X X X X X X X X	Michel, Sony	13	8	0	3	Х	sub	RB	RB	sub	RB	RB	Х	Х							RB
Roberts, Elandon 16 11 0 0 sub LB	Patterson, Cordarrelle	15	5	0	1	WR	sub	sub	sub	sub	sub	WR	RB	sub	RB	sub	sub	WR	sub	sub	Χ
Rowe, Eric 4 2 0 4 LCB LCB X X sub sub X Schwenke, Brian 3 0 0 6 X X X sub sub sub X Sub	Rivers, Derek	6	0	0	10	Χ	Χ	sub	Χ	Χ	sub	sub	sub	sub	Χ	Χ	Χ	Χ	Χ	Χ	sub
Schwenke, Brian 3 0 0 6 X X x sub sub xub x X X X X x		_		_	0	sub	LB	LB	LB	LB	LB	LB	LB	sub	sub	LB	LB	LB	sub	LB	sub
Shelton, Danny 13 1 0 3 sub																					
Simon, John 11 2 0 2 Image: state of the properties of the propert		_	_	_													T				
Slater, Matther 16 0 0 0 sub su		_				sub	sub	sub													sub
Thuney, Joe 16 16 0 0 LG			_	_		CL III	CL.II-	C1.15													sub
Tobin, Matt 0 0 0 0 2		_	_												i						sub
Van Noy, Kyle 16 16 0 0 LB			_	_		LG	LG	LG	LLG	LG	LG	LG	LLG	LU			LG	LG	LLG	LG	LG
Waddle, LaAdrian 16 3 0 0 sub RT sub sub sub sub RT RT sub sub<						J R	I R	IR	ΙR	IR	IR	IR	ΙR	IR			ΙR	IR	IR	I R	LB
White, James 16 3 0 0 sub			_																		sub
Wise, Deatrich Jr. 16 5 0 0 sub sub sub sub sub sub sub sub sub RE DT DT sub sub sub sub RE			_									_	_								sub
		_										_									RE
1/20 00/2 TO TTE	Totals	723		13	112									· · ·							

X - inactive / CAPS - starters / sub - played / dnp - did not play / PS - Practice Squad

KEY:

Not on active roster



NEW ENGLAND PATRIOTS 2018 STATS PACK GAME-BY-GAME STARTERS

					2018 OFFEN	SIVE STARTE	RS BY GAME					
Date 0	pponent	WR	LT	LG	С	RG	RT	TE	WR	QB	RB	TE
09/09	Houston	C. Patterson	T. Brown	J. Thuney	D. Andrews	S. Mason	M. Cannon	R. Gronkowski	J. Develin (FB)	T. Brady	R. Burkhead	D. Allen
09/16 at	Jacksonville	J. Hollister (TE)	T. Brown	J. Thuney	D. Andrews	S. Mason	L. Waddle	R. Gronkowski	P. Dorsett	T. Brady	R. Burkhead	D. Allen
09/23 at	Detroit	C. Hogan	T. Brown	J. Thuney	D. Andrews	S. Mason	M. Cannon	R. Gronkowski	P. Dorsett	T. Brady	S. Michel	J. Develin (FB)
09/30	Miami	J. Gordon	T. Brown	J. Thuney	D. Andrews	S. Mason	M. Cannon	R. Gronkowski	J. Develin (FB)	T. Brady	S. Michel	J. Develin (FB)
10/04	Indianapolis	J. Gordon	T. Brown	J. Thuney	D. Andrews	S. Mason	M. Cannon	R. Gronkowski	J. Edelman	T. Brady	J. White	C. Hogan (WR)
10/14	Kansas City	J. Gordon	T. Brown	J. Thuney	D. Andrews	S. Mason	M. Cannon	R. Gronkowski	J. Edelman	T. Brady	S. Michel	C. Hogan (WR)
10/21 at	Chicago	J. Gordon	T. Brown	J. Thuney	D. Andrews	S. Mason	L. Waddle	D. Allen	J. Edelman	T. Brady	S. Michel	C. Patterson (WR)
10/29 at	Buffalo	J. Gordon	T. Brown	J. Thuney	D. Andrews	S. Mason	L. Waddle	R. Gronkowski	J. Edelman	T. Brady	C. Patterson	J. Develin (FB)
11/04	Green Bay	J. Gordon	T. Brown	J. Thuney	D. Andrews	T. Karras	M. Cannon	D. Allen	J. Edelman	T. Brady	J. White	C. Hogan (WR)
11/11 at	Tennessee	J. Gordon	T. Brown	J. Thuney	D. Andrews	T. Karras	M. Cannon	D. Allen	J. Edelman	T. Brady	J. White	C. Patterson (RB)
11/25 at	N.Y. Jets	J. Gordon	T. Brown	J. Thuney	D. Andrews	S. Mason	M. Cannon	R. Gronkowski	J. Edelman	T. Brady	S. Michel	C. Hogan (WR)
12/02	Minnesota	J. Gordon	T. Brown	J. Thuney	D. Andrews	S. Mason	M. Cannon	R. Gronkowski	J. Edelman	T. Brady	S. Michel	J. Develin (FB)
12/09 at	Miami	J. Gordon	T. Brown	J. Thuney	D. Andrews	S. Mason	M. Cannon	R. Gronkowski	J. Edelman	T. Brady	S. Michel	C. Patterson (WR)
12/16 at	Pittsburgh	J. Gordon	T. Brown	J. Thuney	D. Andrews	S. Mason	M. Cannon	R. Gronkowski	J. Edelman	T. Brady	R. Burkhead	J. Develin (FB)
12/23	Buffalo	C. Hogan	T. Brown	J. Thuney	D. Andrews	S. Mason	M. Cannon	D. Allen	J. Edelman	T. Brady	R. Burkhead	J. Develin (FB)
12/30	N.Y. Jets	C. Hogan	T. Brown	J. Thuney	D. Andrews	S. Mason	M. Cannon	D. Allen	J. Edelman	T. Brady	S. Michel	J. Develin (FB)
						NSIVE STARTER						
	pponent	LE	DT	DT	RE	LB	LB	LB	LCB	RCB	S	S
09/09	Houston	T. Flowers	L. Guy	M. Brown	J. Bentley (LB)	D. Hightower	K. Van Noy	J. Jones (DB)	E. Rowe	S. Gilmore	P. Chung	D. McCourty
09/16 at		T. Flowers	L. Guy	M. Brown	K. Davis	D. Hightower	K. Van Noy	E. Roberts	E. Rowe	S. Gilmore	P. Chung	D. McCourty
09/23 at		J. Bentley (LB)	L. Guy	M. Brown	A. Clayborn	D. Hightower	K. Van Noy	E. Roberts	J. McCourty	S. Gilmore	D. Harmon	D. McCourty
09/30	Miami	T. Flowers	L. Guy	M. Brown	D. Hightower (LB)	E. Roberts	K. Van Noy	J. Jones (DB)	J. McCourty	S. Gilmore	P. Chung	D. McCourty
10/04	Indianapolis	T. Flowers	L. Guy	M. Brown	D. Hightower (LB)	E. Roberts	K. Van Noy	J. Jones (DB)	J. McCourty	S. Gilmore	P. Chung	D. McCourty
10/14	Kansas City	T. Flowers	L. Guy	D. Shelton	D. Hightower (LB)	E. Roberts	K. Van Noy	J. Jones (DB)	J. McCourty	S. Gilmore	P. Chung	D. McCourty
10/21 at		T. Flowers	L. Guy	M. Brown	D. Hightower (LB)	E. Roberts	K. Van Noy	D. Harmon (DB)	J. McCourty	S. Gilmore	P. Chung	D. McCourty
10/29 at		T. Flowers	L. Guy	M. Brown	D. Wise	E. Roberts	K. Van Noy	J. Simon	J. McCourty	S. Gilmore	P. Chung	D. McCourty
11/04	Green Bay	T. Flowers	D. Wise	M. Brown	K. Davis	D. Hightower	K. Van Noy	J. Jones (DB)	J. McCourty	S. Gilmore	P. Chung	D. McCourty
11/11 at		T. Flowers	L. Guy	D. Wise	K. Davis	D. Hightower	K. Van Noy	D. Harmon (DB)	J. McCourty	S. Gilmore	P. Chung	D. McCourty
					J. Simon	D. Hightower	K. Van Nov	E. Roberts	J. McCourty	S. Gilmore	P. Chung	D. McCourty
11/25 at		T. Flowers	L. Guy	M. Brown								
12/02	Minnesota	T. Flowers	L. Guy	M. Brown	D. Hightower (LB)	E. Roberts	K. Van Noy	J. Jackson (DB)	J. McCourty	S. Gilmore	P. Chung	D. McCourty
12/02 12/09 at	Minnesota : Miami	T. Flowers T. Flowers	L. Guy L. Guy	M. Brown M. Brown	D. Hightower (LB) D. Hightower (LB)	E. Roberts E. Roberts	K. Van Noy K. Van Noy	J. Jackson (DB) J. Jackson (DB)	J. McCourty	S. Gilmore S. Gilmore	P. Chung D. Harmon	D. McCourty D. McCourty
12/02 12/09 at 12/16 at	Minnesota : Miami : Pittsburgh	T. Flowers T. Flowers T. Flowers	L. Guy L. Guy L. Guy	M. Brown M. Brown M. Brown	D. Hightower (LB) D. Hightower (LB) D. Hightower (LB)	E. Roberts E. Roberts K. Van Noy	K. Van Noy K. Van Noy J. Jackson (DB)	J. Jackson (DB) J. Jackson (DB) D. Harmon (DB)	J. McCourty J. McCourty	S. Gilmore S. Gilmore S. Gilmore	P. Chung D. Harmon P. Chung	D. McCourty D. McCourty D. McCourty
12/02 12/09 at	Minnesota : Miami	T. Flowers T. Flowers	L. Guy L. Guy	M. Brown M. Brown	D. Hightower (LB) D. Hightower (LB)	E. Roberts E. Roberts	K. Van Noy K. Van Noy	J. Jackson (DB) J. Jackson (DB)	J. McCourty	S. Gilmore S. Gilmore	P. Chung D. Harmon	D. McCourty D. McCourty



2018 NEW ENGLAND PATRIOTS ROSTER AS OF JANUARY 7, 2019

				ΔΙ ΡΗ	ABETICAL	ROS		NOAK1 7, 2013
#	NAME	POS	НТ	WT	BORN	YR	COLLEGE	H.S. HOMETOWN
83	Allen, Dwayne	TE	6-3	265	2/24/1990	7	Clemson	Fayetteville, N.C.
6	Allen, Ryan	P	6-2	220	2/28/1990	6	Louisiana Tech	Salem. Ore.
60	Andrews, David	C	6-3	300	7/10/1992	4	Georgia	Johns Creek, Ga.
12	Brady, Tom	QB	6-4	225	8/3/1977	19	Michigan	San Mateo, Calif.
90	Brown, Malcom	DL	6-2	320	2/2/1994	4	Texas	Brenham, Texas
77	Brown, Trent	OL	6-8	380	4/13/1993	4	Florida	Albany, Ga.
34	Burkhead, Rex	RB	5-10	215	7/2/1990	6	Nebraska	Plano, Texas
70	Butler, Adam	DL	6-5	300	4/12/1994	2	Vanderbilt	Duncanville, Texas
61	Cannon, Marcus	OL	6-6	335	5/6/1988	8	Texas Christian	Odessa, Texas
49	Cardona, Joe	LS	6-3	245	4/16/1992	4	Navv	El Caion, Calif.
23	Chung, Patrick	S	5-11	215	8/19/1987	10	Oregon	Rancho Cucamonga, Calif.
94	-	DE	6-3			8	lowa	-
35	Clayborn, Adrian	DB	5-10	280	7/6/1988	R	Western Carolina	St. Louis, Mo.
	Crossen, Keion			185	4/17/1996			Garysburg, N.C.
58	Davis, Keionta	DL	6-4	280	3/1/1994	2	Tennessee-Chattanooga	Chattanooga, Tenn.
29	Dawson Jr., Duke	DB	5-10	198	10/13/1995	R	Florida	Cross City, Fla.
46	Develin, James	FB	6-3	255	7/23/1988	6	Brown	Gilbertsville, Pa.
13	Dorsett, Phillip	WR	5-10	192	1/5/1993	4	Miami (Fla.)	Ft. Lauderdale, Fla.
43	Ebner, Nate	DB	6-0	215	12/14/1988	7	Ohio State	Dublin, Ohio
11	Edelman, Julian	WR	5-10	198	5/22/1986	10	Kent State	Redwood City, Calif.
66	Ferentz, James	OL	6-2	300	6/5/1989	3	lowa	Iowa City, Iowa
98	Flowers, Trey	DL	6-2	265	8/16/1993	4	Arkansas	Huntsville, Ala.
24	Gilmore, Stephon	CB	6-1	202	9/19/1990	7	South Carolina	Rock Hill, S.C.
3	Gostkowski, Stephen	K	6-1	215	1/28/1984	13	Memphis	Madison, Miss.
87	Gronkowski, Rob	TE	6-6	268	5/14/1989	9	Arizona	Pittsburgh, Pa.
93	Guy, Lawrence	DL	6-4	315	3/17/1990	8	Arizona State	Las Vegas, Nev.
21	Harmon, Duron	DB	6-1	205	1/24/1991	6	Rutgers	Magnolia, Del.
54	Hightower, Dont'a	LB	6-3	260	3/12/1990	7	Alabama	Lewisburg, Tenn.
15	Hogan, Chris	WR	6-1	210	10/24/1987	6	Monmouth	Wykoff, N.J.
47	Hollister, Jacob	TE	6-4	245	11/18/1993	2	Wyoming	Bend, Ore.
2	Hoyer, Brian	QB	6-2	216	10/13/1985	10	Michigan State	North Olmsted, Ohio
50	Humber, Ramon	LB	5-11	232	8/10/1987	10	North Dakota State	Brooklyn, Park, Min.
27	Jackson, J.C.	DB	6-1	198	11/17/1995	R	Maryland	Immokalee, Fla.
31	Jones, Jonathan	DB	5-10	190	9/20/1993	3	Auburn	Carrollton, Ga.
97	Kamalu, Ufomba	DL	6-6	295	11/2/1992	3	Miami (Fla.)	Fayetteville, Ga.
75	Karras, Ted	OL	6-4	305	3/15/1993	3	Illinois	Indianapolis, Ind.
36	King, Brandon	LB	6-2	220	6/8/1993	4	Auburn	Alabaster, Ala.
69	Mason, Shaq	OL	6-1	310	8/28/1993	4	Georgia Tech	Columbia, Tenn.
59	McClellan, Albert	LB	6-2	235	6/4/1986	8	Marshall	Lakelland, Fla.
32	McCourty, Devin	DB	5-10	195	8/13/1987	9	Rutgers	Montvale, N.J.
30	McCourty, Jason	CB	5-11	195	8/13/1987	10	Rutgers	Montvale, N.J.
22	Melifonwu, Obi	DB	6-4	224	4/5/1994	2	Connecticut	Grafton, Mass.
26	Michel, Sony	RB	5-11	215	2/17/1995	R	Georgia	Plantation, Fla.
84	Patterson, Cordarrelle	WR	6-2	228	3/17/1991	6	Tennessee	Rock Hill, S.C.
95	Rivers, Derek	DE	6-5	250	5/9/1994	2	Youngstown State	Kinston, N.C.
52	Roberts, Elandon	LB	6-0	238	4/22/1994	3	Houston	Port Arthur, Texas
71	Shelton, Danny	DL	6-2	345	8/20/1993	4	Washington	Auburn, Wash.
55	Simon, John	DE	6-2	260	10/14/1990	6	Ohio State	Youngstown, OHIO
18	Slater, Matthew	WR	6-0	205	9/9/1985	11	UCLA	Anaheim, Calif.
62	Thuney, Joe	OL	6-5	308	11/18/1992	3	North Carolina State	Centerville, Ohio
53	Van Noy, Kyle	LB	6-3	250	3/26/1991	5	Brigham Young	Reno, Nev.
68	Waddle, LaAdrian	OL	6-6	315	7/21/1991	6	Texas Tech	Columbus, Texas
28	White, James	RB	5-10	205	2/3/1992	5	Wisconsin	Ft. Lauderdale, Fla.
91	Wise Jr., Deatrich	DL	6-5	275	7/26/1994	2	Arkansas	Carrollton, Texas
٥.	Doddion		0 0	210	. /20/1004	~	,	Carronton, rondo

	NUMERICAL ROSTE	
#	NAME	PO
2	Brian Hoyer	QE
3	Stephen Gostkowski	K
6	Ryan Allen	Р
11	Julian Edelman	W
12	Tom Brady	QE
13	Phillip Dorsett	WI
15	Chris Hogan	WI
18	Matthew Slater	W
21	Duron Harmon	DE
22	Obi Melifonwu	DE
23	Patrick Chung	S
24	Stephon Gilmore	CB
26	Sony Michel	RE
27	J.C. Jackson	DE
28	James White	RE
29	Duke Dawson Jr.	DE
30	Jason McCourty	CE
31	Jonathan Jones	DE
32	Devin McCourty	DE
34	Rex Burkhead	RE
35	Keion Crossen	DE
36	Brandon King	LE
43	Nate Ebner	DE
46	James Develin	FE
47	Jacob Hollister	TE
49	Joe Cardona	LS
50	Ramon Humber	LE
52	Elandon Roberts	LE
53	Kyle Van Noy	LE
54	Dont'a Hightower	LE
55	John Simon	DE
58	Keionta Davis	DI
59	Albert McClellan	LE
60	David Andrews	С
61	Marcus Cannon	OI
62	Joe Thuney	OI
66	James Ferentz	OL
68	LaAdrian Waddle	Ol
69	Shaq Mason	OI
70	Adam Butler	DI
71	Danny Shelton	DI
75	Ted Karras	OL
77	Trent Brown	Ol
83	Dwayne Allen	TE
84	Cordarrelle Patterson	WF
87	Rob Gronkowski	TE
90	Malcom Brown	DI
91	Deatrich Wise Jr.	DI
93	Lawrence Guy	DL
94	Adrian Clayborn	DE
95	Derek Rivers	DE
97	Ufomba Kamalu	DL
98	Trey Flowers	DI

PRAC	CTICE SQUAD							
#	NAME	POS	HT	WT	BORN	YR	COLLEGE	H.S. HOMETOWN
64	Adams, Tony	OL	6-1	302	12/28/1995	R	North Carolina State	Charlotte, N.C.
80	Anderson, Stephen	TE	6-3	230	1/30/1993	3	California	San Jose, Calif.
74	Croston, Cole	OL	6-5	310	12/25/1993	2	Iowa State	Sergeant Bluff, Iowa
5	Etling, Danny	QB	6-3	225	7/22/1994	R	Lousiana State	Terre Haute, Ind.
45	Harris, Trent	DL	6-2	255	9/17/1995	R	Miami (Fla.)	Winter Park, Fla.
92	Herron, Frank	DL	6-4	305	7/9/1994	R	Lousiana State	Memphis, Tenn.
48	Munson, Calvin	LB	6-0	243	12/27/1994	2	San Diego State	St. Charles, Mo.
17	Patterson, Damoun	WR	6-2	190	9/16/1994	R	Youngstown State	Apopka, Fla.
42	Wiltz, Jomal	DB	5-10	190	10/23/1994	1	Iowa State	Houston, Texas

	PRACTICE SQUAD	
#	NAME	POS
5	Danny Etling	QB
17	Damoun Patterson	WR
42	Jomal Wiltz	DB
45	Trent Harris	DL
48	Calvin Munson	LB
64	Tony Adams	OL
74	Cole Croston	OL
80	Stephen Anderson	TE
92	Frank Herron	DL

RESE	RVE/INJURED LIST							
#	NAME	POS	HT	WT	BORN	YR	COLLEGE	H.S. HOMETOWN
51	Bentley, Ja'Whaun	LB	6-2	255	8/24/1996	R	Purdue	Glenarden, Md.
14	Berrios, Braxton	WR	5-9	190	10/6/1995	R	Miami (Fla.)	Raleigh, N.C.
33	Hill, Jeremy	RB	6-1	230	10/20/1992	5	Louisiana State	Baton Rouge, La.
85	Izzo, Ryan	TE	6-5	255	12/21/1995	R	Florida State	Sparta, N.J.
67	John, Ulrick	OL	6-6	312	5/20/1992	5	Georgia State	Hinesville, Ga.
25	Rowe, Eric	DB	6-1	205	10/3/1992	4	Utah	Klein, Texas
44	Sam, Christian	LB	6-2	240	6/7/1996	R	Arizona State	Allen, Texas
63	Schwenke, Brian	OL	6-3	310	3/22/1991	6	California	Oceaanside, Calif.
76	Wynn, Isaiah	OL	6-2	310	12/9/1995	R	Georgia	St. Petersburg, Fla.

RESERVE/INJURED LIST									
#	NAME	POS							
14	Braxton Berrios	WR							
25	Eric Rowe	DB							
33	Jeremy Hill	RB							
44	Christian Sam	LB							
51	Ja'Whaun Bentley	LB							
63	Brian Schwenke	OL							
67	Ulrick John	OL							
76	Isaiah Wynn	OL							
85	Ryan Izzo	TE							

PRAC	TICE SQUAD/IR LIST							
#	NAME	POS	HT	WT	BORN	YR	COLLEGE	H.S. HOMETOWN
17	McCarron, Riley	WR	5-9	198	6/16/1993	1	lowa	Dubuque, Iowa

		PRACTICE SQUAD/IR	LIST
	#	NAME	POS
Ι	17	Riley McCarron	WR

RESE	RVE/NON-FOOTBALL I	NJURY						
#	NAME	POS	HT	WT	BORN	YR	COLLEGE	H.S. HOMET
16	Andrews, Darren	WR	5-10	200	8/5/1995	R	UCLA	Phillips Ranch
81	Hollister, Cody	WR	6-4	215	11/18/1993	1	Arkansas	Bend, Ore.

RESERVE/NON-FOOTBALL INJURT										
#	NAME	POS								
16	Darren Andrews	WR								
81	Cody Hollister	WR								

PATRIOTS

HEAD COACH: BILL BELICHICK

ASSISTANTS: Cameron Achord, Assistant Special Teams; Steve Belichick, Safeties; Josh Boyer, Cornerbacks; Moses Cabrera, Head Strength and Conditioning; Nick Caley, Tight Ends: Brendan Daly, Defensive Line; Ivan Fears, Running Backs; Brian Flores, Linebackers; Joe Judge, Special Teams; Deron Mayo, Assistant Strength and Conditioning; Josh McDaniels, Offensive Coordinator/Quarterbacks: Chad O'Shea, Wide Receivers; Dante Scarnecchia, Offensive Line; Jerry Schuplinski, Assistant Quarterbacks.



	V —			J	anuary 7,	2019		
#	NAME	POS	HT	WT	AGE	YR	COLLEGE	HOW ACQ.
2	Brian Hoyer	QB	6-2	216	33	10	Michigan State	FA-17
3	Stephen Gostkowski	K	6-1	215	34	13	Memphis	D4b-06
6	Ryan Allen	P	6-2	220	28	6	Louisiana Tech	FA-13
11	Julian Edelman	WR	5-10	198	32	10	Kent State	D7a-09
12	Tom Brady	QB	6-4	225	41	19	Michigan	D6b-00
13	Phillip Dorsett	WR	5-10	192	26	4	Miami (Fla.)	TR (IND)-17
15	Chris Hogan	WR	6-1	210	31	6	Monmouth	RFA (BUF)-16
18	Matthew Slater	WR	6-0	205	33	11	UCLA	D5-08
21	Duron Harmon	DB	6-1	205	27	6	Rutgers	D3b-13
22	Obi Melifonwu	DB	6-4	224	24	2	Connecticut	FA-18
23	Patrick Chung	S	5-11	215	31	10	Oregon	FA-14
24	Stephon Gilmore	CB	6-1	202	28	7	South Carolina	UFA (BUF)-17
26	Sony Michel	RB	5-11	215	23	R	Georgia	D1b-18
27	J.C. Jackson	DB	6-1	198	23	R	Maryland	FA-18
28	James White	RB	5-10	205	26	5	Wisconsin	D4b-14
29	Duke Dawson Jr.	DB	5-10	198	23	R	Florida	D2-18
30	Jason McCourty	CB	5-11	195	31	10	Rutgers	TR (CLE)-18
31	Jonathan Jones	DB	5-10	190	25	3	Auburn	FA-16
32	Devin McCourty	DB	5-10	195	31	9	Rutgers	D1-10
34	Rex Burkhead	RB	5-10	215	28	6	Nebraska	UFA (CIN)-17
35	Keion Crossen	DB	5-10	185	22	R	Western Carolina	D7b-18
36	Brandon King	LB	6-2	220	25	4	Auburn	FA-15
43	Nate Ebner	DB	6-0	215	30	7	Ohio State	D6-12
46	James Develin	FB	6-3	255	30	6	Brown	FA-12
47	Jacob Hollister	TE	6-4	245	25	2	Wyoming	FA-17
49	Joe Cardona	LS	6-3	245	26	4	Navy	D5-15
50	Ramon Humber	LB	5-11	232	31	10	North Dakota State	FA-18
52		LB	6-0	232	24	3		
53	Elandon Roberts Kyle Van Noy	LB	6-3	250	27	5 5	Houston Brigham Young	D6b-16
54	,	LB	6-3	260	28	7	Brigham Young	TR (DET)-16 D1b-12
55	Dont'a Hightower John Simon	DE	6-2	260	28	6	Alabama Ohio State	FA-18
58	Keionta Davis	DL	6-4	280	26	2	Tennessee-Chattanooga	FA-17
59	Albert McClellan	LB	6-2	235	32	8	Marshall	FA-17
		C	6-3	300	32 26	4	Georgia	FA-15
60	David Andrews					8	9	D5a-11
61	Marcus Cannon	OL OL	6-6	335	30	3	Texas Christian	
62	Joe Thuney		6-5	308	26	3	North Carolina State	D3a-16
66	James Ferentz	OL	6-2	300	29		Iowa Tayas Tash	FA-17
68	LaAdrian Waddle	OL	6-6	315	27	6	Texas Tech	CW (DET)-15
69	Shaq Mason	OL	6-1	310	25	4	Georgia Tech	D4c-15
70	Adam Butler	DL	6-5	300	24	2	Vanderbilt	FA-17
71	Danny Shelton	DL	6-2	345	25	4	Washington	TR (CLE)-18
75	Ted Karras	OL	6-4	305	25	3	Illinois	D6c-16
77	Trent Brown	OL	6-8	380	25	4	Florida	TR (SF)-18
83	Dwayne Allen	TE	6-3	265	28	7	Clemson	TR (IND)-17
84	Cordarrelle Patterson	WR	6-2	228	27	6	Tennessee	TR (OAK)-18
87	Rob Gronkowski	TE	6-6	268	29	9	Arizona	D2a-10
90	Malcom Brown	DL	6-2	320	24	4	Texas	D1-15
91	Deatrich Wise Jr.	DL	6-5	275	24	2	Arkansas	D4-17
93	Lawrence Guy	DL	6-4	315	28	8	Arizona State	UFA (BAL)-17
94	Adrian Clayborn	DE	6-3	280	30	8	Iowa	UFA (ATL)-18
95	Derek Rivers	DE	6-5	250	24	2	Youngstown State	D3a-17
97	Ufomba Kamalu	DL	6-6	295	26	3	Miami (Fla.)	FA-18
98	Trey Flowers	DL	6-2	265	25	4	Arkansas	D4a-15

PRACTICE SQUAD

#	NAME	POS	нт	WT	AGE	YR	COLLEGE	(DATE)
5	Danny Etling	QB	6-3	225	24	R	Louisiana State	D7a-18
17	Damoun Patterson	WR	6-2	190	24	R	Youngstown State	FA-18
42	Jomal Wiltz	DB	5-10	190	24	1	Iowa State	FA-17
45	Trent Harris	DL	6-2	255	23	R	Miami (Fla.)	FA-18
48	Calvin Munson	LB	6-0	243	24	2	San Diego State	FA-18
64	Tony Adams	OL	6-1	302	23	R	North Carolina State	FA-18
74	Cole Croston	OL	6-5	310	25	2	Iowa	FA-17
80	Stephen Anderson	TE	6-3	230	25	3	California	FA-18
92	Frank Herron	DL	6-4	305	24	R	Louisiana State	FA-18

RESERVE/INJURED LIST

	KESEKVE/ 11450KI	LD LIJ!						
#	NAME	POS	HT	WT	AGE	YR	COLLEGE	(DATE)
14	Braxton Berrios	WR	5-9	190	23	R	Miami (Fla.)	(09/01/2018)
25	Eric Rowe	DB	6-1	205	26	4	Utah	(10/30/2018)
33	Jeremy Hill	RB	6-1	230	26	5	Louisiana State	(09/10/2018)
44	Christian Sam	LB	6-2	240	22	R	Arizona State	(09/01/2018)
51	Ja'Whaun Bentley	LB	6-2	255	22	R	Purdue	(09/26/2018)
63	Brian Schwenke	OL	6-3	310	27	6	California	(11/6/2018)
67	Ulrick John	OL	6-6	312	26	5	Georgia State	(09/01/2018)
76	Isaiah Wynn	OL	6-2	310	23	R	Georgia	(09/01/2018)
85	Ryan Izzo	TE	6-5	255	23	R	Florida State	(09/02/2018)

PRACTICE SQUAD/IR LIST

#	NAME	POS	HT	WT	AGE	YR	COLLEGE	(DATE)
17	Riley McCarron	WR	5-9	198	25	1	Iowa	(09/18/2018)

RESERVE	/NON-FOOTBALL	TNILIRY
KESEKAE	/ NON-I OU I DALL	TIADOLLI

#	NAME	POS	HT	WT	AGE	YR	COLLEGE	(DATE)
16	Darren Andrews	WR	5-10	200	23	R	UCLA	(05/15/2018)
81	Cody Hollister	WR	6-4	215	25	1	Arkansas	(07/26/2018)



2018 Positional Roster

	7				January 7, 2	019		
					DEFENSE (2			
#	NAME	POS	HT	WT	BORN	YR	COLLEGE	H.S. HOMETOWN
	SIVE LINE (11)				0.10.14.00.1		-	
90	Brown, Malcom	DL	6-2	320	2/2/1994	4	Texas	Brenham, Texas
70	Butler, Adam	DL	6-5	300	4/12/1994	2	Vanderbilt	Duncanville, Texas
94	Clayborn, Adrian	DE	6-3	280	7/6/1988	8	Iowa	St. Louis, Mo.
58	Davis, Keionta	DL	6-4	280	3/1/1994	2	Tennessee-Chattanooga	Chattanooga, Tenn.
98	Flowers, Trey	DL	6-2	265	8/16/1993	4	Arkansas	Huntsville, Ala.
93	Guy, Lawrence	DL	6-4	315	3/17/1990	8	Arizona State	Las Vegas, Nev.
97	Kamalu, Ufomba	DL	6-6	295	11/2/1992	3	Miami (Fla.)	Fayetteville, Ga.
95	Rivers, Derek	DE	6-5	250	5/9/1994	2	Youngstown State	Kinston, N.C.
71	Shelton, Danny	DL	6-2	345	8/20/1993	4	Washington	Auburn, Wash.
55	Simon, John	DE	6-2	260	10/14/1990	6	Ohio State	Youngstown, Ohio
91	Wise Jr., Deatrich	DL	6-5	275	7/26/1994	2	Arkansas	Carrollton, Texas
	ACKER (6)					_		
54	Hightower, Dont'a	LB	6-3	260	3/12/1990	7	Alabama	Lewisburg, Tenn.
50	Humber, Ramon	LB	5-11	232	8/10/1987	10	North Carolina State	Brooklyn Park, Min.
36	King, Brandon	LB	6-2	220	6/8/1993	4	Auburn	Alabaster, Ala.
59	McClellan, Albert	LB	6-2	235	6/4/1986	8	Marshall	Lakeland, Fla.
52	Roberts, Elandon	LB	6-0	238	4/22/1994	3	Houston	Port Arthur, Texas
53	Van Noy, Kyle	LB	6-3	250	3/26/1991	5	Brigham Young	Reno, Nev.
	SIVE BACK (11)							
23	Chung, Patrick	S	5-11	215	8/19/1987	10	Oregon	Rancho Cucamonga, Calif.
35	Crossen, Keion	DB	5-10	185	4/17/1996	R	Western Carolina	Garysburg, N.C.
29	Dawson Jr., Duke	DB	5-10	198	10/13/1995	R	Florida	Cross City, Fla.
43	Ebner, Nate	DB	6-0	215	12/14/1988	7	Ohio State	Dublin, Ohio
24	Gilmore, Stephon	CB	6-1	202	9/19/1990	7	South Carolina	Rock Hill, S.C.
21	Harmon, Duron	DB	6-1	205	1/24/1991	6	Rutgers	Magnolia, Del.
27	Jackson, J.C.	DB	6-1	198	11/17/1995	R	Maryland	Immokalee, Fla.
31	Jones, Jonathan	DB	5-10	190	9/20/1993	3	Auburn	Carrollton, Ga.
32	McCourty, Devin	DB	5-10	195	8/13/1987	9	Rutgers	Montvale, N.J.
30	McCourty, Jason	CB	5-11	195	8/13/1987	10	Rutgers	Montvale, N.J.
22	Melifonwu, Obi	DB	6-4	224	4/5/1994	2	Connecticut	Grafton, Mass.
					OFFENSE (
#	NAME	POS	НТ	WT	BORN	YR	COLLEGE	H.S. HOMETOWN
	SIVE LINE (8)							
60	Andrews, David	C	6-3	300	7/10/1992	4	Georgia	Johns Creek, Ga.
77	Brown, Trent	OL	6-8	380	4/13/1993	4	Florida	Albany, Ga.
61	Cannon, Marcus	OL	6-6	335	5/6/1988	8	Texas Christian	Odessa, Texas
66	Ferentz, James	OL	6-2	300	6/5/1989	3	Iowa	Iowa City, Iowa
75	Karras, Ted	OL	6-4	305	3/15/1993	3	Illinois	Indianapolis, Ind.
69	Mason, Shaq	OL	6-1	310	8/28/1993	4	Georgia Tech	Columbia, Tenn.
62	Thuney, Joe	OL	6-5	308	11/18/1992	3	North Carolina State	Centerville, Ohio
68	Waddle, LaAdrian	OL	6-6	315	7/21/1991	6	Texas Tech	Columbus, Texas
	TERBACK (2)							
12	Brady, Tom	QB	6-4	225	8/3/1977	19	Michigan	San Mateo, Calif.
2	Hoyer, Brian	QB	6-2	216	10/13/1985	10	Michigan State	North Olmsted, Ohio
	RECEIVER (5)							
13	Dorsett, Phillip	WR	5-10	192	1/5/1993	4	Miami (Fla.)	Ft. Lauderdale, Fla.
11	Edelman, Julian	WR	5-10	198	5/22/1986	10	Kent State	Redwood City, Calif.
15	Hogan, Chris	WR	6-1	210	10/24/1987	6	Monmouth	Wykoff, N.J.
84	Patterson, Cordarrelle	WR	6-2	228	3/17/1991	6	Tennessee	Rock Hill, S.C.
18	Slater, Matthew	WR	6-0	205	9/9/1985	11	UCLA	Anaheim, Calif.
	ING BACK (4)							
34	Burkhead, Rex	RB	5-10	215	7/2/1990	6	Nebraska	Plano, Texas
46	Develin, James	FB	6-3	255	7/23/1988	6	Brown	Gilbertsville, Pa.
26	Michel, Sony	RB	5-11	215	2/17/1995	R	Georgia	Plantation, Fla,
28	White, James	RB	5-10	205	2/3/1992	5	Wisconsin	Ft. Lauderdale, Fla.
IGHT	END (3)							
83	Allen, Dwayne	TE	6-3	265	2/24/1990	7	Clemson	Fayetteville, N.C.
87	Gronkowski, Rob	TE	6-6	268	5/14/1989	9	Arizona	Pittsburgh, Pa.
47	Hollister, Jacob	TE	6-4	245	11/18/1993	2	Wyoming	Bend, Ore.
					SPECIALISTS			
#	NAME	POS	HT	WT	BORN	YR	COLLEGE	H.S. HOMETOWN
PECI	ALISTS (3)							
6	Allen, Ryan	Р	6-2	220	2/28/1990	6	Louisiana Tech	Salem, Ore.
49	Cardona, Joe	LS	6-3	245	4/16/1992	4	Navy	El Cajon, Calif.
3	Gostkowski, Stephen	K	6-1	215	1/28/1984	13	Memphis	Madison, Miss.
					ERVE/INJURE			
#	NAME	POS	HT	WT	BORN	YR	COLLEGE	H.S. HOMETOWN
	VE/INJURED LIST (9)							
51	Bentley, Ja'Whaun	LB	6-2	255	8/24/1996	R	Purdue	Glenarden, Md.
14	Berrios, Braxton	WR	5-9	190	10/6/1995	R	Miami (Fla.)	Raleigh, N.C.
33	Hill, Jeremy	RB	6-1	230	10/20/1992	5	Louisiana State	Baton Rouge, La.
85	Izzo, Ryan	TE	6-5	255	12/21/1995	R	Florida State	Sparta, N.J.
67	John, Ulrick	OL	6-6	312	5/20/1992	5	Georgia State	Hinesville, Ga.
25	Rowe, Eric	DB	6-1	205	10/3/1992	4	Utah	Klein, Texas
44	Sam, Christian	LB	6-2	240	6/7/1996	R	Arizona State	Allen, Texas
63	Schwenke, Brian	OL	6-3	310	3/22/1991	6	California	Oceanside, Calif.
76	Wynn, Isaiah	OL	6-2	310	12/9/1995	R	Georgia	St. Petersburg, Fla.
					E/NON-FOOTB			
#	NAME	POS	HT	WT	BORN	YR	COLLEGE	H.S. HOMETOWN
ON-F	OOTBALL INJURY (2)							
16	Andrews, Darren	WR	5-10	200	8/5/1995	R	UCLA	Phillips Ranch, Calif.
0.1	Hollister Cody	\//D	/ /	215	11/19/1003	-1	Arkonsos	Bond Ore







How The Patriots Were Built

PDATED	: January 7, 2019		WAIVERS (1) /	ROOKIE AND FIRST-YEAR
<u>YEAR</u> 2000	DRAFTEES (23) Tom Brady (6b)	VETERAN FREE AGENTS (13)		FREE AGENTS (9)
2006	Stephen Gostkowski (4b)			
2008	Matthew Slater (5)			
2009	Julian Edelman (7a)			
2010	Devin McCourty (1) Rob Gronkowski (2a)			
2011	Marcus Cannon (5a)			
2012	Dont'a Hightower (1b) Nate Ebner (6)			James Develin (fa) (CIN)
2013	Duron Harmon (3b)			Ryan Allen (fa)
2014	James White (4b)	Patrick Chung (2) (NE)		
2015	Malcom Brown (1) Trey Flowers (4a) Shaq Mason (4c) Joe Cardona (5)		LaAdrian Waddle (fa) CW (DET)	David Andrews (fa) Brandon King (fa)
2016	Joe Thuney (3a) Elandon Roberts (6b) Ted Karras (6c)	Chris Hogan (fa) (SF)	Kyle Van Noy (2) (tr-DET)	Jonathan Jones (fa)
2017	Derek Rivers (3a) Deatrich Wise Jr. (4)	Rex Burkhead (6) (CIN) Stephon Gilmore (1) (BUF) Lawrence Guy (7) (GB) Brian Hoyer (fa) (NE)	Dwayne Allen (3) (tr-IND) Phillip Dorsett (1) (tr-IND)	Adam Butler (fa) Keionta Davis (fa) Jacob Hollister (fa)
2018	Sony Michel (1b) Duke Dawson Jr. (2) Keion Crossen (7b)	Adrian Clayborn (1) (TB) James Ferentz (fa) (HOU) Ramon Humber (fa) (IND) Ufomba Kamalu (fa) (HOU) Albert McClellan (fa) BAL) Obi Melifobwu (2) (OAK) John Simon (4) (BAL)	Trent Brown (7) (tr-SF) Jason McCourty (6) (tr-CLE) Cordarrelle Patterson (1) (tr-OAK) Danny Shelton (1) (tr-CLE)	J.C. Jackson (fa)
±) – indic	am in parenthesis is the play ates round drafted ates non-drafted free agents		RESERVE/INJURED LIST Ja'Whaun Bentley (5) Braxton Berrios (6b) Jeremy Hill (2) (CIN) Ryan Izzo (7c) Ulrick John (7) (IND) Eric Rowe (2) (tr-PHI) Christian Sam (6a) Brain Schwenke (4) (TEN)	RESERVE/NON-FOOTBALL INJURY Darren Andrews (fa) Cody Hollister (fa)

Isaiah Wynn (1a)



UNOFFICIAL DEPTH CHART

Unofficial depth chart compiled by Patriots media relations

	onomolal doptil onale	complied by I atriots media	OFFENSE
WR:	: 15 Chris Hogan	84 Cordarrelle Patterson	511 EN3E
LT:	77 Trent Brown	68 LaAdrian Waddle	
LG:	62 Joe Thuney	66 James Ferentz	
C:	60 David Andrews	75 Ted Karras	66 James Ferentz
RG:	69 Shaq Mason	75 Ted Karras	
RT:	61 Marcus Cannon	68 LaAdrian Waddle	
TE:	87 Rob Gronkowski	83 Dwayne Allen	47 Jacob Hollister
WR:	: 11 Julian Edelman	13 Phillip Dorsett	18 Matthew Slater
QB:	12 Tom Brady	2 Brian Hoyer	
RB:	26 Sony Michel	46 James Develin (FB)	
RB:	28 James White	34 Rex Burkhead	
LE:	98 Trey Flowers	94 Adrian Clayborn	DEFENSE 58 Keionta Davis
DT:		71 Danny Shelton	
DT:	90 Malcom Brown	70 Adam Butler	97 Ufomba Kamalu
RE:	91 Deatrich Wise Jr.	95 Derek Rivers	55 John Simon
LB:	54 Dont'a Hightower	50 Ramon Humber	36 Brandon King
LB:	52 Elandon Roberts	59 Albert McClellan	
LB:	53 Kyle Van Noy	59 Albert McClellan	
RCB	3: 24 Stephon Gilmore	31 Jonathan Jones	22 Obi Melifonwu
LCB:	: 30 Jason McCourty	27 J.C. Jackson	35 Keion Crossen
S:	23 Patrick Chung	21 Duron Harmon	29 Duke Dawson Jr.
S:	32 Devin McCourty	43 Nate Ebner	
K:	3 Stephen Gostkowski	SPE	CIAL TEAMS
	6 Ryan Allen		
P:	-		
H:	6 Ryan Allen		
PR:		23 Patrick Chung	
KR:	84 Cordarrelle Patterson	18 Matthew Slater	26 Sony Michel
LS:	49 Joe Cardona		

LS:	49 Joe Cardona	
		PRONUNCIATION GUIDE

Joe Cardona	car-DOAN-a	Ufomba Kamalu	ooh-FOM-ba ka-MA-lu
Keionta Davis	KEY-on-tay	Ted Karras	CARE-us
Phillip Dorsett	door-SET	Obi Melifonwu	oh-BEE mell-uf-FAWN-woo
James Ferentz	FAIR-ins	Sony Michel	SO-nee mih-SHELL
Stephon Gilmore	steph-AHN	Cordarrelle Patterson	cor-DARE-uhl
Stephen Gostkowski	gost-COW-ski	Elandon Roberts	EE-lan-don
Dont'a Hightower	don-TAY	Joe Thuney	TOO-nee
Ramon Humber	RUH-moan	Deatrich Wise Jr.	DEE-tritch



2018 TRANSACTIONS

UPDATED: January 7, 2019

	• •	
FEBRUARY 20 2/6/2018 2/6/2018 2/6/2018 2/6/2018 2/6/2018 2/6/2018 2/6/2018 2/6/2018 2/6/2018	Ferentz, James Hollister, Cody Jones, David King, Jason Lewis, Ryan McCarron, Riley Travis, Demarius Tye, Will Wiltz, Jomal	Signed to a future contract
MARCH 2018 3/7/2018 3/7/2018 3/15/2018 3/15/2018 3/15/2018 3/17/2018 3/17/2018 3/17/2018 3/17/2018 3/19/2018 3/19/2018 3/23/2018 3/23/2018	Bennett, Martellus Reedy, Bernard Shelton, Danny McCourty, Jason Burkhead, Rex Clayborn, Adrian Hill, Jeremy Tobin, Matt McClellin Shea Patterson, Cordarrelle Slater, Matthew Flowers, Marquis Waddle, LaAdrian	Released Released Acquired Via Trade (Cleveland) Acquired Via Trade (Cleveland) Re-signed Signed Signed Signed Released Acquired Via Trade (Oakland) Re-signed Re-signed Re-signed Re-signed
APRIL 2018 4/4/2018 4/4/2018 4/4/2018 4/6/2018 4/26/2018 4/26/2018 4/27/2018 4/27/2018 4/27/2018 4/28/2018 4/28/2018 4/28/2018 4/28/2018 4/28/2018	Cooks, Brandin Bowanko, Luke Niklas, Troy Matthews, Jordan John, Ulrick Wynn, Isaiah Michel, Sony Brown, Trent Dawson Jr., Duke Bentley, Ja'Whaun Sam, Christian Berrios, Braxton Etling, Danny Crossen, Keion Izzo, Ryan	Traded to Los Angeles Rams Signed Signed Signed Signed Drafted Drafted Acquired Via Trade (San Francisco) Drafted
MAY 2018 5/10/2018 5/11/2018	King, Jason Andrews, Darren Atkins, John Harris, Trent Herron, Frank Jackson, J.C. Lacy, Chris Moore, A.J. Webb, Ralph Wimann, Shane Bentley, Ja'Whaun Berrios, Braxton Crossen, Keion Etling, Danny Izzo, Ryan Sam, Christian Garcia, Tony Bojorquez, Corey Andrews, Darren Dawson Jr., Duke King, Jason Lacy, Chris	Released Signed Signed/Draft Choice Released Signed Released Placed on Reserve/Non-Football Injury Signed/Draft Choice Siqned Released
JUNE, 2018 6/22/2018	Wynn, Isaiah	Signed/Draft Choice
JULY 2018 7/23/2018 7/23/2018 7/23/2018 7/23/2018 7/24/2018 7/24/2018 7/24/2018 7/26/2018 7/27/2018 7/27/2018 7/31/2018 7/31/2018	Michel, Sony Jelks, Andrew Lucien, Devin Jones, David Pleasant, Eddie Theaker, Nate Hollister, Cody Hollister, Cody Turner, Paul Niklas, Troy Schwenke, Brain Wimann, Shane	Signed/Draft Choice Reserve/Retired Signed Released Signed Signed Placed on Reserve/Non-Footaball Injury Signed Released Signed Released Released Released Released

AUGUST 204		
8/1/2018	Poggi, Henry	Signed
8/1/2018	Matthews, Jordan	Released
8/2/2018	Theaker, Nate	Released
8/3/2018	Decker, Eric	Signed
8/6/2018	Mitchell, Malcolm	Released
8/22/2018	Britt, Kenny	Released
8/27/2018	Decker, Eric	Released
8/27/2018	Pleasant, Eddie	Released
8/27/2018	Farrow, Kenneth	Signed
8/27/2018	Maye, K.J.	Signed
8/27/2018	Muhammad, Khalfani	Signed
8/31/2018 8/31/2018	Richards, Jordan	Traded to Atlanta Released
	Herron, Frank	
8/31/2018	Lewis, Ryan	Released Released
8/31/2018 8/31/2018	Lucien, Devin Muhammad, Khalfani	Released
8/31/2018	Turner, Paul	Released
SEPTEMBER		
9/1/2018	Berrios, Braxton	Placed on Reserve/Injured
9/1/2018	John, Ulrick	Placed on Reserve/Injured
9/1/2018	Sam, Christian	Placed on Reserve/Injured
9/1/2018	Wynn, Isaiah	Placed on Reserve/Injured
9/1/2018	Atkins, John	Released
9/1/2018	Bojorquez, Corey	Released
9/1/2018 9/1/2018	Bolden, Brandon Bowanko, Luke	Released Released
9/1/2018	Croston, Cole	
9/1/2018	Etling, Danny	Released Released
9/1/2018	Farrow, Kenneth	Released
9/1/2018	Ferentz, James	Released
9/1/2018	Flowers, Marquis	Released
9/1/2018	Gillislee, Mike	Released
9/1/2018	Harris, Trent	Released
9/1/2018	Jones, Cyrus	Released
9/1/2018	King, Jason	Released
9/1/2018	Langi, Harvey	Released
9/1/2018	Lee, Eric	Released
9/1/2018	Maye, K.J.	Released
9/1/2018	McCarron, Riley	Released
9/1/2018	Moore, A.J.	Released
9/1/2018	Poggi, Henry	Released
9/1/2018	Schwenke, Brian	Released
9/1/2018	Tobin, Matt	Released
9/1/2018	Travis, Demarius	Released
9/1/2018	Tye, Will	Released
9/1/2018	Valentine, Vincent	Released
9/1/2018	Webb, Ralph	Released
9/1/2018	Wiltz, Jomal	Released
9/2/2018	Darboh, Amara	Claimed off Waivers (SEA)
9/2/2018	Hansen, Chad	Claimed off Waivers (NYJ)
9/2/2018	Izzo, Ryan	Placed on Reserve/Injured
9/2/2018	Croston, Cole	Signed to the practice squad
9/2/2018	Etling, Danny	Signed to the practice squad
9/2/2018	Ferentz, James	Signed to the practice squad
9/2/2018 9/2/2018	McCarron, Riley	Signed to the practice squad Signed to the practice squad
9/2/2018	Valentine, Vincent	Signed to the practice squad
9/2/2018	Webb, Ralph	Signed to the practice squad
9/2/2018	Wiltz, Jomal	Signed to the practice squad
9/4/2018	Schwenke, Brian	Signed to the practice squad
9/4/2018	Darboh, Amara	Released
9/4/2018	Billingsley, Jace	Signed to the practice squad
9/4/2018	Smith, Eric	Signed to the practice squad
9/6/2018	McCarron, Riley	Signed from the practice squad
9/6/2018	Dawson Jr., Duke	Placed on Reserve/Injured
9/6/2018	Anderson, Stephen	Signed to the practice squad
9/10/2018	Hill, Jereemy	Placed on Reserve/Injured
9/10/2018	Hansen, Chad	Released
9/10/2018	McCarron, Riley	Released
9/12/2018	Barner, Kenjon	Signed
9/12/2018	Coleman, Corey	Signed
9/12/2018	Fowler III, Bennie	Signed
9/12/2018	Farrow, Kenneth	Signed to the practice squad
9/12/2018	Billingsley, Jace	Released from the practice squad
9/15/2018	Croston, Cole	Signed from the practice squad
9/15/2018	Fowler III, Bennie	Released
9/15/2018	McCarron, Riley	Signed to the practice squad
9/17/2018	Gordon, Josh	Acquired via Trade (Cleveland)
9/17/2018	Coleman, Corey	Released
9/18/2018	Billingsley, Jace	Signed to the practice squad
9/18/2018	McCarron, Riley	Placed on Reserve/Injured
9/19/2018	Jones, Cyrus	signed from Baltimore practice squ

signed from Baltimore practice squad

9/19/2018 Jones, Cyrus 9/19/2018 Barner, Kenjon



2018 TRANSACTIONS

SEPTEMBER 2018 (continued)

9/20/2018	Coleman, Corey	Signed to the practice squad
9/20/2018	Farrow, Kenneth	Released from the practice squad
9/26/2018	Barner, Kenjon	Signed
9/26/2018	Simon, John	Signed
9/26/2018	Bentley, Ja'Whaun	Placed on Reserve/Injured
9/26/2018	Burkhead, Rex	Placed on Reserve/Injured
9/26/2018	Jones, David	Signed to the practice squad
9/26/2018	Bilingsley, Jace	Released from the practice squad
9/29/2018	Coleman, Corey	Released from the practice squad

OCTOBER 2018

10/4/2018	Edelman, Julian	Activated to the 53-man roster
10/4/2018	Barner, Kenyon	Released
10/6/2018	Jones, Cyrus	Released
10/8/2018	Barner, Kenyon	Signed
10/8/2018	Herron, Frank	Signed to the practice squad
10/8/2018	Munson, Calvin	Signed to the practice squad
10/8/2018	Valentine, Vincent	Released from the practice squad
10/8/2018	Webb, Ralph	Released from the practice squad
10/9/2018	Farrow, Kenneth	Signed to the practice squad
10/30/2018	Rowe Fric	Placed on Reserve/Injured

NOVEMBER 2018

OVEMBER 2	018	
11/3/2018	Ferentz, James	Signed from the practice squad
11/5/2018	Kamalu, Ufomba	Signed to the practice squad
11/6/2018	McClellan, Albert	Signed
11/6/2018	Melifonwu, Obi	Signed
11/6/2018	Schwenke, Brian	Placed on Reserve/Injured
11/6/2018	Croston, Cole	Released
11/6/2018	Grissom, Geneo	Released
11/6/2018	Farrow, Kenneth	Released from the practice squad
11/7/2018	Tobin, Matt	Signed
11/7/2018	Ferguson, Josh	Signed to the practice squad
11/8/2018	Croston, Cole	Signed to the practice squad
11/8/2018	Jones, David	Released from the practice squad
11/9/2018	Patterson, Damoun	Signed to the practice squad
11/9/2018	Ferguson, Josh	Released from the practice squad
11/13/2018	Dawson Jr., Duke	Activated to the 53-man roster
11/13/2018	Barner, Kenjon	Released
11/13/2018	Grigsby, Nicholas	Released
11/14/2018	Humber, Ramon	Signed
11/26/2018	Burkhead, Rex	Activated to the 53-man roster
11/26/2018	Tobin, Matt	Released

DECEMBER 2018

12/19/2018	Weathersby, Toby	Signed to the practice squad
12/21/2018	Kamalu, Ufomba	Signed from the practice squad
12/21/2018	Adams, Tony	Signed to the practice squad
12/24/2018	Weathersby, Toby	Released from the practice squad

SERIES HISTORY

The New England Patriots and the Los Angeles Chargers will meet for the fourth time in the postseason and for the first playoff matchup since New England claimed a 21-12 victory in the 2007 AFC Championship Game on Jan. 20, 2008, at Gillette Stadium.

New England is 2-1 against the Chargers in the playoffs. In addition to the 2007 AFC title game, the two teams met in the 1964 AFL Championship game and a 2006 AFC Divisional playoff game.

The two teams last met in the regular season on Oct. 29, 2017, when New England defeated the Chargers in a 21-13 win at Gillette Stadium. New England leads the regular season series by a 22-14-2 margin.

The series dates back to 1960, the inaugural season for each team. The New England Patriots and Chargers are two of the original eight teams from the American Football League.

This week's game will mark the fourth meeting between the Patriots and the Los Angeles Chargers, as the Chargers were located in Los Angeles during their first season of play in 1960 before moving back to Los Angles prior to the 2017 season. The two teams split the series in 1960.

Bill Belichick is 7-5 in his career against the Chargers in the regular season, including a 6-3 record as head coach of the Patriots. He is 2-0 against the Chargers in the postseason.

REGULAR SEASON - PATRIOTS 22, CHARGERS 14, 2 TIES

Date	Result	Score	H/A	Stadium
10/08/60	W	35-0	Α	L.A. Coliseum
10/28/60	L	16-45	Н	BU Field
10/07/61	L	27-38	Н	BU Field
12/17/61	W	41-0	Α	Balboa Stadium
10/19/62	W	24-20	Н	BU Field
12/09/62	W	20-14	Α	Balboa Stadium
09/14/63	L	13-17	Α	Balboa Stadium
11/10/63	L	6-7	Н	Fenway Park
09/20/64	W	33-28	Α	Balboa Stadium
10/09/64	L	17-26	Н	Fenway Park
10/17/65	Т	13-13	Н	Fenway Park
10/31/65	W	22-6	Α	Balboa Stadium
09/10/66	L	0-24	Α	Balboa Stadium
10/23/66	W	35-17	Н	Fenway Park
09/09/67	L	14-28	Α	San Diego Stadium
10/08/67	Т	31-31	Α	San Diego Stadium
11/10/68	L	17-27	Н	Fenway Park
10/19/69	L	10-13	Н	B.C. Alumni Stadium
12/07/69	L	18-28	Α	San Diego Stadium
11/15/70	L	14-16	Н	Harvard Stadium
12/02/73	W	30-14	Н	Schaefer Stadium
11/09/75	W	33-19	Α	San Diego Stadium
10/16/77	W	24-20	Α	San Diego Stadium
10/01/78	W	28-23	Н	Schaefer Stadium
09/23/79	W	27-21	Н	Schaefer Stadium
10/16/83	W	37-21	Н	Sullivan Stadium
11/20/94	W	23-17	Н	Foxboro Stadium
12/01/96	W	45-7	Α	Jack Murphy Stadium
08/31/97	W	41-7	Н	Foxboro Stadium
10/14/01	W	29-26 OT	Н	Foxboro Stadium
09/29/02	L	14-21	Α	Qualcomm Stadium
10/02/05	L	17-41	Н	Gillette Stadium
09/16/07	W	38-14	Н	Gillette Stadium
10/12/08	L	10-30	Α	Qualcomm Stadium
10/24/10	W	23-20	Α	Qualcomm Stadium
09/18/11	W	35-21	Н	Gillette Stadium
12/07/14	W	23-14	Α	Qualcomm Stadium
10/29/17	W	21-13	Н	Gillette Stadium

POSTSEASON - PATRIOTS 2, CHARGERS 1

Date	Result	Score	H/A	Stadium
01/05/64*	L	10-51	Α	Balboa Stadium
01/14/07	W	24-21	Α	Qualcomm Stadium
01/20/08	W	21-12	Н	Gillette Stadium

*-1963 American Football League Championship Game

TALE OF THE TAPE

2018 Regular Season	New England	L.A. Chargers
Record	11-5	12-4
Divisional Standings	1st	2nd
Total Yards Gained	6,295	5,962
Total Offense (Rank)	393.4 (5)	372.6 (11)
Rush Offense	127.3 (5)	117.1 (15)
Pass Offense	266.1 (8)	255.6 (10)
Points Per Game	27.3 (4)	26.8 (6t)
Total Yards Allowed	5,746	5,339
Total Defense	359.1 (21)	333.7 (9)
Rush Defense	112.7 (11)	105.8 (9)
Pass Defense	246.4 (22)	227.9 (9)
Points Allowed/Game	20.3 (7)	20.6 (8)
Possession Avg.	31:05	30:43
Sacks Allowed/Yards Lost	21/147	34/227
Sacks Made/Yards	30/238	38/240
Passing TD/Int (off.)	29/11	32/12
Passing TD/Int (def.)	29/18	23/13
Total Touchdowns	51	51
Penalties Against/Yards	93/744	113/967
Punts/Avg.	64/45.1	62/42.6
Field Goals Made/Att.	27/32	24/29
Takeaway/Giveaway Ratio	+10 (5)	+1 (15t)

SERIES BREAKDOWN

Overall Record	24-15-2
Home Record	13-8-1
Boston	2-7-1
Foxborough	11-1-0
Road Record	11-7-1
Los Angeles	1-0-0
San Diego	10-7-1
Longest winning streak	10 games (12/02/73-10/14/01)
Longest losing streak	4 games (11/10/68– 11/15/70)
Bill Belichick vs. San Diego	7-5 (1-2 with Cleveland)
Anthony Lynn vs. New England	0-1

PASSING PERFORMANCES

Tom Brady has played against Chargers eight times in the regular season and twice in the playoffs. Brady is 2-0 against the Chargers in the postseason and owns a 6-2 record against the Chargers in regular-season meetings.

Philip Rivers has started against the Patriots eight times, including twice in the playoffs. Rivers has posted a 1-5 record against New England in the regular season and an 0-2 mark in the playoffs.

TOM BRADY VS. CHARGERS(6-2) (REGULAR SEASON)

DATE	H/A	ATT	CMP	YDS	TD	INT	W/L	SCORE
10/14/01	Н	54	33	364	2	0	W	29-26
09/29/02	Α	53	36	353	2	2	L	14-21
10/02/05	Н	32	19	224	1	1	L	17-41
09/16/07	Н	31	25	279	3	1	W	38-14
10/24/10	Α	32	19	159	1	0	W	23-20
09/18/11	Н	40	31	423	3	0	W	35-21
12/07/14	Α	44	28	317	2	1	W	23-14
10/29/17	Н	47	32	333	1	0	W	21-13
Totals		333	223	2,453	15	5		6-2

PASSING PERFORMANCES

TOM BRADY VS. CHARGERS (2-0) (POSTSEASON)

DATE	H/A	ATT	CMP	YDS	TD	INT	W/L	SCORE
01/14/07	Α	51	27	280	2	3	W	24-21
01/20/08	Н	33	22	209	2	3	W	21-12
Totals		84	49	489	4	6		2-0

PHILIP RIVERS VS. NEW ENGLAND (1-5) (REGULAR SEASON)

DATE	H/A	ATT	CMP	YDS	TD	INT	W/L	SCORE
09/16/07	Α	30	19	179	2	2	L	14-38
10/12/08	Н	27	18	306	3	0	W	30-10
10/24/10	Н	50	34	336	1	1	L	20-23
09/18/11	Α	40	29	378	2	2	L	21-35
12/07/14	Н	33	20	189	1	1	L	14-23
10/29/17	Α	30	17	212	1	1	L	13-21
Totals		210	137	1,600	10	7		1-5

PHILIP RIVERS VS. NEW ENGLAND (0-2) (POSTSEASON)

DATE	H/A	ATT	CMP	YDS	TD	INT	W/L	SCORE
01/14/07	Н	32	14	230	0	1	L	21-24
01/20/08	Α	37	19	211	0	2	L	12-21
Totals		69	33	441	0	3		0-2

QUICK HITS

- The Patriots won 10 straight games against the Chargers from Dec. 2, 1973 through Oct. 14, 2001.
- The Patriots first championship game was played at San Diego against the Chargers on Jan. 5, 1964, the AFL Championship game. San Diego beat the Patriots in that game, 51-10.
- Tom Brady's first 300-yard game was on Oct. 14, 2001, when he completed 33-of-54 passes for 364 yards in a 29-26 overtime win. Brady threw his first two NFL touchdown passes in that game, with a 21-yarder to WR Terry Glenn in the second quarter and a 3-yader to TE Jermaine Wiggins in the fourth quarter.

LAST MEETING: NEW ENGLAND 21, L.A. CHARGERS 13

OCTOBER 29, 2017 • GILLETTE STADIUM

	7	2	3	4	Finai
L.A. Chargers	7	0	0	6	13
New England Patriots	0	15	3	3	21

Quarterback Tom Brady passed for 333 yards and a touchdown, and K Stephen Gostkowski kicked four field goals to help lead the Patriots to a 21-13 victory over the visiting Los Angeles Chargers. The victory gave the Patriots a 6-2 record for the fifth straight season at the mid-point of the year.

The Chargers got on the board first when RB Melvin Gordon found a seam and ran down the sideline for an 87-yard touchdown and a 7-0 first-quarter lead. After giving up the early score, the Patriots took the game over by limiting the Chargers offense and taking advantage of Chargers mistakes.

The New England offense struggled in the red zone, scoring only one touchdown in four trips in the red area. The Patriots kicked four field goals and scored on a safety. Following the Chargers first score, the Patriots took the ensuing kickoff and converted three third-downs to move to the Los Angeles 2-yard line, when Brady connected with TE Rob Gronkowski for a 2-yard touchdown on the first play in the second quarter to tie the game at seven.

Later in the second quarter, Chargers WR Travis Benjamin muffed a punt and tried to recover the ball but was tackled in the end zone for a safety by LB Brandon King. The Patriots took the ensuing kickoff and moved to the 6-yard line where Gostkowski connected on a 25-yard field goal for a 12-7 lead. After stopping the Chargers on the next drive, New England took over with two minutes to play in the first half and drove to the Chargers 18-yard line, where Gostkowski drilled a 36-yarder with 24 seconds to play, giving the Patriots a 15-7 halftime lead.

In the third quarter, the Chargers moved to the New England 30-yard line on their first drive, but QB Philip Rivers had the ball slip out of his hands as he tried to avoid a pass rush in a play that resulted in a 20-yard loss and the Chargers being knocked out of field goal range.

Gostkowski added a 43-yard field goal for New England in the third quarter for a 18-7 lead. The Chargers cut the New England lead to 18-13 with 8:30 to play following a 24-yard touchdown pass from Rivers to Benjamin and a failed two-point conversion.

The Patriots added a 26-yard field goal with 1:12 to go to make the score 21-13. The Chargers converted a fourth-down to move to the New England 23-yard line with one second to play, but DB Jonathan Jones registered his first NFL interception to seal the win.



CONNECTIONS

NEW ENGLAND TIES

- Chargers WR Geremy Davis played collegiately at UConn from 2011-14, finishing his career with 165 catches for 2,292 yards.
- Chargers C/G Cole Toner played at Harvard from 2012-15, starting all 34 games he played in.
- Chargers wide receivers coach Phil McGeoghan hails from Agawam, Mass. and attended the University of Maine. He also began coaching there as a wide receivers/tight ends coach.
- Chargers quality control-defense Addison Lynch is from Boston, Mass. and played safety at Bryant University in Rhode Island from 2007-11.

CALIFORNIA TIES

- Patriots QB Tom Brady is from San Mateo and attended Junipero Serra High School, where he threw for 3,702 yards and 31 touchdowns.
- Patriots WR Julian Edelman grew up in Redwood City and attended College of San Mateo before transferring to Kent State.
- Patriots WR Matthew Slater is from Anaheim and he attended UCLA, where he excelled as a kick returner, landing on first-team All-Pacific-10 conference in 2007.
- Patriots S Patrick Chung moved to Cucamonga, Calif. from Jamaica at age 12.
- Patriots LS Joe Cardona also hails from California, growing up in El Cajon.

FORMER PATRIOTS

Chargers C/G Cole Toner had a stint on the New England practice squad during the 2017 season.

FORMER CHARGERS

 Patriots DL Lawrence Guy played for the Chargers from 2013-14, playing in 13 games and recording 16 total tackles.

FORMER NFL TEAMMATES

- Chargers head coach Anthony Lynn coached the running backs and was assistant head coach and offensive line coach Pat Meyer worked in a variety of roles when Patriots WR Chris Hogan, CB Stephon Gilmore and LB Ramon Humber played in Buffalo. Humber was also a member of the Bills when Chargers wide receivers coach Phil McGeoghan worked in the same role. Finally, Chargers defensive line coach Giff Smith worked in the same role for the Bills in 2012 with Hogan and Gilmore.
- Chargers general manager Tom Telesco was the vice president of football operations for Indianapolis in 2012 when Patriots TE Dwayne Allen and DL Lawrence Guy played for the Colts.
- Chargers assistant head coach and special teams coordinator George Stewart coached the wide receivers for the Vikings from 2007-16, spending time with Patriots WR Cordarrelle Patterson.
 Patriots wide receivers coach Chad O'Shea worked under Stewart as an offensive assistant and defensive line coach Brendan Daly worked as a defensive assistant with the defensive line.
- Patriots QB Brian Hoyer played for Cleveland in 2013 while Chargers quarterbacks coach Shane Steichen was the quality control coach of the offense.
- Chargers WR Travis Benjamin played with Patriots DL Danny Shelton and QB Brian Hoyer for Cleveland.
- Chargers DT T.Y. McGill also played for Cleveland in 2017, teaming up with Patriots DB Jason McCourty and DL Danny Shelton.
- Patriots director of pro personnel Dave Ziegler worked in the Denver scouting department from 2011-12 while Chargers TE Virgil Green played for the Broncos.
- Chargers DT T.Y. McGill played with Patriots WR Phillip Dorsett and TE Dwayne Allen for Indianapolis from 2015-16.

CONNECTIONS

- Patriots QB Brian Hoyer played for the Cardinals Weeks 14-16 in 2012 while Chargers offensive coordinator Ken Whisenhunt was head coach of Arizona.
- Whisenhunt was also head coach of the Titans and defensive line coach Giff Smith worked in the same role from 2014-15 while Patriots DB Jason McCourty played in Tennessee.
- Chargers P Donnie Jones played for the Rams while Patriots offensive coordinator/quarterbacks coach Josh McDaniels worked in the same capacity for the Rams (2011) and defensive line coach Brendan Daly worked in the same role (2009-11).
- Chargers assistant special teams coach Keith Burns worked in the same capacity for the Broncos from 2007-12, spending time with Patriots offensive coordinator/quarterbacks coach Josh McDaniels when he was head coach in Denver and director of pro personnel Dave Ziegler worked in the scouting department. Ziegler also worked with defensive backs coach Ron Milus and linebackers coach Richard Smith in Denver.
- Patriots OL James Ferentz played with Chargers T Russell Okung and G Michael Schofield III on the Denver offensive line.
- Patriots DE Adrian Clayborn played in Tampa Bay in 2011 when Chargers running backs coach Alfredo Roberts coached the Buccaneer tight ends. Chargers quality control-offense Dan Shamash was quality control to the head coach in Tampa Bay with Clayborn.
- Clayborn also played for Atlanta from 2015-16 while Chargers linebackers coach Richard Smith was the defensive coordinator.
- Roberts also coached the tight ends in Indianapolis from 2012-15, spending time with Patriots TE Dwayne Allen, WR Phillip Dorsett and DL Lawrence Guy.

FORMER COLLEGE TEAMMATES

- Patriots CB Stephon Gilmore played for the South Carolina defense with Chargers DE Melvin Ingram III from 2009-11.
- Patriots LB Dont'a Hightower played at Alabama with Chargers NT Damion Square from 2008-11. Patriots special teams coach Joe Judge was also with the Crimson Tide at that time as a football analyst/special teams assistant. The trio won the National Championship together in 2009 and 2011.
- Chargers DE Darius Philon played with Patriots DL Trey Flowers and DL Deatrich Wise Jr. at Arkansas.
- Patriots LB Ramon Humber played at North Dakota State in 2005 when Chargers defensive coordinator Gus Bradley was the assistant head coach and defensive coordinator.
- Patriots RB James White shared the Wisconsin backfield with Chargers RB Melvin Gordon from 2012-13. Chargers FB Derek Watt was also a Badger with White and Gordon and Patriots consultant to the head coach Bret Bielema was head coach there in 2012.
- Patriots LB Kyle Van Noy shared the field with Chargers CB Michael Davis at BYU in 2013.
- Chargers K Michael Badgley and S Rayshawn Jenkins played with Patriots WR Phillip Dorsett and DL Ufomba Kamalu at Miami (Fla.). Dorsett also played with Chargers WR Travis Benjamin at Miami in 2011
- Patriots DB Keion Crossen played with Chargers RB Detrez Newsome at Western Carolina from 2014-17.
- Patriots DL Malcom Brown teamed up with Chargers S Adrian Phillips at Texas from 2012-13.
- Patriots OL Joe Thuney played with Chargers DL Justin Jones and DT T.Y. McGill at N.C. State.
- Patriots DB Obi Melifonwu teamed up with Chargers WR Geremy Davis at Connecticut.
- Patriots coaching assistant Atif Austin was the special teams coordinator/wide receivers coach at North Dakota State in 2014 while Chargers LB Kyle Emanuel played there.



TEAM

IF THE PATRIOTS WIN IN THE DIVISIONAL ROUND...

 The Patriots will break their own NFL record (126 wins) for most wins (regular and postseason) in a decade with 127, a record set originally by the 2000-09 Patriots. The Patriots would do so with one complete season remaining in the decade.

TEAMS OF THE DECADES

Team	Years	Reg. Season	Postseaso	n Total
New England	2000-09	112-48 (.700)	14-4 (.778)	126-52 (.708)
New England	2010-present	113-31 (.785)	13-6 (.684)	126-37 (.773)
Indianapolis	2000-09	115-45 (.719)	9-8 (.529)	124-53 (.701)
San Francisco	1990-99	113-47 (.706)	9-7 (.563)	122-54 (.693)

- The Patriots (13 wins) will match the NFL record for most postseason wins in a decade, held by New England (2000s), Dallas (1970s) and Pittsburgh (1970s) with 14.
- The Patriots will win their 16th Divisional Playoff game to tie Pittsburgh for the most Divisional wins in NFL history.
- The Patriots will extend their own NFL record by advancing in the postseason for the eighth-straight season (2011-18).

TEAMS TO WIN AT LEAST ONE PLAYOFF GAME IN CONSECUTIVE SEASONS

Team	Years	Consec. Seasons	Wins
New England	2011-17	7	13
Dallas	1991-96	6	12
Seattle	2012-16	5	8
New England	2003-07	5	11
Baltimore	2008-12	5	9
Philadelphia	2000-04	5	7
Green Bay	1993-97	5	9
Oakland	1973-77	5	7

- New England will win its ninth-straight home playoff game, dating back to 2014.
- The Patriots will extend their NFL record by reaching their eighth straight conference title game (2011-18). They will also play in the 15th conference championship game in franchise history, tying the San Francisco 49er's for second-most in NFL history.

MOST CONSECUTIVE CONFERENCE CHAMPIONSHIP GAME APPEARANCES SINCE 1970 MERGER

Team	Years	Results
New England Patriots	(7) 2011-2017	(4-3) W, L, L, W, L, W, W
Oakland Raiders	(5) 1973-1977	(1-4) L, L, L, W, L
Philadelphia Eagles	(4) 2001-2004	(1-3) L, L, L, W
Buffalo Bills	(4) 1990-1993	(4-0) W, W, W, W
Dallas Cowboys	(4) 1970-1973	(2-2) W, W, L, L
Dallas Cowboys	(4) 1992-1995	(3-1) W, W, L, W

MOST CONFERENCE CHAMPIONSHIP GAME APPEARANCES

ream	Guilles
Pittsburgh	16
San Francisco	15
New England	14
Dallas	14
Oakland	11
Denver	10

 The Patriots will improve their all-time franchise mark in the playoffs to 35-20 (.636), the best playoff winning percentage in NFL history among teams that have played at least 15 playoff games.

ALL-TIME BEST NFL PLAYOFF RECORDS (MINIMUM 15 POSTSEASON GAMES)

Team	Wins	Losses	Win Pct.
New England	34	20	.630
Baltimore	15	9	.625
Green Bay	34	22	.607
San Francisco	30	20	.600
Pittsburah	36	25	.590

TEAM

WHAT TO LOOK FOR IN THE PLAYOFFS...

- The Patriots will add to their NFL record by hosting a divisional playoff game for the ninth-straight season (2010-18). Miami is next with five straight home divisional playoff games (1981-85).
- The Patriots are 22-4 (.846) in home playoff games in their history.
- The Patriots are 24-7 when scoring first in a playoff game and 24-4 when leading at halftime.
- The Patriots are 21-1 in playoff games with a positive turnover ratio.
- In franchise history, the Patriots have 34 postseason wins and need two more to tie Pittsburgh (36) for the most postseason wins all-time.

MOST POSTSEASON WINS ALL-TIME

Team	Wins
Pittsburgh	36
Dallas	35
New England	34
Green Bay	34
San Francisco	30
Oakland	25

- The Patriots need one more Super Bowl win to tie the Pittsburgh Steelers (6) for most Super Bowl wins in NFL History. They are currently tied with Dallas (5) and San Francisco (5) with five Super Bowl wins.
- The Patriots have played in 10 Super Bowls, the most in NFL history.
- The Patriots will try to join Miami (3) and Buffalo (4) as the only teams to reach three consecutive Super Bowls.

ROBERT KRAFT

WHAT TO LOOK FOR IN THE PLAYOFFS...

- The Patriots divisional playoff game will be the team's 26th home playoff game under Robert Kraft's ownership. In the franchise's first 34 years, the Patriots hosted one home playoff game, a 31-14 loss to the Houston Oilers (12/31/78). In the 25 years since Kraft purchased the team on Jan. 21, 1994, the Patriots have gone 22-3 in their 25 home playoff games, including winning their first 11 during the Kraft ownership era before experiencing their first loss in 2010. The Patriots have won their past eight home playoff games.
- Since purchasing the team in 1994, Robert Kraft has 30 career postseason wins as an owner, third-most in NFL history.

MOST PLAYOFF WINS BY AN OWNERSHIP GROUP

Ownership	Years	Wins
The Rooney Family, Pittsburgh (1933-present)	86	36
Green Bay Packers (1919-present)	100	34
Robert Kraft, New England (1994-present)	24	30
The Mara Family, N.Y. Giants (1925-present)	94	24
Eddie DeBartolo, Jr., San Francisco (1977-1999)	23	22
Al Davis, Oakland/Los Angeles (1972-2011)	40	21
Pat Bowlen, Denver (1984-present)	35	21

BILL BELICHICK

IF THE PATRIOTS WIN IN THE DIVISIONAL ROUND...

 Bill Belichick will advance to his 13th conference championship game as a head coach, extending his record for the most since the 1970 merger.

MOST CONFERENCE CHAMPIONSHIP GAME APPEARANCES AS A HEAD COACH

Head Coach	Conference Championship Games
Bill Belichick	12
Tom Landry	10
	7
Chuck Noll	7



BILL BELICHICK

WHAT TO LOOK FOR IN THE PLAYOFFS...

 Bill Belichick will coach in his NFL-record 40th postseason game in the divisional round. He set the new NFL record a year ago in the 2017 AFC Divisional Playoff against Tennessee. It will also mark his 16th divisional playoff game as a head coach, the most in NFL history.

MOST POSTSEASON GAMES AS A HEAD COACH

Head Coach	Team(s)	Games
Bill Belichick	CLE/NE	39
Tom Landry	Dallas	36
Don Shula	BLT/MIA	36
Chuck Noll	Pittsburgh	24
Mike Holmgren	GB/SEA	24
Joe Gibbs	Washington	24

MOST DIVISIONAL GAMES AS A HEAD COACH

Head Coach	Team(s)	Games
Bill Belichick	CLE/NE	15
Don Shula	BLT/MIA	14
Tom Landry	Dallas	13

- Belichick has coached in 11 Super Bowls in his career, the most by a coach in NFL history.
- Bill Belichick is one of four NFL head coaches to win five or more championships since the league began postseason play in 1933, but the only one to win five Super Bowls. Belichick can join George Halas and Curly Lambeau as the only coaches with six titles.

HEAD COACHES WITH FOUR OR MORE NFL TITLES

Coach	NFL Titles	Championship Teams
George Halas	6	Chicago (1921, 33, 40, 41, 46 & 63)
Curly Lambeau	6	Green Bay (1929, 30, 31, 36, 39 & 44)
Bill Belichick	5	New England (SB XXXVI, XXXVIII, XXXIX, XLIX & LI)
Vince Lombardi	5	Green Bay (1961, 62, 65, SB & II)

TOM BRADY

IF THE PATRIOTS WIN IN THE DIVISIONAL ROUND...

- Tom Brady will improve to 13-2 (.866) in the divisional round of the playoffs, including a 12-1 (.923) mark at home.
- Tom Brady will advance to his 13th conference championship game, extending his NFL record. Gene Upshaw and George Blanda are second with 10 conference championship game appearances.
- Tom Brady will earn his 235th career victory. He is currently second in NFL history behind Adam Vinatieri's 236 wins entering Wild Card weekend.

MOST CAREER WINS IN NFL HISTORY (REGULAR AND POSTSEASON)

Player	Wins
Adam Vinatieri	236
Tom Brady	234
George Blanda	218
Jerry Rice	211
Gary Anderson	201

WHAT TO LOOK FOR IN THE PLAYOFFS...

The divisional playoff game will be the 15th of his career, extending his NFL record for all players.

MOST DIVISIONAL PLAYOFF GAMES PLAYED

Player	Team(s)	Divisional Games
Tom Brady	NE	14
Jerry Rice	SF/OAK	13

TOM BRADY

WHAT TO LOOK FOR IN THE PLAYOFFS... (CONT'D)

- Tom Brady is first in NFL history in postseason touchdown passes (71), passing yards (10,226), postseason wins (27) and postseason 300-yard games (14).
- Tom Brady is the winningest quarterback in NFL playoff history among signal callers who have made at least 10 starts, boasting a 27-10 record and winning percentage of .730.

MOST PLAYOFF WINS BY STARTING QB IN NFL HISTORY

Player	Team(s)	Playoff Wins
Tom Brady		
Joe Montana		
Terry Bradshaw	Pittsburgh	14
John Elway	Denver	14
Peyton Manning	IND/DEN	14
Brett Favre		
Ben Roethlisberger		

HIGHEST PLAYOFF WIN PCT. BY STARTING QB IN NFL HISTORY (MINIMUM 10 STARTS)

Player	Team(s)	W	L	PCT.
Bart Starr	Green Bay	9	1	.900
Jim Plunkett	OAK/L.A. Raiders	8	2	.800
Terry Bradshaw	Pittsburgh	14	5	.737
Troy Aikman	Dallas	11	4	.733
Tom Brady	New England	27	10	.730
Joe Montana	SF/KC	16	7	.696
Kurt Warner	STL/ARZ	9	4	.692
John Elway	Denver	14	7	.667
Joe Flacco	Baltimore	10	5	.667
Eli Manning	NY Giants	8	4	.667

 Tom Brady has the most playoff starts by a quarterback in NFL history and will look to extend his record this postseason.

MOST PLAYOFF STARTS BY A QUARTERBACK

Player	Team(s)	Starts
Tom Brady	New England	37
Peyton Manning	IND/DEN	27
Brett Favre	GB/MIN	24
Joe Montana	SF/KC	23
John Elway	Denver	21
Ben Roethlisberger	Pittsburgh	21

PATRICK CHUNG

WHAT TO LOOK FOR IN THE PLAYOFFS...

 Patrick Chung's next playoff game will be the 19th of his career, tying Kevin Faulk for seventh-most in team history.

JULIAN EDELMAN

WHAT TO LOOK FOR IN THE PLAYOFFS...

 With five receptions, Julian Edelman (89) will pass Reggie Wayne (93) for second in NFL history in postseason receptions. Jerry Rice is first with 151.

MOST POSTSEASON RECEPTIONS IN NFL HISTORY

Jerry Rice	151
Reggie Wayne	93
Julian Edelman	89
Hines Ward	88
Wes Welker	88

 With 39 receiving yards, Julian Edelman (1,024 yards) will move into top 10 in NFL history for postseason receiving yards.



JULIAN EDELMAN

WHAT TO LOOK FOR IN THE PLAYOFFS... (CONT'D)

- Julian Edelman needs one touchdown reception to tie Danny Amendola
 (6) for third in franchise history and two touchdowns to tie David Givens
 (7) for second in team history for most playoff touchdown receptions.
- Julian Edelman is tied with Deion Branch and Rob Gronkowski for first in franchise history with four 100-yard receiving games in the playoffs.

MOST POSTSEASON 100-YARD RECEIVING GAMES IN PATRIOTS HISTORY

Julian Edelman	4
Rob Gronkowski	4
Deion Branch	4
Wes Welker	3

 With five punt returns in the playoffs, Julian Edelman (29) will move ahead of Troy Brown (33) for the most postseason punt returns in team history. With six punt returns, he will move ahead of David Meggett (34) and Brian Mitchell (34) for the most postseason punt returns in NFL history. He already has the most postseason punt return yards (366) in NFL history.

STEPHEN GOSTKOWSKI

WHAT TO LOOK FOR IN THE PLAYOFFS...

- Stephen Gostkowski is second all-time in postseason points with 180, behind Adam Vinatieri's 237.
- With five field goals in the playoffs, Gostkowski (34) will tie David Akers (39) for second-most postseason field goals behind Adam Vinatieri's 56

ROB GRONKOWSKI

WHAT TO LOOK FOR IN THE PLAYOFFS...

- With 28 receiving yards, Rob Gronkowski will become just the second Patriot in team history to reach the 1,000-yard milestone for career receiving yards in the playoffs.
- Rob Gronkowski (68) needs two receptions to move ahead of Wes Welker (69) into second place in franchise history for postseason receptions. Julian Edelman is first with 89 postseason receptions.
- With one touchdown reception, Rob Gronkowski will move ahead of John Stallworth into sole possession of second place in NFL history for most postseason touchdown receptions.

MOST POSTSEASON TOUCHDOWN RECEPTIONS IN NEL HISTORY

III III ETIISTORT		
Player	Team(s)	TDs
Jerry Rice	SF/OAK	22
Rob Gronkowski	New England	12
John Stallworth	Pittsburgh	12
Fred Biletnikoff	Oakland	10
Larry Fitzgerald	Arizona	10
	Green Bay	
	MIN/NE	
	Pittsburgh	

ROB GRONKOWSKI

WHAT TO LOOK FOR IN THE PLAYOFFS... (CONT'D)

With one 100-yard receiving game, Rob Gronkowski will have the most 100-yard receiving games in NFL postseason history among all tight ends. He will also pass Julian Edelman and Deion Branch (4) for most 100-yard receiving games in Patriots playoff history.

MOST POSTSEASON 100-YARD GAMES BY A TIGHT END IN NFL HISTORY

DI A HOIH END IN IN ELIGIBIE			
Player Team(s) 100-Yard Ga			
New England	4		
San Francisco	4		
PHI/GB	4		
Indianapolis	3		
CHI/CAR			
	Team(s)New England San Francisco PHI/GB Indianapolis		

MOST POSTSEASON 100-YARD RECEIVING GAMES IN PATRIOTS HISTORY

Rob Gronkowski4	
Deion Branch4	
Julian Edelman4	
Wes Welker 3	

DURON HARMON

WHAT TO LOOK FOR IN THE PLAYOFFS...

 Duron Harmon (3) needs one postseason interception to tie Ty Law (4) for third in franchise history and two to tie Asante Samuel (5) for second. Rodney Harrison is first with seven postseason picks.

DEVIN MCCOURTY

WHAT TO LOOK FOR IN THE PLAYOFFS...

 Devin McCourty's next playoff game will be the 20th of his career, tying Matt Light and Troy Brown for sixth in franchise history.

MATTHEW SLATER

WHAT TO LOOK FOR IN THE PLAYOFFS...

Matthew Slater's next playoff game will be his 21st, tying Vince Wilfork for the fourth most playoff games in franchise history. He will pass Matt Light and Troy Brown, who also have 20 playoff appearances.

JAMES WHITE

WHAT TO LOOK FOR IN THE PLAYOFFS...

With one touchdown (receiving or rushing), James White will record the ninth postseason score of his career, passing LeGarrette Blount (8) for second-most postseason touchdowns in franchise history. Rob Gronkowski is first with 12 touchdowns.

MOST POSTSEASON TOUCHDOWNS IN PATRIOTS HISTORY

III I AI NIOIS I IIS I OI	` '
Rob Gronkowski	12
James White	8
LeGarrette Blount	8
David Givens	7
Danny Amendola	6
Tom Brady	6



PATRIOTS PROJECTED CONTRIBUTORS: OFFENSE

QB 12

RB 26

WR 15



TOM BRADY | 6-4 | 225 | MICHIGAN

- 19th season; a 14-time Pro Bowler and five-time champion.
- Has the most overall passing yards (80,740) and TDs (588).
- All-time winningest QB with 234 career victories.

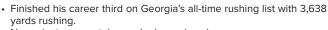
RB 28



JAMES WHITE | 5-10 | 205 | WISCONSIN

- Plays a key role in both rushing and receiving and has most receiving TDs by a running back since 2015 with 19.
- Holds three SB records with receptions (14), points (20) and TDs (three).
- Named a captain for the first time in 2018.

SONY MICHEL | 5-11 | 215 | GEORGIA



- Named a team captain as a junior and senior.
- · Had four NFL 100-yard games in 2018.

CHRIS HOGAN | 6-1 | 210 | MONMOUTH

- Played lacrosse at Penn State before transferring to Monmouth for football.
- Played for Buffalo from 2012-15 before joining New England in 2016.
- Scored a career-high five TDs in 2017 despite only playing in nine games.

WR 11

JULIAN EDELMAN | 5-10 | 198 | KENT STATE

- Converted college quarterback drafted by New England in the seventh round of the 2009 draft.
- 499 career receptions are fifth-most in team history.
- 6.3 receptions per game, sixth-highest since in the NFL since 2015.



69



CORDARRELLE PATTERSON | 6-2 | 228

- Sixth-year pro has spent career with Vikings (2013-16) and Raiders (2017).
- Has one rushing TD, one KOR TD and three receiving TDs this season.
- Has four career touchdown runs of 40 or more yards.

ROB GRONKOWSKI | 6-6 | 268 | ARIZONA TE Leads the NFL with 79 touchdown receptions since 2010.

- Brady has found him for 78 touchdowns, second-most in QB/TE history.
- Most 10-plus TD seasons by a TE in NFL history with five.

TRENT BROWN | 6-8 | 380 | FLORIDA

- Played for the 49ers from 2015-17 before being traded to the Patriots.
- Started each of the 42 games he appeared in the past three seasons.
- Bill Belichick has referred to him as the biggest player he's ever coached.

JOE THUNEY | 6-5 | 308 | N.C. STATE

- USA Today First-Team All-American while at N.C. State.
- Drafted by New England in the third round (78th overall) in 2016.
- Has started all 48 regular-season games and six postseason games.

DAVID ANDREWS | 6-3 | 300 | GEORGIA

- Earned a starting job in his rookie year and has started 57-of-60 games.
- Nephew of long-time NFL head coach and player Dan Reeves.
- Named a team captain for the second consecutive season in 2018

SHAQ MASON | 6-1 | 310 | GEORGIA TECH

- Full name is Shaquille Olajuwon Mason after Shaquille O'Neal and Hakeem Olajuwon.
- Has started 55-of-60 regular-season games since joining the team.

MARCUS CANNON | 6-6 | 335 | TCU

- · Has made 54 regular-season starts.
- A two-time SB Champion and named to 2016 AP All-Pro Second Team.
 - Lettered in both football and track and field at TCU.

PHILLIP DORSETT | 5-10 | 210

Fourth-year player out of the University of Miami.





REX BURKHEAD | 5-10 | 215

RB 34





- special teams. Joined the Patriots in 2017 after four seasons with the Bengals.
- Named after 1980s Kentucky basketball star Rex Chapman, whom Rex's father played against in high school.

JAMES DEVELIN | 6-3 | 255

FΒ

46 Played at Brown as a defensive end be-

converting

offense while playing

in the Arena Football



- League. In 2017, became the first Patriots fullback since Sam Cunningham in 1978 to earn Pro Bowl honors.
- Spent time in the AFL and on the Cincinnati practice squad for two seasons before working his way onto the Patriots 53-man roster
- Notched his first career multi-score game in a Week 13 win vs. MIN and now has a career-high 4 rush TDs.





PATRIOTS PROJECTED CONTRIBUTORS: DEFENSE



- Led the team in sacks each of the last three seasons including 2018 with 71/2.
- His 71/2 sacks are a career-high.
- Notched a team-high nine tackles in the 2017 AFC Championship game.
- Finished his career at Arkansas as the active SEC leader in tackles for loss.



LAWRENCE GUY | 6-4 | 315 | ARIZONA STATE

- Started all but one game in 2018 and led the line with 60 tackles.
- Eight-year NFL veteran with stints with the Colts, Chargers and Ravens.
- Three-time honorable mention All-Pac-10 selection at Arizona State.



MALCOLM BROWN | 6-2 | 320 | TEXAS

- Has started 51-of-60 games since being drafted.
- Recorded 38 total tackles in the 2018 regular season.
- Started eight playoff games, recording one sack and 29 total tackles.



DEATRICH WISE JR. | 6-5 | 275 | ARKANSAS

- Had a strong rookie campaign, recording 26 tackles and five sacks.
- Became the first Patriot since Chandler Jones to record a sack in his first two NFL games.



DONT'A HIGHTOWER | 6-3 | 260 | ALABAMA

- One of two players in NFL history with multiple national titles and Super Bowl titles along with Russell Maryland.
- Earned Pro Bowl honors in 2016 for the first time in his career.
- Full name is Qualin Dont'a Hightower.



ELANDON ROBERTS | 6-0 | 238 | HOUSTON

- Started 30-of-44 regular-season games and totaled 174 tackles.
- Made his first start in 2016 against N.Y. Jets and made seven tackles.
- Emerged as a starter his rookie season after being a sixth-round choice.



KYLE VAN NOY | 6-3 | 250 | BYU

- Played a key role in 2017 after the injury to Dont'a Hightower.
- Hit career-highs in tackles (90) and scored two TDs in 2018.
- Spent three seasons in Detroit before being traded to New England.



STEPHON GILMORE | 6-1 | 202 | SOUTH CAROLINA

- Has started all but two games in his seven-year career.
- Earned second career Pro Bowl invitation and first with the Patriots in 2018.
- Made a game-clinching pass breakup in the 2017 AFC Championship.



JASON McCOURTY | 5-11 | 195 | RUTGERS

- Playing alongside his twin brother Devin for the first time since college.
- Playing his 10th NFL season after eight with Tennessee and one in Cleveland.
- Jason and Devin are enshrined in the Rutgers Hall of Distinguished Alumni.



PATRICK CHUNG | 5-11 | 215 | OREGON

- Played for New England for nine of 10 NFL seasons.
- Recorded 80 tackles in 2018 while starting 14-of-15 games.
- Named a team captain for the first time in 2018.



DEVIN McCOURTY | 5-10 | 195 | RUTGERS

- Matched a career-high with 94 tackles as last line of defense in 2017.
- Four Pro Bowl seasons with New England: 2010, 14, 16-17.
- Elected captain by his teammates every year since 2011.

ADRIAN CLAYBORN







(11/12/17).

DANNY SHELTON | 6-2 | 345



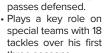


- Totaled 149 tackles over his career.
- Has started 46-of-59 games in his career.

JONATHAN JONES | 5-10 | 190

CB

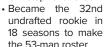




three seasons. · Played in all 48 regular season games the last three years.

J.C. JACKSON | 6-1 | 198

 Full name is Jerald Christopher Jackson.

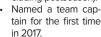


· Had three interceptions in 2018.



DURON HARMON | 6-1 | 205





Recorded a career-high seven passes defensed in 2017.





INDIVIDUAL AND TEAM NOTES



ROBERT KRAFT CHAIRMAN 8 CEO

Since Robert Kraft purchased the team in 1994, the Patriots have experienced one of the most dramatic turnarounds in the history of sports. Now in his 25th season of ownership, Kraft has transformed one of the league's least successful clubs into what observers view as a model NFL franchise. In the five seasons immediately preceding his purchase (1989-93), the Patriots were a moribund team, winning just 19 of 80 games (.238 pct.) and logging the worst record in the NFL over that span. When he bought the franchise on Jan. 21, 1994, Kraft announced his intention to bring a championship to New England, a tall order considering the team's



previous success rate. But under Kraft's leadership, the Patriots have won more division titles (18), conference crowns (9) and Super Bowl championships (5) than any other NFL team. Additionally, the Patriots have achieved the most winning seasons (22) and have the fewest losing seasons (2) since Kraft assumed ownership beginning in 1994. Super Bowl LII was the ninth Super Bowl appearance since Kraft purchased the team, a period during which no other team has appeared in more than four Super Bowls. In Kraft's 25 seasons, the Patriots have qualified for the playoffs 20 times, more than doubling the franchise's accomplishments during its first 34 seasons. In 2018, Kraft earned his 22nd winning season in 25 years of owning the franchise.

	Pre-Kraft	Pre-Kraft	Kraft Era
	1960-93	1989-93	1994-18
Overall Record Winning Pct. Super Bowl Titles Conference Titles Division Titles Playoff Seasons Playoff Record Home Playoff Games Home Playoff Record	225-276-9 .450 0 1 3 6 4-6 1 0-1	19-61 .238 0 0 0 0 0 	309-135 .696 5 9 18 20 30-14 25 22-3

WHAT TO LOOK FOR IN 2018

- Since purchasing the team in 1994, Robert Kraft has 30 career postseason wins as an owner, third-most in NFL history behind the Rooney Family in Pittsburgh (36) and the Green Bay Packers (34). The Rooney Family founded the Steelers in 1933 while the Green Bay Packers were founded in 1919.
- Under Robert Kraft's guidance, the 2000-09 Patriots set the NFL record for most wins in a decade in NFL history with 126 overall wins overall. With 11 wins in 2018, the Patriots tied that record for the current decade and can set the mark with a postseason win.

DYNASTY VS. DYNASTY

Of all of the great teams throughout the Super Bowl era, the New England Patriots and the San Francisco 49ers have set a standard of extended excellence above all of the others. The 49ers run of success spanned two decades, while New England's streak is still in progress.

49	9ERS (1981-98)	PATRI	OTS (2001-PRESENT
	5	Super Bowl Appearances	8
	5	Super Bowl Titles	5
	10 in 18 years	Conference Title Games	12 in 17 years
	22-11 (.667)	Playoff Record	27-10 (.730)
	13	Division Titles	16
	16	Playoff Seasons	16
	207-72-1 (.741)	Regular Season Record	220-68 (.764)
	108	Pro Bowl Selections	91
	21 in 18 years	Home Playoff Games	22 in 17 years
	13 in 18 years	First-Round Byes	13 in 18 years
	4 in 18 years	Playoff One-and-Dones	2 in 17 years
	122 (1990-99)	Most Wins in a Decade	126 (2 times)

SINCE ROBER	RT KRA TEAM I			SED
TOTAL VICTORIES SINC				A/)
New England Patriots				
Pittsburgh Steelers				254
Green Bay Packers Denver/Indianapolis				
TOTAL VICTORIES SINC	E 1994 (II	NCL. PO	STSEAS	ON)
New England Patriots				
Pittsburgh Steelers Green Bay Packers				
Indianapolis				
MOST HOME VICTORIES	S SINCE 1	994 (INC	CL. POST	TSEASON,
New England Patriots				
Green Bay Packers Pittsburgh Steelers				
Denver Broncos				
WINNING PERCENTAGE	SINCE 19	94 (INC	L. POST	SEASON)
TEAM New England Patriots	W 309	<i>L</i> 135	<i>T</i> 0	Pct. .696
Pittsburgh Steelers	274	158	2	.634
Green Bay Packers	269	165	2	.619
Denver Broncos	249	174	0	.589
PLAYOFF WINNING PER				
TEAM New England Patriots	W 30	<i>L</i> 14	<i>T</i> 0	<i>Pct.</i> .682
Baltimore Ravens	30 15	9	0	.625
Denver Broncos	14	9	Ö	.609
Pittsburgh Steelers	20	14	0	.588
New York Giants	10	7	0	.588
Denver Broncos				2 2 2
CONFERENCE CHAMPIO	ONSHIPS	SINCE 1	994	
New England Patriots				
Pittsburgh Steelers Denver Broncos				
Green Bay Packers				
N.Y. Giants				3
Seattle Seahawks				3
DIVISION CHAMPIONS				
New England Patriots Pittsburgh Steelers				
Green Bay Packers				
Indianapolis Colts				10
PLAYOFF VICTORIES SIL	NCE 1994	ţ		
New England Patriots				
Pittsburgh Steelers Green Bay Packers				20
BAL/iND/PHI				15
PLAYOFF VICTORIES AL	I TIME			
Rooney Family, Pittsburgh		ant)		36
Green Bay Packers (1919-p	resent)			34
Robert Kraft, New Englan	d Patriots	(1994-pre	sent)	30
PLAYOFF GAMES PLAYE	D SINCE	1994		
New England Patriots				
Green Bay Packers				36
Pittsburgh SteelersIndianapolis Colts				
·		••••••	••••••	
PLAYOFF SEASONS SIN New England Patriots				20
Green Bay Packers				
Indianapolis Colts				

Indianapolis Colts......17

Pittsburgh Steelers......16



ROBERT KRAFT CHAIRMAN 8 CEO

NINE CONFERENCE TITLES

The 2017 AFC Championship marked the ninth conference championship for Robert Kraft as Patriots owner. His nine crowns are more than any other owner in NFL history in the Super Bowl Era (since 1966).

MOST CONFERENCE CHAMPIONSHIPS BY AN OWNER IN SUPER BOWL ERA

Owner Robert Kraft	<i>TEAM</i> New England	# 9	SEASONS 1996, 2001, 2003, 2004,	SUPER BOWL APPEARANCES XXXI, XXXVI, XXXVIII, XXXIX,
			2007, 2011, 2014, 2016, 2017	XLII, XLVI, XLIX, LI, LII
Pat Bowlen	Denver	7	1986, 1987, 1989, 1997, 1998, 2013, 2015	XXI, XXII, XXIV, XXXII, XXXIII, XLVIII, 50
Jack Kent Cooke	Washington	5	1972, 1982, 1983, 1987, 1991	VII, XVII, XVIII, XXII, XXVI
Al Davis	Oakland/L.A. Raiders	5	1967, 1976, 1980, 1983, 2002	II, XI, XV, XVIII, XXXVII
Eddie DeBartolo	San Francisco	5	1981, 1984, 1988, 1989, 1994	XVI, XIX, XXIII, XXIV, XXIX
Clint Murchison	Dallas	5	1970, 1971, 1975, 1977, 1978	V, VI, X, XII, XIII
Packers Stockholders	Green Bay	5	1966, 1967, 1996, 1997, 2010	I, II, XXXI, XXXII, XLV
Joe Robbie	Miami	5	1971, 1972, 1973, 1982, 1984	VI, VII, VIII, XVII, XIX



A WINNING TRADITION

Kraft's winning percentage with the Patriots (.696) since taking over the team in 1994 is the highest among all owners/ownership groups with at least 200 wins (regular and postseason) with one team. He is just one of four owners with at least 200 wins and a winning percentage over .600.

Owner	Team	Years	Winning Pct.
Robert Kraft	Patriots	1994-present	.696
Eddie DeBartolo, Jr.	49ers	1977-1999	.636
Clint Murchison, Jr.	Cowboys	1960-1983	.634
Joe Robbie	Dolphins	1966-1989	.609
Pat Bowlen	Denver	1984-present	.596

ALL-TIME POSTSEASON WINS

Robert Kraft has 30 career postseason wins, which are the third-most in NFL history.

OWNERSHIP	YEARS	WINS
The Rooney Family, Pittsburgh (1933-present)	86 .	36
Green Bay Packers (1919-present)	100 .	34
Robert Kraft, New England (1994-present)	25.	30
The Mara Family, N.Y. Giants (1925-present)	94 .	24
Eddie DeBartolo, Jr., San Francisco (1977-1999)	23.	22
Al Davis, Oakland/Los Angeles (1972-2011)	40 .	21
Pat Bowlen, Denver (1984-present)	35 .	21

KRAFT PASSES OTHER OWNERS

The Patriots have 309 wins overall under Robert Kraft. He has produced more victories than every other Patriots owner combined. Under Kraft, the Patriots are 309-135 overall since he purchased the team in 1994. Kraft's predecessors in the owner's office went 225-276-9 in the 34 years prior to his purchase of the team.

CONTINUITY BREEDS SUCCESS

New England is the first team in NFL history to win five Super Bowls with the same owner (Robert Kraft), head coach (Bill Belichick) and quarterback (Tom Brady).

PATRIOTS IN THE PLAYOFFS

The Patriots have qualified for the playoffs 26 times in their 59-year history. Twenty of those playoff berths have come in the 25 seasons since Robert Kraft purchased the team in 1994, a dramatic contrast to the six total playoff berths the team earned in its first 34 years of existence. The Patriots have won 21 division crowns, including 16 in the last 18 seasons and 18 of which have come since Robert Kraft's purchase in 1994.

PATRIOTS PLAYOFF SEASONS (26)

Year	How Qualified	Seed	Rec.	Result
2018	Division Champions	2	??	??
2017	Division Champions	1	2-1	AFC Champions
2016	Division Champions	1	3-0	Super Bowl Champions
2015	Division Champions	2	1-1	AFC Championship Game
2014	Division Champions	1	3-0	Super Bowl Champions
2013	Division Champions	2	1-1	AFC Championship Game
2012	Division Champions	2	1-1	AFC Championship Game
2011	Division Champions	1	2-1	AFC Champions
2010	Division Champions	1	0-1	AFC Divisional Round
2009	Division Champions	3	0-1	Wild Card Round
2007	Division Champions	1	2-1	AFC Champions
2006	Division Champions	4	2-1	AFC Championship Game
2005	Division Champions	4	1-1	AFC Divisional Round
2004	Division Champions	2	3-0	Super Bowl Champions
2003	Division Champions	1	3-0	Super Bowl Champions
2001	Division Champions	2	3-0	Super Bowl Champions
1998	Wild Card	6	0-1	Wild Card Round
1997	Division Champions	3	1-1	AFC Divisional Round
1996	Division Champions	2	2-1	AFC Champions
1994	Wild Card	5	0-1	Wild Card Round
1986	Division Champions	3	0-1	AFC Divisional Round
1985	Wild Card	5	3-1	AFC Champions
1982*	16-Team Format	7	0-1	First Round
1978	Division Champions	2	0-1	AFC Divisional Round
1976	Wild Card	4	0-1	AFC Divisional Round
1963	Division Champions		1-1	AFL Championship Game

*-Strike Year | Bold indicates Kraft era

34-20 Record

A MODEL OF CONSISTENCY

Since Kraft took ownership of the team in 1994, the Patriots have had just three head coaches - Bill Parcells (1994-1996), Pete Carroll (1997-1999) and current head coach Bill Belichick (2000-present). The only team with fewer head coaches since 1994 is the Pittsburgh Steelers, who have had two: Bill Cowher (1992-2006) and Mike Tomlin (2007-present).

FEWEST HEAD COACHES SINCE 1994

Pittsburgh2	
New England3	
Baltimore Ravens*3	
NFL average6.7	

AFC EAST HEAD COACHES SINCE 1994

 New England
 3

 N.Y. Jets
 8

 Buffalo
 10

 Miami
 11

Since 1996

ALL-TIME PLAYOFF RESULTS

The Patriots have compiled a 34-20 record in their 54 playoff games and their .630 playoff winning percentage is the best in NFL history among teams that have played at least 15 playoff games.

PATRIOTS PLAYOFF RECORD BY ROUND

Round	Record
First Round*	0-1
Wild Card Round	4-3
Divisional Round	15-6
AFC Championship	10-4
AFL Championship	0-1
Super Bowl	5-5
Total	34-20

*1982 Strike Season

ALL-TIME BEST NFL PLAYOFF RECORDS (MINIMUM 15 POSTSEASON GAMES)

Team	Wins	Losses	Win Pct.
New England	34	20	.630
Baltimore	15	9	.625
Green Bay	34	22	.607
San Francisco	30	20	.600
Pittsburgh	36	25	.590
OAK/L.A. Raiders	25	19	.568
Dallas	35	27	.565

MOST POSTSEASON WINS ALL-TIME

Team	Wins
Pittsburgh Steelers	36
Dallas Cowboys	35
New England Patriots	34
Green Bay Packers	34
San Francisco 49ers	30
Oakland Raiders	25

PATRIOTS IN THE PLAYOFFS

The Patriots have qualified for the playoffs 26 times in their 59-year history. Twenty of those playoff berths have come in the 25 seasons since Robert Kraft purchased the team in 1994, a dramatic contrast to the six total playoff berths the team earned in its first 34 years of existence. The Patriots have won 21 division crowns, including 16 in the last 18 seasons, and 18 of which have come since Robert Kraft's purchase in 1994.

PATRIOTS PLAYOFF SEASONS (26)

PATRIOTS PLAYOFF SEASONS (26)					
Year	How Qualified	Seed	Rec.	Result	
2018	Division Champions	2	??	??	
2017	Division Champions	1	2-1	AFC Champions	
2016	Division Champions	1	3-0	Super Bowl Champions	
2015	Division Champions	2	1-1	AFC Championship Game	
2014	Division Champions	1	3-0	Super Bowl Champions	
2013	Division Champions	2	1-1	AFC Championship Game	
2012	Division Champions	2	1-1	AFC Championship Game	
2011	Division Champions	1	2-1	AFC Champions	
2010	Division Champions	1	0-1	AFC Divisional Round	
2009	Division Champions	3	0-1	Wild Card Round	
2007	Division Champions	1	2-1	AFC Champions	
2006	Division Champions	4	2-1	AFC Championship Game	
2005	Division Champions	4	1-1	AFC Divisional Round	
2004	Division Champions	2	3-0	Super Bowl Champions	
2003	Division Champions	1	3-0	Super Bowl Champions	
2001	Division Champions	2	3-0	Super Bowl Champions	
1998	Wild Card	6	0-1	Wild Card Round	
1997	Division Champions	3	1-1	AFC Divisional Round	
1996	Division Champions	2	2-1	AFC Champions	
1994	Wild Card	5	0-1	Wild Card Round	
1986	Division Champions	3	0-1	AFC Divisional Round	
1985	Wild Card	5	3-1	AFC Champions	
1982*	16-Team Format	7	0-1	First Round	
1978	Division Champions	2	0-1	AFC Divisional Round	
1976	Wild Card	4	0-1	AFC Divisional Round	
1963	Division Champions		1-1	AFL Championship Game	

*-Strike Year | Bold indicates Kraft era

34-20 Record

PLAYOFF BERTHS UNDER KRAFT

New England has qualified for the playoffs 26 times in its 59-year history. The Patriots have earned 20 of those playoff berths in the 25 seasons since Robert Kraft purchased the team in 1994. New England has won 21 division crowns overall (20 AFC East crowns) and has qualified as a Wild Card team on four occasions (1998, 1994, 1985 and 1976).



The Patriots also qualified for the playoffs in 1982 as part of a 16-team tournament following a players' strike.

ANNUAL ACHIEVEMENT

The Patriots won more than half of their games for the 18th straight year in 2018. They are the first team to win more than half of their games in 18 straight seasons since free agency began in 1993.

The Patriots are also the first team to win more than half of their games in 18 straight seasons since the 1970 AFL-NFL merger, moving past the 49ers (16 straight from 1983-98) and the Cowboys (16 straight from 1970-85).

The Patriots have now won nine or more games in 22 of the 25 seasons Robert Kraft has owned the team.

MOST CONSECUTIVE WINNING SEASONS (SINCE 1970 NFL MERGER)

Team	Years	Winning Seasons
New England	2001-18	18
San Francisco	1983-98	16
Dallas	1970-85	16
Oakland	1970-80	11

MOST CONSECUTIVE WINNING SEASONS ALL-TIME

231 CONSECUTIVE WINNING SEASONS ALL TIM			
Team	Years	Winning Seasons	
Dallas	1966-85	20	
New England	2001-18	18	
San Francisco	1983-98	16	
Oakland	1965-80	16	
Chicago	1930-44	15	
Green Bay	1934-47	14	
Cleveland	1957-69	13	

CONTINUED ADVANCEMENT

TEAMS TO WIN AT LEAST ONE PLAYOFF GAME IN CONSECUTIVE SEASONS

Team	Years	Consec. Seasons	Wins
New England	2011-17	7	13
Dallas	1991-96	6	12
Seattle	2012-16	5	8
New England	2003-07	5	11
Baltimore	2008-12	5	9
Philadelphia	2000-04	5	7
Green Bay	1993-97	5	9
Oakland	1973-77	5	7

2018 AFC EAST CHAMPIONS

The New England Patriots claimed the AFC East Division title for the 10th consecutive season and for the 18th time under Robert Kraft in 2018. New England joined the Atlanta Braves as the only franchises from the NFL, NBA, MLB or NHL to win at least 10 straight division titles. Atlanta won 14 consecutive Division championships

DIVISION CHAMPIONSHIPS SINCE 1994

New England	18
Pittsburgh	
Green Bay	12
Indianapolis	10

PLAYOFF TRENDS SINCE 1970

PATRIOTS PLAYOFF TRENDS (SINCE 1970 NFL MERGER)

All-Time (33-19)	Record
vs. AFC	28-14
vs. NFC	5-5
Home	22-4
Away	6-10
Leading at Halftime	24-4
Trailing at Halftime	6-13
Tied at Halftime	3-2
Leading After 3 Quarters	24-4
Tied After 3 Quarters	
Trailing After 3 Quarters	6-15
Decided by 7 Points or Fewer	14-9
Decided by 3 Points or Fewer	
When Scoring First	24-7
When Not Scoring First	9-12
Positive Turnover Ratio	21-1
Even Turnover Ratio	5-5
Negative Turnover Ratio	7-13
Winning or Even Penalty Ratio	26-4
Losing Penalty Ratio	
With a 100-Yard Rusher	
Without a 100-Yard Rusher	
With a 100-Yard Receiver	17-8
Without a 100-Yard Receiver	16-11
When Allowing a 100-Yard Rusher	4-5
When Not Allowing a 100-Yard Rusher	29-14
When Allowing a 100-Yard Receiver	
When Not Allowing a 100-Yard Receiver	26-11
With a 300-Yard Passer	
Without a 300-Yard Passer	
Allowing a 300-Yard Passer	7-3
Not Allowing a 300-Yard Passer	
J	

MOST PLAYOFF WINS IN A DECADE

The Patriots won 14 playoff games in the decade from 2000-09, tying the 1970s Pittsburgh Steelers and Dallas Cowboys for the most playoff victories by any NFL team in a decade.

MOST PLAYOFF VICTORIES IN A DECADE

MOST I EATOTT VIOLOTILES III A DECADE				
Team	Decade	Playoff Wins	Championships	
New England	2000s	14	2001, 03, 04	
Dallas	1970s	14	1971, 77	
Pittsburgh	1970s	14	1974-75, 1978-79	
New England	2010-present	t 13	2014, 16	
San Francisco	1980s	13	1981, 84, 1988-89	
Dallas	1990s	12	1992-93, 95	
Washington	1980s	11	1982, 87	
Buffalo	1990s	10		
Philadelphia	2000s	10	-	
Pittsburgh	2000s	10	2005, 08	

SUSTAINED PLAYOFF SUCCESS

The Patriots won 11 playoff games from 2003-07, tying the NFL's highest playoff victory total over a five-season span.

MOST PLAYOFF VICTORIES IN A FIVE-YEAR SPAN

MOSTILATORI	I VICTORIES IN ATTVE TEAR ST		
Team	5-Year Span	Playoff Wins	SB Wins
New England	2003-07	11	2
Dallas	1991-95	11	3
Dallas	1992-96	11	3
New England	2013-17	10	2
New England	2001-05	10	3
Pittsburgh	1974-78	10	3
Pittsburgh	1975-79	10	3
New England	2012-16	9	2
Buffalo	1990-94	9	0
Green Bay	1993-97	9	1
Baltimore	2008-12	9	1

PATS REACH 50 PLAYOFF GAMES

The Patriots are one of five NFL teams with 50 postseason games. Super Bowl LII was the Patriots 54th postseason game.

MOST POSTSEASON GAMES PLAYED

Team	Games Played
Dallas	62
Pittsburgh	61
Green Bay	56
New England	54
San Francisco	50

PATRIOTS AT HOME IN THE PLAYOFFS

The Patriots are 22-4 (.846) at home in the playoffs in their history. Twenty five of the franchise's 26 home playoff games have taken place since Robert Kraft purchased the team 24 years ago. After Kraft bought the team, the Patriots won 11 consecutive home playoff games before experiencing a home loss.

PATRIOTS AT HOME IN THE PLAYOFFS (22-4)

PAIRIOIS AT HOME IN			THE PLATOFFS (22-4)		
	Date	Round	Opponent	W/L	Score
	01/21/18	AFC Championship	Jacksonville	W	24-20
	01/13/18	AFC Divisional	Tennessee	W	35-14
	01/22/17	AFC Championship	Pittsburgh	W	36-17
	01/14/17	AFC Divisional	Houston	W	34-16
	01/16/16	AFC Divisional	Kansas City	W	27-20
	01/18/15	AFC Championship	Indianapolis	W	45-7
	01/10/15	AFC Divisional	Baltimore	W	35-31
	01/11/14	AFC Divisional	Indianapolis	W	43-22
	01/20/13	AFC Championship	Baltimore	L	13-28
	01/13/13	AFC Divisional	Houston	W	41-28
	01/22/12	AFC Championship	Baltimore	W	23-20
	01/14/12	AFC Divisional	Denver	W	45-10
	01/16/11	AFC Divisional	N.Y. Jets	L	21-28
	01/10/10	AFC Wild Card	Baltimore	L	14-33
	01/20/08	AFC Championship	San Diego	W	21-12
	01/12/08	AFC Divisional	Jacksonville	W	31-20
	01/07/07	AFC Wild Card	N.Y. Jets	W	37-16
	01/07/06	AFC Wild Card	Jacksonville	W	28-3
	01/16/05	AFC Divisional	Indianapolis	W	20-3
	01/18/04	AFC Championship	Indianapolis	W	24-14
	01/10/04	AFC Divisional	Tennessee	W	17-14
	01/19/02	AFC Divisional	Oakland	W	16-13 (OT)
	12/28/97	AFC Wild Card	Miami	W	17-3
	01/12/97	AFC Championship	Jacksonville	W	20-6
	01/05/97	AFC Divisional	Pittsburgh	W	28-3
	12/31/78	AFC Divisional	Houston	L	14-31

HOME DOMINANCE

The Patriots have a 22-4 (.846) all-time record in home playoff games. The Patriots .846 winning percentage at home in the post-season is first among teams with at least 15 home playoff games and their 22 wins are the most. The Patriots are one of four teams with at least 20 wins at home. Pittsburgh has 21 home wins in the postseason, followed by Dallas (20) and San Francisco (20).

BEST HOME PLAYOFF RECORDS

Team	Record	Win Pct.	
New England	22-4	846	
Oakland	19-5	792	
Green Bay	18-5	783	
Denver	17-5	773	
Washington	13-5	722	
Dallas	21-9	700	
San Francisco	20-9	690	

AT HOME IN THE PLAYOFFS

LONGEST CONSECUTIVE HOME PLAYOFF WINNING STREAKS

Team	Wins	Seasons
Green Bay	13	1939-2001
New England	11	1996-2008
Buffalo	9	1988-1995
New England	8	2014-present
Washington	8	1942-1983

PATRIOTS IN THE WILD CARD ROUND

WILD CARD PLAYOFF RESULTS (4-4)

Date	Round	Opponent	W/L	Score	
01/10/10	AFC Wild Card	Baltimore	L	14-33	
01/07/07	AFC Wild Card	N.Y. Jets	W	37-16	
01/07/06	AFC Wild Card	Jacksonville	W	28-3	
01/03/99	AFC Wild Card	at Jacksonville	L	10-25	
12/28/97	AFC Wild Card	Miami	W	17-3	
01/01/95	AFC Wild Card	at Cleveland	L	13-20	
12/28/85	AFC Wild Card	at N.Y. Jets	W	26-14	
01/08/83*	First Round	at Miami	L	13-28	
*16-Team Format					

PATRIOTS IN THE DIVISIONAL ROUND

DIVISIONAL PLAYOFF RESULTS (15-6)

DIVISIONAL PLATOFF RESULTS (15-6)					
Date	Round		Opponent	W/L	Score
01/13/18	AFC Divisional		Tennessee	W	35-14
01/14/17	AFC Divisional		Houston	W	34-16
01/16/16	AFC Divisional		Kansas City	W	27-20
01/10/15	AFC Divisional		Baltimore	W	35-31
01/11/14	AFC Divisional		Indianapolis	W	43-22
01/13/13	AFC Divisional		Houston	W	41-28
01/14/12	AFC Divisional		Denver	W	45-10
01/16/11	AFC Divisional		N.Y. Jets	L	21-28
01/12/08	AFC Divisional		Jacksonville	W	31-20
01/14/07	AFC Divisional	at	San Diego	W	24-21
01/14/06	AFC Divisional	at	Denver	L	13-27
01/16/05	AFC Divisional		Indianapolis	W	20-3
01/10/04	AFC Divisional		Tennessee	W	17-14
01/19/02	AFC Divisional		Oakland	W	16-13 (OT)
01/03/98	AFC Divisional	at	Pittsburgh	L	6-7
01/05/97	AFC Divisional		Pittsburgh	W	28-3
01/04/87	AFC Divisional	at	Denver	L	17-22
01/05/86	AFC Divisional	at	L.A. Raiders	W	27-20
12/31/78	AFC Divisional		Houston	L	14-31
12/18/76	AFC Divisional	at	Oakland	L	21-24
12/28/63	AFC Divisional	at	Buffalo	W	26-8

PATRIOTS IN THE AFC TITLE GAME

AFC CHAMPIONSHIP GAME RESULTS (10-4)

Date	Round C	Opponent	W/L	Score
01/21/18	AFC Championship J	acksonville	W	24-20
01/22/17	AFC Championship	Pittsburgh	W	36-17
01/24/16	AFC Championship at I	Denver	L	18-20
01/18/15	AFC Championship	Indianapolis	W	45-7
01/19/14	AFC Championship at D	Denver	L	16-26
01/20/13	AFC Championship	Baltimore	L	13-28
01/22/12	AFC Championship	Baltimore	W	23-20
01/20/08	AFC Championship	San Diego	W	21-12
01/21/07	AFC Championship at I	Indianapolis	L	34-38
01/23/05	AFC Championship at I	Pittsburgh	W	41-27
01/18/04	AFC Championship	Indianapolis	W	24-14
01/27/02	AFC Championship at I	Pittsburgh	W	24-17
01/12/97	AFC Championship J	acksonville	W	20-6
01/12/86	AFC Championship at I	Miami	W	31-14

PATRIOTS IN THE SUPER BOWL

SUPER BOWL RESULTS (5-5)

Date	Round	Opponent	W/I	Score
02/04/18	Super Bowl LII	Philadelphia	L	33-41
02/05/17	Super Bowl LI	Atlanta	W	34-28 (OT)
02/01/15	Super Bowl XLIX	Seattle	W	28-24
02/05/12	Super Bowl XLVI	N.Y. Giants	L	17-21
02/03/08	Super Bowl XLII	N.Y. Giants	L	14-17
02/06/05	Super Bowl XXXIX	Philadelphia	W	24-21
02/01/04	Super Bowl XXXVIII	Carolina	W	32-29
02/03/02	Super Bowl XXXVI	St. Louis	W	20-17
01/26/96	Super Bowl XXXI	Green Bay	L	21-35
01/26/86	Super Bowl XX	Chicago	L	10-46

WRAPPING IT UP

The Patriots clinched the division title for the 21st time in their history after a 24-12 win vs. Buffalo (12/23/18). It is the tenth consecutive year that the Patriots have won the division.

DIVISION-CLINCHING GAMES

Year	Date Clinched	Opponent	Score	Record	2nd Place
2018	12/23/18	BUF	24-12	11-5	MIA (7-9)
2017	12/17/17	at PIT	27-24	13-3	BUF (9-7)
2016	12/18/16	at DEN	16-3	14-2	MIA (10-6)
2015	12/13/15	at HOU	27-6	12-4	NYJ (10-6)
2014	12/14/14	MIA	41-13	12-4	BUF (9-7)
2013	12/15/13	at BAL	41-7	12-4	NYJ (8-8)
2012	12/02/12	at MIA	23-16	12-4	MIA (7-9)
2011	12/18/11	at DEN	41-23	13-3	NYJ (8-8)
2010	12/26/10	at BUF	34-3	14-2	NYJ (11-5)
2009	12/27/09	JAX	35-7	10-6	NYJ (9-7)
2007	11/25/07	PHI	31-28	16-0	BUF (7-9)
2006	12/24/06	at JAX	24-21	12-4	NYJ (10-6)
2005	12/17/05	TB	28-0	10-6	MIA (9-7)
2004	12/12/04	CIN	35-28	14-2	NYJ (10-6)
2003	12/07/03	MIA	12-0	14-2	MIA (10-6)
2001	01/06/02@	at CAR	38-6	11-5	MIA (11-5)
1997	12/22/97@	at MIA	14-12	10-6	MIA (9-7)
1996	12/15/96	at DAL	6-12	11-5	BUF (10-6)
1986	12/22/86@	at MIA	34-27	11-5	NYJ (10-6)
1978	12/10/78	BUF	26-24	11-5	MIA (11-5)
1963	12/28/63*	at BUF	26-8	7-6-1	BUF (7-6-1)
@€0000	Finals				

[@]Season Finale

CONSECUTIVE PLAYOFF SEASONS

The Patriots have now made the playoffs for ten straight seasons (2009-18), setting an NFL record for most consecutive seasons reaching the postseason.

MOST CONSECUTIVE PLAYOFF SEASONS IN NFL HISTORY

Team	Consec. Playoff Seasons (Years)
New England	10 (2009-18)
Dallas	
Indianapolis	9 (2002-10)
Green Bay	8 (2009-16)
Pittsburgh	8 (1972-79)
L.A. Rams	8 (1973-80)
Dallas	9 (1066 72)

^{*}Division-deciding AFL playoff in Buffalo, N.Y.

7 STRAIGHT AFC CHAMP. GAMES

The Patriots advanced to the AFC Championship for the seventh straight season in 2017, the most consecutive conference title appearances by an NFL team in history.

MOST CONSECUTIVE CONFERENCE CHAMPIONSHIP GAME APPEARANCES SINCE 1970 MERGER

Team	Years	Results
New England	(7) 2011-17	(4-3) W, L, L, W, L, W, W
Oakland	(5) 1973-77	(1-4) L, L, L, W, L
Philadelphia	(4) 2001-04	(1-3) L, L, L, W
Buffalo Bills	(4) 1990-93	(4-0) W, W, W, W
Dallas	(4) 1970-73	(2-2) W, W, L, L
Dallas	(4) 1992-95	(3-1) W, W, L, W
San Francisco	(3) 2011-13	(1-2) L, W, L
Dallas	(3) 1980-82	(0-3) L, L, L
Green Bay	(3) 1995-97	(2-1) L, W, W
Miami	(3) 1971-73	(3-0) W, W, W
Pittsburgh	(3) 1974-76	(2-1) W, W, L
San Francisco	(3) 1992-94	(1-2) L, L, W
San Francisco	(3) 1988-90	(2-1) W, W, L
St. Louis	(3) 1974-76	(0-3) L, L, L

PATRIOTS EARN ANOTHER BYE

The Patriots secured a first round playoff bye in 2018 for the 13th time since 2001—a feat unmatched by any team in the NFL in the last 18 years.

MOST PLAYOFF BYES SINCE 2001

Team	Playoff Byes
New England	13
Denver	5
Pittsburgh	5
Atlanta	4
Chicago	4
Philadelphia	4

MOST BYES SINCE 1990

The Patriots earned a first-round bye in the 2018 NFL playoffs and lead the NFL with 14 first-round byes since the current NFL playoff format was instituted in 1990. The Patriots earned a first-round bye for the ninth consecutive season, becoming the first team in NFL history to do so. Dallas and San Francisco earned four straight byes from 1992 through 1995 and Denver had four straight from 2012 through 2015.

MOST BYES SINCE 1990

Team	Playoff Byes	
New England	14	
Pittsburgh	9	
Denver	8	
San Francisco	8	

TITLE TOWN

The Patriots extended their mark to 10 straight division titles in 2018. They join the Atlanta Braves (14) as the only franchises from the NFL, NBA, MLB or NHL to win at least 10 straight division titles. The New York Yankees (1998-06), Colorado Avalanche (1995-03), LA Lakers (1982-90) and Boston Celtics (1957-65) are the teams from the other major four sports that have streaks of nine straight titles.

MOST CONSECUTIVE DIVISION TITLES

Team	Division	Titles	Years
New England	AFC East	10	2009-18
L.A. Rams	NFC West	7	1973-79
Pittsburgh	AFC Central	6	1974-79
Minnesota	NFC Central	6	1973-78
Dallas	NFL Capitol/NFC East	6	1966-71
Cleveland	American/Eastern Conf.	6	1950-55
New England	AFC East	5	2003-07
Denver	AFC West	5	2011-15
Indianapolis	AFC South	5	2003-07
Dallas	NFC East	5	1992-96
San Francisco	NFC West	5	1986-90
Chicago	NFC Central	5	1984-88
Oakland	AFC West	5	1972-76

The Patriots have won the AFC East for ten straight seasons, besting the five straight the team won from 2003-07 for the longest streak in AFC East division history. The Patriots have won 16 of the last 18 division crowns. The Patriots have won 18 division titles in the 25 seasons since Robert Kraft bought the team in 1994.

MOST CONSECUTIVE AFC EAST TITLES

		Years
New England New England		
Buffalo		
Miami	4	1981, 83-85*
Miami	4	1971-74
Baltimore Colts	3	1975-77
Buffalo Bills	3	1964-66@

*Due to 1982 strike, the NFL played just a nine-game season and the standings were not divided into divisions that season. @ Δ FI

ALL-TIME SUPER BOWL BERTHS

The Patriots advanced to their 10th Super Bowl with a win over Jacksonville in the 2017 AFC Championship Game, a total that is the most in the NFL.

MOST SUPER BOWL APPEARANCES

Team	Super Bowls
New England	10
Dallas	8
Denver	8
Pittsburgh Steelers	8
San Francisco 49ers	6
GB, NYG, OAK, WAS, M	IA5

WINNING TANDEM

Bill Belichick and Tom Brady are the winningest coach and quarterback tandem in the postseason and continued to build on their success in 2017.

MOST SUPER BOWL APPEARANCES OB/HC Playoff Wins

Bill Belichick/Tom Brady	27
Chuck Noll/Terry Bradshaw	
Tom Landry/Roger Staubach	11

PATRIOTS PLAYOFF PARTICIPATION

PATRIOTS WHO HAVE PLAYED IN PLAYOFFS (42)

PATRIOTS WHO	HAVE	PLAYED IN PLAYO	PFF5 (42)
Player	Pos.	Exp.	GP/GS
Allen, Dwayne	TE	7	7/3
Allen, Ryan	Р	6	13/0
Andrews, David	С	4	8/6
Brady, Tom	QB	19	37/37
Brown, Malcom	DL	4	8/8
Burkhead, Rex	RB	6	4/1
Butler, Adam	DL	2	3/0
Cannon, Marcus	OL	8	15/7
Cardona, Joe	LS	4	8/0
Chung, Patrick	S	10	19/16
Clayborn, Adrian	DE	8	3/2
Develin, James	FB	6	11/4
Dorsett, Phillip	WR	4	2/0
Ebner, Nate	DB	7	12/0
Edelman, Julian	WR	10	15/11
Ferentz, James	OL	3	1/0
Flowers, Trey	DL	4	6/6
Gilmore, Stephon	CB	7	3/3
Gostkowski, Stephen	K	13	25/0
Gronkowski, Rob	TE	9	13/13
Guy, Lawrence	DL	8	8/4
Harmon, Duron	DB	6	13/6
Hightower, Dont'a	LB	7	12/12
Hogan, Chris	WR	6	6/5
Hollister, Jacob	TE	2	1/0
Hoyer, Brian	QB	10	2/1
Humber, Ramon	LB	10	9/2
Jones, Jonathan	DB	3	4/0
Karras, Ted	G	3	6/0
King, Brandon	DB	4	8/0

	P	ΔT	RIO	TS P	LAYO	F PA	RTICI	PATION
--	---	------------	-----	------	------	------	-------	--------

Mason, Shaq	OL	4	8/8
McClellan, Albert	LB	8	8/0
McCourty, Devin	DB	9	19/19
Patterson, Cordarrelle	WR	6	1/0
Roberts, Elandon	LB	3	6/5
Simon, John	DE	6	1/0
Slater, Matthew	WR	11	20/1
Thuney, Joe	OL	3	6/6
Van Noy, Kyle	LB	5	7/3
Waddle, LaAdrian	OL	6	2/1
White, James	RB	5	8/1
Wise, Jr., Deatrich	DL	2	3/0

PATRIOTS ON IR OR PUP WITH PLAYOFF EXPERIENCE (3)

Player	Pos.	Exp.	GP/GS
Hill, Jeremy	RB	5	2/2
Rowe, Eric	DB	4	6/2
Schwenke, Brian	OL	6	2/0

PATRIOTS WHO HAVE NOT PLAYED IN PLAYOFFS (11)

TIME INC.		
Pos.	Exp.	GP/GS
OL	4	0/0
DB	R	0/0
DL	2	0/0
DB	R	0/0
DB	R	0/0
DL	3	0/0
DB	10	0/0
DB	2	0/0
RB	R	0/0
DE	2	0/0
DL	4	0/0
	OL DB DL DB DL DB DB DB RB DB	Pos. Exp. OL 4 DB R DL 2 DB R DL 3 DB 10 DB 2 RB R DE 2

PATRIOTS POSTSEASON GAME EXPERIENCE

The Patriots have four players (Tom Brady, Stephen Gostkowski, Devin McCourty and Matthew Slater) that have played in seven straight AFC Championship Games.

The Patriots have 19 veteran players that came from the draft or signed as a rookie free agent on the 53-man roster that have never experienced anything but the Patriots advancing to the AFC Championship Game: Ryan Allen, David Andrews, Malcom Brown, Adam Butler, Joe Cardona, Marcus Cannon, Nate Ebner, Trey Flowers, Duron Harmon, Dont'a Hightower, Jacob Hollister, Jonathan Jones, Ted Karras, Brandon King, Shaq Mason, Elandon Roberts, Joe Thuney, James White and Deatrich Wise Jr.

Nine players on the Patriots 53-man roster were part of their first Super Bowl team last season: TE Dwayne Allen, RB Rex Burkhead, DL Adam Butler, OL Cole Croston, WR Phillip Dorsett, CB Stephon Gilmore, DL Lawrence Guy, TE Jacob Hollister and DL Deatrich Wise Jr.





The Patriots had three players finish with 100 receiving yards in Super Bowl LII with Danny Amendola (152), Chris Hogan (128) and Rob Gronkowski (116) all going over 100 yards. It is the first time ever in Super Bowl history that a team had three players have 100-yard days.

The New England Patriots have won five Super Bowls, joining Pittsburgh (6), Dallas (5) and San Francisco (5) as the only teams with at least five Super

The Patriots set six team records in Super Bowl LI: Most first downs (37), Most first downs passing (26), most offensive plays (93), most pass attempts (63), most pass completions (43) and most passing yards (442).

The Patriots have earned a Super Bowl berth 10 times in their 58-year history, the most Super Bowl berths in NFL history.

The Patriots earned a first-round bye in the 2018 NFL playoffs, and they lead the NFL with 14 first-round byes since the current playoff format was instituted in 1990.

The Patriots reached their 14th Conference Championship game in 2017, tied with Dallas (14), behind Pittsburgh (16) and San Francisco (15).

The Patriots overcame two 14-point deficits in the 35-31 win over Baltimore (1/10/15) in the Divisional game to become the first team ever to erase a pair of 14-point deficits in a single playoff game.

The Patriots 25-point comeback in Super Bowl LI is the largest ever in a Super Bowl and the third largest comeback in NFL postseason history.

New England has made the playoffs 26 times in its 59-year history, with 20 of those berths coming in the 25 seasons since Robert Kraft purchased the

New England's 45-7 victory over Indianapolis in the 2014 AFC title game is the third largest margin of victory in a Conference Championship Game since the

WR Chris Hogan set a franchise postseason record with 180 receiving yards in the 2016 AFC Championship Game vs. Pittsburgh (1/22/17).

500

The Patriots 500 passing yards in Super Bowl LII were the most ever in a Super

The Patriots 613 yards of total offense in Super Bowl LII are the most ever in a Super Bowl.

BILL BELICHICI

Belichick won his fifth Super Bowl in 2016, the most Super Bowls among all

Belichick has eight Super Bowl berths as a head coach, most all time. Don Shula is second with six Super Bowl berths as a head coach.

Belichick participated in his 11th Super Bowl overall in Super Bowl LII, including eight as a head coach and three as an assistant coach.

Belichick passed Tom Landry (20) for the most postseason wins by a head coach in NFL history with three wins in the 2014 postseason.

Brady was named MVP of the Super Bowl for the fourth time in his career in Super Bowl LI, the most Super Bowl MVP awards of any player.

Brady won his fifth Super Bowl in 2016 to become the only NFL quarterback with five Super Bowl wins.

Brady won his eighth conference title in 2017, the most conference titles by a quarterback. Brady's start in Super Bowl LI moved him out of a tie with DL Mike Lodish for the most Super Bowls played with seven. Lodish played in six (four with Buffalo and two with Denver).

TOM BRADY

Brady reached his 12th conference title game in 2017. Gene Upshaw and George Blanda are second with 10 appearances.

The number of 300-yard games that Tom Brady has accumulated in the postseason, the most in NFL history.

Brady set a Super Bowl record with 16 straight pass completions in Super Bowl XLVI vs. the New York Giants.

The number of playoff wins for Tom Brady, the most of any quarterback in NFL history. That is more than the combined total of postseason wins of 15 teams since 2001.

The number of playoff starts for Tom Brady, the most of any quarterback in NFL history and any NFL player overall.

Brady is first in NFL history with 71 postseason touchdown passes.

400

Brady has two of the three 400 yard passing games in Super Bowl history with 466 yard in Super Bowl LI and 505 yards in Super Bowl LII. Kurt Warner passed for 414 yards in Super Bowl XXIV.

Brady set a Super Bowl record with 505 passing yards in Super Bowl LII, breaking the record of 466 yards he had in Super Bowl LI.

<u>JULIAN EDELMAN IN THE PLAYOFFS</u>

Edelman has 89 career postseason receptions, good for third all-time in NFL history, trailing only Reggie Wayne (93) and Jerry Rice (151).

Edelman ranks first all-time in postseason punt return yards with 366 yards on 29 career punt returns.

STEPHEN GOSTKOWSKI

Gostkowski has 34 career postseason field goals, tied with Gary Anderson for the third most in the postseason, behind Adam Vinatieri (56) and David Akers (39).

The number of postseason points for Stephen Gostkowski, second all-time in postseason points, behind the 237 by Adam Vinatieri.

ROB GRONKOWSKI

The number of touchdown receptions by Gronkowski, the most touchdown receptions by a tight end in NFL postseason history.

68

Gronkowski has 68 career postseason receptions, the most all time among tight ends in the postseason.

Amongst tight ends who have played in at least five postseason contests, Gronkowski has the highest receiving yards-per-game of any tight end in postseason history with an average of 74.8

The number of postseason receiving yards by Gronkowski, the most in postseason history by a tight end.

JAMES WHITE IN THE PLAYOFFS

White tied a Super Bowl record with three touchdowns (two rushing and one receiving) in Super Bowl LI.

White set a Super Bowl record with 14 receptions fin Super Bowl LI.

White set a Super Bowl record by scoring 20 points with two rushing touchdowns, one touchdown reception and one two-point conversion in Super Bowl LI.



TEAM DEFENSE				
Category	Stat	League/Year	Rank	
Touchdowns	36	NFL in 2018	T-7th	
Points per Game	20.3	NFL in 2018	7th	
Interceptions	18	NFL in 2018	T-3rd	
Interception Percentage	3.0	NFL in 2018	6th	
Rushing Touchdowns	7	NFL in 2018	2nd	
Rushing Touchdowns	7	Team History	T-7th	
Passer Rating	85.4	NFL in 2018	7th	
Completion Percentage	61.2	NFL in 2018	2nd	
Yards per Attempt	6.91	NFL in 2018	5th	
25+ Yard Completions	24	NFL in 2018	T-4th	

SPECIAL TEAMS					
Category	Stat	League/Year	Rank		
Kickoff Return Average	27.0	NFL in 2018	2nd		
Kickoff Return Average	27.0	Team History	1st		
Special Teams Total Tackles 89 NFL in 2018 2nd					
RYAN ALLEN					

Category Punting Average	Stat	League/Year	Rank
	45.1	Team History	7th
	TOM	BRADY	
Category Touchdowns Passer Rating Passing Yards Passing Yards Passing Yards Per Game Passing Yards Per Game	29 97.7 4,355 4,355 272.2 272.2	League/Year NFL in 2018 Team History NFL in 2018 Team History NFL in 2018 Team History	Rank 10th 8th 7th 8th 7th 9th
Completions Completions	65.8	Team History	5th
	375	NFL in 2018	8th
	375	Team History	8th

NFL in 2018

Team History

32

2.64

25+ Yard Completions

TD/Int. Ratio

	_				_		_	_
ST	1	H P ~ 1		III		r _ v	- 1	-4
	- I	_ 1 0	1 ', =		1,1		- 4	_

Category	Stat	League/Year	Rank
Passes Defensed	20	NFL in 2018	2nd
Passes Defensed	20	Team History	6th

STEPHEN GOSTKOWSKI

Category	Stat	League/Year	Rank
Field Goals Made	27	NFL in 2018	T-10th
Kicking Points	130	NFL in 2018	5th
Extra Points Made	49	NFL in 2018	3rd
Extra Points Percentage	98.0	NFL in 2018	4th

ROB GRONKOWSKI

Category	Stat	League/Year	Rank
Receiving Yards	682	Tight Ends in 2018	6th
Yards Per Catch	14.5	Tight Ends in 2018	4th
Receiving Yards Per Game	52.5	Tight Ends in 2018	5th
Receiving Yards Per Game	52.5	TE/Team History	9th
25+ Yard Receptions	6	Tight Ends in 2018	5th
Receptions Per Game	3.6	Tight Ends in 2018	9th
Receiving First Downs	34	Tight Ends in 2018	6th
Receiving First Down Percentage	72.3	Tight Ends in 2018	3rd
Receiving First Down Percentage	72.3	TE/Team History	6th

SONY MICHEL

Category	Stat	League/Year	Rank
Rushing Yards Per Game	71.6	NFL in 2018	9th
Rushing First Downs	54	NFL in 2018	7th
First Down Percentage	25.8	Team History	6th

CORDARRELLE PATTERSON

Category	Stat	League/Year	Rank
Kickoff Return Average	28.8	NFL in 2018	3rd
Kickoff Return Average	28.8	Team History	2nd
Kickoff Return Yards	663	NFL in 2018	T-5th
Total Return Yards	663	NFL in 2018	10th
Rushing Yards	228	Wide Receivers in 2018	1st
Rushing Yards	228	WR/Team History	1st
10+ Yards Rushes	10	Wide Receivers in 2018	1st
10+ Yards Rushes	10	WR/Team History	1st

JAMES WHITE

Category	Stat	League/Year	Rank
Receptions	87	Running Backs in 2018	3rd
Receptions	87	RB/Team History	1st
Receptions Per Game	5.4	Running Backs in 2018	3rd
Receptions Per Game	5.4	RB/Team History	1st
Receiving Yards	751	Running Backs in 2018	2nd
Receiving Yards	751	RB/Team History	1st
Receiving Yards Per Game	46.9	Running Backs in 2018	3rd
Receiving Yards Per Game	46.9	RB/Team History	1st
Receiving First Downs	38	Running Backs in 2018	2nd
Receiving First Downs	38	RB/Team History	1st
Receiving First Down Percentage	43.7	Running Backs in 2018	7th
Receiving First Down Percentage	43.7	RB/Team History	10th
Receiving Touchdowns	7	Running Backs in 2018	T-1st
Receiving Touchdowns	7	RB/Team History	T-1st
Yards After Catch	666	NFL in 2018	4th
Yards After Catch	666	Running Backs in 2018	3rd
Yards After Catch	666	RB/Team History	1st

T-10th

10th

WHAT TO LOOK FOR IN 2018

- The Patriots are tied with Dallas (5) and San Francisco (5) with five Super Bowl wins and need one more to tie the Pittsburgh Steelers (6) for the most Super Bowl wins in NFL history.
- The Patriots have played in the most Super Bowls in NFL history with 10 and look to add to that number in 2018.
- The Patriots will try to join Miami (3) and Buffalo (4) as the only teams to reach three consecutive Super Bowls.
- The Patriots extended their NFL record by reaching seven straight conference title games in 2017 (2011-17) and look to add to that total in 2018.
- The New England Patriots enter 2018 with 34 postseason wins and need two more postseason wins to tie Pittsburgh for the most postseason wins all-time.
- The Patriots have won 13 postseason games this decade and need one more playoff win to match the NFL record by New England (2000s), Dallas (1970s) and Pittsburgh (1970s) with 14.
- The 2017 New England Patriots set an NFL record by advancing in the postseason for the seventh straight season (2011-17) and will look to add to that number in 2018.
- The Patriots have 126 wins (regular and postseason) in this decade and need one more victory overall to pass the 2000-09 Patriots for the most wins in a decade in NFL history (126).
- The Patriots have 113 regular-season wins this decade and need three more regular-season victories over the next two seasons to move past the Indianapolis Colts record of 115 wins from 2000-09 for the most regular season wins in a decade.

2018 ACCOMPLISHMENTS

- The Patriots extended their NFL record to 10 straight division titles (2009-18) with the win vs. Buffalo on Dec. 23, 2018.
- The Patriots have made the playoffs for 10 straight seasons (2009-18), an NFL record. Dallas (1975-83) and Indianapolis (2002-10) are second with nine straight postseason berths.
- With double-digit wins, New England (2002-18) tied San Francisco (1983-98) for the most consecutive seasons with at least 10 wins with 16.
- The Patriots won 11 games in 2018 to extend their NFL record to nine consecutive seasons with at least 11 wins. Indianapolis is second with seven (2003-09).
- The New England Patriots victory over Kansas City (10/14/18) was their 218th win since 2000. New England moved past the San Francisco 49ers (217 wins - 1980s-90s) for the most regular-season wins over two consecutive decades and now have 225 with 16 regular-season games remaining in the decade.
- The Patriots win at the N.Y. Jets (11/25/18) put the team at 8-3 and secured a record of. 500 or better for the 18th straight season, behind only Dallas, who had 21 straight seasons at .500 or better.
- The Patriots have now had a winning record for 18 straight seasons (2001-18) after a win vs. Minnesota (12/2/18) moved the team to 9-3, the most consecutive winning seasons since the 1970 merger.
- Two Patriots were selected to the AFC Pro Bowl squad. QB Tom Brady joins Tony Gonzalez (14), Peyton Manning (14), Bruce Matthews (14) and Merlin Olsen (14) as the only NFL players with at least 14 Pro Bowl berths. CB Stephon Gilmore is headed to his second career Pro Bowl and first with the Patriots.

Stephon Gilmore earned 2018 NFL All-Pro first team honors by the Associated Press. Gilmore is the fourth Patriots cornerback to be named First Team All-Pro after Ty Law (1998, 2003), Asante Samuel (2007) and Darrelle Revis (2014).

2018 ACCOMPLISHMENTS

- Cordarrelle Patterson was named Associated Press Second Team All-Pro as a kick returner. This marks Patterson's fourth time receiving All-Pro honors (First Team 2013 and 2016, Second Team 2015).
- Stephen Gostkowski was named AFC Special Teams Player of the Month for October. Gostkowski converted 11-of-12 field goal attempts, 15-of-15 extra points and kicked 17 touchbacks during the month, while New England finished October with a perfect 4-0 record.
- LB Dont'a Hightower was named AFC Special Teams Player of the Week for his performance in the Patriots 38-31 victory over the Chicago Bears in Week 7. Hightower blocked a Chicago punt attempt that was recovered by LB Kyle Van Noy and returned 29 yards for a touchdown. The score put the Patriots ahead, 31-24, and gave them the lead for good.
- The Patriots have earned a first-round bye an NFL-best 14 times since the current playoff format was instituted in 1990. Denver, Pittsburgh and San Francisco are second with eight byes since 1990
- The Patriots ranked fifth in the NFL in 2018 with 127.3 yards rushing per game, the highest ranking that the New England rush offense has achieved since 1983.

PATRIOTS 2018 CAPTAINS

The New England Patriots 2018 team captains were elected by their teammates.

OFFENSE

· C David Andrews, QB Tom Brady and RB James White

DEFENSE

S Patrick Chung and DB Devin McCourty

SPECIAL TEAMS

Matthew Slater

Brady was chosen as a captain for the 17th straight season. Mc-Courty and Slater are captains for the eighth time, while David Andrews was elected for the second consecutive year. Patrick Chung and James White were chosen as captains for the first time.

2019 OPPONENTS DETERMINED

The Patriots 2019 opponents have been determined. In addition to playing each of the other AFC East opponents twice, the Patriots will play one game against each of the AFC North and NFC East teams. As the first-place team in the AFC East, the Patriots will play the first-place team of the AFC West (Kansas City) and AFC South (Houston).

HOME: Buffalo, Miami., NY Jets, Cleveland, Pittsburgh, Dallas, New York Giants, Kansas City

AWAY: Buffalo, Miami, NY Jets, Baltimore, Cincinnati, Philadelphia, Washington, Houston

DECADE-PLUS OF DOMINANCE

The Patriots record of 233-73 (.761) since 2002 is the best in the NFL over that span. Only three NFL teams have posted a winning percentage of .600 or better. The Patriots are the only team over .700.

BEST RECORDS SINCE 2002 (INCLUDING POSTSEASON)

Team	W	L	T	Pct.
New England	233	73	0	.761
Pittsburgh	189	104	2	.644
Indianapolis	186	109	0	.631
Green Bay	174	118	2	.595
Philadelphia	169	120	1	.584
Seattle .	169	125	1	.575
Baltimore	164	125	0	.567
Denver	163	123	0	.570
New Orleans	160	124	0	.563

DECADES OF DOMINANCE

The Patriots now have 113 regular-season wins and 13 postseason wins so far in this decade (2010-present) for 126 total wins to match the record of 126 total wins in a decade set by the Patriots in the decade from 2000 through 2009.

TEAMS OF THE DECADES

Team	Years	Reg. Season	Postseaso	n Total
New England	2010-present	113-31 (.785)	13-6 (.684)	126-37 (.773)
New England	2000-09	112-48 (.700)	14-4 (.778)	126-52 (.708)
Indianapolis	2000-09	115-45 (.719)	9-8 (.529)	124-53 (.701)
San Francisco	1990-99	113-47 (.706)	9-7 (.563)	122-54 (.693)

REGULAR-SEASON SUCCESS

The Indianapolis Colts set the NFL mark for most regular-season wins in a decade with 115 from 2000-09. The Patriots have 113 regular-season wins so far this decade (2010-present) and need two more wins over the next season to pass the Colts.

AFC EAST SUPREMACY

The New England Patriots own an 86-24 (.782) record in regular-season AFC East games since the beginning of the 2001 season, compiling the best intra-division record of any team in the NFL.

NFL'S TOP DIVISIONAL RECORDS SINCE 2001

Team	W	L	T	Pct.
New England	86	24	0	.782
Pittsburgh	79	32	1	.710
Indianapolis	76	34	0	.691
Green Bay	72	36	2	.664

AFC EAST DIVISIONAL RECORDS SINCE 2001

Team	W	L	T	Pct.	Div.	Titles Years
New England	86	24	0	.782	16	2001, 03-07, 09-18
N.Y. Jets	48	62	0	.436	1	2002
Miami	47	63	0	.427	1	2008
Buffalo	40	70	0	.364	0	

The New England Patriots have won 15 division titles and have 15 playoff berths since realignment in 2002, most in the NFL.

MOST DIVISION TITLES SINCE 2002 REALIGNMENT

Team	Division Titles	Playoff Berths
New England	15	15
Green Bay	9	12
Indianapolis	9	13
Pittsburgh	8	11
Seattle	8	12
Philadelphia	7	10

ALL-TIME WINNING SEASONS

The Patriots have 33 seasons in which the team has finished above .500 since the 1970 merger, second only to the Pittsburgh Steelers (36). New England also leads the NFL with 18 winning seasons since 2001.

MOST WINNING SEASONS SINCE THE 1970 MERGER

Team	Seasons
Pittsburgh	36
New England	33
Dallas	33
Miami	30
Minnesota	30
Denver	29

MOST SEASONS OF 9+ WINS SINCE 2001

Team	Seasons
New England	18
Pittsburgh	14
Indianapolis	13
Seattle	13
Green Bay	12
Philadelphia	12

EIGHT STRAIGHT 11-WIN SEASONS

The Patriots have won 11 games 20 times in team history, including a current streak of and NFL-record nine consecutive years dating back to 2010. The Patriots have had 11 or more wins 16 times in Robert Kraft's 25 seasons of ownership after having only four 11-win seasons prior to Kraft purchasing the team (1976, 78, 85-86).

MOST 11-WIN SEASONS SINCE 1970 MERGER

Team	11+ Win Seasons
New England	20
Dallas	17
Pittsburgh	17
Denver	15
San Francisco	15

MOST CONSECUTIVE 11-WIN SEASONS

		Consec. Seasons w/11+ Wins
New England	2010-18	9
Indianapolis	2003-09.	7
Dallas	1976-81	6
San Francisco	1994-98	5

ROAD WARRIORS I

The Patriots ran a 14-game road win streak that started with a victory in the 2016 season opener at Arizona and ended with a loss at Miami on Dec. 11, 2017. The 14-game road win streak is a team record, breaking the old mark of 12 straight road wins from 2006-08. The 14-game streak is second in NFL history to the 18-game road win streak by the San Francisco 49ers (1988-90).

ROAD WARRIORS II

Since the start of the 1994 season when Robert Kraft purchased the team, the Patriots have the best regular-season road record in the NFL. New England finished undefeated on the road in two seasons (2007 and 2016).

BEST ROAD RECORDS SINCE 1994

Team	W	L	T	Pct
New England	124	76	0	.620
Pittsburgh	112	87	1	.563
Indianapolis	103	97	0	.515
Philadelphia	101	97	2	.510
Green Bay	100	100	0	.500

WINNING THE CLOSE ONES

Since 2001, the New England Patriots own the NFL's best record (including postseason) in games decided by three points or fewer. The Patriots are the only team with a winning percentage above .700 in those games. New England is 7-2 in those close games in the playoffs. The only defeats are a 17-14 loss to the N.Y. Giants in Super Bowl XLII and a 20-18 loss in the 2015 AFC Championship Game at Denver.

BEST RECORD IN GAMES DECIDED BY 3 POINTS OR FEWER (SINCE 2001; INCLUDING PLAYOFFS)

Team	W	L	T	Win Pct
New England	43	18	0	.705
Indianapolis	46	24	0	.657
Denver .	40	29	0	.580
Seattle	41	33	1	.553
Pittsburgh	42	35	1	.545
Atlanta	40	32	1	.555
NY Jets	33	27	0	.550

GREAT WHEN IT'S LATE

Since Robert Kraft purchased the franchise in 1994, the New England Patriots own the NFL's best record from December through the end of the regular season. The Patriots are to 34-4 in the month of December at Gillette Stadium.

MOST WINS FROM DECEMBER ON SINCE 1994 (REGULAR SEASON ONLY)

Team	W	L	T	Pct.
New England	86	28	0	.754
Green Bay	82	33	0	.713
Pittsburgh	77	38	0	.670

1ST AFL TEAM TO REACH 500

The Patriots have the most overall wins among the original eight AFL teams. They are the only original AFL team with 500 victories.

OVERALL VICTORY TOTAL OF ORIGINAL AFL TEAMS (INCLUDING PLAYOFFS)

<i>Team</i> New England	W 534	<i>L</i> 411	7 9
Denver	499	433	10
Oakland	491	442	11
Kansas City	478	437	12
SD/L.A. Chargers	459	459	11
Tennessee	446	483	6
Buffalo Bills	429	493	8
N.Y. Jets	413	504	8

500TH REGULAR-SEASON VICTORY

The regular-season finale victory over the Jets marked New England's 500th regular-season win since it began play in 1960, the most wins by an AFL franchise. Of the 12 other NFL teams that have 500 or more regular-season wins, New England trails only San Francisco (532 - founded 1950), the Colts (516 - founded 1953) and the Cowboys (512 - founded 1960) for most regular-season wins by clubs that were founded in 1950 or later.

BETTER THAN AVERAGE

The Patriots are the only NFL team to finish with a record of .500 or better in each of the last 18 years (2001-18). Each of the other 31 NFL teams has had at least one losing season since 2001. The Patriots have the second-longest streak at .500 or better, behind the Dallas Cowboys' (1965-85) streak of 21 straight years,

MOST CONSECUTIVE SEASONS WITH A .500 OR BETTER RECORD

Team	Seasons	Consecutive Seasons
Dallas	. 1965-85	21
New England	2001-present	18
Cleveland	. 1957-73	17

NFL'S BEST AT HOME

Since Gillette Stadium opened in 2002, the Patriots own the NFL's best overall record at home. The Patriots own an overall record of 115-21 (.846) at home in regular-season games and a 133-24 (.847) record including playoffs. The Patriots are an NFL-best 177-48 at home since 1994, when Robert Kraft purchased the team.

BEST HOME RECORDS SINCE 2002 (INCLUDING PLAYOFFS)

<i>Team</i> New England	W 133	L 24	7 0	Pct .847
			-	
Seattle	105	42	0	.714
Pittsburgh	104	42	1	.711
Indianapolis	103	44	0	.700
Baltimore	101	40	0	.716
Green Bay	99	45	2	.685
Denver	94	51	0	.648
Minnesota	90	50	0	.643
Philadelphia	90	57	0	.612

UNBLEMISHED RECORD AT HOME

The Patriots finished with a perfect 8-0 regular-season record at Gillette Stadium for the seventh time in team history (2003-04, 07, 09-10, 13 and 18). The Patriots are the only team in 2018 that finished perfect at home. The Patriots now have the most unbeaten and untied seasons since 1970. Minnesota is second with six.

INTERCONFERENCE RECORD

The New England Patriots own a 54-14 (.794) record vs. NFC teams since realignment in 2002, the best interconference record in the NFL during that time.

NFL'S BEST INTERCONFERENCE RECORD SINCE 2002

Team	W	L	T	Pct.
New England	54	14	0	.794
Pittsburgh	46	21	1	.684
Indianapolis	43	25	0	.632
Philadelphia	40	27	1	596

BOUNCE BACK PATS

Since the beginning of 2003, the Patriots are 48-8 (.857) in regular-season games following a loss. They have dropped back-to-back regular-season games in 2006, 09, 11-12, 15 (twice) and 2018 (twice). As a starter in his career, Tom Brady is 48-12 in games following a loss.

UNDEFEATED MONTHS

The Patriots have 25 undefeated months since 2000. It is the most undefeated months in the NFL over that span. Indianapolis is second with 15 undefeated months during that time.

PATRIOTS UNDEFEATED MONTHS SINCE THE 2000 SEASON (EXCLUDING JANUARY)

2001	December
2003	October, November, December
2004	September, November
2005	December
2006	October
2007	September, October, November, December
2008	December
	October, December
2011	December
	November
	September
	October
	September, October
	September, December
	November
2018	October

OFFENSE

TAKING CARE OF BALL PAYS OFF

Since 2001, the Patriots are an NFL-best 134-23 when not throwing an interception.

ZERO INT GAMES

	Games with 0 Ints		
New England	157	134-23-0	854
Kansas Čity	136	90-46-0	662
Green Bay	134	107-25-2	806
	133		
Jacksonville	129	76-53-0	589
San Francisco	126	85-40-1	675
Philadelphia	123	86-37-0	699
	122		
	122		
	122		
Atlanta	122	86-35-1	709
	122		



PROTECTING THE BALL

Since 2008, the Patriots lead the NFL with 72 regular-season games without turning the ball over. The Patriots are 63-9 in those games.

ZERO TURNOVER GAMES (SINCE 2008)

New England	72
Green Bay	
Kansas City	60
Seattle	54
San Francisco	52

400-POINT SEASONS

The Patriots extended their NFL record to 12 straight seasons with at least 400 total points (2007-18) after finishing with 4th in the NFL in 2018 with 436 total points. The Chargers previously held the record by scoring at least 400 points in eight straight seasons from 2004-11. New Orleans has a current streak of eight straight seasons with 400 points.

RUSH TO VICTORY

Since 2000, New England is 51-1 in the regular season when a Patriot eclipses 100 yards rushing. The only loss during the Bill Belichick era came at Miami on Dec. 20, 2004, when Corey Dillon rushed for 121 yards on 26 carries and the Patriots fell 29-28 to the Dolphins. Since then, New England is 38-0 with a 100-yard rusher. In 2018, RB Sony Michel had four 100-yard games and New England is 4-0 in those contests.

THE 40/40 CLUB

The Patriots defeated the Kansas City Chiefs, 43-40, on Oct. 14, 2018 at Gillette Stadium. It was just the second time in franchise history that the Patriots have played in a game that both teams scored 40 or more points. The only other occurrence was a 43-43 tie vs. Oakland on Oct. 16, 1964.

NO PUNTS; NO PENALTIES

The Patriots did not punt and were not charged with a penalty in the victory over Kansas City (10/14/18). It was the first time in the Super Bowl era that an NFL team played an entire game without punting or being charged an accepted penalty. It was the sixth time in franchise history that the Patriots were not charged with a penalty and the fifth time in franchise history that the Patriots did not punt in a regular-season game.

WIDE RECEIVERS IN A RUSH

WR Cordarrelle Patterson (61 yards) and WR Julian Edelman (28 yards) combined for 89 yards rushing on 13 attempts in the win vs. Green Bay on Nov. 4, 2018. It marked the most rushing attempts and yards by wide receivers in a single game in New England history, besting the 51 yards on 12 attempts by the wide receivers (38 by Patterson and 13 by Edelman) the previous week vs Buffalo.

MOST RUSHING YARDS BY PATRIOTS WIDE RECEIVERS IN A SINGLE GAME

Opponent	Date	Rush Att	Rush Yds
Green Bay	11/04/18	13	89
Buffalo	12/23/18	6	79
Buffalo	10/29/18	12	51
Oakland	10/03/76	2	48

THREE COMPLETED PASSES

QB Tom Brady, QB Brian Hoyer and WR Julian Edelman all completed at least one pass at Tennessee (11/11/18). It was the first time three Patriots have completed a pass in the same game since Oct. 8, 2000, vs. Indianapolis (QB Drew Bledsoe, P Lee Johnson and QB Michael Bishop).

DEFENSE

DEFENSE DOMINATES AGAIN

The 2017 Patriots finished fifth in the NFL by allowing 18.5 points per game. It was the 12th time since 2001 that the Patriots finished a season allowing 20 points or fewer per game, the most in the NFL during that span. The 2018 Patriots just missed that mark, allowing 20.3 points per game for the 7th fewest in the NFL.

SEASONS ALLOWING 20 POINTS PER GAME OR FEWER SINCE 2001

	Seasons	
New England	12	2001, 2003-04, 2006-10, 2014-17
Baltimore	12	.2001, 2003-06, 2008-11, 2014, 2017-18
Pittsburgh	11	2001, 2004-08, 2010-12, 2015, 2017
Miami	8	2001-03, 2005-06, 2008, 2011-12
Seattle	8	2005, 2007, 2011-16

FORCING THE ISSUE

The Patriots lead the NFL with a plus-204 turnover margin since the 1994 season.

NFL TURNOVER MARGIN SINCE 1994

New England	.+204
Kansas Čity	+146
Green Bay	+99

MOST SAFETIES SINCE 2015

New England	6
LA Rams	
Arizona	4
Detroit	4
Pittsburgh	4

BEEN A WHILE

DB Devin McCourty returned an interception 84 yards for a touchdown in the win at Buffalo (10/29/18), the first interception return for a touchdown for the Patriots since DB Tavon Wilson returned a pick 76 yards for a touchdown at Baltimore on Dec. 22, 2013. It was the first defensive score for the Patriots since LB Jamie Collins returned a fumble for a touchdown at the New York Jets on Dec. 27, 2015.

SPECIAL TEAMS

SPECIAL TEAMS SCORING

The Patriots scored two touchdowns on special teams with a 95-yard kickoff return by WR Cordarrelle Patterson and a 29-yard return of a blocked punt by LB Kyle Van Noy in the win at Chicago (10/21/18). It was the first time the Patriots had two special teams scores since Oct. 4, 2010, at Miami when WR Brandon Tate returned a kickoff 103 yards for a score and CB Kyle Arrington returned a blocked field goal 35 yards for a touchdown. It was the fifth time overall since the 1970 AFL-NFL merger that the Patriots had two special teams touchdowns in one game:

- Nov. 18, 1979 vs. Baltimore (blocked punt return and punt return for touchdowns)
- Nov. 23, 1980 vs. Baltimore (two kickoff fumble returns for touchdowns)
- Jan. 27, 2002 at Pittsburgh in the AFC Championship (punt return and a blocked punt return for a touchdown)
- Oct. 4, 2010 at Miami (kickoff return and blocked field goal return for touchdowns)
- Oct. 21, 2018 at Chicago (kickoff return and blocked punt return for touchdowns)

MOST BLOCKED KICKS SINCE 2014

Philadelphia	15
Miami	15
New England	14 (8 FGs, 2 XPs & 4 Punts)
Baltimore	13
Denver	13

BLOCKED PUNT RECORD

LB Albert McClellan blocked a punt in the first quarter and deflected another in the second quarter at Miami (12/9/18). The Patriots now have two blocked punts this season including LB Dont'a Hightower's blocked a punt at Chicago (10/21/18). The Los Angeles Rams are the only other team in 2018 with at least two blocked punts. The Patriots record for blocked punts in a season is three in 1961 and 1986.



REGULAR-SEASON HOME RECORD SINCE 2002

Team	W	L	T	Pct.
New England	115	21	0	.846
Baltimore	99	37	0	.728
Pittsburgh	97	38	1	.717
Green Bay	94	40	2	.699
Seattle	95	41	0	.698

HOME PLAYOFF RECORD SINCE 2002

Team	W	L	Pct.
Seattle	10	1	.909
New England	18	3	.857
Indianapolis	8	3	.727
Denver	6	3	.667
Pittsburah	7	4	.636

HOME RECORD SINCE 2002 (INCLUDING PLAYOFFS)

Team	W L		T	Pct.	
New England	133	24	0	.847	
Baltimore	101	40	0	.716	
Seattle	105	42	0	.714	
Pittsburgh	104	42	1	.711	
Indianapolis	103	44	0	.701	

HOME RECORD AFTER HALLOWEEN SINCE 2002 (INCLUDING PLAYOFFS)

Team	W L		T	Pct.
New England	77	17	0	.819
Baltimore	62	23	0	.729
Indianapolis	66	24	0	.733
Pittsburgh	62	25	1	.710
Seattle	65	28	0	.699

HOME RECORD VS. NFC SINCE 2002

Team	W	L	T	Pct.
Pittsburgh	27	6	1	.809
New England	27	7	0	.794
Baltimore	26	8	0	.765
Denver	24	10	0	.706
Cincinnati	21	9	3	.682

HOME RECORD VS. DIVISIONAL OPPONENTS SINCE 2002

Team	W	L	T	Pct.
New England	44	7	0	.863
Indianapolis	40	10	0	.800
Pittsburgh	38	13	0	.745
Green Bay	35	14	2	.706
Seattle	36	15	0	.706

POINT DIFFERENTIAL AT HOME SINCE 2002 (INCLUDING PLAYOFFS)

Team	Point Differential			
New England	1,772			
Seattle	1,068			
Baltimore	1,049			
Green Bay	1,052			
Pittsburgh	1,019			

POINTS ALLOWED PER GAME AT HOME SINCE 2002 (INCLUDING PLAYOFFS)

Team	Point Average
Baltimore	16.8
New England	17.5
Seattle	18.3
Pittsburgh	19.1
Green Bay	19.3

POINTS SCORED PER GAME AT HOME SINCE 2002 (INCLUDING PLAYOFFS)

,				
Team	Point Average			
New England	28.8			
New Orleans	28.1			
Green Bay	26.5			
Pittsburgh	26.1			
L.A. Chargers	25.9			



BY THE NUMBERS

2

The Patriots scored on two special teams plays at Chicago (10/21/18), the fifth time that has occurred for New England since 1970.

5

DB Duron Harmon has five interceptions in the end zone during the regular season in his career.

10

New England is the only team that has made the playoffs in each of the last ten seasons (2009-18).

13

The Patriots have won 13 straight regular-season games at home.

14

The Patriots have had a rookie free agent make the 53-man opening-day roster for 14 straight seasons, the third-longest streak behind the Chargers (21) and Colts (19).

16

Tom Brady has thrown at least 10 touchdown passes to 16 different players, second to the 18 different players by Brett Favre.

19

RB James White has 19 touchdown receptions since 2015, the most among all running backs during that span.

18

The Patriots have gone 18 straight seasons without being swept in a series by a division opponent after beating each of the AFC East teams in 2018, extending the longest such streak since the 1970 NFL merger.

18

The Patriots have won nine or more games in 18 straight seasons, the most in the NFL.

27.0

The Patriots finished second in the NFL with a 27.0 kickoff return average. It is the highest in team history, beating the old mark of 26.9 in 1977.

39-0

The Patriots are 39-0 at home against AFC teams with Tom Brady and Julian Edelman in the lineup together.

62

Stephen Gostkowski kicked a Patriots record 62-yard field goal in Mexico City against Oakland on Nov. 19, 2017. His previous long was from 58 yards earlier that season vs. Carolina (10/01/17).

66

WR Cordarrelle Patterson had 66 yards rushing vs. Buffalo (12/23/18), the most rushing yards in a game by a Patriots wide receiver in team history.

78

Rob Gronkowski and Tom Brady have connected on 78 touchdown passes. It is the second-most scoring connections between a quarterback and a tight end in NFL history and is fifth overall between quarterbacks and pass-catchers.

94-1

The Patriots are 94-1 all-time at Gillette Stadium when leading at half-time

THE KRAFT ERA

5

The number of Super Bowl championships the Patriots have won since Robert Kraft purchased the team in 1994. That mark is highest in the NFL over that span.

9

The number of conference championships the Patriots have won since Robert Kraft purchased the team in 1994, the NFL record for most conference championships as an owner.

KRAFT BY THE NUMBERS

18

The number of division championships won by the Patriots since Kraft purchased the team in 1994.

20

The number of playoff seasons earned by the Patriots in the 25 seasons since Robert Kraft purchased the team.

44

The number of playoff games the Patriots have appeared in since 1994, the most in the NFL. Green Bay has the second most with 36.

273

The number of consecutive home games that have been sold out, including all playoff and preseason games, dating back to the 1994 season opener.

309

The number of games the Patriots have won since Robert Kraft purchased the franchise in 1994. Prior to Kraft's ownership, the team had won 225 total games in its entire 34-year history from 1960-93.

TOM BRADY BY THE NUMBERS

5

Brady is the only QB with five Super Bowl wins. He joined Hall of Fame DL Charles Haley (5) as the only other NFL player with five Super Bowl wins.

8

Brady won his eighth conference title in 2017, an NFL record. He passed DL Mike Lodish for the most Super Bowls played with seven in Super Bowl LI. Lodish played in six (four with Buffalo and two with Denver).

12

Brady played in his 12th conference championship game in 2017, the most in NFL history. Gene Upshaw and George Blanda (10) are tied for second for most conference championship game appearances.

16

Brady set a Super Bowl record with 16 straight pass completions in Super Bowl XLVI vs. the New York Giants.

19

The longest streak of consecutive pass completions by Brady in a regular-season game (Sept. 10, 2015 vs. Pittsburgh), a team record.

90.0

The percent of quarterback keepers converted by Brady (117-of-130) for first downs (89-of-98 on third-and-2 or less and 28-of-32 on fourth-and-2 or less).

234

Brady has the most overall wins of any NFL quarterback.

505

Brady set a Super Bowl record with 505 passing yards in Super Bowl LII, breaking the record of 466 yards he set the previous year in Super Bowl LI.

4,577

Brady led the NFL in 2017 with 4,577 yards passing at age 40 to become the oldest player to lead the NFL. The previous oldest player to lead the league in passing yards was Fran Tarkenton with 3,468 yards in 1978 at age 38 with Minnesota.

THE BELICHICK ERA

3

Bill Belichick (289 wins) is in third place on the NFL wins list.

1

Bill Belichick is the first coach to lead his team to four 500-point seasons (2007, 2010-12).

5Bill Belichick has won five Super Bowls as a head coach, the most Super Bowl wins by a head coach in NFL history.

The number of 14-win seasons by Bill Belichick, the most among all NFL coaches.

11

Super Bowl LII was Belichick's 11th Super Bowl overall, including eight as a head coach and three as an assistant coach.

Bill Belichick is the only head coach in NFL history to win five Super Bowl titles. He won more regular-season games (123) and more games overall (136) during a 10-year stretch (2002-11) than any other coach in NFL history. In 2007, Belichick led the Patriots to the fourth undefeated and untied regular season in NFL history and the first since the NFL established a 16-game schedule in 1978. His 44 consecutive years as an NFL coach are second in NFL history to the 45 by Dick LeBeau.



24TH SEASON AS HEAD COACH 44TH NFL SEASON

Overall Record: 289-134 (.683) Regular Season: 261-123 (.680) Postseason: 28-11 (.718) With Patriots overall (2000-18): 252-89 (.739) Super Bowl Titles: 7 (86, 90, 01, 03, 04, 14, 16) Conf. Titles: 11 (86, 90, 96, 01, 03, 04, 07, 11, 14, 16, 17)

Division Titles: 23 (75, 78, 86, 89, 90, 96, 98, 01, 03, 04, 05, 06,

07, 09, 10, 11, 12, 13, 14, 15, 16, 17, 18)

WHAT TO LOOK FOR IN 2018 POSTSEASON

• Belichick has an NFL-best five Super Bowl championships as a head coach. If he wins one more championship, he will join George Halas and Curly Lambeau as the only NFL coaches with six championships since the league began postseason play in 1933.

2018 ACCOMPLISHMENTS

- · Belichick's 16 division titles are the most in NFL history. Don Shula and Tom Landry are second with 13 division crowns.
- · Belichick extended his NFL record with a 10th consecutive division title. Four other coaches are tied for second with six straight division titles.
- Belichick has an NFL-record 16 straight 10-win seasons. George Seifert is second with eight (1989-96).
- Belichick (261) entered the 2018 season tied for third all-time with Tom Landry with 250 career regular-season wins, behind Don Shula (328) and George Halas (318). The 27-20 opening-day win vs. Houston pushed him past Landry into sole possession of third place.
- · Belichick earned his 18th-straight winning season, second-most behind Tom Landry's 20 (1966-85), with the victory over Minnesota (12/02/18).
- · Belichick owns the NFL record with 16 11-win seasons. Don Shula is second with 13.

THE HIGHEST WINNING PCT.

Bill Belichick has recorded 289 career wins, which is third in NFL history. Belichick owns a career winning percentage of .683, first in NFL history.

TOP WINNING PERCENTAGE AMONG HEAD COACHES WITH AT LEAST 160 WINS (INCL. POSTSEASON)

Head Coach	Team(s)	Years	W	L	T	Pct.
Bill Belichick	CLE/NE	1991-95, 2000-18	289	134	0	.683
George Halas	Chicago	1920-29, 33-41, 46-55, 58-67	324	151	31	.682
Don Shula	BLT/MIA	1963-95	347	173	6	.666
Curly Lambeau	GB/CHI/WAS	1921-53	229	134	22	.630

NOTE: Winning percentage calculated using current NFL rules, counting a tie as a half-win, half-loss.

MOVING ON UP

Bill Belichick ranks third all-time in NFL history with 289 career wins.

MOST WINS BY NFL COACHES

Head Coach	Team(s)	Years	W	L	T		
Don Shula	BLT/MIA	1963-95	347	173	6		
George Halas	Chicago	1920-29, 33-41, 46-55, 58-67	324	151	31		
Bill Belichick	CLE/NE	1991-95, 2000-18	289	134	0		
Tom Landry	Dallas	1960-88	270	178	6		
Curly Lambeau	GB/CHI/WAS	1921-53	229	134	22		

SUPER SUCCESS

Bill Belichick has won five Super Bowls, the most by a head coach.

MOST SUPER BOWL VICTORIES

Head Coach	Team	Titles	Seasons
Bill Belichick	New England	5	2001, 03-04, 14, 16
Chuck Noll	Pittsburgh	4	1974-75, 78-79
Joe Gibbs	Washington	3	1982, 87, 91
Bill Walsh	San Francisco	3	1981, 84, 88

NOTE: Sorted by most recent championship. Super Bowls have determined

11 SUPER BOWL APPEARANCES

Super Bowl LII was Bill Belichick's 11th Super Bowl in his career, the most appearances by a coach in NFL history.

MOST SUPER BOWL APPEARANCES AS A HEAD **COACH OR ASSISTANT**

Bill Belichick	11 (eight as a head coach)
	7 (four as a head coach)
Don Shula	6 (six as head coach)
Tom Landry	5 (five as a head coach)
Chuck Noli	5 (four as a head coach)
Marv Levy	5 (four as a head coach)



EIGHT CONFERENCE TITLES ARE THE MOST IN SUPER BOWL ERA

The 2017 AFC Championship was Bill Belichick's eighth conference championship, the most in NFL history during the Super Bowl era (since 1966).

MOST CONFERENCE CHAMPIONSHIPS BY A HEAD COACH IN SUPER BOWL ERA

HEAD COACH	TEAM	#	SEASONS	SUPER BOWL APPEARANCES
Bill Belichick	New England	8	2001, 2003, 2004, 2007, 2011, 2014, 2016, 2017	XXXVI, XXXVIII, XXXIX, XLII, XLVI, XLIX, LI, LII
Don Shula	Baltimore/Miami	6	1968, 1971, 1972, 1973, 1982, 1984	III, VI, VII, VIII, XVII, XIX
Tom Landry	Dallas	5	1970, 1971, 1975, 1977, 1978	V, VI, X, XII, XIII
Joe Gibbs	Washington	4	1982, 1983, 1987, 1991	XVII, XVIII, XXII, XXVI
Bud Grant	Minnesota	4	1969, 1973, 1974, 1976	IV, VII, IX, XI
Marv Levy	Buffalo	4	1990, 1991, 1992, 1993	XXV, XXVI, XXVII, XXVIII
Chuck Noll	Pittsburgh	4	1974, 1975, 1978, 1979	IX, X, XIII, XIV
Dan Reeves	Denver/Atlanta	4	1986, 1987, 1989, 1998	XXI, XXII, XXIV, XXIII

ELITE COMPANY

Bill Belichick is one of four NFL head coaches to win five or more championships since the league began postseason play in 1933, but the only one to win five Super Bowls. Belichick can join George Halas and Curly Lambeau as the only coaches with six titles.

HEAD COACHES WITH FOUR OR MORE NFL TITLES

Coach	NFL Titles	Championship Teams
George Halas	6	Chicago (1921, 33, 40, 41, 46 & 63)
Curly Lambeau	6	Green Bay (1929, 30, 31, 36, 39 & 44)
Bill Belichick	5	New England (SB XXXVI, XXXVIII, XXXIX, XLIX & LI)
Vince Lombardi	5	Green Bay (1961, 62, 65, SB & II)

POSTSEASON GAMES

Belichick coached in his NFL-record 37th postseason game in the 2017 AFC Divisional Playoff game against Tennessee, moving past Tom Landry and Don Shula. He has now coached in 39 postseason games.

MOST POSTSEASON GAMES AS A HEAD COACH

Head Coach	Team(s)	Games
Bill Belichick	CLE/NE	39
Tom Landry	Dallas	36
Don Shula	BLT/MIA	36
Chuck Noll	Pittsburgh	24
Mike Holmgren	GB/SEA	24
Joe Gibbs	Washington	24
Andy Reid	Philadelphia/Kansas City	24

12 CONFERENCE CHAMPIONSHIP GAMES

Belichick reached his 12th conference championship game as a head coach in 2017 to extend his record for the most since the 1970 merger.

MOST CONFERENCE CHAMPIONSHIPS AS A HEAD COACH

Head Coach	Conference Championships
Bill Belichick	12
Tom Landry	10
Don Shula	7
Chuck Noll	7
John Madden	6
Bill Cowher	6

MOST POSTSEASON WINS

Belichick earned his NFL-record 21st postseason victory after the Patriots defeated the Indianapolis Colts in the AFC Championship Game on Jan. 18, 2015. He now has 28 postseason victories.

MOST PLAYOFF WINS BY AN NFL HEAD COACH

COACH TEAM(s)		WINS	
Bill Beli	chick	CLE/NE	28
Tom Lar	ndry	Dallas	20
Don Sh	ula	BLT/MIA	19
Joe Gib	bs	Washington	17
Chuck N	loll	Pittsburgh	16

BEST POSTSEASON RECORDS IN NFL HISTORY (MINIMUM 10 GAMES)

HEAD COACH	TEAM	W	L	PCT.
Vince Lombardi	GB/WAS	9	1	.900
Tom Flores	Oakland	8	3	.727
Bill Belichick	CLE/NE	28	11	.718
Bill Walsh	San Francisco	10	4	.714
Joe Gibbs	Washington	17	7	.708
Jimmy Johnson	DAL/MIA	9	4	.692

POSTSEASON BERTHS

Bill Belichick has led his teams to 17 postseason berths, which is third all-time among NFL head coaches.

NFL HEAD COACHES WITH THE MOST POSTSEASON BERTHS

Head Coach	Postseason Appearances
Don Shula	19
Tom Landry	18
Bill Belichick	17

DIVISION TITLES RECORD

Belichick again guided the Patriots to the AFC East title in 2018. His 16 division titles are the most by a head coach in NFL history. Don Shula and Tom Landry are second with 13 titles.

MOST CONSECUTIVE DIVISION TITLES

Belichick is the first NFL coach to lead his team to 10 consecutive division titles after claiming another AFC East crown in 2018. Paul Brown (1950-55), Tom Landry (1966-71), Bud Grant (1973-78) and Chuck Noll (1974-79) led their teams to six straight titles.

NFL COACHES WITH THE MOST CONSECUTIVE DIVISION TITLES

Head Coach	Team	Consec. Div. Titles
Bill Belichick	New England	10 (2009-18)
Paul Brown	Cleveland	6 (1950-55)
Tom Landry	Dallas	6 (1966-71)
Bud Grant	Minnesota	6 (1973-78)
Chuck Noll	Pittsburgh	6 (1974-79)

SUPER COMEBACK

Belichick coached the Patriots back from a 25-point deficit to win Super Bowl Ll. A comeback of that magnitude is extremely rare. There had been 2,656 games in which a team led by 25 points or more in NFL history, including the postseason. Teams leading by 25 had recorded 2,647 wins, 7 losses and 2 ties, a winning percentage of .997.

PATRIOTS RENAISSANCE

Once head coach Bill Belichick implemented his coaching design on the Patriots, his approach has given him the best record of any NFL head coach who has coached over 40 games since 2001 (including the postseason).

NFL COACHES RECORDS SINCE 2001

Coach	Team(s)	W	L	T	Pct.
Bill Belichick	New England	247	78	0	.760
Tony Dungy	TB/IND	101	41	0	.711
Jim Harbaugh	San Francisco	49	22	1	.688
Bill Cowher	Pittsburgh	70	35	1	.665
Mike Tomlin	Pittsburgh	133	73	1	.645
Doug Pederson	Philadelphia	32	19	0	.627
Pete Carroll	Seattle	98	59	1	.623
Sean Payton	New Orleans	125	79	0	.613
Mike Martz	St. Louis	46	29	0	.613
Mike McCarthy	Green Bay	135	85	2	.613
Andy Reid	PHI/KC	189	119	1	.613
Bruce Arians	Arizona	50	32	1	.608

3X COACH OF THE YEAR

The Associated Press named Bill Belichick the NFL's Coach of the Year in 2010, the third time that Belichick earned the honor. He was also named Coach of the Year following the 2003 and 2007 seasons, joining Don Shula (4-time winner) and Chuck Knox as the only three-time winners.

ABOVE THE CENTURY MARK

Bill Belichick has an overall record of 289-134, 155 games above the .500 mark. He joins Don Shula and George Halas as the only coaches with 100 more wins than losses.

NFL COACHES WITH 100 OR MORE WINS THAT LOSSES

Head Coach	Team(s)	W	L	T	Wins above .500
Don Shula	BLT/MIA	347	173	6	174
George Halas	Chicago	324	151	31	173
Bill Belichick	CLE/NE	289	134	0	155

500+ FOR 3 STRAIGHT YEARS

Belichick became the first head coach in NFL history to lead a team to three straight 500-point seasons (2010-12) and four overall (2007-589, 2010-518, 2011-513 and 2012-557). St. Louis was the only other team to have done it three times (1999-526, 2000-540, 2001-503).

CLIMBING THE WINS LADDER

Belichick now has 225 career regular-season wins with the Patriots, the fourth-most regular-season wins with one team among head coaches

NFL HEAD COACHES WITH THE MOST WINS

	WITH ONE IE	AIVI			
Coach	Team	W	L	T	
George Halas	Chicago	318	148	31	
Don Shula	Miami	257	133	2	
Tom Landry	Dallas	250	162	6	
Bill Belichick	New England	225	79	0	
Curly Lambeau	Green Bay	209	104	21	
Chuck Noll	Pittsburgh	193	148	1	

BETTER THAN AVERAGE

Belichick has led the Patriots to 18 straight seasons with a winning record (2001-18), second all-time behind Tom Landry, whose Dallas Cowboys accomplished the feat 20 straight years from 1966-85.

MOST CONSECUTIVE SEASONS WITH A WINNING RECORD

Head Coach	Team	Years
Tom Landry	Dallas	20 - 1966-85
Bill Belichick	New England	18 – 2001-18
Curly Lambeau	Green Bay	14 - 1934-47
Curly Lambeau	Green Bay	12 - 1921-32
George Halas	Chicago	10 - 1933-42
John Madden	Oakland	10 - 1969-78

DOUBLE-DIGIT WINS

Belichick has led New England to a 16th consecutive season with at least 10 wins, tying San Francisco for the NFL record.

MOST CONSECUTIVE 10-WIN SEASONS

		Consec. Seasons w/10+ Wins
New England	2003-18	16
San Francisco	1993-98	16
Indianapolis	2002-10	9
Dallas	1975-81	7

CAREER MILESTONE

Belichick is just the fourth NFL head coach to reach 250 career regular-season victories. His 261 regular-season wins are the third-most regular season wins all-time.

MOST REGULAR-SEASON WINS, NFL HEAD COACHES

Head Coach	Team(s)	W	L	T
Don Shula	BLT/MIA	328	156	6
George Halas	Chicago	318	148	6
Bill Belichick	CLE/NE	261	123	0
Tom Landry	Dallas	250	162	6
Curly Lambeau	GB/CHI/WAS	226	132	22

DIVISIONAL SUCCESS

HEAD COACHES WITH THE HIGHEST WINNING PERCENTAGE AGAINST DIVISION OPPONENTS (SINCE 1970 - MINIMUM 60 GAMES)

Head Coach	Team(s)	W	L	T	Win Pct.
Mike Tomlin	Pittsburgh	50	20	1	.711
George Allen	LAR/WAS	42	18	2	.700
Bud Grant	Minnesota	69	31	1	.688
Bill Belichick	CLE/NE	103	47	0	.687
Tom Landry	Dallas	101	46	0	.687
Mike McCarthy	Green Bay	51	23	2	.684
Marty Schottenheimer	CLE/KC/SD/WAS	95	51	0	.651

HEAD COACHES WITH THE MOST WINS AGAINST DIVISION OPPONENTS SINCE 1970

DIVISION OF FOREITIES SHACE 1370				
Head Coach	Team(s)	Wins vs. Div. Opponents		
Don Shula	Miami	132		
Bill Belichick	CLE/NE	103		
Tom Landry	Dallas	101		
Dan Reeves	DEN/NYG/A	ATL 95		
Marty Schottenheimer	CLE/KC/SD	/WAS 95		

CAREER NOTES

Tom Brady has quarterbacked the Patriots to victories in 207 of his 267 career regular-season starts, compiling a .775 winning percentage and giving him the best record of any quarterback in the Super Bowl era (since 1966). Brady's 155 career wins in his first 200 starts are the most in NFL history. Peyton Manning is second with 136 wins in his first 200 career starts.



WHAT TO LOOK FOR IN 2018 POSTSEASON

 Brady is second in NFL history behind Adam Vinatieri for the most wins all-time by an NFL player. He has 234 wins, while Adam Vinatieri has 236.

2018 ACCOMPLISHMENTS

- Brady has been selected to his 14th career Pro Bowl in 2018, joining Tony Gonzalez, Peyton Manning, Bruce Matthews and Merlin Olsen as the only NFL players with at least 14 Pro Bowl berths.
- Brady (517) became the third QB in NFL history to throw 500 career touchdown passes, joining Peyton Manning (539), Drew Brees (520) and Brett Favre (508). Brady reached the mark with three touchdowns passes vs. Indianapolis (10/04/18). He is the only player with 500 touchdowns with one team.
- Brady has 588 touchdown passes overall (517 in the regular season and 71 in the postseason), the most in NFL history. He moved past Peyton Manning to take the lead with three TD passes at Miami (12/09/18).
- Brady moved past Peyton Manning in the win over the Jets (11/25/18) and now has the most total passing yards in NFL history, including the postseason, and now has 80,740 total passing yards.
- Brady passed for 279 yards at Pittsburgh (12/16/18) to become the fourth quarterback in NFL history to reach 70,000 regular-season passing yards. He now has 70,514 passing yards.
- Brady reached 4,000 yards passing for the 10th time in his career in 2018, becoming the third player to reach 10 seasons with 4,000 yards passing, joining Peyton Manning (14) and Drew Brees (12).
- Brady (267) made his 266th regular-season games at quarterback vs. Buffalo (12/23) to move out of a tie with Peyton Manning and into second all-time behind the 298 starts by Brett Favre.
- Brady has thrown touchdowns to 71 different players in his career, the most touchdown targets by a QB. Brady reached the milestone on a 34-yard touchdown pass to WR Josh Gordon vs Indianapolis (10/04/18).
 It was also his 500th career regular-season touchdown pass.
- Brady (269(appeared in his 267th regular-season game at Pittsburgh (12/16/18), moving him out of a tie with Peyton Manning for third-most games played by a quarterback, behind George Blanda (340) and Brett Favre (302).

2018 ACCOMPLISHMENTS

- Brady is in his 19th season with the Patriots in 2018, joining Jim Marshall (19-Minnesota), Bruce Matthews (19-Houston/Tennessee), Darrell Green (20-Washington), Jackie Slater (20-L.A. Rams) and Jason Hanson (21-Detroit) as the only players with at least 19 seasons with one NFL team.
- Brady led the Patriots to his 15th 11-win season as a starter in 2018.
 Peyton Manning is second with 11 11-win seasons in the Super Bowl
- Brady became the fourth NFL player to reach 6,000 completions vs. the NY Jets on Dec. 30, 2018 and now has 6,004 career regular season completions.

RECORDING SUCCESS

TOP WINNING PERCENTAGE IN SUPER BOWL ERA (SINCE 1966, MINIMUM 50 STARTS, REGULAR SEASON ONLY)

Player 1. Tom Brady	Team(s) New England	Years 2000-18	W 207	_	-	
 Roger Staubach Joe Montana 	Dallas SF/KC	1969-79 1979-94	85 117			



ACTIVE QUARTERBACKS WINNING PERCENTAGE

(MINIMUM 32 STARTS, REGULAR SEASON ONLY)

Quarterback	Team(s)	W	L	T	Pct.
1. Tom Brady	New England	207	60	0	.775
2. Ben Roethlisberger	Pittsburgh	144	69	1	.675
3. Russell Wilson	Seattle	75	36	1	.674
4. Dak Prescott	Dallas	32	16	0	.667
5. Aaron Rodgers	Green Bay	100	57	1	.636
6. Jared Goff	L.A. Rams	24	14	0	.632
7. Andrew Luck	Indianapolis	53	33	0	.616
8. Nick Foles	PHI/STL/KC	26	18	0	.591
9t. Joe Flacco	Baltimore	96	67	0	.589
9t. Drew Brees	SD/NO	155	108	0	.589

12 AFC CHAMPIONSHIP GAME APPEARANCES

The Patriots have reached 12 conference championship games in the Tom Brady/Bill Belichick era (since 2001 with Brady starting at QB). The Patriots have made 12 title games in the 16 seasons with Brady as the starter.

ALL-TIME WINS LEADER

MOST CAREER WINS BY A STARTING NFL QUARTERBACK (INCLUDING PLAYOFFS)

Quarterback	Team(s)	Wins
Tom Brady	New England	234 (207 reg. season/27 postseason)
Peyton Manning	IND/DEN	200 (186 reg. season/14 postseason)
Brett Favre	ATL/GB/NYJ/MIN	199 (186 reg. season/13 postseason)
John Elway	Denver	162 (148 reg. season/14 postseason)

MOST GAMES OVER .500 (INCLUDING PLAYOFFS)

Quarterback	Games Over .500	W	L	T
Tom Brady	164	234	70	0
Peyton Manning	108	200	92	0

MOST OVERALL WINS

Brady's 234 career wins are an NFL record by a quarterback and the second-most among all NFL players all-time.

MOST WINS BY AN NFL PLAYER

111001 111110	DI AITIN LI	
INCLUDING PLAYOFFS		REGULAR SEASON

Player	Wins	Player	Wins
Adam Vinatieri	236	Adam Vinatieri	215
Tom Brady	234	George Blanda	209
George Blanda	218	Tom Brady	207
Jerry Rice	211	Gary Anderson	201
Gary Anderson	210	Jerry Rice	194
Peyton Manning	200		

PILING UP THE WINS

MOST REGULAR-SEASON WINS BY A QB IN NFL HISTORY (REGULAR SEASON ONLY)

Name	W	L	T	Pct.
Tom Brady	207	60	0	.775
Brett Favre	186	112	0	.624
Peyton Manning	186	79	0	.702
Drew Brees	155	108	0	.589
John Elway	148	82	1	.643
Dan Marino	147	93	0	613
Ben Roethlisberger	144	69	1	.675
Fran Tarkenton	124	109	6	.531
Johnny Unitas	119	64	4	.647
Philip Rivers	118	90	0	.567
Joe Montana	117	47	0	.713

NFL FRANCHISE WINS LEADER

Brady has 207 career regular-season wins with the Patriots, the most by a starting quarterback with one team. Brady set the record with his 161st win in his 208th game, breaking Brett Favre's record of 160 wins with the Packers (253 starts).

MOST WINS AS A STARTING QB FOR ONE TEAM

Player	Team	Wins
Tom Brady	New England	207
	Green Bay	
John Elway	Denver	148
Dan Marino	Miami	147
Ben Roethlisberger	Pittsburgh	144
	Indianapolis	

MVP AWARDS

Brady was named the NFL's Most Valuable Player in 2017 for the third time in his career. He is one of five NFL players to win the honor at least three times.

MOST NFL MVP AWARDS

		Years
Peyton Manning	5	2003-04, 08-09, 13
Tom Brady	3	2007, 10, 17
Jim Brown	3	1957-58, 65
Brett Favre	3	1995, 96-97
Johnny Unitas	3	1959 64 67

RECORD TITLE HOLDER

Tom Brady extended his NFL record with a 16th division championship in 2018.

Quarterback	Division Titles
Tom Brady	16
Peyton Manning	
Ine Montana	a

BRADY'S COMEBACKS

Brady has engineered 56 career game-winning performances to lead his team back from a fourth quarter deficit or tie.

lead his to	ear								100
DATE		OPP.	ME REMAI SCORE	IN REG.		SSING CMP			
11/04/18		GB	17-17	15:00	6	6	104	טו	0 31-17
10/14/18		KC	40-40		2	2	55		0 43-40
				3:03				0	
01/21/18		JAC#	10-20	14:52	14	9	138		
12/17/17	at	PIT	16-24	15:00	8	4	75	0	0 27-24
09/24/17		HOU	28-33	2:24	7	5	93	1	0 36-33
02/05/17		ATL**	9-28	15:00	27	21	246	1	0 (ot) 34-28
11/27/16		NYJ	13-17	10:17	15	10	132	1	0 22-17
11/15/15	at	NYG	17-23	15:00	18	11	193	1	1 27-26
10/25/15		NYJ	16-17	15:00	17	14	150	2	0 30-23
02/01/15		SEA**	14-24	15:00	15	13	124	2	0 28-24
01/10/15		BAL*	28-28	15:00	8	9	72	1	0 35-31
12/21/14		NYJ	10-13	15:00	6	3	26	0	1 17-13
12/07/14	at	SD	13-14	15:00	8	7	112	1	0 23-14
12/08/13		CLE	3-19	15:00	20	16	142	2	0 27-26
12/01/13	at	HOU	21-24	15:00	12	8	87	0	0 34-31
11/24/13		DEN	21-24	15:00	19	12	100	1	0 (ot) 34-31
10/13/13		NO	23-27	1:13	5	7	70	1	0 30-27
09/08/13	at	BUF	20-21	4:31	7	7	36	0	0 23-21
10/21/12		NYJ	23-26	1:37	9	13	95	0	0 (ot) 29-26
09/30/12	at	BUF	21-21	15:00	7	4	78	2	0 52-28
01/22/12		BAL#	16-20	15:00	6	3	20	0	1 23-20
12/24/11		MIA	17-17	15:00	11	8	120	0	0 27-24
10/16/11		DAL	13-16	5:13	9	11	87	1	0 20-16
12/19/10		GB	21-27	13:49	6	5	82	1	0 31-27
11/25/10	at	DET	24-24	15:00	5	5	86	2	0 45-24
10/17/10		BAL	10-20	14:53	24	16	156	1	1 (ot) 23-20
09/14/09		BUF	13-24	5:32	13	11	112	2	0 25-24
12/29/07		NYG	23-28	15:00	12	8	130	1	0 38-35
12/03/07	at	BAL	17-24	14:25	17	7	113	1	0 27-24
11/25/07		PHI	24-28	15:00	16	11	109	0	0 31-28
11/04/07		IND	10-20	9:42	10	8	144	2	0 24-20
01/14/07	at	SD*	13-21	8:35	14	9	122	1	1 24-21
12/03/06		DET	13-21	13:07	15	14	101	0	0 28-21
11/26/06		CHI	10-10	14:46	7	6	98	1	0 17-13
09/10/06		BUF	14-17	15:00	6	3	58	0	1 19-17
11/13/05	at	MIA	15-16	2:53	2	2	76	1	0 23-16
10/30/05		BUF	7-16	10:07	4	4	69	0	0 21-16
10/09/05		ATL	28-28	3:52	2	2	17	0	0 31-28
09/25/05	at	PIT	10-13	14:19	12	12	167	0	0 23-20
02/06/05	- 4	PHI**	14-14	15:00	4	2	33	0	0 24-21
10/03/04	at	BUF	17-17	15:00	4	2	8	1	0 31-17
02/01/04		CAR**	29-29	1:08	5	4	47	0	0 32-29
01/10/04	- 4	TEN*	14-14	15:00	11	6	27	0	0 17-14
11/30/03		IND	31-31	10:21	6	3	31	1	0 38-34
11/23/03		HOU	13-20	3:11	14	10	133	1	0 (ot) 23-20
11/03/03		DEN	23-26	2:51	4	5	58	1	0 30-26
10/19/03	al	MIA	13-13	15:00	10	7	147	1	0 (ot) 19-13
10/05/03		TEN	24-27	4:40	1	1	15	0	0 38-30
12/29/02	۰.	MIA	13-24 19-30	4:59 5:16	13	8	69 116	1	0 (ot) 27-24 0 33-30
11/10/02	dl	CHI			14	9	116	2	
09/22/02		KC STI**	38-38 17 17	0:00	5	4	46	0	0 (ot) 41-38
02/03/02		STL**	17-17 3-13	1:21	8 27	5	53 120	0	0 20-17 0 (ot) 16-13
01/19/02	a+	OAK* BUF	3-13 6-9	15:00 5:57	27 13	20 9	138 116	0	0 (ot) 16-13 0 (ot) 12-9
12/16/01 12/02/01		NYJ	6-9 14-16	15:00	7	6	56	0	0 (01) 12-9
10/14/01	dι	SD	16-26	8:48	, 18	13	130	1	0 (ot) 29-26
10/14/01		JU - fram: 1	10-20	0.40	10 1 4 6 6 -	IJ	100	l 	0 (01) 23-20

^{^-}Statistics are from the time noted until the end of the game

^{*} Divisional Playoffs ** Super Bowl #AFC Championship



43 GAME-WINNING DRIVES

Brady has 43 game-winning drives in the fourth quarter or overtime in the regular season.

MOST GAME WINNING DRIVES IN THE FOURTH QUARTER OR OVERTIME (REGULAR SEASON SINCE 1970)

Player	Team(s)	4th Qtr Game-Winning Drives
Peyton Manning	IND/DEN	54
Dan Marino	Miami	47
Drew Brees	SD/NO	44
Tom Brady	. New Engla	ınd43
Brett Favre	GB/NYJ/MI	N43

COMEBACK KID

MOST WINS BY A QB AFTER TRAILING BY 10+ POINTS SINCE 2000 (INCLUDING PLAYOFFS)

Player	Wins
Tom Brady	32
Peyton Manning	
Eli Manning	20
Drew Brees	20
Ben Roethlisberger	19

DIVISION TITLE MARK

Brady extended his NFL record by leading the Patriots to their 10th straight division title in 2018.

MOST CONSECUTIVE DIVISION TITLES BY A STARTING OB

Player	Team		vision Titles (Years)
Tom Brady	New Englan	d	10 (2009-18)
Terry Bradshaw	Pittsburgh		6 (1974-79)
Fran Tarkenton	Minnesota		6 (1973-78)

NFL RECORD FOR MOST DIVISION TITLES

Tom Brady	16
Peyton Manning	
Joe Montana	9
Brett Favre	8
Terry Bradshaw	7
John Elway	7

A WINNING COMPARISON

Tom Brady has won 27 postseason games in his career. Only five NFL franchises have won more playoff games in their history than Brady has in his career: Pittsburgh (36), New England, Dallas and Green Bay (34) and San Francisco (30).

Additionally, Tom Brady and Bill Belichick have more playoff wins (27) than the Browns, Cardinals and Lions (25) in their combined seasons of existence.

RECORD AS A STARTER

Overall	Reg. Season 207-60	<i>Playoffs</i> 27-10	Total 234-70
Home:	115-18	19-3	134-21
Road:	92-42	8-7*	100-49
By Total Yardage			
Less than 200:	38-17	4-1	42-18
200-299:	97-28	13-5	110-33
300 or more:	72-15	10-4	82-19
Other Records			
On Artificial Turf:	132-20	16-6	148-26
Temp Below 40:	41-6	14-2	55-8
Thanksgiving or later:	78-20	27-10	105-30
Leading at Halftime:	162-18	18-4	180-22
Leading after 3 Qtrs:	174-10	17-3	191-13
Overtime:	9-4	2-0	11-4
Passer rating >100.0:	118-9	14-1	132-10

*-Includes eight Super Bowls at neutral sites

LATE-GAME WINNER

Brady now has eight career games in which he threw a game-winning touchdown pass in the final minute of the game to turn a Patriots deficit into a Patriots win.

11/10/02 at Chicago* W 33-30

The Patriots trailed 30-25 when Brady threw a 20-yard touchdown to David Patten with 21 seconds left to give the Patriots a 33-30 win. *Champaign, III.

11/3/03 at Denver W 30-26

The Patriots trailed 26-23 when Brady threw an 18-yard touchdown to David Givens with 30 seconds left to give the Patriots a 30-26 win.

12/3/07 at Baltimore W 27-24 The Patriots trailed 24-20 when Brady threw an 8-yard touchdown to

The Patriots trailed 24-20 when Brady threw an 8-yard touchdown to Jabar Gaffney with 44 seconds left to give the Patriots a 27-24 win.

9/14/09 vs. Buffalo W 25-24 The Patriots trailed 24-19 when Brady threw a 16-yard touchdown to

The Patriots trailed 24-19 when Brady threw a 16-yard touchdown to Ben Watson with 50 seconds left to give the Patriots a 25-24 win.

10/16/11 vs. Dallas W 20-16

The Patriots trailed 16-13 when Brady threw an 8-yard touchdown pass to Aaron Hernandez with 22 seconds left to give the Patriots a 20-16 win.

10/13/13 vs. New Orleans W 30-27

The Patriots trailed 27-23 when Brady threw a 17-yard touchdown pass to Kenbrell Thompkins with five seconds left to give the Patriots a 30-27 win.

12/08/13 vs. Cleveland W 27-26

The Patriots trailed 26-21 when Brady threw a 1-yard touchdown pass to Danny Amendola with 31 seconds left to give the Patriots a 27-26 win.

09/24/17 vs. Houston W 36-3

The Patriots trailed 33-28 with 2:24 to play when Brady threw a 25-yard touchdown pass to WR Brandin Cooks with 23 seconds to play to give the Patriots the lead and then added a two-point play to Cooks for a 36-33 victory.

STERLING CAREER RECORD

Tom Brady's career record is impressive no matter which division or conference foe he is facing:

Record vs.	AFC East	81-20
Record vs.	rest of AFC	74-25
Record vs.	NFC	.52-15

WINNINGEST COACH/QB TANDEM

Bill Belichick and Tom Brady have the best winning percentage and most wins for a head coach/QB tandem since the 1970 merger.

WINNINGEST COACH/QB TANDEMS SINCE 1970

(ILLOCEAIL SEASON CIVE)	DI WINNING I ERCEINIAGE,						
Quarterback/Head Coach	Team	W	L	T	Pct.		
Tom Brady/Bill Belichick	NE	207	60	0	.775		
Peyton Manning/Tony Dungy	IND	85	27	0	.759		
Ken Stabler/John Madden	OAK	60	19	1	.756		

WINNINGEST COACH/QB TANDEMS SINCE 1970 (REGULAR SEASON ONLY – BY VICTORIES)

Quarterback/Head Coach	Team	W	L	T	Pct.
Tom Brady/Bill Belichick	NE	207	60	0	.775
Drew Brees/Sean Payton	NO	118	71	0	.624
Dan Marino/Don Shula	MIA	116	68	0	.630
Ben Roethlisberger/Mike Tomlin	PIT	115	58	1	.663
Terry Bradshaw/Chuck Noll	PIT	107	51	0	.677

MOST WINS BY A STARTING QB THROUGH 200 STARTS

Brady had 155 career regular-season wins in his first 200 regular-season starts (.775 win pct.). Peyton Manning is second with 136 victories in his first 200 starts.

Tom Brady	155
Peyton Manning	
Ben Roethlisberger	
Dan Marino	



NO PLACE LIKE HOME

Brady made his 100th career home start against Chicago on Oct. 26, 2014. The win over the Bears gave Brady an 87-13 home record in his first 100 home starts, the best in NFL history since the merger for a quarterback with at least 50 starts.

BEST HOME REGULAR-SEASON STARTING RECORDS (MINIMUM 40 STARTS)

Player	Team	W	L	T	PCT.	
Tom Brady	New England	115	18	0	.865	
Terry Bradshaw	Pittsburgh	67	12	0	.848	
Roger Staubach	Dallas	49	10	0	.831	
John Elway	Denver	95	23	0	.805	
Aaron Rodgers	Green Bay	61	16	1	.788	

BEST HOME STARTING RECORDS (INCLUDING PLAYOFFS)

Player	Team	W	L	PCT.
Tom Brady	New England	134	21	.865
Terry Bradshaw	Pittsburgh	75	14	.843
John Elway	Denver	104	25	.806
Roger Staubach	Dallas	54	13	.806
Russell Wilson	Seattle	49	12	.803

BEST HOME REGULAR-SEASON RECORD IN FIRST 100 STARTS

Player	Team	W	L	PCT.
Tom Brady	New England	87	13	.870
Brett Favre	Green Bay	82	18	.820
John Elway	Denver	77	23	.770

HOME FIELD ADVANTAGE I

Brady won his 100th regular-season game at Gillette Stadium on Dec. 24, 2017, when the Patriots beat Buffalo, 37-16. He is the only NFL quarterback with 100 wins in a stadium. He now has 109 wins at Gillette Stadium. John Elway is second with 95 wins at Mile High Stadium.

HOME FIELD ADVANTAGE II

Brady is 78-8 overall at home in the regular season since 2007. That is equal to or more than the win total that five teams have (home and away) combined during that span.

Team	Wins Since 2007
Detroit	78
Tampa Bay	73
Oakland	70
Los Angeles Rams	70
Jacksonville	68
Cleveland	55

HOME COOKIN'

Tom Brady is second behind drew Brees for most career touchdown passes in a single stadium in NFL history.

Player	Team	Stadium TD Po	isses
Drew Brees	New Orleans	Mercedes-Benz Superdome	252
Tom Brady	New England	Gillette Stadium	246
Brett Favre	GB/MIN	Lambeau Field	214

ROAD WINNER

The win over Denver on Nov. 12, 2017 was Brady's 86th road victory, passing Peyton Manning for the most in NFL history. Brady now has 92 career road wins.

TOM TERRIFIC IN DECEMBER

Brady is 60-13 (.822) in December, the second-highest winning percentage in December among quarterbacks in the Super Bowl era with at least 20 starts. Roger Staubach is first (17-3, .850). Brady's 60 December wins are the most in NFL history, followed by the 52 by Brett Favre and the 49 by Peyton Manning. Additionally, Brady is 32-4 all-time in December at Gillette stadium.

UNDEFEATED AGAINST 5

Brady is undefeated against five teams – Atlanta (5-0), Chicago (5-0), Minnesota (5-0), Dallas (4-0) and Tampa Bay (4-0). Brady is most successful against Buffalo, with a 30-3 career record and the non-divisional team he has beaten the most is Indianapolis (11-3).

BRADY BEATS BUFFALO

Brady owns a 30-3 record against the Buffalo Bills. His 30 wins against Buffalo are most ever by a quarterback against a single team.

MOST WINS BY A STARTING QUARTERBACK AGAINST AN OPPONENT (REGULAR SEASON ONLY)

Tom Brady	30 wins against Buffalo
Tom Brady	. 27 wins against New York Jets
Brett Favre	26 wins against Detroit
Brett Favre	23 wins against Chicago
Ben Roethlisberger	23 wins against Cincinnati

MOST INTERCONFERENCE WINS

Tom Brady has the most wins in interconference games since 1970.

MOST WINS IN INTERCONFERENCE GAMES SINCE 1970

Tom Brady	52
Peyton Manning	46
Brett Favre	43
Ben Roethlisberger	38
Dan Marino	37

ALL-TIME LEADER IN TOTAL TDS

Brady set the NFL record for all-time touchdown passes (including playoffs) with his three-touchdown performance at Miami (12/09/18). He is one of four quarterbacks with 500 career regular-season touchdown passes and has the most touchdown passes with one team.

ALL-TIME TOUCHDOWN PASS LEADERS (INCLUDING PLAYOFFS)

		Iotai	Regular	
Years	Team(s)	TD	Season	Playoffs
2000-Present	New England	588	517	71
1998-2015	IND/DEN	579	539	40
1991-2010	ATL/GB/NYJ/MIN	552	508	44
2001-present	SD/NO	549	520	29
	2000-Present 1998-2015 1991-2010	2000-Present New England 1998-2015 IND/DEN 1991-2010 ATL/GB/NYJ/MIN	Years Team(s) TD 2000-Present New England 588 1998-2015 IND/DEN 579 1991-2010 ATL/GB/NYJ/MIN 552	Years Team(s) TD Season 2000-Present New England 588 517 1998-2015 IND/DEN 579 539 1991-2010 ATL/GB/NYJ/MIN 552 508

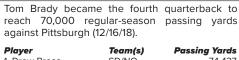
MOST TOUCHDOWN PASSES WITH ONE TEAM (INCLUDING PLAYOFFS)

			Iotai	regular	
Player	Years	Team(s)	TD	Season	Playoffs
Tom Brady	2000-present	New England	588	517	71
Brett Favre	1992-2007	Green Bay	481	442	39
Drew Brees	2006-present	New Orleans	467	440	27
Dan Marino	1983-99	Miami	452	420	32
Peyton Manning	1998-2010	Indianapolis	428	399	29

MOST CAREER TOUCHDOWN PASSES (REGULAR SEASON ONLY)

Peyton Manning	539
Drew Brees	520
Tom Brady	517
Brett Favre	508
Dan Marino	420

70,000 YARDS





	•	
Player	Team(s)	Passing Yards
1. Drew Brees	SD/NO	74,437
2. Peyton Manning	IND/DEN	71,940
3. Brett Favre	GB/NYJ/MIN	71,838
4. Tom Brady	.New England .	70,514
5. Dan Marino	Miami	61,361
6. Ben Roethlisberger	Pittsburgh	56,194
7. Eli Manning	N.Y. Giants	55,981
8. Philip Rivers	SD/LAC	54,656
9. John Elway	Denver	51,475
10. Warren Moon	HOU/MIN/SEA/	KC49,325
		•

WWW.PATRIOTS.COM 45 @PATRIOTS

FIRST IN PASSING YARDS

Brady became the all-time NFL leader in total passing yards (regular season and playoffs) in the victory at the New York Jets on Nov. 25, 2018.

NFL ALL-TIME LEADERS FOR PASSING YARDS (INCLUDING PLAYOFFS)

Tom Brady	80,740
Peyton Manning	79,279
Drew Brees	
Brett Favre	77.693

FIRST IN TOTAL YARDS

Brady sits first all-time in NFL history in the category of combined passing, rushing and receiving yards in the regular season and playoffs

NFL ALL-TIME LEADERS FOR TOTAL YARDS (INCLUDING PLAYOFFS)

Tom Brady	81,942
Peyton Manning	
Brett Favre	79,602
Drew Brees	79,520
Dan Marino	65 952

FOURTH-HIGHEST QB RATING

Brady owns the fourth-highest QB rating in NFL history.

HIGHEST QB RATING IN NFL HISTORY

Player	Team(s)	Years	Rating
Aaron Rodgers	Green Bay	2005-18	103.1
Russell Wilson	Seattle	2012-18	100.3
Drew Brees	SD/NO	2001-18	97.7
Tom Brady	New England	2000-18	97.6
Tony Romo	Dallas	2004-16	97.1
Steve Young	TB/SF	1985-99	96.8
Peyton Manning	IND/DEN	1998-2015	96.5
Philip Rivers	SD/LAC	2004-18	95.6

BRADY 300-YARD GAMES

Brady has 87 NFL games with 300 or more yards passing and the Patriots are 72-15 in those games. He is one of three players with at least 80 300-yard games.

NFL QUARTERBACK 300-YARD GAMES

Drew Brees	115
Peyton Manning	93
Tom Brady	87
Dan Marino	63
Brett Favre	62
Philip Rivers	62

Brady had a career-best 11 300-yard games in 2011, tied for third-most in NFL history behind Drew Brees (13 in 2011) and Peyton Manning (12 in 2013).

6,000 COMPLETIONS

Brady became the fourth NFL player to reach 6,000 completions in the 2018 season-finale vs. N.Y. Jets on Dec. 30, 2018.

MOST PASS COMPLETIONS IN NFL HISTORY (REGULAR SEASON)

Drew Brees	6,586
Brett Favre	6,300
Peyton Manning	6,125
Tom Brady	6,004
Dan Marino	4 967

FOUR 35-TD SEASONS

Brady, who led the NFL with 36 touchdowns in 2015, is one of four NFL quarterbacks with at least 35 touchdowns passes in four different seasons.

MOST 35+ TOUCHDOWNS SEASONS IN NFL HISTORY

Tom Brady	4 (2007-50, 2010-36, 2011-39, 2015-36)
Peyton Manning	4 (2004-49, 2012-37, 2013-55, 2014-39)
Drew Brees	4 (2011-46, 2012-43, 2013-39, 2016-37)
Aaron Rodgers	4 (2011-45, 2012-39, 2014-38, 2016-40).
Brett Favre	3 (1995-38, 1996-39, 1997-35)

SEVEN 30-TD SEASONS

Brady has seven 30-touchdown seasons. The only other Patriots quarterback to have a 30-touchdown season is Vito "Babe" Parilli in 1964 when he led the AFL with 31. Brady is one of four quarterbacks in NFL history to have 30 or more touchdown passes in at least seven seasons and one of six quarterbacks in NFL history with three or more straight seasons with 30 or more touchdowns.

MOST SEASONS WITH 30+ TOUCHDOWN PASSES

Player	30-TD Seasons
Drew Brees	10
Brett Favre	9
Peyton Manning	9
Tom Brady	7
Aaron Rodgers	6
Philip Rivers	6
Dan Marino	4
Tony Romo	4

CONSECUTIVE 30 TOUCHDOWN SEASONS

Player Consec	:. 30-TD Seasons
Drew Brees	9 (2008-16)
Brett Favre	5 (1994-98)
Peyton Manning.	5 (2009-10, 12-14)
Tom Brady	2 (2040 42)
TOTTI Brady	(2010-12)
Dan Marino	

ECLIPSING 3K

Brady reached 3,000 passing yards for the 16th time in 2018.

MOST 3,000-YARD SEASONS

Brett Favre	18
Tom Brady	16
Drew Brees	16
Peyton Manning	16
Eli Manning	14
Dan Marino	13
Ben Roethlisberger	13
Philip Rivers	

4,000-YARD SEASONS

Brady reached 4,000 yards passing for the tenth time in 2018.

ALL-TIME 4,000-YARD PASSING SEASONS

Peyton Manning	14
Drew Brees	
Tom Brady	10
Philip Rivers	10
Matt Rvan	8

PATRIOTS TOP PASSING YARD SEASONS

Player	Year	Yards
Tom Brady	2011	5,235
Tom Brady	2012	4,827
Tom Brady		
Tom Brady	2015	4,770
Tom Brady	2017	4,577
Drew Bledsoe	1994	4,555
Tom Brady	2009	4,398
Tom Brady		
Tom Brady	2013	4,343
Tom Brady		
Tom Brady		
Drew Bledsoe		

A GOOD RATIO

Brady ranks first in touchdown-to-interception ratio among quarter-backs with 400 career touchdown passes. He ranks third in TD-to-INT ratio overall, behind only Aaron Rodgers (4.23) and Russell Wilson (3.11).

BRADY TOPS 400 CLUB IN TD/INT RATIO (NFL ALL-TIME RANK IN PARENTHESES)

Player	Touchdowns	Interceptions	Ratio
Tom Brady	517 (3)	171 (47)	3.02 (3)
Peyton Manning	539 (1)	251 (9)	2.15 (9)
Drew Brees	520 (2)	233 (14t)	2.23 (6)
Dan Marino	420 (5)	252 (8)	1.67 (28)
Brett Favre	508 (4)	336 (1)	1.51 (38)

ELITE COMPANY

Brady (267 regular-season starts and 37 playoff starts) and Pro Football Hall of Famer Jerry Rice (284 regular-season starts and 29 playoff starts) are the only NFL players with at least 200 regular-season starts and at least 25 playoff starts.

MOST STARTS UNDER ONE HC

Brady made his 185th career start at Carolina on Nov. 18, 2013, all under Bill Belichick. It is the most starts by a quarterback under one head coach in NFL history. Brady passed Dan Marino, who had 184 career starts under head coach Don Shula. Brady now has 267 career starts under Belichick.

FRANCHISE ALL-TIME LEADING PASSER

	ATT	COMP	YDS	
Tom Brady	2000-18	9,375	6,005	70,514
Drew Bledsoe	1993-01	4,518	2,544	29,657
Steve Grogan	1975-90	3,593	1,879	26,886

MOST GAMES & STARTS IN PATRIOTS HISTORY

Brady passed Bruce Armstrong at Dallas (10/11/15) with his 213th game played in a Patriot uniform. Brady (267) also became the second New England Patriots to start in at least 200 games. Armstrong started in 212 games during his career.

Player	Games
Tom Brady	269
Bruce Armstrong	212
Julius Adams	206

SECOND-MOST STARTS AT QB

Brady passed Peyton Manning for the second-most starts among all NFL quarterbacks.

MOST STARTS BY AN NFL QUARTERBACK

Player	Team(s)	Starts
Brett Favre	GB/NYJ/MIN	298
Tom Brady	New England	267
Peyton Manning	IND/DEN	265
Drew Brees	SD/NO	263
Dan Marino	Miami	240
Fran Tarkenton	MIN/NYG	239
John Elway	Denver	231
Eli Manning	N.Y. Giants	230
Vinny Testaverde	TB/CLE/BAL/DAL/CAR	214
Ben Roethlisberger	Pittsburgh	213
Philip Rivers	LA Chargers	208
Warren Moon	HOU/MIN/SEA/KC	203

300 CLUB

Brady played in his 300th game overall vs. Tennessee (11/11/18), joining Brett Favre (326) as the only other quarterback to appear in 300 career games.

MOST GAMES PLAYED BY AN NFL QUARTERBACK (INCLUDING PLAYOFFS)

Player	Team(s)	Games
Brett Favre	GB/NYJ/MIN	326
Tom Brady	New England	306
Pevton Manning	IND/DEN	293

PLAYER OF THE WEEK HONORS

Brady has earned an NFL-record 30 Player of the Week honors after winning the award in Weeks 2, 3 and 10 of the 2017 season. Brady has earned at least three POW awards in one season five times (2007, 09, 11, 12 and 17). Brady was also named Offensive Player of the Month for November in 2017. It was his 10th Player of the Month award, also the most in NFL history. Peyton Manning is second with eight.

CAREER PLAYER OF THE WEEK AWARDS

Player	Years	Team(s)	POW Awards
Tom Brady	2000-18	New England	30
Peyton Manning	1998-2015	IND/DEN	27
Dan Marino	1983-1999	Miami	18
Brett Favre	1991-2010	GB/NYJ/MIN	16
John Elway	1983-1998	Denver	15

PER GAME AVERAGE

NFL PLAYERS TO AVG. 250 YARDS PER GAME (MINIMUM 50 GAMES)

Player	Team(s)	Yards/Game
Drew Brees	SD/NO	282.0
Matthew Stafford	Detroit	273.2
Peyton Manning	IND/DEN	270.5
Matt Ryan	Atlanta	268.5
Tom Brady	New England	262.1
Kurt Warner	STL/ARI	260.8
Aaron Rodgers	Green Bay	260.3
Ben Roethlisberger	Pittsburgh	260.2
Philip Rivers	SD/LAC	257.8
Carson Palmer	CIN/OAK/ARI	254.1
Dan Marino	Miami	253.6

6 TD PERFORMANCES

Brady has thrown six touchdown passes in a game twice and is one of nine NFL players to have thrown at least six touchdowns in a game twice. Brady threw six touchdowns at Miami (10/21/07) and vs. Tennessee (10/18/09).

NFL PLAYERS WITH AT LEAST TWO 6+TD GAMES

Player	Team(s)	6+ TD Games
Peyton Manning	IND/DEN	3 (one 7-TD and two 6-TD games)
George Blanda	Houston	two 7-TD games
Y.A. Tittle	N.Y. Giants	2 (one 7-TD and one 6-TD game)
Drew Brees	New Orleans	2 (one 7-TD and one 6-TD game)
Tom Brady	New England	2
Charley Johnson	St. Louis Cardinals	2
Ben Roethlisberger	Pittsburgh	2
Aaron Rodgers	Green Bay	2
Patrick Mahomes	Kansas City	2

MOST 5 TD PERFORMANCES

MOST CAREER GAMES WITH FIVE TOUCHDOWN PASSES

Player	Team(s)	5-TD Games
Drew Brees	SD/NO	10
Peyton Manning	IND/DEN	9
Tom Brady	. New England.	6
Dan Marino	Miami	6
Ben Roethlisberger	Pittsburgh	6

29 CAREER 4-TD GAMES

Brady has thrown four or more touchdowns 29 times - 23 four-touchdown games, four five-touchdown games and two six-touchdown games. The Patriots are 28-1 when Brady throws four or more touchdown passes.

MOST GAMES WITH 4+ TOUCHDOWN PASSES Player Team(s) 4+ TD Games Peyton Manning IND/DEN 35 Drew Brees SD/NO 34 Tom Brady New England 29 Brett Favre GB/NYJ/MIN 23

MOST GAMES WITH 4+ TDS AND NO INTERCEPTIONS Player Team(s) Games

riuyei	realit(3)	Guilles
Tom Brady	New England	23
	SD/NO	
	IND/DEN	

300 YARDS, 4 TDS & 0 INTS

Brady had his 15th NFL game with 300 yards, four touchdowns and no interceptions vs. Houston (09/24/17), second in NFL history to the 20 such games by Drew Brees.

3 TD & 0 INTS

Brady has 57 game with at least three touchdowns and no interceptions. The Patriots are 54-3 (.947) in such games.

MOST GAMES WITH THREE TDS & ZERO INTS IN NFL HISTORY

Player	 Games with 3+ TD/0 INT
	51
	48

AIRING IT OUT

BEST NFL RECORDS FOR A QB WITH 50 OR MORE PASS ATTEMPTS (INCLUDING PLAYOFFS)

Player		Record
Tom Brady	.New England	19-9 (6-2 in postseason)
Dan Marino	. Miami	5-11
Drew Brees	. SD/NO	4-15
Peyton Manning	. IND/DEN	4-13

SECOND FOR ATTEMPTS BETWEEN INTS

Brady attempted 358 consecutive regular-season passes without an interception, a streak spanning from Oct. 17, 2010-Sept. 1, 2011. Brady eclipsed Bernie Kosar's record on Dec. 26, 2010, at Buffalo. The record was broken by Aaron Rodgers in 2018.

MOST CONSECUTIVE PASS ATTEMPTS WITHOUT AN INTERCEPTION

Player	Team	Season(s)	Att
Aaron Rodgers	Green Bay	2018	402
Tom Brady	New England	2010-11	358
Alex Smith	Kansas Čity	2015	312
Bernie Kosar	Cleveland	1990-91	308
Drew Brees	New Orleans	2015-16	305

TOWERING TD PASSES

Brady has throw 43 touchdown passes of 50-plus yards, tied for fifth-most in NFL history.

MOST TD PASSES OF 50-PLUS YARDS

Player	Team(s)	50+ Yard TD Passes
Johnny Unitas	Baltimore	51
John Hadl	SD/LAR/GB/HOU	46
Peyton Manning	IND/DEN	46
Fran Tarkenton	MIN/NYG	44
Tom Brady	New England	43
Drew Brees	SD/NO	43
Brett Favre	GB/NYJ/MIN	43

71 DIFFERENT TARGETS

Brady connected with WR Josh Gordon on a 34-yard touchdown pass in the win vs. Indianapolis (10/04/18), becoming the 71st different player to catch a touchdown pass from Brady. In doing so, Brady moved past Vinny Testaverde for the most TD targets by a quarterback in NFL history.

MOST TOUCHDOWN TARGETS BY AN NFL QUARTERBACK

Quarterback	Team(s)	
	TB/CLE/BAL/DAL/CAR	
Steve DeBerg	SF/DEN/TB/KC/ATL	62
Brett Favre	GB/NYJ/MIN	61

40 YEAR-OLD QBS

Brady joined just 12 other quarterbacks since the 1970 merger to start an NFL game past the age of 40. The oldest player to attempt a pass in a game was George Blanda at age 48 as a member of the Oakland Raiders in the final game of his career on Dec. 21, 1975. Blanda finished with one completion on three attempts for 11 yards. Brady is the fourth Patriots player to play at 40, joining Doug Flutie (43 in 2005), Vinny Testaverde (43 in 2006) and Junior Seau (40 in 2009).

40 YEAR OLDS TO START AT QB SINCE 1970

Player/Team	Age at Last Start	Date of Last Start
Steve DeBerg/ATL	44 years, 9 mos.	10/25/1998 at NYJ
Warren Moon/KC	44 years, 0 mos.	11/26/2000 at SD
Vinny Testaverde/CAR	44 years, 0 mos.	12/9/2007 at JAX
Doug Flutie/SD	42 years, 2 mos.	1/2/2005 vs. KC
Earl Morrall/MIA	41 years, 6 mos.	12/1/1975 vs. NE
Tom Brady/NE	41 years, 4 mos.	12/30/18 vs. MIA
Brett Favre/MIN	41 years, 2 mos.	12/20/2010 vs. CHI
Len Dawson/KC	40 years, 5 mos.	12/7/1975 vs. SD
Vince Evans/OAK	40 years, 5 mos.	12/3/1995 vs. KC
Johnny Unitas/SD	40 years, 5 mos.	10/7/1973 at PIT
Matt Hasselbeck/IND	40 years, 3 mos.	12/27/2015 at MIA
Sonny Jurgensen/WAS	40 years, 3 mos.	12/15/1974 vs. CHI
Brad Johnson/DAL	40 years, 1 mos.	11/2/2008 at NYG

*In NFL history, 13 other QBs aged 40+ have started at least one game.

STARTING QUARTERBACKS AT AGE 40-OR-OLDER NFL HISTORY

Player	W-L	TD-INT	Rating		
Tom Brady	24-8	61-19	100.2		
Brett Favre	13-12	36-25	90.2		
Warren Moon	11-14	37-25	80.4		
Vinny Testaverde	8-17	24-32	72.3		
Matt Hasselbeck	5-3	9-5	84.0		
Doug Flutie	3-3	10-4	80.4		
Sonny Jurgensen	3-1	11-5	94.5		
Charlie Conerly	2-1	7-6	61.8		
Earl Morrall	2-0	6-6	74.2		
Len Dawson	1-4	5-4	90.0		
Vince Evans	1-2	6-8	71.5		
Brad Johnson	1-2	2-5	50.5		
Johnny Unitas	1-3	3-7	40.0		
Steve DeBera	0-1	3-1	80.4		

Brady led the Patriots to their ninth win of the season in the victory over Miami on Nov. 26, 2017, the most ever by a 40-year old quarterback in the Super Bowl era. Brady has the most TDs by a 40 year old QB in a season with 32 in 2017 and 29 in 2018.

Brady led the NFL with 4,577 yards passing in 2017 to become the oldest quarterback to lead the NFL in passing.

MOST PASSING YARDS BY A PLAYER AT AGE 40

Player	Year	Yards
Tom Brady	2017	4,577
Tom Brady	2018	4,355
Warren Moon	1997	3,678
Vinny Testaverde	2004	3,532
Brett Favre	2009	3,365

MISTAKE-FREE FOOTBALL

Brady set an NFL record from 2010-11 with 11 consecutive starts without throwing an interception. He went 358 consecutive pass attempts without throwing a pick.

BRADY'S MOST CONSECUTIVE STARTS WITHOUT AN INT.

Player	Consec. Starts Without an INT	Dates
Tom Brady	11*	10/24/10-01/02/11
Tom Brady	6	12/18/16-10/05/17
*NFL Record		

BRADY'S CONSECUTIVE PASSES WITHOUT AN INTERCEPTION

Player	Consec. Passes Without an INT	Dates
Tom Brady	358	10/17/10-09/12/11
Tom Brady	264	12/12/16-10/05/17
Tom Brady	201	10/14/12-12/02/12
Tom Brady	196	12/21/14-10/18/15
Tom Brady	190	09/16/12-10/14/12

ANOTHER MILESTONE FOR BRADY

Brady reached 1,000 yards rushing in his 265th game, the most games in NFL history that it has taken a player to reach the milestone. Before Brady, Y.A. Tittle held the record with 1,000 yards rushing in his 161st NFL game. Tittle finished his NFL career with 999 yards rushing.

PATRIOTS QB LEADING RUSHERS

Steve Grogan	2,176
Tom Brady	1,003
Babe Parilli	949

THE BRADY SIX

Brady was the seventh quarterback selected in the 2000 NFL Draft.

QUARTERBACKS TAKEN IN THE 2000 NFL DRAFT

_				
	Rd	Pick	Player	Taken By
	1	18	Chad Pennington	N.Y. Jets
	3	65	Giovanni Carmazzi	San Francisco
	3	75	Chris Redman	Baltimore
	5	163	Tee Martin	Pittsburgh
	6	168	Marc Bulger	New Orleans
	6	183	Spergon Wynn	Cleveland
	6	199	Tom Brady	New England

BRADY SINGLE-SEASON NOTES

BRADY HAD LOW INT PCT.

Brady threw just two interceptions in 432 pass attempts in 2016 for an interception rate of 0.46, fifth-best in a single season. Patriots backup QB Brian Hoyer set the NFL record in 2016 with Chicago by attempting 200 passes without an interception.

NFL INTERCEPTION PERCENTAGE (MINIMUM 150 ATTEMPTS)

Player	Team	Year	ATT-INT	Int. Pct.
Brian Hoyer	Chicago	2016	200-0	0.00
Aaron Rodgers	Green Bay	2018	597-2	0.30
Damon Huard	Kansas City	2006	244-1	0.41
Josh McCown	Chicago	2013	224-1	0.45
Tom Brady	New England	2016	432-2	0.46
David Garrard	Jacksonville	2005	168-1	0.60
Nick Foles	Philadelphia	2013	317-2	0.63
Joe Ferguson	Buffalo	1976	151-1	0.66
Sam Bradford	Minnesota	2016	519-4	0.77
Tom Brady	New England	2010	492-4	0.81
Dak Prescott	Dallas	2016	459-4	0.87
Steve DeBerg	Kansas City	1990	444-4	0.90
Sam Bradford	Minnesota	2016	552-5	0.90

50 TD PASSES

Brady threw a then NFL-record 50 touchdown passes in 2007.

QUARTERBACKS WITH 45 OR MORE TOUCHDOWN PASSES IN A SEASON

Player	Team	Year	TD Passes
Peyton Manning	Denver	2013	55
Tom Brady	New England	2007	50
Patrick Mahomes	Kansas City	2018	50
Peyton Manning	Indianapolis	2004	49
Dan Marino	Miami	1984	48
Drew Brees	New Orleans	2011	46
Aaron Rodgers	Green Bay	2011	45

SINGLE SEASON PASSING LEADERS

Brady owns ten of the 12 4,000-yard passing seasons in Patriots history.

PATRIOTS TOP PASSING YARDS/SEASON

Player	Year	Yards
Tom Brady	2011	5,235
Tom Brady	2012	4,827
Tom Brady	2007	4,806
Tom Brady	2015	4,770
Tom Brady	2017	4,577
Drew Bledsoe	1994	4,555
Tom Brady	2009	4,398
Tom Brady	2018	4,355
Tom Brady	2013	4,343
Tom Brady		
Tom Brady		
Drew Bledsoe		

PASSING YARD PACE

Brady owns one of the 11 5,000-yard passing seasons in NFL history.

MOST PASSING YARDS IN A SEASON

Player	Team	Year	Yards
Peyton Manning	Denver	2013	5,477
Drew Brees	New Orleans	2011	5,476
Tom Brady	New England	2011	5,235
Drew Brees	New Orleans	2016	5,208
Drew Brees	New Orleans	2012	5,177
Drew Brees	New Orleans	2013	5,162
Ben Roethlisberger	Pittsburgh	2018	5,129
Patrick Mahomes	Kansas City	2018	5,097
Dan Marino	Miami	1984	5,084
Drew Brees	New Orleans	2008	5,069
Matthew Stafford	Detroit	2011	5,038

CAREER HIGH COMPLETIONS

Brady threw a career-high 402 completions in 2015. His previous best was 401 completions in 2011 and 2012. Brady (3) joined Drew Brees (9), Matt Ryan (5) and Peyton Manning (3) for the most seasons with 400 completions.

BEST TD/INT RATIO IN NFL HISTORY

Brady threw 28 touchdown passes and just two interceptions in 2016 for an NFL-best single-season TD/INT ratio of 14.0.

BEST SINGLE-SEASON TD/INT RATIO IN NFL HISTORY (MINIMUM OF 20 TD PASSES)

Player	Team	Year	TD/INT	Ratio
Tom Brady	New England	2016	28/2	14.00
Nick Foles	Philadelphia	2013	27/2	13.50
Aaron Rodgers	Green Bay	2018	25/2	12.50
Tom Brady	New England	2010	36/4	9.00
Aaron Rodgers	Green Bay	2014	38/5	7.60
Aaron Rodgers	Green Bay	2011	45/6	7.50
Tom Brady	New England	2007	50/8	6.25

BRADY SINGLE GAME NOTES

300 IN A HALF

Brady had his fifth 300-yard half and his second 300-yard first half after throwing for 302 yards in the first half at New Orleans (09/17/17).

Yards	Game	Half
367	vs. San Francisco (12-16-12)	2nd half
345	vs. Tennessee (10-18-09)	1st half
323	vs. Cleveland (12-08-13)	2nd half
306	at Miami (9-12-11)	2nd half
302	at New Orleans (9-17-17)	1st half

SINGLE-GAME RECORDS

Tom Brady threw for 466 yards at Buffalo (09/20/15), the second-highest single-game mark of his career and the most ever against Buffalo, eclipsing the 464 yards by George Blanda in 1961.

MOST PASSING YARDS IN A GAME IN PATRIOTS HISTORY

Player	Date	Opp	Att	Cmp	Yds	TD	Int
Tom Brady	09/12/11	MIA	48	32	517	4	1
Tom Brady	09/20/15	BUF	59	38	466	3	0
Tom Brady	09/17/17	NO	39	30	447	3	0
Tom Brady	12/16/12	SF	65	36	443	1	2
Tom Brady	11/03/13	PIT	33	23	432	4	0
Drew Bledsoe	11/13/94	MIN	70	45	426	3	0
Drew Bledsoe	11/23/98	MIA	54	28	423	2	2
Tom Brady	09/18/11	SD	40	31	423	3	0

SPREADING THE WEALTH

Brady has completed passes to 10 different receivers 10 times in his career, most recently in a win at Buffalo (10/12/14).

BRADY HANGS 50

Brady and the Patriots knocked off Jacksonville, 51-17, on Sept. 27, 2015, the eighth time New England has scored at least 50 points in a game started by Brady, the most by a quarterback in NFL history. Pro Football Hall of Famer Len Dawson (6) is second. Brady's eight 50-point games are more than 20 current teams have in their entire history.

Date	Opponent	Score
10/28/07	. vs. Washington	52-7
11/18/07	. at Buffalo	56-10
10/18/09	. vs. Tennessee	59-0
09/30/12	. at Buffalo	52-28
11/18/12	. vs. Indianapolis	59-24
11/03/13	. vs. Pittsburgh	55-31
10/26/14	. vs. Chicago	51-23
09/27/15	. vs. Jacksonville	51-17

BRADY THE PASS CATCHER

Brady caught a 6-yard pass from WR Julian Edelman vs. Tennessee (11/11/18), joining WR Jerry Rice as the only 41-year olds in NFL history with a reception.

50-YARD DOUBLE DOWN

Brady has thrown at least two 50-yard passes in the same game 12 times in his career. His career best came in 2009 with three 50-yard strikes in one game.

BRADY'S GAMES WITH AT LEAST TWO 50-YARD PASSES

10/9/05 @ ATLANTA

55t (3Q) Bethel Johnson 51 (1Q) Deion Branch

1/14/06 @ DENVER *AFC DIVISIONAL PLAYOFF ROUND

73 (4Q) Deion Branch 51 (2Q) Andre' Davis

12/31/06 @ TENNESSEE

62t (3Q) Reche Caldwell 52 (1Q) Corey Dillon

12/9/07 VS. PITTSBURGH

63t (2Q) Randy Moss 56t (3Q) Jabar Gaffney >Flea-flicker w/R. Moss

11/15/09 @ INDIANAPOLIS

63t (2Q) Randy Moss 55 (1Q) Randy Moss

12/06/09 @ MIAMI

58t (1Q) Randy Moss 58 (2Q) Wes Welker 81t (3Q) Sam Aiken

11/22/12 @ NY JETS

83t (2Q) Shane Vereen 56t (2Q) Julian Edelman

11/03/13 VS. PITTSBURGH

57 (2Q) Danny Amendola 81t (4Q) Aaron Dobson

11/15/15 @ NEW YORK GIANTS

76t (4Q) Rob Gronkowski 54 (4Q) Brandon LaFell

10/30/16 @ BUFFALO

53t (1Q) Chris Hogan 53t (2Q) Rob Gronkowski

12/04/16 VS. BALTIMORE

61 (2Q) James White 79t (4Q) Chris Hogan

11/19/17 @ OAKLAND

52 (2Q) Brandin Cooks 64t (3Q) Brandin Cooks



TOPS IN POSTSEASON STATS LISTS

Tom Brady leads the NFL in postseason touchdowns (71), passing yards (10,226), postseason wins (27) and postseason 300-yard games (14).

NFL ALL-TIME LEADERS: POSTSEASON TOUCHDOWN PASSES

Player Team(s)		TDs
Tom Brady	New England	71
Joe Montana	SF/KC	45
Brett Favre	GB/MIN	44
Peyton Manning	IND/DEN	40
Aaron Rodgers	Green Bay	36
Dan Marino	Miami	32
Kurt Warner	STL/ARZ	31

NFL ALL-TIME LEADERS: POSTSEASON TD PASSES, SINGLE GAME

Player	Team	Game		TD s
Tom Brady	NE	AFC-D: NE vs.	DEN (01/14/12)	6
Daryle Lamonica	. OAK	.AFC-D: OAK v	s. HOU (12/21/69)	6
Steve Young	. SF	.SB: SF vs. SD	(01/30/95)	6

NFL ALL-TIME LEADERS: POSTSEASON PASSING YARDS

Player	Team(s)	YDs
Tom Brady	New England	10,226
Peyton Manning	IND/DEN	7,339
Brett Favre	GB/MIN	5,855
Joe Montana	SF/KC	5,772
Ben Roethlisberger.	Pittsburgh	5,256

NFL ALL-TIME LEADERS: POSTSEASON COMPLETIONS

Player	Team(s)	Completions
Tom Brady	New England.	920
Peyton Manning	IND/DEN	649
Brett Favre	GB/MIN	481
Joe Montana	SF/KC	460

NFL ALL-TIME LEADERS: POSTSEASON COMP. PCT.. SINGLE GAME

Player	Team	Game	Comp PCT.
Tom Brady	NE	AFC-D: NE vs. JAX (01/12/08)	92.9 (26-28)
Phil Simms	NYG	SB: NYG vs. DEN, (01/26/87)	88.0 (22-25)
Kurt Warner	ARI	NFC-WC: ARI vs. (02/01/09)	87.9 (29-33)

MOST 300-YARD PASSING GAMES, POSTSEASON HISTORY

Player	Team(s)	300-Yd Games
Tom Brady	New Englan	ıd14
Peyton Manning	IND/DEN .	9
Drew Brees	SD/NO	7
Aaron Rodgers	Green Bay	6
Joe Montana	SF/KC	6
Kurt Warner	STL/ARZ.	6
Dan Fouts	San Diego	5
Ben Roethlisberge	r Pittsburgh	5

NFL ALL-TIME LEADERS: POSTSEASON TD PASSES, CONSECUTIVE GAMES

Player	Team(s)	Games
Brett Favre	GB/MIN	20 (1995-2009)
Tom Brady	New England	18 (2001-11)
Dan Marino	Miami	13 (1983-95)

QBS WITH MORE THAN 3 SUPER BOWL VICTORIES

Player	Team	Wins
Tom Brady	New England	5
Terry Bradshaw	Pittsburgh	4
Joe Montana	San Francisco	4

PLAYERS WITH MULTIPLE SUPER BOWL MVP AWARDS

Player	Team	<i>MVP</i> s
Tom Brady	New England	4
Joe Montana	San Francisco	3
Terry Bradshaw	Pittsburgh	2
Bart Starr	Green Bay	2
Eli Manning	N.Y. Giants	2

BRADY HAS MOST PLAYOFF WINS

Tom Brady is the winningest quarterback in NFL playoff history among signal callers who have made at least 10 starts.

MOST PLAYOFF WINS BY STARTING QB IN NFL HISTORY

	Team(s)	
Tom Brady	New England	27
Joe Montana		
Terry Bradshaw	Pittsburgh	14
John Elway	Denver	14
Peyton Manning	IND/DEN	14
Brett Favre		
Ben Roethlisberger		

HIGHEST PLAYOFF WIN PCT. BY STARTING QB IN NFL HISTORY (MINIMUM 10 STARTS)

Player	Team(s)	W	L	PCT.
Bart Starr	Green Bay	9	1	.900
Jim Plunkett	OAK/L.A. Raiders	8	2	.800
Terry Bradshaw	Pittsburgh	14	5	.737
Troy Aikman	Dallas	11	4	.733
Tom Brady	New England	27	10	.730
Joe Montana	SF/KC	16	7	.696
Kurt Warner	STL/ARZ	9	4	.692
John Elway	Denver	14	7	.667
Joe Flacco	Baltimore	10	5	.667
Eli Manning	NY Giants	8	4	.667

MOST PLAYOFF STARTS BY A QUARTERBACK

Player	Team(s)	Starts
Tom Brady	New England	37
Peyton Manning		
Brett Favre	GB/MIN	24
Joe Montana	SF/KC	23
John Elway	Denver	21
Ben Roethlisberger	Pittsburgh	21

BRADY IN THE SUPER BOWL

Brady is the all-time leader in Super Bowl passing yards (2,576), completions (235), pass attempts (357) and touchdowns (18). Brady's start in Super Bowl LII was his NFL-record eighth Super Bowl start, the most among all NFL players.

SUPER BOWL PASSING YARDS

Player	ATT	CMP	Yards
Tom Brady	357	235	2,576
Kurt Warner	132	83	1,156
Joe Montana	122	83	1,142
John Elway	152	76	1,128
Peyton Manning	155	103	1,001
Terry Bradshaw	84	49	932

SUPER BOWL PASSING TOUCHDOWNS

Player	Appearances	TDs
Tom Brady	8	18
	4	
Terry Bradshaw.	4	9
Roger Staubach	4	8
•	3	

SUPER BOWL STARTS BY A QUARTERBACK

Starting QB Tom Brady	Team(s) NE	Starts 8	Appearances XXXVI, XXXVIII, XXXIX, XLII, XLVI, XLIX, LI,LII
John Elway	DEN	5	XXI, XXII, XXIV, XXXII, XXXIII
Terry Bradshaw	PIT	4	IX, X, XIII, XIV
Jim Kelly	BUF	4	XXV, XXVI, XXVII, XXVIII
Peyton Manning	IND/DEN	4	XLI, XLIV, XLVIII, 50
Joe Montana	SF	4	XVI, XIX, XXIII, XXIV
Roger Staubach	DAL	4	VI, X, XII, XIII

CONFERENCE KING

The 2017 AFC Championship was Tom Brady's eighth conference title, the most conference titles for a quarterback in NFL history during the Super Bowl Era (since 1966).

MOST CONFERENCE CHAMPIONSHIPS BY A STARTING QUARTERBACK IN SUPER BOWL ERA

STARTING QB Tom Brady	<i>TEAM(S)</i> New England	<i>#</i> 8	SEASONS 2001, 03-04, 07,	SUPER BOWL APPEARANCES XXXVI, XXXVIII, XXXIX, XLII,
			11, 14, 16-17	XLVI, XLIX, LI, LII
John Elway	Denver	5	1986, 87, 89, 97-98	XXI, XXII, XXIV, XXXII, XXXIII
Terry Bradshaw	Pittsburgh	4	1974-75, 78-79	IX, X, XIII, XIV
Jim Kelly	Buffalo	4	1990-93	XXV, XXVI, XXVII, XXVIII
Joe Montana	San Francisco	4	1981, 84, 88-89	XVI, XIX, XXIII, XXIV
Roger Staubach	Dallas	4	1971, 75, 77-78	VI, X, XII, XIII
Peyton Manning	IND/DEN	4	2006, 09, 13, 15	XLI, XLIV, XLVIII, 50
Troy Aikman	Dallas	3	1992-93, 95	XXXVII, XXXVIII, XXX
Bob Griese	Miami	3	1971-73	VI, VII, VIII
Ben Roethlisberger	Pittsburgh	3	2005, 08, 10	XL, XLIII, XLV
Fran Tarkenton	Minnesota	3	1973-74, 76	VII, IX, XI
Kurt Warner	STL/ARZ	3	1999, 2001, 08	XXXIV, XXXVI, XLIII

SUPER COMBINATION

New England head coach Bill Belichick and quarterback Tom Brady won their eighth conference championship together in 2017. Three other coach/quarterback duos have qualified for four Super Bowls - Dallas' Tom Landry and Roger Staubach; Buffalo's Marv Levy and Jim Kelly; and Pittsburgh's Chuck Noll and Terry Bradshaw.

MOST CONFERENCE CHAMPIONSHIPS BY A HEAD COACH-QUARTERBACK TANDEM

Quarterback	Head Coach	Team	Conf. Titles	SB Wins
Tom Brady	Bill Belichick	New England	l 8	5
Terry Bradshaw	Chuck Noll	Pittsburgh	4	4
Roger Staubach	Tom Landry	Dallas	4	2
Jim Kelly	Mary Levy	Buffalo	4	0

DIVISION TITLES

Tom Brady added to his NFL record with his 16th division championship in 2018. Peyton Manning has the second-most with 12 division titles.

Quarterback	Division Titles
Tom Brady	16
Peyton Manning	12
Joe Montana	
Brett Favre	8
Terry Bradshaw	7
John Elway	7

MOST CONSECUTIVE DIVISION TITLES

Tom Brady extended an NFL record by leading the Patriots to their tenth straight division title in 2018.

MOST CONSECUTIVE DIVISION TITLES

Player	Team	Cons. Division Titles
Tom Brady	New England	10 (2009-18)
Terry Bradshaw	Pittsburgh	6 (1974-79)
Fran Tarkenton	Minnesota	6 (1973-78)

CONSECUTIVE COMPLETIONS IN SB HISTORY

In Super Bowl XLVI, Brady completed a record 16 straight passes to set a new Super Bowl record. The previous record was held by Joe Montana, who had 13 straight completions in Super Bowl XXIV.

RECORD 12TH CONFERENCE CHAMPIONSHIP

Tom Brady extended his NFL-record to 12 conference championship game in 2017. Gene Upshaw and George Blanda are second after playing in 10 conference championship games.

BRADY POSTSEASON GAMES

Tom Brady has competed in 37 postseason games, most in NFL history.

MOST POSTSEASON GAMES IN NFL HISTORY

Player	Team(s)	Postseason Games
Tom Brady	New England	37
Adam Vinatieri	NE/IND	31
Jerry Rice	SF/OAK/SEA.	29
D.D. Lewis	Dallas	27
Peyton Manning	IND/DEN	27

GOOD THINGS COME IN THREES

Tom Brady threw three TD passes in Super Bowl LII vs. Philadelphia. Brady now has 11 career playoff games with three or more touchdowns, passing Joe Montana for the most in the Super Bowl era. New England is 10-1 in those games.

MOST 3-TOUCHDOWN PASS PLAYOFF GAMES

Tom Brady	11
Joe Montana	9
Aaron Rodgers	7
Peyton Manning	6
Brett Favre	6

BRADY IN THE WILD CARD ROUND

Brady has played in three Wild Card Playoff games in his career and has a win-loss record of 2-1 in this games. In total, he has completed 60-of-103 pass attempts for 567 passing yards and seven passing touchdowns.

Date	Opp.	Att.	Cmp.	Yds.	TD	INT	Lg	Rtg.	Final
01/07/06	JAX	27	15	201	3	0	63t	116.4	28-3
01/07/07	LYИ	34	22	212	2	0	31	101.6	37-16
01/10/10	BAL	42	23	154	2	3	24	49.1	14-33
TOTALS		103	60	567	7	3	63t	84.1	2-1

BRADY IN THE DIVISIONAL ROUND

Brady has played in 14 Divisional Playoff games since 2002 and compiled a record of 12-2. In those games he has completed 351 of 562 pass attempts for 4,037 passing yards and 29 passing touchdowns.

Date		Орр.	Att.	Cmp.	Yds.	TD	INT	Lg	Rtg.	Final
01/19/02		OAK	52	32	312	0	1	29	70.4	16-13 (OT)
01/10/04		TEN	41	21	201	1	0	41t	73.3	17-14
01/16/05		IND	27	18	144	1	0	17	92.2	20-3
01/14/06	at	DEN	36	20	341	1	2	73	74	13-27
01/14/07	at	SD	51	27	280	2	3	49	57.6	24-21
01/12/08		JAX	28	26	262	3	0	53	141.4	31-20
01/16/11		NYJ	45	29	299	2	1	37	89	21-28
01/14/12		DEN	34	26	363	6	1	61t	137.6	45-10
01/13/13		HOU	40	25	344	3	0	47	115	41-28
01/11/14		IND	25	13	198	0	0	53	78.4	43-22
01/10/15		BAL	50	33	367	3	1	46	99.3	35-31
01/16/16		KC	42	28	302	2	0	42	103.5	27-20
01/14/17		HOU	38	18	287	2	2	48	68.6	34-16
01/13/18		TEN	53	35	337	3	0	31	102.5	35-14
TOTALS			562	351	4,037	29	11	73	93.1	12-2

BRADY IN THE AFC CHAMPIONSHIP

Brady has played in 12 AFC Championship Games and owns an 8-4 record in the title game. In total, he has completed 274 of 442 pass attempts for 3,046 passing yards and 17 touchdowns.

Date		Opp.	Att.	Cmp.	Yds.	TD	INT	Lg	Rtg.	Final
01/27/02	at	PIT	18	12	115	0	0	28	84.3	16-13
01/18/04		IND	37	22	237	1	1	28	76.1	24-14
01/23/05	at	PIT	21	14	207	2	0	60t	130.5	41-27
01/21/07	at	IND	34	21	232	1	1	27	79.5	34-38
01/20/08		SD	33	22	209	2	3	18	66.4	21-12
01/22/12		BAL	36	22	239	0	2	23	57.5	23-20
01/20/13		BAL	54	29	320	1	2	36	62.3	13-28
01/19/14	at	DEN	38	24	277	1	0	27	93.9	16-26
01/18/15		IND	35	23	226	3	1	30	100.4	45-7
01/24/16	at	DEN	56	27	310	1	2	40	56.4	18-20
01/22/17		PIT	42	32	384	3	0	41	127.5	36-17
01/21/18		JAX	38	26	290	2	0	31	108.4	24-20
TOTALS			442	274	3,046	17	12	60t	83.9	8-4

BRADY IN THE SUPER BOWL

Brady made his NFL-record eighth Super Bowl appearance on February 4, 2018 in Super Bowl LII. He owns a 5-3 record in his eight appearances, and has completed 235-of-357 passes for 2,576 yards total and 18 touchdown passes, all of which are Super Bowl records.

Date	Орр.	Att.	Cmp.	Yds.	TD	INT	Lg.	Rtg.	<u>Final</u>
02/03/02	STL	27	16	145	1	0	23	86.2	20-17
02/01/04	CAR	48	32	354	3	1	52	100.5	32-29
02/06/05	PHI	33	23	236	2	0	27	110.2	24-21
02/03/08	NYG	48	29	266	1	0	19	82.5	14-17
02/05/12	NYG	41	27	276	2	1	21	91.1	17-21
02/01/15	SEA	50	37	328	4	2	23	101.1	28-24
02/05/17	ATL	62	43	466	2	1	28	95.2	34-28 (OT)
02/04/18	PHI	48	28	505	3	0	50	115.4	33-41
TOTALS	357	235	2,576	18	5	52	98.0	5-3	

C DAVID ANDREWS

FOOTBALL FAMILY

David Andrews is the nephew of long-time NFL head coach and player Dan Reeves. Andrews said the bond between the two is still strong and he still seeks Reeves' advice.

"Not many people in my family know what it's like to play in the NFL," Andrews told *The Boston Globe*. "So he's kind of the only one I can bounce things off or someone who might understand what it's like, so it's definitely cool."

FB JAMES DEVELIN

DEVELIN FINDS THE END ZONE TWICE

FB James Develin notched the first two-touchdown game of his career vs. Minnesota on Dec. 2, 2018. He had a streak of three straight rushing attempts that resulted in touchdowns beginning with a 1-yard touchdown run at Tennessee on Nov. 11. Develin had one rushing touchdown in his first 74 games and finished with four in 2018 alone.

WR JULIAN EDELMAN



WHAT TO LOOK FOR IN 2018 POSTSEASON

- Ranks third in NFL history with 89 postseason receptions, behind Jerry Rice (151) and Reggie Wayne (93), and needs five postseason receptions to move past Wayne into second place all-time.
- Is one of 14 NFL players with at least 1,000 postseason receiving yards and his 1,024 postseason receiving yards are ranked 13th in NFL history. He needs 39 receiving yards to move into the top 10.
- Is tied with Deion Branch and Rob Gronkowski for first in Patriots history with four 100-yard receiving games in the postseason.

2018 ACCOMPLISHMENTS

- Caught six passes vs. Buffalo (12/23/18) to move past Ben Coates for fifth-most receptions in team history and now has 499 receptions.
- Notched 57 receiving yards vs. Indianapolis (10/04/18) to pass Gino Cappelletti into ninth place for receiving yards in team history and is now in seventh place on the all-time list with 5,390.

VERY RECEPTIVE

Julian Edelman has averaged 6.3 receptions per game since 2013, sixth-highest average in the NFL over that span.

Player	Team(s)	Receptions Per Game
Antonio Brown	Pittsburgh	7.5
Michael Thomas	New Orleans	6.8
Julio Jones	Atlanta	6.8
Keenan Allen	LA Chargers	6.6
Odell Beckham Jr	N.Y. Giants	6.4
Julian Edelman	New England	6.3
DeAndre Honkins	Houston	6.3

CHIPPING IN WITH VERSATILITY

Edelman had 37 yards passing, 28 yards rushing and 71 yards receiving in the Week 9 victory over the Green Bay Packers on Nov. 4, 2018. The last Patriot to accomplish the feat was David Patten at Indianapolis on Oct. 21, 2001, with 60 yards passing, 29 yards rushing and 117 yards receiving.

RECORD RETURNER

Edelman set a franchise record with his fourth career punt return for a touchdown when he returned a punt 84 yards for a touchdown vs. Denver on Nov. 2, 2014. He also set a franchise record with a 94-yard punt returned for a touchdown vs. Miami (01/02/11). The previous longest punt return was an 89-yard touchdown return by Mike Haynes vs. Buffalo (11/07/76). Edelman also returned punts for touchdowns vs. Kansas City (11/21/11 - 72 yards) and vs. Indianapolis (11/18/12 - 68 yards).

MOST PUNT RETURN TOUCHDOWNS/PATRIOTS CAREER

Player	Punt Return	TDs
Julian Edelma	ın	4
Troy Brown		3
Irving Fryar		3
Mike Havnes		2

MOST PUNT RETURN TOUCHDOWNS IN THE NFL SINCE 2010

Player	Team(s)	Punt Return TDs
Devin Hester	CHI/ATL/BAL	7
Marcus Sherels	Minnesota	5
Darren Sproles	SD/NO/PHI	5
	New England	
Travis Benjamin	CLE/SD/LAC	4
Antonio Brown	Pittsburgh	4
Patrick Peterson	Arizona	4
Tyreek Hill	Kansas City	4
•	DAL/NYG/OÁK	

NOT YOUR AVERAGE RETURNER

Edelman has returned 177 punts for 1,986 yards during his career and is third in team history and tied for 17th in NFL history with an 11.2 average.

HIGHEST PUNT RETURN AVERAGE, PATRIOTS CAREER (MINIMUM 20 RETURNS)

Player	Years	Returns	Yards	Average
Mack Herron	1973-75	74	888	12.0
Carl Garrett	1969-72	43	487	11.3
Julian Edelman	2009-present	177	1,986	11.2
Wes Welker	2007-12	114	1,185	10.4

EDELMAN'S BIG RETURNS

Edelman owns 13 career punt returns of 30 yards or more.

MOST 30-YARD PUNT RETURNS IN PATRIOTS HISTORY

Troy Brown	14
Julian Edelman	13
Irving Fryar	13
Mike Haynes	13

BEST PUNT RETURN AVERAGE IN A SEASON

Edelman has the two best punt return averages in a single season in New England history. In 2010, Edelman led the AFC and finished second in the NFL with a 15.3 punt return average.

PATRIOTS BEST PUNT RETURN AVERAGE/SEASON (MINIMUM 15 RETURNS)

Player	Year	PR Avg.
Julian Edelman	2012	15.5
Julian Edelman	2010	15.3
Mack Herron	1974	14.8
Troy Brown	2001	14.2

RETURNS PILING UP

Edelman is third in team history with 177 punt returns and 1,958 return yards.

MOST PUNT RETURNS IN PATRIOTS HISTORY

Troy Brown	252
Irving Fryar	206
Julian Edelman	177
David Meggett	142
Wes Welker	114
Mike Havnes	111

MOST PUNT RETURN YARDS IN PATRIOTS HISTORY

Troy Brown	2,625
Irving Fryar	2,055
Julian Edelman	1,986
David Meggett	1,438
Wes Welker	1.185

TWO 1.000-YARD SEASONS

Edelman had his second career 1,000-yard receiving season in 2016 after setting a single-season best with 1,106 yards. He joined Wes Welker (5), Rob Gronkowski (3), Randy Moss (3), Stanley Morgan (3) and Terry Glenn (2) as the only Patriots with at least two 1,000-yard seasons.

MOST 1,000 YARD SEASON/PATRIOTS HISTORY

Wes Welker	. 5
Rob Gronkowski	. 4
Stanley Morgan	.3
Randy Moss	.3
Julian Edelman	2
Terry Glenn	. 2

EDELMAN ECLIPSES 1,000 YARDS

Edelman finished 2016 with 1,106 receiving yards. He became the 10th Patriots player to register a 1,000-yard season in 2013

1,000-YARD RECEIVING SEASONS IN PATRIOTS HISTORY

Player	Season	Yards
Wes Welker	2011	1,569
Randy Moss	2007	1,493
Stanley Morgan	1985	1,491
Wes Welker	2012	1,354
Wes Welker	2009	1,348
Rob Gronkowski	2011	1,327
Randy Moss		
Troy Brown	2001	1,199
Rob Gronkowski	2015	1,176
Wes Welker	2007	1,175
Ben Coates	1994	1,174
Wes Welker	2008	1,165
Terry Glenn	1999	1,147
Terry Glenn	1996	1,132
Rob Gronkowski	2014	1,124
Julian Edelman	.2016	. 1,106
Rob Gronkowski	2017	1,084
Brandin Cooks	2017	1,082
Julian Edelman		
Stanley Morgan	1981	. 1,029
Irving Fryar	1991	1,014
Harold Jackson	1979	1,013
Randy Moss		
Stanley Morgan	1979	. 1,002

EDELMAN IN A RUSH

Edelman has 48 rushing attempts for 364 yards, the most rushing attempts and rushing yards by a Patriots wide receiver in team history.

MOST RUSHING ATTEMPTS & RUSHING YARDS

ng Yards
364
244
228
188
178

ANOTHER TEAM RECORD

Edelman had a 47-yard run vs. Indianapolis (11/18/12). It is the longest run by a Patriots receiver, topping Troy Brown's 35-yard run vs. Tampa Bay on (09/03/00) and Terry Glenn's 35-yader vs. Kansas city (12/04/00).

FROM STANDOUT QB TO WR

Edelman began his college football career with a year at the College of San Mateo (Calif.) before transferring to Kent State, where as a senior, he completed 56 percent of his passes (153-of-275 for 1,820 yards) with 13 touchdowns. He was also the leading rusher, gaining 1,551 yards on 215 attempts (an average of 7.5 yards per carry) and scoring 13 touchdowns. His offensive numbers broke Kent State's single-season record for total offense set by Joshua Cribbs in 2003.

Said head coach Bill Belichick on the versatility of Edelman: "He played the quarterback position in college at Kent State and all the positions really that he's played in the NFL – covering kicks, returning kicks, slot receiver, outside receiver, slot defender – he didn't do any of those things in college. I think that really speaks to his versatility and how much he's

grown as a player and how many things he's learned how to do that he really didn't have much experience with in college. I'd say that's pretty unusual, especially to be as competent in them as he is."



If there is one thing Julian Edelman has never lacked, it's athletic ability. A dual-threat quarterback at Kent State and former baseball standout in high school, Edelman once wowed Toronto Blue Jays players with his impressive footwork while fielding ground balls in an appearance at batting practice in 2011.

This natural ability may have been overlooked by NFL scouts, who let him fall to the Patriots in the seventh round of the 2009 NFL Draft. Edelman remains focused on the lessons his father, Frank Edelman, taught him at a young age. "I'm still constantly trying to learn," Edelman told The Boston Herald. "My dad always put it in my head, when you're green, you're growing, when you're ripe, you're lost. When you're done learning, you're done."



EDELMAN PLAYOFF NOTES

INCHING CLOSER TO THE TOP

Edelman ranks third all-time in NFL postseason history with 89 receptions. He is ranked 13th all-time in postseason receiving yards and is one of 14 players with at least 1,000 postseason receiving yards. He is the Patriots all-time leader with 89 receptions and 1,024 receiving yards.

MOST POSTSEASON RECEPTIONS IN NFL HISTORY

Jerry Rice	151
Reggie Wayne	93
Julian Edelman	89
Hines Ward	88
Wes Welker	88

MOST POSTSEASON RECEPTIONS & RECEIVING YARDS IN PATRIOTS HISTORY

Rec.
89
69
68
58
57
Rec. Yds.

Player	Rec. Yds.
Julian Edelman	1,024
Rob Gronkowski	972
Deion Branch	852
Danny Amendola	709
Troy Brown	694

MANY PLAYOFF RETURNS

Edelman is the NFL's all-time postseason leader with 366 career punt return yards in the playoffs. He also ranks fourth with 29 postseason punt returns in 15 games.

Player	Punt Returns
Dave Meggett	34
Brian Mitchell.	34
Troy Brown	33
Julian Edelma	n29
Player P	unt Return Yds.
Julian Edelma	n 366

Brian Mitchell339


Troy Brown.....315



TE ROB GRONKOWSKI

WHAT TO LOOK FOR IN 2018 POSTSEASON

 Gronkowski enters 2018 first among all NFL tight ends with 12 postseason touchdowns. His 12 postseason touchdowns are tied with John Stallworth for second all-time for most touchdown receptions in the postseason to the 22 by Jerry Rice.



- Gronkowski has four postseason 100-yard games and needs one more to move past Vernon Davis
 - and Keith Jackson for the most 100-yard games by a tight end in postseason history with five.
- Gronkowski (4) needs one more 100-yard game in the postseason to move past Deion Branch and Julian Edelman for the most in New England postseason history with five.

2018 ACCOMPLISHMENTS

- The Tom Brady-Rob Gronkowski connection passed Tony Romo and Jason Witten (7,287) for second-most yards between a quarterback and tight end in NFL history in Week 3 at Detroit (09/23/18).
- Gronkowski moved past Ben Coates (490) vs. Miami (09/30/18) to lead all Patriots tight ends in career receptions.
- Gronkowski (7,861) had 75 yards receiving vs. Indianapolis (10/04/18) to move past Wes Welker (7,459) into second place on the Patriots all-time receiving list with 7,487 career receiving

yards, behind Stanley Morgan (10,352).

- Gronkowski became the 15th tight end in NFL history to reach 500 career receptions after three catches vs. Kansas City (10/14/18).
- Gronkowski became the eighth NFL tight end to reach 7,500 career receiving yards. He reached the milestone in his 108th NFL game, which marks the fastest tight end to reach that plateau. Gronkowski is also the fastest Patriot to reach 7,500 receiving yards.



RECEIVING YARDS RECORD

Gronkowski finished 2011 with 1,327 receiving yards, passing San Diego's Kellen Winslow's 1980 record of 1,290 receiving yards for most receiving yards in a season by a tight end. George Kittle (San Francisco) and Travis Kelce (Kansas City) passed that mark in 2018.

MOST RECEIVING YARDS BY TIGHT END IN A SINGLE SEASON IN NFL HISTORY

Player	Team	Year	Yards
George Kittle	San Francisco	2018	1,377
Travis Kelce	Kansas City	2018	1,336
Rob Gronkowski	New England	2011	1,327
Jimmy Graham	New Orleans	2011	1,310
Kellen Winslow	San Diego	1980	1,290
Tony Gonzalez	Kansas City	2004	1,258
Todd Christensen	L.A. Rams	1983	1,247
Jimmy Graham	New Orleans	2013	1,215
Jackie Smith	St. Louis Cardinals	1967	1,205
Tony Gonzalez	Kansas City	2000	1,203
Pete Retzlaff	Philadelphia	1965	1,190
Rob Gronkowski	New England	2015	1,176

MOST RECEIVING YARDS BY A PATRIOTS TIGHT END

Player	Year	Yards
Rob Gronkowski	. 2011	1,327
Rob Gronkowski	. 2015	1,176
Ben Coates	1994	1,174
Rob Gronkowski	. 2015	1,158
Rob Gronkowski	. 2014	1,124
Rob Gronkowski	. 2017	1,084
Ben Coates	1995	915
Aaron Hernandez	2011	910
Marv Cook	1991	808
Don Hasselbeck	1981	808

MOST RECEPTIONS BY A PATRIOTS TIGHT END

Player	Year	Receptions
Ben Coates	1994	96
Rob Gronkowski	2011	90
Ben Coates	1995	84
Rob Gronkowski	2014	82
Marv Cook	1991	82

GRONKOWSKI JOINS ELITE CLUB

Gronkowski eclipsed 1,000 yards receiving and 10-plus touchdowns for the third time in his career in 2015 and is the only tight end in NFL history with three 1,000-yard and double-digit TD seasons.

TIGHT ENDS WITH TWO 1,000-YARD RECEIVING & 10+ TD SEASONS

Player	Team	Season	Rec. Yds	TDs
Rob Gronkowski	New England	2011	1,327	17
Jimmy Graham	New Orleans	2011	1,310	11
Jimmy Graham	New Orleans	2013	1,215	16
Rob Gronkowski	New England	2015	1,176	11
Rob Gronkowski	New England	2014	1,124	12

SPECIAL CONNECTION

Since Rob Gronkowski entered the NFL in 2010, he and Tom Brady have connected on 78 touchdown passes, the most among any NFL duo during that time.

MOST TOUCHDOWN CONNECTIONS SINCE 2010

Player Combination	TD Connections
Tom Brady and Rob Gronkowski	78
Ben Roethlisberger and Antonio Brown	74
Aaron Rodgers and Jordy Nelson	61

GRONK LEADS TIGHT ENDS

Gronkowski led all tight ends with 1,084 receiving yards in 2017. It was the fourth time that he has led the position in receiving yards. He led with 1,327 yards in 2011, 1,124 yards in 2014 and 1,176 yards in 2015. Only two tight ends have led in receiving yards at the position more than four times — Tony Gonzalez (7) and Shannon Sharpe (5).

MULTI-SCORE GAMES

Gronkowski has scored two or more touchdowns in a game 16 times. Gronkowski passed Randy Moss (15) for the franchise record for most games with at least two touchdowns after he scored twice vs. Miami on Nov. 26, 2017.

PATRIOTS RECORD FOR MOST GAMES WITH MULTIPLE TDS

Rob Gronkowski	16
Randy Moss	15
Corey Dillon	
Stanley Morgan	12
Stanley Morgan	12

MOST GAMES WITH MULTIPLE TOUCHDOWNS BY AN NFL TIGHT END

Antonio Gates	21
Tony Gonzalez	18
Rob Gronkowski	16
Jimmy Graham	15

DOUBLE-DIGIT TDS

Gronkowski became the first tight end in NFL history to have five seasons with 10 or more touchdowns.

NFL TIGHT ENDS WITH MOST 10-PLUS TOUCHDOWN SEASONS

<i>Player</i> Rob Gronkowski	<i>Team(s)</i> NE	10 + 5	TD Seasons Years (TDs) 2010 (10), 11 (18), 12 (11),
Antonio Gates	SD	4	14 (11), 15 (11) 2004 (13), 05 (10), 2010 (10), 14 (12)
Jimmy Graham	NO/SEA	4	2010 (10), 14 (12) 2011 (11), 13 (16), 2014 (10), 17 (10)
Tony Gonzalez	KC	3	1999 (11), 2003 (10), 08 (10)
Dallas Clark	IND	2	2007 (11), 09 (10)
Vernon Davis	SF	2	2009 (13), 13 (13)
Shannon Sharpe	DEN	2	1996 (10), 98 (10)
Wesley Walls	CAR	2	1996 (10), 99 (12)
Julius Thomas	DEN	2	2013 (12), 14 (12)

MOST 10-PLUS TOUCHDOWN SEASONS IN PATRIOTS HISTORY

Player	10 +	TD Seasons	Years	
Rob Gronkowski	5	2010-12	, 2014-15	
Randy Moss	3		2007-09	
Corey Dillon	3		2004-06	
B. Green-Ellis	3		2010-11	
Curtis Martin	2		1995-96	
Stanley Morgan	2		1979, 86	

TIGHT END TD RECORD

Gronkowski set an NFL record for most touchdowns by a tight end with 18 overall touchdowns in 2011 (17 receiving and 1 rushing).

MOST TOTAL TDS BY A TIGHT END IN A SINGLE NFL SEASON

Player	Team	Year	TDs
Rob Gronkowski	New England	2011	18 (17 rec., 1 rush)
Jimmy Graham	New Orleans	2013	16 (16 rec.)
Tyler Eifert	Cincinnati	2015	13 (13 rec.)
Vernon Davis	San Francisco	2013	13 (13 rec.)
Vernon Davis	San Francisco	2009	13 (13 rec.)
Antonio Gates	San Diego	2004	13 (13 rec.)
Eric Ebron	Indianapolis	2018	13 (13 rec.)

1,000-YARD SEASONS

Gronkowski (1,084) reached 1,000 yards in 2017 for the fourth time in his career and joined Tony Gonzalez and Jason Witten as the only tight ends in NFL history with four 1,000-yard seasons.

NFL TIGHT ENDS WITH AT LEAST FOUR 1,000-YARD SEASONS

Player	Team	1,000-Yd	Seasons	Years
Rob Gronkowski	New England	4	2011, 1	14-15, 17
Tony Gonzalez	Kansas City	4	2000, 0	4, 07-08
Jason Witten	Dallas	4	2007. (09-10. 12

SPECIAL CONNECTION I

Gronkowski and Tom Brady have connected for 7,786 yards, the second-most between a quarterback and a tight end in NFL history.

MOST RECEIVING YARDS BETWEEN A QB AND TE IN NFL HISTORY

Quarterback	Tight End	Team	Rec. Yds.
Philip Rivers	Antonio Gates	SD/LAC	9,352
Tom Brady	Rob Gronkowski	New England	7,786
Tony Romo	Jason Witten	Dallas	7,287

SPECIAL CONNECTION II

Gronkowski has 7,786 receiving yards from Tom Brady and moved past Wes Welker for the most receiving yards from Brady.

MOST RECEIVING YARDS FROM TOM BRADY

Rob Gronkowski	7,786
Wes Welker	
Julian Edelman	

GRONK LEADS THE WAY

Gronkowski has the most receiving yards and the third-most receptions among tight ends since entering the NFL in 2010. Gronkowski's 7,861 receiving yards are 7th all-time among NFL tight ends. His 521 receptions are 13th among NFL tight ends.

MOST RECEIVING YARDS BY TIGHT ENDS SINCE 2010

Player	Team(s)	Games Played	Rec. Yards
Rob Gronkowski	New England	115	7,861
Jimmy Graham	NO/SEA/GB	137	7,436
Jason Witten	Dallas	128	6,483
Greg Olsen	CHI/CAR	128	6,270
Antonio Gates	SD/LAC	127	5,618

MOST RECEPTIONS BY TIGHT ENDS SINCE 2010

Player	Team(s)	Games Played	Receptions
Jason Witten	Dallas	128	629
Jimmy Graham	NO/SEA/GB	137	611
Rob Gronkowski	New England	115	521
Greg Olsen	CHI/CAR	128	513
Antonio Gates	SD/LAC	127	476

MOST RECEIVING YARDS BY NFL TIGHT ENDS ALL-TIME

Player	(s)	Receiving Yards
	KC/AŤĹ	
	Dallas	
Antonio Gates	SD/LAC	11,841
Shannon Sharpe	DEN/BAL	10,060
Ozzie Newsome	Cleveland	7,980
Jackie Smith	STL/DAL	7,918
Rob Gronkowski	New England	7,861
Greg Olsen	CHI/CAR	7,847
Vernon Davis	SF/WAS	7,439
Jimmy Graham	NO/SEA/GB	7,436

FASTEST TIGHT END TO 7,500 RECEIVING YARDS

Gronkowski eclipsed 7,500 career receiving yards vs. Kansas City on Oct. 14, 2018, becoming the eighth NFL tight end to reach that mark. He reached the plateau in his 108th NFL game, the fastest tight end to reach 7,500 yards. The previous fastest was Antonio Gates at 128 games. Gronkowski also tied with Wes Welker as the fastest Patriot player to reach 7,500 receiving yards, also in 108 games.

TE TD CLUB

Gronkowski now has 79 career touchdown receptions, third all-time by a tight end.

MOST TOUCHDOWN RECEPTIONS BY A TIGHT END

Player	Team(s)	Total Career TDs
Antonio Gates	SD/LAC	116
Tony Gonzalez	KC/ATL	111
Rob Gronkowski	New England	79
Jimmy Graham		
Jason Witten	Dallas	68

TIED TO T.O.

Gronkowski, who is 29 years old, has 79 career touchdown receptions, the third-most touchdown receptions by a player prior to turning 30 years old in league annals. Only Pro Football Hall of Famers Randy Moss (101) and Jerry Rice (95) had more career touchdowns prior to the age of 30.

BRADY TO GRONK ON REPEAT

THE MOST TD CONNECTIONS BETWEEN A QB AND A TE IN NFL HISTORY

Quarterback	Tight End	Team TD Conn	ections
Philip Rivers	Antonio Gates	SD/LAC	89
Tom Brady	Rob Gronkowski	New England	78
Drew Brees	Jimmy Graham	New Orleans	51
Drew Bledsoe	Ben Coates	New England	45
Peyton Manning	Dallas Clark	Indianapolis	44
Sonny Jurgensen	Jerry Smith	Washington	43
Dan Fouts	Kellen Winslow	San Diego	41
John Elway	Shannon Sharpe	Denver	41
Ben Roethlisberger	Heath Miller	Pittsburgh	41

MOST TOUCHDOWN CONNECTIONS IN NFL HISTORY

Quarterback	Receiver	Team	TD Connec	tions
Peyton Manning	Marvin Harrison	Indianap	olis	112
Philip Rivers	Antonio Gates	SD/LAC		89
Steve Young	Jerry Rice	San Fran	icisco	85
Dan Marino	Mark Clayton	Miami		79
Tom Brady	Rob Gronkowski	New Eng	gland	78
Ben Roethlisberger	Antonio Brown	Pittsburg	jh	74
Drew Brees	Marques Colston	New Orle	eans	72

DOUBLE-DIGIT TD SEASONS

Gronkowski became the first tight end in NFL history to have three straight 10-plus touchdown seasons.

CONSECUTIVE 10-PLUS TD SEASON BY A TE

Player	Team Cor	sec 10+	TD Seasons	Years (TDs)
Rob Gronkowski	New England	d 3	2010 (10)	, 2011 (18), 2012 (11)
Antonio Gates	San Diego	2		2004 (13), 2005 (10)

THREE STRAIGHT 10-TD SEASONS

Gronkowski had three straight 10-touchdown seasons (10 in 2010, 18 in 2011 and 11 in 2012). He joined Randy Moss (2007-09) and Corey Dillon (2004-06) as the only Patriots with three straight 10-plus touchdown seasons. He is the first Patriot with five 10-plus touchdown seasons overall after reaching 11 touchdowns in 2015.

CONSECUTIVE 10-PLUS TD SEASONS IN PATRIOTS HISTORY

Player	Consec. 10+ TD Seasons	Years
Rob Gronkowski	3	2010-12
Randy Moss	3	2007-09
Corey Dillon	3	2004-06
	22	
Curtis Martin	2	1995-96

MOST 10-PLUS TD SEASONS IN PATRIOTS HISTORY

Player	10+ TD Seasons	Years
Rob Gronkowski	5	2010-12, 14-15
Randy Moss	3	2007-09
Corey Dillon	3	2004-06
BenJarvus Green-Ellis		
Curtis Martin		
Stanley Morgan	2	1979, 86

GRONK FASTEST TE TO 75 TD REC.

Gronkowski scored his 75th career touchdown reception on a 15-yard pass from QB Tom Brady vs. Miami (11/26/17) and became the fastest tight end to reach 75 career touchdown receptions, doing so in his 98th career game.

FEWEST GAMES TO REACH 75 TD RECEPTIONS AMONG TIGHT ENDS

Player	Team	Games to 75 TDs
Rob Gronkowski	New England	98
Antonio Gates	San Diego	129
Tony Gonzalez	Kansas City	189

FEWEST GAMES TO REACH 75 TD RECEPTIONS

Player		
Jerry Rice	San Francisco	83
Lance Alworth		
Don Hutson	Green Bay	92
Randy Moss	Minnesota	95
Rob Gronkowski	New England	98

Gronkowski joined an elite group of players that reached 75 touchdown receptions in their first 100 games.

PLAYERS WITH 75 TOUCHDOWN RECEPTIONS IN FIRST 100 GAMES

Rob Gronkowski	75
Lance Alworth	78
Randy Moss	84
Don Hutson	86
Jerry Rice	87

GRONK HITS 500

Gronkowski became the 15th NFL tight end to reach 500 career receptions vs. Kansas City on Oct. 14, 2018. He reached 500 career receptions in his 108th NFL game, the fourth-fastest in NFL history among tight ends.

FEWEST GAMES TO REACH 500 RECEPTIONS AMONG TIGHT ENDS

Kellen Winslow	101
Jimmy Graham	106
Jason Witten	107
Rob Gronkowski	108
Rob Gronkowski Antonio Gates	

GRONK GOES OVER 100 AGAIN

Gronkowski matched his personal best with five 100-yard games in 2015. He also had five in 2011. The NFL record for most 100-yard games in a season by a tight end is six by Tony Gonzalez (2000 and 2004) and Jimmy Graham (2013). The Patriots record for most 100-yard games in a season is nine by Randy Moss (2007) and Stanley Morgan (1986). Gronkowski had two 100-yard games in 2018.

MOST 100-YARD RECEIVING GAMES IN A SINGLE SEASON BY A TIGHT END

Player	Team	Season	100-Yard Games
Tony Gonzalez	Kansas City	2004	6
Tony Gonzalez	Kansas City	2000	6
Jimmy Graham	New Orleans	2013	6
Travis Kelce	Kansas City	2016	6
Rob Gronkowski	New England	2015	5
Rob Gronkowski	New England	2011	5
Travis Kelce	Kansas City	2018	5
Zach Ertz	Philadelphia	2018	5

MOST TD CATCHES BY A PATS TE

Player	Year	Rec	Yds	Avg	Lg	TD
Rob Gronkowski	2011	90	1,327	14.7	52t	17
Rob Gronkowski	2014	82	1,124	13.7	46t	12
Rob Gronkowski	2015	72	1,176	16.3	76T	11
Rob Gronkowski	2012	55	790	14.4	41	11
Rob Gronkowski	2010	42	546	13	28	10

IN GOOD COMPANY

In 2011, Rob Gronkowski became one of six tight ends in NFL history with 90-plus receptions, 1,000-plus yards and 10-plus touchdown receptions in a single season.

TIGHT ENDS WITH 90-PLUS RECEPTIONS, 1,000-PLUS YARDS AND 10-PLUS TOUCHDOWNS IN A SEASON

TAILDO AITD TO LEGO TO GOTTO OTTO IN A SEASON				
Team	Year	Rec.	Yards	TD s
New England	2011	90	1,327	17
New Orleans	2011	99	1,310	11
Indianapolis	2009	100	1,106	10
Kansas City	2008	96	1,058	10
L.A. Rams	1983	92	1,247	12
Kansas City	2018	103	1,336	10
	Team New England New Orleans Indianapolis Kansas City L.A. Rams	Team Year New England 2011 New Orleans 2011 Indianapolis 2009 Kansas City 2008 L.A. Rams 1983	Team Year Rec. New England 2011 90 New Orleans 2011 99 Indianapolis 2009 100 Kansas City 2008 96 L.A. Rams 1983 92	Team Year Rec. Yards New England 2011 90 1,327 New Orleans 2011 99 1,310 Indianapolis 2009 100 1,106 Kansas City 2008 96 1,058 L.A. Rams 1983 92 1,247

GRONK NETS 28TH 100-YD GAME

Gronkowski finished with 107 yards at Miami (12/09/18) for his 28th career 100-yard game, second-most by a tight end in NFL history to the 31 by Tony Gonzalez. He is also second in team history in that category.

MOST 100-YARD GAMES BY A TIGHT END IN NFL HISTORY

Iony Gonzalez	3
Rob Gronkowski	
Kellen Winslow	
Jackie Smith	22
Antonio Gates	2 ⁻
Jason Witten	2

MOST 100-YARD RECEIVING GAMES IN PATRIOTS HISTORY

Stanley Morgan	38
Rob Gronkowski	28
Wes Welker	28
Randy Moss	18

MOST 100-YARD GAMES BY A PATRIOTS TIGHT END

	Gronkows	 	 _
Ben	Coates	 	 9

Gronkowski also had 168 yards receiving in the win at Pittsburgh on Dec. 17, 2017 and now has seven career games with 140 or more yards, tied with Shannon Sharpe for the most by a tight end in NFL history.

SECOND TO ONE

Gronkowski finished the 2011 season with 18 overall touchdowns (17 receiving, 1 rushing), passing Curtis Martin (17 overall in 1996) for the second highest single season total in Patriots history.

MOST TOUCHDOWNS IN A SEASON IN PATRIOTS HISTORY

Player	Year	TDs
Randy Moss	2007	23
Rob Gronkowski		
LeGarrette Blount	2016	18
Curtis Martin	1996	17

HIGH RECEPTION AVERAGE

Rob Gronkowski has the third-highest yards per catch average among tight ends in NFL history.

HIGHEST TIGHT END RECEPTION AVERAGE SINCE 1970

reum(s)	ACC. AV
NYJ/HOU/WAS	17.1
NO/LAR/GB	15.3
New England	15.1
N.Y. Jets	14.7
	NYJ/HOU/WAS NO/LAR/GB New England

END ZONE DOUBLE DOWN

Gronkowski's seven games with two or more touchdowns in 2011 are an NFL record for a tight end. Antonio Gates (San Diego in 2004) and Jerry Smith (Washington in 1967) each had four two-touchdown games. Gronkowski has 15 such games in his NFL career.

MOST GAMES WITH 2-PLUS TD RECEPTIONS IN A SINGLE SEASON

IN A SINGLE SEASON			
Player	Team	Year	Multi-TD Games
Randy Moss	New England	2007	8
Rob Gronkowski	New England	2011	7
Cris Carter	Minnesota	1995	7
Jerry Rice	San Francisco	1987	7

LEAGUE LEADER

79

Gronkowski's 79 touchdown receptions since the start of the 2010 season are the most in the NFL. His 80 overall touchdowns are tied with Le-Sean McCoy for the most since 2010.

MOST TOUCHDOWN RECEPTIONS SINCE 2010

Diensen	Town(a)	Touchdourne
Player		Touchdowns
Rob Gronkowski	New England	79
	Pittsburgh	
Dez Brvant	Dallas	73
,	NO/SEA/GB	
,	GB/OAK	

MOST TOUCHDOWN RECEPTIONS BY A TIGHT END SINCE 2010

Player	Team(s)	Touchdowns
Rob Gronkowski	New England	79
Jimmy Graham	NO/SEA/GB	71
Antonio Gates	SD/LAC	57
Greg Olsen	CHI/CAR	42
Kyle Rudolph	Minnesota	41
	Dallas	
Vernon Davis	SF/DEN/WAS	40
Julius Thomas	DEN/JAX/MIA	36

FOUR 3+ TD GAMES

With three touchdown receptions against Pittsburgh (09/10/15), Gronkowski tied the Patriots record for most games with three or more touchdowns (4). His four three-touchdown performances are also most in the NFL since 2010.

MOST GAMES WITH THREE OR MORE TDS IN PATRIOTS HISTORY

Player	3+ TD Games
Rob Gronkowski	4
Randy Moss	4
LeGarrette Bloun	t2
Billy Lott	2
Curtis Martin	2
Larry Garron	2
Sam Cunningham	

MOST THREE-TD GAMES SINCE 2010

Player	Team(s)	3+TD Games
Rob Gronkowski	New England	3
Doug Baldwin	Seattle	3
Odell Beckham Jr	N.Y. Giants	2
Antonio Brown	Pittsburgh	2
Michael Crabtree	Oakland	2
Victor Cruz	N.Y. Giants	2
Vincent Jackson	San Diego	2
Calvin Johnson	Detroit	2
Brandon Marshall	Chicago	2
Jordy Nelson	Green Bay	2
Demaryius Thomas	Denver	2

ALL-PURPOSE PLAYER

In 2011, Gronkowski became the second tight end in NFL history to rush for a touchdown, catch a touchdown, record a tackle and return a kickoff in the same season. Bo Scaife was the first to accomplish that feat in 2006 with Tennessee.

GRONKOWSKI PLAYOFF NOTES

RACKING UP THE YARDS

Gronkowski is one of three tight ends in NFL history to tally four career 100-yard receiving games in the postseason and is tied with Deion Branch and Julian Edelman for the most postseason 100-yard games by a Patriot.

MOST POSTSEASON 100-YARD GAMES BY A TIGHT END IN NFL HISTORY

Player Rob Gronkowski	Team(s)	100-Yard Games
Rob Gronkowski	New England	4
Vernon Davis	San Francisco	4
Keith Jackson	PHI/GB	4
Dallas Clark	Indianapolis	3
Grea Olsen		

MOST POSTSEASON 100-YARD GAMES IN PATRIOTS HISTORY

Rob Gronkowski	4
Deion Branch	4
Julian Edelman	4
Wes Welker	3

TIGHT END TDS

Gronkowski raised his career playoff total to 12 touchdowns in 2017, adding to his Patriots playoff record for most touchdowns and adding to his NFL playoff record for most touchdowns by a tight end. Gronkowski had three touchdowns in the 2017 postseason, including two in Super Bowl LII.

MOST POSTSEASON TOUCHDOWNS BY A TIGHT END

Player	Team(s)	TD s
Rob Gronkowski	New England	12
	Oakland	
Vernon Davis	San Francisco	7
Keith Jackson	MIA/GB	6
Jay Novacek	Dallas	6

MOST POSTSEASON TOUCHDOWNS IN PATRIOTS HISTORY

ROD GIOIIKOWSKI	14
LeGarrette Blount	
James White	
David Givens	
Tom Brady	6
Danny Amendola	

POSTSEASON RECORDS

Gronkowski has 12 postseason touchdown receptions, tying him with John Stallworth for the second-most receiving touchdowns in NFL postseason history.

MOST POSTSEASON TOUCHDOWN RECEPTIONS IN NFL HISTORY

Player	Team(s)	TDs
Jerry Rice	SF/OAK	22
Rob Gronkowski	New England	12
John Stallworth	Pittsburgh	12
Fred Biletnikoff	Oakland	10
	Arizona	
Antonio Freeman	Green Bay	10
	MIN/NE	
Hines Ward	Pittsburgh	10

MOST RECEIVING YARDS BY A TIGHT END IN NFL POSTSEASON HISTORY

Player Rob Gronkowski	<i>Team(s)</i> New England	Yards 972
	Indianapolis	
	DEN/BAL	
	San Francisco	
Jav Novacek	Dallas	645

MOST RECEPTIONS BY A TIGHT END IN NFL POSTSEASON HISTORY

Player	Team(s)	Yards
Rob Gronkowski	New England	68
	Indianapolis	
Jay Novacek	Dallas	62
	DEN/BAL	
	San Francisco	



WR CHRIS HOGAN

UNCONVENTIONAL JOURNEY

Despite a successful three-year lacrosse career at Penn State, Hogan, also a standout football player in high school, said that playing college football was always in the back of his mind. Having redshirted his sophomore year of lacrosse, Hogan had an extra year of athletic eligibility following his fourth academic year at Penn State. As the football itch still lurked, Chris played his final year of eligibility with the Monmouth (N.J.) football team, and at the end of the season joined some workouts with teammates who were training for the NFL Combine.

"I honestly didn't know if I had what it took to play in the NFL," Hogan wrote in the Players Tribune. "Still, it was one of those things where I didn't want to look back in five years and be like, 'Man, I wish I would've tried."

Chris did not get invited to compete in the Combine that year but turned heads during a Pro Day at Fordham University. Later that summer, he signed with the San Francisco 49ers as an undrafted free agent.

G TED KARRAS

SCHOOL'S NOT OUT

Although he already owns a bachelor's degree in communications and a master's degree in recreation, sport and tourism from his time at the University of Illinois, Ted Karras hasn't completely given up his notebook for an NFL playbook. Along with teammate Joe Thuney, Karras is pursuing his MBA from Indiana University thanks to an NFLPA program that provides tuition assistance for players while navigating a busy NFL schedule.

"It just seems to be that everyone keeps wanting to pay for my school, so I'm not going to turn it down," Karras told the Boston Globe.

Karras and Thuney began their MBA pursuit two weeks after the Patriots Super Bowl LI victory by taking online classes and Skyping with professors from Indiana University's Kelley School of Business up until training camp. They continued their classes in the 2018 offseason.

OL SHAQ MASON

A FAMOUS NAMESAKE

A noted sports fan and basketball enthusiast, Shaq's mother, Alicia McGuire, named him Shaquille Olajuwon Mason in 1993 after her two favorite NBA stars at the time, Shaquille O'Neal and Hakeem Olajuwon. The Tennessee native had the opportunity to meet one of his namesakes at a Memphis Grizzlies game while O'Neal was a member of the Miami Heat, receiving a special meet-and-greet and having his jersey signed.

RB SONY MICHEL

ROOKIE RUSHING SURGE

RB Sony Michel finished his rookie season with 931 yards rushing. It is the most by a rookie running back under Bill Belichick, surpassing the 745 rushing yards by Lawrence Maroney as a rookie in 2006.

PATRIOTS ROOKIE IN A RUSH

Michel had four 100-yard rushing games in 2018, including a season-high of 133 at the NY Jets on Nov. 25, 2018.

MOST 100-YD RUSH GAMES BY A PATRIOTS ROOKIE

Player	Season	100-Yard Games
Curtis Martin	1995	9 (Weeks 1, 8, 10-11, 13-17)
John Stephens	1988	5 (Weeks 8-10, 14, 16)
Sony Michel	2018	4 (Weeks 4, 6, 12 and 16)
Robert Edwards	1998	4 (Weeks 6-7, 15-16)

WR CORDARRELLE PATTERSON

2018 ACCOMPLISHMENTS

 Cordarrelle Patterson was named Associated Press Second Team All-Pro as a kick returner. This marks Patterson's fourth time receiving All-Pro honors (First Team 2013 and 2016, Second Team 2015).

TAKE IT TO THE HOUSE

Patriots WR Cordarrelle Patterson had his sixth career kickoff return for a touchdown Week 7 against Chicago. It was his first as a member of the Patriots. Patterson's six kickoff return touchdowns are two behind the NFL record.

MOST KICKOFF RETURN TDS IN NFL HISTORY

Player	Team(s)	KOR TDs
Josh Cribbs	Cleveland	8
Leon Washington	NYJ/SEA	8
Cordarrelle Patterson	MIN/NE	6
	NO/DET	
	Kansas City	
	Chicago Cardinals	
	Chicago Bears	
	GB/LAR	

IN GOOD COMPANY

Cordarrelle Patterson and Gale Sayers are the only two NFL players in NFL history with a career return average above 30 yards.

NFL RECORD FOR HIGHEST KICKOFF RETURN AVERAGE Player Kickoff Return Average

Player	NICKOTT RETURN
Gale Sayers	30.6
Cordarrollo Patt	orson 30.0

IN A RUSH

Patterson has seven rushing touchdowns in his career, tied for the sixth-most in NFL history by a wide receiver. The Patriots have had five receivers rush for a touchdown in team history in the regular season.

MOST RUSHING TDS BY A WR IN NFL HISTORY

Player	Team(s)	Rush TDs
Bobby Mitchell	CLE/WAS	18
Eric Metcalf	CLE/ATL	12
Charley Taylor	Washington	11
Jerry Rice	San Francisco	10
Tavon Austin	L.A. Rams	9
Cordarrelle Patterson	MIN/OAK/NE	7
Frank Jackson	Dallas Texans/KC	7
Bo Roberson	SD/OAK	6

RUSHING TOUCHDOWNS BY A PATRIOTS RECEIVER Cordarrelle Patterson - 5-yard TD run vs. Green Bay (11/4/18)

David Patten – 29-yard TD run at Indianapolis (10/21/01) Irving Fryar – 8-yard TD run at Seattle (11/17/85) Darryl Stingley – 34-yard TD run vs. Kansas City (9/18/77) Darryl Stingley – 23-yard TD run vs. Baltimore (10/6/74)



PATTERSON FLASHES AT RUNNING BACK

WR Cordarrelle Patterson set a new franchise record for most rushing yards by a wide receiver in a game with 61 yards rushing on 11 attempts vs. Green Bay (11/04/18). He broke that record with 66 yards rushing vs. Buffalo (12/23/18).

MOST RUSHING YARDS BY A PATRIOTS WR IN A GAME

66 yards by Cordarrelle Patterson vs. Buffalo (12/23/18) 61 yards by Cordarrelle Patterson vs. Green Bay (11/04/18

61 yards by Cordarrelle Patterson vs. Green Bay (11/04/18) 48 yards by Darryl Stingley vs. Oakland (10/03/76)

47 yards by Julian Edelman vs. Indianapolis (11/18/12)

38 yards by Cordarrelle Patterson at Buffalo (10/29/18)

37 yards by Terry Glenn vs. Kansas City (12/04/00)

WR SINGLE-GAME RUSH YARDS RECORD IN NFL HISTORY (SINCE 1970)

102 yards by Cordarrelle Patterson (Minnesota) at St. Louis (09/07/14) 95 yards by Tyreek Hill (Kansas City) vs. Denver (12/25/16) 92 yards by Brad Smith (N.Y. Jets) vs. Cincinnati (01/03/10)

TEAM RECORD FOR RUSH ATTEMPTS BY A WR

WR Cordarrelle Patterson set a single-game team and career-high with 11 rushing attempts Week 9 vs. Green Bay (11/04/18). His previous best was 10 rushing attempts the previous week at Buffalo. Prior to that, the most rush attempts by a New England wide receiver in a single game was three.

WR MATTHEW SLATER



LIKE FATHER LIKE SON

Slater is one of 10 sons of Hall of Fame members to be drafted in NFL history.

HALL OF FAME FATHERS WITH SONS DRAFTED IN THE NFL

Jackie Slater (class of 2001) — son, Matthew Slater (NE)
Bobby Bell (class of 1983) — son, Bobby Bell (NYJ)
Tony Dorsett (class of 1994) — son, Anthony Dorsett (HOU)
Bob Griese (class of 1990) — son, Brian Griese (DEN)
Russ Grimm (class of 2010) — son, Cody Grimm (TB)
Howie Long (class of 2000) — sons Chris Long (STL) and Kyle Long (CHI)
Bruce Matthews (class of 2007) — son, Jake Matthews (ATL)
Don Shula (class of 1997) — son, Mike Shula (TB)
Kellen Winslow (class of 1995) — son, Kellen Winslow (CLE)

PRO BOWL RECORD



Slater has earned seven Pro Bowl invitations (2011-17) as a special teams player to match Steve Tasker (1987, 1990-95) for the most special teams Pro Bowl honors in NFL history. Slater is the only special teams player to earn seven consecutive Pro Bowls.

PRO BOWL

ALL-STAR COMBINATION

Slater was voted to the Pro Bowl for seven straight seasons, matching the seven that his father was voted to with the L.A. Rams. The Slater family's 14 combined Pro Bowls are the second-most among father-son contingents to have been voted to at least one Pro Bowl each.

MOST FATHER AND SON PRO BOWL SELECTIONS Players Pro Bowls

ELECTED TEAM LEADER

Patriots wide receiver Matthew Slater was named to seven straight Pro Bowls (2011-17) for his special teams work, but perhaps more revealing of his value to New England is the fact that he was elected a captain by his teammates for the eighth straight season in 2018.

The special teams ace shared what it means to be a captain with high school football players in a story published by *The Boston Globe*. "I think first and foremost, you have to be able to put others before yourself. Being a captain and leadership is about serving, and to me, that means a great deal of sacrifice – putting aside personal agendas for the greater common goal. Leadership is equated with sacrifice. I think you have to be willing to do whatever it takes for the unit to succeed. I think you need to lead by example. A lot of times, it's about what you do, not what you say."

SLATER'S EMERGENCE WAS SPECIAL

Bill Belichick acknowledged Matthew Slater's role as a gunner on special teams: "Matt is one of the best in the league," Belichick said. "Any time the punt return team has to double somebody, that makes it one less guy they can use somewhere else in the return. He almost always draws two guys out there unless they're in an eightman rush. Most of the time, there's two guys out there — fourth-and-short, where they're trying to protect the box — but he draws a lot of double teams, and deservedly so. He does an outstanding job of covering punts."

SLATER PLAYOFF NOTES

SPECIAL TEAMS LEADER

Matthew Slater has the chance to become the Patriots all-time leader in postseason special teams tackles. He enters this postseason tied with Larry Izzo with 17 career playoff tackles on special teams.

PATRIOTS ALL-TIME LEADING POSTSEASON SPECIAL TEAMS TACKLERS

Matthew Slater	17
Larry Izzo	.17
Eric Alexander	13
Matt Chatham	13
Je'Rod Cherry	12

OL JOE THUNEY

THUNEY DOES HAVE THE SIZE

An Ohio native, Joe Thuney was told he may not have the size to play offensive line in the Big Ten conference for his hometown Ohio State Buckeyes. Settling on North Carolina State, Thuney went on to become a mainstay on the offensive line while also earning his bachelor's degree in accounting in just three years and added an international studies degree and minoring in Spanish.

BACK TO SCHOOL

Along with teammate Ted Karras, Joe Thuney has taken advantage of an NFLPA program that assists its players in earning college degrees. After earning his degree in accounting while also studying international studies at N.C. State, Thuney is now pursuing his MBA through Indiana University's Kelley School of Business.

RB JAMES WHITE

2018 ACCOMPLISHMENTS

- RB James White set single-season career-highs in receptions (87, receiving yards (751), receiving touchdowns (7), rushing touchdowns (5), rushing yards (425) and overall touchdowns (12) in 2018.
- White set the team franchise record by a running back for receptions and receiving yards in a single season. He finished the 2018 season with 87 receptions for 751 yards.



WHITE ADDS UP TD CATCHES

RB James White has the most touchdown receptions by a running back in the NFL since 2015.

RB WITH THE MOST RECEIVING TD SINCE 2015

Player	TeamNew England	TDs
James White	New England	19
Tevin Coleman	Atlanta	11
Christian McCaffrey	Carolina	11
David Johnson	Arizona	11
Melvin Gordon III	LA Chargers	11

PROLIFIC SCORING PACE

RB James White scored on a 17-yard touchdown pass in the first quarter vs. NY Jets (12/30/18) for his seventh touchdown reception of the season, tying RB Larry Garron (7 in 1964) for the most touchdown receptions by a Patriots running back in a single season.

SINGLE-SEASON RB TD RECEPTIONS IN PATRIOTS HISTORY

Player		Receiving TDs
James White	2018	7
Larry Garron	1964	7
Billy Lott		

SWEET FEET SCORING OFTEN

White has 19 receiving touchdowns in his career, second all-time among Patriots running backs. His 248 receptions rank third and receiving yards rank fourth in team history at his position.

RB TD RECEPTIONS IN PATRIOTS HISTORY

Player	Seasons	Receiving TDs
Larry Garron	1960-68	26
James White	2014-present	19
Kevin Faulk		

RB RECEPTIONS IN PATRIOTS HISTORY

Player	Seasons	Receptions
Kevin Faulk	1999-2011	431
	1981-87	
	2014-present	
Sam Cunningham	1973-82	210

RB RECEIVING YARDS IN PATRIOTS HISTORY

Player	Seasons	Receiving Yards
Kevin Faulk	1999-2011	3,701
Larry Garron	1960-68	2,502
Tony Collins	1981-87	2.356
	2014-present	

COPIOUS CATCHES

White ranks second in the NFL for receptions and receiving yards by a running back since 2015.

RB RECEPTIONS SINCE 2015

Player Theo Riddick	Team Detroit	Receptions
James White	New England	243
Duke Johnson Jr	Cleveland	235
Todd Gurley II	LA Rams	187
Christian McCaffrey		

OFF AND RUNNING

White has the second-most receiving yards by a running back since 2015.

RB RECEIVING YARDS SINCE 2015

Player	Team	Receiving Yds
Duke Johnson Jr	Cleveland	2,170
James White	New England	2.141
Theo Riddick		

RECORD-SETTING SEASON

White had 87 receptions in 2018, the team record for a running back in a single season. He finished third in the NFL among running backs for receptions and second in receiving yards.

MOST RECEPTIONS IN A SEASON BY A PATRIOTS RB

James White 20188	7
Tony Collins1986	77
Leroy Thompson19946	
James White	
Kevin Faulk20085	
James White5	6

RECEIVING YARDS RECORD

White has a career-best 751 receiving yards in 2018, the team record for a single season by a running back.

MOST RECEIVING YARDS IN A SEASON BY A PATRIOTS RB

Player James White		Receiving	
Tony Collins			
James White	2016.		551

WHITE JOINS EXCLUSIVE GROUP

RB James White is the fourth running back in the Super Bowl era with 750 receiving yards and seven receiving touchdowns in a season, joining Gary Anderson (1986), Larry Centers (1996) and Marshall Faulk (2000 and 2001). White finished with 751 yards receiving and seven touchdown receptions.

WHITE HAS CAREER DAY

White set career regular-season highs with 10 receptions and 115 receiving yards vs. Philadelphia (12/06/15). He is the only Patriots running back with four games with 10 or more receptions.

MOST RECEIVING YARDS IN A GAME BY A RUNNING BACK IN PATRIOTS HISTORY

Player	Date	Opponent	Yds
Shane Vereen	12/08/13	Cleveland	153
Dick Christy	11/04/60	Oakland	124
Joe Johnson	11/25/60	Houston	123
James White	12/06/15	Philadelphia	115
Larry Garron	12/11/66	Houston	113

MOST RECEPTIONS IN A GAME BY A RUNNING BACK IN PATRIOTS HISTORY

Player	Date	Opponent	Rec
Shane Vereen	12/08/13	Cleveland	12
Tony Collins	11/29/87	Philadelphia	11
Kevin Faulk	09/03/20	Tampa Bay	11
Leroy Thompson	11/13/94	Minnesota	11
James White	10/29/18	Buffalo	10
James White	10/04/18	Indianapolis	10
James White	10/01/17	Carolina	10
James White	12/06/15	Philadelphia	10
Tony Collins	11/16/86	L.A. Raiders	10

WHITE PLAYOFF NOTES

SUPER BOWL RECORD SETTER

White set a Super Bowl record with 14 receptions for 110 yards in Super Bowl LI.

MOST RECEPTIONS IN A SUPER BOWL

Player	Team	SB	Opponent	Rec.
James White	New England	LI	Atlanta	14
Demaryius Thomas	Denver	XLVII	Seattle	13
Dan Ross	Cincinnati	XVI	San Fransisco	11
Jerry Rice	San Francisco	XXIX	San Diego	11
Wes Welker	New England	XLII	N.Y. Giants	11
Shane Vereen	New England	XLIX	Seattle	11

White also set a Super Bowl record by scoring 20 points with two rushing touchdowns, one touchdown reception and one two-point conversion

MOST POINTS SCORED IN A SUPER BOWL

Player	Team	SB	Opponent	Points
James White	New England	LI	Atlanta	20
Roger Craig	San Francisco	XIX	Miami	18
Jerry Rice	San Francisco	XXIV	Denver	18
Ricky Watters	San Francisco	XXIX	San Diego	18
Terrell Davis	Denver	XXXII	Green Bay	18

MOST TOUCHDOWNS IN A SUPER BOWL

Player	Team	SB	Opponent	TDs
James White	New England	LI	Atlanta	3 (2 rush, 1 rec.)
Roger Craig	San Francisco	XIX	Miami	3 (2 rec., 1 rush)
Jerry Rice	San Francisco	XXIV	Denver	3 (3 rec.)
	San Francisco	XXIX	San Diego	3 (2 rec., 1 rush)
Terrell Davis	Denver	XXXII	Green Bay	3 (3 rush)

DL ADAM BUTLER

CAREER-DEFINING CONTEST

Adam Butler arrived at Vanderbilt as an accomplished high school offensive lineman and spent his freshman season redshirting as a backup at center and guard. During his first offseason, Butler entered a rib eating contest, which judges ruled his team had lost. Butler disagreed and began arguing with the judges. Then Commodore defensive coordinator Bob Shoop was in attendance and witnessed Butler's demeanor and was impressed with his competitive attitude. Shoop convinced then head coach James Franklin to ask Butler to transition to defense.

"Coach Franklin brought me into his office and he asked me what I wanted, and I wanted whatever was best for the team," Butler told The Tennessean. "Because we were so short on defensive linemen at that time, that's how it happened."

S PATRICK CHUNG PLAYOFF NOTES

DEFENSIVE LEADERS

Patrick Chung, Dont'a Hightower and Devin McCourty are moving up on the Patriots postseason tackles list.

PATRIOTS POSTSEASON TACKLE LEADERS

	U.V.
Player	Tackles
Tedy Bruschi	128
Devin McCourty	89
Mike Vrabel	88
Willie McGinest	85
Vince Wilfork	81
Patrick Chung	77
Rodney Harrison	77
Rob Ninkovich	64
Dont'a Hightower	63
Ted Johnson	62
Jerod Mayo	58
Lawver Millov	

DB NATE EBNER

SPECIAL TEAMS TACKLING MACHINE

DB Nate Ebner led the Patriots in 2018 with 13 special teams tackles. Ebner has now tallied at least 10 special teams tackles every season in his seven-year career with the exception of 2017 when he was limited to nine games due to injury and finished with eight special teams tackles. He posted a career-high 19 special teams tackles in 2016.

SPECIAL TEAMS TACKLE LEADERS

Player	Team	Sp. Tms. Tackles
Adrian Phillips	L.A. Chargers	17
Zeke Turner		
Dwayne Harris	Oakland	15
Justin Bethel		
Jayron Kearse	Minnesota	14
Nate Ebner	New England	13
Clayton Fejedelem	Cincinnati	13

DL TREY FLOWERS

2018 ACCOMPLISHMENT

Trey Flowers led the team in sacks again in 2018 with a career-high 7 1/2 sacks to become the seventh player in team history to lead the team in sacks for at least three consecutive seasons.

MULTI-SACK GAMES

Flowers has six multi-sack games since 2016, tied for fifth-most in the NFL over that span.

MOST GAMES WITH 2-PLUS SACKS SINCE 2016

MOSI OAMES W	IIII Z I LOO SAOKS S	III TOL ZOIO
Player	Team(s)	Games
Aaron Donald	LA Rams	10
Cameron Jordan	New Orleans	8
Calais Campbell	ARZ/JAX	7
Chandler Jones	Arizona	7
Khalil Mack	OAK/CHI	7
Ryan Kerrigan	Washington	7
Cameron Heyward	Pittsburgh	7
Trey Flowers	New England	6
	Denver	
Jason Pierre-Paul	NYG/TB	6
Joey Bosa	SD/LAC	6
	Cincinnati	
	Minnesota	
	Seattle	
	Minnesota	
DeMarcus Lawrence	Dallas	5
Yannick Ngakoue	Jacksonville	5
	Baltimore	
Vic Beasley	Atlanta	5
Frank Clark	Seattle	5
	San Francisco	

CB STEPHON GILMORE

2018 ACCOMPLISHMENTS

- Stephon Gilmore earned 2018 NFL All-Pro first team honors by the Associated Press. Gilmore is the fourth Patriots cornerback to be named First Team All-Pro after Ty Law (1998, 2003), Asante Samuel (2007) and Darrelle Revis (2014).
- Gilmore is headed to his second career Pro Bowl and first with the Patriots. The seven-year veteran's first Pro Bowl season came in 2016 with the Buffalo Bills.

LOCK-DOWN DEFENDER

CB Stephon Gilmore finished second in the NFL with 20 passes defensed in 2018, establishing a single-season career-high. His previous best was 18 passes defensed in 2015 with Buffalo. He also became the sixth defensive back in team history to post 20 passes defensed in a single season.

PASSES DEFENSED LEADERS

Player	Team	Passes Defensed
Kyle Fuller	Chicago	21
Stephon Gilmore	New England	20
Kareem Jackson	Houston	17
Darius Slay	Detroit	16

MOST PASSES DEFENSED IN A SINGLE SEASON

Player	Passes Defensed
Ty Law (1998)	27
Asante Samuel(2006)	24
Maurice Hurst (1994).	23
Ty Law (2003)	23
Tyrone Poole (2003).	21
Stephen Gilmore (20	18)20

DB DURON HARMON

FOURTH-QUARTER PICKS

Throughout his six NFL seasons, Duron Harmon has shown a knack for notching late-game interceptions. Of his 18 career picks, 12 have come in the fourth quarter, with six of those occurring during the final two minutes of the game. Harmon is tied with Richard Sherman for most fourth-quarter interceptions since 2013.

4TH QUARTER INTERCEPTIONS

Date	Opponent	Result
10/27/13	vs. MIA	W, 27-17
11/03/13	vs. PIT	W, 55-31
01/10/15	vs. BAL	W, 35-31*
09/10/15	vs. PIT	W, 28-21
10/29/15	vs. MIA	W, 36-7
09/18/16	vs. MIA	W, 31-24
01/14/17	vs. HOU	W, 34-16*
09/24/17	vs. HOU	W, 36-33
11/26/17	vs. MIA	W. 35-17
	at PIT	
	vs. MIN	
12/16/18	at PIT	Ú. 10-17

INTERCEPTIONS IN THE FINAL 2 MINUTES OF A GAME

Date	Opponent	Time Remaining
10/27/13	vs. MIA	0:55
01/10/15	vs. BAL	1:46*
09/18/16	vs. MIA	0:09
09/24/17	vs. HOU	0:03
11/26/17	vs. MIA	1:54
12/17/17	at PIT	0:09

^{*} Playoff Game

MOST FOURTH QUARTER INTERCEPTIONS SINCE 2013 (INCLUDING PLAYOFFS)

Player	Interceptions
Duron Harmon	12
Richard Sherma	n11
Harrison Smith	10

HARMON INTERCEPTION NOTES:

- Ten of 15 occurred in the fourth quarter. (12-of-18 including postseason)
- Five of 15 occurred in the final two minutes of the game (6-of-18 including postseason).
- Five of 15 occurred in the end zone (6-of-18 including postseason).
- Eight of 15 occurred inside the Patriots red zone (11-of-18 including postseason).
- Twelve of 15 occurred inside the Patriots 35-yard line (15-of-18 including postseason).
- Five of 15 have occurred against Miami (4-of-5 against Ryan Tannehill).
- Ten of 15 have occurred against either Miami or Pittsburgh.
- Ten of 15 have occurred at Gillette Stadium (12-of-18 including postseason).

HARMON PICKS ON PITTSBURGH

DB Duron Harmon intercepted Pittsburgh two passes against Pittsburgh (12/16/18). Harmon now has five interceptions in five regular-season games against the Steelers, tied for the most interceptions against a single opponent since 2013. He also has five interceptions against Miami since 2013.

MOST INTERCEPTIONS AGAINST A SINGLE OPPONENT (SINCE 2013)

Player	Opponent	Interceptions
Duron Harmon	Pittsburgh	5
Duron Harmon	Miami	5
Reggie Nelson	Pittsburgh	5
*13 tied at 4	_	

LB DONT'A HIGHTOWER

2018 ACCOMPLISHMENTS

 LB Dont'a Hightower was named AFC Special Teams Player of the Week for his performance in the Patriots 38-31 victory over the Chicago Bears in Week 7. Hightower blocked a Chicago punt attempt that was recovered by LB Kyle Van Noy and returned 29 yards for a touchdown. The score put the Patriots ahead, 31-24, and gave them the lead for good.



WEARING BRUSCHI'S JERSEY #54

As a first round draft pick, Dont'a Hightower is used to high expectations. Hightower went to training camp with jersey #45 but was switched to jersey #54 prior to the start of his rookie year in 2012. Former LB Tedy Bruschi wore #54 for 13 seasons.

Hightower understands the importance of the number and hopes to live up to its legacy. "I definitely feel honored to be able to wear this number," Hightower said. "I've read that Tedy didn't want it to be retired and he hoped another linebacker would come in and be able to wear this number and be able to play as well. I feel honored. Tedy was a great player, and he means a lot to this organization. I'm definitely proud to be able to wear this number."

WINNER ON MULTIPLE LEVELS

Dont'a Hightower and Russell Maryland (two national championships at Miami and three Super Bowl Championships with Dallas) are the only two players in NFL history with two national championships and two Super Bowl wins.

HIGHTOWER PLAYOFF NOTES

DEFENSIVE LEADERS

Patrick Chung, Dont'a Hightower and Devin McCourty are moving up on the Patriots postseason tackles list.

PATRIOTS POSTSEASON TACKLE LEADERS

Player	Tackles
Tedy Bruschi	128
Devin McCourty	89
Mike Vrabel	88
Willie McGinest	85
Vince Wilfork	81
Patrick Chung	77
Rodney Harrison	77
Rob Ninkovich	64
Dont'a Hightower	63
Ted Johnson	62
Jerod Mayo	58
Lawver Millov	

LB BRANDON KING

2018 ACCOMPLISHMENTS

 LB Brandon King had 12 special teams tackles in 2018, matching his career-high set during his rookie season in 2015.

DB DEVIN McCOURTY

WHAT TO LOOK FOR IN 2018

Devin McCourty enters 2018 tied with Ty Law for second-most Pro Bowls as a Patriots defensive back with four. Only CB Mike Haynes had more Pro Bowl invites as a Patriots DB with six.

McCOUR-TD

DB Devin McCourty's 84-yard interception return for a touchdown in the win at Buffalo on Oct. 29, 2018 was his first career interception returned for a touchdown and the ninth-longest in team history. The pick-six was McCourty's second career score. His first touchdown came on a 104-yard kickoff return vs. the New York Jets on Oct. 21, 2012.

DOUBLE TROUBLE

After being selected by the Patriots in the first round of the 2010 NFL Draft, CB Devin McCourty became part of a select group in league history. McCourty's identical twin brother, Jason, joined the Patriots this past offseason for his 10th NFL season. The two became the 12th set of twins to play in the NFL. In the season opener, Devin and Jason became the first set of twins to play together on the same NFL team since 1926 when Gene and Tom Golsen suited up together for the Louisville Colonels. Shaquill and Shaquem Griffin of the Seattle Seahawks also accomplished this unique occurrence on Kickoff Weekend. New England also had twins on the team last year, with TE Jacob Hollister on the roster and WR Cody Hollister on the practice squad. Jacob is on the roster again this year and Cody is on the non-football/injury list.

Devin and Jason were cornerbacks in the Rutgers secondary from 2005-08. Devin redshirted for the 2005 season and was a year behind his brother in eligibility. Devin became the second twin to suit up for the Patriots, after CB Kato Serwanga was a member of the team from 1998-2000. His twin brother, Jason, played for San Francisco and Minnesota from 1999-2001. According to McCourty's mother, the two can only be told apart by tiny scars on their faces left by chickenpox.

McCOURTY GOES LONG

McCourty had a 104-yard kickoff return for a touchdown vs. N.Y. Jets (10/21/12), the second longest kickoff return in team history. Ellis Hobbs has the longest in team history with a 108-yard return for a touchdown at N.Y. Jets on Sept. 9, 2007. McCourty was named AFC Special Teams Player of the Week for his performance.

LONGEST KICKOFF RETURN IN PATRIOTS HISTORY

	108TD at N.Y. Jets (09/09/07)
Devin McCourty	104TD vs. N. Y. Jets (10/21/12)

IN GOOD COMPANY

McCourty earned Associated Press All-Pro Second Team honors at safety in 2013 and 2016. He also earned Second Team All-Pro Honors as a rookie in 2010 when he played cornerback. McCourty joins Pro Football Hall of Famers Rod Woodson and Ronnie Lott as the only NFL players to earn All-Pro honors at both safety and cornerback.

BROTHERS IN ARMS

Devin and twin brother Jason McCourty have seen first-hand the effects of sickle cell disease. Both their aunt and uncle lived with the disease while their father carried the trait. Devin and Jason partnered with Embrace Kids Foundation to form their own "Tackle Sickle Cell" campaign aiming to educate the public, increase blood donations and raise money and awareness for the fight against sickle cell disease. Devin's work with the local Boston Children's Hospital has helped advance research of the disease with doctors now as close as they've ever been to a cure.

McCOURTY PLAYOFF NOTES

DEFENSIVE LEADERS

Patrick Chung, Dont'a Hightower and Devin McCourty are moving up on the Patriots postseason tackles list.

PATRIOTS POSTSEASON TACKLE LEADERS

Player	Tackles
Tedy Bruschi	128
Devin McCourty	89
Mike Vrabel	88
Willie McGinest	85
Vince Wilfork	81
Patrick Chung	77
Rodney Harrison	
Rob Ninkovich	64
Dont'a Hightower	
Ted Johnson	62
Jerod Mayo	58
Lawyer Milloy	

LB KYLE VAN NOY

VAN NOY SCORES TWICE IN 2018

LB Kyle Van Noy recovered a fumble that was forced by DL Adam Butler on a sack and returned 46 yards for a touchdown in the regular-season finale win over N.Y. Jets (12/30/18). It marked his second touchdown of the season. He returned a blocked punt 29-yards for a touchdown at Chicago (10/21/18). He became the first Patriots player with two non-offensive touchdowns since DB Kyle Arrington scored two touchdowns in 2014 when he returned a fumble for a touchdown vs. Cincinnati (10/5/14) and a blocked field goal for a touchdown vs. Miami (12/14/14). Van Noy's score in Week 17 was the first fumble returned for a touchdown since LB Jamie Collins returned a fumble 14 yards for a touchdown at the New York Jets on Dec. 27, 2015.'



K STEPHEN GOSTKOWSKI

WHAT TO LOOK FOR IN 2018

- Gostkowski (180) is second all-time in postseason points, behind Adam Vinatieri (234) and will look to add to those numbers in 2018.
- Gostkowski is third on the NFL's all-time postseason list with 34 field goals behind Adam Vinatieri (56) and David Akers (39).



2018 ACCOMPLISHMENTS

- Gostkowski became the 19th kicker in NFL history to reach 350 career field goals with five field goals in the win vs. Kansas City (10/14/18).
- Gostkowski was named AFC Special Teams Player of the Month for October. He converted 11-of-12 field goal attempts, 15-of-15 extra points and kicked 17 touchbacks during October, while New England finished the month with a perfect 4-0 record.

FRANCHISE SCORING LEADER

Gostkowski became the Patriots all-time leader in points in 2014, passing Adam Vinatieri vs. Miami (12/14/14).

PATRIOTS ALL-TIME LEADING SCORERS

Player	Points
Stephen Gostkowski	1,743
Adam Vinatieri	1,158
Gino Cappelletti	1.130

SCORING LEADER I

Gostkowski is the first NFL player with five 150-point seasons. His 156 points in 2017 tied for the second most of his career and the second most in the NFL in 2017.

PATRIOTS RECORD FOR MOST POINTS IN A SEASON

Player	Year	P oints
Stephen Gostkowski	2013	158
Stephen Gostkowski	2017	156
Stephen Gostkowski	2014	156
Gino Cappelletti	1964	155 (includes 7 TDs)
Stephen Gostkowski	2012	153
Stephen Gostkowski	2015	151
Stephen Gostkowski	2008	148
Gino Cappelletti		

SCORING LEADER II

NFL RECORD FOR MOST POINTS BY A KICKER IN A SINGLE SEASON

Player	Team	Year	Points
David Akers	San Francisco	2011	166
Gary Anderson	Minnesota	1998	164
Jeff Wilkins	St. Louis	2003	163
Mark Moseley	Washington	1983	161
Stephen Gostkowski	New England	2013	158
Matt Bryant	Atlanta	2016	158
Greg Zuerlein	L.A Rams	2017	158
Mike Vanderjagt	Indianapolis	2003	157
Stephen Gostkowski	New England	2017	156
Stephen Gostkowski	New England	2014	156
Stephen Gostkowski	New England	2012	153
Stephen Gostkowski	New England	2015	151

NFL ALL-TIME SCORING LEADERS

Gostkowski ranks 13th in points scored in NFL history.

Player	Team(s)	Years	Points
1. Adam Vinatieri	NE/IND	1996-present	2,600
2. Morten Andersen	NO/ATL/NYG/KC/ATL	1982-2007	2,544
3. Gary Anderson	PIT/PHI/SF/MIN/TEN	1982-2004	2,434
4. Jason Hanson	Detroit	1992-2012	2,150
5. John Carney	TB/SD/NO/NYG	1988-2010	2,062
6. Matt Stover	CLE/BAL/IND	1991-2010	2,004
7. George Blanda	CHI/BLT/HOU/OAK	1949-75	2,002
8. Jason Elam	DEN/ATL	1993-2009	1,983
9 John Kasay	SEA/CAR/NO	1991-2011	1,970
10. Sebastian Janikowski	OAK/SEA	2000-present	1,913
11. Phil Dawson	CLE/SF/ARZ	1999-present	1,847
12. Stephen Gostkowski	New England	2006-present	1,743
13. Norm Johnson	SEA/ATL/PIT/PHI	1982-99	1,736
14. David Akers	WAS/PHI/SF/DET	1998-2013	1,721
15. Matt Bryant	NYG/TB/ATL	2002-present	1,717
16. Nick Lowery	NE/KC/NYJ	1978-96	1,711
17. Jan Stenerud	KC/GB/MIN	1967-85	1,699
18. Ryan Longwell	GB/MIN	1997-2011	1,687
19. Eddie Murray	DET/KC/TB/DAL/	1980-2000	1,594
	PHI/WAS/MIN		
20. Al Del Greco	GB/STL/PHO/HOU/TEN	1984-2000	1,584

GOSTKOWSKI GOES LONG

Gostkowski kicked a franchise record 62-yard field goal against Oakland in Mexico City (11/19/17). It was the 19th field goal of 60 or more yards in NFL history.

LONGEST FIELD GOALS IN NFL HISTORY

Player	Team	Opponent	Date	Distance
Matt Prater	DEN	vs. TEN	12/08/13	64
Tom Dempsey	NO	vs. DET	11/08/70	63
Jason Elam	DEN	vs. JAX	10/25/98	63
Graham Gano	CAR	vs. NYG	10/07/18	63
Sebastian Janikowski	OAK	at DEN	09/12/11	63
David Akers	SF	vs. GB	09/09/12	63
Stephen Gostkowski	NE	at OAK	11/19/17	62
Matt Bryant	TB	vs. PHI	10/22/06	62

LONGEST FIELD GOALS IN PATRIOTS HISTORY

Player	Opponent	Date	Distance
Stephen Gostkowski	at OAK	11/19/17	62
Stephen Gostkowski	vs. CAR	10/01/17	58
Stephen Gostkowski	at DAL	10/11/15	57
Adam Vinatieri	at CHI	11/10/02	57
Adam Vinatieri	at STL	12/13/98	55
Matt Bahr	at MIA	11/12/95	55

MOST FIELD GOALS IN PATRIOTS HISTORY

Gostkowski moved past Adam Vinatieri (263) in 2015 to become the Patriots all-time leader with 367 career field goals.

Stephen Gostkowski367	Gino Cappelletti176
Adam Vinatieri263	John Smith128

CONSECUTIVE EXTRA POINTS

Gostkowski set an NFL record for most consecutive extra points made in the regular season.

MOST CONSECUTIVE (KICKING) PATS

Player	Team(s)	Years	Consec. XPs
Stephen Gostkowski	New England	2006-16	478
Matt Stover	BAL/IND	1996-2009	422
Jason Elam	Denver	1993-2002	371
Jeff Wilkins	St. Louis	1999-2007	371
Jay Feely	ATL/NYG/MIA/	2002-14	360
•	NYI/AR7/CHI		

EVEN STEPHEN

Gostkowski has connected on 87.4 percent of his regular-season field-goal attempts in his career, the best percentage in Patriots history. Additionally, Gostkowski's 87.4 field goal percentage is third among NFL kickers all-time.

PATRIOTS ALL-TIME LEADERS / FIELD GOAL PCT. (MINIMUM 50 ATTEMPTS)

Player	Years	FGM	FGA	Pct.
Stephen Gostkowski	2006-18	367	420	87.4
Adam Vinatieri	1996-05	263	321	81.9
Matt Bahr	1993-95	55	72	76.4

NFL ALL-TIME LEADERS / FIELD GOAL PCT. (MINIMUM 50 ATTEMPTS)

\.\.\.\.\.\.\.\.\.\.\.\.\.\.\.\.\.\.\.		~::E:::::::	,		
Player	Team(s)	Years	FGM	FGA	Pct.
Justin Tucker	Baltimore	2012-present	237	263	90.1
Robbie Gould	CHI/NYG/SF	2005-present	358	408	87.7
Stephen Gostkowski	New England	2006-present	367	420	87.4
Dan Bailey	DAL/MIN	2011-present	207	239	86.6
Mike Vanderjagt	IND/DAL	1998-2006	230	266	86.5
Steven Hauschka	BAL/SEA/BUF	2008-present	242	280	86.4
Matt Bryant	NYG/MIA/IND/TB/ATL	2002-present	388	450	86.2
Nate Kaeding	SD/MIA	2004-12	181	210	86.2
Kai Forbath	WAS/NO/MIN	2012-17	120	140	85.7
Rob Bironas	Tennessee	2005-13	239	279	85.7
Shayne Graham	BUF/CAR/CIN/	2001-15	277	324	85.5
•	HOU/NO/ATL				

GOSTKOWSKI OWNS TEAM MARK

Gostkowski scored at least one point in 142 straight games, a franchise record. He set the new record in a win vs. Denver on Nov. 24, 2013. The record ended in the shutout loss vs. Buffalo on Oct. 2, 2016.

PATRIOTS RECORD FOR MOST CONSECUTIVE GAMES SCORED

00.10=		
Player	Dates	Consec. Games Scored
Stephen Gostkowski	12/17/06 to 10/02/16	5 142
Adam Vinatieri	11/24/96 to 12/29/02	101
John Smith	09/28/75 to 10/02/80	0 101

1,000-POINT BENCHMARK

Gostkowski (1,743) reached the 1,000 point mark in only his 119th career game in 2013. He is the only kicker in NFL history to reach 1,000 career points in fewer than 120 career games played.

KICKERS TO REACH 1,000 POINTS IN FEWEST GAMES

Player	Team	Games to 1,000 Points
Stephen Gostkowski	New England	119
Mike Vanderjagt	Indianapolis	126
Jason Elam		
Ryan Longwell	Green Bav	136
Jan Stenerud		

PROLIFIC SCORING AVERAGE

Gostkowski is ranked first in NFL history with an 8.7 points per game average.

NFL RECORD FOR AVERAGE POINTS PER GAME

Player	Team(s)	Points Per Game
Stephen Gostkowski	New England	8.7
Justin Tucker		
Mike Vanderjagt	IND/DAL	7.9
Nate Kaeding	SD/MIA	7.8
Mason Crosby	Green Bay	7.7
Dan Bailey	DAL/MIN	7.6

FIVE-TIME LEAGUE LEADER

Gostkowski led the NFL in scoring for the fourth straight season in 2015 with 151 points. He also led the NFL with 156 points in 2014, 158 points in 2013, 153 points in 2012 and 148 points in 2008. He joins Don Hutson and Gino Cappelletti as the only players to lead the NFL in scoring five times.

NFL RECORD FOR MOST SEASONS LEADING THE LEAGUE IN SCORING

Player	Team	Years	Seasons
Stephen Gostkowski	New England	5	2008, 12-15
Gino Cappelletti	New England	5	1961, 63-66
Don Hutson	Green Bay	5	1940-44
Earl Clark	POR/DET	3	1932, 35-36
Pat Harder	Chicago Cardinals	3	1947-49
Paul Hornung	Green Bay	3	1959-61

GOSTKOWSKI GAME WINNERS

Gostkowski has eight career regular-season game-winning kicks and one in the playoffs.

GOSTKOWSKI'S CAREER GAME-WINNING FIELD GOALS

Time Left	Distance	Final Score	OPP	Date
0:03 4th	28	43-40	KC	10/14/18
3:44 4th	32	23-21	@ ARI	09/11/16
0:01 4th	54	27-16	@ NYG	11/15/15
3:12 4th	53	34-31	@ HOU	12/01/13
1:56, OT	31	34-31	DEN	11/24/13
0:05, 4th	35	23-21	@ BUF	09/08/13
1:56, OT	35	23-20	BAL	10/17/10
11:02 OT	48	29-26	NYJ	10/21/12
1:10, 4th	31	24-21	@ SD	01/14/07*
*Postseason				

GOSTKOWSKI DRILLS 350TH FG

Gostkowski's 39-yard field goal in the fourth quarter vs. Kansas City (10/14/18) was his 350th career field goal. He is one of 19 NFL players to reach 350 career field goals.

MOST FIELD GOALS AMONG ACTIVE NFL KICKERS

Player	Team(s)	Field Goals
Adam Vinatieri	NE/IND	582
Phil Dawson	CLE/SF/ARZ	441
Sebastian Janikowski	OAK/SEA	436
Matt Bryant	NYG/IND/MIA/TB/ATL	388
Stephen Gostkowski	New England	367

GOSTKOWSKI BREAKS HIS OWN TEAM RECORD

Gostkowski set a Patriots franchise record with 38 field goals in 2013 and now owns the top six field goal seasons in team history.

MOST FIELD GOALS MADE IN A PATRIOTS SEASON

Year	Field Goals
2013	38
2017	37
2008	36
2014	35
2015	33
.1986	32
2004	31
.1998	31
	2013 2017 2008 2014 2015 1986

ON THE MARK

Gostkowski made 92.5 percent (37-of-40) of his field goals in 2017. He is now tied with Adam Vinatieri for the most seasons in NFL history with a 90 percent conversion rate with five.

PATRIOTS BEST FIELD GOAL PCT./SEASON (MINIMUM 30 ATTEMPTS)

Year	FGM	FGA	Pct.
2014	35	37	94.6
2004	31	33	93.9
2013	38	41	92.7
2017	37	40	92.5
2015	33	36	91.7
2008	36	40	90.0
2002	27	30	90.0
	2014 2004 2013 2017 2015 2008	2014 35 2004 31 2013 38 2017 37 2015 33 2008 36	2014 35 37 2004 31 33 2013 38 41 2017 37 40 2015 33 36 2008 36 40

MOST 50-YARD FIELD GOALS IN TEAM HISTORY

Gostkowski has the most 50-yard field goals in New England history.

PATRIOTS RECORD FOR MOST 50-YARD FIELD GOALS

Player	Years	FGM	FGA	Pct.
Stephen Gostkowski	2006-18	25	35	71.4
Adam Vinatieri	1996-2005	8	17	47.1
Tony Franklin	1984-87	3	6	50.0

30-PLUS FIELD GOAL SEASONS

Gostkowski is one of five players in NFL history to make 30 or more field goals in five seasons after reaching 37 field goals in 2017.

MOST 30 FIELD GOAL SEASONS

Player	Team(s)	30-FG Seaso	ns Years
Justin Tucker	Baltimore	6	2012-13, 15-17-18
Stephen Gostkowski	New England	5	2008, 13-15, 17
Robbie Gould	CHI/SF	5	2006-07, 15, 17-18
David Akers	SF/PHI	5	2002, 08-11
John Carney	NYG/NO/SD	5 19	993-94, 99, 2002, 08
Adam Vinatieri	NE/IND	4	1998, 2004, 13-14
Jay Feely	ATL/NYG/NYJ/A	RZ 4	2002, 05, 09, 13
Matt Stover	Baltimore	4	2000-01, 03, 05

FOURTH-MOST FGS IN A SEASON

MOST FIELD GOALS MADE IN A SEASON IN NFL HISTORY

	•	
Team	Year	Field Goals
San Francisco	2011	44
Arizona	2005	40
Miami	1999	39
San Francisco	2017	39
St. Louis	2003	39
New England	2013	38
Kansas City	2017	38
L.A. Rams	2017	38
Baltimore	2016	38
Baltimore	2013	38
	San Francisco Arizona Miami San Francisco St. Louis New England Kansas City L.A. Rams Baltimore	San Francisco 2011 Arizona 2005 Miami 1999 San Francisco 2017 St. Louis 2003 New England 2013 Kansas City 2017 L.A. Rams 2017 Baltimore 2016

KICKING A CAREER HIGH

Gostkowski made five field goals vs. Cincinnati (10/05/14), setting a new single-game career high. Gostkowski's five field goals tied the second highest single-game total in Patriots history, trailing only Gino Cappelletti's six successful field goals on Oct. 4, 1964. He matched that total with five field goals in the win vs. Kansas City (10/14/18).

TWO FROM 50-PLUS

Gostkowski drilled a team-record 62-yard field goal and a 51-yarder in Mexico City against Oakland on Nov. 19, 2017. It was the third time that he made two field goals of 50-plus yards in a single game. He drilled a 51-yard field goal and a 53-yarder vs. Arizona (09/16/12) and connected on two 53-yard field goals at Houston (12/01/13). He is the only Patriot to have two 50-yard field goals in the same game.



GOSTKOWSKI PLAYOFF NOTES

GOSTKOWSKI PILING ON

Gostkowski is the Patriots all-time leading scorer in the postseason and ranks second for the most postseason points all-time.

MOST KICKING POINTS IN NFL POSTSEASON HISTORY

Player	Team(s)	Points
Adam Vinatieri	NE/IND	237
Stephen Gostkowski	New England	180
David Akers	PHI/SF	175
Gary Anderson	PIT/PHI/SF/MIN/TEN	153
Mason Crosby	Green Bay	137
George Blanda	CHI/HOU/OAK	115
Matt Stover	CLE/BAL/IND	106
Matt Bahr	PIT/CLE/NYG/NE	103

MOST FIELD GOALS IN NFL POSTSEASON HISTORY

Player	Team(s)	Field Goals
Adam Vinatieri	NE/IND	
David Akers	PHI/SF	39
Stephen Gostkowski	New England	34
Gary Anderson	PIT/PHI/SF/MIN/TEN	32
Mason Crosby	Green Bav	26

MOST POINTS IN NFL POSTSEASON HISTORY

Player	Team(s)	Points
Adam Vinatieri	NE/IND	237
Stephen Gostkowski	New England	180
David Akers	PHI/SF	175
Gary Anderson	PIT/PHI/SF/MIN/TEN	153
Mason Crosby	Green Bay	137
Jerry Rice	SF/OAK	132
Emmitt Smith	DAL	126
Thurman Thomas	Buffalo	126
George Blanda	CHI/HOU/OAK	115
-	CLE/BAL/IND	

NINE STRAIGHT 11-WIN SEASONS

The Patriots have won 11 games 20 times in team history, including a current streak of and NFL-record nine consecutive years dating back to 2010. The Patriots have had 11 or more wins 16 times in Robert Kraft's 25 seasons of ownership after having only four 11-win seasons prior to Kraft purchasing the team (1976, 78, 85-86).

MOST 11-WIN SEASONS SINCE 1970 MERGER

Team	11+ Win Seasons
New England.	20
Dallas	17
Pittsburgh	17
Denver	15
San Francisco	15

MOST CONSECUTIVE 11-WIN SEASONS

Team	Years	Consec. Seasons w/11+ Wins
New England	2010-18	9
Indianapolis	2003-09	7
Dallas	1976-81	6
San Francisco	1994-98	5

DIVISIONAL DOMINANCE

The Patriots have the highest winning percentage vs. division opponents from November until the end of the season since 2002.

TOP LATE-SEASON WINNING PERCENTAGE VS. DIVISION OPPONENTS SINCE 2002

Team	W	L	T	Pct.
New England	45	13	0	.776
Indianapolis	45	16	0	.738
Pittsburgh	47	18	0	.723
Green Bay	41	22	1	.648
Seattle	38	21	0	.644

TOP-10 OFFENSE

Since the 1970 merger, the Patriots offense has finished in the top 10 a total of 23 times, including 13 times under Bill Belichick. The 2018 Patriots finished 5th in the NFL with 393.4 yards per game.

TOP-10 OFFENSE UNDER BILL BELICHICK

<i>Year</i> 2018	Rank 5	Yards per Game
	1	
2016	4	386.3
2015	6	374.4
2013	7	384.5
2012	1	427.9
2011	2	428.0
2010	8	363.8
2009	3	397.3
2008	5	365.4
2007	1	411.3
2005	7	352.0
2004	7	411.3

TOP OFFENSE

The Patriots had finished in the top 10 in offense for seven straight seasons (2007-13), second only to the 11 straight by New Orleans (2006-16). The NFL record for the most consecutive seasons finishing with a top-10 offense since the merger in 1970 is the San Francisco 49ers with 15 (1982-96).

FORCING THE ISSUE

The Patriots lead the NFL with a plus-204 turnover margin since the 1994 season.

NFL TURNOVER MARGIN SINCE 1994

New England	+204
Kansas City	+146
Green Bay	+99

STRONG IN THE SECOND HALF

Since 2001, the Patriots have done a remarkable job of finishing the season strong, compiling an NFL-best 109-31 (.779) record in games on or after Thanksqiving.

PATRIOTS BEFORE AND AFTER THANKSGIVING SINCE 2001

Season	Pre-Thanksgiving	Post-Thanksgiving	Overall
2001	5-5 (.500)	9-0 (1.000)	14-5*
2002	6-5 (.545)	3-2 (.600)^	9-7
2003	9-2 (.818)	8-0 (1.000)	17-2*
2004	9-1 (.900)	8-1 (.889)	17-2*
2005	6-4 (.600)	5-3 (.625)	11-7*
2006	7-3 (.700)	7-2 (.777)	14-5*
2007	10-0 (1.000)	8-1 (.889)	18-1*
2008	7-4 (.636)	4-1 (.800)	11-5
2009	7-3 (.700)	3-4 (.429)	10-7*
2010	8-2 (.800)	6-1 (.857)^	14-3*
2011	7-3 (.700)	8-1 (.889)	15-4*
2012	7-3 (.700)	6-2 (.750)^	13-5*
2013	8-3 (.727)	5-2 (.833)	13-5*
2014	9-2 (.818)	6-2 (.750)	15-4*
2015	10-0 (1.000)	3-5 (.375)	13-5*
2016	8-2 (.800)	9-0 (1.000)	17-2*
2017	8-2 (.800)	7-2 (.777)	15-4*
2018	7-3 (.700)	4-2 (.600)	??
Totals	138-47 (.746)	109-31 (.779)	236-73

^{*-}Includes playoffs

BEST RECORDS ON OR AFTER THANKSGIVING SINCE 2001 (INCLUDING PLAYOFFS)

Team	W	L	T	Pct.
New England	109	31	0	.779
Pittsburgh	87	42	0	.674
Green Bay	78	50	0	.609
Indianapolis	76	49	0	.608
Seattle	77	50	0	.606

Gillette STADIUM

SHARP AT GILLETTE

The Patriots concluded a 20-game home winning streak with a 20-16 win over Dallas on Oct. 16, 2011. It was the longest home win streak in team history. The Patriots own an overall record of 115-21 (.845) at Gillette Stadium in regular season games. The NFL record for most consecutive home victories is 27, achieved by Miami from 1971-74.

HIGHEST HOME WINNING PERCENTAGE SINCE 1970 (MINIMUM 25 GAMES)

Team	Stadium	W-L-T	Win Pct.
New England	Gillette Stadium	115-21-0	.845
Miami	Orange Bowl	101-22-1	.819
Minnesota	Metropolitan Stadium	64-23-1	.733
Pittsburgh	Heinz Field	104-39-1	.726
Pittsburgh	Three Rivers Stadium	169-67-0	.716
Seattle	Century Link	95-41-0	.699

LONGEST HOME WINNING STREAK/PATRIOTS HISTORY (REGULAR SEASON ONLY)

Streak	First Win	Last Win
20	Dec. 21, 2008	Oct. 16, 2011
18	Dec. 29, 2002	Sept. 8, 2005
16	Dec. 30, 2012	Dec. 28, 2014
13	Oct. 22, 2017	Present
12	Nov. 26, 2006	Sept. 7, 2008
10	Sept. 18, 1976	Oct. 30. 1977

[^]Includes games played on Thanksgiving



TEAM RANKINGS

During the past 18 seasons, the Patriots defense has consistently ranked higher in points allowed than in yards allowed. The only exceptions came in 2004 and 2015.

PATRIOTS DEFENSIVE RANKINGS SINCE 2000

Year 2018	Avg. Points Allowed	•
	18.5 (5)	
	15.6 (1)	
	19.7 (10)	
	19.5 (8)	
	21.1 (10)	
2012	20.7 (9t)	373.3 (25)
2011	21.4 (15)	411.1 (31)
2010	19.6 (8)	365.5 (25)
2009	17.8 (5)	320.2 (11)
2008	19.3 (8)	309.0 (10)
	17.1 (4)	
2006	14.8 (2)	294.4 (6)
2005	21.1 (17)	330.2 (26)
2004	16.3 (2t)	310.6 (9)
2003	14.9 (1)	291.6 (7)
2002	21.6 (17)	336.1 (23)
2001	17.0 (6)	334.5 (24)
	21.1 (17)	

IN A RUSH FOR THE END ZONE

Since 2003, the Patriots are the only team to average at least one rushing touchdown per game. The Patriots have 278 rushing touchdowns in 255 games.

RUSHING TOUCHDOWNS SINCE 2003 (REGULAR SEASON ONLY)

Team	Rush TDs since 2003
New England	278
Kansas City	253
New Orleans	251
Carolina	243
Minnesota	237

HISTORIC SCORING CLIP

The Patriots had a historic scoring output over a three-game span in October and November 2014. New England tied a team record by scoring 40 or more points in three consecutive games from Oct. 26 to Nov. 16. The Patriots also scored 40 or more in three straight games in 2007. The Patriots have scored 40 or more points 62 times in team history, including 35 times since Bill Belichick became head coach in 2000, and 19 times since 2010.

MOST CONSECUTIVE GAMES WITH 40+ POINTS IN PATRIOTS HISTORY

Gm	Year	Game 1	Game 2	Game 3
3	2014	10/26/14 (51-23 v. CHI)	11/02/14 (43-21 v. DEN)	11/16/14 (42-20 @ IND)
3	2007	10/14/07 (48-27 @ DAL)	10/21/07 (49-28 @ MIA)	10/28/07 (52-7 v. WAS)
2	1962	09/21/62 (41-16 v. DEN)	10/06/62 (43-14 @ NYT)	
2	2002	09/15/02 (44-7 @ NYJ)	09/22/02 (41-38 v. KC)	
2	2008	12/14/08 (49-26 @ OAK)	12/21/08 (47-7 v. ARZ)	
2	2010	11/25/10 (45-24 @ DET)	12/06/10 (45-3 v. NYJ)	
2	2012	11/18/12 (59-24 v. IND)	11/22/12 (49-19 @ NYJ)	
2	2015	09/20/15 (40-32 @ BUF)	09/27/15 (51-17 vs. JACK)	

SCORING FILIRRY

The Patriots scored three touchdowns in a 57-second span during the final two minutes of the first half against Chicago on Oct. 26, 2014, turning a 17-7 lead into a 38-7 cushion. It was the fastest three-touchdown flurry in the NFL since the Patriots had three touchdowns in 52 seconds against the New York Jets on Nov. 22, 2012. The Patriots are one of three teams to score three touchdowns in under a minute since the 1970 merger, and are the only team to have achieved the feat twice.

NFL TEAMS TO SCORE THREE TDS IN LESS THAN ONE MINUTE

Team	Opponent	Date
New England	Chicago	10/26/14
New England	N.Y. Jets	11/22/12
Seattle	Minnesota	09/29/02
Atlanta	Carolina	10/04/98

HOW THE PATRIOTS SCORED THREE TOUCHDOWNS IN 57 SECONDS:

- Rob Gronkowski caught a 2-yard touchdown pass from Tom Brady with 1:57 left in the first half to make the score 24-7 and cap off a 10-play, 80-yard drive.
- After the Patriots defense forced a three-and-out, a 42-yard Julian Edelman punt return gave New England possession at the Chicago 9-yard line, and Brady found Brandon LaFell for a 9-yard touchdown on the next play to give the Patriots a 31-7 lead with 1:07 left in the first half.
- On the Bears first play following the LaFell touchdown, Zach Moore forced a Jay Cutler fumble that was recovered by Rob Ninkovich and returned for a 15-yard touchdown that gave the Patriots a 38-7 Patriots lead with 55 seconds left in the first half.

A COMEBACK FOR THE AGES

The Patriots came back from a 24-point deficit to defeat the Broncos, 34-31, in overtime in a Sunday Night Football matchup on Nov. 24, 2013, marking the largest regular-season comeback win in team history, after trailing 24-0 at halftime.

New England's previous best comeback win was from a 23-0 deficit to win, 38-23, vs. Seattle (09/16/84). The Patriots also came back from 22 points down to win at the New York Giants, 23-22 (12/21/96). The Patriots have come from 21 points down to win four times, most recently vs. Buffalo (01/01/12).

The Patriots Football Network (PFN) is the full portfolio of media offerings from the five-time Super Bowl Champion New England Patriots. PFN provides Patriots content produced both in-house and with media partners spanning print, television, radio and the Internet.

PATRIOTS ALL ACCESS

The Emmy Award-winning "Patriots All-Access" airs weekly throughout the season on WBZ-TV Channel 4 in Boston and regional affiliates in Hartford, Providence, Springfield, Burlington, Portland and Bangor. "Patriots All-Access" features exclusive behind-the-scenes access and in-depth weekly features on Patriots players and personnel. Hosted by WBZ's Steve Burton, the show features weekly sit-downs with Bill Belichick including the popular "Belestrator" segment where the coach breaks down upcoming opponents with Scott Zolak.

"Patriots All-Access" airs Fridays from 7-8 p.m. on WBZ-TV and Sunday from 9-10 a.m. on myTV38 in Boston. Check local listings for

PATRIOTS THIS WEEK

Insider information. Passionate debate. Timely analysis. That's what "Patriots This Week" delivers. The show, hosted by Bob Socci with former Patriots Scott Zolak and Matt Chatham, is a fast-paced, halfhour of football talk. From breaking down the previous contest to game planning the next opponent, there's no better way to get ready for football than "Patriots This Week" — every Saturday night at 10:30 p.m. on NBC Sports Boston.

PATRIOTS.COM

NEWS

Patriots.com features daily updates and exclusive content from the writers of Patriots Football Weekly, offering everything from breaking news to player features and the popular "Ask PFW" postings.

VIDEO

The Patriots offer video ready for any device with a screen. Live video includes every Coach Belichick and Tom Brady press conferences, the Dunkin Donuts pregame and Papa Gino's postgame shows and other events such as special episodes of Patriots All Access and the Patriots Hall of Fame induction ceremony. On demand video ranges from daily news updates, special features, player interviews, game highlights and Patriots Cheerleaders. Video offerings also include exclusive content such as postgame locker room celebrations and "Belichick Breakdowns" where coach gives his unique insight into opponents and plays.

Live, original radio shows and on demand podcasts produced from the studios at Gillette Stadium are available on Patriots.com, the Patriots app, TuneIn Radio, iTunes and other podcast platforms. The line-up includes "PFW in Progress," the team's flagship show featuring the writers from Patriots Football Weekly, "Patriots Playbook" with John Rooke, The Bob Socci Show, Fantasy Football Champs and the Cover 2 Podcast with Don Banks and Nick Stevens.

Additional audio content includes, every press conference and conference call, player interviews, Training Camp-cast, Patriots Roster Report, Patriots Prospect Reports and special live NFL Draft shows. Wherever there's a speaker, there's Patriots audio, anytime, anywhere. Check Patriots.com for in-season and out-of-season schedules.

PHOTOS

The Patriots in-house photographers produce the largest selection of Patriots game action and behind-the-scenes photos in the world. Hundreds of player and cheerleader galleries will keep you clicking!

LIFESTYLE

The action doesn't stop with the final whistle. That's why the Patriots started its Lifestyle section a few years ago. Find out what the players are doing off the field plus features on fans, fashion, food

PATRIOTS MONDAY ON WEEL

WEEI Sports Radio broadcasts Patriots Monday each week, offering fans unique insight and analysis from Coach Belichick and Tom Brady in addition to other Patriots players. WEEI will broadcast Patriots Monday live from Gillette Stadium each Monday, kicking off with Mutt & Callahan at 6 a.m.

PATRIOTS FRIDAY ON WAAF

WAAF broadcasts Patriots Friday each week, offering fans a look ahead at the weekend's game, match ups and rivalries. Various Patriots players will be featured on air. WAAF will broadcast Patriots Fridays each week throughout the season with Greg Hill from the Hill-Man Morning Radio Show.

98.5 THE SPORTS HUB PATRIOTS RADIO NETWORK





FLAGSHIP STATION OF THE NEW ENGLAND PATRIOTS

98.5 The Sports Hub is the Patriots' flagship station, broadcasting every Patriots game across its radio network and featuring broadcasting duo Bob Socci and Scott Zolak. Three hours prior to kickoff. during halftime and after the game, Marc Bertrand and Chris Gasper will be serving up all the timely news and notes, while Jim Murray will join Bertrand for the postgame news, including live sound from the postgame press conferences.

FLAGSHIP STATION

WBZ-FM	Boston	98.5 FM
MASSACHUSETTS		

WBZ-FM	Boston	98.5 FM
WAQY	Springfield	102.1 FM
WBEC	Pittsfield	1420 AM
WPKZ	Fitchburg	1280 AM
WNAW	North Adams	1230 AM
WBSM	New Bedford	1420 AM
WPVQ	Greenfield	95.3 FM
WSAR	Fall River	1480 AM
WWFX	Worcester	100.1 FM
WXTK	Hyannis	95.1 FM
WMRC	Milford	1490 AM
WBOQ	Gloucester	104.9 FM

MAINE

WRLIN	Portiand	102.9 FW
WEBB	Augusta	98.5 FM
WEZQ	Bangor	92.9 FM
WOZI	Presque Isle	1390 AM

CONNECTICUT

WTIC	Hartford	1080 AM
WINY	Putnam	1350 AM
WMOS	New London	102.3 FM
WGCH	Greenwich	1490 AM
WINE	Brookfield	940 AM

NEW HAMPSHIRE

WFNQ	Nashua	106.3	FΜ
WPKQ	North Conway	103.7	FM
WSAK	Hampton	102.1	FM
WSHK	Portsmouth/Dover	105.3	FM
WNNH	Concord	99.1	FM
WLNH	Laconia	98.3	FM
WEMJ	Laconia	1490	ΑM
WINQ	Keene	98.7	FM
WXXK	Lebanon	100.5	FM

VERMONT

WCPV	Burlington	101.3 FM
WDVT	Rutland	94.5 FM
WIKE	Newport	1490 AM
WKVT	Brattleboro	92.7 FM
WRFK	Barre/Montpelier	107.1 FM
WSTJ	St. Johnsbury	1340 AM

RHODE ISLAND

WPRO	Providence	630 AM
WEAN	Providence	99.7 FM

NEW YORK

WINU	Albany	104.9 FM
WHTK	Rochester	1280 AM

FLORIDA

WMEN W. Palm Beach 640 AM