



2018 CHICAGO BEARS SCHEDULE/RESULTS

(3-2, 1st NFC North)

DAY	DATE	OPPONENT	TIME/RESULT	TV
Sunday	September 9	at Green Bay	L, 23-24	NBC
MONDAY	SEPTEMBER 17	SEATTLE	W, 24-17	ESPN
Sunday	September 23	at Arizona	W, 16-14	FOX
SUNDAY	SEPTEMBER 30	TAMPA BAY	W, 48-10	FOX
Sunday	October 7	Bye Week		
Sunday	October 14	at Miami	L, 28-31 OT	FOX
SUNDAY	OCTOBER 21	NEW ENGLAND	NOON*	CBS
SUNDAY	OCTOBER 28	NEW YORK JETS	NOON*	CBS
Sunday	November 4	at Buffalo	Noon*	FOX
SUNDAY	NOVEMBER 11	DETROIT	NOON*	FOX
SUNDAY	NOVEMBER 18	MINNESOTA	NOON*	FOX
Thursday	November 22	at Detroit	11:30 a.m.	CBS
Sunday	December 2	at New York Giants	Noon*	FOX
SUNDAY	DECEMBER 9	LOS ANGELES RAMS	NOON*	FOX
SUNDAY	DECEMBER 16	GREEN BAY	NOON*	FOX
Sunday	December 23	at San Francisco	3:05 p.m.*	FOX
Sunday	December 30	at Minnesota	Noon*	FOX

All times Central; Home Game in **BOLD CAPS** *Game dates and times are subject to change



NORTH STANDINGS

TEAM	W	L	Т	PCT.	PF	PA	Home	Away	Conf.	Div.	Streak
Chicago	3	2	0	.600	139	96	2-0	1-2	3-1	0-1	L1
Minnesota	3	2	1	.583	140	148	2-1	1-1-1	3-1-1	0-0-1	W2
Green Bay	3	2	1	.583	148	144	3-0-1	0-2	2-2-1	1-1-1	W1
Detroit	2	3	0	.400	125	137	2-1	0-2	1-2	1-0	W1



THE BROADCASTS

TV: CBS

lan Eagle (play-by-play) Dan Fouts (analyst) Evan Washburn (sideline)



RADIO: WBBM 780AM, 105.9 FM Jeff Joniak (play-by-play) Tom Thayer (analyst) Mark Grote (sideline)



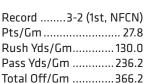
NATIONAL RADIO: SportsUSA Larry Kahn (play-by-play) **Doug Plank** (analyst)



SPANISH RADIO: 1200AM, 93.5FM

TEAM COMPARISON







Record3-2 (1st, NFCN)	Record4-2 (T-1st, AFCE)
Pts/Gm27.8	Pts/Gm 29.3
Rush Yds/Gm130.0	Rush Yds/Gm123.0
Pass Yds/Gm236.2	Pass Yds/Gm 258.2
Total Off/Gm366.2	Total Off/Gm381.2
Total Def/Gm343.8	Total Def/Gm379.3

INDIVIDUAL LEADERS

PASSING

#10 Mitchell Trubisky 113-161 (.702), 1,261 vds 11 TD, 4 INT, 105.6 rating

RUSHING

#24 Jordan Howard 78-272 yds, 3.5 avg, 1 TD

RECEIVING

#18 Taylor Gabriel 27-303 yds, 11.2 avg, 2 TD

DEFENSE

#52 Khalil Mack 5.0 sacks, 1 INT-TD, 4 FF

PASSING

#12 Tom Brady 145-214 (.678), 1,599 vds 13 TD, 6 INT, 98.2 rating

RUSHING

#26 Sony Michel 91-400 yds, 4 TD, 4.4 avg

RECEIVING

#28 James White 37-323 yds, 4 TD, 8.7 avg

DEFENSE

#32 Devin McCourty 35 tkls, 1 FF, 1 PD

SERIES HISTORY

New England leads the all-time series with Chicago, 9-4, and is making its first trip to Soldier Field since the 2010 season, a 36-7 Patriots victory. New England has won the past four meetings overall, including a 51-23 win in the last meeting in 2014 at Gillette Stadium. Chicago's last win over the Patriots came in 2000, 24-17, at Soldier Field.

FIRST AND 10

- The Bears are looking to improve to 4-2 for the first time since the start of the 2013 season.
- Over the past two games the Bears are averaging 38.0 ppg, have scored 10 TDs and have totaled 950 yards of total offense with 11 pass plays of 25+ yards. The 76 points are the most since scoring 83 in consecutive games in 2013.
- Chicago is the only team in the NFL to not allow a rushing TD this season and has allowed only two 100-yard rushers over the past 23 regular-season games.
- · Chicago has recorded at least one INT in its first five games. marking the first time since 2012 when they started the season with nine consecutive games with an INT. The Bears are tied for second in the NFL with 10 total interceptions.
- LB KHALIL MACK earned NFC Player of the Month honors for September, recording 5.0 sacks, 4 FF, 1 INT return for a TD, 4 QBH, 3 TFL, 1 FR, 2 PD and 17 total tackles.
- Over the last 2 games, QB MITCHELL TRUBISKY has totaled 770 yards of total offense, completing 41 of 57 passes for 670 yards, 9 TDs and 1 INT and rushing for 100 yards on 11 carries.
- Trubisky is the first Bears QB to toss 9 TD passes in consecutive games since Sid Luckman in 1943.
- RB TARIK COHEN has been equally impressive with 314 all-purpose yards over the past two games. He has 14 catches for 211 yards (including 168 yards after the catch) and 1 TD, 18 rushes for 84 yards and a TD and 19 return yards.
- WR **TAYLOR GABRIEL** has 12 catches for 214 yards and 2 TDs over his past two games, including 60 yards after the catch. He is coming off back-to-back games with 100+ yards receiving.
- Bears players have committed more than \$250,000 to local social justice initiatives, which the organization will match, for a total donation of more than \$500,000. (see details page 12)

BEARS MEDIA SCHEDULE

WEDNESDAY (10/17)

10:30 am: PNC Center at Halas Hall open to media 11:45 am: Head coach Matt Nagy available

Noon: QB Mitchell Trubisky available at the podium; open locker room (45 minutes); Head coach Matt Nagy conference call

TBA: Patriots head coach Bill Belichick conference call **1:40 pm:** Practice; select periods open for photo and video 3:00 pm: Patriots TE Rob Gronkowski conference call

THURSDAY (10/18)

10:30 am: PNC Center at Halas Hall open to media

11:45 am: Head coach Matt Nagy available

Noon: OC Mark Helfrich, DC Vic Fangio and STC Chris Tabor

12:15 pm: Open locker room (45 minutes)

1:40 pm: Practice; select periods open for photo and video

FRIDAY (10/19)

10:30 am: PNC Center at Halas Hall open to media

11:30 am: Practice; stretch and individual periods open for photo and video; Head coach Matt Nagy available after practice; open locker room (45 minutes)

SATURDAY (10/20): No availability

SUNDAY (10/21): Bears vs. Patriots, Noon CT (CBS/WBBM)

MONDAY (10/22)

Noon: Head coach Matt Nagy available at PNC Center podium



THE COACHES





Matt Nagy	Coach	Bill Belichick
3-2 (1st)	ecord with Team	218-76 (19th)
3-2 (1st)	.Career Record	254-120 (24th)
0-0 Ca ı	reer Playoff Reco	rd 28-11
0-0 Caree	r Record vs. Oppo	onent5-1
0-0 Care	er Record vs. Co	ach 0-0

FOOTBALL STAFF

Head Coach: Matt Nagy (named 1/8/2018) **Record at Chicago:** 3-2 (1st Season)

Career Record: 3-2 (1st Season) Defensive Coordinator Vic Fangio Offensive Coordinator...... Mark Helfrich Special Teams Coordinator Chris Tabor Quarterbacks Dave Ragone Running Backs......Charles London Offensive LineHarry Hiestand Wide Receivers Mike Furrey Tight Ends Kevin Gilbride Assistant Offensive LineDonovan Raiola LinebackersGlenn Pires Defensive Line Jay Rodgers Defensive Quality Control...... Sean Desai Defensive Backs..... Ed Donatell Assistant Defensive Backs Roy Anderson Outside Linebackers Brandon Staley Assistant Special Teams Brock Olivo Strength and Conditioning Jason Loscalzo Asst. Strength and Conditioning Pierre Ngo Asst. Strength and Conditioning Casey Kramer

MEDIA RELATIONS STAFF

VP of Communications	Brandon Faber
Director of Media Relations	Adam Widman
Media Relations Coordinator	Jared Ellerson
Media Relations Assistant	Aaron Clark
Public Relations Specialist	Meghan Bower
Media Relations Seasonal	Ben Schmitz
SVP Marketing & Communications	Scott Hagel
Email First Name.Last Name	e@Bears.NFL.Net
Media Relations Phone Number	847-295-9657

LAST TIME OUT



2018 • Week 6

Dolphins 31, Bears 28, OT

Hard Rock Stadium (65,791)

Sunday, Oct. 14, 2018

TEAM	1	2	3	4	OT	F
CHICAGO	0	0	21	7	0	28
MIAMI	7	0	6	15	3	31

FIRST QUARTER

MIA 8:38 N. O'Leary 5 yd. pass from B. Osweiler

SECOND QUARTER

No Scoring

THIRD QUARTER

CHI	13:23	T. Burton 9 yd. pass from M. Trubisky
CHI	11:28	A. Robinson II 12 yd. pass from M. Trubisky
MIA	7:50	J. Sanders 50 yd. Field Goal
CHI	6:50	T. Cohen 21 yd. run
MIA	0:25	J. Sanders 25 yd. Field Goal

FOURTH QUARTER

MIA	9:08	A. Wilson 43 yd. pass from B. Osweiler
CHI	3:17	A. Miller 29 yd. pass from M. Trubisky
MIA	3:01	A. Wilson 75 yd. pass from B. Osweiler

OVERTIME

MIA 0:00 J. Sanders 47 yd. Field Goal

	BEARS	DOLPHINS
First Downs	23	23
3rd Down	8-12	8-17
Total Net Yards	467	541
Off Plays	64	75
Avg Gain		
Rushing Net	164	161
Passing Net	303	380
Penalties (Yds)		
Turnovers	3	3
Punts (Avg)	. 2 (39.5)	4 (40.5)
TDs		
FGs	0-1	3-3
TO Remain	0	0
Time of Poss	33:25	36:35

PASSING LEADERS

BEARS - Trubisky - 22/31, 316 yds, 3 TD, 1 INT **DOLPHINS -** Osweiler - 28/44, 380 yds, 3 TD, 2 INT

RUSHING LEADERS

BEARS - J. Howard - 14-69 yds; Trubisky - 8-47 yds. **DOLPHINS -** F. Gore - 15-101 yds; K. Drake - 13-57 yds.

RECEIVING LEADERS

BEARS – Gabriel - 5-110 yds; Cohen - 7-90 yds. **DOLPHINS –** A. Wilson - 6-155 yds, 2 TD; D. Amendola 8-59 yds.



TEAM COMPARISON

BEARS VS. PATRIOTS 2018 TEAM COMPARISON	BEARS VS. PATRIOTS 2018 IND. COMPARISON		
BEARS PATRIOTS	BEARS PATRIOTS		
Record 3-2 4-2	PASSING YARDS		
Division Standing1st (NFCN)1st (AFCE)	Trubisky1,261 Brady1,599		
Turnover Margin+6 (3rd)+2 (T-9th)			
	RUSHING YARDS		
OFFENSE (NFL RANK)	Howard 272 Michel 400		
Net Yards Per Game 366.2 (19th) 281.2 (14th)	Cohen		
Yards Per Play 5.72 (15th)5.76 (14th)	Trubisky86		
Points Per Game27.8 (T-9th)29.3 (4th)	DECEIVING VARRE		
Possession Avg32:0330:12	RECEIVING YARDS Gabriel		
Net Rushing YPG 130.0 (8th)123.0 (11th)	Robinson281 White		
Net Passsing YPG 236.2 (22nd) 258.2 (19th)	Cohen259 Hogan221		
Had Intercepted/Yds4/86/56	rioganzzr		
Sacks Allowed/Yds12/80 8/50	POINTS SCORED		
Fumbles/Lost5/46/4	Parkey43 Gostkowski56		
3rd Down Pct 46.0 (5th) 43.8 (8th)	Burton18 White30		
Red Zone TD Pct55.6 (16th)68.2 (7th)	Four Tied24		
Giveaways 8 (T-12th) 10 (T-21st)			
	INTERCEPTIONS		
<u>DEFENSE (NFL RANK)</u>	Jackson 2 Eight Tied 1		
Net Yards343.8 (10th) 379.3 (20th)	Fuller 2		
Yards Per Play 5.62 (15th)5.85 (20th)	Six Tied1		
Points Per Game19.2 (4th)24.7 (T-18th)			
Net Rushing YPG 83.4 (4th)110.7 (18th)	SACKS		
Net Passing YPG260.4 (16th) 268.7 (21st)	Mack		
Intercepted By/Yards10/1438/57	Hicks		
Sacks For/Yards18/1097/54	TWO TIEU 2.0 TWO TIEU 1.0		
Opp. Fumbles/Lost9/46/4	DEFENSIVE TACKLES (PRESS BOX TOTALS)		
3rd Down Pct 36.9 (12th)44.0 (27th)	Trevathan32 McCourty35		
Red Zone TD Pct50.0 (T-12th) 50.0 (T-12th)	Smith		
Takeaways 14 (T-3rd) 12 (T-6th)	Amos25 Roberts27		
SPECIAL TEAMS	KICKOFF RETURNS (AVG.)		
Punts-Avg. Yds (Gross)46.347.3	Cunningham 3 (20.7) Patterson 7 (26.7)		
Punts-Avg. Yds (Net)42.540.1			
Punt Returns-Avg. Per12.28.1	PUNT RETURNS (AVG.)		
Punt Returns-Avg. Per Allowed8.011.8	Cohen5 (9.0)		
KO Returns-Avg. Per19.025.3			
KO Returns-Avg. Per Allowed 22.3 27.4	FIELD GOALS (AVG.)		
FG Made/Attempted 9/11 12/13	Parkey9/11 (.818) Gostkowski12/13 (.923)		
	PUNTS (GROSS/NET AVG.)		
PENALTIES	O'Donnell16 (46.3/42.5) Allen 21 (47.3/40.1)		
Penalties Against/Yards 29/23126/206	5 Dominen 10 (40.5/40.1)		
Opp. Penalties Against/Yds 37/318 38/367			



BEARS-PATRIOTS SERIES HISTORY · PATRIOTS LEAD 9-4

Year	Result	Location
1973	Patriots, 13-10	Chicago
1979	Patriots, 27-7	Chicago
1982	Bears, 26-13	Chicago
1985	Bears, 20-7	Chicago
	Bears, 46-10 (SBXX)	New Orleans
1988	Patriots, 30-7	_
1994	Patriots, 13-3 (Sat)	Chicago
1997	Patriots, 31-3	New England
2000	Bears, 24-17	Chicago
2002	Patriots, 33-30	Champaign, IL
2006	Patriots, 17-13	New England
2010	Patriots, 36-7	Chicago
2014	Patriots, 51-23	New England

LAST MEETING VS. PATRIOTS



2014 • Week 8

Patriots 51, Bears 23

Gillette Stadium (68,756) Sunday, Oct. 26, 2014

BEARS 0 7 8 8 23 **PATRIOTS** 7 31 7 6 51

FIRST QUARTER

Patriots 9:41 R. Gronkowski 6 yd. pass from T. Brady

SECOND QUARTER

Patriots	14:57	S. Gostkowski 23 yd. Field Goal
Patriots	8:09	T. Wright 1 yd. pass from T. Brad
Bears	5:32	M. Forte 25 yd. pass from J. Cutler
Patriots	1:52	R. Gronkowski 2 yd. pass from T. Brady
Patriots	1:07	B. LaFell 9 yd. pass from T. Brady
Patriots	0:55	R. Ninkovich 15 yd. fumble return

THIRD QUARTER

Patriots 12:42 R. Gronkowski 46 yd. pass from T. Brady Bears 0:54 M. Bennett 20 yd. pass from J. Cutler

FOURTH QUARTER

Patriots 9:59 S. Gostkowski 27 yd. Field Goal Bears 5:16 A. Jeffery 10 yd. pass from J. Cutler Patriots 2:09 S. Gostkowski 39 yd. Field Goal

	BEARS	PATRIOTS
First Downs	27	32
3rd Down	4-11	7-11
Total Net Yards	384	487
Off Plays	64	71
Avg Gain		
Rushing Net	153	122
Passing Net	231	365
Penalties (Yds)	5 (41)	7 (38)
Turnovers	2	0
Punts (Avg)	4 (47.3)	1 (46.0)
TDs	3	6
FGs		
TO Remain	2	3
Time of Poss	27:17	32:43

PASSING LEADERS

BEARS - J. Cutler - 20/30, 227 yds, 3 TD, 1 INT **PATRIOTS -** T. Brady - 30/35, 354 yds, 5 TD

RUSHING LEADERS

BEARS - M. Forte - 19-114 yds; K. Carey - 6-33 yds **PATRIOTS -** J. Gray - 17-86; S. Vareen - 5-22 yds

RECEIVING LEADERS

BEARS - M. Bennett - 6-95 yds; A. Jeffery - 5-59 yds **PATRIOTS -** R. Gronkowski - 9-149 yds, 3 TD



BEARS TOP PERFORMANCES VS. PATRIOTS

<u>Top Team Performances vs. Patriots</u> *Offense:*

Total Net Yards:	384 (10/26/14)
Net Passing Yards:	
Net Rushing yards:	
Rushing TDs:	1 (7 times, 12/12/10)
Receiving TDs:	
Points Scored:	30 (11/10/02)
Largest Margin of Victory (1920):	
First Downs:	27 (10/26/14)
3rd Down Conversions:	7 (2 times, 11/26/06)
4th Down Conversions:	1 (4 times, 10/26/14)
Rushing Attempts:	45 (12/5/82)
Fewest Rushing Attempts:	14 (12/12/10)
Passing Attempts:	38 (12/24/94)
Fewest Passing Attempts:	13 (10/21/73)
Completions:	22 (12/10/00)
Fewest Offensive Penalties:	2 (9/15/85)
Time of Possession (1981):	37:25 (9/15/85)

Defense:

•	
Fewest Net Yards Allowed:	206 (9/15/85)
Fewest Pass Yds Allowed:	54 (10/21/73)
Fewest Rush Yds Allowed:	27 (9/15/85)
Fewest Pts Allowed:	3 (2 times, 9/21/97)
Sacks:	6 (9/15/85)
Passes Defensed (1991):	8 (12/24/94)
Interceptions:	3 (9/15/85)
Turnovers:	5 (11/26/06)
Opp. Penalties:	8 (9/15/85)

Special Teams:

F	
Punt Returns:	8 (9/15/85)
Punt Return Yards:	71 (9/15/85)
Kick Returns:	7 (12/12/10)
Kick Return Yards:	196 (12/12/10)
PR Touchdowns:	NA
KR Touchdowns:	NA
Field Goals Made:	3 (11/10/02)
Field Goal Long:	46 (11/26/06)
Punts:	10 (9/21/97)
Punts In20:	2 (2 times, 12/12/10)



Did you know: Former Bears running back Matt Forte is the only Bears running back to have logged a 100-yard game versus the Patriots, doing so on Oct. 26, 2014 with a 114-yard performance on 19 carries (6.0 avg.) at Gillette Stadium.

<u>Top Individual Performances vs. Patriots</u> *Offense:*

Passing Yds:	239 (S. Matthews, 12/10/00)
Pass Attempts:	38 (S. Walsh, 12/24/94)
Completion Pct:	81.5 (S.Matthews, 12/10/00)
QBR:	128.2 (S.Matthews, 12/10/00)
Receiving Yards:	104 (B. Berrianm 11/26/06)
Receptions:	8 (E. Kennison, 12/10/00)
Receptions by a RB:	6 (M. Forte, 10/26/14)
Receiving Yards by a RB:	62 (D. Williams, 10/14/79)
Rush Yards:	114 (M. Forte, 10/26/14)
Rush Attempts:	37 (J. Allen, 12/10/00)
Rush TDs:	1 (7 times, C. Taylor, 12/12/10)
Receiving TDs: 1 (12 tin	nes, Bennett, Forte, Jeffery 10/26/14)
Offensive Touches:	40 (J. Allen, 12/10/00)
1st Down Rec (1994):	7 (E. Kennison, 12/10/00)
1st Down Rush (1994):	7 (M. Forte, 10/26/14)
Overall TDs:	2 (J. Allen, 12/10/00)
Points Scored:	12 (2 times, P. Edinger, 11/10/02)

Defense:

•	
Tackles:	.10 (2 times, A. Marshall, 9/21/97)
Tackles For Loss:	3 (B. Urlacher, 12/12/10)
Sacks:	3.0 (M. Singletary, 9/15/85)
Sack Yards:	12 (J. Flanigan, 9/21/97)
Interceptions:	2 (3 times, C. Tillman, 11/26/06)
Interception Ret. Yds	s 23 (M. Singletary, 9/15/85)
Interception Long	23 (M. Singletary, 9/15/85)
Fumbles Forced: 2 (2 t	times, L. Briggs/D. Manning, 11/26/06)
Passes Defensed:	3 (4 times, B. Urlacher, 12/12/10)

Special Teams:

special realis.	
Tackles:	3 (2 times, T. McMillon, 11/10/02)
Punt Return Yards:	43 (K. Taylor, 9/15/85)
PR Touchdowns:	NA
Kick Return Yards:	154 (D. Gentry, 10/30/88)
KR Touchdowns:	NA
Field Goals:	3 (P. Edinger, 11/10/02)
Field Goal Long:	46 (R. Gould, 11/26/06)
Punts:	10 (T. Sauerbrun, 9/21/97)
Punt Long:	66 (T. Sauerbrun, 9/21/97)
Punts In20:	2 (2 times, B. Maynard, 12/12/10)



Did you know: Former Bears inebacker Mike Singletary (1981-92) had a career-best 3.0 sacks versus the Patriots on Sept. 15, 1985, dropping then Patriots quarterback Tony Eason on three occasions and intercepting him once. It was Singletary's only career outing with 3+ takedowns since sacks became an official stat in 1982.





Bears LB **Khalil Mack** is tied for fifth in the NFC with 5.0 sacks and is tied for first in the NFL with 4 forced fumbles.

MACK EARNS NFC DEFENSIVE PLAYER OF THE MONTH HONORS

LB **KHALIL MACK** was named the NFC Defensive Player of the Month in recognition of his dominating performance throughout the month of September. Mack became the first Bear to win defensive player of the month honors since Charles "Peanut" Tillman in October of 2012. It is the second such honor for Mack, after winning AFC Defensive Player of the Month honors in November of 2016 with the Raiders.

In his first month as a Chicago Bear, Mack recorded 5.0 sacks for minus- 30 yards, four forced fumbles, one interception return for a score, four quarterback hurries, three tackles-for-loss, one fumble recovery, two passes defensed and 17 total tackles. Mack's efforts have helped the Bears to a 3-1 start to the season, sitting atop the NFC North standings heading into their Week 5 bye.

In the 2018 season opener at Green Bay, Mack recorded three tackles, 1.0 sack for minus-12 yards, one interception for a touchdown, one pass defensed, one forced fumble and one fumble recovery. In doing so, Mack became the first player since 1982, when sacks became a statistic, to record a sack, forced fumble, fumble recovery, interception and touchdown in one half.

The following week vs. Seattle, Mack had five

tackles and recorded a strip-sack of Russell Wilson in the fourth quarter to help Chicago earn its first win of the season.

In the Week 3 win at Arizona, Mack recorded 2.0 sacks – one a strip-sack as Arizona was driving deep into Chicago territory in the fourth quarter to go along with three QBH and five tackles.

Then against Tampa Bay in Week 4, Mack recorded yet another strip-sack as Chicago limited Tampa Bay's top-ranked offense to just 311 net yards and 10 points. The Buccaneers were averaging 473.3 yards per game and 34.0 points through the first three weeks of the season coming into their meeting with the Bears.

Chicago Bears All-Time Players of the Month (20):

ı				
	<u>Year</u>	Month	Name	Position
	1986	December	Marshall, Wilber	Defense
	1989	September	Anderson, Neal	Offense
	1990	September	Armstrong, Trace	Defense
	1994	November	Butler, Kevin	Special Teams
	1995	October	Butler, Kevin	Special Teams
	2001	November	Maynard, Brad	Special Teams
	2002	November	Edinger, Paul	Special Teams
	2006	September	Grossman, Rex	Offense
	2006	October	Gould, Robbie	Special Teams
	2006	December	Hester, Devin	Special Teams
	2007	September	Hester, Devin	Special Teams
	2009	October	Knox, Johnny	Special Teams
	2010	November	Peppers, Julius	Defense
	2010	December	Urlacher, Brian	Defense
	2010	December	Gould, Robbie	Special Teams
	2011	October	Hester, Devin	Special Teams
	2011	November	Peppers, Julius	Defense
	2012	September	Jennings, Tim	Defense
	2012	October	Tillman, Charles	Defense
	2018	September	Mack, Khalil	Defense

BEARS DEFENSIVE RANKS

- Only team in the NFL to not allowed a rushing TD this season
- **2nd** in the NFL in fewest first downs allowed per game (17.0)
- **2nd** in the NFL in fewest rushing first downs allowed (19)
- T-2nd in the NFL with 9 forced fumbles
- T-2nd in the NFL with 10 INTs
- 3rd in the NFL with +6 TO margin
- 3rd in the NFL in 3 & out percentage (.276)
- 4th in the NFL in fewest rushing yards allowed per game (83.4)
- **T-5th** in the NFL in with 18 sacks (3rd with 3.6 per game)
- Chicago's defense has allowed only two 100-yard rusher over the past 23 regular-season games (F. Gore, 101 yds, 2018, Wk 6; L. Murray, 111 yds, 2017, Wk 17).



DEFENSIVE NOTES

- Chicago's 10 interceptions through five games this season are the most by the Bears since 2012 when they had 13 through its first five games. Those 10 interceptions have come from eight different players (Fuller/2, Jackson/2, Mack/TD, Amukamara/ TD, Callahan, McManis, Trevathan and Lynch).
- The Bears are the only team in the NFL to not allow a rushing TD this season.
- Chicago has not allowed a touchdown in 14 of 20 quarters this season and have shutout opponents in 10 of those 20 quarters.
- In Week 4, Chicago limited Tampa Bay's topranked offense to just 311 net yards and 10 points.
 The Buccaneers came into the game averaging 473.3 yards and 34.0 points per game.
- In Week 3, Chicago held Arizona scoreless over the final three quarters while allowing only 120 yards after the first quarter.
- LB KHALIL MACK is currently tied for fifth in the NFC with 5.0 sacks and tied for first in the NFL with 4 forced fumbles. Mack also is tied for seventh in the NFL with 19.0 QB knockdown(4.5)/ hurries(14.5).
- Mack has 45.5 career sacks. His 41.5 sacks over the past 3+ years rank second in the NFL behind Arizona's Chandler Jones (46.0).
- Mack is one of only two players since 1994, when forced fumbles were first recorded, to record four forced fumbles through the first four weeks of the NFL season (Tony Brackens, 1999 - JAX). Additionally, Mack is the only player to log a forced fumble in EACH of the first four weeks of an NFL season.
- Mack also became the first NFL player with a sack and forced fumble in four straight games since Robert Mathis (IND) in 2005.
- In the opener at Green Bay, Mack recorded 3 tackles, 1.0 sack for minus-12 yards, 1 INT for a TD, 1 PD, 1 FF and 1 FR. In doing so, Mack became the first player since 1982, when sacks became a statistic, to record a sack, FF, FR, INT and TD in one half. The following week vs. Seattle, Mack had five tackles and recorded a strip-sack of Russell Wilson in the fourth quarter to help Chicago earn its first win of the season. In the Week 3 win at Arizona, Mack recorded 2.0 sacks one a strip-sack as Arizona was driving deep into Chicago territory in the fourth quarter to go along with three QBH and five tackles. Then in Week 4 vs. Tampa Bay, Mack recorded yet another strip-sack as Chicago



QB Mitchell Trubisky has totaled 770 yards of total offense over the past two games: 670 passing yards (9 TDs, 1 INT) and 100 yards rushing on 11 carries.

limited Tampa Bay's top-ranked offense to just 311 net yards and 10 points.

 Week 3 at Arizona marked Mack's 10th career multi-sack performance and his first in a Bears uniform. Mack notched at least two sacks in three straight games in 2015 with the Raiders, making him the only NFL player to do so. Since 2015, Mack's 10 multi-sack games are second most in the NFL behind Arizona's Chandler Jones (11).
 Below is a list of Mack's career multi-sack games:

--Mack Career Multi-Sack Games --

Plack Career Place Sack Carries					
Date	Орр.	Tackles	Solo	Sacks-Yds	
12/07/14	SF	4	2	2.0-14	
09/27/15	at CLE	3	2	2.0-11	
11/29/15	at TEN	5	3	2.0-13	
12/06/15	KC	8	5	2.0-10	
12/13/15	at DEN	7	6	5.0-32	
10/30/16	at TB	7	6	2.0-12	
11/06/16	vs. DEN	3	2	2.0-17	
10/01/17	at DEN	7	5	2.0-10	
12/17/17	vs. DAL	6	5	2.0-8	
9/23/18	at ARI	5	5	2.0-7	

CHICAGO BEARS GAME RELEASE





Bears WR Taylor Gabriel has 12 catches for 214 yards and 2 TDs over his past two games after recording consecutive 100-yard receiving games for the first time in his career.

- DB's KYLE FULLER and EDDIE JACKSON are tied for seventh in the NFL with two interceptions apiece on the season. Jackson recorded picks in back to back games at Arizona and vs. Tampa Bay while Fuller intercepted two passes in the overtime loss at Miami in Week 6.
- Fuller picked off Miami quarterback Brock Osweiler twice on Sunday and now has 10 career interceptions. Prior to Sunday's contest, the last Bear to record two interceptions in a game was also Fuller, doing so in 2014 at San Francisco during his rookie season.
- DT **AKIEM HICKS** is second on the team with 3.0 sacks on the season. The first came in Week 1 at Green Bay, the second in Week 3 at Arizona and the third in Week 4 vs. Tampa Bay. He has posted a team-high 7 QBH, 3 forced fumbles and 18 total tackles.
- Hicks now has 28.0 career sacks, including 18.5 sacks since signing with Chicago in 2016. He recorded a career-high 8.5 sacks in 2017.

- In Week 2, DB **PRINCE AMUKAMARA** picked off Seattle quarterback Russell Wilson with 6:47 to go in the fourth quarter and returned it 49 yards for a touchdown in Week 2. The interception marked the eighth of Amukamara's career and his first ever touchdown. The interception also marked Amukamara's first interception since Sept. 24, 2015 vs. Washington (Kirk Cousins).
- After posting consecutive games with a pick-6 (Mack, Amukamara), it marked the first time since 1950 in which the Bears recorded a pick-6 in the first two games of the season. That year, Bones Weatherly recorded a pick-6 in each of Chicago's first two games. (Source: Elias Sports Bureau)
- Chicago's defense has logged at least one interception in five straight games for the first time since Weeks 1-5 of the 2012 season when they totaled 11 overall. That season they opened the year with nine consecutive games with at least one interception.

OFFENSIVE NOTES

- Over the past two games the Bears are averaging 38.0 ppg, have scored 10 touchdowns and have totaled 950 yards of total offense. They have 11 pass plays of 25+ yards.
- The 76 points by the Bears the past two games are the most since scoring 83 in consecutive games in 2013.
- The Bears are fourth in the NFL in average time of possession per game at 32:03 per game, behind Philadephia (32:47), Baltimore (32:26) and Washington (32:24).
- Over the last two games, QB Mitchell Trubisky has totaled 770 yards of total offense. He has completed 72 percent of his passes (41 of 57) for 670 yards, 9 TDs and just 1 INT for a 143.3 rating. He also has rushed for 100 yards on 11 carries.
- Trubisky is the first Bears QB to toss 9 TD passes in consecutive games since Sid Luckman in 1943.
- Trubisky also is the first Bears QB to toss at least three TD passes in consecutive games since Jay Cutler in Weeks 15-16 in 2010.
- Trubisky is 7th in the NFL with a 105.6 passer rating this season.
- Trubisky is 4th in the NFL with a 70.2 completion percentage and is only one of four QBs with at least a .700 completion rate.

- Trubisky ranks second in the NFL with 164 rushing yards among QBs who have only played five games. He is fifth overall and third among NFC quarterbacks.
- In the Week 4 win over Tampa Bay, quarterback MITCHELL TRUBISKY completed 19 of 26 passes for a career-high 354 yards and a career-best 6 touchdown passes -- one shy of the NFL and franchise record -- and zero interceptions for a 154.6 passer rating. He also added a team-high tying 53 yards on the ground. His efforts earned him the NFL's FedEx Air & Ground Player of the Week honors for Week 4.
- The six TD passes by Trubisky vs. Tampa Bay are tied for the most in a game this season by an NFL quarterback (Patrick Mahomes, KC) and are tied for the second most by a Bears quarterback in franchise history.
- Trubisky threw five first-half touchdown passes to five different receivers vs. Tampa Bay JOSHUA BELLAMY, TREY BURTON, TARIK COHEN, TAYLOR GABRIEL and ALLEN ROBINSON II and became the second quarterback in league history to throw at least five touchdown passes to five different receivers in the first half of a single game. The last Bears quarterback to throw five passing TDs in a game was Johnny Lujack who threw 6 in 1949 (Source: ESPN Stats & Info).
- Trubisky, who threw for 289 yards and rushed for 53 yards in the first half vs. Tampa, joined Pro Football Hall of Famer Steve Young (December 23, 1991) and Michael Vick (November 15, 2010) as the only players since 1991 with at least 250 passing yards and 50 rushing yards in the first half of a single game.
- Trubisky has made tremendous strides in his development this season compared to his 12 starts in 2017. Since Week 1 of this season, Mitch has completed nearly 72 percent of his passes for 1,090 yards and 11 TDs. Below is a breakdown of Mitch's first 13 starts compared to his last 4 games:

First 13 Games		Last 4 Games
W-L	4-9	3-1
Comp Pct.	60.0	71.4
Pass YPG	181.8	272.5
TD-INT	7-7	11-4
Rating	77.5	113.5

 WR ALLEN ROBINSON II is second on the team with 24 catches for 281 yards and two touchdowns, both coming in the past two games.



RB Tarik Cohen is fourth in the NFL among running backs with 51.8 receiving yards per game.

- WR TAYLOR GABRIEL has 12 catches for 214 yards and 2 TDs over his past two games, including 60 yards after the catch. Gabriel had a pair of big-play opportunities at Miami, catching passes of 47 and 54 yards. The 54-yarder marked the fifth-longest catch of his career. It also marked the longest reception by a Bears receiver in 2018. Gabriel finished the day with a team-leading 110 receiving yards.
- Gabriel logged his second-straight game with 100+ receiving yards at Miami. He finished with 104 yards versus Tampa Bay on Sept. 30, and 110 yards versus Miami. Prior to his 104-yard outing in Week 4, he had never put together a 100+ yard performance in 61 career games played.
- RB **TARIK COHEN** has recorded 314 all-purpose yards over the past two games. He has 14 catches for 211 yards (including 168 yards after the catch) and 1 TD, 18 rushes for 84 yards and a score and 19 return yards.
- Cohen has 259 total receiving yards on the season and is fourth in the NFL among running backs with 51.8 receiving yards per game. He also leads all NFL running backs with four catches of at least 25 yards.





RB Jordan Howard leads Chicago's ground attack and is third in the NFL in rushing with 2,707 yards since the start of 2016.

- Cohen recorded eight grabs for a career-high 121 yards with a touchdown in Week 4. Cohen found the endzone with 12:26 to go in the second quarter, scoring on a nine-yard pass from Trubisky.
- The last time Chicago had two 100-yard receivers in a single game was on Dec. 18, 2016 versus Green Bay (Cameron Meredith 104 yards and Deonte Thompson 110 yards).
- TE TREY BURTON caught two of four targets for a career-high tying 86 yards and a touchdown in the win over Tampa. Burton's touchdown came on a 39-yard pass from Trubisky and marked the longest TD reception of Burton's career.
- Burton then caught his second TD pass in as many games after taking a 9-yard shovel pass from Trubisky in the third quarter in the OT loss at Miami in Week 6. Burton leads the team with three TD catches on the season, which is tied for second in the NFL among tight ends.

HOWARD MOVES UP CAREER RUSHING CHART

RB **JORDAN HOWARD**, in just over 2 seasons, has climbed into the Top 15 of Chicago's career rushing list -- No. 13 to be exact -- with 2,707 career rushing yards. He needs 72 yards to pass the great Bronko Nagurski who rushed for 2,778 yards as a fullback in the early 1930's and 1943.

-- Bears All-Time Rushing Leaders --

Rk.	Player	Years	Att.	Yards	TDs
1.	Walter Payton	1975-87	3,838	16,726	110
2.	Matt Forté	2008-15	2,035	8,602	45
3.	Neal Anderson	1986-93	1,515	6,166	51
4.	Rick Casares (fb)	1955-64	1,386	5,657	49
5.	Gale Sayers	1965-71	991	4,956	39
6.	Thomas Jones	2004-06	850	3,493	22
7.	Anthony Thomas	2001-04	858	3,332	21
8.	Roland Harper (fb)	1975-78; 80-82	757	3,044	15
9.	Willie Galimore	1957-63	670	2,985	26
10.	Matt Suhey (fb)	1980-89	829	2,946	20
11.	Ronnie Bull (hb/fb)	1962-70	787	2,871	9
12.	Bronko Nagurski (fb)	1930-37; 43	633	2,778	18
13.	Jordan Howard	2016-Present	606	2,707	16
14.	Bobby Douglass (qb)	1969-75	373	2,470	20

 Howard is second among all NFL players with 12 100-yard rushing games by a running back during the regular season since the start of 2016. Entering the league as a 5th-round selection in the 2016 NFL Draft, Howard is the only player among the Top 5 who were selected in the 5th round or later.

-- 100-Yard Rushing Games Since 2016 --

(active players)

<u>Rk.</u>	Player	Tm.	Drafted	100+Gms
1.	Ezekiel Elliott	DAL	1 (3rd)	15
2.	Jordan Howard	CHI	5 (150th)	12
3.	LeSean McCoy	BUF	2 (53rd)	11
4.	Le'Veon Bell	PIT	2 (48th)	10
5.	Todd Gurley	LAR	1 (10th)	9
6.	Kareem Hunt	KC	3 (86th)	7

-- Howard's 100-Yard Rushing Games --

Date	Орр.	Att.	Yards	TDs
10/15/17	@BAL	36	167	0
10/31/16	MIN	26	153	1
12/10/17	@CIN	23	147	2
9/24/17	PIT	23	140	2
1/1/17	@MIN	23	135	0
11/19/17	DET	15	125	1
12/24/16	WAS	18	119	0
10/9/16	@IND	16	118	0
12/4/16	SF	32	117	3
10/2/16	DET	23	111	0
10/29/17	@NO	23	102	0
11/13/16	@TB	15	100	0



-- NFL Rushing Leaders Since 2016 --

F	₹k.	Player	Tm	Att.	Yards	<u>TDs</u>
1		Ezekiel Elliott	DAL	681	3,200	25
2	<u>.</u>	Todd Gurley II	LAR	686	2,813	28
3	3.	Jordan Howard	CHI	606	2,707	16
4	ŀ.	LeSean McCoy	BUF	582	2,648	19
5).	Melvin Gordon III	LAC	629	2,568	24

-- Howard Career vs. AFC Opponents --

<u>Date</u>	Орр.	Rush	Yds	TDs	Rec.	Yds	<u>TDs</u>
10/9/16	at IND	16	118	0	3	45	1
10/16/16	JAX	15	34	1	2	6	0
11/27/16	TEN	18	84	0	3	43	0
9/24/17	PIT	23	140	2	5	26	0
10/15/17	at BAL	36	167	0	1	9	0
12/10/17	at CIN	23	147	2	1	8	0
12/24/17	CLE	22	44	2	0	0	0
10/14/18	at MIA	14	69	0	0	0	0
Totals		167	803	7	15	137	1

TREVATHAN NAMED NFC DEFENSIVE PLAYER OF THE WEEK IN WEEK 2

LB **DANNY TREVATHAN** was named the NFC Defensive Player of the Week in Week 2 in recognition of his performance in the 24-17 win over the Seahawks. It was Trevathan's first player of the week honor of his career.

Trevathan turned in an outstanding all-around performance to help Chicago to its first win of the season. He recorded the first multi-sack game of his career as he took down Seattle QB Russell Wilson twice. Trevathan finished the night with a team-leading eight tackles, 2.0 sacks for -6 yards, 2 quarterback hurries and a forced fumble late in the game to seal the victory.

As a whole, Trevathan and the Chicago defense sacked Wilson six times on the night and held Seattle out of the end zone for the first 3 quarters of the game.

BEARS SIGN NT GOLDMAN TO FOUR-YEAR EXTENSION

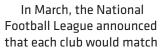
The Chicago Bears re-signed nose tackle **EDDIE GOLDMAN** to a four-year contract extension on Sept. 7. Goldman, a native of Washington D.C., is in his fourth season with the Bears after being selected in the second round (No. 39 overall) of the 2015 NFL Draft out of Florida State, where he was an Associated Press and Sports Illustrated First Team All-American. He has started 35 of 39 games for the Bears since then, including all 15 games in which he played last season.

Goldman's career totals now include 92 tackles, 9.5 sacks, 16 quarterback hurries, 11 tackles for loss and one fumble recovery. As a rookie in 2015, he was named to the PFWA All-Rookie Team after recording 39 tackles and 4.5 sacks.



BEARS BECOME FIRST TEAM TO MAXIMIZE NEW NFL INITIATIVE

The Chicago Bears announced Sept. 18 that players have committed more than \$250,000 to local social justice initiatives, which the organization will match, for a total donation of more than \$500,000. Donation recipients with ties to social justice and an emphasis on education, community/police relations and criminal justice reform are in the final stages of being selected and will be announced at a later date.





player contributions up to \$250,000 annually, for the purposes of establishing a fund to support community improvement, social justice and law enforcement relationships. Bears players are the first team to collectively commit to donating \$250,000 to social justice initiatives. Donations also have the potential to be matched by Bears Care and the NFL Foundation Social Justice Grant.

A social justice committee was formed featuring Sam Acho, Trey Burton, Chase Daniel, Akiem Hicks, Mitchell Trubisky and four front office staff members, including Chairman George H. McCaskey. These players are representative of the whole roster; additional players have also been involved and provided donations. The committee has met with and been in continued discussion with the University of Chicago Crime Lab, which has provided research and resources about areas that need the most assistance.

The player-ownership social justice conversation began initially as a discussion between Acho and Mc-Caskey in September 2017 and evolved into a joint learning experience that took them to the 007th District in Englewood, the Kewanee Life Skills Re-Entry Center, National Museum of African American History and Culture in D.C., Louisiana State Penitentiary, meetings with the Chicago Police Superintendent and more.

CHICAGO'S 2018 JERSEY SCHEDULE





CONNECTIONS

COACHING CONNECTIONS:

- Bears defensive line coach Jay Rodgers, assistant director of player personnel Champ Kelly and defensive backs coach Ed Donatell each worked alongside Patriots offensive coordinator/quarterbacks coach Josh McDaniels when the quartet was in the Denver Broncos organization. Rodgers was a coaching assistant (2009) and defensive quality control coach (2010-11), Kelly an assistant coordinator of professional and college scouting (2008-09) and assistant director of professional personnel (2010-14) and Donatell was a secondary coach (2009-10) while McDaniels served as the club's head coach during the 2009-10 seasons.
- Chicago linebackers coach Glenn Pires coached alongside New England running backs coach Ivan Fears when the two were at Syracuse University. Pires was a defensive line coach during the 1989-90 seasons while Fears tutored wide receivers from 1980-90.
- Bears assistant strength and conditioning coach
 Casey Kramer and Patriots tight ends coach Nick Ca ley crossed paths when the two coached at Auburn
 University. Kramer was a strength and conditioning
 graduate assistant from 2006-08 while Caley was a
 defensive administrative assistant in 2008.

COLLEGE CONNECTIONS:

- Chicago offensive lineman Kyle Long (2012) and New England running back Kenjon Barner (2009-12) teamed up at the University of Oregon for one season.
- Bears wide receiver Javon Wims (2016-17) and line-backers Leonard Floyd (2013-15) and Roquan Smith (2015-17) teamed up alongside Patriots running back Sony Michel (2014-17) during their time at the University of Georgia. Floyd also played across New England offensive lineman David Andrews, who played for the Bulldogs from 2011-14.
- Chicago tight end Trey Burton (2010-13) and defensive lineman Jonathan Bullard (2013-15) played alongside New England offensive lineman Trenton Brown (2013-14) when the trio played at the University of Florida.
- Bears offensive lineman James Daniels (2015-17) and Patriots offensive lineman Cole Croston (2012-16) spent two seasons together at the University of Iowa.
- Chicago kicker Cody Parkey (2010-13) and New England defensive backs Brandon King (2013-14) and Jonathan Jones (2012-15) were each teammates at the University of Auburn.

 Bears fullback Michael Burton (2011-14), defensive back Marcus Cooper (2010-12) and Patriots defensive back Duron Harmon (2009-12) were all teammates at Rutgers University.

ILLINOIS TIES:

- New England tight ends coach Nick Caley was a secondary coach at Eastern Illinois in 2012.
- Patriots defensive line coach Brendan Daly was a tight ends coach at Illinois State in 2004.
- New England offensive lineman Ted Karras played collegiately at the University of Illinois from 2011-15.

FORMER PATRIOTS:

• Chicago defensive lineman Akiem Hicks appeared in 13 games for the Patriots in 2015.

FORMER BEARS

- Patriots running backs coach Ivan Fears was a wide receivers coach in Chicago from 1993-98.
- New England quarterback Brian Hoyer spent the 2016 season of his career with the Bears.

CHICAGO BEARS GAME RELEASE



CHICAGO BEARS 2018 TRANSACTIONS **PLAYER** DATE **TRANSACTION PLAYER** DATE **TRANSACTION** Bryan Witzmann 10/8/2018.....signed Kaleb Johnson 8/11/2018cut Jack Allen 8/5/2018 acquired from waiver Ionathon Mincy 9/27/2018 pract. squad add 8/4/2018cut Iohn Franklin III 9/27/2018cut Jack Allen 9/26/2018..... pract. squad add John Franklin III 7/27/2018..... signed lack Allen **Jonathon Mincy** 9/25/2018.....cut Bunmi Rotimi 7/27/2018......cut Jonathan Anderson 9/24/2018.....cut Malachi Jones 7/27/2018.....signed Eddie Goldman 9/7/2018re-signed Matt Fleming 7/27/2018.....cut Jeremi Hall James Stone 9/3/2018.....pract. squad add 7/23/2018cut Jonathon Mincy 9/3/2018.....pract. squad add Ro'Derrick Hoskins 7/23/2018 signed Ryan Nall 9/2/2018 pract. squad add Cameron Lee 7/21/2018......signed Taquan Mizzell 9/2/2018 pract. squad add Shaq Roland 6/12/2018cut Michael Joseph 9/2/2018 pract. squad add Kasim Edebali 6/7/2018 signed Tyler Bray 9/2/2018 pract. squad add Tyrin Holloway 6/7/2018.....cut Josh Woods A. Anderson Jr. 9/2/2018 pract. squad add 6/7/2018 signed Zach Miller Deion Allen 9/2/2018 pract. squad add 6/5/2018PUPL Josh Woods 9/2/2018 pract. squad add Matt McCants 6/5/2018 signed Hroniss Grasu 9/2/2018cut Zach Miller 6/4/2018re-signed Nick Williams 9/2/2018 signed Matt McCants 6/4/2018cut **Tanner Gentry** 9/2/2018 pract. squad add Mekale McKay 5/30/2018 signed Malachi Jones 9/1/2018cut **Howard Jones** 5/14/2018.....cut Michael Joseph 9/1/2018cut Cameron Lee 5/14/2018.....cut Cre'von LeBlanc Travis Averill 9/1/2018cut 5/14/2018......cut Jonathon Mincy 9/1/2018cut Nyles Morgan 5/14/2018.....cut Taquan Mizzell 9/1/2018cut Matt Fleming 5/14/2018 signed Jordan Morgan 9/1/2018cut John Franklin III 5/14/2018 signed Ryan Nall 9/1/2018cut Tyrin Holloway 5/14/2018 signed Elijah Norris 9/1/2018cut Matt McCants 5/14/2018 signed Will Pericak 9/1/2018cut leremi Hall 5/13/2018 signed 5/11/2018.....signed Colin Thompson 9/1/2018cut Deion Allen 9/1/2018......cut Rvan Winslow 5/11/2018.....signed Iohn Timu Cavon Walker 9/1/2018cut Cavon Walker 5/11/2018......signed Ryan Winslow 9/1/2018cut Andrew Trumbetti 5/11/2018......signed Iosh Woods 9/1/2018cut Kevin Toliver II 5/11/2018......signed Deiondre' Hall 9/1/2018 traded, 2019 cond. 7th-round pick Bunmi Rotimi 5/11/2018......signed Khalil Mack 9/1/2018 .. re-signed 6-year ext. through 2024 Shaq Roland 5/11/2018......signed Tyler Bray 9/1/2018cut Nick Orr 5/11/2018......signed Knile Davis 9/1/2018cut Elijah Norris 5/11/2018..... signed Kasim Edebali 9/1/2018cut A. Anderson 5/11/2018......signed Bennie Fowler Rashard Fant 5/11/2018.....signed 9/1/2018cut John Jenkins Garrett Johnson 5/11/2018..... signed 9/1/2018cut Michael Joseph Matt McCants 9/1/2018cut 5/11/2018.....signed Nick Williams 9/1/2018cut Nyles Morgan 5/11/2018.....signed Garrett Johnson 9/1/2018cut Rvan Nall 5/11/2018..... signed Ro'Derrick Hoskins 9/1/2018.....cut **Kylie Fitts** 5/10/2018 signed/ draft choice Four-year Brandon Greene 9/1/2018cut contract (through 2021) Anthony Miller 5/10/2018 signed/draft choice Four-year Doran Grant 9/1/2018cut Tanner Gentry 9/1/2018cut contract (through 2021) Joel lyiegbuniwe 5/10/2018...... signed/draft choice Four-year John Franklin III 9/1/2018cut Demarcus Ayers 9/1/2018cut contract (through 2021) A. Anderson 9/1/2018cut **lavon Wims** 5/10/2018 signed/draft choice Four-year Dejon Allen 9/1/2018cut contract (through 2021) Khalil Mack 9/1/2018 ... traded w/ picks for 2019 and 2020 **Iames Daniels** 5/10/2018 signed/draft choice Four-year Nick Orr contract (through 2021) 9/1/2018cut 9/1/2018cut **Tanner Carew** Bilal Nichols 5/10/2018 signed/draft choice Four-year Earl Watford 8/28/2018signed contract (through 2021) Earl Watford 8/26/2018cut Jerrell Freeman 5/2/2018retired Nyles Morgan 8/21/2018 signed Kevin White 5/2/2018 team declines option Fifth-year Deiondre' Hall 8/20/2018 suspended 1 game option on rookie contract Marlon Brown **Tanner Carew** 8/16/2018 signed 4/19/2018.....signed Roquan Smith 8/14/2018..signed draft choice 4-year contract Nick Williams 4/19/2018.....signed (5th year option) Mekale McKay 4/19/2018......cut Kaleb Johnson 8/13/2018 signed Bryce Callahan 4/17/2018re-signed Knile Davis 8/11/2018 signed Bennie Fowler 4/16/2018 signed



CHICAGO BEARS 2018 TRANSACTIONS

PLAYER	DATE	TRANSACTION
John Jenkins	4/7/2018	re-signed
Joshua Bellamy	4/4/2018	re-signed
Earl Watford	4/3/2018	signed
B. Cunningham	4/3/2018	re-signed
Patrick Scales	4/3/2018	re-signed
Marcus Cooper	3/27/2018.	re-signed
Sherrick McManis	3/27/2018.	re-signed
John Timu	3/20/2018	re-signed
Kyle Fuller	3/20/2018	Matched Offer Sheet Four-year
		contract (through 2021)
Kyle Fuller	3/16/2018.	signed/offer sheet
Patrick O'Donnell		re-signed
Daniel Brown	3/16/2018.	re-signed
Tyler Bray	3/16/2018.	signed
Aaron Lynch		signed
Bradley Sowell		re-signed
Prince Amukamara	3/14/2018.	re-signed/UFA Three-year
		contract (through 2020)
Sam Acho	3/14/2018.	re-signed/UFA Two-year
		contract (through 2019)
Trey Burton	3/14/2018.	signed/UFA Four-year contract
		(through 2021)
Allen Robinson II	3/14/2018.	signed/UFA Four-year contract
		(through 2021)
Cody Parkey	3/14/2018.	signed/UFA Four-year contract
		(through 2021)
Taylor Gabriel	3/14/2018.	signed/UFA Four-year contract
		(through 2021)
Chase Daniel	3/14/2018.	signed/UFA Two-year contract
6 M III	2 /4 4 /2 04 0	(through 2019)
		Restricted Free Agent
Bryce Callahan		Restricted Free Agent
Josh Bellamy		Restricted Free Agent
Marcus Cooper Mike Glennon		cut
Markus Wheaton		cut
Markus Wheaton Mark Sanchez		cut
		Declared Free Agent
Bradley Sowell Kyle Fuller		re-signed Two-year contract Designated transition player
Willie Young		cut
Quintin Demps		cut
Pernell McPhee		cut
lerrell Freeman		cut
Josh Sitton		team declines option
ווטוווכ וונטו	2/20/2010	team decimes option



TEAM

Won in Overtime:

By BEARS - 10/15/2017 at Baltimore (27-24) By Opp. - 10/14/2018 at Miami (31-28)

Won in Regulation by Scoring Go-Ahead Points in the Last 2 Minutes

By BEARS - 10/11/2015 at Kansas City (18-17, M. Forte 7-yd TD pass from J. Cutler with :18 remaining)

By Opp. – 12/3/2017 vs. San Francisco (15-14, R. Gould 24-yd FG with :04 remaining)

Sent Game to Overtime by Scoring in the Last Two Minutes of Regulation

By BEARS - 10/18/2014 at Detroit (Gould 29-yd FG with :00 remaining; DET won 37-34 in OT)

By Opp. – 10/15/2017 at Baltimore (Campanaro 77 yd. punt return with 1:37 left; Flacco 2-pt pass to Boyle)

Shutout

By BEARS - 11/18/2010 at Miami (16-0) By Opp. - 9/27/2015 at Seattle (26-0)

Did Not Allow Opponent to Score a Touchdown (non-shutout)

By BEARS – 12/24/2017 vs. Cleveland (held CLE to 1 FG; 20-3 CHI)
By Opp. – 11/26/2017 at Philadelphia (held Chicago to 1 FGs; 31-3 PHI)

Won By 20-or-More Points

By BEARS - 9/30/2018 vs. Tampa Bay (38 points; 48-10) By Opp. - 11/26/2017 at Philadelphia (28 points, 31-3)

Won Game After Trailing by 20-or-More Points

By BEARS - 10/16/2006 at Arizona (24-23 after trailing 20-0 and 23-3)

By Opp. – 9/9/2018 at Green Bay (24-23 after trailing 20-0)

Won After Trailing at End of the 1st Quarter

By BEARS - 9/23/2018 at Arizona (16-14 after trailing 14-0) By Opp. - 9/9/2018 at Green Bay (24-23 after trailing 7-0)

Won After Trailing at Halftime

By BEARS - 9/23/2018 at Arizona (16-14 after trailing 14-3) By Opp. - 9/9/2018 at Green Bay (24-23 after trailing 17-0)

Won After Trailing at End of the 3rd Quarter

By BEARS - 9/23/2018 at Arizona (16-14 after trailing 14-13) By Opp. - 10/14/2018 at Miami (31-28 OT after trailing 21-13)

Won After Trailing By 10-Plus Points in 4th Quarter

By BEARS - 10/11/2015 at Kansas City (18-17 after trailing by 11, 17-6) By Opp. - 9/9/2018 at Green Bay (24-23 after trailing 20-3)

Scored 20 or More Points in a Quarter

By BEARS - 10/14/2018 at Miami (21 in 3rd quarter; 31-28 OT MIA) By Opp. - 9/9/2018 at Green Bay (21 in 4th quarter; 24-23 GB)

Scored 30 or More Points in a Half

By BEARS - 9/30/2018 vs. Tampa Bay (38 in 1st half; 48-10 CHI) By Opp. - 11/9/2014 at Green Bay (42 in 1st half; 55-14 GB)

Scored Touchdowns on Offense and Defense

By BEARS – 9/17/2018 vs Seattle (1 offense; 1 defense; 24-17 CHI)
By Opp. – 11/19/2017 vs. Detroit (2 offense; 1 defense; 27-24 DET)

Scored Touchdowns on Offense, Defense and Special Teams

By BEARS – 11/4/2012 at Tennessee (4 offense; 1 defense; 1 special teams; 51-20 CHI) By Opp. – 9/20/2015 vs. Arizona (5 offense; 1 defense; 1 special teams; 48-23 ARZ)

Won on Monday Night Football

By BEARS - 9/17/2018 vs. Seattle (24-17 on ESPN's Monday Night Football)
By Opp. - 10/9/2017 vs. Minnesota (20-17 on ESPN's Monday Night Football)



Won on Sunday Night Football

By BEARS - 9/14/2014 at San Francisco (28-20 on NBC's Sunday Night Football)
By Opp. - 9/9/2018 at Green Bay (24-23 on NBC's Sunday Night Football)

Won on Thursday Night Football

By BEARS – 11/26/2015 at Green Bay (17-13 CHI on NBC's Thursday Night Football)
By Opp. – 9/28/2017 at Green Bay (35-14 on CBS/NFLN's Thursday Night Football)

No Turnovers

By BEARS - 9/30/2018 vs. Tampa Bay (CHI, 48-10) By Opp. - 12/31/2017 at Minnesota (MIN, 23-10)

OFFENSE

Touchdown Scored on First Offensive Possession to Start Game

By BEARS - 9/30/2018 vs. Tampa Bay (T. Burton 39-yd TD catch from M. Trubisky; 48-10 CHI)
By Opp. - 9/23/2018 at Arizona (R. Seals-Jones 35-yd pass from S. Bradford; 16-14 CHI)

Touchdown Scored on First Offensive Possession of 2nd Half

By BEARS – 10/14/2018 at Miami (T. Burton 9-yd TD catch from M. Trubisky; 31-28 OT MIA) By Opp. – 10/9/2017 vs. Minnesota (K. Rudolph 13-yd pass from Keenum; 20-17 MIN)

No Sacks Allowed

By BEARS – 11/27/2016 vs. Tennessee By Opp. – 10/14/2018 at Miami

No Turnovers and No Sacks Allowed

By BEARS – 10/10/2013 vs. N.Y. Giants By Opp. – 12/24/2016 vs. Washington

Successful Two-Point Conversion

By BEARS - 10/9/2017 vs. Minnesota (Trubisky run on pitch from Z. Miller)

By Opp. - 10/14/2018 at Miami (Osweiler pass to Stills)

Failed Two-Point Conversion

By BEARS - 10/29/2017 at New Orleans (pass failed) By Opp. - 12/29/2013 vs. Green Bay (pass failed)

500-or-More Total Net Yards of Offense

By BEARS - 10/9/2016 at Indianapolis (522; 125 rushing, 397 passing)
By Opp. - 10/18/2018 at Miami (541; 161 rushing, 380 passing)

400-or-More Total Net Yards of Offense

By BEARS - 9/30/2018 vs. Tampa Bay (483; 139 rushing, 344 passing)
By Opp. - 11/26/2017 at Philadelphia (420; 176 rushing, 244 passing)

300-or-More Net Rushing Yards by Team

By BEARS – 9/9/1984 vs. Denver (302 yds on 50 carries, 2 TDs)
By Opp. – 10/14/2007 vs. Minnesota (311 yds on 43 carries, 3 TDs)

200-or-More Net Rushing Yards by Team

By BEARS - 12/10/2017 at Cincinnati (232 yards on 38 carries, 3 TDs)
By Opp. - 12/24/2016 vs. Washington (208 yards on 35 carries, 4 TDs)

Individual 200-Yard Rushing Game

By BEARS - 10/2/2011 vs. Carolina (Matt Forte, 205 yds on 25 carries, 1 TD)
By Opp. - 12/1/2013 at Minnesota (Adrian Peterson, 211 yds on 35 carries, 0 TD)

Individual 150-Yard Rushing Game

By BEARS – 10/15/2017 at Baltimore (Jordan Howard, 167 yds on 36 carries, 0 TD)
By Opp. – 12/18/2016 vs. Green Bay (Ty Montgomery, 162 yds on 16 carries, 2 TDs)

Individual 100-Yard Rushing Game

By BEARS - 12/10/2017 at Cincinnati (Jordan Howard, 147 yds on 23 carries, 2 TDs)

By Opp. – 10/18/2018 at Miami (Frank Gore, 101 yds on 15 carries, 0 TD)



Two 100-Yard Rushers in the Same Game

By BEARS – 11/10/1985 vs. Detroit (207 total; Walter Payton - 105, Matt Suhey - 102)
By Opp. – 12/22/2013 at Philadelphia (248 total; LeSean McCoy - 133, Bryce Brown - 115)

Consecutive 100-Yard Rushing Games

By BEARS - 12/24/2016 vs. WAS & 1/1/2017 at MIN (Jordan Howard; 119 vs. WAS, 135 at MIN)
By Opp. - 12/1/2013 at MIN & 12/9/2013 vs. DAL (A. Peterson, MIN - 211; D. Murray, DAL - 146)

Combined 200-Yards Rushing by Two Players (Non 200-Yard rusher, top 2 rushers)

By BEARS – 12/10/2017 at Cincinnati (227 total; Jordan Howard - 147 and Tarik Cohen - 80) By Opp. – 12/18/2016 vs. Green Bay (207 total; Ty Montgomery - 162, C. Michael - 45)

60 Team Rushing Attempts

By BEARS - 11/8/1981 at Kansas City (61 for 201 yards, 0 TDs)

By Opp. – Never

50 Team Rushing Attempts

By BEARS - 10/15/2017 at Baltimore (54 for 231 yards, 0 TDs)
By Opp. - 10/30/1988 at New England (54 for 185 yards, 0 TDs)

40 Team Rushing Attempts

By BEARS - 12/4/2016 vs. San Francisco (40 for 142 yards, 3 TDs)

By Opp. - 9/25/2016 at Dallas (41 for 199 yards, 3 TDs)

Individual 40 Rushing Attempts

By BEARS - 11/20/1977 vs. Minnesota (Walter Payton, 40 for 275 yards, 1 TD)

By Opp. – Never

Individual 30 Rushing Attempts

By BEARS – 10/15/2017 at Baltimore (Jordan Howard, 36 for 167 yards, 0 TDs) By Opp. – 9/25/2016 at Dallas (Ezekiel Elliott, 30 for 140 yards, 0 TDs)

Individual 20 Rushing Attempts

By BEARS - 9/23/2018 at Arizona (Jordan Howard, 24 for 61 yds, 1 TD)

By Opp. – 12/31/2017 at Minnesota (Latavius Murray, 20 for 111 yds, 2 TDs)

Rushing Play of 75-Plus Yards

By BEARS – 11/27/1988 vs. Green Bay (Neal Anderson, 80-yard TD run) By Opp. – 11/4/2012 at Tennessee (Chris Johnson, 80-yard TD run)

Rushing Play of 50-Plus Yards

By BEARS – 11/19/2017 vs. Detroit (Jordan Howard, 50-yard run)
By Opp. – 10/9/2017 vs. Minnesota (J. McKinnon, 58-yard TD run)

Rushing Play of 25-Plus Yards

By BEARS - 9/30/2018 vs. Tampa Bay (Mitch Trubisky, 26-yard run)

By Opp. – 10/18/2018 at Miami (Frank Gore, 32-yard run)

3-Plus Rushing Touchdowns by Team

By BEARS - 12/24/2017 vs. Cleveland (3, J. Howard - 2, M. Trubisky - 1)

By Opp. – 12/24/2016 vs. Washington (4, K. Cousins - 2, M. Brown - 1, C. Thompson - 1)

3-Plus Rushing Touchdowns by Individual

By BEARS - 12/4/2016 vs. San Francisco (Jordan Howard, 3)

By Opp. - 10/20/2013 at Washington (Roy Helu, 3)

2-Plus Rushing Touchdowns by Individual

By BEARS – 12/24/2017 vs. Cleveland (Jordan Howard, 2 TDs) By Opp. – 12/31/2017 at Minnesota (Latavius Murray, 2 TDs)

400 Gross Yards Passing by Team

By BEARS - 11/14/1999 vs. Minnesota (422; 34 of 48, 3 TDs, 1 INT) By Opp. - 10/18/2015 at Detroit (405; 27 of 42, 4 TDs, 1 INT)



300 Gross Yards Passing by Team

By BEARS - 10/18/2018 at Miami (316; 22 of 31, 3 TD, 1 INT) By Opp. - 10/18/2018 at Miami (380; 28 of 44, 3 TD, 2 INT)

400 Yards Passing by Individual

By BEARS - 11/14/1999 vs. Minnesota (Jim Miller - 422; 34 of 48, 3 TDs, 1 INT) By Opp. - 10/18/2015 at Detroit (Matthew Stafford - 405; 27 of 42, 4 TDs, 1 INT)

300 Yards Passing by Individual

By BEARS – 10/18/2018 at Miami (Mitchell Trubisky - 316; 22 of 31, 3 TD, 1 INT) By Opp. – 10/18/2018 at Miami (Brock Osweiler - 380; 28 of 44, 3 TD, 2 INT)

Consecutive 300 Yards Passing by Individual

By BEARS - 9/30/2018 vs. TB & 10/14/2018 at MIA (M. Trubisky - 354 vs. TB, 316 at MIA)
By Opp. - 11/23/2014 vs. TB & 11/27/14 at DET (J. McCown 341 vs. TB, M. Stafford 390 at DET)

60-Plus Passing Attempts by Individual

By BEARS – 11/16/1997 vs. NY Jets (Erik Kramer - 60; 32 of 60, 354 yards, 2 TDs, 3 INT)

By Opp. – 11/13/2011 vs. Detroit (Matthew Stafford - 63; 33 of 63, 329 yards, 1 TD, 4 INT)

50-Plus Passing Attempts by Individual

By BEARS - 11/27/2016 vs. Tennessee (Matt Barkley - 40; 24 of 40, 323 yards, 2 TDs, 5 INT) By Opp. - 10/20/2016 at Green Bay (Aaron Rodgers - 56; 39 of 56, 326 yards, 3 TDs, 0 INT)

40-Plus Passing Attempts by Individual

By BEARS - 12/16/2017 at Detroit (Mitchell Trubisky - 41; 31 of 46, 314 yards 1 TD, 3 INT)

By Opp. - 10/18/2018 at Miami (Brock Osweiler - 41; 28 of 44, 3 TD, 2 INT)

30-Plus Passing Completions by Individual

By BEARS – 12/16/2017 at Detroit (Mitchell Trubisky - 31; 31 of 46, 314 yards 1 TD, 3 INT)
By Opp. – 10/20/2016 at Green Bay (Aaron Rodgers - 39; 39 of 56, 326 yards, 3 TDs, 0 INT)

25-Plus Passing Completions by Individual

By BEARS - 9/17/2018 vs. Seattle (Mitchell Trubisky - 25; 25 of 34, 200 yards, 2 TD, 2 INT)

By Opp. - 10/18/2018 at Miami (Brock Osweiler - 28; 28 of 44, 3 TD, 2 INT)

6-Or-More Passing Touchdowns by Individual

By BEARS - 9/30/18 vs. Tampa Bay (Mitchell Trubisky - 354; 19 of 26, 6 TD, 0 INT) By Opp. - 11/09/2014 at Green Bay (Aaron Rodgers - 18 of 27, 6 TD, 0 INT)

5-Or-More Passing Touchdowns by Individual

By BEARS - 9/30/18 vs. Tampa Bay (Mitchell Trubisky - 354; 19 of 26, 6 TD, 0 INT)
By Opp. - 11/09/2014 at Green Bay (Aaron Rodgers - 18 of 27, 6 TD, 0 INT)

4-Or-More Passing Touchdowns by Individual

By BEARS - 9/30/18 vs. Tampa Bay (Mitchell Trubisky - 354; 19 of 26, 6 TD, 0 INT)
By Opp. - 9/28/2017 at Green Bay (Aaron Rodgers - 4; 18 of 26, 179 yards, 4 TDs, 0 INT)

10-Or-More Receptions by Indivdual

By BEARS - 9/17/2018 vs. Seattle (Allen Robinson, 10 receptions, 83 yards, 0 TD)
By Opp. - 11/26/2017 at Philadelphia (Zach Ertz, 10 receptions, 103 yards, 1 TD)

200-Plus Receiving Yards by Indivdual

By BEARS – 12/1/2013 at Minnesota (Alshon Jeffery, 245 yards, 12 receptions, 2 TD)
By Opp. – 12/17/2000 at San Francisco (Terrell Owens, 283 yards, 20 receptions, 1 TD)

150-Plus Receiving Yards by Indivdual

By BEARS – 11/9/2015 at San Diego (Alshon Jeffery, 151 yards, 10 receptions 0 TD) By Opp. – 10/18/2018 at Miami (Albert Wilson, 155 yards, 6 receptions, 2 TD)

100-Plus Receiving Yards by Indivdual

By BEARS – 10/18/2018 at Miami (Taylor Gabriel, 5 rec., 110 yds, 0 TD) By Opp. – 9/30/2018 vs. Tampa Bay (DeSean Jackson, 5 rec., 112 yds)



Two 100-Yard Receivers

By BEARS - 9/30/2018 vs. Tampa Bay (Tarik Cohen, 121 yards and Taylor Gabriel, 104 yards)
By Opp. - 11/23/2014 vs. Tampa Bay (Vincent Jackson 117 yards and Louis Murphy 113 yards)

Three 100-Yard Receivers

By BEARS - Never

By Opp. – 12/26/1982 at L.A. Rams (George Farmer 183, Preston Dennard 122 and Wendell Tyler 102)

Consecutive 100 Yards Receiving by Individual

By BEARS - 9/30/2018 vs. TB & 10/14/2018 at MIA (T. Gabriel 104 vs. TB, 110 at MIA)

By Opp. – 12/18/2016 vs. GB, 12/24/2016 vs. WAS & 1/1/17 at MIN (J. Nelson 124 vs. GB; D. Jackson

114 vs. WAS; K. Rudolph 117 at MIN)

Pass Play of 80-Plus Yards

By BEARS – 11/15/2015 at St. Louis (Jay Cutler to Jeremy Langford, 83 yards, TD)
By Opp. – 9/10/2017 vs. Atlanta (Matt Ryan to Austin Hooper, 88 yards, TD)

Pass Play of 60-Plus Yards

By BEARS – 10/22/2017 vs. Carolina (Mitchell Trubisky to Tarik Cohen, 70 yards)
By Opp. – 10/14/2018 at Miami (Brock Osweiler to Albert Wilson, 75 yards/TD)

Pass Play of 40-Plus Yards

By BEARS – 10/14/2018 at Miami (Mitchell Trubisky to Tarik Cohen, 50 yards)

By Opp. – 10/14/2018 at Miami (Brock Osweiler to Albert Wilson, 43 yards/TD)

Offensive Lineman Caught a Pass

By BEARS - 12/1/2013 at Minnesota (Josh McCown to Kyle Long, -1 yard)

By Opp. – 11/16/2003 vs. St. Louis (Marc Bulger to Adam Timmerman, -7 yards)

Offensive Lineman Scored a Touchdown

By BEARS - 12/25/2011 at Green Bay, Edwin Williams (fumble recovery in end zone)

By Opp. – 11/16/1969 at Atlanta, Mal Snider (48-yard kickoff return)

Quarterback Caught a Pass

By Bears – 1/1/2017 at Minnesota (Matt Barkley from Cameron Meredith, 2 yards, TD)

By Opp. – 12/16/2012 vs. Green Bay (Aaron Rodgers from Rodgers, -1 yard)

Running Back Threw a Touchdown Pass

By Bears – 10/15/2017 at Baltimore (T. Cohen to Z. Miller from, 21 yards)

By Opp. – Unknown

Wide Receiver Threw a Touchdown Pass

By Bears - 1/1/2017 at Minnesota (Cameron Meredith to Matt Barkley, 2 yards)

By Opp. – Unknown

Punter Threw a Touchdown Pass

By Bears – 10/8/2017 vs. Minnesota (P. O'Donnell to B. Cunningham, 38 yards)

By Opp. – Unknown

3-Plus Receiving Touchdowns by Individual

By BEARS - 9/14/2014 at San Francisco (Brandon Marshall, 3)

By Opp. - 9/20/2015 vs. Arizona (Larry Fitzgerald, 3)

2-Plus Receiving Touchdowns by Individual

By BEARS - 9/30/2018 vs. Tampa Bay (Taylor Gabriel, 2) By Opp. - 10/14/2018 at Miami (Albert Wilson, 2)



DEFENSE

Held Opponent Under 150 Total Net Yards

By BEARS - 10/10/2010 at Carolina (147 total; 85 rushing & 62 passing) By Opp. 12/3/2017 vs. San Francisco (147 total; 62 rushing & 85 passing)

Held Opponent Under 100 Total Net Yards

By BEARS 11/26/1978 vs. Tampa Bay (92 total; 99 rushing & -7 passing) By Opp. 12/27/1992 at Dallas (92 total; 28 rushing & 64 passing)

Held Opponent Under 50 Net Rushing Yards

By BEARS - 10/12/2014 at Atlanta (42) By Opp. 12/31/2017 at Minnesota (30)

Held Opponent Under 25 Net Rushing Yards

By BEARS - 9/12/2010 vs. Detroit (20) Ву Орр. - 11/26/2017 at Philadelphia (6)

Held Opponent Under 100 Net Passing Yards

By BEARS - 12/4/2016 vs. San Francisco (6) By Opp. 12/3/2017 vs. San Francisco (85)

Held Opponent Under 50 Net Passing Yards

By BEARS - 12/4/2016 vs. San Francisco (6) - 9/27/2015 at Seattle (48) By Opp.

Held Opponent Under 100 Gross Passing Yards

By BEARS - 12/4/2016 vs. San Francisco (39) - 9/27/2015 at Seattle (63) By Opp.

Held Opponent Under 50 Gross Passing Yards

By BEARS - 12/4/2016 vs. San Francisco (39) By Opp. 12/3/2006 vs. Minnesota (34)

8-Plus Takeaways by Team

By BEARS - 9/2/1984 vs. Tampa Bay (8; 6 INTs, 2 FRs; CHI 34-14) 10/11/1998 at Arizona (8; 4 INTs, 4 FRs; ARZ 20-7) By Opp.

7-Plus Takeaways by Team

By BEARS - 9/17/1995 at Tampa Bay (7; 4 INTs, 3 FRs; CHI 25-6) Ву Орр. 10/11/1998 at Arizona (8; 4 INTs, 4 FRs; ARZ 20-7)

6-Plus Takeaways by Team

By BEARS – 11/13/2011 vs. Detroit (6; 4 INTs, 2 FRs; CHI 37-13)

- 10/24/2010 vs. Washington (6; 4 INTs, 2 FRs; WAS 17-14) By Opp.

5-Plus Interceptions by Team

By BEARS - 10/01/2012 at Dallas (5; CHI 34-18) By Opp. - 12/24/2016 vs. Washington (5; WAS 41-21)

4-Plus Interceptions by Team

By BEARS - 10/01/2012 at Dallas (5; CHI 34-18)

- 12/24/2016 vs. Washington (5; WAS 41-21) By Opp.

2-Plus Interceptions by Individual

By BEARS - 10/14/2018 at Miami (Kyle Fuller, 2) - 9/17/2018 vs. Seattle (Shaquill Griffin, 2) By Opp.

2-Plus Opponent Fumble Recoveries by Individual

By BEARS - 12/27/2015 at Tampa Bay (John Timu, 2)

By Opp. - Unknown

Intercepted Pass Returned for a Touchdown

By BEARS - 9/17/2018 vs. Seattle (Prince Amukamara, 49 yards) 9/17/2017 at Tampa Bay (Robert McClain, 47 yards) By Opp.

21



Opponent Fumble Returned for a Touchdown

By BEARS – 10/22/2017 vs. Carolina (Eddie Jackson, 75 yards) By Opp. – 11/19/2017 vs. Detroit (D.J. Hayden, 27 yards)

Defensive Lineman Scored a Touchdown

By BEARS – 11/17/2013 vs. Baltimore (David Bass, 24-yard interception return)
By Opp. – 11/1/2017 at Minnesota (Everson Griffen, 20-yard fumble return)

Linebacker Scored a Touchdown

By BEARS - 9/9/2018 at Green Bay (Khalil Mack, 27-yard INT return)

By Opp. – 10/11/2015 at Kansas City (Ramik Wilson, fumble recovered in end zone)

Defensive Back Scored a Touchdown

By BEARS - 9/17/2018 vs. Seattle (Prince Amukamara, 49-yard INT return) By Opp. - 11/19/2017 vs. Detroit (D.J. Hayden, 27-yard fumble return)

Safety

By Bears – 10/9/2017 vs. Minnesota (Leonard Floyd sacks Sam Bradford in end zone)
By Opp. – 12/31/2017 at Minnesota (Penalty on M.Trubisky enforced in end zone)

8-Plus Sacks by Team

By BEARS - 11/20/2005 vs. Carolina (8; CHI 13-3) By Opp. - 10/3/2010 at N.Y. Giants (10; NYG 17-3)

7-Plus Sacks by Team

By BEARS – 11/20/2005 vs. Carolina (8; CHI 13-3) By Opp. – 12/15/2014 vs. New Orleans (7; NO 31-15)

3-Plus Sacks by Individual

By BEARS - 10/9/2016 at Indianapolis (Willie Young, 3) By Opp. - 11/12/2017 vs. Green Bay (Nick Perry, 3)

2-Plus Sacks by Individual

By BEARS - 9/23/2018 at Arizona (Khalil Mack, 2.0)
By Opp. - 9/10/2017 vs. Atlanta (Brooks Reed, 2.0)

SPECIAL TEAMS

Blocked Extra Point

By BEARS – 12/6/2015 vs. San Francisco (Eddie Goldman, Phil Dawson was the kicker)
By Opp. – 12/24/2017 vs. Cleveland (Carl Nassib, Mike Nugent was the kicker)

Blocked Field Goal

By BEARS – 9/24/2017 vs. Pittsburgh (Sherrick McManis blocks Chris Boswell's 35-yard attempt)
By Opp. – 12/24/2016 vs. Washington (Preston Smith blocks Connor Barth's 22-yard attempt)

Blocked Field Goal for TD

By BEARS - 10/1/1978 vs. Oakland (Mike Spivey 71-yard return; blocked by Virgil Livers)
By Opp. - 12/23/2012 at Arizona (Justin Bethel 82-yard return; blocked by Adrian Wilson)

Blocked Punt

By BEARS – 11/4/2012 at Tennessee (Sherrick McManis blocked Brett Kern's punt)

By Opp. – 12/27/2015 at Tampa Bay (Jeremiah George blocked Pat O'Donnell's punt)

Blocked Punt for TD

By BEARS – 11/4/2012 at Tennessee (Corey Wootton 5-yard return; blocked by Sherrick McManis) By Opp. – 9/14/1987 vs. N.Y. Giants (Tom Flynn recovered in end zone; blocked by Eric Howard)

Fake Field Goal for TD

By BEARS – 12/1/2002 at Green Bay (Brad Maynard 12-yard pass to Dustin Lyman)

By Opp. – 9/13/2012 at Green Bay (Tim Masthay 27-yard pass to Tom Crabtree)

Fake Punt for TD

By BEARS - 10/9/2017 vs. Minnesota (P. O'Donnell 38-yard pass to B. Cunningham)

By Opp. – Unknown



Missed Extra Point (kick not blocked)

By BEARS - 12/10/202017 at Cincinnati (Mike Nugent, hit upright)

By Opp. – 9/17/2017 at Tampa Bay (Nick Folk, wide left)

Missed Field Goal Returned

By BEARS - 11/12/2006 at N.Y. Giants (Devin Hester, 108-yard TD)

By Opp. – 11/8/2009 vs. Arizona (Antrel Rolle, 59 yards)

Muff Recovered for TD

By BEARS - 10/19/2008 vs. Minnesota (Zackary Bowman, muffed punt recovered in end zone)

By Opp. – Never

Punt Returned for TD

By BEARS – 12/31/2017 at Minnesota (Callahan, 59 yards) By Opp. – 10/15/2017 at Baltimore (Campanaro, 77 yards)

100 or More Punt Return Yards by Individual

By BEARS - 11/13/2011 vs. Detroit (Devin Hester, 122 yards, TD on 3 returns)
By Opp. - 10/15/2017 at Baltimore (Campanaro, 132 yards, TD on 2 returns)

Kickoff Returned for TD

By BEARS – 11/9/2014 at Green Bay (Chris Williams, 101 yards)
By Opp. – 10/15/2017 at Baltimore (B. Rainey, 96 yards)

150 or More Kickoff Return Yards by Individual

By BEARS - 12/20/2015 at Minnesota (Deonte Thompson, 153 yards on 5 returns)

By Opp. – 10/15/2017 at Baltimore (B. Rainey, 191 yards on 5 returns)

Recovered Own Onside Kick

By BEARS – 11/27/2016 vs. Tennessee (Adrian Amos recovered Connor Barth kick)

By Opp. – 12/4/2013 at Green Bay (Jamari Lattimore recovered Mason Crosby kick)

5 Field Goals Made

By BEARS - 10/20/1968 at Philadelphia (Mac Percival, 5 for 5) By Opp. - 12/3/2017 vs. San Francisco (Robbie Gould, 5 for 5)

4 Field Goals Made

By BEARS - 12/27/2015 at Tampa Bay (Robbie Gould, 4 of 4) By Opp. - 9/27/2015 at Seattle (Steven Hauschka, 4 for 4)

3 Field Goals Made

By BEARS – 9/23/2018 at Arizona (C. Parkey 3 for 4) By Opp. – 10/15/2017 at Baltimore (J. Tucker 3 for 3)

FG Made of 50-or-More Yards

By BEARS – 9/30/2018 vs. Tampa Bay (Cody Parkey, 50 yards)
By Opp. – 9/17/2018 vs. Seattle (Sebastian Janikowski, 56 yards)





RYAN PACE GENERAL MANAGER

Ryan Pace is in his fourth season as general manager of the Chicago Bears. He is the sixth general manager in franchise history after being hired on January 8, 2015. The Bears announced a three-year contract extension for Pace on January 1, 2018, keeping him with the club through 2021.

Following the 2017 season, Pace decided to take the team in a different direction and sought to find the right head coach to lead the Bears into the future. On January 8, 2018, Pace announced Matt Nagy as the Bears 16th head coach in franchise history.

With Nagy in place, Pace used all avenues available to help bolster a young roster. Pace and thr Bears made a splash on the first day of free agency, signing wide receivers Allen Robinson II and Taylor Gabriel, tight end Trey Burton and kicker Cody Parkey. Pace also awarded Sam Acho, Prince Amukamara and Kyle Fuller with multi-year extensions for their performances on the field in 2017. In the 2018 NFL Draft, Pace selected

linebackers Roquan Smith (round 1, 8th overall), Joel lyiegbuniwe (round 4, 115th overall) and Kylie Fitts (round 6, 181st overall), offensive lineman James Daniels (round 2, 39th overall), wide receivers Anthony Miller (round 2, 51st overall) and Javon Wims (round 7, 224th overall) and defensive lineman Bilal Nichols (round 5, 145th overall).

In 2017, Pace continued his track record of drafting rookies who make an immediate impact on the team. QB Mitchell Trubisky (No. 2 overall) set Bears rookie records for passing yards (2,193) and completions (196). He also rushed for 248 yards and two touchdowns and averaged 182.8 passing yards per game while completing 59.4 percent of his throws. RB Tarik Cohen became the first NFL rookie since Gale Sayers (1965) to score touchdowns via rushing, receiving, passing and punt return in a single season. He also tallied the third most receptions (53) by a Bears rookie in club history. DB Eddie Jackson finished the season with two interceptions and became the first player in NFL history to return both a fumble recovery and an interception for 75+ yard touchdowns in a single game (vs. CAR, 10/22/17). TE Adam Shaheen led the Bears in receiving touchdowns in 2017 with three.

After a stellar rookie season in 2016, RB Jordan Howard continued to have success on the ground, becoming the first player in franchise history to rush for over 1,000 yards in each of his first two NFL seasons (1,313 in 2016 & 1,122 in 2017) and also became the fastest player in Bears history to rush for 2,000 yards (24 games), besting Walter Payton's previous mark of 26.

Defensive lineman Akiem Hicks, a key 2016 free agent acquisition, earned a four-year contract extension in September 2017 after tallying a then career-high 7.0 sacks in 2016. Hicks topped that mark in 2017 posting 8.5 sacks.

In 2016, Chicago's draft class tallied 3,390 offensive/defensive snaps, which ranked fourth in the NFL (CLE – 4,339; TEN – 3,512; IND – 3,509). Leading the way for the rookie class was Howard, who set a new Bears rookie record with 1,313 yards on the ground, and LB Leonard Floyd, who posted the third most sacks by a rookie in team history (7.0) despite missing four games due to injury.

In Paces first two seasons as Bears GM, five Bears were selected to the PFWA's All-Rookie team (Adrian Amos, Floyd, Eddie Goldman, Cody Whitehair and Howard), tied for the most in the NFL in that time frame.

In his first season overseeing Chicago's roster, Pace was tasked with turning over a roster that ranked as one of the oldest in the NFL (average 27 years, 39 days old). He trimmed that average to just over 25-years old in two seasons. The Bears fielded a competitive team, improving by one game over their previous year's record, despite the youth movement. The 2015 Bears were involved in 11 games decided by one score (5-6 record in those games) despite leading the NFL with nine rookie starters (three on offense, six on defense). The Bears defense improved from 30th in 2014 (377.1 yards per game) to 14th in 2015 (345.1 ypg) despite starting a league-most six rookie starters who combined for 41 starts, second most to the Saints 44 defensive rookie starts. Pace accomplished the task with just six draft picks, two of which were utilized on the defensive side of the ball (Goldman, 12 starts and Amos, 16 starts).

Pace joined the Bears after spending 14 seasons (2001-14) as a member of the Saints organization, including 13 in the player personnel department. He spent the last two seasons (2013-14) with the Saints as director of player personnel. In that role, Pace helped manage the team's college and pro scouting operations including all facets of scouting and evaluation of college and pro prospects along with New Orleans' roster.

Pace spent six seasons as the club's director of pro scouting (2007-12), which included overseeing the club's pro scouting staff. His duties involved recommending player acquisitions by evaluating the Saints roster and potential NFL free agents, monitoring all NFL transactions, researching possible trade opportunities, assessing player talent from other professional leagues and directing the advance scouting of future opponents. He also helped the Saints prepare for the NFL Draft following the regular season by assisting in the evaluation of top college prospects.



The Flower Mound, Texas native got his start in New Orleans' player personnel department as a scouting assistant in 2002, a role he held for two years before working as a pro scout from 2004-06. During that time he evaluated free agents and collegiate players entering the NFL Draft as well as scouted upcoming opponents. He joined the Saints in 2001 supporting the coordination of all game day, training camp and stadium operations.

Over Pace's 13 seasons in the New Orleans personnel department (2002-14), the Saints compiled a 115-93 (.553) record. Since 2006, the Saints reached the playoffs five times, won three division titles, played in two NFC Championship games (2006 and 2009) and won the franchise's first Super Bowl title (Super Bowl XLIV). The Saints pro scouting department helped build a Super Bowl championship club by using all avenues at their disposal: signing free agents QB Drew Brees, FB Heath Evans, LB Scott Fujita, CB Randall Gay, C Jonathan Goodwin, CB Jabari Greer, WR Lance Moore and DE Anthony Hargrove and trading for TE Jeremy Shockey, LB Jonathan Vilma, LB Scott Shanle and TE David Thomas. Pace has also worked to acquire players such as NT Brodrick Bunkley, G Ben Grubbs, LBs Curtis Lofton, RB Darren Sproles. Over his last two seasons with the Saints their draft classes included regular starters LT Terron Armstead (2013, third round), WR Brandin Cooks (2014, first round), S Kenny Vaccaro (2013, first round) and WR Kenny Stills (2013, fifth round).

In 2008, he was selected by the club to attend the NFL's Stanford Business School's Executive Education Program for Managers. He was a part of the franchise in 2005 while the club dealt with immense adversity having to guide itself through several moves in base operations in the wake of Hurricane Katrina.

Pace played collegiately as a defensive end at Eastern Illinois (1995-99), serving as team captain as a senior, graduating with a bachelor's degree in marketing.

Pace and his wife, Stephanie, have a daughter, Cardyn.

BEARS DRAFT PICKS UNDER RYAN PACE

2018

- 1. Roquan Smith; LB, Georgia
- 2. James Daniels; OL, Iowa
- 2. Anthony Miller; WR, Memphis
- 4. Joel lyiegbuniwe; LB, Western Kentucky
- 5. Bilal Nichols; DL, Delaware
- 6. Kylie Fitts; LB, Utah
- 7. Javon Wims; WR, Georgia

2017

- 1. Mitchell Trubisky; QB, North Carolina
- 2. Adam Shaheen; TE, Ashland
- 4. Eddie Jackson; DB, Alabama
- 4. Tarik Cohen; RB, North Carolina A&T
- 5. Jordan Morgan; OL, Kutztown, Pa.

2016

- 1. Leonard Floyd; LB, Georgia
- 2. Cody Whitehair; G, Kansas State
- 3. Jonathan Bullard; DE, Florida
- 4. Nick Kwiatkoski; LB, West Virginia
- 4. Deon Bush; CB, Miami (Fla.)
- 4. Deiondre' Hall; CB, Northern Iowa
- 5. Jordan Howard; RB, Indiana
- 6. DeAndre Houston-Carson; S, William & Mary
- 7. Daniel Braverman; WR, Western Michigan

2015

- 1. Kevin White; WR, West Virginia
- 2. Eddie Goldman; DT, Florida State
- 3. Hroniss Grasu; C, Oregon
- 4. Jeremy Langford; RB, Michigan State
- 5. Adrian Amos; S, Penn State
- 6. Tayo Fabuluje; G, TCU



Bears general manager Ryan Pace (right) with Director of College Scouting Mark Sadowski.



MATT NAGY HEAD COACH

Matt Nagy is in his first season with the Chicago Bears after being named the 16th head coach in franchise history on January 8th, 2018.

Nagy owns 10 seasons of NFL coaching experience, all under head coach Andy Reid with the Philadelphia Eagles and Kansas City Chiefs.

In 2017, Nagy completed his fifth season in Kansas City and his first as offensive coordinator. He was promoted to OC following the 2016 season after serving as co-offensive coordinator with Brad Childress. Prior to that, Nagy spent three seasons as the Chiefs QBs coach.

In his first season as offensive coordinator in 2017, Nagy guided a Chiefs offense that ranked No. 5 in the NFL in total offense with 375.4 yards per game en route to a 10-6 record and an AFC West Division championship. The Chiefs also finished sixth in the NFL in points per game (25.9), seventh in passing yards (256.5), ninth in rushing (118.9) and led the NFL with the fewest give-aways (8). The Chiefs also were one of the most explo-



sive offenses in 2017, tying for fifth in the NFL with 69 plays from scrimmage of 20 or more yards.

Quarterback Alex Smith finished the 2017 regular season fourth in the AFC in passing with 4,042 yards to go along with 26 touchdowns – both career highs – and only five interceptions. Also under Nagy's tutelage, rookie running back Kareem Hunt led the NFL in rushing with 1,327 yards and eight touchdowns and tied for first in the NFL with 12 rushes of 20 or more yards, earning Pro Bowl honors in the process. Travis Kelce also earned Pro Bowl honors, leading all NFL tight ends with 83 receptions and finishing second among tight ends with 1,038 yards and eight touchdowns. Nine of his 83 grabs went for at least 25 yards, second most in the league behind only New England's Rob Gronkowski (11). Additionally, wide receiver Tyreek Hill ranked seventh in the NFL with 1,183 yards to go along with seven touchdowns and tied for third with 15 receptions of 25 or more yards – trailing only Pittsburgh's Antonio Brown (16) and Houston's DeAndre Hopkins (17).

In his five seasons with the Chiefs, Nagy worked closely with Smith, who owned a 65.1 completion percentage in the five seasons working with Nagy, ranking first among all Chiefs QBs with at least 700 passing attempts.

In 2016, Nagy helped the Chiefs to a 12-4 regular-season record, the club's first AFC West title since 2010, the No. 2 overall seed in the AFC and a first-round bye. Overall, Nagy helped the Chiefs to the postseason four times in his five seasons with the club.

In his first year with the Chiefs, Nagy worked with Smith in a season that brought him five 100.0-plus quarter-back ratings, one of which was a perfect rating of 158.3 at Oakland. Focusing on ball protection, he coached Smith to an AFC-low seven interceptions with a minimum of 300 attempts and a 1.4 interception percentage, also the lowest in the AFC. Smith's interception percentage in the 2013 season has him solidified as the third-best single-season mark in franchise history. Smith also earned his first Pro Bowl selection following his first season with the Chiefs in 2013.

Before joining the Chiefs coaching staff, Nagy spent three years on the offensive staff of the Philadelphia Eagles, serving two seasons as the franchise's offensive quality control coach (2011-12). He was promoted to that role after he served as a coaching assistant during the 2010 campaign. His initial experience with the Eagles came in 2008 and 2009 when he served as a coaching intern during Eagles training camp.

A former quarterback for the Arena Football League, Nagy played six seasons for the New York Dragons (2002), Carolina Cobras (2004), Georgia Force (2005-06) and Columbus Destroyers (2007-08). During his career, Nagy completed 65.5 percent of his passes for 18,866 yards, 374 touchdowns and a quarterback rating of 115.1.

Nagy played collegiately at Delaware, setting more than 20 career passing records at the time, including career marks for passing yards (8,214) and touchdowns (58). He ranks second for most career attempts (895) and most career completions (502) behind former Delaware star and current Baltimore Ravens QB Joe Flacco. Nagy earned All-America honors as a senior for the Blue Hens after setting single-season records in attempts (379), yards (3,436) and touchdowns (29).

After graduating from Delaware with a degree in health and physical education, Nagy gained coaching experience at several local high schools, as he served as an assistant coach at Manheim Central (2001), the quarter-backs coach at Cedar Crest (2002-03) and the offensive coordinator at Palmyra Area High School (2008-09). He and his wife, Stacey, have four sons: Brayden, Tate, Jaxon and Jett.



MATT NAGY'S OVERALL RECORDS IN THE NFL								
Year	Team	Position	Regular Season	Postseason				
2008	Philadelphia	Training Camp Intern	9-6-1	2-1				
2009	Philadelphia	Training Camp Intern	11-5	0-1				
2010	Philadelphia	Coaching Assistant	10-6	0-1				
2011	Philadelphia	Offensive Quality Control	8-8					
2012	Philadelphia	Offensive Quality Control	4-12					
2013	Kansas City	Quarterbacks Coach	11-5	0-1				
2014	Kansas City	Quarterbacks Coach	9-7					
2015	Kansas City	Quarterbacks Coach	11-5	1-1				
2016	Kansas City	Co-Offensive Coordinator	12-4	0-1				
2017	Kansas City	Offensive Coordinator	10-6	0-1				
2018	Chicago	Head Coach	3-2					
Philadelphia T	otals		42-37-1	2-3				
Kansas City To	otals		53-27	1-4				
CHICAGO/HEA	D COACH TOTALS		3-2					
Career Totals			98-66-1	3-7				

MATT NAGY VS. NFL OPPONENTS AS HEAD COACH								
NFC Opponents	Reg.	Post.	Overall	AFC Opponents	Reg.	Post.	Overall	
	3-1	0-0	3-1		0-1	0-0	0-1	
NFC North	0-1	0-0	0-1	AFC North	0-0	0-0	0-0	
Chicago	0-0	0-0	0-0	Baltimore	0-0	0-0	0-0	
Detroit	0-0	0-0	0-0	Cincinnati	0-0	0-0	0-0	
Green Bay	0-1	0-0	0-1	Cleveland	0-0	0-0	0-0	
Minnesota	0-0	0-0	0-0	Pittsburgh	0-0	0-0	0-0	
NFC South	1-0	0-0	1-0	AFC South	0-0	0-0	0-0	
Atlanta	0-0	0-0	0-0	Houston	0-0	0-0	0-0	
Carolina	0-0	0-0	0-0	Indianapolis	0-0	0-0	0-0	
New Orleans	0-0	0-0	0-0	lacksonville	0-0	0-0	0-0	
Tampa Bay	1-0	0-0	1-0	Tennessee	0-0	0-0	0-0	
NFC East	0-0	0-0	0-0	AFC East	0-1	0-0	0-1	
Dallas	0-0	0-0	0-0	Buffalo	0-0	0-0	0-0	
New York Giants	0-0	0-0	0-0	Miami	0-1	0-0	0-1	
Philadelphia	0-0	0-0	0-0	New England	0-0	0-0	0-0	
Washington	0-0	0-0	0-0	New York Jets	0-0	0-0	0-0	
NFC West	2-0	0-0	2-0	AFC West	0-0	0-0	0-0	
Arizona	1-0	0-0	1-0	Denver	0-0	0-0	0-0	
San Francisco	0-0	0-0	0-0	Kansas City	0-0	0-0	0-0	
Seattle	1-0	0-0	1-0	Oakland	0-0	0-0	0-0	
St. Louis/LA	0-0	0-0	0-0	Los Angeles	0-0	0-0	0-0	

CHICAGO BEARS GAME RELEASE





VIC FANGIO DEFENSIVE COORDINATOR

Vic Fangio is in his fourth season as Chicago's defensive coordinator after being hired by the Bears on January 20, 2015. The 2018 season will mark his 32nd year in the NFL and his 19th season as an NFL defensive coordinator.

After inheriting a defense that had ranked 30th in total defense in 2013 and 2014, the Bears finished 14th, 15th and 10th in 2015, 2016 and 2017, respectively. The Bears also finished 2017 tied for third in the NFC and tied for seventh in the NFL with 42 sacks. On five separate occasions last season, the Bears defense held opponents to one or fewer offensive touchdowns (at BAL 0; vs. CAR 0; vs. SF 0; at CIN 1; vs. CLE 0). From Weeks 4-17, Chicago's defense allowed just 17

offensive touchdowns, which tied for the second-fewest in the NFL during that span.

Under Fangio's watch, rookie DB Eddie Jackson became the first player in NFL history to return both a fumble recovery and an interception for 75+ yard touchdowns in the same game while DL Akiem Hicks posted a career-high 8.5 sacks. DB Kyle Fuller also enjoyed a career season, as he was one of two players in the NFL last season to post at least 65 tackles and 20 pass breakups.

Fangio, who attended East Stroudsburg University, was inducted into the Northeast Pennsylvania Hall of Fame in 1993. He has a son, Christian, and a daughter, Cassie.



MARK HELFRICH OFFENSIVE COORDINATOR

Mark Helfrich is in his first season as offensive coordinator for the Bears after being hired by the club on January 12, 2018. He joins the Bears with 21 years of coaching experience at the collegiate level, including four as a head coach at the University with Oregon.

Helfrich most recently served as the head coach at Oregon from 2013-16 where he compiled a 37-16 record during his four years, including a 24-12 mark in the Pac-12. He enjoyed his best season in 2014 in leading the Ducks to a school-record 13 wins, a Pac-12 championship, a Rose Bowl victory in the inaugural College Football Playoff semifinal and an appearance in the CFP national championship

game. Also that season, quarterback Marcus Mariota became the first Oregon player to win the Heisman Trophy before being selected as the No. 2 overall pick in the 2015 NFL Draft. In recognition of his efforts, Helfrich was finalist for the Eddie Robinson and Maxwell Football Club Coach of the Year.

Prior to becoming the head coach in Eugene, Helfrich served as the offensive coordinator for former head coach Chip Kelly at Oregon from 2009-12. During that time the Ducks played in four straight BCS bowls and won three consecutive Pac-12 championships. The 2012 season featured one of the top offensive seasons in Oregon history as the Ducks averaged 49.6 points and 537.4 yards per game.



CHRIS TABOR SPECIAL TEAMS COORDINATOR

Chris Tabor begins his first season as the Bears special teams coordinator after being hired on January 12, 2018. It is his second stint with the club, originally holding the title of assistant special teams coach from 2008-2010. He spent the last seven seasons with the Cleveland Browns as their special teams coordinator.

Under Tabor's watch, the Browns were the only team in the NFL to have earned at least one AFC Special Teams Player of the Week award each season from 2011-2016. In total, the Browns won seven AFC Special Teams Player of the Week awards. He also oversaw kicker Phil Dawson and returner Joshua Cribbs in 2012 when were both were selected to the Pro Bowl, marking just the second

time in team history that two specialists made the annual all-star game in the same year.

During his seven seasons with the Browns, Tabor helped numerous players set NFL and franchise records. Punter Britton Colquitt set the Browns net punting average record in consecutive seasons with 40.3 in 2016 and 40.6 in 2017. Tabor's punters hold four of the Browns top five single season net punting marks with Colquitt holding the top two spots, Andy Lee placing third (40.1 in 2015) and Spencer Lanning checking in at fifth (39.2 in 2014). In 2015, kicker Travis Coons set an NFL record with 18 consecutive field goals to start his career, while Andy Lee set a franchise record in punt average with 46.71.



CHICAGO BEARS ASSISTANT COACHES



Roy AndersonAssistant
Defensive Backs



Sean DesaiDefensive
Quality Control



Ed Donatell Defensive Backs



Mike Furrey Wide Receivers



Kevin Gilbride Tight Ends



Brian GinnOffensive
Quality Control



Harry Hiestand Offensive Line



Charles London Running Backs



Brock Olivo Assistant Special Teams



Glenn Pires Linebackers



Dave Ragone Quarterbacks



Donovan Raiola Assistant Offensive Line



Jay Rodgers Defensive Line



Bill Shuey Defensive Quality Control



Mike Snyder Offensive Quality Control



Brandon StaleyOutside
Linebackers



				NUMERICAL	ROS	TER		
No.	Name	Pos.	Ht.	Wt.	Age	Exp.	College	Acquired
1	Cody Parkey	K	6-0	190	26	5	Auburn	UFA-18 (MIA)
4	Chase Daniel	QB	6-0	225	31	9	Missouri	UFA-18 (NO)
10	Mitchell Trubisky	QB	6-3	222	24	2	North Carolina	D1-17
11	Kevin White	WR	6-3	216	26	4	West Virginia	D1-15
12	Allen Robinson II	WR	6-3	211	25	5	Penn State	UFA-18 (JAX)
15	Joshua Bellamy	WR	6-0	208	29	4	Louisville	WC-14 (WAS)
16 17	Pat O'Donnell	P WR	6-4 5-11	217 190	27 23	5 R	Miami (Fla.) Memphis	D6b-14 D2b-18
18	Anthony Miller Taylor Gabriel	WR	5-11	165	23 27	5	Abilene Christian	UFA-18 (ATL)
20	Prince Amukamara	DB	6-0	204	29	8	Nebraska	UFA-17 (JAX)
22	Kevin Toliver II	DB	6-2	192	22	R	LSU	UnFA-18
23	Kyle Fuller	DB	5-11	190	26	5	Virginia Tech	D1-14
24	Jordan Howard	RB	6-0	224	23	3	Indiana	D5-16
26	Deon Bush	DB	6-0	205	25	3	Miami (Fla.)	D4b-16
27	Sherrick McManis	DB	6-1	193	30	9	Northwestern	TR-12 (HOU)
29 30	Tarik Cohen Benny Cunningham	RB RB	5-6 5-10	181 218	23 28	2 6	North Carolina A&T Middle Tennessee State	D4b-17 UFA-17 (LAR)
31	Marcus Cooper Sr.	DB	6-2	197	28	6	Rutgers	UFA-17 (LAK)
36	DeAndre Houston-Carson	DB	6-1	205	25	3	William & Mary	D6-16
37	Bryce Callahan	DB	5-9	188	26	4	Rice	UnFA-15
38	Adrian Amos Jr.	DB	6-0	214	25	4	Penn State	D5-15
39	Eddie Jackson	DB	6-0	202	24	2	Alabama	D4a-17
44	Nick Kwiatkoski	LB	6-2	242	25	3	West Virginia	D4a-16
45	Joel lyiegbuniwe	LB	6-1	230	22	R	Western Kentucky	D4-18
46	Michael Burton	FB	6-0	240	26	4	Rutgers	WFA-17 (DET)
47 48	Isaiah Irving Patrick Scales	LB LS	6-3 6-4	254 239	24 30	2	San Jose State Utah State	UnFA-17 WFA-15 (BAL)
49	Kylie Fitts	LB	6-4	260	23	R	Utah	D6-18
52	Khalil Mack	LB	6-3	252	27	5	Buffalo	TR-18 (OAK)
58	Roquan Smith	LB	6-1	236	21	R	Georgia	D1-18
59	Danny Trevathan	LB	6-1	239	28	7	Kentucky	UFA-16 (DEN)
64	Eric Kush	OL	6-4	317	29	6	California (PA)	WC-16 (LA)
65	Cody Whitehair	OL	6-4	310	26	3	Kansas State	D2-16
68	James Daniels	OL OL	6-4	295	20	R	lowa	D2a-18
69 70	Rashaad Coward Bobby Massie	OL OL	6-6 6-6	320 317	23 29	7	Old Dominion Mississippi	UnFA-17 UFA-16 (ARZ)
72	Charles Leno Jr.	OL	6-3	306	26	5	Boise State	D7-14
75	Kyle Long	OL OL	6-6	316	29	6	Oregon	D1-13
78	Bryan Witzmann	OL	6-8	315	28	4	South Dakota State	WFA-18 (KC)
79	Bradley Sowell	OL	6-7	312	29	7	Mississippi	UFA-17 (SEA)
80	Trey Burton	TE	6-3	235	26	5	Florida	UFA-18 (PHI)
83	Javon Wims	WR	6-4	215	23	R	Georgia	D7-18
84 85	Ben Braunecker Daniel Brown	TE TE	6-4 6-5	252 247	24 26	3 4	Harvard	UnFA-16
88	Dion Sims	TE	6-4	268	27	6	James Madison Michigan State	WFA-16 (BAL) UFA-17 (MIA)
90	Jonathan Bullard	DE	6-3	296	24	3	Florida	D3-16
91	Eddie Goldman	NT	6-4	320	24	4	Florida State	D2-15
94	Leonard Floyd	LB	6-4	251	26	3	Georgia	D1-16
95	Roy Robertson-Harris	DE	6-7	294	25	2	UTEP	UnFA-16
96	Akiem Hicks	DT	6-5	332	28	7	Regina	UFA-16 (NE)
97	Nick Williams	DT	6-4	310	28	5	Samford	WFA-17 (MIA)
98 99	Bilal Nichols	DT	6-4	290	21	R 5	Delaware South Florida	D5-18
99	Aaron Lynch	LB	6-6	270	25	5	South Florida	UFA-18 (SF)
RESEI	RVE / PHYSICALLY UNABLE TO PERI	FORM LIST						
86	Zach Miller	TE	6-5	245	33	8	Nebraska-Omaha	WFA-13 (TB)
RESE	RVE / INJURED							
29	Rashard Fant	DB	5-10	180	23	R	Indiana	UnFA-18
48	Andrew Trumbetti	LB	6-4	263	22	R	Notre Dame	UnFA-18
81 87	Marlon Brown Adam Shaheen	WR TE	6-5 6-6	214 270	27 23	5 2	Georgia Ashland	WFA-17 (DEN)
93	Sam Acho	LB	6-3	259	30	8	Texas	D2-17 UFA-15 (ARZ)
22	Jani Acilo	LD	0 3	233	30	o .	TEXAS	OTA IS (AIVE)
PRAC	TICE SQUAD							
9	Tyler Bray	QB	6-6	215	26	6	Tennessee	UFA-18 (KC)
19	Tanner Gentry	WR	6-2	209	23	1	Wyoming	UnFA-17
21	Michael Joseph	DB	6-1	187	23	R	Dubuque	UnFA-18
25	Jonathon Mincy	DB	5-10	196	26	1	Auburn	WFA-15 (ATL)
33	Taquan Mizzell	RB	5-10	185	24	2	Virginia	WC-17 (BAL)
35 55	Ryan Nall	RB LB	6-2 6-1	232	22	R	Oregon State	UnFA-18
55 62	Josh Woods Dejon Allen	LB OL	6-1 6-3	204 290	22 24	R R	Maryland Hawaii	UnFA-18 UnFA-18
74	James Stone	OL	6-3	290	26	3	Tennessee	WFA-18 (OAK)
76	Abdullah Anderson	DL	6-4	295	22	R	Bucknell	UnFA-18



ALPHABETICAL ROSTER									
No.	Name	Pos.	Ht.	Wt.	Age	Ехр.	College	Acquired	
1	Cody Parkey	K	6-0	190	26	5	Auburn	UFA-18 (I	
4	Chase Daniel	QВ	6-0	225	31	9	Missouri	UFA-18 (I	
10	Mitchell Trubisky	QВ	6-3	222	24	2	North Carolina	D1-17	
11	Kevin White	WR	6-3	216	26	4	West Virginia	D1-15	
12	Allen Robinson II	WR	6-3	211	25	5	Penn State	UFA-18 ()	
15	Joshua Bellamy	WR	6-0	208	29	4	Louisville	WC-14 (V	
16	Pat O'Donnell	Р	6-4	217	27	5	Miami (Fla.)	D6b-14	
17	Anthony Miller	WR	5-11	190	23	R	Memphis	D2b-18	
18	Taylor Gabriel	WR	5-8	165	27	5	Abilene Christian	UFA-18 (<i>i</i>	
20	Prince Amukamara	DB	6-0	204	29	8	Nebraska	UFA-17 (J	
22	Kevin Toliver II	DB	6-2	192	22	R	LSU	UnFA-18	
23	Kyle Fuller	DB	5-11	190	26	5	Virginia Tech	D1-14	
24	Jordan Howard	RB	6-0	224	23	3	Indiana	D5-16	
26	Deon Bush	DB	6-0	205	25	3	Miami (Fla.)	D4b-16	
27	Sherrick McManis	DB	6-1	193	30	9	Northwestern	TR-12 (H	
29	Tarik Cohen	RB	5-6	181	23	2	North Carolina A&T	D4b-17	
30	Benny Cunningham	RB	5-10	218	28	6	Middle Tennessee State	UFA-17 (L	
31	Marcus Cooper Sr.	DB	6-2	197	28	6	Rutgers	UFA-17 (<i>F</i>	
36	DeAndre Houston-Carson	DB	6-1	205	25	3	William & Mary	D6-16	
37	Bryce Callahan	DB	5-9	188	26	4	Rice	UnFA-15	
38	Adrian Amos Jr.	DB	6-0	214	25	4	Penn State	D5-15	
39	Eddie Jackson	DB	6-0	202	24	2	Alabama	D4a-17	
44	Nick Kwiatkoski	LB	6-2	242	25	3	West Virginia	D4a-16	
45	Joel lyiegbuniwe	LB	6-1	230	22	R	Western Kentucky	D4-18	
46	Michael Burton	FB	6-0	240	26	4	Rutgers	WFA-17 (
47	Isaiah Irving	LB	6-3	254	24	2	San Jose State	UnFA-17	
48	Patrick Scales	LS	6-4	239	30	3	Utah State	WFA-15 (
49	Kylie Fitts	LB	6-4	260	23	R	Utah	D6-18	
52	Khalil Mack	LB	6-3	252	27	5	Buffalo	TR-18 (O	
58	Roquan Smith	LB	6-1	236	21	R	Georgia	D1-18	
59	Danny Trevathan	LB	6-1	239	28	7	Kentucky	UFA-16 (I	
64	Eric Kush	OL	6-4	317	29	6	California (PA)	WC-16 (L	
65	Cody Whitehair	OL	6-4	310	26	3	Kansas State	D2-16	
68	lames Daniels	OL	6-4	295	20	R	lowa	D2a-18	
69	Rashaad Coward	OL	6-6	320	23	1	Old Dominion	UnFA-17	
70	Bobby Massie	OL OL	6-6	317	29	7	Mississippi	UFA-16 (A	
72	Charles Leno Jr.	OL OL	6-3	306	26	5	Boise State	D7-14	
75	Kyle Long	OL OL	6-6	316	29	6	Oregon	D1-13	
78	Bryan Witzmann	OL OL	6-8	315	28	4	South Dakota State	WFA-18 (
79	Bradley Sowell	OL	6-7	312	29	7	Mississippi	UFA-17 (S	
80	Trey Burton	TE	6-3	235	26	5	Florida	UFA-18 (I	
83	Javon Wims	WR	6-4	215	23	R	Georgia	D7-18	
84	Ben Braunecker	TE	6-4	252	24	3	Harvard	UnFA-16	
85	Daniel Brown	TE	6-5	247	26	4	James Madison	WFA-16 (
88	Dion Sims	TE	6-4	268	27	6	Michigan State	UFA-17 (1	
90	Jonathan Bullard	DE	6-3	296	24	3	Florida	D3-16	
91	Eddie Goldman	NT	6-4	320	24	4	Florida State	D2-15	
94	Leonard Floyd	LB	6-4	251	26	3	Georgia	D1-16	
95	Roy Robertson-Harris	DE	6-7	294	25	2	UTEP	UnFA-16	
96	Akiem Hicks	DT	6-5	332	28	7	Regina	UFA-16 (I	
97	Nick Williams	DT	6-4	310	28	5	Samford		
98	Bilal Nichols	DT				S R	B 1	WFA-17 (
		LB	6-4	290	21	5	Delaware	D5-18	
99	Aaron Lynch	LD	6-6	270	25	5	South Florida	UFA-18 (!	
DECE	DVE / DUVELCALLY HALADI E TO	DEDEODM 1 10	-						
86	RVE / PHYSICALLY UNABLE TO I Zach Miller	PERFURM LIS	6-5	245	33	8	Nebraska-Omaha	WFA-13 (
00	Lacii Millel	1 =	0-5	243	33	0	INEDIASKA-UIIIdiid	VVFA-13 (
DECE	DVE / INUIDED								
	RVE / INJURED	DP	F 10	100	77	n	Indiana	IImEA 40	
29	Rashard Fant	DB	5-10	180	23	R	Indiana Natro Damo	UnFA-18	
48	Andrew Trumbetti	LB	6-4	263	22	R	Notre Dame	UnFA-18	
81	Marlon Brown	WR	6-5	214	27	5	Georgia	WFA-17 (
87	Adam Shaheen	TE	6-6	270	23	2	Ashland 	D2-17	
93	Sam Acho	LB	6-3	259	30	8	Texas	UFA-15 (<i>)</i>	
DD	TICE COLLAD								
	TICE SQUAD	0.5		745		_	T	LIEC 10 f	
9	Tyler Bray	QB	6-6	215	26	6	Tennessee	UFA-18 (I	
19	Tanner Gentry	WR	6-2	209	23	1	Wyoming	UnFA-17	
21	Michael Joseph	DB	6-1	187	23	R	Dubuque	UnFA-18	
25	Jonathon Mincy	DB	5-10	196	26	1	Auburn	WFA-15 (
33	Taquan Mizzell	RB	5-10	185	24	2	Virginia	WC-17 (B	
35	Ryan Nall	RB	6-2	232	22	R	Oregon State	UnFA-18	
55	Josh Woods	LB	6-1	204	22	R	Maryland	UnFA-18	
62	Dejon Allen	OL	6-3	290	24	R	Hawaii	UnFA-18	
74	James Stone	OL	6-3	290	26	3	Tennessee	WFA-18 (
76	Abdullah Anderson	DL	6-4	295	22	R	Bucknell	UnFA-18	



HOW THE 2018 BEARS WERE BUILT

(as of Oct. 16, 2018)

Year	Draft (24)	Free Agents (18)	College Free Agents (6)	Trade/Waiver (5)
2018 (17)	(1) Roquan Smith (2a) James Daniels (2b) Anthony Miller (4) Joel lyiegbuniwe (5) Bilal Nichols (6) Kylie Fitts (7) Javon Wims	Trey Burton Chase Daniel Taylor Gabriel Aaron Lynch Cody Parkey Allen Robinson II Nick Williams Bryan Witzman	Kevin Toliver II	Khalil Mack
2017 (11)	(1) Mitchell Trubisky (4a) Eddie Jackson (4b) Tarik Cohen	Prince Amukamara Marcus Cooper Benny Cunningham Dion Sims Bradley Sowell	Isaiah Irving Rashaad Coward	Michael Burton
2016 (14)	(1) Leonard Floyd (2) Cody Whitehair (3) Jonathan Bullard (4a) Nick Kwiatkoski (4b) Deon Bush (5) Jordan Howard (6) DeAndre Houston-Carson	Daniel Brown Akiem Hicks Bobby Massie Danny Trevathan	Ben Brauncecker Roy Robertson-Harris	Eric Kush
2015 (5)	(1) Kevin White (2) Eddie Goldman (5) Adrian Amos	Patrick Scales	Bryce Callahan	
2014 (4)	(1) Kyle Fuller (6a) Pat O'Donnell (7) Charles Leno Jr.			Josh Bellamy
2013 (1)	(1) Kyle Long			
2012 (1)				Sherrick McManis

BEARS BY HOME STATE

Alabama (2) Jordan Howard Nick Williams

Arizona (1) Prince Amukamara

California (5)
Kylie Fitts
Akiem Hicks
Isaiah Irving
Charles Leno Jr.

Roy Robertson-Harris

Connecticut (1) Marcus Cooper

Delaware (1) Bilal Nichols

Florida (10)
Josh Bellamy
Trey Burton
Deon Bush
Eddie Jackson
Aaron Lynch
Khalil Mack
Pat O'Donnell
Cody Parkey
Kevin Toliver
Javon Wims

Georgia (2) Leonard Floyd Roquan Smith Illinois (1) Sherrick McManis

Indiana (1)

Indiana (1) Ben Braunecker

Kentucky (2) Joel lyiegbuniwe Patrick Scales

Maryland (2) Adrian Amos Kyle Fuller

Michigan (2)
Allen Robinson
Dion Sims

Mississippi (2) Bobby Massie Bradley Sowell

Nebraska (1) Cody Whitehair

New Jersey (2) Michael Burton Kevin White New York (1) Rashaad Coward

North Carolina (2) Tarik Cohen Jonathan Bullard Ohio (3)

James Daniels Danny Trevathan Mitchell Trubisky

Pennsylvania (2) Eric Kush Nick Kwiatkoski

Tennessee (2) Benny Cunningham

Anthony Miller

Texas (3)

Chase Daniel

Bryce Callahan Taylor Gabriel Virginia (4)

Daniel Brown Eddie Goldman DeAndre Houston-Carson Kyle Long

Wisconsin (1) Bryan Witzman

BEARS BY NCAA CONFERENCE

American Athletic Conference (2)
Aaron Lynch (USF)
Anthony Miller (MEM)

Atlantic Coast Conference (6)
Josh Bellamy (LOU)
Deon Bush (MIA)
Kyle Fuller (VT)
Eddie Goldman (FSU)
Pat O'Donnell (MIA)
Mitchell Trubisky (UNC)

Big East (1)
Marcus Cooper (RUTG)

Big Ten Conference (8) Adrian Amos (PSU) Prince Amukamara (NEB) Michael Burton (RUTG) James Daniels (IOWA) Jordan Howard (IND) Sherrick McManus (NW) Allen Robinson (PSU) Dion Sims (MSU)

Big 12 Conference (4) Chase Daniel (MIZ) Nick Kwiatkoski (WVU) Kevin White (WVU) Cody Whitehair (KSU)

Colonial Athletic Association (3)
Daniel Brown (JMU)
DeAndre Houston-Carson (W&M)
Bilal Nichols (DEL)

Conference USA (5) Bryce Callahan (RICE) Rashaad Coward (ODU) Benny Cunningham (MTSU) Joel Iyiegbuniwe (WKU) Roy Robertson-Harris (UTEP)

Great Plains Athletic Conference (1) Akiem Hicks (Regina) Ivy League (1) Ben Braunecker (HARV)

Mid-American Conference (1) Khalil Mack (BUF)

Mid-Eastern Athletic Conference (1)
Tarik Cohen (UNC A&T)

Misouri Valley Conference (1) Bryan Witzman (SDSU)

Mountain West Conference (3)
Isaiah Irving (SJSU)
Charles Leno Jr. (BSU)
Patrick Scales (USU)

Pac 12 Conference (2) Kylie Fitts (Utah) Kyle Long (ORE)

Pennsylvania State Athletic Conf. (1) Eric Kush (CAL PA)

Southern Conference (1) Nick Williams (SAM)

Southeastern Conference (11)
Jonathan Bullard (UF)
Trey Burton (UF)
Leonard FLoyd (UGA)
Eddie Jackson (ALA)
Bobby Massie (MISS)
Cody Parkey (AUB)
Roquan Smith (UGA)
Bradley Sowell (MISS)
Kevin Toliver
Danny Trevathan (UK)
Javon Wims (UGA)

Southland Conference (1) Taylor Gabriel (ACU)

*conference at the time



BEARS UNOFFICIAL DEPTH CHART

OFFENSE

WR	12	Allen Robinson II	11	Kevin White	83	Javon Wims		
TE	80	Trey Burton	88	Dion Sims	84	Ben Braunecker	85	Daniel Brown
RT	70	Bobby Massie	69	Rashaad Coward				
RG	75	Kyle Long	78	Bryan Witzmann				
С	65	Cody Whitehair	68	James Daniels				
LG	64	Eric Kush	68	James Daniels				
LT	72	Charles Leno Jr.	79	Bradley Sowell				
QB	10	Mitchell Trubisky	4	Chase Daniel				
RB	24	Jordan Howard	29	Tarik Cohen	30	Benny Cunningham		
WR	18	Taylor Gabriel	17	Anthony Miller	15	Joshua Bellamy		
FB	46	Michael Burton						
				DEFENSE				
DT	96	Akiem Hicks	98	Bilal Nichols	97	Nick Williams		
NT	91	Eddie Goldman						
DE	90	Jonathan Bullard	95	Roy Robertson-Harris				
OLB	52	Khalil Mack	99	Aaron Lynch				
ILB	59	Danny Trevathan	<u>45</u>	Joel lyiegbuniwe				
ILB	<u>58</u>	Roquan Smith	44	Nick Kwiatkoski				
OLB		Leonard Floyd	47	Isaiah Irving		Kylie Fitts		
СВ	23	Kyle Fuller	31	Marcus Cooper Sr.	27	Sherrick McManis		
S	39	Eddie Jackson		Deon Bush				
S		Adrian Amos Jr.		DeAndre Houston-Carson				
СВ	20	Prince Amukamara	37	Bryce Callahan	22	Kevin Toliver II		

SPECIAL TEAMS

Р	16	Pat O'Donnell
K	1	Cody Parkey
LS	48	Patrick Scales
н	16	Pat O'Donnell

KR30Benny Cunningham29Tarik CohenPR29Tarik Cohen37Bryce Callahan

Underline denotes rookie

(Parenthesis denotes injured/suspended)

Sam Acho (AH-cho)	COACHES
Adrian Amos (A-miss)	Sean Desai (d-sigh)
Prince Amukamara (ah-MOO-kah-MAIR-rah)	Vic Fangio (fan-geo)
Tarik Cohen (tuh-REEK)	Mike Furrey (FUR-ee)
Rashaad Coward (ruh-SHADD)	Mark Helfrich (HEL-fritch)
Akiem Hicks (ah-KEEM)	Harry Hiestand (HE-stand)
Joel lyiegbuniwe (jo-ELL ee-YAY-boo-nee-way)	Matt Nagy (NEH-gee)
Nick Kwiatkoski (kwit-KOW-skee)	Glenn Pires (rhymes with tires)
Khalil Mack (KAH-leel)	Donovan Raiola (ray-O-luh)
Sherrick McManis (SHARE-rick mick-MAN-us)	Shane Toub (tohb)
Adam Shaheen (shuh-HEEN)	
Bradley Sowell (SO-wool)	
Danny Trevathan (truh-VAY-than)	



LAST TIME OUT . FINAL GAME BOOK

National Football League Game Summary

NFL Copyright © 2018 by The National Football League. All rights reserved. This summary and play-by-play is for the express purpose of assisting media in their coverage of the game; any other use of this material is prohibited without the written permission of the National Football League.

Updated: 10/15/2018 Updated: 10/15/2018

Chicago Bears at Miami Dolphins

at Hard Rock Stadium, Miami Gardens, Fla.

Game Day Weather Game Weather: Partly Cloudy

Played Outdoor on Turf: Natural Grass

Date: Sunday, 10/14/2018

QB 4 C.Daniel

Temp: 89° F (31.7° C) Humidity: 67%, Wind: 8 E mph

Start Time: 1:02 PM EDT

Officials -

Umpire: Paganelli, Carl (124) Referee: Anderson, Walt (66) Line Judge: Boston, Byron (18) Back Judge: Dyer, Lee (27)

Field Judge: Brown, Terry (43) Replay Official: Smith, Billy (0)

Down Judge: Stephan, Tom (68) Side Judge: Patterson, Rick (15)

Chicago Bears				Miami Dolphins							
		Offense			Defense			Offense			Defense
WR	12	A.Robinson II	DT	96	A.Hicks	WR	15	A.Wilson	DE	50	A.Branch
TE	80	T.Burton	NT	91	E.Goldman	LT	78	L.Tunsil	DT	56	D.Godchaux
RT	70	B.Massie	DB	37	B.Callahan	LG	62	T.Larsen	DT	93	A.Spence
RG	75	K.Long	OLB	52	K.Mack	С	66	T.Swanson	DE	94	R.Quinn
С	65	C.Whitehair	ILB	59	D.Trevathan	RG	77	J.Davis	LB	47	K.Alonso
LG	64	E.Kush	ILB	58	R.Smith	RT	70	J.James	LB	52	R.McMillan
LT	72	C.Leno Jr	OLB	94	L.Floyd	TE	83	N.O'Leary	S	29	M.Fitzpatrick
QB	10	M.Trubisky	CB	23	K.Fuller	QB	8	B.Osweiler	CB	25	X.Howard
RB	24	J.Howard	S	39	E.Jackson	RB	21	F.Gore	CB	24	T.McTyer
WR	18	T.Gabriel	S	38	A.Amos	WR	80	D.Amendola	S	20	R.Jones
WR	15	J.Bellamy	CB	20	P.Amukamara	WR	10	K.Stills	S	22	T.McDonald

Substitutions

Substitutions

K 1 C.Parkey, WR 11 K.White, P 16 P.O'Donnell, WR 17 A.Miller, DB 22 K.Toliver II, DB 26 D.Bush, DB 27 S.McManis, RB 29 T.Cohen, RB 30 B.Cunningham, DB 36 D.Houston-Carson, LB 44 N.Kwiatkoski, LB 45 J.Iyiegbuniwe, LB 47 I.Irving, LS 48 P.Scales, OL 68 J.Daniels, OL 79 B.Sowell, TE 84 B.Braunecker, TE 85 D.Brown, TE 88 D.Sims, DE 90 J.Bullard, DE 95 R.Robertson-Harris, DT 98 B.Nichols, LB 99 A.Lynch

P 2 M.Haack, K 7 J.Sanders, WR 11 D.Parker, WR 19 J.Grant, CB 23 C.Tankersley, S 26 M.Smith, CB 31 C.Armstrong, RB 32 K.Drake, RB 34 S.Perry, CB/S 35 W.Alkens, RB 38 B.Bolden, LB 44 S.Anthony, LB 55 J.Baker, LB 59 C.Allen, DT 65 J.Pittman, C 73 W.Johnson, T 74 Z.Sterup, DE 75 C.Malveaux, DE 76 J.Woodard, TE 81 D.Smythe, TE 86 M.Gesicki, LS 92 J.Denney, DT 96 V.Taylor

Did Not Play -

- Did Not Play

QB 9 D.Fales

Not Active

Not Active -

DB 31 M.Cooper Sr., FB 46 M.Burton, LB 49 K.Fitts, OL 69 R.Coward, OL 78 B.Witzmann, WR 83 J.Wims, DT 97 N.Williams

QB 17 R.Tannehill, RB 27 K.Ballage, CB 28 B.McCain, LB 53 M.Spaight, TE 85 A.Derby, DE 90 C.Harris, DE 91 C.Wake

Field Goals (made () & missed)

C.Parkey	53WR	J.Sanders		(50) (25) (4	7)	
		1 2	3	4	ОТ	Total
VISITOR:	Chicago Bears	0 0	21	7	0	28
HOME:	Miami Dolphins	7 0	6	15	3	31

Scoring Plays

Qtr	Time	Play Description (Extra Point) (Drive Info)	Visitor	Home
1	8:38	N.O'Leary 5 yd. pass from B.Osweiler (J.Sanders kick) (7-54, 3:39)	0	7
3	13:23	T.Burton 9 yd. pass from M.Trubisky (C.Parkey kick) (3-75, 1:37)	7	7
3	11:28	A.Robinson II 12 yd. pass from M.Trubisky (C.Parkey kick) (1-12, 0:05)	14	7
3	7:50	J.Sanders 50 yd. Field Goal (8-43, 3:38)	14	10
3	6:50	T.Cohen 21 yd. run (C.Parkey kick) (3-75, 1:00)	21	10
3	0:25	J.Sanders 25 yd. Field Goal (11-68, 6:25)	21	13
4	9:08	A.Wilson 43 yd. pass from B.Osweiler (B.Osweiler-K.Stills pass) (6-80, 3:05)	21	21
4	3:17	A.Miller 29 yd. pass from M.Trubisky (C.Parkey kick) (11-75, 5:51)	28	21
4	3:01	A.Wilson 75 yd. pass from B.Osweiler (J.Sanders kick) (1-75, 0:16)	28	28
5	0:00	J.Sanders 47 yd. Field Goal (6-28, 1:55)	28	31
Paid Attendance: 65,791			Tim	e: 3:33
	1 3 3 3 3 3 4 4 4 5	1 8:38 3 13:23 3 11:28 3 7:50 3 6:50 3 0:25 4 9:08 4 3:17 4 3:01 5 0:00	1 8:38 N.O'Leary 5 yd. pass from B.Osweiler (J.Sanders kick) (7-54, 3:39) 3 13:23 T.Burton 9 yd. pass from M.Trubisky (C.Parkey kick) (3-75, 1:37) 3 11:28 A.Robinson II 12 yd. pass from M.Trubisky (C.Parkey kick) (1-12, 0:05) 3 7:50 J.Sanders 50 yd. Field Goal (8-43, 3:38) 3 6:50 T.Cohen 21 yd. run (C.Parkey kick) (3-75, 1:00) 3 0:25 J.Sanders 25 yd. Field Goal (11-68, 6:25) 4 9:08 A.Wilson 43 yd. pass from B.Osweiler (B.Osweiler-K.Stills pass) (6-80, 3:05) 4 3:17 A.Miller 29 yd. pass from M.Trubisky (C.Parkey kick) (11-75, 5:51) 4 3:01 A.Wilson 75 yd. pass from B.Osweiler (J.Sanders kick) (1-75, 0:16) 5 0:00 J.Sanders 47 yd. Field Goal (6-28, 1:55)	1 8:38 N.O'Leary 5 yd. pass from B.Osweiler (J.Sanders kick) (7-54, 3:39) 0 3 13:23 T.Burton 9 yd. pass from M.Trubisky (C.Parkey kick) (3-75, 1:37) 7 3 11:28 A.Robinson II 12 yd. pass from M.Trubisky (C.Parkey kick) (1-12, 0:05) 14 3 7:50 J.Sanders 50 yd. Field Goal (8-43, 3:38) 14 3 6:50 T.Cohen 21 yd. run (C.Parkey kick) (3-75, 1:00) 21 3 0:25 J.Sanders 25 yd. Field Goal (11-68, 6:25) 21 4 9:08 A.Wilson 43 yd. pass from B.Osweiler (B.Osweiler-K.Stills pass) (6-80, 3:05) 21 4 3:17 A.Miller 29 yd. pass from M.Trubisky (C.Parkey kick) (11-75, 5:51) 28 4 3:01 A.Wilson 75 yd. pass from B.Osweiler (J.Sanders kick) (1-75, 0:16) 28 5 0:00 J.Sanders 47 yd. Field Goal (6-28, 1:55) 28



Final Individual Statistics

	CI	nicago									Mi	amı [Oolph				
RUSHING			ATT	YDS	AVG	LG	TD	RUSH	IING				ATT	YDS	AVG	LG	Т
J.Howard			14	69	4.9	19	0	F.Gore	Э				15	101	6.7	32	
M.Trubisky			8	47	5.9	28	0	K.Dral	ke				13	57	4.4	12	
T.Cohen			5	31	6.2	21	. 1	B.Osw	eiler/				2	8	4.0	6	
T.Gabriel			1	9	9.0	9	0	A.Wils	on				1	-5	-5.0	-5	
B.Cunningham			3	8	2.7	4	0										
Total			31	164	5.3	28	1	Total					31	161	5.2	32	
PASSING	ATT	СМР	YDS	SK/YD	TD	LG IN	RT	PASS	ING		ATT	СМР	YDS	SK/YD	TD L	.G IN	R
M.Trubisky	31	22	316	2/13	3	54 1	122.5	B.Osw	/eiler		44	28	380	0/0	3 7	75 2	94.
Total	31	22	316	2/13	3	54 1	122.5	Total			44	28	380	0/0	3	75 2	94.
PASS RECEIVING		TAR	REC	YDS	AVG	LG	TD	PASS	RECE	IVING		TAR	REC	YDS	AVG	LG	TI
T.Cohen		9	7	90	12.9	50	0	D.Ame	endola			11	8	59	7.4	13	
T.Gabriel		5	5	110	22.0	54	0	A.Wils	on			9	6	155	25.8	75	
A.Robinson II		6	5	64	12.8	21	1	N.O'Le	eary			4	4	49	12.3	19	
T.Burton		4	4	23	5.8	9) 1	K.Dral	ke			6	4	21	5.3	15	
A.Miller		4	1	29	29.0	29		J.Gran				4	3	32	10.7	25	
J.Howard		1	0	0	0.0	0		K.Stills				2	1	35	35.0	35	
B.Braunecker		1	0	0	0.0	0		F.Gore				1	1	18	18.0	18	
D.DI dulleckei		1	U	U	0.0	U	, 0					2	1				
								M.Ges						11	11.0	11	
								D.Parl	ker			1	0	0	0.0	0	
Total		30	22	316	14.4	54	3	Total				40	28	380	13.6	75	
INTERCEPTIONS			NO	YDS	AVG	LG	TD	INTE	RCEPT	TIONS			NO	YDS	AVG	LG	Т
K.Fuller			2	35	17.5	35	0	T.McD	onald				1	0	0.0	0	
Total			2	35	17.5	35	0	Total					1	0	0.0	0	
PUNTING	NO	YDS	AVG	NET	ТВ	IN20	LG	PUNT	ING		NO	YDS	AVG	NET	ТВ	IN20	L
P.O'Donnell	2	79	39.5	39.5	0	1	42	M.Haa	ick		4	162	40.5	34.3	1	2	4
Total	2	79	39.5	39.5	0	1	42	Total			4	162	40.5	34.3	1	2	4
PUNT RETURNS		NO	YDS	AVG	FC	LG	TD	PUNT	RETU	JRNS		NO	YDS	AVG	FC	LG	т
T.Cohen		1	5	5.0	1	5	0	J.Gran	nt			0	0	0.0	1	0	
[DOWNED]		1	0	0.0	0	0	0	[OUT	OF BO	UNDS]		1	0	0.0	0	0	
[TOUCHBACK]		1	0	0.0	0	0	0	_		_							
Total		1	5	5.0	1	5		Total				0	0	0.0	1	0	
KICKOFF RETURNS		NO	YDS	AVG	FC	LG	TD	KICK	OFF R	ETURNS		NO	YDS	AVG	FC	LG	т
B.Cunningham		1	16	16.0	0	16	0	[TOUC	CHBAC	K]		6	0	0.0	0	0	
[TOUCHBACK]		5	0	0.0	0	0	0										
Total		1	16	16.0	0	16	0	Total				0	0	0.0	0	0	
Chicago Bea	rs																
FUMBLES				FUM	LOS	т о	WN-REC	YDS	TD	FORCED	OPP	-REC	YDS	TD	OUT-	BDS	
T.Cohen				1		1	0	0	0	0		0	0	0		0	
J.Howard				1		1	0	0	0	0		0	0	0		0	
A.Hicks				0)	0	0	0	0	1		0	0	0		0	
				0)	0	0	0	0	0		1	0	0		0	
F Goldman				2		2	0		0	1		1	0	0		0	
E.Goldman Total				_		_	· ·	ŭ	Ü	·		·	Ü	ŭ		ŭ	
Total	ine																
	ins			FUM	LOS	т о	WN-REC	YDS	TD	FORCED	OPP	-REC	YDS	TD	OUT-	BDS	
Total Miami Dolph	nins			FUM		т о	WN-REC		TD	FORCED	OPP	-REC	YDS	TD	OUT-	BDS 0	
Total Miami Dolph FUMBLES K.Drake	ins					1	0	0	0		OPP		0	0	OUT-	0	
Total Miami Dolph FUMBLES K.Drake K.Alonso	ins			1)	1	0	0	0	0	OPP	0	0	0	OUT-	0	
Total Miami Dolph FUMBLES K.Drake	iins			1)	1	0	0 0 0	0	0	OPP	0	0	0	OUT-	0	



Final Team Statistics

	Visitor Bears	Home Dolphins
TOTAL FIRST DOWNS	23	23
By Rushing	8	6
By Passing	11	15
By Penalty	4	2
THIRD DOWN EFFICIENCY	8-12-67%	8-17-47%
FOURTH DOWN EFFICIENCY	0-1-0%	0-0-0%
TOTAL NET YARDS	467	541
Total Offensive Plays (inc. times thrown passing)	64	75
Average gain per offensive play	7.3	7.2
NET YARDS RUSHING	164	161
Total Rushing Plays	31	31
Average gain per rushing play	5.3	5.2
Tackles for a loss-number and yards	0-0	1-5
NET YARDS PASSING	303	380
Times thrown - yards lost attempting to pass	2-13	0-0
Gross yards passing	316	380
PASS ATTEMPTS-COMPLETIONS-HAD INTERCEPTED	31-22-1	44-28-2
Avg gain per pass play (inc.# thrown passing)	9.2	8.6
KICKOFFS Number-In End Zone-Touchbacks	6-6-6	6-5-5
PUNTS Number and Average	2-39.5	4-40.5
Had Blocked	0	0
FGs - PATs Had Blocked	0-0	0-0
Net Punting Average	39.5	34.3
TOTAL RETURN YARDAGE (Not Including Kickoffs)	40	0
No. and Yards Punt Returns	1-5	0-0
No. and Yards Kickoff Returns	1-16	0-0
No. and Yards Interception Returns	2-35	1-0
PENALTIES Number and Yards	6-58	7-67
FUMBLES Number and Lost	2-2	1-1
TOUCHDOWNS	4	3
Rushing	1	0
Passing	3	3
EXTRA POINTS Made-Attempts	4-4	3-3
Kicking Made-Attempts	4-4	2-2
Passing Made-Attempts	0-0	1-1
FIELD GOALS Made-Attempts	0-1	3-3
RED ZONE EFFICIENCY	2-4-50%	1-3-33%
GOAL TO GO EFFICIENCY	0-2-0%	1-2-50%
SAFETIES	0	0
FINAL SCORE	28	31
TIME OF POSSESSION	33:25	36:35



Ball Possession And Drive Chart

Chicago Bears

#	Time Recd	Time Lost		How Ball Obtained	Drive Began	# Play	Yds Gain	Yds Pen	Net Yds	1st Down	Last Scrm	How Given Up
1	13:11	12:17	0:54	Punt	CHI 10	3	2	0	2	0	CHI 12	Punt
2	8:38	1:57	6:41	Kickoff	CHI 25	10	38	-5	33	2	MIA 42	Downs
3	14:48	8:41	6:07	Punt	CHI 20	11	17	9	26	4	CHI 46	Punt
4	6:18	3:29	2:49	Punt	CHI 35	6	64	0	64	2	* MIA 2	Fumble
5	0:22	0:00	0:22	Interception	CHI 4	1	3	0	3	0	CHI 4	End of Half
6	15:00	13:23	1:37	Kickoff	CHI 25	3	43	32	75	3	* MIA 9	Touchdown
7	11:33	11:28	0:05	Interception	MIA 12	1	12	0	12	1	* MIA 12	Touchdown
8	7:50	6:50	1:00	Kickoff	CHI 25	3	75	0	75	2	MIA 21	Touchdown
9	0:25	12:13	3:12	Kickoff	CHI 25	5	77	-15	62	2	* MIA 13	Interception
10	9:08	3:17	5:51	Kickoff	CHI 25	11	69	6	75	4	MIA 29	Touchdown
11	3:01	1:52	1:09	Kickoff	CHI 20	3	23	0	23	1	CHI 32	Fumble
12	0:34	0:00	0:34	Punt	CHI 7	1	-1	0	-1	0	CHI 7	End of Half
13	4:59	1:55	3:04	Fumble	CHI 20	7	45	0	45	2	MIA 35	Missed FG

(329) Average CHI 25

	-			
Mia	mi	Dol	loh	iins

#	Time Recd	Time Lost		How Ball Obtained	Drive Began	# Play	Yds Gain	Yds Pen	Net Yds	1st Down	Last Scrm	How Given Up
1	15:00	13:11	1:49	Kickoff	MIA 25	5	23	0	23	1	MIA 48	Punt
2	12:17	8:38	3:39	Punt	MIA 46	7	46	8	54	3	* CHI 5	Touchdown
3	1:57	14:48	2:09	Downs	MIA 41	4	20	0	20	1	CHI 39	Punt
4	8:41	6:18	2:23	Punt	MIA 17	3	11	-5	6	0	MIA 23	Punt
5	3:29	0:22	3:07	Fumble	MIA 1	11	54	0	54	4	CHI 45	Interception
6	13:23	11:33	1:50	Kickoff	MIA 25	5	15	0	15	1	MIA 40	Interception
7	11:28	7:50	3:38	Kickoff	MIA 25	8	43	0	43	2	CHI 32	Field Goal
8	6:50	0:25	6:25	Kickoff	MIA 25	11	58	10	68	5	* CHI 7	Field Goal
9	12:13	9:08	3:05	Interception	MIA 20	6	80	0	80	2	CHI 43	Touchdown
10	3:17	3:01	0:16	Kickoff	MIA 25	1	75	0	75	1	MIA 25	Touchdown
11	1:52	0:34	1:18	Fumble	CHI 45	3	4	0	4	0	CHI 41	Punt
12	10:00	4:59	5:01	Kickoff	MIA 25	8	84	-10	74	2	* CHI 1	Fumble
13	1:55	0:00	1:55	Missed FG	MIA 43	6	28	0	28	1	CHI 29	Field Goal

(373) Average MIA 29

^{*} inside opponent's 20

Time of	Possession by Quarter	1st	2nd	3rd	4th	ОТ	Total
Visitor	Chicago Bears	7:35	9:18	3:07	10:21	3:04	33:25
Home	Miami Dolphins	7:25	5:42	11:53	4:39	6:56	36:35

Kickoff Drive No.-Start AverageBears: 6 - CHI 24

Dolphins: 6 - MIA 25



Final Defensive Statistics

Chicago Bears			Re	egular	Defens	ive Pl	ays					5	pecial '	Team	ıs			Misc		
	TKL	AST	СОМВ	SK	/ YDS	TFL	Q	IN	PD	FF	FR	TKL	AST	FF	FR	BL	TKL	AST	FF	FR
R.Smith	6	7	13	0	0	0	0	0	0	0	0	0	0	0	0	0	0	0	0	0
A.Amos	7	2	9	0	0	0	0	0	1	0	0	0	0	0	0	0	0	0	0	0
D.Trevathan	3	5	8	0	0	0	1	0	0	0	0	0	0	0	0	0	0	0	0	0
B.Callahan	6	1	7	0	0	1	1	0	0	0	0	0	0	0	0	0	0	0	0	0
K.Fuller	6	1	7	0	0	0	0	2	2	0	0	0	0	0	0	0	0	0	0	0
A.Hicks	4	3	7	0	0	0	1	0	0	1	0	0	0	0	0	0	0	0	0	0
E.Jackson	5	1	6	0	0	0	0	0	0	0	0	0	0	0	0	0	0	0	0	0
L.Floyd	3	1	4	0	0	0	0	0	0	0	0	0	0	0	0	0	0	0	0	0
A.Lynch	2	1	3	0	0	0	0	0	0	0	0	0	0	0	0	0	0	0	0	0
J.Bullard	1	2	3	0	0	0	0	0	0	0	0	0	0	0	0	0	0	0	0	0
P.Amukamara	2	0	2	0	0	0	0	0	0	0	0	0	0	0	0	0	0	0	0	0
E.Goldman	1	1	2	0	0	0	0	0	0	0	1	0	0	0	0	0	0	0	0	0
K.Mack	1	1	2	0	0	0	0	0	0	0	0	0	0	0	0	0	0	0	0	0
B.Nichols	0	1	1	0	0	0	0	0	0	0	0	0	0	0	0	0	0	0	0	0
N.Kwiatkoski	0	0	0	0	0	0	1	0	0	0	0	0	0	0	0	0	0	0	0	0
R.Robertson-Harris	0	0	0	0	0	0	0	0	1	0	0	0	0	0	0	0	0	0	0	0
J.Daniels	0	0	0	0	0	0	0	0	0	0	0	0	0	0	0	0	1	0	0	0
A.Miller	0	0	0	0	0	0	0	0	0	0	0	0	0	0	0	0	1	0	0	0
Total	47	27	74	0	0	1	4	2	4	1	1	0	0	0	0	0	2	0	0	0

TKL = Tackle AST = Assist COMB = Combined QH=QB Hit IN = Interception PD = Pass Defense FF = Forced Fumble FR = Fumble Recovery

Miami Dolphins			R	egular	Defens	ive Pla	ys					9	pecial '	Team	s			Misc		
	TKL	AST	СОМВ	SK	/ YDS	TFL (ЭН	IN	PD	FF	FR	TKL	AST	FF	FR	BL	TKL	AST	FF	FR
K.Alonso	9	2	11	0	0	0	0	0	0	1	1	0	0	0	0	0	0	0	0	0
R.McMillan	5	1	6	0	0	0	0	0	0	0	0	0	0	0	0	0	0	0	0	0
R.Jones	4	1	5	0	0	0	0	0	1	0	0	0	0	0	0	0	0	0	0	0
T.McTyer	4	0	4	0	0	0	0	0	0	0	0	0	0	0	0	0	0	0	0	0
R.Quinn	2	2	4	0	0	0	0	0	0	1	0	0	0	0	0	0	0	0	0	0
C.Tankersley	2	2	4	0	0	0	0	0	0	0	0	0	1	0	0	0	0	0	0	0
J.Woodard	3	0	3	1	7	1	2	0	0	0	0	0	0	0	0	0	0	0	0	0
X.Howard	3	0	3	0	0	1	0	0	0	0	1	0	0	0	0	0	0	0	0	0
D.Godchaux	3	0	3	0	0	0	0	0	0	0	0	0	0	0	0	0	0	0	0	0
T.McDonald	2	1	3	0	0	0	0	1	1	0	0	0	0	0	0	0	0	0	0	0
M.Fitzpatrick	2	1	3	0	0	0	0	0	1	0	0	0	0	0	0	0	0	0	0	0
A.Branch	1	2	3	0	0	1	0	0	0	0	0	0	0	0	0	0	0	0	0	0
C.Malveaux	0	3	3	0	0	0	0	0	0	0	0	0	0	0	0	0	0	0	0	0
J.Baker	2	0	2	0	0	0	0	0	0	0	0	0	0	0	0	0	0	0	0	0
V.Taylor	1	1	2	1	6	1	1	0	0	0	0	0	0	0	0	0	0	0	0	0
A.Spence	0	2	2	0	0	0	0	0	0	0	0	0	0	0	0	0	0	0	0	0
J.Pittman	0	1	1	0	0	0	0	0	0	0	0	0	0	0	0	0	0	0	0	0
S.Perry	0	0	0	0	0	0	0	0	0	0	0	2	0	0	0	0	0	0	0	0
M.Gesicki	0	0	0	0	0	0	0	0	0	0	0	0	0	0	0	0	1	0	0	0
Total	43	19	62	2	13	4	3	1	3	2	2	2	1	0	0	0	1	0	0	0



First Half Summary

		Scoring Plays	
Dolphins	7 0 = 7	Dolphins	13:07
Bears	0 0 = 0	Bears	16:53
	PERIOD SCORES		TIME OF POSSESSION
			-

Team	Qtr	Time	Play Description (Extra Point) (Drive Info)		Visitor Home
Dolphins	1	8:38	N.O'Leary 5 yd. pass from B.Osweiler (J.Sanders kick) (7-54, 3:39)		0 7
				Chicago Bears	Miami Dolphins
TOTAL FIRS	T DOWN	S		8	9
First Do	owns Rush	ning-Pass	sing-by Penalty	3 - 3 - 2	1 - 7 - 1
THIRD DOW	N EFFICII	ENCY		5-8-63%	4-7-57%
TOTAL NET	YARDS			124	154
Total O	ffensive P	lays		31	30
NET YARDS	RUSHING	3		48	40
NET YARDS	PASSING	3		76	114
Gross \	Yards Pas	sing		89	114
Times t	thrown-yar	ds lost at	tempting to pass	2-13	0-0
Pass Attemp	ots-Comp	letions-F	lad Intercepted	14 - 9 - 0	19 - 12 - 1
Punts-Numb	er and A	verage		2 - 39.5	3 - 42.7
Penalties-Nu	umber and	d Yards		2 - 13	3 - 14
Fumbles-Nu	mber and	Lost		1 - 1	0 - 0
Red Zone Ef	fficiency			0-1-0%	1-1-100%
Average Dri	ve Start			CHI 19	MIA 26

		Chicag	o Bear	s						P	1iami Do	olphins	5				
RUSHING			ATT	YDS	AVG	i	LG	TD	RUSHING			ATT	YDS	AVC	3	LG	TI
J.Howard			7	21	3.0)	6	0	F.Gore			7	22	3.1	1	5	
M.Trubisky			4	14	3.5	,	8	0	K.Drake			2	17	8.5	5	12	(
T.Gabriel			1	9	9.0)	9	0	B.Osweiler			1	6	6.0	0	6	(
B.Cunningham			1	3	3.0)	3	0	A.Wilson			1	-5	-5.0	0	-5	(
T.Cohen			2	1	0.5	,	1	0									
Total			15	48	3.2	2	9	0	Total			11	40	3.6	6	12	(
PASSING	ATT	СМР	YDS	SK/YD	TD	LG	IN	RT	PASSING	ATT	СМР	YDS	SK/YD	TD	LG	IN	RT
M.Trubisky	14	9	89	2/13	0	47	0	82.1	B.Osweiler	19	12	114	0/0	1	25	1	75.3
Total	14	9	89	2/13	0	47	0	82.1	Total	19	12	114	0/0	1	25	1	75.3
PASS RECEIVING		TAR	REC	YDS	AVG	i	LG	TD	PASS RECEIVING	ì	TAR	REC	YDS	AVC	3	LG	TD
T.Gabriel		3	3	60	20.0)	47	0	D.Amendola		5	4	30	7.5	5	11	C
T.Cohen		4	3	12	4.0)	9	0	N.O'Leary		3	3	30	10.0	0	14	1
A.Robinson II		3	2	15	7.5	,	8	0	K.Drake		3	2	6	3.0	0	5	(
T.Burton		1	1	2	2.0)	2	0	J.Grant		1	1	25	25.0	0	25	C
A.Miller		2	0	0	0.0)	0	0	F.Gore		1	1	18	18.0	0	18	C
J.Howard		1	0	0	0.0)	0	0	A.Wilson		2	1	5	5.0	0	5	(
									M.Gesicki		1	0	0	0.0	0	0	C
									D.Parker		1	0	0	0.0	0	0	C
									K.Stills		1	0	0	0.0	0	0	(
Total		14	9	89	9.9)	47	0	Total		18	12	114	9.5	5	25	1
Chicago Bears				Regu	lar De	fen	sive I	Plays		Specia	Teams			M	1isc		
	TK	L AS	т соі	мв 9	SK /	YDS	TFL	. Q	IN PD FF FR	TKL AS	T FF	FR	BL TK	(L A	ST	FF	FR
R.Smith		3	2	5	0	()	0 0	0 0 0 0	l o	0 0	0	0	0	0	0	0

Cnicago Bears			R	egular	Detensi	ve Pi	ays					Spe	eciai ie	ams				MISC		
	TKL	AST	СОМВ	SK	/ YDS	TFL	Q	IN	PD	FF	FR	TKL	AST	FF	FR	BL	TKL	AST	FF	FR
R.Smith	3	2	5	0	0	0	0	0	0	0	0	0	0	0	0	0	0	0	0	0
A.Amos	3	1	4	0	0	0	0	0	1	0	0	0	0	0	0	0	0	0	0	0
K.Fuller	3	1	4	0	0	0	0	1	1	0	0	0	0	0	0	0	0	0	0	0
L.Floyd	2	1	3	0	0	0	0	0	0	0	0	0	0	0	0	0	0	0	0	0
Total	11	5	16	0	0	0	0	1	2	0	0	0	0	0	0	0	0	0	0	0
												_								

Miami Dolphins		Regular Defensive Plays										Special Teams				Misc				
	TKL	AST	СОМВ	SK	/ YDS	TFL	QН	IN	PD	FF	FR	TKL	AST	FF	FR	BL	TKL	AST	FF	FR
K.Alonso	6	0	6	0	0	0	0	0	0	0	1	0	0	0	0	0	0	0	0	0
R.McMillan	3	1	4	0	0	0	0	0	0	0	0	0	0	0	0	0	0	0	0	0
T.McTyer	3	0	3	0	0	0	0	0	0	0	0	0	0	0	0	0	0	0	0	0
J.Woodard	3	0	3	1	7	1	2	0	0	0	0	0	0	0	0	0	0	0	0	0
Total	15	1	16	1	7	1	2	0	0	0	1	0	0	0	0	0	0	0	0	0



Play By Play		Fi	rst	Qu	arter		10/14/2018
CHI wins the coin to	s and elects to defer. MIA elects to Receive	, and CHI	elects t	o defer	d the east goal	1.	
C.Parkey kicks 65 ya	rds from CHI 35 to end zone, Touchback.						
Miami Dolphins at 1	5:00						
1-10-MIA 25	(15:00) (Shotgun) F.Gore left guard to M	IA 30 for 5	yards	(E.Gol	dman; L.Floyd	i).	
2-5-MIA 30	(14:36) (No Huddle) B.Osweiler pass sho	rt left to N	.O'Leaı	y to M	IA 44 for 14 y	rards (P.Amukamara).	P1
1-10-MIA 44	(14:05) (No Huddle) F.Gore up the midd	e to MIA 4	8 for 4	yards	(E.Goldman, R	R.Smith).	
2-6-MIA 48	(13:29) (No Huddle) B.Osweiler pass inc	omplete de	ep mid	dle to I	C.Stills.		
3-6-MIA 48	(13:23) (Shotgun) B.Osweiler pass incom	plete deep	right to	A.Wi	lson.		
4-6-MIA 48	(13:19) (Punt formation) M.Haack punts	42 yards to	CHI 1	0, Cent	er-J.Denney, f	fair catch by T.Cohen.	
Chicago Bears at 13	:11						
1-10-CHI 10	(13:11) (Shotgun) M.Trubisky pass incor	nplete deep	left to	A.Rob	inson II.		
2-10-CHI 10	(13:04) (Shotgun) J.Howard right tackle	o CHI 12 f	or 2 ya	rds (R.	Quinn).		
3-8-CHI 12	(12:30) (Shotgun) M.Trubisky pass incor	nplete deep	middle	e to A.l	Miller.		
4-8-CHI 12	(12:24) (Punt formation) P.O'Donnell pur	nts 42 yards	s to MI	A 46, C	Center-P.Scales	s, fair catch by J.Grant.	
Miami Dolphins at 1	2:17						
1-10-MIA 46	(12:17) F.Gore left tackle to MIA 46 for	no gain (R.	Smith).				
2-10-MIA 46	(11:42) (No Huddle) K.Drake up the mid	dle to CHI	49 for	5 yards	(R.Smith; D.7	Γrevathan).	
3-5-CHI 49	(10:59) (No Huddle, Shotgun) B.Osweile	r pass deep	right t	o J.Gra	nt to CHI 24 fe	for 25 yards (A.Amos).	P2
	Penalty on CHI-K.Fuller, Illegal Contact	declined.					
1-10-CHI 24	(10:28) F.Gore right guard to CHI 21 for	3 yards (K	Mack;	K.Full	er).		
2-7-CHI 21	(9:50) (Shotgun) B.Osweiler pass short le	ft to D.Am	endola	to CH	I 15 for 6 yards	s (L.Floyd).	
	PENALTY on CHI-L.Floyd, Unnecessary	Roughnes	s, 8 yar	ds, enfe	orced at CHI 1	15.	X3
1-7-CHI 7	(9:15) (Shotgun) F.Gore left guard to CH	I 5 for 2 ya	rds (L.	Floyd,	A.Hicks).		
2-5-CHI 5	(8:42) B.Osweiler pass short right to N	O'Leary f	or 5 ya	rds, T	OUCHDOWN	N.	P4
	J.Sanders extra point is GOOD, Center-J.	Denney, H	older-N	1.Haac	k.		
	CHI 0 MIA 7,	7 plays, 5	4 yards	, 1 per	alty, 3:39 dr	ive, 6:22 elapsed	
J.Sanders kicks 65 ya	rds from MIA 35 to end zone, Touchback.						
Chicago Bears at 8:	38						
1-10-CHI 25	(8:38) (Shotgun) T.Gabriel right end to C	HI 34 for 9	yards	(R.Jone	es).		
2-1-CHI 34	(8:01) (Shotgun) M.Trubisky pass short l	eft to T.Ga	briel to	CHI 3	4 for no gain (T.McTyer).	
3-1-CHI 34	(7:17) M.Trubisky right guard to CHI 38	for 4 yards	(K.Ald	onso).			R1
1-10-CHI 38	(6:39) (Shotgun) M.Trubisky scrambles i	ight end pu	shed o	b at CH	II 46 for 8 yard	ds (K.Alonso).	
2-2-CHI 46	(5:58) (Shotgun) B.Sowell reported in as	eligible. T	.Cohen	up the	middle to CH	II 47 for 1 yard (K.Alonso, R.McMillan).	
3-1-CHI 47	(5:22) (Shotgun) M.Trubisky pass short r	niddle to T	.Burtor	to CH	I 49 for 2 yard	ds (J.Woodard).	P2
1-10-CHI 49	(4:45) (Shotgun) M.Trubisky pass short l	eft to T.Co	hen pus	shed ob	at MIA 44 for	r 7 yards (K.Alonso).	
2-3-MIA 44	(3:55) (Shotgun) PENALTY on CHI, Dela	y of Game	, 5 yara	ls, enfo	rced at MIA 4	4 - No Play.	
2-8-MIA 49	(3:35) (Shotgun) J.Howard right guard to	MIA 43 fo	r 6 yar	ds (K.A	Alonso, A.Sper	nce).	
3-2-MIA 43	(2:51) M.Trubisky scrambles right end to	MIA 42 fo	r 1 yar	d (R.M	cMillan).		
4-1-MIA 42	(2:03) T.Cohen left end to MIA 42 for no	gain (R.Jo	nes).				
Miami Dolphins at 1	:57						
1-10-MIA 41	(1:57) (Shotgun) B.Osweiler pass short n	iddle to F.	Gore to	CHI 4	1 for 18 yards	(K.Fuller).	P5
1-10-CHI 41	(1:18) (No Huddle, Shotgun) A.Wilson le	ft end to C	HI 46 1	or -5 y	ards (B.Callah	nan).	
2-15-CHI 46	(:36) (Shotgun) B.Osweiler pass short lef	t to D.Ame	ndola t	o CHI	39 for 7 yards	(A.Amos).	
END OF QUARTE		First I	Owns		Effici	encies	
	Score Poss	R P	X	T	3 Down	4 Down	
Chicago Bears	0 7:35	1 1	0	2	2/4	0/1	
Miami Dolphins	7 7:25	0 4	1	5	1/2	0/0	

40



Play By Play	Second Quarter	10/14/2018
Miami Dolphins co	ntinued.	
3-8-CHI 39	(15:00) (Shotgun) B.Osweiler pass incomplete short middle to D.Amendola (R.Robertson-Harris).	
4-8-CHI 39	(14:57) (Punt formation) M.Haack punts 39 yards to end zone, Center-J.Denney, Touchback.	
Chicago Bears at 1	4:48	
1-10-CHI 20	(14:48) (Shotgun) M.Trubisky pass incomplete short middle to A.Robinson II.	
	PENALTY on MIA-K.Alonso, Defensive Pass Interference, 4 yards, enforced at CHI 20 - No Play.	X3
1-10-CHI 24	(14:44) (Shotgun) M.Trubisky sacked at CHI 17 for -7 yards (J.Woodard).	
2-17-CHI 17	(14:01) (Shotgun) M.Trubisky pass short right to A.Robinson II to CHI 25 for 8 yards (X.Howard).	
3-9-CHI 25	(13:21) (Shotgun) M.Trubisky pass short left to T.Gabriel to CHI 38 for 13 yards (T.McTyer) [J.Woodard].	P4
1-10-CHI 38	(12:55) (Shotgun) J.Howard left guard to CHI 41 for 3 yards (C.Malveaux; V.Taylor).	
2-7-CHI 41	(12:14) (Shotgun) M.Trubisky pass incomplete deep right to T.Cohen.	
3-7-CHI 41	(12:09) (Shotgun) M.Trubisky pass incomplete deep left to T.Gabriel.	
	PENALTY on MIA-T.McTyer, Defensive Holding, 5 yards, enforced at CHI 41 - No Play.	X5
1-10-CHI 46	(12:02) (Shotgun) J.Howard left guard to CHI 48 for 2 yards (D.Godchaux, R.Quinn).	
2-8-CHI 48	(11:22) (Shotgun) M.Trubisky pass short left to A.Robinson II to MIA 45 for 7 yards (J.Woodard). MIA-J.Woodard was injured during the pl. His return is Questionable.	
3-1-MIA 45	(11:00) M.Trubisky up the middle to MIA 44 for 1 yard (A.Branch; C.Malveaux).	R6
1-10-MIA 44	(10:16) (Shotgun) M.Trubisky pass short middle to T.Cohen to MIA 48 for -4 yards (A.Branch).	
2-14-MIA 48	(9:34) (Shotgun) M.Trubisky pass incomplete short middle to A.Miller.	
3-14-MIA 48	(9:30) (Shotgun) M.Trubisky sacked at CHI 46 for -6 yards (V.Taylor).	
4-20-CHI 46	(8:48) (Punt formation) P.O'Donnell punts 37 yards to MIA 17, Center-P.Scales, out of bounds.	
Miami Dolphins at	8:41	
1-10-MIA 17	(8:41) F.Gore left guard to MIA 21 for 4 yards (A.Hicks).	
2-6-MIA 21	(8:09) (No Huddle, Shotgun) PENALTY on MIA-J.Davis, False Start, 5 yards, enforced at MIA 21 - No Play.	
2-11-MIA 16	(8:03) (Shotgun) B.Osweiler scrambles right end to MIA 22 for 6 yards (D.Trevathan, B.Nichols).	
3-5-MIA 22	(7:16) (No Huddle, Shotgun) B.Osweiler pass short left to K.Drake to MIA 23 for 1 yard (R.Smith).	
4-4-MIA 23	(6:30) (Punt formation) M.Haack punts 47 yards to CHI 30, Center-J.Denney. T.Cohen to CHI 35 for 5 yards (S.Perry).	
Chicago Bears at 6	5:18	
1-10-CHI 35	(6:18) (Shotgun) M.Trubisky pass deep left to T.Gabriel to MIA 18 for 47 yards (T.McTyer).	P7
1-10-MIA 18	(5:31) (Shotgun) M.Trubisky pass incomplete short right to J.Howard.	
2-10-MIA 18	(5:27) (Shotgun) M.Trubisky pass short left to T.Cohen pushed ob at MIA 9 for 9 yards (J.Baker).	
3-1-MIA 9	(4:50) (Shotgun) B.Sowell reported in as eligible. J.Howard left guard to MIA 6 for 3 yards (R.McMillan).	R8
<u>1-6-MIA 6</u>	(4:11) (Shotgun) J.Howard left guard to MIA 2 for 4 yards (R.McMillan).	
2-2-MIA 2	(3:35) (Shotgun) J.Howard left guard to MIA 1 for 1 yard (R.Quinn). FUMBLES (R.Quinn), RECOVERED by MIA-K.Alonso at MIA 1. K.Alonso to MIA 1 for no gain (J.Daniels). Penalty on CHI-B.Massie, Illegal Formation, declined.	
Miami Dolphins at	1 3:29	
1-10-MIA 1	(3:29) B.Osweiler pass short right to N.O'Leary pushed ob at MIA 12 for 11 yards (K.Fuller).	P6
<u>1-10-MIA 12</u>	(2:59) (Shotgun) F.Gore right tackle to MIA 16 for 4 yards (K.Mack).	
2-6-MIA 16	(2:17) (No Huddle, Shotgun) B.Osweiler pass short middle to A.Wilson to MIA 21 for 5 yards (K.Fuller, A.Amos).	
Two-Minute Warni	ng	
3-1-MIA 21	(2:00) (Shotgun) K.Drake left guard to MIA 33 for 12 yards (D.Trevathan; J.Bullard).	R7
1-10-MIA 33	(1:27) (No Huddle) B.Osweiler pass incomplete short middle to M.Gesicki (A.Amos).	
2-10-MIA 33	(1:23) (No Huddle, Shotgun) B.Osweiler pass short right to D.Amendola to MIA 39 for 6 yards (B.Callahan).	
3-4-MIA 39	(:52) (No Huddle, Shotgun) B.Osweiler pass short left to K.Drake ran ob at MIA 44 for 5 yards (R.Smith).	P8
1-10-MIA 44	(:47) (No Huddle, Shotgun) B.Osweiler pass incomplete deep right.	
2-10-MIA 44	(:41) (Shotgun) B.Osweiler pass incomplete short left to K.Drake [N.Kwiatkoski].	
	Timeout #1 by MIA at 00:37.	
3-10-MIA 44	(:37) (Shotgun) B.Osweiler pass short middle to D.Amendola to CHI 45 for 11 yards (A.Amos).	P9
	Timeout #2 by MIA at 00:31.	
1-10-CHI 45	(:31) (Shotgun) B.Osweiler pass deep right intended for D.Parker INTERCEPTED by K.Fuller at CHI 4. K.Fuller to CHI 4 for no gain.	
Chicago Bears at 0	0:22	
1-10-CHI 4	(:22) B.Sowell reported in as eligible. B.Cunningham right guard to CHI 7 for 3 yards (K.Alonso).	
1-10-01114	(22) Distance reported in as engine. Dicumingham fight guard to CHI / 101 3 yatus (K.Alonso).	

END OF QUARTER	Time	F	irst D	owns		Efficiencies			
	Score	Poss	R	P	\mathbf{X}	T	3 Down	4 Dowr	
Chicago Bears	0	9:18	2	2	2	6	3/4	0/0	
Miami Dolphins	7	5:42	1	3	0	4	3/5	0/0	



Play By Play	Third Quarter	0/14/2018
CHI elects to Recei	ive, and MIA elects to defend the goal.	
J.Sanders kicks 65 y	yards from MIA 35 to end zone, Touchback.	
Chicago Bears at 1	15:00	
1-10-CHI 25	(15:00) (Shotgun) M.Trubisky right end to MIA 47 for 28 yards (T.McDonald).	R9
<u>1-10-MIA 47</u>	(14:19) (No Huddle, Shotgun) M.Trubisky pass incomplete deep left to A.Robinson II.	
	PENALTY on MIA-M.Fitzpatrick, Defensive Pass Interference, 32 yards, enforced at MIA 47 - No Play.	X10
1-10-MIA 15	(14:12) (Shotgun) M.Trubisky pass short left to T.Cohen to MIA 9 for 6 yards (R.McMillan).	
2-4-MIA 9	(13:27) (Shotgun) M.Trubisky pass short middle to T.Burton for 9 yards, TOUCHDOWN.	P11
	C.Parkey extra point is GOOD, Center-P.Scales, Holder-P.O'Donnell.	_
	CHI 7 MIA 7, 3 plays, 75 yards, 1 penalty, 1:37 drive, 1:37 elapsed	
	yards from CHI 35 to end zone, Touchback.	
Miami Dolphins at		
1-10-MIA 25	(13:23) F.Gore left tackle to MIA 34 for 9 yards (D.Trevathan).	7.10
2-1-MIA 34	(12:48) (No Huddle, Shotgun) K.Drake left end pushed ob at MIA 37 for 3 yards (B.Callahan).	R10
1-10-MIA 37	(12:06) (No Huddle, Shotgun) B.Osweiler pass incomplete short left to D.Amendola.	
2-10-MIA 37	(12:01) (No Huddle, Shotgun) K.Drake up the middle to MIA 40 for 3 yards (D.Trevathan; J.Bullard).	c
3-7-MIA 40	(11:40) (No Huddle, Shotgun) B.Osweiler pass short right intended for A.Wilson INTERCEPTED by K.Fuller at MIA 47. K.Fuller to MIA 12 f 35 vards (M.Gesicki).	or
Chicago Bears at 1	11:33	
1-10-MIA 12	(11:33) (Shotgun) M.Trubisky pass short middle to A.Robinson II for 12 yards, TOUCHDOWN.	P12
	C.Parkey extra point is GOOD, Center-P.Scales, Holder-P.O'Donnell.	
	CHI 14 MIA 7, 1 plays, 12 yards, 0:05 drive, 3:32 elapsed	
C.Parkey kicks 65 y	yards from CHI 35 to end zone, Touchback.	
Miami Dolphins at	111:28	
1-10-MIA 25	(11:28) K.Drake right guard to MIA 31 for 6 yards (R.Smith).	
2-4-MIA 31	(10:53) (No Huddle) B.Osweiler pass short right to N.O'Leary to 50 for 19 yards (A.Amos).	P11
<u>1-10-50</u>	(10:19) (No Huddle) K.Drake up the middle to CHI 41 for 9 yards (A.Lynch; B.Callahan).	
2-1-CHI 41	(9:35) (Shotgun) B.Osweiler pass short right to D.Amendola to CHI 36 for 5 yards (K.Fuller).	P12
1-10-CHI 36	(8:53) B.Osweiler pass incomplete short right.	
2-10-CHI 36	(8:41) F.Gore up the middle to CHI 32 for 4 yards (A.Hicks).	
3-6-CHI 32	(7:58) (Shotgun) B.Osweiler pass incomplete short left to D.Amendola [B.Callahan].	
4-6-CHI 32	(7:55) (Field Goal formation) J.Sanders 50 yard field goal is GOOD, Center-J.Denney, Holder-M.Haack.	_
10 1 1:1 65	CHI 14 MIA 10, 8 plays, 43 yards, 3:38 drive, 7:10 elapsed	
•	yards from MIA 35 to end zone, Touchback.	
Chicago Bears at 7		D12
	(7.50) M.Trubisky pass deep left to T.Gabriel to MIA 21 for 54 yards (T.McTyer).	P13
1-10-MIA 21 2-10-MIA 21	(7:02) M.Trubisky pass incomplete short right. (6:55) (Shotgun) T.Cohen left end for 21 yards, TOUCHDOWN.	R14
2-10-WIA 21	C.Parkey extra point is GOOD, Center-P.Scales, Holder-P.O'Donnell.	K14
		\neg
C Parkey bicks 65 v	CHI 21 MIA 10, 3 plays, 75 yards, 1:00 drive, 8:10 elapsed	
Miami Dolphins at	yards from CHI 35 to end zone, Touchback.	
1-10-MIA 25	(6:50) B.Osweiler pass incomplete short middle to D.Amendola.	
1 10 1111 23	PENALTY on CHI-L.Floyd, Roughing the Passer, 15 yards, enforced at MIA 25 - No Play.	X13
1-10-MIA 40	(6:45) B.Osweiler pass short middle to D.Amendola to CHI 47 for 13 yards (A.Amos) [A.Hicks].	P14
1-10-CHI 47	(6:13) (No Huddle) F.Gore left guard to CHI 39 for 8 yards (E.Jackson; R.Smith).	114
2-2-CHI 39	(5:37) K.Drake left guard to CHI 35 for 4 yards (J.Bullard, R.Smith).	R15
1-10-CHI 35	(4:53) (No Huddle, Shotgun) B.Osweiler pass short left to D.Amendola pushed ob at CHI 30 for 5 yards (A.Amos).	KIS
2-5-CHI 30	(4:22) (No Huddle) K.Drake left guard to CHI 26 for 4 yards (R.Smith, D.Trevathan).	
3-1-CHI 26	(3:40) B.Osweiler up the middle to CHI 24 for 2 yards (D.Trevathan).	R16
1-10-CHI 24	(2:59) F.Gore up the middle to CHI 13 for 11 yards (P.Amukamara).	R17
1-10-CHI 13	(2:14) (Shotgun) PENALTY on MIA, Delay of Game, 5 yards, enforced at CHI 13 - No Play.	,
1-15-CHI 18	(1:54) (Shotgun) B.Osweiler pass short right to K.Drake ran ob at CHI 18 for no gain (K.Fuller).	
2-15-CHI 18	(1:18) (Shotgun) B.Osweiler pass short middle to M.Gesicki ran ob at CHI 7 for 11 yards (A.Lynch).	
3-4-CHI 7	(:36) B.Osweiler pass incomplete short left.	
4-4-CHI 7	(:30) (Field Goal formation) J.Sanders 25 yard field goal is GOOD, Center-J.Denney, Holder-M.Haack.	
. , cm ,	CHI 21 MIA 13, 11 plays, 68 yards, 1 penalty, 6:25 drive, 14:35 elapsed	
I Sandere kieke 65 x	yards from MIA 35 to end zone, Touchback.	
Chicago Bears at 0		
1-10-CHI 25	(:25) (Shotgun) M.Trubisky right end to CHI 28 for 3 yards (K.Alonso; C.Tankersley).	
END OF QUARTI		
LAD OF QUARTI	Score Poss R P X T 3 Down 4 Down	
Chicago Bears	21 3:07 2 3 1 6 0/0 0/0	

2018 GAME RELEASE

Miami Dolphins



Play By Play	Fourth Quarter	10/14/2018
Chicago Bears contin	nued.	
2-7-CHI 28	(15:00) (Shotgun) M.Trubisky pass short middle to T.Cohen to MIA 22 for 50 yards (R.Jones).	P15
1-10-MIA 22	(14:08) M.Trubisky up the middle to MIA 16 for 6 yards (R.Jones).	
	PENALTY on CHI-B.Massie, Illegal Formation, 5 yards, enforced at MIA 22 - No Play.	
1-15-MIA 27	(13:42) (Shotgun) J.Howard up the middle to MIA 24 for 3 yards (D.Godchaux).	
2-12-MIA 24 1-3-MIA 3	(13:01) (Shotgun) M.Trubisky pass deep left to A.Robinson II to MIA 3 for 21 yards (C.Tankersley). Miami challenged the pass completion ruling, and the play was Upheld. The ruling on the field was confirmed. (Timeout #1.) (12:26) B.Sowell reported in as eligible. M.Trubisky pass short right to T.Cohen for 3 yards, TOUCHDOWN NULLIFIED by Penalty.	P16
	PENALTY on CHI-T.Burton, Offensive Pass Interference, 10 yards, enforced at MIA 3 - No Play.	
1-13-MIA 13	(12:21) M.Trubisky pass deep middle intended for B.Braunecker INTERCEPTED by T.McDonald at MIA -5. Touchback.	
Miami Dolphins at	12:13	
1-10-MIA 20	(12:13) (Shotgun) B.Osweiler pass incomplete short left to J.Grant.	
2-10-MIA 20	(12:09) (No Huddle, Shotgun) B.Osweiler pass short left to J.Grant to MIA 25 for 5 yards (B.Callahan).	
3-5-MIA 25	(11:30) (Shotgun) B.Osweiler pass short middle to A.Wilson to CHI 47 for 28 yards (E.Jackson) [D.Trevathan].	P18
1-10-CHI 47	(10:44) (No Huddle, Shotgun) B.Osweiler pass short right to J.Grant to CHI 45 for 2 yards (E.Jackson).	
2-8-CHI 45	(10:03) (Shotgun) K.Drake left guard to CHI 43 for 2 yards (A.Lynch, R.Smith).	
3-6-CHI 43	(9:19) (Shotgun) B.Osweiler pass short right to A.Wilson for 43 yards, TOUCHDOWN.	P19
	(Pass formation) TWO-POINT CONVERSION ATTEMPT. B.Osweiler pass to K.Stills is complete. ATTEMPT SUCCEEDS.	
	CHI 21 MIA 21, 6 plays, 80 yards, 3:05 drive, 5:52 elapsed	
J.Sanders kicks 65 ya	ards from MIA 35 to end zone, Touchback.	
Chicago Bears at 9:	08	
1-10-CHI 25	(9:08) (Shotgun) M.Trubisky pass short middle to T.Burton to CHI 32 for 7 yards (T.McDonald).	
2-3-CHI 32	(8:28) (Shotgun) J.Howard up the middle to CHI 33 for 1 yard (R.McMillan).	
3-2-CHI 33	(7:45) (Shotgun) M.Trubisky pass incomplete short right to A.Robinson II.	
	PENALTY on MIA-M.Fitzpatrick, Defensive Pass Interference, 6 yards, enforced at CHI 33 - No Play.	X17
1-10-CHI 39	(7:41) (Shotgun) B.Sowell reported in as eligible. M.Trubisky pass incomplete deep left to A.Miller (M.Fitzpatrick).	
2-10-CHI 39	(7:33) (Shotgun) T.Cohen left end to CHI 46 for 7 yards (A.Spence; J.Pittman).	
3-3-CHI 46	(6:53) (Shotgun) M.Trubisky pass short right to T.Cohen ran ob at MIA 43 for 11 yards (K.Alonso).	P18
1-10-MIA 43	(6:14) (Shotgun) B.Sowell reported in as eligible. M.Trubisky scrambles up the middle to MIA 40 for 3 yards (X.Howard).	
2-7-MIA 40	(5:31) (Shotgun) J.Howard left guard to MIA 34 for 6 yards (C.Tankersley; R.Quinn).	
3-1-MIA 34	(4:49) (Shotgun) J.Howard left guard to MIA 30 for 4 yards (D.Godchaux).	R19
1-10-MIA 30	(4:10) (Shotgun) B.Cunningham up the middle to MIA 29 for 1 yard (M.Fitzpatrick, C.Malveaux).	
2-9-MIA 29	(3:29) (Shotgun) B.Sowell reported in as eligible. M.Trubisky pass incomplete deep middle to T.Cohen (R.Jones). Timeout #1 by CHI at 03:23.	
3-9-MIA 29	(3:23) (Shotgun) M.Trubisky pass deep middle to A.Miller for 29 yards, TOUCHDOWN.	P20
3-7-WIA 27	C.Parkey extra point is GOOD, Center-P.Scales, Holder-P.O'Donnell.	120
	CHI 28 MIA 21, 11 plays, 75 yards, 1 penalty, 5:51 drive, 11:43 elapsed	
C Parkey kicks 65 va	ards from CHI 35 to end zone, Touchback.	
Miami Dolphins at		
1-10-MIA 25	(3:17) (Shotgun) B.Osweiler pass short middle to A.Wilson for 75 yards, TOUCHDOWN.	P20
	J.Sanders extra point is GOOD, Center-J.Denney, Holder-M.Haack,	
	PENALTY on CHI-J.Bullard, Leverage, 15 yards, enforced between downs.	
	CHI 28 MIA 28, 1 plays, 75 yards, 0:16 drive, 11:59 elapsed	
J.Sanders kicks 46 ya	ards from 50 to CHI 4. B.Cunningham to CHI 20 for 16 yards (S.Perry, C.Tankersley).	
	01, (1st play from scrimmage 2:55)	
1-10-CHI 20	(2:55) (Shotgun) M.Trubisky pass short right to A.Robinson II to CHI 36 for 16 yards (K.Alonso).	P21
1-10-CHI 36	(2:11) (Shotgun) M.Trubisky pass short right to T.Gabriel to CHI 32 for -4 yards (X.Howard).	
Two-Minute Warnin		
2-14-CHI 32	(2:00) (Shotgun) M.Trubisky pass short right to T.Cohen to CHI 43 for 11 yards (K.Alonso). FUMBLES (K.Alonso), RECOVERED by MI	A-
	X.Howard at CHI 45. X.Howard to CHI 45 for no gain (A.Miller).	
Miami Dolphins at 1 1-10-CHI 45		
	(1:52) (Shotgun) B.Osweiler pass incomplete short left to K.Drake.	
2-10-CHI 45	(1:45) (Shotgun) B.Osweiler pass short left to A.Wilson to CHI 45 for no gain (E.Jackson).	
3-10-CHI 45	(1:05) (Shotgun) B.Osweiler pass short right to A.Wilson to CHI 41 for 4 yards (R.Smith).	
4 6 0777 11	Timeout #2 by CHI at 00:41.	
4-6-CHI 41	(:41) (Punt formation) M.Haack punts 34 yards to CHI 7, Center-J.Denney, downed by MIA-W.Aikens.	
Chicago Bears at 0:		
1-10-CHI 7 END OF OUARTE	(:34) M.Trubisky kneels to CHI 6 for -1 yards. R Time First Downs Efficiencies	

•		-						
	Time	First Downs				Efficiencies		
Score	Poss	R	P	X	T	3 Down	4 Down	
28	10:21	1	5	1	7	3/3	0/0	
28	4:39	0	3	0	3	2/3	0/0	
	28	Score Poss 28 10:21	Score Poss R 28 10:21 1	Score Poss R P 28 10:21 1 5	Score Poss R P X 28 10:21 1 5 1	Score Poss R P X T 28 10:21 1 5 1 7	Score Poss R P X T 3 Down 28 10:21 1 5 1 7 3/3	



Chicago Bears vs Miami Dolphins at Hard Rock Stadium

Play By Play	Overtime	10/14/2018
MIA wins toss, elect	ts to Receive, and CHI elects to defend the East goal.	
C.Parkey kicks 65 ya	ards from CHI 35 to end zone, Touchback.	
Miami Dolphins at	10:00	
1-10-MIA 25	(10:00) (Shotgun) B.Osweiler pass short left to A.Wilson to MIA 26 for 1 yard (E.Jackson).	
	PENALTY on MIA-D.Amendola, Illegal Block Above the Waist, 10 yards, enforced at MIA 25 - No Play.	
1-20-MIA 15	(9:33) (Shotgun) F.Gore left guard to MIA 24 for 9 yards (E.Jackson).	
2-11-MIA 24	(8:52) B.Osweiler pass incomplete short left to A.Wilson.	
3-11-MIA 24	(8:47) (Shotgun) B.Osweiler pass deep right to K.Stills to CHI 41 for 35 yards (A.Amos).	P21
1-10-CHI 41	(8:04) (No Huddle) K.Drake up the middle to CHI 39 for 2 yards (D.Trevathan; A.Hicks).	
2-8-CHI 39	(7:17) F.Gore left tackle to CHI 7 for 32 yards (B.Callahan, A.Amos). CHI-D.Trevathan was injured during the play. His return is Questional	ole. R22
<u>1-7-CHI 7</u>	(6:36) (Shotgun) F.Gore right end to CHI 2 for 5 yards (K.Fuller, R.Smith).	
2-2-CHI 2	(5:50) F.Gore up the middle to CHI 1 for 1 yard (R.Smith; A.Hicks).	
	Timeout #1 by MIA at 05:07.	
3-1-CHI 1	(5:06) K.Drake right guard to CHI 1 for no gain (A.Hicks), FUMBLES (A.Hicks), RECOVERED by CHI-E.Goldman at CHI -1. Touchback. The Replay Official reviewed the fumble ruling, and the play was Upheld. The ruling on the field stands.	
Chicago Bears at 4:	:59	
1-10-CHI 20	(4:59) M.Trubisky pass short right to T.Burton ran ob at CHI 25 for 5 yards (C.Tankersley).	
2-5-CHI 25	(4:55) (Shotgun) J.Howard right guard to CHI 44 for 19 yards (R.Jones; M.Fitzpatrick).	R22
1-10-CHI 44	(4:19) (Shotgun) J.Howard up the middle to MIA 41 for 15 yards (J.Baker).	R23
<u>1-10-MIA 41</u>	(3:39) (Shotgun) T.Cohen up the middle to MIA 39 for 2 yards (M.Fitzpatrick).	
2-8-MIA 39	(2:54) (Shotgun) B.Cunningham right guard to MIA 35 for 4 yards (R.Jones, K.Alonso).	
	Timeout #1 by CHI at 02:11.	
3-4-MIA 35	(2:10) J.Howard right guard to MIA 35 for no gain (A.Branch; T.McDonald).	
Two-Minute Warnin	ng	
4-4-MIA 35	(2:00) (Field Goal formation) C.Parkey 53 yard field goal is No Good, Wide Right, Center-P.Scales, Holder-P.O'Donnell.	
Miami Dolphins at	1:55	
1-10-MIA 43	(1:55) K.Drake left tackle to MIA 47 for 4 yards (L.Floyd).	
2-6-MIA 47	(1:15) (Shotgun) B.Osweiler pass short middle to K.Drake to CHI 38 for 15 yards (E.Jackson).	P23
1-10-CHI 38	(:40) K.Drake left guard to CHI 35 for 3 yards (A.Hicks).	
	Timeout #2 by MIA at 00:33.	
2-7-CHI 35	(:33) (Shotgun) B.Osweiler pass short right to D.Amendola to CHI 29 for 6 yards (B.Callahan).	
3-1-CHI 29	(:03) B.Osweiler spiked the ball to stop the clock.	
	Timeout #2 by CHI at 00:03.	
4-1-CHI 29	(:03) (Field Goal formation) J.Sanders 47 yard field goal is GOOD, Center-J.Denney, Holder-M.Haack.	

CHI 28 MIA 31, 6 plays, 28 yards, 1:55 drive, 15:00 elapsed									
END OF QUARTER		Time	F	irst D	owns		Effici	encies	
	Score	Poss	R	P	X	T	3 Down	4 Down	
Chicago Bears	28	3:04	2	0	0	2	0/1	0/0	
Miami Dolphins	31	6:56	1	2	0	3	1/3	0/0	

44



Miscellaneous Statistics Report

Chicago Bears vs Miami Dolphins 10/14/2018 at Hard Rock Stadium

Ten Longest Plays for Chicago Bears

Yards	Qtr	Play Start	Play Description
54	3	1-10-CHI 25	(7:50) M.Trubisky pass deep left to T.Gabriel to MIA 21 for 54 yards (T.McTyer).
50	4	2-7-CHI 28	(15:00) (Shotgun) M.Trubisky pass short middle to T.Cohen to MIA 22 for 50 yards (R.Jones).
47	2	1-10-CHI 35	(6:18) (Shotgun) M.Trubisky pass deep left to T.Gabriel to MIA 18 for 47 yards (T.McTyer).
29	4	3-9-MIA 29	(3:23) (Shotgun) M.Trubisky pass deep middle to A.Miller for 29 yards, TOUCHDOWN.
28	3	1-10-CHI 25	(15:00) (Shotgun) M.Trubisky right end to MIA 47 for 28 yards (T.McDonald).
21	3	2-10-MIA 21	(6:55) (Shotgun) T.Cohen left end for 21 yards, TOUCHDOWN.
21	4	2-12-MIA 24	(13:01) (Shotgun) M.Trubisky pass deep left to A.Robinson II to MIA 3 for 21 yards (C.Tankersley). Miami challenged the pass completion ruling, and the play was Upheld. The ruling on the field was confirmed. (Timeout #1.)
19	5	2-5-CHI 25	(4:55) (Shotgun) J.Howard right guard to CHI 44 for 19 yards (R.Jones; M.Fitzpatrick).
16	4	1-10-CHI 20	(2:55) (Shotgun) M.Trubisky pass short right to A.Robinson II to CHI 36 for 16 yards (K.Alonso).
15	5	1-10-CHI 44	(4:19) (Shotgun) J.Howard up the middle to MIA 41 for 15 yards (J.Baker).

Ten Longest Plays for Miami Dolphins

Yards	Qtr	Play Start	Play Description
75	4	1-10-MIA 25	(3:17) (Shotgun) B.Osweiler pass short middle to A.Wilson for 75 yards, TOUCHDOWN.
43	4	3-6-CHI 43	(9:19) (Shotgun) B.Osweiler pass short right to A.Wilson for 43 yards, TOUCHDOWN.
35	5	3-11-MIA 24	(8:47) (Shotgun) B.Osweiler pass deep right to K.Stills to CHI 41 for 35 yards (A.Amos).
32	5	2-8-CHI 39	(7:17) F.Gore left tackle to CHI 7 for 32 yards (B.Callahan, A.Amos). CHI-D.Trevathan was injured during the play. His return
28	4	3-5-MIA 25	(11:30) (Shotgun) B.Osweiler pass short middle to A.Wilson to CHI 47 for 28 yards (E.Jackson) [D.Trevathan].
25	1	3-5-CHI 49	(10:59) (No Huddle, Shotgun) B.Osweiler pass deep right to J.Grant to CHI 24 for 25 yards (A.Amos).
19	3	2-4-MIA 31	(10:53) (No Huddle) B.Osweiler pass short right to N.O'Leary to 50 for 19 yards (A.Amos).
18	1	1-10-MIA 41	(1:57) (Shotgun) B.Osweiler pass short middle to F.Gore to CHI 41 for 18 yards (K.Fuller).
15	5	2-6-MIA 47	(1:15) (Shotgun) B.Osweiler pass short middle to K.Drake to CHI 38 for 15 yards (E.Jackson).
14	1	2-5-MIA 30	(14:36) (No Huddle) B.Osweiler pass short left to N.O'Leary to MIA 44 for 14 yards (P.Amukamara).

Touchdown S	Scoring Information	Offense	Defense	Special Teams
VISITOR	Chicago Bears	4	0	0
HOME	Miami Dolphins	3	0	0

Player Scoring Information

Club	Player	TD	Rush TD	Rec Ko	OT C	Punt In	t TD	Fum TD	Misc TD	FG	ХP	2Pt Rush	2Pt Rec	Sfty	Points	
CHI	T.Cohen	0	1	0	0	0	0	0	0	0	0	0	0	0	6	
CHI	A.Robinson II	0	0	1	0	0	0	0	0	0	0	0	0	0	6	
CHI	T.Burton	0	0	1	0	0	0	0	0	0	0	0	0	0	6	
CHI	A.Miller	0	0	1	0	0	0	0	0	0	0	0	0	0	6	
CHI	C.Parkey	0	0	0	0	0	0	0	0	0	4	0	0	0	4	
MIA	A.Wilson	0	0	2	0	0	0	0	0	0	0	0	0	0	12	
MIA	J.Sanders	0	0	0	0	0	0	0	0	3	2	0	0	0	11	
MIA	N.O'Leary	0	0	1	0	0	0	0	0	0	0	0	0	0	6	
MIA	K.Stills	0	0	0	0	0	0	0	0	0	0	0	1	0	2	

Possession Detail	First H	alf	Second	Half	Game		
	Visitor	Home	Visitor	Home	Visitor	Home	
Largest Lead	0	7	11	3	11	7	
Drives Leading	0	3	3	0	3	3	
Time of Possession Leading	0:00	7:39	4:17	0:00	4:17	7:39	
Largest Deficit	-7	0	-3	-11	-7	-11	
Drives Trailing	4	0	1	4	5	4	
Time of Possession Trailing	15:59	0:00	1:37	13:24	17:36	13:24	
Times Score Tied Up		0		3		3	
Lead Changes		1		3		4	



Playtime Percentage

Percent of playtime per player on offense, defense and special teams

Percent of playtime per player on offense, defense and special teams Chicago Bears Miami							Dolphir	าร						
		Offense		se S	pecial 1	Геатs				ense		ense	Special	Teams
B Massie	Т	70 100%		·	5		T Larsen	G	78	100%			• 5	18%
C Whitehair	С	70 100%			5		J James	T		100%			5	18%
C Leno	Т	70 100%			5		J Davis	G		100%			5	18%
K Long	G	70 100%			5		L Tunsil	T		100%			5	18%
M Trubisky	QB	70 100%					T Swanson	C		100%			· ·	1070
A Robinson	WR	59 84%					B Osweiler	QB		100%				
T Burton	TE	51 73%					D Amendola	WR	75	96%			1	4%
T Gabriel	WR	46 66%					K Stills	WR	67	86%			•	170
A Miller	WR	41 59%			4	14%	N O'Leary	TE	52				6	21%
J Daniels	С	39 56%			5	18%	A Wilson	WR	50				4	14%
J Howard	RB	36 51%					K Drake	RB	49	63%			-	1470
T Cohen	RB	34 49%			5	18%	J Grant	WR	31	40%			8	29%
D Sims	TE	31 44%			10	36%	F Gore	RB	30	38%			Ü	2770
E Kush	G	31 44%			5	18%	M Gesicki	TE	27	35%				
J Bellamy	WR	16 23%			15	54%	D Smythe	TE	5	6%			15	54%
K White	WR	16 23%					D Parker	WR	4	5%			13	3470
B Braunecker	TE	8 11%			15	54%	X Howard	CB	4	370	70	100%		
B Sowell	Т	7 10%			5	18%	R Jones	FS				100%		
B Cunningham	RB	5 7%			15	54%	K Alonso					100%		
A Amos	FS		78 10	0%	9	32%	T McDonald	LB SS				100%		
E Jackson	FS		78 10	0%	6	21%							,	210/
K Fuller	СВ		77 9	9%	8	29%	M Fitzpatrick	SS			56	80%	6	21%
D Trevathan	LB		76 9	7%	8	29%	R Quinn	DE			50	71%	1	4%
B Callahan	СВ		74 9	5%	2	7%	A Branch	DE			49	70%	-	400/
R Smith	LB		72 9	2%	3	11%	D Godchaux	DT			48	69%	5	18%
A Hicks	DT		64 8	2%	4	14%	J Baker	LB			44	63%	10	36%
K Mack	LB		62 7	9%			A Spence	DT			42	60%	5	18%
L Floyd	LB		61 7	8%	3	11%	T McTyer	СВ			40	57%	6	21%
P Amukamara	CB		52 6	7%	1	4%	R McMillan	LB			39	56%		
E Goldman	NT		40 5	1%	5	18%	C Malveaux	DE			32	46%	12	43%
A Lynch	LB		33 4	2%	4	14%	V Taylor	DT			30	43%	5	18%
K Toliver	CB		25 3	2%	7	25%	C Tankersley	СВ			29	41%	19	68%
R Robertson-Harris	DE		23 2	9%	9	32%	J Pittman	DT			17	24%	4	14%
J Bullard	DE		22 2	8%	8	29%	J Woodard	DE			12	17%		
B Nichols	DT		15 1	9%			S Anthony	LB			1	1%	23	82%
N Kwiatkoski	LB		3	4%	19	68%	C Allen	LB			1	1%	23	82%
S McManis	CB		2	3%	21	75%	W Aikens	SS					23	82%
D Bush	SS		1	1%	14	50%	C Armstrong	СВ					22	79%
J lyiegbuniwe	LB				20	71%	B Bolden	RB					18	64%
D Houston-Carson	FS				15	54%	S Perry	RB					18	64%
C Parkey	K				11		M Smith	FS					15	54%
D Brown	TE				9		J Sanders	K					11	39%
I Irving	LB				8	29%	J Denney	LS					9	32%
P Scales	LS				7	25%	M Haack	Р					9	32%
P O'Donnell	Р				7	25%	Z Sterup	T					5	18%
							W Johnson	С					5	18%





2018 • Week 1

Packers 24, Bears 23

Lambeau Field (78,282) Sunday, Sep. 9, 2018

CHICAGO 7 10 3 3 23 **GREEN BAY** 0 0 3 21 24

FIRST OUARTER

Bears 7:11 M. Trubisky 2 yd. run

SECOND QUARTER

Bears 14:56 C. Parkey 26 yd. Field Goal

Bears 0:39 K. Mack 27 yd. interception return

THIRD QUARTER

Bears 9:14 C. Parkey 33 yd. Field Goal Packers 3:37 M. Crosby 42 yd. Field Goal

FOURTH QUARTER

Packers 13:59 G. Allison 39 yd. pass from A.Rodgers Packers 9:01 D. Adams 12 yd. pass from A.Rodgers Bears 2:39 C. Parkey 32 yd. Field Goal

Packers 2:13 R. Cobb 75 yd. pass from A.Rodgers

	BEARS	PACKERS
First Downs	18	16
3rd Down	7-17	5-13
Total Net Yards	294	370
Off Plays	66	59
Avg Gain	4.5	6.3
Rushing Net	139	69
Passing Net		
Penalties (Yds)	5 (35)	8 (72)
Turnovers	1	2
Punts (Avg)	4 (50.3)	4 (48.0)
TDs		
FGs	3-3	1-1
TO Remain	0	0
Time of Poss		

PASSING LEADERS

BEARS - Trubisky - 23/35, 171 yds, 77.2 Rating **PACKERS -** Rodgers - 20/30, 286 yds, 3 TD, 0 INT

RUSHING LEADERS

BEARS - Howard 15-82, 5.5 avg. **PACKERS -** Williams 15-47, 3.1 avg.

RECEIVING LEADERS

BEARS – Robinson 4-61; Gabriel 5-25 **PACKERS –** Cobb 9-142, TD; Adams 5-88, TD When Cody Parkey's 33-yard field goal gave the Bears a 20-0 lead early in the third quarter of the 2018 season opener, it looked like they would cruise to an easy victory over the rival Packers.

But after Aaron Rodgers missed the final two series of the first half with a knee injury, Green Bay's star quarterback hobbled back onto the field in the third quarter and rallied the Packers to a stunning 24-23 win at Lambeau Field.

Rodgers produced points on his first four drives, setting up Mason Crosby's 42-yard field goal late in the third quarter before throwing three touchdown passes in the fourth period.

Rodgers tossed scoring passes of 39 yards to Geronimo Allison with 13:59 remaining and 12 yards to Devante Adams with 9:01 left to make it 20-17.

After the Bears widened the margin to 23-17 on Parkey's 32-yard field goal with 2:39 to play, Rodgers threw a short pass over the middle to Randall Cobb, who raced 75 yards for the winning touchdown with 2:13 remaining.

The Bears reached their own 46 on their final drive, but quarterback Mitchell Trubisky threw three straight incompletions before being sacked and losing a fumble on fourth-and-10 with :58 to play.

With the heart-breaking defeat, the Bears have now lost 15 of their last 17 games to the Packers dating back to 2010 and have dropped 10 straight contests to NFC North opponents.

The loss overshadowed an impressive performance by new Bears pass rusher Khalil Mack. The recently acquired outside linebacker generated takeaways on the two drives that Packers backup quarterback DeShone Kizer was in the game in place of Rodgers at the end of the first half.

First, Mack wrestled the ball away from Kizer while sacking him after the Packers had reached the Bears' 9.

Mack followed by intercepting a pass that Kizer dumped over the middle while trying to avoid a sack by Roy Robertson-Harris. Mack, who missed all of training camp and the preseason due to a contract holdout with the Raiders, showed the elusiveness of a running back while returning the pick 27 yards for a touchdown to give the Bears a 17-0 lead with :39 left in the half.

The Bears had taken a 10-0 lead, scoring on their first two possessions on Trubisky's 2-yard touchdown run midway through the first quarter and Parkey's 26-yard field goal on the first play of the second period.

Trubisky completed 8 of 9 passes for 99 yards to five different receivers on the two scoring drives, including passes of 33 yards to Allen Robinson II and 31 yards to Taylor Gabriel.

After scoring a touchdown on its first possession, the Bears offense failed to get into the end zone again the rest of the night.

That gave the Packers a chance to rally, and Rodgers took advantage of the opportunity. He finished the game completing 20 of 30 passes for 286 yards with three touchdowns, no interceptions and a 130.7 passer rating.

-- Lary Mayer, Chicago Bears Senior Writer





2018 • Week 2 Bears 24, Seahawks 17

Soldier Field (57,960) Monday, Sept. 17, 2018

SEATTLE 0 3 0 14 17 **CHICAGO** 7 3 0 14 24

FIRST QUARTER

Bears 4:55 T. Burton 3 yd. pass from M. Trubisky

SECOND OUARTER

Bears 1:07 C. Parkey 25 yd. Field Goal Seahawks 0:00 S. Janikowski 56 yd. Field Goal

THIRD QUARTER

No Scoring

FOURTH QUARTER

Bears 14:15 A. Miller 10 yd. pass from M.Trubisky Seahawks 10:13 T. Lockett 19 yd. pass from R.Wilson Bears 6:37 P. Amukamara 49 yd. INT return Seahawks 0:14 W. Dissly 2 yd. pass from R.Wilson

	SEATTLE	CHICAGO
First Downs	17	20
3rd Down	5-13	5-12
Total Net Yards	276	271
Off Plays	64	63
Avg Gain	4.3	4.3
Rushing Net		
Passing Net	202	185
Penalties (Yds)	5 (37)	7 (55)
Turnovers	2	2
Punts (Avg)		
TDs		
FGs	1-1	1-1
TO Remain	0	2
Time of Poss	25:36	34:24

PASSING LEADERS

SEAHAWKS - Wilson - 22/36, 226 yds, 2 TD, 1 INT **BEARS -** Trubisky - 25/34, 200 yds, 2 TD, 2 INT

RUSHING LEADERS

SEAHAWKS - Penny 10-30, 3.0 avg. **BEARS -** Howard 14-35, 2.5 avg.

RECEIVING LEADERS

SEAHAWKS – Lockett 5-60, TD; Dissly 3-42, TD **BEARS** – Robinson 10-83; Burton 4-20, TD; Miller 2-11, TD After their 20-0 third-quarter lead turned into a 24-23 loss last Sunday night in Green Bay, the Bears vowed to finish what they started Monday night at Soldier Field.

Although there were a few nervous moments, the Bears ultimately accomplished that goal, holding off a late rally by the Seahawks to win their home opener 74-17

Unlike a week earlier against the Packers, the defense sealed the game with a decisive interception after Seattle had climbed to within 17-10 early in the fourth quarter.

The key play was made by veteran corner Prince Amukamara, who intercepted a Russell Wilson pass and returned it 49 yards for a TD, increasing the Bears' lead to 24-10 with 6:37 remaining in the final period.

The Bears defense dominated for three quarters, holding the Seahawks to three points, five first downs and 80 total yards on 34 plays. But Seattle generated 14 points, 12 first downs and 196 yards in the fourth period. Wilson's 2-yard touchdown pass to tight end Will Dissly cut the deficit to 24-17 with :14 to play, but rookie Anthony Miller recovered the subsequent onside kick to clinch the victory.

The Bears defense, which recorded six sacks of Wilson, stepped up when needed most. After Mitchell Trubisky threw interceptions on back-to-back possessions in the second quarter, the defense responded with a pair of three-and-outs. The second series was capped by a Khalil Mack third-down strip sack that forced a Seattle punt.

After Seattle had closed the gap to 17-10 early in the fourth quarter, the defense generated takeaways on back-to-back possessions. Danny Trevathan followed Amukamara's pick-six by forcing a fumble on a sack of Wilson that Leonard Floyd recovered at the Seattle 41.

The Bears scored a touchdown on their first possession of the game to take a 7-0 lead for the second straight week as Trubisky flipped a shovel pass to tight end Trey Burton for a 3-yard score.

Trubisky completed 6 of 7 passes for 50 yards to five different receivers and had a nifty 17-yard scramble on third-and-six on the impressive 10-play, 96-yard drive.

But just like a week earlier in Green Bay, the Bears offense struggled after scoring a touchdown on its first drive. The unit managed only a field goal on six possessions in the second and third quarters, enabling the Seahawks to remain within striking distance.

Trubisky completed 25 of 34 passes for 200 yards with two touchdowns, two interceptions and an 83.0 passer rating in the game. He ended the offense's drought with a 10-yard TD pass to Miller early in the fourth quarter, giving the Bears a 17-3 lead.

Wilson connected on 22 of 36 passes for 226 yards with two TDs, one interception and an 86.1 rating. He was sacked six times for the second straight game.

The pressure the Bears generated on the four-time Pro Bowl quarterback from start to finish helped them rebound from their loss in Green Bay. It also evened their record at 1-1 heading into Sunday's contest against the Cardinals in Arizona.

-- Lary Mayer, Chicago Bears Senior Writer





2018 • Week 3
Bears 16, Arizona 14

State Farm Field (62,163) Sunday, Sept. 23, 2018

CHICAGO 0 3 10 3 16 **ARIZONA** 14 0 0 0 14

FIRST QUARTER

Cardinals 12:12 R. Seals-Jones 35 yd. pass from

S. Bradford

Cardinals 1:40 D. Johnson 21 yd. pass from

S. Bradford

SECOND QUARTER

Bears 1:54 C. Parkey 20 yd. Field Goal

THIRD QUARTER

Bears 6:16 J. Howard 1 yd. run

Bears 0:44 C. Parkey 41 yd. Field Goal

FOURTH QUARTER

Bears 4:31 C. Parkey 43 yd. Field Goal

	CHICAGO	ARIZONA
First Downs	21	13
3rd Down	5-14	3-10
Total Net Yards	316	221
Off Plays	69	48
Avg Gain	4.6	4.6
Rushing Net	122	53
Passing Net	194	168
Penalties (Yds)	7 (45)	6 (43)
Turnovers	2	4
Punts (Avg)		
TDs	1	2
FGs	3-4	0-0
TO Remain	0	0
Time of Poss	36:21	23:39

PASSING LEADERS

BEARS – Trubisky - 24/35, 220 yds, 1 INT **CARDINALS** – Bradford - 13/19, 157 yds, 2 TD, 2 INT

RUSHING LEADERS

BEARS – Howard 4-61 yds, 1 TD **CARDINALS –** Johnson 12-31 yds, 0 TD

RECEIVING LEADERS

BEARS – Burton 4-55 yds; Robinson 3-50 yds **CARDINALS –** Kirk 7-90 yds; Johnson 4-30 yds., TD

The Bears rallied in dramatic fashion from a 14-0 first-quarter deficit to beat the Cardinals 16-14 at State Farm Stadium. After allowing two Sam Bradford touchdown passes in the opening period, the Bears defense fueled the comeback by shutting out the Cardinals over the final three quarters. Trailing 14-3 at halftime, the unit opened the second half by generating takeaways on four straight possessions and then stuffing Arizona on a fifth drive to clinch the victory.

The takeaways came on INTs by Eddie Jackson, Sherrick McManis and Bryce Callahan and a forced fumble by Khalil Mack that was recovered by Danny Trevathan.

The Bears offense converted the first three takeaways into Jordan Howard's 1-yard touchdown run and Cody Parkey field goals of 41 and 43 yards, the second of which gave the Bears a 16-14 lead with 4:31 remaining in the game.

With the victory—coupled with losses by the Vikings (1-1-1) and Packers (1-1-1)—the Bears (2-1) moved into first place in the NFC North for the first time since Week 16 of the 2013 season.

The Bears defense was led by Mack, who had a team-high five tackles and two sacks and also recorded three quarterback hits, one forced fumble and one tackle-for-loss. McManis registered one interception, one sack, one TFL, one quarterback hit and one pass breakup. His sack came on the final play after the Cardinals had advanced to their own 46 with :05 to play.

The Bears offense generated enough points to beat the Cardinals, but the unit mustered only one touchdown and has scored only four TDs in the first three games of the season. The offense produced one touchdown on three red-zone trips Sunday. Parkey missed a 46-yard field goal attempt in the first quarter after Mitchell Trubisky was sacked for a 15-yard loss. The Bears later settled for Parkey's 20-yard field goal after they had first-and-goal at the 4.

Trubisky completed 24 of 35 passes for 220 yards with one interception with a 73.5 passer rating. Howard rushed for 61 yards and one TD on 24 carries.

Bradford threw touchdown passes of 35 yards to tight end Ricky Seals-Jones and 21 yards to running back David Johnson. The first score capped a five-play, 75-yard drive on the game's opening possession. The second TD came one play after defensive tackle Robert Nkemdiche sacked Trubisky, forcing a fumble that defensive tackle Corey Peters recovered.

After the Bears defense left Seals-Jones uncovered to give the Cardinals an early 7-0 lead, the Chicago offense responded by marching to the Arizona 13. But on third-and-six, Trubisky was sacked by blitzing defensive backs Bene Benwikere and Budda Baker,

The Bears' second possession ended when Trubisky stepped up in the pocket and was stripped from behind by Nkemdiche. On the next play, Johnson beat Trevathan to haul in Bradford's second touchdown pass of the game, giving Arizona a 14-0 lead.

But with a stellar effort by their defense, the Bears rallied for their second straight win.

-- Larry Mayer, Chicago Bears Senior Writer





2018 • Week 4 Bears 48, Buccaneers 10

Soldier Field (61,893) Sunday, Sept. 30, 2018

TAMPA BAY 0 3 0 7 10 **CHICAGO** 14 24 7 3 48

FIRST QUARTER

CHI 12:20 T. Burton 39 yd. pass from M. Trubisky
CHI 2:11 A. Robinson 14 yd. pass from
M. Trubisky

SECOND QUARTER

TB	14:55	C. Catanzaro 30 yd. Field Goal
CHI	12:21	T. Cohen 9 yd. pass from M. Trubisky
CHI	8:59	J. Bellamy 20 yd. pass from
		M. Trubisky
CHI	4:56	T. Gabriel 3 yd. pass from M. Trubisky
CHI	0:00	C. Parkey 50 yd. Field Goal

THIRD QUARTER

CHI 10:28 T. Gabriel 3 yd. pass from M. Trubisky

FOURTH QUARTER

TB 13:30 13:30 C. Brate 16 yd. pass from J. Winston
CHI 6:23 C. Parkey 46 yd. Field Goal

	BUCCANEERS	BEARS
First Downs	16 .	28
3rd Down	3-12 .	4-8
Total Net Yards	311 .	483
Off Plays	60 .	58
Avg Gain	5.2 .	8.3
Rushing Net	60 .	139
Passing Net		
Penalties (Yds)	11 (99) .	4 (38)
Turnovers		
Punts (Avg)	5 (42.8) .	2 (48.0)
TDs	1.	6
FGs	1-1.	2-2
TO Remain	3 .	2
Time of Poss	31:54 .	28:06

PASSING LEADERS

BUCCANEERS – Winston - 16/20, 145 yds, 1 TD, 2 INT. **BEARS –** Trubisky - 19/26, 354 yards, 6 TD.

RUSHING LEADERS

BUCCANEERS – Jones - 10-29; Barber - 7-24. **BEARS** – Cohen - 13-53; Trubisky 3-53.

RECEIVING LEADERS

BUCCANEERS – Jackson - 5-112; Brate - 3-29, 1 TD. **BEARS –** Cohen - 7-121, 1 TD; Gabriel 7-104, 2 TD.

The Bears offense seemed to be on the verge of a breakout performance, but the unit exceeded even the loftiest expectations with a record-breaking outing Sunday.

Quarterback Mitchell Trubisky threw six touchdown passes to fuel a 48-10 rout of the Tampa Bay Buccaneers, tying for the second most in Bears history behind only Hall of Famer Sid Luckman's seven TDs in a 1943 win over the New York Giants.

In staking the Bears to a 38-3 halftime lead, Trubisky became the first player in franchise history to throw five touchdown passes in a half.

In the first two quarters, Trubisky completed 14 of 18 passes for 289 yards and a perfect 158.3 passer rating. He threw TD passes of 39 yards to tight end Trey Burton, 14 yards to receiver Allen Robinson II, 9 yards to running back Tarik Cohen, 20 yards to receiver Joshua Bellamy and 3 yards to receiver Taylor Gabriel.

On their five first-half touchdown drives, the Bears ran just one third-down play and scored in an elapsed 2:40, 3:34, 2:34, 1:46 and 3:12.

Trubisky picked up in the second half right where he left off in the first, rifling a 3-yard TD pass to Gabriel to increase the Bears' lead to 45-3. The touchdown came after Danny Trevathan intercepted a Jameis Winston pass and returned it 12 yards to the Bears' 40. Winston replaced Ryan Fitzpatrick to start the second half.

Trubisky completed 19 of 26 passes in the game, setting career highs with six touchdowns, 354 yards and a 154.6 passer rating. He also rushed for 53 yards on three carries including gains of 26 and 23 yards.

Not surprisingly, Trubisky credited his offensive line after the lopsided victory.

The Bears defense played another stellar game, registering three takeaways and four sacks against a Buccaneers offense that entered Week 4 ranked No. 1 in the NFL in total yards and passing yards and was averaging 34.0 points per game.

Khalil Mack registered a strip/sack for the fourth time in as many games this season and deflected a pass that resulted in an Aaron Lynch interception. Trevathan and Eddie Jackson also picked off passes for the Bears, whose eight interceptions in four games match their total in each of their three previous seasons.

With the victory, the Bears (3-1) won their third straight game for the first time since they started 3-0 in 2013. They also remained in first place in the NFC North, a half-game ahead of the Packers (2-1-1), who defeated the Bills 22-0 Sunday in Green Bay.

The 48 points were the most the Bears have scored since a 51-20 win over the Titans Nov 4, 2012 in Tennessee, and their 38-point margin of victory was the most since Oct. 7, 2012 when they also won by 38 points, beating the Jaguars 41-3.

-- Lary Mayer, Chicago Bears Senior Writer





2018 • Week 6 Dolphins 31, Bears 28, OT Hard Rock Stadium (65,791)

Hard Rock Stadium (65,791) Sunday, Oct. 14, 2018

TEAM	1	2	3	4	OT	F
CHICAGO	0	0	21	7	0	28
MIAMI	7	0	6	15	3	31

FIRST QUARTER

MIA 8:38 N. O'Leary 5 yd. pass from B. Osweiler

SECOND QUARTER

No Scoring

THIRD QUARTER

CHI	13:23	T. Burton 9 yd. pass from M. Trubisky
CHI	11:28	A. Robinson 12 yd. pass from M. Trubisky
MIA	7:50	J. Sanders 50 yd. Field Goal
CHI	6:50	T. Cohen 21 yd. run
MIA	0:25	J. Sanders 25 yd. Field Goal

FOURTH QUARTER

MIA	9:08	A. Wilson 43 yd. pass from B. Osweiler
CHI	3:17	A. Miller 29 yd. pass from M. Trubisky
MIA	3:01	A. Wilson 75 yd. pass from B. Osweiler

OVERTIME

MIA 0:00 J. Sanders 47 yd. Field Goal

	BEARS	DOLPHINS
First Downs	23	23
3rd Down	8-12	8-17
Total Net Yards	467	541
Off Plays	64	75
Avg Gain	7.3	7.2
Rushing Net		
Passing Net	303	380
Penalties (Yds)	6 (58)	7 (67)
Turnovers	3	3
Punts (Avg)	. 2 (39.5)	4 (40.5)
TDs	4	3
FGs	0-1	3-3
TO Remain	0	0
Time of Poss	33:25	36:35

PASSING LEADERS

BEARS - Trubisky - 22/31, 316 yds, 3 TD, 1 INT **DOLPHINS -** Osweiler - 28/44, 380 yds, 3 TD, 2 INT

RUSHING LEADERS

BEARS - J. Howard - 14-69 yds; Trubisky - 8-47 yds. **DOLPHINS -** F. Gore - 15-101 yds; K. Drake - 13-57 yds.

RECEIVING LEADERS

BEARS – Gabriel - 5-110 yds; Cohen - 7-90 yds. **DOLPHINS –** A. Wilson - 6-155 yds, 2 TD; D. Amendola 8-59 yds.

Jason Sanders hit a 47-yard field goal as time expired in overtime gave the Dolphins a 31-28 win.

Trailing 7-0 after a sluggish first half, the Bears (3-2) scored three touchdowns in the first 8:10 of the third quarter to take a 21-10 lead. The Dolphins (4-2) fought back, however, tying the score 21-21 and later 28-28.

Miami was inches away from scoring a game-ending touchdown on its opening possession of overtime. But on third-and-goal from the 1, Akiem Hicks forced a Kenyan Drake fumble that Eddie Goldman recovered in the end zone.

The Bears marched to the Dolphins' 35, but Cody Parkey pushed a 53-yard field goal attempt wide right. Miami countered by moving 28 yards from its own 43 to the Bears' 29 to set up Sanders' game-winner.

It appeared that the Bears would win their fourth straight when Tarik Cohen caught an apparent 3-yard touchdown pass from Mitchell Trubisky that would have increased their lead to 28-13 early in the fourth quarter. But Trey Burton was penalized for offensive pass interference, nullifying the score.

On the next play, Trubisky's pass over the middle intended for tight end Ben Braunecker was intercepted by safety T.J. McDonald in the end zone.

The Dolphins capitalized on the turnover by marching 80 yards to tie the game 21-21 as receiver Albert Wilson turned a screen pass into a 43-yard touchdown and Brock Osweiler followed by hitting Kenny Stills with a two-point conversion pass with 9:08 remaining in the fourth quarter.

The Bears answered as Trubisky hit a wide-open Anthony Miller with a 29-yard TD pass to take a 28-21 lead with 3:17 to play. But on the very next play from scrimmage, Wilson turned another short pass into a 75-yard score, tying the game 28-28 with 3:01 to go.

Plagued by missed tackles, the Bears defense uncharacteristically struggled Sunday. The unit allowed four touchdowns, gave up points on five of Miami's final seven possessions and generated little if any pressure on the quarterback.

After recording 18 sacks and yielding an average of 294.5 yards in their first five games, the Bears registered no sacks Sunday and permitted 541 yards.

A lone bright spot on defense was provided by cornerback Kyle Fuller, who intercepted two passes, matching his total from all of last season in a 3:49 span bridging the second and third quarters.

Trailing 7-0, the Bears came within inches of tying the game with just over three minutes left in the first half. But on second-and-goal from the 2, Jordan Howard fumbled when he ran into Burton. Linebacker Kiko Alonso recovered the ball at the 1.

The Bears fared much better after halftime, scoring touchdowns on their first three possessions of the third quarter. Trubisky connected for TDs of 9 yards on a shovel pass to Burton and 12 yards on a strike to Allen Robinson II one play after Fuller had returned his second interception 35 yards to the Miami 12. Cohen followed with a 21-yard TD run that put the Bears ahead 21-10.

-- Lary Mayer, Chicago Bears Senior Writer



Chicago Bears / Week 6 / Through Sunday, October 14, 2018 / Regular Season

Won 3, Lost 2									Rushing J.Howard			No. 78	Yds 272	Av (J Long 19	TD 1
9/9/2018	L	23- 2	1		at Gree	o Pov D	ookor	_	T.Cohen			32	170	5.3		1
	W	24- 1						5	M.Trubisky			25	164	6.0		1
9/17/2018	• •		-		Seattle				T.Gabriel			5	36	7.2		0
9/23/2018	W	16- 1			at Arizo							4	8	2.0		0
9/30/2018	W	48- 1			Tampa I	,		ers	B.Cunningham				2			
10/14/2018	L	28- 3	31		at Miam	i Dolphi	ns		T.Burton			1		2.0		0
					Chi	cago	Oppo	onent	C.Daniel			2	-2	-1.0		0
Total First Dov	wns					110		85	Team			147	650	4.		3
Rushing						39		20	Opponents			107	417	3.9	32	0
Passing						56		59	Receiving			No.	Yds	Δ.,,	Long	TD
Penalty						15		6	T.Gabriel			27	303	11.2	Long 54	2
3rd Down: Mad	le/Att					29/63		24/65								
3rd Down Pct.	10// 111					6.0%		6.9%	A.Robinson			24	281	11.		2
4th Down: Mad	lo/A#				4	2/5	3	2/4	T.Cohen			21	259	12.		1
	ie/All				4		_		T.Burton			15	199	13.3		3
4th Down Pct.						0.0%		0.0%	J.Howard			10	78	7.8		0
Possession A	-					32:03		27:57	A.Miller			9	89	9.9	9 29t	2
Total Net Yard						1831		1719	J.Bellamy			3	28	9.3	3 20t	1
Avg. Per Game)				3	366.2	3	343.8	D.Sims			2	9	4.	5 9	0
Total Plays						320		306	B.Cunningham			1	9	9.0) 9	0
Avg. Per Play						5.7		5.6	M.Burton			1	6	6.0		Ō
Net Yards Rus	hing					650		417	B.Braunecker			0	0		0	0
Avg. Per Game	-					130.0		83.4	J.Wims			0	0) 0	0
Total Rushes						147		107	Team			113	1261	11.		11
Net Yards Pas	sina					1181		1302								
Avg. Per Game	-					236.2		260.4	Opponents			116	1411	12.	2 75t	11
Sacked/Yards I						12/80		3/109	Interceptions			No.	Yds	Ave	Long	TD
Gross Yards	LUSI					1261	10	1411	K.Fuller			2	35	17.		0
	lationa						10		E.Jackson			2	0	0.0		0
Attempts/Comp						1/113		1/116	P.Amukamara			1	49	49.0		1
Completion Pct					/	0.2%	6	4.1%	K.Mack			1	27	27.0		1
Had Intercepte						4		10	A.Lynch			1	20	20.0		0
Punts/Average					16	/46.3	24	/45.3	,			1	12			
Net Punting A	•					42.5		37.5	D.Trevathan			-	. –	12.0		0
Penalties/Yard	ls				29	9/231	37	7/318	S.McManis			1	0	0.0		0
Fumbles/Ball I	Lost					5/4		9/4	B.Callahan			1	0	0.0		0
Touchdowns						16		11	Team			10	143	14.3		2
Rushing						3		0	Opponents			4	8	2.0	8 (0
Passing						11		11	Punting	No	Yds	Avg	Net	ТВ	In Lg	В
Returns						2		0	P.O'Donnell	16	740	46.3	42.5	1	6 63	
Score By Perio	ode		Q1	Q2	Q3	Q4	от	Pts						•		
Team	ous		28	40	41	30	0	139	Team	16	740	46.3	42.5	1	6 63	
			20	40 6	9	57	3	96	Opponents	24	1087	45.3	37.5	2	6 61	0
Opponents		_		-					Punt Returns		Re	t FC	Yds	Ave	Long	TD
Scoring	TD	Ru	Pa	Rt	PAT	FG	2Pt	Pts	T.Cohen		12		146	12.		0
C.Parkey	0	0	0	0	16/16	9/11	0	43	Team		12		146	12.		Ŏ
T.Burton	3	0	3	0	0/0	0/0	0	18			12		40	8.0		0
A.Miller	2	0	2	0	0/0	0/0	0	12	Opponents		•	, ,	40	0.0	, 17	U
T.Gabriel	2	0	2	0	0/0	0/0	0	12	Kickoff Returns	;		No.	Yds	Ave	Long	TD
A.Robinson	2	0	2	0	0/0	0/0	0	12	B.Cunningham			3	62	20.		0
T.Cohen	2	1	1	0	0/0	0/0	0	12	A.Miller			1	14	14.0		0
M.Trubisky	1	1	0	0	0/0	0/0	0	6	Team			4	76	19.0		Ŏ
J.Howard	1	1	0	0	0/0	0/0	0	6	Opponents			4	89	22.3		Ö
K.Mack	1	Ö	0	1	0/0	0/0	0	6	Opponents			-	03	22.	. 23	U
P.Amukamara	1	0	0	1	0/0	0/0	0	6	Field Goals		1-19	20-29	30-	39 40)-49	50+
J.Bellamy	1	0	1	0	0/0	0/0	0	6	C.Parkey		0/0	3/3	2	/ 2	3/ 4	1/2
•	16	3	11	2			0		Team		0/0	3/3	2	/ 2	3/ 4	1/2
Team		-		_	16/16	9/11	-	139	Opponents		0/ 0	1/ 1	1	/ 1	2/ 2	2/ 2
Opponents	11	0	11	0	10/10	6/6	1	96								
2-Pt. Conversion	ons: Tea	am 0/ (J, Opp	onent	s: 1/ 1				Fumbles Lost: M	. ı rul	DISKY 2,	J.Howar	a 1, 1.0	onen 1	iotal: 4	

Sacks: K.Mack 5.0, A.Hicks 3.0, D.Trevathan 2.0, A.Lynch 2.0, R.Robertson-Harris 1.5, R.Smith 1.0, E.Goldman 1.0, S.McManis 1.0, E.Jackson 1.0, B.Nichols 0.5 **Team: 18.0, Opponents: 11.0**

Opponent Fumble Recoveries: D.Trevathan 1, K.Mack 1, E.Goldman 1, L.Floyd 1 **Total: 4**

Passing	Att	Cmp	Yds	Cmp%	Yds/Att	TD	TD%	Int	Int%	Long	Sack	Lost	Rating
M.Trubisky	161	113	1261	70.2%	7.8	11	6.8%	4	2.5%	54	12/	80	105.6
Team	161	113	1261	70.2%	7.8	11	6.8%	4	2.5%	54	12/	80	105.6
Opponents	181	116	1411	64.1%	7.8	11	6.1%	10	5.5%	75t	18/	109	85.2



CHICAGO BEARS 2018 GAME-BY-GAME PARTICIPATION

		F GP	Regulai GS	Seaso DNP		@ GB	SEA 9/17	@ ARI	TB 9/30	@ MIA	NE 10/21	NYJ	@ BUF		MIN		@ NYG		GB	@ SF 12/23	@ MIN 12/30	Conse GP	ecutive
20	Asses In Adrian					9/9		9/23		10/14	10/21	10/28	11/4	11/11	11/18	11/22	12/2	12/9	12/16	12/23	12/30	GP	GS
38	Amos Jr., Adrian	5	5	0	0	S	S	S	S	S												1	7
15	Amukamara, Prince	4 5	1	0	0	CB	CB	CB sub	X	CB WR												10	1
84	Bellamy, Joshua Braunecker, Ben	5	0	0	0	sub	sub	sub	sub	sub												13	0
85	Brown, Daniel	4	0	0	1		sub			_												4	0
90		5	_	0	0	X		sub	sub	sub												25	
46	Bullard, Jonathan Burton, Michael	_	1	0	2	sub	DE	sub	sub	sub												0	0
80	Burton, Trey	3 5	5	0	0	FB TE	X TE	sub TE	sub	X TE												10	5
26	. ,	5	_		0																	9	
_	Bush, Deon	_	0	0	_	sub CB	sub	sub	sub	sub												9	0
37 29	Callahan, Bryce	5	3	0	0	RB	sub	CB RB	CB	CB													3
31	Cohen, Tarik	2	0	0	3		sub		RB	sub												21	0
_	Cooper, Sr., Marcus Coward, Rashaad	_	_	_	5	sub	sub	Х	X	Х												0	0
69 30	Cunningham, Benny	5	0	0	0	x sub	x sub	sub	sub	sub												14	0
4	Daniel, Chase	1	0	4	0			dnp	sub	_												0	0
68	Daniels, James	5	0	0	0	dnp	dnp	-		dnp												5	0
49	Fitts, Kylie	0	0	0	5	sub	sub	sub	sub	sub												0	0
94	Floyd, Leonard	5	5	0	0	X OLB	OLB	X OLB	X OLB	X OLB				-								5	5
23	Fuller, Kyle	5	5	0	0	CB	CB	CB	CB	CB												21	21
18	Gabriel, Taylor	5	3	0	0	sub	WR	sub	WR	WR												21	2
91	Goldman, Eddie	5	5	0	0	NT	NT		NT	NT												8	8
96	Hicks, Akiem	5	5	0	0	DT	DT	NT DT	DT	DT												41	37
36		2	_		3																	2	_
24	Houston-Carson, DeAndre	5	5	0	0	X RB	X	X RB	sub RB	sub RB												36	0 34
47	Howard, Jordan Irving, Isaiah	2	0	0	3		RB															30	0
47	lyiegbuniwe, Joel	5	0	0	0	sub	x sub	x sub	sub	sub												5	0
39	Jackson, Eddie	5	5	0	0	Sub	Sub	Sub	Sub	Sub												21	21
64	Kush, Eric	5	5	0	0	LG	LG	LG	LG	LG												5	5
44	Kwiatkoski, Nick	5	1	0	0	ILB	sub	sub	sub	sub												14	0
72	Leno Jr., Charles	5	5	0	0	LT	LT	LT	LT	LT												53	50
75	Long, Kyle	5	5	0	0	RG	RG	RG	RG	RG												5	5
99	Lynch, Aaron	5	1	0	0	OLB	sub	sub	sub	sub												5	0
52	Mack, Khalil	5	4	0	0	sub	OLB	OLB	OLB	OLB												69	4
70	Massie, Bobby	5	5	0	0	RT	RT	RT	RT	RT												5	5
27	McManis, Sherrick	5	0	0	0	sub	sub	sub	sub	sub												12	0
17	Miller, Anthony	4	1	0	1	sub	sub	WR	X	sub												1	0
98	Nichols, Bilal	4	0	0	1	Х	sub	sub	sub	sub												4	0
16	O'Donnell, Patrick	5	0	0	0	sub	sub	sub	sub	sub												49	0
1	Parkey, Cody	5	0	0	0	sub	sub	sub	sub	sub												35	0
95	Robertson-Harris, Roy	5	0	0	0	sub	sub	sub	sub	sub												10	0
12	Robinson II, Allen	5	4	0	0	sub	WR	WR	WR	WR												5	4
48	Scales, Patrick	5	0	0	0	sub	sub	sub	sub	sub												5	0
88	Sims, Dion	5	2	0	0	TE	TE	sub	sub	sub												11	0
58	Smith, Roquan	5	4	0	0	sub	ILB	ILB	ILB	ILB												5	4
79	Sowell, Bradley	5	0	0	0	sub	sub	sub	sub	sub				 								21	0
22	Toliver II, Kevin	4	1	0	1	Х	sub	sub	CB	sub												4	0
59	Trevathan, Danny	5	5	0	0	ILB	ILB	ILB	ILB	ILB												10	10
10	Trubisky, Mitchell	5	5	0	0	QB	QB	QB	QB	QB												17	17
11	White, Kevin	5	0	0	0	sub	sub	sub	sub	sub												5	0
65	Whitehair, Cody	5	5	0	0	C	C	C	С	C												37	37
97	Williams, Nick	1	0	0	4	sub	х	Х	Х	Х												0	0
83	Wims, Javon	1	0	0	4	X	X	X	sub	X				 								0	0
78	Witzmann, Bryan	0	0	0	1	nwt	nwt	nwt	nwt	X												0	0
70	witzmaili, bi yan	_			<u>'</u>	HIVVE	1144.0	TIVVE	HIVE	_ ^		l	1	1	1	l	l		1	l	L	U	U

CAPS = starter / sub = reserve / x = inactive / dnp = did not play / 3TE = third tight end / NB = nickle back / 3S = third safety / ps = practice squad / nwt = not with team / sus = suspended/ exp = roster exemption

93 Acho, Sam	4	0	0	0	sub	sub	sub	sub	INJURED RESERVE 10/8	0	0



CHICAGO BEARS 2018 GAME-BY-GAME LINE-UPS

						OFF	ENSIVE STA	ARTERS BY G	AME				
DATE	OPP	ONENT	WR	LT	LG	С	RG	RT	TE	WR	QB	RB	FB/TE/3WR
9/9	@	GB	Sims (TE)	Leno Jr.	Kush	Whitehair	Long	Massie	T.Burton	M.Burton (FB)	Trubisky	Howard	Cohen (RB)
9/17	VS	SEA	Robinson II	Leno Jr.	Kush	Whitehair	Long	Massie	T.Burton	Gabriel	Trubisky	Howard	Sims (TE)
9/23	@	ARI	Robinson II	Leno Jr.	Kush	Whitehair	Long	Massie	T.Burton	Miller	Trubisky	Howard	Cohen (RB)
9/30	vs	ТВ	Robinson II	Leno Jr.	Kush	Whitehair	Long	Massie	T.Burton	Gabriel	Trubisky	Howard	Cohen (RB)
10/14	@	MIA	Robinson II	Leno Jr.	Kush	Whitehair	Long	Massie	T.Burton	Gabriel	Trubisky	Howard	Bellamy (3WR)
10/21	vs	NE											
10/28	vs	NYJ											
11/4	@	BUF											
11/11	vs	DET											
11/18	vs	MIN											
11/22	@	DET											
12/2	@	NYG											
12/9	vs	LAR											
12/16	VS	GB											
12/23	@	SF											
12/30	@	MIN											

						DEF	ENSIVE STA	RTERS BY G	AME				
DATE	OPP	ONENT	DT	NT	DE	OLB	ILB	ILB	OLB	СВ	СВ	S	S
9/9	@	GB	Hicks	Goldman	Callahan (CB)	Lynch	Trevathan	Kwiatkoski	Floyd	Fuller	Amukamara	Amos Jr.	Jackson
9/17	vs	SEA	Hicks	Goldman	Bullard	Mack	Trevathan	Smith	Floyd	Fuller	Amukamara	Amos Jr.	Jackson
9/23	@	ARI	Hicks	Goldman	Callahan (CB)	Mack	Trevathan	Smith	Floyd	Fuller	Amukamara	Amos Jr.	Jackson
9/30	vs	ТВ	Hicks	Goldman	Callahan (CB)	Mack	Trevathan	Smith	Floyd	Fuller	Toliver II	Amos Jr.	Jackson
10/14	@	MIA	Hicks	Goldman	Callahan (CB)	Mack	Trevathan	Smith	Floyd	Fuller	Amukamara	Amos Jr.	Jackson
10/21	vs	NE											
10/28	vs	NYJ											
11/4	@	BUF											
11/11	vs	DET											
11/18	vs	MIN											
11/22	@	DET											
12/2	@	NYG											
12/9	vs	LAR											
12/16	vs	GB											
12/23	@	SF											
12/30	@	MIN											

	;	SPECIA	LISTS BY GAN	ΛE				11	NACTIVES BY	GAME		
DATE	OPP	ONENT	к	Р					Inactive Play	ers		
9/9	@	GB	Parkey	O'Donnell	Toliver II	Houston-Carson	Fitts	Coward	Wims	Brown	Nichols	
9/17	VS	SEA	Parkey	O'Donnell	Houston-Carson	M.Burton	Irving	Fitts	Coward	Wims	Williams	
9/23	@	ARI	Parkey	O'Donnell	Cooper Sr.	Houston-Carson	Irving	Fitts	Coward	Wims	Williams	
9/30	vs	ТВ	Parkey	O'Donnell	Miller	Amukamara	Cooper Sr.	Irving	Fitts	Coward	Williams	
10/14	@	MIA	Parkey	O'Donnell	Cooper Sr.	M.Burton	Fitts	Coward	Witzmann	Wims	Williams	
10/21	VS	NE										
10/28	vs	NYJ										
11/4	@	BUF										
11/11	vs	DET										
11/18	vs	MIN										
11/22	@	DET										
12/2	@	NYG										
12/9	vs	LAR										
12/16	VS	GB										
12/23	@	SF										
12/30	@	MIN										



CHICAGO BEARS 2018 GAME-BY-GAME OFFENSIVE STATS

	@ GB 9/9	SEA 9/17	@ ARI 9/23	TB 9/30	@ MIA 10/14	NE 10/21	NYJ 10/28	@ BUF 11/4	DET 11/11	MIN 11/18	@ DET 11/22	@ NYG 12/2	LAR 12/9	GB 12/16	@ SF 12/23	@ MIN 12/30	Season Totals
First Downs	18	20	21	28	23												110
Rushing	7	7	7	10	8												39
Passing	8	11	11	15	11												56
Penalty	3	2	3	3	4												15
Third Downs	17	12	14	8	12												63
Converted	7	5	5	4	8												29
Efficiency	41.2%	41.7%	35.7%	50.0%	66.7%												46.0%
Fourth Downs	2	1	1	0	1												5
Converted	0	1	1	0	0												2
Efficiency	0.0%	100.0%	100.0%	0.0%	0.0%												40.0%
Total Net Yards	294	271	316	483	467												1,831
Plays	66	63	69	58	64												320
Avg. Per Play	4.5	4.3	4.6	8.3	7.3												5.7
Net Yards Rushing	139	86	122	139	164												650
Attempts	27	27	31	31	31												147
Avg. Per Rush	5.1	3.2	3.9	4.5	5.3												4.4
Touchdowns	1	0	1	0	1												3
Net Yards Passing	155	185	194	344	303												1,181
Sacked	4	2	3	1	2												12
Yards Lost	16	15	26	10	13												80
Gross Yards	171	200	220	354	316												1,261
Attempts	35	34	35	26	31												161
Completions	23	25	24	19	22												113
Completion Pct.	65.7%	73.5%	68.6%	73.1%	71.0%												70.2%
Yards Per Attempt	4.9	5.9	6.3	13.6	10.2												7.8
Touchdowns	0	2	0.3	6	3												11
Interceptions	0	2	1	0	1												4
Touchdowns	2	3	1	6	4												16
	1	0	1	0	1												3
Rushing	0	2	0		3												11
Passing	1	1	0	6	0												2
Returns	5	7															
Penalties			7	4	6												29
Yards Lost	35 2	55	45	38	58												231
Fumbles		0	1	0	2												5
Fumbles Lost	1	0	1	0	2												4
Punts	4	5	3	2	2												16
Gross Avg.	50.3	41.2	52.7	48.0	39.5												46.3
FGs Attempted	3	1	4	2	1			-									11
FGs Made	3	1	3	2	0												9
PATs Made-Att.	2-2	3-3	1-1	6-6	4-4												16-16
Kicking M-A	2-2	3-3	1-1	6-6	4-4												16-16
2-pt Rushing M-A	0-0	0-0	0-0	0-0	0-0												0-0
2-pt Passing M-A	0-0	0-0	0-0	0-0	0-0												0-0
Kickoffs-EZ-TB	6-4-3	5-5-5	5-5-5	8-7-7	6-6-6												30-27-26
Safeties	0	0	0	0	0												0
Points Scored	23	24	16	48	28												139
Time of Possession	33:22	34:24	36:21	28:06	33:25*												32:03
	@ GB	SEA	@ ARI	TB	@ MIA	NE	NYJ	@ BUF	DET	MIN	@ DET	@ NYG	LAR	GB	@ SF	@ MIN	
*- Overtime	9/9	9/17	9/23	9/30	10/14	10/21	10/28	11/4	11/11	11/18	11/22	12/2	12/9	12/16	12/23	12/30	

*- Overtime



OPPONENT 2018 GAME-BY-GAME OFFENSIVE STATS

	@ GB 9/9	SEA 9/17	@ ARI 9/23	TB 9/30	@ MIA 10/14	NE 10/21	NYJ 10/28	@ BUF 11/4	DET 11/11	MIN 11/18	@ DET 11/22	@ NYG 12/2	LAR 12/9	GB 12/16	@ SF 12/23	@ MIN 12/30	Season Totals
First Downs	16	17	13	16	23	10/21	10/20	11/4	11/11	11/10	11/22	12/2	1219	12/10	12/23	12/30	85
	2	6	3	3	6												
Rushing																	20
Passing	14	10	2	12	15 2												59
Penalty	0	_		_													6
Third Downs	13	13	10	12	17												65
Converted	5	5	3	3	8												24
Efficiency	38.5%	38.5%	30.0%	25.0%	47.1%												36.9%
Fourth Downs	1	0	1	2	0												4
Converted	0	0	0	2	0												2
Efficiency	0.0%	0.0%	0.0%	100.0%	0.0%			_									50.0%
Total Net Yards	370	276	221	311	541												1,719
Plays	59	64	48	60	75												306
Avg. Per Play	6.3	4.3	4.6	5.2	7.2												5.6
Net Yards Rushing	69	74	53	60	161												417
Attempts	18	22	18	18	31												107
Avg. Per Rush	3.8	3.4	2.9	3.3	5.2												3.9
Touchdowns	0	0	0	0	0												0
Net Yards Passing	301	202	168	251	380												1,302
Sacked	4	6	4	4	0												18
Yards Lost	40	24	25	20	0												109
Gross Yards	341	226	193	271	380												1,411
Attempts	37	36	26	38	44												181
Completions	24	22	17	25	28												116
Completion Pct.	64.9%	61.1%	65.4%	65.8%	63.6%												64.1%
Yards Per Attempt	9.2	6.3	7.4	7.1	8.6												7.8
Touchdowns	3	2	2	1	3												11
Interceptions	1	1	3	3	2												10
Touchdowns	3	2	2	1	3												11
Rushing	0	0	0	0	0												0
Passing	3	2	2	1	3												11
Returns	0	0	0	0	0												0
Penalties	8	5	6	11	7												37
Yards Lost	72	37	43	99	67												318
Fumbles	2	3	2	1	1												9
Fumbles Lost	1	1	1	0	1												4
Punts	4	7	4	5	4												24
Gross Avg.	48.0	45.1	50.8	42.8	40.5												45.3
FGs Attempted	1	1	0	1	3												6
FGs Made	1	1	0	1	3												6
PATs Made-Att.	3-3	2-2	2-2	1-1	3-3												11-11
Kicking M-A	3-3	2-2	2-2	1-1	2-2												10-10
2-pt Rushing M-A	0-0	0-0	0-0	0-0	0-0												0-0
2-pt Passing M-A	0-0	0-0	0-0	0-0	1-1												1-1
Kickoffs-EZ-TB	5-5-4	3-1-1	3-3-3	3-3-2	6-5-5												20-17-15
Safeties	0	0	0	0	0												0
Points Scored	24	17	14	10	31												96
Time of Possession	26:38	25:36	23:39	31:54	36:35*												27:57
	@ GB	SEA	@ ARI	TB	@ MIA	NE	NYJ	@ BUF	DET	MIN	@ DET	@ NYG	LAR	GB	@ SF	@ MIN	
	9/9	9/17	9/23	9/30	10/14	10/21	10/28	11/4	11/11	11/18	11/22	12/2	12/9	12/16	12/23	12/30	
* - Overtime	Τ ""		-//20			10/21	10/20						-15-7	12,10	1.2,20	12,00	



CHICAGO BEARS 2018 INDIVIDUAL GAME-HIGHS

		BEARS				OPPONE	NTS	
Date	Opponent	Player	No	PASSING	No	Player	Opponent	Date
9/23	at ARI	Last: Trubisky	35	Attempts	44	Osweiler	at MIA	10/14
9/17	vs. SEA	Trubisky	25	Completions	28	Osweiler	at MIA	10/14
9/30	vs. TB	Trubisky	354	Yards	380	Osweiler	at MIA	10/14
10/14	at MIA	Trubisky	54	Long	75t	Last: Osweiler	at MIA	10/14
9/30	vs. TB	Trubisky	6	TDs	3	Last: Osweiler	at MIA	10/14
9/17	vs. SEA	Trubisky	2	INTs	2	Last: Osweiler	at MIA	10/14
D-1-	0	Di	NI-	DECEMBLO	NI.	Diama	0	D.I.
Date	Opponent	Player	No	RECEIVING	No 9	Player	Opponent	Date
9/17	vs. SEA	Robinon II	10	Receptions		Cobb	at GB	9/9
9/30	vs. TB	Cohen	121	Yards	155	Wilson	at MIA	10/14
10/14	at MIA	Gabriel	54	Long	75t	Last: Wilson	at MIA	10/14
9/30	vs. TB	Gabriel	2	TDs	2	Wilson	at MIA	10/14
Date	Opponent	Player	No	RUSHING	No	Player	Opponent	Date
9/23	at ARI	Howard	24	Rushes	15	Last: Gore	at MIA	10/14
9/9	at GB	Howard	82	Yards	101	Gore	at MIA	10/14
10/14	at MIA	Trubisky	28	Long	32	Gore	at MIA	10/14
10/14	at MIA	Last: Cohen	1	TDs				
Dete	Onnonent	Dlaver	No	TACKLEC	Na	Dlaves	0	Data
Date 10/14	Opponent at MIA	Player Smith	No 13	TACKLES Total Tackles	No 11	Player Alonso	Opponent at MIA	Date 10/14
9/9			8		9			
10/14	at GB	Callahan Smith	7	Solos	3	Alonso	at MIA at MIA	10/14 10/14
9/23	at MIA at ARI	Last: Mack	2.0	Assists Sacks	1.0	Last: Malveaux Last: Taylor and Woodard	at MIA	10/14
9/23	vs. TB	Nichols	2.0	TFLs	2	Last: Pierre-Paul	vs. TB	9/30
9/30	V5. 1D	INICIOIS		IFLS		Last. Fierre-Faur	VS. 1D	9/30
Date	Opponent	Player	No	INTERCEPTIONS	No	Player	Opponent	Date
10/14	at MIA	Fuller	2	INTs	2	SI. Griffin	vs. SEA	9/17
9/17	vs. SEA	Amukamara	49t	Long Return	8	SI. Griffin	vs. SEA	9/17
9/17	vs. SEA	Last: Amukamara	1	TDs				
Date	Opponent	Player	No	PUNT RETURNS	No	Player	Opponent	Date
9/17	vs. SEA	Cohen	4	Returns	1	Last: Jackson	vs. TB	9/30
9/17	vs. SEA	Cohen	58	Yards	17	Cobb	at GB	9/9
9/9	at GB	Cohen	42	Long	17	Cobb	at GB	9/9
717	ut OD	Concil	72	TDs	17	CODD	at OD	717
Date	Opponent	Player	No	KICKOFF RETURNS	No	Player	Opponent	Date
10/14	at MIA	Last: Cunningham	1	Returns	2	Montgomery	at GB	9/9
9/30	vs. TB	Cunningham	28	Yards	47	Montgomery	at GB	9/9
9/30	vs. TB	Cunningham	28	Long	25	Montgomery	at GB	9/9
				TDs				
Date	Opponent	Player	No	FIELD GOALS	No	Player	Opponent	Date
9/23	at ARI	Parkey	4	Attempts	3	Sanders	at MIA	10/14
9/23	at ARI	Last: Parkey	3	Made	3	Sanders	at MIA	10/14
9/30	vs. TB	Parkey	50	Long	56	Janikowski	vs. SEA	9/17
				Ů				
Date	Opponent	Player	No	PUNTS	No	Player	Opponent	Date
9/17	vs. SEA	O'Donnell	5	Punts	7	Dickson	vs. SEA	9/17
9/17	vs. SEA	O'Donnell	206	Yards	316	Dickson	vs. SEA	9/17
9/23	at ARI	O'Donnell	52.7	Average	50.8	Lee	at ARI	9/23
9/9	at GB	O'Donnell	63	Long	61	Lee	at ARI	9/23
9/17	vs. SEA	O'Donnell	3	In-20	2	Haack	at MIA	10/14
9/23	at ARI	O'Donnell	1	Touchbacks	1	Last: Haack	at MIA	10/14



2018 CHICAGO BEARS DEFENSE / SPECIAL TEAMS STATS

SEASONS STATS (Based on press box stats)

Please note: INTs also count as PBUs

Sacks count as TFLs unless a strip-sack; Sacks also count as a QBH

Full sacks and TFLs count as solo tackles; Assisted sacks and TFLs count as assisted tackles

	DE	FEI	NSI	VE STA	ΓS				
Player	TT	ST	ΑT	S - YL	FF	PBU	QBH	TFL	FR - YR
Danny Trevathan	32	19	13	2 - 6.0	1	2	3	1	1 - 0
Roquan Smith	31	21	10	1 - 9.0	0	1	1	2	0 - 0
Adrian Amos Jr.	25	21	4	0 - 0.0	0	1	0	0	0 - 0
Bryce Callahan	21	20	1	0 - 0.0	0	1	2	2	0 - 0
Khalil Mack	19	15	4	5 - 30.0	4	2	4	3	1 - 0
Akiem Hicks	18	13	5	3 - 28.0	3	0	7	3	0 - 0
Eddie Jackson	17	15	2	1 - 2.0	1	3	1	1	0 - 0
Kyle Fuller	17	16	1	0 - 0.0	0	3	0	0	0 - 0
Prince Amukamara	13	11	2	0 - 0.0	0	3	0	1	0 - 0
Leonard Floyd	12	9	3	0 - 0.0	0	2	1	1	1 - 0
Kevin Toliver II	10	8	2	0 - 0.0	0	0	0	0	0 - 0
Eddie Goldman	10	7	3	1 - 7.0	0	0	1	1	1 - 0
Jonathan Bullard	10	7	3	0 - 0.0	0	0	0	2	0 - 0
Roy Robertson-Harris	9	3	6	1.5 - 12.5	0	1	5	1	0 - 0
Aaron Lynch	8	7	1	2 - 4.0	0	1	5	2	0 - 0
Bilal Nichols	7	5	2	0.5 - 3.5	0	0	1	3	0 - 0
Nick Kwiatkoski	6	6	0	0 - 0.0	0	0	1	0	0 - 0
Sherrick McManis	3	3	0	1 - 7.0	0	1	1	1	0 - 0
DeAndre Houston-Carson	1	1	0	0 - 0.0	0	0	0	0	0 - 0
Team Totals	269	207	62	18 - 109	9	21	33	24	4 - 0

SPECI <i>F</i>	۱L	TE.	ΑM	IS		
Player	TT	ST	ΑT	BK	FF	FR
Sherrick McManis	3	3	0	0	0	0
Adrian Amos Jr.	1	3 1 1 1	0 0 0 0	0 0 0 0	0 0 0 0	0 0 0 0
Anthony Miller	1	1	0	0	0	0
Benny Cunningham	1	1	0	0	0	0
Deon Bush	1	1	0	0	0	0
Josh Bellamy	1	1	0	0	0	0
Sam Acho	1	1	0	0	0	0
Team Totals	9	9	0	0	0	0

	INTER	CEPT	IONS			
Player	INT	-	YR	AVG	LG	TD
Kyle Fuller	2	-	35	17.5	-	0
Eddie Jackson	2	-	0	0.0	-	0
Prince Amukamara	1	-	49	49.0	-	1
Khalil Mack	1	-	27	27.0	-	1
Aaron Lynch	1	-	20	20.0	-	0
Danny Trevathan	1	-	12	12.0	-	0
Bryce Callahan	1	-	0	0.0	-	0
Sherrick McManis	1	-	0	0.0	-	0
Team Totals	10	-	143	14.3	-	2

Defensive Stats Key: TT (total tackles), ST (solo tackles), AT (assisted tackles), TFL (tackles for loss),

 $\label{eq:QBH} \textbf{QBH (QB Hits) S-YL (sacks-yards lost), INT-YR (interceptions-yards returned),}$

PBU (pass break-ups), FF (forced fumbles), FR-YR (fumble recoveries-yards returned),

BK (blocked kick/punt)

QUARTERBACK SACKS (18)

Mack - 5; Hicks - 3; Lynch - 2; Trevathan - 2; Robertson-Harris - 1.5; Goldman - 1; Jackson - 1; Smith - 1; McManis - 1; Nichols - 0.5.

OPPONENT FUMBLE RECOVERIES (4)

Floyd - 1; Goldman - 1; Mack - 1; Trevathan.

DEFENSIVE / SPECIAL TEAMS SCORING PLAYS (2)

Mack 27 yd. INT return at GB (9/9); Amukamara 49 yd. INT return vs. SEA (9/17).

Special Teams Stats Key: TT (total tackles), ST (solo tackles), AT (assisted tackles), BK (blocked kicks), FF (forced fumbles), FR (fumble recoveries)



CHICAGO BEARS 2018 WEEK-BY-WEEK LEADERS

DATE	OPPO	NENT	Scoring	Rushing Yards	Receptions	Receiving Yards	Tackles
9/9	@	GB	Parkey - 11	Howard - 82	Gabriel & Howard - 5	Robinson II - 61	Callahan - 8
9/17	VS	SEA	Burton, Miller, Parkey - 6	Howard - 35	Robinson II - 10	Robinson II - 83	Trevathan - 8
9/23	@	ARI	Parkey - 10	Howard - 61	Gabriel - 6	T.Burton - 55	Mack, Amos, Trevathan - 5
9/30	VS	ТВ	Parkey, Gabriel - 12	Cohen, Trubisky - 53	Cohen, Gabriel - 7	Cohen - 121	Toliver II - 7
10/14	@	MIA	Cohen, Robinson II, Burton and Miller - 6	Howard - 69	Cohen - 7	Gabriel - 110	Smith - 13
10/21	VS	NE					
10/28	VS	NYJ					
11/4	@	BUF					
11/11	VS	DET					
11/18	VS	MIN					
11/22	@	DET					
12/2	@	NYG					
12/9	VS	LAR					
12/16	VS	GB					
12/23	@	SF					
12/30	@	MIN					
Most Tir or Tied f			Parkey - 4	Howard - 4	Gabriel - 3	Robinson II - 2	Trevathan - 2

CHICAGO BEARS 2018 QUARTER-BY-QUARTER SCORING

						BE	ARS	3					(OPPC	NEN	ITS			Point
DATE	OPPO	NENT	1	2	1H	3	4	2H	ОТ	TOT	1	2	1H	3	4	2H	ОТ	TOT	Differential
9/9	@	GB	7	10	17	3	3	6		23	0	0	0	3	21	24	-	24	-1
9/17	VS	SEA	7	3	10	0	14	14	-	24	0	3	3	0	14	14	-	17	+7
9/23	@	ARI	0	3	3	10	3	13	-	16	14	0	14	0	0	0	-	14	+2
9/30	VS	ТВ	14	24	38	7	3	10	-	48	0	3	3	0	7	7	-	10	+38
10/14	@	MIA	0	0	0	21	7	28	0	28	7	0	7	6	15	21	3	31	-3
10/21	VS	NE																	
10/28	VS	NYJ																	
11/4	@	BUF																	
11/11	VS	DET																	
11/18	VS	MIN																	
11/22	@	DET																	
12/2	@	NYG																	
12/9	VS	LAR																	
12/16	VS	GB																	
12/23	@	SF																	
12/30	@	MIN																	
Regular	r Seas	on Totals	28	40	68	41	30	71	0	139	21	6	27	9	57	66	3	96	+43



CHICAGO BEARS 2018 RED ZONE EFFICIENCY

							BE	ARS	RED ZO	ONE STA	TS							
			Drives In		Scoring				Missed	Blocked				Avg.		GOAL	- TO - GO	
DATE	OPPO	NENT	Red Zone	Scores	%	TDs	TD %	FGs	FGs	FG	Turnovers	Downs	Time	Points	Drives	TDs	TD %	FGs
9/9	@	GB	4	4	100.0%	1	25.0%	3	0	0	0	0	0	4.0	2	1	50.0%	1
9/17	VS	SEA	3	3	100.0%	2	66.7%	1	0	0	0	0	0	5.7	2	2	100.0%	0
9/23	@	ARI	3	2	66.7%	1	33.3%	1	1	0	0	0	0	3.3	2	1	50.0%	1
9/30	VS	ТВ	4	4	100.0%	4	100.0%	0	0	0	0	0	0	7.0	3	3	100.0%	0
10/14	@	MIA	4	2	50.0%	2	50.0%	0	0	0	2	0	0	3.5	2	0	0.0%	0
10/21	vs	NE																
10/28	vs	NYJ																
11/4	@	BUF																
11/11	vs	DET																
11/18	VS	MIN																
11/22	@	DET																
12/2	@	NYG																
12/9	vs	LAR																
12/16	VS	GB																
12/23	@	SF																
12/30	@	MIN																
Totals			18	15	83.3%	10	55.6%	5	1	0	2	0	0	4.7	11	7	63.6%	2

							OPP	ONEN	IT RED	ZONE S	TATS							
			Drives In		Scoring				Missed	Blocked				Avg.		GOAL	- TO - GO	
DATE	OPPO	NENT	Red Zone	Scores	%	TDs	TD %	FGs	FGs	FG	Turnovers	Downs	Time	Points	Drives	TDs	TD %	FGs
9/9	@	GB	2	1	50.0%	1	50.0%	0	0	0	1	0	0	3.5	1	0	0.0%	0
9/17	VS	SEA	2	2	100.0%	2	100.0%	0	0	0	0	0	0	7.0	1	1	100.0%	0
9/23	@	ARI	0	0	0.0%	0	0.0%	0	0	0	0	0	0	0.0	0	0	0.0%	0
9/30	VS	ТВ	3	2	66.7%	1	33.3%	1	0	0	1	0	0	3.3	0	0	0.0%	0
10/14	@	MIA	3	2	66.7%	1	33.3%	1	0	0	1	0	0	3.3	2	1	50.0%	0
10/21	VS	NE																
10/28	vs	NYJ																
11/4	@	BUF																
11/11	vs	DET																
11/18	VS	MIN																
11/22	@	DET																
12/2	@	NYG																
12/9	vs	LAR																
12/16	VS	GB																
12/23	@	SF																
12/30	@	MIN																
Totals			10	7	70.0%	5	50.0%	2	0	0	3	0	0	4.1	4	2	50.0%	0



CHICAGO BEARS 2018 DRIVE ENGINEERING

								BEAR	S OFFE	NSIVE	DRIVE	:S						
			Total			FG	FG		Punt							Scoring	1st Half	2nd Half
DATE	OPPO	NENT	Drives	TDs	FGs	Miss	Block	Punt	Block	INT	Fumble	Downs	Time	Safety	Points	Efficiency	1st Drive	1st Drive
9/9	@	GB	10	1	3	0	0	4	0	0	1	1	0	0	16	40.0%	TD	FG
9/17	VS	SEA	11	2	1	0	0	5	0	2	0	0	1	0	17	27.3%	TD	Punt
9/23	@	ARI	11	1	3	1	0	3	0	1	1	0	1	0	16	36.4%	Missed FG	Punt
9/30	VS	ТВ	11	6	2	0	0	2	0	0	0	0	1	0	48	72.7%	TD	TD
10/14	@	MIA	13	4	0	1	0	2	0	1	2	1	2	0	28	30.8%	Punt	TD
10/21	VS	NE																
10/28	vs	NYJ																
11/4	@	BUF																
11/11	vs	DET																
11/18	VS	MIN																
11/22	@	DET																
12/2	@	NYG																
12/9	VS	LAR																
12/16	VS	GB																
12/23	@	SF																
12/30	@	MIN																
Totals			56	14	9	2	0	16	0	4	4	2	5	0	125	41.1%	21	17

Drives aborted as a result of return TD:

							C	PPON	ENT OF	FENSI	VE DRI	VES						
			Total			FG	FG		Punt							Scoring	1st Half	2nd Half
DATE	OPPO	NENT	Drives	TDs	FGs	Miss	Block	Punt	Block	INT	Fumble	Downs	Time	Safety	Points	Efficiency	1st Drive	1st Drive
9/9	@	GB	12	3	1	0	0	4	0	1	1	1	1	0	24	33.3%	Punt	FG
9/17	VS	SEA	12	2	1	0	0	7	0	1	1	0	0	0	17	25.0%	Punt	Punt
9/23	@	ARI	11	2	0	0	0	4	0	3	1	0	1	0	14	18.2%	TD	INT
9/30	VS	ТВ	10	1	1	0	0	5	0	3	0	0	0	0	10	20.0%	Punt	INT
10/14	@	MIA	13	3	3	0	0	4	0	2	1	0	0	0	31	46.2%	Punt	INT
10/21	VS	NE																
10/28	VS	NYJ																
11/4	@	BUF																
11/11	vs	DET																
11/18	VS	MIN																
11/22	@	DET																
12/2	@	NYG																
12/9	vs	LAR																
12/16	VS	GB																
12/23	@	SF																
12/30	@	MIN																
Totals			58	11	6	0	0	24	0	10	4	1	2	0	96	29.3%	7	3

Drives aborted as a result of return TD:



CHICAGO BEARS 2018 TURNOVER BREAKDOWN TAKE-AWAY / GIVE-AWAY RATIO = 14:8

			_		BEARS TAKE-AWAYS (14					Points Off
Date	Opponent	QTR	Scrimmage	Player	Turnover (Forced By)	Take-Away	Yardline	Return	Drive Result	Turnover
9/9	at GB	2	CHI 9	Kizer	Fumble (Mack)	Mack	CHI 21	0	Punt	0
9/9	at GB	2	GB 30	Kizer	INT	Mack	GB 27	27t	TD	7
9/17	vs. SEA	4	SEA 46	Wilson	INT	Amukamara	SEA 49	49t	TD	7
9/17	vs. SEA	4	SEA 41	Wilson	Fumble (Trevathan)	Floyd	SEA 41	0	Punt	0
9/23	at ARI	3	ARI 28	Bradford	INT	Jackson	CHI 33	0	TD	7
9/23	at ARI	3	ARI 34	Bradford	INT	McManis	ARI 44	0	FG	3
9/23	at ARI	4	CHI 21	Bradford	Fumble (Mack)	Trevathan	CHI 16	0	FG	3
9/23	at ARI	4	CHI 45	Rosen	INT	Callahan	CHI 32	0	Punt	0
9/30	vs. TB	2	CHI 24	Fitzpatrick	INT	Jackson	CHI 18	0	FG	3
9/30	vs. TB	3	CHI 48	Winston	INT	Trevathan	CHI 28	12	TD	7
9/30	vs. TB	4	TB 25	Winston	INT	Lynch	CHI 25	20	End of Game	0
10/14	at MIA	2	CHI 45	Osweiler	INT	Fuller	CHI 4	0	End of Half	0
10/14	at MIA	3	MIA 40	Osweiler	INT	Fuller	MIA 47	35	TD	7
10/14	at MIA	OT	CHI 1	Drake	Fumble (Hicks)	Goldman	CHI 1	0	Missed FG	0
					*		BEARS POINT	S OFF TURNO	OVERS	44

BEARS POINTS OFF TURNOVERS	
----------------------------	--

					BEARS GIVE-AWAYS (8)					Points Off
Date	Opponent	QTR	Scrimmage		Turnover (Forced By)	Take-Away	Yardline	Return	Drive Result	Turnover
9/9	at GB	4	CHI 46	Trubisky	Fumble (Perry)	Clark	CHI 39	0	Downs	0
9/17	vs. SEA	2	CHI 38	Trubisky	INT	SI.Griffin	SEA 24	0	Punt	0
9/17	vs. SEA	2	CHI 33	Trubisky	INT	SI.Griffin	SEA 49	8	Punt	0
9/23	at ARI	1	CHI 27	Trubisky	Fumble (Nkemdiche)	Peters	CHI 21	0	TD	7
9/23	at ARI	2	CHI 44	Trubisky	INT	Boston	CHI 34	0	Punt	0
10/14	at MIA	2	MIA 2	Howard	Fumble (Quinn)	Alonso	MIA 1	0	INT	0
10/14	at MIA	4	MIA 13	Trubisky	INT	McDonald	MIA -5	0	TD	8
10/14	at MIA	4	CHI 32	Cohen	Fumble (Alonso)	Howard	CHI 45	0	Punt	0
			1	1	1		OPPONEN	ITS POINTS O	FF TURNOVERS	15



CHICAGO BEARS 2018 TURNOVER RATIO

	1	AKE-AWAY	S	Р	OINTS OFF	TURNOVER	S	Total
	INTs	Fumbles	Total	Scores	TDs	FGs	Conv. %	Points
BEARS	10	4	14	8	5	3	57.1%	44
OPPONENTS	4	4	8	2	2	0	25.0%	15

			T	AKE-AWAY	S	(GIVE-AWAYS	S	Net	
DATE	OPP	ONENT	INTs	Fumbles	Total	INTs	Fumbles	Total	Differential	Result
9/9	@	GB	1	1	2	0	1	1	+1	L
9/17	VS	SEA	1	1	2	2	0	2	0	W
9/23	@	ARI	3	1	4	1	1	2	+2	W
9/30	VS	ТВ	3	0	3	0	0	0	+3	W
10/14	@	MIA	2	1	3	1	2	3	0	L
10/21	VS	NE								
10/28	vs	NYJ								
11/4	@	BUF								
11/11	vs	DET								
11/18	vs	MIN								
11/22	@	DET								
12/2	@	NYG								
12/9	vs	LAR								
12/16	vs	GB								
12/23	@	SF								
12/30	@	MIN								
Totals			10	4	14	4	4	8	+6	3-2



CHICAGO BEARS 2018 SCORING DRIVES

						NET	DRIVE	SCORE		TIME	
DATE	OPPONENT	OBTAINED	SCORING PLAY	PAT	PLAYS	YARDS	TIME	CHI-OPP	QTR	LEFT	#
9/9	at GB	Punt	M.Trubisky 2 yd. run	C.Parkey kick	10	86	6:02	7-0	1	7:11	1
9/9	at GB	Punt	C.Parkey 26 yd. FG		9	60	4:17	10-0	2	14:56	2
9/9	at GB	Kickoff	C.Parkey 33 yd. FG		12	60	5:46	20-3	3	9:14	3
9/9	at GB	Kickoff	C.Parkey 32 yd. FG		14	61	6:22	23-17	4	2:39	4
9/17	vs. SEA	Punt	T.Burton 3 yd. pass from M.Trubisky	C.Parkey kick	10	96	5:40	7-0	1	4:55	5
9/17	vs. SEA	Punt	C.Parkey 25 yd. FG		12	44	5:26	10-0	2	1:07	6
9/17	vs. SEA	Punt	A.Miller 10 yd. pass from M.Trubisky	C.Parkey kick	11	66	6:15	17-3	4	14:15	7
9/23	at ARI	Punt	C.Parkey 20 yd. FG		11	71	5:27	3-14	2	1:54	8
9/23	at ARI	INT	J.Howard 1 yd. run	C.Parkey kick	9	67	4:30	10-14	3	6:16	9
9/23	at ARI	INT	C.Parkey 41 yd. FG		7	21	2:54	13-14	3	0:44	10
9/23	at ARI	Fumble	C.Parkey 43 yd. FG		13	59	6:52	16-14	4	4:31	11
9/30	vs. TB	Kickoff	T.Burton 39 yd. pass from M.Trubisky	C.Parkey kick	6	75	2:40	7-0	1	12:20	12
9/30	vs. TB	Punt	A.Robinson II 14 yd. pass from M.Trubisky	C.Parkey kick	7	73	3:34	14-0	1	2:11	13
9/30	vs. TB	Kickoff	T.Cohen 9 yd. pass from M.Trubisky	C.Parkey kick	4	77	2:34	21-3	2	12:21	14
9/30	vs. TB	Punt	J.Bellamy 20 yd .pass from M.Trubisky	C.Parkey kick	4	73	1:46	28-3	2	8:59	15
9/30	vs. TB	Punt	T.Gabriel 3 yd. pass from M.Trubisky	C.Parkey kick	6	70	3:12	35-3	2	4:56	16
9/30	vs. TB	INT	C.Parkey 50 yd. FG		10	59	2:17	38-3	2	0:00	17
9/30	vs. TB	INT	T.Gabriel 3 yd. pass from M.Trubisky	C.Parkey kick	4	60	0:37	45-3	3	10:28	18
9/30	vs. TB	Kickoff	C.Parkey 46 yd. FG from M.Trubisky	C.Parkey kick	11	47	7:07	48-10	4	6:23	19
10/14	at MIA	Kickoff	T.Burton 9 yd. pass from M.Trubisky	C.Parkey kick	3	75	1:37	7-7	3	13:23	20
10/14	at MIA	INT	A. Robinson II 12 yd. pass from M.Trubiksy	C.Parkey kick	1	12	0:05	14-7	3	11:28	
10/14	at MIA	Kickoff	T.Cohen 21 yd. run	C.Parkey kick	3	75	1:00	21-10	3	6:50	22
10/14	at MIA	Kickoff	A.Miller 29 yd. pass from M.Trubisky	C.Parkey kick	11	75	5:51	28-21	4	3:17	23
											24
											25
											26
											27
											28
											29
											30
											31
											32
											33
											34
											35
											36
											37
											38
											39
											40
											41
											42
											43
											44
											45
											46
											47
											48
											49
											50
				TOTALS	188	1462					

TOTALS 188 1462



OPPONENTS 2018 SCORING DRIVES

						NET	DRIVE	SCORE		TIME	
DATE	OPPONENT	OBTAINED	SCORING PLAY	PAT	PLAYS	YARDS	TIME	CHI-OPP	QTR	LEFT	#
9/9	at GB	Kickoff	M.Crosby 42 yd. FG		12	46	5:37	20-3	3	3:37	1
9/9	at GB	Punt	G.Allison 39 yd. pass from A.Rodgers	M.Crosby kick	8	81	2:55	20-10	4	13:59	2
9/9	at GB	Punt	D.Adams 12 yd. pass from A.Rodgers	M.Crosby kick	5	75	2:51	20-17	4	2:39	3
9/9	at GB	Kickoff	R.Cobb 75 yd. pass from A.Rodgers	M.Crosby kick	3	75	0:26	23-24	4	2:13	4
9/17	vs. SEA	Kickoff	S.Janikowski 56 yd. FG		8	37	1:07	10-3	2	0:00	5
9/17	vs. SEA	Kickoff	T.Lockett 19 yd. pass from R.Wilson	S.Janikowski kick	10	75	4:02	17-10	4	10:13	6
9/17	vs. SEA	Punt	W.Dissly 2 yd. pass from R.Wilson	S.Janikowski kick	11	99	2:28	24-17	4	0:14	7
9/23	at ARI	Kickoff	R.Seals-Jones 35 yd. pass from S.Bradford	P.Dawson kick	5	75	2:48	0-7	1	12:12	8
9/23	at ARI	Fumble	D.Johnson 21 yd. pass from S.Bradford	P.Dawson kick	1	21	0:06	0-14	1	1:40	9
9/30	vs. TB	Kickoff	C.Catanzaro 30 yd. FG		6	60	2:16	14-3	1		10
9/30	vs. TB	Punt	C.Brate 16 yd. FG	C.Catanzaro kick	11	79	5:34	45-10	4	13:30	11
10/14	at MIA	Punt	N.O'Leary 5 yd. pass from B.Osweiler	J.Sanders kick	7	54	3:39	0-7	1		12
10/14	at MIA	Kickoff	J.Sanders 50 yd. FG		8	43	3:38	14-10	3	7:50	13
10/14	at MIA	Kickoff	J.Sanders 25 yd. FG		11	68	6:25	21-13	3		14
10/14	at MIA	INT	A.Wilson 43 yd. pass from B.Osweiler	B.Osweiler-K.Stills pass	6	80	3:05	21-21	4		15
10/14	at MIA	Kickoff	A.Wilson 75 yd. pass from B.Osweiler	J.Sanders kick	1	75	0:16	28-28	4	3:01	16
10/14	at MIA	Missed FG	J.Sanders 47 yd. FG		6	28	1:55	28-31	OT	0:00	
											18
											19
											20
											21
											22
											23
											24
											25
											26
											27
											28
											29
											30
											31
											32
											33
											34
											35
											36
											37
											38
											39
											40
											41
											42
											43
											44
											45
											46
											47
											48
											49
					ı 🗆		T		T	T	50



CHICAGO BEARS 2018 BIG PASSING PLAYS

	BEARS COMPLETIONS OF 20 OR MORE YARDS							OPPONENT COMPLETIONS OF 20 OR MORE YAR				DS		
DATE	OPPONENT	QTR	PASSER	RECEIVER	YARDS	#	YARDS	RECEIVER	PASSER	QTR	OPPONENT	DATE		
10/14	at MIA	3	Trubisky	Gabriel	54	1	75t	Cobb	Rodgers	4	at GB	9/9		
10/14	at MIA	4	Trubisky	Cohen	50	2	75t	Wilson	Osweiler	4	at MIA	10/14		
9/30	vs. TB	2	Trubisky	Burton	47	3	51	Adams	Rodgers	4	at GB	9/9		
10/14	at MIA	2	Trubisky	Gabriel	47	4	48	Jackson	Fitzpatrick	1	vs. TB	9/30		
9/30	vs. TB	1	Trubisky	Burton	39t	5	43t	Wilson	Osweiler	4	at MIA	10/14		
9/23	at ARI	3	Trubisky	Robinson II	39	6	42	Jackson	Fitzpatrick	2	vs. TB	9/30		
9/30	vs. TB		Trubisky	Cohen	35	7	39t	Allison	Rodgers	4	at GB	9/9		
9/9	at GB		Trubisky	Robinson II	33		35t	Seals-Jones	Bradford	1	at ARI	9/23		
9/30	vs. TB	2	Trubisky	Gabriel	33	9	35	Stills	Osweiler	OT	at MIA	10/14		
9/9	at GB		Trubisky	Gabriel	31		34	Dissly	Wilson	4	vs. SEA	9/17		
9/30	vs. TB	2	Trubisky	Cohen	31			Kirk	Bradford	4	at ARI	9/23		
9/30	vs. TB	2	Trubisky	Gabriel	30		30	Kirk	Bradford	1	at ARI	9/23		
10/14	at MIA	4	Trubisky	Miller	29		29	Cobb	Kizer	2	at GB	9/9		
9/30	vs. TB		Trubisky	Cohen	28		28	Wilson	Osweiler	4	at MIA	10/14		
9/23	at ARI		Trubisky	Burton	25	15	25	Grant	Osweiler	1	at MIA	10/14		
10/14	at MIA		Trubisky	Robinson II	21		21t	Johnson	Bradford	1	at ARI	9/23		
9/30	vs. TB	2	Trubisky	Bellamy	20t		20	Lockett	Wilson	4	vs. SEA	9/17		
						18								
						19								
						20								
						21								
						22								
						23								
						24								
						25								
						26								
						27								
						28								
						29								
						30								
						31								
						32								
						33								
						34								
						35								
						36				-				
						37								
		\vdash				38				-				
						39	1							
		\vdash				40				-				
						41				-				
						42	1			-				
						43				-				
						44	1			-				
						45				-				
						46				-				
						47 48				-				
		\vdash				48				+				
		\vdash				_	1							
						50	1	1						



CHICAGO BEARS 2018 BIG RUSHING PLAYS

			HES OF 10 OR I			OPPONENT RUSHES OF 10 OR MORE YARDS						
DATE	OPPONENT	QTR	RUSHER	YARDS	#	YARDS	RUSHER	QTR	OPPONENT			
9/30	vs. TB	2	Trubisky	26	1	32	Gore	OT	at MIA	10/14		
9/30	vs. TB	1	Trubisky	23	2	15	Rodgers	1	at GB	9/9		
9/23	at ARI	1	Cohen	21	3	12	Barber	2	vs. TB	9/30		
10/14	at MIA	3	Cohen	21t	4	12	Rosen	4	at ARI	9/23		
10/14	at MIA	OT	Howard	19	5	12	Drake	2	at MIA	10/14		
9/30	vs. TB	1	Cohen	19	6	11	Williams	1	at GB	9/9		
9/23	at ARI	1	Howard	17	7	11	Gore	3	at MIA	10/14		
9/23	at ARI	3	Howard	17	8	10	Penny	4	vs. SEA	9/17		
9/17	vs. SEA	1	Trubisky	17	9							
9/9	at GB	4	Howard	16	10							
10/14	at MIA	OT	Howard	15	11							
9/9	at GB	1	Cohen	11	12							
9/9	at GB	4	Howard	11	13							
9/30	vs. TB	4	Howard	11	14							
9/9	at GB	3	Howard	10	15							
9/30	vs. TB	1	Gabriel	10	16							
10/14	at MIA	3	Trubisky	28	17							
		1			18							
					19							
					20							
					21							
					22							
					23							
					24							
					25							
					26							
					27							
					28							
					29							
					30							
					31							
					32							
					33							
					34							
					35							
		-			36			_				
		-			37			_				
		-			38			_				
		-			39			_				
					40			_				
								_				
	-	-			41			-				
	-	-			42			-				
	-	-			43			_				
		-			44							
					45							
					46							
					47							
					48							
					49							
					50							



CHICAGO BEARS 2018 BIG RETURN PLAYS

	BEARS INT	ERCE	PTION RETURNS OF 20	OR MORE YARDS				OPPONENT INTERCI	EPTION RETURNS OF	20 OR	MORE YARDS	
DATE	OPPONENT	QTR	PASSER	RETURNER	YARDS	#	YARDS	RETURNER	PASSER	QTR	OPPONENT	DATE
9/17	vs. SEA	4	Wilson	Amukamara	49t	1						
10/14	at MIA	3	Osweiler	Fuller	35	2						
9/9	at GB	2	Kizer	Mack	27t	3						
9/30	vs. TB	4	Winston	Lynch	20	4						
9/30	vs. TB	3	Winston	Trevathan	12	5						
						6						
						7						
						8						
						9						
						10						
						_						
			LE RETURNS OF 20 OF						BLE RETURNS OF 20 (
DATE	OPPONENT	QIR	FUMBLED BY	RETURNER	YARDS	#	YARDS	RETURNER	FUMBLED BY	QIR	OPPONENT	DATE
						1						
						2						
						3						
						4						
						5						
	DEAD	C DIIN	T RETURNS OF 20 OR I	MODE VADDE				ODDONENT DU	I NT RETURNS OF 20 OF	MOD	E VADDC	
DATE	OPPONENT			RETURNER	YARDS	#	YARDS	RETURNER	VI RETURNS OF 20 OF		OPPONENT	DATE
9/9	at GB	2		Cohen	_	1	TAKDS	KETUKNEK		QIK	OFFONEINT	DATE
9/17	vs. SEA	1		Cohen		2						
9/23	at ARI	2		Cohen	21	3						
7123	di Aiti			Concil	- 21	4						
						5						
						6						
						7						
						8						
						9						
						10						
			FF RETURNS OF 30 OF						OFF RETURNS OF 30 (
DATE	OPPONENT	QTR		RETURNER	YARDS	#	YARDS	RETURNER		QTR	OPPONENT	DATE
						1						
						2						
						3						
						4						
						5						
						6						
						7						
						8						
						9						
						10						



2018 REPLAY CHALLENGES

R.A. = (Booth) Replay Assistant

				Time on	Line of	N.A (Booth) Replay Assistant	Challenge	Challenge	
#	Date	Opponent	Quarter	Clock	Scrimmage	Original Play	by	Result	Play Result
1	9/9	at GB	4	3:12	GB 38	J.Howard 22 yd. run	GB		J.Howard 16 yd. run
2	9/30	vs. TB	2	3:49	TB 43	D.Jackson 42 yd. pass from R.Fitzpatrick	CHI	Upheld	
3	10/14	at MIA	4	13:01	MIA 24	A.Robinson II 21 yd. pass from M.Trubisky	MIA Official	Upheld	
4	10/14	at MIA	OT	5:06	CHI 1	K.Drake fumbles, recovered by E.Goldman	Official	Upheld	
5									
6									
7									
8									
9									
10									
11									
12									
13									
15									
14									
16									
17									
18									
19									
20									
21									
22									
23									
24									
25									

Bears All-time Challenges

	Bears Ail-time Challenges										
Year	Challenges	Reversed	Pct.								
2018	1	0	0.0%								
2017	7	3	42.9%								
2016	6	2	33.3%								
2015	4	1	25.0%								
2014	2	1	50.0%								
2013	5	3	60.0%								
2012	4	1	25.0%								
2011	6	4	66.7%								
2010	6	1	16.7%								
2009	10	2	20.0%								
2008	10	4	40.0%								
2007	6	3	50.0%								
2006	9	3	33.3%								
2005	8	1	12.5%								
2004	10	4	40.0%								
2003	6	2	33.3%								
2002	5	3	60.0%								
2001	4	1	25.0%								
2000	5	2	40.0%								
1999	5	2	40.0%								
TOTAL	118	43	36.4%								

Opponent All-time Challenges									
Year	Challenges	Reversed	Pct.						
2018	2	1	50.0%						
2017	5	2	40.0%						
2016	4	1	25.0%						
2015	8	5	62.5%						
2014	7	2	28.6%						
2013	4	2	50.0%						
2012	4	3	75.0%						
2011	11	6	54.5%						
2010	11	2	18.2%						
2009	6	2	33.3%						
2008	13	8	61.5%						
2007	9	4	44.4%						
2006	6	3	50.0%						
2005	8	2	25.0%						
2004	6	3	50.0%						
2003	6	0	0.0%						
2002	10	8	80.0%						
2001	3	1	33.3%						
2000	8	1	12.5%						
1999	4	0	0.0%						
TOTAL	133	55	41.4%						

Replay Assistant All-time Challenges

		Upheld	Reversed
Year	Challenges	in Bears favor	in Bears favor
2018	1	1	0
2017	16	4	2
2016	4	0	1
2015	15	3	4
2014	19	4	3
2013	16	7	0
2012	23	7	5
2011	7	2	0
2010	7	4	0
2009	1	0	0
2008	9	2	2
2007	9	2	2
2006	7	3	3
2005	1	1	0
2004	1	0	0
2003	4	2	1
2002	8	3	0
2001	7	4	1
2000	7	2	1
1999	8	2	0
TOTAL	169	52	25



CHICAGO BEARS 2018 WEEK-BY-WEEK NFL RANKINGS

	OFFENOR										
				OFFENS							
		Rush Yds		1st DNs	Points	PCT had	Sacks	3rd DN			
Week	per GM	per GM	per GM	per GM	per GM	INT	per PA	EFF			
1	294.0	139.0	155.0	18.0	23.0	0.0%	0.11	41.2%			
	27	9	26	21t	16t	1t	27	12t			
2	282.5	112.5	170.0	19.0	23.5	2.9%	0.09	41.4%			
	29	14	29	24t	13t	19	23	10			
3	293.7	115.7	178.0	19.7	21.0	2.9%	0.09	39.5%			
	26	12	28	19t	18	21	24	16t			
4	341.0	121.5	219.5	21.8	27.8	2.3%	0.08	41.2%			
	22	10	23	18	8t	16	21	13			
5	341.0	121.5	219.5	21.8	27.8	2.3%	0.08	41.2%			
BYE	24	9	24	18	7	13t	21	12			
6	366.2	130.0	236.2	22.0	27.8	2.5%	0.07	46.0%			
	19	8	22	18	10	15	21	5			
7											
8											
9											
10											
11											
12											
13											
14											
15											
16											
17											

	DEFENSE										
	Total Yds	Rush Yds	Pass Yds	1st DNs	Points	PCT had	Sacks	3rd DN			
Week	per GM	per GM	per GM	per GM	per GM	INT	per PA	EFF			
1	370.0	69.0	301.0	16.0	24.0	2.7%	0.11	38.5%			
	23	5	26	5t	18t	16t	7	17t			
2	323.0	71.5	251.5	16.5	20.5	2.7%	0.14	38.5%			
	8	4	18	3t	11	12	2	20			
3	289.0	65.3	223.7	15.3	18.3	5.1%	0.14	36.1%			
	5	2	11	2	8t	3	1	13			
4	294.5	64.0	230.5	15.5	16.3	5.8%	0.13	33.3%			
	4	2	10	2	3t	2	1	6			
5	294.5	64.0	230.5	15.5	16.3	5.8%	0.13	33.3%			
BYE	2	1	9	1	2	1	1	7t			
6	343.8	83.4	260.4	17.0	19.2	5.5%	0.10	36.9%			
_	10	4	16	2	4	1	3	12			
7											
8											
9											
10											
11											
12											
13											
14											
15											
16											
17											

	SF	ECIAL T	EAMS						
		RETURN	NS						
	Punt Ret.	KR	Gross	Net					
Week	Avg.	Avg.	Punt Avg.	Punt Avg.					
1	22.5	18.0	50.3	46.0					
	3	17t	10	9					
2	17.2	11.0	45.2	41.8					
	5	29	23	15					
3	15.9	16.0	47.1	42.3					
	3	30	13	12					
4	12.8	20.0	47.2	42.9					
	4	21t	10	6					
5	12.8	20.0	47.2	42.9					
BYE	5	23t	10	7					
6	12.2	19.0	46.3	42.5					
	5	27t	11	5					
7									
8									
9									
10									
11									
12									
13									
14									
15									
16									
17									

COVERAGE				
	Punt Ret.	KR	Gross	Net
Week	Avg.	Avg.	Punt Avg.	Punt Avg.
1	17.0	22.7	48.0	36.8
	27	23	17t	6
2	15.5	22.7	46.2	36.8
	24	15	14	5
3	9.5	22.7	47.4	37.6
	22	16	21	6
4	8.0	22.3	46.3	38.2
	18	14	19	8
5	8.0	22.3	46.3	38.2
BYE	17	14	20	9
6	8.0	22.3	45.3	37.5
	18	13t	18	6
7				
8				
9				
10				
11				
40				
12				
40				
13				
14				
14				
15				
10				
16				
10				
17				
.,				



CHICAGO BEARS 2018 RECORD WHEN ...

SITUATIONS	2008	2009	2010	2011	2012	2013	2014	2015	2016	2017	2018
REGULAR SEASON	9 - 7	7 - 9	11 - 5	8 - 8	10 - 6	8 - 8	5 - 11	6 - 10	3 - 13	5 - 11	3 - 2
POST-SEASON			1 - 1								
HOME	6 - 2	5 - 3	5 - 3	5 - 3	5 - 3	5 - 3	2 - 6	1 - 7	3 - 5	3 - 5	2 - 0
ROAD	3 - 5	2 - 6	6 - 2	3 - 5	5 - 3	3 - 5	3 - 5	5 - 3	0 - 8	2 - 6	1 - 2
vs. NFC Central/North	4 - 2	3 - 3	5 - 1	3 - 3	3 - 3	2 - 4	1 - 5	1 - 5	2 - 4	0 - 6	0 - 1
HOME	3 - 0	2 - 1	3 - 0	2 - 1	2 - 1	1 - 2	1 - 2	0 - 3	2 - 1	0 - 3	0 - 0
ROAD	1 - 2	1 - 2	2 - 1	1 - 2	1 - 2	1 - 2	0 - 3	1 - 2	0 - 3	0 - 3	0 - 1
vs. NFC	7 - 5	5 - 7	8 - 4	7 - 5	7 - 5	4 - 8	4 - 8	3 - 9	3 - 9	1 - 11	3 - 1
HOME	5 - 1	3 - 3	4 - 2	4 - 2	4 - 2	3 - 3	2 - 4	0 - 7	3 - 3	1 - 5	1 - 0
ROAD	2 - 4	2 - 4	4 - 2	3 - 3	3 - 3	1 - 5	2 - 4	3 - 2	0 - 6	0 - 5	1 - 1
vs. AFC	2 - 2	2 - 2	3 - 1	1 - 3	3 - 1	4 - 0	1 - 3	3 - 1	0 - 4	4 - 0	0 - 1
HOME	1 - 1	2 - 0	1 - 1	1 - 1	1 - 1	2 - 0	0 - 2	1 - 1	0 - 2	2 - 0	0 - 0
ROAD	1 - 1	0 - 2	2 - 0	0 - 2	2 - 0	2 - 0	1 - 1	2 - 0	0 - 2	2 - 0	0 - 1
OUTDOORS	7 - 5	6 - 7	8 - 5	7 - 6	8 - 5	8 - 5	4 - 10	5 - 9	3 - 8	5 - 8	2 - 2
DOMES	2 - 2	1 - 2	3 - 0	1 - 2	2 - 1	0 - 3	1 - 1	1 - 1	0 - 5	0 - 3	1 - 0
NATURAL GRASS ARTIFICIAL SURFACE	6 - 5	5 - 4 2 - 5	7 - 3 4 - 2	6 - 5	8 - 4 2 - 2	7 - 5	3 - 7	4 - 7	3 - 8	4 - 7	3 - 1 0 - 1
I											
Positive Turnover Margin	4 - 1	6 - 1	7 - 0	4 - 2	9 - 3	5 - 0	4 - 2	2 - 2	1 - 2	4 - 3	2 - 1
Negative Turnover Margin Equal Turnover Margin	2 - 2	1 - 2	3 - 2	3 - 2	0 - 0	2 - 4	1 - 9	3 - 5	1 - 10	0 - 5	0 - 0
7 7											
SCORE FIRST OPP. SCORES FIRST	6 - 5	4 - 1	6 - 3 5 - 2	5 - 3	7 - 2	3 - 3 5 - 5	1 - 3	1 - 3	2 - 6	5 - 2 0 - 9	2 - 1 1 - 1
ALLOW 0-17 POINTS	5 - 0	3 - 1	6 - 3	4 - 2	5 - 2	0 - 0	3 - 1	3 - 1	3 - 1	4 - 1	3 - 0
ALLOW 18+ POINTS SCORE 0-17 POINTS	0 - 4	4 - 8	5 - 2	1 - 6	5 - 4	8 - 8	2 - 10	3 - 9	0 - 12	1 - 10	0 - 2
SCORE 18+ POINTS	9 - 3	5 - 2	10 - 1	7 - 2	9 - 0	8 - 7	5 - 4	5 - 8	2 - 4	4 - 2	2 - 2
3-POINT GAMES OR LESS	2 - 3	1 - 0	2 - 2	0 - 1	2 - 0	3 - 2	0 - 1	3 - 4	1 - 3	1 - 3	1 - 2
7-POINT GAMES OR LESS	5 - 5	3 - 5	6 - 3	4 - 2	2 - 3	5 - 2	0 - 4	4 - 6	0 - 3	2 - 5	1 - 2
IN OVERTIME	2 - 1	1 - 0	0 - 0	0 - 1	0 - 1	1 - 1	0 - 1	0 - 2	0 - 0	2 - 0	0 - 1
WIN COIN TOSS	4 - 5	5 - 1	6 - 5	4 - 5	5 - 4	4 - 4	3 - 5	2 - 5	2 - 5	5 - 7	2 - 2
LOSE COIN TOSS	5 - 2	2 - 8	5 - 0	4 - 3	5 - 2	4 - 4	2 - 6	4 - 5	1 - 8	0 - 4	1 - 0
LEAD AFTER 1st QTR	6 - 4	3 - 0	6 - 0	6 - 1	8 - 1	2 - 3	1 - 2	1 - 0	2 - 4	3 - 3	2 - 1
TRAIL AFTER 1st QTR	0 - 3	3 - 5	3 - 2	1 - 3	0 - 3	3 - 3	3 - 5	4 - 9	1 - 7	1 - 7	1 - 1
TIED AFTER 1st QTR	3 - 0	1 - 4	2 - 3	1 - 4	2 - 2	3 - 2	1 - 4	1 - 1	0 - 2	1 - 1	0 - 0
LEAD @ HALFTIME	7 - 1	4 - 0	6 - 2	8 - 2	8 - 0	5 - 0	3 - 1	4 - 1	3 - 3	5 - 1	2 - 1
TRAIL @ HALFTIME	2 - 5	1 - 9	4 - 3	0 - 5	1 - 6	2 - 7	2 - 8	2 - 7	0 - 9	0 - 9	1 - 1
TIED @ HALFTIME	0 - 1	2 - 0	1 - 0	0 - 1	1 - 0	1 - 1	0 - 2	0 - 2	0 - 1	0 - 1	0 - 0
LEAD AFTER 3rd QTR	7 - 2	6 - 3	8 - 0	7 - 1	9 - 1	4 - 2	4 - 2	2 - 1	3 - 2	5 - 1	2 - 2
TRAIL AFTER 3rd QTR	2 - 5	1 - 6	3 - 4	1 - 7	1 - 5	3 - 6	1 - 8	4 - 7	0 - 11	0 - 10	1 - 0
TIED AFTER 3rd QTR	0 - 0	0 - 0	0 - 1	0 - 0	0 - 0	1 - 0	0 - 1	0 - 2	0 - 0	0 - 0	0 - 0
TOTAL NET YARDS											
0-200	0 - 0	0 - 1	0 - 2	0 - 1	0 - 3	0 - 0	0 - 0	0 - 1	0 - 1	1 - 2	0 - 0
201-300 301-400	4 - 5	3 - 5	5 - 1 5 - 2	2 - 4 6 - 1	5 - 1 3 - 1	1 - 1 3 - 3	3 - 5	1 - 1	0 - 4	1 - 2	1 - 1 1 - 0
401 +	1 - 1	1 - 1	1 - 0	0 - 2	2 - 1	4 - 4	2 - 2	1 - 2	2 - 4	1 - 0	1 - 0
I											
TOTAL RUSHING YARDS 0-74	3 - 1	1 - 5	1 - 4	0 - 2	0 - 0	0 - 2	2 - 6	0 - 0	0 - 4	1 - 6	0 - 0
75-99	3 - 3	1 - 2	1 - 0	3 - 1	2 - 2	1 - 2	1 - 2	2 - 6	0 - 5	1 - 0	1 - 0
100-124	0 - 2	2 - 1	6 - 1	2 - 2	3 - 3	3 - 1	1 - 0	2 - 2	1 - 1	0 - 2	1 - 0
125-149	0 - 0	1 - 1	2 - 0	0 - 0	1 - 1	2 - 3	1 - 1	0 - 0	1 - 2	0 - 1	1 - 1
150 +	3 - 1	2 - 0	3 - 0	3 - 3	3 - 0	2 - 0	0 - 2	2 - 2	1 - 1	3 - 2	0 - 1
100-YARD RUSHER	3 - 0	2 - 0	3 - 0	3 - 3	3 - 0	3 - 2	1 - 2	U - I	3 - 4	3 - 2	0 - 0
NET PASSING YARDS	2 2	1 0	4 0	2 2		0 0	1 0	0 1	0 0	2 2	0 0
0-149 150-199	3 - 2	1 - 2	1 - 3 5 - 0	3 - 3	2 - 4	0 - 0	1 - 0	0 - 1	0 - 2	3 - 2 1 - 5	0 - 0 2 - 1
200-249	1 - 2	1 - 1	3 - 1	2 - 3	2 - 1	2 - 2	0 - 1	2 - 4	1 - 2	0 - 1	0 - 0
250-247	1 - 1	3 - 2	1 - 1	3 - 1	1 - 0	4 - 1	0 - 4	1 - 2	1 - 1	1 - 2	0 - 0
300 +	1 - 0	0 - 2	1 - 0	0 - 0	2 - 1	1 - 4	2 - 2	1 - 1	0 - 5	0 - 1	1 - 1
300-YARD PASSER	1 - 0	0 - 3	1 - 0	1 - 1	1 - 0	1 - 4	2 - 2	1 - 2	1 - 6	0 - 2	1 - 1
100-YARD RECEIVER	0 - 1	1 - 2	2 - 1	0 - 2	5 - 3	4 - 6	3 - 4	2 - 4	1 - 6	1 - 0	1 - 1



UPDATED SERIES RECORDS

				In	cludes Po	stseason			
NFC EAST	W	L	T	PCT.	PF	PA	LG W STRK	LONG L STRK	CURRENT STRK
Dallas	11	15	0	0.423	493	561	3	6	L2
N.Y. Giants	33	23	2	0.589	1011	854	5	4	L1
Philadelphia	30	14	1	0.682	929	689	11	5	L3
Washington	23	26	1	0.469	1070	934	6	7	L7
Div. Totals	97	78	4	0.554	3503	3038			•
NFC NORTH	W	L	Т	PCT.	PF	PA	LG W STRK	LONG L STRK	CURRENT STRK
Chicago									
Detroit	97	74	5	0.567	3409	3152	11	6	L3
Green Bay	94	97	6	0.492	3384	3417	8	10	L5
Vinnesota	52	60	2	0.464	2216	2402	6	8	L3
Div. Totals	243	231	13	0.513	9009	8971			
NFC WEST	W	L	Т	PCT.	PF	PA	LG W STRK	LONG L STRK	CURRENT STRK
Arizona	59	28	6	0.678	1734	1189	9	4	W1
Los Angeles	53	36	3	0.594	2139	1847	8	5	W1
San Francisco	31	34	1	0.477	1307	1481	3	6	L1
Seattle	7	11	0	0.389	376	398	2	4	W1
Div. Totals	150	109	10	0.579	5556	4915			
NFC SOUTH	W	L	Т	PCT.	PF	PA	LG W STRK	LONG L STRK	CURRENT STRK
Atlanta	14	13	0	0.519	515	470	5	5	L1
Carolina	6	4	0	0.600	217	194	3	2	W1
New Orleans	15	15	0	0.500	615	579	4	4	L4
Гатра Вау	39	20	0	0.661	1279	962	12	6	W1
Div. Totals	74	52	0	0.587	2626	2205			
NFC TOTALS	564	470	27	0.545	20694	19129			
AFC EAST	W	L	Т	PCT.	PF	PA	LG W STRK	LONG L STRK	CURRENT STRK
Buffalo	7	5	0	0.583	240	185	2	2	L1
Viami	4	9	0	0.308	236	335	2	4	L2
New England	4	9	0	0.308	219	298	3	4	L4
N.Y. Jets	8	3	0	0.727	221	168	4	2	W4
Div. Totals	23	26	0	0.469	916	986			
AFC NORTH	W	L	Т	PCT.	PF	PA	LG W STRK	LONG L STRK	CURRENT STRK
Baltimore	4	2	0	0.667	97	101	2	1	W2
Cincinnati	5	6	0	0.455	214	195	2	2	W2
Cleveland	7	9	0	0.438	297	382	3	3	W3
Pittsburgh	22	7	1	0.759	610	407	10	3	W3
Div. Totals	38	24	1	0.613	1218	1085		-	
AFC WEST	W	L	Т	PCT.	PF	PA	LG W STRK	LONG L STRK	CURRENT STRK
Denver	7	8	0	0.467	291	0	3	2	L2
Kansas City	7	5	0	0.467	185	224	3	1	W1
Carisas City Dakland	7	7	0		256	249	3	3	W1
	7	5	0	0.500	204	232	3	3	W2
San Diego Div. Totals	28	25	0	0.389	936	705	3	3	VVZ
							LC W CTDV	LONGLETRY	CUDDENT CTDY
AFC SOUTH	W	L	T	PCT.	PF 40	PA	LG W STRK	LONG L STRK	CURRENT STRK
Houston	0	4	0	0.000	49	91	0	5	L5
ndianapolis	19	24	0	0.442	889	927	6	7	L1
Jacksonville	4	3	0	0.571	169	116	1	1	L1
Tennessee Div. Totals	6 29	37	0	0.500	259 1366	272 1406	3	2	L1
			U						
AFC TOTALS	118	112	1	0.513	4436	4182			



BEARS TOP 5 CAREER REGULAR SEASON GAME HIGHS

Mitchell Trubisky

Attempts 1. 46 at DET (12/16/17) 2. 36 at MIN (12/31/17)

3t. 35 vs. GB (11/12/17) 3t. 35 at GB (9/9/18)

3t. 35 at ARI (9/23/18)

Completions

1. 31 at DET (12/16/17) 2t. 25 vs. SEA (9/17/18)

2t. 25 at CIN (12/10/17) 4. 24 at ARI (9/23/18)

5. 23 at GB (9/9/18)

Passing Yards

1. 354 vs. TB (9/30/18)

2. 316 at MIA (10/14/18)

3. 314 at DET (12/16/17) 4. 297 vs. GB (11/12/17)

5. 271 at CIN (12/10/17)

Longest Passes

1. 70 vs. CAR (10/22/17)

2. 54 at MIA (10/14/18)

3. 50 at MIA (10/14/18)

4. 47 vs. TB (9/30/18)

5. 46t vs. GB (11/12/17)

Passing Touchdowns

1. 6 vs. TB (9/30/18)

2. 3 at MIA (10/14/18)

3. 2 vs. SEA (9/17/18)

4t. 1, seven times

Passer Rating (Min. 5 att)

1. 154.6 vs. TB (9/30/18)

2. 122.5 at MIA (10/14/18)

3. 117.2 vs. SF (12/3/17) 4. 112.4 at CIN (12/10/17)

5. 101.8 vs. CAR (10/22/17)

RUSHING

Jordan Howard

Tarik Cohen

Carries 1. 36 at BAL (10/15/17)

2. 32 vs. SF (12/4/16)

3. 26 vs. MIN (10/31/16)

4. 24 at ARI (9/23/18)

5t. 23, five times

Rushing Yards 1. 167 at BAL (10/15/17)

2. 153 vs. MIN (10/31/16)

3. 147 at CIN (12/10/17)

4. 140 vs. PIT (9/24/17) 5. 135 at MIN (1/1/17)

Longest Rushes

1. 69 vs. MIN (10/31/16)

2. 57 at IND (10/9/16)

3. 53 at BAL (10/15/17)

4t. 50 at NO (10/29/17) 4t. 50 vs. DET (11/19/17)

1. 3 vs. SF (12/4/16)

2. 2, three times

3t. 1, seven times

Rushing Touchdowns

Carries

1. 14 at BAL (10/15/17)

2. 13 vs. TB (9/30/18)

3t. 12 vs. PIT (9/24/17)

3t. 12 at CIN (12/10/17)

5. 9 vs. DET (11/19/17)

Rushing Yards

1. 80 at CIN (12/10/17)

2. 78 vs. PIT (9/24/17)

3. 66 vs. ATL (9/10/17)

4t. 53 at ARI (9/23/18)

4t. 53 vs. TB (9/30/18)

Longest Rushes

1. 46 vs. ATL (9/10/17)

2. 36 vs. PIT (9/24/17)

3. 29 at CIN (12/10/17)

4t. 21 at ARI (9/23/18) 4t. 21 at MIA (10/14/18)

Rushing Touchdowns

1t. 1 at NO (10/29/17)

1t. 1 vs. DET (11/19/17) 1t. 1 at MIA (10/14/18)



BEARS TOP 5 CAREER REGULAR SEASON GAME HIGHS (cont.)

RECEIVING

ΛI	100	Da	h:n	son	11
ΔI	ıen	ĸΛ	nın	ısnn	

Receptions

1t. 10 vs. SEA (9/17/18)

- 1t. 10 at TEN (12/6/15)
- 3t. 9 vs. HOU (11/13/16)
- 3t. 9 vs. TEN (12/24/16)
- 5. 8 at TEN (10/12/14)

1. 155 vs. MIA (9/20/15) 2. 153 at TEN (12/6/15)

Receiving Yards

- 3. 151 at NO (12/27/15)
- 4. 147 vs. TEN (12/24/16)
- 5. 121 at NYJ (11/8/15)

Longest Receptions

- 1. 90t at NO (12/27/15)
- 2. 54 at WAS (9/14/14)
- 3. 52 vs. MIA (9/20/15)
- 4t. 48t vs. MIA (10/26/14)

4t. 48 at IND (10/4/15)

Receiving Touchdowns

- 1. 3 at TEN (12/6/15)
- 2t. 2 vs. MIA (9/20/15)
- 2t. 2 at TB (10/11/15)
- 2t. 2 vs. BAL (9/25/16)
- 5t. 1, fifteen times

Receptions

1. 7 vs. TB (9/30/18)

2. 6 at ARI (9/23/18)

3t. 5, seven times

Receiving Yards

1. 110 at MIA (10/14/18)

- 2. 104 vs. TB (9/30/18)
- 3. 95 at TEN (10/5/14)
- 4. 92 vs. HOU (11/16/14)
- 5. 87 vs. TB (11/2/14)

Longest Receptions

- 1. 76t at PHI (11/13/16)
- 2. 70 vs. BAL (9/21/14)
- 3. 64t at LAR (12/11/16)
- 4. 56 at BAL (10/11/15)
- 5. 54 at MIA (10/14/18)

Receiving Touchdowns

- 1t. 2 vs. ARI (11/27/16)
- 1t. 2 vs. TB (9/30/18)
- 3t. 1, seven times

Receptions

- 1. 4 at ARI (9/23/18) 2t. 2 vs. SEA (9/17/18)
- 2t. 2 at GB (9/9/18)
- 4. 1 at MIA (10/14/18)

Receiving Yards

- 1. 35 at ARI (9/23/18)
- 2. 29 at MIA (10/14/18)
- 3. 14 at GB (9/9/18)
- 4. 11 vs. SEA (9/17/18)

Longest Receptions

- 1. 29t at MIA (10/14/18) 2. 15 at ARI (9/23/18)
- 3. 11 at GB (9/9/18) 4. 10t vs. SEA (9/17/18)

Anthony Miller

Taylor Gabriel

Receiving Touchdowns

- 1t. 1 vs. SEA (9/17/18)
- 1t. 1 at MIA (10/14/18)



BEARS TOP 5 CAREER REGULAR SEASON GAME HIGHS (cont.)

RECEIVING

	Receptions	Receiving Yards	Longest Receptions
Trey Burton	1. 7 vs. WAS (12/11/16)	1. 86 vs. TB (9/30/18)	1. 47 vs. TB (9/30/18)
	2t. 5 at CHI (9/19/16)	2. 71 at LAR (12/10/17)	2. 39 vs. TB (9/30/18)
	2t. 5 at CIN (12/4/16)	3. 65 vs. WAS (12/11/16)	3. 43 at DET (11/26/15)
	2t. 5 vs. DAL (1/1/17)	4t. 55 at NYG (11/6/16)	4. 32 at NYG (11/6/16)
	2t. 5 at LAR (12/10/17)	4t. 55 at ARI (9/23/18)	5. 27t vs. DEN (11/5/17)
	` ' ' '	· · · · ·	` ' ' '

Receiving Touchdowns

- 1. 2 at LAR (12/10/17)
- 2t. 1, seven times

	Receptions	Receiving Yards	Longest Receptions
Tarik Cohen	1t. 8 vs. ATL (9/10/17)	1. 121 vs. TB (9/30/18)	1. 70 vs. CAR (10/22/17)
	1t. 8 at TB (9/17/17)	2. 90 at MIA (10/14/18)	2. 50 at MIA (10/14/18)
	3t. 7 vs. TB (9/30/18)	3. 70 vs. CAR (10/22/17)	3. 35 vs. TB (9/30/18)
	3t. 7 at MIA (10/14/18)	4. 55 at TB (9/17/17)	4. 21 vs. SF (12/3/17)
	5t. 6 at MIN (12/31/17)	5. 47 vs. ATL (9/10/17)	5. 19t vs. ATL (9/10/17)

Receiving Touchdowns

1t. 1, twice

CURRENT BEARS CAREER 300-YARD PASSING GAMES

	By Date		By Yards	Π
Mitchell Trubisky	1. 314 at DET (12/16/17)	L	1. 354 vs. TB (9/30/18)	
1-2	2. 354 vs. TB (9/30/18)	W	2. 316 at MIA (10/14/18)	
	3. 316 at MIA (10/14/18)	L	3. 314 at DET (16/16/17)	

CURRENT BEARS CAREER 100-YARD RECEIVING GAMES

	By Date		By Yards	
Allen Robinson II	1. 155 vs. MIA (9/20/15)	W	1. 155 vs. MIA (9/20/15)	W
3-5	2. 121 at NYJ (11/8/15)	L	2. 153 at TEN (12/6/15)	L
	3. 113 vs. TEN (11/19/15)	W	3. 151 at NO (12/27/15)	L
	4. 153 at TEN (12/6/15)	L	4. 147 vs. TEN (12/24/16)	W
	5. 151 at NO (12/27/15)	L	5. 121 at NYJ (11/8/15)	L
	6. 107 vs. HOU (11/13/16)	L	6. 113 vs. TEN (11/19/15)	W
	7. 147 vs. TEN (12/24/16)	W	7. 108 at HOU (1/3/16)	L
	8. 108 at HOU (1/3/16)	L	8. 107 vs. HOU (11/13/16)	L
	By Date		By Yards	
Taylor Gabriel	1. 104 vs. TB (9/30/18)	W	1. 110 at MIA (10/14/18)	L
1-1	2. 110 at MIA (10/14/18)	L	2. 104 vs. TB (9/30/18)	W

By Date	By Yards

Tarik Cohen	1. 121 vs. TB (9/30/18)	W	1. 121 vs. TB (9/30/18) W	1
1-0				



CHICAGO'S SUPER BOWL CHAMPIONS

CHASE DANIEL . SB XLIV

After signing with the New Orleans Saints as an undrafted free agent out of Missouri, Bears quarterback Chase Daniel sat behind veteran quarterback Drew Brees. Daniel spent the majority of that rookie campaign bouncing back and forth between the club's active roster and practice squad. Come the season finale, Daniel was a member of the 53-man roster on Feb. 7, 2010 when the Saints claimed SB XLIV with a 31-17 win over the Indianapolis Colts.

PRINCE AMUKAMARA • SB XLVI

Defensive Back, Prince Amukamara was drafted by the New York Giants in the first round the of the 2011 NFL Draft (19th overall). Nine months later, as a rookie, Amukamara helped the Giants win SB XLVI with a 21-17 victory over the New England Patriots. Amukamara came off the bench at corner and logged one tackle, bringing down tight end Rob Gronkowski in the fourth quarter with New York trailing, 17-15.





DANNY TREVATHAN . SB 50

Bears linebacker Danny Trevathan started at inside linebacker for the Denver Broncos in SB 50 following the 2015 regular season, a 24-10 win for the Broncos. Appearing in 80% of the team's defensive snaps, Trevathan had a dominant performance, recovering a pair of Carolina fumbles and registering eight tackles (four solo).



TREY BURTON . SB LII

Chicago tight end Trey Burton helped the Philadelphia Eagles claim SB LII over the New England Patriots, 41-33, last year. Burton's most notable moment came late in the first half when he put the Eagles in front, 22-12, after completing a 1-yard pass to Eagles quarterback Nick Foles with what was dubbed the 'Philly Special.'





CHICAGO'S SUPER BOWL CHAMPIONS


CLYDE EMERICH . SB XX

Now on staff as an administrative assistant, Clyde Emerich first started coaching Bears players toward the end of his own competative weightlifting career. A meeting with George Halas turned into a request for Emerich to introduce his functional isometric contraction technique to Halas' team in 1963. After the Bears won the NFL league championship, Emerich was retained for the next eight years and was then hired in 1971 as the Bears' first strength and conditioning coach, a position he retained for two decades while earning a SB XX with Chicago in 1985.



PACE, LUCAS & LAINE . SB XLIV

Three front office members -- general manager Ryan Pace, director of player personnel Josh Lucas and director of football administration Joseph Laine -- all joined quarterback Chase Daniel in New Orleans' 31-17 win over the Indianapolis Colts in SB XLIV. Pace served as the club's director of pro scouting at the time while Lucas was a southwest area scout and Laine worked as a salary cap analyst.



ED DONATELL . SB XXXII & XXXIII

Bears defensive backs coach Ed Donatell owns a pair of Super Bowl rings following his time with the Denver Broncos. Donatell coached in the same capacity in Denver, tutoring defensive backs from 1995-99. He captured Super Bowl XXXII in 1997 with a 31-24 victory over the Green Bay Packers and a 34-19 win over the Atlanta Falcons in 1998 in SB XXXIII. Donatell's defensive backs totaled four interceptions throughout the two wins.



KEVIN GILBRIDE . SB XLVI

Bears tight ends coach Kevin Gilbride was on staff with the New York Ginats in 2011 when they won SBXLVI with a 21-17 win over the New England Patriots. Gilbride spent the 2010-17 seasons in New York, serving as an offensive quality control coach (2010), offensive assistant (2011), wide receivers coach (2012-13) and tight ends coach (2014-17).





CHICAGO'S NATIONAL CHAMPIONS

CODY PARKEY . 2011

Bears kicker Cody Parkey played collegiately at Auburn University for four seasons, appearing in 46 games and connecting on 39-of-53 attempts (73.6%) while making 136-of-138 extra points. He appeared in seven games throughout the 2010 season when the Tigers claimed the BCS National Championship game with a 22-19 win over the Oregon Ducks.



EDDIE GOLDMAN · 2014

Chicago's Eddie Goldman spent three seasons (2012-14) at Florida Florida State University. A two-year starter, Goldman appeared in 36 games (27 starts)with the Seminoles, totaling 62 tackles (31 solo), 12.0 tackles for loss and 6.0 sacks. In 2013, the Washington D.C. native made 13 starts and helped guide the Seminoles to the 2014 BCS National Championship game versus Auburn. He logged 3.5 tackles for loss in the game as FSU went on to defeat Auburn, 34-31.



EDDIE JACKSON · 2016

Bears defensive back Eddie Jackson spent four seasons at the University of Alabama. Appearing in 37 games, Jackson accumulated nine interceptions (3 returned for TDs) and 19 passes defensed as he played a major role on the Tide's defense across four seasons. An All-American in 2015, Jackson led Alabama's defense with six interceptions as they went on to claim a 45-40 win over Clemson in the 2016 CFP National Championship game. Jackson picked off former Clemson and current Houston Texans QB DeShaun Watson and added three tackles in the game.







IF IT WEREN'T FOR FOOTBALL...

KYLE LONG'S BASEBALL CAREER

Kyle Long was bound for Chicago one way or another. The Bears offensive lineman and former Florida State University pitcher was drafted by the White Sox in the 23rd round of the 2008 MLB draft. Rather than sign with the club, Kyle, brother of Eagles defensive end Chris Long and son of NFL great Howie Long, opted for a life in football. Already a three-time Pro Bowler, Kyle was taken 20th overall by the Bears in the 2013 NFL Draft following his senior year at the University of Oregon.



DR. BEN BRAUNECKER?

Third-year tight end Ben Braunecker attended Harvard University and graduated with a degree in Molecular and Cellular Biology. Down the road, after his football career concludes, Braunecker has plans to attend medical school while specializing in infectious diseases.



DION SIMS' BASKETBALL CAREER

Primarily known as a football tight end, Dion Sims also had career opportunities on the basketball court. Sims finished fourth in Mr. Basketball voting as a senior at Orchard Lake St. Mary's High School in Orchard Lake, Michigan, and eventually took on double-duties at Michigan State, playing both football for Coach Mark Dantonio and basketball for Coach Tom Izzo during his freshman year. Sims primarily played a scout team role with the Spartans before turning his focus solely on the football field.



COULD STILL BE PAID TO PLAY

Running Back Tarik Cohen, when not on the field, loves to play the popular online video game "Fortnite," a cooperative survival game that took the internet by storm with its multiplayer "battle royale" mode. Cohen told NFL.com he's "the best NFL Fortnite player, easily," and he has the win/loss record to prove it. He reportedly beat Indianapolis Colts tight end Eric Ebron, New York Jets wide receiver Andre Roberts and Tampa Bay Buccaneers tackle Donovan Smith, among others, in the battle royale.





BEARS IN THE COMMUNITY

BEARS SCHOOL OUTREACH

On Sept. 24, Bears defensive backs Prince Amukamara and Kyle Fuller visited Jordan Elementary Community School to kick off the 2018 Bears School Outreach Program. Through a partnership with Youth Guidance, Bears players make weekly visits to Chicago Public Schools during the season to speak to, motivate and interact with students who are part of the Becoming A Man® (BAM®) and Working On Womanhood (WOW) programs.



MINI MONSTERS

On Oct. 8, Cody Parkey and Pat O'Donnell visited with veterans at the Captain James A. Lovell Federal Health Care Center (FHCC) and held a Q&A session. The FHCC is a first-of-its-kind partnership between the U. S. Department of Veterans Affairs and the Department of Defense (DoD), integrating all medical care into a federal health care facility with a single combined VA and Navy mission.



REAL BEARS FANS WEAR PINK

2018 "Real Bears Fans Wear Pink" t-shirts are available for purchase online at chicagobears.com/pink for \$30. Shirts will also be available for purchase at the game in the Miller Lite Chicago Bears Fan Zone prior to kick-off, at Bears Care tables between Gates 1 and 3 at the Dr. Pepper Patio in the South Courtyard, at Sections 101 and 138 and in the United Club. New this year, women's V-neck shirts are also available, while supplies last.



CUNNINGHAM'S GIFT-GIVING

Bears running back Benny Cunningham did the giving on his birthday this past July, providing bicycles for underprivelaged children throughout the Nashville community. Cunningham was at the Phatkaps on Bell Road in Antioch and gave away 100 bicycles. The Nashville native didn't have a bike growing up and always wanted to make that dream come true for others.





BEARS IN THE COMMUNITY

THE STATS GIVE BACK

Starting with Chicago's home-opener versus Seattle, Trey Burton will donate \$1,000 per catch he makes and \$2,500 per touchdown he scores to the International Justice Mission. IJM is an international anti-slavery organization across the developing world that aims to combat slavery, trafficking and other forms of violence against the poor by rescuing and restoring victims, holding perpetrators accountable and transforming broken public justice systems.

2018 Totals	Rec.	TD.	\$
Burton	15	3	\$22,500



ADVOCATE HEALTH CARE AUCTION

Bears players will wear special white and pink Advocate Health Care patches on their practice jerseys during the week leading up to the Crucial Catch game. Jerseys will be auctioned off to fans via the free Chicago Bears Official App brought to you by Verizon, starting on Wednesday, Oct. 17. Each jersey will be auctioned with an "I Practice For" card signed by that player (images attached). Proceeds from the jersey auction will benefit the "Real Bears Fans Wear Pink" campaign. For information on how to set up auction alerts within the Chicago Bears Official App, please visit chicagobears. com/bearscare.



THE STATS GIVE BACK

Allen Robinson II will donate \$285 per catch this season, up to \$20,000. The donations will benefit his Reach for a Book program, which will provide resources for inner-city and low-income kids to improve literacy and reach out for success in life. Fans can donate online at pledgeit.org/allenrobinson.

2018 Totals	Rec.	\$
Robinson	24	\$6,840



GATORADE JUNIOR TRAINING CAMP

On Aug. 6, the Bears and Gatorade hosted 300 high school football players and coaches from Plainfield Central High School, Thornwood High School and Leo High School at Ward Field. The event included clinics, along with Gatorade's "Beat the Heat" program, which educates athletes across all sports about the importance of hydration during the hot, summer months. Certified USA Football Master Trainers and coaches led the drills, alongside former Bears Jason McKie, Alex Brown & Jason Davis. Additionally, the Chicago Bears through the NFL Foundation provided each school with a \$3,000 grant for use towards football skills and safety.





BEARS PLAYER INTRODUCTIONS

The Bears hosted youth football players at both home preseason games in honor of Play Football Month. Youth football players from Chicagoland Pop Warner, Chicago Park District's Junior Bear Tackle Football League, Bill George Youth Football League and Chicagoland Youth Football League watched pregame warmups and lined up on the field for the national anthem. Chicago Park District's Girls Inner City Flag Football players participated in player introductions and lined up on the field for the national anthem. The LaFollette Park Wildcats, Altgeld Park Saints, Algonquin Argonauts and Evanston Lighting also had an opportunity to participate in scrimmages on the field.



JAVON WIMS SURPRISE

On Monday afternoon, wide receiver Javon Wims surprised a breast cancer patient being treated at Advocate Condell Medical Center by picking her up at home in a car service and taking her to her appointment as part of the American Cancer Society's Road to Recovery program, which assists cancer patients with volunteer rides to and from treatment. The Advocate patient, who has used the Road to Recovery program for over 40 rides to treatments, was also surprised with a customized jersey, two tickets to the Oct. 21 game and the opportunity to participate in the pregame pink ribbon unfurling.



HOWARD GIVES BACK

On Sunday, Aug. 26, Bears running back Jordan Howard provided 200 kids from The Kroc Center with backpacks ahead of the new school year. Each Nike backpack included Champs gift certificates, school supplies, personal hygiene products, an autographed Jordan Howard custom Panini trading card and more. Chicago police officers from the 005th District were also in attendance as students learned about their positive impact in the community.



BEARS SCHOOL OUTREACH

On Monday, Eddie Jackson visited participants in the Youth Guidance Working On Womanhood (WOW) program at Dunbar High School. WOW focuses on five core values: Self-Awareness, Emotional Intelligence, Healthy Relationships, Visionary Goal-Setting and Leadership. Bryce Callahan also visited a Becoming A Man® (BAM®) program at Bronzeville High School. The BAM® program focuses on six core values: Integrity, Accountability, Self-Determination, Positive Anger Expression, Visionary Goal Setting and Respect for Womanhood.





IT RUNS IN THE FAMILY

THE LONG FAMILY

Bears offensive lineman Kyle Long is the son of Hall of Famer (2000) Howie Long and the middle child of three hrothers.

Howie was a second-round pick for the Oakland Raiders in the 1981 NFL Draft. He joined the Raiders one year after the team won Super Bowl XV. Three years later, in 1983, he helped the team capture another Super Bowl title with a 38-9 win over the Washington Redskins in Super Bowl XVIII. He went on to be selected to eight Pro Bowls, the first following the 1983 season.

Chris, Kyle's older brother, was a collegiate standout at the University of Virginia prior to being selected in the 1st round (No. 2 overall) of the 2008 NFL Draft by the St. Louis Rams. Chris has captured two Super Bowl titles with the New England Patriots (SBLI) and Philadelphia Eagles (SBLII).

Howard Jr. the youngest of three brothers, worked in the Oakland Raiders front office as a Player Personnel Assistant for five seasons.



Chris (left) and Kyle (right) Long

KEVIN, KA'RAUN & KYZIR WHITE

Bears wide receiver Kevin White is the oldest of three brothers, all of which play in the NFL. In rare company, The Baldingers, Watts and Gronkowskis are among those who have also had three siblings play in the NFL. Additionally, there are four Fuller brothers in the NFL.

Ka'Raun, the middle child, went undrafted in 2018 following four years at West Virginia University. Originally signed by the Seattle Seahawks, Ka'Raun was released and quickly signed by the Cincinnati Bengals where he's currently a wide receiver. Ka'Raun hauled in 61 receptions for 1,004 yards with 12 touchdowns in 2017 at WVU.

Kyzir, the youngest of the trio, also played at West Virginia University and was a fourth-round pick (119th overall) by the Los Angeles Chargers in the 2018 NFL Draft. As a senior in 2017, Kyzir appeared in 14 games and totaled 100 tackles (69 solo), 8.5 tackles for loss, eight passes defensed, two forced fumbles and one fumble recovery.



Ka'Raun (far left) and Kyzir (far right) White

FULLER BROTHERS MAKE HISTORY

Bears defensive back Kyle Fuller is the second-youngest of four brothers to have reached the NFL. Following the 2016 NFL Draft, the Fullers became just the second set of four brothers to reach the NFL in the Super Bowl era, joining the Browners—Ross, Jim, Joey and Keith, who played in the 1970s and '80s.

The oldest of four, Vincent (S), was a fourth-round pick (108th overall) in the 2005 NFL Draft by the Tennessee Titans. Vincent spent the first six years of his career as a safety with Tennessee before playing his final season with the Detroit Lions in 2011.

The second-youngest, Corey (WR), was a sixth-round pick (171st overall) in the 2013 draft by the Detroit Lions. Corey appeared in 28 games in two seasons with Detroit before landing on the Saints practice squad for the 2016-17 seasons. Corey is currently a free agent.

Kendall (DB), a third-round draft choice (84th overall)

by the Washington Redskins in 2016, enters his third year in the NFL and his first with the Kansas City Chiefs in 2018. Kendall has appeared in 29 games (12 starts) with 74 tackles (54 solo), four interceptions and 12 passes defensed.

All four brothers attended Virginia Tech University.



Left to Right: Kyle, Kendall, Vincent and Corey Fuller



IT RUNS IN THE FAMILY

SAM & EMMANUEL ACHO

Bears linebacker Sam Acho is the older brother of former Eagles linebacker Emmanuel Acho.

Emmanuel, a sixth-round pick in the 2012 NFL Draft (204th overall) by the Cleveland Browns, spent is rookie season in Cleveland before being traded to the Philadelphia Eagles in 2013. He appeared in 20 games across two seasons with Philadelphia and logged 18 tackles (7 solo) and 2.0 tackles for loss.

Following his playing days, Emmanuel has worked for both the Longhorn Network and Fox 7 as of recent, does public speaking, and hosts a podcast called Beyond the Film Room, which is about the abilities of athletes beyond sports. Acho also participated in a forum with the former Austin police chief meant to reduce divisions between the police and African-American communities.



Sam (left) and Emmanuel (right) Acho

ED & TOM DONATELL

Bears efensive backs coach Ed Donatell is the father of Seattle Seahawks quality control coach/defense Tom Donatell. A collegiate standout at the University of Iowa, Tom played linebacker and safety for the Hawkeyes before stints with UCLA and the University of South Florida as a graduate assistant at both stops. Donatell joined the Seahawks in March of 2017.



Ed Donatell



Tom Donatell

JAMES & LESHUN DANIELS

Bears rookie offensive lineman James Daniels is the younger brother of NFL running back LeShun Daniels.

Originally signed by the New England Patriots out of the University of Iowa in 2017, LeShun most recently saw action with the Los Angeles Chargers practice squad and eventually the Washington Redskins active roster, appearing in four games in 2017 before his release in March. LeShun is currently a free agent.



LeShun Daniels

KEVIN GILBRIDE & KEVIN JR.

Bears tight ends coach Kevin Gilbride Jr. is the son of former San Diego Chargers head coach and New York Giants offensive coordinator Kevin Gilbride Sr. Gilbride Sr. has more than 20 years of coaching experience in the National Football League and owns a pair of Super Bowl rings with the Giants to highlight that period.



Kevin Gilbride Sr. & Kevin Gilbride Jr.

IT RUNS IN THE FAMILY

JEFF & JAY RODGERS

Bears defensive line coach, Jay Rodgers, is the older brother of former Bears special teams coordinator Jeff Rodgers, who is currently the special teams coordinator for the Arizona Cardinals.

Jeff has 17 years of coaching experience, including 14 seasons coaching special teams in the NFL with Chicago (2015-17), Denver (2011-14), Carolina (2009-10), and San Francisco (2003-07).

Collectively while overseeing the Bears special teams, KR Deonte Thompson ranked second in the NFL in 2016 in kickoff return yards (804) and Sherrick McManis led the Bears in special teams tackles in each of the past three seasons (2015-17).



Jeff Rodgers



Jay Rodgers

KYLIE & MATT FITTS

Bears rookie Kylie Fitts is the son of former professional baseball player, Matt Fitts. Matt was selected in the 22nd round (549th overall) of the 1981 amateur draft by the New York Mets organization.

A right-handed pitcher, Fitts played two seasons with the Kingsport Mets (Appalachian League) before leaving the game due to shoulder issues. Fitts returned home and pursued the game of football, joining the Cal-State Fullerton Titans as a walk-on tight end/ interior offensive lineman.



Matt (left) and Kylie (right) Fitts