

222 REPUBLIC DRIVE, ALLEN PARK, MI 48101 313.216.4000 // 2000 BRUSH STREET, DETROIT, MI 48226 313.262.2000

#### **FOOTBALL COMMUNICATIONS**

**EAMONN REYNOLDS** DIRECTOR OF FOOTBALL COMMUNICATIONS **DEANNA TVEY MANAGER OF FOOTBALL MEDTA SERVICES** SOLOMON WILLIAMS COORDINATOR OF FOOTBALL COMMUNICATIONS GREG MATOLA COORDINATOR OF FOOTBALL COMMUNICATIONS

# *2018 DETROIT LIONS SCHEDULE*

PRESEA	SON (1-3)		
DATE	OPPONÉNT	TV TIN	1E/RESULT
8/10	at Oakland Raiders	WJBK-TV FOX 2	L, 10-16
8/17	NEW YORK GIANTS	WJBK-TV FOX 2	L, 17-30
8/24	at Tampa Bay Buccaneers	CBS#	W, 33-30
8/30	CLEVELAND BROWNS	WJBK-TV FOX 2	L, 17-35
•			•

# 

REGULA	R SEASON (O-2)		
DATE	OPPONENT	TV	TIME/RESULT
9/10	NEW YORK JETS	ESPN#	Ĺ, 17-48
9/16	at San Francisco 49ers	FOX	Ĺ, 27-30
9/23	NEW ENGLAND PATRIOTS	NBC#	8:20 p.m.
9/30	at Dallas Cowboys	FOX	1:00 p.m.
10/7	GREEN BAY PACKERS	FOX	1:00 p.m.
10/14	***BYE WEEK***		•
10/21	at Miami Dolphins	FOX	1:00 p.m.
10/28	SEATTLE SEAHAWKS	FOX	1:00 p.m.
11/4	at Minnesota Vikings	FOX	1:00 p.m.
11/11	at Chicago Bears	FOX	1:00 p.m.
11/18	CAROLIÑA PANTHERS	FOX	1:00 p.m.
11/22	CHICAGO BEARS	CBS#	12:30 p.m.
12/2	LOS ANGELES RAMS	FOX	1:00 p.m.
12/9	at Arizona Cardinals	FOX	4:25 p.m.
12/16	at Buffalo Bills	FOX	1:00 p.m.
12/23	MINNESOTA VIKINGS	FOX	1:00 p.m.
12/30	at Green Bay Packers	FOX	1:00 p.m.
# Nation	ally Televised		•

# LIONS ONLINE MEDIA GUIDE

Launched in 2016, the Detroit Lions Media Guide is now also 2018 STATISTICAL COMPARTSON available through a new interactive platform on NFLOMG.com. Designed to be a one-stop shop for all users, the new online media guide features standard media guide information, weekly game releases, in-game player tracking features, as well as statistical reports generated directly from NFL GSIS. USERNAME: Your Email: PASSWORD: LionsMedia

# FOOTRALL COMMUNICATIONS CONTACTS

#### **CORPORATE COMMUNICATIONS**

BEN MANGES SR. DIRECTOR OF CORPORATE COMMUNICATIONS FLIEN TRUDELL CORPORATE COMMUNICATIONS MANAGER REBECCA SCHMITTER CORPORATE COMMUNICATIONS SPECIALIST

## **WEEK 3: DETROIT LIONS VS NEW ENGLAND PATRIOTS**

Date:	Sunday, September 23
Date: Kickoff:	8:20 p.m. ET
Stadium:	Ford Field
Capacity:	64.500
Capacity: Playing Surface: TELEVISION: NBC	FieldTurf
TELEVISION: NBC	
Play-By-Play:	Al Michaels
Play-By-Play: Analyst:	Cris Collinsworth



#### Michele Tafoya NATIONAL RADIO: WESTWOOD ONE Vovin Vualor

Play-By-Play:	kevin kualer
Anályst:	Mike Mavock
LIONS RADIO NETWORK	·····, · · · · · · · · · · · · · · ·
	MUD 700 AM



FIGURE LANDING INFORM	
Flagship:	WIR-760 AM
DI DI	D M!II
Play-By-Play:	Dan Miller
Anályst:	Lomas Brown
	LUIIIUJ DI UVVII

## SERIES INFORMATION

The Lions (0-2-0) return to Ford Field to face the New England Patriots (1-1-0) in the team's second primetime matchup of the 2018 season. The last time the two clubs met, the Patriots defeated Detroit 34-9 at Gillette Stadium, November 23, 2014. The Patriots lead the all-time series with a 7-4-f1 record

the all-time series with a 7-4-0 record.	
SERIES BY THE NUMBERS	
Regular Season Record vs. NE	4-7-0
Home Record vs. NE:	2-3-0
Record at Ford Field	0-2-0
Road Record vs. NF	2-4-N
Record at Gillette Stadium	0-2-0
Record at Gillette Stadium Det 9 at NE 34 Last Game (Regular Season): Det 9 at NE 34	1 (11/23/14)

ENTO DIVITO ITPAL P	UIVIPAN	TJUN		
OFFENSE Points/Game Total Offense Rushing Offense Passing Offense Passing Offense Rushing Offense Red Zone Efficiency Giveaways DEFENSE Points/Game Total Defense Rushing Defense Passing Defense Passing Defense 3rd Down Defense Red Zone Efficiency Takeaways	DET 22.0 383.0 68.5 314.4 33.3 6 DET 39.7.5 179.5 179.5 168.0 36.0 33.3 2	Rk 18t 11 30 627tt RR 11 316 32 4 13 5 19t	NE 23.5.5.0 240.8 8 6.6 4 NE 25.5.5 5.0 248.8 4 NE 25.5.5 5.0 248.0 5.0 4	Rk 13t 28t 186 9t 0t <b>Rk</b> 28t 28t 28t 28t 28t 12t 6t





# LEADER OF THE PRIDE



# MATT PATRICIA

**Head Coach** Seasons with Lions: 1 Seasons in NFL: 15

# PATRICIA'S COACHING HISTORY

YEAR TEAM **POSITION** 2018-**Detroit Lions Head Coach** 2012-17 **New England Patriots** Defensive Coordinator 2011 New England Patriots Safeties 2006-10 New England Patriots Linebackers 2005 New England Patriots Assistant Offensive Line 2004 New England Patriots Coaching Assistant 2001-03 Graduate Assistant Syracuse 1999-2000 Amherst **Defensive Line** Rensselaer Polytechnic Institute Graduate Assistant

#### COACHING OVERVIEW

Patricia spent 14 seasons as a member of the New England Patriots coaching staff, including stints on both sides of the ball. He brings to Detroit more than 20 years of coaching experience in the college and professional ranks. In all 14 of his seasons at the Patriots, New England finished with 10 or more wins.

- Three-time Super Bowl champion (XXXIX, XLIX, LI).
- ➤ Six AFC Championships and 13 AFC East Championships. ➤ In Patricia's six seasons (2012-17) coordinating the Patriots defense, the club accumulated an NFI-best 75-21 (781) record in that span.
- Patricia's defense ranked 2nd in points allowed (19.2), fourth in games allowing 20 points or fewer (53) and 2nd in games allowing 17 points or fewer (47) over the course of those six seasons.
- Reached 12 or more wins in 11 out of 14 seasons as a member of the Patriots coaching staff.
- Patricia's six seasons overseeing New England's defense led to the sixth-most takeaways (157) during that span, while they also accumulated an NFL-best +71 turnover differential.
- ➤ In Patricia's final year as defensive coordinator in 2017, the Patriots held teams to 20 points or fewer in 11 games (2nd in NFL), including 10 games with 17 or fewer.



# PATRICIA HIRED TO LEAD LIONS ON FEB. 5, 2018

As Detroit's 27th coach in franchise history, Patricia has emphasized the dedication and passion to championship-caliber football that has defined him throughout his coaching career.



"I want to represent the toughness of this city. We will be organized. We will be detailed. We will teach and develop our players and our coaches. We will be passionate. We will love and respect the game, and we will be committed to winning."

# WHAT THEY ARE SAYING ABOUT PATRICIA

Lions Executive Vice President & General Manager Bob Quinn: "When we launched the search for our next head coach,  $ec{\mathbf{I}}$  wanted to find a leader that could take us to the next level and I am confident we have found that in Matt Patricia. Matt is driven to succeed, has extreme passion for the game and excels in preparation. He embodies the same hard-working, blue-collar attributes that represent our organization and the great City of Detroit."

Lions OL Graham Glasgow on what he senses from Patricia & how he's laid out what he wants to do with this team: "He's always just down to brass tacks. He's very straight forward and his goals are to win and to just win every week. And that's something that all of us can get behind.



Lions LB Jarrad Davis on what he learned about Patricia in the offseason & how much of a difference a coach can be in the NFL: "It can be a huge difference. The way he came in, honestly, just set the tone right away. You know, he came in, he laid down the law, he gave us the rules and he came in with energy. He wasn't saying, 'Oh, this is how it's going to be.' He came in, he made it clear, gave us the expectations, and now we have something we can chase."

Lions G T.J. Lang on his first impressions of Patricia: "He's won quite a few championships and knows the way it's supposed to go, knows how winning football looks. Excited to have him as a coach... Anytime you get a chance to work with a guy with such a great resume that he has, you've obviously got to be excited about that."





# **QUINN MAKES HIS MARK**



# **BOB QUINN**Executive Vice President and General Manager Seasons with Lions: 3

Seasons in NFL: 19

# **BUILDING FOR SUCCESS**

In 2016, his first season at the helm, Quinn became the Lions' first general manager to guide the team to the playoffs in his inaugural season since Nick Kerbawy in 1952.

➤ Entering his third season, Quinn's ongoing commitment to improve all aspects of the club's football operations was highlighted by naming Matt Patricia the team's new head coach in 2018.

➤ Along with the nearly 40-percent changeover and upgrade to the team's roster he inherited in 2016, Quinn's changes paid dividends in 2016 when the Lions finished 9-7 on the team's way to the playoffs.

➤ In his second season, Quinn continued to build upon his vision including restructuring the player personnel department and scouting evaluation processes; renovating the team's weight room and practice fields along with other facility improvements; upgrading the team's football information and video technology; and instituting a comprehensive nutritional program, which included the hiring of a performance dietician for the players.

#### DRAFTING EXPERTISE

Quinn's first three draft classes have featured strength up front on both sides of the ball, as well as speed in key positions. LB Jarrad Davis, the Lions' 2017 first-round selection out of Florida, led all rookies in total tackles last season with 96, while fifth-round pick CB Jamal Agnew led the NFL in punt return touchdowns (2) and punt return average (15.4) en route to Associated Press First Team All-Pro honors. Quinn's initial draft class in 2016 featured the selection of six linemen on offense and defense, the most linemen in a Lions draft since 1989 and the most ever in a seven-round draft.



# PATRIOTS PAST

During his time with New England, Quinn served a number of roles in the player personnel department, including most recently as Director of Pro Scouting from 2012-15. While he worked as Director of Pro Scouting, the Patriots won Super Bowl XLIX and four-straight AFC East Division championships.

From 2009-2012, Quinn was the Assistant Director of Pro Personnel. For the previous nine years, Quinn worked in several different capacities within the Patriots player personnel department including roles in callege scouting as

From 2009-2012, Quinn was the Assistant Director of Pro Personnel. For the previous nine years, Quinn worked in several different capacities within the Patriots player personnel department, including roles in college scouting as a National Scout and Regional Scout. He played an integral role in evaluating and procuring talent for the team through the NFL draft process, free agency, trades, etc.
 While working for the New England Patriots, he helped

While working for the New England Patriots, he helped contribute to one of the most impressive stretches in NFL history, one that produced four Super Bowl titles. Since 2000, Quinn's first year with New England, the Patriots have won six AFC Championships, 13 AFC East titles, 12+ games in a season 10 times (which includes the past six years) and 10+ games in 14 of his 16 seasons.

# **NEW TO DETROIT IN 2018**

2018 UNRESTRICTED FF Blount, LeGarrette Jones, Christian Kennard, Devon Wiggins, Kenny Willson, Luke	REE AGEN RB LB LB G TE	ITS Oregon Florida State Southern California Fresno State Rice	UFA-PHI '18 UFA-CHI '18 UFA-NYG '18 UFA-LAC '18 UFA-SEA '18
2018 DRAFT CLASS Ragnow, Frank Johnson, Kerryon Walker, Tracy Hand, Da'Shawn Crosby, Tyrell Bawden, Nick (IR)	OL RB DB DL OL FB	Arkansas Auburn Lousiana-Lafayette Alabama Oregon San Diego State	D-1 '18 D-2 '18 D-3 '18 D-4 '18 D-5 '18 D-7 '18
2018 FREE AGENTS Atkins, John (PS) Bates, Trevor (PS) Cassel, Matt Cromartie, Marcus (IR) Flowers, Marquis Jean Francois, Ricky LeBlanc, Cre'Von (PS) Lee, Eric (PS) Pumphrey, Donnel (PS) Toilolo, Levine	DT LB QB S LB DT CB DE RB TE	Georgia Maine Southern California Wisconsin Arizona Louisiana State Flordia Atlantic South Flordia San Diego State Stanford	FA '18 FA '18 FA '18 FA '18 FA '18 FA '18 FA '18 FA '18 FA '18
<b>2018 TRADES</b> Harold, Eli	LB	Virginia	T-SF '18
2018 WAIVERS Demby, Jamil Donnal, Andrew Lacy, Chris (PS) Okwara, Romeo Virgin, Dee	OL OL WR DE CB	Maine Iowa Oklahoma State Notre Dame West Alabama	W-LAR '18 W-Bal '18 W-NE '18 W-NYG '18 W-Hou '18
<b>2018 UNDRAFTED ROOK</b> Ford, Michael (PS) Powell, Brandon	IE FREE CB WR	AGENTS Southeast Missouri Florida	UDFA '18 UDFA '18





# TEAM NEWS AND NOTES

## STAFFORD'S 100 CLUB

WR Kenny Golladay recorded the first 100-yard game of his career in Several Lions players extended pass receiving streaks in Week 2 at Week 1 vs. the Jets, totaling 114 yards on seven receptions, and WR San Francisco. Golden Tate added 109 yards on seven receptions in Week 2.

100-or-more receiving yards with QB Matthew Stafford since Stafford longest streak in Lions history. entered the NFL in 2009. The 11 different players have combined to produce 64 100-yard games with Stafford.

#### 100-YARD GAMES WITH OB MATTHEW STAFFORD

Player	First 100-yd. game	Total count	
Calvin Johnson	2009	37	
Golden Tate*	2014	12	
Marvin Jones Jr.*	2016	5	
Brandon Pettigrew	2011	2	
Nate Burleson	2010	2	
Kenny Golladay*	2018	1	
Ryan Broyles	2012	1	
Reggie Bush	2013	1	
Lance Moore	2015	1	
Kevin Smith	2009	1	
Titus Young	2012	1	

#### \* = Player is on active roster



# LOOKING AT THE CHARTS

WR Kenny Golladay set career-highs with seven receptions for 114 yards vs. the Jets in Week 1 and added six receptions for 89 yards and one touchdown at San Francisco in Week 2. Golladay now has 80-ormore receiving yards in three consecutive games dating back to last season, tied for the second-longest streak in the NFL.

WR Golden Tate, WR Kenny Golladay and WR Marvin Jones Jr. are the only trio of wide receiver teammates to produce 50-or-more receiving yards in each of the first two games of the season.

Golladay ranks 11th in the League with 203 receiving yards and Tate is tied for 13th with 188. The Buccaneers are the only other NFL team to have a pair of teammates in the top-15 in receiving yards.

## GOTTA CATCH 'EM ALL

WR Golden Tate recorded his 30th-straight game with three-or-more Golladay became the 11th different player to record a game with receptions, the fifth-longest active streak in the NFL and third-

#### **CONS. GAMES WITH 3+ RECEPTIONS, ACTIVE PLAYERS**

Player	Team	Streak
Larry Fitzgerald	ARI	50
Odell Beckham Jr.	NYG	47
Jarvis Landry	MIA/CLE	38
Michael Thomas	NO	33
Golden Tate	DET	30

In Week 2 at San Francisco, WR Marvin Jones Jr. notched his ninthstraight game with 50-or-more receiving yards, tied for the thirdlongest streak in the NFL.

#### CONS. GAMES WITH 50+ RECEIVING YARDS. ACTIVE PLAYERS

Player	Team	Streak
Michael Thomas	NO	13
DeAndre Hopkins	HOU	11
Marvin Jones Jr.	DET	9
Keenan Allen	LAC	9

RB **Theo Riddick** (9) recorded at least one reception for the 46th game in a row in Week 2. His 46-straight games with a reception is an NFL-high among running backs and is the longest streak by a Lions running back in the Super Bowl era.



Tate, Jones Jr. and Riddick are the only trio of teammates to each record at least one reception in 28 consecutive games played together. Overall, Tate has caught a pass in 91 consecutive games and Jones Jr. has logged a reception in 61 straight.

# CONS. GAMES WITH A RECEPTION ACTIVE PLAYERS

		_
Player	Team	Streak
Larry Fitzgerald	ARI	212
Brandon Marshall	DEN/MIA/CHI/NYJ/NYG/SEA	165
Antonio Brown	PIT	114
Pierre Garcon	IND/WAS/SF	111
Demaryius Thomas	DEN	102
Golden Tate	DET	91





# TEAM NEWS AND NOTES

#### CONSTSTENTI Y PRODUCTNG

marks the 11th-straight game Stafford has thrown a touchdown pass, in the NFL.

#### CONSECUTIVE GAMES WITH A TD PASS. ACTIVE PLAYERS

Rank	Player	Team	Coun
1	Andrew Luck	IND	25
5	Russell Wilson	SEA	16
3	Philip Rivers	LAC	15
4	Ben Roethlisberger	PIT	12
5	Matthew Stafford	DET	11



# BY AIR AND BY GROUND

Lions RB Theo Riddick has been one of the best pass-catching running backs in the NFL since entering the League in 2013.

Including his rookie season when he only had four receptions in 14 games, Riddick has the second-most receptions among running hacks in his six seasons in the NFL

#### RECEPTIONS BY RRs. STNCF 2013

			, o, oo	
Rank	Player	Team	Receptions	Rec. TDs
1	Le'Veon Bell	PIT	312	7
2	Theo Riddick	DET	238	14
3	Giovani Bernard	CIN	235	8
4	Darren Sproles	NO/PHI	228	5
5	LeSean McCoy	PHI/BUF	226	7

Riddick owns the most rec. TDs by an RB since entering the NFL in 2013.

#### RECEIVING TOS BY RBs. STNCF 2013

Rank	Player	Team	Receptions	Rec. TDs
1	Theo Riddick	DET	238	14
2	James White	NE	172	13
3t	Chris Thompson	WAS	148	10
3t	Shane Vereen	NYG/NE	213	10
5t	David Johnson	ARI	128	8
5t	Giovani Bernard	CIN	235	8

# GETTING TO THE QUARTERBACK

QB Matthew Stafford threw three touchdown passes in Week 2 at The Detroit Lions have been among the NFL leaders at getting to the San Francisco, the 32nd game of his career with 3TD passes. This quarterback through the first two games of the 2018 season. The team has tallied 8.0 sacks through Week 2, the third-highest mark the third-longest streak in his career and fifth-longest active streak in the NFL. Five different Lions have produced sacks through the first two games of a season for the first time since 2012.

> In Week 2 at San Francisco, four different linebackers logged sacks in the first half. This marked the first time the Lions have ever had four different linebackers each produce a sack in one half of a game. The last time the Lions had four different linebackers produce a sack in a game was on Oct. 11, 1987 at Green Bay.

> Lions linebackers combined for 6.0 sacks in Week 2 at San Francisco. This is the most sacks Linns linebackers have ever combined for in a single game since sacks became an official NFL statistic in 1982.



LB Devon Kennard and LB Jarrad Davis both produced 2.0 sacks in Week 2 at San Francisco. Kennard became the first Lions linebacker to register a sack in the first two games of a season since Jimmy Williams did so to open up the 1985 season and is the first Lions

linebacker to have a sack streak since Stephen Tulloch had one in Weeks 2-3 of the 2014 season. This marks the first time the Lions have ever had two linebackers log 2.0 sacks in the same game. The last time a team had multiple linebackers produce 2.0-or-more sacks in the same game was Pittsburgh in Week 1 at Cleveland in 2017.

Dating back to the 2017 NFL season, Kennard and DE Ezekiel Ansah are the only NFL players to record a sack in each of their last three games played. Kennard is tied for second in the NFL among linebackers and tied for third in the NFL with 3.0 sacks through the first two weeks of the season. Davis is one of four linebackers in the NFL to log 2.0-ormore sacks through the first two weeks of the season.

# **INDIVIDUAL SACK LEADERS, 2018 SEASON**

Rank	Name	Position	Team	Sacks
1	Von Miller	LB	DEN	4.0
2	DeForest Buckner	DE	SF	3.5
3t	Devon Kennard	LB	DET	3.0
3t	Geno Atkins	DT	CIN	3.0
3t	T.J. Watt	LB	PIT	3.0
3t	Larry Ogunjobi	DT	CLE	3.0

#### LINEBACKERS WITH A 2.0-SACK GAME, 2018 SEASON

Rank	Name	Team	<b>Total Count</b>
lt	Devon Kennard	DET	1
lt	Jarrad Davis	DET	1
lt	Von Miller	DEN	1
lt	T.J. Watt	PIT	1
lt	Danny Trevathan	CHI	1





# TEAM NEWS AND NOTES

#### **CAPTAIN KENNARD**

Since Week 11 of the 2017 season, Lions LB **Devon Kennard** has produced 6.0 sacks. This mark is tied for fourth among linebackers during that span.

# SACKS AMONG LINEBACKERS, SINCE WEEK 11 OF THE 2017 SEASON

Rank	Player	Team	Tackles	Sacks
1	Khalil Mack	OAK/CHI	40	8.0
2	Ryan Kerrigan	WAS	24	7.0
3	Terrell Suggs	BAL	26	6.5
4t	Devon Kennard	NYG/DET	28	6.0
4t	Von Miller	DEN	37	6.0
4t	T.J. Watt	PIT	34	6.0

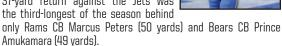
Dating back to the 2017 season, Kennard has recorded a sack in three consecutive games. This marks Kennard's first three game sack streak since Weeks 13-15 of the 2014 season and he can extend his streak to a career best four games vs. New England. The last pure Lions linebacker to produce a sack in three consecutive games was Antonio London, doing so in Weeks 13-15 of the 1995 season.

With a sack against New England, Kennard will become only the fifth Lion and first Lions linebacker to record 4.0-or-more sacks through the first three games of a season.

#### **NEW DIGGS**

After signing a contract extension to remain a Detroit Lion through the 2021 season, DB **Quandre Diggs** recorded the Lions' first interception of the season on the first play from scrimmage in Week 1 against the Jets. Diggs returned the interception 37 yards to give the Lions an early 7-0 lead.

Diggs is one of only seven players to record a pick-six through Week 2. His 37-yard return against the Jets was the third-longest of the season behind



#### 2018 NFL LEADERS, INTERCEPTION RETURNS FOR TDS

	, .					
Rank	Player	Team	G	Int	TD	TD Yds
lt	Quandre Diggs	DET	5	1	1	37
lt	Prince Amukamara	CHI	2	1	1	49
lt	Darron Lee	NYJ	2	2	1	36
lt	Marcus Peters	LAR	2	1	1	50
lt	Mike Hughes	MIN	2	1	1	28
lt	Khalil Mack	CHI	2	1	1	27
lt	Myles Jack	JAX	2	1	1	32

Since switching to safety in Week 13 of the 2017 season (12/3/17), Diggs has totaled four interceptions (one pick-six), 1.0 sack, one forced fumble and eight pass defenses during that span.

# 2018 LIONS COACHING STAFF

NAME	POSITION YEARS WITH LION	S/NFL
Matt Patricia	Head Coach	1/15
Jim Bob Cooter	Offensive Coordinator	5/10
Paul Pasqualoni	Defensive Coordinator	1/9
Joe Marciano	Special Teams Coordinator	4/32
David Corrao	Director of Football Research	1/24
Jeff Davidson	Offensive Line	4/2
Bo Davis	Defensive Line	1/2
Devin Fitzsimmons	Asst. Special Teams	5/6
Hank Fraley	Asst. Offensive Line	1/4
George Godsey	Quarterbacks	2/8
Al Golden	Linebackers	3/3
Steve Gregory	Defenisve Assistant	1/1
Harold Nash Jr.	Head Strength and Conditioning	3/14
Brian Picucci	Offensive Asst./Quality Control	1/1
Robert Prince	Wide Receivers	7/7
Evan Rothstein	Head Coach Asst./Research & Analysis	2/1
Josh Schuler	Asst. Strength and Conditioning	3/3
Brian Stewart	Defensive Backs	1/9
Derius Swinton	Offensive Assistant	1/10
David Walker	Running Backs	3/7
Chris White	Tight Ends	1/5
Steven Williams Jr.	Defensive Quality Control	4/4
Billy Yates	WCF Minority Coaching Asstistanship/De	f. 1/1

# LIONS PRONUNCIATION GUIDE

Ameer Ahdullah ah-NNN-lah Ezekiel Ansah 7FFK-e-all AHN-sa LeGarrette Blount le-GAIR-it BLUNT **Jarrad** Davis IARFN **Ouandre** Diggs KWAN-drav mar-KFFCÉ **Marquis** Flowers Rický **Jean Francois** 7han Fran-SWAH Devon Kennard de-VAUGHN kenn-ARD Miles Killehrew KTI I A-hrew Non Muhlhach MIII F-hach **Glover** Ouin GI NW-ver A'Shawn Robinson AY-shawn Teez Tahor TFASF TAY-her Levine Toilolo leh-VEEN tov-LOW-low Hakeem Valles vuh-LFSS

# 2018 LIONS TEAM CAPTAINS

The following players have been appointed as team captains for the Detroit Lions for the duration of the 2018 season:

LB	Jarrad Davis
WR	Marvin Jones Jr.
LB	Devon Kennard
G	T.J. Lang
LS	Don Muhlbach
S	Glover Quin
OB	Matthew Stafford





# NEW ENGLAND PATRIOTS SERIES INFORMATION

PATRIOTS 2018				Points	10	0/10/00
Sept. 9 Sept. 16 Sept. 23 Sept. 30 Oct. 4 (Thu) Oct. 14	at Jack	ksonvill	on Texans e Jaguars roit Lions Dolphins	1t Jason Hanson 1t Jason Hanson 2t MR: Maurice Morris <b>Touchdowns</b>	13 13 12	9/12/93 12/3/06 11/25/10
Oct. 29 (Mon)	vs. Ir vs. Ka	ndianap ansas C at Chica	olis Colts olis Colts ity Chiefs igo Bears ffalo Bills / Packers	It Steve Owens It David Hill It Barry Sanders It Maurice Morris Field Goals	טטטט	9/26/71 10/10/76 9/25/94 11/25/10
Nov. 4 Nov. 11 Nov. 25 Dec. 2	vs. Gr at T vs. M	enness	ee litans Vork lote	lt Jason Hanson lt Jason Hanson lt Jason Hanson <b>Punts</b>	4 4 4	9/12/93 11/28/02 12/3/06
Dec. 16	at Pit	t ıvılamı tsbu <u>r</u> gh	Doipnins Steelers	1 Larry Swider	8	10/7/79
Nov. 11 Nov. 25 Dec. 2 Dec. 16 Dec. 23 Dec. 30 <b>2017 Results: 13</b> <b>LIONS SERIES R</b>	-3 ECORDS		To Vikings Dolphins Steelers Ifalo Bills York Jets	Punt Returns It Leonard Thompson It Pete Mandley It Mel Gray It Desmond Howard	טטטט	10/7/79 12/8/85 9/25/94
			10/10/76	Punt Return Yards		11/23/00
Rushing Attempt 1t Horace King 1t Barry Sande	rs	32 32	10/10/76 9/12/93	Leonard Ihompson Kickoff Returns	25	10/7/79
Rushing Yards 1 Barry Sande 2 Barry Sande	rs rs	148 131	9/12/93 9/25/94	1 Stefan Logan 2 Eddie Drummond Kickoff Return Yards	7 6	11/25/10 12/3/06
Rushing Farus  1 Barry Sande  Rushing Touchdo  It Barry Sande  It Maurice Moi  Pass Attemnts	owns rs ris	5	9/25/94 11/25/10	1 Stefan Logan 2 Desmond Howard 3 Eddie Drummond	194 136 106	11/25/10 11/23/00 12/3/06
Pass Attempts 1 Matthew Sta 2 Joey Harring 3 Jon Kitna Pass Completion 1 Shaun Hill 2t Joey Harring	afford ton	46 44 38	11/23/14 11/28/02 12/3/06	Longest Plays Rush: Dexter Bussey Pass: Scott Hunter-to-Leor	46 nard Thor 82	10/10/76 mpson 10/7/79
Pass Completion  Shaun Hill  Joey Harring  Jon Kitna	i <b>s</b> ton	27 22 22	11/25/10 11/28/02 12/3/06	KR: Desmond Howard Punt: Herman Weaver PR: Leonard Thompson Int: Bryant Westbrook FG: Jason Hanson	82 45 61 19 101t	10/7/79 11/23/00 9/26/71 10/7/79 11/23/00 12/3/06
2t Jon Kitna Passing Yards 1 Jon Kitna 2 Shaun Hill 3 Matthew Sta Touchdown Pass	afford	314 285 264	12/3/06 11/25/10 11/23/14	DECORDE E DECILITE	49	
l Greg Landry	es 	3	10/10/76	Road		2-4-0
3 Matthew Sta Touchdown Pass 1 Greg Landry Passes Intercep 1t Rodney Peet 1t Joey Harring 1t Jon Kitna	<b>ted</b> e ton	നനാ	9/12/93 11/28/02 12/3/06	NECORDS & RESULTS   Overall   Home   Road   Ford Field   Gillette Stadium   NE   Octoor   Octoor   NE   Octoor   Octoor   NE   Octoor   NE		0-2-0 0-2-0 <b>Result</b> W, 34-7 W 30-10
Receptions 1 Mike Furrey 2 Horace King Receiving Yards		9 6	12/3/06 10/10/76	10-7-79 NE 12-8-85 NE 9-12-93 NE	ı	L, 17-24 L, 6-23 N 19-16ot
1 Mike Furrey 2 Leonard Thon Receiving Touch 1 David Hill Thereportions	npson	123 98	12/3/06 10/7/79	11-23-00 DET	,	W, 17-23 W, 34-9 L, 12-20 L, 21-28 L, 24-45
1 David Hill	uUWIIS	2	10/10/76	12-03-06 NE 11-25-10 DET		Ľ, ŹĬ-Ź8 Ľ ŹŰ-ŹŚ
Interceptions 1 Levi Johnson		2	10/10/76	11-23-14 NE'		L, 9-34

# **SERIES NOTES**

Detroit opened their series vs. the Patriots with a 34-7 victory on September 26, 1971 in Schaefer Stadium (renamed Foxboro Stadium). RB Steve Owens scored two touchdowns for the Lions, including a 7/14-prof touchdown earth from DB Groo

two touchdowns for the Lions, including a 74-yard touchdown catch from QB Greg Landry. The Lions also scored a defensive touchdown as LB Mike Lucci returned an interception 25 yards for a score.

The fastest touchdown in Lions' history was scored against the Patriots. S Willie Clay (who later joined the Patriots as a free agent) recovered a New England fumble on the opening kickoff and returned it 15 yards for a touchdown only 11 seconds into the game on September

11 seconds into the game on September 12, 1993.
➤ In the 1993 matchup, Detroit edged New England 19-16 in overtime. The win gave the Lions their first 2-0 start since 1995, and were aligned as a lease Harrage. and was clinched on Jason Hanson's fourth field goal of the game, a 38-yarder.





# LIONS VS.PATRIOTS MATCHUP INFORMATION

# BIG GAMES VS. NEW ENGLAND



Then a member of the Houston Texans, Lions S **Glover Quin** totaled seven tackles (five solo) with two pass defenses vs. New England on Jan. 3, 2010.



Lions WR **Golden Tate** caught four passes for 97 yards (24.3 avg.) and added one rush for 13 yards to produce 110 yards from scrimmage at New England on Nov. 23, 2014.



Then a member of the San Francisco 49ers, Lions DT Ricky Jean Francois recorded his second career sack at New England on Dec. 16, 2012.

# CAREER NUMBERS VS. NEW ENGLAND

-		-	-	100
- 11	п		ш.	

Player	G	A-C-I	Pct.	Yds.	TD	Rtg.
M. Stafford	1	46-18-1	39.1	264	0	49.5
M. Cassel	1	36-19-4	52.8	505	1	39.1

# RUSHING

G	Att.	Yds.	Avg.	Lg.	TD
1	3	18	6.0	10	0
1	3	16	5.3	13	0
2	1	13	13.0	13	0
1	2	12	6.0	9	0
1	ĺ	8	8.0	8	Ō
	1 1 2 1	G Att.  1 3 1 3 2 1 1 2 1 1	1 3 18 1 3 16 2 1 13	1 3 18 6.0 1 3 16 5.3 2 1 13 13.0	1 3 18 6.0 10 1 3 16 5.3 13 2 1 13 13.0 13

# RECETVING

Player	G	Rec.	Yds.	Avg.	Lg.	TD
G. Tate	5	7	144	20.6	5I	0
T. Riddick	1	3	40	13.3	18	0
M. Jones Jr.	1	2	39	19.5	28	0
L. Toilolo	2	1	4	4.0	4	0

#### KTCKING

Player	G	FGM	FGA	Pct.	Lg.	XPM	XPA	Pct.	Pts.
M. Prater	6	7	9	77.8	49	12	12	100.0	33

#### PHINTING

Player	No.	Yds.	Avg.	Lg.	TB	I50	Net
S. Martin	5	231	46.2	55	0	5	43.2

#### **DEFENSE**

G	ST	ΑT	TT	Sk.	Yds.	INT	PD	FF	FR
3	16	6	55	0.0	0.0	0	3	0	0
1	2	7	9	0.0	0.0	0	1	0	0
3	3	2	5	1.0	7.0	0	0	0	0
1	3	0	3	0.0	0.0	0	0	0	0
1	4	5	6	0.0	0.0	0	0	0	0
1	2	5	4	0.0	0.0	0	0	0	0
4	0	5	2	0.0	0.0	0	0	0	0
1	Ō	Ī	Ī	Ō.Ō	Ö.Ö	Ō	Ō	Ō	Ō
5	Ö	0	0	0.0	0.0	0	0	0	0
	3 1	3 16 1 2 3 3 1 3 1 4	3 16 6 1 2 7 3 3 2 1 3 0 1 4 2	3 16 6 22 1 2 7 9 3 3 2 5 1 3 0 3 1 4 2 6 1 2 2 4	3 16 6 22 0.0 1 2 7 9 0.0 3 3 2 5 1.0 1 3 0 3 0.0 1 4 2 6 0.0 1 2 2 4 0.0 4 0 2 2 0.0	3	3	3     16     6     22     0.0     0.0     0     3       1     2     7     9     0.0     0.0     0     1       3     3     2     5     1.0     7.0     0     0       1     3     0     3     0.0     0.0     0     0       1     4     2     6     0.0     0.0     0     0       1     2     2     4     0.0     0.0     0     0       4     0     2     2     0.0     0.0     0     0	3     16     6     22     0.0     0.0     0     3     0       1     2     7     9     0.0     0.0     0     1     0       3     3     2     5     1.0     7.0     0     0     0       1     3     0     3     0.0     0.0     0     0     0       1     4     2     6     0.0     0.0     0     0     0       1     2     2     4     0.0     0.0     0     0     0       4     0     2     2     0.0     0.0     0     0     0



Though he has yet to play the Patriots in regular season action, Lions RB **LeGarrette Blount** notched 14 carries for 90 yards and a 21-yard touchdown rush for Philadelphia vs. New England in Super Bowl LII.





# LIONS VS. PATRIOTS INFORMATION

# 2018 TEAM LEADERS

**Patriots** Lions PASSING YARDS Matthew Stafford 633 Tom Brady 511

**RUSHING YARDS** 

Kerryon Johnson Rex Burkhead 86 60 34 LeGarrette Blount 35 Sony Michel

**RECEIVING YARDS** 

Rob Gronkowski 138 Kenny Golladay 203 James White 111 **Golden Tate** 188

POINTS SCORED

Stephen Gostkowski 17 14 **Matt Prater** Chris Hogan 12 Five tied with 6

**DEFENSIVE TACKLES** 

Stephon Gilmore 13 **Devon Kennard** 10 Two tied with 9 **Jarrad Davis** 10

SACKS

**Trey Flowers** 1.5 **Devon Kennard** 3.0 **Deatrich Wise** 1.5 **Jarrad Davis** 2.0

INTERCEPTIONS

S. Gilmore / K. Van Nov 1 **Quandre Diggs** 1





2018 2018 1-1 0-5 T-2nd. AFC EAST 4th. NFC NORTH

# LAST TIME THEY MET





LIONS 9. PATRIOTS 34

November 23, 2014; Gillette Stadium Attendance: 68.756

**10** 3 7 **20** 3 17 30 OT Final 3 DET 0 9 Ñ 34

FIRST QUARTER

LIONS................. M.Prater 48 vd. Field Goal

PATRIOTS...... T.Wright 4 yd. pass from T.Brady (S.Gostkowski kick)

SECOND QUARTER LIONS.....

.M.Prater 20 yd. Field Goal L.Blount 3 yd. run (S.Gostkowski kick) PATRIOTS....

T.Wright 8 yd. pass from T.Brady (S.Gostowski kick) S.Gostkowski 35 yd. Field Goal PATRIOTS...

PATRIOTS

THIRD OUARTER

.S.Gostkowski 43 yd. Field Goal PATRIOTS.....

FOURTH OUARTER

. M.Prater 49 vd. Field Goal LIONS

PATRIOTS.....L.Blount 1 vd. run (S.Gostkowski kick)

	LIONS	PATRIOTS
First Downs	21	29
Total Net Yards	335	439
Net Yards Rushing	91	90
Net Yards Passing	244	349
(Att/Comp/Int)	46-18-1	53-38-1
(Att/Comp/Int)		
Punts-Average	5-46.2	5-47.6
Fumbles-Lost	0-0	1-0
Sacks-Yards	0-0	2-20
Penalties-Yards	9-54	11-89
Time of Possession	30:11	29:49

RUSHING

LIONS: Bell 19-48: Stafford 3-18: Tate 1-13: Riddick 2-12

PATRIOTS: Blount 12-78, 2 TD; Vereen 8-12

**PASSING** 

**LIONS:** Stafford 46-18, 264, 1 INT **PATRIOTS:** Brady 53-38, 349, 2 TD, 1 INT

LIONS: Tate 4-97; C.Johnson 4-58; Riddick 3-40; Ebron 2-23; Fuller 1-13; Bell 1--2 PATRIOTS: Edelman 11-89: LaFell 9-98: Vereen 8-48: Gronkowski 5-78: Wright 5-36. 2 TD





# LIONS-PATRIOTS CONNECTIONS

# FORMER PATRIOTS ON THE LIONS

Lions Head Coach Matt Patricia spent 14 seasons with the • Patriots (2004-17) before becoming Detroit's head coach on Feb. 5, 2018. Initially joining New England as a coaching assistant in 2004, Patricia served as an assistant • offensive line coach in 2005, linebackers coach from 2006-10. safeties coach in 2011 and defensive coordinator from 2012-17. Patricia helped the Patriots capture three Super • Bowl championships, six AFC Conference championships and 13 AFC East Division championships.




In Lions Head Coach Matt Patricia's six seasons as the Patriots' defensive coordinator (2012-17), New England's defense ranked second in points allowed per game (19.2) and the team won at least 12 games each year.

- Lions Executive Vice President & General Manager Bob Quinn spent 16 seasons with the Patriots (2000-15) before becoming Detroit's general manager on Jan. 11, 2016. Quinn served as a player personnel assistant (2000-01), pro scout (2002-03), regional scout (2004-07) and national scout (2008) before becoming the assistant director of pro personnel (2009-12) and director of pro scouting (2012-15). Quinn helped assemble teams that went on to win four Super Bowls, six AFC Conference championships and 13 AFC East Division championships.
- Lions RB LeGarrette Blount played for the Patriots in 2013 and later returned to New England for three more seasons from 2014-16. He claimed his first Super Bowl with the Patriots following the 2014 season. In 2016, he led the NFL with a career-high 18 rushing touchdowns, with a career-best 1,161 rushing yards, and helped New England claim Super Bowl LI.
- Lions Offensive Line Coach Jeff Davidson served as the FORMER LIONS ON THE PATRIOTS Patriots' tight ends coach in 1997, assistant offensive line • coach from 1998-01 and offensive line/tight ends coach from 2002-04.

#### FORMER PATRIOTS ON THE LIONS CONT.

- Lions Chief of Staf/Head Coach Administration, Kevin **Anderson**, spent 10 seasons with New England where he held a variety of roles within football operations.
- Lions Quarterbacks Coach George Godsey served as an offensive assistant with the Patriots in 2011 before serving as the team's tight ends coach from 2012-13.
  - Lions Defensive Assistant Steve Gregory played safety for the Patriots from 2012-13, recording 116 tackles, three interceptions and two forced fumbles in that span.
- Lions Head Strength and Conditioning Coach Harold Nash Jr. served as the Patriots' assistant strength and conditioning coach from 2005-10 and as the head strength and conditioning coach from 2011-15.
- Lions William Clay Ford Minority Coaching Assistantship/ Defense Coach Billy Yates played for the Patriots from 2004-08 and helped the club capture Super Bowl XXXIX.
- Lions S **Tayon Wilson** was selected by the Patriots in the second round (48th overall) of the 2012 NFL Draft and played there through the 2015 season. He amassed 65 tackles and five interceptions in that span and helped the club win Super Bowl XLIX.
  - Lions DT Ricky Jean Francois and LB Marguis Flowers were both a part of the Patriots last season and helped the team earn a trip to Super Bowl LII.
- Lions QB Matt Cassel spent the first four years (2005-08) of his career with the Patriots and threw for a career-high 3,693 yards while helping the team go 11-5 in 2008.



Patriots Head Coach Bill Belichick's second NFL position was as an assistant special teams coach with the Lions in 1976. He served as the team's wide receivers coach in 1977.





# LIONS-PATRIOTS CONNECTIONS

#### FORMER LIONS ON THE PATRIOTS CONT.

- Patriots OL LaAdrian Waddle began his career with the . Lions and appeared in 30 games (24 starts) during his time in Detroit (2013-14).
- Patriots LB Kyle Van Noy was originally drafted by the Detroit Lions in the second round (40th overall) in the 2014 NFL Draft and totaled 62 total tackles (24 solo) with • 1.0 sack during his time in Detroit.

#### COLLEGE CONNECTIONS

- Lions RB Ameer Abdullah and Patriots RB Rex Burkhead played in the same backfield at Nebraska for three seasons from 2011-13. The duo compiled 3,319 yards on the ground to go along with 31 touchdowns. Last season, PROFESSIONAL CONNECTIONS the two wore customized cleats during the NFL's "My . Cause, My Cleats" campaign supporting the Team Jack Foundation to bring awareness to pediatric brain cancer. •
- Lions DE Ezekiel Ansah and Patriots LB Kyle Van Nov played together at BYU for three seasons from 2010-12. The two players were roommates and formed a very strong relationship together, with Van Nov teaching Ansah. the intricacies of American football.



Lions DE Ezekiel Ansah and Patriots LB Kyle Van Noy formed a life-long bond as teammates at BYU and consider each other brothers to this day.

- Lions RB LeGarrette Blount and Patriots RB Kenjon Barner were teammates at Oregon in 2009. The duo helped the Oregon rushing attack finish third in the NCAA in yards per game (280.1) and propelled the Ducks to a 10-3 overall record and an appearance in the Rose Bowl.
- Lions DB Quandre Diggs and Patriots DL Malcom Brown played on the same defense at Texas from 2012-14. The duo combined for 213 tackles and 6.5 sacks in that span.
- Lions WR Marvin Jones Jr. and Patriots OL Brian Schwenke played together at California from 2009-11.
- Lions OL Frank Ragnow and Patriots DL Trey Flowers were teammates at Arkansas during the 2014 season.
- Lions RB **Kerryon Johnson** and Patriots DB **Jonathan Jones** were teammates at Auburn during the 2015 season. •

#### COLLEGE CONNECTIONS CONT.

- Patriots Running Backs Coach Ivan Fears was a wide receivers coach at Syracuse University from 1987-90 when Lions Defensive Coordinator Paul Pasqualoni served as the linebackers coach. Lions Tight Ends Coach Chris White was also on staff in 1990 as a graduate assistant.
  - Lions Defensive Line Coach **Bo Davis** and Patriots Special Teams Coach Joe Judge were on the Alabama coaching staff in 2009 and 2010. Davis was a defensive line coach while Judge was a special teams assistant. The Crimson Tide played an undefeated season and won the BCS Champions in 2009.

- Lions WR Marvin Jones Jr. and Patriots RB Rex Burkhead were teammates with the Bengals from 2013-15.
- Lions RB LeGarrette Blount and Patriots DE Adrian Clayborn were teammates on the Buccaneers from 2011-12. In 2011, Blount lead the team with 781 rushing yards and Clayborn had a team-high 7.5 sacks.
- Lions OB Matt Cassel and Patriots WR Cordarrelle Patterson were teammates on the Vikings from 2013-14. On Dec. 8, 2013, Cassel and Patterson connected on five passes for 141 yards and a 79-yard touchdown reception, the most yards and longest reception Patterson has ever had in a game.



Lions QB Matt Cassel and Patriots WR Cordarrelle Patterson teamed up for the Vikings from 2013-14.

Lions DT Ricky Jean Francois and Patriots DL Lawrence **Guy** anchored the Colts' defensive line in the 2013 season. Lions LB Christian Jones and Patriots QB Brian Hoyer were teammates with the Bears in 2016.





# **WELCOME TO DETROIT**

# **2018 DRAFT CLASS**

# **ROUND 1 - OL FRANK RAGNOW**



**Rd. Pick Pos. Ht. Wt. College** 1 20 OL 6-5 308 Arkansas

College Highlights: The highest-selected Arkansas lineman since the 2004 NFL Draft, Ragnow comes to Detroit as the NCAA's highest-rated center as both a junior and senior.

# **ROUND 2 - RB KERRYON JOHNSON**



**Rd. Pick Pos. Ht. Wt. College** 2 43 RB 5-11 206 Auburn

College Highlights: The 2017 SEC Offensive Player of the Year, Johnson joins the Lions after collecting 3,625 all-purpose yards in 37 career games at Auburn.

# **ROUND 3 - DB TRACY WALKER**



**Rd. Pick Pos. Ht. Wt. College** 3 82 DB 6-1 206 La.-Lafayette

**College Highlights:** Joins the Lions after leading the Ragin' Cajuns with 97 tackles and two interceptions as a senior in 2017.

# ROUND 4 - DL DA'SHAWN HAND



**Rd. Pick Pos. Ht. Wt. College** 4 114 DL 6-4 297 Alabama

**College Highlights:** Joins Detroit after helping Alabama win two national championships and appearing in three straight.

# **ROUND 5 - OL TYRELL CROSBY**



**Rd. Pick Pos. Ht. Wt. College** 5 153 OL 6-4 309 Oregon

**College Highlights:** Winner of the 2017 PAC-12 Offensive Lineman of the Year, Crosby did not allow a sack or quarterback hit as a senior in 2017.

# **ROUND 7 - FB NICK BAWDEN**



**Rd. Pick Pos. Ht. Wt. College** 7 237 FB 6-2 245 SDSU

**College Highlights:** Comes to the Lions after paving the way for RB Rashaad Penny to lead the NCAA in rushing in 2017.

# 2018 KEY FREE AGENT ADDITIONS



RB LEGARRETTE BLOUNT

The three-time Super Bowl champion brings career totals of 116 games played, 5,888 rushing yards and 51 rushing TDs to the Lions offense in 2018.



TE LUKE WILLSON

Super Bowl champion Luke Willson has appeared in 72 career games and logged 89 receptions for 1,129 yards and 11 TDs as a member of the Seahawks (2013-17).



LB DEVON KENNARD

In his first season with Detroit, Kennard has been voted a team captain and recorded 3.0 sacks in his first two games with the club.



# **ONE-LIONERS**

# **HOMECOMING**

After growing up about 15 minutes from the Ambassador Bridge in LaSalle, Ontario, TE Luke Willson has returned home to play for his childhood team. He grew up watching players such as Barry Sanders and Herman Moore, and while his family consisted mostly of Green Bay Packers fans, he always supported Detroit.





# Get to know the 2018 Detroit Lions on and off the field through their own stories

# SAM MARTIN FOUNDATION

In 2016, P Sam Martin launched his own foundation to help improve the lives of children with mental and physical conditions as well as animal welfare. The foundation hosts events such as a celebrity softball game and free youth football camps.



# **FOOTBALL IN JAPAN**

During the 2018 offseason, RB LeGarrette Blount teamed up with USO Japan to host a free youth football camp in Yokosuka, Japan, where over 200 children participated.



# #READINGWITHDK

LB Devon Kennard began his summer reading challenge in the summer of 2017. His initial intentions were to give kids some motivation to pick up a book and read over their summer break. Each summer he asks questions on his Instagram and Facebook accounts about the books they have chosen and the impact the lessons had on their personal lives. Everyone who participated in the #ReadingWithDK challenge entered the chance to win some signed gear.



# TAKING BACK THE NARRATIVE

During the 2018 offseason, teammates Nevin Lawson and Theo Riddick partnered with Detroit PAL to lead a discussion with young students about advancing the narrative around African-American men. The session, dubbed as a life skills and football camp, was free of charge and extremely influential



# **VEGAS STRONG**

OL Tyrell Crosby, a Las Vegas native, was devestated when his hometown was victim to the worst mass shooting in U.S. history on Oct. 1, 2017. To honor the 58 people who lost their lives that day, Crosby changed his Oregon uniform to No. 58 for his last NCAA game. "Even though I wasn't there, I felt like I was there — all my friends were affected by it," Crosby told the Las Vegas Review Journal. Crosby, who wore No. 73 throughout his Oregon career, told ESPN.com, "This is so much more than a game to me. I take a lot of pride in being from Vegas — especially being a football player from Vegas."

# HAVE YOUR CAKE AND EAT IT, TOO

In the 2018 offseason, WR Marvin Jones Jr. and his wife, Jazmyn, franchised the bakery 'Nothing Bundt Cakes' in Troy, Mich. Fans first got a taste of Jones' business at the 2018 Taste of the Lions, where Jones and his wife were handing out samples. Jones has also recruited fellow teammates to sign autographs at the shop, helping to introduce Lions' fans to his new project.







Currently in his 10th NFL season, Lions QB Matthew Stafford START ME UP has led Detroit to great offensive heights. He already has set With a start at Minnesota (10/1/17) in Week 4 last season, single-season and career franchise records and closed in on Stafford (currently at 114) started his 100th-consecutive more Lions career passing marks last season. Additionally, Stafford has finished among the top quarterbacks in the League passing rankings the past six seasons.

## AMONG THE LEAGUE LEADERS IN...

Through Week 2, Stafford is currently sixth in the NFL in passing vards with 633.

<b>201 Rk</b> 12345 <b>6</b> 7	L8 NFL Leaders Player R. Fitzpatrick B. Roethlisberger D. Brees P.Rivers K. Cousins M. Stafford J. Flacco	Team TR	ng Yard ਹੈ ਹਨਨਨਨਨਨ ਹਨਨ ਹਨਨ ਹਨਨ ਹਨਨ ਹਨਨ ਹਨਨ ਹਨਨ	s Att 61 101 80 78 84 <b>99</b> 89	<b>Cmp</b> 48 62 65 57 <b>61</b> 57	Pct 78.7 61.4 81.3 73.1 65.5 <b>61.6</b> 64.0	Yds 819 787 682 680 669 <b>633</b> 612	<b>TD</b> 8 4 5 6 6 <b>4</b> 5	<b>Lg</b> 75 67 41 30 75 <b>67</b> 45	<b>Rate</b> 151.5 86.5 123.0 119.6 108.7 <b>76.7</b> 93.5
201 Rk 2 2 3	<b>18 NFL Leaders Player</b> D. Brees B.Roethlisberger M. <b>Stafford</b>	<b>Team</b> NO	letions G 2 2 2	Att 80 101 <b>99</b>	<b>Cmp</b> 65 62 <b>61</b>	Pct 81.3 61.4 <b>61.6</b>	Yds 682 787 <b>633</b>	<b>TD</b> 5 4 <b>4</b>	<b>Lg</b> 41 67 <b>67</b>	<b>Rate</b> 123.0 86.5 <b>76.7</b>

Stafford concluded the 2017 season ranking atop several of the NFL's passing categories.

20 Rk 2 3	<b>17 NFL Leaders</b> <b>Player</b> D. Brees T. Brady <b>M. Stafford</b>	s, Comp Team NO NE Det	oletions G 16 16 <b>16</b>	Att 536 581 <b>565</b>	Cmp 386 385 <b>371</b>	Pct 72.0 66.3 <b>65.7</b>	Yds 4334 4577 <b>4446</b>	TD 23 32 <b>29</b>	<b>Lg</b> 54t 64t <b>71t</b>	<b>Rate</b> 103.9 102.8 <b>99.3</b>
20 Rk 1 23 4	17 NFL Leaders Player R. Wilson C. Wentz T. Brady M. Stafford	s, Passi Team Sea Phi NE Det	ing Toud G 16 13 16 <b>16</b>	chdow Att 553 440 581 <b>565</b>	ns Cmp 339 265 385 <b>371</b>	Pct 61.3 60.2 66.3 <b>65.7</b>	Yds 3983 3296 4577 <b>4446</b>	TD 34 33 32 <b>29</b>	<b>Lg</b> 74t 72t 64t <b>71t</b>	<b>Rate</b> 95.4 101.9 102.8 <b>99.3</b>
	<b>17 NFL Leaders Player</b> T. Brady R. Rivers <b>M. Stafford</b>				<b>Cmp</b> 385 360 <b>371</b>	<b>Pct</b> 66.3 62.6 <b>65.7</b>	Yds 4577 4515 <b>4446</b>	TD 32 28 <b>29</b>	<b>Lg</b> 64t 75t <b>71t</b>	<b>Rate</b> 102.8 96.0 <b>99.3</b>
20 Rk 123456	17 NFL Leaders Player D. Brees C. Keenum A. Smith J. McCown T. Brady M. Stafford	<b>G, Comp</b> Team NO Min KC NYJ NE Det	letion   G 16 15 15 13 16 <b>16</b>	Percer Att 536 481 505 397 581 <b>565</b>	ntage Cmp 386 325 341 267 385 <b>371</b>	Pct 72.0 67.6 67.5 67.3 66.3 <b>65.7</b>	Yds 4334 3547 4042 2926 4577 <b>4446</b>	TD 23 26 18 32 <b>29</b>	<b>Lg</b> 54t 65t 79t 69t 64t <b>71t</b>	Rate 103.9 98.3 104.7 94.5 102.8 <b>99.3</b>
	17 NFL Leaders Player A. Smith D. Brees T. Brady C. Wentz J. Goff M. Stafford				Cmp 341 386 385 265 296	Pct 67.5 72.0 66.3 60.2 62.1 <b>65.7</b>	Yds 4042 4334 4577 3296 3804 4446	TD 266 232 338 289	<b>Lg</b> 79t 54t 64t 72t 94t <b>71</b>	Rate 104.7 103.9 102.8 101.9 100.5

regular season game dating back to Week 1 of the 2011 season. He is the first quarterback in team history to start 100-consecutive games.

Among all active quarterbacks, Stafford's 114 consecutive regular season starts currently rank third behind only Philip

Rivers (195) and Matt Ryan (133).

➤ With his start in Week 1 vs. the New York Jets, Stafford passed Tom Brady for eighth on the NFL's all-time list for consecutive starts by a QB.

NFL Leaders, Consecutive Regular Season Starts by Active QBs

114

***	,	Journ	o nog
₹k	Player	Team	Gms
l	P. Rivers	LAC	195
3	M. Ryan	Atl	133
3	M. Stafford	Det	114
1	R. Wilson	Sea	98
5	B. Bortles	Jax	64

	NFL Leaders, Consecutive Starts by QBs Rk Player Teams Gms						
1	B. Favre	GB/NY/Min	297				
5	E. Manning	NYG	210				
3	E. Manning P. Rivers	SD/LAC	195				
4	P. Manning	Ind	193				
5	P. Manning M. Ryan	Atl	133				
6	J. Flacco	Bal	122				
7	R. Jaworski	Phi	116				

Lions Leaders, Consecutive Starts by OBs

8 M. Stafford

(IIICIUUES Piayotis)							
Rk Player GS Dates							
	L1-Present						
2 G. Landry 42 11/15/19	70-10/28/197						
3 J. Harrington 37 9/7/2003	3-10/16/2005						

Lions Leaders. Consecutive Starts by OBs

(Re	gular Season	]	•
Řk	Player	GS	Dates
1	M. Štafford	114	9/11/2011-Present
2	G. Landry	41	11/15/1970-10/28/197
3	I. Harrington	37	9/7/2003-10/16/2005

Lions Leaders, Career Starts by QBs (Includes Playoffs)

Rk Player 1 M. Stafford 130 2 B. Layne 87 3 G. Landry 85

Lions Leaders, Career Starts by QBs (Regular Season)

Rk Player 1 M. Stafford 127 G. Landry 84 B. Layne

Lions Leaders, Wins By Starting Quarterbacks Rk Player GS W 1 M. Stafford 127 60

Rk Player

1 M. Stafford

2 B. Layne







# STAFFORD'S GAME-WINNING DRIVES

Over his career, Stafford has proven the ability to bring the team from behind to claim victory in the closing minutes of the game.

Stafford owns 32 game-winning drives during his career when trailing or fied in the fourth quarter or in overtime. Since 2014, Stafford has 20 game-winning drives in the fourth quarter or overtime, the most in the NFL over the past Game-Winning Drives with 2:00 left in 4th Qtr/OT (Trailing/Tied) five seasons (2014-18).

#### NFL Leaders, Game-Winning Drives in 4th Qtr/OT - Since 2014

Rk Player 1 M. Stafford Det 20 2 D. Carr 3 M. Ryan Oak 13 Atl 12

# STAFFORD'S GAME-WINNING DRIVES

Game-Winning Drives in 4th Qtr/OT (Trailing/Tied)

	_	•		•		•		Larges
No. 1	<b>Date</b> 11/22/09	<b>Opp</b> CLE	10	<b>Yds</b> 88	<b>Poss.</b> 1:46	Clock 0:00	6	Deficit 21
2	Scoring P 10/31/10	lay: Petti WAS	igrew 7	1 yd. p 37	ass fror 1:20	n Stafford 3:12	(Hanso 5	n kick) 6
3	Scoring P 9/25/11	at Min	5	59	1:59	om Staffo 13:01ot	rd (2-pt O	conv.) 20
4	Scoring P 10/2/11	at Dal	7	40	2:34	1:39	3	24
5	Scoring P 11/20/11	lay: C. Jo CAR	hnsoi 7	15 Ad 15 Ad	pass fro 2:27	m Staffor 2:32	d (Hans O	on kickJ 17
6	Scoring P 12/18/11	at Dak	igrew 7	7 ya. p 98	1:35	n Stafford 0:39	i (Hanso 6	in kickj 13
7	Scoring P 9/9/12	STL	9	80	1:45	0:10	3	7
8	Scoring P 10/14/12 Scoring P	át Phi	5	53 .	5:55	11:05ot	Hanson O	10
9	10/28/12 Scoring P	ŠFA	16	ŔΠ	5:07	0:20 Stafford (	3	10 kick)
10	9/22/13 Scoring P	at Was	Ь	65	1:30	11:08	0	7
11	10/13/13 Scoring P	át Cle	8 '	67	4:14	10:35	3 [Alcore	10
12	10/27/13 Scoring P	ĎAL	6	80 '	:50	:12	6	10
13	10/19/14 Scoring P	NO	6	14	1:22	1:48	6 Drator k	14 iok)
14	10/26/14 Scoring P	át Atl	11	63	1:38	:00	2	21
15	11/9/14 Scoring P	MIA	11	74	2:44	:29 m Staffori	3 d (Prate	3 r kick)
16	12/14/14 Scoring P	MIN	10	65	4:05	3:43	1	14
17	12/21/14 Scoring P	át Chi	4	73	1:05	7:15 (ick)	4	4
18	10/18/15 Scoring P	ČHI	8	77	3:54	2:29ot	0	7
19	11/22/15 Scoring P	ÓAK	9	80	4:11	11:04 rater kick	4 1	4
50	1/3/16 Scoring P	át Chi	8	80 -	4:34	8:46	0	0 ick)
21	9/11/16 Scoring P	át Ind	5	50	:33	:04	1	1
55	10/9/16 Scoring P	PHI	7	34	1:06	1:28	5	5
23	10/16/16 Scoring P	ſΑ	9	744	3:37	1:29	0	7
24	10/23/Ĭ6 Scoring Pl	WA5	Ь	/5	:49 ss from	:16 Stafford (P	4 rater kid	4 :k)
25	11/6/16 Scoring Pl	at Min	11	74	6:39	8:21ot	0	3
26	11/20/16 Scoring Pl	JAX	7	79	3:21	10:03	3	3
27	11/24/16 Scoring Pl	MIN	5 .	-2	:30	0:00	0	3
28	12/11/16 Scoring Pl	CHI	7	48	3:50 (Prater k	3:17 ick)	4	4
		-						

9	9/10/17	ARI		67	4:49	9:27	2	10
	Scoring P	lay: K. Go	llada	y 10-yc	l. pass fr	om Staffo	ord (Mis:	sed 2 pt)
0	11/12/17							10
	Scoring P	lay: E. Eb	ron 2	9-yd. p	ass from	Stafford	l (Prater	kick)
1	11/19/17	at Chi	9	52 '	3:27	1:35	0	10
	Scoring P	lav: M. Pr	ater	52-vd F	-G			
2	12/10/17			49	2:34	:20	0	0
	Scoring P				FG			

	-					Large
No.	Date Opp	Ply Yds	Poss.	Clock	Deficit	t Deficit
1	11/22/09 CLE Scoring Play: Pett	.10 88	1:46	0:00	6	21
5	9/25/11 at Min	5 x59	1:59	m Staffor 13:01ot	d (Hans) O	on Kick) 20
3	Scoring Play: Han: 10/2/11 at Dal	7 40	2:34	1:39	3,,,,	24
4	Scoring Play: C. Jo 12/18/11 at Oak	7 98	1:35	0:39	6	13
5		9 80	1:45	0:10	3	7
6	Scoring Play: K. Si 10/14/12 at Phi	5 23	2:22	n Stafford 11:05ot	(Hansoi O	n kick) 10
7	Scoring Play: Han: 10/28/12 SEA	16 80	5:07	0:20	,,3	10
8	Scoring Play: T. Yo 10/27/13 DAL	6 80	:50	:12	6	10
9	Scoring Play: M. S 10/19/14 NO	6 14	1:22	1:48	6	14
10	Scoring Play: C. Fu 10/26/14 at Atl	11 63	1:38		Prater 2	kickJ 21
11	Scoring Play: Prat 11/9/14 MIA	11 74	2:44	:29	3	3
12		8 77	3:54	om Staffo 2:29ot	rd (Prate 0	er kick) 7
13	Scoring Play: Prat 9/11/16 at Ind	5 50	:33	:04	1	1
14	Scoring Play: 10/9/16 PHI	Prater 43 7 34	1:06	1:28	2	2
15	Scoring Play: 10/16/16 LA	Prater 29 9 44	3:37	1:29	0	7
16		6 75	:49	:16	4	4
17	Scoring Play: A. Bo	11 74	6:39	8:21ot	O O	3 3
18	Scoring Play: G. Tat 11/24/16 MIN	5 -5	:30	0:00	0	3
19	Scoring Play: Prate 11/19/17 at Chi	9 52	3:27	1:35	0	10
20	Scoring Play: M. Pr 12/10/17 at TB Scoring Play: M. Pr	9 49	2:34	:20	0	0

#### Game-Winning Passing Touchdowns with less than 1:00 in 4th Qtr (Trailing/Tied)

								Ldiyt
No.	Date	Opp				Clock	Defic	it Defici
1	11/22/09	CĹĖ	10	88	1:46	0:00	6	21
	Scoring P						rd (Han	son kick)
2	12/18/Ĭ1						6	13
	Scoring P						ord (Hai	nson kick
3	9/9/12				1:45		3	7
	Scoring P							on kick)
4	10/28/12							10
	Scoring P						l (Hansc	n kick)
5	11/9/14					:29	3	3
	Scoring P	lay: T. Ri	ddick	11 yd.	. pass fri	om Staffi	ord (Pra	ter kick)
6	10/23/16						4	4
	Scoring P	av: A. Rn	ldin 18	R-vd.n	ass from	Stafford	[Prater]	kickl

#### Game-Winning Passing Touchdowns with less than :30 in 4th Qtr (Trailing/Tied)

							Lary
Ņо.	Date	Opp	Ply	Yds	Poss.	Clock	Deficit Defic
1	11/55/08	ULE Jav. Dati	ΙU	88		U:UU	1 [] 2 [ 2]
2	9/9/12~	STI	'n	ЯN	' 1.45	n.ın	d (Hanson kick ,3 7
3	10/28/12	SEA	16	80'	5:07	0:20	(Hanson kick) . 3
4	Scoring P	lay: T. Yo MTA	արց 1	yd. pa	ass from 2.44	Stafford (	Hanson kick)
5	Scoring P 10/23/16	lay: T. Ri WAS	ddick 6	11 yd. 75	pass fro	m Staffor :16	d (Prater kick 4 4
	Scoring Pl	ay: A. Bo	ldin 18	3-yd. pa	ass from	Stafford (F	Prater kick)





## DOWN THE FIELD AND GAIN

Stafford's eight completions of 20 yards or more through Week 2 is currently tied for 12th in the NFL this season. When attempting passes over 20 yards downfield last season, Stafford held the second-best passer rating (119.7) in the NFL behind only QB Alex Smith. His 47.5 completion percentage on those passes also ranked fourth among all OBs last season.

## 2018 NFL Leaders, 20+-Yard Completions

Rk	Player	Team	Cmp
	C. Keenum		14 .
2t	R. Fitzpatrick	TB	12
2t	P. Mahomes	KC	12
4	P. Rivers	LAC	11
	J. Goff		10
5t	B. Roethlisberger	Pit	10
5t	D. Carr	Oak	10
	S. Darnold	NYJ	9
8t	J. Flacco	Bal	9
8t	M. Ryan	Atl	9
	M. Stafford	Det	8
	D. Brees	NU	8

# 2017 NFL Leaders, Passer Rating on Attempts Over 20 Yards Downfield (min. 20)

Rk	Player	Team	Att	Cmp	Pct <sup>*</sup>	Yds	TD	Int	Rtg
1	A. Smith	KC	59	30 .	50.9	1270	12	1	129.1
2	M. Stafford	Det	61	29	47.5	1105	10	2	119.7
3	D. Brees	NO	52	25	48.1	809	5	2	110.3
4	J. McCown	NYJ	40	17	42.5	586	8	2	108.3
5	J. Brissett	Ind	40	13	32.5	503	3	0	106.3

#### 2017 NFL Leaders, Completion Percentage on Attempts Over 20 Yards Downfield (min. 20)

Rk	Player	Team	Att	Cmp	Pct	Yds	TD	Int	Rtg
1	A. Smith	KC	59	30 .	50.9	1270	12	1	129.1
2	A. Rodgers	GB	50	10	50.0	364	3	3	95.8
3	D. Brees	NO	52	25	48.1	809	5	5	110.3
4	M. Stafford	Det	61	29	47.5	1105	10	2	119.7
5	J. McCown	NYJ	40	17	42.5	586	8	2	108.3

#### PASSING PRIDE - CAREER

Among Lions QBs, Stafford has passed his way into Lions lore 3 D. Brees by becoming the franchise leader in multiple categories.

#### **CAREER YARDS**

With 35,382 career passing yards, Stafford is the Lions' alltime leader in career yards and the only Lions QB to reach 30,000 career yards. With 362 in Week 11 at Pittsburgh in 2013 Lions Leaders, Single-Game Completions (11/17/13), Stafford broke the previous record of 15,710 held by 1 M. Stafford 37 Ati 12/27/13 Layne, which stood for 55 seasons (1958). Stafford achieved this record in only 55 career games. Layne reached 15,710 yards in 97 career games.

#### Lions Leaders, Career Passing Yards

	Player M. Stafford			Yds 35382			
2	B. Layne	2193	1074	15710	118	142	1950-58
3	S Mitchell	1850	10/19	12647	79	57	1994-98

#### CAREER TOUCHDOWNS

With two touchdown passes in the Lions' Week 8 comeback win over Atlanta in London in 2014 (10/26/14), Stafford reached 120 touchdown passes for his career and became the Lions' all-time

leader in that category, breaking Hall of Fame QB Bobby Layne's previous record of 118. His current total stands at 220.

At Green Bay last season (11/6/17), Stafford connected with WR Marvin Jones, Jr. on a 25-yard TD that marked his 200th career touchdown pass. By reaching 200 career pass TDs in his 117th game, Stafford accomplished this feat in the sixthfewest games in NFL history. (Credit: Elias Sports Bureau)

#### NFL Leaders, OBs Career Games to 200 TDs.

Loudoi o, QD	o our cor	Oullion
Player	G	
D.Marino	89	
A.Rodgers	99	
P.Manning	106	
	107	
	116	
M.Stafford	117	
	Player D.Marino A.Rodgers P.Manning B.Favre T.Brady	D.Marino 89 A.Rodgers 99 P.Manning 106 B.Favre 107 T.Brady 116

#### Lions Leaders, Career Passing Touchdowns

	Player	Att	Cmp		TD	Int	Years
1	M. Štafford	4949	3066	35382	550	122	2009-
2	R. Lavne	2193	1074	15710	118	142	1950-58

#### Lions Leaders. Career Games with 3+ TD Passes

Rk	Player	G	Years
1	M. Štafford	32	2009-
2	R Lavne	12	1950-58

#### CAREER COMPLETIONS

Stafford reached 3,000 career completions in the fewest games ever by a passer (125) in NFL history. His current total stands at 3,066.

#### NFL Leaders, Fewest Games to Reach 3,000 Completions

Rk	Player	G
l	M. Śtafford	125
2	M. Ryan	130
2	N Rrooc	133

#### Lions Leaders Career Pass Completions

LIU	IIJ LGAUGIJ, VAI	CC1 1 a	ווווטט ככ	סווטווסווט			
Rk	Player		Cmp '		TD	Int	Years
		4949	3066	35382	550	122	2009-
		2193	1074	15710	118	142	1950-58
3	S. Mitchell	1850	1049	12647	79	57	1994-98

Rk	Player	Cmp	Opp	Date
Rk 1 2t	M. Stafford	37 '	Ati'	12/22/12
2t	C. Batch	36	at Ari	11/8/01
2t	M. Stafford	36	at GB	1/1/12
Žt Žt	M. Stafford	36 36	at TB	12/10/17
5t	S. Hill	34	at Buf	10/3/10
5t	M. Stafford	34 34	Sea	10/28/12
5ŧ	M. Stafford	34	Čhi	11/27/14
5t	M. Stafford	34	at SF	9/16/18





#### PASSING PRIDE - SEASON

#### 4.000-YARD SEASONS

Stafford threw for 203 yards at Cincinnati last season (12/24/17) and surpassed 4,000 yards on the season, finishing with 4,446. Stafford became the third player in NFL history to record 4,000 passing yards in seven consecutive seasons, joining only Saints QB Drew Brees (12) and Falcons QB Matt Ryan (7).

Stafford is also one of only eight quarterbacks in NFL history (Drew Brees, Peyton Manning, Philip Rivers, Matt Ryan, Tom Brady, Aaron Rodgers, Kurt Warner) to post three-or-more seasons with 4,000-or-more passing yards and 20-or-more passing touchdowns while maintaining a completion percentage of 65.0-or-higher.

#### SEASON PASSER RATING

Stafford compiled a 99.3 passer rating for the 2017 season and established a new single-season franchise record. He now has the Top-4 highest passer ratings in a season with three of those occurring in each of the past three years (97.0 in 2015; 93.3 in 2016).

Lions Leaders, Single-Season Passer Rating

Plaver	Year	Att	Cmp		Yds	TD	Int	Rtg
M. Stafford		565	371	65.7	4446	29	10	99.3
M. Stafford	2011	663	421	63.5	5038	41	16	97.2
M. Stafford M. Stafford	2015 2016	592 594	398 388	67.2 65.3	4262 4327	32 24	13 10	97.0 93.3

## NFL Leaders, Consecutive Seasons with 4,000 Pass Yards

<b>Rk</b> 1 <b>2t</b> 2t 4	Player D. Brees M. Stafford M. Ryan P. Manning	Tm NO <b>Det</b> Atl Ind	Yrs 12 7 7 6	Seasons 2006- <b>2011-</b> 2011- 1999-2004
4	P. Manning	IIIU	D	1999-2004

- ➤ He became the first player in NFL history to record seven 4,000-yard passing seasons before turning 30 years old by surpassing the previous best set by QB Peyton Manning, who recorded six before the age of 30.
- ➤ Stafford s also one of six players in NFL history to total seven 4,000 yards seasons.

#### NFL Leaders, Seasons with 4,000 Passing Yards

Rk	Player '	Yrs	Seasons
1	P. Manning	14 12	1998-15
1 2 3t 5t 5t	D. Brees	12	2001-
Зt	T. Brady	9	5000-
<u>3</u> t	P. Rivers	9 <b>7</b>	2004-
bt	M. Stafford	<u>/</u>	2009-
Ьt	M. Ryan	1	2008-

#### SEASON YARDS

By reaching 4,000 yards in 2017, Stafford also joined QB Peyton Manning as the only quarterbacks in NFL history to throw for 4,000 yards in seven of a player's first nine seasons.

His 4,446 yards in 2017 rank fourth in team history. Stafford now holds seven of the Top 8 highest single-season totals for passing yards in franchise history.

# Lions Leaders, Single-Season Passing Yards

	ns Leaders, 5	ıngle-5e	ason ra
Rk	Plaver	Ÿds	Year
1	M. Stafford	5038	2011
123 <b>4</b> 5	M. Stafford	4967	5015
3	M. Stafford	4650	2013
Ц	M. Stafford	4.446	2017
5	S. Mitchell	4338	1995
Ĕ	M. Stafford	4327	2016
6 7			5015
(	M. Stafford	4262	
8	M. Stafford	4257	2014

#### NFL Leaders. 4.000-Yard seasons in 1st 9 Seasons

₹k	Player	No.
t	P. Manning	7
t	M. Stafford	7
}	M Rvan	R





# ON THE RECEIVING END

#### SHOWTIME TATE

Matthew Stafford in the third quarter. He finished with seven vards rank 11th through Week 2 of the 2018 season.

catches for 79 yards in the game.

➤ Tate led the Lions last season with 92 receptions for 1,003

yards, hauling in five touchdowns along the way. Having Rk Player

Team 6 Rec Yds

registered 90+ catches in his four previous seasons with 1 D.Jackson

the Lions, he became the first player in team history and the

WC 2 12 259

KC 2 12 259 seventh player in NFL history to record 90+ receptions in four consecutive seasons. Tate has now accumulated reception totals of 99 in 2014, 90 in 2015, 91 in 2016 and 92 in 2017.

# NFL Leaders. Consecutive Seasons with 90+ Receptions

		JUUGUU	06430
	Player	Yrs	Season
l 2t	Ţ. Holt	65554	2002-07
2t	A. Brown	5	2013-
2t	M. Harrison	5	1999-03
2t	D. Thomas	5	2012-16
5t	L. Fitzgerald		2007-10
5t	J. Rice	4	1993-96
5t	G. Tate	4	2014-

➤ Tate's ability to create yards after the catch has so far defined his career in Detroit. Since 2014, Tate leads the NFL in YAC (2,545) and ranked fifth in 2017 (613). Among the top five players in YAC last season, Tate was the only wide receiver.

Ava La

# NFL Leaders, Yards After Catch Since 2014 Rk Player Team G Rec Yds

1 G. Tate 2 L. Bell 3 A. Brown	<b>Det</b> Pit Pit	<b>66</b> 49 63	<b>386</b> 267 490	<b>4,412</b> 2,261 6,509	11.4 8.5 13.3	<b>73</b> 48 63	<b>20</b> 7 45	<b>2,5</b> 2,20 2,18	<b>15</b> 18
2017 NFL Leade Rk Player	rs, Yards Team	After Pos	Catch G	Rec	Yds	Ava	La	TD	YAC

	17 NFL Leader Player	Team	After Pos	Catch G	Rec	Yds	Avg	Lq	TD	YAC
ļ	T. Gurley A. Kamara	LAR NO	RB RB	15 16	64 81	788 826	12.3 10.2	<b>Lg</b> 80 40	6 5	749 683
ä	L. Bell	Pit	RB	15 16	85	655	7.7	42	Š	678 634
5	D. Johnson <b>G. Tate</b>	Cle <b>Det</b>	rb <b>Wr</b>	16 <b>16</b>	74 92	693 <b>1003</b>	9.4 <b>10.9</b>	41 <b>71</b>	<b>5</b>	634 <b>613</b>

UUITE THE CAREER CATCH
With eight receptions at Tampa Bay last season (12/10/17), 4t M. Jones Jr. Det Det Dessession of fifth place on the team's career receptions list. In only 65 career games with the Lions, Tate now has 379 receptions. He needs 50 more receptions Perriman (428) for fourth.

# Linns Leaders Career Recentions

LIU	IIO LCAUCI 3, I	ימו ככו וי	ւշեշրա	סווע
Rk	Player	G	Rec	Years
1	C. Jóhnson	135	731	2007-15
Ž	H. Moore	145	670	1991-2001
3	J. Morton	126	469	1994-200
4	B. Perriman	94	428	1991-96
5	G. Tate	66	386	2014-



# IT'S THE GOLLADAY SEASON

WR Golden Tate scored the Lions' first offensive touchdown Second-year WR Kenny Golladay finished with six receptions of the season against the Jets on a 24-yard pass from QB for 89 yards and one TD at San Francisco. His 203 receiving

Player	Team	G	Rec	Yds	Avg	Lg	TD
D. Jackson	TB	5	9	275	30.6	7 <b>5</b>	3
M. Thomas	NO	2	28	269	9.6	35	3
T. Hill	KC	2	12	259	21.6	58	3
B. Cooks	LAR	2	12	246	20.5	57	Ō
J.Smith-Schuster	Pit	5	18	240	13.3	67	ī
A. Thielen	Min	2	18	233	12.9	34	Ī
	Atl	2	15	233	15.5	36	Ō
E. Sanders	Den	2	14	231	16.5	43	1
M. Evans	TB		17	530	13.5	50	2
J. Cook	Oak	2	13	229	17.6	45	Ō
K. Golladay	Det	2	13	203	15.6	30	1
	B. Cooks J.Smith-Schuster A. Thielen J. Jones E. Sanders M. Evans	D. Jackson TB M. Thomas NO T. Hill KC B. Cooks LAR J.Smith-Schuster Pit A. Thielen Min J. Jones At E. Sanders Den M. Evans TB J. Cook Oak	D. Jackson TB 2 M. Thomas NO 2 T. Hill NC 2 B. Cooks LAR 2 J. Smith-Schuster Pit 2 A. Thielen Min 2 J. Jones Atl 2 E. Sanders Den 2 M. Evans TB 2 J. Cook Oak 2	D. Jackson     TB     2     9       M. Thomas     NO     2     28       T. Hill     KC     2     12       B. Cooks     LAR     2     12       J. Smith-Schuster     Pit     2     18       A. Thielen     Min     2     18       J. Jones     Atl     2     15       E. Sanders     Den     2     14       M. Evans     TB     2     17       J. Cook     Oak     2     13	D. Jackson     TB     2     9     275       M. Thomas     NO     2     28     269       T. Hill     KC     2     12     259       B. Cooks     LAR     2     12     246       J. Smith-Schuster     Pit     2     18     240       A. Thielen     Min     2     18     233       J. Jones     At     2     15     233       E. Sanders     Den     2     14     231       M. Evans     TB     2     17     230       J. Cook     Oak     2     13     229	D. Jackson     TB     2     9     275     30.6       M. Thomas     NO     2     28     269     9.6       T. Hill     KC     2     12     259     21.6       B. Cooks     LAR     2     12     246     20.5       J. Smith-Schuster     Pit     2     18     240     13.3       A. Thielen     Min     2     18     233     12.9       J. Jones     Atl     2     15     233     15.5       E. Sanders     Den     2     14     231     16.5       M. Evans     TB     2     17     230     13.5       J. Cook     Oak     2     13     229     17.6	D. Jackson     TB     2     9     275     30.6     75       M. Thomas     NO     2     28     269     9.6     35       T. Hill     KC     2     12     259     21.6     58       B. Cooks     LAR     2     12     246     20.5     57       J. Smith-Schuster     Pit     2     18     240     13.3     67       A. Thielen     Min     2     18     233     12.9     34       J. Jones     At     2     15     233     15.5     36       E. Sanders     Den     2     14     231     16.5     43       M. Evans     TB     2     17     230     13.5     50       J. Cook     Oak     2     13     229     17.6     45

# MARV-ELOUS MR. JONES

WR Marvin Jones Jr. finished the 2017 season tied for fourth in the NFL in receiving touchdowns with nine. Jones Jr. accounted for some of the best numbers of his career last season, including 15 25+-yard receptions (T-3rd in NFL) and 20 20+-yard receptions (T-5th in NFL).

➤ With Jones Jr. (1,101) and WR Golden Tate (1,003) both finishing with 1,000 receiving yards last season, it marks the seventh time in team history, and first since 2014, that two receivers both reached 1,000 yards in a season. The pair were the only set of wideouts to each top 1,000 yards in 2017.

# **Lg** 72t 55t 57 53t 58 49

2017 NEL Leaders 25+Vard Recentions

ZU11 NFL Leaders,	Zb+-Yal	ra keceptions
	Team	Rec
1 D. Hopkins	Hou	17
2 A. Brown	Pit	16
3t B. Cooks	NE	15
3t T. Hill	KC	15
3t M. Jones Jr.	Det	15
3t J. Jones	Atl	15
00 31301100	7101	10







# **OUT OF THE BACKFIELD**

# THEO-RIDDICKLY SPEAKING

NFL. In only his sixth season, Riddick already ranks in the top 10 secondary and has continued his ascent as one of the most for every receiving category among Lions RBs, including receiving consistent and durable players in the NFL. yards (1,916, 5th), receptions (238, 3rd) and TDs (14, 4th).

NFL Leaders, Receiving Yds by Active RBs Since 2013					
Rk Player  1 L. Bell  2 G. Bernard  3 T. Riddick	<b>G</b> 62 73 <b>72</b>	<b>Rec</b> 312 235 <b>237</b>	<b>Yds</b> 2660 2086 <b>1916</b>	TD 7 8 <b>14</b>	
NEL Landare Documeione by Active DRc Since					

NFI 201	. Leaders, Re 13	ceptio	ns by Ac	tive RBs	Sinc
<b>Rk</b>		<b>G</b>	Rec	<b>Yds</b>	TE
1		62	312	2660	7
2		<b>72</b>	<b>238</b>	<b>1916</b>	14
3		73	235	2086	8

Since 2013					
Rk Player	G	Rec	Yds	TE	
1 T. Riddick	72	238	1916	14	
2t D. Woodhead	45	200	1629	13	
2t J. White	49	170	1524	13	

Lio	n <u>s</u> Leaders, (	Career F	Receivir	ng Yds by	RBs_
Rk	Player	G	Rec	Yds -	TD
1	B. Sanders	Ī53	352	2921	10
5	D. Walker	67	152	2539	21
234	J. Jones	85	285	2318	10
4	B. Sims	60	186	2072	5
5	T. Riddick	72	237	1916	14

Lic	in <u>s</u> Leaders,	Career		ions by R	Bs
Kk	Player	<u> </u>	Rec	Yds	IJ
1	B. Sanders	153	352	2921	10
23	J. Jones	85	285	2318	10
3	T. Riddick	72	238	1916	14

-					
Lic RI 1 2 3 4	ons Leaders, ( Player D. Walker H. Cassidy B. Dudley T. Riddick	Career G 67 74 28	Receivii Rec 152 97 74 237	ng TDs by Yds 2539 1413 775 1916	y RBs TD 21 16 15



# SECONDARY TO NONE

# **QUINTESSENTIAL SAFETY**

Since his rookie year in 2013, RB **Theo Riddick** has cemented. Since being named to his first-career Pro Bowl in 2014, S himself as one of the most versatile offensive weapons in the **Glover Quin** has solidified his place as the Lions' anchor in the

#### **100 CLUB**

Quin, now with 134 starts following Week 2 at San Francisco, has the longest active streak of consecutive starts among safeties and is second among all defensive backs. His 134 consecutive games played are also second among all defensive backs.

# NFL Leaders, Consecutive Starts by DBs

KK	Player	ım	5
1	B. Carr	Bal	162
5	G. Quin	Det	134
3	P. Peterson	Ari	114

#### NFL Leaders, Consecutive Starts by Safeties

Rk	Player	Tm	S	
1	G. Quin	Det	134	
2	R. Nelson	Oak	78	
3	M lenking	Phi	73	

#### NFL Leaders, Consecutive Games Played by DBs

Kk	Player	lm	li .
1	B. Carr	Bal	162
2	G. Quin	Det	134
3	P Peterson	Ari	114



#### PICKTURE PERFECT

Ouin intercepted his third pass of last season vs. Pittsburgh (10/29/17). He recorded three interceptions in a season for the fourth time since joining the Lions in 2013, including 2013 (3), 2014 (7) and 2015 (4), and he is the first Lions player to register 3+ interceptions in four different seasons since CB Dre Bly (2003-06).

Quin's interception was his 19th pick since joining the Lions in 2013, and he tied DB Gary Lowe (1957-64) and CB Dre' Bly (2003-06) for 16th on the team's all-time interceptions list. He now has 24 career interceptions.

Quin now has 16 interceptions since 2014 and 19 since joining the Lions in 2013.

#### NEL Landara Interceptions Cinco 2012

M E Ecuacia, Interceptiona onice Ecio								
	Rk Player	Tm <sup>·</sup>	G	Int	Yds	Avg	<b>Lg</b> 58	TD
	lt R. Sherman	SF	75	50	293	14.7	58	1
	lt M. Peters	LAR	47	50	530	26.5	90	3
	1t R. Nelson	Oak	81	50	555	11.1	40	0
	lt B. Grimes	TB	76	50	306	15.3	94	3
	5 G. Quin	Det	82	19	313	16.5	56	2

#### NEL Leaders Intercentions Since 2014

111	MI E EGUACIO, INCO GODCIONO ONIGO EOIT							
Rk	Player	Tm	G	Int	Yds	Avg	Lg	TD
1	M. Peters	LAR	47	50	530	26.5	<b>Lg</b> 90	3
2	R. Nelson	Oak	66	18	555	12.3	40	0
3t	G. Quin	Det	66	16	256	16.0	56	2
3t	B. Grimes	TB	60	16	204	12.8	39	2





# SECONDARY TO NONE

# **BIG PLAY SLAY**

With an interception against the Packers in Week 17 last season, Pro Bowl CB **Darius Slay** finished last season with a career-high eight interceptions, tied with Titans S Kevin Byard for the most in the NFLin 2017. He became the first Lions CB to earn AP First Team All-Pro honors since Lem Barney in 1969.

➤ Slay is the first Lions player to record eight interceptions in a season since S Willie Clay (8) in 1995. He is also the first Lions cornerback to record 8+ interceptions in a season since Hall of Fame CB Dick LeBeau (9) in 1970.

2017 NEI	Loadore	Intercentions	

	Player	Team	Ġ.	Int	Yds	Avg	Lg 37	TD
	D. Ślay	Det	16	8.0	73	9.1	37	0
lt	K. Byard	Ten	16	8.0	130	16.3	33	0
3t	A. Bouve	Jax	16	6.0	70	11.7	51	0
3t	E. Weddle	Bal	16	6.0	85	14.2	45t	1

➤ Slay also finished the season with a career- and League-high 26 pass defenses on the year. His 26 pass defenses rank as the most of any Lions defensive player dating back to at least 1994, according to Stats, LLC.

➤ He now has 74 career pass defenses, the most by a Lions player since at least 1994 (Stats, LLC).

#### 2017 NFL Leaders, Pass Defenses

Rk Player	Team	G	PD
1 D. Ślay	Det	16	26
2t K. Fuller	Chi	16	55
2t C. Havward	I AC	16	გგ

#### Lions Leaders, Single-Season Pass Defenses Since 1994\*

Rk	Player	Year	G	PD
	D. Ślay	2017	16	26
2	C. Raymond	1995	16	24
3	R. Bailey	1999	16	23
4	B. Westbrook	1998	16	21
5	R Westhrook	1997	15	50

#### Lions Leaders, Career Pass Defenses Since 1994

Rk	Player	G	PD	Years
1	D. Ślay	75	74	2013-
5	B. Westbrook	64	69	1997-2001
3	D. Blv	55	65	2003-06



**CB** Darius Slav

S Willie Clay

CB Dick LeBeau



the NFL behind only Byard.

➤ Individually, Slay accounted for nine of Detroit's 32 takeaways last season (8 INT, 1 FR), which ranked second in



# **GETTIN' ZIGGY WITH IT**

# **GETTIN' ZIGGY WITH IT**

DE **Ezekiel "Ziggy" Ansah** has already asserted himself as one of the NFL's best pass rushers. He finished third in the NFL in sacks with 14.5 in 2015, paving the way to an Associated Press Second Team All-Pro selection and his first-career Pro Bowl nod. In 2017, Ansah's 12.0 sacks tied for eighth in the NFL (sixth in NFC).

- With 1.0 sack in Week 1 against the Jets, Ansah reached 45.0 sacks for his career and surpassed DL Bill Gay (44.5) for fourth on the Lions' all-time list for career sacks.
- Now in his sixth NFL season, Ansah's 45.0 sacks are the most among any Lions player in his first six seasons.

#### Lions Leaders, Career Sacks (Official since 1982)

Rk	Player	G	Sk	Years	
1	R. Porcher	187	95.5	1992-03	
2	M. Cofer	123	62.5	1983-92	
3	T. Scroggins	142	60.5	1992-2001	
4	E. Ansah	74	45.0	2013-	

# Lions Leaders, Sacks by Players in 1st 6 NFL

ъe	asons			
Rk	Player	G	Sk	Years
1	E. Ansah	74	45.0	2013 -
2	M. Cofer	82	40.5	1983-88
3	R Porcher	95	4N N	1992-97

#### 2017 NEL Leaders, Sacks

LU.	LUII MIL LEGUEID, JULKO							
Rk	Player	Team	G	Sk				
1	C. Jones	Ari	16	17.0				
2t	C. Campbell	Jax	16	14.5				
2t	D. Lawrence	Dal	16	14.5				
4t	E. Griffen	Min	15	13.0				
4t	C. Jordan	NO	16	13.0				
4t	R. Kerrigan	Was	16	13.0				
7	J. Bosa	LAC	16	12.5				
8t	E. Ansah	Det	14	12.0				
8t	C. Heyward	Pit	15	12.0				
Rτ	V Nnaknue	lax	16	15 U				

#### 2017 NFC Leaders, Sacks

Rk	Player	Team	G	Sk
1	C. Jones	Ari	16	17.0
2	D. Lawrence	Dal	16	14.5
3t	E. Griffen	Min	15	13.0
3t	C. Jordan	NO	16	13.0
3t	R. Kerrigan	Was	16	13.0
	E. Ansah	Det	14	12.0

#### Lions Leaders, Single-Season Sacks (Official since 1982)

Rk	Player	Year	G	Sk
1	R. Porcher	1999	15	15.0
5	E. Ansah	2015	16	14.5
3	W. Gay	1983	15	13.5
	D. English	1983	15	13.0
4 5	R. Porcher	1997	16	12.5
6t	E. Ansah	2017	14	12.0
ĥt	M Cofer	1988	16	15 (

Unofficially, DE Al Baker was credited with the following sack totals: 23 in 1978, 18 in 1980 and 16 in 1979.

# 'BACKING UP THE DEFENSE

LB Jarrad Davis established himself as a presence on Detroit's defense in his first NFL season. The Lions' first-round draft selection out of Florida finished second on the team in total tackles with 96, which also ranked first among all NFL rookie and first-year players in 2017.

#### 2017 NFL Leaders, Total Tackles by Rookie & First-Year Players

Rk	Player	Team	Pos	G	TT	ST	ΑT
1	J. Davis	LB	Det	14	96	65	31
2t	J. Adams	S	NYJ	16	82	63	19
2t	Z. Cunningham	LB	Hou	16	82	45	37
4	M. Maye	S	NYJ	16	78	56	55
5	K. Beckwith	LB	TB	16	73	60	13

- ➤ With 2.0 sacks at San Francisco (9/16/18), Davis reached a career-high in single-game sacks.
- Davis recorded a career-high 12 tackles against Green Bay in Week 17 last season, marking the first time he has recorded 10+ tackles in a game.
- ➤ Davis also picked off a pass against the Packers, becoming the first Lions linebacker to record at least 1 Int, 1 FR and 1 FF in a season since LB Chris Claiborne in 2001 (2 Int, 1 FF, 1 FR). He is the first rookie to



achieve this in a season since DT Ndamukong Suh in 2010 (1  $\operatorname{Int}$ , 1  $\operatorname{FF}$ , 1  $\operatorname{FR}$ ).





# SPECIAL SPECIAL TEAMERS

Over the past three seasons, Detroit's special teams under Special Teams Coordinator Joe Marciano have established a level of consistency in its kicking, coverage and return games that is unmatched in today's NFL.

Since the beginning of the 2015 season, the Lions have 4t D.LeBeau received two NFC Special Teams Player of the Month awards 4t D.Raiola and eight NFC Special Teams Player of the Week honors (4) plavers).

#### Lions NFC Special Teams Players of the Month under Joe Marciano

Year	Pos	Player	Month
2016	K	Matt Prater	November
2017	K	Matt Prater	September

# Lions NFC Special Teams Players of the Week under Joe Marciano

Year	Pos	Player	Wee
2015	KR	Ameer Abdullah	10
2015	Р	Sam Martin	12
2016	Р	Sam Martin	1
2016	K	Matt Prater	9
2016	K	Matt Prater	12
2016	K	Matt Prater	13
2017	K	Matt Prater	1
2017	PR	Jamal Agnew	2

From 2015-17, Detroit ranked in the top 10 in several key special teams categories during that span.

Category	No.	Rk
Special Teams TDs	4	2t
Punt Return Avg	11.2	1
Kickoff Return Ävg	23.4	8
Net Punting Avg	41.7	8 3 5
Field Goal Pct.	87.4	5
50-Yd FG	19	lt
Special Teams TDs Allowed	0	lt
Oʻpp Punt Return Avg	6.5	6
Opp Net Punting Avg	38.9	5

## IRON LION

Lions veteran LS Don Muhlbach is among the NFL's ironmen when it comes to career games played.

- The 2018 season marks Muhlbach's 15th in the NFL, all with the Lions. By playing in Week 1 against the Jéts, he became only the third Lions player in franchise history to play 15 seasons with the club (K Jason Hanson, 21; LB Wayne Walker,
- ➤ With 214 career games played, Muhlbach also ranks third in Lions history for career games played, behind only C Dominic Raiola (219) and K Jason Hanson (327).



Lions Leaders, Career Seasons									
Rk Player	G	Yrs	Years						
1 J. Hanson	327	21	1992-2012						
2t W. Walker	500	15	1958-72						
2t D. Muhlbach	214	15	2004-						
4t D. LeBeau	185	14	1959-72						
4t D. Raiola	219	14	2001-14						

Linns Leaders. Career Games Played (Regular Season)

Rk	Player	G	Yrs	Years
1	J. Hanson	327	21	1992-2018
5	D. Raiola	219	14	2001-14
3	D. Muhlbach	214	15	2004-
4	W. Walker	200	15	1958-72
5	I. Rackus	191	12	5001-15

# PRATER THE GREAT

Since joining the Lions in 2014, K Matt Prater has served as an invaluable weapon for the Lions special teams unit with his ability to convert key drives into points.

#### **130 CLUB**

Prater scored nine points, including 2 FG and 3 PAT, in the Lions' 35-11 win over the Packers to close out last season. In 2017. he finished with 130 points and became the second player in team history, along with K Jason Hanson (1993, 1995, 2012), to score 130+ points in a season. Prater scored 130 points in a season for the third time in his career (133 in 2012, 150 in 2013), and his 130 points in 2017 tie for the third-most in team history.



Lione Landore Cinala-Concen Dointe Conrad

LIU	iis Leauers, 3	iiiiyie-ət	asun Pi	UIIILS	eu				
Rk	Player	Year	G	TD	Pat	FG	2pt	Saf	Pts
1	J. Hanson	2012	16	0	38	32	0.	0	134
2	J. Hanson	1995	16	0	48	28	0	0	132
3t	J. Hanson	1993	16	0	28	34	0	0	130
3t	M. Prater	2017	16	0	40	30	0	0	130
5	D. Walker	1950	12	11	38	8	0	0	128
6	J. Hanson	2011	16	0	54	24	0	0	126
7	M. Prater	2016	16	0	31	31	0	0	124
8	J. Hanson	2007	16	0	35	29	0	0	122
9	E. Murray	1981	16	0	46	25	0	0	121
	,								





# SPECIAL SPECIAL TEAMERS

Prater made two field goals against Green Bay in the finale IN THE CLUTCH back seasons and also joined Hanson (34 in 1993 and 32 in less than 2:00 to play in the fourth quarter or in overtime. 2012) as the only players in team history to make 30+ field > Overall, he has 20 game-winning or game-tying field goals goals twice in their careers.

Lions Leaders, 9	Sinale-Se	easoi	n Field Go	als	
Rk Player	Year	G	M	Α	Pct
l J. Hanson	1993	16	34	43	79.1
2 J. Hanson	2012	16	32	36	88.9
3 M. Prater	5016	16	31	36	86.1
4 M. Prater	2017	16	30	35	85.7

# NIFTY FROM 50

During his 11-year career, Prater has made 43-of-57 field goals from 50+ yards. His 75.4 field goal percentage from that range ranks as the third-highest in NFL history, while his 43 50+-yard field goals made rank third all-time.

NFL Leaders, 50+ Rk Player 1 R. Gould 2 S. Gostowski 3 M. Prater	Yard FG Perce G 193 185 <b>157</b>	entage ( M 27 23 <b>43</b>	min. 30 A 35 30 <b>57</b>	Pct 77.1 76.7 <b>75.4</b>	<b>Lg</b> 58 62 <b>64</b>	<b>Seasons</b> 2005- 2006- <b>2007</b> -
NFL Leaders, 50+ Rk Player 1 S. Janikowski 2 J. Hanson 3 M. Prater	Yard Field Go Years 2000- 1992-2012 <b>2007</b> -	als G 268 327 <b>155</b>	<b>FGM</b> 55 52 <b>43</b>	FGA 100 93 <b>57</b>	<b>Pct</b> 55.0 55.9 <b>75.4</b>	<b>Lg</b> 63 56 <b>64</b>

➤ With a 51-yard field goal in the second quarter against Pittsburgh last season (10/29/17), Prater connected on the 20th 50+yard field goal since joining Detroit in 2014 (currently with 22) and became the second player in Bears K Robbie Gould made the previous long of 58 yards. franchise history with at least 20 50+yard field goals. He > In the 2017 Week 1 win against the Cardinals (9/10) Prater joined K Jason Hanson (52, 1992-2012) as the only Lions kickers to achieve this during their Lions careers.

By making 20 50+yard field goals with the Lions, Prater

50-yarders with two different teams. He also made 21 during his stint with Denver (2008-13).

	<b>ns Leaders, C</b> <b>Player</b> J. Hanson <b>M. Prater</b> E. Murray E. Mann	areer 5 G 327 <b>61</b> 174 98	<b>0+-Yard</b> <b>M</b> 52 <b>22</b> 16 6	Field G A 93 <b>30</b> 34 16	oals Pct 55.9 <b>73.3</b> 47.1 37.5	<b>Years</b> 1992-2012 <b>2014</b> - 1980-9 1969-76
Lio Rk 1 2t	<b>ns Leaders, S</b> <b>Player</b> J. Hanson M. Prater	ingle-So Year 2008 2016	eason 5 <b>G</b> 16 16	<b>60+-Yard</b> <b>FG</b> 8 7	l Field Go	oals

to finish last season with 30 overall. He became the first Prater's 46-yard field goal with :20 to play at Tampa Bay last player in team history to make 30+ field goals in back-to- season (12/10/17) was his 14th career game-winning kick with

with under 4:00 to play in the fourth quarter or in overtime.

123456789111234567	10/11/09 10/23/11 11/27/11 12/4/11 12/4/11 10/6/13 10/26/14 12/14/14 10/16/16 10/6/16 10/6/16	Den Den Den Den Den Den Det Det Det Det Det	NE' at Mia at SD at SD at Min at Min Chi at Dal at Atl Min at Chi at Ind Phi LA Min Min	W. 20-17 W. 18-13 W. 16-13 W. 35-32 W. 35-32 W. 13-10 W. 51-48 W. 22-21 W. 16-13 W. 24-23 W. 21-28 W. 21-28 W. 21-28 W. 16-13	41 52* 37* 43* 5188837 4394* 48* 48*	OT 4 0T 4 4 4 4 0T 4 4 4 4 4 4 4 4 4 4 4	als under 4:00 in 4th Qtr or OT Time 10:09 7:24 1:34 0:29 1:33 0:00 0:03 8:34 0:00 0:00 0:00 3:38 2:29 0:04 1:29 0:00 1:45
17 18 <b>19</b>	11/24/16 11/24/16 11/19/17 12/10/17			W, 16-13 W, 16-13 <b>W, 27-24</b> <b>W, 24-2</b> 1	48* 40 <b>52</b> <b>46</b>	4 4 <b>4</b>	1:45 0:00 <b>1:35</b> : <b>20</b>

\* Game-tying field goal

# THROUGH THE UPRIGHTS AND INTO THE RECORD BOOKS

Prater connected on a 59-yard field goal to end the first half in the 2015 season finale at Chicago (1/3/16), setting a new team record for the longest field goal in Lions history. Prater's 59-yarder surpassed the previous record of 56 accomplished twice by K Jason Hanson (Cle 10/8/95; at Car 11/16/08).

> Prater's kick was the longest in the history of Soldier Field.

again added to his lore with a 58-yard field goal in the first half. It tied the second-longest field goal in team history that was also set by Prater in 2016 at Minnesota (11/6).

became the first player in NFL history to make at least 20 ➤ Prater's 58-yarder against Arizona (9/10) was also the longest field goal in team history at home. With a 57-yarder in Week 3 vs. Atlanta last season, Prater currently owns the four longest kicks in franchise history.

Lions Leaders, Longest Field Goals									
Rk Player		Opp	Date						
1 M. Prater	59	at Chi	1/3/16						
2t M. Prater	58	at Min	11/6/16						
2t M. Prater	58	Ari	9/10/17						
4 M. Prater	57	Atl	9/24/17						
5t J. Hanson	56	Cle	10/8/95						
5t J. Hanson	56		11/16/08						
5t M. Prater	56	at NYG	9/18/17						
8t J. Hanson	55	Ind	11/23/97						
8t D. Rayner	55	Min	1/2/11						
8t M. Prater	55	Atl	9/24/17						



2t M. Prater 4t J. Hanson 4t M. Prater



# SPECIAL SPECIAL TEAMERS

# PIN THEM BACK

After the Lions traded up to draft him in the fifth round (165 overall) of the 2013 NFL Draft, P **Sam Martin** has continued his success as one of the best young punters in the League. In only his fifth season, Martin is already the Lions franchise leader in career punting average and net punting average.

#### AMONG THE BEST LIONS LEGS

➤ In only his sixth season, Martin currently holds five of the Top 10 single-season net punting averages in Lions history (min. 40 punts), including his record 44.2 net average in 2016.

1779 43.4 37.6

#### Lions Leaders, Single-Season Net Punting Year G Rk Player S. Martin 2016 16 65 3010 48.5 44.2 2740 S. Martin 2015 16 80 3679 46.0 42.0 3356 S. Martin 2103 16 72 3399 47.2 40.4 2949 S. Martin 2014 16 68 3138 46.1 40.1 J. Arnold 1987 11 46 2007 43.6 39.6 1823 38.2 38.0 9006 16 66 91 2967 45.0 N. Harris 2002 16 3838 42.2 l. lett 90 2008 16 3952 43.9 38.0 N. Harris 3418 2783 41.5 37.6 2012 13 67 N. Harris

Lic	ns Leaders,	Single	-Sea	son Punti	ing Ave	rage
Rk	Player	Year	G	Pnt	Yds	Avg
1	Y. Lary	1963	10	35	1713	48.9
5	S. Martin	2016	16	62	3010	48.5
3	Y. Lary	1961	15	52	2519	48.4
4	S. Martin	2013	16	72	3399	47.2
5	Vlary	1050	10	/15	2121	/171

10 S. Martin 2017 10

Lions Leaders,	Career	Grace	Punting	Δvn	(Min	70	nuntel
LIUIIS LEGUEIS,	Cal CCI	ככטוט	runcing	nvy.	LIMITI.	10	puntaj

Rk	Player	Pnt	Yds	Avg	Years
		331	15368	46.4	2013-
5	Y. Lary N. Harris	503	22279	44.3	1952-53, 56-64
3	N. Harris	694	29857	43.0	2003-10, 2012
4	M. Royals	126	5413	42.9	1995-96
5	J. Jett	503	21494	42.7	1997-03

# Lions Leaders, Career Net Punting Avg. (Since 1976, Min.: 50 punts)

Rk	Player	Pnt Yds				Years
	S. Martin	331 15368	46.4	40.7 115	27	2013-
5	N. Harris	694 29857	43.02	36.4 210	48	2003-10, 2012
3	J. Arnold	536 22893	42.71	36.0 124	53	1986-93
4	J. Jett	503 21494	42.73	36.1 154	50	1997-03
5	T. Skladany	268 11363	42.40	36.0 64	23	1978-82



	s Leaders, Longest			
Rk	Player	Yds	Орр	Date
1	Bill Shepherd	85	vs. NYG	11/15/36
2	Bill DeCorrevont	81	at Was	10/6/46
3	Pat Studstill	78	vs. GB	10/8/67
4	Bob Smith	75	vs. NYY	10/8/51
5t	Yale Lary	74	at SF	9/13/64
5t	Tom Skladany	74	vs. Oak	9/27/81
7t	Frank Sinkwich	73	GB	10/29/44
7t	Bob Cifers	73	-	1946
7t	Yale Lary	73	at Dal	10/13/63
ĺÒt	Larry Swider	72	vs. Min	9/30/79
10t	Sam Martin	72	at Was	9/22/13
12t	Yale Lary	71	Min	12/10/61
12t	Jim Arnold	71	at SF	12/28/92
	Sam Martin	71	vs. TB	12/7/14

#### BETTER CALL JAMAL

In the third quarter at New Orleans last season (10/15/17), rookie CB Jamal Agnew returned a Saints punt 74 yards for a touchdown, his second of the season. He joined Hall of Fame CB Jack Christiansen (4 in 1951) as the only rookies in Lions history to return 2+ punts for TDs. The Lions' fifth-round draft pick out of San Diego went on the lead the NFL this season in both punt return touchdowns (2) and punt return average (15.4).

#### Lions Leaders, Single-Season Punt Return Touchdowns

Rk	Player	ŘR	Yds	Avg	TD	Year	
1	J. Christiansen	18	343	19.1	4	1951	
2t	J. Christiansen	15	322	21.5	2	1952	
2t	T. Watkins	16	238	14.9	2	1964	
2t	E. Drummond	24	316	13.2	2	2004	
2t	A. Roberts	50	246	12.3	2	2016	
2t	J. Agnew	29	447	15.4	2	2017	

# Lions Leaders, Single-Season Punt Return Average

Rk	Player	Year	G	PR	Yds	Avg	Lg	TI
1	J. Christiansen	1952	11	15	322	21.5	79t	5
5	J. Christiansen	1951	12	18	343	19.1	89t	4
3	P. Studstill	1962	14	29	457	15.8	44	0
4	J. Agnew	2017	13	29	447	15.4	88t	5

## NFL Leaders, Single-Season Punt Return Average - Past 4 Seasons

IVI	L LCAUCI 5, JII	ואוכ חבמ	SUII FUI	IL I/C	LUIII AVCI	ayc	rast 4 Jeasulis	
Rk	Player	Year	Team	G	PR	Yďs		TI
1	J. Agnew	2017	Det	13	29	447	15.4 88t	2
2	T. HĬII	2016	KC	16	39	592	15.2 95t	5
3	M. Sherels	2016	Min	11	21	292	13.9 79t	٦

#### 2017 NFL Leaders, Punt ReturnTouchdowns

Rk	Player	Tm	G	Ret	Yds	Avg	Lg	TD
1	J. Agnew	Det	13	29	447	15.4	Lg 88t	2
2t	T. Benjamin	LAC	16	27	257	9.5	65t	1
2t	B. Callahan	Chi	12	1	59	59	59t	1
2t	M. Campanaro	Bal	13	27	291	10.8	77t	1
2t	K. Clay	Car-But	13	19	149	7.8	60t	1
2t	T. Cohen	Chi	16	29	272	9.4	6lt	1
2t	T. Hill	KC	15	25	204	8.2	82t	1
2t	J. Mickens	Jax	10	28	287	10.3	72	1
2t	R. Switzer	Dal	16	29	256	8.8	83t	1

#### 2017 NFL Leaders, Punt Return Average

LU	III MI L LGAUC	no, i unc	INGLUI	II AVGI Q				
Rk	Player	Tm	G	Ret `	Yds	Avg	Lg 88t	TD
1	J. Agnew	Det	13	29	447	15.4	88t	2
5	P. Cooper	LAR	16	32	399	12.5	53	0
3	T Davis	GR	16	ΣП	pgg	12 በ	65	Π





# 2018 DETROIT LIONS ALPHA ROSTER

		41							00133		
Unda	ted September 18, 2018										2018
No.	Name	Pos	Ht	Wt	Aae	DOB	Exp	College	Hometown	How Acq	G S DNP I
21	Abdullah, Ameer	RB	5-9	203	Age 25	6/13/93	4	Nebraska	Homewood, Ala.	D-2 '15	<b>G S DNP I</b> O O O 2
39	Agnew, Jamal	CB	5-10	190	23	4/3/95	5	San Diego	San Diego, Calif.	D-5 '17	ā ō ō ō
94	Ansah, Ezekiel	ĎĔ	6-5	275	20	5/29/89	6	Brigham Young	Accra. Ghana	D-1 '13	īĭŏĭ
94 43	Bellore, Nick	FΒ	6-l	250	ΣĞ	5/12/89	8	Central Michigan	Whitefish Bay, Wis.	UFA-SF '17	$\begin{smallmatrix}1&1&0&1\\2&1&0&0\end{smallmatrix}$
29	Blount, LeGarrette	RB	6-0	247	23 29 29 31	12/5/86	9	Oregon	Perry, Fla.	UFA-Phi '18	2 2 0 0
8	Cassel. Matt	ÖB	6-4	225	25	5/17/82	14	Southern California	Northridge, Calif.	FA '18	1010
65	Crosby, Tyrell	ÖĽ	6-4	309	22	9/5/95	R	Oregon	Henderson, Nev.	D-5 '18	$\begin{smallmatrix}0&0&5&0\\1&0&1&0\\5&5&0&0\end{smallmatrix}$
66	Dahl. Joe	G	6-4	305	25	4/9/93	2	Washington State	Spokane, Wash.	D-5 '16	1 0 0 1
40	Davis, Jarrad	LB	6-1	238	J3	11/16/94	J			D-3 10 D-1 '17	5 5 0 0
68	Decker, Taylor	T	6-7	311	בט	8/23/93	3	Florida Ohio State	Kingsland, Ga. Vandalia, Ohio	D-1 17 D-1 '16	0 0 0 1 2 2 0 0 2 2 0 0
64		ÓL	6-5	321	20	6/20/96	R		Vineland, N.J.	W-LAR '18	0001
20	Demby, Jamil	DB	0-0	500	בכ	1/22/93	4	Maine Texas		W-LAR 10 D-6'15	5 5 0 0
۲ö	Diggs, Quandre	OL	5-9 6-6	305	70 20	3/3/92	4		Angleton, Texas Monclova, Ohio	ม-6 13 W-Bal '18	5 5 0 0
(0	Donnal, Andrew	LB	6-2	245	20	3/3/3E 2/16/92	4	Iowa		FA '18	2000
59	Flowers, Marquis		p-5	245	5p		ם	Arizona	Phoenix, Ariz.		2 0 0 0
bU	Glasgow, Graham	C/G	6-6 6-4	310	ζb	8/19/92	3	Michigan	Aurora, III.	D-3 '16 D-3 '17	5 1 0 0 5 5 0 0 5 5 0 0
19	Golladay, Kenny	ŴR	b-4	213	24	11/3/93	Ę	Northern Illinois	Chicago, Ill.		2 2 0 0
93	Hand, Da'Shawn	DL	6-3	310 213 297 243 270	22	11/14/95	5 3 2 R 4	Alabama	Woodbridge, Va.	D-4'18	2 2 0 0 0 2 2 0 0 0 2 2 0 0 0 0 2 2 0 0
5/	Harold, Eli	LB	6-3 6-2 6-2	243	24	1/10/94	3	Virgini <u>a</u>	Virginia Beach, Va.	T-SF '18	2 0 0 0
ρŢ	Hyder Jr., Kerry	DE	p-5	5/0	5/	5/2/91	3	Texas Tech	Austin, Texas	FA '15	2 0 0 0
97	Jean François, Ricky	DT	6-5	309	31	11/23/86	10	Louisiana State	Miami, Fla.	FA '18	5 5 0 0
33	Johnson, Kerryon	RB	5-11	506	51	6/30/97	Й	Auburn	Huntsville, Ala.	D-2 '18	5000
25	Jones, Christian	LB	6-3	244	36 23 25 25 25 26 26 26 24 27 31 27 28	2/18/91	þ	Florida State	Winter Park, Fla.	UFA-Chi '18	
11	Jones J <u>r.,</u> Marvin	WR	6-2	198	58	3/12/90	(	California	Fontana, Calif.	UFA-Cin '16	5 5 0 0
13	Jones, TJ	WR	6-0	190	26	7/19/92	4	Notre Dame	Gainesville, Ga.	D-6 '14	$\begin{smallmatrix}5&5&0&&0\\5&0&0&&0\end{smallmatrix}$
28 78 59 61 93 57 61 93 352 11 132 435 64 485 10	Kennard, Devon	LB	6-4	256	26 27 25 30 27 28	6/24/91	R 5 7 4 5 3	Southern California	Phoenix, Ariz.	UFA-NYG '18	2 2 0 0
35	Killebrew, Miles	S G CB P	6-2	555	25	5/10/93	3	Southern Utah	Henderson, Nev.	D-4 '16	2 0 0 0
76	Lang, T.J.	G	6-4	315	30	9/20/87	10	Eastern Michigan	Royal Oak, Mich.	UFA-GB '17	$\begin{smallmatrix}1&1&0&1\\2&1&0&0\end{smallmatrix}$
24	Lawson, Nevin	CB	5-9	192	27	4/23/91	5 6	Utah State	Laúderhill, Fla.	D-4b '14	2 1 0 0
6	Martin, Sam	Р	6-l	211	28	2/27/90	6	Appalachian State	Fayetteville, Ga.	D-5b '13	$2 \ 0 \ 0 \ 0$
48	Muhlbach, Don	LS DE	6-4 6-4	258	37	8/17/81	15 3	Texas A&M	Lufkin, Texas	FA '04	2 0 0 0
95	Okwara, Romeo	DE	6-4	274	23	6/17/95	3	Notre Dame	Charlotte, N.C.	W-NYG '18	1 1 0 1
10	Powell, Brandon	WR	5-8	181	37 23 23	9/12/95	R	Florida	Deerfield Beach, Fla.	UDFA '18	0 0 0 2
5 27 77	Prater, Matt	K S	5-10	201	34 32 22 23 27	8/10/84	12	Central Florida	Estero, Fla.	FA '14	1 1 0 1 0 0 0 2 2 0 0 0 2 2 0 0
27	Quin, Glover	S	6-0	207	32	1/15/86	10	New Mexico	Summit, Miss.	UFA-Hou '13	2 2 O O
77	Ragnow, Frank	OL	6-5	308	22	5/17/96	R	Arkansas	Victoria, Minn.	D-1 '18	2 2 0 0
44 25 80	Reeves-Maybin, Jalen	LB	6-0	230	23	1/31/95	2	Tennessee	Clarksville, Tenn.	D-4a '17	2 0 0 0
25	Riddick, Theo	RB	5-9	201	27	5/4/91	2 6	Notre Dame	Manville, N.J.	D-6b '13	5 0 0 0
80	Roberts, Michael	TE	6-5	265	24	5/7/94	5	Toledo	Cleveland, Ohio	D-4b '17	2 1 0 0
91	Robinson, A'Shawn	DT	6-4	322	23	3/21/95	3	Alabama	Fort Worth, Texas	D-2 '16	ĪŌŌĪ
23	Slay, Darius	ČĖ	6-0	190	23 27	1/1/91	6	Mississippi State	Brunswick, Ga.	Ď-2 '13	žžŏ ō
9	Stafford, Matthew	QB	6-3	550	30	2/7/88	10	Georgia	Highland Park, Texas	D-1a '09	2 2 0 0
91 23 9 31 15 87	Tahor, Teez	ČB	6-0	201	30 55	12/31/95		Florida	Washington, D.C.	D-2 '17	2 1 0 0
15	Tabor, Teez Tate, Golden	WR	5-10	197	30	8/2/88	2 9	Notre Dame	Hendersonville, Tenn.	UFA-Sea '14	ž Õ Õ Õ
87	Toilolo, Levine	TE	6-8	268	27	7/30/91	6	Stanford	La Mesa, Calif.	FA '18	2 1 0 0
84 30	Valles, Hakeem	ŤĒ	6-3 5-9	250	25 24	11/23/92 10/29/93	ž	Monmouth	Sicklerville, N.J.	FA '17	īōŏī
ЗÚ	Virgin, Dee	ĊB	5-9	205	24	10/29/93	2 1	West Alabama	Donalsonville, Ga.	W-Hnii '18	î ŏ ŏ î
71	Wagner, Rick	Ť	6-6	315	28	10/21/89	6	Wisconsin	West Allis, Wis.	UFA-Bal '17	2 2 0 0
71 47 45	Walker Tracy	ΠR	6-l	206	28 23 25 30	2/1/95		Louisiana-Lafavette	Brunswick, Ga.	D-3 '18	2000
45	Washington, Charles	Š	5-10	192	25	3/10/93	R 2 5	Fresno State	Inglewood, Calif.	UDFA '16	2000
7 <u>9</u>	Wiggins, Kenny	S G	6-6	330	30	8/8/88	5	Fresno State	Elk Grove, Calif.	UFA-LAC '18	
92	Williams, Sylvester	ΠT	6-5	328 251	29 28	11/21/88	ĥ	North Carolina	lefferson City, Mo.	FA '18	
85	Williams, Sylvester Willson, Luke	TE	6-5	251	28	11/21/88 1/15/90	6	Rice	LaSalle, Ontario	UFA-Sea '18	2 1 0 0
79 92 82 32	Wilson, Tayon	Ś	6-2 6-5 6-0	212	28	3/19/90	ž	Illinois	Washington, D.C.	UFA-NE '16	2 1 0 0
PRAC	Wilson, Tavon TICE SQUAD	=									
PRAC 99 58 53 38 75 18 26 55	Atkins, John	DT	6-3 6-3 6-2 6-0	350	25	12/21/92	R	Georgia	Thomson, Ga.	FA '18	0 0 0 0
58	Barrett, Alex	ĽĖ	6-3	320 320	25 24 25 23 24	12/21/92 2/6/94	ï	San Diego State	Mesa, Ariz.	UDFA '17	n n n n
53	Rates Trevor	ĹB	ñ-2	247	25	8/28/93	1 1	Maine	Westbrook, Maine	FA '18	0 0 0 0
38	Ford, Michael	C.R	คี-บ	194	23	8/28/93 8/4/95	Ŕ	Southeast Missouri	Alton, Ill.	UDFA'18	0 0 0 0
75	Koloamatangi, Leo	C	6-5	305	24	5/9/94	ï	Hawaii	East Palo Alto, Calif.	UDFA '17	
18	Lacy, Chris	WR	6-3	205	ວັວ	1/28/96	Ř	Oklahoma State	DeSoto, Texas	UDFA '18	
26	LeBlanc, Cre'Von	CB	5-10	190	22 24	1/28/96 7/25/94	3	Florida Atlantic	Palm Beach, Fla.	FA '18	
55	Lee, Eric	ĎĒ	6-3	255	24	8/6/94	ۇ ر	South Florida	Daphne, Ala.	FA '18	n $n$ $n$
36	Pumphrey, Donnel	RB	5-Q	170		12/6/0/1	٥	San Diego State	Las Vegas, Nev.	FA '18	
30 14	Rudock, Jake	OB	5-8 6-3	179 212	23 25	12/6/94 1/21/93	R 3 2 2 3	Michigan	Weston, Fla.	D-6a '16	$\begin{smallmatrix}0&0&0&0\\0&0&0&0\end{smallmatrix}$
RESE	RVE/PHYSICALLY UNABLE TO	<b>DEBEUD</b> I	M	LIL	LU	TILTIOO	J	wiionigun	**63t011 <sub>1</sub> 1 Iu.	D 00 10	0 0 0 0
	Innes. Andy	WR	6-1	215	24	6/28/94	1	Jacksonville	Clermont, Fla.	FA '17	0 0 0 0
RESE	Jones, Andy <b>RVE/INJURED</b>	****	0 1	LIU	LT	JILUJUT	1	Jacksonvino	oronnone, ritt.	111 11	3 0 0 0
46	Bawden, Nick	FB	6-2	245	22	6/22/96	R	San Diego State	Los Gatos, Calif.	D-7 '18	0 0 0 0
46	Cromartie, Marcus	S LB	6-0	195	27 23	12/3/90	4	Wisconsin	Mansfield, Texas	FA '18	0000
54	Longa, Steve	LB	6-0	240	23	9/29/94	2	Rutgers	Saddle Brook, N.J.	FA '16	0 0 0 0
	<u> </u>							-	•		





# 2018 DETROIT LIONS NUMERICAL ROSTER

		311							and a		
Upda	ted September 18, 2018										2018
No.	Name	Pos	Ht	Wt	<b>Age</b> 34	DOB	Exp	College	Hometown	How Acq	G S DNP I
5	Matt Prater	K	5-10	201	34	8/10/84	Ĭ5.	Central Florida	Estero, Fla.	FA '14	5000
6	Sam Martin	Р	6-l	211	28	2/27/90	6	Appalachian State	Fayetteville, Ga.	D-5b '13	5000
8	Matt Cassel	QB QB	6-4	225 220	36	5/17/82	14	Southern California	Northridge, Calif.	FA '18	1 0 1 0
9	Matthew Stafford	MK	6-3	220	30	2/7/88	10	Georgia	Highland Park, Texas	D-1a '09	5 5 0 0
10	Brandon Powell		5-8	181	23	9/12/95	R	Florida	Deerfield Beach, Fla.	UDFA '18	
11	Marvin Jones Jr.	WR WR	6-2 6-0	198 190	26 28	3/12/90 7/19/92	7 4	California Notre Dame	Fontana, Calif.	UFA-Cin '16 D-6 '14	5 0 0 0
13 15	TJ Jones Golden Tate	WR	5-10		30	8/2/88	9	Notre Dame	Gainesville, Ga. Hendersonville, Tenn.	UFA-Sea '14	2000
10	Kenny Golladay	WR	8-/I	213	2/I	11/3/93	2	Northern Illinois	Chicago, Ill.	D-3 '17	
51	Ameer Abdullah	RB	6-4 5-9	213 203	24 25	6/13/93	2 4	Nebraska	Homewood, Ala.	D-2 '15	$\begin{smallmatrix}0&0&0&&5\\5&5&0&&0\end{smallmatrix}$
23	Darius Slay	CB	6-0	190	27	1/1/91	6	Mississippi State	Brunswick, Ga.	D-2 '13	2 2 0 0
19 21 23 24 25 27	Nevin Lawson	ČB	5-9	192	27	4/23/91	5	Utah State	Lauderhill, Fla.	D-4b 14	2 1 0 0
25	Theo Riddick	ŘB	5-9	201	27	5/4/91	Ğ	Notre Dame	Manville, N.J.	D-6b '13	ž Õ Õ Õ
27	Glover Quin	S	6-0	207	32	1/15/86	10	New Mexico	Summit, Miss.	UFA-Hou '13	5 5 0 0
28	Quandre Diggs LeGarrette Blount	DB	5-9	200 247	25	1/22/93	4	Texas	Angleton, Texas	D-6 '15	5500
30 29 28		RB	6-0	247	31	12/5/86	ġ	Oregon	Perry, Fla.	UFA-Phi '18	
30	Dee Virgin	CB	5-9	205	24	10/29/93	1	West Alabama	Donalsonville, Ga.	W-Hou '18	1 0 0 1
31	Teez Tabor	CB	6-0	201	55	12/31/95	2 7	Florida	Washington, D.C.	D-2 '17	2 1 0 0
31 32 33	Tavon Wilson	S	6-0	212	28	3/19/90	/ D	Illinois	Washington, D.C.	UFA-NE '16	2 0 0 0
ქქ ენ	Kerryon Johnson	RB S	5-11	206	21	6/30/97 5/10/93	R	Auburn Couthorn Utoh	Huntsville, Ala.	D-2 '18 D-4 '16	5 0 0 0
35 39	Miles Killebrew Jamal Agnew	S CB	6-2 5-10	222 190	25 23	5/10/93 4/3/95	3	Southern Utah San Diego	Henderson, Nev. San Diego, Calif.	D-4 16 D-5 '17	5 0 0 0
40	Jarrad Davis	LB	6-1	238	53	11/16/94	5	Florida	Kingsland, Ga.	D-0 17 D-1 '17	5 5 0 0
45	Devon Kennard	LB	6-4	256	27	6/54/d1	5	Southern California	Phoenix, Ariz.	UFA-NYG '18	5 5 0 0
43	Nick Bellore	FΒ	6-1	250	29	6/24/91 5/12/89	5 8	Central Michigan	Whitefish Bay, Wis.	UFA-SF '17	
42 43 44	Jalen Reeves-Maybin	ĹB	6-0	230	23	1/31/95	2	Tennessee	Clarksville, Tenn.	D-4a '17	2 0 0 0
45 47	Charles Washington	Š	5-10	192	25	3/10/93	ē	Fresno State	Inglewood, Calif.	UDFA '16	2 0 0 0
47	Tracy Walker	DB	6-1	2በ6	25 23	2/1/95	2 R	Louisiana-Lafayette	Brunswick, Ga.	D-3 '18	2 0 0 0
48	Don Muhlbach	ĹS	6-4	258	37	8/17/81	15	Texas A&M	Lufkin, Texas	FA '04	2 0 0 0
52 57 59	Christian Jones	LB	6-3	244 243	27	2/18/91	5	Florida State	Winter Park, Fla.	UFA-Chi '18	5500
57	Eli Harold	LB	6-3	243	24	1/10/94	5 4 5	Virginia	Virginia Beach, Va.	T-SF '18	5 0 0 0
59	Marquis Flowers	LB	6-2	245	26	2/16/92	þ	Arizona	Phoenix, Ariz.	FA '18	5 0 0 0
60	Graham Glasgow	C/G	6-6	310	26	8/19/92	3 3	Michigan	Aurora, III.	D-3 '16	5 0 0 0
61 64	Kerry Hyder Jr.	DE OL	6-2 6-5	270 321	27 22	5/2/91 6/20/96	R	Texas Tech	Austin, Texas	FA '15 W-LAR '18	5 5 0 0
65	Jamil Demby	OL	6-4	309	ככ	9/5/95	K D	Maine	Vineland, N.J.	W-LAR 18 D-5 '18	0 0 2 0
66	Tyrell Crosby Joe Dahl	G	6-4	305	23 25	4/9/93	R 3	Oregon Washington State	Henderson, Nev. Spokane, Wash.	D-5 '16	1 0 0 1
68	Taylor Decker	Ť	6-7	311	25	8/23/93	3	Ohio State	Vandalia, Ohio	D-1 '16	2 2 0 0
71	Rick Wagner	Τ̈́	6-6	315	58	10/21/89	6	Wisconsin	West Allis, Wis.	UFA-Bal '17	2 2 0 0
76	T.J. Lang	Ġ	6-4	315	30	9/20/87	10	Eastern Michigan	Royal Oak, Mich.	UFA-GB '17	1101
77	Frank Ragnow	OL	6-5	308	55	5/17/96	R	Arkansas	Victoria, Minn.	D-1 '18	5 5 0 0
78	Andrew Donnal	OL	6-6	305	26	3/3/92	4	Iowa	Monclova, Ohio	W-Bal '18	$\begin{smallmatrix}0&0&0&&2\\2&1&0&&0\end{smallmatrix}$
79	Kenny Wiggins	G	6-6	330	30	8/8/88	5	Fresno State	Elk Grove, Calif.	UFA-LAC '18	2 1 0 0
80	Michael Roberts	ŢE	6-5	265	24	5/7/94	2	Toledo	Cleveland, Ohio	D-4b '17	2 1 0 0
82	Luke Willson	ŢĘ	6-5	251 250	28	1/15/90	6 2	Rice	LaSalle, Ontario	UFA-Sea '18	2 1 0 0 1 0 0 1
84 87	Hakeem Valles Levine Toilolo	TE TE	6-3 6-8	268 250	25 27	11/23/92 7/30/91	6	Monmouth Stanford	Sicklerville, N.J.	FA '17 FA '18	1 0 0 1
91	A'Shawn Robinson	ĎΤ	6-4	333	53	3/21/95	3	Alabama	La Mesa, Calif. Fort Worth, Texas	D-2 '16	1 0 0 1
92	Sylvester Williams	ĎŤ	6-2	328 328	23 29	11/21/88	6	North Carolina	Jefferson City, Mo.	FA '18	5 5 0 0
93	Da'Shawn Hand	ĎĹ	6-3	297	55	11/14/95	Ř	Alabama	Woodbridge, Va.	D-4'18	2 1 0 0
94 95	Ezekiel Ansah	ĎĒ	6-5	275	29	5/29/89	6	Brigham Young	Accra, Ghana	D-1 '13	ĪĪŌĪ
95	Romeo Okwara	DE	6-4	274	23	6/17/95	3	Notre Dame	Charlotte, N.C.	W-NYG '18	1 1 0 1
97	Ricky Jean Francois	DT	6-2	309	31	11/23/86	10	Louisiana State	Miami, Fla.	FA '18	5 5 0 0
PRAC	TICE SQUAD	0.0	0.6	010	05	1/01/00			14/ . 51	11054 137	0 0 0 0
14	Jake Rudock	QB	6-3	515	25	1/21/93	3	Michigan	Weston, Fla.	UDFA '17	0 0 0 0
18	Chris Lacy	ŴR	6-3	205	22	1/28/96	R	Oklahoma State	DeSoto, Texas	FA '18	0 0 0 0
26 36	Cre'Von LeBlanc Donnel Pumphrey	CB RB	5-10 5-8	190 179	24 23	7/25/94 12/6/94	3	Florida Atlantic	Palm Beach, Fla.	UDFA '18 UDFA '17	$\begin{smallmatrix}0&0&0&&0\\0&0&0&&0\end{smallmatrix}$
38	Michael Ford	CB	6-0	194	53	8/4/95	R	San Diego State Southeast Missouri	Las Vegas, Nev. Alton. III.	UDFA 17 UDFA '18	0 0 0 0
53	Trevor Bates	LB	6-2	247	25 25	8/28/93	i 1	Maine	Westbrook, Maine	FA '18	0 0 0 0
55	Eric Lee	ĎĔ	6-3	255	24	8/6/94		South Florida	Daphne, Ala.	FA '18	0 0 0 0
58	Alex Barrett	ĹB	6-3	260	24 24	8/6/94 2/6/94	2 1	San Diego State	Mesa, Ariz.	FA '18	0 0 0 0
75	Leo Koloamatangi	Č	6-5	305	24 25	5/9/94	1	Hawaii	East Palo Alto, Calif.	D-6a '16	Ŏ Ŏ Ŏ Ŏ
99	John Atkins	DT	6-5 6-3	305 320	25	12/21/92	Ř	Georgia	Thomson, Ga.	FA'18	$\begin{smallmatrix}0&0&0&&0\\0&0&0&&0\end{smallmatrix}$
	RVE/PHYSICALLY UNABLE TO		M		0"	0/00/01		- "	01 1 5	EA 13.7	0 0 0 0
17 DECE	Andy Jones <b>RVE/INJURED</b>	WR	6-1	215	24	6/28/94	1	Jacksonville	Clermont, Fla.	FA '17	0 0 0 0
46	Nick Bawden	FB	6-2	245	22	6/22/96	R	San Diego State	Los Gatos, Calif.	D-7 '18	0 0 0 0
46 54	Marcus Cromartie	S	6-0	195	27	12/3/90	4	Wisconsin	Mansfield, Texas	FA '16	0 0 0 0
54	Steve Longa	ĹВ	6-0	195 240	27 23	12/3/90 9/29/94	4 2	Rutgers	Saddle Brook, N.J.	FA '16 UDFA '15	$\begin{smallmatrix}0&0&0&0\\0&0&0&0\end{smallmatrix}$





# 2018 DETROIT LIONS POSITION ROSTER

Updated September 18, 2	010			111	111	CO CONTRACTOR		y Period A. A.	111					
	.010						DEE	THEF						
OFFENSE Quarterbacks No. Name 8 Matt Cassel 9 Matthew Stafford	<b>Pos</b> QB QB	<b>Ht</b> 6-4 6-3	Wt 225 220	<b>Age</b> 36 30	<b>Exp</b> 14 10	<b>College</b> Southern California Georgia	<b>Def</b> <b>No.</b> 61 91 92	ENSE ensive Line Name Kerry Hyder Jr. A'Shawn Robinson Sylvester Williams	Pos DE DT DT	Ht 6-2 6-4 6-2	Wt 270 322 328	<b>Age</b> 27 23 29	<b>Exp</b> 3 3 6	<b>College</b> Texas Tech Alabama North Carolina
Running Backs No. Name 21 Ameer Abdullah 25 Theo Riddick 29 LeGarrette Blount 33 Kerryon Johnson	Pos RB RB RB RB	Ht 5-9 5-9 6-0	Wt 203 201 247	<b>Age</b> 25 27 31	<b>Exp</b> 4 6 9	College Nebraska Notre Dame Oregon	93 94 95 97	Da'Shawn Hand Ezekiel Ansah Romeo Okwara Ricky Jean Francois	DL DE DE DT	6-3 6-5 6-4 6-2	297 275 274 309	22 29 23 31	R 6 3 10	Alabama Brigham Young Notre Dame Louisiana State
43 Nick Bellore	FB	5-11 6-1	206 250	21 29	8	Aubūrn Central Michigan	<b>No.</b> 40	ebackers Name Jarrad Davis	Pos LB	<b>Ht</b> 6-1	Wt 238	<b>Age</b> 23 27	<b>Exp</b> 2 5	College Florida
Wide Receivers No. Name 10 Brandon Powell 11 Marvin Jones Jr. 13 TJ Jones 15 Golden Tate	Pos WR WR WR WR	Ht 5-8 6-2 6-0 5-10	Wt 181 198 190 197	<b>Age</b> 22 28 26 30	<b>Exp</b> R 7 4	<b>College</b> Florida California Notre Dame Notre Dame	42 44 52 57 59	Devon Kennard Jalen Reeves-Maybin Christian Jones Eli Harold Marquis Flowers	LB LB LB LB LB	6-4 6-0 6-0 6-3 6-2	256 230 244 243 245	27 23 27 24 26	5 5 4 5	Southern California Tennessee Florida State Virginia Arizona
19 Kenny Golladay	WR	6-4	213	24	9	Northern Illinois	No.	ensive Backs Name	Pos	Ht	Wt	Age	Exp	College
Tight Ends No. Name 80 Michael Roberts 82 Luke Willson 84 Hakeem Valles 87 Levine Toilolo	Pos TE TE TE TE	Ht 6-5 6-5 6-3 6-8	Wt 265 251 250 268	<b>Age</b> 24 28 25 27	<b>Exp</b> 2 6 2 6	<b>College</b> Toledo Rice Monmouth Stanford	23 24 27 28 30 31 32	Darius Slay Nevin Lawson Glover Quin Quandre Diggs Dee Virgin Teez Tabor Tavon Wilson	CB CB S DB CB CB	6-0 5-9 6-0 5-9 5-9 6-0	190 192 207 200 205 201 212	27 27 32 25 24 22 28	65 10 4 1 2 7 3 2	Mississippi State Utah State New Mexico Texas West Alabama Florida Illinois
Offensive Line No. Name 60 Graham Glasgow 64 Jamil Demby 65 Tyrell Crosby	Pos C/G OL OL	Ht 6-6 6-5 6-4	Wt 310 321 309	<b>Age</b> 26 22 23 25 25	Exp 3 R R	<b>College</b> Michigan Maine Oregon	35 39 45 47	Miles Killebrew Jamal Agnew Charles Washington Tracy Walker	S CB S DB	6-2 5-10	222 190 192	25 23 25 23	3 2 R	Southern Utah San Diego Fresno State Louisiana-Lafayette
66 Jóe Dahl 68 Taylor Decker 71 Rick Wagner 76 T.J. Lang 77 Frank Ragnow 78 Andrew Donnal 79 Kenny Wiggins	G T T G OL OL G	6-4 6-7 6-6 6-4 6-5 6-6	305 311 315 315 308 305 330	25 28 30 22 26 30	3 6 10 R 4 5	Washington State Ohio State Wisconsin Eastern Michigan Arkansas Iowa Fresno State	Spe	CIAL TEAMS cialists Name Matt Prater Sam Martin Don Muhlbach	Pos K P LS	<b>Ht</b> 5-10 6-1 6-4	Wt 201 211 258	<b>Age</b> 34 28 37	<b>Exp</b> 12 6 15	<b>College</b> Central Florida Appalachian State Texas AGM
PRACTICE SQUAD No. Name 14 Jake Rudock 18 Chris Lacy 26 Cre'Von LeBlanc 36 Donnel Pumphrey 38 Michael Ford	Pos QB WR CB RB CB	Ht 6-3 6-3 5-10 5-8 6-0	Wt 212 205 190 179 194	Age 25 22 24 23 23 25	Exp 3 R 3 2 R	College Michigan Oklahoma State Florida Atlantic San Diego State Southeast Missouri	OFF Qua Run Wid Tigh	rterbacks 2 ning Backs 5 e Receivers 5 it Ends 4	10.	] ] ] ]	ineba	sive Lin		<b>NO.</b> 7 6 11 <b>24</b>
38 Michael Ford 53 Trevor Bates 55 Eric Lee 58 Alex Barrett 75 Leo Koloamatangi 99 John Atkins RESERVE/PHYSICALLY UNA	LB DE LB C DT	6-2 6-3 6-3 6-5 6-3	247 255 260 305 320	25 24 24 24 25	1 2 1 1 R	Maine South Florida San Diego State Hawaii Georgia	TOT		6	 	(icker: <sup>D</sup> unter			NO. 1 1 3
No. Name 17 Andy Jones	Pos WR	<b>Ht</b> 6-1	<b>Wt</b> 215	<b>Age</b> 24	<b>Ехр</b> 1	<b>College</b> Jacksonville				I	ROSTE	R TOTA	AL: 53	
RESERVE/INJURED No. Name 46 Nick Bawden 46 Marcus Cromartie 54 Steve Longa	<b>Pos</b> FB S LB	<b>Ht</b> 6-2 6-0 6-0	<b>Wt</b> 245 195 240	<b>Age</b> 22 27 23	<b>Exp</b> R 4 2	<b>College</b> San Diego State Wisconsin Rutgers								







# UNOFFICIAL DEPTH CHART COMPILED BY LIONS FOOTBALL COMMUNICATIONS\*\*\*\*

Updated September 18, 2018

OIILITOL							
WR 15 LT 68 LG 77	Golden Tate Taylor Decker Frank Ragnow	19 78 66	Kenny Golladay Andrew Donnal Joe Dahl	<u>10</u> 64	Brandon Powell Jamil Demby		
C 60 RG 76 RT 71	Graham Glasgow T.J. Lang Rick Wagner	79 65	Kenny Wiggins Tyrell Crosby				
TE 82 WR 11	Luke Willson Marvin Jones Jr.	87 13	Levine Toilolo TJ Jones	80	Michael Roberts	84	Hakeem Valles
OB 9 RB 29 RB 25	Matthew Stafford LeGarrette Blount Theo Riddick	8 21 33	Matt Cassel Ameer Abdullah Kerryon Johnson	43	Nick Bellore (FB)		
<u>DEFENSE</u>							

DE	61	Kerry Hyder Jr. Ricky Jean Francois Sylvester Williams Ezekiel Ansah	95	Romeo Okwara		
DΤ	97	Ricky Jean Francois	91	A'Shawn Robinson		
ΠĪ	95	Sylvester Williams				
DF_	94	Ezekiel Ansah	<u>93</u>	<u>Da'Shawn Hand</u>		
		Devon Kennard		Eli Harold		
MLB	40	Jarrad Davis	59	Marquis Flowers		
		Christian Jones	44	Jalen Reeves-Maybin		5 10 1
ΓR	53	Darius Slay	39		30	Dee Virgin
CR	24	Nevin Lawson		Teez Tabor		<b>-</b>
CB SS FS	58				47	<u>Tracy Walker</u>
F5	57	Glover Quin	35	Miles Killebrew	45	Charles Washington

#### SPECIAL TEAMS

PK	5	Matt Prater		
Н	6	Sam Martin		
KO	6	Sam Martin	5	Matt Prater
Р	6	Sam Martin		
LS	48	Don Muhlbach		
PR	39	Jamal Agnew	21	Ameer Abdullah
KR	21	Ameer Abdullah	39	Jamal Agnew

# COACHING STAFF

## **HEAD COACH: Matt Patricia**

Paul Pasqualoni (Defensive Coordinator); Jim Bob Cooter (Offensive Coordinator); Joe Marciano (Special Teams Coordinator); David Corrao (Director of Football Research); Jeff Davidson (Offensive Line); Bo Davis (Defensive Line); Devin Fitzsimmons (Assistant Special Teams); Hank Fraley (Assistant Offensive Line); George Godsey (Quarterbacks); Al Golden (Linebackers); Steve Gregory (Defensive Assistant); Harold Nash Jr. (Head Strength & Conditioning); Brian Picucci (Offensive Assistant/Quality Control); Robert Prince (Wide Receivers); Evan Rothstein (Head Coach Assistant/Research & Analysis); Josh Schuler (Assistant Strength & Conditioning); Brian Stewart (Defensive Backs); Derius Swinton (Offensive Assistant); David Walker (Running Backs); Chris White (Tight Ends); Steven Williams Jr. (Defensive Quality Control); Billy Yates (WCF Minority Coaching Assistants); David Walker (Running Backs); Chris White (Tight Ends); Steven Williams Jr. (Defensive Quality Control); Billy Yates (WCF Minority Coaching Assistants); David Walker (Running Backs); Chris White (Tight Ends); Steven Williams Jr. (Defensive Quality Control); Billy Yates (WCF Minority Coaching Assistants); David Walker (Running Running Assistantship/Defense





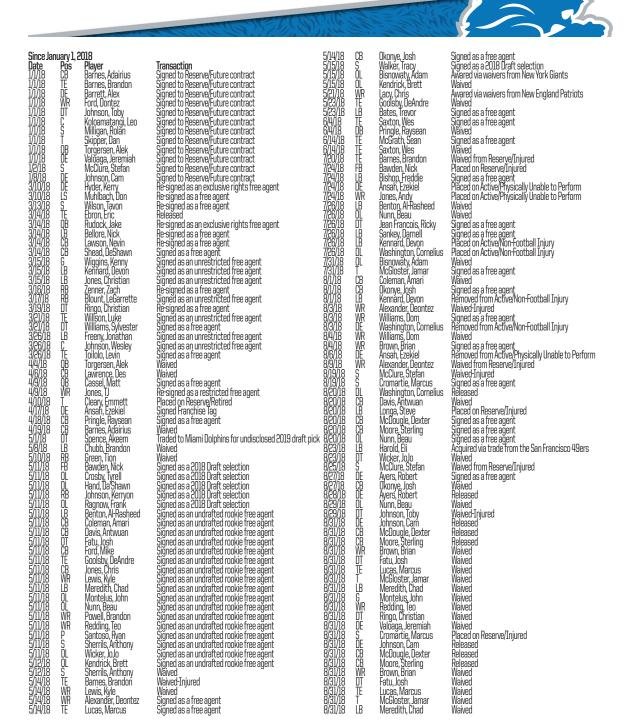
# 2018 DETROIT LIONS PARTICIPATION CHART

	21/2	LE.	11	110	226	2/	17/11	141	1.	7//	11.3	111						3)
DIAVED	9/10 NYJ	9/16 at SF	9/23 NE	9/30	10/7 10/2	1 1	10/28 11/4 SEA at M	11/11 lin at Chi	11/18	11/22	12/2 LAR	12/9	12/16 12/2 at Buf MIN	3 12/30	201 G	8	BUB	
PLAYER Abdullah, Ameer	NYJ	at SF	NE	at Dal	GB at N	lia 5	SEA at M	in at Chi	CAR	CHI	LAR	at Ari	at Buf MIN	l at GB		S	<b>DNP</b> 0 0	Ì
Annow Ismal	Þ	Þ													חטרטטו	Ü	Ŏ	Ď
Aňsah, Ezekiel	չ	Ī													ļ	ļ	0	ļ
Bellure, Nick Blount LeGarrette	.SSSD	ζ													뒫	þ	Ŋ	Ō
Ansah, Ezekiel Bellore, Nick Blount, LeGarrette Cassel, Matt		Ďnp														Ò	1	0
Crosby, Tyrell Dahl, Joe	ĎΝΡ	ЙŅЬ													Ò	Ö	5	Ō
Davis, Jarrad	ξ	r S													Ρ̈́	022002002	Ü	Ų.
Hecker laylor	SSNS	S													ž	þ	Ŏ	Ō
Demby, Jamil Demby, Jamil Diggs, Quandre Donnal, Andrew Flowers, Marquis Glacago, Marquis	N	Ĭ													Ŏ	Ŏ	Π	1
Diggs, Quanare Donnal Andrew	5 T	\$													Ę.	Ľ.	N N	ט א
Flowers, Marquis	Þ	Þ													ž	ŏ	ŏ	Ò
Glasgow, Graham	SSD	Ş													2	5	Ŏ	Ŏ
Glasgow, Graham Golladay, Kenny Hand, Da'Shawn	) D	SSSP													뒫	f	Ō	N N
Harold, Eli	þ														ž	Ò	Ŏ	ŏ
Hyder Ir Kerry	Þ	Þ													2	Ŏ	Ō	-0200000000000000000000000000000000000
Jean François, Ricky	SP-SS0	SP-SSP													뒫	02027	N N	N
Johnson, Kerryon Jones, Christian	Ś	Ś													þ	ž	Ō	ŏ
Jones Jr., Marvin	Š	Š													Ž	2	Ō	Ō
Jones Jr., Marvin Jones, TJ Kennard, Devon																وَّ	0	N
Killebrew, Miles	S P	S P													þ	Ď	ŏ	ŏ
Lang, I.J.	Š	Ĭ P													Ī	Į	Ď	Ī
Lawson, Nevin Martin, Sam	5	b L													5	Ü	Ŏ	Ô 0 0
Muhinach Hon	þ	þ													5	ŭ	ŏ	ŏ
Okwara, Romeo	Ĭ	Ś													Ī	Ī		
Powell, Brandon	Ĭ	Ī													Ŋ	И	0 0 0	5
Okwara, Romeo Powell, Brandon Prater, Matt Quin, Glover	S	Г													-เกษามานายกราช — เกษามานายกราช - เครายกราชการกราชการกราชการคราชการคราชการคราชการคราชการคราชการคราชการคราชการครา	00220	Ň	-5000000
Ragnow, Frank Reeves-Maybin, Jalen Riddick, Theo	SSD	S S P													Ž	Ž	Ŏ	Ŏ
Reēves-Maybin, Jalen	P.	b h													5	U N	0	И
Roberts, Michael	S	þ													5	ĭ	Ň	Й
Robinson, A'Shawn	Ĭ	Þ													Ī	Ď	Π	1
Slay, Darius Stafford, Matthew	SSD	SSSSP													5	5	Ō	И
Jahor, Teez	P	Š													5	ī	ŏ	ň
Tate Golden	Þ														Ž	Ò	Ŏ	000
Toilolo, Levine Valles, Hakeem Virgin, Dee	K.	Ş													ş	Ĭ	0	Ų
Virgin, Nee	Ŧ	Þ													İ	Õ	Ň	t
Wagner, Rick Walker, Tracy	Ŝ	P S P													Ž	Ž	Ŏ	Ď
Walker, Iracy Washington, Charles	Ľ.	b L													5	Ü	0	N
Wiggins, Kenny	þ														5	Ī	ŏ	ŏ
Williame Sylvaetor	S P S	SSSP													พราชาชาชาชา	Ş	0	
Willson, Luke Wilson, Tayon	Š.	Š													5	İ	U	N
Willson, Luke Wilson, Tavon PRACTICE SQUAD	J	1													L	1	U	U
Atkins, John Barrett, Alex Bates, Trevor Ford, Michael	PS	PS													Ō	Ď	Ď	Ŭ
Barrett, Alex Rates Trevor															U000000000	0 0 0	Ō N	
Ford, Michael	ÞŠ	ÞŠ													Ŏ	ŏ	Ŏ	ŏ
KUIDamatanui. Leo	PŚ	PS													Ō	Ō	Ŏ	Ď
Lacy, Chris LeBlanc, Cre'Von	PS PS	የ5 ps													U	00000	0 N	U N
Lee, Eric	ÞŠ	PŠ													Ŏ	ŏ	0 0 0 0	ŏ
Pumphrey, Donnel	PS	PS													Ŏ	Ď	Ď	Ď
Rudock, Jake RESERVE/PHYSICALLY UNABLE TO	PERFO	PS RM													U	U	U	U
Jones, Andy	PUP	PUP													0	0	0	Ū
Jones, Andy RESERVE/INJURED																n		_
Bawden, Nick Cromartie, Marcus Longa, Steye	IR IR IR	IR IR IR													U 0 0	Ŋ	Ŋ	U 0 0
Longa, Steve	ΪŔ	ΪŔ													ŏ	Ŏ	Ŏ	Ŏ
RELEASED/NUT WITH TEAM	-														-			
Marquez, Bradley Zenner, Zach	ĬR	N N													Q	U	Ü	Ü
20111011 20011	111	"														٠	0	5






# **2018 DETROIT LIONS ROSTER MOVES**







# **2018 DETROIT LIONS ROSTER MOVES**







	The state of				7			
DETROIT LIONS / REGULAR	R SEASON WEEK 2 / TI	HROUGH SUNDAY SEP	TEMBER 16, 2018		-			
WON O. LOST 2		PATRICIA (2 GAMES)	* RUSHING	NO.	YDS	AVG	LONG	TD
09/10 L	17-48 N.Y. Jets	61,356	K. Johnson	13	60	4.6	21	0
09/16 L	27-30 at San Fra		L. Blount	12	35	2.9	13	0
•		•	T. Riddick	4	20	5.0	6	Ö
5018	<u>TEAM STATISTIC</u>		M. Stafford	į	14	7.0	8	Ö
	DET	OPP.	G. Tate	ī	9	9.0	9	Ö
TOTAL FIRST DOWNS	45	41	M. Cassel	î	-Ì	-1.0	-1	Ö
Rushing	7	13	TEAM	33	137	4.2	21	O
Passing Panalty	32 6	23 5	OPPONENTS	64	359		66T	3
Penalty 3rd Down: Made/Att	10/29	9/25	* RECEIVING	TAR	NO.	YDS AVG	LONG	TD
3rd Down Pct.	34.5%	36.0%	K. Golladav	21	13	203 15.6	30t	1
4th Down: Made/Att	0/3	2/3	G. Tate	58	14	188 13.4	67	i
4th Down Pct.	0.0%	66.7%	M. Jones Jr.	17	8	108 13.5	28	i
POSSESSION AVG.	28:40	31:21	T. Riddick	19	14	62 4.4	10	Ō
TOTAL NET YARDS	766	695	K. Johnson	9	8	43 5.4	9	ŏ
Avg. Per Game	383.0	347.5	M. Roberts	1	1	15 15.0	15t	1
Total Plays	140	119	L. Willson	2	1	13 13.0	13	0
Avg. Per Play	5.5	5.8	L. Toilolo	1	1	7 7.0	7	0
NET YÄRDS RUSHING	137	359	T. Jones	3	1	6 6.0	6	0
Avg. Per Game	68.5	179.5	H. Valles	2	1	5 5.0	5	0
Total Rushes	_33	64	L. Blount	1	11	-3 -3.0	-3	0
NET YARDS PASSING	629	336	TEAM	104	63	647 10.3	67	4
Avg. Per Game	314.5	168.0	OPPONENTS	44	34	404 11.9	41T	4
Sacked/Yards Lost Gross Yards	2/18 647	8/68 404	* INTERCEPTIONS	NO.	YDS	AVG	LONG	TD
Att./Completions	105/63	404 47/34	Q. Diggs	1	37	37.0	37t	1
Completion Pct.	60.0%	72.3%	TEAM	1	37	37.0	37T	1
Had Intercepted	5	12.570	OPPONENTS	5	102	20.4	38	1
PUNTS/AVERAGE	8/45.4	8/42.4	* PUNTING	NO.	YDS A	VG NET TE	3 IN L	.G B
NET PUNTING AVG.	26.5	41.0	S. Martin	8		5.4 26.5 O		55 0
PENALTIES/YARDS	13/120	16/135	TEAM	8	363 49	5.4 26.5 O	3 5	55 0
FUMBLES/BALL LOST	1/1	2/1	OPPONENTS	8	339 4	2.4 41.0 O	5 5	59 O
TOUCHDOWNS	5	9	* PUNT RETURNS	RET	FC	YDS AVG	LONG	TD
Rushing	0	3	J. Agnew	4	5	11 2.8	7	0
Passing	4	4	TEAM	4	5	11 2.8	7	Ö
Returns	1	2	OPPONENTS	5		151 30.2	78T	1
* SCORE BY PERIODS	<b>Q1 Q2</b> 14 6	<b>Q3 Q4 OT PTS</b>	* KICKOFF RETURNS	NO.	YDS		LONG	TD
TEAM OPPONENTS		10 14 0 44 45 3 n 78	J. Agnew	5	144	28.8	45	0
SCORING	TD RU PA RT K-PA		TEAM	5	144		45	0
M. Prater		5/5 3/5 0 0 14	OPPONENTS	7	219		90	<u>_</u> 0
Q. Diggs		3/3 3/3 0 0 1 <del>4</del> 3/0 0/0 0 0 6		•				_
K. Golladay		0/0 0/0 0 0 6	* FIELD GOALS	1-19			40-49	50+
M. Jones Jr.		0/0 0/0 0 0 6	M. Prater <b>TEAM</b>	0/0 <b>0/0</b>		0/ 0 <b>0/ 0</b>	1/2 1/2	0/1 <b>0/1</b>
M. Roberts		0/0 0/0 0 0 6	OPPONENTS	0/0		3/3	5/5	0/0
G. Tate		0/0 0/0 0 0 6			43G)	3/ 3	L/ L	U/ U
TEAM		5/5 3/5 0 0 44	M. Prater (55SH, 21G, 44W <b>OPP:</b> (35G, 32G) (45G, 42G,	'36G)	, 100)			
OPPONENTS	9 3 4 2 9	9/9 5/5 0 0 78	2-Pt Conv: TM 0-0 <b>0PP</b> 0-0					

SACKS: D. Kennard 3.0, J. Davis 2.0, E. Ansah 1.0, C. Jones 1.0, E. Harold 1.0, TM 8.0, OPP 2.0 FUM/LOST: M. Stafford 1/1

* PASSING	AT	Г СМР	YDS	CMP%	YDS/ATT	TD	TD%	INT	INT%	LONG	SACK/	LOST	RATING
M. Stafford	99	61	633	61.6	6.4	4	4.0	4	4.0	67	2/	18	76.7
M. Cassel	6	2	14	33.3	2.3	0	0.0	1	16.7	9	0/	0	2.8
TEAM	109	5 63	647	60.0	6.2	4	3.8	5	4.8	67	2/	18	70.6
OPPONENTS	47	34	404	72.3	8.6	4	8.5	1	2.1	41T	8/	68	117.7







		11/1/11		(121A)	1////	Lie Herry	113 4 1111					
		2018	REGULAF			IT LIONS DE WEEK 2)	FENSIVE STATS					
POS.	PLAYER		SOLO	ASST.	TOTAL	. TFL	SACKS/YDS.	QBH	FR	FF	INT./YDS.	PD
LB	Davis, Jarrad		8	2	10	2	2.0/12	3	0	0	0/0	0
LB	Kennard, Devon		7	3	10	3	3.0/29	3	0	0	0/0	0
DB	Diggs, Quandre		8	1	9	0	0.0/0	0	0	0	1/37	3
DL	Hand, Da'Shawn		7	2	9	1	0.0/0	0	0	0	0/0	0
S	Wilson, Tavon		8	1	9	0	0.0/0	0	0	0	0/0	0
LB	Jones, Christian		7	1	8	1	1.0/9	2	0	0	0/0	0
CB	Lawson, Nevin		8	0	8	1	0.0/0	0	0	0	0/0	1
S	Quin, Glover		7	0	7	0	0.0/0	0	0	0	0/0	0
CB	Slay, Darius		6	0	6	0	0.0/0	0	0	0	0/0	0
DT	Jean Francois, Ricky		3	2	5	0	0.0/0	0	0	0	0/0	0
DE	Ansah, Ezekiel		3	1	4	1	1.0/8	1	0	0	0/0	0
DT	Robinson, A'Shawn		2	2	4	0	0.0/0	0	0	0	0/0	0
DE	Hyder Jr., Kerry		3	0	3	0	0.0/0	0	0	0	0/0	0
CB	Tabor, Teez		2	1	3	0	0.0/0	0	0	0	0/0	0
DT	Williams, Sylvester		5	1	3	0	0.0/0	0	0	0	0/0	0
CB	Agnew, Jamal		2	0	2	1	0.0/0	0	0	0	0/0	1
LB	Harold, Eli		2	0	2	1	1.0/10	1	0	0	0/0	0
LB	Flowers, Marquis		0	1	1	0	0.0/0	0	0	0	0/0	0
	TOTALS		85	18	103	11	8.0/68	10	0	0	1/37	5
	2018 REGULAR SEASON LIONS	SPECIAL T	EAMS ST	ATS			DEF	ENSIVE	SCOR	ES		
POS.	PLAYER	TKIS.	ASST	. TOTA	L	INT (1)	(14:53) S.Dar	nold pa	ss sh	ort lef	ft intended f	or
S	Wilson, Tavon	5	1	3			B.Powell INTE	RCEPTE	D by I	Q.Digg	gs at NYJ 37.	
FB	Bellore, Nick	2	0	2		(-)	Q.Diggs for 3	/ yards.	vs. N	KN (NA	/10/18J	
S	Washington, Charles	2	0	2		FR (0)						
Р	Martin, Sam	1	0	1		Safety (0)						
LB	Reeves-Maybin, Jalen	1	0	1			SPECIA	L TEAMS	BIG	PLAYS	3	
CB	Tabor, Teez	1	0	1		FR (0)						
CB	Virgin, Dee	1	0	1								
	TOTALS	10	1	11								

Regular Season defensive and special teams statistics are based on press box statistics.





THE LAST TIME	Three-straight 100+vd games Lions B. Sanders, 107 at Ari 11/1/98, 140 at Phi 11/8/98 and 114 vs. Chi 11/15/98 Opp M. Forte, 116 vs. Chi 10/10/11, F. Gore, 121 vs. SF 10/16/11 and M. Turner, 122 vs. Atl 10/23/11
RUSHING	Chi 11/15/98 - Opp M. Forte. 116 vs. Chi 10/10/11. F. Gore. 121 vs. SF 10/16/11 and
<b>100-149 Yds</b> Lions R. Bush, 117 vs. GB 11/28/ <u>1</u> 3	M. Turner, 122 vs. Atl 10/23/11
Opp M. Breida, 138 at SF 9/16/16	Four-straight 100+yd games Lions B. Sanders, 127 vs. Min 10/25/98, 107 at Ari 11/1/98, 140 at Phi 11/8/98 and 114 vs, Chi 11/15/98 Opp F. Taylor, 183 at Jac 12/6/98, G. Hearst, 198 at SF 12/14/98, J. Anderson, 147 vs. Atl 12/12/98 and P. Holmes, 132 at Bal
<b>150-199 Yds</b> Lions J. Best, 163 vs. Chi 10/10/ <u>1</u> 1	Opp F. Taylor, 183 at Jac 12/6/98, G. Hearst, 198 at SF 12/14/98,
Opp A. Peterson, 171 at Min 11/11/12	J. Anderson, 147 vs. Atl 12/12/98 and P. Holmes, 132 at Bal - 12/27/98
<b>200+ Yds</b> Lions B. <u>Sanders, 2</u> 16 v <u>s</u> . <u>Ind 11/</u> 23/97	RECEIVING
Opp L. McCoy, 217 at Phi 12/8/13  Two 100+yd rushers	100-149 Lions G. Tate, 109, at SF 9/16/18
Lions R. Sims. 153 and D. Russey. 111 at LaRm 9/7/80	Opp M. Wallace, 116 at Bal 12/3/17
Opp R. Grant, 106 and D. Wynn, 106 at GB 12/28/08 Run of 50-74 Yds	150-199 Yds Lions G. Tate, 165 vs. LA 10/16/16
Lions J. Bell. 57 vs. TB 12/7/14	Opp J. Smith-Schuster, 193 vs. Pit 10/29/17
Opp M. Bréida, 66 at SF 9/16/18 <b>Run of 75+ Yds</b>	<b>200-299 Yds</b> Lions M. Jones Jr., 205 at GB 9/25/16
Lions J. Best, 88t vs. Chi 10/10/11 Opp A. Peterson, 75 vs. Min 10/25/15	Opp S. Rice, 201 at Min 11/15/09 <b>300+ Yds</b>
Three Rushing TD	- Lions C. Johnson, 329 vs. Dal 10/27/13
Lions M. Lešhoure, at Jac 11/4/12 Opp B. Wells, at Ari 12/16/12	Opp J. Benton, 303 vs. Cle 11/22/45 <b>Two 100+-yd receivers</b>
Four Rushing TD	- Lions G. Tate, 113 and M. Jones Jr. 107 at GB 11/6/17
Lions B. Sănders, at Min 11/24/91 Opp Never Happened	Opp K. Stills, 103 and M. Colston, 111 vs NO 10/19/14  Three 100+-yd receivers
30-39 Attempts	Lions B. Perriman, 153; H. Moore, 127 and J. Morton, 102 vs. Min 11/23/95
Lions K. Jones, 33 at GB 12/12/04 Opp C. Benson, 36 at Cin 12/6/09	Opp A. Monk. 168: R. Sanders. 132 and G. Clark. 132 vs. Was
<b>40+ Attempts</b> Lions B. Sanders, 40 at Dal 9/19/94 (OT)	- '' 11/4/1990 (0†) 100+ Yds in One Quarter
Opp Never Happened	Lions G. Tate, 100 vs NO 10/19/14
<b>200-299 Yds Team Rushing</b> Lions 241, vs. GB 11/28/ <u>13</u>	Opp A. Brown, 105 at Pit 11/17/13 100+ Yds in One Half
Opp 222, at. Chi 11/19/17	Lions G. Tate, 111 vs. LA 10/16/16 - Opp M. Wallace, 116 at Bal 12/3/17
300+ Yds Team Rushing Lions 330, at LaRm 9/7/80	Back-to-Back 100+yd games
Opp 308, at Bal 12/13/09 40+ Team Rushing Attempts	Back-to-Back 100+yd games Lions M. Jones Jr., 128 vs. Pit 10/29/17 and 107 at GB 11/6/17 Opp K. Britt, 136 vs. LA 10/16/16 and J. Crowder, 108 vs. Was 10/23/16
Lions 43, vs. GB 11/28/13	Back-to-Back 150+-yd games Lions G. Tate, 154 vs. NO 10/19/14 and 151 at Atl 10/26/14 Opp S. Largent, 261 vs. Sea 10/18/87 and W. Stanley, 150 vs. GB 10/25/87
Opp 41, vs. Min 11/23/17 100+ Yds in One Quarter	_ Opp S. Largent, 261 vs. Sea 10/18/87 and W. Stanley, 150 vs. GB 10/25/87
Lions J. Best, 100 at Chi 10/10/11 Opp L. McCoy, 148 at Phi 12/8/13	Three-straight 100+yd games Lions G. Tate, 154 vs NO 10/19/14, 151 at Atl 10/26/14 and 109 vs. Mia 11/9/14 Opp A. Jeffery, 114 at Chi 11/10/13; A. Brown, 147 at Pit 11/17/13 and T. Underwood, 108 vs. 18 11/24/13
100+ Yds in One Half	10073 b. 1007.10
Lions R. Bush, 112 vs. Chi 9/29/13 Opp T. Gurley, 127 at St 12/13/15	and T. Underwood, 108 vs. TB 11/24/13
Back-to-Back 100+-yd games Lions B. Sanders, 140 at Phi 11/8/98 and 114 vs. Chi 11/15/98 Opp E. Lacy 103 at GB 9/25/16 and J. Howard 111 at Chi 10/2/16	Four-Straight 100+yd games Lions C, Johnson, 171 vs. Ind 12/2/12, 118 at GB 12/9/12, 121 at Ari 12/16/12 and 225 vs. Atl 12/22/12 Opp A. Jeffery, 107 vs. Chi 9/29/13; J. Jones, 127 at GB 10/6/13; J. Gordon, 126 at Cle 10/13/13 and A. Green, 155 vs. Cin
Opp E. Lacy 103 at GB 9/25/16 and J. Howard 111 at Chi 10/2/16	12/16/12 and 225 vs. Att 12/22/12 - OppA. Jeffery, 107 vs. Chi 9/29/13; J. Jones, 127 a <u>t G</u> B 10/6/13;
Back-to-Back 150+-yd games Lions K. Jones, 196 vs. Ari 12/5/04 and 156 at GB 12/12/04	' J. Gordoń, 126 at Cle 10/13/13 and A. Green, 155 vs. Čin 10/20/13
Opp F. Taylor, 183 at Jac 12/6/98 and G. Hearst, 198 at SF 12/14/98	-,,





50-74 yd Reception Five Interceptions Lions ..... G. Tate, 67 at SF 9/16/18 Opp....... P. Garcon, 57, at SF 9/16/18 Lions..... M. Stafford, at Sea 11/8/09 Opp...... T. Kramer, vs. Min 9/28/80 75+ vd Reception Six Interceptions Lions ..... C. Johnson, 79t at Pit 11/17/13 Opp....... J. Smith-Schuster, 97t vs Pit 10/29/17 Lions..... B. Layne, at Cle 12/26/54 (NFL Championship) Opp....... J. Zorn, at Sea 10/24/76 10+ Receptions Seven+ Interceptions Lions ..... E. Ebron, 10 at TB 12/10/17 Opp...... D. Baldwin, 11 at Sea 1/7/17 Lions..... T. Detmer, 7 at Cle 9/23/01 Opp....... Never Happened TD off a Halfback Pass Three TD Receptions Lions ..... C. Johnson, vs. Phi 11/26/15 Opp...... J. Nelson, at GB 1/1/12 Lions..... J. Jones to G. Danielson, 22t vs. Phi 11/4/84 Opp...... D. Bryant to J. Witten, 10t at Dal 12/26/16 Four TD Receptions TD off Flea Flicker Lions ..... C. Box, at BalC 12/3/50 Opp....... P. Warfield, at Mia 12/15/73 11/24/94 D. Krieg to H. Moore (handoff to B. Sanders), 51t vs. Buf COMBINED YARDS AND TOUCHDOWNS **PASSING** 100+-yd Rusher, 100+-yd Receiver Lions ..... R. Bush 117 (rush), C. Johnson 101 (rec) vs. GB 11/28/13 Opp....... T. Rawls 161 (rush), D. Baldwin 104 (rec) at Sea 1/7/17 40-49 Attempts Lions ..... M. Stafford, 44 at TB 12/10/17 Opp....... A. Dalton, 41 at Cin 12/24/17 Single 100+-yd Rusher, 100+-yd Receiver Lions..... B. Sims, 119 (rush) and 103 (rec) at LARm 9/19/82 Opp....... B. Westbrook, 110 (rush) and 111 (rec) at Phi 9/23/07 50-59 Attempts Lions ..... M. Stafford, 53, at SF 9/16/18 Opp....... D. Brees, 52 at NO 12/21/15 Led Team in Both Rushing and Receiving Yards Lions..... T. Riddick, 13 (rush) and 70 (rec) vs. Jax 11/20/16 Opp....... C. Ivory, 39 (rush) and 75 (rec) vs. Jax 11/20/16 60+ Attempts Lions ..... M. Stafford, 61 vs. Hou 11/22/12 Opp...... A. Rodgers, 61 at GB 11/15/15 300+-yard Passer, 100+-yd Rusher, 100+-yd Receiver Lions..... M. Stafford 330 (pass), R. Bush 117 (rush), C. Johnson 101 30-39 Completions (rec) vs. GB 11/28/13
Opp...... B. Hoyer 302 (pass), J. Howard 111 (rush), E. Royal 111 (rec) at Chi 10/2/16 Lions ..... M. Stafford, 34 at SF 9/16/18 Opp....... M. Trubisky, 31 vs. Chi 12/16/17 40+ Completions Lions ..... Never Happened Opp...... Never Happened 3+ Total Touchdowns Lions ..... C. Johnson (3 rec), vs. Phi 11/26/15 Opp ...... D. Bryant (2 rec, 1 pass), at Dal 12/26/16 300-399 Yds Lions ..... M. Stafford, 347 at SF 9/16/18 Opp....... M. Trubisky, 314 vs. Chi 12/16/17 DEFENSE Shutout Back-to-back 300+yd games Lions..... M. Stafford, 423 vs. Pit 10/29/17 and 361 at GB 11/6/17 Opp....... C. Keenum, 321 vs. LA 10/16/16 and K. Cousins, 301 vs. Was Lions..... at TB 9/29/96 Opp...... at GB 10/18/09 Safety 10/23/16 Lions..... D. Taylor tackle in the end zone, vs. Ten 11/22/15 400-499 Yds Opp....... M. Stafford intentional grounding in the end zone, at GB Lions ..... M. Stafford. 423 vs. Pit 10/29/17 12/28/14 Opp...... P. Rivers, 404 at SD 9/13/15 Fumble Recovered In End Zone for TD Lions..... S. Tulloch, vs. Min 12/11/11 (Vikings QB C. Ponder fumble) Opp....... K. Vaccaro, at Min 10/15/17 (Lions QB M. Stafford fumble) 500+ Vds Lions ..... M. Stafford, 520 at GB 1/1/12 Opp...... Never Happened Fumble Return TD Three TD Passes Lions..... D. Hayden, 27 at. Chi 11/19/17 Lions ..... M. Stafford, at SF 9/16/18 Opp...... K. Vaccaro, O at. NO 11/28/13 Opp...... C. Newton, vs. Car 10/8/17 Interception Return TD Four TD Passes Lions...... Q. Diggs, 37 vs. NYJ 9/10/18 Lions ..... M. Stafford, vs. Ari 9/10/17 Opp...... E. Weddle, 45 at Bal 12/3/17 Opp...... A. Rodgers, vs. GB 1/1/17 70+ vd Interception Return Five+ TD Passes Lions.... J. Thedigbo, 70 vs MIA 11/9/14 Lions ..... M. Stafford, 5 vs. Phi 11/26/15 Opp...... J. Bethel, 82 vs. Ari 9/10/17 Opp...... M. Flynn, 6 at GB 1/1/12





T T	F0 F0   F'     0
Two Interceptions	50-59 yd Field Goal
Lions D. Slay, 2 vs. Chi 12/16/17 Opp R. Johnson, 2 vs. Ari 10/11/15	Lions M. Prater, 50 vs. Min 11/23/17 Opp R. Bullock, 51 at Cin 12/24/17
Three Interceptions	60+ Yd Field Goal
Lions K. Shultz, at Chi 9/24/00	Lions Never Happened
Opp B. Williams, at Min 11/23/03	Öpp J. Tucker, 61 vs. Bal 12/16/13
Four Interceptions	Kicked Game-Winning FG (4th quarter/OT)
Lions D. Doll. vs. ChiC 10/23/49	Lions M. Prater. 46 Yds at TB 12/10/17
Opp B. Dillon, vs. GB 11/26/53	Opp D. Carpenter, 58 Yds vs. BUF 10/5/14
Three Sacks	Blocked Field Goal
Lions E. Ansah, 3.0 vs. GB 12/31/17 Opp A. Donald, 3.0 at Stl 12/13/15	Lions J. Ledbetter (K. Forbath kick), vs. Min 11/23/17 Opp J. Ratliff (M. Prater kick), at Chi 12/21/14
Four Sacks	Blocked FG Return TD
Lions K. Ferguson, 4.0 at Phi 11/16/86	Linns S Rogers block (P Edinger kick) R Walker 92t at Chi 9/12/04
Opp K. Williams, 4.0 at Min 10/12/08	Lions S. Rogers block (P. Edinger kick), B. Walker 92t at Chi 9/12/04 Opp H. Ford block (J. Hanson kick), D. Mitchell 69t vs. Ten 10/21/01
Five+ Sacks	TD off Fake FG
Lions W. Gay, 5.5 at TB 9/4/83	Lions J. Reed to Ed O'Neil, 32t vs. Atl 9/19/76
Opp Never Happened	Opp J. Brown to D. Fells, 36t vs. StL 11/1/09
Five+ Sacks by Team Lions 6, at SF 9/16/18	Missed PAT (not blocked)
Cloris 6, at 5F 9/16/18 Opp 5, at NO 10/15/17	Lions M. Prater, at Bal 12/3/17 Opp S. Hauschka at Sea 1/7/17
Less than 25 rushing yards	Blocked PAT
Lions 14, vs. Jax, 11/20/16	Lions A. Robinson (K. Forbath kick), vs. Min 11/23/17
Opp 20, at Min, 9/25/11	Opp S. Marks (M. Prater kick), vs. Jax 11/20/16
Less than 50 rushing yards	Punted 10+ times
Lions 49 at Sea 1/7/17	Lions J. Jett, 11 at Car 9/15/02
Opp 43 vs. Chi 12/16/17	Opp F. Filipovic, 10 vs. Dal 11/3/02
Less than 50 net passing yards Lions 35, at 6B 12/12/04	15+ Punts Combined
Opp 43, at Min 12/14/97	Lions S. Martin, 7-297 (42.4)at GB 11/15/15 Opp T. Masthay, 9-372 (41.3) at GB 11/15/15
Less than 100 net passing yards	60-69 yd Punt
Lions 96. vs. GB 12/12/10	Lions S. Martin. 60 at Cin 12/24/17
Opp 97, at Ari 12/16/12	Opp T. Morstead, 67 at NO 10/15/17
Less than 150 yards net offense	70+ yd Punt
Lions 149, at GB 10/18/09 Opp 126, vs. GB 11/28/13	Lions S. Martin, 71 vs. TB 12/7/14 Opp J. Ryan, 70 at Sea 10/5/15
Forced four turnovers	Zero Punts
Lions vs. GB 12/31/17	Lions at GB 11/6/17
Opp at NO 10/15/17	Opp vs. NO 12/21/08
Forced five+ turnovers	Blocked Punt
Lions 5, at TB 12/10/17	Lions B. Copeland (B. Wing punt), at NYG 12/18/16 Opp D. Gorrer (S. Martin punt), vs. TB 11/24/13
Opp 6, vs. Ari10/10/15 <b>SPECIAL TEAMS</b>	Blocked Punt Return TD
	Lions B. Blades (P. McJulien punt), 7t vs. GB 11/1/92
Four Field Goals Lions M. Prater, vs. Atl 9/24/17	Opp T. Jacobs block (N. Harris punt), W. Harris 13t vs. Was 11/7/04
Opp R. Bullock, at Cin 12/24/17	Successful Fake Punt
Five Field Goals	Lions Direct snap to I. Abdul-Quddus SF 12/27/15
Lions M. Prater, vs. Pit 10/29/17	Opp C. Mohr pass to B. Finneran at ATL 10/10/2004
Opp M. Walsh,vs. Min 10/25/15	Failed Fake Punt - Lions S. Martin pass to I. Abdul-Quddus vs. Mia 11/9/14 Opp M. Dodge fumbles at NYG 10/17/2010
Six Field Goals Lions J. Hanson, vs. Min 10/17/99	Opp M. Dodge fumbles at NYG 10/17/2010
Opp J. Tucker, vs. Bal 12/16/13	Punt Return TD
oppinimi or radical, sor but 11/11/11	Lions J. Agnew, 74t at NO 10/15/17
	Opp M. Hyde, 55t at GB 12/28/14





Dunk Dakuwa ED CD Vda	Liona Never Hennand
<b>Punt Return 50-69 Yds</b> Lions J. Ross, 50 vs. NYG 12/22/13	Lions Never Happened Opp 65, at LaRm 10/29/50
Opp M. Hyde, 55 at GB 12/28/14	Overtime Win
Punt Return 70-89 Yds	Lions at Min 11/6/16
Lions J. Agnew, 74t at NO 10/15/17	Opp vs. NYG 12/22/13
Opp M. Sherels, 77t vs. Min 9/30/12	Tie Game
Punt Return 90+ Yds	- 24-24 (OT) vs. Phi 11/4/84
Lions D. Howard, 95t at NO 9/3/00	Zero Points Scored in First Half
Opp B. McCann, 97t at Dal 11/21/10	Lions at Bal 12/3/17
Kickoff Return TD	Орр at Chi 1/3/16
Lions J. Ross, 98t at Phi 12/8/13	Scoreless First Half
Opp P. Harvin, 105t vs. Min 9/30/12	_ vs. GB 12/12/10
Kickoff Return 50-69 Yds	Scoreless Game
Lions S. Logan, 60 vs. Chi 12/5/10 Opp K. Davis, 50 at KC 11/1/15	vs. NYG 11/7/43
Kickoff Return 70-89 Yds	Zero Touchdowns Scored Lions vs. Pit 10/29/17
Lions A. Brown, 87 at NO 9/13/09	Opp vs. Pit 10/23/11 Opp vs. Bal 12/16/13
Opp D. Amendola, 81 at NE 11/23/14	Zero Turnovers
Kickoff Return 90+ Yds	Lions vs. GB 12/31/17
Lions A.Abdullah, 104 at GB 11/15/15	Opp at SF 9/18/2018
Opp P. Harvin, 104 vs. Min 9/30/12	Zero Penalties
Kickoff Return TD to Start a Game	Lions at Chi 10/1/72
Lions E. Drummond, 92t at Min 11/21/04	Opp vs. Chi 11/28/91
Opp P. Harvin, 105t vs. Min 9/30/12	Zero Sacks Allowed
Two Total Kick Return TDs Lions J. Ross (1 PR, 1 KR), at Phi 12/8/13	Lions at TB 12/10/17
Opp Never Happened	Opp at Bal 12/3/17
Successful Onside Kick	TD on First Offensive Play
Lions S. Martin kick illegally touched by D. Carey, at Chi 10/2/16	Lions A. Hakim 64-yd páss from J. Harrington, at GB 11/10/02 Opp A. Peterson 78-yd run, vs. Min 9/8/13
Opp M. Crosby kick rečovered by J. Whitehead, vs. GB 12/31/17	TD on Opening Drive
Failed Onside Kick Attempt	Lions M. Jones Jr. 25-yd pass from M. Stafford at GB 11/6/17
Lions S. Martin kick recovered by R. Rodgers, vs. GB 1/1/17	Opp K. Rudolph 1-yd pass from C. Keenum vs. Min. 11/23/17
Opp T. Morstead kick recovered by C. Jöhnson, at NO 12/21/15	TD on Opening Drive of Second Half
TEAM	Lions E. Ebron 8-vd pass from M. Stafford vs. Chi 12/16/17
Won Game by 20+ Points	Opp G. Celek 11-yard pass from G. Garoppolo at SF 12/16/18
Lions 35-11, vs. GB 12/31/17	TD on Offense, Defense and Special Teams in Same Game
Opp 48-17 vs. NYJ 9/10/18	Lions at NO 10/15/17 (3 Pass, INT Ret, Punt Ret) Opp at Ten 9/23/12 (2 Pass, INT Ret, Fum Ret, Kick Ret)
<b>Won Game after trailing by 14+ points in 4th quarter</b> Lions 30-27 (17-0 in 40), at Min 10/31/93 Opp 26-17 (23-0 in 40), at Min 10/8/06	Successful Two-Point Conversion
Opp 26-17 (23-0 in 40), at Min 10/8/06	Lions M.Stafford pass from G. Tate, vs. GB <u>12/3</u> 1/17
Scored 20+ Points in One Quarter	Opp D. Adams pass from A. Rodgers, vs. GB 1/1/17
Lions 21 at Chi 11/19/17 Opp 31 vs. NYJ 9/10/18	Failed Two-Point Conversion Attempt
Upp 31 vs. NYJ 9/1U/18	Lions M. Stafford pass failed, vs. Ari 9/10/17 Opp M. Mariota sacked, vs. Ten 9/18/16
Scored 30+ Points in One Half	Upp M. Mariota šacked, vs. 1en 9/18/16
Lions 30, vs. Chi 9/29/13 Opp 31, vs NYJ 9/10/18	400-499 Yds Net Offense Lions 427, at SF 9/16/18
Scored 40-49 Points	
Scored 40-49 Points Lions 45, vs. Phi 11/26/15	500-599 Yds Net Offense
Opp 48, vs NYJ 9/10/18	Lions 546. vs. Chi 10/18/15
Scored 50-59 Points	- Opp 501, vs. Hou 11/22/12
Lions 55, vs. Chi 11/27/97	600+ Yds Total Net Offense
Opp 52, at NO 10/15/17	Lions 623, vs. Dal 10/27/13 - Opp 676, vs. Was 11/4/90
Scored 60+ Points	20-24 First Downs
	CUTCH FIISL DOWNS





Lions ..... 21, at TB 12/10/17 Opp...... 23, at SF 9/16/18

25+ First Downs

Lions ..... 25, at SF 9/16/18 Opp....... 28, at Cin 12/24/17

Four Consecutive Wins 11/6/16; 26-19 vs. Jax 11/20/16; 16-13 vs. Min 11/24/16; 28-13 at NO 12/4/16; 20-17 vs. Chi 12/11/16

Five Consecutive Wins

22-16 at Min 11/6/16; 26-19 vs. Jax 11/20/16; 16-13 vs. Min 11/24/16; 28-13 at NO 12/4/16; 20-17 vs. Chi 12/11/16

**Six Consecutive Wins** 24-17 at Chi 11/19/95; 44-38 vs. Min 11/23/95; 27-7 vs. Chi 12/4/95; 24-17 at Hou 12/10/95; 44-0 vs. Jac 12/17/95; 37-10 at TB 12/23/95

Seven Consecutive Wins 27-24 vs. TB 11/12/95; 24-17 at Chi 11/19/95; 44-38 vs. Min 11/23/95; 27-7 vs. Chi 12/4/95; 24-17 at Hou 12/10/95; 44-0 vs. Jac 12/17/95; 37-10 at TB 12/23/95

Eight Consecutive Wins 3-0 at GB 10/7/34; 10-0 at Phi 10/14/34; 24-0 vs. Bos 10/17/34; 28-0 vs. BKN 10/22/34; 38-0 at StL 10/28/34; 40-7 vs. Pit 11/4/34; 17-13 vs. ChiC 11/11/34; 40-7 vs. StL 11/18/34

Nine Consecutive Wins 7-3 vs. GB 12/12/10; 23-20 (OT) at TB 12/19/10; 34-27 at Mia 12/26/10; 20-13 vs. Min 1/2/10; 27-20 at TB 9/11/11; 48-3 vs. KC 9/18/11; 26-23 (OT) at Min 9/25/11; 34-30 at Dal 10/2/11; 24-13 vs. Chi 10/10/11

9-0 vs. NY 9/23/34; 6-0 at ChiC 9/30/34; 3-0 at GB 10/7/34; 10-0 at Phi 10/14/34; 24-0 vs. Bos 10/17/34; 28-0 vs. BKN 10/22/34; 38-0 at Cin-StL 10/28/34; 40-7 vs. Pit 11/4/34; 17-13 vs. ChiC 11/11/34; 40-7 vs. StL 11/18/34





# **2018 INDIVIDUAL SINGLE-GAME HIGHS**

Passes Completed   34		441.116	STOCOLANDAR SE		
Passes Completed   34				INGLE-GAME HIGHS	
Passing Yards   347   Matthew Stafford   at 49ers   97    Touchdown Passes   3   Matthew Stafford   at 49ers   97    Pass Receptions   9   Theo Riddick   at 49ers   97    Receiving Yards   114   Kenny Golladay   vs. Jets   97    Touchdown Receptions   1   Golden Tate   vs. Jets   97    Touchdown Receptions   1   Golden Tate   vs. Jets   97    Kenny Golladay   at 49ers   97    Marvin Jones Jr.   at 49ers   97    Marvin Jones Jr.   at 49ers   97    Michael Roberts   at 49ers   97    Rushing Yards   43   Kerryon Johnson   at 49ers   97    Rushing Attempts   8   LeGarrette Blount   at 49ers   97    Rushing Attempts   18   Golden Tate   at 49ers   97    Yards From Scrimmage   118   Golden Tate   at 49ers   97    Yards From Scrimmage   118   Golden Tate   at 49ers   97    Interceptions Made   1   Quandre Diggs   vs. Jets   97    Interceptions Made   1   Quandre Diggs   vs. Jets   97    Intr Return Yards   37   Quandre Diggs   vs. Jets   97    Sacks   2.0   Jarrad Davis   at 49ers   97    Sacks   2.0   Jarrad Davis   at 49ers   97    Punts   5   Sam Martin   at 49ers   97    Punt Returns   4   Jamal Agnew   at 49ers   97    Punt Returns   4   Jamal Agnew   at 49ers   97    Kickoff Return Yards   114   Jamal Agnew   at 49ers   97    Kickoff Return Yards   144   Jamal Agnew   at 49ers   97    Kickoff Return Yards   144   Jamal Agnew   at 49ers   97    Kickoff Return Yards   144   Jamal Agnew   at 49ers   97    Kickoff Return Scrimmage   2   Matt Prater   vs. Jets   97    Run From Scrimmage   2   Kerryon Johnson   at 49ers   97    Pass Reception   67   Golden Tate   at 49ers   97    Pass Reception   67	Passes Attempted	53	Matthew Stafford	at 49ers	9/16
Touchdown Passes   3   Matthew Stafford   at 49ers   9	Passes Completed	34	Matthew Stafford	at 49ers	9/16
Pass Receptions	Passing Yards		Matthew Stafford	at 49ers	9/16
Receiving Yards	Touchdown Passes		Matthew Stafford	at 49ers	9/16
Touchdown Receptions	Pass Receptions	9	Theo Riddick	at 49ers	9/16
Kenny Golladay	Receiving Yards	114	Kenny Golladay	vs. Jets	9/10
Marvin Jones Jr.	Touchdown Receptions	1	Golden Tate	vs. Jets	9/10
Michael Roberts			Kenny Golladay	at 49ers	9/16
Rushing Yards			Marvin Jones Jr.	at 49ers	9/16
Rushing Attempts         8         LeGarrette Blount         at 49ers         97           Yards From Scrimmage         118         Golden Tate         at 49ers         97           Combined Net Yards         155         Jamal Agnew         at 49ers         97           Interceptions Made         1         Quandre Diggs         vs. Jets         97           INT Return Yards         37         Quandre Diggs         vs. Jets         97           Sacks         2.0         Jarrad Davis         at 49ers         97           Devon Kennard         at 49ers         97           Punts         5         Sam Martin         at 49ers         97           Punt Returns         4         Jamal Agnew         at 49ers         97           Punt Return Yards         11         Jamal Agnew         at 49ers         97           Kickoff Return         5         Jamal Agnew         at 49ers         97           Kickoff Return Yards         144         Jamal Agnew         at 49ers         97           Kickoff Return Yards         144         Jamal Agnew         at 49ers         97           Kickoff Return Yards         144         Jamal Agnew         at 49ers         97 <th< th=""><th></th><th></th><th>Michael Roberts</th><th>at 49ers</th><th>9/16</th></th<>			Michael Roberts	at 49ers	9/16
Kerryon Johnson					9/16
Vards From Scrimmage         118         Golden Tate         at 49ers         9/1           Combined Net Yards         155         Jamal Agnew         at 49ers         9/1           Interceptions Made         1         Quandre Diggs         vs. Jets         9/1           INT Return Yards         37         Quandre Diggs         vs. Jets         9/1           Sacks         2.0         Jarrad Davis         at 49ers         9/1           Punts         5         Sam Martin         at 49ers         9/1           Punt Returns         4         Jamal Agnew         at 49ers         9/1           Punt Return Yards         11         Jamal Agnew         at 49ers         9/1           Kickoff Return Yards         144         Jamal Agnew         at 49ers         9/1           Kickoff Return Yards         144         Jamal Agnew         at 49ers         9/1           Field Goals Attempted         3         Matt Prater         vs. Jets         9/1           Field Goals Made         2         Matt Prater         at 49ers         9/1           Colls REGULAR SEASON DETROIT LIONS LONGEST PLAYS         Pass Reception         67         Golden Tate         at 49ers         9/1	Rushing Attempts	8	LeGarrette Blount		9/16
Combined Net Yards         155         Jamal Agnew         at 49ers         9/3           Interceptions Made         1         Quandre Diggs         vs. Jets         9/3           INT Return Yards         37         Quandre Diggs         vs. Jets         9/3           Sacks         2.0         Jarrad Davis         at 49ers         9/3           Devon Kennard         at 49ers         9/3           Punts         5         Sam Martin         at 49ers         9/3           Punt Returns         4         Jamal Agnew         at 49ers         9/3           Punt Return Yards         11         Jamal Agnew         at 49ers         9/3           Kickoff Returns         5         Jamal Agnew         at 49ers         9/3           Kickoff Return Yards         144         Jamal Agnew         at 49ers         9/3           Kickoff Return Yards         144         Jamal Agnew         at 49ers         9/3           Field Goals Attempted         3         Matt Prater         vs. Jets         9/3           Field Goals Made         2         Matt Prater         at 49ers         9/3           Colla REGULAR SEASON DETROIT LIONS LONGEST PLAYS           Run From Scrimmage         21					9/16
Interceptions Made		118			9/16
INT Return Yards		155		at 49ers	9/16
Sacks         2.0         Jarrad Davis         at 49ers         9/3           Punts         5         Sam Martin         at 49ers         9/3           Punt Returns         4         Jamal Agnew         at 49ers         9/3           Punt Return Yards         11         Jamal Agnew         at 49ers         9/3           Kickoff Returns         5         Jamal Agnew         at 49ers         9/3           Kickoff Return Yards         144         Jamal Agnew         at 49ers         9/3           Field Goals Attempted         3         Matt Prater         vs. Jets         9/3           Field Goals Made         2         Matt Prater         at 49ers         9/3           Colls REGULAR SEASON DETROIT LIONS LONGEST PLAYS         Pass Reception         67         Golden Tate         at 49ers         9/3				vs. Jets	9/10
Devon Kennard   at 49ers   9/3   Punts   5   Sam Martin   at 49ers   9/3   Punt Returns   4   Jamal Agnew   at 49ers   9/3   Punt Return Yards   11   Jamal Agnew   at 49ers   9/3   Kickoff Returns   5   Jamal Agnew   at 49ers   9/3   Kickoff Return Yards   144   Jamal Agnew   at 49ers   9/3   Kickoff Return Yards   144   Jamal Agnew   at 49ers   9/3   Field Goals Attempted   3   Matt Prater   vs. Jets   9/3   Field Goals Made   2   Matt Prater   at 49ers   9/3   Field Goals Made   2   Matt Prater   at 49ers   9/3   Run From Scrimmage   21   Kerryon Johnson   at 49ers   9/3   Pass Reception   67   Golden Tate   at 49ers   9/3	INT Return Yards				9/10
Punts         5         Sam Martin         at 49ers         9/3           Punt Returns         4         Jamal Agnew         at 49ers         9/3           Punt Return Yards         11         Jamal Agnew         at 49ers         9/3           Kickoff Returns         5         Jamal Agnew         at 49ers         9/3           Kickoff Return Yards         144         Jamal Agnew         at 49ers         9/3           Field Goals Attempted         3         Matt Prater         vs. Jets         9/3           Field Goals Made         2         Matt Prater         at 49ers         9/3           2018 REGULAR SEASON DETROIT LIONS LONGEST PLAYS           Run From Scrimmage         21         Kerryon Johnson         at 49ers         9/3           Pass Reception         67         Golden Tate         at 49ers         9/3	Sacks	2.0	Jarrad Davis		9/16
Punt Returns         4         Jamal Agnew         at 49ers         9/3           Punt Return Yards         11         Jamal Agnew         at 49ers         9/3           Kickoff Returns         5         Jamal Agnew         at 49ers         9/3           Kickoff Return Yards         144         Jamal Agnew         at 49ers         9/3           Field Goals Attempted         3         Matt Prater         vs. Jets         9/3           Field Goals Made         2         Matt Prater         at 49ers         9/3           2018 REGULAR SEASON DETROIT LIONS LONGEST PLAYS           Run From Scrimmage         21         Kerryon Johnson         at 49ers         9/3           Pass Reception         67         Golden Tate         at 49ers         9/3			Boton nonnara		9/16
Punt Return Yards     11     Jamal Agnew     at 49ers     9/3       Kickoff Returns     5     Jamal Agnew     at 49ers     9/3       Kickoff Return Yards     144     Jamal Agnew     at 49ers     9/3       Field Goals Attempted     3     Matt Prater     vs. Jets     9/3       Field Goals Made     2     Matt Prater     at 49ers     9/3       2018 REGULAR SEASON DETROIT LIONS LONGEST PLAYS       Run From Scrimmage     21     Kerryon Johnson     at 49ers     9/3       Pass Reception     67     Golden Tate     at 49ers     9/3			Sam Martin	== :==:=	9/16
Kickoff Returns 5 Jamal Agnew at 49ers 9/3 Kickoff Return Yards 144 Jamal Agnew at 49ers 9/3 Field Goals Attempted 3 Matt Prater vs. Jets 9/3 Field Goals Made 2 Matt Prater at 49ers 9/3  2018 REGULAR SEASON DETROIT LIONS LONGEST PLAYS  Run From Scrimmage 21 Kerryon Johnson at 49ers 9/3 Pass Reception 67 Golden Tate at 49ers 9/3					9/16
Kickoff Return Yards 144 Jamal Agnew at 49ers 9/3 Field Goals Attempted 3 Matt Prater vs. Jets 9/3 Field Goals Made 2 Matt Prater at 49ers 9/3  2018 REGULAR SEASON DETROIT LIONS LONGEST PLAYS  Run From Scrimmage 21 Kerryon Johnson at 49ers 9/3 Pass Reception 67 Golden Tate at 49ers 9/3					9/16
Field Goals Attempted     3     Matt Prater     vs. Jets     9/3       Field Goals Made     2     Matt Prater     at 49ers     9/3       2018 REGULAR SEASON DETROIT LIONS LONGEST PLAYS       Run From Scrimmage     21     Kerryon Johnson     at 49ers     9/3       Pass Reception     67     Golden Tate     at 49ers     9/3	Kickoff Returns		Jamal Agnew		9/16
Field Goals Made 2 Matt Prater at 49ers 9/3  2018 REGULAR SEASON DETROIT LIONS LONGEST PLAYS  Run From Scrimmage 21 Kerryon Johnson at 49ers 9/3  Pass Reception 67 Golden Tate at 49ers 9/3	Kickoff Return Yards	144	Jamal Agnew	at 49ers	9/16
2018 REGULAR SEASON DETROIT LIONS LONGEST PLAYSRun From Scrimmage21Kerryon Johnsonat 49ers9/3Pass Reception67Golden Tateat 49ers9/3	•		Matt Prater		9/10
Run From Scrimmage21Kerryon Johnsonat 49ers9/1Pass Reception67Golden Tateat 49ers9/1	Field Goals Made	_			9/16
Pass Reception67Golden Tateat 49ers9/3					
					9/16
Touchdown Recention 30 Kenny Golladay at 49ers 9/1		67	Golden Tate	at 49ers	9/16
	Touchdown Reception	30	Kenny Golladay	at 49ers	9/16
					9/10
	Punt Return	•			9/16
			Jamal Agnew	at 49ers	9/16
·	Punt	55	Sam Martin	vs. Jets	9/10
Field Goal 43 Matt Prater at 49ers 9/3	Field Goal	43	Matt Prater	at 49ers	9/16





# 2018 OPPONENTS INDIVIDUAL SINGLE-GAME HIGHS

	14 41.1111	A COLORA NOVALLA SELLA		
		AR SEASON OPPONENTS INDIVIDUAL		
Passes Attempted	26	Jimmy Garoppolo	at 49ers	9/16
Passes Completed	18	Jimmy Garoppolo	at 49ers	9/16
Passing Yards	206	Jimmy Garoppolo	at 49ers	9/16
Touchdown Passes	2	Sam Darnold	vs. Jets	9/10
		Jimmy Garoppolo	at 49ers	9/16
Pass Receptions	6	Quincy Enunwa	vs. Jets	9/10
Receiving Yards	63	Quincy Enunwa	vs. Jets	9/10
Touchdown Receptions	1	Robby Anderson	vs. Jets	9/10
		Quincy Enunwa	vs. Jets	9/10
		Kendrick Bourne	at 49ers	9/16
		Garrett Celek	at 49ers	9/16
Rushing Yards	138	Matt Breida	at 49ers	9/16
Rushing Attempts	14	Alfred Morris	at 49ers	9/16
Rushing Touchdowns	5	Isaiah Crowell	vs. Jets	9/10
Yards From Scrimmage	159	Matt Breida	at 49ers	9/16
Combined Net Yards	184	Andre Roberts	vs. Jets	9/10
Interceptions Made	5	Darron Lee	vs. Jets	9/10
INT Return Yards	57	Darron Lee	vs. Jets	9/10
Sacks	1.0	DeForest Buckner	at 49ers	9/16
		Elijah Lee	at 49ers	9/16
Punts	5	Bradley Pinion	at 49ers	9/16
Punt Returns	3	Andre Roberts	vs. Jets	9/10
Punt Return Yards	137	Andre Roberts	vs. Jets	9/10
Kickoff Returns	4	D.J. Reed Jr.	at 49ers	9/16
Kickoff Return Yards	159	D.J. Reed Jr.	at 49ers	9/16
Field Goals Attempted	3	Robbie Gould	at 49ers	9/16
Field Goals Made	3	Robbie Gould	at 49ers	9/16
		18 REGULAR SEASON OPPONENTS LON		
Run From Scrimmage	66	Matt Breida	at 49ers	9/16
Touchdown Run	66	Matt Breida	at 49ers	9/16
Pass Reception	41	Robby Anderson	vs. Jets	9/10
Touchdown Reception	41	Robby Anderson	vs. Jets	9/10
Interception Return	38	Jamal Adams	vs. Jets	9/10
Punt Return	78	Andre Roberts	vs. Jets	9/10
Kickoff Return	90	D.J. Reed Jr.	at 49ers	9/16
Punt	59	Bradley Pinion	at 49ers	9/16
Field Goal	45	Robbie Gould	at 49ers	9/16







		7///		- ( ( (	// IA	.\///	W. ( ) ( )	6	72.3	1111						
			2018 R	EGULAR	SEASO	N LION	GAME	BY-GAN	ME OFF	ENSE						
	09/10	09/16	09/23	09/30	10/07	10/21	10/28	11/04	11/11	11/18	11/22	12/02	12/09	12/16	12/23	12/30
	NYJ	@ SF	NE	@ DAL	GB	@ MIA	SEA	@ MIN	@ CHI	CAR	CHI	LAR	@ ARI	@ BUF	MIN	@ GB
FIRST DOWNS																
Total	20	25														
Rushing	2	5														
Passing	15	17														
Penalty	3	3														
THIRD DOWNS	_	_														
Attempts	13	16														
Converted	3	7														
Percentage	23.1%	43.8%														
TOT. OFFENSE	201170	10.070														
Net Yards	339	427														
Plays	67	73														
Avg./Play	5.1	5.8														
RUSHING	0.1	0.0														
Net Yards	39	98														
Rush. Att.	15	18														
Avg./Att.	2.6	5.4														
	L.U	J. <del>4</del>														
PASSING	200	220														
Net Yards	300	329 53														
Attempts	52	34														
Completions	29															
Intercepted Gross Yards	5	0														
	300	347 2.0														
Sacked	0.0															
Yards Lost	0	18														
ADVANCES	15	10														
Rushes	15	18														
Completions	29	34														
Totals	44	52														
PENALTIES		10														
Number	3	10														
Yards	15	105														
FUMBLES		_														
Number	0	1														
Lost	0	1														
SCORING																
Points	17	27														
TD Rushing	0	0														
TD Passing	1	3														
TD KO Returns	0	0														
TD Punt Returns	0	0														
TD Sp. Teams	0	0														
TD Def. Returns	1	0														
FG Attempts	3	2														
FG Made	1	2														
Safety	0	0														
																-







				111	// IA	. \ / / / /	A.C.			1111						
			2018 R	EGULAR	SEASO	N LIONS	GAME-	-BY-GAN	/IE DEF	ENSE						
	09/10	09/16	09/23	09/30	10/07	10/21	10/28	11/04	11/11	11/18	11/22	12/02	12/09	12/16	12/23	12/30
		<b>a</b>		<b>a</b>		<b>a</b>		a	a				<b>a</b>	<b>a</b>		a
	NYJ	SF	NE	DAL	GB	MIA	SEA	MIN	CHI	CAR	CHI	LAR	ARI	BUF	MIN	GB
FIRST DOWNS																
Total	18	23														
Rushing	7	6														
Passing	10	13														
Penalty	1	4														
THIRD DOWNS																
Attempts	14	11														
Converted	6	3														
Percentage	42.9%	27.3%														
TOT. OFFENSE	72.070	L1.070														
Net Yards	2/10	346														
Plays	349 59	346 60														
Avg./Play	5.9	5.8														
RUSHING	100	100														
Net Yards	169	190														
Rush. Att.	36	28														
Avg./Att.	4.7	6.8														
PASSING																
Net Yards	180	156														
Attempts	21	26														
Completions	16	18														
Intercepted	1	0														
Gross Yards	198	206														
Sacked	2.0	6.0														
Yards Lost	18	50														
ADVANCES																
Rushes	36	28														
Completions	16	18														
Totals	52	46														
PENALTIES																
Number	7	9														
Yards	49	86														
	70	uu														
FUMBLES Number	,	1														
Number	1	1														
Lost	1	0														
SCORING																
Points	48	30														
TD Rushing	5	1														
TD Passing	2	2														
TD KO Returns	0	0														
TD Punt Returns	1	0														
TD Sp. Teams	0	0														
TD Def. Returns	1	0														
FG Attempts	2	3														
FG Made	2	3														
Safety	0	0														
LIBBE																_





# WEEK 1

Ford Field



48-17



# **New York Jets**

PASSING Sam Darnold TOTAL	ATT 21 21	CP YI 16 19 16 19	8 2/18	<b>TD</b> 2	LG 41 41	INT 1 1	<b>QBR</b> 116.8 <b>116.8</b>
RUSHING Isaiah Crowell Bilal Powell Trenton Cannon Andre Roberts	ATT 10 12 6	<b>YD</b> 10 6	2 10 0 5 5 2		6	<b>LG</b> 2t 14 5	<b>TD</b> 2 0 0 0
Sam Darnold Robby Anderson <b>TOTAL</b>	6 1 <b>36</b>	16	1 -0 9 -9 <b>9</b> <i>L</i>	.2 .0 <b>!.7</b>		6 -9 <b>62</b>	0 2
RECEIVING Quincy Enunwa Neal Sterling Terrelle Pryor Bilal Powell	NO 6 3 3	á	3 10 27 9 9 16 5 5	<b>VG</b> 1.5 1.0 3.3 5.0	ć	<b>LG</b> 21t 12 20 5	1 0 0
Eric Tomlinson Robby Anderson Trenton Cannon <b>TOTAL</b>	1 1 1 <b>16</b>	19	11 41 6 6	7.0 0 3.0 2.4		7 11t 6 <b>41</b>	0 1 0 2

# **Detroit Lions**

PASSING	ATT	CP	YDS	SK/YD	TD	LG	INT	QBR
Matthew Stafford	46	27	286	0/0	1	28	4	47.9
Matt Cassel	6	5	14	0/0	0	9	1	2.8
TOTAL	52	29	300	0/0	1	28	5	25.4
RUSHING	ATT		YDS	A۱	/G	L	.G	TD
Theo Riddick	4		20		.Ō		6	0
Kerryon Johnson	5		17	3	.4		9	0
Matthew Stafford	1		6	6.	.0		6	0
Matt Cassel	1		-1	-1.	.0		-1	0
LeGarrette Blount	4		-3	-0.			3	0
TOTAL	15		39	2	.6		9	0
RECEIVING	NO		YDS	A۱	/G	l	.G	TD
Golden Tate	7		79	11			26	1
Kenny Golladay	7		114	16		2	26	0
Theo Riddick	5		15		.0		5	0
Marvin Jones Jr.	4		54	13		2	28	0
Kerryon Johnson	3		20		i.7		9	0
Hakeem Valles	1		5		.0		5	0
Levine Toilolo	1		7		.0		7	0
TJ Jones	_1		6		.0		6	0
TOTAL	29		300	10	.3	6	8	1

# **Scoring Drives**

TEAM	QTR	TIME	SCORING PLAY	NYJ	DET
Jets	1	14:53	Q. Diggs: 37-yard interception return (M. Prater kick) (1-0, 0:20)	0	7
Jets	1	04:26	I. Crowell: 6-yard run (J. Myers kick) (5-32, 2:34)	7	7
Jets	2	15:00	J. Myers: 35-yard FG (8-32, 4:08)	10	7
Jets	2	02:00	R. Anderson: 41-yard pass from S. Darnold (J. Myers kick) (3-49, 1:22)	17	7
Lions	2	00:15	M. Prater: 21-yard FG (10-72, 1:40)	17	10
Lions	3	13:17	G. Tate: 24-yard pass from M. Stafford (M. Prater kick) (4-75, 1:50)	17	17
Jets	3	09:44	Q. Enunwa: 21-yard pass from S. Darnold (J. Myers kick) (6-75, 3:34)	24	17
Lions	3	08:16	D. Lee: 36-yard interception return (J. Myers kick) (3-9, 1:29)	31	17
Lions	3	07:20	A. Roberts: 78-yard run (J. Myers kick) (3-1, 1:07)	38	17
Jets	3	05:19	J. Myers: 32-yard FG (4-4, 1:32)	41	17
Jets	3	01:04	I. Crowell: 62-yard run (J. Myers kick) (2-66, 0:52)	48	17





# WEEK 2

Levi's Stadium



*30-27* 



# San Francisco 49ers

PASSING	ATT	CP	YDS	SK/YD	TD	LG	INT	QBR
Jimmy Garoppolo	26	18	506	6/50	5	35	0	118.4
TOTAL	26	18	206	6/50	5	35	0	118.4
RUSHING	ATT		YDS	A۱			LG	TD
Matt Breida	11		138	12		6	6t	1
Alfred Morris	14		48	_	.4		9	0
Jimmy Garoppolo	3		4		.3		5	0
TOTAL	28		190	6	.8		66	1
DECEMBE	NO		VDO					TD
RECEIVING	NO		YDS		VG		LG	TD
Pierre Garçon	4		57		1.3		50	0
Kyle Juszczyk	3		13		1.3		9	0
Matt Breida	3		21		7.0		9	0
Alfred Morris	5		32		6.0		16	0
Garrett Celek	2		55		L.O		llt	1
George Kittle	2		55		L.O		17	0
Dante Pettis	1		35		5.0		35	0
Kendrick Bourne	1		4	L	1.0		4t	1
TOTAL	18		206	1	L.4		35	5

# **Detroit Lions**

PASSING	ATT	CP	YDS	SK/YD	TD	LG	INT	QBR
Matthew Stafford	53	34	347	2/18	3	67	0	101.7
TOTAL	53	34	347	2/18	3	67	0	101.7
RUSHING	ATT		YDS	A'	VG		LG	TD
Kerryon Johnson	8		43	5	5.4		21	0
LeGarrette Blount	8		38	L	1.8		13	0
Golden Tate	1		9	5	1.0		9	0
Matthew Stafford	1		8	8	3.0		8	0
TOTAL	18		98	Ę	5.4		21	0
RECEIVING	NO		YDS	A۱	/G		LG	TD
Theo Riddick	9		47	5	.2		10	0
Golden Tate	7		109	15	.6		67	0
Kenny Golladay	6		89	14	.8	3	0t	1
Kerryon Johnson	5		23		.6		8	0
Marvin Jones Jr.	4		54	13	.5		19	1
LeGarrette Blount	1		-3	-3	.0		-3	0
Luke Willson	1		13	13	.0		13	0
Michael Roberts	1		15	15	.0	]	5t	1
TOTAL	34		347	10	.2		67	3

# **Scoring Drives**

TEALA	OTD	TTARE	COORTINO DI AV	DET	OF
TEAM	QTR	TIME	SCORING PLAY	DET	SF
49ers	1	06:22	R. Gould: 45-yard FG (8-63, 4:34)	0	3
Lions	1	02:52	K. Golladay: 30-yard pass from M. Stafford (M. Prater kick) (7-69, 3:33)	7	3
49ers	2	12:10	K. Bourne: 4-yard pass from J. Garoppolo (R. Gould kick) (13-88, 5:38)	7	10
49ers	2	05:00	R. Gould: 42-yard FG (4–8, 1:34)	7	13
Lions	2	00:06	M. Prater: 27-yard FG (8-57, 0:46)	10	13
49ers	3	13:22	G. Celek: 11-yard pass from J. Garoppolo (R. Gould kick) (4-26, 1:43)	10	20
Lions	3	08:50	M. Prater: 43-yard FG (7-27, 4:31)	13	20
49ers	3	01:06	M. Breida: 66-yard run (R. Gould kick) (3-97, 1:13)	13	27
49ers	4	11:25	R. Gould: 36-yard FG (7-35, 3:22)	13	30
Lions	4	08:40	M. Jones Jr.: 5-yard pass from M. Stafford (M. Prater kick) (5-80, 2:45)	20	30
Lions	4	03:33	M. Roberts: 15-yard pass from M. Stafford (M. Prater kick) (12-79, 2:41)	27	30



