

NEW ENGLAND PATRIOTS

# GAME RELEASE





REGULAR SEASON WEEK 15
NEW ENGLAND PATRIOTS AT CINCINNATI BENGALS



# CANTERELEASE REGULAR SEASON WEEK 15 NEW ENGLAND PATRIOTS TO CINCINNATI BENGALS



# **TABLE OF CONTENTS**

| TE  | AM INFORMATION                 |    |
|-----|--------------------------------|----|
|     | Game Summary                   | 3  |
|     | Broadcast Information          | 3  |
|     | Media Schedule                 | 3  |
|     | 2019 Patriots Schedule         | 3  |
|     | 2019 AFC East Standings        | 3  |
|     | 2019 Regular-Season Statistics | 4  |
|     | 2019 Player Participation      | 6  |
|     | 2019 Game-By-Game Starters     | 7  |
|     | Rosters & Depth Chart          | 8  |
|     | Matchup Notes                  | 15 |
|     | What to Look for This Week     | 17 |
|     | Week 14 Recap                  | 20 |
|     | Projected Contributors         | 21 |
|     |                                |    |
| INL | DIVIDUAL AND TEAM NOTES        |    |
|     | Robert Kraft                   | 24 |
|     | What to Watch for in 2019      | 26 |
|     | Patriots Team Notes            | 27 |
|     | Home Dominance                 | 32 |
|     | Inside the Numbers             | 33 |
|     | Bill Belichick                 | 34 |
|     | Tom Brady                      | 37 |
|     | Tom Brady Playoff Notes        | 46 |
|     | Patriots Offensive Notes       |    |
|     | Patriots Defensive Notes       | 54 |
|     | Patriots Reference Notes       | 57 |
|     | Patriots Playoff Notes         | 59 |
|     |                                |    |



# NEW ENGLAND PATRIOTS

# **REGULAR SEASON WEEK 15 NEW ENGLAND PATRIOTS AT CINCINNATI BENGALS**



# **MEDIA SCHEDULE**

# **ALL TIMES ARE APPROXIMATE**

### WEDNESDAY, DECEMBER 11

11 a.m. Media workroom opens Patriots head coach Bill Belichick 12:15 p.m.

press availability

1:05 p.m. Media availability at practice Approximate time for player 4:30 p.m.

availability (Patriots locker room)

### **THURSDAY, DECEMBER 12**

Media workroom opens 11:30 a.m. 12:40 p.m. Media availability at practice 4 p.m. Approximate time for player availability (Patriots locker room)

# FRIDAY, DECEMBER 13

10 a.m. Media workroom opens

11 a.m. Patriots head coach Bill Belichick

press availability

11:55 a.m. Media availability at practice Approximate time for player 1:40 p.m. availability (Patriots locker room)

# **SATURDAY, DECEMBER 14**

Team travel to Cincinnati - No media availability

### **SUNDAY, DECEMBER 15**

**Patriots at Cincinnati Bengals** 1 p.m.

# **2019 PATRIOTS SCHEDULE**

# **REGULAR SEASON (10-3)**

|    | Pittsburgh                 | 33-3   | W  |
|----|----------------------------|--|--|
| at | Miami                      | 43-0   | W  |
|    | N.Y. Jets                  | 30-14  | W  |
| at | Buffalo                    | 16-10  | W  |
| at | Washington                 | 33-7   | W  |
|    | N.Y. Giants                | 35-14  | W  |
| at | N.Y. Jets                  | 33-0   | W  |
|    | Cleveland                  | 27-13  | W  |
| at | Baltimore                  | 20-37  | L  |
|    | BYE WEEK                   |  |  |
| at | Philadelphia               | 17-10  | W  |
|    | Dallas                     | 13-9   | W  |
| at | Houston                    | 22-28  | L  |
|    | Kansas City                | 16-23  | L  |
| at | Cincinnati                 | 1:00 p.m.  | CBS  |
|    | Buffalo                    | 4:30 p.m.  | NFLN   |
|    | Miami                      | 1:00 p.m.  | CBS*   |
|    | at<br>at<br>at<br>at<br>at | at Miami N.Y. Jets at Buffalo at Washington N.Y. Giants at N.Y. Jets Cleveland at Baltimore BYE WEEK at Philadelphia Dallas at Houston Kansas City at Cincinnati Buffalo | at Miami 43-0 N.Y. Jets 30-14 at Buffalo 16-10 at Washington 33-7 N.Y. Giants 35-14 at N.Y. Jets 33-0 Cleveland 27-13 at Baltimore 20-37 BYE WEEK at Philadelphia 17-10 Dallas 13-9 at Houston 22-28 Kansas City 16-23 at Cincinnati 1:00 p.m. Buffalo 4:30 p.m. |

# **2019 AFC EAST STANDINGS**

| TEAM               | W  | L  | <b>T</b> | PCT. | PF  | PA  |
|--------------------|----|----|----------|------|-----|-----|
| <b>NEW ENGLAND</b> | 10 | 3  | 0        | .769 | 338 | 168 |
| Buffalo Bills      | 9  | 4  | 0        | .692 | 274 | 212 |
| New York Jets      | 5  | 8  | 0        | .385 | 226 | 301 |
| Miami Dolphins     | 3  | 10 | 0        | .231 | 221 | 399 |

# **GAME SUMMARY**

# **NEW ENGLAND PATRIOTS (10-3) AT CINCINNATI BENGALS (1-12)**

Sunday, Dec. 15 • Paul Brown Stadium (65,515) • 1:00 p.m. ET

The New England Patriots hit the road for their final regular-season road trip this week when they attempt to snap a two-game losing streak against the Cincinnati Bengals at Paul Brown Stadium. The Patriots are 5-2 on the road in 2019 and will play at Cincinnati for the first time since a 13-6 loss to the Bengals on Oct. 6, 2013.

Overall, the Patriots hold a 16-9 edge in a series that dates back to 1968. Robert Kraft's first regular-season victory as Patriots owner came at Cincinnati on Sept. 18, 1994, when the Patriots defeated the Bengals, 31-28, at Riverfront Stadium.

# **BROADCAST INFORMATION**

TELEVISION: This week's game will be broadcast by CBS and can be seen locally on WBZ-TV Channel 4. Andrew Catalon will handle play-by-play duties with James **Lofton** as the color analyst. **Amanda Balionis** will work from the sidelines. The game will be produced by Steve McKee and directed by Andy Goldberg.

NATIONAL RADIO: Sunday's game will be broadcast to a national audience on Sports USA. Larry Kahn will call the game with John Robinson providing analysis. Troy West will work from the sidelines.

LOCAL RADIO: 98.5 The Sports Hub is the flagship station for the Patriots Radio Network. A complete listing of the network's 38 stations can be found in this press release. Play-by-play broadcaster Bob Socci will call the action along with former Patriots quarterback Scott Zolak, who will provide color analysis. The games are produced by Marc Cappello.

# PATRIOTS ON VERGE OF ANOTHER 11-WIN SEASON

The Patriots have won 11 games 20 times in team history, including a current streak and NFL-record nine consecutive years dating back to 2010.

# **MOST 11-WIN SEASONS SINCE 1970 MERGER**

| Team          | 11+ Win Seasons |
|---------------|-----------------|
| New England   | 20              |
| Dallas        | 17              |
| Pittsburgh    | 17              |
| Denver        | 15              |
| San Francisco | 15              |

# **MOST CONSECUTIVE 11-WIN SEASONS**

|               |         | Consec. Seasons w/11+ Wins |
|---------------|---------|----------------------------|
| New England   | 2010-18 | 9                          |
| Indianapolis  | 2003-09 | 7                          |
| Dallas        | 1976-81 | 6                          |
| San Francisco | 1994-98 | 5                          |

# **WEEK 15 HIGHLIGHTS**

**PAGE 15:** New England Patriots at Cincinnati Bengals matchup notes

PAGE 17: What to look for in this week's game

PAGE 31: The Patriots defense is on pace to give up fewer than 20 touchdowns,

a mark that would put them in elite company.

PAGE 42: Tom Brady can tie Peyton Manning for second-most 300-yard passing games in NFL history.

# **MEDIA CONTACTS**

Stacey James, Vice President of Media Relations, staceyj@patriots.com, 508-326-6868 Aaron Salkin, Director of Media Relations, aarons@patriots.com, 508-326-6870 Michael Jurovaty, Asst. Director of Media Relations, mjurovaty@patriots.com, 508-326-6187 Anne Noland, Communications Strategist, annen@patriots.com, 508-431-7773



# **2019 REGULAR SEASON OFFENSIVE STATISTICS**

| WON 10, LOST 3  |   |   |  | * RUSHING  | No. Yds Avg Long TD  |
|---|---|---|--|--|--|
| 09/08 W 33- 3   | Pittsb  | urah  | 65,878   | Michel   | 189 653 3.5 26 6   |
| 09/15 W 43- 0   | at Mia  | -   | 65,513   |  | 59 241 4.1 32 1  |
| 09/22 W 30-14   | N.Y. J  | ets   | 65,878   | Burkhead   | 48 181 3.8 12 1  |
| 09/29 W 16-10   | at Buf  | falo  | 70,317   | Bolden   | 15 68 4.5 21 3   |
| 10/06 W 33- 7   | at Was  | hington                                     | 76,483   | Brady  | 20 32 1.6 17 3   |
| 10/10 W 35-14   | N.Y. G  | iants                                       | 65,878   | Edelman  | 8 27 3.4 9 0   |
| 10/21 W 33- 0   | at N.Y  | . Jets                                      | 78,523   | Dorsett  | 3 21 7.0 9 0   |
| 10/27 W 27-13   | Clevel  | and.  | 65,878   | Harris   | 4 12 3.0 13 0  |
| 11/03 L 20-37   | at Bal  | timore                                      | 71,157   | Sanu LG  | 3 11 3.7 8 0   |
| 11/17 W 17-10   | at Phi  | ladelphia                                   | 69,796   | Sanu TM  | 1 8 8.0 8 0  |
| 11/24 W 13- 9   | Dallas  |   | 65,878   |  | 1 5 5.0 5 0  |
| 12/01 L 22-28   | at Hou  | ston  | 72,025   | Develin  | 2 3 1.5 2 0  |
| 12/08 L 16-23   | Kansas  |   | 65 <b>,</b> 878  | Gordon TM  | 1 1 1.0 1 0  |
| 12/15   |   | cinnati                                     |  | Stidham  | 2 -2 -1.0 -1 0   |
| 12/21   | Buffal  | .0  |  | TEAM   | 353 1250 3.5 32 14   |
| 12/29   | Miami   |   |  | OPPONENTS  | 288 1209 4.2 65t 6   |
|   |   |   | Opp.   | * RECEIVING  | No. Yds Avg Long TD  |
| TOTAL FIRST DOWNS   | S   | 278   | 202  | Edelman  | 90 1010 11.2 44 6  |
| Rushing   |   | 82  | 54   | White  | 62 539 8.7 59 3  |
| Passing   |   | 171   | 114  | Sanu LG  | 51 448 8.8 28 2  |
| Penalty   |   | 25  | 34   | Sanu TM  | 18 135 7.5 19 1  |
| 3rd Down: Made,   | /Att  | 71/190                                      | 36/159   | Dorsett  | 28 347 12.4 58t 5  |
| 3rd Down Pct.   |   | 37.4  | 22.6   | Meyers   | 23 334 14.5 35 0   |
| 4th Down: Made,   | /Att  | 5/12  | 6/17   | Gordon TM  | 20 287 14.4 44 1   |
| 4th Down Pct.   |   | 41.7  | 35.3   | Burkhead   | 20 190 9.5 32 0  |
| POSSESSION AVG.   |   | 31:56                                       | 28:04  | Watson   | 13 154 11.8 26 0   |
| TOTAL NET YARDS   |   | 4607  | 3442   | Michel   | 10 75 7.5 19 0   |
| Avg. Per Game   |   | 354.4                                       | 264.8  | Bolden   | 9 111 12.3 29t 1   |
| Total Plays   |   | 907   | 764  | LaCosse  | 9 101 11.2 24 0  |
| Avg. Per Play   |   | 5.1   | 4.5  | Izzo   | 6 114 19.0 41 1  |
| NET YARDS RUSHING   | G   | 1250  | 1209   | Harry  | 5 40 8.0 12 1  |
| Avg. Per Game   |   | 96.2  | 93.0   | Brown  | 4 56 14.0 20t 1<br>2 34 17.0 29 0  |
| Total Rushes<br>NET YARDS PASSING   | _   | 353   | 288<br>2233  | Olszewski  |  |
| Avg. Per Game   | G   | 3357<br>258.2                               | 171.8  | Johnson<br>Tomlinson LG  | 1 5 5.0 5 0<br>1 1 1.0 1 0   |
| Sacked/Yards Lo   | ost.  | 25/176                                      | 41/282   | Tomlinson TM   | 1 1 1.0 1 0  |
| Gross Yards   | USL   | 3533  | 2515   | TEAM   | 321 3533 11.0 59 20  |
| Att./Completion   | ns 5  | 29/321                                      | 435/244  | OPPONENTS  | 244 2515 10.3 64t 9  |
| Completion Pct  |   | 60.7  | 56.1   | * INTERCEPTIONS  | No. Yds Avg Long TD  |
| Had Intercepted   |   | 8   | 21   | D. McCourty  | 5 49 9.8 24 0  |
| PUNTS/AVERAGE   | a   | 70/44.7                                     | 77/42.7  | Gilmore  | 4 62 15.5 54t 1  |
| NET PUNTING AVG.  |   | 70/41.2                                     | 77/39.2  | Collins  | 3 85 28.3 69t 1  |
| PENALTIES/YARDS   |   | 81/714                                      | 91/814   | Jackson  | 3 26 8.7 19 0  |
| FUMBLES/BALL LOST   |   | 8/4   | 23/10  | Harmon   | 2 27 13.5 27 0   |
| TOUCHDOWNS  |   | 40  | 19   | J. McCourty  | 1 16 16.0 16 0   |
| Rushing   |   | 14  | 6  | Simon  | 1 6 6.0 6 0  |
| Passing   |   | 20  | 9  | Guy  | 1 5 5.0 5 0  |
| Returns   |   | 6   | 4  | T. Brooks  | 1 0 0.0 0 0  |
| * SCORE BY PERIOR   | DS Q  | 21 Q2 Q3                                    | Q4 OT PTS  | TEAM   | 21 276 13.1 69t 2  |
| TEAM  | 10  | 4 78 83                                     | 73 0 338   | OPPONENTS  | 8 176 22.0 62 1  |
| OPPONENTS   | 3   | 0 68 37                                     | 33 0 168   | * PUNTING  | No. Yds Avg Net TB In Lg B   |
| * SCORING T   | D-Ru-Pa   | a-Rt K-PAT                                  | FG S PTS   | Bailey   | 70 3126 44.7 41.2 5 33 65 0  |
| Edelman   | 6 0 6   | 0   | 0 36   | TEAM   | 70 3126 44.7 41.2 5 33 65 0  |
| Michel  | 6 6 0   | 0   |  | OPPONENTS  | 77 3287 42.7 39.2 3 25 63 4  |
| Gostkowski  | 0 0 0   | 0 11/15                                     | 7/ 8 0 32  | * PUNT RETURNS   | Ret FC Yds Avg Long TD   |
| Dorsett !   | 5 0 5   | 0   |  | Olszewski  | 20 16 179 9.0 22 0   |
| Nugent (  | 0 0 0   | 0 15/16                                     | 5/80 30  | Sanu LG  | 5 5 31 6.2 14 0  |
| Folk  | 0 0 0   | 0 4/4                                       | 8/11 0 28  |  |  |
|   |   |   | -,   | Sanu TM  | 4 5 29 7.3 14 0  |
|   | 4 1 3   | 0   | 0 26   | Burkhead   | 0 1 0 0  |
| Bolden  | 4 1 3<br>4 3 1  | 0 0   | 0 26<br>0 24   | Burkhead<br>TEAM   | $\begin{array}{cccccccccccccccccccccccccccccccccccc$   |
| Bolden  | 4 1 3<br>4 3 1<br>3 3 0   | 0 0   | 0 26<br>0 24   | Burkhead   | 0 1 0 0  |
| Bolden and Brady  | 4 1 3<br>4 3 1  | 0 0   | 0 26<br>0 24<br>0 18   | Burkhead<br>TEAM   | 0 1 0 0<br>24 22 208 8.7 22 0<br>23 16 142 6.2 14 0  |
| Bolden Brady Sanu LG  | 4 1 3<br>4 3 1<br>3 3 0<br>2 0 2<br>1 0 1   | 0     | 0 26<br>0 24<br>0 18<br>0 12   | Burkhead<br>TEAM<br>OPPONENTS  | 0 1 0 0<br>24 22 208 8.7 22 0<br>23 16 142 6.2 14 0<br>IS No. Yds Avy Long TD<br>17 360 21.2 28 0  |
| Bolden Brady Sanu LG Sanu TM Brown  | 4 1 3<br>4 3 1<br>3 3 0<br>2 0 2<br>1 0 1<br>1 0 1  | 0<br>0<br>0<br>0<br>0<br>0<br>0             | 0 26<br>0 24<br>0 18<br>0 12<br>0 6  | Burkhead TEAM OPPONENTS * KICKOFF RETURN Bolden White  | 0 1 0 0<br>24 22 208 8.7 22 0<br>23 16 142 6.2 14 0<br>No. Yds Avg Long TD<br>17 360 21.2 28 0<br>2 41 20.5 21 0   |
| Bolden Brady Sanu LG Sanu TM Brown Burkhead   | 4 1 3<br>4 3 1<br>3 3 0<br>2 0 2<br>1 0 1<br>1 0 1<br>1 1 0   | 0 0 0 0 0 0 0 0 0 0 0 0 0 0 0 0 0 0 0       | 0 26<br>0 24<br>0 18<br>0 12<br>0 6<br>0 6   | Burkhead TEAM OPPONENTS * KICKOFF RETURN Bolden White Edelman  | 0 1 0 0<br>24 22 208 8.7 22 0<br>23 16 142 6.2 14 0<br>S No. Yds Avg Long TD<br>17 360 21.2 28 0<br>2 41 20.5 21 0<br>1 19 19.0 19 0   |
| Bolden Brady Sanu LG Sanu TM Brown Burkhead Collins   | 4 1 3<br>4 3 1<br>3 3 0<br>2 0 2<br>1 0 1<br>1 0 1<br>1 0 0   | 0 0 0 0 0 0 0 0 0 0 0 0 0 0 0 0 0 0 0       | 0 26<br>0 24<br>0 18<br>0 12<br>0 6<br>0 6<br>0 6  | Burkhead TEAM OPPONENTS * KICKOFF RETURN Bolden White Edelman TEAM   | 0 1 0 0<br>24 22 208 8.7 22 0<br>23 16 142 6.2 14 0<br>8 No. Yds Avg Long TD<br>17 360 21.2 28 0<br>2 41 20.5 21 0<br>1 19 19.0 19 0<br>20 420 21.0 28 0   |
| Bolden Brady Sanu LG Sanu TM Brown Burkhead Collins Gilmore   | 4 1 3<br>4 3 1<br>3 3 0<br>2 0 2<br>1 0 1<br>1 0 1<br>1 0 0<br>1 0 0  | 0 0 0 0 0 0 0 0 0 0 0 0 0 0 0 0 0 0 1 1 1 1 | 0 26<br>0 24<br>0 18<br>0 12<br>0 6<br>0 6<br>0 6<br>0 6   | Burkhead TEAM OPPONENTS  * KICKOFF RETURN Bolden White Edelman TEAM OPPONENTS  | 0 1 0 0<br>24 22 208 8.7 22 0<br>23 16 142 6.2 14 0<br>17 360 21.2 28 0<br>2 41 20.5 21 0<br>1 19 19.0 19 0<br>2 42 21.0 28 0<br>24 496 20.7 40 0  |
| Bolden Brady Sanu LG Sanu TM Brown Burkhead Collins Gilmore Gordon TM   | 4 1 3<br>4 3 1<br>3 3 0<br>2 0 2<br>1 0 1<br>1 0 0<br>1 0 0<br>1 0 1  | 0 0 0 0 0 0 0 0 0 0 0 0 0 0 0 0 0 0 0       | 0 26<br>0 24<br>0 18<br>0 12<br>0 6<br>0 6<br>0 6<br>0 6<br>0 6                                    | Burkhead TEAM OPPONENTS  * KICKOFF RETURN Bolden White Edelman TEAM OPPONENTS  * FIELD GOALS   | 0 1 0 0<br>24 22 208 8.7 22 0<br>23 16 142 6.2 14 0<br>17 360 21.2 28 0<br>2 41 20.5 21 0<br>1 19 19.0 19 0<br>20 420 21.0 28 0<br>24 496 20.7 40 0  |
| Bolden Brady Sanu LG Sanu TM Brown Burkhead Collins Gilmore Gordon TM Harry   | 4 1 3<br>4 3 1<br>3 3 0<br>2 0 2<br>1 0 1<br>1 0 1<br>1 0 0<br>1 0 0<br>1 0 1   | 0 0 0 0 0 0 0 0 0 0 0 0 0 0 0 0 0 0 0       | 0 26<br>0 24<br>0 18<br>0 12<br>0 6<br>0 6<br>0 6<br>0 6<br>0 6<br>0 6                             | Burkhead TEAM OPPONENTS  * KICKOFF RETURN Bolden White Edelman TEAM OPPONENTS  * FIELD GOALS Folk  | 0 1 0 0 0   24 22 208 8.7 22 0 0 23 16 142 6.2 14 0     No. Yds   Avg Long TD   17 360 21.2 28 0   2 41 20.5 21 0     1 19 19.0 19 0   20 420 21.0 28 0   24 496 20.7 40 0     1-19 20-29 30-39 40-49 50+ 1 1 3 3 2 2 2 7 5 0 0 0  |
| Bolden Brady Sanu LG Sanu TM Brown Burkhead Collins Gilmore Gordon TM Harry Hightower   | 4 1 3<br>4 3 1<br>3 3 0<br>2 0 2<br>1 0 1<br>1 0 1<br>1 1 0 0<br>1 0 0<br>1 0 1<br>1 0 0  |   | 0 26<br>0 24<br>0 18<br>0 12<br>0 6<br>0 6<br>0 6<br>0 6<br>0 6<br>0 6                             | Burkhead TEAM OPPONENTS * KICKOFF RETURN Bolden White Edelman TEAM OPPONENTS * FIELD GOALS Folk Gostkowski   | 0 1 0 0 0   24 22 208 8.7 22 0 0 23 16 142 6.2 14 0  |
| Bolden Brady Sanu LG Sanu TM Brown Burkhead Collins Gilmore Gordon TM Harry Hightower Izzo  | 4 1 3<br>4 3 1<br>3 3 0<br>2 0 2<br>1 0 1<br>1 0 1<br>1 1 0 0<br>1 0 1<br>1 0 1<br>1 0 1  | 0     | 0 26<br>0 24<br>0 18<br>0 12<br>0 6<br>0 6<br>0 6<br>0 6<br>0 6<br>0 6<br>0 6<br>0 6<br>0 6        | Burkhead TEAM OPPONENTS  * KICKOFF RETURN Bolden White Edelman TEAM OPPONENTS  * FIELD GOALS Folk Gostkowski Nugent  | 0 1 0 0   0   24 22 208 8.7 22 0   0   23 16 142 6.2 14 0   0   0   0   0   0   0   0   0   0  |
| Bolden Brady Sanu LG Sanu TM Brown Burkhead Collins Gilmore Gordon TM Harry Hightower Izzo Slater   | 4 1 3 4 3 1 3 3 0 2 0 2 1 0 1 1 1 0 0 1 1 1 0 0 0 1 1 1 0 0 1 1 0 0 1 1 0 0 1 1 0 0 1 1 0 0 1 1 0 0 1 1 0 0 1 1 0 0 1 1 0 0 1 1 0 0 0 1 1 0 0 1 1 0 0 0 1 1 0 0 0 1 1 0 0 0 1 1 0 0 0 1 1 0 0 0 1 1 0 0 0 1 1 0 0 0 1 1 0 0 0 1 1 0 0 0 1 1 0 0 0 1 1 0 0 0 0 1 1 0 0 0 0 1 1 0 0 0 0 1 1 0 0 0 0 1 1 0 0 0 0 1 1 0 0 0 0 0 1 1 0   |   | 0 26<br>0 24<br>0 18<br>0 12<br>0 6<br>0 6<br>0 6<br>0 6<br>0 6<br>0 6<br>0 6<br>0 6<br>0 6<br>0 6 | Burkhead TEAM OPPONENTS  * KICKOFF RETURN Bolden White Edelman TEAM OPPONENTS  * FIELD GOALS Folk Gostkowski Nugent Forbath  | 0 1 0 0<br>24 22 208 8.7 22 0<br>23 16 142 6.2 14 0<br>17 360 21.2 28 0<br>2 41 20.5 21 0<br>1 19 19.0 19 0<br>20 420 21.0 28 0<br>24 496 20.7 40 0<br>1-19 20-29 30-39 40-49 50+<br>1/ 1 3/ 3 2/ 2 2/ 5 0/ 0<br>0/ 0 3/ 4 2/ 3 0/ 1 0/ 0<br>0/ 0 1/ 1 0/ 0 0/ 0 0/ 0  |
| Bolden Brady Sanu LG Sanu TM Brown Burkhead Collins Gilmore Gordon TM Harry Hightower Izzo Slater Van Noy   | 4 1 3 1 4 3 1 1 3 3 3 0 0 2 0 2 1 1 0 1 1 1 0 0 0 1 1 0 0 0 1 1 0 0 0 1 1 0 0 0 1 1 0 0 0 1 1 0 0 0 1 1 0 0 0 1 1 0 0 0 1 1 0 0 0 1 1 0 0 0 1 1 0 0 0 1 1 0 0 0 1 1 0 0 0 1 1 0 0 0 1 1 0 0 0 0 1 1 0 0 0 0 1 1 0 0 0 0 1 1 0 0 0 0 1 1 0 0 0 0 1 1 0 0 0 0 0 1 1 0 0 0 0 0 1 1 0 0 0 0 0 1 1 0 0 0 0 0 1 1 0 0 0 0 0 0 1 1 0   |   | 0 26<br>0 24<br>0 18<br>0 12<br>0 6<br>0 6<br>0 6<br>0 6<br>0 6<br>0 6<br>0 6<br>0 6<br>0 6<br>0 6 | Burkhead TEAM OPPONENTS  * KICKOFF RETURN Bolden White Edelman TEAM OPPONENTS  * FIELD GOALS Folk Gostkowski Nugent Forbath TEAM   | 0 1 0 0 0 24 22 208 8.7 22 0 23 16 142 6.2 14 0 0  |
| Bolden Brady Sanu LG Sanu TM Brown Burkhead Collins Gilmore Gordon TM Harry Hightower Izzo Slater Van Noy Winovich  | 44 1 3 1 4 3 1 3 3 3 0 0 2 2 1 1 0 1 1 1 0 0 0 1 1 1 0 0 0 1 1 0 0 0 1 1 0 0 0 1 1 0 0 0 1 1 0 0 0 1 1 0 0 0 1 1 0 0 0 1 1 0 0 0 1 1 0 0 0 1 1 0 0 0 1 1 0 0 0 1 1 0 0 0 1 1 0 0 0 1 1 0 0 0 1 1 0 0 0 0 1 1 0 0 0 0 1 1 0 0 0 0 1 1 0 0 0 0 1 1 0 0 0 0 1 1 0 0 0 0 1 1 0 0 0 0 1 1 0 0 0 0 1 1 0 0 0 0 1 1 0 0 0 0 0 1 1 0 0 0 0 0 1 1 0 0 0 0 0 0 1 1 0  |   | 0 26<br>0 24<br>0 18<br>0 12<br>0 6<br>0 6<br>0 6<br>0 6<br>0 6<br>0 6<br>0 6<br>0 6<br>0 6<br>0 6 | Burkhead TEAM OPPONENTS  * KICKOFF RETURN Bolden White Edelman TEAM OPPONENTS  * FIELD GOALS Folk Gostkowski Nugent Forbath  | 0 1 0 0<br>24 22 208 8.7 22 0<br>23 16 142 6.2 14 0<br>17 360 21.2 28 0<br>2 41 20.5 21 0<br>1 19 19.0 19 0<br>20 420 21.0 28 0<br>24 496 20.7 40 0<br>1-19 20-29 30-39 40-49 50+<br>1/ 1 3/ 3 2/ 2 2/ 5 0/ 0<br>0/ 0 3/ 4 2/ 3 0/ 1 0/ 0<br>0/ 0 1/ 1 0/ 0 0/ 0 0/ 0  |
| Bolden Brady Sanu LG Sanu TM Brown Burkhead Collins Gilmore Gordon TM Harry Hightower Izzo Slater Van Noy Winovich Forbath  | 4 1 3 4 3 1 3 3 0 0 2 0 2 0 2 1 0 1 1 1 0 0 1 1 1 0 0 0 1 1 1 0 0 0 1 1 0   | 0 0 0 0 0 0 0 0 0 0 0 0 0 0 0 0 0 0 0       | 0 26<br>0 24<br>0 18<br>0 12<br>0 6<br>0 6<br>0 6<br>0 6<br>0 6<br>0 6<br>0 6<br>0 6<br>0 6<br>0 6 | Burkhead TEAM OPPONENTS  * KICKOFF RETURN Bolden White Edelman TEAM OPPONENTS  * FIELD GOALS Folk Gostkowski Nugent Forbath TEAM   | 0 1 0 0 0 24 22 208 8.7 22 0 23 16 142 6.2 14 0 0  |
| Bolden Brady Sanu LG Sanu TM Brown Burkhead Collins Gilmore Gordon TM Harry Hightower Izzo Slater Van Noy Winovich Forbath TEAM 40 1  | 44 1 3 1 4 3 1 3 3 0 3 2 3 0 0 2 1 1 1 1 0 0 1 1 1 0 0 0 1 1 1 0 0 0 1 1 0 0 0 1 1 0  | 0 0 0 0 0 0 0 0 0 0 0 0 0 0 0 0 0 0 0       | 0 26<br>0 24<br>0 18<br>0 12<br>0 6<br>0 6<br>0 6<br>0 6<br>0 6<br>0 6<br>0 6<br>0 6<br>0 6<br>0 6 | Burkhead TEAM OPPONENTS  * KICKOFF RETURN Bolden White Edelman TEAM OPPONENTS  * FIELD GOALS Folk Gostkowski Nugent Forbath TEAM OPPONENTS   | 0 1 0 0 0 24 22 208 8.7 22 0 23 16 142 6.2 14 0 14 0 14 0 14 0 15 14 0 14 0 14 0 1   |
| Bolden Brady Sanu LG Sanu TM Brown Burkhead Collins Gilmore Gordon TM Harry Hightower Izzo Slater Van Noy Winovich Forbath TEAM 40 1 OPPONENTS 19                                     | 4 1 3 4 3 1 3 3 0 0 2 1 1 0 1 1 1 0 0 1 1 1 0 0 0 1 1 0 0 0 1 1 0 0 0 1 1 0 0 0 1 1 0   | 0 0 0 0 0 0 0 0 0 0 0 0 0 0 0 0 0 0 0       | 0 26<br>0 24<br>0 18<br>0 12<br>0 6<br>0 6<br>0 6<br>0 6<br>0 6<br>0 6<br>0 6<br>0 6<br>0 6<br>0 6 | Burkhead TEAM OPPONENTS  * KICKOFF RETURN Bolden White Edelman TEAM OPPONENTS  * FIELD GOALS Folk Gostkowski Nugent Forbath TEAM OPPONENTS  **Conv: White, TM 1-3,   | 0 1 0 0 0 24 22 208 8.7 22 0 23 16 142 6.2 14 0 0  |
| Bolden Brady Sanu LG Sanu TM Brown Burkhead Collins Gilmore Gordon TM Harry Hightower Izzo Slater Van Noy Winovich Forbath TEAM 40 1 0PPONENTS 19                                     | 4 1 3 4 3 1 3 4 3 1 3 0 0 2 0 0 1 1 0 0 1 1 0 0 1 1 0 0 0 1 1 0   | 0 0 0 0 0 0 0 0 0 0 0 0 0 0 0 0 0 0 0       | 0 26<br>0 24<br>0 18<br>0 18<br>0 6<br>0 6<br>0 6<br>0 6<br>0 6<br>0 6<br>0 6<br>0 6<br>0 6<br>0 6 | Burkhead TEAM OPPONENTS  * KICKOFF RETURN Bolden White Edelman TEAM OPPONENTS  * FIELD GOALS Folk Gostkowski Nugent Forbath TEAM OPPONENTS  Conv: White, TM 1-3,   | 0 1 0 0 24 22 208 8.7 22 0 23 16 142 6.2 14 0 0 25 14 10 0 25 14 10 0 15 14 10 1 |
| Bolden Brady Sanu LG Sanu TM Brown Burkhead Collins Gilmore Gordon TM Harry Hightower Izzo Slater Van Noy Winovich Forbath TEAM 40 1 OPPONENTS 19                                     | 4 1 3 4 3 1 3 4 3 1 3 0 0 2 0 0 1 1 0 0 1 1 0 0 1 1 0 0 0 1 1 0   | 0 0 0 0 0 0 0 0 0 0 0 0 0 0 0 0 0 0 0       | 0 26<br>0 24<br>0 18<br>0 12<br>0 6<br>0 6<br>0 6<br>0 6<br>0 6<br>0 6<br>0 6<br>0 6<br>0 6<br>0 6 | Burkhead TEAM OPPONENTS  * KICKOFF RETURN Bolden White Edelman TEAM OPPONENTS  * FIELD GOALS Folk Gostkowski Nugent Forbath TEAM OPPONENTS  **CONV: White, TM 1-3, **TD TD% Int Int%** 19 3.6 7 1.3  | 0 1 0 0 24 22 208 8.7 22 0 23 16 142 6.2 14 0    No. Yds Avg Long TD 17 360 21.2 28 0 2 41 20.5 21 0 19 0 19 0 20 420 21.0 28 0 24 496 20.7 40 0 1-19 20-29 30-39 40-49 50+ 1/ 1 3/ 3 2/ 2 2/ 5 0/ 0 0/ 0 3/ 3 3/ 3 1/ 2 0/ 0 0/ 0 3/ 3 3/ 3 1/ 2 0/ 0 0/ 0 3/ 3 3/ 3 3/ 3 1/ 2 0/ 0 0/ 0 3/ 3 3/ 3 3/ 3 1/ 2 0/ 0 0/ 0 3/ 4 2/ 3 0/ 1 0/ 0 0/ 0 1/ 1 1 0/ 11 7/ 8 3/ 8 0/ 0 1/ 1 2/ 2 3/ 3 6/ 8 0/ 0  |
| Bolden Brady Sanu LG Sanu TM Brown Burkhead Collins Gilmore Gordon TM Harry Hightower Izzo Slater Van Noy Winovich Forbath TEAM TEAM 40 1 OPPONENTS 19 PASSING Brady Stidham Edelman  | 4 1 3 4 3 1 3 4 3 1 3 0 0 2 0 0 1 1 0 0 1 1 0 0 1 1 0 0 0 1 1 0   | 0 0 0 0 0 0 0 0 0 0 0 0 0 0 0 0 0 0 0       | 0 26<br>0 24<br>0 18<br>0 12<br>0 6<br>0 6<br>0 6<br>0 6<br>0 6<br>0 6<br>0 6<br>0 6<br>0 6<br>0 6 | Burkhead TEAM OPPONENTS  * KICKOFF RETURN Bolden White Edelman TEAM OPPONENTS  * FIELD GOALS Folk Gostkowski Nugent Forbath TEAM OPPONENTS  Conv: White, TM 1-3, TEAM OPPONENTS  * TD TD% Int Int% 19 3.6 7 1.3 0 0.0 1 25.0 1 50.0 0 0.0  | 0 1 0 0 24 22 208 8.7 22 0 23 16 142 6.2 14 0 0 25 14 10 0 0 0 0 0 0 0 0 0 0 0 0 0 0 0 0 0   |
| Bolden Brady Sanu LG Sanu TM Brown Burkhead Collins Gilmore Gordon TM Harry Hightower Izzo Slater Van Noy Winovich Forbath TEAM 40 1 OPPONENTS 19 PASSING Brady Stidham Edelman White | 4 1 3<br>4 3 1<br>3 3 0<br>2 2 0 2<br>1 0 1<br>1 1 0 0<br>1 1 0 0<br>1 0 0<br>0 0 | 0 0 0 0 0 0 0 0 0 0 0 0 0 0 0 0 0 0 0       | 0 26<br>0 24<br>0 18<br>0 12<br>0 6<br>0 6<br>0 6<br>0 6<br>0 6<br>0 6<br>0 6<br>0 6<br>0 6<br>0 6 | Burkhead TEAM OPPONENTS  * KICKOFF RETURN Bolden White Edelman TEAM OPPONENTS  * FIELD GOALS Folk Gostkowski Nugent Forbath TEAM OPPONENTS  **CONV: White, TM 1-3, **CONV: White, TM 1- | 0 1 0 0 0 24 22 208 8.7 22 0 23 16 142 6.2 14 0 18   |
| Bolden Brady Sanu LG Sanu TM Brown Burkhead Collins Gilmore Gordon TM Harry Hightower Izzo Slater Van Noy Winovich Forbath TEAM TEAM 40 1 OPPONENTS 19 PASSING Brady Stidham Edelman  | 4 1 3<br>4 3 1<br>3 3 0 0 2<br>2 0 2 2 0 2<br>1 0 1 1<br>1 1 0 0 1<br>1 1 0 0 0<br>1 0 0 0 0  | 0 0 0 0 0 0 0 0 0 0 0 0 0 0 0 0 0 0 0       | 0 26<br>0 24<br>0 18<br>0 12<br>0 6<br>0 6<br>0 6<br>0 6<br>0 6<br>0 6<br>0 6<br>0 6<br>0 6<br>0 6 | Burkhead TEAM OPPONENTS  * KICKOFF RETURN Bolden White Edelman TEAM OPPONENTS  * FIELD GOALS Folk Gostkowski Nugent Forbath TEAM OPPONENTS  **CONV: White, TM 1-3, **TD TD* Int Int*: 19 3.6 7 1.3 0 0.0 1 25.0 1 50.0 0 0.0 20 3.8 8 1.5  | 0 1 0 0 0 24 22 208 8.7 22 0 23 16 142 6.2 14 0 18   |



# **2019 REGULAR SEASON DEFENSIVE STATISTICS**

| PLAYER             | T   | ACKLI | ES  |      | SACKS |    | IN  | ITERCE | PTIO | NS |    | FUM | BLES |    | SP. TEAMS |    |    |    |    |
|--------------------|-----|-------|-----|------|-------|----|-----|--------|------|----|----|-----|------|----|-----------|----|----|----|----|
| Name               | TT  | UT    | Α   | S    | Yds   | QH | Int | Yds    | TD   | PD | FF | FR  | Yds  | TD | TT        | UT | Α  | FF | FR |
| Jamie Collins Sr.  | 67  | 49    | 18  | 6.0  | 48.5  | 9  | 3   | 85     | 1    | 6  | 3  | 1   | 0    | 0  | 1         | 1  | 0  | 0  | 0  |
| Dont'a Hightower   | 58  | 41    | 17  | 4.0  | 31.5  | 9  | 0   | 0      | 0    | 3  | 0  | 1   | 26   | 1  | 0         | 0  | 0  | 0  | 0  |
| Lawrence Guy       | 49  | 31    | 18  | 1.0  | 1.0   | 2  | 1   | 5      | 0    | 1  | 0  | 2   | 0    | 0  | 0         | 0  | 0  | 0  | 0  |
| Danny Shelton      | 47  | 24    | 23  | 3.0  | 24.0  | 6  | 0   | 0      | 0    | 0  | 1  | 0   | 0    | 0  | 0         | 0  | 0  | 0  | 0  |
| Jonathan Jones     | 46  | 33    | 13  | 0.0  | 0.0   | 0  | 0   | 0      | 0    | 8  | 2  | 0   | 0    | 0  | 2         | 1  | 1  | 0  | 0  |
| Devin McCourty     | 46  | 37    | 10  | 0.0  | 0.0   | 0  | 5   | 49     | 0    | 7  | 2  | 1   | 0    | 0  | 0         | 0  | 0  | 0  | 0  |
| Kyle Van Noy       | 43  | 32    | 11  | 6.5  | 42.5  | 12 | 0   | 0      | 0    | 3  | 3  | 2   | 22   | 1  | 0         | 0  | 0  | 0  | 0  |
| Stephon Gilmore    | 42  | 34    | 8   | 0.0  | 0.0   | 0  | 4   | 62     | 1    | 14 | 0  | 1   | 0    | 0  | 0         | 0  | 0  | 0  | 0  |
| Patrick Chung      | 40  | 27    | 13  | 0.0  | 0.0   | 0  | 0   | 0      | 0    | 2  | 0  | 0   | 0    | 0  | 0         | 0  | 0  | 0  | 0  |
| Jason McCourty     | 39  | 31    | 8   | 0.0  | 0.0   | 0  | 1   | 16     | 0    | 6  | 0  | 0   | 0    | 0  | 1         | 0  | 1  | 0  | 0  |
| John Simon         | 34  | 22    | 12  | 3.0  | 18.0  | 5  | 1   | 6      | 0    | 4  | 1  | 0   | 0    | 0  | 1         | 0  | 1  | 0  | 0  |
| Ja'Whaun Bentley   | 29  | 21    | 8   | 0.0  | 0.0   | 1  | 0   | 0      | 0    | 0  | 0  | 0   | 0    | 0  | 4         | 4  | 0  | 0  | 0  |
| Elandon Roberts    | 25  | 17    | 8   | 1.0  | 11.0  | 3  | 0   | 0      | 0    | 2  | 0  | 0   | 0    | 0  | 0         | 0  | 0  | 0  | 0  |
| J.C. Jackson       | 20  | 14    | 6   | 0.0  | 0.0   | 1  | 3   | 26     | 0    | 5  | 0  | 0   | 0    | 0  | 0         | 0  | 0  | 0  | 0  |
| Adam Butler        | 19  | 13    | 6   | 5.5  | 32.5  | 7  | 0   | 0      | 0    | 3  | 0  | 0   | 0    | 0  | 0         | 0  | 0  | 0  | 0  |
| Duron Harmon       | 18  | 15    | 3   | 0.0  | 0.0   | 2  | 2   | 27     | 0    | 3  | 0  | 0   | 0    | 0  | 0         | 0  | 0  | 0  | 0  |
| Terrence Brooks    | 17  | 12    | 5   | 0.0  | 0.0   | 3  | 1   | 0      | 0    | 3  | 0  | 0   | 0    | 0  | 2         | 2  | 0  | 0  | 0  |
| Deatrich Wise Jr.  | 17  | 16    | 1   | 2.0  | 12.0  | 9  | 0   | 0      | 0    | 0  | 1  | 0   | 0    | 0  | 0         | 0  | 0  | 0  | 0  |
| Chase Winovich     | 16  | 12    | 4   | 5.5  | 37.5  | 10 | 0   | 0      | 0    | 0  | 0  | 0   | 0    | 0  | 4         | 4  | 0  | 0  | 0  |
| Shilique Calhoun   | 9   | 6     | 3   | 0.0  | 0.0   | 3  | 0   | 0      | 0    | 0  | 1  | 0   | 0    | 0  | 0         | 0  | 0  | 0  | 0  |
| Michael Bennett    | 5   | 4     | 1   | 2.5  | 22.5  | 4  | 0   | 0      | 0    | 1  | 0  | 0   | 0    | 0  | 0         | 0  | 0  | 0  | 0  |
| Byron Cowart       | 2   | 1     | 1   | 0.0  | 0.0   | 0  | 0   | 0      | 0    | 0  | 0  | 0   | 0    | 0  | 0         | 0  | 0  | 0  | 0  |
| Joejuan Williams   | 1   | 1     | 0   | 0.0  | 0.0   | 0  | 0   | 0      | 0    | 1  | 0  | 0   | 0    | 0  | 1         | 1  | 0  | 0  | 0  |
| Gunner Olszewski   | 0   | 0     | 0   | 0.0  | 0.0   | 0  | 0   | 0      | 0    | 0  | 0  | 0   | 0    | 0  | 1         | 1  | 0  | 0  | 0  |
| Team               | 0   | 0     | 0   | 1.0  | 1.0   | 0  | 0   | 0      | 0    | 0  | 0  | 0   | 0    | 0  | 0         | 0  | 0  | 0  | 0  |
| Jordan Richards    | 0   | 0     | 0   | 0.0  | 0.0   | 0  | 0   | 0      | 0    | 0  | 0  | 0   | 0    | 0  | 2         | 2  | 0  | 0  | 0  |
| Rex Burkhead       | 0   | 0     | 0   | 0.0  | 0.0   | 0  | 0   | 0      | 0    | 0  | 0  | 0   | 0    | 0  | 5         | 4  | 1  | 0  | 0  |
| Justin Bethel      | 0   | 0     | 0   | 0.0  | 0.0   | 0  | 0   | 0      | 0    | 0  | 0  | 0   | 0    | 0  | 3         | 2  | 1  | 0  | 1  |
| Joe Cardona        | 0   | 0     | 0   | 0.0  | 0.0   | 0  | 0   | 0      | 0    | 0  | 0  | 0   | 0    | 0  | 2         | 0  | 2  | 0  | 0  |
| Nate Ebner         | 0   | 0     | 0   | 0.0  | 0.0   | 0  | 0   | 0      | 0    | 0  | 0  | 0   | 0    | 0  | 6         | 5  | 1  | 0  | 0  |
| Matthew Slater     | 0   | 0     | 0   | 0.0  | 0.0   | 0  | 0   | 0      | 0    | 0  | 0  | 0   | 0    | 0  | 8         | 6  | 2  | 0  | 1  |
| Jake Bailey        | 0   | 0     | 0   | 0.0  | 0.0   | 0  | 0   | 0      | 0    | 0  | 0  | 0   | 0    | 0  | 1         | 1  | 0  | 0  | 0  |
| Brandon Bolden     | 0   | 0     | 0   | 0.0  | 0.0   | 0  | 0   | 0      | 0    | 0  | 0  | 0   | 0    | 0  | 6         | 6  | 0  | 1  | 0  |
| Stephen Gostkowski | 0   | 0     | 0   | 0.0  | 0.0   | 0  | 0   | 0      | 0    | 0  | 0  | 0   | 0    | 0  | 3         | 3  | 0  | 0  | 0  |
|                    | 689 | 493   | 197 | 41.0 | 282.0 | 86 | 21  | 276    | 2    | 72 | 14 | 8   | 48   | 2  | 53        | 43 | 10 | 1  | 2  |

|                  |                              | - /     |     |      |  |  |  |  |  |
|------------------|------------------------------|---------|-----|------|--|--|--|--|--|
| FUMBLES          | - LOS                        | Г (8-4) | )   |      |  |  |  |  |  |
|                  | Own No. Lost Rec O.E 4 1 3 0 |         |     |      |  |  |  |  |  |
|                  | No.                          | Lost    | Rec | O.B. |  |  |  |  |  |
| Tom Brady        | 4                            | 1       | 3   | 0    |  |  |  |  |  |
| Julian Edelman   | 2                            | 1       | 0   | 1    |  |  |  |  |  |
| Sony Michel      | 1                            | 1       | 0   | 0    |  |  |  |  |  |
| Gunner Olszewski | 1                            | 1       | 0   | 0    |  |  |  |  |  |
|                  | 8                            | 4       | 3   | 1    |  |  |  |  |  |

| MISC. OFFENSIVE | STATS |     |    |    |
|-----------------|-------|-----|----|----|
|                 | Tkl   | Ast | FF | FR |
| Tom Brady       | 1     | 0   | 0  | 0  |
| James Develin   | 1     | 0   | 0  | 0  |
| Julian Edelman  | 1     | 0   | 0  | 0  |
| Shaq Mason      | 1     | 0   | 0  | 0  |
| Sony Michel     | 1     | 0   | 0  | 0  |
| James White     | 1     | 0   | 0  | 0  |
|                 | 6     | 0   | 0  | 0  |

| KEY                   |                                      |  |  |  |  |  |  |  |  |
|-----------------------|--------------------------------------|--|--|--|--|--|--|--|--|
| TT-Total Tackles      | Int/Yds-Interceptions/Yards Returned |  |  |  |  |  |  |  |  |
| UT-Unassisted Tackles | PD-Passes Defensed                   |  |  |  |  |  |  |  |  |
| A-Assisted Tackles    | FF-Forced Fumbles                    |  |  |  |  |  |  |  |  |

| BLOCKE         | D KICK | S  |   |
|----------------|--------|----|---|
|                | XP     | FG | Р |
| Brandon Bolden | 0      | 0  | 1 |
| Nate Ebner     | 0      | 0  | 1 |
| J.C. Jackson   | 0      | 0  | 1 |
| Matthew Slater | 0      | 0  | 1 |
| Totals         | 0      | 0  | 4 |



# NEW ENGLAND PATRIOTS 2019 STATS PACK PATRIOTS PARTICIPATION

| 13  | Regular Season |    |     | 1   |           |           |          |           |           |           |           |           |           |          |           |           |           |        |  |     |
|---|----------------|----|-----|-----|-----------|-----------|----------|-----------|-----------|-----------|-----------|-----------|-----------|----------|-----------|-----------|-----------|--------|--|-----|
| Player  | В              | SD | DNP | INA | PIT       | at MIA    | CYN      | at BUF    | at WAS    | NYG       | at NYJ    | CLE       | at BAL    | at PHI   | DAL       | at HOU    | KC        | at CIN | BUF  | MIA |
| Bailey, Jake  | 13             | 0  | 0   | 0   | sub       | sub       | sub      | sub       | sub       | sub       | sub       | sub       | sub       | sub      | sub       | sub       | sub       | .0     |  |     |
| Benenoch, Caleb                                     | 0              | 0  | 0   | 2   |           |           | Χ        | Χ         |           |           |           |           |           |          |           |           |           |        |  |     |
| Bennett, Michael                                    | 6              | 1  | 0   | 1   | RE        | sub       | sub      | sub       | sub       | sub       | Х         |           |           |          |           |           |           |        |  |     |
| Bentley, Ja'Whaun                                   | 13             | 2  | 0   | 0   | sub       | sub       | sub      | LB        | sub       | sub       | sub       | sub       | sub       | LB       | sub       | sub       | sub       |        |  |     |
| Bethel, Justin                                      | 6<br>12        | 0  | 0   | 0   |           | V         | D.D.     |           |           |           |           | sub       | sub       | sub      | sub       | sub       | sub       |        |  |     |
| Bolden, Brandon<br>Brady, Tom                       | 13             | 13 | 0   | 0   | sub<br>QB | X<br>QB   | RB<br>QB | sub<br>QB | sub<br>QB |           | sub<br>QB | sub<br>QB | sub       | RB<br>QB | sub<br>QB | sub<br>QB | sub<br>QB |        |  |     |
| Brooks, Terrence                                    | 13             | 0  | 0   | 0   | sub       | sub       | sub      | sub       | sub       | QB<br>sub | sub       | sub       | QB<br>sub | sub      | sub       | sub       | sub       |        |  |     |
| Brown, Antonio                                      | 1              | 0  | 0   | 0   | Jub       | sub       | Jub      | Jub       | Jub       | Jub       | Jub       | Jub       | Jub       | Jub      | Sub       | Jub       | Jub       |        |  |     |
| Burkhead, Rex                                       | 10             | 1  | 0   | 3   | sub       | sub       | RB       | sub       | Χ         | Х         | Х         | sub       | sub       | sub      | sub       | sub       | sub       |        |  |     |
| Butler, Adam  | 13             | 2  | 0   | 0   | sub       | RE        | sub      | sub       | RE        | sub       | sub       | sub       | sub       | sub      | sub       | sub       | sub       |        |  |     |
| Calhoun, Shilique                                   | 12             | 1  | 0   | 1   | LE        | sub       | Χ        | sub       | sub       | sub       | sub       | sub       | sub       | sub      | sub       | sub       | sub       |        |  |     |
| Cannon, Marcus                                      | 12             | 12 | 0   | 1   | RT        | Χ         | RT       | RT        | RT        | RT        | RT        | RT        | RT        | RT       | RT        | RT        | RT        |        |  |     |
| Cardona, Joe  | 13             | 0  | 0   | 0   | sub       | sub       | sub      | sub       | sub       | sub       | sub       | sub       | sub       | sub      | sub       | sub       | sub       |        |  |     |
| Chung, Patrick                                      | 10             | 9  | 0   | 3   | S         | sub       | S        | S         | Χ         | S         | Χ         | S         | S         | Χ        | S         | S         | S         |        |  |     |
| Collins Sr., Jamie                                  | 13             | 12 | 0   | 0   | LB        | LB        | LB       | LB        | LB        | LB        | LB        | LB        | LB        | LB       | LB        | LB        | sub       |        |  |     |
| Cowart, Byron                                       | 5<br>1         | 0  | 0   | 8   | X         | sub       | sub      | X         | X         | X         | sub       | X         | sub       | X        | sub       | X         | X         |        |  |     |
| Cunningham, Korey<br>Develin, James                 | 2              | 2  | 0   | 1   | X<br>FB   | sub<br>FB | X        | Х         | Х         | Х         | Х         | dnp       | Х         | Х        | Х         | Х         | Х         |        |  |     |
| Dorsett II, Phillip                                 | 11             | 4  | 0   | 2   | sub       | sub       | sub      | sub       | sub       | Х         | WR        | WR        | WR        | WR       | Х         | sub       | sub       |        |  |     |
| Ebner, Nate   | 11             | 0  | 0   | 2   | sub       | sub       | Х        | sub       | Х         | sub       | sub       | sub       | sub       | sub      | sub       | sub       | sub       |        |  |     |
| Edelman, Julian                                     | 13             | 11 | 0   | 0   | WR        | WR        | WR       | WR        | WR        | sub       | WR        | WR        | WR        | WR       | WR        | sub       | WR        |        |  |     |
| Eluemunor, Jermaine                                 | 10             | 0  | 1   | 2   | sub       | X         | sub      | sub       | dnp       | sub       | sub       | sub       | sub       | sub      | sub       | Х         | sub       |        |  |     |
| Ferentz, James                                      | 12             | 2  | 1   | 0   | sub       | sub       | sub      | sub       | sub       | sub       | sub       | RG        | sub       | dnp      | sub       | sub       | С         |        |  |     |
| Folk, Nick  | 4              | 0  | 0   | 0   |           |           |          |           |           |           |           |           | sub       | sub      | sub       |           | sub       |        |  |     |
| Forbath, Kai  | 1              | 0  | 0   | 0   |           |           |          |           |           |           |           |           |           |          |           | sub       |           |        |  |     |
| Gilmore, Stephon                                    | 13             | 13 | 0   | 0   | RCB       | RCB       | RCB      | RCB       | RCB       | RCB       | RCB       | RCB       | RCB       | RCB      | RCB       | RCB       | RCB       |        |  |     |
| Gordon, Josh  | 6              | 6  | 0   | 1   | WR        | WR        | WR       | WR        | WR        | WR        | Χ         |           |           |          |           |           |           |        |  |     |
| Gostkowski, Stephen                                 | 4              | 0  | 0   | 0   | sub       | sub       | sub      | sub       |           |           |           |           |           |          |           |           |           |        |  |     |
| Guy, Lawrence                                       | 13             | 13 | 0   | 0   | DT        | LE        | LE       | LE        | LE        | LE        | LE        | LE        | LE        | LE       | LE        | LE        | LE        |        |  |     |
| Harmon, Duron                                       | 13             | 5  | 0   | 0   | sub       | sub       | sub      | sub       | S         | sub       | S         | sub       | sub       | sub      | DB        | DB        | DB        |        |  |     |
| Harris, Damien<br>Harry, N'Keal                     | 4              | 0  | 0   | 11  | Х         | Χ         | sub      | Х         | Х         | Х         | sub       | Χ         | X         | X        | X<br>WR   | X<br>WR   | X         |        |  |     |
| Hightower, Dont'a                                   | 12             | 12 | 0   | 1   | LB        | LB        | LB       | Х         | LB        | LB        | LB        | LB        | LB        | LB       | LB        | LB        | LB        |        |  |     |
| Izzo, Ryan  | 6              | 4  | 1   | 6   | TE        | sub       | TE       | TE        | sub       | TE        | Х         | Х         | dnp       | Х        | Х         | X         | X         |        |  |     |
| Jackson, J.C.                                       | 13             | 3  | 0   | 0   | sub       | sub       | sub      | sub       | sub       | sub       | sub       | sub       | sub       | sub      | LCB       | LCB       | LCB       |        |  |     |
| Johnson, Jakob                                      | 4              | 3  | 0   | 0   | 545       | 545       | sub      | FB        | FB        | FB        | 545       | 545       | 545       | 545      | 202       | 202       | 202       |        |  |     |
| Jones, Jonathan                                     | 13             | 9  | 0   | 0   | DB        | S         | DB       | DB        | sub       | DB        | sub       | DB        | DB        | S        | sub       | sub       | DB        |        |  |     |
| Karras, Ted   | 12             | 12 | 0   | 1   | С         | С         | С        | С         | С         | С         | С         | С         | С         | С        | С         | С         | Χ         |        |  |     |
| Kessler, Cody                                       | 0              | 0  | 0   | 8   |           |           |          | Χ         | Χ         | Χ         |           |           | Χ         | Χ        | Χ         | Χ         | Χ         |        |  |     |
| LaCosse, Matt                                       | 8              | 5  | 1   | 4   | dnp       | TE        | Χ        | sub       | TE        | TE        | Χ         | Χ         | Χ         | sub      | sub       | TE        | TE        |        |  |     |
| Mason, Shaq   | 12             | 12 | 0   | 1   | RG        | RG        | RG       | RG        | RG        | RG        | RG        | Х         | RG        | RG       | RG        | RG        | RG        |        |  |     |
| McCourty, Devin                                     | 13             | 13 | 0   | 0   | S         | S         | S        | S         | S         | S         | S         | S         | S         | S        | S         | S         | S         |        |  |     |
| McCourty, Jason<br>Melifonwu, Obi                   | 11             | 10 | 0   | 2   |           | LCB       | LCB      | LCB       | LCB       | LCB       | LCB       | LCB       | LCB       | LCB      | Χ         | Χ         | sub       |        |  |     |
| Meyers, Jakobi                                      | 12             | 1  | 0   | 1   | X<br>sub  | X         | sub      | sub       | sub       | sub       | sub       | sub       | sub       | sub      | WR        | sub       | sub       |        |  |     |
| Michel, Sony  | 13             | 11 | 0   | 0   | RB        | RB        | sub      | -         | RB        |           | RB        | RB        | sub       | RB       | RB        | RB        | RB        |        |  |     |
| Newhouse, Marshall                                  | 12             | 9  | 0   | 0   | IND.      | RT        | LT       | LT        | LT        | LT        | LT        | LT        | LT        | LT       | sub       | -         |           |        |  |     |
| Nugent, Mike  | 4              | 0  | 0   | 0   |           |           |          |           | sub       |           |           | sub       |           |          | 000       | 545       | 545       |        |  |     |
| Olszewsi, Gunner                                    | 8              | 0  | 0   | 2   | sub       | sub       | sub      | sub       | sub       |           |           | sub       | Х         | Х        |           |           |           |        |  |     |
| Richards, Jordan                                    | 3              | 0  | 0   | 0   |           |           |          |           | sub       | _         | sub       |           |           |          |           |           |           |        |  |     |
| Roberts, Elandon                                    | 13             | 4  | 0   | 0   | sub       | LB        | LB       | sub       | LB        | sub       | LB        | sub       | sub       | sub      | sub       | sub       | sub       |        |  |     |
| Sanu Sr., Mohamed                                   | 5              | 3  | 0   | 1   |           |           |          |           |           |           |           | sub       | WR        | sub      | Х         | WR        | WR        |        |  |     |
| Shelton, Danny                                      | 13             | 11 | 0   | 0   | sub       | DT        | DT       | DT        | DT        | DT        | DT        | DT        | DT        | DT       | DT        | DT        | sub       |        |  |     |
| Simon, John   | 13             | 9  | 0   | 0   | LB        | sub       | RE       | RE        | sub       | RE        | sub       | RE        | RE        | sub      | RE        | RE        | RE        |        |  |     |
| Slater, Matthew                                     | 13             | 0  | 0   | 0   | sub       | sub       | sub      |           |           |           |           | sub       | sub       | sub      |           |           |           |        |  |     |
| Stidham, Jarrett                                    | 3              | 0  | 10  | 0   | dnp       | dnp       | sub      | dnp       | sub       | dnp       | sub       | dnp       | dnp       | dnp      | dnp       | dnp       | dnp       |        |  |     |
| Thomas, Demaryius<br>Thuney, Joe                    | 13             | 13 | 0   | 0   | X         | 10        | 10       | 10        | 10        | 10        | 10        | 10        | 10        | 10       | 10        | 10        | 10        |        |  |     |
| Tomlinson, Eric                                     | 2              | 2  | 0   | 0   | LG        | LG        | LG       | LG        | LG        | LG        | LG<br>TE  | LG<br>TE  | LG        | LG       | LG        | LG        | LG        |        | <del>                                     </del> |     |
| Van Noy, Kyle                                       | 12             | 11 | 0   | 1   | Х         | LB        | sub      | LB        | LB        | LB        | LB        | LB        | LB        | LB       | LB        | LB        | LB        |        | <del>                                     </del> |     |
| Watson, Ben   | 7              | 7  | 0   | 0   | _         | LD        | วนม      | LD        | בט        | LD        | TE        | TE        | TE        | TE       | TE        | TE        | TE        |        | <del>                                     </del> |     |
| White, James  | 12             | 1  | 0   | 1   | sub       | sub       | Χ        | sub       | sub       | sub       | sub       | sub       | RB        | sub      | sub       |           |           |        |  |     |
| Williams, Joejuan                                   | 6              | 0  | 0   | 7   | Х         | Х         | sub      | Х         | sub       | Х         | sub       | Х         | Х         | sub      | sub       | -         | Х         |        |  |     |
| Winovich, Chase                                     |                |    | 0   | 0   | sub       | sub       | sub      |           | sub       |           | sub       | sub       | sub       | sub      | sub       | sub       | sub       |        |  |     |
|   | 13             | 0  | U   |     | Sub       |           |          |           |           |           |           |           |           |          |           |           |           |        |  |     |
| Wise Jr., Deatrich                                  | 13             | 3  | 1   | 1   | sub       | Х         | sub      | -         |           | -         |           | sub       | dnp       | RE       | sub       | -         | -         |        |  |     |
| Wise Jr., Deatrich<br>Wynn, Isaiah<br><b>Totals</b> | 11<br>5        |    |     |     |           |           |          | -         |           | -         |           |           |           |          |           | -         | -         |        |  |     |

X - inactive / CAPS - starters / sub - played / dnp - did not play / PS - Practice Squad

KEY:

Not on active roster



# NEW ENGLAND PATRIOTS 2019 STATS PACK GAME-BY-GAME STARTERS

|  |  |   |   |   | 2019 OFF   | ENSIVE START   | ERS BY GAME   |   |  |  |  |   |
|--|--|---|---|---|--|--|---|---|--|--|--|---|
| Date Op  | ponent   | WR  | LT  | LG  | С  | RG   | RT  | TE  | WR   | QB   | RB   | TE  |
| 09/08  | Pittsburgh   | J. Gordon   | I. Wynn   | J. Thuney   | T. Karras  | S. Mason   | M. Cannon   | R. Izzo   | J. Edelman   | T. Brady   | S. Michel  | J. Develin (FB)   |
| 09/15 at   | Miami  | J. Gordon   | I. Wynn   | J. Thuney   | T. Karras  | S. Mason   | M. Newhouse   | M. LaCosse  | J. Edelman   | T. Brady   | S. Michel  | J. Develin (FB)   |
| 09/22  | N.Y. Jets  | J. Gordon   | M. Newhouse   | J. Thuney   | T. Karras  | S. Mason   | M. Cannon   | R. Izzo   | J. Edelman   | T. Brady   | B. Bolden  | R. Burkhead (RB)  |
| 09/29 at   | Buffalo  | J. Gordon   | M. Newhouse   | J. Thuney   | T. Karras  | S. Mason   | M. Cannon   | R. Izzo   | J. Edelman   | T. Brady   | S. Michel  | J. Johnson (FB)   |
| 10/06 at   | Washington   | J. Gordon   | M. Newhouse   | J. Thuney   | T. Karras  | S. Mason   | M. Cannon   | M. LaCosse  | J. Edelman   | T. Brady   | S. Michel  | J. Johnson (FB)   |
| 10/10  | N.Y. Giants  | J. Gordon   | M. Newhouse   | J. Thuney   | T. Karras  | S. Mason   | M. Cannon   | M. LaCosse  | J. Johnson (FB)  | T. Brady   | S. Michel  | R. Izzo   |
| 10/21 at   | N.Y. Jets  | P. Dorsett II   | M. Newhouse   | J. Thuney   | T. Karras  | S. Mason   | M. Cannon   | B. Watson   | J. Edelman   | T. Brady   | S. Michel  | E. Tomlinson  |
| 10/27  | Cleveland  | P. Dorsett II   | M. Newhouse   | J. Thuney   | T. Karras  | J. Ferentz   | M. Cannon   | B. Watson   | J. Edelman   | T. Brady   | S. Michel  | E. Tomlinson  |
| 11/03 at   | Baltimore  | P. Dorsett II   | M. Newhouse   | J. Thuney   | T. Karras  | S. Mason   | M. Cannon   | B. Watson   | J. Edelman   | T. Brady   | J. White   | M. Sanu Sr. (WR)  |
| 11/17 at   | Philadelphia   | P. Dorsett II   | M. Newhouse   | J. Thuney   | T. Karras  | S. Mason   | M. Cannon   | B. Watson   | J. Edelman   | T. Brady   | S. Michel  | B. Bolden (RB)  |
| 11/24  | Dallas   | N.Harry   | I. Wynn   | J.Thuney  | T. Karras  | S. Mason   | M. Cannon   | B. Watson   | J. Edelman   | T. Brady   | S. Michel  | J. Meyers (WR)  |
| 12/01 at   | Houston  | N.Harry   | I. Wynn   | J. Thuney   | T. Karras  | S. Mason   | M. Cannon   | B. Watson   | M. Sanu  | T. Brady   | S. Michel  | B. Watson   |
| 12/08  | Kansas City  | M. Sanu Sr.   | I. Wynn   | J. Thuney   | J. Ferentz   | S. Mason   | M. Cannon   | B. Watson   | J. Edelman   | T. Brady   | S. Michel  | M. LaCosse  |
| 12/15 at   | Cincinnati   |   |   |   |  |  |   |   |  |  |  |   |
| 12/21  | Buffalo  |   |   |   |  |  |   |   |  |  |  |   |
| 12/29  | Miami  |   |   |   |  |  |   |   |  |  |  |   |
| 2019 DEFENSIVE STARTERS BY GAME  |  |   |   |   |  |  |   |   |  |  |  |   |
|  |  |   |   |   |  |  |   |   |  |  |  |   |
|  | ponent   | LE  | DT  | RE  | LB   | LB   | LB  | LB  | LCB  | RCB  | S  | S   |
| 09/08  | Pittsburgh   | S. Calhoun  | L. Guy  | M. Bennett  | LB<br>J. Simon   | <b>LB</b><br>D. Hightower  | LB<br>J. Collins Sr.  | J. Jones (DB)   | J. McCourty  | S. Gilmore   | P. Chung   | D. McCourty   |
| 09/08<br>09/15 at  | Pittsburgh<br>Miami  | S. Calhoun<br>L. Guy  | L. Guy<br>D. Shelton  | M. Bennett<br>A. Butler   | LB<br>J. Simon<br>K. Van Noy   | LB D. Hightower D. Hightower   | J. Collins Sr.<br>J. Collins Sr.  | J. Jones (DB)<br>E. Roberts   | J. McCourty J. McCourty  | S. Gilmore<br>S. Gilmore   | P. Chung<br>J. Jones   | D. McCourty D. McCourty   |
| 09/08<br>09/15 at<br>09/22   | Pittsburgh Miami N.Y. Jets   | S. Calhoun<br>L. Guy<br>L. Guy  | L. Guy D. Shelton D. Shelton  | M. Bennett A. Butler J. Simon   | J. Simon<br>K. Van Noy<br>E. Roberts   | D. Hightower D. Hightower D. Hightower   | J. Collins Sr. J. Collins Sr. J. Collins Sr.  | J. Jones (DB) E. Roberts J. Jones (DB)  | J. McCourty J. McCourty J. McCourty  | S. Gilmore S. Gilmore S. Gilmore   | P. Chung J. Jones P. Chung   | D. McCourty D. McCourty D. McCourty   |
| 09/08<br>09/15 at<br>09/22<br>09/29 at   | Pittsburgh Miami N.Y. Jets Buffalo   | S. Calhoun L. Guy L. Guy L. Guy   | L. Guy D. Shelton D. Shelton D. Shelton   | M. Bennett A. Butler J. Simon J. Simon  | J. Simon K. Van Noy E. Roberts K. Van Noy  | D. Hightower D. Hightower D. Hightower J. Bentley  | J. Collins Sr.  | J. Jones (DB) E. Roberts J. Jones (DB) J. Jones (DB)  | J. McCourty J. McCourty J. McCourty J. McCourty  | S. Gilmore S. Gilmore S. Gilmore S. Gilmore  | P. Chung J. Jones P. Chung P. Chung  | D. McCourty D. McCourty D. McCourty D. McCourty   |
| 09/08<br>09/15 at<br>09/22<br>09/29 at<br>10/06 at   | Pittsburgh Miami N.Y. Jets Buffalo Washington  | S. Calhoun L. Guy L. Guy L. Guy L. Guy L. Guy   | L. Guy D. Shelton D. Shelton D. Shelton D. Shelton D. Shelton   | M. Bennett A. Butler J. Simon J. Simon A. Butler  | J. Simon K. Van Noy E. Roberts K. Van Noy K. Van Noy   | D. Hightower D. Hightower D. Hightower J. Bentley D. Hightower   | J. Collins Sr.   | J. Jones (DB) E. Roberts J. Jones (DB) J. Jones (DB) E. Roberts   | J. McCourty J. McCourty J. McCourty J. McCourty J. McCourty J. McCourty  | S. Gilmore S. Gilmore S. Gilmore S. Gilmore S. Gilmore   | P. Chung J. Jones P. Chung P. Chung D. Harmon  | D. McCourty D. McCourty D. McCourty D. McCourty D. McCourty D. McCourty   |
| 09/08<br>09/15 at<br>09/22<br>09/29 at<br>10/06 at<br>10/10  | Pittsburgh Miami N.Y. Jets Buffalo Washington N.Y. Giants  | S. Calhoun L. Guy L. Guy L. Guy L. Guy L. Guy L. Guy  | L. Guy D. Shelton D. Shelton D. Shelton D. Shelton D. Shelton D. Shelton  | M. Bennett A. Butler J. Simon J. Simon A. Butler J. Simon   | J. Simon K. Van Noy E. Roberts K. Van Noy K. Van Noy K. Van Noy  | D. Hightower D. Hightower D. Hightower D. Hightower J. Bentley D. Hightower D. Hightower   | J. Collins Sr.  | J. Jones (DB) E. Roberts J. Jones (DB) J. Jones (DB) E. Roberts J. Jones (DB)   | J. McCourty  | S. Gilmore S. Gilmore S. Gilmore S. Gilmore S. Gilmore S. Gilmore  | P. Chung J. Jones P. Chung P. Chung D. Harmon P. Chung   | D. McCourty   |
| 09/08<br>09/15 at<br>09/22<br>09/29 at<br>10/06 at<br>10/10<br>10/21 at  | Pittsburgh Miami N.Y. Jets Buffalo Washington N.Y. Giants N.Y. Jets  | S. Calhoun L. Guy   | L. Guy D. Shelton   | M. Bennett A. Butler J. Simon J. Simon A. Butler J. Simon D. Wise Jr.   | J. Simon K. Van Noy E. Roberts K. Van Noy  | LB D. Hightower D. Hightower D. Hightower J. Bentley D. Hightower D. Hightower D. Hightower D. Hightower   | J. Collins Sr.  | J. Jones (DB) E. Roberts J. Jones (DB) J. Jones (DB) E. Roberts J. Jones (DB) E. Roberts J. Jones (DB) E. Roberts   | J. McCourty  | S. Gilmore   | P. Chung J. Jones P. Chung P. Chung D. Harmon P. Chung D. Harmon   | D. McCourty   |
| 09/08<br>09/15 at<br>09/22<br>09/29 at<br>10/06 at<br>10/10<br>10/21 at<br>10/27   | Pittsburgh Miami N.Y. Jets Buffalo Washington N.Y. Giants N.Y. Jets Cleveland  | S. Calhoun L. Guy  | L. Guy D. Shelton   | M. Bennett A. Butler J. Simon J. Simon A. Butler J. Simon D. Wise Jr. J. Simon  | LB J. Simon K. Van Noy E. Roberts K. Van Noy  | D. Hightower D. Hightower D. Hightower J. Bentley D. Hightower D. Hightower D. Hightower D. Hightower D. Hightower   | J. Collins Sr.   | J. Jones (DB) E. Roberts J. Jones (DB) J. Jones (DB) E. Roberts J. Jones (DB) E. Roberts J. Jones (DB) E. Roberts J. Jones (DB)   | J. McCourty  | S. Gilmore  | P. Chung J. Jones P. Chung P. Chung D. Harmon P. Chung D. Harmon P. Chung D. Harmon  | D. McCourty   |
| 09/08<br>09/15 at<br>09/22<br>09/29 at<br>10/06 at<br>10/10<br>10/21 at<br>10/27<br>11/03 at   | Pittsburgh Miami N.Y. Jets Buffalo Washington N.Y. Giants N.Y. Jets Cleveland Baltimore  | S. Calhoun L. Guy  | L. Guy D. Shelton   | M. Bennett A. Butler J. Simon J. Simon A. Butler J. Simon D. Wise Jr. J. Simon J. Simon   | J. Simon K. Van Noy E. Roberts K. Van Noy   | D. Hightower D. Hightower J. Bentley D. Hightower J. Bentley D. Hightower D. Hightower D. Hightower D. Hightower D. Hightower D. Hightower   | J. Collins Sr.  | J. Jones (DB) E. Roberts J. Jones (DB) J. Jones (DB) E. Roberts J. Jones (DB) E. Roberts J. Jones (DB) E. Roberts J. Jones (DB) J. Jones (DB)                               | J. McCourty  | S. Gilmore  | P. Chung J. Jones P. Chung P. Chung D. Harmon P. Chung D. Harmon P. Chung P. Chung P. Chung P. Chung   | D. McCourty   |
| 09/08<br>09/15 at<br>09/22<br>09/29 at<br>10/06 at<br>10/10<br>10/21 at<br>10/27<br>11/03 at<br>11/17 at   | Pittsburgh Miami N.Y. Jets Buffalo Washington N.Y. Giants N.Y. Jets Cleveland Baltimore Philadelphia   | S. Calhoun L. Guy   | L. Guy D. Shelton                       | M. Bennett A. Butler J. Simon J. Simon A. Butler J. Simon D. Wise Jr. J. Simon J. Simon D. Wise Jr.                               | LB J. Simon K. Van Noy E. Roberts K. Van Noy  | LB D. Hightower D. Hightower J. Bentley D. Hightower   | J. Collins Sr.                                  | J. Jones (DB) E. Roberts J. Jones (DB) J. Jones (DB) E. Roberts J. Jones (DB) E. Roberts J. Jones (DB) E. Roberts J. Jones (DB) J. Jones (DB) J. Bentley                    | J. McCourty  | S. Gilmore   | P. Chung J. Jones P. Chung P. Chung D. Harmon P. Chung D. Harmon P. Chung P. Chung J. Jones  | D. McCourty   |
| 09/08<br>09/15 at<br>09/22<br>09/29 at<br>10/06 at<br>10/10<br>10/21 at<br>10/27<br>11/03 at<br>11/17 at<br>11/24                                  | Pittsburgh Miami N.Y. Jets Buffalo Washington N.Y. Giants N.Y. Jets Cleveland Baltimore Philadelphia Dallas  | S. Calhoun L. Guy                                    | L. Guy D. Shelton | M. Bennett A. Butler J. Simon J. Simon A. Butler J. Simon D. Wise Jr. J. Simon D. Wise Jr. J. Simon J. Simon D. Wise Jr. J. Simon | J. Simon K. Van Noy E. Roberts K. Van Noy                                  | LB D. Hightower D. Hightower D. Hightower J. Bentley D. Hightower                        | J. Collins Sr.    | J. Jones (DB) E. Roberts J. Jones (DB) J. Jones (DB) E. Roberts J. Jones (DB) E. Roberts J. Jones (DB) J. Jones (DB) J. Jones (DB) J. Bentley D. Harmon (DB)                | J. McCourty J. Jackson | S. Gilmore            | P. Chung J. Jones P. Chung P. Chung P. Chung D. Harmon P. Chung D. Harmon P. Chung J. Jones P. Chung   | D. McCourty                         |
| 09/08<br>09/15 at<br>09/22<br>09/29 at<br>10/06 at<br>10/10<br>10/21 at<br>11/03 at<br>11/17 at<br>11/24<br>12/01 at                               | Pittsburgh<br>Miami<br>N.Y. Jets<br>Buffalo<br>Washington<br>N.Y. Giants<br>N.Y. Jets<br>Cleveland<br>Baltimore<br>Philadelphia<br>Dallas<br>Houston | S. Calhoun L. Guy | L. Guy D. Shelton | M. Bennett A. Butler J. Simon J. Simon A. Butler J. Simon D. Wise Jr. J. Simon J. Simon J. Simon J. Simon J. Simon J. Simon       | J. Simon K. Van Noy E. Roberts K. Van Noy | D. Hightower D. Hightower D. Hightower J. Bentley D. Hightower | LB J. Collins Sr. | J. Jones (DB) E. Roberts J. Jones (DB) J. Jones (DB) E. Roberts J. Jones (DB) E. Roberts J. Jones (DB) J. Jones (DB) J. Jones (DB) J. Bentley D. Harmon (DB) D. Harmon (DB) | J. McCourty J. Jackson J. Jackson  | S. Gilmore | P. Chung J. Jones P. Chung P. Chung D. Harmon P. Chung D. Harmon P. Chung D. Harmon P. Chung | D. McCourty |
| 09/08<br>09/15 at<br>09/22<br>09/29 at<br>10/06 at<br>10/10<br>10/21 at<br>10/27<br>11/03 at<br>11/17 at<br>11/24<br>12/01 at<br>12/08             | Pittsburgh Miami N.Y. Jets Buffalo Washington N.Y. Giants N.Y. Jets Cleveland Baltimore Philadelphia Dallas Houston Kansas City                      | S. Calhoun L. Guy                                    | L. Guy D. Shelton | M. Bennett A. Butler J. Simon J. Simon A. Butler J. Simon D. Wise Jr. J. Simon D. Wise Jr. J. Simon J. Simon D. Wise Jr. J. Simon | J. Simon K. Van Noy E. Roberts K. Van Noy                                  | LB D. Hightower D. Hightower D. Hightower J. Bentley D. Hightower                        | J. Collins Sr.    | J. Jones (DB) E. Roberts J. Jones (DB) J. Jones (DB) E. Roberts J. Jones (DB) E. Roberts J. Jones (DB) J. Jones (DB) J. Jones (DB) J. Bentley D. Harmon (DB)                | J. McCourty J. Jackson | S. Gilmore            | P. Chung J. Jones P. Chung P. Chung P. Chung D. Harmon P. Chung D. Harmon P. Chung J. Jones P. Chung   | D. McCourty                         |
| 09/08<br>09/15 at<br>09/22<br>09/29 at<br>10/06 at<br>10/10<br>10/21 at<br>10/27<br>11/03 at<br>11/17 at<br>11/24<br>12/01 at<br>12/08<br>12/15 at | Pittsburgh Miami N.Y. Jets Buffalo Washington N.Y. Giants N.Y. Jets Cleveland Baltimore Philadelphia Dallas Houston Kansas City Cincinnati           | S. Calhoun L. Guy | L. Guy D. Shelton | M. Bennett A. Butler J. Simon J. Simon A. Butler J. Simon D. Wise Jr. J. Simon J. Simon J. Simon J. Simon J. Simon J. Simon       | J. Simon K. Van Noy E. Roberts K. Van Noy | D. Hightower D. Hightower D. Hightower J. Bentley D. Hightower | LB J. Collins Sr. | J. Jones (DB) E. Roberts J. Jones (DB) J. Jones (DB) E. Roberts J. Jones (DB) E. Roberts J. Jones (DB) J. Jones (DB) J. Jones (DB) J. Bentley D. Harmon (DB) D. Harmon (DB) | J. McCourty J. Jackson J. Jackson  | S. Gilmore | P. Chung J. Jones P. Chung P. Chung D. Harmon P. Chung D. Harmon P. Chung D. Harmon P. Chung | D. McCourty |
| 09/08<br>09/15 at<br>09/22<br>09/29 at<br>10/06 at<br>10/10<br>10/21 at<br>10/27<br>11/03 at<br>11/17 at<br>11/24<br>12/01 at<br>12/08             | Pittsburgh Miami N.Y. Jets Buffalo Washington N.Y. Giants N.Y. Jets Cleveland Baltimore Philadelphia Dallas Houston Kansas City                      | S. Calhoun L. Guy | L. Guy D. Shelton | M. Bennett A. Butler J. Simon J. Simon A. Butler J. Simon D. Wise Jr. J. Simon J. Simon J. Simon J. Simon J. Simon J. Simon       | J. Simon K. Van Noy E. Roberts K. Van Noy | D. Hightower D. Hightower D. Hightower J. Bentley D. Hightower | LB J. Collins Sr. | J. Jones (DB) E. Roberts J. Jones (DB) J. Jones (DB) E. Roberts J. Jones (DB) E. Roberts J. Jones (DB) J. Jones (DB) J. Jones (DB) J. Bentley D. Harmon (DB) D. Harmon (DB) | J. McCourty J. Jackson J. Jackson  | S. Gilmore | P. Chung J. Jones P. Chung P. Chung D. Harmon P. Chung D. Harmon P. Chung D. Harmon P. Chung | D. McCourty |



# 2019 NEW ENGLAND PATRIOTS ROSTER AS OF DECEMBER 10, 2019

|      |                     |     |      |     | <b>ABETICAL</b> |    |                      |                          |
|------|---------------------|-----|------|-----|-----------------|----|----------------------|--------------------------|
|      | NAME                | POS | HT   | WT  | BORN            | YR | COLLEGE              | H.S. HOMETOWN            |
| 7    | Bailey, Jake        | Р   | 6-2  | 205 | 6/18/1997       | R  | Stanford             | Solana Beach, Calif.     |
| 51   | Bentley, Ja'Whaun   | LB  | 6-2  | 255 | 8/24/1996       | 2  | Purdue               | Glenarden, Md.           |
| 29   | Bethel, Justin      | DB  | 6-0  | 200 | 6/17/1990       | 8  | Presbyterian         | Blythewood, S.C.         |
| 38   | Bolden, Brandon     | RB  | 5-11 | 220 | 1/26/1990       | 8  | Mississippi          | Baton Rouge, La.         |
| 12   | Brady, Tom          | QB  | 6-4  | 225 | 8/3/1977        | 20 | Michigan             | San Mateo, Calif.        |
| 25 I | Brooks, Terrence    | DB  | 5-11 | 205 | 3/2/1992        | 6  | Florida State        | Dunnellon, Fla.          |
| 34 I | Burkhead, Rex       | RB  | 5-10 | 215 | 7/2/1990        | 7  | Nebraska             | Plano, Texas             |
| 70 I | Butler, Adam        | DL  | 6-5  | 300 | 4/12/1994       | 3  | Vanderbilt           | Duncanville, Texas       |
| 90   | Calhoun, Shilique   | LB  | 6-4  | 260 | 3/20/1992       | 4  | Michigan State       | Middletown, N.J.         |
| 61   | Cannon, Marcus      | OL  | 6-6  | 335 | 5/6/1988        | 9  | Texas Christian      | Odessa, Texas            |
| 49 ( | Cardona, Joe        | LS  | 6-3  | 245 | 4/16/1992       | 5  | Navy                 | El Cajon, Calif.         |
| 23 ( | Chung, Patrick      | S   | 5-11 | 215 | 8/19/1987       | 11 | Oregon               | Rancho Cucamonga, Calif. |
| 58 ( | Collins Sr., Jamie  | LB  | 6-3  | 255 | 10/20/1989      | 7  | Southern Mississippi | McCall Creek, Miss.      |
| 99 ( | Cowart, Byron       | DL  | 6-3  | 300 | 5/20/1996       | R  | Maryland             | Tampa, Fla.              |
| 74 ( | Cunningham, Korey   | OL  | 6-6  | 311 | 5/17/1995       | 2  | Cincinnati           | Montevallo, Ala.         |
| 13 I | Dorsett II, Phillip | WR  | 5-10 | 192 | 1/5/1993        | 5  | Miami (Fla.)         | Ft. Lauderdale, Fla.     |
| 43 I | Ebner, Nate         | DB  | 6-0  | 215 | 12/14/1988      | 8  | Ohio State           | Dublin, Ohio             |
| 11   | Edelman, Julian     | WR  | 5-10 | 198 | 5/22/1986       | 11 | Kent State           | Redwood City, Calif.     |
| 65 I | Eluemunor, Jermaine | OL  | 6-4  | 335 | 12/13/1994      | 3  | Texas A&M            | Rockaway, N.J.           |
| 66 I | Ferentz, James      | OL  | 6-2  | 300 | 6/5/1989        | 4  | lowa                 | Iowa City, Iowa          |
|      | Folk, Nick          | K   | 6-1  | 222 | 11/15/1984      | 12 | Arizona              | Sherman Oaks, Calif.     |
|      | Gilmore, Stephon    | CB  | 6-1  | 202 | 9/19/1990       | 8  | South Carolina       | Rock Hill, S.C.          |
| 93   | Guy, Lawrence       | DL  | 6-4  | 315 | 3/17/1990       | 9  | Arizona State        | Las Vegas, Nev.          |
| 21   | Harmon, Duron       | DB  | 6-1  | 205 | 1/24/1991       | 7  | Rutgers              | Magnolia, Del.           |
| 37 I | Harris, Damien      | RB  | 5-11 | 213 | 2/11/1997       | R  | Alabama              | Richmond, Ky.            |
| 15 I | Harry, N'Keal       | WR  | 6-4  | 225 | 12/17/1997      | R  | Arizona State        | Chandler, Ariz.          |
| 54 I | Hightower, Dont'a   | LB  | 6-3  | 260 | 3/12/1990       | 8  | Alabama              | Lewisburg, Tenn.         |
| 85   | Izzo, Ryan          | TE  | 6-5  | 255 | 12/21/1995      | 2  | Florida State        | Sparta, N.J.             |
| 27 . | Jackson, J.C.       | DB  | 6-1  | 198 | 11/17/1995      | 2  | Maryland             | Immokalee, Fla.          |
|      | Jones, Jonathan     | DB  | 5-10 | 190 | 9/20/1993       | 4  | Auburn               | Carrollton, Ga.          |
|      | Karras, Ted         | OL  | 6-4  | 305 | 3/15/1993       | 4  | Illinois             | Indianapolis, Ind.       |
|      | Kessler, Cody       | QB  | 6-1  | 215 | 5/11/1993       | 4  | Southern California  | Bakersfield, Calif.      |
|      | LaCosse, Matt       | TE  | 6-6  | 255 | 9/21/1992       | 4  | Illinois             | Naperville, III.         |
|      | Mason, Shaq         | OL  | 6-1  | 310 | 8/28/1993       | 5  | Georgia Tech         | Columbia, Tenn.          |
|      | McCourty, Devin     | DB  | 5-10 | 195 | 8/13/1987       | 10 | Rutgers              | Nyack, N.Y.              |
|      | McCourty, Jason     | CB  | 5-11 | 195 | 8/13/1987       | 11 | Rutgers              | Nyack, N.Y.              |
| 16 I | Meyers, Jakobi      | WR  | 6-2  | 200 | 11/9/1996       | R  | North Carolina State | Lithonia, Ga.            |
|      | Michel, Sony        | RB  | 5-11 | 215 | 2/17/1995       | 2  | Georgia              | Plantation, Fla.         |
|      | Newhouse, Marshall  | OL  | 6-4  | 330 | 9/29/1988       | 10 | Texas Christian      | Dallas, Texas            |
|      | Roberts, Elandon    | LB  | 6-0  | 238 | 4/22/1994       | 4  | Houston              | Port Arthur, Texas       |
|      | Sanu Sr., Mohamed   | WR  | 6-2  | 210 | 8/22/1989       | 8  | Rutgers              | South Brunswick, N.J.    |
|      | Shelton, Danny      | DL  | 6-2  | 345 | 8/20/1993       | 5  | Washington           | Auburn, Wash.            |
|      | Simon, John         | DE  | 6-2  | 260 | 10/14/1990      | 7  | Ohio State           | Youngstown, Ohio         |
|      | Slater, Matthew     | WR  | 6-0  | 205 | 9/9/1985        | 12 | UCLA                 | Anaheim, Calif.          |
|      | Stidham, Jarrett    | QB  | 6-3  | 215 | 8/8/1996        | R  | Auburn               | Stephenville, Texas      |
|      | Thuney, Joe         | OL  | 6-5  | 308 | 11/18/1992      | 4  | North Carolina State | Centerville, Ohio        |
|      | Van Noy, Kyle       | LB  | 6-3  | 250 | 3/26/1991       | 6  | Brigham Young        | Reno, Nev.               |
|      | Watson, Ben         | TE  | 6-3  | 255 | 12/18/1980      | 16 | Georgia              | Rock Hill, S.C.          |
|      | White, James        | RB  | 5-10 | 205 | 2/3/1992        | 6  | Wisconsin            | Ft. Lauderdale, Fla.     |
|      | Williams, Joejuan   | CB  | 6-3  | 212 | 12/6/1997       | R  | Vanderbilt           | Nashville, Tenn.         |
|      | Winovich, Chase     | DL  | 6-3  | 250 | 4/19/1995       | R  | Michigan             | Jefferson Hills, Pa.     |
| 91 \ | Wise Jr., Deatrich  | DL  | 6-5  | 275 | 7/26/1994       | 3  | Arkansas             | Carrollton, Texas        |
| 76   | Wynn, Isaiah        | OL  | 6-2  | 310 | 12/9/1995       | 2  | Georgia              | St. Petersburg, Fla.     |

|    | NUMERICAL ROSTE    | R   |
|----|--------------------|-----|
| #  | NAME               | POS |
| 2  | Nick Folk          | K   |
| 4  | Jarrett Stidham    | QB  |
| 6  | Cody Kessler       | QB  |
| 7  | Jake Bailey        | Р   |
| 11 | Julian Edelman     | WR  |
| 12 | Tom Brady          | QB  |
| 13 | Phillip Dorsett II | WR  |
| 14 | Mohamed Sanu Sr.   | WR  |
| 15 | N'Keal Harry       | WR  |
| 16 | Jakobi Meyers      | WR  |
| 18 | Matthew Slater     | WR  |
| 21 | Duron Harmon       | DB  |
| 23 | Patrick Chung      | s   |
| 24 | Stephon Gilmore    | СВ  |
| 25 | Terrence Brooks    | DB  |
| 26 | Sony Michel        | RB  |
| 27 | J.C. Jackson       | DB  |
| 28 | James White        | RB  |
| 29 | Justin Bethel      | DB  |
| 30 | Jason McCourty     | CB  |
| 31 | Jonathan Jones     | DB  |
| 32 | Devin McCourty     | DB  |
| 33 | Joeiuan Williams   | CB  |
| 34 | Rex Burkhead       | RB  |
| 37 | Damien Harris      | RB  |
|    |                    |     |
| 38 | Brandon Bolden     | RB  |
| 43 | Nate Ebner         | DB  |
| 49 | Joe Cardona        | LS  |
| 50 | Chase Winovich     | DL  |
| 51 | Ja'Whaun Bentley   | LB  |
| 52 | Elandon Roberts    | LB  |
| 53 | Kyle Van Noy       | LB  |
| 54 | Dont'a Hightower   | LB  |
| 55 | John Simon         | DE  |
| 58 | Jamie Collins Sr.  | LB  |
| 61 | Marcus Cannon      | OL  |
| 62 | Joe Thuney         | OL  |
| 65 | Jermaine Eluemunor | OL  |
| 66 | James Ferentz      | OL  |
| 69 | Shaq Mason         | OL  |
| 70 | Adam Butler        | DL  |
| 71 | Danny Shelton      | DL  |
| 72 | Marshall Newhouse  | OL  |
| 74 | Korey Cunningham   | OL  |
| 75 | Ted Karras         | OL  |
| 76 | Isaiah Wynn        | OL  |
| 83 | Matt LaCosse       | TE  |
| 84 | Ben Watson         | TE  |
| 85 | Ryan Izzo          | TE  |
| 90 | Shilique Calhoun   | LB  |
| 91 | Deatrich Wise Jr.  | DL  |
| 93 | Lawrence Guy       | DL  |
| 99 | Byron Cowart       | DL  |
| 55 | 53.511 00Wait      | DL  |

| PRACT | PRACTICE SQUAD    |     |     |     |            |    |                 |                     |  |
|-------|-------------------|-----|-----|-----|------------|----|-----------------|---------------------|--|
| #     | NAME              | POS | HT  | WT  | BORN       | YR | COLLEGE         | H.S. HOMETOWN       |  |
| 10    | Adeboyejo, Quincy | WR  | 6-3 | 200 | 5/26/1995  | 2  | Mississippi     | Cedar Hill, Texas   |  |
| 96    | Bower, Tashawn    | DL  | 6-5 | 250 | 2/18/1995  | 3  | Louisiana State | Somerville, N.J.    |  |
| 35    | Brooks, Nate      | CB  | 6-0 | 192 | 9/5/1996   | R  | North Texas     | Whitehouse, Texas   |  |
| 67    | Gauthier, Tyler   | OL  | 6-5 | 305 | 6/29/1997  | R  | Miami (Fla.)    | Venice, Fla.        |  |
| 59    | Hall, Terez       | LB  | 6-2 | 235 | 11/18/1996 | R  | Missouri        | Lithonia, Ga.       |  |
| 48    | Munson, Calvin    | LB  | 6-0 | 243 | 12/27/1994 | 2  | San Diego State | St. Charles, Mo.    |  |
| 17    | Ross, Devin       | WR  | 5-9 | 192 | 8/12/1995  | 1  | Colorado        | Los Angeles, Calif. |  |
| 92    | Thurman, Nick     | DL  | 6-4 | 305 | 6/12/1995  | 1  | Houston         | Dallas, Texas       |  |
| 68    | Toran, Najee      | OL  | 6-2 | 305 | 11/15/1995 | 1  | UCLA            | Houston, Texas      |  |

|    | PRACTICE SQUAD   |     |  |  |  |  |  |  |  |
|----|------------------|-----|--|--|--|--|--|--|--|
| #  | NAME             | POS |  |  |  |  |  |  |  |
| 10 | Quincy Adeboyejo | WR  |  |  |  |  |  |  |  |
| 17 | Devin Ross       | WR  |  |  |  |  |  |  |  |
| 35 | Nate Brooks      | CB  |  |  |  |  |  |  |  |
| 48 | Calvin Munson    | LB  |  |  |  |  |  |  |  |
| 59 | Terez Hall       | LB  |  |  |  |  |  |  |  |
| 67 | Tyler Gauthier   | OL  |  |  |  |  |  |  |  |
| 68 | Najee Toran      | OL  |  |  |  |  |  |  |  |
| 92 | Nick Thurman     | DL  |  |  |  |  |  |  |  |
| 96 | Tashawn Bower    | DL  |  |  |  |  |  |  |  |

| RESER | RESERVE/INJURED     |     |     |     |            |    |                       |                    |  |  |  |
|-------|---------------------|-----|-----|-----|------------|----|-----------------------|--------------------|--|--|--|
| #     | NAME                | POS | HT  | WT  | BORN       | YR | COLLEGE               | H.S. HOMETOWN      |  |  |  |
| 60    | Andrews, David      | С   | 6-3 | 300 | 7/10/1992  | 5  | Georgia               | Johns Creek, Ga.   |  |  |  |
| 58    | Davis, Keionta      | DL  | 6-4 | 280 | 3/1/1994   | 3  | Tennessee-Chattanooga | Chattanooga, Tenn. |  |  |  |
| 46    | Develin, James      | FB  | 6-3 | 255 | 7/23/1988  | 7  | Brown                 | Gilbertsville, Pa. |  |  |  |
| 64    | Froholdt, Hjalte    | OL  | 6-5 | 310 | 8/20/1996  | R  | Arkansas              | Bradenton, Fla.    |  |  |  |
| 42    | Gant, Malik         | DB  | 6-2 | 203 | 5/29/1997  | R  | Marshall              | Washington, D.C.   |  |  |  |
| 3     | Gostkowski, Stephen | K   | 6-1 | 215 | 1/28/1984  | 14 | Memphis               | Madison, Miss.     |  |  |  |
| 47    | Johnson, Jakob      | FB  | 6-3 | 255 | 12/15/1994 | 1  | Tennessee             | Stuttgart, Germany |  |  |  |
| 36    | King, Brandon       | LB  | 6-2 | 220 | 6/8/1993   | 5  | Auburn                | Alabaster, Ala.    |  |  |  |
| 80    | Olszewski, Gunner   | WR  | 6-0 | 190 | 11/26/1996 | R  | Bemidji State         | Alvin, Texas       |  |  |  |
| 95    | Rivers, Derek       | DE  | 6-5 | 250 | 5/9/1994   | 3  | Youngstown State      | Kinston, N.C.      |  |  |  |
| 41    | Ross, D'Angelo      | DB  | 5-9 | 190 | 10/29/1996 | R  | New Mexico            | La Puente, Calif.  |  |  |  |

|    | RESERVE/INJURED    |     |  |  |  |  |  |  |  |  |
|----|--------------------|-----|--|--|--|--|--|--|--|--|
| #  | NAME               | POS |  |  |  |  |  |  |  |  |
| 3  | Stephen Gostkowski | K   |  |  |  |  |  |  |  |  |
| 36 | Brandon King       | LB  |  |  |  |  |  |  |  |  |
| 41 | D'Angelo Ross      | DB  |  |  |  |  |  |  |  |  |
| 42 | Malik Gant         | DB  |  |  |  |  |  |  |  |  |
| 46 | James Develin      | FB  |  |  |  |  |  |  |  |  |
| 47 | Jakob Johnson      | FB  |  |  |  |  |  |  |  |  |
| 58 | Keionta Davis      | DL  |  |  |  |  |  |  |  |  |
| 60 | David Andrews      | С   |  |  |  |  |  |  |  |  |
| 64 | Hjalte Froholdt    | OL  |  |  |  |  |  |  |  |  |
| 80 | Gunner Olszewski   | WR  |  |  |  |  |  |  |  |  |
| 95 | Derek Rivers       | DE  |  |  |  |  |  |  |  |  |

| PRAG | PRACTICE SQUAD RESERVE/INJURED |     |     |     |          |    |             |                |  |  |  |
|------|--------------------------------|-----|-----|-----|----------|----|-------------|----------------|--|--|--|
| #    | NAME                           | POS | HT  | WT  | BORN     | YR | COLLEGE     | H.S. HOMETOWN  |  |  |  |
| 22   | Melifonwu, Obi                 | DB  | 6-4 | 224 | 4/5/1994 | 3  | Connecticut | Grafton, Mass. |  |  |  |

| · ione | TEL SQUAD KESEKT | L/ INJUICED |
|--------|------------------|-------------|
| #      | NAME             | POS         |
| 22     | Obi Melifonwu    | CB          |
|        |                  |             |

| RESER | RESERVE/NON-FOOTBALL INJURY |     |     |     |           |    |               |               |  |  |
|-------|-----------------------------|-----|-----|-----|-----------|----|---------------|---------------|--|--|
| #     | NAME                        | POS | HT  | WT  | BORN      | YR | COLLEGE       | H.S. HOMETOWN |  |  |
| 63    | Cajuste, Yodny              | OL  | 6-5 | 310 | 2/21/1996 | R  | West Virginia | Miami, Fla.   |  |  |

| ILLO. | _ 11001(1     |     |
|-------|---------------|-----|
| #     | NAME          | POS |
| 63    | Yodny Cajuste | OL  |

### HEAD COACH: BILL BELICHICK

ASSISTANTS: Cam Achord, Assistant Special Teams; Steve Belichick, Secondary, Safeties; Bret Bielema, Defenisve Line; Moses Cabrera, Head Strength and Conditioning; Nick Caley, Tight Ends; DeMarcus Covington, Outside Linebackers; Ivan Fears, Running Backs; Joe Judge, Special Teams Coordinator/Wide Receivers; Mick Lombardi, Assistant Quarterbacks; Deron Mayo, Assistant Strength and Conditioning; Jerod Mayo, Inside Linebackers; Josh McDaniels, Offensive Coordinator/Quarterbacks;  ${\it Mike Pellegrino, Cornerbacks; Cole Popovich, Assistant Running Backs; Dante Scarnecchia, Offensive Line.}\\$ 



| December 10, 2019 |                                     |          |            |            |          |        |                      |                 |
|-------------------|-------------------------------------|----------|------------|------------|----------|--------|----------------------|-----------------|
| #                 | NAME                                | POS      | HT         | WT         | AGE      | YR     | COLLEGE              | HOW ACQ.        |
| 2                 | Nick Folk                           | K        | 6-1        | 222        | 35       | 12     | Arizona              | FA-19           |
| 4                 | Jarrett Stidham                     | QB       | 6-3        | 215        | 23       | R      | Auburn               | D4b-19          |
| 6                 | Cody Kessler                        | QB       | 6-1        | 215        | 26       | 4      | Southern California  | FA-19           |
| 7                 | Jake Bailey                         | P        | 6-2        | 205        | 22       | R      | Stanford             | D5b-19          |
| 11                | Julian Edelman                      | WR       | 5-10       | 198        | 33       | 11     | Kent State           | D7a-09          |
| 12                | Tom Brady                           | QB       | 6-4        | 225        | 42       | 20     | Michigan             | D6b-00          |
| 13                | Phillip Dorsett II                  | WR       | 5-10       | 192        | 26       | 5      | Miami (Fla.)         | TR (IND)-17     |
| 14                | Mohamed Sanu Sr.                    | WR       | 6-2        | 210        | 30       | 8      | Rutgers              | TR (ATL)-19     |
| 15                | N'Keal Harry                        | WR       | 6-4        | 225        | 21       | R      | Arizona State        | D1-19           |
| 16                | Jakobi Meyers                       | WR       | 6-2        | 200        | 23       | R      | North Carolina State | FA-19           |
| 18                | Matthew Slater                      | WR       | 6-0        | 205        | 34       | 12     | UCLA                 | D5-08           |
| 21                | Duron Harmon                        | DB       | 6-1        | 205        | 28       | 7      | Rutgers              | D3b-13          |
| 23                | Patrick Chung                       | S        | 5-11       | 215        | 32       | 11     | Oregon               | FA-14           |
| 24                | Stephon Gilmore                     | СВ       | 6-1        | 202        | 29       | 8      | South Carolina       | UFA (BUF)-17    |
| 25                | Terrence Brooks                     | DB       | 5-11       | 205        | 27       | 6      | Florida State        | UFA (NYJ)-19    |
| 26                | Sony Michel                         | RB       | 5-11       | 215        | 24       | 2      | Georgia              | D1b-18          |
| 27                | J.C. Jackson                        | DB       | 6-1        | 198        | 24       | 2      | Maryland             | FA-18           |
| 28                | James White                         | RB       | 5-10       | 205        | 27       | 6      | Wisconsin            | D4b-14          |
| 29                | Justin Bethel                       | DB       | 6-0        | 200        | 29       | 8      | Presbyterian         | FA-19           |
| 30                | Jason McCourty                      | CB       | 5-11       | 195        | 32       | 11     | Rutgers              | TR (CLE)-18     |
| 31                | Jonathan Jones                      | DB       | 5-10       | 190        | 26       | 4      | Auburn               | FA-16           |
| 32                | Devin McCourty                      | DB       | 5-10       | 195        | 32       | 10     | Rutgers              | D1-10           |
| 33                | Joejuan Williams                    | CB       | 6-3        | 212        | 22       | R      | Vanderbilt           | D2-19           |
| 34                | Rex Burkhead                        | RB       | 5-10       | 212        | 29       | 7      | Nebraska             | UFA (CIN)-17    |
| 37                | Damien Harris                       | RB       | 5-10       | 213        | 22       | R      | Alabama              | D3b-19          |
| 38                | Brandon Bolden                      | RB       | 5-11       | 220        | 29       | 8      | Mississippi          | UFA (MIA)-19    |
| 43                | Nate Ebner                          | DB       | 6-0        | 215        | 30       | 8      | Ohio State           | D6-12           |
| 49                | Joe Cardona                         | LS       | 6-3        | 215        | 27       | 5      |                      | D5-15           |
| 50                | Chase Winovich                      | DL       | 6-3        | 250        | 24       | R      | Navy                 |                 |
| 50                |                                     | LB       | 6-3<br>6-2 | 250<br>255 |          | к<br>2 | Michigan             | D3a-19          |
| 52                | Ja'Whaun Bentley<br>Elandon Roberts | LB       | 6-0        | 238        | 23<br>25 | 4      | Purdue<br>Houston    | D5-18<br>D6b-16 |
| 52                |                                     | LB       | 6-3        | 238<br>250 | 28       | 6      |                      |                 |
|                   | Kyle Van Noy                        |          |            | 260        |          | 8      | Brigham Young        | TR (DET)-16     |
| 54                | Dont'a Hightower                    | LB<br>DE | 6-3        |            | 29       | 8<br>7 | Alabama              | D1b-12          |
| 55                | John Simon                          |          | 6-2        | 260        | 29       |        | Ohio State           | FA-18           |
| 58                | Jamie Collins Sr.                   | LB       | 6-3        | 255        | 30       | 7      | Southern Mississippi | FA-19           |
| 61                | Marcus Cannon                       | OL       | 6-6        | 335        | 31       | 9      | Texas Christian      | D5a-11          |
| 62                | Joe Thuney                          | OL       | 6-5        | 308        | 27       | 4      | North Carolina State | D3a-16          |
| 65                | Jermaine Eluemunor                  | OL       | 6-4        | 335        | 24       | 3      | Texas A&M            | TR (BAL)-19     |
| 66                | James Ferentz                       | OL       | 6-2        | 300        | 30       | 4      | Iowa                 | FA-17           |
| 69                | Shaq Mason                          | OL       | 6-1        | 310        | 26       | 5      | Georgia Tech         | D4c-15          |
| 70                | Adam Butler                         | DL       | 6-5        | 300        | 25       | 3      | Vanderbilt           | FA-17           |
| 71                | Danny Shelton                       | DL       | 6-2        | 345        | 26       | 5      | Washington           | FA-19           |
| 72                | Marshall Newhouse                   | OL       | 6-4        | 330        | 31       | 10     | Texas Christian      | FA-19           |
| 74                | Korey Cunningham                    | OL       | 6-6        | 311        | 24       | 2      | Cincinnati           | TR (ARI)-19     |
| 75                | Ted Karras                          | OL       | 6-4        | 305        | 26       | 4      | Illinois             | D6c-16          |
| 76                | Isaiah Wynn                         | OL       | 6-2        | 310        | 24       | 2      | Georgia              | D1a-18          |
| 83                | Matt LaCosse                        | TE       | 6-6        | 255        | 27       | 4      | Illinois             | FA-19           |
| 84                | Ben Watson                          | TE       | 6-3        | 255        | 38       | 16     | Georgia              | FA-19           |
| 85                | Ryan Izzo                           | TE       | 6-5        | 255        | 23       | 2      | Florida State        | D7c-18          |
| 90                | Shilique Calhoun                    | LB       | 6-4        | 260        | 27       | 4      | Michigan State       | FA-19           |
| 91                | Deatrich Wise Jr.                   | DL       | 6-5        | 275        | 25       | 3      | Arkansas             | D4-17           |
| 93                | Lawrence Guy                        | DL       | 6-4        | 315        | 29       | 9      | Arizona State        | UFA (BAL)-17    |
| 99                | Byron Cowart                        | DL       | 6-3        | 300        | 23       | R      | Maryland             | D5a-19          |

PRACTICE SQUAD

| #  | NAME             | POS | HT  | WT  | AGE | YR | COLLEGE         | HOW ACQ. |
|----|------------------|-----|-----|-----|-----|----|-----------------|----------|
| 10 | Quincy Adeboyejo | WR  | 6-3 | 200 | 24  | 2  | Mississippi     | FA-19    |
| 17 | Devin Ross       | WR  | 5-9 | 192 | 24  | 1  | Colorado        | FA-19    |
| 35 | Nate Brooks      | CB  | 6-0 | 192 | 23  | R  | North Texas     | FA-19    |
| 48 | Calvin Munson    | LB  | 6-0 | 243 | 24  | 2  | San Diego State | FA-18    |
| 59 | Terez Hall       | LB  | 6-2 | 235 | 23  | R  | Missouri        | FA-19    |
| 67 | Tyler Gauthier   | OL  | 6-5 | 305 | 22  | R  | Miami (Fla.)    | FA-19    |
| 68 | Najee Toran      | OL  | 6-2 | 305 | 24  | 1  | UCLA            | FA-19    |
| 92 | Nick Thurman     | DL  | 6-4 | 305 | 24  | 1  | Houston         | FA-19    |
| 96 | Tashawn Bower    | DL  | 6-5 | 250 | 24  | 3  | Louisiana State | FA-19    |

|    | RESERVE/INJURED    |     |     |     |     |    |                       |             |
|----|--------------------|-----|-----|-----|-----|----|-----------------------|-------------|
| #  | NAME               | POS | HT  | WT  | AGE | YR | COLLEGE               | DATE        |
| 3  | Stephen Gostkowski | K   | 6-1 | 215 | 35  | 14 | Memphis               | (10/2/2019) |
| 36 | Brandon King       | LB  | 6-2 | 220 | 26  | 5  | Auburn                | (8/25/2019) |
| 41 | D'Angelo Ross      | DB  | 5-9 | 190 | 23  | R  | New Mexico            | (8/13/2019) |
| 42 | Malik Gant         | DB  | 6-2 | 203 | 22  | R  | Marshall              | (8/31/2019) |
| 46 | James Develin      | FB  | 6-3 | 255 | 31  | 7  | Brown                 | (9/23/2019) |
| 47 | Jakob Johnson      | FB  | 6-3 | 255 | 24  | 1  | Tennessee             | 10/14/2019) |
| 58 | Keionta Davis      | DL  | 6-4 | 280 | 25  | 3  | Tennessee-Chattanooga | (8/26/2019) |
| 60 | David Andrews      | С   | 6-3 | 300 | 27  | 5  | Georgia               | (8/31/2019) |
| 64 | Hjalte Froholdt    | OL  | 6-5 | 310 | 23  | R  | Arkansas              | (8/31/2019) |
| 80 | Gunner Olszewski   | WR  | 6-0 | 190 | 23  | R  | Bemidji State         | (11/19/19)  |
| 95 | Derek Rivers       | DE  | 6-5 | 250 | 25  | 3  | Youngstown State      | (8/31/2019) |

|   | PRACTICE SQUAD RESERVE/INJURED |     |    |     |     |    |         |              |
|---|--------------------------------|-----|----|-----|-----|----|---------|--------------|
| # | NAME                           | POS | HT | WT  | AGE | YR | COLLEGE | DATE         |
|   | 01:14 :::                      |     |    | 004 | 0.5 | _  | 0 " '   | (44/40/0040) |

|    | RESERVE/NON-FOOTBALL INJURY |     |     |     |     |    |               |             |
|----|-----------------------------|-----|-----|-----|-----|----|---------------|-------------|
| #  | NAME                        | POS | HT  | WT  | AGE | YR | COLLEGE       | DATE        |
| 63 | Yodny Caiuste               | OL  | 6-5 | 310 | 23  | R  | West Virginia | (8/31/2019) |



# 2019 Positional Roster

| NAME   |        | A                                       |     |      |     | December 10, | 2019 |                 |                          |
|--|--------|---|-----|------|-----|--------------|------|-----------------|--------------------------|
| Defended    |        |   |     |      |     | DEFENSE (2   | 24)  |                 |                          |
| 7-20   Belar, Autam   D.   6-5   300   47,127999   3   Vanderhill   Duramille, Teose   Tompo, Fis.   20   20   Covert Byron   D.   6-3   300   37,071990   9   Antono State   Las Vegas, New   Authorn, Washington   D.   6-3   20   37,071990   9   Antono State   Las Vegas, New   Authorn, Washington   D.   6-3   20   37,071990   7   Chris State   Authorn, Washington   D.   6-3   20   37,071990   7   Chris State   Carrollian, Towas   D.   6-3   20   37,071990   7   Chris State   Carrollian, Towas   D.   6-3   20   37,071990   7   Chris State   Carrollian, Towas   D.   6-3   20   37,071990   7   Chris State   Medicleson, N.J.   Medicles   |        |   | POS | нт   | WT  | BORN         | YR   | COLLEGE         | H.S. HOMETOWN            |
| 99 Covert, Person  OL 6-3 300 S/2017995 R Montrod  Graph Grant  OL 6-3 315 S/2017995 S Woshington  Alburn, Wesh.  128 Vest Control  OL 6-3 315 S/2017995 S Woshington  Alburn, Wesh.  OL 6-3 315 S/2017995 S Woshington  Alburn, Wesh.  OL 6-3 250 Vest Control  OL 6-3 315 S/2017995 S Woshington  Alburn, Wesh.  OL 6-3 250 Vest Control  OL 6-4 250 Vest Control  OL 6-5 250 Vest Control  OL 6-6 250 Ves |        |   | DL  | 6-5  | 300 | 4/12/1994    | 3    | Vanderbilt      | Duncanville, Texas       |
| The Section, Clamp   Discovery   Discove   |        |   |     |      |     |              |      |                 |                          |
| Section   Dec    | 93     | Guy, Lawrence                           | DL  | 6-4  | 315 | 3/17/1990    | 9    | Arizona State   | Las Vegas, Nev.          |
| 50   Microch, Clease   Discription   Co. 6-5   225   47.97/95/1994   Per   Microche, Debrit   Discription   Co. 6-5   225   27.776/1994   Per   Microche, Debrit   Discription   Co. 6-5   225   8/24/1995   Purdue   Genarden, Md.  | 71     | Shelton, Danny                          | DL  | 6-2  | 345 | 8/20/1993    | 5    | Washington      | Auburn, Wash.            |
| 1  |        | Simon, John                             |     |      |     | 10/14/1990   |      |                 | Youngstown, Ohio         |
| LINEBACKER (6)   |        |   |     |      |     |              |      | -               |                          |
| Section  |        | '                                       | DL  | 6-5  | 275 | 7/26/1994    | 3    | Arkansas        | Carrollton, Texas        |
| Section   Sect   |        |   |     |      |     | 0/04/4005    | _    |                 |                          |
| Section   Sect   |        | • |     |      |     |              |      |                 |                          |
| Separate   Bendrom   B   |        |   |     |      |     |              |      | _               | ,                        |
| Separate    |        |   |     |      |     |              |      |                 |                          |
| 18   |        | -                                       |     |      |     |              |      |                 | 5,                       |
| DEFENSIVE BACK (11) 29 Bethel, Justin DB 6-0 200 6/17/1990 8 Presbyterian Bythewood, S.C. 25 Brooks, Terrence DB 5-11 205 3/1992 6 Florids State Dunnellon, Flat 223 Chung, Fathick 5 5-11 215 3/19/1992 1 Priorids State Dunnellon, Flat 23 Chung, Fathick 5 5-11 215 3/19/1992 1 Priorids State Dunnellon, Flat 24 Gilmore, Stephen CB 6-1 205 1/14/1998 8 Ohio State Dublin, Ohio Chief 24 Gilmore, Stephen CB 6-1 205 1/14/1998 8 Ohio State Dublin, Ohio Chief 27 Jackson, I.C. DB 6-1 199 1/14/1999 7 Responsible 1 Priorids State 1 Priorids S |        |   |     |      |     |              |      |                 |                          |
| 25 Brooks, Terrence  |        |   |     |      |     | ., .,        |      | 3               |                          |
| 23   Churg, Patrick   S   S-11   215   81/19/897   11   0 region   Rancho Cuarmonga, Calif.  | 29     | Bethel, Justin                          | DB  | 6-0  | 200 | 6/17/1990    | 8    | Presbyterian    | Blythewood, S.C.         |
| 43 Blone, Nate  43 Glimore, Stephon  44 Glimore, Stephon  45 Glimore, Stephon  46 Glimore, Stephon  46 Glimore, Stephon  47 Glimore, Stephon  48 Glimore, Stephon  48 Glimore, Stephon  49 Glimore, Stephon  40 Glimore, Johnshill  40 Glimore, Johnshill  41 Jammon, Duron  41 Jammon, Duron  41 Jammon, Duron  42 Jadson, J.C.  43 Jander, J.C.  44 Glimore, Johnshill  45 Jander, Johnshill  46 Jander, Johnshill  47 Jadson, Johnshill  48 Jander, Johnshill  48 Jander, Johnshill  49 Jander, Johnshill  40 Jander, Johnshill  40 Jander, Johnshill  40 Jander, Johnshill  40 Jander, Johnshill  41 Jander, Johnshill  42 Jander, Johnshill  43 Jander, Johnshill  44 Jander, Johnshill  45 Jander, Johnshill  46 Jander, Johnshill  47 Jander, Johnshill  48 Jander, Johnshill  48 Jander, Johnshill  49 Jander, Johnshill  40 Jander, Johnshill  41 Jander, Johnshill  42 Jander, Johnshill  43 Jander, Johnshill  44 Jander, Johnshill  45 Jander, Johnshill  46 Jander, Johnshill  47 Jander, Johnshill  48 Jander, Johnshill  49 Jander, Johnshill  40 Jander, Johnshill  40 Jander, Johnshill  40 Jander, Johnshill  40 Jander, Johnshill  41 Jander, Johnshill  42 Jander, Johnshill  43 Jander, Johnshill  44 Jander, Johnshill  45 Jander, Johnshill  46 Jander, Johnshill  47 Jander, Johnshill  48 Jander, Johnshill  49 Jander, Johnshill  40 Jander, Johnshill  40 Jander, Johnshill  40 Jander, Johnshill  40 Jander, Johnshill  41 Jander, Johnshill  42 Jander, Johnshill  43 Jander, Johnshill  44 Jander, Johnshill  45 Jander, Johnshill  46 Jander, Johnshill  47 Jander, Johnshill  48 Jander, Johnshill  49 Jander, Johnshill  40 Jander, Johnshill  40 Jander, Johnshill  40 Jander, Johnshill  40 Jander, Johnshill  41 Jander, Johnshill  42 Jander, Johnshill  43 Jander, Johnshill  44 Jander, Johnshill  45 Jander, Johnshill  46 Jander, Johnshill  47 Jander, Johnshill  48 Jander, Johnshill  40 Jander, Johnshill  40 Jander, Johnshill  40 Jander, J | 25     | Brooks, Terrence                        | DB  | 5-11 | 205 | 3/2/1992     | 6    | Florida State   | Dunnellon, Fla.          |
| 14   Gilmore, Stephon   CB   6-1   202   9/19/1990   8   South Carolina   Rock-Hill, S.C.  | 23     | Chung, Patrick                          | S   | 5-11 | 215 | 8/19/1987    | 11   | Oregon          | Rancho Cucamonga, Calif. |
| 12   Harmon, Duron   |        |   |     |      |     | 12/14/1988   |      |                 |                          |
| 27   |        |   |     |      |     |              |      |                 |                          |
| 13   |        | •                                       |     |      |     |              |      | -               |                          |
| 20   |        |   |     |      |     |              |      |                 |                          |
| 10   |        | ,                                       |     |      |     |              |      |                 |                          |
| ## MAME  |        | **                                      |     |      |     |              |      | -               | • •                      |
| ## NAME POS HT VT BORN YF COLLEGE H.S. HOMETOWN  OFFENSIVE LINE (9)  61 Cannon, Marcus OL 6-6 315 58/1988 9 Texas Christian Odessa, Texas 61 Cannon, Marcus OL 6-6 315 58/1988 9 Texas Christian Odessa, Texas 65 Elementor, Jemaine OL 6-1 315 58/17989 3 Texas A&M Rockaway, N.J. 66 Ferentz, James OL 6-2 300 68/1989 4 lowa lowa City, Iowa 10 Cannon, Jemaine OL 6-1 310 8/28/1993 5 Georgia Tech Columbia, Tenn. 27 Newhouse, Marshall OL 6-1 310 8/28/1993 5 Georgia Tech Columbia, Tenn. 27 Newhouse, Marshall OL 6-4 310 310 12/9/1988 10 Texas Christian Dallas, Texas 64 Cannon, Marcus Cannon, Marcus OL 6-1 310 8/28/1993 5 Georgia Tech Columbia, Texas 64 Cannon, Marcus Ca |        |   |     |      |     |              |      | -               |                          |
| ## MAME POS NT VI BORN YR COLLEGE H.S.HOMETOWN DIFFERSIVE LINE (9) 61 Cannon, Marcus OL, 6-6 335 5/8/1988 9 Texas Christian Odessa, Texas AC Cannon, Marcus OL, 6-6 335 5/8/1988 9 Texas Christian Odessa, Texas Christian Odessa, Texas AC Cannon, C. Cannon | JJ     | vinianis, Jocjudii                      | CD  | 0-3  | 212 |              |      | variaci bilt    | reastreme, TCIII.        |
| OFFENSIVE LINE (9)   | #      | NAME                                    | POS | нт   | WT  |              |      | COLLEGE         | H.S. HOMETOWN            |
| A Cunningham, Korey  |        |   |     |      |     |              |      |                 |                          |
| Elementor, Jermáne   O.L   | 61     |   |     |      | 335 | 5/6/1988     |      | Texas Christian |                          |
| Ferrentz, James  |        | Cunningham, Korey                       | OL  | 6-6  | 311 | 5/17/1995    |      | Cincinnati      | Montavallo, Ala.         |
| 15   |        |   |     |      |     |              |      |                 | •                        |
| 99 Mason, Shaq OL 6-1 310 8/28/1993 5 Georgia Tech Columbia, Tenn. 172 Newhouse, Marshall OL 6-4 330 9/29/1988 10 Tevas Christian Dallas, Texas 6-2 Thuney, Joe OL 6-5 308 11/18/1992 4 North Carolina State Centerville, Ohio 76 Wynn, Isalah OL 6-2 310 12/9/1995 2 Georgia St. Petersburg, Fla. QUARTERBACK (3)  12 Brady, Tom QB 6-4 225 8/3/1977 20 Michigan San Mateo, Calif. 6 Kessler, Cody QB 6-1 215 5/11/1993 26 Southern California Bakersfield, Calif. 9 Stidham, Jarrett QB 6-3 215 8/8/1996 R Auburn Stephenville, Texas WIDE RECEIVER (6)  13 Dorsett II, Phillip WR 5-10 192 1/5/1993 5 Miami (Fla.) Fl. Lauderdale, Fla. 11 Edelman, Julian WR 5-10 198 5/22/1986 11 Kent State Redwood City, Calif. 11 Hedleman, Julian WR 6-4 225 12/17/1997 R Arizona State Chandler, Airz. 16 Meyers, Jakobi WR 6-4 225 12/17/1997 R R Arizona State Chandler, Airz. 14 Sanu Sr., Mohamed WR 6-2 200 11/39/1996 R North Carolina State Lithonia, Ga. 18 Slater, Matthew WR 6-0 205 9/9/1985 12 U.CLA Anaheim, Calif. RIXINIMIA BACK (5)  38 Bolden, Brandon RB 5-11 220 1/26/1990 8 Mississippi Baton Rouge, La. Plaris, Damien RB 5-11 213 2/11/1997 R Alabama Richmond, Ky. Plaris, Damien RB 5-11 213 2/11/1997 R Alabama Richmond, Ky. Plaris, Damien RB 5-10 205 2/3/1992 6 Wisconsin Ft. Lauderdale, Fla. TICHT END (3)  4 Burkhaed, Rex RB 5-10 205 2/3/1992 6 Wisconsin Ft. Lauderdale, Fla. TICHT END (3)  5 EVELLISTS (3)  5 FECIALISTS (3)  5 FECIALISTS (3)  7 Balley, Jake P P S HT WT BORN YR COLLEGE H.S. HOMETOWN  5 FECIALISTS (3)  6 Georgia Plantation, Fla. Plantano, Fla. Plantano, Ra. Reservey/TNUNERC (11)  6 Andrews, David C G-3 300 7/10/1992 5 Navy El Gajon, Calif. Plantano, Ra. Reservey/TNUNERC (11)  6 Andrews, David C G-3 300 7/10/1992 5 Navy El Gajon, Calif. Plantanoga, Flantanoga, Flantanog |        |   |     |      |     |              |      |                 | •                        |
| Newhouse, Marshall   OL   6-4   330   9/29/1988   10   Texas Christian   Dellas, Texas   |        |   |     |      |     |              |      |                 |                          |
| Fig.      |        |   |     |      |     |              |      | -               |                          |
| 76 Wymn, Isalah QL 6-2 310 12/9/1995 2 Georgia St. Petersburg, Fla. QUARTERBACK (3)  12 Brady, Tom QB 6-4 225 8/3/1977 20 Michigan San Mateo, Calif. 6 Kessler, Cody QB 6-1 215 5/11/1993 26 Southern California Bakersfield, Calif. 4 Stidham, Jarrett QB 6-3 215 8/8/1996 R Auburn Glifornia Bakersfield, Calif. 1 Standam, Juriah Jarrett QB 6-3 215 8/8/1996 R Auburn Glifornia Bakersfield, Calif. 1 Standam, Juriah Jarrett QB 6-3 215 8/8/1996 R Auburn Glifornia Bakersfield, Calif. 1 Standam, Juliah WR 5-10 192 1/5/1993 5 Miami (Fla.) Ft. Lauderdale, Fla. 1 Edelman, Juliah WR 5-10 198 5/22/1986 11 Kent State Redwood City, Calif. 1 Standam, Juliah WR 6-4 225 12/17/1997 R Artzona State Chandler, Ariz. Lithonia, Ga. 1 Standam, Juliah WR 6-2 200 11/9/1996 R North Carolina State Lithonia, Ga. 1 Standam, Juliah WR 6-2 200 11/9/1996 R North Carolina State Lithonia, Ga. 1 Standam, Juliah WR 6-2 200 11/9/1996 R North Carolina State Lithonia, Ga. 1 Standam, Juliah WR 6-2 200 11/9/1998 B Rutgers South Brunswick, N.J. 1 Slater, Matthew WR 6-0 205 9/9/1985 12 UCLA Anaheim, Calif. R. RUNNINING BACK (5) S Standam Relification Standam, Juliah WR 6-1 202 1/26/1990 8 Mississippi Baton Rouge, La. 1 Standam, Ramber R |        |   |     |      |     |              |      |                 |                          |
| QUANTERBACK (3)  |        |   |     |      |     |              |      |                 |                          |
| Brady, Tom   |        |   | OL. | 02   | 310 | 12/3/1333    | -    | Georgia         | Sc. r cccrsburg, riu.    |
| 6 Kessler, Cody   QB   6-1   215   5/11/1993   26   Southern California   Bakersfield, Calif.   4   Stidham, Jarrett   QB   6-3   215   8/8/1996   R   Auburn   Stephenville, Texas    WIDE RECEIVER (6)   13   Dorsett II, Phillip   WR   5-10   192   1/5/1993   5   Miami (Fla.)   Ft. Lauderdale, Fla.   11   Edelman, Julian   WR   5-10   198   5/22/1986   11   Kent State   Redwood City, Calif.   15   Harry, N'Keal   WR   6-4   225   12/17/1997   R   Arizona State   Chandler, Ariz.   16   Meyers, Jakobi   WR   6-2   210   8/22/1989   8   Rutgers   South Brunswick, N.J.   18   Stater, Matthew   WR   6-2   210   8/22/1989   8   Rutgers   South Brunswick, N.J.   18   Stater, Matthew   WR   6-0   205   9/9/1985   12   UCLA   Anahelm, Calif.    RUNNING BACK (5)   38   Bolden, Brandon   RB   5-11   220   1/26/1990   8   Mississippi   Baton Rouge, La.   34   Burkhead, Rex   RB   5-10   215   7/2/1990   7   Nebraska   Plano, Texas   Plano, Texas   37   Harris, Damien   RB   5-11   213   21/11/1997   R   Alabama   Richmond, Ky,   28   White, James   RB   5-11   215   21/37/1995   2   Georgia   Plantation, Fla.   28   White, James   RB   5-10   205   2/3/1992   6   Wisconsin   Ft. Lauderdale, Fla.    TIGHT END (3)   South   TE   6-5   255   12/11/1995   2   Florida State   Sparta, N.J.   38   LaCosse, Matt   TE   6-6   255   9/21/1992   4   Illinois   Naperville, Illi.   4   Watson, Ben   TE   6-3   255   12/18/1990   16   Georgia   Rock Hill, S.C.    SPECIALISTS (3)   Shawy   College   H.S. HOMETOWN    RESERVE/INJURED (11)   Shawy   College   H.S. HOMETOWN    RESERVE/INJURD (11)   Shaws   Pa   6-2   205   6/18/1997   R   Stanford   Solana Beach, Calif.   4   NAME   POS   HT   WT   BORN   YR   COLLEGE   H.S. HOMETOWN    RESERVE/INJURD (11)   Shaws   Radional   Reserve   Radional   Reserve   Radional   Reserve   Radional   Radional  |        |   | ОВ  | 6-4  | 225 | 8/3/1977     | 20   | Michigan        | San Mateo, Calif.        |
| ## Stidham, Jarrett   QB   6-3   215   8/8/1996   R   Auburn   Stephenville, Texas   WIDE RECEIVER (6)     ## NAME   Pos   HT   WIT   BORN   YR   COLLEGE   H.S. HOMETOWN   Election, Julian   QB   6-3   225   21/15/1993   5   Miami (Fla.)   Ft. Lauderdale, Fla.   Ft. Lauderda |        | * '                                     | -   |      |     |              |      | -               |                          |
| 13   | 4      |   | -   | 6-3  | 215 |              | R    | Auburn          |                          |
| 11 Edelman, Julian WR 5-10 198 5/22/1986 11 Kent State Redwood City, Calif. Charler, NTKeal WR 6-4 225 12/17/1997 R Arizona State Chandler, Artz. Chandler, Artz. Charler,  | WIDE F | RECEIVER (6)                            |     |      |     |              |      |                 |                          |
| Harry, N'Keal   Wirk   6-4   225   12/17/1997   R   Arizona State   Chandler, Ariz.  | 13     | Dorsett II, Phillip                     | WR  | 5-10 | 192 | 1/5/1993     | 5    | Miami (Fla.)    | Ft. Lauderdale, Fla.     |
| 16 Meyers, Jakobi WR 6-2 200 11/9/1996 R North Carolina State Lithonia, Ga. 14 Sanu Sr., Mohamed WR 6-2 210 8/22/1989 8 Rutgers South Brunswick, N.J. 18 Stater, Matthew WR 6-0 205 9/9/1985 12 UCLA Anaheim, Calif.  RUNNING BACK (5) 38 Bolden, Brandon RB 5-11 220 1/26/1990 8 Mississippi Baton Rouge, La. 34 Burkhead, Rex RB 5-10 215 7/2/1990 7 Nebraska Plano, Texas 37 Harris, Damien RB 5-11 213 2/11/1995 R Alabama Richmond, Ky. 28 White, Sames RB 5-10 205 2/3/1992 6 Wisconsin Ft. Lauderdale, Fla.  17GHT END (3) 85 Izzo, Ryan TE 6-5 255 12/21/1995 2 Florida State Sparta, N.J. 83 LaCosse, Matt TE 6-8 255 9/21/1995 2 Florida State Sparta, N.J. 84 Watson, Ben TE 6-3 255 12/18/1890 16 Georgia Rock Hill, S.C.  SPECIALISTS (3)  7 Bailey, Jake P 6-2 205 6/18/1997 R Stanford Solana Beach, Calif. 49 Cardona, Joe LS 6-3 245 4/16/1992 5 Navy El Cajon, Calif. 2 Folk, Nick K 6-1 222 11/15/1994 12 Arizona Sherman Oaks, Calif.  85 Davis, Keionta DL 6-4 280 3/1/1994 3 Tennessee-Chattanooga Chattanooga, Tenn. 46 Develin, James FB 6-3 255 7/23/1988 7 Brown Gilbertsville, Pa.  86 Davis, Keionta DL 6-4 280 3/1/1994 3 Tennessee-Chattanooga Chattanooga, Tenn. 47 Johnson, Jakob FB 6-3 255 7/23/1988 7 Brown Gilbertsville, Pa. 48 Gostkowski, Stephen K 6-1 215 1/28/1984 14 Memphis Madison, Miss. 47 Johnson, Jakob FB 6-3 255 7/21/1994 1 Tennessee Stuttgart, Germany 48 Gostkowski, Stephen K 6-1 215 1/28/1984 14 Memphis Madison, Miss. 47 Johnson, Jakob FB 6-3 255 7/21/1994 1 Tennessee Stuttgart, Germany 48 Rose, Davis, Keionta DL 6-5 250 5/9/1994 3 Tennessee Stuttgart, Germany 49 Olszewski, Gunner WR 6-0 190 11/26/1996 R Bemidji State Alvin, Texas 49 Cost, Malik DB 6-2 203 5/9/1997 R Arshall Washington, D.C. 40 Andrews, David C 6-3 205 5/9/1994 R Arkansas Bradenton, Fla. 40 Develin, James FB 6-3 255 7/23/1988 7 Brown Gilbertsville, Pa. 41 Gant, Malik DB 6-2 203 5/9/1994 R Arkansas Bradenton, Fla. 42 Gant, Malik DB 6-2 203 5/9/1994 R Arkansas Bradenton, Fla. 43 Gostkowski, Stephen K 6-1 215 1/28/1984 14 Memphis Madison, Miss. 44 Johnson, Jakob  |        | Edelman, Julian                         |     |      |     | 5/22/1986    |      |                 | **                       |
| 14 Sanu Sr., Mohamed WR 6-2 210 8/22/1989 8 Rutgers South Brunswick, N.J. 18 Slater, Matthew WR 6-0 205 9/9/1985 12 UCLA Anahelm, Calif. RUNNING BACK (5)  38 Bolden, Brandon RB 5-11 220 1/26/1990 8 Mississippi Baton Rouge, La. 34 Burkhead, Rex RB 5-10 215 7/2/1990 7 Nebraska Plano, Texas 37 Harris, Damien RB 5-11 213 2/11/1997 R Alabama Richmond, Ky. 26 Michel, Sony RB 5-11 215 2/17/1995 2 Georgia Plantation, Fila, 28 White, James RB 5-10 205 2/3/1992 6 Wisconsin Ft. Lauderdale, Fila.  11GHT END (3)  85 Lzzo, Ryan TE 6-5 255 12/21/1995 2 Florida State Sparta, N.J. 81 LaCosse, Matt TE 6-8 255 9/21/1992 4 Illinois Naperville, Illi. 84 Watson, Ben TE 6-3 255 12/18/1980 16 Georgia Rock Hill, S.C.  ***SPECIALISTS (3)**  ***MAME*** POS*** HT WT BORN YR COLLEGE H.S. HOMETOWN  ***SPECIALISTS (3)**  ***RESERVE/INJURED (11)**  #** NAME*** POS*** HT WT BORN YR COLLEGE H.S. HOMETOWN  ***RESERVE/INJURED (11)**  #** NAME*** POS*** HT WT BORN YR COLLEGE H.S. HOMETOWN  ***RESERVE/INJURED (11)**  #** NAME*** POS*** HT WT BORN YR COLLEGE H.S. HOMETOWN  ***RESERVE/INJURED (11)**  #** NAME*** POS*** HT WT BORN YR COLLEGE H.S. HOMETOWN  ***RESERVE/INJURED (11)**  #** NAME*** POS*** HT WT BORN YR COLLEGE H.S. HOMETOWN  ***RESERVE/INJURED (11)**  #** NAME*** POS*** HT WT BORN YR COLLEGE H.S. HOMETOWN  ***RESERVE/INJURED (11)**  #** NAME*** POS*** HT WT BORN YR COLLEGE H.S. HOMETOWN  ***RESERVE/INJURED (11)**  #** NAME**** POS*** HT WT BORN YR COLLEGE H.S. HOMETOWN  ***RESERVE/INJURED (11)**  #** NAME**** POS*** HT WT BORN YR COLLEGE H.S. HOMETOWN  ***RESERVE/INJURED (11)**  #** NAME**** POS**** POS*** POS*** POS*** POS*** POS*** POS*** Represe-Chatanooga Chatanooga, Tenn. Gilbertsville, Pa.  14 Goddon, Jakob FB 6-3 255 7/23/1988 7 Brown Alabaster, Ala.  15 Goddon, Jakob FB 6-3 255 7/23/1988 7 Brown Alabaster, Ala.  16 Goddon, Jakob FB 6-3 255 12/15/1994 1 Tennessee Stuttgart, Germany  17 Johnson, Jakob FB 6-3 255 12/15/1994 1 Tennessee Stuttgart, Germany  18 Albama**** Albama**** Albama**** Propose Albama*** Albama*** Albama*** Albam |        |   |     |      |     |              |      |                 | ,                        |
| Slater, Matthew   WR   6-0   205   9/9/1985   12   UCLA   Anaheim, Calif.  |        |   |     |      |     |              |      |                 |                          |
| Baton Rouge, La.   |        |   |     |      |     |              |      | -               |                          |
| 38         Bolden, Brandon         RB         5-11         220         1/26/1990         8         Mississippi         Baton Rouge, La.           34         Burkhead, Rex         RB         5-10         215         7/2/1990         7         Nebraska         Plano, Texas           37         Harris, Damilen         RB         5-11         213         2/11/1997         2         Georgia         Plantation, Fla,           28         White, James         RB         5-10         205         2/3/1992         6         Wisconsin         Ft. Lauderdale, Fla.           TIGHT END (3)         Use of the property of the p   |        |   | WK  | 6-0  | 205 | 9/9/1985     | 12   | UCLA            | Ananeim, Caiir.          |
| 34 Burkhead, Rex RB 5-10 215 7/2/1990 7 Nebraska Plano, Texas 37 Harris, Damien RB 5-11 213 2/11/1997 R Alabama Richmond, Ky. 28 White, James RB 5-10 205 2/3/1992 6 Wisconsin Ft. Lauderdale, Fla.  TIGHT END (3)  85 Izzo, Ryan TE 6-5 255 12/21/1995 2 Florida State Sparta, N.J. 84 Watson, Ben TE 6-6 255 9/21/1992 4 Illinois Naperville, Illi. 84 Watson, Ben TE 6-3 255 12/21/81/980 16 Georgia Rock Hill, S.C.  # NAME POS HT WT BORN YR COLLEGE H.S. HOMETOWN  SPECIALISTS (3)  7 Bailey, Jake P 6-2 205 6/18/1997 R Stanford Solana Beach, Calif. 2 Folk, Nick K 6-1 222 11/15/1984 12 Arizona Sherman Oaks, Calif.  **RESERVE/INJURED (11)  60 Andrews, David C 6-3 300 7/10/1992 5 Georgia Johns Creek, Ga. 58 Davis, Keionta DL 6-4 280 3/1/1994 3 Tennessee-Chattanooga Tenn. 46 Develin, James FB 6-3 255 12/31/986 7 Brown Glibertsville, Pa. 44 Froholdt, Hjalte OL 6-5 310 8/20/1996 R Arkansas Bradenton, Fla. 45 Gostkowski, Stephen K 6-1 215 1/28/1993 5 Auburn Alabaster, Ala. 46 Froholdt, Hjalte OL 6-5 310 8/20/1996 R Arkansas Bradenton, Fla. 47 Johnson, Jakob FB 6-3 255 12/15/1994 1 Tennessee Stuttgart, Germany 36 King, Brandon LB 6-2 200 6/8/1993 5 Auburn Alabaster, Ala. 48 Olszewski, Gunner WR 6-0 190 11/26/1996 R Bemidji State Alvin, Texas 48 NAME POS HT WT BORN YR COLLEGE H.S. HOMETOWN  RESERVE/KOLLEGE H.S. HOMETOWN  RESERVE/NON-FOOTBALL INJURY (1)  |        |   | RB  | 5-11 | 220 | 1/26/1990    | 8    | Mississippi     | Baton Rouge, La.         |
| Harris, Damien   RB   5-11   213   2/11/1997   R   Alabama   Richmond, Ky.   |        | '                                       |     |      |     |              |      | * * *           | = :                      |
| # NAME POS HT WT BORN YR COLLEGE H.S. HOMETOWN  # NAME POS HT WT BORN YR COLLEGE H.S. HOMETOWN  # NAME POS HT WT BORN YR COLLEGE H.S. HOMETOWN  # NAME POS HT WT BORN YR COLLEGE H.S. HOMETOWN  # NAME POS HT WT BORN YR COLLEGE H.S. HOMETOWN  # NAME POS H.S. J.   |        |   |     |      |     |              |      |                 |                          |
| 28 White, James RB 5-10 205 2/3/1992 6 Wisconsin Ft. Lauderdale, Fla.  TIGHT END (3)  85 Izzo, Ryan TE 6-5 255 12/21/1995 2 Florida State Sparta, N.J.  86 Izzo, Ryan TE 6-6 255 9/21/1992 4 Illinois Naperville, Illi.  84 Watson, Ben TE 6-3 255 12/18/1980 16 Georgia Rock Hill, S.C.  ****SPECIALISTS (3)**  *****NAME POS HT WT BORN YR COLLEGE H.S. HOMETOWN  ****SPECIALISTS (3)**  7 Bailey, Jake P 6-2 205 6/18/1997 R Stanford Solana Beach, Calif.  49 Cardona, Joe LS 6-3 245 4/16/1992 5 Navy El Cajon, Calif.  49 Cardona, Joe LS 6-3 245 4/16/1992 5 Navy El Cajon, Calif.  ****PESERVE/INJURED (11)**  ********************************  |        |   |     |      |     |              |      |                 |                          |
| RESERVE/NFI (1)   Rock Hill, Sc.   Florida State   Sparta, N.J.  | 28     | White, James                            | RB  | 5-10 | 205 | 2/3/1992     | 6    | Wisconsin       | Ft. Lauderdale, Fla.     |
| Ray  |        |   |     |      |     |              |      |                 |                          |
| # NAME POS HT WT BORN YR COLLEGE H.S. HOMETOWN  ***SPECIALISTS**(3)**  # NAME POS HT WT BORN YR COLLEGE H.S. HOMETOWN  ***SPECIALISTS**(3)**  7 Bailey, Jake P 6-2 205 6/18/1997 R Stanford Solana Beach, Calif. 49 Cardona, Joe LS 6-3 245 4/16/1992 5 Navy El Cajon, Calif. 2 Folk, Nick K 6-1 222 11/15/1984 12 Arizona Sherman Oaks, Calif.  # NAME POS HT WT BORN YR COLLEGE H.S. HOMETOWN  ***RESERVE/INJURED**(11)**  60 Andrews, David C 6-3 300 7/10/1992 5 Georgia Johns Creek, Ga. 58 Davis, Keionta DL 6-4 280 3/1/1994 3 Tennessee-Chattanooga Chattanooga, Tenn. 46 Develin, James FB 6-3 255 7/23/1988 7 Brown Gilbertsville, Pa. 64 Froholdt, Hjalte OL 6-5 310 8/20/1996 R Arkansas Bradenton, Fla. 42 Gant, Malik DB 6-2 203 5/29/1997 R Marshall Washington, D.C. 3 Gostkowski, Stephen K 6-1 215 1/28/1984 14 Memphis Madison, Miss. 47 Johnson, Jakob FB 6-3 255 12/15/1994 1 Tennessee Stuttgart, Germany 36 King, Brandon LB 6-2 220 6/8/1993 5 Auburn Alabaster, Ala. 80 Olszewski, Gunner WR 6-0 190 11/26/1996 R Bemidji State Alvin, Texas 95 Rivers, Derek DE 6-5 250 5/9/1994 3 Youngstown State Kinston, N.C. 41 Ross, D'Angelo DB 5-9 190 10/29/1996 R New Mexico LaPuente, Calif.  **RESERVE/NON-FOOTBALL INJURY**(1)**  **NAME*** POS*** HT WT*** BORN YR*** COLLEGE*** H.S. HOMETOWN**  **RESERVE/NON-FOOTBALL INJURY**(1)**  **NAME**** POS**** HT WT**** BORN YR**** COLLEGE**** H.S. HOMETOWN**  **RESERVE/NON-FOOTBALL INJURY**(1)***  **NAME**********************************  |        |   |     |      |     |              |      |                 |                          |
| # NAME POS HT WT BORN YR COLLEGE H.S. HOMETOWN  SPECIALISTS (3)  7 Bailey, Jake P 6-2 205 6/18/1997 R Stanford Solana Beach, Calif. 49 Cardona, Joe LS 6-3 245 4/16/1992 5 Navy El Cajon, Calif. 2 Folk, Nick K 6-1 222 11/15/1984 12 Arizona Sherman Oaks, Calif.  **RESERVE/INJURED (11)  # NAME POS HT WT BORN YR COLLEGE H.S. HOMETOWN  RESERVE/INJURED (11)  60 Andrews, David C 6-3 300 7/10/1992 5 Georgia Johns Creek, Ga. 58 Davis, Keionta DL 6-4 280 3/1/1994 3 Tennessee-Chattanooga Chattanooga, Tenn. 46 Develin, James FB 6-3 255 7/23/1988 7 Brown Gilbertsville, Pa. 47 Forboldt, Hjalte OL 6-5 310 8/20/1996 R Arkansas Bradenton, Fla. 48 Gant, Malik DB 6-2 203 5/29/1997 R Marshall Washington, D.C. 3 Gostkowski, Stephen K 6-1 215 1/28/1984 14 Memphis Madison, Miss. 47 Johnson, Jakob FB 6-3 255 12/15/1994 1 Tennessee Stuttgart, Germany 36 King, Brandon LB 6-2 220 6/8/1993 5 Auburn Alabaster, Ala. 80 Olszewski, Gunner WR 6-0 190 11/26/1996 R Bemidji State Alvin, Texas 95 Rivers, Derek DE 6-5 250 5/9/1994 3 Youngstown State Kinston, N.C. 41 Ross, D'Angelo DB 5-9 190 10/29/1996 R New Mexico LaPuente, Calif.  **RESERVE/NON-FOOTBALL INJURY (1)  # NAME POS HT WT BORN YR COLLEGE H.S. HOMETOWN  **RESERVE/NFI (1)   |        |   |     |      |     |              |      |                 |                          |
| # NAME POS HT WT BORN YR COLLEGE H.S. HOMETOWN  SPECIALISTS (3)  7 Bailey, Jake P 6-2 205 6/18/1997 R Stanford Solana Beach, Calif. 49 Cardona, Joe LS 6-3 245 4/16/1992 S Navy El Cajon, Calif. 2 Folk, Nick K 6-1 222 11/15/1984 12 Arizona Sherman Oaks, Calif.  **RESERVE/INJURED (11)  # NAME POS HT WT BORN YR COLLEGE H.S. HOMETOWN  RESERVE/INJURED (11)  60 Andrews, David C 6-3 300 7/10/1992 S Georgia Johns Creek, Ga. 58 Davis, Keionta DL 6-4 280 3/1/1994 3 Tennessee-Chattanooga Chattanooga, Tenn. 46 Develin, James FB 6-3 255 7/23/1988 7 Brown Gilbertsville, Pa. 64 Froholdt, Hjalte OL 6-5 310 8/20/1996 R Arkansas Bradenton, Fla. 42 Gant, Malik DB 6-2 203 5/29/1997 R Marshall Washington, D.C. 3 Gostkowski, Stephen K 6-1 215 1/28/1984 14 Memphis Madison, Miss. 47 Johnson, Jakob FB 6-3 255 12/15/1994 1 Tennessee Stuttgart, Germany 36 King, Brandon LB 6-2 220 6/8/1993 5 Auburn Alabaster, Ala. 80 Olszewski, Gunner WR 6-0 190 11/26/1996 R Bemidji State Alvin, Texas 95 Rivers, Derek DE 6-5 250 5/9/1994 3 Youngstown State Kinston, N.C. 41 Ross, D'Angelo DB 5-9 190 10/29/1996 R New Mexico LaPuente, Calif.  **RESERVE/NON-FOOTBALL INJURY (1)  # NAME POS HT WT BORN YR COLLEGE H.S. HOMETOWN  **RESERVE/NFI (1)   | 84     | Watson, Ben                             | TE  | 6-3  | 255 |              |      | Georgia         | Rock Hill, S.C.          |
| Part   | #      | NAME                                    | DOS | шт   | WT  |              |      | COLLEGE         | H.S. HOMETOWN            |
| P   6-2   205   6/18/1997   R   Stanford   Solana Beach, Calif.  |        |   | PU5 | nı.  | WI  | BURN         | TK   | COLLEGE         | n.s. HOMETOWN            |
| 49 Cardona, Joe LS 6-3 245 4/16/1992 5 Navy El Cajon, Calif.  2 Folk, Nick K 6-1 222 11/15/1984 12 Arizona Sherman Oaks, Calif.  **RESERVE/INJURED (11)  #* NAME POS HT WT BORN YR COLLEGE H.S. HOMETOWN  **RESERVE/INJURED (11)  60 Andrews, David C 6-3 300 7/10/1992 5 Georgia Johns Creek, Ga. 58 Davis, Keionta DL 6-4 280 3/1/1994 3 Tennessee-Chattanooga Chattanooga, Tenn. 46 Develin, James FB 6-3 255 7/23/1988 7 Brown Gilbertsville, Pa. 46 Froholdt, Hjalte OL 6-5 310 8/20/1996 R Arkansas Bradenton, Fla. 42 Gant, Malik DB 6-2 203 5/29/1997 R Marshall Washington, D.C. 3 Gostkowski, Stephen K 6-1 215 1/28/1984 14 Memphis Madison, Miss.  47 Johnson, Jakob FB 6-3 255 12/15/1994 1 Tennessee Stuttgart, Germany 36 King, Brandon LB 6-2 220 6/8/1993 5 Auburn Alabaster, Ala. 80 Olszewski, Gunner WR 6-0 190 11/26/1996 R Bemidji State Alvin, Texas 95 Rivers, Derek DE 6-5 250 5/9/1994 3 Youngstown State Kinston, N.C. 41 Ross, D'Angelo DB 5-9 190 10/29/1996 R New Mexico LaPuente, Calif.  **RESERVE/NON-FOOTBALL INJURY (1)**  **RESERVE/NON-FOOTBALL INJURY (1)**  **RESERVE/NFI (1)**   |        |   | P   | 6-2  | 205 | 6/18/1997    | R    | Stanford        | Solana Beach, Calif      |
| # NAME POS HT WT BORN YR COLLEGE H.S. HOMETOWN  **RESERVE/INJURED (11)**  # NAME POS HT WT BORN YR COLLEGE H.S. HOMETOWN  **RESERVE/INJURED (11)**  60 Andrews, David C 6-3 300 7/10/1992 5 Georgia Johns Creek, Ga. 58 Davis, Keionta DL 6-4 280 3/1/1994 3 Tennessee-Chattanooga Chattanooga, Tenn. 46 Develin, James FB 6-3 255 7/23/1988 7 Brown Gilbertsville, Pa. 46 Froholdt, Hjalte OL 6-5 310 8/20/1996 R Arkansas Bradenton, Fla. 47 Gont, Malik DB 6-2 203 5/29/1997 R Marshall Washington, D.C. 3 Gostkowski, Stephen K 6-1 215 1/28/1984 14 Memphis Madison, Miss.  47 Johnson, Jakob FB 6-3 255 12/15/1994 1 Tennessee Stuttgart, Germany 36 King, Brandon LB 6-2 220 6/8/1993 5 Auburn Alabaster, Ala. 80 Olszewski, Gunner WR 6-0 190 11/26/1996 R Bemidji State Alvin, Texas 95 Rivers, Derek DE 6-5 250 5/9/1994 3 Youngstown State Kinston, N.C. 41 Ross, D'Angelo DB 5-9 190 10/29/1996 R New Mexico LaPuente, Calif.  **RESERVE/NON-FOOTBALL INJURY (1)**  **RESERVE/NON-FOOTBALL INJURY (1)**  **RESERVE/NON-FOOTBALL INJURY (1)**  **RAME POS HT WT BORN YR COLLEGE H.S. HOMETOWN  **RESERVE/NON-FOOTBALL INJURY (1)**  **RESERVE/NON-FOOT |        |   |     |      |     |              |      |                 | ,                        |
| # NAME POS HT WT BORN YR COLLEGE H.S. HOMETOWN  RESERVE/INJURED (11)  60 Andrews, David C 6-3 300 7/10/1992 5 Georgia Johns Creek, Ga. 58 Davis, Keionta DL 6-4 280 3/1/1994 3 Tennessee-Chattanooga Chattanooga, Tenn. 46 Develin, James FB 6-3 255 7/23/1988 7 Brown Gilbertsville, Pa. 64 Froholdt, Hjalte OL 6-5 310 8/20/1996 R Arkansas Bradenton, Fla. 42 Gant, Malik DB 6-2 203 5/29/1997 R Marshall Washington, D.C. 3 Gostkowski, Stephen K 6-1 215 1/28/1984 14 Memphis Madison, Miss. 47 Johnson, Jakob FB 6-3 255 12/15/1994 1 Tennessee Stuttgart, Germany 36 King, Brandon LB 6-2 220 6/8/1993 5 Auburn Alabaster, Ala. 80 Olszewski, Gunner WR 6-0 190 11/26/1996 R Bemidji State Alvin, Texas 95 Rivers, Derek DE 6-5 250 5/9/1994 3 Youngstown State Kinston, N.C. 41 Ross, D'Angelo DB 5-9 190 10/29/1996 R New Mexico LaPuente, Calif.  RESERVE/NON-FOOTBALL INJURY (1)  # NAME POS HT WT BORN YR COLLEGE H.S. HOMETOWN  RESERVE/NFI (1)   |        |   |     |      |     |              |      | •               | * '                      |
| # NAME POS HT WT BORN YR COLLEGE H.S. HOMETOWN  RESERVE/INJURED (11)  60 Andrews, David C 6-3 300 7/10/1992 5 Georgia Johns Creek, Ga. 58 Davis, Keionta DL 6-4 280 3/1/1994 3 Tennessee-Chattanooga Chattanooga, Tenn. 46 Develin, James FB 6-3 255 7/23/1988 7 Brown Gilbertsville, Pa. 64 Froholdt, Hjalte OL 6-5 310 8/20/1996 R Arkansas Bradenton, Fla. 42 Gant, Malik DB 6-2 203 5/29/1997 R Marshall Washington, D.C. 3 Gostkowski, Stephen K 6-1 215 1/28/1984 14 Memphis Madison, Miss. 47 Johnson, Jakob FB 6-3 255 12/15/1994 1 Tennessee Stuttgart, Germany 36 King, Brandon LB 6-2 220 6/8/1993 5 Auburn Alabaster, Ala. 80 Olszewski, Gunner WR 6-0 190 11/26/1996 R Bemidji State Alvin, Texas 95 Rivers, Derek DE 6-5 250 5/9/1994 3 Youngstown State Kinston, N.C. 41 Ross, D'Angelo DB 5-9 190 10/29/1996 R New Mexico LaPuente, Calif.  RESERVE/NON-FOOTBALL INJURY (1)  # NAME POS HT WT BORN YR COLLEGE H.S. HOMETOWN  RESERVE/NFI (1)   |        | ·                                       |     |      |     |              |      |                 | ,                        |
| RESERVE/INJURED (11)  60 Andrews, David C 6-3 300 7/10/1992 5 Georgia Johns Creek, Ga. 58 Davis, Keionta DL 6-4 280 3/1/1994 3 Tennessee-Chattanooga Chattanooga, Tenn. 46 Develin, James FB 6-3 255 7/23/1988 7 Brown Gilbertsville, Pa. 64 Froholdt, Hjalte OL 6-5 310 8/20/1996 R Arkansas Bradenton, Fla. 42 Gant, Malik DB 6-2 203 5/29/1997 R Marshall Washington, D.C. 3 Gostkowski, Stephen K 6-1 215 1/28/1984 14 Memphis Madison, Miss. 47 Johnson, Jakob FB 6-3 255 12/15/1994 1 Tennessee Stuttgart, Germany 36 King, Brandon LB 6-2 220 6/8/1993 5 Auburn Alabaster, Ala. 80 Olszewski, Gunner WR 6-0 190 11/26/1996 R Bemidji State Alvin, Texas 95 Rivers, Derek DE 6-5 250 5/9/1994 3 Youngstown State Kinston, N.C. 41 Ross, D'Angelo DB 5-9 190 10/29/1996 R New Mexico LaPuente, Calif.  RESERVE/NON-FOOTBALL INJURY (1)  # NAME POS HT WT BORN YR COLLEGE H.S. HOMETOWN  RESERVE/NFI (1)   | #      | NAME                                    | POS | HT   |     |              |      |                 | H.S. HOMETOWN            |
| 58         Davis, Keionta         DL         6-4         280         3/1/1994         3         Tennessee-Chattanooga         Chattanooga, Tenn.           46         Develin, James         FB         6-3         255         7/23/1988         7         Brown         Gilbertsville, Pa.           64         Froholdt, Hjalte         OL         6-5         310         8/20/1996         R         Arkansas         Bradenton, Fla.           42         Gant, Malik         DB         6-2         203         5/29/1997         R         Marshall         Washington, D.C.           3         Gostkowski, Stephen         K         6-1         215         1/28/1984         14         Memphis         Madison, Miss.           47         Johnson, Jakob         FB         6-3         255         12/15/1994         1         Tennessee         Stuttgart, Germany           36         King, Brandon         LB         6-2         220         6/8/1993         5         Auburn         Alabaster, Ala.           80         Olszewski, Gunner         WR         6-0         190         11/26/1996         R         Bemidji State         Alvin, Texas           95         Rivers, Derek         DE         6-5         250  |        | VE/INJURED (11)                         |     |      |     |              |      |                 |                          |
| 46 Develin, James FB 6-3 255 7/23/1988 7 Brown Gilbertsville, Pa. 64 Froholdt, Hjalte OL 6-5 310 8/20/1996 R Arkansas Bradenton, Fla. 42 Gant, Malik DB 6-2 203 5/29/1997 R Marshall Washington, D.C. 3 Gostkowski, Stephen K 6-1 215 1/28/1984 14 Memphis Madison, Miss. 47 Johnson, Jakob FB 6-3 255 12/15/1994 1 Tennessee Stuttgart, Germany 36 King, Brandon LB 6-2 220 6/8/1993 5 Auburn Alabaster, Ala. 80 Olszewski, Gunner WR 6-0 190 11/26/1996 R Bemidji State Alvin, Texas 95 Rivers, Derek DE 6-5 250 5/9/1994 3 Youngstown State Kinston, N.C. 41 Ross, D'Angelo DB 5-9 190 10/29/1996 R New Mexico LaPuente, Calif.  **RESERVE/NON-FOOTBALL INJURY (1)**  **RAME** POS** HT WT BORN YR COLLEGE**  **H.S. HOMETOWN**   |        | Andrews, David                          |     |      |     | 7/10/1992    |      | Georgia         |                          |
| 64         Froholdt, Hjalte         OL         6-5         310         8/20/1996         R         Arkansas         Bradenton, Fla.           42         Gant, Malik         DB         6-2         203         5/29/1997         R         Marshall         Washington, D.C.           3         Gostkowski, Stephen         K         6-1         215         1/28/1984         14         Memphis         Madison, Miss.           47         Johnson, Jakob         FB         6-3         255         12/15/1994         1         Tennessee         Stuttgart, Germany           36         King, Brandon         LB         6-2         220         6/8/1993         5         Auburn         Alabaster, Ala.           80         Olszewski, Gunner         WR         6-0         190         11/26/1996         R         Bemidji State         Alvin, Texas           95         Rivers, Derek         DE         6-5         250         5/9/1994         3         Youngstown State         Kinston, N.C.           41         Ross, D'Angelo         DB         5-9         190         10/29/1996         R         New Mexico         LaPuente, Calif.           #* NAME         POS         HT         WT         BORN  |        |   |     |      |     |              |      |                 | <del>-</del> ·           |
| 42 Gant, Malik DB 6-2 203 5/29/1997 R Marshall Washington, D.C. 3 Gostkowski, Stephen K 6-1 215 1/28/1984 14 Memphis Madison, Miss. 47 Johnson, Jakob FB 6-3 255 12/15/1994 1 Tennessee Stuttgart, Germany 36 King, Brandon LB 6-2 220 6/8/1993 5 Auburn Alabaster, Ala. 80 Olszewski, Gunner WR 6-0 190 11/26/1996 R Bemidji State Alvin, Texas 95 Rivers, Derek DE 6-5 250 5/9/1994 3 Youngstown State Kinston, N.C. 41 Ross, D'Angelo DB 5-9 190 10/29/1996 R New Mexico LaPuente, Calif.  **RESERVE/NON-FOOTBALL INJURY (1)**  **RAME POS HT WT BORN YR COLLEGE H.S. HOMETOWN RESERVE/NFI (1)**  |        |   |     |      |     |              |      |                 |                          |
| 3         Gostkowski, Stephen         K         6-1         215         1/28/1984         14         Memphis         Madison, Miss.           47         Johnson, Jakob         FB         6-3         255         12/15/1994         1         Tennessee         Stuttgart, Germany           36         King, Brandon         LB         6-2         220         6/8/1993         5         Auburn         Alabaster, Ala.           80         Olszewski, Gunner         WR         6-0         190         11/26/1996         R         Bemidji State         Alvin, Texas           95         Rivers, Derek         DE         6-5         250         5/9/1994         3         Youngstown State         Kinston, N.C.           41         Ross, D'Angelo         DB         5-9         190         10/29/1996         R         New Mexico         LaPuente, Calif.           RESERVE/NON-FOOTBALL INJURY (1)           # NAME         POS         HT         WT         BORN         YR         COLLEGE         H.S. HOMETOWN  |        | -                                       |     |      |     |              |      |                 |                          |
| 47 Johnson, Jakob FB 6-3 255 12/15/1994 1 Tennessee Stuttgart, Germany 36 King, Brandon LB 6-2 220 6/8/1993 5 Auburn Alabaster, Ala. 80 Olszewski, Gunner WR 6-0 190 11/26/1996 R Bemidji State Alvin, Texas 95 Rivers, Derek DE 6-5 250 5/9/1994 3 Youngstown State Kinston, N.C. 41 Ross, D'Angelo DB 5-9 190 10/29/1996 R New Mexico LaPuente, Calif.  RESERVE/NON-FOOTBALL INJURY (1)  # NAME POS HT WT BORN YR COLLEGE H.S. HOMETOWN RESERVE/NFI (1)  |        |   |     |      |     |              |      |                 | _ :                      |
| 36         King, Brandon         LB         6-2         220         6/8/1993         5         Auburn         Alabaster, Ala.           80         Olszewski, Gunner         WR         6-0         190         11/26/1996         R         Bemidji State         Alvin, Texas           95         Rivers, Derek         DE         6-5         250         5/9/1994         3         Youngstown State         Kinston, N.C.           41         Ross, D'Angelo         DB         5-9         190         10/29/1996         R         New Mexico         LaPuente, Calif.           RESERVE/NON-FOOTBALL INJURY (1)           #         NAME         POS         HT         WT         BORN         YR         COLLEGE         H.S. HOMETOWN   RESERVE/NFI (1)   |        |   |     |      |     |              |      |                 |                          |
| 80         Olszewski, Gunner         WR         6-0         190         11/26/1996         R         Bemidji State         Alvin, Texas           95         Rivers, Derek         DE         6-5         250         5/9/1994         3         Youngstown State         Kinston, N.C.           41         Ross, D'Angelo         DB         5-9         190         10/29/1996         R         New Mexico         LaPuente, Calif.           RESERVE/NON-FOOTBALL INJURY (1)           # NAME         POS         HT         WT         BORN         YR         COLLEGE         H.S. HOMETOWN           RESERVE/NFI (1)   |        |   |     |      |     |              |      |                 |                          |
| 95 Rivers, Derek DE 6-5 250 5/9/1994 3 Youngstown State Kinston, N.C. 41 Ross, D'Angelo DB 5-9 190 10/29/1996 R New Mexico LaPuente, Calif.  RESERVE/NON-FOOTBALL INJURY (1)  # NAME POS HT WT BORN YR COLLEGE H.S. HOMETOWN  RESERVE/NFI (1)  |        |   |     |      |     |              |      |                 |                          |
| 41 Ross, D'Angelo DB 5-9 190 10/29/1996 R New Mexico LaPuente, Calif.  RESERVE/NON-FOOTBALL INJURY (1)  # NAME POS HT WT BORN YR COLLEGE H.S. HOMETOWN RESERVE/NFI (1)   |        |   |     |      |     |              |      | -               |                          |
| RESERVE/NON-FOOTBALL INJURY (1) # NAME POS HT WT BORN YR COLLEGE H.S. HOMETOWN RESERVE/NFI (1)   |        |   |     |      |     |              |      |                 |                          |
| # NAME POS HT WT BORN YR COLLEGE H.S. HOMETOWN RESERVE/NFI (1)   | 41     | NUSS, D'ANGEIO                          | ng  |      |     |              |      |                 | Laruente, Calif.         |
| RESERVE/NFI (1)  | #      | NAME                                    | POS |      |     |              |      |                 | H S HOMETOWN             |
|  |        |   | PU3 |      |     | BOKN         | TK   | COLLEGE         | N.S. HOMETOWN            |
|  | 63     | Cajuste, Yodny                          | OL  | 6-5  | 310 | 2/21/1996    | R    | West Virginia   | Miami, Fla.              |



# How The Patriots Were Built

| UPDATED:            | : December 10, 2019  |  | WATE TO (A) (  |   |
|---------------------|--|--|--|---|
| <u>YEAR</u><br>2000 | DRAFTEES (26) Tom Brady (6b)   | VETERAN FREE AGENTS (16)   | WAIVERS (0) / TRADES (7)   | ROOKIE AND FIRST-YEAR FREE AGENTS (4)   |
| 2008                | Matthew Slater (5)   |  |  |   |
| 2009                | Julian Edelman (7a)  |  |  |   |
| 2010                | Devin McCourty (1)   |  |  |   |
| 2011                | Marcus Cannon (5a)   |  |  |   |
| 2012                | Dont'a Hightower (1b)<br>Nate Ebner (6)  |  |  |   |
| 2013                | Duron Harmon (3b)  |  |  |   |
| 2014                | James White (4b)   | Patrick Chung (2) (NE)   |  |   |
| 2015                | Shaq Mason (4c)<br>Joe Cardona (5)   |  |  |   |
| 2016                | Joe Thuney (3a)<br>Elandon Roberts (6b)<br>Ted Karras (6c)   |  | Kyle Van Noy (2) (tr-DET)  | Jonathan Jones (fa)   |
| 2017                | Deatrich Wise Jr. (4)  | Rex Burkhead (6) (CIN)<br>Stephon Gilmore (1) (BUF)<br>Lawrence Guy (7) (GB)   | Phillip Dorsett II (1) (tr-IND)  | Adam Butler (fa)  |
| 2018                | Isaiah Wynn (1a)<br>Sony Michel (1b)<br>Ja'Whaun Bentley (5)<br>Ryan Izzo (7c)   | James Ferentz (fa) (HOU)<br>John Simon (4) (BAL)   | Jason McCourty (6) (tr-CLE)<br>Danny Shelton (1) (tr-CLE)  | J.C. Jackson (fa)   |
| 2019                | N'Keal Harry (1) Joejuan Williams (2) Chase Winovich (3a) Damien Harris (3b) Jarrett Stidham (4b) Byron Cowart (5a) Jake Bailey (5b) | Justin Bethel (6) (ARI) Brandon Bolden (fa) (NE) Terrence Brooks (3) (BAL) Shilique Calhoun (3) (OAK) Jamie Collins Sr. (2) (NE) Nick Folk (6) (DAL) Cody Kessler (3) (CLE) Matt LaCosse (fa) (NYG) Marshall Newhouse (5) (GB) Ben Watson (1) (NE) | Korey Cunningham (7) (tr-ARI)<br>Jermaine Eluemunor (fa) (tr-BAL)<br>Mohamed Sanu Sr. (3) (tr-ATL) | Jakobi Meyers (fa)  |
| (#) – indica        | m in parenthesis is the planates<br>ates round drafted<br>ates non-drafted free agent  |  | RESERVE/NFI LIST Yodny Cajuste (3c)  | RESERVE/INJURED LIST  David Andrews (fa)  Keionta Davis (fa)  James Develin (fa) (CIN)  Hjalte Froholdt (4a)  Malik Gant (fa)  Stephen Gostkowski (4b)  Jakob Johnson (fa)  Brandon King (fa)  Gunner Olszewski (fa)  Derek Rivers (3a)  D'Angelo Ross (fa) |

# **UNOFFICIAL DEPTH CHART**

Unofficial depth chart compiled by Patriots media relations

|     | Unomiciai depth chart | complied by Patriots media |                     |
|-----|-----------------------|----------------------------|---------------------|
| WR: | 13 Phillip Dorsett II | OFFEN  15 N'Keal Harry     | SE 16 Jakobi Meyers |
| LT: | 76 Isaiah Wynn        | 72 Marshall Newhouse       | 74 Korey Cunningham |
| LG: | 62 Joe Thuney         | 65 Jermaine Eluemunor      |                     |
| C:  | 75 Ted Karras         | 66 James Ferentz           |                     |
| RG: | 69 Shaq Mason         | 66 James Ferentz           |                     |
| RT: | 61 Marcus Cannon      | 74 Korey Cunningham        |                     |
| TE: | 84 Ben Watson         | 83 Matt LaCosse            | 85 Ryan Izzo        |
| WR: | 11 Julian Edelman     | 14 Mohamed Sanu Sr.        | 18 Matthew Slater   |
| QB: | 12 Tom Brady          | 4 Jarrett Stidham          | 6 Cody Kessler      |
| RB: | 26 Sony Michel        | 38 Brandon Bolden          | 37 Damien Harris    |
| RB: | 28 James White        | 34 Rex Burkhead            |                     |
| LE: | 93 Lawrence Guy       | 91 Deatrich Wise Jr.       | SE                  |
| DT: | 71 Danny Shelton      | 70 Adam Butler             | 99 Byron Cowart     |
| RE: | 55 John Simon         | 50 Chase Winovich          | 33 Bylon Gowart     |
| LB: | 58 Jamie Collins Sr.  | 90 Shilique Calhoun        |                     |
| LB: | 54 Dont'a Hightower   | 51 Ja'Whaun Bentley        |                     |
| LB: | 52 Elandon Roberts    | 51 Ja'Whaun Bentley        |                     |
| LB: | 53 Kyle Van Noy       | 90 Shilique Calhoun        |                     |
|     | 24 Stephon Gilmore    | 31 Jonathan Jones          | 33 Joejuan Williams |
|     | 30 Jason McCourty     | 27 J.C. Jackson            | 29 Justin Bethel    |
| S:  | 23 Patrick Chung      | 21 Duron Harmon            | 25 Terrence Brooks  |
| S:  | 32 Devin McCourty     | 43 Nate Ebner              |                     |
|     | ·                     | SPECIAL T                  | <b>TEAMS</b>        |
| K:  | 2 Nick Folk           |                            |                     |
| P:  | 7 Jake Bailey         |                            |                     |
| H:  | 7 Jake Bailey         |                            |                     |
| PR: | 14 Mohamed Sanu Sr.   | 11 Julian Edelman          |                     |
| KR: | 38 Brandon Bolden     | 18 Matthew Slater          |                     |

|                  | PRONUNICA         | ATION GUIDE  |
|------------------|-------------------|--------------|
| Ja'Whaun Bentley | ja-WHAN           | Ted Karras   |
| Shilique Calhoun | sha-LEEK cal-HOON | Matt LaCosse |
| Joe Cardona      | car-DOAN-a        | Sony Michel  |

Byron Cowart COW-ert door-SET Phillip Dorsett II Jermaine Eluemunor eh-LOO-muh-nor James Ferentz FAIR-ins Stephon Gilmore steph-AHN N'Keal Harry nuh-KEEL Damien Harris day-MEE-en Dont'a Hightower don-TAY

LS:

49 Joe Cardona

CARE-us la-COSS se SO-nee mih-SHELL Sony Michel Elandon Roberts EE-lan-don Jarrett Stidham STID-um Joe Thuney TOO-nee Joejuan Williams joe-WAHN Chase Winovich WIN-o-vich Deatrich Wise Jr. DEE-tritch Isaiah Wynn eye-ZAY-ah WIN



# 2019 TRANSACTIONS

UPDATED: December 10, 2019

| EEDDIIADV 24           | 010  |  |
|------------------------|--|--|
| 2/5/2019               | Croston, Cole  | Signed to a future contract                                |
| 2/5/2019<br>2/5/2019   | Eldrenkamp, Jake<br>Etling, Danny  | Signed to a future contract<br>Signed to a future contract |
| 2/5/2019               | Harris, Trent  | Signed to a future contract                                |
| 2/5/2019<br>2/5/2019   | Herron, Frank<br>Howard, A.J.  | Signed to a future contract<br>Signed to a future contract |
| 2/5/2019               | Mathews, Ryker   | Signed to a future contract                                |
| 2/5/2019               | Munson, Calvin   | Signed to a future contract                                |
| 2/5/2019<br>2/5/2019   | Parry, David<br>Patterson, Damoun  | Signed to a future contract Signed to a future contract    |
| 2/5/2019               | Skipper, Dan   | Signed to a future contract                                |
| MARCH 2019             |  |  |
| 3/4/2019<br>3/4/2019   | Allen, Dwayne<br>Andrews, Darren   | Released<br>Released                                       |
| 3/14/2019              | Bennett, Michael   | Acquired Via Trade (Philadelphia)                          |
| 3/14/2019<br>3/14/2019 | Bolden, Brandon<br>McCourty, Jason   | Signed<br>Re-signed  |
| 3/15/2019              | Brooks, Terrence   | Signed   |
| 3/15/2019<br>3/15/2019 | Ellington, Bruce<br>Harris, Maurice  | Signed<br>Signed   |
| 3/15/2019              | LaCosse, Matt  | Signed   |
| 3/15/2019<br>3/15/2019 | Pennel Jr., Mike<br>Simon, John  | Signed<br>Re-signed  |
| 3/15/2019              | Clayborn, Adrian   | Released   |
| 3/19/2019<br>3/22/2019 | Dorsett, Phillip<br>Allen, Ryan  | Re-signed<br>Re-signed                                     |
| 3/24/2019              | Gronkowski, Rob  | Announced his retirement                                   |
| APRIL 2019             |  |  |
| 4/1/2019               | Lang, Cedrick  | Signed   |
| 4/8/2019<br>4/10/2019  | Johnson, Jakob<br>Gostkowski, Stephen                                      | Signed<br>Re-signed  |
| 4/10/2019              | Seferian-Jenkins, Austin   | Signed   |
| 4/16/2019<br>4/16/2019 | Jones, Jonathan<br>Thomas, Demaryius                                       | Re-signed<br>Signed  |
| 4/25/2019              | Harry, N'Keal  | Drafted  |
| 4/26/2019<br>4/26/2019 | Williams, Joejuan<br>Winovich, Chase                                       | Drafted<br>Drafted   |
| 4/26/2019              | Harris, Damien   | Drafted  |
| 4/26/2019<br>4/27/2019 | Cajuste, Yodny<br>Frohodt, Hjalte  | Drafted<br>Drafted   |
| 4/27/2019              | Stidham, Jarrett   | Drafted  |
| 4/27/2019<br>4/27/2019 | Cowart, Byron<br>Bailey, Jake  | Drafted<br>Drafted   |
| 4/27/2019              | Webster, Ken   | Drafted  |
| 4/29/2019              | Hollister, Jacob   | Traded to Seattle  |
| MAY 2019               | Andrews Colds  | Circuit  |
| 5/2/2019<br>5/2/2019   | Anderson, Calvin<br>Beck, Andrew   | Signed<br>Signed   |
| 5/2/2019               | Brossette, Nick  | Signed   |
| 5/2/2019<br>5/2/2019   | Calhoun, Shilique<br>Davis, Ryan   | Signed<br>Signed   |
| 5/2/2019               | Gant, Malik  | Signed   |
| 5/2/2019<br>5/2/2019   | Gauthier, Tyler<br>Hall, Terez   | Signed<br>Signed   |
| 5/2/2019               | Meyers, Jakobi   | Signed   |
| 5/2/2019<br>5/2/2019   | Ross, D'Angelo<br>St. Louis, Tyree   | Signed<br>Signed   |
| 5/2/2019               | Thurman, Nick  | Signed   |
| 5/2/2019<br>5/6/2019   | Mathews, Ryker<br>Ubosi, Xavier  | Released<br>Signed   |
| 5/8/2019               | Ellington, Bruce   | Released   |
| 5/10/2019<br>5/10/2019 | Watson, Ben<br>Bailey, Jake  | Signed Signed/Draft Choice                                 |
| 5/10/2019              | Cajuste, Yodny   | Signed/Draft Choice  |
| 5/10/2019<br>5/10/2019 | Cowart, Byron<br>Froholdt, Hjalte  | Signed/Draft Choice<br>Signed/Draft Choice                 |
| 5/10/2019              | Stidham, Jarrett   | Signed/Draft Choice  |
| 5/10/2019<br>5/10/2019 | Webster, Ken<br>Williams, Joejuan  | Signed/Draft Choice<br>Signed/Draft Choice                 |
| 5/13/2019              | Inman, Dontrelle<br>Veldheer, Jared  | Signed   |
| 5/13/2019<br>5/13/2019 | Anderson, Calvin   | Signed<br>Released   |
| 5/13/2019              | Ubosi, Xavier  | Released Signed/Draft Choice                               |
| 5/15/2019<br>5/16/2019 | Harry, N'Keal<br>Collins Sr., Jamie  | Signed/Draft Choice<br>Signed                              |
| 5/16/2019              | Herron, Frank  | Released   |
| 5/20/2019<br>5/20/2019 | Shelton, Danny<br>Eldrenkamp, Jake   | Signed<br>Released   |
| 5/21/2019<br>5/23/2019 | Veldheer, Jared  | Reserve/Retired  |
|                        | Olszewski Gunner   | Signed   |
|                        | Olszewski, Gunner  | Signed   |
| JUNE 2019              |  |  |
|                        | Olszewski, Gunner  Seferian-Jenkins, Austin Winovich, Chase Harris, Damien | Signed  Released Signed/Draft Choice Signed/Draft Choice   |

| <b>JULY 2019</b> 7/24/2019 | Kendricks, Lance                       | Signed   |
|----------------------------|--|--|
| 7/24/2019                  | Schwenke, Brian<br>Dielman, J.J.       | Reserve/Retired  |
| 7/26/2019                  |  | Signed   |
| 7/29/2019<br>7/30/2019     | Dielman, J.J.<br>Ivey, Martez          | Reserve/Retired<br>Signed  |
| 7/30/2019                  | Croston, Cole                          | Released   |
| AUGUST 201                 | 19                                     |  |
| 8/2/2019                   | Meredith, Cameron                      | Signed   |
| 8/12/2019<br>8/12/2019     | Croston, Cole<br>Ross, D'Angelo        | Signed<br>Released   |
| 8/13/2019                  | Saubert, Eric                          | Acquired Via Trade (Atlanta)                                     |
| 8/13/2019                  | Etling, Danny                          | Released   |
| 8/13/2019<br>8/18/2019     | Ross, D'Angelo<br>Inman, Dontrelle     | Placed on Reserve/Injured<br>Released                            |
| 8/20/2019                  | Allen, Ryan                            | Released   |
| 8/25/2019<br>8/25/2019     | Davis, Keionta<br>Harris, Maurice      | Released<br>Released   |
| 8/25/2019                  | King, Brandon                          | Placed on Reserve/Injured  |
| 8/25/2019<br>8/25/2019     | Martin, Robert<br>Wright III, Scooby   | Signed<br>Signed   |
| 8/26/2019                  | Pennel Jr., Mike                       | Released   |
| 8/26/2019                  | Martin, Robert                         | Released   |
| 8/26/2019<br>8/29/2019     | Davis, Keionta<br>Cunningham, Korey    | Placed on Reserve/Injured<br>Acquired Via Trade (Arizona)        |
| 8/29/2019                  | Eluemunor, Jermaine                    | Acquired Via Trade (Baltimore)                                   |
| 8/31/2019<br>8/31/2019     | Bodine, Russell<br>Dawson Jr., Duke    | Acquired Via Trade (Buffalo)  Traded to Denver                   |
| 8/31/2019                  | Andrews, David                         | Placed on Reserve/Injured  |
| 8/31/2019<br>8/31/2019     | Froholdt, Hjalte<br>Gant, Malik        | Placed on Reserve/Injured<br>Placed on Reserve/Injured           |
| 8/31/2019                  | Rivers, Derek                          | Placed on Reserve/Injured  |
| 8/31/2019                  | Cajuste, Yodny                         | Placed on Non-Football Injury List                               |
| 8/31/2019<br>8/31/2019     | Meredith, Cameron<br>Anderson, Stephen | Placed on Reserve/PUP List<br>Released                           |
| 8/31/2019                  | Beck, Andrew                           | Released   |
| 8/31/2019<br>8/31/2019     | Berrios, Braxton<br>Croston, Cole      | Released<br>Released   |
| 8/31/2019                  | Davis, Ryan                            | Released   |
| 8/31/2019<br>8/31/2019     | Ferentz, James<br>Gauthier, Tyler      | Released<br>Released   |
| 8/31/2019                  | Hall, Terez                            | Released   |
| 8/31/2019                  | Harris, Trent<br>Howard, A.J.          | Released<br>Released   |
| 8/31/2019<br>8/31/2019     | Hoyer, Brian                           | Released   |
| 8/31/2019                  | Ivey, Martez                           | Released   |
| 8/31/2019<br>8/31/2019     | Johnson, Jakob<br>Kamalu, Ufomba       | Released<br>Released   |
| 8/31/2019                  | Lang, Cedrick                          | Released   |
| 8/31/2019<br>8/31/2019     | Munson, Calvin<br>Parry, David         | Released<br>Released   |
| 8/31/2019                  | Patterson, Damoun                      | Released   |
| 8/31/2019<br>8/31/2019     | Sam, Christian<br>Saubert, Eric        | Released<br>Released   |
| 8/31/2019                  | Skipper, Dan                           | Released   |
| 8/31/2019                  | St. Louis, Tyree                       | Released   |
| 8/31/2019<br>8/31/2019     | Thomas, Demaryius<br>Thurman, Nick     | Released<br>Released   |
| 8/31/2019                  | Webster, Ken                           | Released   |
| 8/31/2019                  | Wright III, Scooby                     | Released   |
| SEPTEMBER                  |  | Tree dead to 11 contain  |
| 9/1/2019<br>9/1/2019       | Crossen, Keion<br>Anderson, Stephen    | Traded to Houston Signed to the practice squad                   |
| 9/1/2019                   | Hall, Terez                            | Signed to the practice squad                                     |
| 9/1/2019<br>9/1/2019       | Johnson, Jakob<br>Kamalu, Ufomba       | Signed to the practice squad<br>Signed to the practice squad     |
| 9/1/2019                   | Munson, Calvin                         | Signed to the practice squad                                     |
| 9/1/2019<br>9/1/2019       | St. Louis, Tyree<br>Skipper, Dan       | Signed to the practice squad<br>Signed to the practice squad     |
| 9/1/2019                   | Thurman, Nick                          | Signed to the practice squad                                     |
| 9/2/2019                   | Thomas, Demaryius<br>Harry, N'Keal     | Signed<br>Placed on Reserve/Injured                              |
| 9/2/2019<br>9/2/2019       | Gossett, Colby                         | Signed to the practice squad                                     |
| 9/2/2019                   | Green, Gerri                           | Signed to the practice squad                                     |
| 9/2/2019<br>9/2/2019       | Toran, Najee<br>St. Louis, Tyree       | Signed to the practice squad<br>Released from the practice squad |
| 9/6/2019                   | Ferentz, James                         | Signed   |
| 9/6/2019<br>9/9/2019       | Bodine, Russell<br>Brown, Antonio      | Released<br>Signed   |
| 9/9/2019                   | Melifonwu, Obi                         | Released   |
| 9/9/2019<br>9/9/2019       | Kendricks, Lance<br>Anderson, Stephen  | Released Released from the practice squad                        |
| 9/11/2019                  | Thomas, Demaryius                      | Traded to N.Y. Jets  |
| 9/11/2019<br>9/11/2019     | Newhouse, Marshall<br>Brooks, Nate     | Signed Signed to the practice squad                              |
| 9/11/2019                  | Melifonwu, Obi                         | Signed to the practice squad                                     |
| 9/11/2019                  | Gossett, Colby                         | Released from the practice squad                                 |
| 9/17/2019<br>9/17/2019     | Benenoch, Caleb<br>Wynn, Isaiah        | Signed<br>Placed on Reserve/Injured                              |
|                            |  | • •  |



# 2019 TRANSACTIONS

| 9/20/2019 | Wright III, Scooby | Signed to the practice squad    |
|-----------|--------------------|---------------------------------|
| 9/20/2019 | Green, Gerri       | Released from the practice squa |
| 9/20/2019 | Brown, Antonio     | Released                        |
| 9/21/2019 | Johnson, Jakob     | Signed from the practice squad  |
| 9/23/2019 | Develin, James     | Placed on Reserve//Injured      |
| 9/25/2019 | Kessler, Cody      | Signed                          |
| 9/25/2019 | Vander Laan, Jason | Signed to the practice squad    |

# OCTOBER 2019

| 10/23/2019         Richards, Jordan         Released           10/23/2019         Gordon, Josh         Placed on Reserve/Injured           10/25/2019         Bennett, Michael         Traded to Dallas           10/28/2019         Kessler, Cody         Signed           10/29/2019         Nugent, Mike         Released           10/29/2019         Tomlinson, Eric         Released | 10/23/2019 | Gordon, Josh     | Placed on Reserve/Injured        |
|--|------------|------------------|----------------------------------|
|  | 10/25/2019 | Bennett, Michael | Traded to Dallas                 |
|  | 10/28/2019 | Kessler, Cody    | Signed                           |
|  | 10/29/2019 | Nugent, Mike     | Released                         |
|  | 10/29/2019 | Tomlinson, Eric  | Released                         |
|  | 10/29/2019 | Tomlinson, Eric  | Released                         |
|  | 10/29/2019 | Monteiro, Aaron  | Released from the practice squad |
|  | 10/30/2019 | Folk, Nick       | Signed                           |

# NOVEMBER 2019

| 11/2/2019  | Harry, N'Keal     | Actiavted to the 53-man roster          |
|------------|-------------------|---|
| 11/16/2019 | Melifonwu, Obi    | Placed on Practice Squad Reserve/Injure |
| 11/19/2019 | Wynn, Isaiah      | Actived to the 53-man roster            |
| 11/19/2019 | Olszewski, Gunner | Placed on Reserve/Injured               |
| 11/20/2019 | Adeboyejo, Quincy | Signed to the practice squad            |
| 11/21/2019 | Bower, Tashawn    | Signed to the practice squad            |
| 11/29/2019 | Forbath, Kai      | Signed                                  |
| 11/29/2019 | Folk, Nick        | Released                                |

# DECEMBER 2019

| 12/2/2019 | Huggins, Albert | Claimed off Waivers (Philadelphia) |
|-----------|-----------------|------------------------------------|
| 12/2/2019 | Forbath, Kai    | Released                           |
| 12/6/2019 | Folk, Nick      | Signed                             |
| 12/6/2019 | Huggins, Albert | Released                           |

# **SERIES HISTORY**

The Patriots and Bengals will meet for the 26th time in team history, the first time since 2016 and for the first time at Cincinnati since the 2013 season.

The two teams last met in a 35-17 Patriots win at Gillette Stadium on Oct. 16, 2016. The last time the Patriots traveled to Cincinnati was Oct. 6, 2013, dropping a 13-6 decision to the Bengals.

New England leads the all-time series by a 16-9 margin in a sequence that dates back to 1968. The Patriots have emerged victorious in eight of the last 10 meetings.

While New England is 10-2 all-time at home against Cincinnati, including 4-0 at Gillette Stadium, the Bengals hold a 7-6 edge in games played at Cincinnati. The Patriots are 2-2 at Paul Brown Stadium.

In 2013, the Patriots traveled to Cincinnati with a 4-0 record and failed to score a touchdown in a 13-6 loss to the Bengals at Paul Brown Stadium. Tom Brady ended a streak of 52 straight games with at least one touchdown pass in the loss to the Bengals, the second longest streak in NFL history. The Bengals win also snapped a four-game winning streak in the series by the Patriots.

### **NEW ENGLAND PATRIOTS 16. CINCINNATI BENGALS 9**

| Date     | Result | Score | H/A | NATI BENGALS 9 Stadium |
|----------|--------|-------|-----|------------------------|
| 12/01/68 | W      | 33-14 | Н   | Fenway Park            |
| 11/16/69 | W      | 25-14 | А   | Nippert Stadium        |
| 12/20/70 | L      | 7-45  | А   | Riverfront Stadium     |
| 09/17/72 | L      | 7-31  | Н   | Schaefer Stadium       |
| 10/12/75 | L      | 10-27 | А   | Riverfront Stadium     |
| 10/15/78 | W      | 10-3  | А   | Riverfront Stadium     |
| 09/16/79 | W      | 20-14 | Α   | Riverfront Stadium     |
| 10/14/84 | W      | 20-14 | Н   | Sullivan Stadium       |
| 12/22/85 | W      | 34-23 | Н   | Sullivan Stadium       |
| 12/07/86 | L      | 7-31  | Н   | Sullivan Stadium       |
| 10/16/88 | W      | 27-21 | Н   | Sullivan Stadium       |
| 09/23/90 | L      | 7-41  | Α   | Riverfront Stadium     |
| 12/22/91 | L      | 7-29  | Α   | Riverfront Stadium     |
| 12/20/92 | L      | 10-20 | Α   | Riverfront Stadium     |
| 12/12/93 | W      | 7-2   | Н   | Foxboro Stadium        |
| 09/18/94 | W      | 31-28 | Α   | Riverfront Stadium     |
| 11/19/00 | W      | 16-13 | Н   | Foxboro Stadium        |
| 09/09/01 | L      | 17-23 | Α   | Paul Brown Stadium     |
| 12/12/04 | W      | 35-28 | Н   | Gillette Stadium       |
| 10/01/06 | W      | 38-13 | Α   | Paul Brown Stadium     |
| 10/01/07 | W      | 34-13 | Α   | Paul Brown Stadium     |
| 09/12/10 | W      | 38-24 | Н   | Gillette Stadium       |
| 10/06/13 | L      | 6-13  | Α   | Paul Brown Stadium     |
| 10/05/14 | W      | 43-17 | Н   | Gillette Stadium       |
| 10/16/16 | W      | 35-17 | Н   | Gillette Stadium       |

# **MY DOG ATE IT**

In 2004, when Bill Belichick was asked a question about Cincinnati Bengals founder Paul Brown, he remarked that he owned two copies of Brown's autobiography, "PB: The Paul Brown Story," one of which was autographed. But Belichick wasn't the only one in his house who digested Brown's football wisdom. His dog ate the autographed copy, leaving him without the prized keepsake.

# BELICHICK'S ADMIRATION FOR PAUL BROWN

A connection between Bill Belichick and Cincinnati Bengals founder Paul Brown can be traced back to when an eight-year old Belichick attended a Browns training camp and watched the head coach walk the sidelines first-hand. Belichick's godfather, Bill Edwards, played and coached with Brown before going on to coach alongside Belichick's father, Steve, at Vanderbilt. While Belichick didn't personally know Brown, he studied and admired his forward-thinking football philosophies.

Brown, who was the first head coach and general manager of the Cleveland football franchise from 1946-62 as well as the founder of the Cincinnati Bengals in 1968, is credited with creating the draw and trap plays and implementing practices broken down by position groups, among other innovations. "He was so far ahead of his time in all other organizational things, a lot of schematic things," Belichick said. "The preparation that we all do, it's all very similar to what he did half a century ago. The more I know about Paul Brown, the more impressed I am with him." Belichick had such respect for Brown that when he tied him for most career wins on Nov. 14, 2010, in a victory over the Steelers in Pittsburgh, he wore a fedora to the stadium in honor of Brown's trademark style.

# **PASSING PERFORMANCES**

Tom Brady is scheduled to start at quarterback against Cincinnati for the eighth time in his career. He enters this week with a 6-1 record against the Bengals.

# TOM BRADY VS. CINCINNATI (6-1) REGULAR SEASON

| <b>DATE</b> 12/12/04 | <b>H/A</b><br>H | <b>ATT</b> 26 | <b>CMP</b><br>18 |      | <b>%</b><br>.692 |    |   | <b>RT</b><br>127.1 | <b>W/L</b><br>W | <b>SCORE</b> 35-28 |
|----------------------|-----------------|---------------|------------------|------|------------------|----|---|--------------------|-----------------|--------------------|
| 10/01/06             | Α               | 26            | 15               | 188  | .577             | 2  | 1 | 89.9               | W               | 38-13              |
| 10/01/07             | Α               | 32            | 25               | 231  | .781             | 3  | 1 | 115.0              | W               | 34-13              |
| 09/12/10             | Н               | 35            | 25               | 258  | .714             | 3  | 0 | 120.9              | W               | 38-24              |
| 10/06/13             | Α               | 38            | 18               | 197  | .474             | 0  | 1 | 52.2               | L               | 6-13               |
| 10/05/14             | Н               | 35            | 23               | 292  | .657             | 2  | 0 | 110.7              | W               | 43-17              |
| 10/16/16             | Н               | 35            | 29               | 376  | .829             | 3  | 0 | 140.0              | W               | 35-17              |
| Totals               |                 | 227           | 153              | 1802 | .674             | 15 | 3 | 107.8              | 6-1             |                    |

# TALE OF THE TAPE

| 2019 Regular Season      | New England | Cincinnati |
|--------------------------|-------------|------------|
| Record                   | 10-3        | 1-2        |
| Divisional Standings     | 1st         | 4th        |
| Total Yards Gained       | 4,607       | 4,063      |
| Total Offense (Rank)     | 354.4 (15)  | 312.5 (25) |
| Rush Offense             | 96.2 (23)   | 85.8 (28)  |
| Pass Offense             | 258.2 (9)   | 226.8 (18) |
| Points Per Game          | 26.0 (8)    | 15.2 (31)  |
| Total Yards Allowed      | 3,442       | 5,193      |
| Total Defense (Rank)     | 264.8 (1)   | 399.5 (31) |
| Rush Defense             | 93.0 (4)    | 156.7 (32) |
| Pass Defense             | 171.8 (2)   | 242.8 (19) |
| Points Allowed/Game      | 12.9 (1)    | 25.0 (23)  |
| Possession Avg.          | 31:56       | 28:41      |
| Sacks Allowed/Yards Lost | 25/176      | 43/309     |
| Sacks Made/Yards         | 41/282      | 21/139     |
| Total Touchdowns Scored  | 40          | 19         |
| Penalties Against/Yards  | 81/714      | 75/639     |
| Punts/Avg.               | 70/44.7     | 61/44.15   |
| Turnover Differential    | +19 (1)     | -11 (130)  |

# **CONNECTIONS**

# **FORMER COLLEGE TEAMMATES**



NE WR N'Keal Harry - (2016-18) CIN ST Renell Wren - (2015-18)



NE DL Deatrich Wise Jr. - (2012-16) NE DL Coach Bret Bielema - Head Coach (2013-17) CIN RB Coach Jemal Singleton - ST/RB Coach (2015)



NE QB Jarrett Stidham - (2017-18) NE DB Jonathan Jones - (2012-15) CIN DE Carl Lawson - (2013-16) CIN TE C.J. Uzomah - (2011-14)



NE OL Korey Cunningham - (2013-17) CIN HC Zac Taylor - Offensive Coordinator (2016)



NE DB Terrence Brooks - (2010-13) NE TE Ryan Izzo (2014-17) CIN WE Auden Tate - (2015-17) CIN OT Bobby Hart - (2011-14)



NE LB Elandon Roberts - (2013-15) CIN CB William Jackson III - (2013-15)



NE OL Ted Karras - (2011-15) NE TE Matt LaCosse - (2011-14) CIN LB Hardy Nickerson - (2013-16) CIN S Clayton Fejedelem - (2013-15)



NE OL James Ferentz - (2008-12) CIN CB Greg Mabin - (2012-15)



NE DL Chase Winovich - (2015-18) CIN DQC Jordan Kovacs - (2017-18)



NE RB Brandon Bolden - (2008-11) CIN OG John Jerry - (2006-09)



NE OL Joe Thuney - (2011-14) NE WR Jakobi Meyers - (2015-18) CIN QB Ryan Finley - (2016-18) CIN LB Germaine Pratt - (2011-14)



NE DB Devin McCourty - (2005-09) NE CB Jason McCourty - (2005-08) CIN LB Coach Tem Lekabu - Player Development (2006-07) CIN LS Clark Harris - (2002-06)



NE DL Jermaine Eluemunor - (2014-15) CIN Def. Asst. Gerald Chatman - GA (2015)



NE OL Marcus Cannon - (2007-10) NE OL Marshall Newhouse - (2006-09) CIN QB Andy Dalton - (2007-10)



NE WR Matthew Slater - (2003-07) NE WR Matthew Slater - (2003-07) CIN OC Brian Callahan - QB (2002-05); GA (2006-07)



NE DL Danny Shelton - (2011-14) CIN WR John Ross III - (2013-17)



NE RB James White - (2010-13)

(\*) Indicates number of National Championships wo

# **OHIO TIES**

OC Josh McDaniels - Hometown: Canton, Ohio; College: John Carroll University (1995-98).

Director of Player Personnel Nick Caserio - Hometown: Lyndhurst, Ohio; College: John Carroll University (1995-98).

Director of Professional Personnel Dave Ziegler - Hometown: Tallmage, Ohio; College: John Carroll University (1996-99).

TE Coach Nick Caley - Hometown: Canton, Ohio; College: John Carroll University (2003-06); Coaching: John Carroll University (2005-06). University of Akron (2006-07).

Area Scout D.J. Debick - Hometown: Lyndhurst, OH; College: John Carroll University (2010-13); Coaching: John Carro University (2013-15).

WR Julian Edelman - College: Kent State.

OL Joe Thuney - Hometown: Centerville, Ohio.

DB Nate Ebner - Hometown: Dublin, Ohio; College: Ohio State (2009-11).

DE John Simon - Hometown: Youngstown, Ohio; College: Ohio State (2011-13)

# **NEW ENGLAND TIES**

DC Lou Anarumo - Coaching: Harvard, Asst. HC (1995-2000)

WR Coach Bob Bicknell - Hometown: Holliston, Mass.; College: Boston College, TE (1989-91); Coaching: Boston University, Asst. Coach (1993-97)

Senior Def. Asst. Mark Duffner - Coaching: Holy Cross DC/HC (1981-91)

LB Coach Tem Lukabu - Coaching: University of Rhode Island (2008-09)

# **FORMER NFL TEAMMATES**

TF Ben Watson (2016-17) OL Jermaine Eluemunor (2017-18)



CB Tony McRae (2017)

DE John Simon (2013-16)



K Randy Bullock (2013-15)

OL Marshall Newhouse (2017) LB Shilique Calhoun (2016-18)



OR Coach Brian Callahan (2018)

DL Lawrence Guy (2012-13) WR Phillip Dorsett (2015-16) DE John Simon (2017)



Pro Scout Dan Pitcher (2012-15) RB Coach Jemal Singleton (2016-17)

K Nick Folk (2017)



LB Coach Mark Duffner (2016-18)

OL Marshall Newhouse (2010-13)



Asst. Coach Alex Van Pelt (2012-17)

OL Marshall Newhouse (2018) CB Stephon Gilmore (2013-16)



OT Cordy Glenn (2012-17) OG John Miller (2015-18)

TE Matt LaCosse (2015-17)



G John Jerry (2017-17) K Randy Bullock (2016) OT Bobby Hart (2015-17)

Offensive Asst Mick Lombardi (2013-16



WR Coach Bob Bicknell (2016) DQC Tem Lukabu (2016-17)

K Nick Folk (2010-16)



K Randy Bullock (2015)

DB Justin Bethel (2012-17)



DL Coach Nick Eason (2011-12)

LB Kyle Van Nov (2013-16)



QB Coach Brian Callahan (2016-17) DE Anthony Zettel (2016-17)

S Patrick Chung (2013)



WR Coach Bob Bicknell (2013-15) TE Coach James Casey (2013-14)

CB Jason McCourty (2009-16)



DL Coach Nick Eason (2014-17) CB B.W. Webb (2015)

LB Jamie Collins Sr. (2016-18)



DE Anthony Zettel (2018)

RB Brandon Bolden (2018)



CB Torry McTyler (2017-18)

# **NEW ENGLAND TIES (CONT.)**

Asst. OL Coach Ben Martin - Hometown: Danvers, Mass.; College: Danvers, Mass. (2001-05)
Coaching: Curry College (2007), Merrimack College (2008-09

WR Stanley Morgan Jr. - Father: Patriots WR Stanley Morgan (1977-89)

P Kevin Huber - College: Central Connecticut State (2015-18)

# **FORMER BENGALS**

Running Back Rex Burkhead - Running Back (2013-16)

WR Mohamed Sanu Sr. - Wide Receiver (2012-15).

# **TEAM**

### IF THE PATRIOTS WIN...

- The Patriots will have an opportunity to clinch a spot in the playoffs for the 27th time in the team's 60-year history, with 21 of those playoff berths coming in Robert Kraft's 25 seasons of ownership, compared to the team's six playoff appearances in the team's prior 34 years of existence.
- The Patriots will have an opportunity to extend their own NFL record with their 11th-straight playoff berth (2009-19). The club set a new NFL record last season with their 10th consecutive postseason appearance.

# MOST CONSECUTIVE PLAYOFF SEASONS IN NFL HISTORY

| Team           | Seasons | Years   |
|----------------|---------|---------|
| New England    | 10      | 2009-18 |
| Dallas         | 9       | 1975-83 |
| Indianapolis   | 9       | 2002-10 |
| Green Bay      | 8       | 2009-16 |
| Pittsburgh     | 8       | 1972-79 |
| Los Angles     | 8       | 1973-80 |
| Dallas         | 8       | 1966-73 |
| San Francisco  | 8       | 1983-90 |
| Houston Oilers | 7       | 1987-93 |
| San Francisco  | 7       | 1992-98 |

 The Patriots will claim their 11th victory of the season for the 21st time in team history and extend their NFL record to 10 consecutive seasons with at least 11 wins. The Patriots have had 11 or more wins 16 times in Robert Kraft's 25 seasons of ownership after having only four 11-win seasons prior to Kraft purchasing the team (1976, 78, 85-86).

# **MOST 11-WIN SEASONS SINCE 1970 MERGER**

| Team          | 11+ Win Seasons |
|---------------|-----------------|
| New England.  | 20              |
| Dallas        | 17              |
| Pittsburgh    | 17              |
| San Francisco | 16              |
| Denver        | 15              |

# **MOST CONSECUTIVE 11-WIN SEASONS**

| Team          | Years     | Consec. Seasons w/11+ Wins |
|---------------|-----------|----------------------------|
| New England   | . 2010-18 | 9                          |
| Indianapolis  | .2003-09. | 7                          |
| Dallas        | 1976-81   | 6                          |
| San Francisco | . 1994-98 | 5                          |

 The Patriots will earn their 113th win on or after Thanksgiving day since 2001 (including playoffs).

# BEST RECORDS ON OR AFTER THANKSGIVING SINCE 2001 (INCLUDING PLAYOFFS)

| Team         | W   | L  | T | Pct. |
|--------------|-----|----|---|------|
| New England  | 112 | 33 | 0 | .772 |
| Pittsburgh   | 89  | 42 | 0 | .679 |
| Green Bay    | 80  | 50 | 0 | .615 |
| Philadelphia | 78  | 51 | 0 | .605 |
| Indianapolis | 76  | 51 | 0 | .598 |

 The Patriots will improve to 87-30 (.744) from December through the end of the regular season since Kraft purchased the team in 1994.

# MOST WINS FROM DECEMBER ON SINCE 1994 (REGULAR SEASON ONLY)

| Team        | W  | L  | T | Pct. |
|-------------|----|----|---|------|
| New England | 86 | 30 | 0 | .741 |
| Green Bay   | 84 | 33 | 0 | .718 |
| Pittsburgh  | 79 | 38 | 0 | .675 |

### TEAM

# IF THE PATRIOTS WIN... (CONT'D)

 The Patriots will extend their NFL record for the most regular-season wins in a decade (2010-present) to 124. The team will also extend their record for the most total wins in a decade to 140, including the playoffs.

### **TEAMS OF THE DECADES**

| Team          | Years        | Reg. Season   | Postseaso   | n Total       |
|---------------|--------------|---------------|-------------|---------------|
| New England   | 2010-present | 123-33 (.788) | 16-6 (.727) | 139-39 (.781) |
| New England   | 2000-09      | 112-48 (.700) | 14-4 (.778) | 126-52 (.708) |
| Indianapolis  | 2000-09      | 115-45 (.719) | 9-8 (.529)  | 124-53 (.701) |
| San Francisco | 1990-99      | 113-47 (.706) | 9-7 (.563)  | 122-54 (.693) |

- The Patriots will improve to 46-9 (.836) in regular-season games following a loss since 2003. They have dropped back-to-back regular-season games in 2006, 2009, 2011, 2012, 2015 (twice), 2018 (twice) and 2019. As a starter in his career, Tom Brady is 47-13 (.783) in games following a loss.
- ... and a player eclipses 100 yards rushing, the team will improve to 52-1 in the regular season since 2000 when a player rushes for at least 100 yards.

# WHAT TO LOOK FOR...

- Since 2001, the Patriots are 96-13 (.881) when they do not turn the ball over and 94-3 (.969) with a positive turnover margin. In 2019, the Patriots lead the league with a +19 turnover entering Week 15.
- The Patriots have blocked four punts in 2019, a franchise record.
   With one more blocked punt this season, they would tie the 1990
   Kansas City Chiefs for the most blocked punts in a season in NFL history with six.
- With one defensive score, the Patriots will tie for third-most defensive scores in a season (5) in franchise history.

# MOST DEFENSIVE SCORES IN A SEASON (PATRIOTS HISTORY)

| Year | Def. TDs |
|------|----------|
| 2007 | 6        |
| 2003 | 6        |
| 2012 | 5        |
| 2010 | 5        |
| 2001 | 5        |
| 1992 | 5        |
| 1961 | 5        |

 The Patriots defense is leading the league with 21 interceptions through 13 games. They are on pace to finish with 26 interceptions this season, which would be the second-highest tally in the Belichick era

# MOST INTERCEPTIONS IN A SEASON (FRANCHISE HISTORY)

| Year | Interceptions |
|------|---------------|
| 1964 | 3′            |
| 1963 | 29            |
| 2003 | 29            |
| 1960 | 25            |
| 1962 | 25            |
| 2010 | 25            |

The Patriots have held teams to just 36-for-159 (22.6%) on third down in 2019, the league best. The fewest third downs allowed in a 16-game season is 49 by the 1991 New Orleans Saints. Against the Jets in Week 3, they did not allow a single third-down conversion, a feat they've achieved five times since 2000. Only five teams have managed to allow zero third downs twice in the same season: Packers (2005), Eagles (2009), Giants (2010), Dolphins (2011) and Saints (2013).



# **HEAD COACH BILL BELICHICK**

### IF THE PATRIOTS WIN...

 Belichick is looking for his 18th postseason berth, which would tie Tom Landry for second all-time among NFL head coaches. He has led his team to 16 berths with New England and one with Cleveland.

### NFL HEAD COACHES WITH MOST POSTSEASON BERTHS

| Coach          | Playoff Berths |
|----------------|----------------|
| Don Shula      | 19             |
| Tom Landry     | 18             |
| Bill Belichick | 17             |

- Belichick will coach the Patriots to their 11th straight postseason berth, setting a new NFL record for the most consecutive playoff berths by a head coach. Belichick enters this week tied with Tony Dungy (1999-08) with 10 consecutive playoff appearances.
- Belichick will earn his 17th 11-win season as a head coach, which is
  most in NFL history. He has 16 11-win seasons with New England and
  one with Cleveland. Don Shula is second with 13 seasons with 11 or
  more wins.

# NFL HEAD COACHES WITH THE MOST 11-WIN SEASONS

| Coach        | 11-Win S | easons |
|--------------|----------|--------|
| Bill Belichi | ck       | 16     |
| Don Shula    |          | 13     |
| Tom Landry   | V        | 10     |

 Belichick will earn his 303rd all-time win (regular and postseason) as a head coach, which is third in NFL history behind Don Shula (347) and George Halas (324). It will also mark Belichick's 272nd regular-season win, behind Shula (328) and Halas (318).

### **HEAD COACHES WITH 300 CAREER WINS**

| Coach          | Team(s) | W   | L   | <b>T</b> |
|----------------|---------|-----|-----|----------|
| Don Shula      | BAL/MIA | 347 | 173 | 6        |
| George Halas   | Chicago | 324 | 151 | 31       |
| Bill Belichick | CLE/NE  | 302 | 137 | 0        |

# WHAT TO LOOK FOR...

 Belichick is 41-0 since 2000 when leading the Patriots to a 40-point outing. He is 128-7 (.948) when leading the Patriots to a 30-point outing and 210-35 (.857) when leading them to a 20-point outing.

# **QB TOM BRADY**

### IF THE PATRIOTS WIN...

- Brady will improve to 62-15 (.805) in the month of December, the most wins in NFL history. His winning percentage in December is second all-time among quarterbacks in the Super Bowl era with at least 20 starts. Roger Staubach is first (17-3, .850).
- Brady will claim his 218th regular-season win, second in NFL history.

# MOST REGULAR-SEASON WINS IN NFL HISTORY

| Player         | Wins |
|----------------|------|
| Adam Vinatieri | 221  |
| Tom Brady      | 217  |
| George Blanda  | 209  |
| Gary Anderson  | 201  |
| Jerry Rice     | 194  |

Brady will earn his 248th career win (including postseason), extending his NFL record for a quarterback. Peyton Manning is second with 200 career wins.

# **QB TOM BRADY**

### WHAT TO LOOK FOR...

- Entering Week 14, Brady's 536 regular-season touchdown passes are third-most in NFL history. He will look to edge closer to Peyton Manning, who holds the record with 539 touchdown passes. Drew Brees is second with 537 passing touchdowns.
- With 300 or more yards passing, Brady will record his 93rd 300-yard passing game, tying Peyton Manning for second in NFL history. Drew Brees is first with 119 300-yard passing games. The Patriots are 76-16 in Brady's 300-yard passing games.

# MOST 300-YARD PASSING GAMES IN NFL HISTORY (REGULAR SEASON ONLY)

| Player         | Team        | 300-yd Games |
|----------------|-------------|--------------|
| Drew Brees     | SD/NO       | 119          |
| Peyton Manning | IND/DEN     | 93           |
| Tom Brady      | New England | 92           |

 With 30 or more completions against Cincinnati, Brady will register his 40th career game with 30 or more completions, breaking a tie with Peyton Manning for second-most in NFL history. Drew Brees is first with 63 such games.

# MOST GAMES WITH 30 OR MORE COMPLETIONS

| Player         | Games |
|----------------|-------|
| Drew Brees     | 63    |
| Tom Brady      | 39    |
| Peyton Manning | 39    |
| Matt Ryan      | 32    |

Brady has 73,951 career passing yards in the regular season, second-most in NFL history to the 76,577 yards by Drew Brees.

# MOST PASSING YARDS IN NFL HISTORY (REGULAR SEASON ONLY)

| Player         | Team        | Passing Yards |
|----------------|-------------|---------------|
| Drew Brees     | SD/NO       | 76,577        |
| Tom Brady      | New England | 73,951        |
| Peyton Manning | IND/DEN     | 71,940        |
| Brett Favre    | GB/NYJ/MIN  | 71,838        |

# **WR JULIAN EDELMAN**

# WHAT TO LOOK FOR...

Edelman needs three receptions to pass Wes Welker for most receptions from Tom Brady in his career.

# MOST RECEPTIONS FROM TOM BRADY (REGULAR SEASON ONLY)

| Player         | Receptions |
|----------------|------------|
| Wes Welker     | 563        |
| Julian Edelman | 561        |
| Rob Gronkowski | 516        |

- With one touchdown catch, Edelman will tie his career high of seven touchdowns set in 2015.
- Edelman (36) will look to inch closer to Randy Moss (39) for the second-most touchdown receptions from Tom Brady in his career.

# MOST TOUCHDOWN CATCHES FROM TOM BRADY (REGULAR SEASON ONLY)

| Player        | <b>TD Receptions</b> |
|---------------|----------------------|
| Rob Gronkows  | ski 78               |
| Randy Moss    | 39                   |
| Julian Edelma | n 36                 |
| Wes Welker    | 34                   |



# **WR JULIAN EDELMAN**

### WHAT TO LOOK FOR...

 Edelman needs 10 receptions to reach 100 catches this season, a feat he has accomplished once before in his career (2013). He is on pace to finish the season with 110 catches, which would be a career hest

# MOST 100-RECEPTION SEASONS (PATRIOTS HISTORY)

| Player         | Seasons |
|----------------|---------|
| Wes Welker     | 5       |
| Julian Edelman | 1       |
| Troy Brown     | 1       |

# MOST RECEPTIONS IN A SEASON (PATRIOTS HISTORY)

| Player         | Year | Receptions |
|----------------|------|------------|
| Wes Welker     | 2009 | 123        |
| Wes Welker     | 2011 | 122        |
| Wes Welker     | 2012 | 118        |
| Wes Welker     | 2007 | 112        |
| Wes Welker     | 2008 | 111        |
| Julian Edelman | 2013 | 105        |
| Wes Welker     | 2001 | 101        |

- Edelman has 41 career touchdowns overall, 11th in franchise history.
   Gino Cappelletti, Irving Fryar and Larry Garron are tied for eighth with 42 career touchdowns.
- Edelman (1,986) needs 14 punt-return yards to become the third Patriots player with 2,000 career punt return yards.

# **CB STEPHON GILMORE**

# WHAT TO LOOK FOR...

With one interception, Gilmore (4) will tie his career high for interceptions in a season with five, which he set in 2016 with the Bills.

# **DB J.C. JACKSON**

# WHAT TO LOOK FOR...

 With one interception, Jackson will record his fourth of the year and set a new career high.

# **DB DEVIN MCCOURTY**

# WHAT TO LOOK FOR...

- McCourty is tied for the league lead with five interceptions this season.
   With one interception, he will register his second season with six or more picks.
- With two interceptions, McCourty will tie his career high of seven interceptions set as a rookie in 2010.
- With one interception, McCourty (26) will tie Maurice Hurst for seventh all-time in Patriots history with 27 career interceptions.

# **RB SONY MICHEL**

# WHAT TO LOOK FOR...

- With one touchdown, Michel will set a new career mark for touchdowns in a season. He had six rushing touchdowns as a rookie in 2018 and has matched that through 13 games in 2019.
- The Patriots are 12-0 when Michel scores a touchdown (regular and postseason) and will look to improve that mark against the Chiefs.
   In 2019, he has scored against the Dolphins, Redskins and in both games against the Jets.

# **DE JOHN SIMON**

### WHAT TO LOOK FOR...

 Simon has one interception and one strip-sack in 2019, the most takeaways to which he has contributed in his career. With one interception, he will set a new career high for a season.

# **LB KYLE VAN NOY**

### WHAT TO LOOK FOR...

This season, Van Noy has forced three fumbles (a career high) and recovered two fumbles, with one returned for a touchdown. Prior to 2018, he had never recovered an opponent fumble or scored on any type of return (fumble, interception or kick). With one fumble recovery, he will set a new career high in a season. And with one more touchdown, he will tie his career high set in 2018 with two scores in a season.

# **RB JAMES WHITE**

### WHAT TO LOOK FOR...

With one touchdown reception against the Chiefs, White would become just the third NFL running back to record 23 touchdown receptions in his first six seasons.

# NFL RUNNING BACKS WITH 20 RECEIVING TDS IN FIRST 6 SEASONS

| Player          | Team         | Rec. TDs |
|-----------------|--------------|----------|
| Chuck Foreman   | Minnesota    | 23       |
| Brian Westbrook | Philadelphia | 23       |
| James White     | New England  | 22       |

 White needs four receiving touchdowns to tie Larry Garron for the most in franchise history.

# MOST RECEIVING TOUCHDOWNS BY A PATRIOTS RB

| Player       | Rec. TDs |
|--------------|----------|
| Larry Garron | 26       |
| James White  | 22       |
| Kevin Faulk  | 15       |
| Tony Collins | 12       |
| Brett Favre  | 25       |

 White ranks second to Christian McCaffrey for the most games among running backs with eight or more receptions since 2015.

# MOST GAMES WITH 8+ RECEPTIONS SINCE 2015 (REGULAR SEASON)

| Player    | Games with | 1 8+ Rec. |
|-----------|------------|-----------|
| Christian | McCaffrey  | 12        |
| James W   | /hite      | 11        |
| Le'Veon   | Bell       | 10        |
| Devonta   | Freeman    | 7         |
| Theo Ric  | ldick      | 6         |

Since White became a regular contributor on offense in 2015, he has
more targets (418), receptions (305), receiving yards (2,680), yards after catch (2,289) and receiving touchdowns (22) than any other running back in the NFL. In 2019, he is the league's second-best receiving
target on third down and the only running back in the top 20.

# **THIRD-DOWN RECEIVING LEADERS IN 2019**

| Player      | Team | Rec. | Yards | Avg. |
|-------------|------|------|-------|------|
| Cooper Kupp | LAR  | 31   | 494   | 15.9 |
| James White | NE   | 24   | 225   | 9.4  |

# **CHIEFS 23, PATRIOTS 16**

# **DECEMBER 8, 2019 · GILLETTE STADIUM**

 Kansas City Chiefs
 3
 17
 3
 0
 23

 New England Patriots
 7
 0
 6
 3
 16

# **TEAM NOTES**

- · Patriots set team mark with fourth blocked punt of the season
- · Julian Edelman reaches 1,000 yards receiving for the third time
- · Edelman reaches 90 receptions for the fourth time
- Edelman passes Troy Brown into fourth place on the team receiving chart.
- James White completes first NFL pass

# **BLOCKED PUNT RECORD**

Nate Ebner blocked a third-quarter punt that gave the Patriots a first down at the Kansas City 19-yard line. It is the fourth blocked punt of the season for the Patriots, a team record for most blocked punts in a season. The 1986 Patriots blocked three punts. The Patriots returned their first two blocked punts this season for touchdowns. In the win at Buffalo on Sept. 29 Matthew Slater returned a blocked punt by J.C. Jackson 11 yards for a touchdown. Rookie DL Chase Winovich returned a first-quarter blocked punt by RB Brandon Bolden 6 yards for a touchdown vs. NY Giants on Oct. 10. In the win vs. Dallas on Nov. 24, Slater blocked a first quarter punt that was recovered by Ebner at the Dallas 12-yard line to help set up the Patriots first touchdown. The NFL record for most blocked punts in a season is six by the 1990 Kansas City Chiefs. The last team with four blocked punts in a season was the 2014 Philadelphia Eagles.

# **HOME WIN STREAK HALTED**

The Patriots ended a streak of 18 straight home wins. The Patriots had won 21 straight home games, including the postseason. It was the first loss at home since a 33-30 loss vs. Carolina on Oct. 1, 2017.

# LONGEST HOME WINNING STREAK/PATRIOTS HISTORY (REGULAR SEASON ONLY)

| Streak | First Win     | Last Win      |
|--------|---------------|---------------|
| 20     | Dec. 21, 2008 | Oct. 16, 2011 |
| 18     | Oct. 22, 2017 | Dec. 8, 2019  |
| 18     | Dec. 29, 2002 | Sept. 8, 2005 |
| 16     | Dec. 30, 2012 | Dec. 28, 2014 |
| 12     | Nov. 26, 2006 | Sept. 7, 2008 |
| 10     | Sent 18 1976  | Oct 30 1977   |

# **INDIVIDUAL NOTES**

# **EDELMAN IN ELITE COMPANY**

WR Julian Edelman reached 1,000 yards receiving for the third time in his career. He entered the game with 915 yards receiving and finished with 95 on eight receptions to push his 2019 total to 1,010 yards. Edelman joins Wes Welker (5), Rob Gronkowski (4), Randy Moss (3) and Stanley Morgan (3) as the only Patriots with at least three 1,000-yard seasons.

# MOST 1,000 YARD SEASON/PATRIOTS HISTORY

| Wes Welker     | 5 |
|----------------|---|
| Rob Gronkowski | 4 |
| Julian Edelman | 3 |
| Stanley Morgan | 3 |
| Randy Moss     |   |
| Terry Glenn    | 2 |

# **EDELMAN HITS 90**

Edelman's eight receptions against Kansas City pushed his 2019 total to 90 receptions for the season. It is the fourth time in his career that he has had at least 90 receptions. Edelman had a career-high 105 receptions in 2013, 92 receptions in 2014 and 98 receptions in 2016.

# **MOST 90-RECEPTION SEASONS IN PATRIOTS HISTORY**

| Player       | Punt Return TDs |
|--------------|-----------------|
| Wes Welker   | 5               |
| Julian Edeln | nan4            |
| Trov Brown.  | 2               |

### **EDELMAN ECLIPSES BROWN**

Edelman moved past Troy Brown into fourth place on the Patriots alltime receiving list. He entered the game needing 62 yards to move past Brown and did so on an 18-yard pass in the second quarter. He finished the game with 95 yards and now has 6,400 career receiving yards.

# MOST RECEIVING YARDS IN PATRIOTS HISTORY (REGULAR SEASON)

| Player         | Receiving Yards |
|----------------|-----------------|
| Stanley Morgan | 10,352          |
| Rob Gronkowski | 7,861           |
| Wes Welker     | 7,459           |
| Julian Edelman | 6,400           |
| Troy Brown     | 6,366           |

# ON PACE FOR CAREER YEAR

Through 13 games so far, Edelman has 90 receptions for 1,010 yards and is on pace for 111 receptions for 1,243 yards, which would be a career best. He posted career highs with 105 receptions in 2013 and 1,106 yards receiving in 2016.

# WHITE COMPLETES FIRST NFL PASS

RB James White completed his first NFL pass in the fourth quarter when he completed a 35-yard pass to WR Jakobi Meyers. It is the third pass of the season that was completed by a position player. Julian Edelman has a 32-yard completion vs. Pittsburgh on Sept. 8 and a 15-yard touchdown pass at Philadelphia on Nov. 17.

### **EBNER BLOCKS FIRST PUNT**

Nate Ebner had the first blocked punt of his career in the third quarter. The play gave the Patriots a first down at the Kansas City 19-yard line and helped lead to a 10-yard touchdown run by RB Brandon Bolden.

### **BAILEY SETS NEW TEAM RECORD**

Jake Bailey's first punt of the day landed inside the 20-yard line for his 32nd punt inside the 20. That is a new single season team record. Ryan Allen (2015) and Lee Johnson (2000) each had 31 punts inside the 20-yard line. He landed a second punt inside the 20-yard line to increase his 2019 total to 32 punts inside the 20.

### **BOLDEN SETS PERSONAL TD MARK**

RB Brandon Bolden scored on a 10-yard touchdown run in the third quarter for his third touchdown of the season (three rushing and one receiving). His four total touchdowns are a new single-season career high. He had three rushing touchdowns in 2013 with the Patriots and three total touchdowns (two rushing and one receiving) in 2018 with Miami. His three rushing touchdowns match his season-high of three in 2013.

# JACKSON MATCHES ROOKIE PICK TOTAL

J.C. Jackson picked off Kansas City QB Patrick Mahomes early in the first quarter for his third interception of the season to match his rookie total of three in picks in 2018.

# **BRADY ON THE RUN**

Tom Brady rushed for 20 yards. It is the seventh time in his career that he has rushed for at least 20 yards. His career high in a single game is 31 rushing yards on Dec. 24, 2006, at Jacksonville. It is the most rushing yards he has had in a game since he gained 28 yards on the ground on Nov. 27, 2011, at Philadelphia.

# **LINEUP NOTES**

# FERENTZ GETS THE NOD AT CENTER

James Ferentz made his second career NFL start and his first NFL start at center in place of the injured Ted Karras. Ferentz made his first NFL start on Oct. 27 vs. Cleveland when he started at right guard in place of an injured Shaq Mason.

# **MCCOURTY RETURNS TO ACTION**

Jason McCourty returned to action after missing two games due to injury.

# **JACKSON GETS A SECOND START**

 $\ensuremath{\mathsf{J.C.}}$  Jackson made his second straight start in place of an injured Jason McCourty.



# PATRIOTS PROJECTED CONTRIBUTORS: OFFENSE

**QB 12** 



# TOM BRADY | 6-4 | 225 | MICHIGAN

- Only player in NFL history with six Super Bowl championships.
- 20th season with the Patriots, joining Jason Hanson, Darrell Green and Jackie Slater as only players to spend 20+ seasons with one team.
- Brady's 247 combined regular-season and playoff wins are most all-time.

**RB 28** 

WR 11

TF



# SONY MICHEL | 5-11 | 215 | GEORGIA

- Set a rookie record for playoff rushing touchdowns with six in 2018.
- His 931 rushing yards in 2018 were the most rushing yards by a Patriots rookie running back since 1995. His 336 playoff rushing yards were the highest mark in Patriots history.
- Was the only player to reach the end zone in Super Bowl LIII.

JAMES WHITE | 5-10 | 205 | WISCONSIN

- Since entering the NFL in 2014, leads all running backs with 22 touchdown receptions.
- Holds three SB records for receptions (14), points (20) and TDs (three).
- In 2018, set a Patriots record for a running back with 751 receiving yards. His seven touchdown receptions tied the team mark for a season.

JULIAN EDELMAN | 5-10 | 198 | KENT STATE

- Second wide receiver in Patriots history to win Super Bowl MVP (Super Bowl LIII), becoming seventh receiver to win the award.
- Ranks second all-time in postseason receptions (115) and receiving yards (1,412) behind Jerry Rice.
- 70.8 rec. yds/gm in 2018 was highest in his career (min. 10 games played).

PHILLIP DORSETT II | 5-10 | 198 | MIAMI

- Former first-round draft pick for Indianapolis in 2015 (29th overall).
- High school teammates with James White at St. Thomas Aquinas (Fla.).
- Ran 60-meter dash at Miami, career-best 6.80 second finish.
- Caught his first two postseason touchdowns in the 2018 playoffs.

# BEN WATSON | 6-3 | 255 | GEORGIA

- Originally drafted by the Patriots in 2004; spent first six seasons with New England before Cleveland (2010-12), New Orleans (2013-15, 18) and Baltimore (2016-17) before returning to New England.
- Hails from Rock Hill, S.C., same hometown as Stephon Gilmore

# ISAIAH WYNN | 6-2 | 310 | GEORGIA

- Was named to the 2017 Associated Press All-America Second Team and American Football Coaches Association All-America Second Team.
- Wynn and fellow 2018 first-round draft pick RB Sony Michel were roommates for two years and co-captains at Georgia.

# JOE THUNEY | 6-5 | 308 | N.C. STATE

- First player in NFL history to start in three Super Bowls in first three seasons.
- USA Today First-Team All-American while at N.C. State.
- Earned his degree from N.C. State prior to his junior campaign in 2014.

# TED KARRAS | 6-4 | 305 | ILLINOIS

- Fourth-year interior lineman has played in 57 regular-season games with 17 starts.
- Grand-nephew of long time NFL player and actor Alex Karras.
- Pursuing an MBA from Indiana via an NFLPA program

# SHAQ MASON | 6-1 | 310 | GEORGIA TECH

- Full name is Shaquille Olajuwon Mason after Shaquille O'Neal and Hakeem Olajuwon.
- Has started 67-of-72 regular-season games since joining the team

# MARCUS CANNON | 6-6 | 335 | TCU

- A three-time Super Bowl Champion and named to the 2016 AP All-Pro Second Team.
- Battled and defeated non-Hodgkin's lymphoma in 2011. Recipient of the Patriots 2011 Ed Block Courage Award as a role model of inspiration, sportsmanship and courage to his teammates.

# **REX BURKHEAD | 5-10 | 215**

# RB



Ran for a touchdown late in the fourth quarter and game-wintouchdown in overtime of the Championship victory at Kansas City (1/20).

Part of the board of directors for "Team Jack Foundation" to help fight pediatric brain cancer, helping raise more than \$4 million for the cause

# **MATT LACOSSE | 6-6 | 255**



Has played in 30 NFL games and recorded 36 receptions for 373 yards and one touchdown.







**69** 



76

**62** 





# PATRIOTS PROJECTED CONTRIBUTORS: DEFENSE



# LAWRENCE GUY | 6-4 | 315 | ARIZONA STATE

- In year nine of NFL career. Stints with the Colts, Chargers and Ravens.
- Has overcome challenges with dyslexia and dyscalculia, which went undiagnosed until he arrived on campus at Arizona State.
- Three-time honorable mention All-Pac-10 selection at Arizona State.



# ADAM BUTLER | 6-5 | 300 | VANDERBILT

- Third-year defensive lineman out of Vanderbilt made the team as an undrafted rookie in 2017.
- Started college career as offensive lineman before switching to defense as a redshirt freshman in 2013.
- Collected 51/2 sacks in 2019, a single-season career-high



# DANNY SHELTON | 6-2 | 345 | WASHINGTON

- Joined New England in 2018 after spending the first three seasons of his career with Cleveland, where he was drafted 12th overall in 2015.
- Has started 57-of-72 regular-season games over the course of four-year career.
- Totaled 194 tackles in his career.



# DEATRICH WISE JR. | 6-5 | 275 | ARKANSAS

- Recorded five tackles vs. L.A. Rams in Super Bowl LIII victory.
- First Patriot since Chandler Jones to record a sack in his first two NFL games.
- Father was drafted in the ninth round of the 1988 NFL Draft (Seattle).
- Has two younger brothers Daniel is on the Cowboys practice squad and Solomon plays college football at the University of Texas San Antonio.





# DONT'A HIGHTOWER | 6-3 | 260 | ALABAMA

- One of two players in NFL history with multiple national titles and Super Bowl titles, along with Russell Maryland.
- Nicknamed "Mr. February" by Bill Belichick for his consistently high level of play in Super Bowls.

58



# JAMIE COLLINS SR. | 6-3 | 255 | SOUTHERN MISS.

- Originally selected by the Patriots in the second round (52nd overall) of the 2013 NFL Draft
- Spent four years in New England before being traded to Cleveland in 2016.
- Has started 83-of-93 career games.

# KYLE VAN NOY | 6-3 | 250 | BYU

- Started all 16 regular-season games and three postseason contests in 2018.
- Spent three seasons in Detroit before being traded to New England in 2016.
- Recorded a team-high 10 tackles and two sacks in the AFC Championship Game at Kansas City (1/20).



# STEPHON GILMORE | 6-1 | 202 | SOUTH CAROLINA

- Named AP first-team All-Pro for the first time in 2018.
- Intercepted a pass with under five minutes remaining in Super Bowl LIII.
- Voted the top corner in the NFL by his peers on the 2019 NFL Top-100.



# JASON McCOURTY | 5-11 | 195 | RUTGERS

- Played in the postseason for the first time in his career in 2018, winning the Super Bowl alongside his twin brother Devin.
- Recorded two passes defensed and five tackles in Super Bowl LIII. Third-quarter breakup in the end zone forced L.A. Rams to settle for a field goal.



# PATRICK CHUNG | 5-11 | 215 | OREGON

- Played for New England for 10 of 11 NFL seasons. Spent 2013 with Philadelphia.
- Is one of seven players in NFL history to start at least five Super

WWW.PATRIOTS.COM



# DEVIN MCCOURTY | 5-10 | 195 | RUTGERS

- Won the Super Bowl in his first season playing alongside his twin brother Jason since college.
- Returned an interception 84-yards for a touchdown at Buffalo (10/29/18), the first pick-six of his career.

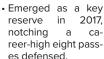
# **JA'WHAUN BENTLEY | 6-2 | 255**

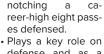
- Three-time team captain at Purdue.
- Started two games as a rookie and recorded 14 tackles, interception, one pass defensed and a tackle for loss prior to being placed on injured reserve on 9/26/18.



# **JONATHAN JONES | 5-10 | 190**

# CB



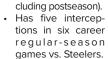


- defense and as a special teams contributor.
- · Played in all 60 regular-season games during his three-plus year career.

# **DURON HARMON | 6-1 | 205**

Ten of his 20 career





final two minutes (in-

Recorded a career-high seven passes defensed in 2017.





# INDIVIDUAL AND TEAM NOTES



# ROBERT KRAFT CHAIRMAN 8 CEO

Since Robert Kraft purchased the team in 1994, the Patriots have experienced one of the most dramatic turnarounds in the history of sports. In his 26 seasons of ownership, he has transformed one of the league's least successful clubs into what observers view as a model NFL franchise. In the five seasons immediately preceding his purchase (1989-93), the Patriots were a moribund team, winning just 19 of 80 games (.238 pct.), logging the worst record in the NFL over that span. When he bought the franchise on Jan. 21, 1994, Kraft announced his intention to bring a championship to New England, a tall order considering the team's previous success



rate. But under Kraft's leadership, the Patriots have won more division titles (18), conference crowns (10) and Super Bowl championships (6) than any other NFL team. Additionally, the Patriots have achieved the most winning seasons (23) and have the fewest losing seasons (2) since Kraft assumed ownership beginning in 1994. Super Bowl LIII was the 10th Super Bowl appearance since Kraft purchased the team, a period during which no other team has appeared in more than four Super Bowls. In Kraft's 26 seasons, the Patriots have qualified for the playoffs 20 times, more than doubling the franchise's accomplishments during its first 34 seasons. Kraft earned his 23rd winning season in 26 years of owning the franchise in 2019.

|                     | Pre-Kraft<br>1960-93 | Pre-Kraft<br>1989-93 | Kraft Era<br>1994-19 |
|---------------------|----------------------|----------------------|----------------------|
| Overall Record      | 225-276-9            | 19-61                | 322-138              |
| Winning Pct.        | .450                 | .238                 | .700                 |
| Super Bowl Titles   | 0                    | 0                    | 6                    |
| Conference Titles   | 1                    | 0                    | 10                   |
| Division Titles     | 3                    | 0                    | 18                   |
| Playoff Seasons     | 6                    | 0                    | 20                   |
| Playoff Record      | 4-6                  |                      | 33-14                |
| Home Playoff Games  | 1                    | 0                    | 26                   |
| Home Playoff Record | 0-1                  |                      | 23-3                 |

# **WHAT TO WATCH FOR IN 2019**

- Kraft entered 2019 with 33 postseason victories, third-most in NFL history for any ownership group. He sits one playoff win behind the Green Bay Packers (34) and three behind Pittsburgh's Rooney family (36) for most postseason wins by an ownership group. The Rooney Family founded the Steelers in 1933, while the Packers were founded in 1919.
- The Patriots have won six Super Bowls under Kraft's ownership, tied with the Pittsburgh Steelers for most Super Bowl championships in NFL history.

# **DYNASTY VS. DYNASTY**

Of all of the great teams throughout the Super Bowl era, the New England Patriots and the San Francisco 49ers have set a standard of extended excellence above all of the others. The 49ers run of success spanned two decades, while New England's streak is still in progress.

| I9ERS (1981-98) | PATR                   | IOTS (2001-PRESEN  |
|-----------------|------------------------|--------------------|
| 5               | Super Bowl Appearances | 9                  |
| 5               | Super Bowl Titles      | 6                  |
| 10 in 18 years  | Conference Title Games | 13 in 18 years     |
| 22-11 (.667)    | Playoff Record         | 30-10 (.750)       |
| 13              | Division Titles        | 16                 |
| 16              | Playoff Seasons        | 16                 |
| 207-72-1 (.741) | Regular Season Record  | 230-71 (.764)      |
| 108             | Pro Bowl Selections    | 91                 |
| 21 in 18 years  | Home Playoff Games     | 23 in 18 years     |
| 13 in 18 years  | First-Round Byes       | 13 in 18 years     |
| 4 in 18 years   | Playoff One-and-Dones  | 2 in 18 years      |
| 122 (1990-99)   | Most Wins in a Decade  | 139 (2010-present) |
|                 |                        |                    |

| SINCE ROBER   | T KRA                 | FT PU          | RCHA          | SED                 |
|---|-----------------------|----------------|---------------|---------------------|
| THE '   | TEAM I                | N 199          | 4             |                     |
| TOTAL VICTORIES SINC                                  |                       |                |               | N)                  |
| New England Patriots                                  |                       |                |               | 289                 |
| Pittsburgh Steelers<br>Green Bay Packers              |                       |                |               | 262<br>259          |
| Indianapolis Colts                                    |                       |                |               |                     |
| TOTAL VICTORIES SINC                                  | E 1994 (II            | NCL. PO        | STSEAS        | ON)                 |
| New England Patriots                                  |                       |                |               | 322                 |
| Pittsburgh Steelers<br>Green Bay Packers              |                       |                |               |                     |
| Indianapolis Colts                                    |                       |                |               |                     |
| MOST HOME VICTORIES                                   | SINCE 1               | 994 (INC       | CL. POST      | (SEASON)            |
| New England Patriots                                  |                       |                |               |                     |
| Green Bay Packers<br>Pittsburgh Steelers              |                       |                |               |                     |
| Denver Broncos  |                       |                |               |                     |
| WINNING PERCENTAGE                                    | SINCE 19              | 994 (INC       | L. POST       | SEASON)             |
| TEAM  | W                     | L              | T             | Pct.                |
| New England Patriots                                  | 322                   | 138            | 0             | .700                |
| Pittsburgh Steelers<br>Green Bay Packers              | 282<br>279            | 163<br>168     | 2<br>2        | .633<br>.624        |
| Indianapolis Colts                                    | 256                   | 188            | Ō             | .577                |
| PLAYOFF WINNING PER                                   | CENTAG                | E SINCE        | 1994          |                     |
| TEAM  | W                     | L              | <b>T</b>      | Pct.                |
| New England Patriots Baltimore Ravens                 | <b>33</b><br>15       | <b>14</b><br>9 | <b>0</b><br>0 | <b>.702</b><br>.625 |
| Denver Broncos  | 14                    | 9              | 0             | .609                |
| Pittsburgh Steelers                                   | 20                    | 14             | 0             | .588                |
| New York Giants                                       | 10                    | 7              | 0             | .588                |
| SUPER BOWL CHAMPIO                                    |                       |                |               |                     |
| New England Patriots  Denver Broncos                  |                       |                |               |                     |
| Baltimore Ravens                                      |                       |                |               | 2                   |
| Green Bay Packers                                     |                       |                |               |                     |
| Pittsburgh Steelers<br>N.Y. Giants                    |                       |                |               |                     |
| CONFERENCE CHAMPIC                                    | ONSHIPS               | SINCE 1        | 994           |                     |
| New England Patriots                                  |                       |                |               | 10                  |
| Pittsburgh Steelers                                   |                       |                |               |                     |
| Denver Broncos<br>Los Angeles Rams                    |                       |                |               |                     |
| Green Bay Packers                                     |                       |                |               |                     |
| N.Y. Giants   |                       |                |               |                     |
| Seattle Seahawks                                      |                       |                |               | 3                   |
| DIVISION CHAMPIONS                                    |                       |                |               | 40                  |
| New England Patriots Pittsburgh Steelers              |                       |                |               |                     |
| Green Bay Packers                                     |                       |                |               | 12                  |
| Indianapolis Colts                                    |                       |                |               | 10                  |
| PLAYOFF VICTORIES SII                                 |                       |                |               |                     |
| New England Patriots<br>Pittsburgh Steelers           | •••••                 | •••••          | •••••         | <b>33</b>           |
| Green Bay Packers                                     |                       |                |               |                     |
| BAL/IND/PHI   |                       |                |               | 15                  |
| PLAYOFF VICTORIES AL                                  | L TIME                |                |               |                     |
| Rooney Family, Pittsburgh                             | (1933-pres            | ent)           |               | 36                  |
| Green Bay Packers (1919-p<br>Robert Kraft, New Englan | resent)<br>d Patriots | (1994-pre      | sent)         | 34<br>33            |
| PLAYOFF GAMES PLAYE                                   |                       |                | •             |                     |
| New England Patriots                                  |                       |                |               | 47                  |
| Green Bay Packers                                     |                       |                |               | 36                  |
| Pittsburgh SteelersIndianapolis Colts                 |                       |                |               |                     |
| •   |                       |                |               | اد                  |
| PLAYOFF SEASONS SIN                                   |                       |                |               |                     |
| New England Patriots<br>Green Bay Packers             | •••••                 | •••••          | •••••         | <b>20</b>           |
| Indianapolis Colts                                    |                       |                |               |                     |
| Pittsburgh Steelers                                   |                       |                |               | 16                  |

Pittsburgh Steelers......16



# **TEN CONFERENCE TITLES**

The 2018 AFC Championship marked the 10th conference championship for Robert Kraft as Patriots owner. His 10 crowns are more than any other owner in NFL history in the Super Bowl Era (since 1966).

# MOST CONFERENCE CHAMPIONSHIPS BY AN OWNER IN SUPER BOWL ERA

| <b>Owner</b><br>Robert Kraft | <i>TEAM</i><br>New England | #<br>10 | <b>SEASONS</b> 1996, 2001, 2003, 2004, 2007 | SUPER BOWL APPEARANCES XXXI, XXXVI, XXXVIII, XXXIX, |
|------------------------------|----------------------------|---------|---|---|
|                              | -                          |         | 2011, 2014, 2016, 2017, 2018                | XLII, XLVI, XLIX, LI, LII, LIII                     |
| Pat Bowlen                   | Denver                     | 7       | 1986, 1987, 1989, 1997, 1998,<br>2013, 2015 | XXI, XXII, XXIV, XXXII,<br>XXXIII, XLVIII, 50       |
| Jack Kent Cooke              | Washington                 | 5       | 1972, 1982, 1983, 1987, 1991                | VII, XVII, XVIII, XXII, XXVI                        |
| Al Davis                     | Oakland/L.A. Raiders       | 5       | 1967, 1976, 1980, 1983, 2002                | II, XI, XV, XVIII, XXXVII                           |
| Eddie DeBartolo              | San Francisco              | 5       | 1981, 1984, 1988, 1989, 1994                | XVI, XIX, XXIII, XXIV, XXIX                         |
| Clint Murchison              | Dallas                     | 5       | 1970, 1971, 1975, 1977, 1978                | V, VI, X, XII, XIII                                 |
| Packers Stockholders         | Green Bay                  | 5       | 1966, 1967, 1996, 1997, 2010                | I, II, XXXI, XXXII, XLV                             |
| Joe Robbie                   | Miami                      | 5       | 1971, 1972, 1973, 1982, 1984                | VI, VII, VIII, XVII, XIX                            |

# **A WINNING TRADITION**

Robert Kraft won his 300th game overall as owner of the New England Patriots against Miami on Sept. 30, 2018. Kraft reached the milestone in his 25th NFL season and in his 432nd game, the fastest an owner has reached the milestone. Al Davis of Oakland accomplished the feat in 495 games (31 seasons) while Pat Bowlen of Denver reached 300 career wins in 501 games (30 seasons).

# **A WINNING TRADITION**

Kraft's winning percentage with the Patriots (.700) since taking over the team in 1994 is the highest among all owners/ownership groups with at least 200 wins (regular and postseason) with one team. He is one of just four owners with at least 200 wins and a winning percentage over .600.

| Owner                | Team     | Years        | Winning Pct. |
|----------------------|----------|--------------|--------------|
| Robert Kraft         | Patriots | 1994-present | .700         |
| Eddie DeBartolo, Jr. | 49ers    | 1977-1999    | .636         |
| Clint Murchison, Jr. | Cowboys  | 1960-1983    | .634         |
| Joe Robbie           | Dolphins | 1966-1989    | .609         |
| Pat Bowlen           | Broncos  | 1984-2018    | .596         |

# **ALL-TIME POSTSEASON WINS**

Robert Kraft has 33 career postseason wins, which are the third-most in NFL history.

| OWNERSHIP  | <b>YEARS</b> | WINS |
|--|--------------|------|
| The Rooney Family, Pittsburgh (1933-present)     | 87           | 36   |
| Green Bay Packers (1919-present)                 | 101          | 34   |
| Robert Kraft, New England (1994-present)         | 26           | 33   |
| The Mara Family, N.Y. Giants (1925-present)      | 95           | 24   |
| Eddie DeBartolo, Jr., San Francisco (1977-1999). | 23           | 22   |
| Al Davis, Oakland/Los Angeles (1972-2011)        | 40           | 21   |
| Pat Bowlen, Denver (1984-2018)                   | 35           | 21   |

# **KRAFT PASSES OTHER OWNERS**

The Patriots have 322 wins overall under Robert Kraft. He has produced more victories than every other Patriots owner combined. Under Kraft, the Patriots are 322-138 overall since he purchased the team in 1994. Kraft's predecessors in the owner's office went 225-276-9 in the 34 years prior to his purchase of the team.

# **CONTINUITY BREEDS SUCCESS**

New England is the first team in NFL history to win six Super Bowls with the same owner (Robert Kraft), head coach (Bill Belichick) and quarterback (Tom Brady).

# **PATRIOTS IN THE PLAYOFFS**

The Patriots have qualified for the playoffs 26 times in their 59-year history. Twenty of those playoff berths have come in the 25 seasons since Robert Kraft purchased the team in 1994, a dramatic contrast to the six total playoff berths the team earned in its first 34 years of existence. The Patriots have won 21 division crowns, including 16 in the last 18 seasons and 18 of which have come since Robert Kraft's purchase in 1994.

# **PATRIOTS PLAYOFF SEASONS (26)**

| Year  | How Qualified             | Seed | Rec. | Result                |
|-------|---------------------------|------|------|-----------------------|
| 2018  | Division Champions        | 2    | 3-0  | Super Bowl Champions  |
| 2017  | <b>Division Champions</b> | 1    | 2-1  | AFC Champions         |
| 2016  | <b>Division Champions</b> | 1    | 3-0  | Super Bowl Champions  |
| 2015  | Division Champions        | 2    | 1-1  | AFC Championship Game |
| 2014  | Division Champions        | 1    | 3-0  | Super Bowl Champions  |
| 2013  | <b>Division Champions</b> | 2    | 1-1  | AFC Championship Game |
| 2012  | <b>Division Champions</b> | 2    | 1-1  | AFC Championship Game |
| 2011  | <b>Division Champions</b> | 1    | 2-1  | AFC Champions         |
| 2010  | <b>Division Champions</b> | 1    | 0-1  | AFC Divisional Round  |
| 2009  | <b>Division Champions</b> | 3    | 0-1  | Wild Card Round       |
| 2007  | Division Champions        | 1    | 2-1  | AFC Champions         |
| 2006  | Division Champions        | 4    | 2-1  | AFC Championship Game |
| 2005  | Division Champions        | 4    | 1-1  | AFC Divisional Round  |
| 2004  | Division Champions        | 2    | 3-0  | Super Bowl Champions  |
| 2003  | Division Champions        | 1    | 3-0  | Super Bowl Champions  |
| 2001  | Division Champions        | 2    | 3-0  | Super Bowl Champions  |
| 1998  | Wild Card                 | 6    | 0-1  | Wild Card Round       |
| 1997  | Division Champions        | 3    | 1-1  | AFC Divisional Round  |
| 1996  | Division Champions        | 2    | 2-1  | AFC Champions         |
| 1994  | Wild Card                 | 5    | 0-1  | Wild Card Round       |
| 1986  | Division Champions        | 3    | 0-1  | AFC Divisional Round  |
| 1985  | Wild Card                 | 5    | 3-1  | AFC Champions         |
| 1982* | 16-Team Format            | 7    | 0-1  | First Round           |
| 1978  | Division Champions        | 2    | 0-1  | AFC Divisional Round  |
| 1976  | Wild Card                 | 4    | 0-1  | AFC Divisional Round  |
| 1963  | Division Champions        |      | 1-1  | AFL Championship Game |

\*-Strike Year | Bold indicates Kraft era

# 37-20 Record

# A MODEL OF CONSISTENCY

Since Kraft took ownership of the team in 1994, the Patriots have had just three head coaches - Bill Parcells (1994-96), Pete Carroll (1997-99) and current head coach Bill Belichick (2000-present). The only team with fewer head coaches since 1994 is the Pittsburgh Steelers, who have had two: Bill Cowher (1992-2006) and Mike Tomlin (2007-present).

# FEWEST HEAD COACHES SINCE 1994

| Pittsburgh        | 2   |
|-------------------|-----|
| New England       | 3   |
| Baltimore Ravens* | 3   |
| NFL average       | 6.9 |

# AFC EAST HEAD COACHES SINCE 1994 New England......

| N.Y. Jets | 9  |
|-----------|----|
| Buffalo   | 10 |
| Miami     | 12 |

\*Since 1996

# **TEAM - WHAT TO WATCH FOR**

- The Patriots set an NFL record by reaching eight consecutive conference title games (2011-18).
- The Patriots entered the 2019 season tied with San Francisco with 15 conference championship game appearances, one behind the 16 by Pittsburgh.
- New England entered the 2019 season with 37 postseason victories, the most in NFL history. Pittsburgh is second with 36 playoff wins alltime
- The Patriots have qualified for the playoffs for 10 straight seasons (2009-18), the most in NFL history. Dallas and Indianapolis are tied for second with nine consecutive seasons with a playoff berth.
- The Patriots extended their NFL record with 10 straight division titles last year (2009-18).
- The Patriots set an NFL record for most consecutive seasons with at least one playoff win with eight straight (2011-18 – 16 total playoff wins). If they qualify for the postseason in 2019, the team will look to extend that streak to nine.
- The New England Patriots have earned seven No. 1 seeds and need one more to tie San Francisco (8) and Denver (8) for the most since playoff seeding began in 1975.
- The Patriots have earned a first-round playoff bye an NFL-best 14 times since the current playoff format was instituted in 1990. Pittsburgh is second with nine byes since 1990. The Patriots are the only team in NFL history with nine straight first-round byes (2010-18).
- The Patriots have won 16 postseason games this decade (2010-present), the most postseason wins in a decade in NFL history.
- The Patriots enter the 2019 season with nine straight home playoff wins, third in NFL history to the 13 by Green Bay (1939-2001) and the 11 by New England (1996-08).
- The Patriots have played in 57 postseason games and need to play in three more postseason games in 2019 to become the third NFL team to play in 60 postseason games, joining Dallas (63) and Pittsburgh (61).
- The Patriots (2010-18) entered 2019 with an NFL record nine consecutive seasons with at least 11 wins. Indianapolis is second with seven (2003-09).
- The Patriots are tied with Dallas with a dozen 12-win seasons since 1970 and need one more to tie San Francisco for the most with 13 12win seasons.
- New England has won 13 games in a single season seven times in franchise history. Only San Francisco has more 13-win seasons with nine.
- New England has 27 undefeated months since 2000, most in the NFL over that span. Indianapolis is second with 17 undefeated months during that time.
- The Patriots have 139 wins in this decade (regular season and playoffs combined), the most wins in a decade in NFL history, and look to add to that number.

# **TEAM - WHAT TO WATCH FOR (CONT.)**

 The Patriots finished the 2018 season with 436 points and have reached 400 or more points in 12 straight seasons (2007-18), extending their NFL record. The San Diego Chargers previously held the record by scoring at least 400 points in eight straight seasons from 2004-11. The New Orleans Saints have the second-longest active streak after scoring 400 points for the eighth straight season in 2018.

# **2019 ACCOMPLISHMENTS**

- The Patriots (123) won their 116th regular-season game this decade (2010-present) vs. N.Y. Jets on Sept. 22, 2019, moving out of a tie with Indianapolis (2000-09) for the most regular-season wins in a decade.
- The Patriots have achieved 19 straight seasons with a record of .500 or better, second all-time behind the 21 seasons by Dallas (1965-85) after improving to 8-0 with the win vs. Cleveland on Oct. 27, 2019.
- With their ninth win of the season, the Patriots secured their 34th winning season in 2019 to move out of a tie with Dallas into second all-time behind the 36 winning seasons by Pittsburgh.
- The Patriots have posted a winning record for 19 straight seasons (2001-19), the most since the 1970 merger and the second-most alltime, behind Dallas with 20 straight winning seasons (1966-85).
- The Patriots have won at least 10 games for 17 consecutive seasons (2003-19), moving past San Francisco (16 - 1983-98) for the most consecutive seasons with at least 10 victories.
- LB Kyle Van Noy was named AFC Defensive Player of the Week following a Week 4 win at Buffalo. Van Noy led the team with eight tackles, two sacks, three quarterback hits and two forced fumbles. Late in the game with the Patriots holding a 16-10 lead and the Buffalo offense at the New England 39-yard line, Van Noy hit Buffalo QB Matt Barkley, forcing a pass that was intercepted by LB Jamie Collins to secure the victory.
- DB Devin McCourty was named AFC Defensive Player of the Month for September after he intercepted a pass in each of the first four games of the season, tying a team record for most consecutive games with an interception. McCourty became the first player in the NFL to record an interception in each of his team's first four games of the season since Minnesota's Brian Russell in 2003 and the first Patriots player ever to achieve the feat.
- CB Stephon Gilmore was named AFC Defensive Player of the Month for October for his performance in helping lead the team to a 4-0 record. Gilmore had 11 tackles, seven passes defensed and two interceptions as part of a defense that held its opponents to just three touchdowns for the entire month. He had a career-high five passes defensed and one interception in the 35-14 win over the New York Giants on Oct. 10.
- P Jake Bailey has earned two AFC Special Teams Player of the Week Awards after a Week 3 win over the Jets and a Week 11 win at Philadelphia. Bailey is the first rookie to be awarded two Special Teams Player of the Week honors in the same season since Kansas City Chiefs K Harrison Butker in 2017. Bailey and San Francisco DE Nick Bosa are the only NFL rookies with multiple Player of the Week honors in 2019.
- WR Matthew Slater was named AFC Special Teams Player of the Week following a Week 12 win over the Cowboys. Slater blocked a Dallas punt in the first quarter that was recovered by DB Nate Ebner at the Cowboys 12-yard line. It was Slater's first career blocked punt and it led to the game's only touchdown two plays later. It was the first Player of the Week Award for Slater in a career spanning 12 seasons and seven Pro Bowl selections as a special teamer.

# **PATRIOTS 2019 CAPTAINS**

The New England Patriots 2019 team captains were elected by their teammates:



### **OFFENSE**

· C David Andrews, QB Tom Brady & RB James White

### **DEFENSE**

· LB Dont'a Hightower, DB Devin McCourty & LB Elandon Roberts

### **SPECIAL TEAMS**

Matthew Slater

Brady was chosen as a captain for the 18th consecutive season. McCourty and Slater are captains for the ninth time, while Andrews was elected for the third straight year. White is a captain for the second straight season and Roberts is a first-time captain. Hightower is a third-time team captain.

# **DECADES OF DOMINANCE**

The Patriots record of 265-92 (.742) since Bill Belichick became head coach in 2000 is the best in the NFL over that span. Only four NFL teams have posted a winning percentage of .600 or better. The Patriots are the only team over .700.

# BEST RECORDS SINCE 2000 (INCLUDING POSTSEASON)

| Team         | W   | L   | <b>T</b> | Pct. |
|--------------|-----|-----|----------|------|
| New England  | 265 | 92  | 0        | .742 |
| Pittsburgh   | 220 | 120 | 2        | .646 |
| Indianapolis | 209 | 134 | 0        | .609 |
| Green Bay    | 206 | 133 | 2        | .607 |
| Baltimore    | 202 | 139 | 0        | .592 |
| Philadelphia | 201 | 140 | 1        | .589 |
| Seattle      | 194 | 146 | 1        | .570 |
| New Orleans  | 189 | 144 | 0        | .568 |
| Denver       | 187 | 145 | 0        | .563 |

# **DECADES OF DOMINANCE**

The Patriots now have 123 regular-season wins and 16 postseason wins so far in this decade (2010-present) for 139 total wins, the most ever in a single decade.

# **TEAMS OF THE DECADES**

| Team          | Years        | Reg. Season   | Postseasor  | n Total       |
|---------------|--------------|---------------|-------------|---------------|
| New England   | 2010-present | 123-34 (.783) | 16-6 (.727) | 139-40 (.777) |
| New England   | 2000-09      | 112-48 (.700) | 14-4 (.778) | 126-52 (.708) |
| Indianapolis  | 2000-09      | 115-45 (.719) | 9-8 (.529)  | 124-53 (.701) |
| San Francisco | 1990-99      | 113-47 (.706) | 9-7 (.563)  | 122-54 (.693) |

# **REGULAR-SEASON SUCCESS**

The Indianapolis Colts set the NFL mark for most regular-season wins in a decade with 115 from 2000-09. The Patriots earned their 116th regular-season win this decade in the victory over the N.Y. Jets (09/22/19), moving past the Colts and now have 123 regular-season wins this decade.

# AFC EAST SUPREMACY

The New England Patriots own a 90-24 (.789) record in regular-season AFC East games since the beginning of the 2001 season, compiling the best intra-division record of any team in the NFL.

# **NFL'S TOP DIVISIONAL RECORDS SINCE 2001**

| Team         | W  | L  | <b>T</b> | Pct. |
|--------------|----|----|----------|------|
| New England  | 90 | 24 | 0        | .789 |
| Pittsburgh   | 82 | 34 | 1        | .705 |
| Indianapolis | 79 | 36 | 0        | .687 |
| Green Bay    | 75 | 36 | 2        | .673 |

# **AFC EAST DIVISIONAL RECORDS SINCE 2001**

| Team        | W  | L  | T | Pct. | Div. Titles | Years              |
|-------------|----|----|---|------|-------------|--------------------|
| New England | 90 | 24 | 0 | .789 | 16          | 2001, 03-07, 09-18 |
| N.Y. Jets   | 49 | 66 | 0 | .426 | 1           | 2002               |
| Miami       | 48 | 67 | 0 | .417 | 1           | 2008               |
| Buffalo     | 43 | 71 | Ω | 377  | 0           |                    |

The New England Patriots have won 15 division titles and have 15 playoff berths since realignment in 2002, most in the NFL.

# MOST DIVISION TITLES SINCE 2002 REALIGNMENT

| Team         | Division Titles | Playoff Berths |
|--------------|-----------------|----------------|
| New England  | 15              | 15             |
| Green Bay    | 9               | 12             |
| Indianapolis | 9               | 13             |
| •            | 8               |                |
| 3            | 8               |                |
| Philadelphia | 7               | 10             |
|              |                 |                |

# **MOST DIVISION TITLES IN A DECADE**

The New England Patriots have won nine division titles this decade, the most ever by a team in a single decade. The Patriots have also won 10 straight division crowns overall, a mark currently leading the league.

# MOST DIVISION TITLES IN A DECADE

| Team          | Decade       | Division Titles |
|---------------|--------------|-----------------|
| New England   | 2010-present | 9               |
| Minnesota     | 1970-79      | 8               |
| New England   | 2000-09      | 7               |
| San Francisco | 1980-89      | 7               |
| Dallas        | 1970-79      | 7               |
| L.A. Rams     | 1970-79      | 7               |
| Pittsburgh    | 1970-79      | 7               |
| Cleveland     | 1950-58      | 7               |

# **CURRENT CONSECUTIVE DIVISION TITLES**

| Team        | Division  | Consec. Titles |
|-------------|-----------|----------------|
| New England | AFC East  | 10             |
| Kansas City | AFC West  | 3              |
| New Orleans | NFC South | 3              |
| L.A. Rams   | NFC West  | 2              |

# **ALL-TIME WINNING SEASONS**

The Patriots have 34 seasons in which the team has finished above .500 since the 1970 merger, second only to the Pittsburgh Steelers (36). New England also leads the NFL with 19 consecutive winning seasons since 2001.

# MOST WINNING SEASONS SINCE THE 1970 MERGER

| Team        | Seasons |
|-------------|---------|
| Pittsburgh  | 36      |
| New England | 34      |
| Dallas      | 33      |
| Minnesota   | 31      |
| Miami       | 30      |
| Denver      | 29      |

### MOST SEASONS OF 9+ WINS SINCE 2001

| Team         | Seasons |
|--------------|---------|
| New England  | 19      |
| Pittsburgh   | 14      |
| Seattle      | 14      |
| Indianapolis | 13      |
| Green Bay    | 13      |
| Philadelphia | 12      |

# MOST CONSECUTIVE WINNING SEASONS (ACTIVE)

| Team        | Seasons |
|-------------|---------|
| New England | 19      |
| Seattle     | 8       |
| Kansas City | 7       |
| Pittsburgh  | 5       |

# **17 STRAIGHT 10-WIN SEASONS**

New England has reached at least 10 regular season wins for 17 consecutive seasons, moving past San Francisco (16) for the most consecutive seasons with 10 or more wins.

# **MOST CONSECUTIVE 10-WIN SEASONS**

| Team          | Years       | Consec. Seasons w/10+ Wins |
|---------------|-------------|----------------------------|
| New England   | .2003-2019  | 17                         |
| San Francisco | 1983-1998 . | 16                         |
| Indianapolis  | 2002-2010.  | 9                          |
| Dallas        | 1975-1981   | 7                          |

# **BETTER THAN AVERAGE**

The Patriots are the only NFL team to finish with a record of .500 or better in each of the last 19 years (2001-19). Each of the other 31 NFL teams has had at least one losing season since 2001. The Patriots have the second-longest streak at .500 or better, behind the Dallas Cowboys (1965-85) streak of 21 straight years.

# MOST CONSECUTIVE SEASONS WITH A .500 OR BETTER RECORD

| Team        | Seasons   | Consecutive Seasons |
|-------------|-----------|---------------------|
| Dallas      | 1965-85   | 21                  |
| New England | 2001-2019 | 19                  |
| •           |           | 17                  |

# **FLOATING ABOVE .500**

Since 2001, the New England Patriots have held a record below .500 for only 12 weeks, fewest in the NFL over that span.

# **FEWEST WEEKS UNDER .500 SINCE 2001**

| Team        | Weeks Under .500 |
|-------------|------------------|
| New England | 12               |
| Pittsburgh  | 63               |
|             | 67               |
| Denver      | 70               |
| Green Bay   | 70               |

# **ROAD WARRIORS I**

The Patriots began a 14-game road win streak that started with a victory in the 2016 season opener at Arizona and ended with a loss at Miami on Dec. 11, 2017. The 14-game road win streak is a team record, breaking the old mark of 12 straight road wins from 2006-08. The 14-game streak is second in NFL history to the 18-game road win streak by the San Francisco 49ers (1988-90).

# **ROAD WARRIORS II**

Since the start of the 1994 season when Robert Kraft purchased the team, the Patriots have the best regular-season road record in the NFL. New England has finished undefeated on the road twice (2007 and 2016).

### **BEST ROAD RECORDS SINCE 1994**

| Team         | W   | L   | <b>T</b> | Pct  |
|--------------|-----|-----|----------|------|
| New England  | 129 | 78  | 0        | .623 |
| Pittsburgh   | 115 | 90  | 1        | .561 |
| Indianapolis | 105 | 101 | 0        | .510 |
| Green Bay    | 104 | 102 | 0        | .505 |
| Philadelphia | 103 | 101 | 2        | .505 |

# WINNING THE CLOSE ONES

Since 2001, the New England Patriots own the NFL's best record (including postseason) in games decided by three points or fewer. The Patriots are the only team with a winning percentage at .700 in those games. New England is 7-2 in those close games in the playoffs. The only defeats are a 17-14 loss to the N.Y. Giants in Super Bowl XLII and a 20-18 loss in the 2015 AFC Championship Game at Denver.

# BEST RECORD IN GAMES DECIDED BY 3 POINTS OR FEWER (SINCE 2001; INCLUDING PLAYOFFS)

| Team         | W  | L  | <b>T</b> | Win Pct |
|--------------|----|----|----------|---------|
| New England  | 42 | 18 | 0        | .700    |
| Indianapolis | 49 | 27 | 0        | .645    |
| Seattle      | 45 | 33 | 1        | .576    |
| Denver       | 41 | 32 | 0        | .562    |
| Oakland      | 38 | 31 | 0        | .551    |
| N.Y. Jets    | 35 | 28 | 0        | .556    |

# **GREAT WHEN IT'S LATE**

Since Robert Kraft purchased the franchise in 1994, the New England Patriots own the NFL's best record from December through the end of the regular season. The Patriots are 34-5 in the month of December at Gillette Stadium.

# MOST WINS FROM DECEMBER ON SINCE 1994 (REGULAR SEASON ONLY)

| Team        | W  | L  | <b>T</b> | Pct. |
|-------------|----|----|----------|------|
| New England | 86 | 30 | 0        | .741 |
| Green Bay   | 84 | 33 | 0        | .718 |
| Pittsburgh  | 79 | 38 | 0        | .675 |

# **FIRST AFL TEAM TO REACH 500**

The Patriots have the most overall wins among the original eight AFL teams

# OVERALL VICTORY TOTAL OF ORIGINAL AFL TEAMS (INCLUDING PLAYOFFS)

| Team             | W   | L   | <b>T</b> |
|------------------|-----|-----|----------|
| New England      | 547 | 414 | 9        |
| Denver           | 504 | 441 | 10       |
| Oakland          | 497 | 449 | 11       |
| Kansas City      | 488 | 442 | 12       |
| SD/L.A. Chargers | 464 | 468 | 11       |
| Tennessee        | 454 | 488 | 6        |
| Buffalo          | 438 | 497 | 8        |
| N.Y. Jets        | 418 | 512 | 8        |

# **TOP 3 IN WINS SINCE 1960**

Since the Patriots entered the NFL in 1960, they have the third-best record in the NFL.

# BEST RECORD IN THE NFL SINCE 1960 (INCLUDING PLAYOFFS)

| Team                 | W   | L   | T  |
|----------------------|-----|-----|----|
| Pittsburgh Steelers  | 556 | 405 | 10 |
| Dallas Cowboys       | 553 | 415 | 6  |
| New England Patriots | 547 | 414 | 9  |
| Green Bay Packers    | 536 | 411 | 15 |

# **500TH REGULAR-SEASON VICTORY**

The 2018 regular-season finale victory over the Jets marked New England's 500th regular-season win since it began play in 1960, the most wins by an AFL franchise. Of the 14 other NFL teams that have 500 or more regular-season wins, New England trails only San Francisco (543 - founded 1950), the Colts (522 - founded 1953) and the Cowboys (518 - founded 1960) for most regular-season wins by clubs that were founded in 1950 or later.

# NFL'S BEST AT HOME

Since Gillette Stadium opened in 2002, the Patriots own the NFL's best overall record at home. The Patriots hold an overall record of 120-22 (.845) at home in regular-season games and a 139-25 (.848) record including playoffs. The Patriots are an NFL-best 183-49 at home since 1994, when Robert Kraft purchased the team.

# BEST HOME RECORDS SINCE 2002 (INCLUDING PLAYOFFS)

| Team         | W   | L  | <b>T</b> | Pct  |
|--------------|-----|----|----------|------|
| New England  | 139 | 25 | 0        | .848 |
| Seattle      | 109 | 44 | 0        | .712 |
| Pittsburgh   | 109 | 44 | 1        | .711 |
| Indianapolis | 107 | 47 | 0        | .694 |
| Baltimore    | 106 | 41 | 0        | .721 |
| Green Bay    | 104 | 46 | 2        | .691 |
| Denver       | 97  | 54 | 0        | .642 |
| Minnesota    | 96  | 50 | 0        | .656 |
| Philadelphia | 94  | 60 | 0        | .610 |

# **UNBLEMISHED RECORD AT HOME**

The Patriots finished with a perfect 8-0 regular-season record at Gillette Stadium for the seventh time in team history in 2018 (2003-04, 07, 09-10, 13 and 18). The Patriots were the only team in 2018 that finished perfect at home and now have the most unbeaten and untied seasons since 1970. Minnesota is second with six.

# **INTER-CONFERENCE RECORD**

The New England Patriots own a 58-14 (.806) record vs. NFC teams since realignment in 2002, the best inter-conference record in the NFL during that time. The 2019 Patriots finished 4-0 against the NFC East.

### **NFL'S BEST INTER-CONFERENCE RECORD SINCE 2002**

| Team         | W  | L  | <b>T</b> | Pct. |
|--------------|----|----|----------|------|
| New England  | 58 | 14 | 0        | .806 |
| Pittsburgh   | 48 | 23 | 1        | .674 |
| Indianapolis | 44 | 26 | 0        | .629 |
| Baltimore    | 43 | 29 | 0        | .597 |

# **BOUNCE BACK PATS**

Since 2003, the Patriots are 45-9 (.833) in regular-season games following a loss. They have dropped back-to-back regular-season games in 2006, 2009, 2011, 2012, 2015 (twice), 2018 (twice) and 2019. As a starter in his career, Tom Brady is 47-13 in games following a loss.

# **UNDEFEATED MONTHS**

The Patriots have 27 undefeated months since 2000. It is the most undefeated months in the NFL over that span. Indianapolis is second with 17 undefeated months during that time.

# PATRIOTS UNDEFEATED MONTHS SINCE THE 2000 SEASON (EXCLUDING JANUARY)

| 2001 | December                               |
|------|--|
| 2003 | October, November, December            |
| 2004 | September, November                    |
| 2005 | December                               |
| 2006 | October                                |
| 2007 | September, October, November, December |
| 2008 | December                               |
| 2010 | October, December                      |
| 2011 | December                               |
| 2012 | November                               |
| 2013 | September                              |
| 2014 | October                                |
|      | September, October                     |
| 2016 | September, December                    |
| 2017 | November                               |
| 2018 | October                                |
| 2019 | September, October                     |
|      |  |

# **MODEL OF CONSISTENCY**

The New England Patriots have had only one head coach since 2000, showing a level of stability unparalleled in the AFC East.

# **HEAD COACHES IN AFC EAST SINCE 2000**

| Team        | Head Coaches |
|-------------|--------------|
| New England | 1            |
| N.Y. Jets   | 6            |
| Buffalo     | 10           |
| Miami       | 10           |

# **BOOMERANG PATRIOTS**

RB Brandon Bolden, S Patrick Chung, LB Jamie Collins and TE Ben Watson have all toured several different NFL franchises before linking back up in Foxborough for the 2019 campaign.

| Player            | First NFL Team           | Other NFL Team(s)           |
|-------------------|--------------------------|-----------------------------|
| Brandon Bolden    | New England Patriots     | Miami (2018)                |
|                   | (2012 Rookie Free Agent) |                             |
| Patrick Chung     | New England Patriots     | Philadelphia (2013)         |
|                   | (2009, Drafted No. 34)   |                             |
| Jamie Collins Sr. | New England Patriots     | Cleveland (2016-18)         |
|                   | (2013, Drafted No. 52)   |                             |
| Ben Watson        | New England Patriots     | Cleveland (2010-12)         |
|                   | (2004, Drafted No. 32)   | New Orleans (2013-15, 2018) |
|                   |                          | Baltimore (2016-17)         |

# **OFFENSE**

# **BALL SECURITY PAYS OFF**

Since 2001, the Patriots are an NFL-best 139-23 when not throwing an interception.

### **ZERO INT GAMES**

| Team         | Games with No Ints | W-L-T    | Win Pct. |
|--------------|--------------------|----------|----------|
| New England  | 162                | 139-23-0 | 858      |
| Kansas City  | 146                | 97-49-0  | 664      |
| Green Bay    | 145                | 116-27-2 | 807      |
| Seattle      | 141                | 103-37-1 | 734      |
| Jacksonville | 137                | 80-57-0  | 588      |

# PROTECTING THE BALL

Since 2008, the Patriots lead the NFL with 77 regular-season games without turning the ball over. The Patriots are 68-9 in those games.

# ZERO TURNOVER GAMES (SINCE 2008)

| New England   | 77 |
|---------------|----|
| Green Bay     |    |
| Kansas City   |    |
| Seattle       | 56 |
| San Francisco | 55 |

# **400-POINT SEASONS**

The Patriots extended their NFL record to 12 straight seasons with at least 400 total points (2007-18) after finishing fourth in the NFL in 2018 with 436 total points. The Chargers previously held the record by scoring at least 400 points in eight consecutive seasons from 2004-11. New Orleans has a current streak of eight straight seasons with 400 points. The 2019 Patriots have 338 total points.

# **RUSH TO VICTORY**

Since 2000, New England is 51-1 in the regular season when a Patriot eclipses 100 yards rushing. The only loss during the Bill Belichick era came at Miami on Dec. 20, 2004, when Corey Dillon rushed for 121 yards on 26 carries and the Patriots fell 29-28 to the Dolphins. Since then, New England is 38-0 with a 100-yard rusher. In 2018, RB Sony Michel had four 100-yard games and New England went 4-0 in those contests.

# DEFENSE/SPECIAL TEAMS

# STACKING A DOMINANT DEFENSIVE SEASON

The 2019 Patriots enter this week with the top-rated defense and have allowed 168 total points (12.9 points per game), are first in the NFL with 21 interceptions and sixth in the NFL with 41 sacks. Since the NFL moved to a 16-game schedule in 1978, only seven teams have allowed under 200 points in a season. Of the 168 points allowed by the Patriots in 2019, 28 points were scored on opponent turnovers returned for touchdowns (1 interception and 3 fumbles returned for touchdowns.

### \*STATS BELOW SINCE 1970 AFL/NFL MERGER

# **NFL SINGLE-SEASON TEAM SCORING RECORD**

| Team       | Season | Total Pts Allowed | Pts-13 Games |
|------------|--------|-------------------|--------------|
| Baltimore  | 2000   | 165 (10.3/gm)     | 135          |
| Chicago    | 1986   | 187 (11.7/gm)     | 150          |
| Tennessee  | 2000   | 191 (11.9/gm)     | 188          |
| Pittsburgh | 1978   | 195 (12.2/gm)     | 162          |
| Tampa Bay  | 2002   | 196 (12.3/gm)     | 159          |
| Denver     | 1978   | 198 (12.4/gm)     | 168          |
| Chicago    | 1985   | 198 (12.4/gm)     | 165          |

\*Patriots have allowed 168 points (12.9/ppg) through 13 games

- The Patriots fewest points allowed in a 16-game season is 237 in 2006, an average of 14.8 points per game. The fewest points allowed by a Bill Belichick-coached defense was the 1994 Cleveland Browns, who allowed 204 points.
- The 2019 Patriots are second in the NFL behind Pittsburgh (33) with 31 turnovers (21 interceptions and 10 fumble recoveries) and are first in the NFL with a +19 turnover margin. The team record for interceptions in a 16-game season is 29, set by the 2003 Patriots. The Patriots highest turnover margin was +28 in 2010.
- The 2019 Patriots are sixth in the NFL with 41 sacks. The most sacks for a Patriots team under Bill Belichick is 49 in 2015.

# **LEAGUE-LEADING DEFENSE**

The 2019 Patriots defense has allowed a league-low of 15 total touchdowns (six rushing touchdowns, nine passing touchdowns). Since the NFL went to a 16-game schedule, 19 defenses have let up 20 or fewer touchdowns in a full season. New England's defense is currently on pace to give up fewer than 19 touchdowns.

### **GETTING DEFENSIVE**

The 2019 Patriots are averaging 12.9 points allowed per game so far this season, best in the NFL. Since 2001, the Patriots have recorded 12 seasons of 20.0 points allowed or fewer, the most in the NFL during that span.

# SEASONS ALLOWING 20 POINTS PER GAME OR FEWER SINCE 2001

| Team        | Seasons | Years                         |
|-------------|---------|-------------------------------|
| New England | 12      | 2001, 03-04, 06-10, 14-17     |
| Baltimore   | 12      | 2001, 03-06, 08-11, 14, 17-18 |
| Pittsburgh  | 11      | 2001, 04-08, 10-12, 15, 17    |
| Miami       | 8       | 2001-03, 05-06, 08, 11-12     |
| Seattle     | 8       | 2005, 07, 11-16               |
|             |         | 2001-02, 04-07, 17-18         |



### SIX NON-OFFENSIVE TDS

The Patriots now have six non-offensive touchdowns in 2019. They returned two blocked punts for touchdowns, two interceptions for touchdowns and two fumbles for touchdowns. The Patriots record for most non-offensive touchdowns in a season is nine in 2010 and 1961.

### Sept. 15 at Miami:

54-yard interception return for a touchdown by CB Stephon Gilmore 69-yard interception return for a touchdown by LB Jamie Collins Sr.

### Sept. 29 at Buffalo:

11-yard return of a blocked punt by WR Matthew Slater

# Oct. 10 vs. N.Y. Giants:

6-yard return of a blocked punt by DL Chase Winovich 22-yard fumble return for a touchdown by LB Kyle Van Noy

### Oct. 27 vs. Cleveland:

26-yard fumble return for a touchdown by LB Dont'a Hightower

### THIRD-DOWN DOMINANCE

The Patriots defense has held teams to just 36-of-159 (22.7 pct.) on third down so far in 2019, the best in the NFL. The fewest third downs allowed in a 16 game season is 49 by the 1991 Saints.

# **DEFENSE TRAVELS**

With road shutouts in Week 2 at Miami (43-0) and Week 7 at the N.Y. Jets (30-0), the Patriots have two road shutout wins of at least 30 points in 2019. New England is the second team in NFL history to blank an opponent on the road by at least 30 points on multiple occasions in a single season. Only the 1942 Chicago Bears can claim that distinction over a full year.

### STIFLING DEFENSE

In a win over the Jets on Sept. 22, 2019, the Patriots defense held the Jets to just six first downs and 105 total yards of offense. It marked the fourth-fewest yards the Patriots have ever allowed in a game.

# **FEWEST NET YARDS ALLOWED IN A SINGLE GAME**

| 65  | vs. Seattle, Dec. 4, 1988     |
|-----|-------------------------------|
|     | ·                             |
| 86  | vs. Baltimore, Oct. 23, 1977  |
| 88  | vs. Miami, Oct. 12, 1980      |
| 105 | vs. N.Y. Jets, Sept. 22, 2019 |
|     | vs. Houston, Dec. 18, 1965    |

# **DEFENSE LOCKS DOWN END ZONE**

The Patriots defense did not allow a touchdown in the first three games of the season, becoming the first team to not allow a passing or rushing touchdown in each of their first three games of a season in the Super Bowl era.

### **ZERO FIRST-HALF POINTS IN FIVE STRAIGHT GAMES**

The Patriots did not allow a first-half point in five straight games, between the 2018 AFC Championship Game and Week 3 of the 2019 season, the first team to achieve that feat in the Super Bowl era. New England's previous best was a three-game stretch with no first-half points allowed in 1977.

### **FORCING THE ISSUE**

The Patriots lead the NFL with a plus-223 turnover margin since 1994.

### **NFL TURNOVER MARGIN SINCE 1994**

| New England | +223 |
|-------------|------|
| Kansas City | +154 |
| Green Bay   | +108 |

### **MOST SAFETIES SINCE 2015**

| New England         | 7 |
|---------------------|---|
| St. Louis/L.A. Rams |   |
| Indianapolis        | 5 |
| Arizona             | 4 |
| Detroit             | 4 |
| Pittsburgh          | 4 |

# **BLOCKED PUNT RECORD**

Nate Ebner blocked a punt vs. Kansas City (12/8), setting a new team record with a fourth blocked punt on the season for the Patriots. The 1986 Patriots blocked three punts. The Patriots returned their first two blocked punts this season for touchdowns. In the win at Buffalo on Sept. 29 Matthew Slater returned a blocked punt by J.C. Jackson 11 yards for a touchdown. Rookie DL Chase Winovich returned a first-quarter blocked punt by RB Brandon Bolden 6 yards for a touchdown vs. NY Giants on Oct. 10. In the win vs. Dallas on Nov. 24, Slater blocked a first quarter punt that was recovered by Ebner at the Dallas 12-yard line to help set up the Patriots first touchdown. The NFL record for most blocked punts in a season is six by the 1990 Kansas City Chiefs. The last team with four blocked punts in a season was the 2014 Philadelphia Eagles.

# **MOST BLOCKED KICKS SINCE 2014**

| New England  | . 18 (8 FGs, 2 XPs & 8 Punts |
|--------------|------------------------------|
| Philadelphia |                              |
| Miami        | 15                           |
| Denver       | 14                           |
| Baltimore    | 14                           |



# **REGULAR-SEASON HOME RECORD SINCE 2002**

| Team        | W L |    | T | Pct. |  |
|-------------|-----|----|---|------|--|
| New England | 120 | 22 | 0 | .845 |  |
| Baltimore   | 104 | 38 | 0 | .732 |  |
| Pittsburgh  | 102 | 40 | 1 | .717 |  |
| Green Bay   | 100 | 41 | 2 | .705 |  |
| Seattle     | 99  | 43 | Ο | 697  |  |

### **HOME PLAYOFF RECORD SINCE 2002**

| Team         | W  | L | Pct. |
|--------------|----|---|------|
| Seattle      | 10 | 1 | .909 |
| New England  | 19 | 3 | .864 |
| Indianapolis | 8  | 3 | .727 |
| Denver       | 6  | 3 | .667 |
| Pittsburgh   | 7  | 4 | .636 |

# HOME RECORD SINCE 2002 (INCLUDING PLAYOFFS)

| Team         | W   | L  | T | Pct. |
|--------------|-----|----|---|------|
| New England  | 139 | 25 | 0 | .848 |
| Baltimore    | 106 | 41 | 0 | .721 |
| Seattle      | 109 | 43 | 0 | .717 |
| Pittsburgh   | 109 | 44 | 1 | .711 |
| Indianapolis | 107 | 47 | 0 | .695 |

# HOME RECORD AFTER HALLOWEEN SINCE 2002 (INCLUDING PLAYOFFS)

| Team         | W  | L  | <b>T</b> | Pct. |
|--------------|----|----|----------|------|
| New England  | 79 | 18 | 0        | .814 |
| Baltimore    | 65 | 23 | 0        | .739 |
| Indianapolis | 67 | 26 | 0        | .720 |
| Pittsburgh   | 65 | 25 | 1        | .720 |
| Seattle      | 67 | 28 | 0        | .705 |

# **HOME RECORD VS. NFC SINCE 2002**

| Team        | W  | L  | <b>T</b> | Pct. |
|-------------|----|----|----------|------|
| New England | 29 | 7  | 0        | .806 |
| Pittsburgh  | 28 | 7  | 1        | .792 |
| Baltimore   | 27 | 8  | 0        | .771 |
| Kansas City | 25 | 11 | 0        | .694 |
| Denver      | 24 | 11 | 0        | .686 |

# **HOME RECORD VS. DIVISIONAL OPPONENTS SINCE 2002**

| Team         | W  | L  | <b>T</b> | Pct. |
|--------------|----|----|----------|------|
| New England  | 45 | 7  | 0        | .865 |
| Indianapolis | 42 | 11 | 0        | .793 |
| Pittsburgh   | 40 | 14 | 0        | .741 |
| Seattle      | 37 | 15 | 0        | .712 |
| Green Bay    | 36 | 14 | 2        | .712 |

# POINT DIFFERENTIAL AT HOME SINCE 2002 (INCLUDING PLAYOFFS)

| Team        | Point Differential |
|-------------|--------------------|
| New England | 1,877              |
| Baltimore   | 1,100              |
| Green Bay   | 1,111              |
| Pittsburgh  | 1,065              |
| Seattle     | 1,063              |

# POINTS ALLOWED PER GAME AT HOME SINCE 2002 (INCLUDING PLAYOFFS)

| Team         | Point Average |
|--------------|---------------|
| Baltimore    | 16.9          |
| New England  | 17.6          |
| Seattle      | 18.7          |
| Pittsburgh   | 19.0          |
| Philadelphia | 19.4          |

# POINTS SCORED PER GAME AT HOME SINCE 2002 (INCLUDING PLAYOFFS)

| ,           |               |
|-------------|---------------|
| Team        | Point Average |
| New England | 28.7          |
| New Orleans | 27.9          |
| Green Bay   | 26.7          |
| Pittsburgh  | 25.9          |
| Seattle     | 25.7          |



0

The Patriots held the NY Jets to 0 third-down conversions on 12 attempts in the win on Sept. 22, 2019.

The Patriots returned two interceptions for touchdowns in the win at Miami (9/15/19), the 10th time they have done that in a game.

The Patriots defense has scored four touchdowns in 2019.

New England is the only team that has made the playoffs in each of the last 10 seasons (2009-18).

Since 2001, the Patriots have the fewest weeks with a losing record in the NFL with 12. Pittsburgh is second with 63 weeks.

15

The 2019 Patriots defense has allowed the fewest touchdowns allowed with 15 (six rushing, nine receiving).

16

The Patriots have had a rookie free agent make the 53-man opening-day roster for 16 straight seasons, the third-longest streak behind the Chargers (23) and Colts (21).

Tom Brady has thrown at least 10 touchdown passes to 16 different players in his career, second to the 18 different players by Brett Favre.

The Patriots have gone 19 straight seasons without being swept in a series by a division opponent after beating each of the AFC East teams in 2019, extending the longest such streak since the 1970 NFL merger.

22

RB James White has 22 touchdown receptions since 2015, the most among all running backs during that span, and became only the 16th running back to reach 20 touchdown receptions since the 1970 NFL merger.

42-1

The Patriots are 42-1 at home against AFC teams when Tom Brady and Julian Edelman are in the lineup together.

99-1

The Patriots are 99-1 all-time at Gillette Stadium when leading at halftime in the regular season.

Julian Edelman is second in team history with 589 receptions behind the 672 by Wes Welker.

# **ROBERT KRAFT**

6

The number of Super Bowl championships the Patriots have won since Robert Kraft purchased the team in 1994. That mark is highest in the NFL over that span.

The number of conference championships the Patriots have won since Robert Kraft purchased the team in 1994, the NFL record for most conference championships as an owner.

18

The number of division championships won by the Patriots since Kraft purchased the team in 1994.

20

The number of playoff seasons earned by the Patriots in the 25 seasons since Robert Kraft purchased the team.

# ROBERT KRAFT

47

The number of playoff games the Patriots have appeared in since 1994, the most in the NFL. Green Bay has the second most with 36.

282

The number of consecutive home games that have been sold out, including all playoff and preseason games, dating back to the 1994 season opener.

322

The number of games the Patriots have won since Robert Kraft purchased the franchise in 1994. Prior to Kraft's ownership, the team had won 225 total games in its entire 34-year history from 1960-93.

# TOM BRADY

6

Brady is the only QB with six Super Bowl wins and surpassed Hall of Fame DL Charles Haley (5) as the only other NFL player with six Super Bowl wins.

Brady joins Herb Adderly (GB/DAL), Fuzzy Thurston (Green Bay) and Forrest Gregg (GB/DAL) as the only NFL players with six titles.

Brady won his ninth conference title in 2018, an NFL record. He passed DL Mike Lodish for the most Super Bowls played with his seventh in Super Bowl LI. Lodish played in six (four with Buffalo and two with Denver).

13

Brady played in his 13th conference championship game in 2018, the most in NFL history. Gene Upshaw and George Blanda with 10 each are tied for second-most conference championship game appearances.

Brady set a Super Bowl record with 16 straight pass completions in Super Bowl XLVI vs. the New York Giants.

19

The longest streak of consecutive pass completions by Brady in a regular-season game (Sept. 10, 2015 vs. Pittsburgh), a team record. 34

Brady has guided New England to 34 wins since his 40th birthday, an NFL record for most wins by a QB after turning 40. **90.1** 

The percent of guarterback keepers converted by Brady (118-of-131) for first downs (90-of-99 on third-and-2 or less and 28-of-32 on fourth-and-2 or less).

247

Brady has the most overall wins of any NFL player with 247.

505

Brady set a Super Bowl record with 505 passing yards in Super Bowl LII, breaking the record of 466 yards he set the previous year in Super Bowl LI.

4,577

Brady led the NFL in 2017 with 4,577 yards passing at age 40 to become the oldest player to lead the NFL. The previous oldest player to lead the league in passing yards was Fran Tarkenton with 3,468 yards in 1978 at age 38 with Minnesota.

# BILL BELICHICK

3

Bill Belichick (302 wins) is in third place on the NFL wins list.

Bill Belichick is the first coach to lead his team to four 500-point seasons (2007, 10-12).

5

The number of 14-win seasons by Bill Belichick, the most among all NFL coaches.

Bill Belichick has won six Super Bowls as a head coach, the most Super Bowl wins by a head coach in NFL history.

12

Super Bowl LIII was Belichick's 12th Super Bowl overall, including nine as a head coach and three as an assistant coach.



# BILL BELICHICK NEWS 8 NOTES

Bill Belichick is the only head coach in NFL history to win six Super Bowl titles. He won more regular-season games (123) and more games overall (136) during a 10-year stretch (2002-11) than any other coach in NFL history. In 2007, Belichick led the Patriots to the fourth undefeated and untied regular season in NFL history and the first since the NFL established a 16-game schedule in 1978. His 45 consecutive years as an NFL coach are tied for first in NFL history with the 45 by Dick LeBeau. The only other NFL coach with at least 40 consecutive NFL coaching seasons is Tom Moore with 41.



# 25TH SEASON AS HEAD COACH **45TH NFL SEASON**

Overall Record: 302-137 (.688) Regular Season: 271-126 (.683) Postseason: 31-11 (.738) With Patriots overall (2000-19): 265-92 (.742) Super Bowl Titles: 8 (86, 90, 01, 03, 04, 14, 16, 18) Conf. Titles: 12 (86, 90, 96, 01, 03, 04, 07, 11, 14, 16, 17, 18) **Division Titles:** 23 (75, 78, 86, 89, 90, 96, 98, 01, 03, 04, 05, 06,

# 07, 09, 10, 11, 12, 13, 14, 15, 16, 17, 18) **WHAT TO WATCH FOR IN 2019**

- Bill Belichick has an NFL-best six Super Bowl championships as a head coach and joined George Halas and Curly Lambeau as the only NFL coaches with six championships since the league began postseason play in 1933.
- Belichick seeks back-to-back championships for a second time in his career (2003-04) - a feat so rare it has been achieved by only two other coaches in history. Chuck Noll did it with the Pittsburgh Steelers in the 1970s (1974-75, 1978-79), and Vince Lombardi did it with the Green Bay Packers in the 1960s (1961-62, 1966-67).
- Belichick is third all-time with 271 career regular-season wins, behind Don Shula (328) and George Halas (318).
- Belichick has led New England to three straight Super Bowl berths, tied with Don Shula (1971-73) for the second most in NFL history. Mary Levy led Buffalo to four straight Super Bowl appearances (1990-93). Since postseason play began in 1933, George Halas led Chicago to four straight championship berths (1940-43) and Paul Brown led Cleveland to six straight championship appearances (1950-55).
- Belichick's 16 division titles are the most in NFL history. Don Shula and Tom Landry are second with 13 division crowns.
- Belichick can extend his NFL record with an 11th consecutive division title. Four other coaches are tied for second with six straight division titles.
- Belichick owns the NFL record with 16 11-win seasons. Don Shula is second with 13.
- Belichick holds the NFL record with 12 12-win seasons. Don Shula is second with eight.
- Belichick is the only head coach in NFL history with seven seasons of 13-plus wins. George Seifert is second with four 13-win seasons.

# WHAT TO WATCH FOR IN 2019 (CONT.)

Belichick has led his teams to 17 postseason berths as a head coach, third all-time, behind the 19 by Don Shula and the 18 by Tom Landry. Belichick can tie Landry for second with a postseason berth in 2019.

# **2019 ACCOMPLISHMENTS**

- Belichick became the third coach in NFL history to win 300 games following the win over Cleveland on Oct 27. He is the fastest to reach 300 victories, doing so in his 434th NFL game, faster than Don Shula (445 games) and George Halas (455 games).
- Belichick earned his 19th straight winning season, second most behind Tom Landry with 20 (1966-85).
- Belichick now has 17 consecutive 10-win seasons, an NFL record. George Seifert is second with eight (1989-96).

# THE HIGHEST WINNING PCT.

Bill Belichick has recorded 302 career wins as a head coach, which is third in NFL history. Belichick owns a career winning percentage of .688, first in NFL history.

### **TOP WINNING PERCENTAGE AMONG HEAD COACHES** WITH AT LEAST 160 WINS (INCL. POSTSEASON)

| Head Coach     | Team(s) | VVIINS (IINCL. P<br>Years        | W              | SEA<br>L      | 3U<br>7 | IN)<br>Pct.      |
|----------------|---------|----------------------------------|----------------|---------------|---------|------------------|
| Bill Belichick | CLE/NE  | 1991-95, 2000-19                 |                | -             | 0       | .688             |
| George Halas   | Chicago | 1920-29, 33-41,<br>46-55, 58-67  | 324            | 151           | 31      | .682             |
| Don Shula      | BLT/MIA | 1963-95                          | 347            | 173           | 6       | .666             |
|                |         | 1921-53<br>lated using current N | 229<br>IFL rul | 134<br>es, co |         | .630<br>ng a tie |

# **MOVING ON UP**

Bill Belichick ranks third all-time in NFL history with 302 career wins.

# MOST WINS BY NFL COACHES

| Head Coach     | Team(s)    | Years            | W   | L   | T  |
|----------------|------------|------------------|-----|-----|----|
| Don Shula      | BLT/MIA    | 1963-95          | 347 | 173 | 6  |
| George Halas   | Chicago    | 1920-29, 33-41,  | 324 | 151 | 31 |
|                |            | 46-55, 58-67     |     |     |    |
| Bill Belichick | CLE/NE     | 1991-95, 2000-19 | 302 | 137 | 0  |
| Tom Landry     | Dallas     | 1960-88          | 270 | 178 | 6  |
| Curly Lambeau  | GB/CHI/WAS | 1921-53          | 229 | 134 | 22 |

# SUPER SUCCESS

Bill Belichick has won six Super Bowls, the most by a head coach.

MOST SUPER BOWL VICTORIES

| Bill Belichick | New England   | 1 Ities<br>6 | <b>Seasons</b> 2001, 03-04, 14, 16, 18 |
|----------------|---------------|--------------|--|
| Chuck Noll     | Pittsburgh    | 4            | 1974-75, 78-79                         |
| Joe Gibbs      | Washington    | 3            | 1982, 87, 91                           |
| Bill Walsh     | San Francisco | 3            | 1981, 84, 88                           |

NOTE: Sorted by most recent championship. Super Bowls have determined the NFL champion since 1966.



# NINE CONFERENCE TITLES ARE THE MOST IN SUPER BOWL ERA

The 2018 AFC Championship was Bill Belichick's ninth conference championship, the most in NFL history during the Super Bowl era (since 1966).

# MOST CONFERENCE CHAMPIONSHIPS BY A HEAD COACH IN SUPER BOWL ERA

| HEAD COACH     | TEAM            | # | SEASONS   | SUPER BOWL APPEARANCES                                    |
|----------------|-----------------|---|---|---|
| Bill Belichick | New England     | 9 | 2001, 2003, 2004, 2007,<br>2011, 2014, 2016, 2017, 2018 | XXXVI, XXXVIII, XXXIX, XLII,<br>XLVI, XLIX, LI, LII, LIII |
| Don Shula      | Baltimore/Miami | 6 | 1968, 1971, 1972, 1973, 1982, 1984                      | III, VI, VII, VIII, XVII, XIX                             |
| Tom Landry     | Dallas          | 5 | 1970, 1971, 1975, 1977, 1978                            | V, VI, X, XII, XIII                                       |
| Joe Gibbs      | Washington      | 4 | 1982, 1983, 1987, 1991                                  | XVII, XVIII, XXII, XXVI                                   |
| Bud Grant      | Minnesota       | 4 | 1969, 1973, 1974, 1976                                  | IV, VII, IX, XI   |
| Marv Levy      | Buffalo         | 4 | 1990, 1991, 1992, 1993                                  | XXV, XXVI, XXVII, XXVIII                                  |
| Chuck Noll     | Pittsburgh      | 4 | 1974, 1975, 1978, 1979                                  | IX, X, XIII, XIV  |
| Dan Reeves     | Denver/Atlanta  | 4 | 1986, 1987, 1989, 1998                                  | XXI, XXII, XXIV, XXIII                                    |

# **12 SUPER BOWL APPEARANCES**

Super Bowl LIII was Bill Belichick's 12th career Super Bowl appearance, the most appearances by a coach in NFL history.

# MOST SUPER BOWL APPEARANCES AS A HEAD COACH OR ASSISTANT

| Bill Belichick | 12 (nine as a head coach) |
|----------------|---------------------------|
| Dan Reeves     | 7 (four as a head coach)  |
| Don Shula      | 6 (six as head coach)     |
| Tom Landry     | 5 (five as a head coach)  |
| Chuck Noll     | 5 (four as a head coach)  |
| Marv Levy      | 5 (four as a head coach)  |

# **ELITE COMPANY**

Bill Belichick joined George Halas and Curly Lambeau as the only coaches with six titles.

# HEAD COACHES WITH FOUR OR MORE NFL TITLES

| Coach                | <b>NFL Titles</b> | Championship Teams                    |
|----------------------|-------------------|---------------------------------------|
| Bill Belichick 6 New |                   | New England (SB XXXVI, XXXVIII,       |
|                      |                   | XXXIX, XLIX, LI and LIII)             |
| George Halas         | 6                 | Chicago (1921, 33, 40, 41, 46 & 63)   |
| Curly Lambeau        | 6                 | Green Bay (1929, 30, 31, 36, 39 & 44) |
| Vince Lombardi       | 5                 | Green Bay (1961, 62, 65, SB I & II)   |

# **POSTSEASON COACHING MARK**

Belichick coached in his NFL-record 37th postseason game in the 2017 AFC Divisional Playoff against Tennessee, moving past Tom Landry and Don Shula. He has now coached in 42 postseason games.

# MOST POSTSEASON GAMES AS A HEAD COACH

| Head Coach     | Team(s)                  | Games |
|----------------|--------------------------|-------|
| Bill Belichick | Cleveland/New England    | 42    |
| Tom Landry     | Dallas                   | 36    |
| Don Shula      | Baltimore/Miami          | 36    |
| Andy Reid      | Philadelphia/Kansas City | 26    |
| Chuck Noll     | Pittsburgh               | 24    |
| Mike Holmgren  | Green Bay/Seattle        | 24    |
| Joe Gibbs      | Washington               | 24    |

# 13 CONFERENCE CHAMPIONSHIP GAME APPEARANCES

Belichick reached his 13th conference championship game as a head coach in 2018 to extend his record for the most since the 1970 merger.

# MOST CONFERENCE CHAMPIONSHIP GAMES AS A HEAD COACH

| Head Coach     | Conference Championship Games |
|----------------|-------------------------------|
| Bill Belichick | 13                            |
| Tom Landry     | 10                            |
| Don Shula      | 7                             |
| Chuck Noll     | 7                             |
| John Madden    | 6                             |
| Bill Cowher    | 6                             |

# **MOST POSTSEASON WINS**

Belichick earned his NFL-record 21st postseason victory after the Patriots defeated the Indianapolis Colts in the AFC Championship Game on Jan. 18, 2015. He now has 31 career postseason victories.

# MOST PLAYOFF WINS BY AN NFL HEAD COACH

| COACH          | TEAM(s)    | WINS |
|----------------|------------|------|
| Bill Belichick | CLE/NE     | 31   |
| Tom Landry     | Dallas     | 20   |
| Don Shula      | BLT/MIA    | 19   |
| Joe Gibbs      | Washington | 17   |
| Chuck Noll     | Pittsburgh | 16   |

# BEST POSTSEASON RECORDS IN NFL HISTORY (MINIMUM 10 GAMES)

| HEAD COACH     | TEAM          | W  | L  | PCT. |
|----------------|---------------|----|----|------|
| Vince Lombardi | GB/WAS        | 9  | 1  | .900 |
| Bill Belichick | CLE/NE        | 31 | 11 | .738 |
| Tom Flores     | Oakland       | 8  | 3  | .727 |
| Bill Walsh     | San Francisco | 10 | 4  | .714 |
| Joe Gibbs      | Washington    | 17 | 7  | .708 |
| Jimmy Johnson  | DAL/MIA       | 9  | 4  | .692 |

### **POSTSEASON BERTHS**

Bill Belichick has led his teams to 17 postseason berths, which is third all-time among NFL head coaches.

# NFL HEAD COACHES WITH THE MOST POSTSEASON BERTHS

| Head Coach     | Postseason Appearances |
|----------------|------------------------|
| Don Shula      | 19                     |
| Tom Landry     | 18                     |
| Bill Belichick | 17                     |



### **DIVISION TITLES RECORD**

Belichick again guided the Patriots to the AFC East title in 2018. His 16 division titles are the most by a head coach in NFL history. Don Shula and Tom Landry are second with 13 titles.

### **MOST CONSECUTIVE DIVISION TITLES**

Belichick is the first NFL coach to lead his team to 10 consecutive division titles after claiming another AFC East crown in 2018. Paul Brown (1950-55), Tom Landry (1966-71), Bud Grant (1973-78) and Chuck Noll (1974-79) led their teams to six straight titles.

# NFL COACHES WITH THE MOST CONSECUTIVE DIVISION TITLES

|           | Consec. Div. Titles |
|-----------|---------------------|
| Cleveland |                     |
| Dallas    | 6 (1966-71)         |
|           |                     |
|           |                     |
|           | New England         |

### **SUPER COMEBACK**

Belichick coached the Patriots back from a 25-point deficit to win Super Bowl LI. A comeback of that magnitude is extremely rare. There had been 2,656 games in which a team led by 25 points or more in NFL history, including the postseason. Teams leading by 25 had recorded 2,647 wins, seven losses and two ties, a winning percentage of .997.

### **PATRIOTS RENAISSANCE**

Once head coach Bill Belichick implemented his coaching design on the Patriots, his approach has given him the best record of any NFL head coach who has coached over 40 games since 2001 (including the postseason).

# **NFL COACHES RECORDS SINCE 2001**

| Coach          | Team(s)       | W   | L  | T | Pct. |
|----------------|---------------|-----|----|---|------|
| Bill Belichick | New England   | 260 | 81 | 0 | .762 |
| Tony Dungy     | TB/IND        | 101 | 41 | 0 | .711 |
| Sean McVay     | L.A. Rams     | 34  | 15 | 0 | .694 |
| Jim Harbaugh   | San Francisco | 49  | 22 | 1 | .688 |
| Bill Cowher    | Pittsburgh    | 70  | 35 | 1 | .665 |

### **3X COACH OF THE YEAR**

The Associated Press named Bill Belichick the NFL's Coach of the Year in 2010, the third time that Belichick earned the honor. He was also named Coach of the Year following the 2003 and 2007 seasons, joining Don Shula (4-time winner) and Chuck Knox as the only three-time winners.

### **ABOVE THE CENTURY MARK**

Bill Belichick has an overall record of 302-137, 165 games above the .500 mark. He joins Don Shula and George Halas as the only coaches with 100 more wins than losses.

# **COACHES WITH 100 OR MORE WINS THAN LOSSES**

| <b>Head Coach</b> | Team(s) | W   | L   | <b>T</b> | Wins above .500 |
|-------------------|---------|-----|-----|----------|-----------------|
| Don Shula         | BLT/MIA | 347 | 173 | 6        | 174             |
| George Halas      | Chicago | 324 | 151 | 31       | 173             |
| Bill Belichick    | CLE/NE  | 302 | 137 | 0        | 165             |

# **500+ FOR 3 STRAIGHT YEARS**

Belichick became the first head coach in NFL history to lead a team to three straight 500-point seasons (2010-12) and four overall (2007-589, 2010-518, 2011-513 and 2012-557). St. Louis was the only other team to have done it three times (1999-526, 2000-540, 2001-503).

# TWO DECADES WITH THE PATRIOTS

Bill Belichick is now in his 20th year as head coach of the New England Patriots and is one of seven to coach one team for at least 20 years.

# 20 YEAR HEAD COACHES WITH ONE TEAM

| Head Coach     | Years with Team           |
|----------------|---------------------------|
| George Halas   | 40 years with Chicago     |
| Curly Lambeau  | 29 years with Green Bay   |
| Tom Landry     | 29 years with Dallas      |
| Don Shula      | 26 years with Miami       |
| Chuck Noll     | 23 years with Pittsburgh  |
| Steve Owen     | 23 years with N.Y. Giants |
| Bill Belichick | 20 years with New England |

### **CLIMBING THE WINS LADDER**

Belichick now has 235 career regular-season wins with the Patriots, the fourth-most regular-season wins with one team among head coaches.

# NFL HEAD COACHES WITH THE MOST REGULAR-SEASON WINS WITH ONE TEAM

| Team        | W  | L  | T   |
|-------------|--|--|---|
| Chicago     | 318  | 148  | 31  |
| Miami       | 257  | 133  | 2   |
| Dallas      | 250  | 162  | 6   |
| New England | 235  | 82   | 0   |
| Green Bay   | 209  | 104  | 21  |
|             | Chicago<br>Miami<br>Dallas<br><b>New England</b> | Chicago         318           Miami         257           Dallas         250           New England         235 | Chicago       318       148         Miami       257       133         Dallas       250       162         New England       235       82 |

### **BETTER THAN AVERAGE**

Belichick has led the Patriots to 19 straight seasons with a winning record (2001-19), second all-time behind Tom Landry, whose Dallas Cowboys accomplished the feat 20 straight years from 1966-85.

# MOST CONSECUTIVE SEASONS WITH A WINNING RECORD

| Head Coach     | Team        | Years        |
|----------------|-------------|--------------|
| Tom Landry     | Dallas      | 20 - 1966-85 |
| Bill Belichick | New England | 19 – 2001-19 |
| Curly Lambeau  | Green Bay   | 14 - 1934-47 |
| Curly Lambeau  | Green Bay   | 12 - 1921-32 |
| George Halas   | Chicago     | 10 - 1933-42 |
| John Madden    | Oakland     | 10 – 1969-78 |

### **DOUBLE-DIGIT WINS**

Belichick has led New England to 17 consecutive seasons with at least 10 wins, the most in NFL history.

# MOST CONSECUTIVE 10-WIN SEASONS

| Team         | Years   | Consec. Seasons w/10+ Wins |
|--------------|---------|----------------------------|
| New England  | 2003-19 |                            |
|              |         | 16                         |
| Indianapolis | 2002-10 | 9                          |
| Dallas       | 1975-81 | 7                          |

### **CAREER MILESTONE**

Belichick is just the fourth NFL head coach to reach 250 career regular-season victories. His 271 regular-season wins are the third-most regular-season wins all-time.

# MOST REGULAR-SEASON WINS, NFL HEAD COACHES

| Head Coach     | Team(s)    | W   | L   | T  |
|----------------|------------|-----|-----|----|
| Don Shula      | BLT/MIA    | 328 | 156 | 6  |
| George Halas   | Chicago    | 318 | 148 | 6  |
| Bill Belichick | CLE/NE     | 271 | 126 | 0  |
| Tom Landry     | Dallas     | 250 | 162 | 6  |
| Curly Lambeau  | GB/CHI/WAS | 226 | 132 | 22 |
|                |            |     |     |    |

# **DIVISIONAL SUCCESS**

# HEAD COACHES WITH THE HIGHEST WINNING PERCENTAGE AGAINST DIVISION OPPONENTS (SINCE 1970 - MINIMUM 60 GAMES)

| Head Coach           | Team(s)       | W   | L  | T | Win Pct. |
|----------------------|---------------|-----|----|---|----------|
| Mike Tomlin          | Pittsburgh    | 53  | 22 | 1 | .704     |
| George Allen         | LAR/WAS       | 42  | 18 | 2 | .700     |
| Bill Belichick       | CLE/NE        | 107 | 47 | 0 | .695     |
| Bud Grant            | Minnesota     | 69  | 31 | 1 | .688     |
| Tom Landry           | Dallas        | 101 | 46 | 0 | .687     |
| Mike McCarthy        | Green Bay     | 51  | 23 | 2 | .684     |
| Marty Schottenheimer | CLE/KC/SD/WAS | 95  | 51 | 0 | .651     |

# HEAD COACHES WITH THE MOST WINS AGAINST DIVISION OPPONENTS SINCE 1970

| Head Coach           | Team(s)   | Wins vs. Div. Opponents |
|----------------------|-----------|-------------------------|
| Don Shula            | Miami     | 132                     |
| Bill Belichick       | CLE/NE    | 107                     |
| Tom Landry           | Dallas    | 101                     |
| Dan Reeves           | DEN/NYG/  | ATL 95                  |
| Marty Schottenheimer | CLE/KC/SE | )/WAS 95                |

#### **CAREER NOTES**

Tom Brady has quarterbacked the Patriots to victories in 217 of his 280 career regular-season starts, compiling a .775 winning percentage and giving him the best record of any quarterback in the Super Bowl era (since 1966). Brady's 155 career wins in his first 200 starts were the most in NFL history. Peyton Manning is second with 136 wins in his first 200 career starts.



# **WHAT TO WATCH FOR IN 2019**

- Tom Brady (536) currently sits third all-time with in career touchdown passes, behind Peyton Manning (539) and Drew Brees (537) in career touchdown passes.
- If Brady throws 30 or more touchdowns passes in 2019, he will become just the fourth player in NFL history with 30 or more touchdown passes in at least eight seasons, joining Brett Favre (9), Peyton Manning (9) and Drew Brees (10).
- Brady is tied with Peyton Manning, Drew Brees and Aaron Rodgers with four seasons with 35 or more touchdowns and needs to reach 35 touchdowns in 2019 for his fifth season with 35 or more touchdowns, for the most in NFL history.
- Brady has passed for 4,000 yards 10 times in his career and if he reaches 4,000 yards again in 2019, he will be the third player to reach 4,000 yards 11 times, joining Peyton Manning (14) and Drew Brees (12).
- Brady led the NFL with 36 touchdown passes in 2015, the fourth time he led the NFL in that category. He tied Drew Brees, Len Dawson, Brett Favre, Peyton Manning, Johnny Unitas and Steve Young for most seasons leading the NFL in touchdown passes.
- Brady has 247 career victories (regular season and playoffs combined), the most wins all-time by an NFL player.
- Brady is tied with eight other NFL players with two games with six or more touchdowns and needs one more game with six or more touchdowns to tie Peyton Manning, who had three games with six or more touchdowns.
- Tom Brady owns the NFL record with 30 Player of the Week awards and 10 Player of the Month honors.
- Brady has the NFL record with 58 career games with three touchdown passes and no interceptions.
- Brady has played in 282 NFL regular-season games, third all-time among NFL quarterbacks, behind George Blanda (340) and Brett Favre (302).
- Brady has started every game in 15 seasons, third all-time for a quarterback, behind the 16 seasons by Peyton Manning and 17 seasons by Brett Favre. If he starts every game in 2019, he will tie Manning.
- Brady (14) needs one more Pro Bowl berth to move past Tony Gonzalez (14), Peyton Manning (14), Bruce Matthews (14) and Merlin Olsen (14) for the most Pro Bowl berths.

# **2019 ACCOMPLISHMENTS**

 Brady is playing his 20th season with the Patriots in 2019, joining Darrell Green (20 - Washington), Jackie Slater (20 - L.A. Rams) and Jason Hanson (21 - Detroit) as the only players with at least 20 NFL seasons played with one team.

# 2019 ACCOMPLISHMENTS (CONT.)

- At age 42, Brady became the oldest quarterback to start on Kickoff Weekend. Warren Moon had held the record after starting opening day for Seattle in 1998 at age 41.
- Brady (19 in 2019) set the record for most touchdown passes in a single season past his 42nd birthday. George Blanda had six in 1970.
- Brady has 73,951 career passing yards and moved past Brett Favre at Washington (10/6) and Peyton Manning vs. N.Y. Giants (10/10) into second place all-time for passing yards.
- Brady now has 92 career 300-yard passing games, the third NFL quarterback to throw 90 career 300-yard games, joining Drew Brees (119) and Peyton Manning (93).

#### **TOM'S TITLES**

Brady is one of four players in the 100-year history of the NFL to win six titles.

#### **NFL PLAYERS WITH SIX CHAMPIONSHIPS**

| Player         | Titles | Championship Teams                               |
|----------------|--------|--|
| Tom Brady      | 6      | New England (SB XXXVI, XXXVIII, XXXIX            |
|                |        | XLIX, LI & LIII)                                 |
| Herb Adderly   | 6      | Green Bay & Dallas (1961, 62, 65, SB I, II & VI) |
| Forrest Gregg  | 6      | Green Bay & Dallas (1961, 62, 65, SB I, II & VI) |
| Fuzzy Thurston | 6      | Green Bay (1958, 61, 62, 65, SB I & II)          |

#### **RECORDING SUCCESS**

# TOP WINNING PERCENTAGE IN SUPER BOWL ERA

| (SHACE 1900, MINAMON SO STARTS, REGULAR SEASON CHET) |             |         |     |    |   |      |  |
|--|-------------|---------|-----|----|---|------|--|
| Player   | Team(s)     | Years   | W   | L  | T | Pct. |  |
| 1. Tom Brady   | New England | 2000-19 | 217 | 63 | 0 | .775 |  |
| 2. Roger Staubach                                    | Dallas      | 1969-79 | 85  | 29 | 0 | .746 |  |
| 3. Joe Montana                                       | SF/KC       | 1979-94 | 117 | 47 | 0 | .713 |  |

# ACTIVE QUARTERBACKS WINNING PERCENTAGE (MINIMUM 32 STARTS, REGULAR SEASON ONLY)

| Quarterback                          | Team(s)     | W   | L   | <b>T</b> | Pct. |
|--------------------------------------|-------------|-----|-----|----------|------|
| 1. Tom Brady                         | New England | 217 | 63  | 0        | .775 |
| 2. Russell Wilson                    | Seattle     | 85  | 39  | 1        | .684 |
| <ol><li>Ben Roethlisberger</li></ol> | Pittsburgh  | 144 | 71  | 1        | .669 |
| 4. Terry Bridgewater                 | MIN/NYJ/NO  | 22  | 12  | 0        | .647 |
| <ol><li>Aaron Rodgers</li></ol>      | Green Bay   | 110 | 60  | 1        | .646 |
| 6. Deshaun Watson                    | Houston     | 22  | 13  | 0        | .629 |
| 7. Jared Goff                        | L.A. Rams   | 32  | 19  | 0        | .627 |
| 8. Dak Prescott                      | Dallas      | 38  | 23  | 0        | .623 |
| 9. Drew Brees                        | SD/NO       | 160 | 111 | 0        | .590 |

#### 13 AFC CHAMPIONSHIP GAME APPEARANCES

The Patriots have reached 13 conference championship games in the Tom Brady/Bill Belichick era (since 2001 with Brady starting at QB; not including 2000, when he played one game as a substitute and 2008, when he only started one game).





# **ALL-TIME WINS LEADER**

# MOST CAREER WINS BY A STARTING NFL QUARTERBACK (INCLUDING PLAYOFFS)

| Quarterback    | Team(s)        | Wins                                |
|----------------|----------------|-------------------------------------|
| Tom Brady      | New England    | 247 (217 reg. season/30 postseason) |
| Peyton Manning | IND/DEN        | 200 (186 reg. season/14 postseason) |
| Brett Favre    | ATL/GB/NYJ/MIN | 199 (186 reg. season/13 postseason) |
| Drew Brees     | SD/NO          | 168 (160 reg. season/8 postseason)  |

# **MOST GAMES OVER .500 (INCLUDING PLAYOFFS)**

| Quarterback    | Games Over .500 | W   | L  | T |
|----------------|-----------------|-----|----|---|
| Tom Brady      | 174             | 247 | 73 | 0 |
| Peyton Manning | 108             | 200 | 92 | 0 |

#### **MOST OVERALL WINS**

Brady's 247 overall career wins are most all-time.

# MOST WINS BY AN NFL PLAYER INCLUDING PLAYOFFS REGULAR SEASON

| Player         | Wins | Player         | Wins |
|----------------|------|----------------|------|
| Tom Brady      | 247  | Adam Vinatieri | 221  |
| Adam Vinatieri | 242  | Tom Brady      | 217  |
| George Blanda  | 218  | George Blanda  | 209  |
| Jerry Rice     | 211  | Gary Anderson  | 201  |
| Gary Anderson  | 210  | Jerry Rice     | 194  |
| Peyton Manning | 200  | •              |      |

## **PILING UP THE WINS**

# MOST REGULAR-SEASON WINS BY A QB IN NFL HISTORY (REGULAR SEASON ONLY)

| W   | L  | T  | Pct.   |
|-----|--|--|--|
| 217 | 63   | 0  | .775   |
| 186 | 112  | 0  | .624   |
| 186 | 79   | 0  | .702   |
| 160 | 111  | 0  | .590   |
| 148 | 82   | 1  | .643   |
| 147 | 93   | 0  | 613  |
| 144 | 71   | 1  | .669   |
| 124 | 109  | 6  | .531   |
| 123 | 98   | 0  | .557   |
| 118 | 63   | 4  | .649   |
| 117 | 47   | 0  | .713   |
|     | 217<br>186<br>186<br>160<br>148<br>147<br>144<br>124<br>123<br>118 | 217 63 186 112 186 79 160 111 148 82 147 93 144 71 124 109 123 98 118 63 | 217         63         0           186         112         0           186         79         0           160         111         0           148         82         1           147         93         0           144         71         1           124         109         6           123         98         0           118         63         4 |

## **NFL FRANCHISE WINS LEADER**

Brady has 217 career regular-season wins with the Patriots, the most by a starting quarterback with one team. Brady set the record with his 161st win in his 208th game, breaking Brett Favre's record of 160 wins with the Packers (253 starts).

## MOST WINS AS A STARTING QB FOR ONE TEAM

| Player             | Team         | Wins |
|--------------------|--------------|------|
| Tom Brady          | New England  | 217  |
|                    | Green Bay    |      |
| John Elway         | Denver       | 148  |
| Dan Marino         | Miami        | 147  |
| Ben Roethlisberger | Pittsburgh   | 144  |
| Peyton Manning     | Indianapolis | 141  |

# **MVP AWARDS**

Brady was named the NFL's Most Valuable Player in 2017 for the third time in his career. He is one of five players in NFL history to win the honor at least three times.

## **MOST NFL MVP AWARDS**

| Player         | MVP Awards | Years              |
|----------------|------------|--------------------|
| Peyton Manning | 5          | 2003-04, 08-09, 13 |
| Tom Brady      | 3          | 2007, 10, 17       |
| Jim Brown      | 3          | 1957-58, 65        |
| Brett Favre    | 3          | 1995, 96-97        |
|                |            | 1959, 64, 67       |

# **BRADY'S COMEBACKS**

Brady has engineered 58 career game-winning performances to lead his team back from a fourth-quarter deficit or tie.

|                      |    | 7/8        | ME REMA        | INING        | PΛ      | SSING   | STAT     | IST    | ics.                        |
|----------------------|----|------------|----------------|--------------|---------|---------|----------|--------|-----------------------------|
| DATE                 |    | OPP.       | SCORE          | IN REG.      |         |         | YDS      |        |                             |
| 02/03/19             |    | LAR**      | 3-3            | 15:00        | 5       | 4       | 67       | 0      | 0 13-3                      |
| 01/20/19             | at | KC#        | 17-21          | 7:45         | 20      | 11      | 147      | 0      | 0 (ot) 37-31                |
| 11/04/18             |    | GB         | 17-17          | 15:00        | 6       | 6       | 104      | 1      | 0 31-17                     |
| 10/14/18             |    | KC         | 40-40          | 3:03         | 2       | 2       | 55       | 0      | 0 43-40                     |
| 01/21/18             |    | JAX#       | 10-20          | 14:52        | 14      | 9       | 138      | 2      | 0 24-20                     |
| 12/17/17             | at | PIT        | 16-24          | 15:00        | 8       | 4       | 75       | 0      | 0 27-24                     |
| 09/24/17             |    | HOU        | 28-33          | 2:24         | 7       | 5       | 93       | 1      | 0 36-33                     |
| 02/05/17             |    | ATL**      | 9-28           | 15:00        | 27      | 21      | 246      | 1      | 0 (ot) 34-28                |
|                      |    | NYJ        | 13-17          | 10:17        | 15      | 10      | 132      | 1      | 0 22-17                     |
|                      | at | NYG        | 17-23          | 15:00        | 18      | 11      | 193      | 1      | 1 27-26                     |
| 10/25/15             |    | NYJ        | 16-17          | 15:00        | 17      | 14      | 150      | 2      | 0 30-23                     |
| 02/01/15             |    | SEA**      | 14-24          | 15:00        | 15      | 13      | 124      | 2      | 0 28-24                     |
| 01/10/15             |    | BAL*       | 28-28          | 15:00        | 8       | 9       | 72       | 1      | 0 35-31                     |
|                      |    | NYJ        | 10-13          | 15:00        | 6       | 3       | 26       | 0      | 1 17-13                     |
|                      | at | SD         | 13-14          | 15:00        | 8       | 7       | 112      | 1      | 0 23-14                     |
| 12/08/13             |    | CLE        | 3-19           | 15:00        | 20      | 16      | 142      | 2      | 0 27-26                     |
|                      | at | HOU        | 21-24          | 15:00        | 12      | 8<br>12 | 87       | 0      | 0 34-31                     |
| 11/24/13             |    | DEN        | 21-24          | 15:00        | 19      |         | 100      | 1      | 0 (ot) 34-31<br>0 30-27     |
| 10/13/13<br>09/08/13 | a+ | NO<br>BUF  | 23-27<br>20-21 | 1:13<br>4:31 | 5<br>7  | 7<br>7  | 70<br>36 | 0      | 0 30-27<br>0 23-21          |
| 10/21/12             | αι | NYJ        | 23-26          | 1:37         | 9       | 13      | 95       | 0      | 0 (ot) 29-26                |
|                      | at | BUF        | 21-21          | 15:00        | 7       | 4       | 78       | 2      | 0 (01) 23-20                |
| 03/30/12             | aι | BAL#       | 16-20          | 15:00        | 6       | 3       | 20       | 0      | 1 23-20                     |
| 12/24/11             |    | MIA        | 17-17          | 15:00        | 11      | 8       | 120      | 0      | 0 27-24                     |
| 10/16/11             |    | DAL        | 13-16          | 5:13         | 9       | 11      | 87       | 1      | 0 20-16                     |
| 12/19/10             |    | GB         | 21-27          | 13:49        | 6       | 5       | 82       | 1      | 0 31-27                     |
|                      | at | DET        | 24-24          | 15:00        | 5       | 5       | 86       | 2      | 0 45-24                     |
| 10/17/10             |    | BAL        | 10-20          | 14:53        | 24      | 16      | 156      | 1      | 1 (ot) 23-20                |
| 09/14/09             |    | BUF        | 13-24          | 5:32         | 13      | 11      | 112      | 2      | 0 25-24                     |
|                      | at | NYG        | 23-28          | 15:00        | 12      | 8       | 130      | 1      | 0 38-35                     |
| 12/03/07             | at | BAL        | 17-24          | 14:25        | 17      | 7       | 113      | 1      | 0 27-24                     |
| 11/25/07             |    | PHI        | 24-28          | 15:00        | 16      | 11      | 109      | 0      | 0 31-28                     |
| 11/04/07             | at | IND        | 10-20          | 9:42         | 10      | 8       | 144      | 2      | 0 24-20                     |
| 01/14/07             | at | SD*        | 13-21          | 8:35         | 14      | 9       | 122      | 1      | 1 24-21                     |
| 12/03/06             |    | DET        | 13-21          | 13:07        | 15      | 14      | 101      | 0      | 0 28-21                     |
| 11/26/06             |    | CHI        | 10-10          | 14:46        | 7       | 6       | 98       | 1      | 0 17-13                     |
| 09/10/06             |    | BUF        | 14-17          | 15:00        | 6       | 3       | 58       | 0      | 1 19-17                     |
| 11/13/05             | at | MIA        | 15-16          | 2:53         | 2       | 2       | 76       | 1      | 0 23-16                     |
| 10/30/05             |    | BUF        | 7-16           | 10:07        | 4       | 4       | 69       | 0      | 0 21-16                     |
|                      |    | ATL        | 28-28          | 3:52         | 2       | 2       | 17       | 0      | 0 31-28                     |
|                      | at | PIT        | 10-13          | 14:19        | 12      | 12      | 167      | 0      | 0 23-20                     |
| 02/06/05             |    | PHI**      | 14-14          | 15:00        | 4       | 2       | 33       | 0      | 0 24-21                     |
|                      | at | BUF        | 17-17          | 15:00        | 4       | 2       | 8        | 1      | 0 31-17                     |
| 02/01/04             |    | CAR**      | 29-29          | 1:08         | 5       | 4       | 47       | 0      | 0 32-29                     |
| 01/10/04             |    | TEN*       | 14-14          | 15:00        | 11      | 6       | 27       | 0      | 0 17-14                     |
|                      |    | IND        | 31-31          | 10:21        | 6       | 3       | 31       | 1      | 0 38-34                     |
|                      |    | HOU        | 13-20          | 3:11         | 14      | 10      | 133      | 1      | 0 (ot) 23-20                |
|                      |    | DEN        | 23-26          | 2:51         | 4       | 5       | 58       | 1      | 0 30-26                     |
|                      | dι | MIA        | 13-13          | 15:00        | 10      | 7       | 147      | 1      | 0 (ot) 19-13                |
| 10/05/03             |    | TEN        | 24-27<br>13-24 | 4:40<br>4:59 | 1<br>13 | 1<br>8  | 15<br>69 | 0<br>1 | 0 38-30                     |
| 12/29/02<br>11/10/02 | a+ | MIA<br>CHI | 19-30          | 5:16         | 14      | 9       | 116      | 2      | 0 (ot) 27-24<br>0 33-30     |
| 09/22/02             | aι | KC         | 38-38          | 0:00         | 5       | 4       | 46       | 0      | 0 (ot) 41-38                |
| 02/03/02             |    | STL**      | 17-17          | 1:21         | 8       | 5       | 53       | 0      | 0 (01) 41-38                |
| 01/19/02             |    | OAK*       | 3-13           | 15:00        | 27      | 20      | 138      | 0      | 0 (ot) 16-13                |
|                      | at | BUF        | 6-9            | 5:57         | 13      | 9       | 116      | 0      | 0 (ot) 10-13<br>0 (ot) 12-9 |
|                      |    | NYJ        | 14-16          | 15:00        | 7       | 6       | 56       | 0      | 0 (01) 12-3                 |
| 10/14/01             |    | SD         | 16-26          | 8:48         | 18      | 13      | 130      | 1      | 0 (ot) 29-26                |
| ^-Statistics         | 25 |            |                |              |         |         |          |        | 5 (59 25 20                 |

<sup>^-</sup>Statistics are from the time noted until the end of the game

<sup>\*</sup> Divisional Playoffs \*\* Super Bowl #AFC Championship



## **DIVISION TITLE MARK**

Brady extended his NFL record by leading the Patriots to their 10th straight division title in 2018.

#### MOST CONSECUTIVE DIVISION TITLES BY A STARTING QB

| Player         | Team       | Consec. Division |              |
|----------------|------------|------------------|--------------|
| Tom Brady      | New Englan | d                | 10 (2009-18) |
| Terry Bradshaw | Pittsburgh |                  | 6 (1974-79)  |
| Fran Tarkenton | Minnesota  |                  | 6 (1973-78)  |

#### NFL RECORD FOR MOST DIVISION TITLES

| Tom Brady      | 16 |
|----------------|----|
| Peyton Manning |    |
| Joe Montana    |    |
| Brett Favre    | 8  |
| Terry Bradshaw | 7  |
| John Elway     | 7  |

## **43 GAME-WINNING DRIVES**

Brady has 43 game-winning drives in the fourth quarter or overtime in the regular season.

#### MOST GAME WINNING DRIVES IN THE FOURTH QUARTER OR OVERTIME (REGULAR SEASON SINCE 1970)

| Player         | Team(s)     | 4th Qtr Game-Winning Drives |
|----------------|-------------|-----------------------------|
| Peyton Manning | IND/DEN     | 54                          |
| Dan Marino     | Miami       | 47                          |
| Drew Brees     | SD/NO       | 46                          |
| Tom Brady      | . New Engla | nd43                        |
| Brett Favre    | GB/NYJ/MI   | N43                         |

# **COMEBACK KID**

#### MOST WINS BY A QB AFTER TRAILING BY 10+ POINTS SINCE 2000 (INCLUDING PLAYOFFS)

| Player             | Wins |
|--------------------|------|
| Tom Brady          | 32   |
| Peyton Manning     |      |
| Drew Brees         | 22   |
| Eli Manning        | 20   |
| Ben Roethlisberger | 19   |

# A WINNING COMPARISON

Tom Brady has won 30 postseason games in his career. Only four NFL franchises have won more playoff games in their history than Brady has in his career: New England (37), Pittsburgh (36), Dallas (35) and Green Bay (34).

## **RECORD AS A STARTER**

| Overall                | <b>Reg. Season</b> 217-63 | Playoffs<br>30-10 | <b>Total</b><br>247-73 |
|------------------------|---------------------------|-------------------|------------------------|
| Home:                  | 120-19                    | 20-3              | 140-22                 |
| Road:                  | 97-44                     | 10-7*             | 107-51                 |
| By Total Yardage       |                           |                   |                        |
| Less than 200:         | 40-18                     | 4-1               | 44-19                  |
| 200-299:               | 101-29                    | 14-5              | 115-34                 |
| 300 or more:           | 76-16                     | 12-4              | 88-20                  |
| Other Records          |                           |                   |                        |
| On Artificial Turf:    | 139-22                    | 18-6              | 157-28                 |
| Temp Below 40:         | 42-7                      | 16-2              | 58-9                   |
| Thanksgiving or later: | 78-22                     | 30-10             | 108-32                 |
| Leading at Halftime:   | 171-18                    | 21-4              | 192-22                 |
| Leading after 3 Qtrs:  | 184-10                    | 19-3              | 203-13                 |
| Overtime:              | 9-4                       | 3-0               | 12-4                   |
| Passer rating >100.0:  | 122-9                     | 15-1              | 137-10                 |

\*-Includes nine Super Bowls at neutral sites

#### LATE-GAME WINNER

Brady now has eight career games in which he threw a game-winning touchdown pass in the final minute of the game to turn a Patriots deficit into a Patriots win.

#### at Chicago\*

The Patriots trailed 30-25 when Brady threw a 20-vard touchdown to David Patten with 21 seconds left to give the Patriots a 33-30 win. \*Champaign. III.

**11/3/03** at Denver W **30-26** The Patriots trailed 26-23 when Brady threw an 18-yard touchdown to David Givens with 30 seconds left to give the Patriots a 30-26 win.

# **12/3/07 at Baltimore W 27-24** The Patriots trailed 24-20 when Brady threw an 8-yard touchdown to

Jabar Gaffney with 44 seconds left to give the Patriots a 27-24 win.

# **09/14/09 vs. Buffalo W 25-24** The Patriots trailed 24-19 when Brady threw a 16-yard touchdown to

Ben Watson with 50 seconds left to give the Patriots a 25-24 win.

#### vs. Dallas

The Patriots trailed 16-13 when Brady threw an 8-yard touchdown pass to Aaron Hernandez with 22 seconds left to give the Patriots a 20-16 win.

#### 10/13/13 vs. New Orleans

The Patriots trailed 27-23 when Brady threw a 17-yard touchdown pass to Kenbrell Thompkins with five seconds left to give the Patriots a 30-27 win.

#### vs. Cleveland

The Patriots trailed 26-21 when Brady threw a 1-yard touchdown pass to Danny Amendola with 31 seconds left to give the Patriots a 27-26 win.

#### vs. Houston

The Patriots trailed 33-28 and started a drive with 2:24 to play when Brady threw a 25-yard touchdown pass to WR Brandin Cooks with 23 seconds to play to give the Patriots the lead and then added a two-point play to Cooks for a 36-33 victory.

## STERLING CAREER RECORD

Tom Brady's career record is impressive no matter which division or conference foe he is facing:

| Record vs. | . AFC East  | 85-20 |
|------------|-------------|-------|
| Record vs. | rest of AFC | 76-28 |
| Record vs. | NFC         | 56-15 |

# WINNINGEST COACH/QB TANDEM

Bill Belichick and Tom Brady have the best winning percentage and most wins for a head coach/QB tandem since the 1970 merger.

#### WINNINGEST COACH/QB TANDEMS SINCE 1970 (REGULAR SEASON ONLY - BY WINNING PERCENTAGE)

| Quarterback/Head Coach    | Team | W   | L  | T | Pct. |
|---------------------------|------|-----|----|---|------|
| Tom Brady/Bill Belichick  | NE   | 217 | 63 | 0 | .775 |
| Peyton Manning/Tony Dungy | IND  | 85  | 27 | 0 | .759 |
| Ken Stabler/John Madden   | OAK  | 60  | 19 | 1 | .756 |

#### WINNINGEST COACH/QB TANDEMS SINCE 1970 (REGULAR SEASON ONLY - BY VICTORIES)

| Quarterback/Head Coach         | Team | W   | L  | <i>T</i> | Pct. |
|--------------------------------|------|-----|----|----------|------|
| Tom Brady/Bill Belichick       | NE   | 217 | 63 | 0        | .775 |
| Drew Brees/Sean Payton         | NO   | 123 | 74 | 0        | .624 |
| Dan Marino/Don Shula           | MIA  | 116 | 68 | 0        | .630 |
| Ben Roethlisberger/Mike Tomlin | PIT  | 115 | 60 | 1        | .656 |
| Terry Bradshaw/Chuck Noll      | PIT  | 107 | 51 | 0        | .677 |

#### MOST WINS BY A STARTING QB THROUGH 200 STARTS

Brady had 155 career regular-season wins in his first 200 regular-season starts (.775 win pct.). Peyton Manning is second with 136 victories in his first 200 starts.

| Tom Brady          | 155 |
|--------------------|-----|
| Peyton Manning     |     |
| Ben Roethlisberger |     |
| Dan Marino         |     |



#### NO PLACE LIKE HOME

Brady made his 100th career home start against Chicago on Oct. 26, 2014. The win over the Bears gave Brady an 87-13 home record in his first 100 home starts, the best in NFL history since the merger for a quarterback with at least 50 starts.

# BEST HOME REGULAR-SEASON STARTING RECORDS

| (MINIMUM 40 STARTS) |             |     |    |          |      |
|---------------------|-------------|-----|----|----------|------|
| Player              | Team        | W   | L  | <b>T</b> | PCT. |
| Tom Brady           | New England | 120 | 19 | 0        | .863 |
| Terry Bradshaw      | Pittsburgh  | 67  | 12 | 0        | .848 |
| Roger Staubach      | Dallas      | 49  | 10 | 0        | .831 |
| John Elway          | Denver      | 95  | 23 | 0        | .805 |
| Aaron Rodgers       | Green Bay   | 67  | 17 | 0        | .797 |
| Danny White         | Dallas      | 37  | 10 | 0        | .787 |
| Russell Wilson      | Seattle     | 48  | 14 | 0        | .774 |

# BEST HOME STARTING RECORDS (INCLUDING PLAYOFFS)

| Player         | Team        | W   | L  | PCT. |
|----------------|-------------|-----|----|------|
| Tom Brady      | New England | 140 | 22 | .864 |
| Terry Bradshaw | Pittsburgh  | 75  | 14 | .843 |
| John Elway     | Denver      | 104 | 25 | .806 |
| Roger Staubach | Dallas      | 54  | 13 | .806 |
| Russell Wilson | Seattle     | 53  | 14 | .791 |
| Danny White    | Dallas      | 41  | 11 | .789 |

# BEST HOME REGULAR-SEASON RECORD

| INTINST TOO STAKES |             |    |    |      |
|--------------------|-------------|----|----|------|
| Player             | Team        | W  | L  | PCT. |
| Tom Brady          | New England | 87 | 13 | .870 |
| Brett Favre        | Green Bay   | 82 | 18 | .820 |
| John Elway         | Denver      | 77 | 23 | .770 |

## **HOME FIELD ADVANTAGE I**

Brady won his 100th regular-season game at Gillette Stadium on Dec. 24, 2017, when the Patriots beat Buffalo, 37-16. He is the only NFL quarterback with 100 wins in a stadium. He now has 114 wins at Gillette Stadium. John Elway is second with 95 wins at Mile High Stadium.

## HOME FIELD ADVANTAGE II

Brady is 83-9 overall at home in the regular season since 2007. That is equal to or more than the win total that six teams have (home and away) combined during that span: Detroit (81), Tampa Bay (79), LA Rams (78), Oakland (76), Jacksonville (72) and Cleveland (61).

#### **HOME COOKIN**

Tom Brady is second behind Drew Brees for most career touchdown passes in a single stadium in NFL history.

| Player      | Team        | Stadium TD Po           | isses |
|-------------|-------------|-------------------------|-------|
| Drew Brees  | New Orleans | Mercedes-Benz Superdome | 265   |
| Tom Brady   | New England | Gillette Stadium        | 255   |
| Brett Favre | GB/MIN      | Lambeau Field           | 214   |

## **ROAD WINNER**

The win over Denver on Nov. 12, 2017 was Brady's 86th career road victory, passing Peyton Manning for the most in NFL history. Brady now has 97 career road wins.

# TOM TERRIFIC IN DECEMBER

Brady is 61-15 (.803) in December, the second-highest winning percentage in December among quarterbacks in the Super Bowl era with at least 20 starts. Roger Staubach is first (17-3, .850). Brady's 61 December wins are the most in NFL history, followed by the 52 by Brett Favre and the 49 by Peyton Manning. Additionally, Brady is 32-4 all-time in December at Gillette Stadium.

# **UNDEFEATED AGAINST 5**

Brady is undefeated against five teams – Atlanta (5-0), Chicago (5-0), Dallas (5-0), Minnesota (5-0), and Tampa Bay (4-0). Brady is most successful against Buffalo, with a 31-3 career record and the non-divisional team he has beaten the most is Indianapolis (11-3).

#### **BRADY BEATS BUFFALO**

Brady's 31 wins against Buffalo are most ever by a quarterback against a single team.

## MOST WINS BY A STARTING QUARTERBACK AGAINST AN OPPONENT (REGULAR SEASON ONLY)

| Tom Brady          | 31 wins against Buffalo    |
|--------------------|----------------------------|
|                    | 29 wins against N.Y. Jets  |
| Brett Favre        | 26 wins against Detroit    |
| Tom Brady          | 23 wins against Miami      |
| Brett Favre        | 23 wins against Chicago    |
| Ben Roethlisberger | 23 wins against Cincinnati |

## **MOST INTER-CONFERENCE WINS**

Tom Brady has the most wins in inter-conference games since 1970.

#### **MOST INTER-CONFERENCE WINS SINCE 1970**

| Tom Brady          | 56 |
|--------------------|----|
| Peyton Manning     | 46 |
| Brett Favre        | 43 |
| Ben Roethlisberger | 38 |
| Dan Marino         | 37 |

# **ALL-TIME LEADER IN TOTAL TDS**

Brady set the NFL record for all-time touchdown passes (including playoffs) with his three-touchdown performance at Miami (12/09/18). He is one of four quarterbacks with 500 career regular-season touchdown passes and has the most touchdown passes with one team.

# ALL-TIME TOUCHDOWN PASS LEADERS (INCLUDING PLAYOFFS) Total Regular

|                |              |                | 10141 | negulai |          |
|----------------|--------------|----------------|-------|---------|----------|
| Player         | Years        | Team(s)        | TD    | Season  | Playoffs |
| Tom Brady      | 2000-present | New England    | 609   | 536     | 73       |
| Peyton Manning | 1998-2015    | IND/DEN        | 579   | 539     | 40       |
| Drew Brees     | 2001-present | SD/NO          | 570   | 537     | 33       |
| Brett Favre    | 1991-2010    | ATL/GB/NYJ/MIN | 552   | 508     | 44       |

# MOST TOUCHDOWN PASSES WITH ONE TEAM (INCLUDING PLAYOFFS)

|     | regular                         |   |
|-----|---------------------------------|---|
| TD  | Season                          | Playoffs  |
| 609 | 536                             | 73  |
| 488 | 457                             | 31  |
| 481 | 442                             | 39  |
| 452 | 420                             | 32  |
| 428 | 399                             | 29  |
|     | <b>609</b><br>488<br>481<br>452 | 609     536       488     457       481     442       452     420 |

# MOST CAREER TOUCHDOWN PASSES (REGULAR SEASON ONLY)

| Peyton Manning | 539 |
|----------------|-----|
| Drew Brees     | 537 |
| Tom Brady      | 536 |
| Brett Favre    | 508 |
| Dan Marino     | 420 |

# **70,000 YARDS**

Tom Brady moved past Peyton Manning for second place all-time in the win vs. N.Y. Giants (10/10).



| Player           | Team(s)          | Passing Yards |
|------------------|------------------|---------------|
| 1. Drew Brees    | SD/NO            | 76,577        |
| 2. Tom Brady     | New England      | l73,951       |
| 3. Peyton Manni  | ng IND/DEN       | 71,940        |
| 4. Brett Favre   | GB/NYJ/MIN       | 71,838        |
| 5. Dan Marino    | Miami            | 61,361        |
| 6. Philip Rivers | SD/LAC           | 58,404        |
| 7. Ben Roethlisb | erger Pittsburgh | 56,545        |
| 8. Eli Manning   | N.Y. Giants      | 56,740        |
| 9. John Elway    | Denver           | 51,475        |
| 10. Matt Ryan    | Atlanta          | 50,279        |
|                  |                  |               |

WWW.PATRIOTS.COM 40 @PATRIOTS

## **FIRST IN PASSING YARDS**

Brady became the all-time NFL leader in total passing yards (regular season and playoffs) in the victory at the New York Jets on Nov. 25, 2018.

# NFL ALL-TIME LEADERS FOR PASSING YARDS (INCLUDING PLAYOFFS)

| Tom Brady      | 85.130 |
|----------------|--------|
| Drew Brees     |        |
| Peyton Manning | 79,279 |
| Brett Favre    |        |

# **FIRST IN TOTAL YARDS**

Brady sits first all-time in NFL history in the category of combined passing, rushing and receiving yards in the regular season and playoffs

# NFL ALL-TIME LEADERS FOR TOTAL YARDS (INCLUDING PLAYOFFS)

| Tom Brady      | 86,366 |
|----------------|--------|
| Drew Brees     | 82,208 |
| Peyton Manning | 79,978 |
| Brett Favre    | 79,602 |
| Dan Marino     | 65.953 |

#### SIXTH-HIGHEST QB RATING

Brady owns the fourth-highest QB rating in NFL history.

#### HIGHEST QB RATING IN NFL HISTORY

| Player         | Team(s)     | Years     | Rating |
|----------------|-------------|-----------|--------|
| Aaron Rodgers  | Green Bay   | 2005-19   | 103.0  |
| Russell Wilson | Seattle     | 2012-19   | 101.2  |
| Drew Brees     | SD/NO       | 2001-19   | 98.0   |
| Tony Romo      | Dallas      | 2004-16   | 97.1   |
| Kirk Cousins   | WAS/MIN     | 2012-19   | 97.1   |
| Tom Brady      | New England | 2000-19   | 97.0   |
| Steve Young    | TB/SF       | 1985-99   | 96.8   |
| Peyton Manning | IND/DEN     | 1998-2015 | 96.5   |

# **BRADY 300-YARD GAMES**

Brady has 92 NFL games with 300 or more yards passing and the Patriots are 76-16 in those games. He is the third player to reach 90 career 300-yard passing games.

## **NFL QUARTERBACK 300-YARD PASSING GAMES**

| Drew Brees     | 119 |
|----------------|-----|
| Peyton Manning | 93  |
| Tom Brady      | 92  |
| Philip Rivers  | 69  |
| Dan Marino     | 63  |
| Brett Favre    | 62  |

Brady had a career-best 11 300-yard games in 2011, tied for third-most in NFL history behind Drew Brees (13 in 2011) and Peyton Manning (12 in 2013).

## **SECOND IN COMPLETIONS**

Brady is second all-time with 6,320 pass completions.

# MOST PASS COMPLETIONS IN NFL HISTORY (REGULAR SEASON)

| Drew Brees     | 6,792 |
|----------------|-------|
| Tom Brady      | 6,320 |
| Brett Favre    | 6,300 |
| Peyton Manning | 6,125 |
| Dan Marino     | 4 967 |

# **FOUR 35-TD SEASONS**

Brady, who led the NFL with 36 touchdown passes in 2015, is one of four NFL quarterbacks with at least 35 touchdowns passes in four different seasons.

#### MOST 35+ TOUCHDOWNS SEASONS IN NFL HISTORY

| Tom Brady      | .4 (2007-50, 2010-36, 2011-39, 2015-36) |
|----------------|---|
| Peyton Manning | 4 (2004-49, 2012-37, 2013-55, 2014-39)  |
| Drew Brees     | 4 (2011-46, 2012-43, 2013-39, 2016-37)  |
| Aaron Rodgers  | 4 (2011-45, 2012-39, 2014-38, 2016-40). |
| Brett Favre    | 3 (1995-38, 1996-39, 1997-35)           |

# **SEVEN 30-TD SEASONS**

Brady has logged seven 30-touchdown seasons. The only other Patriots quarterback to have a 30-touchdown season is Vito "Babe" Parilli in 1964 when he led the AFL with 31. Brady is one of four quarterbacks in NFL history to have 30 or more touchdown passes in at least seven seasons and one of six quarterbacks in NFL history with three or more straight seasons with 30 or more touchdowns.

#### MOST SEASONS WITH 30+ TOUCHDOWN PASSES

| Player         | <b>30-TD Seasons</b> |
|----------------|----------------------|
| Drew Brees     | 10                   |
| Brett Favre    | 9                    |
| Peyton Manning | 9                    |
| Tom Brady      | 7                    |
| Aaron Rodgers  | 6                    |
| Philip Rivers  | 6                    |
| Dan Marino     | 4                    |
| Tony Romo      | 4                    |

# CONSECUTIVE 30 TOUCHDOWN SEASONS

| Player Consec   | :. 30-TD Seasons   |
|-----------------|--------------------|
| Drew Brees      | 9 (2008-16)        |
| Brett Favre     | 5 (1994-98)        |
| Peyton Manning. | 5 (2009-10, 12-14) |
| Tama Duades     | 2 (2040 42)        |
| iom Brady       | 3 (2010-12)        |
|                 |                    |
| Dan Marino      |                    |

# **ECLIPSING 3K**

Brady reached 3,000 passing yards for the 17th time in 2019.

## **MOST 3,000-YARD SEASONS**

| Brett Favre        | 18 |
|--------------------|----|
| Tom Brady          | 17 |
| Drew Brees         | 16 |
| Peyton Manning     | 16 |
| Eli Manning        | 14 |
| Philip Rivers      | 14 |
| Dan Marino         | 13 |
| Ben Roethlisberger | 13 |
|                    |    |

## 4,000-YARD SEASONS

Brady reached 4,000 yards passing for the 10th time in 2018.

## **ALL-TIME 4,000-YARD PASSING SEASONS**

| Peyton Manning | 14 |
|----------------|----|
| Drew Brees     | 12 |
| Tom Brady      | 10 |
| Philip Rivers  | 1C |
| Matt Ryan      | 9  |

# PATRIOTS TOP PASSING YARD SEASONS

| Player       | Year | Yards |
|--------------|------|-------|
| Tom Brady    | 2011 | 5,235 |
| Tom Brady    | 2012 | 4,827 |
| Tom Brady    |      |       |
| Tom Brady    |      |       |
| Tom Brady    |      |       |
| Drew Bledsoe |      |       |
| Tom Brady    | 2009 | 4.398 |
| Tom Brady    |      | ,     |
| Tom Brady    |      |       |
| Tom Brady    | 2005 | 4.110 |
| Tom Brady    |      |       |
| Drew Bledsoe |      |       |

# **A GOOD RATIO**

Brady ranks first in touchdown-to-interception ratio among quarter-backs with 400 career touchdown passes. He ranks third in TD-to-INT ratio overall, behind only Aaron Rodgers (4.40) and Russell Wilson (3.26).

# BRADY TOPS 400 CLUB IN TD/INT RATIO (NFL ALL-TIME RANK IN PARENTHESES)

| Player         | Touchdowns | Interceptions | Ratio     |
|----------------|------------|---------------|-----------|
| Tom Brady      | 536 (3)    | 178 (42T)     | 3.01 (3)  |
| Peyton Manning | 539 (1)    | 251 (9)       | 2.15 (9)  |
| Drew Brees     | 537 (2)    | 237 (15)      | 2.27 (4)  |
| Dan Marino     | 420 (5)    | 252 (8)       | 1.67 (26) |
| Brett Favre    | 508 (4)    | 336 (1)       | 1.51 (34) |

# **ELITE COMPANY**

Brady (280 regular-season starts and 40 playoff starts) and Pro Football Hall of Famer Jerry Rice (284 regular-season starts and 29 playoff starts) are the only NFL players with at least 200 regular-season starts and at least 25 playoff starts.

## **MOST STARTS UNDER ONE HC**

Brady made his 185th career regular-season start at Carolina on Nov. 18, 2013, all under Bill Belichick. It is the most starts by a quarterback under one head coach in NFL history. Brady passed Dan Marino, who had 184 career starts under Don Shula. Brady now has 280 career starts under Belichick.

## FRANCHISE ALL-TIME LEADING PASSER

|              |         | ATT   | COMP  | YDS    |
|--------------|---------|-------|-------|--------|
| Tom Brady    | 2000-19 | 9,897 | 6,320 | 73,951 |
| Drew Bledsoe | 1993-01 | 4,518 | 2,544 | 29,657 |
| Steve Grogan | 1975-90 | 3,593 | 1,879 | 26,886 |

## **MOST GAMES & STARTS IN PATRIOTS HISTORY**

In a win over the New York Jets on Oct. 16, 2014, Brady joined Bruce Armstrong and Julius Adams as the third player in franchise history to play in 200 regular-season games for the Patriots. Brady then passed Bruce Armstrong in a win at Dallas (10/11/15) with his 213th game played in a Patriots uniform. Stephen Gostkowski has also crossed the 200-game threshold, appearing in 204 games as a Patriot.

| Player             | Games |
|--------------------|-------|
| Tom Brady          | 282   |
| Bruce Armstrong    | 212   |
| Julius Adams       | 206   |
| Stephen Gostkowski | 204   |

# **SECOND-MOST STARTS AT QB**

Brady passed Peyton Manning in 2018 for the second-most starts among all NFL quarterbacks.

# MOST STARTS BY AN NFL QUARTERBACK

| Player             | Team(s)            | Starts |
|--------------------|--------------------|--------|
| Brett Favre        | GB/NYJ/MIN         | 298    |
| Tom Brady          | New England        | 280    |
| Drew Brees         | SD/NO              | 271    |
| Peyton Manning     | IND/DEN            | 265    |
| Dan Marino         | Miami              | 240    |
| Fran Tarkenton     | MIN/NYG            | 239    |
| Eli Manning        | N.Y. Giants        | 233    |
| John Elway         | Denver             | 231    |
| Philip Rivers      | LA Chargers        | 221    |
| Ben Roethlisberger | Pittsburgh         | 216    |
| Vinny Testaverde   | TB/CLE/BAL/DAL/CAR | 214    |
| Warren Moon        | HOU/MIN/SEA/KC     | 203    |

#### **300 CLUB**

Brady played in his 300th game overall vs. Tennessee (11/11/18), joining Brett Favre (326) as the only other quarterback to appear in 300 career games.

# MOST GAMES PLAYED BY AN NFL QUARTERBACK (INCLUDING PLAYOFFS)

| Player         | Team(s)     | Games |
|----------------|-------------|-------|
| Brett Favre    | GB/NYJ/MIN  | 326   |
| Tom Brady      | New England | 322   |
| Pevton Manning | IND/DEN     | 293   |
| ,              | SD/NO       |       |

# **PLAYER OF THE WEEK HONORS**

Brady has earned an NFL-record 30 Player of the Week honors over the course of his career. He has won at least three POW awards in one season five times (2007, 09, 11, 12 and 17). Brady has also been named Offensive Player of the Month 10 times, also the most in NFL history. Peyton Manning is second with eight.

#### **CAREER PLAYER OF THE WEEK AWARDS**

| Player         | Years     | Team(s)     | <b>POW Awards</b> |
|----------------|-----------|-------------|-------------------|
| Tom Brady      | 2000-18   | New England | 30                |
| Peyton Manning | 1998-2015 | IND/DEN     | 27                |
| Dan Marino     | 1983-1999 | Miami       | 18                |
| Brett Favre    | 1991-2010 | GB/NYJ/MIN  | 16                |
| John Elway     | 1983-1998 | Denver      | 15                |

## **6 TD PERFORMANCES**

Brady has thrown six touchdown passes in a game twice, one of nine NFL players to have done so. Brady threw six touchdowns at Miami (10/21/07) and vs. Tennessee (10/18/09).

# **NFL PLAYERS WITH AT LEAST TWO 6+TD GAMES**

| Player             | Team(s)             | 6+ TD Games                     |
|--------------------|---------------------|---------------------------------|
| Peyton Manning     | IND/DEN             | 3 (one 7-TD and two 6-TD games) |
| George Blanda      | Houston             | two 7-TD games                  |
| Y.A. Tittle        | N.Y. Giants         | 2 (one 7-TD and one 6-TD game)  |
| Drew Brees         | New Orleans         | 2 (one 7-TD and one 6-TD game)  |
| Tom Brady          | New England         | 2                               |
| Charley Johnson    | St. Louis Cardinals | 2                               |
| Ben Roethlisberger | Pittsburgh          | 2                               |
| Aaron Rodgers      | Green Bay           | 2                               |
| Patrick Mahomes    | Kansas City         | 2                               |

## **MOST 5-TD PERFORMANCES**

Tom Brady is tied for third in NFL history with six games of five or more touchdown passes.

## MOST CAREER GAMES WITH FIVE TOUCHDOWN PASSES

| Player             | Team(s)     | 5-TD Games |
|--------------------|-------------|------------|
| Drew Brees         | SD/NO       | 11         |
| Peyton Manning     | IND/DEN     | 9          |
| Tom Brady          | New England | d6         |
| Dan Marino         | Miami       | 6          |
| Ben Roethlisberger | Pittshurah  | 6          |

## FINDING THE OPEN RECEIVER

Tom Brady completed a pass to 10 different receivers in the win at Philadelphia (11/17). It marked the 11th time that he has done so in a game. He has now completed a pass to 17 different receivers in 2019, the most in a single season in his career. He completed a pass to 16 different receivers in 2003 and 2005.

#### **29 CAREER 4-TD GAMES**

Brady has thrown four or more touchdowns 29 times - 23 four-touchdown games, four five-touchdown games and two six-touchdown games. The Patriots are 28-1 when Brady throws four or more touchdown passes.

# MOST GAMES WITH 4+ TOUCHDOWN PASSES

| Player         | Team(s)                          | 4+ TD Games |
|----------------|----------------------------------|-------------|
| Peyton Manning | IND/DEN                          | 35          |
| Drew Brees     | SD/NO                            | 35          |
| Taran Davida   |                                  |             |
| iom Brady      | New England                      |             |
|                | <b>New England</b><br>GB/NYJ/MIN |             |

#### **MOST GAMES WITH 4+ TDS AND NO INTERCEPTIONS**

| Player     | Team(s)     | Games |
|------------|-------------|-------|
| Drew Brees | SD/NO       | 24    |
| Tom Brady  | New England | 23    |
|            | IND/DEN     |       |
|            | Green Bav   |       |

## **300 YARDS, 4 TDS & 0 INTS**

Brady had his 15th NFL game with 300 yards, four touchdowns and no interceptions vs. Houston (09/24/17), second in NFL history to the 21 such games by Drew Brees.

#### 3 TD & 0 INTS

Brady has 58 games with at least three touchdowns and no interceptions. The Patriots are 55-3 (.948) in such games.

# MOST GAMES WITH THREE TDS & ZERO INTS IN NFL HISTORY

| Player Tom Brady | Games with 3+ TD/0 INT58 |
|------------------|--------------------------|
|                  | 51                       |
|                  | 50                       |

# **AIRING IT OUT**

## BEST NFL RECORDS FOR A QB WITH 50 OR MORE PASS ATTEMPTS (INCLUDING PLAYOFFS)

| Player         | Team(s)     | Record                                    |
|----------------|-------------|---|
| Tom Brady      | New England | <b>Record</b><br>19-9 (6-2 in postseason) |
| Dan Marino     | Miami       | 5-11                                      |
| Drew Brees     | SD/NO       | 4-15                                      |
| Peyton Manning | IND/DEN     | 4-13                                      |

# **SECOND FOR ATTEMPTS BETWEEN INTS**

Brady attempted 358 consecutive regular-season passes without an interception, a streak spanning from Oct. 17, 2010-Sept. 11, 2011. Brady eclipsed Bernie Kosar's record, on Dec. 26, 2010, at Buffalo. The record was broken by Aaron Rodgers in 2018.

# MOST CONSECUTIVE PASS ATTEMPTS WITHOUT AN INTERCEPTION

| Player        | Team        | Season(s) | Att |
|---------------|-------------|-----------|-----|
| Aaron Rodgers | Green Bay   | 2018      | 402 |
| Tom Brady     | New England | 2010-11   | 358 |
| Alex Smith    | Kansas Čity | 2015      | 312 |
| Bernie Kosar  | Cleveland   | 1990-91   | 308 |
| Drew Brees    | New Orleans | 2015-16   | 305 |

# **TOWERING TD PASSES**

Brady has thrown 44 touchdown passes of 50-plus yards, tied for fourth-most in NFL history.

# MOST TD PASSES OF 50-PLUS YARDS

| Player         | Team(s)     | 50+ Yard TD Passes |
|----------------|-------------|--------------------|
| Johnny Unitas  | Baltimore   | 51                 |
|                |             | 46                 |
| Peyton Manning | IND/DEN     | 46                 |
| Tom Brady      | New England | 44                 |
|                |             | 44                 |
|                |             |                    |
| Drew Brees     | SD/NO       | 43                 |
|                |             | 43                 |

# **75 DIFFERENT TARGETS**

In a 2018 win over Indianapolis (10/4/18), Brady moved past Vinny Testaverde for the most TD targets by a quarterback in NFL history and now has 75 different TD targets.

# MOST TOUCHDOWN TARGETS BY AN NFL QUARTERBACK

| Quarterback Tom Brady | <b>Team(s)</b><br>New England |    |
|-----------------------|-------------------------------|----|
|                       | TB/CLE/BAL/DAL/CAR            |    |
|                       | SF/DEN/TB/KC/ATL              |    |
| Brett Favre           | GR/NYI/MIN                    | 61 |

# **40 YEAR-OLD QBS IN REGULAR SEASON**

Brady is one of 14 quarterbacks since the 1970 merger to start an NFL game past the age of 40. The oldest player to attempt a pass in a game was George Blanda at age 48 as a member of the Oakland Raiders in the final game of his career on Dec. 21, 1975. Blanda finished with one completion on three attempts for 11 yards. Brady is the fourth Patriots player to play at 40 or older, joining Doug Flutie (43 in 2005), Vinny Testaverde (43 in 2006) and Junior Seau (40 in 2009).

#### **40 YEAR OLDS TO START AT QB SINCE 1970**

| Player/Team          | Age at Last Start | <b>Date of Last Start</b> |
|----------------------|-------------------|---------------------------|
| Steve DeBerg/ATL     | 44 years, 9 mos.  | 10/25/1998 at NYJ         |
| Warren Moon/KC       | 44 years, 0 mos.  | 11/26/2000 at SD          |
| Vinny Testaverde/CAR | 44 years, 0 mos.  | 12/9/2007 at JAX          |
| Tom Brady/NE         | 42 years, 4 mos.  | 12/08/2019 vs. KC         |
| Doug Flutie/SD       | 42 years, 2 mos.  | 01/02/2005 vs. KC         |
| Earl Morrall/MIA     | 41 years, 6 mos.  | 12/01/1975 vs. NE         |
| Brett Favre/MIN      | 41 years, 2 mos.  | 12/20/2010 vs. CHI        |
| Drew Brees/NO        | 40 years, 10 mos. | 12/08/2019 vs. SF         |
| Len Dawson/KC        | 40 years, 5 mos.  | 12/07/1975 vs. SD         |
| Vince Evans/OAK      | 40 years, 5 mos.  | 12/03/1995 vs. KC         |
| Johnny Unitas/SD     | 40 years, 5 mos.  | 10/07/1973 at PIT         |
| Matt Hasselbeck/IND  | 40 years, 3 mos.  | 12/27/2015 at MIA         |
| Sonny Jurgensen/WAS  | 40 years, 3 mos.  | 12/15/1974 vs. CHI        |
| Brad Johnson/DAL     | 40 years, 1 mos.  | 11/02/2008 at NYG         |

# STARTING QUARTERBACKS AT AGE 40-OR-OLDER NFL HISTORY

| Player           | W-L   | TD-INT | Rating |
|------------------|-------|--------|--------|
| Tom Brady        | 34-11 | 80-26  | 95.9   |
| Brett Favre      | 13-12 | 36-25  | 90.2   |
| Warren Moon      | 11-14 | 37-25  | 80.4   |
| Vinny Testaverde | 8-17  | 24-32  | 72.3   |
| Matt Hasselbeck  | 5-3   | 9-5    | 84.0   |
| Drew Brees       | 5-3   | 17-4   | 109.5  |
| Doug Flutie      | 3-3   | 10-4   | 80.4   |
| Sonny Jurgensen  | 3-1   | 11-5   | 94.5   |
| Charlie Conerly  | 2-1   | 7-6    | 61.8   |
| Earl Morrall     | 2-0   | 6-6    | 74.2   |
| Len Dawson       | 1-4   | 5-4    | 90.0   |
| Vince Evans      | 1-2   | 6-8    | 71.5   |
| Brad Johnson     | 1-2   | 2-5    | 50.5   |
| Johnny Unitas    | 1-3   | 3-7    | 40.0   |
| Steve DeBerg     | 0-1   | 3-1    | 80.4   |

Brady led the Patriots to their ninth win of the season in the victory over Miami on Nov. 26, 2017, the most ever by a 40-year-old quarterback in the Super Bowl era. He had 11 wins in 2019. Brady has the most TDs in a season by a 40-year-old QB with 32 in 2017 and 29 in 2018. Brady also led the NFL with 4,577 yards passing in 2017 to become the oldest quarterback to lead the NFL in passing.

## **MOST PASSING YARDS BY A PLAYER AT AGE 40**

| Player           | Year | Yards |
|------------------|------|-------|
| Tom Brady        | 2017 | 4,577 |
| Tom Brady        |      |       |
| Warren Moon      |      |       |
| Vinny Testaverde | 2004 | 3,532 |
| Tom Brady        | 2019 | 3,437 |

#### STATS BY AGE

In 20's: 96 GP, 70-24, 61.9 comp %, 21,564 yards, 147 TDs, 78 INT, 1.88 TD/INT ratio In 30's: 141 GP, 113-28, 64.9 comp %, 40,018 yards, 309 TDs, 74 INT, 4.18 TD/INT ratio In 40's: 44 GP, 34-11, 64.3 comp %, 12,369 yards, 80 TDs, 26 INT, 3.07 TD/INT ratio

## **MISTAKE-FREE FOOTBALL**

Brady set an NFL record from 2010-11 with 11 consecutive starts without throwing an interception. He went 358 consecutive pass attempts without throwing a pick.

#### BRADY'S MOST CONSECUTIVE STARTS WITHOUT AN INT.

| Player    | Consec. Starts Without an INT | Dates             |
|-----------|-------------------------------|-------------------|
| Tom Brady | 11                            | 10/24/10-01/02/11 |
| Tom Brady | 6                             | 12/18/16-10/05/17 |

# BRADY'S CONSECUTIVE PASSES WITHOUT AN INTERCEPTION

| Player    | Consec. Passes Without an INT | Dates             |
|-----------|-------------------------------|-------------------|
| Tom Brady | 358                           | 10/17/10-09/12/11 |
| Tom Brady | 264                           | 12/12/16-10/05/17 |
| Tom Brady | 201                           | 10/14/12-12/02/12 |
| Tom Brady | 196                           | 12/21/14-10/18/15 |
| Tom Brady | 190                           | 09/16/12-10/14/12 |

# **ANOTHER MILESTONE FOR BRADY**

Brady reached 1,000 yards rushing in his 265th game vs. Minnesota on Dec. 2, 2018, the most games in NFL history that it has taken a player to reach the milestone. Before Brady, Y.A. Tittle held the record with 1,000 yards rushing in his 161st NFL game. Tittle finished his NFL career with 999 yards rushing.

#### PATRIOTS QB LEADING RUSHERS

| Steve Grogan | 2,176 |
|--------------|-------|
| Tom Brady    | 1,035 |
| Babe Parilli | 949   |

# THE BRADY SIX

Brady was the seventh quarterback selected in the 2000 NFL Draft.

#### **QUARTERBACKS TAKEN IN THE 2000 NFL DRAFT**

| Rd | Pick | Player            | Taken By      |
|----|------|-------------------|---------------|
| 1  | 18   | Chad Pennington   | N.Y. Jets     |
| 3  | 65   | Giovanni Carmazzi | San Francisco |
| 3  | 75   | Chris Redman      | Baltimore     |
| 5  | 163  | Tee Martin        | Pittsburgh    |
| 6  | 168  | Marc Bulger       | New Orleans   |
| 6  | 183  | Spergon Wynn      | Cleveland     |
| 6  | 199  | Tom Brady         | New England   |

# **BRADY SINGLE-SEASON NOTES**

## **BRADY HAD LOW INT PCT.**

Brady threw two interceptions in 432 pass attempts in 2016 for an interception rate of 0.46, fifth-best in a single season. QB Brian Hoyer set the NFL record in 2016 with Chicago by attempting 200 passes without an interception.

# NFL INTERCEPTION PERCENTAGE (MINIMUM 150 ATTEMPTS)

| Player        | Team         | Year | ATT-INT | Int. Pct. |  |
|---------------|--------------|------|---------|-----------|--|
| Brian Hoyer   | Chicago      | 2016 | 200-0   | 0.00      |  |
| Aaron Rodgers | Green Bay    | 2018 | 597-2   | 0.30      |  |
| Damon Huard   | Kansas City  | 2006 | 244-1   | 0.41      |  |
| Josh McCown   | Chicago      | 2013 | 224-1   | 0.45      |  |
| Tom Brady     | New England  | 2016 | 432-2   | 0.46      |  |
| David Garrard | Jacksonville | 2005 | 168-1   | 0.60      |  |
| Nick Foles    | Philadelphia | 2013 | 317-2   | 0.63      |  |
| Joe Ferguson  | Buffalo      | 1976 | 151-1   | 0.66      |  |
| Sam Bradford  | Minnesota    | 2016 | 519-4   | 0.77      |  |
| Tom Brady     | New England  | 2010 | 492-4   | 0.81      |  |
| Dak Prescott  | Dallas       | 2016 | 459-4   | 0.87      |  |
| Steve DeBerg  | Kansas City  | 1990 | 444-4   | 0.90      |  |
| Sam Bradford  | Minnesota    | 2016 | 552-5   | 0.90      |  |
|               |              |      |         |           |  |

#### **50 TD PASSES**

Brady threw a then NFL-record 50 touchdown passes in 2007.

# QUARTERBACKS WITH 45 OR MORE TOUCHDOWN PASSES IN A SEASON

| Player          | Team         | Year | TD Passes |
|-----------------|--------------|------|-----------|
| Peyton Manning  | Denver       | 2013 | 55        |
| Patrick Mahomes | Kansas City  | 2018 | 50        |
| Tom Brady       | New England  | 2007 | 50        |
| Peyton Manning  | Indianapolis | 2004 | 49        |
| Dan Marino      | Miami        | 1984 | 48        |
| Drew Brees      | New Orleans  | 2011 | 46        |
| Aaron Rodgers   | Green Bay    | 2011 | 45        |

#### SINGLE SEASON PASSING LEADERS

Brady owns 10 of the 12 4,000-yard passing seasons in Patriots history.

## PATRIOTS TOP PASSING YARDS/SEASON

| Player       | <i>Year</i> | Yards |
|--------------|-------------|-------|
| Tom Brady    | 2011        | 5,235 |
| Tom Brady    | 2012        | 4,827 |
| Tom Brady    | 2007        | 4,806 |
| Tom Brady    | 2015        | 4,770 |
| Tom Brady    |             |       |
| Drew Bledsoe |             |       |
| Tom Brady    | 2009        | 4,398 |
| Tom Brady    | 2018        | 4,355 |
| Tom Brady    | 2013        | 4,343 |
| Tom Brady    | 2005        | 4,110 |
| Tom Brady    | 2014        | 4.109 |
| Drew Bledsoe |             |       |
|              |             |       |

#### **PASSING-YARD PACE**

Brady owns one of the 11 5,000-yard passing seasons in NFL history.

## MOST PASSING YARDS IN A SEASON

| Player             | Team        | Year | Yards |
|--------------------|-------------|------|-------|
| Peyton Manning     | Denver      | 2013 | 5,477 |
| Drew Brees         | New Orleans | 2011 | 5,476 |
| Tom Brady          | New England | 2011 | 5,235 |
| Drew Brees         | New Orleans | 2016 | 5,208 |
| Drew Brees         | New Orleans | 2012 | 5,177 |
| Drew Brees         | New Orleans | 2013 | 5,162 |
| Ben Roethlisberger | Pittsburgh  | 2018 | 5,129 |
| Patrick Mahomes    | Kansas City | 2018 | 5,097 |
| Dan Marino         | Miami       | 1984 | 5,084 |
| Drew Brees         | New Orleans | 2008 | 5,069 |
| Matthew Stafford   | Detroit     | 2011 | 5,038 |

#### **CAREER HIGH COMPLETIONS**

Brady threw for a career-high 402 completions in 2015. His previous best was 401 completions in 2011 and 2012. Brady (3) joined Drew Brees (9), Matt Ryan (5) and Peyton Manning (3) for the most seasons with 400 completions.

#### **BEST TD/INT RATIO IN NFL HISTORY**

Brady threw 28 touchdown passes and just two interceptions in 2016 for an NFL-best single-season TD/INT ratio of 14.0.

# BEST SINGLE-SEASON TD/INT RATIO IN NFL HISTORY (MINIMUM OF 20 TD PASSES)

| Player        | Team         | Year | TD/INT | Ratio |
|---------------|--------------|------|--------|-------|
| Tom Brady     | New England  | 2016 | 28/2   | 14.00 |
| Nick Foles    | Philadelphia | 2013 | 27/2   | 13.50 |
| Aaron Rodgers | Green Bay    | 2018 | 25/2   | 12.50 |
| Tom Brady     | New England  | 2010 | 36/4   | 9.00  |
| Aaron Rodgers | Green Bay    | 2014 | 38/5   | 7.60  |
| Aaron Rodgers | Green Bay    | 2011 | 45/6   | 7.50  |
| Tom Brady     | New England  | 2007 | 50/8   | 6.25  |

# **BRADY SINGLE GAME NOTES**

#### 300 IN A HALF

Brady had his fifth 300-yard half and his second 300-yard first half after throwing for 302 yards in the first half at New Orleans (09/17/17).

| Yards | Game                         | Half     |
|-------|------------------------------|----------|
| 367   | vs. San Francisco (12-16-12) | 2nd half |
| 345   | vs. Tennessee (10-18-09)     | 1st half |
| 323   | vs. Cleveland (12-08-13)     | 2nd half |
| 306   | at Miami (9-12-11)           | 2nd half |
| 302   | at New Orleans (9-17-17)     | 1st half |

#### **SINGLE-GAME RECORDS**

Tom Brady owns the top-five single-game passing yardage performances in New England Patriots history.

## MOST PASSING YARDS IN A GAME IN PATRIOTS HISTORY

| Player       | Date     | Орр | Att | Cmp | Yds | TD | Int |
|--------------|----------|-----|-----|-----|-----|----|-----|
| Tom Brady    | 09/12/11 | MIA | 48  | 32  | 517 | 4  | 1   |
| Tom Brady    | 09/20/15 | BUF | 59  | 38  | 466 | 3  | 0   |
| Tom Brady    | 09/17/17 | NO  | 39  | 30  | 447 | 3  | 0   |
| Tom Brady    | 12/16/12 | SF  | 65  | 36  | 443 | 1  | 2   |
| Tom Brady    | 11/03/13 | PIT | 33  | 23  | 432 | 4  | 0   |
| Drew Bledsoe | 11/13/94 | MIN | 70  | 45  | 426 | 3  | 0   |
| Drew Bledsoe | 11/23/98 | MIA | 54  | 28  | 423 | 2  | 2   |
| Tom Brady    | 09/18/11 | SD  | 40  | 31  | 423 | 3  | 0   |

#### **SPREADING THE WEALTH**

Brady has completed passes to 10 different receivers 11 times in his career, most recently in a win at Philadelphia (11/17/19).

#### **BRADY HANGS 50**

Brady and the Patriots knocked off Jacksonville, 51-17, on Sept. 27, 2015, the eighth time New England has scored at least 50 points in a game started by Brady and the most by a quarterback in NFL history. Pro Football Hall of Famer Len Dawson (6) is second. Brady's eight 50-point games are more than 20 current teams have in their entire franchise history.

| Date     | Opponent           | Score |
|----------|--------------------|-------|
| 10/28/07 | vs. Washington     | 52-7  |
| 11/18/07 | at Buffalo         | 56-10 |
| 10/18/09 | vs. Tennessee      | 59-0  |
| 09/30/12 | at Buffalo         | 52-28 |
| 11/18/12 | vs. Indianapolis . | 59-24 |
| 11/03/13 | vs. Pittsburgh     | 55-31 |
| 10/26/14 | vs. Chicago        | 51-23 |
| 09/27/15 | vs. Jacksonville   | 51-17 |

#### BRADY THE PASS CATCHER

Brady caught a 6-yard pass from WR Julian Edelman vs. Tennessee (11/11/18), joining WR Jerry Rice as the only player 41 years and older in NFL history with a reception.

## **50-YARD DOUBLE DOWN**

Brady has thrown at least two 50-yard passes in the same game 12 times in his career. His career best came in 2009 with three 50-yard strikes in one game.

# BRADY'S GAMES WITH AT LEAST TWO 50-YARD PASSES

#### 10/9/05 @ ATLANTA

55t (3Q) Bethel Johnson 51 (1Q) Deion Branch

#### 1/14/06 @ DENVER AFC DIVISIONAL PLAYOFF ROUND

73 (4Q) Deion Branch 51 (2Q) Andre' Davis

# 12/31/06 @ TENNESSEE

62t (3Q) Reche Caldwell 52 (1Q) Corey Dillon

#### 12/9/07 VS. PITTSBURGH

63t (2Q) Randy Moss 56t (3Q) Jabar Gaffney >flea-flicker w/R. Moss

#### 11/15/09 @ INDIANAPOLIS

63t (2Q) Randy Moss 55 (1Q) Randy Moss

# 12/06/09 @ MIAMI

58t (1Q) Randy Moss 58 (2Q) Wes Welker 81t (3Q) Sam Aiken

#### 11/22/12 @ NY JETS

83t (2Q) Shane Vereen 56t (2Q) Julian Edelman

## 11/03/13 VS. PITTSBURGH

57 (2Q) Danny Amendola 81t (4Q) Aaron Dobson

# 11/15/15 @ NEW YORK GIANTS

76t (4Q) Rob Gronkowski 54 (4Q) Brandon LaFell

#### 10/30/16 @ BUFFALO

53t (1Q) Chris Hogan 53t (2Q) Rob Gronkowski

# 12/04/16 VS. BALTIMORE

61 (2Q) James White 79t (4Q) Chris Hogan

#### 11/19/17 @ OAKLAND

52 (2Q) Brandin Cooks 64t (3Q) Brandin Cooks



## **TOPS IN POSTSEASON STATS LISTS**

Tom Brady owns many NFL postseason records, including touchdowns passes (73), passing yards (11,179), completions (1,005), wins (30) and 300-yard games (16).

#### **NFL ALL-TIME LEADERS: POSTSEASON TOUCHDOWN PASSES**

| Player         | Team(s)     | TDs |
|----------------|-------------|-----|
| Tom Brady      | New England | 73  |
| Joe Montana    | SF/KC       | 45  |
| Brett Favre    | GB/MIN      | 44  |
| Peyton Manning | IND/DEN     | 40  |
| Aaron Rodgers  | Green Bay   | 36  |
| Drew Brees     | SD/NO       | 33  |
| Dan Marino     | Miami       | 32  |

#### NFL ALL-TIME LEADERS: POSTSEASON TD PASSES, SINGLE GAME

| Player          | Team | Game                           | <b>TD</b> s |
|-----------------|------|--------------------------------|-------------|
| Tom Brady       | . NE | AFC-D: NE vs. DEN (01/14/12)   | 6           |
| Daryle Lamonica | OAK  | AFC-D: OAK vs. HOU (12/21/69). | 6           |
| Steve Young     | SF   | SB: SF vs. SD (01/30/95)       | 6           |

#### NFL ALL-TIME LEADERS: POSTSEASON COMP. PCT., SINGLE GAME

| Player      | Team | Game                         | Comp PCT.    |
|-------------|------|------------------------------|--------------|
| Tom Brady   | NE   | AFC-D: NE vs. JAX (01/12/08) | 92.9 (26-28) |
| Phil Simms  | NYG  | SB: NYG vs. DEN, (01/26/87)  | 88.0 (22-25) |
| Kurt Warner | ARZ  | NFC-WC: ARI vs. (02/01/09)   | 87.9 (29-33) |

## **NFL ALL-TIME LEADERS: POSTSEASON PASSING YARDS**

| Player             | Team(s)     | YDs    |
|--------------------|-------------|--------|
| Tom Brady          | New England | 11,179 |
| Peyton Manning     | IND/DEN     | 7,339  |
| Brett Favre        | GB/MIN      | 5,855  |
| Joe Montana        | SF/KC       | 5,772  |
| Ben Roethlisberger | Pittsburgh  | 5,256  |

## **NFL ALL-TIME LEADERS: POSTSEASON COMPLETIONS**

| Player         | Team(s)      | Completions |
|----------------|--------------|-------------|
| Tom Brady      | New England. | 1,005       |
| Peyton Manning | IND/DEN      | 649         |
| Brett Favre    | GB/MIN       | 481         |
| Joe Montana    | SF/KC        | 460         |

# MOST 300-YARD PASSING GAMES, POSTSEASON HISTORY

| Player            | Team(s)      | 300-Yd Games |
|-------------------|--------------|--------------|
| Tom Brady         | New England  | l16          |
| Peyton Manning    | IND/DEN      | 9            |
| Drew Brees        | SD/NO        | 8            |
| Aaron Rodgers     | Green Bay    | 6            |
| Joe Montana       | SF/KC        | 6            |
| Kurt Warner       | STL/ARZ      | 6            |
| Dan Fouts         | San Diego    | 5            |
| Ben Roethlisberge | r Pittsburgh | 5            |

# NFL ALL-TIME LEADERS: POSTSEASON TD PASSES, CONSECUTIVE GAMES

| Player      | Team(s)     | Games            |
|-------------|-------------|------------------|
| Brett Favre | GB/MIN      | 20 (1995-2009)   |
| Tom Brady   | New England | 18 (2001-11)     |
| Drew Brees  | SD/NO 1     | 5 (2005-present) |

#### **QBS WITH MORE THAN THREE SUPER BOWL VICTORIES**

| Player         | Team          | Wins |
|----------------|---------------|------|
| Tom Brady      | New England   | 6    |
| Terry Bradshaw | Pittsburgh    | 4    |
| Joe Montana    | San Francisco | 4    |

#### PLAYERS WITH MULTIPLE SUPER BOWL MVP AWARDS

| Player         | Team          | <b>MVP</b> s |
|----------------|---------------|--------------|
| Tom Brady      | New England   | 4            |
| Joe Montana    | San Francisco | 3            |
| Terry Bradshaw | Pittsburgh    | 2            |
| Bart Starr     | Green Bay     | 2            |
| Eli Manning    | N.Y. Giants   | 2            |

#### **BRADY HAS MOST PLAYOFF WINS**

Tom Brady is the winningest quarterback in NFL playoff history among signal callers who have made at least 10 starts. For perspective, Pittsburgh (36), Dallas (35), Green Bay (34) and San Fransisco (31), are the only other NFL teams that have more playoff wins than Brady in their franchises' histories.

#### MOST PLAYOFF WINS BY STARTING QB IN NFL HISTORY

| <i>Player</i><br>Tom Brady | <i>Team(s)</i><br>New England | <b>Playoff Wins</b><br>30 |
|----------------------------|-------------------------------|---------------------------|
|                            | SF/KC                         |                           |
| Terry Bradshaw             | Pittsburgh                    | 14                        |
|                            | Denver                        |                           |
|                            | IND/DEN                       |                           |

# HIGHEST PLAYOFF WIN PCT. BY STARTING QB IN NFL HISTORY (MINIMUM 10 STARTS)

| Player         | Team(s)          | W  | L  | PCT. |
|----------------|------------------|----|----|------|
| Bart Starr     | Green Bay        | 9  | 1  | .900 |
| Jim Plunkett   | OAK/L.A. Raiders | 8  | 2  | .800 |
| Tom Brady      | New England      | 30 | 10 | .750 |
| Terry Bradshaw | Pittsburgh       | 14 | 5  | .737 |
| Troy Aikman    | Dallas           | 11 | 4  | .733 |
| Joe Montana    | SF/KC            | 16 | 7  | .696 |
| Kurt Warner    | STL/ARZ          | 9  | 4  | .692 |
|                |                  |    |    |      |

#### MOST PLAYOFF STARTS BY A QUARTERBACK IN NFL HISTORY

| Player              | Team(s)     | Starts |
|---------------------|-------------|--------|
| Tom Brady           | New England | 40     |
| Peyton Manning      | IND/DEN     | 27     |
| Brett Favre         | GB/MIN      | 24     |
| Joe Montana         | SF/KC       | 23     |
| John Elway          | Denver      | 21     |
| Ben Roethlisberger. | Pittsburgh  | 21     |

# **BRADY IN THE SUPER BOWL**

Brady is the all-time leader in Super Bowl passing yards (2,576), completions (256), pass attempts (392) and touchdowns (18). Brady's start in Super Bowl LIII was his NFL-record ninth Super Bowl start, the most among all NFL players.

#### SUPER BOWL PASSING YARDS

| Player         | ATT | CMP | Yards |
|----------------|-----|-----|-------|
| Tom Brady      | 392 | 256 | 2,838 |
| Kurt Warner    | 132 | 83  | 1,156 |
| Joe Montana    | 122 | 83  | 1,142 |
| John Elway     | 152 | 76  | 1,128 |
| Peyton Manning | 155 | 103 | 1,001 |
| Terry Bradshaw | 84  | 49  | 932   |

#### **SUPER BOWL PASSING TOUCHDOWNS**

| Player         |   | <b>TD</b> s |
|----------------|---|-------------|
| Tom Brady      | 9 | 18          |
| Joe Montana    | 4 | 11          |
| Terry Bradshaw | 4 | 9           |
|                | 4 |             |
|                | 3 |             |
| Steve Young    | 2 | 6           |

#### SUPER BOWL STARTS BY A QUARTERBACK

| <b>Starting QB</b><br>Tom Brady | <i>Team(s)</i><br>NE | <b>Starts</b><br>9 | Appearances<br>XXXVI, XXXVIII, XXXIX, XLII,<br>XLVI, XLIX, LI, LII, LIII |
|---------------------------------|----------------------|--------------------|--|
| John Elway                      | DEN                  | 5                  | XXI, XXII, XXIV, XXXII, XXXIII   |
| Terry Bradshaw                  | PIT                  | 4                  | IX, X, XIII, XIV   |
| Jim Kelly                       | BUF                  | 4                  | XXV, XXVI, XXVII, XXVIII   |
| Peyton Manning                  | IND/DEN              | 4                  | XLI, XLIV, XLVIII, 50  |
| Joe Montana                     | SF                   | 4                  | XVI, XIX, XXIII, XXIV  |
| Roger Staubach                  | DAL                  | 4                  | VI, X, XII, XIII   |

# BRADY SETS MARK FOR MOST SB WINS BY A PLAYER

Brady has now won six Super Bowls, breaking a tie with Hall of Fame DL Charles Haley (5) as the only NFL player to play on six Super Bowl winning teams. Haley won two with San Francisco and three with Dallas. Bart Starr is the only other NFL quarterback with five NFL championships (three NFL Championships and two Super Bowls).

# **CONFERENCE KING**

The 2018 AFC Championship was Tom Brady's ninth conference title, the most conference titles for a quarterback in NFL history during the Super Bowl Era (since 1966). In Super Bowl LIII, Brady started in his ninth Super Bowl, while no other team has ever played in more than eight.

## MOST CONFERENCE CHAMPIONSHIPS BY A STARTING QUARTERBACK IN SUPER BOWL ERA

| STARTING QB<br>Tom Brady | <i>TEAM(S)</i><br>New England | #<br>9 | <b>SEASONS</b><br>2001, 03-04, 07,<br>11, 14, 16-18 | SUPER BOWL APPEARANCES XXXVI, XXXVIII, XXXIX, XLII, XLVI, XLIX, LI, LII, LIII |
|--------------------------|-------------------------------|--------|---|---|
| John Elway               | Denver                        | 5      | 1986, 87, 89, 97-98                                 | XXI, XXII, XXIV, XXXII, XXXIII  |
| Terry Bradshaw           | Pittsburgh                    | 4      | 1974-75, 78-79                                      | IX, X, XIII, XIV  |
| Jim Kelly                | Buffalo                       | 4      | 1990-93   | XXV, XXVI, XXVII, XXVIII  |
| Joe Montana              | San Francisco                 | 4      | 1981, 84, 88-89                                     | XVI, XIX, XXIII, XXIV   |
| Roger Staubach           | Dallas                        | 4      | 1971, 75, 77-78                                     | VI, X, XII, XIII  |
| Peyton Manning           | IND/DEN                       | 4      | 2006, 09, 13, 15                                    | XLI, XLIV, XLVIII, 50   |
| Troy Aikman              | Dallas                        | 3      | 1992-93, 95   | XXXVII, XXXVIII, XXX  |
| Bob Griese               | Miami                         | 3      | 1971-73   | VI, VII, VIII   |
| Ben Roethlisberger       | Pittsburgh                    | 3      | 2005, 08, 10  | XL, XLIII, XLV  |
| Fran Tarkenton           | Minnesota                     | 3      | 1973-74, 76   | VII, IX, XI   |
| Kurt Warner              | STL/ARZ                       | 3      | 1999, 2001, 08                                      | XXXIV, XXXVI, XLIII   |

# **SUPER COMBINATION**

New England head coach Bill Belichick and quarterback Tom Brady won their ninth conference championship together in 2018. Three other coach/quarterback duos have qualified for four Super Bowls - Dallas' Tom Landry and Roger Staubach; Buffalo's Marv Levy and Jim Kelly; and Pittsburgh's Chuck Noll and Terry Bradshaw.

# MOST CONFERENCE CHAMPIONSHIPS BY A HEAD COACH-QUARTERBACK TANDEM

| Quarterback    | <b>Head Coach</b> | Team        | Conf. Titles | SB Wins |
|----------------|-------------------|-------------|--------------|---------|
| Tom Brady      | Bill Belichick    | New England | 9            | 6       |
| Terry Bradshaw | Chuck Noll        | Pittsburgh  | 4            | 4       |
| Roger Staubach | Tom Landry        | Dallas      | 4            | 2       |
| Jim Kelly      | Mary Levy         | Buffalo     | 4            | 0       |

#### **DIVISION TITLES**

Tom Brady added to his NFL record with his 16th division championship in 2018. Peyton Manning has the second-most with 12 division titles.

16

| Quarterback    | <b>Division Titles</b> |
|----------------|------------------------|
| Tom Brady      | 16                     |
| Peyton Manning | 12                     |
| Joe Montana    | 9                      |
| Brett Favre    | 8                      |
| Terry Bradshaw | 7                      |
| John Elway     | 7                      |

# **MOST CONSECUTIVE DIVISION TITLES**

Tom Brady extended an NFL record by leading the Patriots to their 10th straight division title in 2018.

# MOST CONSECUTIVE DIVISION TITLES

| Player         | Team        | Consec. Division Titles |
|----------------|-------------|-------------------------|
| Tom Brady      | New England | 10 (2009-18)            |
| Terry Bradshaw | Pittsburgh  | 6 (1974-79)             |
| Fran Tarkenton | Minnesota   | 6 (1973-78)             |

## **CONSECUTIVE COMPLETIONS IN SB HISTORY**

In Super Bowl XLVI, Brady completed a record 16 straight passes to set a new Super Bowl record. The previous record was held by Joe Montana, who had 13 straight completions in Super Bowl XXIV.

# RECORD 13TH CONFERENCE CHAMPIONSHIP APPEARANCE

Tom Brady extended his NFL-record to 13 conference championship game appearances in 2018. Gene Upshaw and George Blanda are second after playing in 10 conference championship games. Since 1970, there are only four other quarterbacks who have started at least six conference championship games: Joe Montana (7), John Elway (6), Roger Staubach (6) and Terry Bradshaw (6).

## **POSTSEASON GAMES RECORD**

Tom Brady has competed in 40 postseason games, most in NFL history. Brady has won 30 of those playoff games. He has more postseason wins than the next NFL quarterback has postseason appearances.

#### MOST POSTSEASON GAMES IN NFL HISTORY

| Player              | Team(s)     | Postseason Games |
|---------------------|-------------|------------------|
| Tom Brady           | New England | 40               |
| Adam Vinatieri      | NE/IND      | 32               |
| Jerry Rice          | SF/OAK/SEA. | 29               |
| Stephen Gostkowski. | New England | 28               |
| D.D. Lewis          | Dallas      | 27               |
| Peyton Manning      | IND/DEN     | 27               |

## **GOOD THINGS COME IN THREES**

Tom Brady has 11 career playoff games with three or more touchdowns, the most in the Super Bowl era. New England is 10-1 in those games.

## **MOST 3-TOUCHDOWN PASS PLAYOFF GAMES**

| Tom Brady11     |
|-----------------|
| Joe Montana9    |
| Aaron Rodgers7  |
| Peyton Manning6 |
| Brett Favre6    |

# RB BRANDON BOLDEN

#### **BOLDEN BLOCKS THIRD CAREER PUNT**

Bolden blocked a punt against the Giants (10/10) that was returned 6 yards for a touchdown by DL Chase Winovich. It marked Bolden's third career blocked punt. He blocked his first punt at San Diego on Dec. 7, 2014. Last season on Nov. 11, 2018, at Green Bay he blocked a punt while playing for Miami.

# **WR JULIAN EDELMAN**



#### **WHAT TO WATCH FOR IN 2019**

- WR Julian Edelman enters 2019 second in NFL history with 115 postseason receptions, behind only Jerry Rice (151).
- Edelman is one of 15 NFL players with at least 1,000 career postseason receiving yards and his 1,412 postseason receiving yards are second all-time, behind the 2,245 postseason receiving yards by Jerry Rice.
- Edelman enters the 2019 season with six postseason 100-yard receiving games, the most in New England history and tied with Michael Irvin for second all-time, be-

hind the eight 100-yard games by Jerry Rice.

- Edelman enters the 2019 season tied for first with Troy Brown with eight punt returns in Super Bowl history.
- Edelman enters the 2019 season third all-time with 69 punt return yards in Super Bowl history, trailing only the 95 yards by John Taylor and 90 yards by Desmond Howard.
- Edelman enters the 2019 season with 1,986 punt return yards, third in team history to the 2,625 by Troy Brown and 2,055 by Irving Fryar.
   Edelman needs 14 punt return yards to become the third Patriots player with 2,000 punt return yards.
- Through 13 games, Edelman has 90 receptions for 1,010 yards, on pace for 110 receptions for 1,243 yards, which would be career highs. His previous high totals were 105 receptions in 2013 and 1,106 yards receiving in 2016.

#### **2019 ACCOMPLISHMENTS**

 Edelman (589) became the fifth Patriots player to reach 500 career receptions with his 9-yard reception from QB Tom Brady in the season-opening win over Pittsburgh (9/8). He also passed TE Rob Gronkowski, Stanley Morgan) and Troy Brown this year and now sits second for most receptions in team history.

# MOST RECEPTIONS IN PATRIOTS HISTORY (REGULAR SEASON)

| Player         | Receptions |
|----------------|------------|
| Wes Welker     | 672        |
| Julian Edelman | 589        |
| Troy Brown     | 557        |
| Stanley Morgan | 534        |
| Rob Gronkowski | 521        |

 Edelman (6,400) moved past Ben Coates, Irving Fryar and Troy Brown in 2019 and is now fourth on the Patriots all-time receiving yards list.

# MOST RECEIVING YARDS IN PATRIOTS HISTORY (REGULAR SEASON)

| Player         | Receiving Yards |
|----------------|-----------------|
| Stanley Morgan | 10,352          |
| Rob Gronkowski | 7,86            |
| Wes Welker     | 7,459           |
| Julian Edelman | 6,400           |
| Troy Brown     | 6 366           |

 Edelman has moved past Irving Fryar and Wes Welker for fourth alltime on the New England all-purpose yards list.

# MOST ALL-PURPOSE YARDS IN PATRIOTS HISTORY (REGULAR SEASON)

| Player         | All-Purpose Yards |
|----------------|-------------------|
| Kevin Faulk    | 12,339            |
| Stanley Morgan | 11,468            |
| Troy Brown     | 11,106            |
| Julian Edelman | 9,425             |
| Wes Welker     | 9.070             |

#### **VERY RECEPTIVE**

Julian Edelman has averaged 6.5 receptions per game since 2013, fourth-highest average in the NFL over that span.

| Player         | Team(s)              | Receptions Per Game |
|----------------|----------------------|---------------------|
| Antonio Brown  | Pittsburgh/New Engla | and7.4              |
| Michael Thomas | New Orleans          | 7.4                 |
| Julio Jones    | Atlanta              | 6.7                 |
| Julian Edelman | New England          | 6.5                 |
|                |                      | nd 6.2              |

#### **EDELMAN ECLIPSES 1.000 YARDS**

Edelman became the 10th Patriots player to register 1,000 yards.

# 1,000-YARD RECEIVING SEASONS IN PATRIOTS HISTORY

| Player         | Season | Yards |
|----------------|--------|-------|
| Wes Welker     | 2011   | 1,569 |
| Randy Moss     | 2007   | 1,493 |
| Stanley Morgan |        |       |
| Wes Welker     |        |       |
| Wes Welker     | 2009   | 1,348 |
| Rob Gronkowski | 2011   | 1,327 |
| Randy Moss     | 2009   | 1,264 |
| Troy Brown     |        |       |
| Rob Gronkowski |        |       |
| Wes Welker     | 2007   | 1,175 |
| Ben Coates     | 1994   | 1,174 |
| Wes Welker     | 2008   | 1,165 |
| Terry Glenn    | 1999   | 1,147 |
| Terry Glenn    |        |       |
| Rob Gronkowski |        |       |
| Julian Edelman | 2016   | 1,106 |
| Rob Gronkowski | 2017   | 1,084 |
| Brandin Cooks  | 2017   | 1,082 |
| Julian Edelman | 2013   | 1,056 |
| Stanley Morgan | 1981   | 1,029 |
| Irving Fryar   | 1991   | 1,014 |
| Harold Jackson |        |       |
| Julian Edelman | 2019   | 1,010 |
| Randy Moss     | 2008   | 1,008 |
| Stanley Morgan | 1979   | 1,002 |

#### **THREE 1,000-YARD RECEIVING SEASONS**

Edelman has his third career 1,000-yard receiving season in 2019. He joined Wes Welker (5), Rob Gronkowski (4), Randy Moss (3) and Stanley Morgan (3) as the only Patriots with at least three 1,000-yard receiving seasons.

# MOST 1,000 YARD SEASON/PATRIOTS HISTORY

| Wes Welker     | 5 |
|----------------|---|
| Rob Gronkowski | 4 |
| Julian Edelman | 3 |
| Stanley Morgan | 3 |
| Randy Moss     |   |
| Terry Glenn    |   |

#### **SPECIAL CONNECTION**

Edelman and Brady have connected on 36 touchdowns, third-most in team history.

# MOST TOUCHDOWN RECEPTIONS FROM TOM BRADY (REGULAR SEASON)

| Player         | TD Receptions |
|----------------|---------------|
| Rob Gronkowski | 78            |
| Randy Moss     | 39            |
| Julian Edelman | 36            |
| Wes Welker     | 34            |
| Deion Branch   | 24            |



#### PERFECT PASSER RATING

Edelman has completed 5-of-6 passing attempts for 141 yards with two touchdowns and a perfect 158.3 passer rating in his career

#### **EDELMAN PASSES - REGULAR SEASON**

- Nov 4, 2018 vs. Green Bay 1-for-1 37 yards to James White in the fourth quarter
- Nov. 11, 2018 at Tennessee 1-for-1 for 6 yards to Tom Brady in the fourth quarter
- Sept. 8, 2019 vs. Pittsburgh 1-for-1 for 32 yards to James White in the first quarter
- Nov. 17, 2019 at Philadelphia 1-for-1 for a 15-yard touchdown to Phillip Dorsett II in the third quarter

#### **EDELMAN PASSES - POSTSEASON**

- Jan. 10, 2015 vs. Baltimore 1-for-1 for 1 51-yard touchdown to Danny Amendola in the third quarter
- Feb. 5, 2017 vs. Atlanta 0-for-1 on an intended pass to Dion Lewis in the third quarter

#### EDELMAN IN A RUSH

Edelman has 56 rushing attempts for 391 yards, the most rushing attempts and rushing yards by a Patriots wide receiver in team history.

# MOST RUSHING ATTEMPTS & RUSHING YARDS BY A PATRIOTS WIDE RECEIVER

| Player         | Rush Attempts | Player Rushin         | g Yards |
|----------------|---------------|-----------------------|---------|
| Julian Edelm   | an56          | Julian Edelman        | 391     |
| Cordarrelle P  | atterson42    | Darryl Stingley       | 244     |
| Irving Fryar   | 35            | Cordarrelle Patterson | 228     |
| Troy Brown     | 29            | Irving Fryar          | 188     |
| Darryl Stingle | y28           | Troy Brown            | 178     |

#### **ANOTHER TEAM RECORD**

Edelman had a 47-yard run vs. Indianapolis (11/18/12). It is the longest run by a Patriots receiver, topping Troy Brown's 35-yard run vs. Tampa Bay on (09/03/00) and Terry Glenn's 35-yarder vs. Kansas City (12/04/00).

#### **RECORD RETURNER**

Edelman set a franchise record with his fourth career punt return for a touchdown when he returned a punt 84 yards for a touchdown vs. Denver on Nov. 2, 2014. He also set a franchise record with a 94-yard punt returned for a touchdown vs. Miami (01/02/11). Edelman also returned punts for touchdowns vs. Kansas City (11/21/11 - 72 yards) and vs. Indianapolis (11/18/12 - 68 yards).

# MOST PUNT RETURN TOUCHDOWNS/PATRIOTS CAREER

| Player       | Punt Return | TDs |
|--------------|-------------|-----|
| Julian Edelm | ıan         | 4   |
|              |             |     |
| Irving Fryar |             | 3   |
|              |             |     |

## **MOST PUNT RETURN TOUCHDOWNS IN THE NFL SINCE 2010**

| Player           | Team(s)                | Punt Return TDs |
|------------------|------------------------|-----------------|
| Devin Hester     | CHI/ATL/BAL            | 7               |
| Marcus Sherels   | Minnesota              | 5               |
| Darren Sproles   | SD/NO/PHI              | 5               |
| Julian Edelman   | New England            | 4               |
| Travis Benjamin  | CLE/SD/LAC             | 4               |
| Antonio Brown    | Pittsburgh/New England | 4               |
| Patrick Peterson | Arizona                | 4               |
| Tyreek Hill      | Kansas City            | 4               |
| Dwayne Harris    | DAL/NYG/OAK            | 4               |

#### **NOT YOUR AVERAGE RETURNER**

Edelman has returned 177 punts for 1,986 yards during his career and is third in team history and tied for 17th in NFL history with an 11.2-yard average

# HIGHEST PUNT RETURN AVERAGE, PATRIOTS CAREER (MINIMUM 20 RETURNS)

| Player         | Years        | Returns | Yards | Average |
|----------------|--------------|---------|-------|---------|
| Mack Herron    | 1973-75      | 74      | 888   | 12.0    |
| Carl Garrett   | 1969-72      | 43      | 487   | 11.3    |
| Julian Edelman | 2009-present | 177     | 1,986 | 11.2    |
| Wes Welker     | 2007-12      | 114     | 1,185 | 10.4    |

#### **EDELMAN'S BIG RETURNS**

Edelman owns 13 career punt returns of 30 yards or more.

#### MOST 30-YARD PUNT RETURNS IN PATRIOTS HISTORY

| Troy Brown     | 14 |
|----------------|----|
| Julian Edelman | 13 |
| Irving Fryar   | 13 |
| Mike Havnes    |    |

#### BEST PUNT RETURN AVERAGE IN A SEASON

Edelman has the two best punt return averages in a single season in New England history. In 2010, Edelman led the AFC and finished second in the NFL with a 15.3 punt return average. In 2015, he set a career-high with a 15.5 average.

# PATRIOTS BEST PUNT RETURN AVERAGE/SEASON (MINIMUM 15 RETURNS)

| Player         | Year | PR Avg. |
|----------------|------|---------|
| Julian Edelman | 2012 | 15.5    |
| Julian Edelman | 2010 | 15.3    |
| Mack Herron    | 1974 | 14.8    |
| Troy Brown     | 2001 | 14.2    |

#### RETURNS PILING UP

Edelman is third in team history with 177 punt returns and 1,986 return yards.

## MOST PUNT RETURNS IN PATRIOTS HISTORY

| Iroy Brown     | 252 |
|----------------|-----|
| Irving Fryar   | 206 |
| Julian Edelman | 177 |
| David Meggett  | 142 |
| Wes Welker     | 114 |

#### MOST PUNT RETURN YARDS IN PATRIOTS HISTORY

| Troy Brown     | 2,625 |
|----------------|-------|
| Irving Fryar   | 2,055 |
| Julian Edelman |       |
| David Meggett  |       |
| Wes Welker     | 1,185 |

# FROM STANDOUT QB TO WR

Edelman began his college football career with a year at the College of San Mateo (Calif.) before transferring to Kent State, where as a senior, he completed 56 percent of his passes (153-of-275 for 1,820 yards) with 13 touchdowns. He was also the team's leading rusher, gaining 1,551 yards on 215 attempts (an average of 7.5 yards per carry) and scoring 13 touchdowns. His offensive numbers broke Kent State's single-season record for total offense set by Joshua Cribbs in 2003.

Said head coach Bill Belichick on the versatility of Edelman: "He played the quarterback position in college at Kent State and all the positions really that he's played in the NFL – covering kicks, returning kicks, slot receiver, outside receiver, slot defender – he didn't do

outside receiver, slot defender – he didn't do any of those things in college. I think that really speaks to his versatility and how much he's grown as a player and how many things he's learned how to do that he really didn't have much experience with in college. I'd say that's pretty unusual, especially to be as competent in them as he is."

#### **FATHERLY ADVICE**

If there is one thing Julian Edelman has never lacked, it's athletic ability. A dual-threat quarterback at Kent State and former baseball standout in high school, Edelman once wowed Toronto Blue Jays players with his impressive footwork while fielding ground balls in an appearance at batting practice in 2011.

This natural ability may have been overlooked by NFL scouts, who let him fall to the Patriots in the seventh round of the 2009 NFL Draft. Edelman remains focused on the lessons his father, Frank Edelman, taught him at a young age. "I'm still constantly trying to learn," Edelman told the Boston Herald. "My dad always put it in my head, when you're green, you're growing, when you're ripe, you're lost. When you're done learning, you're done."





# **EDELMAN PLAYOFF NOTES**

#### SUPER BOWL MVP

Edelman was named Super Bowl MVP after finishing with 10 receptions for 141 yards in Super Bowl LIII vs. L.A. Rams. He became the seventh wide receiver to win Super Bowl MVP honors and the second Patriots wide receiver to win the award. Deion Branch was named MVP for his performance in Super Bowl XXXIX.

#### **INCHING CLOSER TO THE TOP**

Edelman ranks second all-time in NFL postseason history with 115 receptions. He also ranks second all-time in postseason receiving vards and is one of 15 players with at least 1.000 career postseason receiving yards. He is the Patriots all-time playoff leader with 115 receptions and 1,412 receiving yards.

#### MOST POSTSEASON RECEPTIONS IN NFL HISTORY

| Jerry Rice     | 151 |
|----------------|-----|
| Julian Edelman | 115 |
| Reggie Wayne   | 93  |
| Hines Ward     | 88  |
| Wes Welker     | 88  |

### MOST POSTSEASON RECEIVING YARDS IN NFL HISTORY

| Jerry Rice     | 2,245 |
|----------------|-------|
| Julian Edelman | 1,412 |
| Michael Irvin  | 1,315 |
| Cliff Branch   | 1,289 |
| Reggie Wayne   | 1,254 |

#### **MOST POSTSEASON RECEPTIONS & RECEIVING** YARDS IN PATRIOTS HISTORY

| Player         | Rec. |
|----------------|------|
| Julian Edelman | 115  |
| Rob Gronkowski | 81   |
| Wes Welker     | 69   |
| Troy Brown     | 58   |
| Danny Amendola |      |

| Player         | Rec. Yas. |
|----------------|-----------|
| Julian Edelman | 1,412     |
| Rob Gronkowski | 1,163     |
| Deion Branch   | 852       |
| Danny Amendola | 709       |
| Troy Brown     | 694       |

# **CAREER PERFORMANCES**

Edelman now has six 100-yard playoff receiving games, including two in the Super Bowl. He is now tied with Michael Irvin with six 100-yard postseason games, behind only the eight by Jerry Rice.

#### MOST 100-YARD RECEIVING GAMES IN PLAYOFF HISTORY

8 Jerry Rice – 29 postseason games played

# 6 Julian Edelman - 18 postseason games played

6 Michael Irvin - 16 postseason games played

5 John Stallworth – 18 postseason games played

5 Andre Reed – 21 postseason games played 5 Hines Ward – 18 postseason games played

5 Larry Fitzgerald – 9 postseason games played

5 Antonio Brown - 10 postseason games played

#### **MOST 100-YARD RECEIVING GAMES** IN PATRIOTS PLAYOFF HISTORY

| Player          | 100-Yd. Games |  |
|-----------------|---------------|--|
| Julian Edelman. | 6             |  |
| Rob Gronkowski  | 4             |  |
| Deion Branch    | 4             |  |
| Wes Welker      | 3             |  |

#### **MANY PLAYOFF RETURNS**

Edelman is the NFL's all-time postseason leader with 443 career punt return yards in the playoffs. He is also first with 39 punt returns. Additionally, Edelman is tied with Troy Brown for most punt returns in Super Bowl history with eight and ranks third with 69 punt return yards.

# **MOST PLAYOFF PUNT RETURNS & YARDS IN NFL HISTORY**

|                | Punt Returns |
|----------------|--------------|
| Julian Edelman | 39           |
| Dave Meggett   | 34           |
| Brian Mitchell |              |
| Troy Brown     |              |
| •              |              |
| Player Pu      |              |
| Julian Edelman | 443          |
| Brian Mitchell | 339          |
| Troy Brown     | 315          |
|                |              |

#### MOST SUPER BOWL PUNT RETURNS & YARDS IN NFL HISTORY

| <i>Player</i><br>Julian Edeln | <b>Punt Returns</b><br>nan8 |
|-------------------------------|-----------------------------|
|                               | 8                           |
|                               | Punt Return Yds.            |
| Desmond Ho                    | oward90                     |

# **G TED KARRAS**

#### **SCHOOL'S NOT OUT**

Although he already owns a bachelor's degree in communications and a master's degree in recreation, sport and tourism from his time at the University of Illinois, Ted Karras hasn't completely given up his notebook for an NFL playbook. Along with teammate Joe Thuney, Karras is pursuing his MBA from Indiana University thanks to an NFLPA program that provides tuition assistance for players while navigating a busy NFL schedule.

"It just seems to be that everyone keeps wanting to pay for my school, so I'm not going to turn it down," Karras told the Boston Globe.

Karras and Thuney began their MBA pursuit two weeks after the Patriots Super Bowl LI victory by taking online classes and Skyping with professors from Indiana University's Kelley School of Business up until training camp. They continued their classes in the 2018 offseason.

# **OL SHAQ MASON**

#### A FAMOUS NAMESAKE

A noted sports fan and basketball enthusiast, Shaq's mother, Alicia McGuire, named him Shaquille Olajuwon Mason in 1993 after her two favorite NBA stars at the time, Shaquille O'Neal and Hakeem Olajuwon. The Tennessee native had the opportunity to meet one of his namesakes at a Memphis Grizzlies game while O'Neal was a member of the Miami Heat, receiving a special meet-and-greet and having his jersey signed.

# **RB SONY MICHEL**

#### **WHAT TO WATCH FOR IN 2019**

· Sony Michel looks to become the first Patriots drafted running back to rush for 1,000 yards since Stevan Ridley in 2012.

## **ROOKIE RUSHING SURGE**

RB Sony Michel finished his rookie season with 931 yards rushing. It is the most by a rookie running back under Bill Belichick, surpassing the 745 rushing yards by Lawrence Maroney as a rookie in 2006.

#### **PATRIOTS ROOKIE IN A RUSH**

Michel had four 100-yard rushing games in 2018, including a season-high of 133 at the N.Y. Jets on Nov. 25, 2018.

## MOST 100-YD RUSH GAMES BY A PATRIOTS ROOKIE

| Player         | Season | 100-Yd. Games                |
|----------------|--------|------------------------------|
| Curtis Martin  | 1995   | 9 (Weeks 1, 8, 10-11, 13-17) |
| John Stephens  | 1988   | 5 (Weeks 8-10, 14, 16)       |
| Sony Michel    | 2018   | 4 (Weeks 4, 6, 12, 16)       |
| Robert Edwards | 1998   | 4 (Weeks 6-7, 15-16)         |

#### SONY SETS ROOKIE PLAYOFF TD MARK

Michel set the NFL postseason record for most rushing touchdowns by a rookie in a single postseason with six. He finished second behind Terrell Davis (8) for most rushing touchdowns in a single postseason.

#### MOST POSTSEASON RUSH TDS BY A ROOKIE

| Player            | Team          | Season | Rush TDs |
|-------------------|---------------|--------|----------|
| Sony Michel       | New England   | 2018   | 6        |
| Leonard Fournette | Jacksonville  | 2017   | 4        |
| Jamal Lewis       | Baltimore     | 2000   | 4        |
| William Floyd     | San Francisco | 1994   | 4        |
| Tony Dorsett      | Dallas        | 1977   | 4        |
| Norm Standlee     | Chicago       | 1977   | 4        |

#### MOST RUSH TDS IN A SINGLE POSTSEASON

| Player        | Team          | Season | Rush TDs |
|---------------|---------------|--------|----------|
| Terrell Davis | Denver        | 1997   | 8        |
| Sony Michel   | New England   | 2018   | 6        |
| Larry Csonka  | Miami         | 1973   | 6        |
| Franco Harris | Pittsburgh    | 1974   | 6        |
| John Riggins  | Washington    | 1983   | 6        |
| Gerald Riggs  | Washington    | 1991   | 6        |
| Emmitt Smith  | Dallas        | 1995   | 6        |
| Ricky Watters | San Francisco | 1993   | 6        |

# **WR MATTHEW SLATER**



#### **WHAT TO WATCH FOR IN 2019**

 With a Pro Bowl invitation in 2019, Matthew Slater will pass Steve Tasker for most special teams Pro Bowl honors with eight.

#### LIKE FATHER LIKE SON

Slater is one of 10 sons of Hall of Fame members to be drafted in NFL history.

# HALL OF FAME FATHERS WITH SONS DRAFTED IN THE NFL

Jackie Slater (class of 2001) – son, Matthew Slater (NE)
Bobby Bell (class of 1983) – son, Bobby Bell (NYJ)
Tony Dorsett (class of 1994) – son, Anthony Dorsett (HOU)
Bob Griese (class of 1990) – son, Brian Griese (DEN)
Russ Grimm (class of 2010) – son, Cody Grimm (TB)
Howie Long (class of 2000) – sons Chris Long (STL) and Kyle Long (CHI)
Bruce Matthews (class of 2007) – son, Jake Matthews (ATL)
Don Shula (class of 1997) – son, Mike Shula (TB)
Kellen Winslow (class of 1995) – son, Kellen Winslow (CLE)

## **PRO BOWL RECORD**



Slater has earned seven Pro Bowl invitations (2011-17) as a special teams player to match Steve Tasker (1987, 1990-95) for the most special teams Pro Bowl honors in NFL history. Slater is the only special teams player to earn seven consecutive Pro Bowls.

#### **ALL-STAR COMBINATION**

Slater was voted to the Pro Bowl for seven straight seasons, matching the seven that his father was voted to with the L.A. Rams. The Slater family's 14 combined Pro Bowls are the second-most among father-son contingents to have been voted to at least one Pro Bowl each.

# MOST FATHER AND SON PRO BOWL SELECTIONS Players Pro Bowls

| Archie (2), Peyton (14) and El | li Manning (4) | 20 |
|--------------------------------|----------------|----|
| Jackie (7) and Matthew Slat    | ter (7)        | 14 |

#### **ELECTED TEAM LEADER**

Patriots wide receiver Matthew Slater was named to seven straight Pro Bowls (2011-17) for his special teams work, but perhaps more revealing of his value to New England is the fact that he was elected a captain by his teammates for the ninth straight season in 2019.

The special teams ace shared what it means to be a captain with high school football players in a story published by *The Boston Globe*. "I think first and foremost, you have to be able to put others before yourself. Being a captain and leadership is about serving, and to me, that means a great deal of sacrifice – putting aside personal agendas for the greater common goal. Leadership is equated with sacrifice. I think you have to be willing to do whatever it takes for the unit to succeed. I think you need to lead by example. A lot of times, it's about what you do, not what you say."

# **SLATER'S EMERGENCE WAS SPECIAL**

Bill Belichick acknowledged Matthew Slater's role as a gunner on special teams: "Matt is one of the best in the league," Belichick said. "Any time the punt return team has to double somebody, that makes it one less guy they can use somewhere else in the return. He almost always draws two guys out there unless they're in an eightman rush. Most of the time, there's two guys out there — fourth-and-short, where they're trying to protect the box — but he draws a lot of double teams, and deservedly so. He does an outstanding job of covering punts."

#### **SLATER SCORES FIRST CAREER TOUCHDOWN**

On Nov. 10, 2007, in the third quarter of UCLA's 24-20 loss to Arizona State, Matthew Slater returned a kickoff 89 yards for the final touchdown of his collegiate career. In Patriots 16-10 win over Buffalo on Sept. 29, 2019, DB J.C. Jackson blocked a punt, which Slater returned 11 yards for his first NFL touchdown, nearly 12 years after his last touchdown.

# **OL JOE THUNEY**

# SUPER BOWL RECORD SETTER

OL Joe Thuney became the first player in NFL history to start in the Super Bowl in each of his first three seasons in the NFL.

## **BACK TO SCHOOL**

Along with teammate Ted Karras, Joe Thuney has taken advantage of an NFLPA program that assists its players in earning college degrees. After earning his degree in accounting while also studying international studies at N.C. State, Thuney is now pursuing his MBA through Indiana University's Kelley School of Business.

# **RB JAMES WHITE**

#### **WHAT TO WATCH FOR IN 2019**

James White has 22 career touchdown receptions, second in Patriots all-time history among running backs behind the 26 by Larry Garron.

#### 2019 ACCOMPLISHMENTS

 White (2,703) moved past Larry Garron (2,502) into second place among Patriots running backs on the team's all-time receiving yards list in the win vs. Cleveland (10/27).

## **RB RECEIVING YARDS IN PATRIOTS HISTORY**

| Player       | Seasons      | <b>Receiving Yards</b> |
|--------------|--------------|------------------------|
| Kevin Faulk  | 1999-2011    | 3,701                  |
| James White  | 2014-present | 2,703                  |
| Larry Garron | 1960-68      | 2,502                  |
| Tony Collins | 1981-87      | 2,356                  |

 White has 310 career receptions and moved past Tony Collins (261) into second place in Patriots history among running backs at Buffalo (9/29), behind the 431 by Kevin Faulk.

#### **RB RECEPTIONS IN PATRIOTS HISTORY**

| Player         | Seasons   |     |
|----------------|-----------|-----|
| Kevin Faulk    | 1999-2011 | 431 |
| James White    |           |     |
| Tony Collins   | 1981-87   | 261 |
| Sam Cunningham | 1973-82   | 210 |

White became the third running back in NFL history to reach 20 touchdown receptions in his first six seasons with after a 10-yard TD catch at Miami (9/22/19), joining Chuck Foreman (23) and Brian Westbrook (23).

## MOST RECEIVING TDS BY A RB IN FIRST SIX SEASONS

| Player          | Team         | Receiving TDs |
|-----------------|--------------|---------------|
| Chuck Foreman   | Minnesota    | 23            |
| Brain Westbrook | Philadelphia | 23            |
| James White     |              |               |

 White had the highest single-game offensive yardage total of his career with 177 yards (79 rushing and 98 receiving) at Houston (12/1/19). His previous best was 119 yards vs. Philadelphia on Dec. 6, 2015 (4 rushing and 115 receiving).

#### **RB RECEPTIONS RECORD**

White tallied his 300th career regular-season reception in his 74th game, at Houston (12/1). That mark tied Ray Rice for sixth-fewest games to reach 300 career receptions by a running back.

#### **FEWEST GAMES TO REACH 300 RECEPTIONS/RB**

| TETTEST SAMES TO REACTION RESERVED. |               |       |  |
|-------------------------------------|---------------|-------|--|
| Player                              | Team(s)       | Games |  |
| Le'Veon Bell                        | Pittsburgh    | 60    |  |
| Reggie Bush                         | NO/MIA        | 61    |  |
| Roger Craig                         | San Francisco | 65    |  |
| LaDainian Tomlinson                 | San Diego     | 67    |  |
|                                     | Tampa Bay     |       |  |
| James White                         | Patriots      | 74    |  |
| Ray Rice                            | Baltimore     | 74    |  |

#### **PROLIFIC SCORING PACE**

RB James White caught a touchdown pass in the 2018 regular-season finale vs. NY Jets (12/30/18) for his seventh touchdown reception of the season, tying RB Larry Garron (7 in 1964) for the most touchdown receptions by a Patriots running back in a single season.

#### SINGLE-SEASON RB TD RECEPTIONS IN PATRIOTS HISTORY

| Player       | Year   | Receiving TDs |
|--------------|--------|---------------|
| James White  | . 2018 | 7             |
| Larry Garron | 1964   | 7             |
| Billy Lott   | 1961   | 6             |

#### **SWEET FEET SCORING OFTEN**

White has 22 receiving touchdowns in his career, second all-time among Patriots running backs.

## **RB TD RECEPTIONS IN PATRIOTS HISTORY**

| Player       | Seasons      | Receiving TDs |
|--------------|--------------|---------------|
| Larry Garron | 1960-68      | 26            |
| James White  | 2014-present | 22            |
|              | 1999-2011    |               |

#### **COPIOUS CATCHES**

White ranks first in the NFL for receptions and receiving yards by a running back since 2015.

#### **RB RECEPTIONS SINCE 2015**

| Player              | Team                 | Receptions |
|---------------------|----------------------|------------|
| James White         | New England          | 305        |
| Christian McCaffrey | Carolina             | 273        |
| Duke Johnson Jr     | Cleveland/Houston    | 271        |
| Theo Riddick        | Detroit/Denver       | 247        |
| Le'Veon Bell        | Pittsburgh/N.Y. Jets | 239        |

#### **OFF AND RUNNING**

White has the most receiving yards by a running back since 2015.

#### **RB RECEIVING YARDS SINCE 2015**

| Player              | Team              | Receiving Yds |
|---------------------|-------------------|---------------|
| James White         | New England       | 2,680         |
| Duke Johnson Jr     | Cleveland/Houston | 2,504         |
| Christian McCaffrev | Carolina          | 2.244         |

# WHITE ADDS UP TD CATCHES

RB James White has the most touchdown receptions by a running back in the NFL since 2015.

#### **RBS WITH THE MOST RECEIVING TDS SINCE 2015**

| Player        | Team                  | <b>TD</b> s |
|---------------|-----------------------|-------------|
| James White   | New England           | 22          |
|               | Carolina              |             |
| David Johnson | Arizona               | 15          |
| Austin Ekeler | L.A. Chargers         | 14          |
| Tevin Coleman | Atlanta/San Francisco | 12          |

#### **RECORD-SETTING SEASON**

White had 87 receptions in 2018, a new team record for a running back in a single season. He finished third in the NFL among running backs for receptions and second in receiving yards last year. He is on pace for 76 receptions in 2019.

#### MOST RECEPTIONS IN A SEASON BY A PATRIOTS RB

| Player         | Year | Receptions |
|----------------|------|------------|
| James White    | 2018 | 87         |
| Tony Collins   | 1986 | 77         |
| Leroy Thompson | 1994 | 65         |
| James White    | 2016 | 60         |
| Kevin Faulk    | 2008 | 58         |
| James White    | 2017 | 56         |

#### **RECEIVING YARDS RECORD**

White had a career-best 751 receiving yards in 2018, the team record for a single season by a running back. He is on pace for 663 yards in 2019.

#### MOST RECEIVING YARDS IN A SEASON BY A PATRIOTS RB

| Player       | Year  | Receiving Yards |
|--------------|-------|-----------------|
| James White  | 2018  | 751             |
| Tony Collins | 1986  | 684             |
| James White  | 2016. | 551             |

#### WHITE JOINS EXCLUSIVE GROUP

RB James White is the fourth running back in the Super Bowl era with 750 receiving yards and seven receiving touchdowns in a season, joining Gary Anderson (1986), Larry Centers (1996) and Marshall Faulk (2000 and 2001). White finished with 751 yards receiving and seven touchdown receptions in 2018.

#### WHITE HAS CAREER DAY

White set career regular-season highs with 10 receptions and 115 receiving yards vs. Philadelphia (12/06/15). He is the only Patriots running back with four games with 10 or more receptions.

# MOST RECEIVING YARDS IN A GAME BY A RUNNING BACK IN PATRIOTS HISTORY

| Player       | Date     | Opponent     | Yds |
|--------------|----------|--------------|-----|
| Shane Vereen | 12/08/13 | Cleveland    | 153 |
| Dick Christy | 11/04/60 | Oakland      | 124 |
| Joe Johnson  | 11/25/60 | Houston      | 123 |
| James White  | 12/06/15 | Philadelphia | 115 |
| Larry Garron | 12/11/66 | Houston      | 113 |

# MOST RECEPTIONS IN A GAME BY A RUNNING BACK IN PATRIOTS HISTORY

| Player         | Date     | Opponent     | Rec |
|----------------|----------|--------------|-----|
| Shane Vereen   | 12/08/13 | Cleveland    | 12  |
| Tony Collins   | 11/29/87 | Philadelphia | 11  |
| Kevin Faulk    | 09/03/20 | Tampa Bay    | 11  |
| Leroy Thompson | 11/13/94 | Minnesota    | 11  |
| James White    | 10/29/18 | Buffalo      | 10  |
| James White    | 10/04/18 | Indianapolis | 10  |
| James White    | 10/01/17 | Carolina     | 10  |
| James White    | 12/06/15 | Philadelphia | 10  |
| Tony Collins   | 11/16/86 | L.A. Raiders | 10  |

# WHITE PLAYOFF NOTES

#### SUPER BOWL RECORD SETTER

White set a Super Bowl record with 14 receptions for 110 yards in Super Bowl LI.

#### MOST RECEPTIONS IN A SUPER BOWL

| Player           | Team          | SB    | Opponent      | Rec. |
|------------------|---------------|-------|---------------|------|
| James White      | New England   | LI    | Atlanta       | 14   |
| Demaryius Thomas | Denver        | XLVII | Seattle       | 13   |
| Dan Ross         | Cincinnati    | XVI   | San Fransisco | 11   |
| Jerry Rice       | San Francisco | XXIX  | San Diego     | 11   |
| Wes Welker       | New England   | XLII  | N.Y. Giants   | 11   |
| Shane Vereen     | New England   | XLIX  | Seattle       | 11   |

White also set a Super Bowl record by scoring 20 points with two rushing touchdowns, one touchdown reception and one two-point conversion.

#### MOST POINTS SCORED IN A SUPER BOWL

| Player        | Team          | SB    | Opponent  | <b>Points</b> |
|---------------|---------------|-------|-----------|---------------|
| James White   | New England   | LI    | Atlanta   | 20            |
| Roger Craig   | San Francisco | XIX   | Miami     | 18            |
| Jerry Rice    | San Francisco | XXIV  | Denver    | 18            |
| Ricky Watters | San Francisco | XXIX  | San Diego | 18            |
| Terrell Davis | Denver        | XXXII | Green Bay | 18            |

#### MOST TOUCHDOWNS IN A SUPER BOWL

| Player        | Team          | SB    | Opponent  | TDs                |
|---------------|---------------|-------|-----------|--------------------|
| James White   | New England   | LI    | Atlanta   | 3 (2 rush, 1 rec.) |
| Roger Craig   | San Francisco | XIX   | Miami     | 3 (2 rec., 1 rush) |
| Jerry Rice    | San Francisco | XXIV  | Denver    | 3 (3 rec.)         |
| Ricky Watters | San Francisco | XXIX  | San Diego | 3 (2 rec., 1 rush) |
| Terrell Davis | Denver        | XXXII | Green Bay | 3 (3 rush)         |

#### WHITE TIES RECEPTIONS RECORD

White's 15 receptions in the 2018 Divisional Playoff win against L.A. Chargers tied Darren Sproles for most catches in a single playoff contest.

#### **MOST RECEPTIONS IN A PLAYOFF GAME**

| Player         | Team         | Rd/Yr  | Opponent      | Receptions |
|----------------|--------------|--------|---------------|------------|
| James White    | New England  | Div/18 | L.A. Chargers | 15         |
| Darren Sproles | New Orleans  | Div/11 | San Francisco | 15         |
| James White    | New England  | SB/16  | Atlanta       | 14         |
| T.Y. Hilton    | Indianapolis | WC/13  | Kansas City   | 13         |
| Chad Morton    | New Orleans  | Div/00 | Minnesota     | 13         |
| Shannon Sharpe | Denver       | WC/93  | L.A. Raiders  | 13         |
| Thurman Thomas | Buffalo      | Div/89 | Cleveland     | 13         |
| Kellen Winslow | San Diego    | Div/81 | Miami         | 13         |

# **DL ADAM BUTLER**

#### **2019 ACCOMPLISHMENTS**

Adam Butler has set a new single-season career-high in 2019 with 5½ sacks. The third-year defensive lineman's previous best was three sacks in 2018.

#### **CAREER-DEFINING CONTEST**

Adam Butler arrived at Vanderbilt as an accomplished high school offensive lineman and spent his freshman season redshirting as a backup at center and guard. During his first offseason, Butler entered a rib eating contest, which judges ruled his team had lost. Butler disagreed and began arguing with the judges. Then Commodore defensive coordinator Bob Shoop was in attendance and witnessed Butler's demeanor and was impressed with his competitive attitude. Shoop convinced then head coach James Franklin to ask Butler to transition to defense.

"Coach Franklin brought me into his office and he asked me what I wanted, and I wanted whatever was best for the team," Butler told The Tennessean. "Because we were so short on defensive linemen at that time, that's how it happened."

# **LB JAMIE COLLINS SR.**

#### **2019 ACCOMPLISHMENTS**

- Jamie Collins Sr. has set a new career single-season mark with six sacks so far in 2019. Now playing in his seventh season, his previous career high was 5½ sacks in 2015 with New England.
- Collins Sr. has three interceptions so far in 2019, a single-season career high. He had recorded two interceptions twice in his career (2014 and 2016).

## **COLLINS FEASTING ON OPPOSING OFFENSES**

Collins Sr. is the only player in the NFL with six or more sacks and three or more interceptions this season. No other player in Patriots history has reached those marks in the same season.

#### PATRIOTS WITH 3+ SACKS AND 3+ INTS - SAME SEASON

| Player            | Season | Sacks | Interceptions |
|-------------------|--------|-------|---------------|
| Jamie Collins Sr. | 2019   | 6     | 3             |
| Mike Vrabel       | 2006   | 41/2  | 3             |
| Vincent Brown     | 1995   | 4     | 4             |
| Tedy Bruschi      | 2004   | 31/2  | 3             |
| Junior Seau       | 2007   | 31/2  | 3             |
| Rodney Harrison   | 2003   | 3     | 3             |

# PATH TO THE NFL

The road to the NFL was anything but easy for linebacker and 2013 second-round draft pick Jamie Collins Sr. The youngest of five siblings growing up in Quentin, Miss., Collins Sr. lost both of his parents when he was six years old and was raised by one of his sisters. Collins Sr. turned to football as an outlet to help him through the tough times.

"It means a lot. It's my living," Collins Sr. told the *Boston Herald*. "It kept me on track." Collins Sr.'s resiliency in dealing with adversity has made a lasting impact on fellow Mississippi native and former Patriots teammate Stevan Ridley, who grew up 30 miles west of Meadville in Natchez, Miss., and got to know Collins through a family friend.

"What I've known about him, he really has been a strong person," Ridley told the Herald. "Anybody that's gone through the things that he's gone through and still finds a way to be successful on the football field, you have to be mentally tough. That's what he's kind of done as a teammate here. He's come in here and accepted his role and done a pretty good job as a rookie."

# **DB NATE EBNER**

## SPECIAL TEAMS TACKLING MACHINE

DB Nate Ebner led the Patriots in 2018 with 13 special teams tackles. Ebner has now tallied at least 10 special teams tackles every season in his seven-year career, with the exception of 2017 when he was limited to nine games due to injury and finished with eight special teams tackles. He posted a career-high 19 special teams tackles in 2016.

# 2018 NFL SPECIAL TEAMS TACKLE LEADERS Player Team Sp. Tms. Tackles Adrian Phillips L.A. Chargers 17 Zeke Turner Arizona 15 Dwayne Harris Oakland 15 Justin Bethel Atlanta 14 Jayron Kearse Minnesota 14 Nate Ebner New England 13 Clayton Fejedelem Cincinnati 13

# **CB STEPHON GILMORE**

#### **LOCK-DOWN DEFENDER**

CB Stephon Gilmore finished second in the NFL with 20 passes defensed in 2018, establishing a single-season career-high. His previous best was 18 passes defensed in 2015 with Buffalo. He also became the sixth defensive back in team history to post 20 passes defensed in a single season. He is has 14 passes defensed so far in 2019

## **2018 PASSES DEFENSED LEADERS**

| Player          | Team        | Passes Defensed |
|-----------------|-------------|-----------------|
| Kyle Fuller     | Chicago     | 21              |
| Stephon Gilmore | New England | 20              |
| Kareem Jackson  | Houston     | 17              |
| Darius Slav     | Detroit     | 16              |

# MOST PASSES DEFENSED IN A SINGLE SEASON IN PATRIOTS HISTORY

| Player                | Passes Defensed |
|-----------------------|-----------------|
| Ty Law (1998)         | 27              |
| Asante Samuel(2006)   | 24              |
| Maurice Hurst (1994). | 23              |
| Ty Law (2003)         | 23              |
| Tyrone Poole (2003).  | 21              |
| Stephen Gilmore (20   | 18)20           |

## **GILMORE LEARNS FROM PATRIOTS PREDECESSORS**

Stephon Gilmore may be one of the best cover corners in football, and recognizes the importance of the history of his position. "I'm a big history person. I like to know my history. I've watched the players who have played the game. I wouldn't be in the position I'm in now without those guys," Gilmore told the *Boston Herald*. As a player who appreciates the history of the game, Gilmore has placed emphasis on building relationships with former Patriots defensive backs and Pro Football Hall of Famers Ty Law and Mike Haynes.

# **DB DURON HARMON**

#### **FOURTH-QUARTER PICKS**

Throughout his seven NFL seasons, Duron Harmon has shown a knack for notching late-game interceptions. Of his 20 career picks, 12 have come in the fourth quarter, with six of those occurring during the final two minutes of the game. Harmon leads the NFL in fourth-quarter interceptions since 2013.

## **FOURTH-QUARTER INTERCEPTIONS**

| Date      | Opponent       | Result   |
|-----------|----------------|----------|
| 10/27/13  | vs. Miami      | W, 27-17 |
| 11/03/13  | vs. Pittsburgh | W, 55-31 |
| 01/10/15* | vs. Baltimore  | W, 35-31 |
| 09/10/15  | vs. Pittsburgh | W, 28-21 |
| 10/29/15  | vs. Miami      | W, 36-7  |
| 09/18/16  | vs. Miami      | W, 31-24 |
| 01/14/17* | vs. Houston    | W, 34-16 |
| 09/24/17  | vs. Houston    | W, 36-33 |
| 11/26/17  | vs. Miami      | W, 35-17 |
| 12/17/17  | at Pittsburgh  | W, 27-24 |
| 12/02/18  | vs. Minnesota  | W, 24-10 |
| 12/16/18  | at Pittsburgh  | L. 10-17 |

## INTERCEPTIONS IN THE FINAL TWO MINUTES OF A GAME

| Date           | Opponent      | Time Remaining |
|----------------|---------------|----------------|
| 10/27/13       | vs. Miami     | 0:55           |
| 01/10/15*      | vs. Baltimore | 1:46           |
| 09/18/16       | vs. Miami     | 0:09           |
| 09/24/17       | vs. Houston   | 0:03           |
| 11/26/17       | vs. Miami     | 1:54           |
| 12/17/17       | at Pittsburgh | 0:09           |
| * Playoff Game |               |                |

# MOST FOURTH-QUARTER INTERCEPTIONS SINCE 2013 (INCLUDING PLAYOFFS)

| Player         | Interceptions |
|----------------|---------------|
| Duron Harmon.  | 12            |
| Richard Sherma | n11           |
| Harrison Smith | 10            |

# **HARMON INTERCEPTION NOTES:**

- Ten of 17 occurred in the fourth quarter. (13-of-20 including postseason)
- Five of 17 occurred in the final two minutes of the game (6-of-20 including postseason).
- Five of 17 occurred in the end zone (6-of-20 including postseason).
- Nine of 17 occurred inside the Patriots red zone (12-of-20 including postseason).
- Thirteen of 17 occurred inside the Patriots 35-yard line (16-of-20 including postseason).
- Five of 17 have occurred against Miami (4-of-5 against Ryan Tannehill).
- Ten of 17 have occurred against either Miami or Pittsburgh.
- 11 of 17 have occurred at Gillette Stadium (13-of-20 including postseason).

## HARMON PICKS ON PITTSBURGH

DB Duron Harmon intercepted two passes against Pittsburgh (12/16/18). Harmon now has five interceptions in six regular-season games against the Steelers, tied for the most interceptions against a single opponent since 2013. He also has five interceptions against Miami since 2013.

# MOST INTERCEPTIONS AGAINST A SINGLE OPPONENT (SINCE 2013)

| Player        | Opponent   | Interceptions |
|---------------|------------|---------------|
| Duron Harmon  | Pittsburgh | 5             |
| Duron Harmon  | Miami      | 5             |
| Reggie Nelson | Pittsburgh | 5             |
| *15 tied at 4 |            |               |

# LB DONT'A HIGHTOWER



#### **WEARING BRUSCHI'S JERSEY #54**

As a first round draft pick, Dont'a Hightower is used to high expectations. Hightower went to training camp with jersey #45 but was switched to jersey #54 prior to the start of his rookie year in 2012. Former LB Tedy Bruschi wore #54 for 13 seasons.

Hightower understands the importance of the number and hopes to live up to its legacy. "I definitely feel honored to be able to wear this num-

ber," Hightower said. "I've read that Tedy didn't want it to be retired and he hoped another linebacker would come in and be able to wear this number and be able to play as well. I feel honored. Tedy was a great player, and he means a lot to this organization. I'm definitely proud to be able to wear this number."

#### HIGHTOWER'S SECOND SCORE

Hightower returned a fumble recovery 26 yards for a touchdown vs. Cleveland (10/27), his 94th regular-season game as a Patriot (109th including playoffs), the second touchdown of his career. His first touchdown was scored in his first NFL game on Sept. 9, 2012 at Tennessee.

#### **WINNER ON MULTIPLE LEVELS**

Dont'a Hightower (three Super Bowl championships and two national titles at Alabama) and Russell Maryland (two national championships at Miami and three Super Bowl Championships with Dallas) are the only two players in NFL history with at least two national championships and two Super Bowl wins.

# **DB DEVIN McCOURTY**

## **WHAT TO WATCH FOR IN 2019**

 The Patriots with Devin and Jason McCourty and the Seahawks with Shaquem and Shaquil Griffin are the only NFL teams to feature twins on their roster this season. Trey and Terrell Edmunds (brothers) are also teammates on the Steelers.

#### **2019 ACCOMPLISHMENTS**

- McCourty moved past Asante Samuel for sole possession of 10th alltime on the franchise interception list and now has 26 career interceptions.
- McCourty had one interception in each of the first four games of the 2019 season, tying a team record for most consecutive games with at least one interception. Mike Haynes set the original mark with a pick in four straight games in 1976. McCourty is the first player to record an interception in each of his team's first four games of the season since Minnesota's Brian Russell in 2003. McCourty is the first Patriots player to achieve the feat.

#### **PICK LEADER**

Devin McCourty is tied for the NFL lead with five interceptions this season, his third career season with five-plus interceptions. That mark is tied with Marcus Peters and Earl Thomas for most seasons with 5-plus interception seasons since 2010. Additionally, McCourty's 26 regular-season interceptions since he entered the league in 2010 are tied for fifth-most in the NFL

#### **NFL INTERCEPTION LEADERS (SINCE 2010)**


| Player          | Team(s)           | Interceptions |
|-----------------|-------------------|---------------|
| Richard Sherman | SEA/SF            | 35            |
| Reggie Nelson   | CIN/OAK           | 31            |
| Earl Thomas III | SEA/BAL           | 30            |
| Marcus Peters   | .KC/LA Rams/BAL   | 27            |
| Devin McCourty. | New England       | 26            |
| Brent Grimes    | ATL/MIA/TB        | 26            |
| Aqib TalibT     | B/NE/DEN/LAR/MIA. | 26            |

#### **McCOUR-TD**

DB Devin McCourty's 84-yard interception return for a touchdown in the win at Buffalo on Oct. 29, 2018 was his first career interception returned for a touchdown and the ninth-longest in team history. The pick-six was McCourty's second career score. His first touchdown came on a 104-yard kickoff return vs. the New York Jets on Oct. 21, 2012.

#### **DOUBLE TROUBLE**

After being selected by the Patriots in the first round of the 2010 NFL Draft, CB Devin McCourty became part of a select group in league history. McCourty's identical twin brother, Jason, joined the Patriots last year. The two became the 12th set of twins to play in the NFL. In the season opener, Devin and Jason became the first set of twins to play together on the same NFL team since 1926 when Gene and Tom Golsen suited up together for the Louisville Colonels. Shaquill and Shaquem Griffin of the Seattle Seahawks also accomplished this unique occurrence on Kickoff Weekend. New England also had twins on the team in 2017, with TE Jacob Hollister on the roster and WR Cody Hollister on the practice squad.



Devin and Jason were cornerbacks in the Rutgers secondary from 2005-08. Devin redshirted for the 2005 season and was a year behind his brother in eligibility. Devin became the second twin to suit up for the Patriots, after CB Kato Serwanga was a member of the team from 1998-2000. His twin brother, Jason, played for San Francisco and Minnesota from 1999-2001. According to McCourty's mother, the two can only be told apart by tiny scars on their faces left by chickenpox.

#### **McCOURTY GOES LONG**

McCourty had a 104-yard kickoff return for a touchdown vs. N.Y. Jets (10/21/12), the second longest kickoff return in team history. Ellis Hobbs has the longest in team history with a 108-yard return for a touchdown at N.Y. Jets on Sept. 9, 2007. McCourty was named AFC Special Teams Player of the Week for his performance.

#### LONGEST KICKOFF RETURN IN PATRIOTS HISTORY

| Ellis Hobbs    | 108TD at N.Y. Jets (09/09/07)   |
|----------------|---------------------------------|
| Devin McCourty | 104TD vs. N. Y. Jets (10/21/12) |

#### IN GOOD COMPANY

Devin McCourty earned Associated Press All-Pro Second Team honors at safety in 2013 and 2016. He also earned Second Team All-Pro Honors as a rookie in 2010 when he played cornerback. McCourty joined Pro Football Hall of Famers Rod Woodson and Ronnie Lott as the only NFL players to earn All-Pro honors at both safety and cornerback.

#### **BROTHERS IN ARMS**

Devin and Jason McCourty have seen first-hand the effects of sickle cell disease. Both their aunt and uncle lived with the disease while their father carried the trait. Devin and Jason partnered with Embrace Kids Foundation to form their own "Tackle Sickle Cell" campaign aiming to educate the public, increase blood donations and raise money and awareness for the fight against sickle cell disease. Devin's work with the local Boston Children's Hospital has helped advance research of the disease with doctors now as close as they've ever been to a cure.

# **LB KYLE VAN NOY**

#### **2019 ACCOMPLISHMENTS**

• Van Noy set a single-season high sack total (6½).

#### **VAN NOY SCORES TWICE IN 2018**

Van Noy recovered a fumble and returned it 46 yards for a touchdown in the regular-season finale win over N.Y. Jets (12/30/18). It marked his second touchdown of the season. He returned a blocked punt 29-yards for a touchdown at Chicago (10/21/18), becoming the first Patriots player with two non-offensive touchdowns in a season since DB Kyle Arrington scored two touchdowns in 2014.

## **NINE STRAIGHT 11-WIN SEASONS**

The Patriots have won 11 games 20 times in team history, including a current streak and NFL-record nine consecutive years dating back to 2010. The Patriots have had 11 or more wins 16 times in Robert Kraft's 25 seasons of ownership after having only four 11-win seasons prior to Kraft purchasing the team (1976, 78, 85-86).

#### **MOST 11-WIN SEASONS SINCE 1970 MERGER**

| Team           | 11+ Win Seasons |
|----------------|-----------------|
| New England    | 20              |
| Dallas         | 17              |
| Pittsburgh     | 17              |
| Denver         | 15              |
| San Francisco. | 15              |

## **MOST CONSECUTIVE 11-WIN SEASONS**

| Team          | Years     | Consec. Seasons w/11+ Wins |
|---------------|-----------|----------------------------|
| New England   | . 2010-18 | 9                          |
| Indianapolis  | 2003-09   | 7                          |
| Dallas        | 1976-81   | 6                          |
| San Francisco | 1994-98   | 5                          |

## **DIVISIONAL DOMINANCE**

The Patriots have the highest winning percentage vs. division opponents from November until the end of the season since 2002.

# TOP LATE-SEASON WINNING PERCENTAGE VS. DIVISION OPPONENTS SINCE 2002

| Team         | W  | L  | T | Pct. |
|--------------|----|----|---|------|
| New England  | 45 | 13 | 0 | .776 |
| Pittsburgh   | 49 | 19 | 0 | .721 |
| Indianapolis | 46 | 18 | 0 | .719 |
| Green Bay    | 41 | 22 | 1 | .648 |
| Seattle      | 39 | 22 | 0 | .639 |

# **TOP-10 OFFENSE**

Since the 1970 merger, the Patriots offense has finished in the top 10 a total of 23 times, including 13 times under Bill Belichick.

#### TOP-10 OFFENSE UNDER BILL BELICHICK

| Year | Rank | Yards per Game |
|------|------|----------------|
| 2018 | 5    | 393.4          |
| 2017 | 1    | 394.2          |
| 2016 | 4    | 386.3          |
| 2015 | 6    | 374.4          |
| 2013 | 7    | 384.5          |
| 2012 | 1    | 427.9          |
| 2011 | 2    | 428.0          |
| 2010 | 8    | 363.8          |
| 2009 | 3    | 397.3          |
| 2008 | 5    | 365.4          |
| 2007 | 1    | 411.3          |
| 2005 | 7    | 352.0          |
| 2004 | 7    | 411.3          |

# **TOP OFFENSE**

The Patriots finished in the top 10 in offense for seven straight seasons (2007-13), third behind the 11 straight by New Orleans (2006-16) and the San Francisco 49ers with 15 (1982-96).

#### **FORCING THE ISSUE**

The Patriots lead the NFL with a plus-223 turnover margin since the 1994 season.

## **NFL TURNOVER MARGIN SINCE 1994**

| New England | +222 |
|-------------|------|
| Kansas City | +154 |
| Green Bay   | +108 |

# STRONG IN THE SECOND HALF

Since 2001, the Patriots have done a remarkable job of finishing the season strong, compiling an NFL-best 112-33 (.772) record in games on or after Thanksgiving.

# PATRIOTS BEFORE AND AFTER THANKSGIVING SINCE 2001

| Season | Pre-Thanksgiving | Post-Thanksgiving       | Overall |
|--------|------------------|-------------------------|---------|
| 2001   | 5-5 (.500)       | 9-0 (1.000)             | 14-5*   |
| 2002   | 6-5 (.545)       | 3-2 (.600)^             | 9-7     |
| 2003   | 9-2 (.818)       | 8-0 (1.00Ó)             | 17-2*   |
| 2004   | 9-1 (.900)       | 8-1 (.889)              | 17-2*   |
| 2005   | 6-4 (.600)       | 5-3 (.625)              | 11-7*   |
| 2006   | 7-3 (.700)       | 7-2 (.777) <sup>*</sup> | 14-5*   |
| 2007   | 10-0 (1.000)     | 8-1 (.889)              | 18-1*   |
| 2008   | 7-4 (.636)       | 4-1 (.800)              | 11-5    |
| 2009   | 7-3 (.700)       | 3-4 (.429)              | 10-7*   |
| 2010   | 8-2 (.800)       | 6-1 (.̇̀857)^́          | 14-3*   |
| 2011   | 7-3 (.700)       | 8-1 (.889)              | 15-4*   |
| 2012   | 7-3 (.700)       | 6-2`(.750)^             | 13-5*   |
| 2013   | 8-3 (.727)       | 5-2 (.833)              | 13-5*   |
| 2014   | 9-2 (.818)       | 6-2 (.750)              | 15-4*   |
| 2015   | 10-0 (1.000)     | 3-5 (.375)              | 13-5*   |
| 2016   | 8-2 (.800)       | 9-0 (1.000)             | 17-2*   |
| 2017   | 8-2 (.800)       | 7-2 (.777)              | 15-4*   |
| 2018   | 7-3 (.700)       | 7-2 (.778)              | 14-5*   |
| 2019   | 10-1 (.909)      | 0-2 (.000)              | ??      |
| Totals | 148-48 (.755)    | 112-33 (.772)           | 250-78  |

<sup>\*-</sup>Includes playoffs ^Includes games played on Thanksgiving

# BEST RECORDS ON OR AFTER THANKSGIVING SINCE 2001 (INCLUDING PLAYOFFS)

| Team         | W   | L  | T | Pct. |
|--------------|-----|----|---|------|
| New England  | 112 | 33 | 0 | .772 |
| Pittsburgh   | 89  | 42 | 0 | .679 |
| Green Bay    | 80  | 50 | 0 | .615 |
| Philadelphia | 78  | 51 | 0 | .605 |
| Indianapolis | 78  | 53 | 0 | 595  |

# Gillette STADIUM

# SHARP AT GILLETTE

The Patriots concluded a 20-game home winning streak with a 20-16 win over Dallas on Oct. 16, 2011. It was the longest home win streak in team history. The Patriots own an overall record of 120-22 (.845) at Gillette Stadium in regular-season games. The NFL record for most consecutive home victories is 27, achieved by Miami from 1971-74.

# HIGHEST HOME WINNING PERCENTAGE SINCE 1970 (MINIMUM 25 GAMES)

| Team        | Stadium              | W-L-T    | Win Pct. |  |
|-------------|----------------------|----------|----------|--|
| New England | Gillette Stadium     | 120-22-0 | .845     |  |
| Miami       | Orange Bowl          | 101-22-1 | .819     |  |
| Minnesota   | Metropolitan Stadium | 64-23-1  | .733     |  |
| Pittsburgh  | Heinz Field          | 109-41-1 | .725     |  |
| Pittsburgh  | Three Rivers Stadium | 169-67-0 | .716     |  |
| Seattle     | Century Link         | 99-43-0  | .697     |  |

# LONGEST HOME WINNING STREAK/PATRIOTS HISTORY (REGULAR SEASON ONLY)

| Streak | First Win     | Last Win      |
|--------|---------------|---------------|
| 20     | Dec. 21, 2008 | Oct. 16, 2011 |
| 18     | Oct. 22, 2017 | Nov. 24, 2019 |
| 18     | Dec. 29, 2002 | Sept. 8, 2005 |
| 16     | Dec. 30, 2012 | Dec. 28, 2014 |
| 12     | Nov. 26, 2006 | Sept. 7, 2008 |
| 10     | Sent 18 1976  | Oct 30 1977   |

# LONGEST HOME WINNING STREAK/NFL HISTORY (REGULAR SEASON ONLY)

| Streak | Team                  |
|--------|-----------------------|
| 27     | Miami (1971-74)       |
| 25     | Green Bay (1995-98)   |
| 24     | Denver (1996-98)      |
| 20     | New England (2008-11) |
| 20     | Green Bay (1928-32)   |

# LONGEST HOME WINNING STREAK/PATRIOTS HISTORY (REGULAR SEASON AND POSTSEASON)

| Streak | First Win     | Last Win      |
|--------|---------------|---------------|
| 21     | Oct. 22, 2017 | Dec. 8, 2019  |
| 21     | Dec. 29, 2002 | Sept. 8, 2005 |

# LONGEST HOME WINNING STREAK/NFL HISTORY (REGULAR SEASON AND POSTSEASON)

| Streak | Team                  |
|--------|-----------------------|
| 31     | Miami (1971-74)       |
| 29     | Green Bay (1995-98)   |
| 21     | New England (2017-19) |
| 21     | New England (2002-05) |
|        | Green Bay (1929-32)   |



# **BEND DON'T BREAK**

During the past 18 seasons, the Patriots defense has consistently ranked higher in points allowed than in yards allowed. The only exceptions came in 2004 and 2015.

#### PATRIOTS DEFENSIVE RANKINGS SINCE 2000

| FAIRIOIS DI | LI LIASIAL KAIAKIIA | 03 3114CL 2000   |
|-------------|---------------------|------------------|
| Year        | Avg. Points Allowed | Avg. Yds Allowed |
| 2019        | 12.9 (1)            | 264.8 (1)        |
| 2018        | 20.3 (7)            | 359.1 (21)       |
|             | 18.5 (5)            |                  |
| 2016        | 15.6 (1)            | 326.4 (8)        |
| 2015        | 19.7 (10)           | 339.4 (9)        |
| 2014        | 19.5 (8)            | 344.1 (13)       |
| 2013        | 21.1 (10)           | 373.1 (26)       |
| 2012        | 20.7 (9t)           | 373.3 (25)       |
| 2011        | 21.4 (15)           | 411.1 (31)       |
| 2010        | 19.6 (8)            | 365.5 (25)       |
| 2009        | 17.8 (5)            | 320.2 (11)       |
| 2008        | 19.3 (8)            | 309.0 (10)       |
| 2007        | 17.1 (4)            | 288.3 (4)        |
| 2006        | 14.8 (2)            | 294.4 (6)        |
| 2005        | 21.1 (17)           | 330.2 (26)       |
| 2004        | 16.3 (2t)           | 310.6 (9)        |
| 2003        | 14.9 (1)            | 291.6 (7)        |
|             | 21.6 (17)           |                  |
|             | 17.0 (6)            |                  |
|             | 21.1 (17)           |                  |

# IN A RUSH FOR THE END ZONE

Since 2003, the Patriots are the only team to average at least one rushing touchdown per game. The Patriots have 292 rushing touchdowns in 269 games.

# RUSHING TOUCHDOWNS SINCE 2003 (REGULAR SEASON ONLY)

| Team        | Rush TDs since 2003 |
|-------------|---------------------|
| New England | 292                 |
| Kansas City | 266                 |
| Carolina    | 260                 |
| New Orleans | 259                 |

#### HISTORIC SCORING CLIP

The Patriots had a historic scoring output over a three-game span in October and November 2014. New England tied a team record by scoring 40 or more points in three consecutive games from Oct. 26 to Nov. 16. The Patriots also scored 40 or more in three straight games in 2007. The Patriots have scored 40 or more points 62 times in team history, including 35 times since Bill Belichick became head coach in 2000, and 19 times since 2010.

#### MOST CONSECUTIVE GAMES WITH 40+ POINTS IN PATRIOTS HISTORY

| Gm | Year | Game 1                  | Game 2                    | Game 3                 |
|----|------|-------------------------|---------------------------|------------------------|
| 3  | 2014 | 10/26/14 (51-23 v. CHI) | 11/02/14 (43-21 v. DEN)   | 11/16/14 (42-20 @ IND) |
| 3  | 2007 | 10/14/07 (48-27 @ DAL)  | 10/21/07 (49-28 @ MIA)    | 10/28/07 (52-7 v. WAS) |
| 2  | 1962 | 09/21/62 (41-16 v. DEN) | 10/06/62 (43-14 @ NYT)    |                        |
| 2  | 2002 | 09/15/02 (44-7 @ NYJ)   | 09/22/02 (41-38 v. KC)    |                        |
| 2  | 2008 | 12/14/08 (49-26 @ OAK)  | 12/21/08 (47-7 v. ARZ)    |                        |
| 2  | 2010 | 11/25/10 (45-24 @ DET)  | 12/06/10 (45-3 v. NYJ)    |                        |
| 2  | 2012 | 11/18/12 (59-24 v. IND) | 11/22/12 (49-19 @ NYJ)    |                        |
| 2  | 2015 | 09/20/15 (40-32 @ BUF)  | 09/27/15 (51-17 vs. JACK) |                        |

# **SCORING FLURRY**

The Patriots scored three touchdowns in a 57-second span during the final two minutes of the first half against Chicago on Oct. 26, 2014, turning a 17-7 lead into a 38-7 cushion. It was the fastest three-touchdown flurry in the NFL since the Patriots had three touchdowns in 52 seconds against the New York Jets on Nov. 22, 2012. The Patriots are one of three teams to score three touchdowns in under a minute since the 1970 merger, and are the only team to have achieved the feat twice.

# NFL TEAMS TO SCORE THREE TDS IN LESS THAN ONE MINUTE

| _           | _         | _        |
|-------------|-----------|----------|
| Team        | Opponent  | Date     |
| New England | Chicago   | 10/26/14 |
| New England | N.Y. Jets | 11/22/12 |
| Seattle     | Minnesota | 09/29/02 |
| Atlanta     | Carolina  | 10/04/98 |

# HOW THE PATRIOTS SCORED THREE TOUCHDOWNS IN 57 SECONDS:

- Rob Gronkowski caught a 2-yard touchdown pass from Tom Brady with 1:57 left in the first half to make the score 24-7 and cap off a 10-play, 80-yard drive.
- After the Patriots defense forced a three-and-out, a 42-yard Julian Edelman punt return gave New England possession at the Chicago 9-yard line, and Brady found Brandon LaFell for a 9-yard touchdown on the next play to give the Patriots a 31-7 lead with 1:07 left in the first half.
- On the Bears first play following the LaFell touchdown, Zach Moore forced a Jay Cutler fumble that was recovered by Rob Ninkovich and returned for a 15-yard touchdown that gave the Patriots a 38-7 Patriots lead with 55 seconds left in the first half.

# A COMEBACK FOR THE AGES

The Patriots came back from a 24-point deficit to defeat the Broncos, 34-31, in overtime in a Sunday Night Football matchup on Nov. 24, 2013, marking the largest regular-season comeback win in team history, after trailing 24-0 at halftime.

New England's previous best comeback win was from a 23-0 deficit to win, 38-23, vs. Seattle (09/16/84). The Patriots also came back from 22 points down to win at the New York Giants, 23-22 (12/21/96). The Patriots have come from 21 points down to win four times, most recently vs. Buffalo (01/01/12).

# **ALL-TIME PLAYOFF RESULTS**

The Patriots have compiled a 37-20 record in their 57 playoff games and their .649 playoff winning percentage is the best in NFL history among teams that have played at least 15 playoff games.

#### PATRIOTS PLAYOFF RECORD BY ROUND

| Round            | Record |
|------------------|--------|
| First Round*     | 0-1    |
| Wild Card Round  | 4-3    |
| Divisional Round | 16-6   |
| AFC Championship | 11-4   |
| AFL Championship | 0-1    |
| Super Bowl       | 6-5    |
| Total            | 37-20  |

\*1982 Strike Season

# ALL-TIME BEST NFL PLAYOFF RECORDS (MINIMUM 15 POSTSEASON GAMES)

| (MINIMUM IS I OSTSEASON CAMES) |                               |  |  |
|--------------------------------|-------------------------------|--|--|
| Wins                           | Losses                        | Win Pct.   |  |
| 37                             | 20                            | .649   |  |
| 15                             | 9                             | .625   |  |
| 34                             | 22                            | .607   |  |
| 30                             | 20                            | .600   |  |
| 36                             | 25                            | .590   |  |
| 25                             | 19                            | .568   |  |
| 35                             | 28                            | .556   |  |
|                                | <b>Wins 37</b> 15 34 30 36 25 | Wins     Losses       37     20       15     9       34     22       30     20       36     25       25     19 |  |

## MOST POSTSEASON WINS ALL-TIME

| Team                 | Wins |
|----------------------|------|
| New England Patriots | 37   |
| Pittsburgh Steelers  | 36   |
| Dallas Cowboys       | 35   |
| Green Bay Packers    | 34   |
| San Francisco 49ers  | 30   |
| Oakland Raiders      | 25   |

# **PATRIOTS IN THE PLAYOFFS**

The Patriots have qualified for the playoffs 26 times in their 59-year history. Twenty of those playoff berths have come in the 25 seasons since Robert Kraft purchased the team in 1994, a dramatic contrast to the six total playoff berths the team earned in its first 34 years of existence. The Patriots have won 21 division crowns, including 16 in the last 18 seasons, and 18 of which have come since Robert Kraft's purchase in 1994.

# **PATRIOTS PLAYOFF SEASONS (26)**

| PAIRIOIS PLATOFF SEASONS (26) |                           |      |      |                       |
|-------------------------------|---------------------------|------|------|-----------------------|
| Year                          | How Qualified             | Seed | Rec. | Result                |
| 2018                          | Division Champions        | 2    | 3-0  | Super Bowl Champions  |
| 2017                          | Division Champions        | 1    | 2-1  | AFC Champions         |
| 2016                          | Division Champions        | 1    | 3-0  | Super Bowl Champions  |
| 2015                          | Division Champions        | 2    | 1-1  | AFC Championship Game |
| 2014                          | Division Champions        | 1    | 3-0  | Super Bowl Champions  |
| 2013                          | Division Champions        | 2    | 1-1  | AFC Championship Game |
| 2012                          | Division Champions        | 2    | 1-1  | AFC Championship Game |
| 2011                          | Division Champions        | 1    | 2-1  | AFC Champions         |
| 2010                          | Division Champions        | 1    | 0-1  | AFC Divisional Round  |
| 2009                          | Division Champions        | 3    | 0-1  | Wild Card Round       |
| 2007                          | Division Champions        | 1    | 2-1  | AFC Champions         |
| 2006                          | Division Champions        | 4    | 2-1  | AFC Championship Game |
| 2005                          | Division Champions        | 4    | 1-1  | AFC Divisional Round  |
| 2004                          | Division Champions        | 2    | 3-0  | Super Bowl Champions  |
| 2003                          | Division Champions        | 1    | 3-0  | Super Bowl Champions  |
| 2001                          | Division Champions        | 2    | 3-0  | Super Bowl Champions  |
| 1998                          | Wild Card                 | 6    | 0-1  | Wild Card Round       |
| 1997                          | Division Champions        | 3    | 1-1  | AFC Divisional Round  |
| 1996                          | <b>Division Champions</b> | 2    | 2-1  | AFC Champions         |
| 1994                          | Wild Card                 | 5    | 0-1  | Wild Card Round       |
| 1986                          | Division Champions        | 3    | 0-1  | AFC Divisional Round  |
| 1985                          | Wild Card                 | 5    | 3-1  | AFC Champions         |
| 1982*                         | 16-Team Format            | 7    | 0-1  | First Round           |
| 1978                          | Division Champions        | 2    | 0-1  | AFC Divisional Round  |
| 1976                          | Wild Card                 | 4    | 0-1  | AFC Divisional Round  |
| 1963                          | Division Champions        |      | 1-1  | AFL Championship Game |

\*-Strike Year | Bold indicates Kraft era

37-20 Record

# **PLAYOFF BERTHS UNDER KRAFT**

New England has qualified for the playoffs 26 times in its 59-year history. The Patriots have earned 20 of those playoff berths in the 25 seasons since Robert Kraft purchased the team in 1994. New England has won 21 division crowns overall (20 AFC East crowns) and has qualified as a Wild Card team on four occasions (1998, 1994, 1985 and 1976).



The Patriots also qualified for the playoffs in 1982 as part of a 16-team tournament following a players' strike.

# **ANNUAL ACHIEVEMENT**

The Patriots won more than half of their games for the 19th straight year in 2019. They are the first team to win more than half of their games in 19 straight seasons since free agency began in 1993.

The Patriots are also the first team to win more than half of their games in 19 straight seasons since the 1970 AFL-NFL merger, moving past the 49ers (16 straight from 1983-98) and the Cowboys (16 straight from 1970-85).

The Patriots have now won nine or more games in 23 of the 26 seasons Robert Kraft has owned the team.

# MOST CONSECUTIVE WINNING SEASONS (SINCE 1970 NFL MERGER)

| Team          | Years   | Winning Seasons |
|---------------|---------|-----------------|
| New England   | 2001-19 | 19              |
| San Francisco | 1983-98 | 16              |
| Dallas        | 1970-85 | 16              |
| Oakland       | 1970-80 | 11              |

## MOST CONSECUTIVE WINNING SEASONS ALL-TIME

| JOI CONSECUI  | I A F AAII AI AII AC | JEASONS ALL I IIVIL |
|---------------|----------------------|---------------------|
| Team          | Years                | Winning Seasons     |
| Dallas        | 1966-85              | 20                  |
| New England   | 2001-19              | 19                  |
| San Francisco | 1983-98              | 16                  |
| Oakland       | 1965-80              | 16                  |
| Chicago       | 1930-44              | 15                  |
| Green Bay     | 1934-47              | 14                  |
| Cleveland     | 1957-69              | 13                  |
|               |                      |                     |

## CONTINUED ADVANCEMENT

# TEAMS TO WIN AT LEAST ONE PLAYOFF GAME IN CONSECUTIVE SEASONS

| Team         | Years   | Consec. Seasons | Wins |
|--------------|---------|-----------------|------|
| New England  | 2011-18 | 8               | 16   |
| Dallas       | 1991-96 | 6               | 12   |
| New England  | 2003-07 | 5               | 11   |
| Seattle      | 2012-16 | 5               | 8    |
| Baltimore    | 2008-12 | 5               | 9    |
| Philadelphia | 2000-04 | 5               | 7    |
| Green Bay    | 1993-97 | 5               | 9    |
| Oakland      | 1973-77 | 5               | 7    |

# **2018 AFC EAST CHAMPIONS**

The New England Patriots claimed the AFC East Division title for the 10th consecutive season and for the 18th time under Robert Kraft in 2018. New England joined the Atlanta Braves as the only franchises from the NFL, NBA, MLB or NHL to win at least 10 straight division titles. Atlanta won 14 consecutive division championships from 1991-2005.

## **DIVISION CHAMPIONSHIPS SINCE 1994**

| New England  | 18 |
|--------------|----|
| Pittsburgh   |    |
| Green Bay    |    |
| Indianapolis | 10 |

## **PLAYOFF TRENDS SINCE 1970**

# PATRIOTS PLAYOFF TRENDS (SINCE 1970 NFL MERGER)

| All-Time (36-19)                      | Record |
|---------------------------------------|--------|
| vs. AFC                               | 30-14  |
| vs. NFC                               | 6-5    |
| Home                                  | 23-4   |
| Away                                  |        |
| Leading at Halftime                   | 27-4   |
| Trailing at Halftime                  |        |
| Tied at Halftime                      |        |
| Leading After 3 Quarters              | 26-4   |
| Tied After 3 Quarters                 | 4-0    |
| Trailing After 3 Quarters             |        |
| Decided by 7 Points or Fewer          | 15-9   |
| Decided by 3 Points or Fewer          | 7-4    |
| When Scoring First                    |        |
| When Not Scoring First                | 9-12   |
| Positive Turnover Ratio               |        |
| Even Turnover Ratio                   |        |
| Negative Turnover Ratio               |        |
| Winning or Even Penalty Ratio         | 27-4   |
| Losing Penalty Ratio                  | 9-15   |
| With a 100-Yard Rusher                | 11-0   |
| Without a 100-Yard Rusher             |        |
| With a 100-Yard Receiver              | 19-8   |
| Without a 100-Yard Receiver           | 17-11  |
| When Allowing a 100-Yard Rusher       | 4-5    |
| When Not Allowing a 100-Yard Rusher   |        |
| When Allowing a 100-Yard Receiver     | 9-8    |
| When Not Allowing a 100-Yard Receiver |        |
| With a 300-Yard Passer                | 12-4   |
| Without a 300-Yard Passer             | 24-15  |
| Allowing a 300-Yard Passer            | 8-3    |
| Not Allowing a 300-Yard Passer        | 28-16  |

# **MOST PLAYOFF WINS IN A DECADE**

The Patriots have won 16 playoff games so far this decade to set a new record for the most playoff victories by any NFL team in a decade.

#### MOST PLAYOFF VICTORIES IN A DECADE

| Team          |              | Playoff Wins | Championships     |
|---------------|--------------|--------------|-------------------|
| New England   | 2010-present | t 16         | 2014, 16, 18      |
| New England   | 2000s        | 14           | 2001, 03, 04      |
| Dallas        | 1970s        | 14           | 1971, 77          |
| Pittsburgh    | 1970s        | 14           | 1974-75, 1978-79  |
| San Francisco | 1980s        | 13           | 1981, 84, 1988-89 |
| Dallas        | 1990s        | 12           | 1992-93, 95       |
| Washington    | 1980s        | 11           | 1982, 87          |
| Buffalo       | 1990s        | 10           |                   |
| Philadelphia  | 2000s        | 10           | -                 |
| Pittsburgh    | 2000s        | 10           | 2005, 08          |

# **SUSTAINED PLAYOFF SUCCESS**

The Patriots have won 12 playoff games from 2014-present, the NFL's highest playoff victory total over a five-season span.

# MOST PLAYOFF VICTORIES IN A FIVE-YEAR SPAN

| Team        | 5-Year Span  | Playoff Wins | SB Wins |
|-------------|--------------|--------------|---------|
| New England | 2014-present | 12           | 3       |
| New England | 2003-07      | 11           | 2       |
| Dallas      | 1991-95      | 11           | 3       |
| Dallas      | 1992-96      | 11           | 3       |
| New England | 2013-17      | 10           | 2       |
| New England | 2001-05      | 10           | 3       |
| Pittsburgh  | 1974-78      | 10           | 3       |
| Pittsburgh  | 1975-79      | 10           | 3       |

## PATS REACH 50 PLAYOFF GAMES

The Patriots are one of five NFL teams with 50 postseason games.

#### MOST POSTSEASON GAMES PLAYED

| Team          | Games Played |
|---------------|--------------|
| Dallas        | 63           |
| Pittsburgh    | 61           |
| New England   | 57           |
| Green Bay     | 56           |
| San Francisco | 50           |

# PATRIOTS AT HOME IN THE PLAYOFFS

The Patriots are 23-4 (.852) at home in the playoffs in their history. Twenty-six of the franchise's 27 home playoff games have taken place since Robert Kraft purchased the team 25 years ago. After Kraft bought the team, the Patriots won 11 consecutive home playoff games before experiencing a home loss.

#### PATRIOTS AT HOME IN THE PLAYOFFS (23-4)

| FAIR     | IOIS AT HOME IN  | THE PLATO     | гг <b>э</b> (, | 23 <sup>-4</sup> / |
|----------|------------------|---------------|----------------|--------------------|
| Date     | Round            | Opponent      | W/L            | Score              |
| 01/13/19 | AFC Divisional   | L.A. Chargers | W              | 41-28              |
| 01/21/18 | AFC Championship | Jacksonville  | W              | 24-20              |
| 01/13/18 | AFC Divisional   | Tennessee     | W              | 35-14              |
| 01/22/17 | AFC Championship | Pittsburgh    | W              | 36-17              |
| 01/14/17 | AFC Divisional   | Houston       | W              | 34-16              |
| 01/16/16 | AFC Divisional   | Kansas City   | W              | 27-20              |
| 01/18/15 | AFC Championship | Indianapolis  | W              | 45-7               |
| 01/10/15 | AFC Divisional   | Baltimore     | W              | 35-31              |
| 01/11/14 | AFC Divisional   | Indianapolis  | W              | 43-22              |
| 01/20/13 | AFC Championship | Baltimore     | L              | 13-28              |
| 01/13/13 | AFC Divisional   | Houston       | W              | 41-28              |
| 01/22/12 | AFC Championship | Baltimore     | W              | 23-20              |
| 01/14/12 | AFC Divisional   | Denver        | W              | 45-10              |
| 01/16/11 | AFC Divisional   | N.Y. Jets     | L              | 21-28              |
| 01/10/10 | AFC Wild Card    | Baltimore     | L              | 14-33              |
| 01/20/08 | AFC Championship | San Diego     | W              | 21-12              |
| 01/12/08 | AFC Divisional   | Jacksonville  | W              | 31-20              |
| 01/07/07 | AFC Wild Card    | N.Y. Jets     | W              | 37-16              |
| 01/07/06 | AFC Wild Card    | Jacksonville  | W              | 28-3               |
| 01/16/05 | AFC Divisional   | Indianapolis  | W              | 20-3               |
| 01/18/04 | AFC Championship | Indianapolis  | W              | 24-14              |
| 01/10/04 | AFC Divisional   | Tennessee     | W              | 17-14              |
| 01/19/02 | AFC Divisional   | Oakland       | W              | 16-13 (OT)         |
| 12/28/97 | AFC Wild Card    | Miami         | W              | 17-3               |
| 01/12/97 | AFC Championship | Jacksonville  | W              | 20-6               |
| 01/05/97 | AFC Divisional   | Pittsburgh    | W              | 28-3               |
| 12/31/78 | AFC Divisional   | Houston       | L              | 14-31              |

# **HOME DOMINANCE**

The Patriots have a 23-4 (.852) all-time record in home playoff games. The Patriots .852 winning percentage at home in the post-season is first among teams with at least 15 home playoff games and their 23 wins are the most. The Patriots are one of four teams with at least 20 wins at home. Pittsburgh and Dallas have 21 home wins in the postseason, followed by San Francisco (20).

# **BEST HOME PLAYOFF RECORDS**

| DEST HOME PLATOFF RECORDS |        |          |
|---------------------------|--------|----------|
| Team                      | Record | Win Pct. |
| New England               | 23-4   | 852      |
| Oakland                   | 19-5   | 792      |
| Green Bay                 | 18-5   |          |
| Denver                    | 17-5   | 773      |
| Washington                | 13-5   | 722      |
| Dallas                    | 21-9   | 700      |
| San Francisco             | 20-9   | 690      |

# **CONSECUTIVE PLAYOFF SEASONS**

The Patriots have made the playoffs in 10 straight seasons (2009-18), setting an NFL record for most consecutive seasons reaching the postseason.

#### MOST CONSECUTIVE PLAYOFF SEASONS IN NFL HISTORY

| Team         | Consec. Playoff Seasons (Years) |
|--------------|---------------------------------|
| New England  | 10 (2009-18)                    |
| Dallas       | 9 (1975-83)                     |
| Indianapolis | 9 (2002-10)                     |
| Green Bay    | 8 (2009-16)                     |
| Pittsburgh   | 8 (1972-79)                     |
| L.A. Rams    | 8 (1973-80)                     |
| Dallas       | 8 (1966-73)                     |

# **EIGHT STRAIGHT AFC CHAMP. GAMES**

The Patriots advanced to the AFC Championship for the eighth straight season in 2018, the most consecutive conference title appearances by an NFL team in history.

# MOST CONSECUTIVE CONFERENCE CHAMPIONSHIP GAME APPEARANCES SINCE 1970 MERGER

| Team          | Years       | Results                      |
|---------------|-------------|------------------------------|
| New England   | (8) 2011-18 | (5-3) W, L, L, W, L, W, W, W |
| Oakland       | (5) 1973-77 | (1-4) L, L, L, W, L          |
| Philadelphia  | (4) 2001-04 | (1-3) L, L, L, W             |
| Buffalo Bills | (4) 1990-93 | (4-0) W, W, W, W             |
| Dallas        | (4) 1970-73 | (2-2) W, W, L, L             |
| Dallas        | (4) 1992-95 | (3-1) W, W, L, W             |
| San Francisco | (3) 2011-13 | (1-2) L, W, L                |
| Dallas        | (3) 1980-82 | (0-3) L, L, L                |
| Green Bay     | (3) 1995-97 | (2-1) L, W, W                |
| Miami         | (3) 1971-73 | (3-0) W, W, W                |
| Pittsburgh    | (3) 1974-76 | (2-1) W, W, L                |
| San Francisco | (3) 1992-94 | (1-2) L, L, W                |
| San Francisco | (3) 1988-90 | (2-1) W, W, L                |
| St. Louis     | (3) 1974-76 | (0-3) L, L, L                |

# **PATRIOTS EARN ANOTHER BYE**

The Patriots secured a first round playoff bye in 2018 for the 13th time since 2001 - a feat unmatched by any team in the NFL in the last 18 years.

#### **MOST PLAYOFF BYES SINCE 2001**

| Team         | Playoff Byes |
|--------------|--------------|
| New England  | 13           |
| Denver       | 5            |
| Pittsburgh   | 5            |
| Atlanta      | 4            |
| Chicago      | 4            |
| Philadelphia | 4            |

# **MOST BYES SINCE 1990**

The Patriots earned a first-round bye in the 2018 NFL playoffs and lead the NFL with 14 first-round byes since the current NFL playoff format was instituted in 1990. The Patriots earned a first-round bye for the ninth consecutive season, becoming the first team in NFL history to do so. Dallas and San Francisco earned four straight byes from 1992-95 and Denver had four straight from 2012-15.

## **MOST BYES SINCE 1990**

| Team          | Playoff Byes |
|---------------|--------------|
| New England   | 14           |
| Pittsburgh    | 9            |
| Denver        | 8            |
| San Francisco | 8            |

## **TITLE TOWN**

The Patriots extended their mark to 10 straight division titles in 2018. They join the Atlanta Braves (14) as the only franchises from the NFL, NBA, MLB or NHL to win at least 10 straight division titles. The New York Yankees (1998-06), Colorado Avalanche (1995-03), L.A. Lakers (1982-90) and Boston Celtics (1957-65) are the teams from the other major four sports that have streaks of nine straight titles.

#### MOST CONSECUTIVE DIVISION TITLES

| Team          | Division               | Titles | Years   |
|---------------|------------------------|--------|---------|
| New England   | AFC East               | 10     | 2009-18 |
| L.A. Rams     | NFC West               | 7      | 1973-79 |
| Pittsburgh    | AFC Central            | 6      | 1974-79 |
| Minnesota     | NFC Central            | 6      | 1973-78 |
| Dallas        | NFL Capitol/NFC East   | 6      | 1966-71 |
| Cleveland     | American/Eastern Conf. | 6      | 1950-55 |
| New England   | AFC East               | 5      | 2003-07 |
| Denver        | AFC West               | 5      | 2011-15 |
| Indianapolis  | AFC South              | 5      | 2003-07 |
| Dallas        | NFC East               | 5      | 1992-96 |
| San Francisco | NFC West               | 5      | 1986-90 |
| Chicago       | NFC Central            | 5      | 1984-88 |
| Oakland       | AFC West               | 5      | 1972-76 |

The Patriots have won the AFC East for 10 straight seasons, besting the five straight the team won from 2003-07 for the longest streak in AFC East division history. The Patriots have won 16 of the last 18 division crowns. The Patriots have won 18 division titles in the 25 seasons since Robert Kraft bought the team in 1994.

#### MOST CONSECUTIVE AFC EAST TITLES

| Team            | Streak | Years        |
|-----------------|--------|--------------|
| New England     | 10     | 2009-18      |
| New England     | 5      | 2003-07      |
| Buffalo         | 4      | 1988-91      |
| Miami           | 4      | 1981, 83-85* |
| Miami           | 4      | 1971-74      |
| Baltimore Colts | 3      | 1975-77      |
| Buffalo Bills   | 3      | 1964-66@     |

\*Due to 1982 strike, the NFL played just a nine-game season and the standings were not divided into divisions that season.

@AFL

#### **ALL-TIME SUPER BOWL BERTHS**

The Patriots advanced to their 11th Super Bowl with a win over Kansas City in the 2018 AFC Championship Game, a total that is the most in NFL history.

# **MOST SUPER BOWL APPEARANCES**

| Team                  | Super Bowls |
|-----------------------|-------------|
| New England           | 11          |
| Dallas                | 8           |
| Denver                | 8           |
| Pittsburgh Steelers   | 8           |
| San Francisco 49ers   | 6           |
| GB, NYG, OAK, WAS, MI | A5          |

# WINNING TANDEM

Bill Belichick and Tom Brady are the winningest coach and quarterback tandem in the postseason and continued to build on their success in 2018.

# MOST POSTSEASON APPEARANCES

| QB/HC                     | Playoff Wins |
|---------------------------|--------------|
| Bill Belichick/Tom Brady  | 30           |
| Chuck Noll/Terry Bradshaw | 14           |
| Tom Landry/Roger Staubac  | h11          |

The Patriots Football Network (PFN) is the full portfolio of media offerings from the six-time Super Bowl Champion New England Patriots. PFN provides Patriots content produced both in-house and with media partners spanning print, television, radio and the Internet.

# **PATRIOTS ALL ACCESS**

The Emmy Award-winning "Patriots All-Access" airs weekly throughout the season on WBZ-TV Channel 4 in Boston and regional affiliates in Hartford, Providence, Springfield, Burlington, Portland and Bangor. "Patriots All-Access" features exclusive behind-the-scenes access and in-depth weekly features on Patriots players and personnel. Hosted by WBZ's Steve Burton, the show features weekly sit-downs with Bill Belichick including the popular "Belestrator" segment where the coach breaks down upcoming opponents with Scott Zolak.

"Patriots All-Access" airs Fridays from 7-8 p.m. on **WBZ-TV** and Sunday from 9-10 a.m. on **myTV38** in Boston. **Check local listings for airtime.** 

# PATRIOTS THIS WEEK

Insider information. Passionate debate. Timely analysis. That's what "Patriots This Week" delivers. The show, hosted by Bob Socci with former Patriots Scott Zolak and Matt Chatham, is a fast-paced, half-hour of football talk. From breaking down the previous contest to game planning the next opponent, there's no better way to get ready for football than "Patriots This Week" — every Friday night at 10:30 p.m. on NBC Sports Boston.

## **PATRIOTS.COM**

#### **NEWS**

Patriots.com features daily updates and exclusive content from the writers of Patriots Football Weekly, offering everything from breaking news to player features and the popular "Unfiltered Q&A" postings.

#### **VIDEO**

The Patriots offer video ready for any device with a screen. Live video includes every Coach Belichick and Tom Brady press conferences, the Dunkin' pregame and postgame shows and other events such as special episodes of Patriots All-Access and the Patriots Hall of Fame induction ceremony. On demand video ranges from daily news updates, special features, player interviews, game highlights and Patriots Cheerleaders. Video offerings also include exclusive content such as postgame locker room celebrations and "Belichick Breakdowns" where coach gives his unique insight into opponents and plays.

#### **AUDIO**

Live, original radio shows and on demand podcasts produced from the studios at Gillette Stadium are available on Patriots.com, the Patriots app, Tuneln Radio, iTunes and other podcast platforms. The line-up includes "Patriots Unfiltered," the team's flagship show featuring the writers from Patriots.com and "Patriots Playbook" with John Rooke. New for 2019 - "Patriots Off Topic" is a weekly podcast hosted by Lifestyle editor Angelique Fiske and Patriots social media editor Mackenzie Knoop, covering all things Patriots off the field, in the community and on social media.

Additional audio content includes every press conference and conference call, player interviews, Training Camp-cast, Patriots Roster Report, Patriots Prospect Reports and special live NFL Draft shows. Wherever there's a speaker, there's Patriots audio, anytime, anywhere. Check Patriots.com for in-season and out-of-season schedules.

#### **PHOTOS**

The Patriots in-house photographers produce the largest selection of Patriots game action and behind-the-scenes photos in the world. Hundreds of player and cheerleader galleries will keep you clicking!

#### **PATRIOTS SOCIAL MEDIA**

The Patriots social media channels bring the fans closer to the team with unmatched behind-the-scenes access. From press releases and roster transactions to action photos and exclusive videos, the Patriots social media accounts are a must follow for all Patriots fans. The Patriots are active on multiple platforms, providing on-field statistics and milestones, off-the-field lifestyle content as well as information, news and updates. Follow the team's official accounts: Facebook (NewEnglandPatriots), Twitter (@patriots), Instagram (@patriots), Snapchat ('patriots'), YouTube (patriots), Google+ (+patriots) and Pinterest (patriots).

## **PATRIOTS MONDAY ON WEEK**

WEEI Sports Radio broadcasts Patriots Monday each week, offering fans unique insight and analysis from Coach Belichick and Tom Brady in addition to other Patriots players. WEEI will broadcast Patriots Monday each week, kicking off with "The Greg Hill Show" at 6 a.m.

# **PATRIOTS FRIDAY ON WEEL**

WEEI also broadcasts Patriots Friday each week, offering fans a look ahead at the weekend's game, match ups and rivalries. Various Patriots players will be featured on air. WEEI will broadcast Patriots Fridays each week throughout the season with Greg Hill from "The Greg Hill Show".

# 98.5 THE SPORTS HUB PATRIOTS RADIO NETWORK





#### FLAGSHIP STATION OF THE NEW ENGLAND PATRIOTS

98.5 FM

98.5 The Sports Hub is the Patriots flagship station, broadcasting every Patriots game across its radio network and featuring broadcasting duo Bob Socci and Scott Zolak. Three hours prior to kickoff, during halftime and after the game, Marc Bertrand and Chris Gasper will be serving up all the timely news and notes, while Jim Murray will join Bertrand for the postgame news, including live sound from the postgame press conferences.

# **FLAGSHIP STATION**

**Roston** 

WR7-FM

| MASSAC | HUSETTS     |          |
|--------|-------------|----------|
| WBZ-FM | Boston      | 98.5 FM  |
| WAQY   | Springfield | 102.1 FM |
| WBEC   | Pittsfield  | 1420 AM  |
| WPKZ   | Fitchburg   | 1280 AM  |
| WNAW   | North Adams | 1230 AM  |
| WBSM   | New Bedford | 1420 AM  |
| WPVQ   | Greenfield  | 95.3 FM  |
| WSAR   | Fall River  | 1480 AM  |
| WWFX   | Worcester   | 100.1 FM |
| WXTK   | Hvannis     | 95.1 FM  |

# WBOQ **MAINE**

WMRC

| WBLM | Portland     | 102.9 FM |
|------|--------------|----------|
| WEBB | Augusta      | 98.5 FM  |
| WEZQ | Bangor       | 92.9 FM  |
| WOZI | Presque Isle | 1390 AM  |

Gloucester

Milford 103.1 FM/1490 AM

# CONNECTICUT

| WTIC | Hartford   | 1080 AM  |
|------|------------|----------|
| WINY | Putnam     | 1350 AM  |
| WMOS | New London | 102.3 FM |
| WGCH | Greenwich  | 1490 AM  |
| WINE | Brookfield | 940 AM   |

#### **NEW HAMPSHIRE**

| WFNQ | Nashua    |          | 106.3  | FM |
|------|-----------|----------|--------|----|
| WPKQ | North Co  | nway     | 103.7  | FM |
| WSAK | Hampton   |          | 102.1  | FM |
| WSHK | Portsmout | h/Dover  | 105.3  | FM |
| WNNH | Concord   |          | 99.1   | FM |
| WLNH | Laconia   |          | 98.3   | FM |
| WEMJ | Laconia   | 107.3 FI | M/1490 | AM |
| WINQ | Keene     |          | 98.7   | FM |
| WXXK | Lebanon   |          | 100.5  | FM |
|      |           |          |        |    |

#### **VERMONT**

| WCPV | Burlington       | 101.3 | FΝ |
|------|------------------|-------|----|
| WDVT | Rutland          | 94.5  | FΝ |
| WIKE | Newport          | 1490  | ٩N |
| WKVT | Brattleboro      | 92.7  | FΝ |
| WRFK | Barre/Montpelier | 107.1 | FΝ |
| WSTJ | St. Johnsbury    | 1340  | ٩N |

#### **RHODE ISLAND**

| WPRO | Providence | 630 AM  |
|------|------------|---------|
| WEAN | Providence | 99.7 FM |

#### **NEW YORK**

| WHTK | Rochester | 1280 AM |
|------|-----------|---------|



# WINNINGEST PRO SPORTS TEAMS SINCE 1994

## PATRIOTS ARE WINNINGEST PRO SPORTS FRANCHISE SINCE 1994

Since the 1994 season, the Patriots have won 70.0 percent of their regular season games (289-124), which is the highest winning percentage in major American professional sports over that period. Since 1994, there have been 145 franchises that have fielded teams in the five major American sports leagues (NFL, MLB, NBA, NHL and MLS) and completed more than two full seasons of competition.

## HIGHEST WINNING PERCENTAGE IN MAJOR AMERICAN PROFESSIONAL SPORTS, 1994-PRESENT

(Regular Season - Includes National Football League, Major League Baseball, National Basketball Association, National Hockey League and Major League Soccer)

#### Records updated through games completed on December 2, 2019

| Rk.                 | Records since 1994                  | Lg.  | w    | L    | T/OTL     | PCT.  |
|---------------------|-------------------------------------|------|------|------|-----------|-------|
| 1                   | New England Patriots                | NFL  | 289  | 124  | 0         | 0.700 |
| 2                   | San Antonio Spurs                   | NBA  | 1379 | 647  | 0         | 0.681 |
| 3                   | Pittsburgh Steelers                 | NFL  | 262  | 149  | 2         | 0.637 |
| 4                   | Green Bay Packers                   | NFL  | 259  | 152  | 2         | 0.630 |
| 5                   | Detroit Red Wings                   | NHL  | 1065 | 594  | 272       | 0.622 |
| 6                   | New York Yankees                    | MLB  | 2435 | 1706 | 0         | 0.588 |
| 7                   | Indianapolis Colts                  | NFL  | 241  | 172  | 0         | 0.584 |
| 8                   | Dallas Stars                        | NHL  | 999  | 677  | 255       | 0.583 |
| 9                   | Seattle Sounders FC                 | MLS  | 171  | 111  | 84        | 0.582 |
| 10                  | Denver Broncos                      | NFL  | 240  | 173  | 0         | 0.581 |
| 11                  | Utah Jazz                           | NBA  | 1175 | 851  | 0         | 0.580 |
| 12                  | Philadelphia Flyers                 | NHL  | 963  | 662  | 292       | 0.579 |
| 13                  | New Jersey Devils                   | NHL  | 984  | 683  | 262       | 0.578 |
| 14                  | St. Louis Blues                     | NHL  | 985  | 685  | 262       | 0.578 |
| 15                  | Boston Bruins                       | NHL  | 971  | 674  | 286       | 0.577 |
| 16                  | Houston Rockets                     | NBA  | 1167 | 858  | 0         | 0.576 |
| 17                  | Pittsburgh Penguins                 | NHL  | 994  | 703  | 232       | 0.575 |
| 18                  | Los Angeles Lakers                  | NBA  | 1163 | 863  | 0         | 0.574 |
| 19                  | Washington Capitals                 | NHL  | 982  | 697  | 248       | 0.574 |
| 20                  | Oklahoma City/Seattle Thunder       | NBA  | 1162 | 863  | 0         | 0.574 |
| 21                  | San Jose Sharks                     | NHL  | 974  | 707  | 255       | 0.569 |
| 22                  | New York City FC                    | MLS  | 75   | 52   | 43        | 0.568 |
| 23                  | Colorado Avalanche/Quebec Nordiques | NHL  | 975  | 716  | 239       | 0.567 |
| 24                  | Miami Heat                          | NBA  | 1138 | 877  | 0         | 0.565 |
| 25                  | Nashville Predators                 | NHL  | 799  | 607  | 218       | 0.559 |
| 26                  | Indiana Pacers                      | NBA  | 1126 | 899  | 0         | 0.556 |
| 27                  | Baltimore Ravens                    | NFL  | 211  | 169  | 1         | 0.555 |
| 28                  | Atlanta Braves                      | MLB  | 2299 | 1844 | 0         | 0.555 |
| 29                  | Philadelphia Eagles                 | NFL  | 228  | 183  | 1         | 0.555 |
| 30                  | Los Angeles Galaxy                  | MLS  | 344  | 261  | 159       | 0.554 |
| 31                  | Seattle Seahawks                    | NFL  | 227  | 185  | 1         | 0.551 |
| 32                  | Boston Red Sox                      | MLB  | 2281 | 1865 | 0         | 0.550 |
| 33                  | Dallas Mavericks                    | NBA  | 1111 | 914  | 0         | 0.549 |
| 34                  | Anaheim Ducks                       | NHL  | 923  | 739  | 268       | 0.548 |
| 35                  | Minnesota Vikings                   | NFL  | 225  | 186  | 14        | 0.546 |
| 36                  | Minnesota Wild                      | NHL  | 703  | 568  | 201       | 0.546 |
| 37                  | Portland Trail Blazers              | NBA  | 1102 | 924  | 0         | 0.544 |
| 38                  | Los Angeles Dodgers                 | MLB  | 2255 | 1891 | 0         | 0.544 |
| 39                  | Dallas Cowboys                      | NFL  | 2233 | 189  | 0         | 0.542 |
| 40                  | St. Louis Cardinals                 | MLB  | 2246 | 1897 | 0         | 0.542 |
| 41                  | Chicago Blackhawks                  | NHL  | 902  | 743  | 271       | 0.541 |
| 42                  | Vancouver Canucks                   | NHL  | 910  | 751  | 262       | 0.541 |
| 43                  | Kansas City Chiefs                  | NFL  | 223  | 190  | 0         | 0.540 |
| 44                  | Montreal Canadiens                  | NHL  | 910  | 759  | 261       | 0.539 |
| 45                  | New York Rangers                    | NHL  | 919  | 771  | 239       | 0.538 |
| 46                  | Ottawa Senators                     | NHL  | 912  | 764  | 255       | 0.538 |
| 47                  | Cleveland Indians                   | MLB  | 2208 | 1933 | 0         | 0.538 |
| 48                  | Toronto Maple Leafs                 | NHL  | 899  | 781  | 0<br>251  | 0.533 |
| 49                  | Calgary Flames                      | NHL  | 884  | 793  | 255       | 0.531 |
| <del>49</del><br>50 | Portland Timbers                    | MLS  | 116  | 103  | 255<br>87 | 0.524 |
| 50                  | i Ordana Tillibers                  | ITLJ | 110  | 103  | 07        | 0.321 |

**NOTES:** This analysis uses NFL rules when calculating winning percentage, counting ties as a half-win and a half-loss. For NHL teams, overtime losses (OTL) and ties from 2001-2004 (the NHL abolished ties in 2005-2006 and instituted a shootout system) are counted as ties when calculating winning percentage.

\*The Miami Fusion were contracted following the 2001 MLS season.

## HIGHEST WINNING PERCENTAGE AMONG BOSTON-AREA MAJOR PROFESSIONAL SPORTS TEAMS, 1994-PRESENT

(Rankings listed below are each team's overall ranking among the 145 major American pro sports teams that have completed more than two full seasons of competition)

## Records updated through games completed on December 2, 2019

| Rank | Team                   | Lg. | w    | L    | T/OTL | Pct.  |
|------|------------------------|-----|------|------|-------|-------|
| 1    | New England Patriots   | NFL | 289  | 124  | 0     | 0.700 |
| 15   | Boston Bruins          | NHL | 971  | 674  | 286   | 0.577 |
| 32   | Boston Red Sox         | MLB | 2281 | 1865 | 0     | 0.550 |
| 58   | Boston Celtics         | NBA | 1041 | 982  | 0     | 0.515 |
| 103  | New England Revolution | MLS | 284  | 320  | 161   | 0.476 |

## A DECADE OF DOMINANCE (2000-09)

When Robert Kraft purchased the New England Patriots in 1994, few would have thought that just 18 years later the franchise would be the undisputed team of the decade in the first decade of the new millennium. Kraft brought a winning vision to the organization and dedicated his resources to building a consistent winner. On Jan. 27, 2000, Kraft hired Bill Belichick to coach the team, and three months later the team drafted then-unheralded quarterback Tom Brady, putting the final pieces in place for the Patriots to become the most successful NFL team of the 2000s. The tallies listed below represent totals during the 2000-09 seasons.

| Super Bowl Titles |   |
|-------------------|---|
| New England       | 3 |
| Pittsburgh        | 2 |
| Baltimore         | 1 |
| Indianapolis      | 1 |
| New Orleans       | 1 |
| NY Giants         | 1 |

#### Conference Titles

| New England4   |
|----------------|
| Indianapolis 2 |
| N.Y. Giants 2  |
| Pittsburgh 2   |
| 10 Teams       |

#### **Division Titles**

| New England7                          |
|---------------------------------------|
| Indianapolis 6                        |
| Philadelphia5                         |
| Pittsburgh 5                          |
| San Diego 5                           |
| Note: The Patriots also finished tied |
| for the division lead twice during th |
| 2000s but lost the division title on  |

tiebreakers in 2002 and 2008.

#### **Playoff Wins**

| New England  | 14  |
|--------------|-----|
| Philadelphia | .10 |
| Pittsburgh   | .10 |
| Indianapolis | . 9 |
| Baltimore    | . 8 |
|              |     |

#### Playoff Winning Percentage

| Team        | W  | L | Pct. |
|-------------|----|---|------|
| New England | 14 | 4 | .777 |
| New Orleans | 5  | 2 | .714 |
| Pittsburgh  | 10 | 4 | .714 |
| Arizona     | 4  | 2 | .667 |
| Carolina    | 5  | 3 | .625 |
| Baltimore   | 8  | 5 | .615 |

#### Playoff Games Played

| (Includes 2009 Wild Card Round) |   |  |
|---------------------------------|---|--|
| New England18                   | š |  |
| Philadelphia18                  | 3 |  |
| Indianapolis                    | 7 |  |
| Pittsburgh14                    | ļ |  |
| Baltimore                       | 3 |  |
| N.Y. Giants 1                   | ı |  |

#### **Overall Wins**

| (Includes Regular Season and Playoffs)  New England126 |
|--|
| Indianapolis 124                                       |
| Pittsburgh   |
| Philadelphia113  |
| Baltimore  |

#### Overall Winning Percentage

| (Includes Regular Season and Playoffs) |                                      |                                 |   |  |  |
|--|--------------------------------------|---------------------------------|---|--|--|
| W                                      | L                                    | T                               | Pct.                                      |  |  |
| 126                                    | 52                                   | 0                               | .708                                      |  |  |
| 124                                    | 53                                   | 0                               | .701                                      |  |  |
| 113                                    | 60                                   | 1                               | .652                                      |  |  |
| 113                                    | 64                                   | 1                               | .638                                      |  |  |
| 98                                     | 71                                   | 0                               | .580                                      |  |  |
|  | W<br><b>126</b><br>124<br>113<br>113 | W L 126 52 124 53 113 60 113 64 | W L T 126 52 0 124 53 0 113 60 1 113 64 1 |  |  |

#### Most Victories in a Season

(Inc. Playoffs), 2000-09

| Team         | Year | W  |
|--------------|------|----|
| New England  | 2007 | 18 |
| New England  | 2003 | 17 |
| New England  | 2004 | 17 |
| Baltimore    | 2000 | 16 |
| St. Louis    | 2001 | 16 |
| Pittsburgh   | 2004 | 16 |
| Indianapolis | 2006 | 16 |
| Indianapolis | 2009 | 16 |
| New Orleans  | 2009 | 16 |

# Most Victories in a Single Regular Season, 2000-09

| Team         | Year | W  |
|--------------|------|----|
| New England  | 2007 | 16 |
| Pittsburgh   | 2004 | 15 |
| New England  | 2003 | 14 |
| New England  | 2004 | 14 |
| Indianapolis | 2005 | 14 |
| Indianapolis | 2009 | 14 |
| St. Louis    | 2001 | 14 |

# Most points scored in a game in the 2000s

| Rk | Team | Date     | Орр | PF | PA |
|----|------|----------|-----|----|----|
| 1  | NE   | 10/18/09 | Ten | 59 | 0  |
| 2  | CIN  | 11/28/04 | Cle | 58 | 48 |
| 3  | STL  | 10/01/00 | SD  | 57 | 31 |
| 4  | NE   | 11/18/07 | Buf | 56 | 10 |
| 4  | KC   | 10/24/04 | Atl | 56 | 10 |
| 4  | NYJ  | 09/28/08 | Ari | 56 | 35 |
| 4  | PHI  | 09/23/07 | Det | 56 | 21 |

#### Total Point Differential, 2000-09

| ,                  |      |       |       |
|--------------------|------|-------|-------|
| Team               | PF   | PF PA |       |
| <b>New England</b> | 4003 | 2897  | +1106 |
| Indianapolis       | 4269 | 3286  | +983  |
| Philadelphia       | 3758 | 2883  | +875  |
| Pittsburgh         | 3585 | 2779  | +806  |
| Green Bay          | 3921 | 3282  | +639  |
|                    |      |       |       |

#### Playoff Games Hosted

| New England9   |  |
|----------------|--|
| Philadelphia9  |  |
| Pittsburgh 8   |  |
| Indianapolis 8 |  |
|                |  |

# Major Sports League Titles, 2000-09

| Los Angeles Lakers          | NBA | 4 |
|-----------------------------|-----|---|
| <b>New England Patriots</b> | NFL | 3 |
| San Antonio Spurs           | NBA | 3 |
| Boston Red Sox              | MLB | 2 |
| Detroit Red Wings           | NHL | 2 |
| Houston Dynamo              | MLS | 2 |
| Los Angeles Galaxy          | MLS | 2 |
| New Jersey Devils           | NHL | 2 |
| New York Yankees            | MLB | 2 |
| Pittsburgh Steelers         | NFL | 2 |
| San Jose Earthquakes        | MLS | 2 |

# Major Sports Conference Titles, 2000-09

| Los Angeles Lakers     | NBA | 6 |
|------------------------|-----|---|
| New England Patriots   | NFL | 4 |
| New England Revolution | MLS | 4 |
| Los Angeles Galaxy     | MLS | 4 |
| New York Yankees       | MLB | 4 |
| Detroit Red Wings      | NHL | 3 |
| New Jersey Devils      | NHL | 3 |
| San Antonio Spurs      | NRA | 3 |

#### Seasons of NFL Playoff Advancement

| Philadelphia7  |  |
|----------------|--|
| New England6   |  |
| Pittsburgh5    |  |
| Baltimore 4    |  |
| Indianapolis 4 |  |
| Green Bay      |  |
| Oakland        |  |
| Seattle        |  |
| New Orleans    |  |

# **A DECADE OF DOMINANCE (2010-19)**

The New England Patriots have earned more wins (139) in the past decade (2010-2019) than any other team in the NFL has over any 10-year span with 115 regular-season victories and 16 playoffs wins. They also own the highest winning percentage (.701) of any team in professional sports since 1994. The Patriots also won a league-leading three Super Bowls in the 2010s, increasing their total to six and tying them with the Pittsburgh Steelers for most all-time. The Patriots won more conference championships (5), appeared in more conference championship games (8) and won more division titles (9) than any other NFL team. This landmark decade comes on the heels of another dominant decade, as the Patriots also led the NFL in Super Bowl victories, conference championships, conference championship game appearances and division titles in the 2000s.

| Super Bowl Titles       |               |          |                            | Overall Winning Percentage |                |                     |                     |                     | Playoff Games Hosted |  |            |          |
|-------------------------|---------------|----------|----------------------------|----------------------------|----------------|---------------------|---------------------|---------------------|----------------------|--|------------|----------|
| New England3            |               |          | (In                        | cludes l                   | Regular Se     | eason a             | nd Pla              | New England16       |                      |  |            |          |
| -                       | eattle        |          | Tea                        |                            | W              |                     | Т                   | Pct.                | Denver               |  |            |          |
| Denver                  |               |          | 1                          | Ne                         | w Engl         | and 139             | 40                  | 0                   | .777                 | Seattle  |            | .7       |
| Green Bay               |               |          |                            |                            | attle          | 108                 |                     | 1                   | .631                 | Green Bay  |            |          |
| N.Y. Giants             |               |          |                            |                            | en Bay         |                     |                     | 2                   | .634                 | orden bay  |            | •        |
| Baltimore               |               | ,        |                            |                            |                |                     | .640                | Major Sports League | e Titles.            | _  |            |          |
|                         | Philadelphia1 |          |                            | New Orleans 101 65         |                | 0                   | .608                | 2010-19             |                      |  |            |          |
| Conference T            | itles         |          |                            | М                          | st Vic         | tories in           | a Sec               | ison                |                      | <b>New England Patriots</b><br>Golden State Warriors | NFL<br>NBA | <b>3</b> |
| New England.            |               |          | 5                          | (Inc                       | clunding       | a Plavoffs          | yoffs), 2010-19     |                     |                      | L.A. Galaxy  | MLS        | 3        |
| Seattle                 |               |          |                            |                            | am             |                     | Year                |                     | W                    | San Francisco Giants                                 | MLB        | 3        |
| Denver                  |               |          |                            |                            | w Engl         |                     |                     |                     | <del></del><br>17    | Chicago Blackhawks                                   | NHL        | 3        |
|                         | ams           |          |                            | 17                         | Boston Red Sox | MLB                 | 2                   |                     |                      |  |            |          |
| Tanic reams             |               |          |                            |                            | Seattle 2013   |                     |                     | 16                  | Miami Heat           | NBA  | 2          |          |
| Division Title:         | s             |          |                            |                            | Philadelphia   |                     |                     |                     | 16                   | Pittsburgh Penguins                                  | NHL        | 2        |
|                         |               |          | _                          |                            | w Engl         |                     | 2017<br><b>2011</b> |                     | 15                   | L.A. Kings   | NHL        | 2        |
| New England.            |               |          |                            |                            | w Engl         |                     | 2014                |                     | 15                   | 2 Kings  |            | -        |
| Houston                 |               |          |                            |                            | w Engl         |                     | 2017                |                     | 15                   | Major Sports Confe                                   | rence Ti   | itles    |
| Denver                  |               |          |                            |                            | . Rams         |                     | 2018                |                     | 15                   | 2010-19  |            | ,        |
| Green Bay               |               |          |                            |                            | nver           |                     | 2013                |                     | 15                   |  |            |          |
| Kansas City             |               |          | 5                          |                            | en Bay         | ,                   | 2013                |                     | 15                   | New England Patriots                                 |            | 5        |
| DI 66 146               |               |          |                            | Oit                        | cii bay        |                     | 2011                |                     | 13                   | Golden State Warriors                                | NBA        | 5        |
| Playoff Wins            |               | М        | Most Victories in a Single |                            |                | Cleveland Cavaliers | NBA                 | 4                   |                      |  |            |          |
| New England.            |               |          | 16                         |                            |                |                     |                     | _                   |                      | Miami Heat   | NBA        | 4        |
| Green Bay               |               |          | 9                          | Re                         | guiar          | Season,             | 2010                | -19                 |                      | San Francisco Giants                                 | MLB        | 3        |
| Seattle                 |               |          | 9                          | Tea                        | am             |                     | Year                |                     | W                    |  |            |          |
| Baltimore               |               | Carolina |                            |                            | 2015 15        |                     | 15                  | Seasons of NFL      |                      |  |            |          |
| Denver                  |               |          | 6                          | Gre                        | en Bay         | /                   | 2011                |                     | 15                   | Playoff Advanceme                                    | nt         |          |
|                         |               |          |                            | New England                |                | land                | 2016 14             |                     | 14                   | New England9   |            |          |
| Playoff Winni           | ng Pe         | rcento   | ige                        |                            | w Engl         |                     | 2010                |                     | 14                   | Seattle  |            |          |
| Team                    | W             | L        | Pct.                       |                            | w Engl         |                     | 2017                |                     | 13                   | Green Bay  |            |          |
| N.Y. Giants             | 4             | 1        | .800                       |                            | w Engl         |                     | 2013                |                     | 13                   | Pittsburgh   |            |          |
| New England             | 16            | 6        | .727                       | 13                         | Teams          |                     |                     |                     | 13                   | Kansas City  |            | . 6      |
| Denver                  | 6             | 3        | .667                       |                            |                |                     |                     |                     |                      |  |            |          |
| Baltimore               | 7             | 4        | .636                       |                            |                | ints scor           | ed in (             | a gai               | me ın                |  |            |          |
| San Francisco           | 5             | 3        | .625                       | th                         | e 2010         | )s                  |                     |                     |                      |  |            |          |
| Green Bav               | 9             | 6        | .600                       | Rk                         | Team           | Date                | Opp                 | PF                  | PA                   |  |            |          |
| Seattle                 | 9             | 6        | .600                       | 1                          | NO             | 10/23/11            | Ind                 | 62                  | 7                    |  |            |          |
|                         |               |          |                            | 2                          | NE             | 11/18/12            | 2 Ind               | 59                  | 24                   |  |            |          |
| Playoff Game            | s Play        | red      |                            | 2                          | OAK            | 10/24/10            | Den                 | 59                  | 14                   |  |            |          |
| New England22           |               | 2        | PHI                        | 11/15/10                   | Was            | 59                  | 28                  |                     |                      |  |            |          |
| Seattle                 |               |          |                            | 2                          | BAL            | 09/08/19            | 9 Mia               | 59                  | 10                   |  |            |          |
| Jouttle                 |               |          |                            | 3                          | NYJ            | 12/09/12            | Ari                 | 58                  | 0                    |  |            |          |
| Groon Ray               |               |          |                            |                            |                |                     |                     |                     |                      |  |            |          |
| Green Bay               |               |          |                            |                            |                |                     |                     |                     |                      |  |            |          |
| Pittsburgh              |               |          |                            |                            |                |                     |                     |                     |                      |  |            |          |
| Pittsburgh<br>Baltimore |               |          | 11                         | То                         | tal Poi        | int Differ          | ential,             | 201                 | 0-19                 |  |            |          |
| ,                       |               |          | 11                         | <i>To</i>                  |                |                     | ential,<br>PF       | <i>201</i>          | <i>0-19</i><br>Diff. |  |            |          |

Seattle

Baltimore

Pittsburgh

New Orleans

(Includes Regular Season and Playoffs)

New England......139

Pittsburgh ......107 New Orleans . . . . . . . . . . . . 101

4157

4043

4027

4632

3349 +808

3980 +652

3319 +724

3348 +679

# ALL-TIME DECADE DOMINANCE

| All-Time Regular Season Wins L                               | Decade Leaders                     |               |                      |  |  |  |  |  |  |  |  |
|--|------------------------------------|---------------|----------------------|--|--|--|--|--|--|--|--|
| Team Decade  | Regular Season                     | Postseason    | Total                |  |  |  |  |  |  |  |  |
| New England2010-2019   | 123-34 (.783)                      | 16-6 (.727)   | 139-40 (.777)        |  |  |  |  |  |  |  |  |
| New England2000-09   | 112-48 (.700)                      | 14-3 (.824)   | 126-51 (.712)        |  |  |  |  |  |  |  |  |
| Indianapolis 2000-09   | 115-45 (.719)                      | 8-7 (.533)    | 123-52 (.703)        |  |  |  |  |  |  |  |  |
| San Francisco 1990-99  | 113-47 (.706)                      | 9-7 (.563)    | 122-54 (.693)        |  |  |  |  |  |  |  |  |
| Most Playoff Victories in a Deco                             | Most Playoff Victories in a Decade |               |                      |  |  |  |  |  |  |  |  |
| Team Decade  | Playoff Wins                       |               | Championships        |  |  |  |  |  |  |  |  |
| New England2010s   | 16                                 |               | 2014, 2016, 2018     |  |  |  |  |  |  |  |  |
| New England2000s   | 14                                 |               | 2001, 2003, 2004     |  |  |  |  |  |  |  |  |
| Dallas 1970s   | 14                                 |               | 1971, 1977           |  |  |  |  |  |  |  |  |
| Pittsburgh 1970s   | 14                                 | 19            | 74, 1975, 1978, 1979 |  |  |  |  |  |  |  |  |
| San Francisco 1980s  | 13                                 | 198           | 31, 1984, 1988, 1989 |  |  |  |  |  |  |  |  |
| Dallas   | 12                                 |               | 1992, 1993, 1995     |  |  |  |  |  |  |  |  |
| Washington 1980s   | 11                                 |               | 1982, 1987           |  |  |  |  |  |  |  |  |
| Buffalo 1990s  | 10                                 |               |                      |  |  |  |  |  |  |  |  |
| Pittsburgh 2000s   | 10                                 |               | 2005, 2008           |  |  |  |  |  |  |  |  |
| Philadelphia 2000s   | 10                                 |               |                      |  |  |  |  |  |  |  |  |
| Green Bay 2010s  | 9                                  |               | 2010                 |  |  |  |  |  |  |  |  |
| Seattle 2010s  | 9                                  |               | 2013                 |  |  |  |  |  |  |  |  |
| Green Bay 1960s  | 9                                  | 1961, 196     | 2, 1965, 1966, 1967  |  |  |  |  |  |  |  |  |
| Green Bay 1990s  | 9                                  |               | 1996                 |  |  |  |  |  |  |  |  |
| Regular Season Winning Percentage In A Decade                |                                    |               |                      |  |  |  |  |  |  |  |  |
| Team Decade  | •                                  | Losses Winnii | ng Percentage        |  |  |  |  |  |  |  |  |
| New England 2010's   | 123                                | 34            | 78.34%               |  |  |  |  |  |  |  |  |
| Dallas   | 105                                | 39            | 72.92%               |  |  |  |  |  |  |  |  |
| Indianapolis 2000's  | 115                                | 35            | 71.88%               |  |  |  |  |  |  |  |  |
| Green Bay 1960's   | 96                                 | 37            | 71.38%               |  |  |  |  |  |  |  |  |
| San Francisco 1990's   | 113                                | 47            | 70.63%               |  |  |  |  |  |  |  |  |
| San Francisco 1980's   | 104 47 (                           | & 1 Tie)      | 68.75%               |  |  |  |  |  |  |  |  |
| Regular Season Winning Percentage In Two Consecutive Decades |                                    |               |                      |  |  |  |  |  |  |  |  |
| Team Years   | Wins Loss                          |               | Winning Percentage   |  |  |  |  |  |  |  |  |
| New England2000-2019   | 235                                | 82 0          | 73.67%               |  |  |  |  |  |  |  |  |
| San Francisco 1980-1999                                      | 217                                | 94 1          | 69.71                |  |  |  |  |  |  |  |  |