© 2019 WEEKL GUIDE

WASHINGTON REDSKINS VS. NEW ENGLAND PATRIOTS OCTOBER 6, 2019 | LANDOVER, MD

K 5

œ

WASHINGTON REDSKINS

21300 Redskin Park Drive | Ashburn, Va 20147 | 703.726.7000 @Redskins | www.Redskins.com | media.Redskins.com



REGULAR SEASON - WEEK 5



WASHINGTON REDSKINS (0-4) AT NEW ENGLAND PATRIOTS (4-0)

Sunday, Oct. 6 | 1:00 p.m. ET FedExField (82,000) | Landover, Md

REDSKINS HOST DEFENDING SUPER BOWL CHAMPION PATRIOTS

The Washington Redskins will look to earn their first win of the season when they play host to the defending Super Bowl champion New England Patriots on Sunday. Kickoff at FedexField is scheduled for 1:00 p.m. EST.

The Redskins last matchup against New England in the regular season was in Week 9 of the 2015 season when they fell to the Patriots, 27-10 at Gilette Stadium. The last time that the Redskins hosted the Patriots at FedexField was in Week 14 of the 2011 when they were edged 34-27. Washington will look to secure their first win over New England since Week 4 of the 2003 season.

This will be the second-consecutive season that the Redskins will host the defending Super Bowl champions at FedexField. Last season, Washington hosted the Philadelphia Eagles at FedexField in Week 17. The last time that Washington defeated a defending Super Bowl champion was in 2012 when they defeated the New York Giants, 17-16 at FedexField in Week 13.

Head Coach Jay Gruden commented on the Redskins defense and the challenges that the Patriots offense presents during his press conference with the local media on Monday.

"I feel good about the thought of our defense being great," said Gruden. "We're just not there yet, but we're getting better. We've played four games already, we've gotta turn it up quick. We're playing the best quarterback in NFL history this week."

MEDIA CENTER

| Jessie Johnson Co | rector of Communications <u>debarbieris@redskins.com</u> rporate Communications <u>johnsoni@redskins.com</u> edia Services Coordinator <u>mulec@redskins.com</u> | | | |
|--------------------|--|--|--|--|
| MEDIA INFORMATIO | | | | |
| Media Guide and Or | line Media Portal: redskins.1stroundmediagroup.com | | | |
| MEDIA AVAILABILITY | <u>ť</u> : | | | |
| Tuesday (10/1): | Patriots Head Coach Bill Belichick conference call: 9:00 a.m. | | | |
| Wednesday (10/2): | Practice: 2:50 p.m. | | | |
| | Jay Gruden press conference following practice | | | |
| | Open Locker Room following practice | | | |
| Thursday (10/3): | Practice: 1:25 p.m. | | | |
| | Jay Gruden press conference following practice | | | |
| | Greg Manusky press conference following Gruden | | | |
| | Open Locker Room following practice | | | |
| Friday (10/4): | Practice: 12:15 p.m. | | | |
| | Jay Gruden press conference following practice | | | |
| | Kevin D'Connell press conference following Gruden | | | |
| | Open Locker Room following practice | | | |
| Saturday (10/5): | No availability | | | |
| Sunday (10/6): | Washington Redskins vs. New England Patriots: 1:00 p.m. | | | |
| | | | | |

GAME CENTER

CBS

SERIES HISTORY: Redskins lead the all-time series, 6-4 Last meeting: Nov 8, 2015 (27-10 NE)

TELEVISION:

RADIO:

Larry Michael (play-by-play) Chris Cooley (analysis) Rick "Doc" Walker (sidelines)

Greg Gumbel (play-by-play)

Trent Green (analyst)

Melanie Collins (sideline)

Redskins Radio Network





REDSKINS 2019 SCHEDULE/RESULTS

| PRESEASON | | | |
|------------------|-------------------------|------------|-------------|
| DATE | OPPONENT | TV | TIME/RESULT |
| Aug. 8 (Thu.) | at Cleveland Browns | NBC4/NBCSN | 30-10 L |
| Aug. 15 (Thu.) | vs. CINCINNATI BENGALS | NBC4/NBCSN | 23-13 L |
| Aug. 22 (Thu.) | at Atlanta Falcons | NBC4/NBCSN | 19-7 W |
| Aug. 29 (Thu.) | vs. BALTIMORE RAVENS | NBC4/NBCSN | 20-7 L |
| | | | |
| REGULAR SEAS | ON | | |
| DATE | OPPONENT | TV | TIME/RESULT |
| Sept. 8 | at Philadelphia Eagles | FOX | 32-27 L |
| Sept. 15 | vs. DALLAS COWBOYS | FDX | 31-21 L |
| Sept. 23 (Mon.) | vs. CHICAGO BEARS# | ESPN | 31-15 L |
| Sept. 29 | at New York Giants | FOX | 24-3 L |
| Oct. 6 | vs. NEW ENGLAND PATRIOT | rs CBS | 1:00 p.m. |
| Oct. 13 | at Miami Dolphins | FOX | 1:00 p.m.* |
| Oct. 20 | vs. SAN FRANCISCO 49ERS | FOX | 1:00 p.m.* |
| Oct. 24 (Thurs.) | at Minnesota Vikings# | FOX/NFLN | 8:20 p.m. |
| Nov. 3 | at Buffalo Bills | FOX | 1:00 p.m.* |
| Nov. 10 | BYE | | |
| Nov. 17 | vs. NEW YORK JETS | CBS | 1:00 p.m.* |
| Nov. 24 | vs. DETROIT LIONS | FOX | 1:00 p.m.* |
| Dec. 1 | at Carolina Panthers | CBS | 1:00 p.m.* |
| Dec. 8 | at Green Bay Packers | FDX | 1:00 p.m.* |
| Dec. 15 | vs. PHILADELPHIA EAGLES | FOX | 1:00 p.m.* |
| Dec. 22 | vs. NEW YORK GIANTS | FOX | 1:00 p.m.* |
| Dec. 29 | at Dallas Cowboys | FOX | 1:00 p.m.* |
| | | | |

All times Eastern * Su Home games **bolded** # N

* Subject to Flexible Scheduling # Nationally televised

<u>Alumni Homecoming Weekend</u>



WHAT TO WATCH FOR THIS WEEK



» The **Redskins** forcing four-plus turnovers in consecutive weeks for the first time since Weeks 14-15 of the 2005 season.

» The **Redskins** forcing four-plus turnovers in multiple games in a single season for the first time since 2005.

» The **Redskins** forcing multiple fumbles in consecutive weeks for the first time since Weeks 5-6 of the 2018 season.

» The **Redskins** recording multiple interceptions in consecutive weeks for the first time since Weeks 10-11 of the 2018 season.

» Running Back **Adrian Peterson** (107) rushing for three touchdowns and tying Hall of Famer Walter Payton (110) for No. 4 on the NFL's all-time list.

» Peterson (2,858) recording eight rushing attempts to pass Eddie George (2,865) for No. 15 on the NFL's all-time list.

» **Peterson** (2,858) recording 20 rushing attempts to pass Thurman Thomas (2,877) for No. 14 on the NFL's all-time list.

» **Peterson** (113) scoring one touchdown to pass Lenny Moore (113) for sole possession of No. 15 on the NFL's all-time list for overall touchdowns.

» Running Back **Chris Thompson** (10) hauling in one touchdown reception to move into a tie for No. 6 on the Redskins alltime list for receiving touchdowns by a running back, joining Andy Farkas (11), Clarence Harmon (11), Jim Podoley (11) and Mike Thomas (11).

» **Thompson** [10] notching two touchdown receptions to move into sole possession of No. 6 on the franchise's all-time list for touchdown receptions by a running back.

» Running Back **Wendell Smallwood** (387) tallying 113 kickoff return yards, setting a new single-game career high and recording 500 career kickoff return yards.

» Tight End Jordan Reed (24) hauling in his 25th career touchdown reception.

» Tight End Vernon Davis (122) hauling in one reception and passing Stephen Alexander (122) for No. 9 on the Redskins all-time list for receptions by a tight end.

» **Davis** (122) registering eight receptions and passing Clint Didier (129) for No. 8 on the Redskins all-time list for receptions by a tight end.

» Davis (122) recording 12 receptions and passing Jamie Asher (133) for No. 7 on the Redskins all-time list for receptions by a tight end.

» **Davis** (1,721) notching 95 receiving yards and passing Clint Didier (1,815) for No. 7 on the Redskins all-time list for receiving yards by a tight end.

» Davis (8) hauling in two touchdown receptions and tying Terry Orr (10) for No. 10 on the Redskins all-time list for touchdown receptions by a tight end.

» Davis (583) recording 10 receptions and passing Heath

Miller (592) for No. 8 on the NFL's all-time receptions list for tight ends.

» Tackle Morgan Moses starting in his 70th career game.

» Guard Ereck Flowers Sr. starting in his 60th career game.

» Defensive Lineman **Jonathan Allen** recording one sack and tallying 10 for his career.

» Allen starting his 25th career game.

» Linebacker **Jon Bostic** recording 10-plus tackles in a regular season game for the 10th time in his career (according to STATs LLC).

» Bostic playing in his 75th career game.

» **Bostic** (339) registering 11 tackles and collecting 350 total tackles in his career (according to STATS LLC).

» Linebacker **Ryan Kerrigan** remaining as one of six NFL players (and only three non-quarterbacks) to have started every game since the start of the 2011 season (Brandon Carr, Patrick Peterson, Philip Rivers, Matt Ryan and Matthew Stafford).

» Kerrigan [418] recording one tackle to pass Kurt Gouvela [418] for No. 10 on the Redskins all-time list (according to STATS LLC).

» Cornerback **Josh Norman** recording an interception marking the 15th of his career.

» Norman [41] defensing three passes to move past Sean Taylor [43] for 10th all-time in franchise history.

» Cornerback **Quinton Dunbar** recording multiple interceptions and becoming only the second Redskin to do so in consecutive games, joining Paul Krause.

» Safety Landon Collins recording one tackle for loss and giving him 25 total in his career.

A WIN OVER THE PATRIOTS WOULD

... give the Redskins their first win over a defending Super Bowl champion since 2012.

... give the Redskins their first win over the Patriots since 2003.

 \ldots improve the Redskins to 7-4 all-time against the Patriots.

... improve the Redskins to 3-1 all-time in home games against the Patriots.

... give the Redskins their first 1-0 start against AFC opponents since starting 1-0 against the AFC West in 2017.

... give the Redskins their first 1-0 start against the AFC East since 2007 when they opened up the season with a victory over the Miami Dolphins.

... mark the first time that the Redskins picked up their first win of the season against an AFC opponent since defeating the Jacksonville Jaguars in Week 2 of the 2014 season.

HEAD COACH JAY GRUDEN

Jay Gruden enters his sixth season with the Washington Redskins in 2019 after being named the 29th head coach in franchise history on January 9, 2014.

Previously a decorated quarterback in the college and Arena Football League ranks and a successful NFL assistant, Gruden has showcased his offensive acumen honed from his diverse football background throughout his tenure with the Redskins.

In 2018, the Redskins won at least seven games for their fourth straight season and tied the last such streak that took place between a four-year span from 1999-2002. The team started out 6-3 and was 2-0 against the NFC East before losing starting quarterback Alex Smith to a season-ending leg injury. Following the injury to Smith, the team started three different quarterbacks to end the season. It was the first time in the Super Bowl Era that the Redskins started four or more different quarterbacks in a single season.

In 2017, the Redskins won at least seven games for their third straight season for the first time since a four-year streak from 1999-2002, marking the fourth-longest streak of seven-win seasons in team history. Gruden's team reached seven wins despite dealing with substantial injury issues throughout the season, as 72 different players appeared in game action for the squad, the second-most used by the team in a single season since the 1970 AFL-NFL merger, trailing only the 108 used to complete the 1987 strike season.

A year earlier, Gruden guided the Redskins to an 8-7-1 record in 2016, giving the franchise back-to-back winning seasons for the first time since 1996-97. The team was led by Gruden's recordshattering offense, which posted team records in total net yards (6,545), net passing yards (4,758) and yards per play (6.40), ranking in the Top 3 in the NFL in all three categories.

Gruden's offense — once called "easily one of the three or four best designed offenses in the NFL" by Andy Benoit of The MMQB was more than just historically efficient and explosive that season. The distribution of the offensive contributions allowed eight Redskins players (DeSean Jackson, Pierre Garçon, Jamison Crowder, Rob Kelley, Chris Thompson, Jordan Reed, Vernon Davis and Matt Jones) to finish the season with at least 500 yards from scrimmage, tying the 2011 New Orleans Saints for the most in a single season in NFL history.

In 2015, Gruden led the Redskins to an NFC East Championship, posting a 9–7 record to complete the second "worst-to-first" turnaround in team history. Gruden became the sixth coach in team history to lead the Redskins to a playoff berth within the first two years at the helm, joining Ray Flaherty, Dutch Bergman, Dudley DeGroot, George Allen and Joe Gibbs.

Under Gruden's guidance, the 2015 Redskins featured what was at the time the most prolific passing attack in franchise history. Quarterback Kirk Cousins, named the starter in the middle of the preseason, set then-single-season team records for attempts (543), completions (379), passing yards (4,166) and 300-yard passing games (seven) while throwing 29 touchdown passes, including at least one in all 16 games. Cousins' success coincided with the emergence of tight end Jordan Reed, who finished the season with 87 receptions for 952 yards (both team records for a tight end) with 11 receiving touchdowns.

Gruden assumed control of the Redskins in 2014 and guided the team through a campaign in which three different quarterbacks (Robert Griffin III, Kirk Cousins and Colt McCoy) recorded victories as starters. He installed an offensive system that produced two Pro Bowlers in his first season (tackle Trent Williams and running back Alfred Morris).

Excluding interim coaches, Gruden, 46 at the time of his hiring, became the team's youngest head coaching hire since hiring eventual Pro Football Hall of Famer Joe Gibbs at 40 years of age in 1981. He became the first Redskins head coach hired directly from an offensive coordinator role on another team since Norv Turner in 1994.

Before joining the Redskins, Gruden spent his previous three seasons as offensive coordinator for the Cincinnati Bengals. In his tenure in Cincinnati, the Bengals averaged 10 wins a season, making three consecutive playoff appearances and earning an AFC North championship in 2013. Members of the Bengals' offense acounted for seven Pro Bowl selections in his three seasons in Cincinnati.

Gruden was tasked with the development of quarterback Andy Dalton, a 2011 second-round pick. In three seasons together, Gruden helped Dalton to a 30-18 regular season record as a starter (.825), as Dalton's 30 wins in that time frame ranked tied for fifthmost among NFL quarterbacks. Dalton's 80 passing touchdowns ranked third-most in NFL history for a quarterback in his first three seasons, trailing only Dan Marino (98) and Peyton Manning (85).

Prior to joining the Bengals, Gruden served two years with the Florida Tuskers of the United Football League from 2009-10. In 2009, Gruden served as offensive coordinator as the Tuskers compiled a 6-0 regular season record and earned a UFL championship game berth. In 2010, he assumed the roles of head coach and general manager and led the Tuskers to their second consecutive championship game appearance.

Gruden coached for seven seasons (2002-08) with the Tampa Bay Buccaneers, earning a Super Bowl championship ring as an offensive assistant in 2002. There he worked under his brother, Jon (then the Bucs' head coach), and current Redskins President Bruce Allen (the Bucs' general manager from 2004-08). Gruden helped guide the Buccaneers to the team's first championship, a 48-21 victory in Super Bowl XXXVII.

Gruden also ranks among the most outstanding players and coaches in the history of the Arena Football League, having won six combined league championships – four as a quarterback and two as a head coach. Gruden played quarterback (2002-03) and served as head coach (2004-08) of the AFL's Orlando Predators while simultaneously working as an offensive assistant with the Buccaneers. In all, Gruden served as head coach of the Predators for nine seasons (1998-2001 and 2004-08), leading the Predators to four championship game appearances and two league titles as a coach. During a two-year hiatus from coaching the Predators in 2002-03, he returned to the playing field as Orlando's quarterback, leading the Predators to playoff appearances in both seasons.

In his eight seasons as a player in the AFL, Gruden completed 1,673-of-2,775 passes (60.3 percent) for 21,578 yards with 398 touchdowns and 99 interceptions. In addition to his time with Orlando, he spent six seasons (1991-96) at quarterback for the Tampa Bay Storm, winning four AFL titles and being named MVP of Arena Bowl VII in 1993. He was also named the 1992 AFL Most Valuable Player and was honored with induction into the AFL Hall of Fame in 1998.

Gruden played quarterback for four seasons for former Redskins draft pick Howard Schnellenberger at the University of Louisville (1985-88) and was a two-time team MVP.

Gruden was born March 4, 1967, in Tiffin, Ohio. He and his wife, Sherry, have three sons - J.J., Joey and Jack - and a grandson, Trey.

| _ | | |
|--|---|--|
| 1985-88 1989 1990 1990 1990-91 1991-96 1997 1998-2001 2002-03* 2002-03* 2004-08* 2009 | Quarterback Student Assistant Quarterback Quarterback Graduate Assistant Quarterback Offensive Coordinator Head Coach Offensive Assistant Quarterback Head Coach Offensive Coordinator | University of Louisville University of Louisville Barcelona Dragons (WLAF) Sacramento Surge (WLAF) University of Louisville Tampa Bay Storm (AFL) Orlando Predators (AFL) Tampa Bay Buccaneers Orlando Predators Orlando Predators Florida Tuskers (UFL) |
| 2009 2010 2011-13 2014-Pres. | Head Coach Offensive Coordinator Head Coach | Florida Tuskers (UFL) Florida Tuskers Cincinnati Bengals Washington Redskins |
| | | |

GRUDEN FOOTBALL TIMELINE

*Held jobs concurrently

NOTES FROM LAST GAME

» The Washington Redskins fell to the New York Giants, 24-3, at MetLife Stadium.

» The Redskins game captains were: QB Case Keenum, DT Jonathan Allen, LB Ryan Kerrigan, S Landon Collins and S Deshazor Everett.

» The Redskins forced three turnovers in a single game for the first time since Week 11 of the 2018 season when they notched two interceptions and forced one fumble against the Houston Texans.

» The Redskins registered multiple interceptions in a single game for the first time since Week 11 of the 2018 season when they notched two interceptions against the Houston Texans.

» The Redskins recorded multiple interceptions in the first half of a game for the first time since Week 3 of the 2017 season when they registered two interceptions in the first half against the Oakland Raiders.

» The Redskins intercepted a pass in three-consecutive weeks for the first time since Week 13-Week 15 of the 2018 season.

» Quarterback Case Keenum started the game and finished 6-for-11 with 37 passing yards.

» Quarterback Dwayne Haskins Jr. made his NFL debut and finished the game 9-for-17 with 107 passing yards. He added 23 yards on the ground on two attempts.

» Haskins Jr.'s 14-yard rush in the second quarter was the longest rush by a Redskins rookie quarterback since Robert Griffin III had a 17-yard rush against the Dallas Cowboys in Week 17 of the 2012 season.

» Haskins completed a pass to rookie WR Kelvin Harmon for his first career completion. It was the first rookie-to-rookie connection on a reception for the Redskins since Griffin connected on a pass to Alfred Morris in Week 16 of the 2012 season.

» Running Back Adrian Peterson started and had 28 yards on 11 carries.

» Peterson (15,635) passed Edgerrin James (15,610) and Tiki Barber (15,632) for No. 15 and No. 14 on the NFL's all-time list for career scrimmage yards, respectively.

» Running Back Chris Thompson finished the game with four carries for four yards and had team-highs in receptions (four) and receiving yards (56).

» Thompson (1,645) passed Kelvin Bryant (1,634) for No. 4 on the franchise list for all-time receiving yards by a running back.

» Thompson's 56-yards receiving was tied for the 10th best output in a single game in his career.

» Thompson's 39-yard reception in the fourth quarter was the third-longest of his career.

» It is the first time in Thompson's career that he has recorded a 30-plus yard reception in consecutive games.

» Center Tony Bergstrom made his first start of the season. It was his first start at center for the Redskins since Week 6 of the 2018 season.

» Guard Wes Martin made his NFL debut and started at left guard in place of the injured Brandon Scherff. » Defensive Lineman Tim Settle recorded two tackles (one solo) and forced a fumble. It was the first forced fumble of his career.

» Defensive Lineman Matt Ioannidis registered seven tackles (two solo).

» Linebacker Ryan Kerrigan recorded his 132nd consecutive regular season start, the longest active streak among current NFL linebackers. Kerrigan has not missed a start in his NFL career.

» Kerrigan remains as one of six NFL players (and only three non-quarterbacks) to have started every game since the start of the 2011 season (Brandon Carr, Patrick Peterson, Philip Rivers, Matt Ryan and Matthew Stafford).

» Linebacker Jon Bostic notched a game-high 11 tackles (five solo).

» Cornerback Quinton Dunbar finished the game with three solo tackles, two interceptions and two passes defensed.

» Dunbar registered his first interception of the season in the second quarter. It was his first interception since Week 9 of the 2018 regular season and was his sixth career interception. The seven-yard return was the second-longest of his career.

» Dunbar recorded his second interception of the game in the second quarter. It is the first career multiinterception game of his career. He is the first Redskin since D.J. Swearinger in Week 8 of the 2018 season to register two-plus interceptions in a single game.

» Dunbar is the first Redskin to record multiple interceptions in the second quarter of a game since Shawn Springs on Dec. 6, 2007.

» Dunbar is the first Redskin to register multiple interceptions and multiple passes defensed in a single game since Swearinger recorded two interceptions and two passes defensed against the Minnesota Vikings on Nov. 12, 2017.

» Safety Landon Collins finished second on the team with nine tackles (two solo).

» Punter Tress Way finished the contest with six punts for 319 yards (51.8 net avg.) and he pinned three inside the 20-yard line.

» Way's net average of 51.8 yards was the thirdhighest in a single game in his career.

» Way's average of 53.2 yards was tied for the fifthhighest in a single game in his career.

» Kicker Dustin Hopkins connected on his only attempt from the field, which was a 21-yarder in the second quarter. The kick was his 103rd career made field goal.

THE OPPONENT



The New England Patriots head into FedExField to take on the Washington Redskins, and have picked up right where they left off from their Super Bowl victory. The Pats are 4-O going into Sunday's game after having defeated the Buffalo Bills 16-10. New England boasts one of the NFL's best defenses with holding top three rankings in total defense, passing and rushing.

Father Time has yet to call Patriots quarterback Tom Brady's number. The 42-year-old has yet again set the bar high in what will be his 19th season. Brady continues to lead an offense that is once again taking the NFL by storm. He has posted 1,061 yards going 90-for-145 and seven touchdowns to one pick. The future Hall-of-Famer is also tied for 10th in the NFL for passing touchdowns with seven.

The Patriots have another efficent offense to keep an eye on, ranking fifth in scoring offense this season. Thanks to a high-level core of receivers, the Patriots multiple threats at the position. Pro Bowl Wide Receiver Julian Edelman ranks top among Patriots wideouts in receiving yards with 226. Fifth-year Miami product Phillip Dorsett ranks third in the AFC in touchdowns [three].

New England's rushing game is also looking strong this season. Ranking second in touchdowns, the Patriots are led by second-year man out of Georgia, Sony Michel. Michel has 171 yards on 62 attempts and two touchdowns.

The Patriots have a stout defense, currently ranked first in the NFL in total defense [243 yards per game]. Safety Devin McCourty leads the league in interceptions [four], picking off a pass in each game this season. He and his backfield partner Cornerback Stephon Gilmore aim to keep up the ball-hawking all season for this second-ranked passing defense. Linebacker Dont'a Hightower has contributed to a top tier rushing defense. The defense has only al-lowed one offensive touchdown going into Week 5.

Kicker Stephen Gostkowski has made 7-of-8 field goals and 11of-15 point after attempts. Taking up the punting duties is Jake Bailey. Bailey has recorded 1,010 yards and has 10 punts pinned inside the 20-yard line this season.

2019 LEAGUE RANKINGS OFFENSE REDSKINS PATRIOTS 28t Pts/Game 5 19 27 Scrimm Yds./Touch 28 Yds/Game 15 31 Rush Yds/Game 24 16 Pass Yds/Game 9 29 3rd Down Pct. 13 31 Time of Poss. 2 DEFENSE REDSKINS PATRIOTS Pts/Game 31 23 Scrimm Yds./Touch 28 Yds/Game 2 2 29 Rush Yds/Game 18 Pass Yds/Game 2 32 3rd Down Pct. 1

BILL BELICHICK



Head Coach Bill Belichick is in his 45th NFL season and 20th season as head coach of the New England Patriots. The most decorated head coach in NFL history with six Super Bowl victories [LIII, LI, XLIX, XXXIX, XXXVII, XXXVI], Belichick has the most career wins among all active head coaches and is third alltime in victories [295] for a head coach, behind Pro Football Hall of paren Hala [2321]

Famers Don Shula [347] and George Halas [324].

Belichick has delivered consistent success during the regular season throughout his tenure with the Patriots. As head coach, Belichick's Patriots have maintained a winning record for 18 consecutive seasons [2001-18], trailing only Tom Landry's Dallas Cowboys [1966-85] with 20 consecutive winning seasons. His 10 consecutive AFC East championships are the most all-time by an NFL head coach.

The Patriots' success during the regular season has extended into the playoffs over the past two decades. Since he was hired by Patriots Chairman and CED Robert Kraft in 2000, Belichick has led the Patriots to an overall record of 254-89 [as of 2018], including 30 playoff victories, over his 19 seasons coaching the team. On top of his six Super Bowl victories, Belichick has delivered nine conference championships for New England.

Since 2010, the Patriots have accumulated 129 wins, which breaks their previous record of 126 victories from 2000-09. They are the first team in NFL history to record four 500-point seasons [2007, 2010, 2011, 2012] and Belichick is the first head coach to lead a team to three consecutive 500-point seasons.

Belichick's Patriots enter 2019 as reigning Super Bowl champions, after defeating the Los Angeles Rams 13-3 in Super Bowl Lill. His most recent Super Bowl victory gave him his eighth Super Bowl ring, two of which were won with the New York Giants [1986, 1990]. The Patriots' appearance in the AFC Conference championship in 2019 was their eighth straight since 2011, a season which ended in a Super Bowl appearance.

After defeating the New York Jets in Week 17 of the 2017 season, Belichick tied Landry with his 250th regular season win. Against the Jets in Week 16 of the 2016 season, Belichick recorded his 200th regular season win with the Patriots to become just the fifth head coach in NFL history to do so with one team. The 2016 Patriots would go on to become the first team to win a Super Bowl in overtime, after coming back from a 28-3 deficit in the third quarter to defeat the Atlanta Falcons in Super Bowl LI.

From 2011-15, the Patriots won 82 regular season and postseason games, while losing just 23 games. Their 2014 season resulted in a victory in Super Bowl XLIX against the Seattle Seahawks.

Prior to their current reign of AFC dominance, Belichick and the Patriots achieved sustained success from 2001-07. Belichick was named NFL Coach of the Year by the Associated Press in 2007 for leading the Patriots to an undefeated regular season and conference championship. He became the only head coach to record a 16-0 regular season in NFL history. The Patriots became the first team in NFL history to open a season with 18 straight wins and set a then-NFL record for points (589) and touchdowns (75) in a season.

From 2001-04, the Patriots won 48 games in the regular season and postseason combined, which culminated in three Super Bowl victories [XXXIX, XXXVII], XXXVI]. The team went 14-2 in 2003 and in 2004, and added another 3 wins in the playoffs, which brought their total to an unprecedented 34 wins over two years, the highest two-year win total in NFL history.

Belichick's Patriots have missed the playoffs just three times during Belichick's coaching tenure in New England.

Before his coaching career began with the Patriots, Belichick spent five seasons with the Cleveland Browns [1991-95] as head coach and posted a 36-44 record. He led the team to an 11-5 season in 1994 and earned a first-round Wildcard playoff win that season. The 1995 season was disrupted by a mid-season announcement that the Browns franchise would be moved to Baltimore, a move which would not include Belichick.

SERIES HISTORY/DID YOU KNOW


Sunday's matchup between the Redskins and the Patriots marks the 11th meeting between the two teams. The first meeting was Oct. 1, 1972, when the Pats edged out a 24-23 win.

The Redskins lead the all-time series advantage, holding a 6-4 record. Washington holds the longest winning streak of the series, walking away with six straight wins from 1978-2003.

New England won the last meeting between the teams, winning 27-10 at Gillette Stadium.

Included below are the 10 previous games contested between the Redskins and Patriots:

| Date | Game | Result |
|------------|-----------------|---------|
| 10/01/1972 | at New England | 24-23 L |
| 9/03/1978 | at New Enlgand | 16-14 W |
| 10/25/1981 | vs. New England | 24-22 W |
| 9/23/1984 | at New England | 26-10 W |
| 12/15/1990 | at New England | 25-10 W |
| 10/13/1996 | at New England | 27-22 W |
| 9/28/2003 | vs. New England | 20-17 W |
| 10/28/2007 | at New England | 52-7 L |
| 12/11/2011 | vs. New England | 34-27 L |
| 11/08/2015 | at New England | 27-10 L |



» Nine of the 11 games between the teams have been 1:00 p.m. EST kickoff times.

» The Patriots have only traveled to Washington in three of their 10 meetings.

» This is the earliest the teams have played each other since the 1984 season [9/23/84].

» The longest winning streak in the series belongs to Washington with six straight wins [1978-2003].

» The Redskins have rushed for over 100 yards in seven of the 10 matchups.

» The Redskins have recorded at least one interception in eight of the 10 matchups.

» Since the common draft era [1967], New England has drafted nine players that went to college in the DMV area and only three since the turn of the century [last pick: 2011, S Ras-I Dowling, Virginia].

» Since the common draft era, Washington has never selected a player that played their college years in Massachusetts.

» Additionally, in that time period the Redskins have only draft four players that played college in the New England region [last pick: 2001, WR Darnerian McCants, Delaware State].

» Excluding the last three expansion teams [Texans, Panthers and Jaguars], Washington has only played one team fewer times than New England [Baltimore, six].

» Washington has played 49 games against current AFC East teams, tied for fewest games against another conference [AFC West].

» RB Earnest Byner had 39 carries for 149 yards and a touchdown in the 25-10 win in the 1990 matchup with the Pats. His 39 carries are second most in a single game in franchise history.

» In the 2007 game, Washington recorded 94 total team tackles, the second most in franchise history.

NOTABLE REDSKINS/PATRIOTS CONNECTIONS

Former Patritos on Redskins Marshall Newhouse [2017]. Offensive Coordinator Kevin O'Connell [2008] Senior Offensive Assistant Matt Cavanaugh [1978-82] Philadelphia Eagles DT Treyvon Hester [2018] and RB Wendell Smallwood [2016-18] played with Patriots DE Michael Bennett [2018]. Small-wood also played with Patriots S Terrence Brooks [2016]. As-Linebackers Coach Rob Ryan [2000-03] LB Jon Bostic [2015] Patriots from the DMV: sistant Special Teams Coach Bret Munsey [2013] worked with LB Ja'Whaun Bentley [Hyattsville, Md] Running Backs Coach Ivan Fears [Portsmouth, Va] Patriots S Patrick Chung [2013]. Inside Linebackers Coach Jerod Mayo [Hampton, Va] Assistant Strength and Conditioning Coach Deron Mayo San Francisco 49ers TE Vernon Davis [2006-15], QB Colt McCoy [2013], Offensive Coordinator Kevin O'Connell [2016] and Defensive Line Coach Jim Tomsula [2007-15] worked with Patriots Assistant Quar-[Hampton, Va] Patriots who went to school in the DMV: terbacks Coach Mick Lombardi [2013-16]. CB J.C. Jackson [Maryland] Running Backs Coach Ivan Fears [William & Mary] Seattle Seahawks WR Paul Richardson Jr. [2014-17] played with Patriots DE Mi-chael Bennett [2013-17]. Notable Pro Connections: C Tony Bergstrom [2017] played with Patriots G Jermaine El-uemunor [2017-18] Baltimore Ravens Tampa Bay Buccaneers T Donald Penn [2006-13] played with Patriots DE Michael Bennett [2009-12]. Bennett also worked with Tight Ends Coach Brian Angelichio [2012-13] and VP of Player Personnel Doug Williams [2004-10]. LB Noah Spence [2016-18] played with Patriots T Caleb Benencoch [2016-19], who worked with Output Development [2016-19], who worked with Buffalo Bills K Dustin Hopkins [2013-14] played with Patriots CB Stephon Gilmore [2012-16]. Gilmore worked with Wide Receivers Coach Ike Hilliard [2013] and Inside Linebackers Coach Rob Special Teams Coordinator Nate Kaczor [2016-18]. Rvan [2016]. Tennessee Titans Special Teams Coordinator Nate Kaczor [2012-15], Defensive Backs Coach Ray Horton [2014-15] and Defensive Quality Control Coach Cannon Matthews [2014-15] worked with Patri-Chicago Bears Senior Offensive Assistant Matt Cavanaugh [1997-98] worked with Patriots Running Backs Coach Ivan Fears [1993-98]. ots CB Jason McCourty [2009-16]. Cincinnati Bengals Head Coach Jay Gruden (2011-13) coached Patriots RB Rex Burkhead (2013-16). Notable College Connections: DE Johnathan Allen (2013-16), LB Ryan Anderson (2013-16), LB Shuan Dion Hamilton (2014-17), DE Da'Ron Payne (2015-17) and C Ross Pierschbacher (2015-18) played with Patriots Cleveland Browns QB Colt McCoy (2010-12), CB Simeon Thomas (2018) and LB Tanner Vallejo (2018) played with Patriots WR Josh Gordon (2012-14, 2017-18). Thomas and Vallejo also played with Patri-RB Damien Harris [2015-18] at Alabama. TE Jeremy Sprinkle [2013-16] played with Patriots DE Deatrich Wise [2012-16], was coached by Patriots Tight Ends Coach Nick Caley [2013] and worked with Patriots Defensive ots LB Jaime Collins [2017-18]. Line Coach Bret Bielema [2013-2017] at Arkansas. Denver Broncos TE Vernon Davis [2015] played with Patriots C James Ferentz LB Cassanova McKinzy [2012-15] played with Patriots CB Jonathan Jones [2012-15] at Auburn. [2015-16] and Assistant Offensive Line Coach Phil Rauscher [2015-17] coached Ferentz. QB Case Keenum [2018] played with Patriots TE Matt LaCosse [2017-18]. WR Paul Richardson Jr. [2010-13] worked with Patriots Strength and Conditioning Coach Moses Cabrera [2010] at Houston Texans Colorado. C Tony Bergstrom [2016] and QB Case Keenum [2013-14] K Dustin Hopkins (2009-12) and RB Chris Thompson (2009-12) played with Patriots S Terrence Brooks (2010-13) at Flor-ida State. played with Patriots DE John Simon [2014-16]. Keenum also played with Patriots C James Ferentz [2014]. Indianapolis Colts Defensive Coordinator Greg Manusky [2012-15] worked with Patriots WR Phillip Dorsett [2015-16]. LB Jon Bostic [2017] G Brandon Scherff [2011-14] played with Patriots C James Ferentz [2008-12] at lowa. played with Patriots DE John Simon [2017]. T Ereck Flowers Sr. [2012-14] played with Patriots WR Phillip Dorsett [2011-14] and Offensive Quality Control Coach Chris Jacksonville Jaguars T Ereck Flowers Sr. [2018] played with Patriots QB Cody Kes-O'hara [2011-13] worked with Dorsett [2011-14] at Miami. sler [2018]. S Montae Nicholson [2014-16] and DE Montez Sweat [2014] played with Patriots DE Shilique Calhoun [2012-15] at Michi-Los Angeles Chargers dan State. Outside Linebackers Coach Chad Grimm [2013-14] worked with Patriots DT Lawrence Guy [2013-14]. WR Kelvin Harmon [2016-18] played with Patriots WR Jakobi Meyers [2016-19] at North Carolina State. New England Patriots New England Patriots Inside Linebackers Coach Rob Ryan [2000-03] worked with Patriots Head Coach Bill Belichick [1996, 2000-present], Patriots Offensive Coordinator Josh McDaniels [2001-2008, 2012-present], Patriots Offensive Line Coach Dante Scar-necchia [1982-88, 1991-99, 2000-13, 2016-present] and Pa-triots Running Backs Coach Ivan Fears [1991-92, 1999-01, 2002-present]. Tight Ends Coach Brian Angelichio [2011] and Assistant Strength and Conditioning Coach Kavan Latham [2011] worked with Patriots S Duron Harmon [2009-12] at Rutgers. S Deshazor Everett [2011-14] played with Patriots G Jermaine Eluemunor [2014-16] at Texas A&M. Running Backs Coach Randy Jordan [2008-11] worked with Patriots DE Michael Bennett [2005-08] at Texas A&M. New York Giants S Landon Collins [2015-18] and T Ereck Flowers Sr. [2015-18] played with Patriots TE Matt Lacosse [2015, 2017] and Patri-CB Fabian Moreau [2012-16] played with Patriots T Caleb Benenoch [2013-15] at UCLA. ots T Marshall Newhouse [2015-16]. **Dakland Raiders** C Tony Bergstrom [2008-12] played with Patriots WR Josh Gordon [2011] and Assistant Offensive Line Coach Phil Rauscher [2011] worked with Gordon at Utah. DT Treyvon Hester [2017] and T Donald Penn [2014-18] played with Patriots DE Shilique Calhoun [2016-18] and Patriots T

SERIES SUPERLATIVES

REDSKINS

| PASSING Completions Attempts Yards TDs | 22 40 280 3 | Kirk Cousins, 11/D8/15 Kirk Cousins, 11/D8/15 Gus Frerotte, 10/13/96 Billy Kilmer, 10/1/72 | OB Case Keenum [1 game, O-1]: 15-for-30, 272 yards, 50.0% completin 4 completion of 25+ yards RB Adrian Peterson [2 games, O-2]: 33 attempts, 118 rushing yards, 3.6 ya |
|--|----------------------|---|---|
| RUSHING Attempts Yards TDs | 39 149 1 | Ernest Byner, 12/15/90 Ernest Byner, 12/15/90 Six Times Last Time: Ladell Betts & Rock Cartwright, | RB Chris Thompson (2 games, D-2): 33 attempts, 118 yards, 3.6 yards per 6 targets, 5 receptions, 50 yards, 10.0 of 25+ yards |
| RECEIVING | | 9/28/03 | WR Paul Richardson (1 game, 1-0): 3 targets, 2 receptions, 52 yards, 26.0 of 25+ yards |
| Receptions Yards TDs | 9 152 2 | Joe Washington, 10/25/81 Henry Ellard, 10/26/96 Charley Taylor, 10/01/72 | WR Terry McLaurin [O games, O-O]: First career game versus the New Eng |
| DEFENSE | L | | WR Trey Quinn [O games, O-O]: First career game versus the New Eng |
| Sacks Interceptions | 2 1 | Eric Williams, 12/15/90 12 Times Last Time: Keenan 11/08/15 | TE Vernon Davis [3 games, 2-1]: 6 targets, 3 receptions, 20 yards, 6.7 |
| | | | Projected Defensiv (Stats according to |
| PASSING | | PATRIOTS | DE Jonathan Allen [2 games, 1-1] First career game against the New En |
| Completions Attempts Yards | 29 48 357 | Tom Brady, 10/28/07 Drew Bledsoe, 10/13/96 Tom Brady 12/11/11 | NT Daron Payne [O games, O-O]: First career game against the New En |
| TDs | 3 | Tom Brady, 10/28/07 | DE Matt loannidis [O games, O-O]: First career game against the New En |
| RUSHING Attempts | 29 | LaGarrette Blount, 11/08/15 | OLB Montez Sweat [O games, O-O]: First career game against the New En |
| Yards TDs | 164 2 | Curtis Martin, 10/13/96 Two Times Last Time: Tom Brady, 10/28/07 | ILB Jon Bostic [1 game, 1-0] 2 total tackles |
| | | | ILB Cole Holcomb [O games, O-O]: First career game against the New En |
| RECEIVING Receptions Yards TDs | 9 160 2 | Wes Welker, 10/28/07 Rob Gronkowski, 12/11/11 Rob Gronkowski, 12/11/11 | OLB Ryan Kerrigan [2 games, O-2] 3 total tackles, 2 solo, 1 tackle for loss |
| TUS | 2 | Rob Gronkowski, 12/11/11 | CB Josh Norman [1 game, 1-0] No stats recorded |
| DEFENSE Sacks Interceptions | 3 1 | Mike Vrabel, 10/28/07 Six Times | CB Quinton Dunbar [1 game, O-1] No stats recorded |
| | • | Last Time: Logan Ryan, 11/08/15 | SS Landon Collins [1 games, O-1] 5 total tackles, 4 solo, 1 pass defense |

tion percentage, 1 interception,

CAREER STATS VS. PATRIOTS Projected Offensive Starters

vards per carry, 1 touchdown

r carry, 1 touchdown .0 yards per catch, 1 reception

.0 yards per catch, 1 reception

ngland Patriots

ngland Patriots

yards per catch

ive Starters STATS, INC.]

ingland Patriots

ingland Patriots

ingland Patriots

ingland Patriots

ingland Patriots

ss, 1 stuff, 1 quarterback hit

FS Montae Nicholson [O games, O-O]: First career game against the New England Patriots

OFFENSE

2019 TALE OF THE TAPE

DEFENSE

| REDSKINS | | PATRIOTS | REDSKINS | | PATRIOTS |
|--------------|------------------------------|-----------|--------------|------------------------------|----------|
| 66 | Points | 122 | 118 | Points | 27 |
| 10 | Points in the First Quarter | 40 | 14 | Points in the First Quarter | 0 |
| 23 | Points in the Second Quarter | 26 | 52 | Points in the Second Quarter | 3 |
| 13 | Points in the Third Quarter | 33 | 28 | Points in the Third Quarter | 17 |
| 20 | Points in the Fourth Quarter | 23 | 24 | Points in the Fourth Quarter | 7 |
| 8 | Offensive Touchdowns | 15 | 13 | Offensive Touchdowns | , 3 |
| 1 | Rushing Touchdowns | 5 | 3 | Rushing Touchdowns | 1 |
| 7 | Passing Touchdowns | 7 | 10 | Passing Touchdowns | |
| 0 | Return Touchdown | 3 | 2 | Return Touchdown | 2 |
| u 4/5 | | | 4/5 | Field Goals Made/Attempted | 2/3 |
| | Field Goals Made/Attempted | 11/15 | | | |
| 1,185 | Yards from Scrimmage | 1,449 | 1,597 | Yards from Scrimmage | 972 |
| 296.3 | Yards per Game | 362.3 | 399.3 | Yards per Game | 243.0 |
| 229 | Total Plays | 267 | 262 | Total Plays | 240 |
| 5.2 | Average Yards per Play | 5.4 | 6.1 | Average Yards per Play | 4.1 |
| 3/2 | Fumbles/Lost | 3/2 | 4/2 | Fumbles/Recovered | 4/0 |
| 7 | Had Intercepted | 2 | 4 | Interceptions | 10 |
| 12/42 | Third Down Conversions | 24/58 | 34/54 | Third Down Conversions | 7/52 |
| 28.6 | Third Down Percentage | 41.4 | 63.0 | Third Down Percentage | 13.5 |
| 6/8 | Fourth Down Conversions | 0/0 | 2/3 | Fourth Down Conversions | 4/10 |
| 75.0 | Fourth Down Percentages | 0.0 | 66.7 | Fourth Down Percentages | 40.0 |
| 39/259 | Penalties/Yards | 28/237 | 28/226 | Penalties/Yards | 23/219 |
| 26:06 | Average Time of Possession | 32:54 | 33:54 | Opposing Ave Time of Poss. | 27:06 |
| | PASSING | | | PASSING | |
| 152 | Attempts | 149 | 131 | Attempts | 152 |
| 101 | Completions | 93 | 102 | Completions | 79 |
| 66.4 | Completion Percentage | 62.4 | 77.9 | Completion Percentage | 52.0 |
| 986 | Net Yards | 1,084 | 1,007 | Net Yards | 727 |
| 246.5 | Yards per Game | 271.0 | 251.8 | Yards per Game | 181.8 |
| 7 | Touchdowns | 271.0 | 10 | Touchdowns | 0.0 |
| 7 | Interceptions Thrown | 2 | 4 | Interceptions | 10 |
| 7 83.1 | - | ے 95.1 | 4 | - | 41.0 |
| 22 | Rating | | | Rating | |
| | Passes Had Defensed | 10 | 10 | Passes Defensed | 31 |
| 9 | Times Sacked | 4 | 5 | Sacks | 18 |
| 5 | Completions of 25+ Yards | 10 | 6 | Completions of 25+ Yards | 3 |
| | RUSHING | | | RUSHING | |
| 68 | Attempts | 114 | 126 | Attempts | 70 |
| 199 | Yards | 365 | 590 | Yards | 245 |
| 2.9 | Yards per Carry | 3.2 | 4.7 | Yards per Carry | 3.5 |
| 49.8 | Yards per Game | 91.3 | 49.8 | Yards per Game | 61.3 |
| 4 | Times Been Stuffed | 9 | 8 | Stuffs | 8 |
| 1 | Touchdowns | 5 | 3 | Touchdowns | 1 |
| 8 | First Downs | 50 | 29 | First Downs | 10 |
| 3 | Rushes of 10+ Yards | 6 | 15 | Rushes of 10+ Yards | 3 |
| 14 | Longest Rush | 15 | 42 | Longest Rush | 41 |
| | RECEIVING | | | RECEIVING | |
| 101 | Receptions | 93 | 102 | Receptions | 79 |
| 1,077 | Yards | 1,107 | 1,038 | Yards | 840 |
| 10.7 | Yards per Catch | 11.9 | 10.2 | Yards per Catch | 10.6 |
| 269.3 | Yards per Game | 276.8 | 259.5 | Yards per Game | 210.0 |
| 209.3 576 | Yards After Catch | 538 | 473 | Yards After Catch | 394 |
| 576 144 | | 134.5 | 473 118.3 | YAC per Game | |
| | YAC per Game | 134.5 | | • | 98.5 |
| 7 | Touchdowns First Downs | | 10 | Touchdowns First Downs | 0 |
| 53 | First Downs | 26 | 53 | First Downs | 35 |
| 5 | Receptions of 25+ Yards | 10 | 6 | Receptions of 25+ Yards | 3 |
| 69 | Longest Reception | 58 | 53 | Longest Reception | 45 |
| | | | | | |

LAST MEETING

Patriots 27, Redskins 10

Associated Press Nov. 8, 2015

FOXBOROUGH, Mass. -- It was a little more than 10 minutes into the game and the score was already lopsided.

New England touchdowns: 2. Washington total plays from scrimmage: 1.

Julian Edelman and LeGarrette Blount had already scored by the time the Redskins snapped the ball a second time, and the Patriots remained unbeaten on Sunday with a 27-10 victory over Washington.

Despite being held to a season-low in points, New England's chance at another 16-0 regular season was never threatened. The Patriots took advantage of an onside kick and an interception to open a 14-0 lead before the Washington defense could catch its breath.

"I just felt like we never had the ball in the first quarter," Washington coach Jay Gruden said. "I just never felt like we got in a rhythm."

Tom Brady completed 26 of 39 passes for 299 yards and two touchdowns, including an 8-yard TD to Edelman on the opening drive. New England (8-0) then pulled off a surprise onside kick, but that drive stalled when Edelman fumbled.

Washington could manage only a single play: Kirk Cousins' pass that bounced off Pierre Garcon and was intercepted by Logan Ryan. New England then marched down the field to make it 14-0 on Blount's 5-yard score.

"We had a good drive early, had an opportunity to get on top and play from ahead," Patriots coach Bill Belichick said. "That was definitely helpful."

Washington (3-5) managed just 15 total yards in the first -- most of it, and their only first down, on a 9-yard pass on the final play of the quarter. But the Patriots weren't done, tying an NFL record by scoring in 31 straight quarters -- every one this season except the first quarter of the first game.

Cousins was 22 for 40 for 217 yards, but he was hurt early by seven dropped passes. Washington managed only a second-quarter field goal before Cousins hit Jordan Reed for a 3-yard touchdown with 25 seconds left.

"Our guys are better than that," said Cousins, who fell to 5-12 as the starting quarterback. "It's encouraging to know that today was more of a fluke than a norm."

At least it wasn't as bad as the Redskins' last visit to Foxborough: New England won 52-7 in 2007, the last time the Patriots started a season 8-0. They won all 16 regular-season games and then two more in the playoffs that year before losing to the New York Giants in the Super Bowl.

But while Washington held the Patriots to a season-low 27 points,

REDSKINS FALL TO PATRIOTS, 27-10

| TOTAL FIRST DOWNO | Redskins | Patriots |
|--|----------|----------|
| TOTAL FIRST DOWNS | 16 | 27 |
| By Rushing | 3 | 10 |
| By Passing | 12 | 15 |
| By Penalty | 1 | 2 |
| THIRD DOWN EFFICIENCY | 7-14-50% | |
| FOURTH DOWN EFFICIENCY | 0-1-0% | |
| TOTAL NET YARDS | 250 | 460 |
| Total Offensive Plays (inc. times thrown passing | | 76 |
| Average gain per offensive play | 4.5 | 6.1 |
| NET YARDS RUSHING | 37 | 161 |
| Total Rushing Plays | 15 | 37 |
| Average gain per rushing play | 2.5 | 4.4 |
| Tackles for a loss-number and yards | 2-5 | 2-13 |
| NET YARDS PASSING | 213 | 299 |
| Gross yards passing | 217 | 299 |
| PASS ATTEMPTS-COMPLETIONS-HAD INT. | 40-22-1 | 39-26-1 |
| Avg gain per pass play (inc.# thrown passing) | 5.2 | 7.7 |
| KICKOFFS Number-In End Zone-Touchbacks | 3-2-1 | 6-4-2 |
| PUNTS Number and Average | 4-47.0 | 2-34.5 |
| Had Blocked | 0 | 0 |
| FGs - PATs Had Blocked | 0-0 | 0-0 |
| Net Punting Average | 47.5 | 30.0 |
| TOTAL RETURN YARDAGE (Not Including Kickoffs) | 53 | 11 |
| No. and Yards Punt Returns | 1-9 | 2-[-2] |
| No. and Yards Kickoff Returns | 3-48 | 2-18 |
| No. and Yards Interception Returns | 1-44 | 1-13 |
| PENALTIES Number and Yards | 4-27 | 6-43 |
| FUMBLES Number and Lost | 2-1 | 2-1 |
| TOUCHDOWNS | 0 | 2 |
| Rushing | 1 | 1 |
| Passing | 3 | 2 |
| EXTRA POINTS Made-Attempts | 1-1 | 3-3 |
| Kicking Made-Attempts | 1-1 | 3-3 |
| FIELD GOALS Made-Attempts | 1-1 | 2-2 |
| SAFETIES | 0 | 0 |
| FINAL SCORE | 10 | 27 |
| TIME OF POSSESSION | 22:55 | 37:05 |
| | | |



2019 NFL STANDINGS AND 2018 RANKINGS

NATIONAL FOOTBALL CONFERENCE

| East Division Team Cowboys Eagles Giants Redskins | W 3 2 2 | L 1 2 2 4 | T 0 0 0 | Pct .750 .500 .500 .000 | Conf 2-1-0 2-2-0 2-1-0 0-4-0 | Div 2-0-0 1-0-0 1-1-0 0-3-0 | Streak Lost 1 Won 1 Won 2 Lost 4 |
|--|------------------------------|------------------------------|-------------------------|---|--|---|--|
| North Division Team Packers Bears Lions Vikings | W 3 2 2 | L 1 1 2 | T 0 1 | Pct .750 .750 .625 .500 | Conf 2-1-0 2-1-0 1-0-1 1-2-0 | Div 2-0-0 1-1-0 0-0-0 0-2-0 | Streak Lost 1 Won 3 Lost 1 Lost 1 |
| South Division Team Saints Buccaneers Panthers Falcons | W 3 2 1 | L 1 2 3 | T 0 0 0 | Pct .750 .500 .500 .250 | Conf 2-1-0 2-2-0 1-2-0 1-1-0 | Div 0-0-0 1-0-0 0-1-0 0-0-0 | Streak Won 2 Won 1 Won 2 Lost 2 |
| West Division Team 49ers Seahawks Rams Cardinals | W 3 3 0 | L 0 1 3 | T 0 0 1 | Pct 1.000 .750 .750 .125 | Conf 1-0-0 1-1-0 2-1-0 0-2-1 | Div 0-0-0 1-0-0 0-0-0 0-1-0 | Streak Won 3 Won 1 Lost 1 Lost 3 |
| 4 | AME | RICA | N FO | OTBALL | CONFER | ENCE | |
| East Division Team Patriots Bills Jets Dolphins | W 4 3 0 | L 0 1 3 4 | T 0 0 0 | Pct 1.000 .750 .000 .000 | Conf 4-0-0 2-1-0 0-3-0 0-3-0 | Div 3-0-0 1-1-0 0-2-0 0-1-0 | Streak Won 4 Lost 1 Lost 3 Lost 4 |
| North Division Team Browns Ravens Steelers Bengals | W 2 1 0 | L 2 3 4 | T 0 0 0 | Pct .500 .500 .250 .000 | Conf 2-1-0 1-2-0 1-1-0 0-2-0 | Div 1-0-0 0-1-0 1-0-0 0-1-0 | Streak Won 1 Lost 2 Won 1 Lost 4 |
| South Division Team Texans Colts Jaguars Titans | W 2 2 2 2 | L 2 2 2 2 | T 0 0 0 | Pct .500 .500 .500 .500 | Conf 2-0-0 1-2-0 2-2-0 1-2-0 | Div 1-0-0 1-0-0 1-1-0 0-2-0 | Streak Lost 1 Lost 1 Won 2 Won 1 |
| West Division Team Chiefs Raiders Chargers Broncos | W 4 2 0 | L 0 2 2 4 | T 0 0 0 | Pct 1.000 .500 .500 .000 | Conf 3-0-0 2-1-0 2-1-0 0-2-0 | Div 1-0-0 1-1-0 0-0-0 0-1-0 | Streak Won 4 Won 1 Won 1 Lost 4 |

REDSKINS 2018 SEASON RANKINGS

| OFFENDE | N | |
|---------------------------|---------------------|-------------------------|
| OFFENSE Yards / Game | <u>No.</u> 299.7 | Rank (NFL/NFC) 28/15 |
| Yards / Plav | 4.96 | 28/15 |
| Rushing Yards / Game | 110.9 | 27/8 |
| Rushing Yards / Play | 4.29 | 18/10 |
| Passing Yards / Game | 188.8 | 28/15 |
| Passing Yards / Play | 5.46 | 29/15 |
| Interception Rate | 2.90% | 26/13 |
| Sacked | 44 | 21/7 |
| First Downs / Game | 17.5 | 28/15 |
| 3rd Down Pct | 36.41% | 24/13 |
| 4th Down Pct | 55.56% | 17/9 |
| Red Zone Pct | 52.50% | 25/13 |
| Goal to Go Pct | 78.95% | 9/5 |
| Ava Time of Possession | 29:38 | 21/12 |
| Points / Game | 17.6 | 29/15 |
| | | 20,10 |
| DEFENSE | No. | Rank [NFL/NFC] |
| Yards / Game | 353.4 | 17/9 |
| Yards / Play | 5.68 | 16/7 |
| Rushing Yards / Game | 116.3 | 17/10 |
| Rushing Yards / Play | 4.50 | 18/9 |
| Passing Yards / Game | 237.1 | 15/9 |
| Passing Yards / Play | 6.51 | 16/7 |
| Interception Rate | 2.79% | 9/4 |
| Sacks / Pass Attempt | 8.57% | 5/4 |
| First Downs / Game | 22.7 | 20/9 |
| 3rd Down Pct | 43.88% | 29/15 |
| 4th Down Pct | 38.46% | 3/1 |
| Red Zone Pct | 51.92% | 9/6 |
| Goal to Go Pct | 68.97% | 10/5 |
| Points / Game | 22.4 | 15/7 |
| Point Differential / Game | -4.9 | 25/14 |
| Yard Differential / Game | -53.7 | 28/15 |
| SPECIAL TEAMS | No. | Rank (NFL/NFC) |
| Field Goals Made | 89.7% | 8t/6 |
| Punt Return Avg | 6.5 | 25/10 |
| Kickoff Return Avg | 19.7 | 30/15 |
| Punt Coverage Avg | 9.8 | 24/14 |
| Kickoff Coverage Avg | 22.7 | 15t/7t |

ALL-TIME WINS

The Redskins have the fifth-most victories in NFL history, including both regular season and postseason play.

| Franchise (Founded) | Total Wins |
|--------------------------------|------------|
| 1t. Green Bay Packers (1921) | 781 |
| 1t. Chicago Bears (1920) | 781 |
| 3. New York Giants (1925) | 718 |
| 4. Pittsburgh Steelers (1933)* | 660 |
| 5. Washington Redskins (1932) | 623 |
| | |

* Does not include victories by 1943 combined "Phil-Pitt Steagles" team

SKINFORMATION

PRONUNCIATION GUIDE

PLAYER PRONUNCIATION GUIDE

Troy Apke Geron Christian, Sr. Deshazor Everett Shaun Dion Hamilton Matt Ioannidis Terry McLaurin Daron Payne Ross Pierschbacher Chase Roullier Brandon Scherff app-KEY JARE-en de-SHAY-zor Shawn DEE-on eye-an-NYE-dis MICK-law-REN duh-RON Peersh-BAY-ker ROD-lee-ay SCHER-eff

COACHING STAFF PRONUNCIATION GUIDE

Brian Angelichio Nate Kaczor Kavan Latham Greg Manusky Jim Tomsula an-juh-LEEK-o Kat-SIR kuh-VDN man-US-key tom-SDD-luh

A NOTE ON NAMES

Please include suffixes for the names of QB Dwayne Haskins Jr., Geron Christian Sr., WR Paul Richardson Jr., WR Steven Sims Jr. and tackle Ereck Flowers Sr. in first references when possible.

ROSTER SUPERLATIVES

As of Oct. 1

| Tallest Players | Geron Christian Sr. (6'6") |
|-----------------|--------------------------------|
| | Ereck Flowers Sr. (6'6") |
| | Morgan Moses (6'6") |
| | Montez Sweat (6'6") |
| Shortest Player | Chris Thompson (5'8") |
| Average Height | 6' 2" |
| Heaviest Player | Ereck Flowers Sr. (330 lbs.) |
| Lightest Player | Paul Richardson Jr. (180 lbs.) |
| Average Weight | |
| Oldest Player | Vernon Davis (35) |
| Youngest Player | Tim Settle (21) |
| Average Age | |
| | |

COACH MEDIA AVAILABILITY NOTES

On a typical game week, Head Coach Jay Gruden will address media at 3 p.m. on Monday and following practice on Wednesday, Thursday and Friday.

On such weeks, Defensive Coordinator Greg Manusky will address media after practice on Thursday. Offensive Coordinator Kevin O'Connell will address media following practice on Friday.

Media availability sessions will take place in the Media Interview Room at Inova Sports Performance Center at Redskins Park in Ashburn.

2019 MEDIA GUIDE INFORMATION



A digital edition of the 2019 Washington Redskins Media Guide is available for download by directing your browser to https://redskins.trmg.com/season/2019/media-guide/

The bookmarked PDF includes:

- » Bios for executives, coaches, players and other team personnel
- » Rosters and pronunciation guides
- » 2018 recap information
- Team history and records
- » Information on Redskins facilities and events
- 2019 media policies and guidelines

The guide is in PDF format and can be viewed with Adobe Acrobat Reader, which can be downloaded for free at <u>get.adobe.com/reader</u>. Furthermore, updated weekly information will be made available throughout the season on the team's online medial portal, located at <u>media.redskins.com</u>.

2019 DRAFT RECAP

TEAM DRAFT NOTES

» Dating back to 2011, the Redskins have now selected at least seven players in nine consecutive drafts for the first time since the league adopted the seven-round format in 1994.

» The Redskins completed the 2019 NFL Draft without making a selection in the second round. It is the ninth time since the seventhround draft format was established the Redskins did not make a selection in the second round.

» Including their eight selections in the 2018 NFL Draft, the Redskins have now selected eight or more players in three consecutive drafts for the first time since the NFL adopted the seven-round format in 1994.

» With the 10 selections, the Redskins have now drafted at least 10 players in three of the last five NFL drafts.

» The Redskins made two trades during the draft. On Day 1, the Redskins sent the No. 46 pick (2019) and a future second-round selection in the 2020 NFL Draft to the Indianapolis Colts for the No. 26 overall selection. On Day 2, the team traded the No. 96 overall pick to the Buffalo Bills for the Nos. 112 and 131 selections.

» Of the Redskins 1D selections, three were made with picks acquired by trade, including draft-day trades with Indianapolis (LB Montez Sweat) and the Buffalo Bills (RB Bryce Love and G Wes Martin).

» The Redskins selected three players using compensatory picks (LB Cole Holcomb, WR Kelvin Harmon and LB Jordan Brailford). The selections using compensatory picks were the most by the Redskins and the first selections using a compensatory pick since the organization drafted NT Chris Neild with a compensatory pick in the 2011 NFL Draft.

» The Redskins have selected at least three players with picks acquired via trade in each of the last six drafts. It is the team's longest such stretch since a five-draft span from 1985-89.

» The Redskins selected a pair of college teammates in three consecutive drafts to include: DL Jonathan Allen and Ryan Anderson (Alabama, 2017), DL Daron Payne and LB Shaun Dion Hamilton (Alabama, 2018), DL Tim Settle and CB Greg Stroman (Virginia Tech, 2018) and QB Dwayne Haskins and WR Terry McLaurin (Ohio State, 2019). This marks the second occurrence the Redskins have selected teammates in three consecutive drafts. The organization drafted teammates in three straight drafts from 2011-2013 including RB Roy Helu, S DeJon Gomes and WR Niles Paul (Nebraska, 2011), G Adam Gettis and CB Jordan Bernstine (Iowa, 2012), and RB Chris Thompson and LB Brandon Jenkins (Florida State, 2013).



»The Redskins have now selected at least one pair of college teammates in seven of the last nine drafts (Nebraska's Roy Helu Jr., DeJon Gomes and Niles Paul in 2011; SMU's Josh LeRibeus and Richard Crawford and Iowa's Adam Gettis and Jordan Bernstine in 2012; Florida State's Chris Thompson and Brandon Jenkins in 2013; Arkansas' Martrell Spaight and Tevin Mitchel in 2015; Alabama's Jonathan Allen and Ryan Anderson in 2017; Alabama's Daron Payne and Shaun Dion Hamilton; Virginia Tech's Tim Settle and Greg Stroman in 2018; Ohio State's Dwayne Haskins and Terry McLaurin in 2019). \gg The 2019 NFL Draft marks the fourth time the Redskins have selected a pair of teammates out of Ohio State (1952, 1961 and 1963).

» The Redskins made multiple picks in the seventh round for the fourth consecutive year, marking the team's first four-year stretch with multiple seventh-round picks since selecting at least two players in that round in each of the 2010-12 NFL Drafts.

» The Redskins selected four defensive players and have now picked at least four defensive players in five consecutive drafts for the first time since 1989-93, when the draft consisted of 12 rounds.

» Nine of the Redskins draft picks played their collegiate careers in the Football Bowl Subdivision, ending a six-year streak of the team's entire draft class playing at the FBS level. James Madison's Jimmy Moreland played in the Football Championship Subdivision. The last Redskins draft pick to play in the Football Championship Subdivision was South Dakota's Tom Compton (2012).

» Nine of the 10 members of the Redskins' draft class played at schools in "Power Five" conferences.

» The Redskins selected three players from the Big Ten, two players from the Southeastern Conference, two players from the Atlantic Coast Conference and one player each from the Pac-12 Conference, Big 12 Conference and Colonial Athletic Association. The SEC leads all conferences with 16 of the Redskins 53 selections since 2014, followed by the ACC with 12 selections.

QB DWAYNE HASKINS (RD. 1, NO. 15)

» Haskins is the 475th selection made by the Redskins in the Common Draft era (since 1967) and the 30th first-round selection in that time frame. He is the 61st first-round selection by the Redskins all-time since the institution of the draft in 1936.

» The selection of Haskins marks the third time in the last five years that the Redskins have selected an offensive player in the first round, joining the selections of G Brandon Scherff (2015) and WR Josh Doctson (2016). It marks the team's first time making three offensive first-round selection in that length of time since the 2000-02 drafts, when the team selected T Chris Samuels (2000), WR Rod Gardner (2001) and QB Patrick Ramsey (2002).

» Haskins becomes the first quarterback selected by the Redskins in the first round since the team drafted Baylor's Robert Griffin III in 2012.

» Haskins is the 48th quarterback selected by the Redskins alltime since the institution of the draft in 1936 and the 27th selection at the position made by the Redskins in the Common Draft era (since 1967).

» Haskins' selection marks the fifth time in the Common Draft era that the Redskins have selected a quarterback in the first round, joining Robert Griffin III (2012), Jason Campbell (2005), Patrick Ramsey (2002) and Heath Shuler (1994).

» Haskins is the 17th player from Ohio State University selected by the Redskins all time, joining C Steve Andrako (1940), E Cy Sounders (1945), B Vic Janowicz (1952), T Julius Wittman (1952), G George Rosso (1954), T Fran Machinsky (1956), T George Tolfold (1961), G Mike Ingram (1961), FB Tom Barrington (1966), E Ron Sepic (1967), RB Rich Galbos (1973), T Henry Brown (1988), G Tim Moxley (1990) and WR Evan Spencer (2015).

» With the selection of Haskins, Ohio State tied Michigan State (17) for the seventh-most draft selections in Redskins history.

» Haskins becomes the first Ohio State product to be selected by the Redskins in the first round in franchise history and the highest pick from the institution since drafting FB Tom Barrington in the third-round (No. 38 overall) of the 1966 NFL Draft.

» Haskins is the first Big Ten Conference product selected by the Redskins in the first round since G Brandon Scherff in 2015. He is the seventh Big Ten product selected by the Redskins in the first round in the Common Draft era, joining DT Bobby Wilson (1991), WR Desmond Howard (1992), T Andre Johnson (1998), LB LaVar Arrington (2000), LB Ryan Kerrigan (2011) and Brandon Scherff (2015).

» With the selection, Haskins becomes the fourth player selected all-time with the No.15 overall pick, joining B Eddie Salem (1951), B Joe Hernandez (1962) and WR Rod Gardner (2001).

2019 DRAFT RECAP (CONT.)

LB MONTEZ SWEAT (RD. 1, NO. 26)

» Sweat is the 476th selection made by the Redskins in the Common Draft era (since 1967) and the 31st first-round selection in that time frame. He is the 62nd first-round selection by the Redskins all-time since the institution of the draft in 1936.

» Sweat's selection marks the third straight year in which the Redskins have selected a defensive player with a first-round pick in the draft, joining Jonathan Allen (No. 17 overall in 2017) and Daron Payne (No. 13 overall in 2018). This is the first time in team history the Redskins selected defensive players with a first-round pick selection in three consecutive drafts.

» Sweat is the 11th defensive player selected by the Redskins in the first round since 1999, joining CB Champ Bailey (1999), LB LaVar Arrington (2000), S Sean Taylor (2004), CB Carlos Rogers (2005), S LaRon Landry (2007), DE/LB Brian Orakpo (2009), LB Ryan Kerrigan (2011), DL Jonathan Allen (2017), and DT Daron Payne (2018). Seven of the 10 defensive players selected by the Redskins in the first round in that time frame have earned at least one Pro Bowl selection during their career.

» Sweat's selection marks the seventh time in the Common Draft era that the Redskins have selected a pass rusher in the first round, joining Daron Payne (2018), Jonathan Allen (2017), Ryan Kerrigan (2011), Brian Orakpo (2009, transitioned to linebacker in 2010), Kenard Lang (1997) and Bobby Wilson (1991). The Redskins also selected Tracy Rocker (1989, third round), Markus Koch (1986, second round), Bob Slater (1984, second round), Duncan McColl (1977, fourth round) and Bill Brundige (1970, second round) with the team's first selections of each of the drafts listed.

» With the selections of Sweat, Payne and Allen, the Redskins have now used first-round selections on defensive linemen in three consecutive drafts for the first time in the Common Draft era.

» Sweat is the sixth player from Mississippi State selected by the Redskins all-time, joining C Dave Price (1938), B Charlie Yancey (1943), C Charley Cadenhead (1946), CB Fred Smoot (2001) and LB Preston Smith (2015).

» Sweat's selection marks the first time the franchise has drafted a player with the No. 26 overall pick in the Common Draft Era and the second time the Redskins used the No. 26 overall pick when the team selected B Maurice Elder in the third round of the 1937 NFL Draft.

» Sweat is the ninth Southeastern Conference product selected by the Redskins in the first round in the Common Draft era. The Redskins have now selected an SEC product in the first round of three consecutive drafts for the first time in team history.

» Sweat was selected with a pick acquired by the Redskins in a draft day trade in which the Redskins sent the No. 46 (2019) and a future second-round pick (2020) to Indianapolis in exchange for the No. 26 overall pick in the first round. It marked the Redskins first selection using an acquired pick in the 2019 NFL Draft.

WR TERRY MCLAURIN (RD. 3, NO. 76)

» McLaurin is the 477th selection made by the Redskins in the Common Draft era (since 1967) and the 36th third-round selection in that time frame. He is the 66th third-round selection by the Redskins all-time since the institution of the draft in 1936.

» McLaurin becomes the second offensive player to be selected by the Redskins in the 2019 NFL Draft joining college teammate QB Dwayne Haskins.

»With the selection of Terry McLaurin and Dwayne Haskins, the Redskins have now drafted teammates from Ohio State in four drafts. The Redskins drafted Buckeye teammates B Vic Janowicz and T Julius Wittman (1952), G Mike Ingram and T George Tolford (1961) and B Dave Francis and G Rod Foster (1963).

» Dating back to 2014, the Redskins have now selected a wide receiver in seven consecutive drafts, the team's longest stretch since taking a receiver in 10 consecutive drafts from 1994-2003.

» With the selection of McLaurin and Haskins, the Redskins have now drafted teammates in three consecutive drafts to include: DL Jonathan Allen and LB Ryan Anderson (Alabama, 2017), DL Daron Payne and LB Shaun Dion Hamilton (Alabama, 2018) and DL Tim Settle and CB Greg Stroman (Virginia Tech, 2018). This marks the second occurrence the Redskins have selected teammates in three consecutive drafts. The organization drafted teammates in three straight drafts from 2011-2013 including RB Roy Helu, S De-Jon Gomes and WR Niles Paul (Nebraska, 2011), G Adam Gettis and CB Jordan Bernstine (Iowa 2012), and RB Chris Thompson and LB Brandon Jenkins (Florida State, 2013).

» McLaurin is the second Ohio State product selected by the Redskins in the third round in franchise history joining FB Tom Barrington (1966).

» McLaurin is the 18th Ohio State product selected by the Redskins all-time, joining C Steve Andrako (1940), E Cy Souders (1945), B Vic Janowicz (1952), T Julius Wittman (1952), G George Rosso (1954), T Fran Machinsky (1956), T George Tolford (1961), G Mike Ingram (1961), B Dave Francis (1963), G Rod Foster (1963), FB Tom Barrington (1966), E Ron Sepic (1967), RB Rich Galbos (1973), T Henry Brown (1988), G Tim Moxley (1990), Evan Spencer (2015) and Dwayne Haskins (2019).

» With the selection of McLaurin, Ohio State tied Tennessee and Maryland (18) for the sixth-most draft selections in Redskins history.

» McLaurin becomes the second wide receiver produced by Ohio State selected by the Redskins in franchise history, joining Evan Spencer (2015).

» The selection of McLaurin at No. 76 overall marks the fourthhighest draft pick from Ohio State, trailing only Dwayne Haskins (No. 15 in 2019), Tom Barrington (No. 38 in 1966) and Fran Machinsky (No. 41 in 1956).

» McLaurin becomes the eighth player selected by the Redskins all-time with the No. 76 overall pick, joining E Joel Eaves (1937), B Frank Swiger (1942), B Johnny Papit (1951), E Erick Christensen (1955), T Don Lawerence (1959), G Moe Elewonibi (1990) and RB Ricky Ervins (1991).

RB BRYCE LOVE [RD. 4, NO. 112]

» Love is the 478th selection made by the Redskins in the Common Draft era (since 1967) and the 35th fourth-round selection in that time frame. He is the 50th fourth-round selection by the Redskins all-time since the institution of the draft in 1936.

» Love becomes the 26th offensive player selected by the Redskins in the fourth round in franchise history.

» Love becomes the first running back selected by the Redskins in the fourth round since the team drafted Oklahoma's Samaje Perine with the No. 114 overall pick in 2017.

» Dating back to 2011, the Redskins have now selected a running back in nine consecutive drafts, tying the team's longest stretch since taking a running back in nine consecutive years across the 1983-91 drafts, which each consisted of 12 rounds.

G WES MARTIN (RD. 4, NO. 131)

» Martin is the 479th selection made by the Redskins in the Common Draft era (since 1967) and the 36th fourth-round selection in that time frame. He is the 51st fourth-round selection by the Redskins all-time since the institution of the draft in 1936.

» Martin becomes the third offensive lineman selected by the Redskins in the first four rounds since 2015 joining Brandon Scherff (1st round 2015), and Geron Christian Sr. (3rd round, 2018).

» Martin becomes the first offensive lineman selected by the Redskins in the fourth round since the team drafted Troy's Michael Moore with the No. 129 overall pick in the 2000 NFL Draft.

» Martin is the ninth player from Indiana University selected by the Redskins all-time, joining E Brad Bomba (1957), G-LB Don Croftcheck (1965), LB Stu O'Deall (1974), DB Quinn Buckner (1976),

2019 DRAFT RECAP (CONT.)

QB Babe Laufenburg (1983), QB Gibran Hamdan (2003), TE Rob Bolser (2014), and QB Nate Sudfeld (2016).

» Martin's selection at No. 131 overall represents the highest the Redskins have selected an Indiana product since selecting G-LB Don Croftcheck during the 1965 NFL Draft (105th overall)

» Martin becomes the third player selected by the Redskins all-time with the No. 131 overall pick, joining G Tom Powell (1956) and LB Jack Shinholser (1966).

C ROSS PIERSCHBACHER (RD. 5, NO. 153)

» Pierschbacher is the 480th selection made by the Redskin in the Common Draft era (since 1967) and the 50th fifth-round selection in that time frame. He is the 75th fifth-round selection by the Redskins all-time since the institution of the draft in 1936.

» Pierschbacher becomes the fifth center selected by the Redskins in the fifth round joining Dave Price (1938), George Bujan (1945), Greg Huntington (1993) and Mark Fischer (1998).

» Pierschbacher is the first center selected by the Redskins in the first five rounds since the selection of Mark Fischer in 1998.

» Pierschbacher is the 26th player from the University of Alabama selected by the Redskins all-time, joining B Riley Smith (1936), B Charley Holm (1939), E Sandy Sanford (1940), T Fred Davis (1941), G Ed Hickerson (1941), G Tony Leon (1943), B Bobby Jenkins (1945), T Fay Mills (1946), B Harry Gilmer (1948), B Bobby Jenkins (1945), T Dick Flowers (1949), E Ed White (1950), B Eddie Salem (1951), C Elliot Speed (1951), B Billy Hicks (1956), T Billy Neighbors (1962), E Tommy Brooker (1962), DB Steve Higginbotham (1972), DT Thomas Rayam (1990), T Chris Samuels (2000), G Arie Kouandjio (2015), DL Jonathan Allen (2017), LB Ryan Anderson (2017), DL Daron Payne (2018) and LB Shaun Dion Hamilton (2018). Alabama's 26 all-time selections by the Redskins are third-most from any school in franchise history, trailing only Notre Dame (34) and USC (30).

» This selection marks the third consecutive year and the second longest streak the Redskins have selected a player from Alabama in the draft following, B Harry Gilmer (1948), B Lowell Tew (1948), T Dick Flowers (1949), E Ed White (1950), B Eddie Salem (1951), C Elliot Speed (1951), LB Shaun Dion Hamilton (2018), LB Ryan Anderson (2017) and DL Johnathan Allen (2017).

» Pierschbacher becomes the fourth player selected by the Redskins all-time with the No. 153 overall pick, joining B Claude Austin (1957), LB Lamont Jeffers (1982) and DT Anthony Montgomery (2006).

LB COLE HOLCOMB (RD. 5, 173)

» Holcomb is the 481st selection made by the Redskins in the Common Draft era (since 1967) and the 51st fifth-round selection in that time frame. He is the 76th fifth-round selection by the Redskins all-time since the institution of the draft in 1936.

» The Redskins have now used a fifth-round selection on a defensive player in four of the last five drafts spanning from 2015-2019 (Martrell Spaight-2015, Matt Ioannidis-2016, Tim Settle-2018, Cole Holcomb-2019).

» Holcomb is the 16th North Carolina product selected by the Redskins all-time, joining G Henry Bartos (1938), B Charley Slagle (1940), T Ernie Williamson (1947), T Len Szafaryn (1949), B Bob Kennedy (1949), B Charlie Justice (1950), E Ken Yarborough (1954), B Lenny Parker (1955), B Eddie Sutton (1957), E Buddy Payne (1958), T Don Stallings (1960), LB Chris Hanburger (1965), WR Walker Lee (1978), RB Kelvin Bryant (1983), and WR Mark Smith (1984).

» Holcomb becomes the fifth player selected by the Redskins all-time with the No. 173 overall pick, joining WR Roland Merritt (1~~~) DB Reed Doughty (2006), and RB Alfred Morris (2012).

WR KELVIN HARMON (RD. 6, NO. 206)

»Harmon is the 482th selection made by the Redskins in the Common Draft era (since 1967) and the 57th sixth-round selection in that time frame. He is the 84th sixth-round selection by the Redskins all-time since the institution of the draft in 1936.

» Harmon is the eighth player from North Carolina State selected by the Redskins all-time, joining E Dom Mac Cara (1937), B Jim O'Rourke (1952), B Alex Webster (1953), T Darrell Dess (1958), G John Lawrence (1960), DB Lloyd Harrison (2000) and CB David Amerson (2013).

» Harmon is the first wide receiver produced by N.C. State selected by the Redskins in franchise history.

» With Harmon's selection, it marks, the first time the Redskins have drafted two wide receivers in the same draft since 2015 with the selections of Evan Spencer [Ohio State] and Jamison Crowder [Ouke].

» Harmon becomes the second player selected by the Redskins all-time with the No. 206 overall pick, joining LB Antwaune Ponds (1998).

CB JIMMY MORELAND (RD. 7, NO. 227)

» Moreland is the 483rd selection made by the Redskins in the Common Draft era (since 1967) and the 64th seventh- round selection in that time frame. He is the 95th seventh- round selection by the Redskins all-time since the institution of the draft in 1936.

» Moreland is the first player from James Madison selected by the Redskins all-time in the NFL Draft.

» With his selection it marks the ninth consecutive year the Redskins have selected a cornerback in the draft, joining Brandyn Thompson (2011), Richard Crawford (2012), Jordan Bernstine (2012), David Amerson (2013), Bashaud Breeland (2014) Tevin Mitchel (2015), Kendall Fuller (2016), Fabian Moreau (2017) Joshua Holsey (2017) and Greg Stroman (2018).

» With the selection of Moreland, this becomes the third consecutive year the Redskins have drafted a cornerback in the seventh round, joining Joshua Holsey (2017) and Greg Stroman (2018).

» In the Jay Gruden era, Moreland is the second player to be selected from a school in which the Redskins have never drafted a player. The Redskins drafted WR Robert Davis (Georgia State) in the 2017 NFL Draft. It was the first time the organization drafted a player out of Georgia State.

» With the selection of Moreland, the Redskins have drafted only one player from 92 institutions.

» Moreland becomes the fifth player selected by the Redskins all-time with the No. 227 overall pick, joining B Alvin Duke (1950), G Ray Lemek (1956), B Joe Bellino (1961) and B Ozzie Clay (1964).

LB JORDAN BRAILFORD (RD. 7, NO. 253)

» Brailford is the 484the selection made by the Redskins in the Common Draft era (since 1967) and the 65th seventh- round selection in the time frame. He is the 96th seventh-round selection by the Redskins all-time since the institution of the draft in 1936.

» Brailford is the seventh player from Oklahoma State selected by the Redskins all-time joining, C Clay Davis (1950), E Alex Loyd (1950), B Dorsey Gibson (1954), E Jim Wood (1959), DE Dexter Manley (1981), KR Jamie Harris (1985) and WR Ethan Howell (2000).

» With this selection Brailford becomes the third player drafted with the designation of edge rusher produced from Oklahoma State selected by the Redskins all-time, joining Alex Loyd (1950) and Jim Woods (1959).

» Brailford is the fourth player drafted with the designation of edge rusher to be selected in the seventh round of the draft by the Redskins all-time, joining Al Krueger (1941), Bob Fitch (1942), Erick Christensen (1955) and Jim Kernney (1959).

TRENDING IN 2019

EXTENDING DRIVES

The Redskins have engineered eight drives of 10 or more plays this season and have scored 37 points on drives of 10 or more plays. They currently rank second in 10-plus play drives and are tied for first in the league in points scored off of 10-plus play drives.

| MOST 10+ PLAY DRIVES (2019): | | | | |
|--|-----------------|--|--|--|
| Team | 10+ Play Drives | | | |
| 1. Denver Broncos | 10 | | | |
| 2. Washington Redskins | 8 | | | |
| 3. New England Patriots | 7 | | | |
| 4. 7 Teams Tied | 6 | | | |
| MOST POINTS SCORED ON 10-PLUS PLAY DRIVES (2019): Team 10+ Points | | | | |
| 1t. Washington Redskins | 37 | | | |
| 1t. Indianapolis Colts | 37 | | | |
| 3. New England Patriots | 36 | | | |
| 4. Denver Broncos | 33 | | | |
| | | | | |
| EIDET DAIINA EACIIS | | | | |

Through the draft and in free agency, the Redskins have compiled 11 players who were selected in the first round of the NFL Draft. Six of those players were drafted by Washington, three were acquired via free agency, one was acquired via waivers and one was acquired via trade.

| FIRST ROUND SELECTIONS ON THE REDSKINS ROSTER: | | | |
|--|----------|-------|------------------|
| Player | Position | Draft | Selection |
| Alex Smith | QВ | 2005 | 1st |
| Vernon Davis | TE | 2006 | 6th |
| Adrian Peterson | RB | 2007 | 7th |
| Ryan Kerrigan | LB | 2011 | 16th |
| Brandon Scherff | OL | 2015 | 5th |
| Ereck Flowers Sr. | OL | 2015 | 9th |
| Jonathan Allen | DL | 2017 | 17th |
| Rueben Foster | LB | 2017 | 31st |
| Daron Payne – | DL | 2018 | 13th |
| Dwayne Haskins Jr. | QВ | 2019 | 15th |
| Montez Sweat | LB | 2019 | 26th |
| | | | |

FIRST DOWN EFFICIENCY

Three weeks through the 2019 season, the Washington Redskins have been successful on offense on first down compared to the other teams in the league. Washington is currently ranked No. 7 in the league in percentage of first down plays that gain four-plus yards.

| Team | Pct. 1st Down Plays 4+ Yd |
|------------------------|---------------------------|
| 1. New Orleans Saints | 58.7 |
| 2. Atlanta Falcons | 56.7 |
| 3. Denver Broncos | 56.2 |
| 4. Oakland Raiders | 55.4 |
| 5. New York Giants | 54.5 |
| 6. Kansas City Chiefs | 54.3 |
| 7. Washington Redskins | 53.8 |
| 8. New England | 53.6 |
| 9. Indianapolis Colts | 51.2 |
| 10. Buffalo Bills | 51.0 |

DIVISION PARITY

Parity has been a topic de jour in recent years, and the leaguewide trends provide the evidence. Each year since the 12-team playoff format was adopted in 1990, at least four teams have qualified for the playoffs after missing the postseason the year before. Through 2018, the NFC East and the NFC West are the only divisions to have all four teams earn at least one division title since 2011.

DIVISION CHAMPIONS, 2011-18

| NFC EA | ST | AFC EA | AST |
|---|--|--|---|
| 2018 | Dallas Cowboys | 2018 | New England Patriots |
| 2017 | Philadelphia Eagles | 2017 | New England Patriots |
| 2016 | Dallas Cowboys | 2016 | New England Patriots |
| 2015 | Washinaton Redskins | 2015 | New England Patriots |
| 2014 | Dallas Cowboys | 2014 | New England Patriots |
| 2013 | Philadelphia Eagles | 2013 | New England Patriots |
| 2012 | Washington Redskins | 2012 | New England Patriots |
| 2011 | New York Giants | 2011 | New England Patriots |
| NFC NO | RTH | AFC N | ORTH |
| 2018 | Chicago Bears | 2018 | Baltimore Ravens |
| 2017 | Minnesota Vikings | 2017 | Pittsburgh Steelers |
| 2016 | Green Bay Packers | 2016 | Pittsburgh Steelers |
| 2015 | Minnesota Vikings | 2015 | Cincinnati Bengals |
| 2014 | Green Bay Packers | 2014 | Pittsburgh Steelers |
| 2013 | Green Bay Packers | 2013 | Cincinnati Bengals |
| 2012 | Green Bay Packers | 2012 | Baltimore Ravens |
| 2011 | Green Bay Packers | 2011 | Baltimore Ravens |
| | | | |
| NFC SO | <u>UTH</u> | AFC SC | <u>HTUC</u> |
| NFC SO 2018 | UTH New Orleans Saints | <u>AFC S(</u> 2018 | Houston Texans |
| | | | Houston Texans Jacksonville Jaguars |
| 2018 | New Orleans Saints | 2018 | Houston Texans Jacksonville Jaguars Houston Texans |
| 2018 2017 2016 2015 | New Orleans Saints New Orleans Saints Atlanta Falcons Carolina Panthers | 2018 2017 2016 2015 | Houston Texans Jacksonville Jaguars Houston Texans Houston Texans |
| 2018 2017 2016 2015 2014 | New Orleans Saints New Orleans Saints Atlanta Falcons Carolina Panthers Carolina Panthers | 2018 2017 2016 2015 2014 | Houston Texans Jacksonville Jaguars Houston Texans Houston Texans Indianapolis Colts |
| 2018 2017 2016 2015 2014 2013 | New Orleans Saints New Orleans Saints Atlanta Falcons Carolina Panthers Carolina Panthers Carolina Panthers | 2018 2017 2016 2015 2014 2013 | Houston Texans Jacksonville Jaguars Houston Texans Houston Texans Indianapolis Colts Indianapolis Colts |
| 2018 2017 2016 2015 2014 2013 2012 | New Orleans Saints New Orleans Saints Atlanta Falcons Carolina Panthers Carolina Panthers Carolina Panthers Atlanta Falcons | 2018 2017 2016 2015 2014 2013 2012 | Houston Texans Jacksonville Jaguars Houston Texans Indianapolis Colts Indianapolis Colts Houston Texans |
| 2018 2017 2016 2015 2014 2013 | New Orleans Saints New Orleans Saints Atlanta Falcons Carolina Panthers Carolina Panthers Carolina Panthers | 2018 2017 2016 2015 2014 2013 | Houston Texans Jacksonville Jaguars Houston Texans Houston Texans Indianapolis Colts Indianapolis Colts |
| 2018 2017 2016 2015 2014 2013 2012 | New Orleans Saints New Orleans Saints Atlanta Falcons Carolina Panthers Carolina Panthers Carolina Panthers Atlanta Falcons New Orleans Saints | 2018 2017 2016 2015 2014 2013 2012 | Houston Texans Jacksonville Jaguars Houston Texans Indianapolis Colts Indianapolis Colts Houston Texans Houston Texans |
| 2018 2017 2016 2015 2014 2013 2012 2012 2011 | New Orleans Saints New Orleans Saints Atlanta Falcons Carolina Panthers Carolina Panthers Carolina Panthers Atlanta Falcons New Orleans Saints | 2018 2017 2016 2015 2014 2013 2012 2011 | Houston Texans Jacksonville Jaguars Houston Texans Indianapolis Colts Indianapolis Colts Houston Texans Houston Texans |
| 2018 2017 2016 2015 2014 2013 2012 2012 2011 NFC WE | New Orleans Saints New Orleans Saints Atlanta Falcons Carolina Panthers Carolina Panthers Carolina Panthers Atlanta Falcons New Orleans Saints | 2018 2017 2016 2015 2014 2013 2012 2011 AFC W | Houston Texans Jacksonville Jaguars Houston Texans Indianapolis Colts Indianapolis Colts Indianapolis Colts Houston Texans Houston Texans EST Kansas City Chiefs Kansas City Chiefs |
| 2018 2017 2016 2015 2014 2013 2012 2011 NFC WE 2018 | New Orleans Saints New Orleans Saints Atlanta Falcons Carolina Panthers Carolina Panthers Carolina Panthers Atlanta Falcons New Orleans Saints SET Los Angeles Rams | 2018 2017 2016 2015 2014 2013 2012 2011 AFC W 2018 | Houston Texans Jacksonville Jaguars Houston Texans Indianapolis Colts Indianapolis Colts Indianapolis Colts Houston Texans Houston Texans EST Kansas City Chiefs |
| 2018 2017 2016 2015 2014 2013 2012 2011 NFC WE 2018 2017 2016 2015 | New Orleans Saints New Orleans Saints Atlanta Falcons Carolina Panthers Carolina Panthers Carolina Panthers Atlanta Falcons New Orleans Saints SET Los Angeles Rams Los Angeles Rams Seattle Seahawks Arizona Cardinals | 2018 2017 2016 2015 2014 2013 2012 2011 AFC W 2018 2017 2016 2015 | Houston Texans Jacksonville Jaguars Houston Texans Indianapolis Colts Indianapolis Colts Indianapolis Colts Houston Texans Houston Texans EST Kansas City Chiefs Kansas City Chiefs Kansas City Chiefs Denver Broncos |
| 2018 2017 2016 2015 2014 2013 2012 2011 NFC WE 2018 2017 2016 2015 2014 | New Orleans Saints New Orleans Saints Atlanta Falcons Carolina Panthers Carolina Panthers Carolina Panthers Atlanta Falcons New Orleans Saints EST Los Angeles Rams Los Angeles Rams Seattle Seahawks Arizona Cardinals Seattle Seahawks | 2018 2017 2016 2015 2014 2013 2012 2011 AFC W 2018 2017 2016 2015 2014 | Houston Texans Jacksonville Jaguars Houston Texans Indianapolis Colts Indianapolis Colts Indianapolis Colts Houston Texans Houston Texans EST Kansas City Chiefs Kansas City Chiefs Kansas City Chiefs Kansas City Chiefs Denver Broncos Denver Broncos |
| 2018 2017 2016 2015 2014 2013 2012 2011 2018 2017 2018 2017 2016 2015 2014 2013 | New Orleans Saints New Orleans Saints Atlanta Falcons Carolina Panthers Carolina Panthers Carolina Panthers Atlanta Falcons New Orleans Saints SET Los Angeles Rams Seattle Seahawks Arizona Cardinals Seattle Seahawks Seattle Seahawks | 2018 2017 2016 2015 2014 2013 2012 2011 AFC W 2018 2017 2016 2015 2014 2013 | Houston Texans Jacksonville Jaguars Houston Texans Indianapolis Colts Indianapolis Colts Houston Texans Houston Texans EST Kansas City Chiefs Kansas City Chiefs Kansas City Chiefs Denver Broncos Denver Broncos Denver Broncos |
| 2018 2017 2016 2015 2014 2013 2012 2011 NFC WE 2018 2017 2018 2017 2015 2014 2013 2012 | New Orleans Saints New Orleans Saints Atlanta Falcons Carolina Panthers Carolina Panthers Carolina Panthers Atlanta Falcons New Orleans Saints SET Los Angeles Rams Los Angeles Rams Seattle Seahawks Arizona Cardinals Seattle Seahawks San Francisco 49ers | 2018 2017 2016 2013 2014 2013 2012 2011 AFC W 2018 2017 2016 2015 2014 2013 2012 | Houston Texans Jacksonville Jaguars Houston Texans Indianapolis Colts Indianapolis Colts Indianapolis Colts Houston Texans Houston Texans EST Kansas City Chiefs Kansas City Chiefs Kansas City Chiefs Denver Broncos Denver Broncos Denver Broncos Denver Broncos |
| 2018 2017 2016 2015 2014 2013 2012 2011 2018 2017 2018 2017 2016 2015 2014 2013 | New Orleans Saints New Orleans Saints Atlanta Falcons Carolina Panthers Carolina Panthers Carolina Panthers Atlanta Falcons New Orleans Saints SET Los Angeles Rams Seattle Seahawks Arizona Cardinals Seattle Seahawks Seattle Seahawks | 2018 2017 2016 2015 2014 2013 2012 2011 AFC W 2018 2017 2016 2015 2014 2013 | Houston Texans Jacksonville Jaguars Houston Texans Indianapolis Colts Indianapolis Colts Houston Texans Houston Texans EST Kansas City Chiefs Kansas City Chiefs Kansas City Chiefs Denver Broncos Denver Broncos Denver Broncos |

13 YEARS, NO NFC EAST REPEATS

No division has been more hotly contested in this era than the NFC East, as the 2018 season marked the division's 14th consecutive campaign without a repeat champion, easily the league's longest stretch. No other division has gone more than three years since their last repeat champion.

| SEASONS SINCE HAVING A REPEAT CHAMPION (Divisions through 2018) | | |
|--|-------|--------------------------------|
| Division | Years | Last Repeat Champion |
| NFC East | 14 | Philadelphia Eagles (2003-04) |
| NFC North | 3 | Green Bay Packers (2011-14) |
| AFC North | 1 | Pittsburgh Steelers (2016-17) |
| AFC South | 1 | Houston Texans (2015-16) |
| NFC West | 0 | Los Angeles Rams (2017-18) |
| NFC South | 0 | New Orleans Saints (2017-18) |
| AFC East | 0 | New England Patriots (2009-18) |
| AFC West | 0 | Kansas City Chiefs (2016-18) |

TRENDING FROM 2018

WINNING THE TURNOVER BATTLE

In 2018 the Redskins defense forced 26 turnovers, which was tied for the ninth-best mark in the NFL and third-best mark in the NFC. On the offensive side of the ball, the Redskins only turned the ball over 19 times in 16 games. Their plus-seven turnover differential finished tied for the eighth-best mark in the NFL and fifth-best in the NFC in the regular season.

| MOST TAKEAWAYS (2018): | | | |
|--------------------------|-----|----|-------|
| Team | INT | FR | Total |
| 1. Chicago Bears | 27 | 9 | 36 |
| 2. Cleveland Browns | 17 | 14 | 31 |
| 3. Los Angeles Rams | 18 | 12 | 30 |
| 4. Houston Texans | 15 | 14 | 29 |
| 5t. Denver Broncos | 17 | 11 | 28 |
| 5t. Miami Dolphins | 21 | 7 | 28 |
| 5t. New England Patriots | 18 | 10 | 28 |
| 8. Kansas City Chiefs | 15 | 12 | 27 |
| 9t. Washington Redskins | 15 | 11 | 26 |
| 9t. Indianapolis Colts | 15 | 11 | 26 |
| 9t. Seattle Seahawks | 12 | 14 | 26 |

BEST TURNOVER DIFFERENTIAL (2018):

| Team | Takeaways | Giveaways | Diff |
|--------------------------------|-----------|-----------|------|
| 1. Seattle Seahawks | 26 | 11 | +15 |
| 2. Houston Texans | 29 | 16 | +13 |
| 3. Chicago Bears | 36 | 24 | +12 |
| 4. Los Angeles Rams | 30 | 19 | +11 |
| 5. New England Patriots | 28 | 18 | +10 |
| 6. Kansas City Chiefs | 27 | 18 | +9 |
| 7. New Orleans Saints | 24 | 16 | +8 |
| 8t. Cleveland Browns | 31 | 24 | +7 |
| 8t. Denver Broncos | 28 | 21 | +7 |
| 8t. Washington Redskins | 26 | 19 | +7 |
| | | | |

TOP 10 IN INTERCEPTIONS

The Redskins defense finished the 2018 season with 15 total interceptions, tied for the ninth-best mark in the NFL and fourth-best mark in the NFC. S DJ Swearinger Sr. led the team with four interceptions followed by CB Josh Norman, who registered three interceptions for the first time since 2016. CB Quinton Dunbar and LB Mason Foster both recorded two interceptions on the season giving the Redskins four defenders with multiple interceptions in 2018.

| MOST INTERCEPTIONS (| 2018): |
|--------------------------|--------|
| Team | INT |
| 1. Chicago Bears | 27 |
| 2. Miami Dolphins | 21 |
| 3t. Los Angeles Rams | 18 |
| 3t. New England Patriots | 18 |
| 5t. Cleveland Browns | 17 |
| 5t. Denver Broncos | 17 |
| 7t. Buffalo Bills | 16 |
| 7t. New York Giants | 16 |
| 9t. Washington Redskins | 15 |
| 9t. Atlanta Falcons | 15 |
| 9t. Houston Texans | 15 |
| 9t. Indianapolis Colts | 15 |
| 9t. Kansas City Chiefs | 15 |
| | |

FORCING THE ISSUE

After the conclusion of the 2018 season, Washington forced 18 fumbles, which was tied for the fourth-best mark in the league. CBs Josh Norman and Fabian Moreau and S DJ Swearinger Sr. forced three fumbles each. LBs Zach Brown and Ryan Kerrigan forced two fumbles. DL Matt Ioannidis and Daron Payne, LBs Shaun Dion Hamilton and Mason Foster, CB Greg Stroman and S Ha Ha Clinton-Dix all forced one fumble this season.

| FF |
|----|
| 21 |
| 19 |
| 19 |
| 18 |
| 18 |
| 17 |
| |

SINGLE SEASON FORCED FUMBLES

The Redskins defense forced 18 fumbles last season, which ranked tied for the second-most in a single season in franchise history.

| MOST FORCED FUMBLES IN A SINGLE SEASON: | | |
|---|----|--|
| Year | FE | |
| 1. 2015 | 21 | |
| 2t. 2018 | 18 | |
| 2t. 1995 | 18 | |
| 4t. 2011 | 17 | |
| 4t. 2007 | 17 | |
| 4t. 2005 | 17 | |
| 4t. 2002 | 17 | |

GETTING AFTER THE QUARTERBACK

The Redskins defense finished the 2018 season with 46 total sacks, the seventh-best mark in the NFL and fifth-best mark in the NFC. LB Ryan Kerrigan led the team with 13.0 sacks followed by DL Jonathan Allen (8.0) and DL Matt loannidis (7.5). DL Daron Payne finished fourth on the team with 5.0 sacks and the Redskins had a total of 12 players who notched one full sack last season.

| MOST SACKS (2018): | | |
|-------------------------|-------|--|
| Team | Sacks | |
| 1t. Kansas City Chiefs | 52 | |
| 1t. Pittsburgh Steelers | 52 | |
| 3t. Chicago Bears | 50 | |
| 3t. Minnesota Vikings | 50 | |
| 5t. Arizona Cardinals | 49 | |
| 5t. New Orleans Saints | 49 | |
| 7. Washington Redskins | 46 | |
| 8t. Denver Broncos | 44 | |
| 8t. Green Bay Packers | 44 | |
| 8t. Philadelphia Eagles | 44 | |

TRENDING FROM 2018

BUCKLING DOWN IN THE RED ZONE

The Redskins defense was one of the best units in the league when backed up in their own territory. They finished the regular season ranked fifth in the NFL and fourth in the NFC in passer rating allowed inside the 30-yard line.

| LOWEST PASSER RATING ALLOWED INSIDE THE 30-YARD LINE [2018]: | | |
|--|------------------|--|
| Team | Rate Allowed i30 | |
| 1. New York Giants | 80.6 | |
| 2. Seattle Seahawks | 85.1 | |
| 3. Los Angeles Chargers | 86.5 | |
| 4. Chicago Bears | 90.4 | |
| 5. Washington Redskins | 91.2 | |
| 6. Kansas City Chiefs | 91.3 | |
| 7. Jacksonville Jaguars | 91.8 | |
| 8. Tennessee Titans | 92.1 | |
| 9. New England Patriots | 94.5 | |
| 10. Los Angeles Rams | 95.2 | |

BEND DON'T BREAK

Not only did the Redskins excel against the pass in the red zone, but they were also one of the best units in the league in limiting points when their opponents entered their 30-yard line. In 2018, Washington ranked fifth in the NFL and third in the NFC in average points allowed inside the 30-yard line. They ranked ninth in the NFL and fourth in the NFC in fewest points allowed inside the 30-yard line.

| FEWEST AVERAGE POINTS ALLOWED INSIDE THE 30-YARD LINE (2018): | | |
|---|--------------------------|--------------------------------|
| <u>Team</u> 1. Chicago Bears | i30 Points 204 | i30 Avg. Points 3.71 |
| 2. Los Angeles Chargers | 254 | 3.79 |
| 3. Philadelphia Eagles | 271 | 3.87 |
| 4. Tennessee Titans | 226 | 3.96 |
| 5. Washington Redskins | 260 | 4.00 |
| Seattle Seahawks | 257 | 4.02 |
| 7. Jacksonville Jaguars | 250 | 4.10 |
| 8t. Cleveland Browns | 346 | 4.17 |
| 8t. Detroit Lions | 267 | 4.17 |
| 10t. Green Bay Packers | 327 | 4.19 |
| 10t. Miami Dolphins | 348 | 4.19 |

TWO-MINUTE DEFENSE

The Redskins defense was on the field for 23 possessions in 2018 where the opponents had the ball with two minutes or less remaining in the half. Of those 23 possessions they only surrendered three points, finishing tied with the Seattle Seahawks for the best mark in the NFL.

| TWO-MINUTE DEFENSE (2018): | | |
|----------------------------|-----------------------------|--|
| Possessions | Points Allowed | |
| 23 | 3 | |
| 17 | 3 | |
| 23 | 9 | |
| 20 | 9 | |
| 22 | 10 | |
| | 23 17 23 20 | |

BIG RETURNS OFF OF INTERCEPTIONS

Of Washington's 15 interceptions in 2018, six of them were returned for 20-plus yards. That is tied for the sixth-best mark in the NFL and third-best mark in the NFC. CB Josh Norman had the two longest interception returns of 2018, notching a 40-yard return against Philadelphia in Week 13 and a 32-yard return against Tampa Bay in Week 10.

| MOST 20+ YARD INTERCEPTION RETURNS (2018): | | | |
|--|--------------|--|--|
| Team | 20+ Yd. INTs | | |
| 1. Chicago Bears | 8 | | |
| 2t. Cincinnati Bengals | 7 | | |
| 2t. Los Angeles Rams | 7 | | |
| 2t. Miami Dolphins | 7 | | |
| 2t. New York Jets | 7 | | |
| 6t. Washington Redskins | 6 | | |
| 6t. Kansas City Chiefs | 6 | | |
| 8t. Atlanta Falcons | 5 | | |
| 8t. New Orleans Saints | 5 | | |
| 10t. 8 Teams Tied | 4 | | |

LIMITING KICKOFF RETURNS

Redskins K Dustin Hopkins led the NFL in touchback percentage registering 56 touchbacks on 69 total kickoffs for a percentage of 81.2. Hopkins' ability to boot the ball into the end zone on kickoffs along with the team's kick coverage ability this season were key factors in the team leading the league in fewest kickoff return yards allowed and being tied for the league lead in fewest total kickoff returns allowed.

| FEWEST KICKOFF RETURNS ALLOWED (2018): | | |
|--|--------------------|--|
| Team | KO Returns Allowed | |
| 1t. Washington Redskins | 13 | |
| 1t. Miami Dolphins | 13 | |
| 3. Carolina Panthers | 17 | |
| 4. Jacksonville Jaguars | 21 | |
| 5. Chicago Bears | 22 | |
| | | |

FEWEST KICKOFF RETURN YARDS ALLOWED (2018):

| Team | KO Return Yds. Allowed |
|-------------------------|------------------------|
| 1. Washington Redskins | 295 |
| 2. Miami Dolphins | 339 |
| 3. Jacksonville Jaguars | 374 |
| 4. Carolina Panthers | 406 |
| 5. New York Jets | 539 |
| | |

BEST KICKOFF TOUCHBACK PERCENTAGE (2018):

| Team | TB Pct. |
|------------------------|---------|
| 1. Washington Redskins | 80.0 |
| 2. Miami Dolphins | 78.6 |
| 3. Carolina Panthers | 76.9 |
| 4. Chicago Bears | 73.0 |
| 5. New York Jets | 72.3 |

ADRIAN PETERSON



"Being able to coach a guy like Adrian Peterson – a Hall of Fame type guy – was actually one of the high points in my career personally." – Head Coach Jay Gruden

during his 2018 end of season press conference

ALL-TIME

RUSHING YARDS

| Player | Season | Yards |
|--|----------------|---------|
| 1. Emmitt Smith* | 1990-2004(15) | 18,355 |
| 2. Walter Payton* | 1975-1987(13) | 16,726 |
| Barry Sanders* | 1989-1998(10) | 15,269 |
| 4. Frank Gore | 2005-2019 (15) | 14,912 |
| 5. Curtis Martin* | 1995-2005 (11) | 14,101 |
| 6. LaDainian Tomlinson* | 2001-2011(11) | 13,684 |
| 7. Jerome Bettis* | 1993-2005 (13) | 13,662 |
| 8. Adrian Peterson 2007-2019 (13) 13,380 | | |
| 9. Eric Dickerson* | 1983-1993 (11) | 13,259 |
| 10. Tony Dorsett* | 1977-1988 (12) | 12,739 |
| RUSHING TOUCHDOWNS | | |
| | | |
| Player | Seasons | <u></u> |
| 1 Emmitt Smith* | 1990-2004(15) | 164 |

| layer | Seasons | TD |
|------------------------|---------------|-----|
| Emmitt Smith* | 1990-2004(15) | 164 |
| . LaDainian Tomlinson* | 2001-2011(11) | 145 |
| . Marcus Allen* | 1982-1997(16) | 123 |
| . Walter Payton* | 1975-1987(13) | 110 |
| Adrian Peterson | 2007-2019(13) | 107 |

2

З.

4

107 5. Adrian Peterson יעטי 6. Jim Brown* 1957-1965(9) 106 1971-1985(14) 104 7. John Riggins* 8t. Shaun Alexander 2000-2008(9) 100 8t. Marshall Faulk* 1994-2005(12) 100 10. Barry Sanders* 1989-1998(10) 99

RUSHING YARDS PER GAME (MINIMUM 100 GAMES PLAYED)

| Player | Seasons | Yds/G |
|----------------------------------|----------------|-------|
| 1. Jim Brown* | 1957-1965(9) | 104.3 |
| Barry Sanders* | 2000-2017(18) | 99.8 |
| 3. Eric Dickerson* | 1983-1993(11) | 90.8 |
| 4. Adrian Peterson | 2007-2019 (14) | 88.6 |
| 5. Walter Payton* | 1975-1987(13) | 88.0 |

*Member of the Pro Football Hall of Fame

The Washington Redskins bolstered their depth at the running back position last season by signing seven-time Pro Bowler Adrian Peterson on Aug. 20, 2018 after losing second-round pick Derrius Guice to a torn ACL in the first preseason game.

The signing ended up being one of the best moves of 2018. Peterson went on to have his best statistical season since 2015.

Against the Cardinals in Week 1, Peterson rushed for 96 yards on 26 carries and caught two passes for 70 yards. He was the only player in Week 1 to lead a team in both rushing and receiving.

In Week 3, Peterson rushed for 12D yards on 19 carries (6.3 avg.) and scored two rushing touchdowns to help the Redskins secure their first home win of the season, defeating the Green Bay Packers, 31-17. He was awarded the FedEx Ground Player of the Week Award for his efforts against Green Bay. He added 97 yards on 17 carries in the Redskins, 23-17, win over the Carolina Panthers in Week 6 and 99 yards on 24 carries in the team's Week 7 victory over the Dallas Cowboys.

In Week 8 at the New York Giants, Peterson put on a vintage performance. He finished the game with 149 yards on 26 carries, including a 64 yard touchdown run in the fourth quarter to seal the game. He also hauled in a seven yard touchdown reception in the first quarter. Peterson scored two rushing touchdowns in Week 11 against Houston and passed Hall of Famer John Riggins for No. 6 on the NFL's all-time list.

Peterson broke a 90-yard touchdown run in Week 13 against Philadelphia, which ranks as the longest run from scrimmage in his career and in Redskins history. Peterson passed Hall of Famer Barry Sanders for the most 50-plus yard rushing touchdowns in NFL history.

He has been selected to seven Pro Bowls and was the 2012 NFL MVP after finishing second all-time in rushing yards for a single season (2,097). The 12th-year pro currently ranks fourth all-time in yards per game (89.0), fifth all-time in rushing touchdowns (107) and is eighth in rushing yards (13,380).

BIG PLAYS FROM THE BEST

Among the running backs in the top 10 in rushing yards in NFL history, Adrian Peterson has the second longest run in that group. Only Tony Dorsett has a longer run than Peterson's 90yard touchdown vs. Philadelphia

LONGEST RUN (NFL'S TOP 10 RBs IN RUSH YDs)

| Player | Game | Lq. |
|--|-----------------|-----|
| 1. Tony Dorsett* | 1/3/83 @MIN | 99t |
| 2. Adrian Peterson | 12/3/18 @PHI | 90t |
| 3t. Eric Dickerson* | 9/25/83 @NYJ | 85t |
| 3t. LaDainian Tomlinson* | 12/17/06 vs. KC | 85t |
| *Member of the Pro Football Hall of Fame | | |

50-PLUS YARD RUSHING TDS ALL-TIME

After scoring a 90-yard touchdown against the Eagles in Week 13, Adrian Peterson passed Barry Sanders for the most 50-plus yard rushing touchdowns in NFL history.

| Player | 50+ Yard TDs |
|--------------------|--------------|
| 1. Adrian Peterson | 16 |
| 2. Barry Sanders | 15 |
| 3. Jim Brown | 12 |
| 4. Chris johnson | 11 |
| 5t. Ollie Matson | 8 |
| 5t. Lenny Moore | 8 |
| 5t. Joe Perry | 8 |
| 5t. O.J. Simpson | 8 |
| 5t. Robert Smith | 8 |
| 5t. Fred Taylor | 8 |

ADRIAN PETERSON

SETTING THE STANDARD

Adrian Peterson is one of the most accomplished running backs in the NFL. The 13-year pro is top three in every major rushing category among current NFL running backs.

MOST RUSHING YARDS

| Pla | ayer | Rushing Yards | | |
|---|-----------------|---------------|--|--|
| 1. | Frank Gore | 15,021 | | |
| 2. | Adrian Peterson | 13,408 | | |
| З. | LeSean McCoy | 10,820 | | |
| HIGHEST YARDS PER CARRY (MINIMUM 1,000 ATTEMPTS) | | | | |
| Pla | ayer | Yds/Carry | | |
| 1. | Adrian Peterson | 4.69 | | |
| 2. | Mark Ingram | 4.60 | | |
| З. | LeSean McCoy | 4.53 | | |
| | | | | |

MOST RUSHING TOUCHDOWNS

| Player | Rushing TDs |
|--------------------|-------------|
| 1. Adrian Peterson | 107 |
| 2. Frank Gore | 79 |
| 3. LeSean McCoy | 71 |


MOST RUSHING YARDS PER GAME (MINIMUM 100 GAMES)

| ••••••••••••••••••••••••••••••••••••••• | | |
|---|------------|--|
| Player | Yards/G | |
| 1. Adrian Peterson | 88.2 | |
| 2. LeSean McCoy | 71.7 | |
| 3. Frank Gore | 70.2 | |
| | | |
| MOST 10+ YARD RUSHES | | |
| Player | 10+ | |
| 1. Adrian Peterson | 362 | |
| 2. Frank Gore | 360 | |
| 3. LeSean McCoy | 310 | |
| | | |
| MOST RUSHING FIRST DOWN | | |
| Player | <u>1st</u> | |
| 1. Frank Gore | 681 | |
| 2. Adrian Peterson | 627 | |
| 3. LeSean McCoy | 538 | |
| | | |

SINCE 2007

Since entering the league in 2007, Adrian Peterson has been one of the most explosive players in the National Football League. Peterson is ranked top two in attempts, rushing yards, rushing yards per game, rushing touchdowns, scrimmage yards and overall touchdowns from 2007-2019.

| No. | Rank Since 2007 |
|--------|--|
| 2,858 | 2 |
| 13,408 | 1 |
| 88.2 | 1 |
| 107 | 1 |
| 15,635 | 2 |
| 113 | 1 |
| | 2,858 13,408 88.2 107 15,635 |



GAME CHANGER

During the course of his 13-year career, Adrian Peterson has gained the reputation as a game changing offensive threat. In 143 career games, Peterson has rushed for 100-plus yards in 53 contests and has scored multiple touchdowns in 26 of those games. He has also rushed for 200-plus yards in six games, tied for an all-time NFL record.

100+ YARD RUSHING GAMES

| Player | Games |
|-----------------------------------|-------|
| Emmitt Smith* | 78 |
| 2. Walter Payton* | 77 |
| 3. Barry Sanders* | 76 |
| 4. Eric Dickerson* | 64 |
| 5. Jerome Bettis* | 61 |
| 6. Jim Brown* | 58 |
| 7t. Edgerrin James | 57 |
| 7t. Curtis Martin* | 57 |
| 9. Adrian Peterson | 53 |
| 10. Fred Taylor | 49 |

2+ RUSHING TOUCHDOWN GAMES

| Player | Games |
|-------------------------|-------|
| 1. LaDainian Tomlinson* | 38 |
| 2. Emmitt Smith* | 36 |
| 3. Jim Brown* | 27 |
| 4. Adrian Peterson | 26 |
| 5t. Shaun Alexander | 25 |
| 5t. Marcus Allen* | 25 |
| 5t. Priest Holmes | 25 |
| 8t. Walter Payton* | 24 |
| 8t. John Riggins* | 24 |
| 10. Franco Harris* | 23 |

200+ YARD RUSHING GAMES

| Player | Games |
|--------------------------|-------|
| 1t. Adrian Peterson | 6 |
| 1t. OJ Simpson* | 6 |
| 3. Tiki Barber | 5 |
| 4t. Jim Brown* | 4 |
| 4t. Earl Campbell* | 4 |
| 4t. Barry Sanders* | 4 |
| 4t. LaDainian Tomlinson* | 4 |
| 8t. 8 player tied | З |
| | |

ADRIAN PETERSON'S RECORD BREAKING SEASON

WEEK 1 REDSKINS AT CARDINALS SEPT. 9, 2018 STATE FARM STADIUM

PETERSON PASSES MARSHALL FAULK AND JIM BROWN IN ALL-TIME RUSHING AND BARRY SANDERS IN ALL-TIME RUSHING

In the Redskins Week 1 victory over the Arizona Cardinals, RB Adrian Peterson rushed the ball 26 times for 96 yards and scored his 100th career rushing touchdown. With his 96 yards rushing, Peterson passed Hall of Famers Marshall Faulk (No. 11) and Jim Brown (No. 10) on the NFL's all-time rushing list. Peterson's 100th rushing touchdown gave him sole possession of the ninth spot all-time passing Hall of Famer Barry Sanders.





WEEK 3 REDSKINS VS PACKERS SEPT. 23, 2018 FEDEXFIELD PETERSON PASSES MARSHALL FAULK AND SHAUN ALEXANDER ON ALL-TIME RUSHING TOUCHDOWNS LIST

In Week 3 against the Green Bay Packers, Peterson wreaked havoc on his old rivals with 19 carries for 120 yards rushing and two rushing touchdows. The two rushing touchdowns gave Peterson 102 for his career and he passed Hall of Famer Marshall Faulk and Shaun Alexander on the NFL's alltime rushing touchdowns list putting Peterson at No. 7. It was Peterson's 51st 100-plus yard game and his 25th game with multiple touchdowns.

WEEK 8 REDSKINS AT GIANTS OCT. 28, 2018 METLIFE STADIUM

PETERSON PASSES TONY DORSETT ON ALL-TIME RUSHING LIST

In Washington's Week 8 contest at MetLife Stadium against the New York Giants, Peterson posted his second 100 yard game of the 2018 season and tied an NFL record for 50-plus yard touchdown runs when he broke a 64-yard touchdown run in the fourth quarter. Peterson also passed Hall of Famer Tony Dorsett for No. 9 on the NFL's all-time rushing list.



WEEK 13 REDSKINS AT EAGLES DEC. 3, 2018 LINCOLN FINANCIAL FIELD

PETERSON TIES JIM BROWN FOR FIFTH ON THE NFL'S ALL-TIME LIST FOR RUSHING TOUCHDOWNS

Adrian Peterson saved his best run of the season for primetime. He busted out a career long 90-yard touchdown run against the Philadelphia Eagles on Monday Night Football to tie Hall of Famer Jim Brown for No. 5 on the NFL's all-time list for rushing touchdowns. The touchdown was the 106th of Peterson's career. The 90 yard touchdown run was the fourthlongest rushing touchdown in the 2018 Season.





WEEK 11 REDSKINS VS TEXANS NOV. 18, 2018 FEDEXFIELD

PETERSON PASSES JOHN RIGGINS ON ALL-TIME RUSHING TOUCHDOWN LIST

Fittingly coming during a Washington home game, Adrian Peterson's second game of the season with two rushing touchdowns boosted him up the NFL's all-time list for rushing touchdowns again, this time passing Redskins great and Hall of Fame running back John Riggins. Peterson finished the game with 16 carries for 51 yards and his two rushing touchdowns put him at No. 6 all-time in rushing touchdowns in NFL history.



WEEK 16 REDSKINS AT TITANS DEC. 23, 2018 NISSAN STADIUM PETERSON PASSES ERIC DICKERSON ON ALL-TIME RUSHING LIST

In Washington's final road game of the regular season, Adrian Peterson put on quite the show. He finished the game with 119 rushing yards on 26 carries. It was the 53rd career game in which Peterson has rushed for 100-plus yards, which is currently ranked No. 9 in NFL history. His 119 rushing yards put him at 13,318 for his career, passing Hall of Famer Eric Dickerson for No. 8 on the NFL's all-time rushing list.

ADRIAN PETERSON



CARRYING THE LOAD

Entering the 2018 offseason, there were plenty of questions about the durability of 32-year-old free agent running back Adrian Peterson. Unsigned through the first two weeks of the preseason, the Redskins signed the veteran running back to help fill the void in the backfield after the season ending injury to rookie RB Derrius Guice. Peterson answered all of the doubts concerning his durability and ability to handle a starting workload at his age. He finished the regular season with 16 starts and was top 10 in both rushing attempts and rushing yards, finishing the season with 25 carries for 1,042 rushing yards.

MOST RUSHING ATTEMPTS: (2018)

| Player | Attempts |
|-------------------------|----------|
| 1. Ezekiel Elliott | 304 |
| 2. Saquon Barkley | 261 |
| 3. David Johnson | 258 |
| 4. Todd Gurley II | 256 |
| 5. Adrian Peterson | 251 |
| 6. Jordan Howard | 250 |
| 7. Chris Carson | 247 |
| 8. Joe Mixon | 237 |
| 9. Peyton Barber | 234 |
| 10. Christian McCaffrey | 219 |

MOST RUSHING YARDS: (2018)

| Player | Rush Yds |
|---------------------------------------|----------|
| 1. Ezekiel Elliott | 1,434 |
| 2. Saquon Barkley | 1,307 |
| 3. Todd Gurley II | 1,251 |
| 4. Joe Mixon | 1,168 |
| 5. Chris Carson | 1,151 |
| Christian McCaffrey | 1,098 |
| 7. Derrick Henry | 1,059 |
| 8. Adrian Peterson | 1,042 |
| 9. Phillip Lindsay | 1,037 |
| 10. Nick Chubb | 996 |
| | |

OFF TO THE RACES

In Week 13 at the Philadelphia Eagles, Adrian Peterson registered the longest run of his career on a 9D-yard rushing touchdown in the second quarter. It was Peterson's 16th 5D-plus yard rushing touchdown which set an NFL record passing Hall of Famer Barry Sanders for the most 5D-plus yard rushing touchdowns in NFL history. The rushing touchdown was also the fourth longest in 2018.

LONGEST TOUCHDOWN RUNS OF 2018

| Player | Opponent | Lg |
|---------------------|--------------|-----|
| 1. Derrick Henry | Jacksonville | 99t |
| 2. Lamar Miller | Tennessee | 97t |
| 3. Nick Chubb | Atlanta | 92t |
| 4. Adrian Peterson | Philadelphia | 90t |
| 5. Saquon Barkley | Washington | 78t |
| 6. Isaiah Crowell | Denver | 77t |
| 7. Kalen Ballage | Minnesota | 75t |
| 8. Saquon Barkley | Jacksonville | 68t |
| 9. Matt Brieda | Detroit | 66t |
| 10. Phillip Lindsay | Denver | 65t |

THE CLOSER

Adrian Peterson was one of the best running backs in the fourth quarter of games in 2018. The seven-time Pro Bowler was top three in the NFL in rushing yards in the fourth quarter, top 10 in carries in the fourth quarter and was top five in average yards per carry in the fourth quarter among players with a minumum of 40 carries. Peterson was one of the major factors in the Redskins closing out games in the fourth in 2018.

MOST FOURTH QUARTER RUSHING YARDS: (2018)

| Player | Rush Yds |
|--------------------|----------|
| 1. Todd Gurley II | 372 |
| 2. Ezekiel Elliott | 351 |
| 3. Adrian Peterson | 332 |
| 4. Joe Mixon | 322 |
| 5. Alvin Kamara | 312 |
| | |

HIGHEST YARDS PER CARRY IN THE FOURTH QUARTER: (2018)

| Player | Avg. |
|--------------------|------|
| 1. Joe Mixon | 5.65 |
| 2. Todd Gurley II | 5.64 |
| 3. Adrian Peterson | 5.35 |
| 4. Gus Edwards | 5.27 |
| 5. Alvin Kamara | 5.11 |

MOST FOURTH QUARTER CARRIES: (2018)

| Player | Carries |
|--------------------|---------|
| 1. Jordan Howard | 79 |
| 2. Ezekiel Elliott | 72 |
| 3. David Johnson | 69 |
| 4t. Todd Gurley II | 66 |
| 4t. Derrick Henry | 66 |
| 6. Kareem Hunt | 65 |
| 7. Adrian Peterson | 62 |

CASE KEENUM

The Washington Redskins first move of the 2019 offseason was facilitating a trade with the Denver Broncos to acquire veteran signal caller Case Keenum on March 13th.

Keenum comes to Washington after starting games throughout his seven year NFL career with the Houston Texans, St. Louis/Los Angeles Rams, Minnesota Vikings and Denver Broncos. Keenum has appeared in 57 games with 54 starts during that span and has completed 1,144-of-1,844 passes for 12,661 yards with 64 touchdowns, 42 interceptions and a career passer rating of 84.5.

Keenum was named the starting quarterback following the team's Week 3 preseason game against the Atlanta Falcons.

Through two games with Washington, Keenum has thrown for 601 yards with 5 touchdowns and zero interceptions.

He is coming off of one of his best career years statistically. In 2018 with Denver, Keenum finished with career highs in attempts (586), completions (365) and passing yards (3,890). It was also the first time in Keenum's career that he started in all 16 games in the regular season.

"He's got his own style, that's for sure. There's not a lot you can do to change a quarterback's style this late in his career, but for the most part, when it's all said and done and the ball's snapped, there are parts of his game that he's comfortable with doing and he probably won't change, and some of them are very good."

> - Head Coach Jay Gruden on Keenum's playing style during training camp

In 2017, Keenum helped lead the Minnesota Vikings to the NFC Championship game and held a 12-4 overall record that seasons including playoff games. During the regular season, Keenum led the Vikings to an 11-3 record in games that he started. He finished the regular season with 325 completions for 3,547 yards, 22 touchdowns and a 98.3 passer rating. His passer rating and touchdown passes that year were both his career highs for a single season.

Keenum also brings postseason experience to the Redskins quarterback room. The Houston product has appeared in two playoff games during his career, both with the Minnesota Vikings. Keenum led the Vikings to a 29-24 victory over the New Orleans Saints in the NFC Divisional Round in 2017. He finished that game 25-for-40 with 318 yards and a game-winning 61 yard touchdown pass to WR Stefon Diggs as time expired. The play would later be dubbed the 'Minneapolis Miracle'. Keenum and the Vikings would fall to the Philadelphia Eagles in the NFC Championship game 38-7, with Keenum finishing 28-for-48 for 271 yards, one touchdown and two interceptions.

SINGLE SEASON CAREER HIGHS

Case Keenum is coming off of one of the best statistical seasons of his career. He set single season highs in completions (365) and passing yards (38900.

MOST COMPLETIONS (SINGLE SEASON)

| Season | Comp. |
|---------|-------|
| 1. 2018 | 365 |
| 2. 2017 | 325 |
| 3. 2016 | 196 |

MOST PASSING YARDS (SINGLE SEASON)

| Player | Pass Yds. |
|---------|-----------|
| 1. 2018 | 3,890 |
| 2. 2017 | 3,547 |
| 3. 2016 | 2,201 |



QB LEADERBOARD 2017-19

PASSING YARDS

| <u>-</u> | | |
|------------------------------------|---------------------------|--------|
| Player | Team(s) | Yards |
| 1. Matt Ryan | Atlanta | 10,344 |
| 2. Philip Rivers | LA Chargers | 10,077 |
| 3. Tom Brady | New England | 9,993 |
| 4. Jared Goff | LA Rams | 9,746 |
| 5. Ben Roethlisberger | Pittsburgh | 9,731 |
| Matthew Stafford | Detroit | 9,345 |
| 7. Kirk Cousins | Washington/Minnesota | 9,126 |
| 8. Drew Brees | New Orleans | 8,734 |
| 9. Russell Wilson | Seattle | 8,572 |
| 10. Derek Carr | Dakland | 8,433 |
| 11. Case Keenum Mi | nnesota/Denver/Washington | 8,407 |

PASS COMPLETIONS

| Player | Team(s) | Comp. |
|-----------------------|--------------------------|-------|
| 1. Matt Ryan | Atlanta | 888 |
| 2. Tom Brady | New England | 850 |
| 3. Ben Roethlisberger | Pittsburgh | 847 |
| 4. Kirk Cousins | Washington/Minnesota | 836 |
| 5. Matthew Stafford | Detroit | 826 |
| 6. Philip Rivers | LA Chargers | 808 |
| 7. Derek Carr | Dakland | 797 |
| 8. Eli Manning | NY Giants | 788 |
| 9. Drew Brees | New Orleans | 785 |
| 10. Case Keenum Mir | nesota/Denver/Washington | 782 |

TOP 10 COMPLETION PERCENTAGE

Four weeks into the 2019 season, QB Case Keenum has completed 92-of-135 passes for 970 yards and seven touchdowns. He has a completion percentage of 68.1, which is currently No. 10 in the NFL.

HIGHEST COMPLETION PERCENTAGE (2019):

| Player | Team | Pct |
|-----------------------|------|------|
| 1. Russell Wilson | SEA | 72.9 |
| 2. Dak Prescott | DAL | 72.4 |
| 3. Derek Carr | DAK | 72.1 |
| 4. Kyle Allen | CAR | 71.7 |
| 5. Matt Ryan | ATL | 70.5 |
| 6. Gardner Minshew II | JAC | 69.4 |
| 7. Phillip Rivers | LAC | 69.2 |
| 8. Jimmy Garoppolo | SF | 69.0 |
| 9. Daniel Jones | NYG | 69.0 |
| 10. Case Keenum | WAS | 68.1 |

COLT MCCOY



""Well, he's been here six years. He's been here, he knows the system, he's experienced and has a live arm and he's a great competitor. From an experience standpoint in this offense, I know he hasn't played a whole lot, but it does help that when I call a play we've been running for five or six years that you know where to look and what side of the field to read as opposed to seeing it for the first time"

- Head Coach Jay Gruden on Colt McCoy

AIRING IT OUT

Colt McCoy has earned a reputation of throwing the deep ball during his career in college and in the pro's. McCoy has connected on six 40-plus yard touchdown passes in his NFL career.

MCCOY'S 40+ YARD TOUCHDOWN PASSES

| Date | Team | Opponent | то |
|----------|------------|---------------|-----|
| 01/03/16 | Washington | Dallas | 71t |
| 10/19/14 | Washington | Tennessee | 70t |
| 11/22/18 | Washington | Dallas | 53t |
| 12/19/10 | Cleveland | Cincinnati | 46t |
| 10/30/11 | Cleveland | San Francisco | 45t |
| 11/30/14 | Washington | Indianapolis | 42t |

After an injury to quarterback Alex Smith last season, veteran quarterback Colt McCoy took over the starting role in the midst of his ninth NFL season.

McCoy has had his chances in Washington, having been with the organization since 2014. McCoy has played in 11 games for the Redskins, including four starts for the team in 2014.

"Colt's always ready," said center Chase Roullier. "Colt is the strongest competitor I think I've ever seen. He's ready to go at any snap, he prepares like he's a starter every single day. I have all the confidence in Colt going out there, as soon as he comes in, it's just the next man up and we're ready to go."

A third round pick in the 2010 NFL Draft out of the University of Texas, McCoy has filled a number of roles throught his NFL career. During stops with the Cleveland Browns, San Francisco 49ers and Washington Redskins, McCoy has started and backed up effectively.

McCoy made his first start this season against Dallas on Thanksgiving Day and finished 24-for-38 with 268 yards, two touchdowns and three interceptions.

McCoy has also proven to be nimble and showed an ability to scramble immediately after relieving Alex Smith. McCoy notched five rushes for 35 yards against Houston. In his career, McCoy has 123 rushes for 455 yards and two touchdowns.

MCCOY'S CAREER HIGHS

Colt McCoy has appeared in 38 games with 26 starts during the course of his eight year career. The tables below show McCoy's single game career highs in all of the major passing categories

MOST COMPLETIONS (SINGLE GAME)

| Date | Team | Opponent | Comp |
|----------|------------|--------------|------|
| 10/02/11 | Cleveland | Tennessee | 40 |
| 11/30/14 | Washington | Indianapolis | 31 |
| 10/27/14 | Washington | Dallas | 25 |

MOST PASSING YARDS (SINGLE GAME)

| Date | Team | Opponent | Pass Yds. |
|----------|------------|--------------|-----------|
| 11/30/14 | Washington | Indianapolis | 392 |
| 10/02/11 | Cleveland | Tennessee | 350 |
| 10/27/14 | Washington | Dallas | 299 |

MOST PASSING TOUCHDOWNS (SINGLE GAME)

| Date | Team | Opponent | Pass TDs |
|----------|------------|--------------|----------|
| 11/30/14 | Washington | Indianapolis | 4 |
| 12/19/10 | Cleveland | Cincinnati | 2 |
| 09/11/11 | Cleveland | Cincinnati | 2 |
| 09/25/11 | Cleveland | Miami | 2 |
| 10/16/11 | Cleveland | Dakland | 2 |
| 11/27/11 | Cleveland | Cincinnati | 2 |
| 11/22/18 | Washington | Dallas | 2 |

HIGHEST PASSER RATING (SINGLE GAME)

| Date | Team | Opponent | Rate |
|----------|------------|------------|-------|
| 10/19/14 | Washington | Tennessee | 138.9 |
| 01/03/16 | Washington | Dallas | 133.9 |
| 12/19/10 | Cleveland | Cincinnati | 132.6 |

JORDAN REED

In recent seasons, Redskins players have often extolled the ability of tight end Jordan Reed to anyone who will listen.

"I think he is an excellent player, he is a difference maker on offense. Tight ends that can win in zone and man coverage are hard to find. When you get that matchup, it is very easy for a quarterback to find."

> - Head Coach Jay Gruden on Tight End Jordan Reed

The NFL officially took notice in 2016 when Reed earned his first career Pro Bowl selection, the first by a Redskins tight end since Chris Cooley in 2008. Reed joined Cooley (2007-08), Stephen Alexander (2000), Jean Fugett (1977) and Jerry Smith (1967 and 1969) as the only Redskins tight ends to earn Pro Bowl honors since the game's inception in 1950.

Despite being limited by injury to only 12 games with eight starts in 2016, the ex-college-quarterback recorded 66 receptions for 686 yards with six receiving touchdowns. A year earlier, he compiled arguably the greatest season by a tight end in franchise history. During the 2015 regular season, Reed recorded 87 receptions for 952 yards (both team records for a tight end) with 11 receiving touchdowns, becoming the first tight end to lead the Redskins in all three categories since Fugett in 1977.

"I like Jordan a lot. I think he is an excellent player, he is a difference maker on offense. Tight ends that can win in zone and man coverage are hard to find," Head Coach Jay Gruden said at his end of the year press conference in 2018. "When you get that matchup, it is very easy for a quarterback to find. The passes that don't have to be 35 yards down the field, they can be eight-to-10 yard intermediate-type passes that he can run after the catch, his blocking has improved and is going to continue to get better the stronger that he gets. We just have to get him healthy, but he is a dynamic player, a great athlete, works extremely hard, a great kid, never late and he's a big part of the success of this football team moving forward in my opinion."

In 65 career games with 35 starts for Washington, Reed has compiled 329 career receptions for 3,371 yards with 24 receiving touchdowns. In Week 4 of the 2016 season against Cleveland, Reed recorded his 200th career reception in his 38th career game, becoming the fastest tight end to reach 200 career receptions in NFL history, surpassing Pro Football Hall of Famer Kellen Winslow Sr.

In Week 8 of the 2018 season, Reed hauled in his 300th reception becoming the 10th Redskin all-time to accomplish the feat and the third tight end. He also became the second fastest tight end to record 300 reception in NFL history behind Hall of Famer Kellen Winslow Sr. (57 games).

| CAREER GAMES NEEDED TO REACH 200 RECEPTIONS [TIGHT ENDS, NFL HISTORY] | | | |
|--|---------------|-------|--|
| Player | Team | Games | |
| 1. Jordan Reed | Was | 38 | |
| 2. Kellen Winslow Sr.* | SD | 39 | |
| *Pro Football Hall of Fa | amer | | |
| CAREER GAMES NEEDED TO REACH 300 RECEPTIONS (TIGHT ENDS, NFL HISTORY) | | | |
| Player | Team | Games | |
| 1. Kellen Winslow Sr.* | SD | 57 | |
| 2. Jordan Reed | Was | 59 | |
| 3. Kellen Winslow Jr. | Cle/TB/NE/NYJ | 61 | |
| *Pro Football Hall of Fa | amer | | |



Since his breakout campaign in 2015, Reed has ranked among the leaders at his position in receptions, touchdowns and first downs despite playing fewer games than anyone in the top 10.

RECEPTIONS (NFL TIGHT ENDS SINCE 2015)

| Player | Team | Games | Rec | Yards | TD |
|--------------------|---------|-------|-----|-------|----|
| 1t. Zach Ertz | PHI | 63 | 367 | 3,911 | 22 |
| 1t. Travis Kelce | KC | 67 | 367 | 4,743 | 28 |
| 3. Kyle Rudolph | MIN | 68 | 258 | 2,533 | 24 |
| 4. Delanie Walker | TEN | 51 | 254 | 2,909 | 18 |
| 5. Eric Ebron | DET/IND | 63 | 235 | 2,700 | 25 |
| 6t. Jordan Reed | WAS | 45 | 234 | 2,407 | 21 |
| 6t. Jimmy Graham | SEA/GB | 63 | 234 | 2,775 | 22 |
| 8. Jason Witten | DAL | 52 | 223 | 2,090 | 13 |
| 9. Greg Olsen | CAR | 52 | 219 | 2,885 | 17 |
| 10. Rob Gronkowski | NE | 50 | 213 | 3,482 | 25 |

RECEIVING TOUCHDOWNS (NFL TIGHT ENDS SINCE 2015)

| Player | Team | TD |
|--------------------|---------|----|
| 1. Travis Kelce | KC | 28 |
| 2t. Rob Gronkowski | NE | 25 |
| 2t. Eric Ebron | Det/Ind | 25 |
| 4t. Kyle Rudolph | Min | 24 |
| 4. Cameron Brate | TB | 24 |
| 6t. Zach Ertz | Phi | 22 |
| 6t. Jimmy Graham | Sea/GB | 22 |
| 7. Jordan Reed | Was | 21 |

RECEIVING FIRST DOWNS (NFL TIGHT ENDS SINCE 2015)

| Player | Team | Rec. 1st |
|--------------------|------------|----------|
| 1. Travis Kelce | KC | 237 |
| 2. Zach Ertz | Phi | 206 |
| 3. Rob Gronkowski | NE | 162 |
| 4. Greg Olsen | Car | 151 |
| 5t. Delanie Walker | Ten | 144 |
| 5t. Jimmy Graham | Sea/GB | 144 |
| 7. Kyle Rudolph | Min | 141 |
| 8. Eric Ebron | Det/Ind | 139 |
| 9. Jordan Reed | Was | 131 |
| 10. Jared Cook | Stl/GB/Oak | 123 |

JORDAN REED

CAREER RECORDS BY REDSKINS TIGHT ENDS

CAREER RECEPTIONS [TIGHT ENDS, REDSKINS HISTORY]:

| Player | Seasons | Rec. |
|------------------|--------------|------|
| 1. Chris Cooley | 2004-12 (9) | 429 |
| 2. Jerry Smith | 1965-77 (13) | 421 |
| 3. Jordan Reed | 2013-18 (6) | 329 |
| 4. Don Warren | 1979-92 (14) | 244 |
| 5. Bill Anderson | 1958-63 (6) | 168 |

CAREER RECEIVING YARDS [TIGHT ENDS, REDSKINS HISTORY]:

| Player | Seasons | Yards |
|------------------|--------------|-------|
| 1. Jerry Smith | 1965-77 (13) | 5,496 |
| 2. Chris Cooley | 2004-12 (9) | 4,711 |
| 3. Jordan Reed | 2013-18 (6) | 3,371 |
| 4. Bill Anderson | 1958-63 (6) | 2,929 |
| 5. Don Warren | 1979-92 (14) | 2,536 |

CAREER RECEIVING TOUCHDOWNS (TIGHT ENDS, REDSKINS HISTORY):

| Player | Seasons | то |
|-----------------|--------------|----|
| 1. Jerry Smith | 1965-77 (13) | 60 |
| 2. Chris Cooley | 2004-12 (9) | 33 |
| 3. Jordan Reed | 2013-18 (6) | 24 |
| 4. Jean Fugett | 1976-79 (4) | 21 |
| 5. Clint Didier | 1982-87 (6) | 19 |

MULTI-TD GAMES (SINCE 1960)

Reed's seven career games with multiple touchdown receptions rank sixth in team history.

GAMES WITH MULTIPLE RECEIVING TOUCHDOWNS [CAREER, REDSKINS SINCE 1960]:

| Player | Games |
|----------------------------------|-------|
| 1. Charley Taylor | 17 |
| 2. Art Monk | 12 |
| Bobby Mitchell | 11 |
| 4. Jerry Smith | 10 |
| 5. Gary Clark | 8 |
| 6. Jordan Reed | 7 |
| 7. Santana Moss | 6 |

MULTI-TD GAMES (SINCE 1960)

Reed's four games with multiple touchdowns in 2015 tied for the most by a member of the Redskins since 1960. The Redskins were 4-0 in 2015 when Reed caught multiple touchdowns.

GAMES WITH MULTIPLE RECEIVING TOUCHDOWNS [SINGLE-SEASON, REDSKINS SINCE 1960]:

| Player | Season | TD |
|-----------------------|--------|----|
| 1t. Jordan Reed | 2015 | 4 |
| 1t. Bobby Mitchell | 1962 | 4 |
| 1t. Jerry Smith | 1967 | 4 |
| 4t. Many players tied | | 3 |

SINGLE-SEASON TIGHT END RECORDS

Despite missing two games, Reed posted arguably the finest season by a tight end in team history in 2015, breaking or challenging records for a tight end in nearly every single category:

RECEPTIONS IN A SINGLE SEASON (TIGHT ENDS, REDSKINS HISTORY):

| Player | Season | Games | Rec. |
|------------------|--------|-------|------|
| 1. Jordan Reed | 2015 | 14 | 87 |
| 2. Chris Cooley | 2008 | 16 | 83 |
| 3. Chris Cooley | 2010 | 16 | 77 |
| 4. Chris Cooley | 2005 | 16 | 71 |
| 5. Jerry Smith | 1967 | 14 | 67 |
| 6t. Jordan Reed | 2016 | 11 | 66 |
| 6t. Chris Cooley | 2007 | 16 | 66 |
| 8. Fred Davis | 2011 | 12 | 59 |

RECEIVING YARDS IN A SINGLE SEASON [TIGHT ENDS, REDSKINS HISTORY]:

| <u>Player</u> | Season | Games | Yards |
|-------------------|--------|-------|-------|
| 1. Jordan Reed | 2015 | 14 | 952 |
| 2t. Chris Cooley | 2010 | 16 | 849 |
| 2t. Chris Cooley | 2008 | 16 | 849 |
| 2t. Jerry Smith | 1967 | 14 | 849 |
| 5. Fred Davis | 2011 | 12 | 796 |
| 6. Chris Cooley | 2007 | 16 | 786 |
| 7. Chris Cooley | 2005 | 16 | 774 |
| 8t. Bill Anderson | 1959 | 11 | 734 |
| 8t. Chris Cooley | 2006 | 16 | 734 |
| 10. Clint Didier | 1986 | 14 | 691 |

RECEIVING TOUCHDOWNS IN A SINGLE SEASON [TIGHT ENDS, REDSKINS HISTORY]:

| Player | Season | Games | TD |
|-----------------|--------|-------|----|
| 1. Jerry Smith | 1967 | 14 | 12 |
| 2. Jordan Reed | 2015 | 14 | 11 |
| 3t. Pat Richter | 1968 | 14 | 9 |
| 3t. Jerry Smith | 1969 | 14 | 9 |
| | | | |

RECEIVING TOUCHDOWNS (SINGLE REG. SEASON)

Reed's 11 receiving touchdowns in 2015 were one shy of the franchise record of 12, set previously by four different players:

| Player | Season | TD |
|--------------------|--------|----|
| 1t. Ricky Sanders | 1988 | 12 |
| 1t. Jerry Smith | 1967 | 12 |
| 1t. Charley Taylor | 1966 | 12 |
| 1t. Hugh Taylor | 1952 | 12 |
| 5t. Jordan Reed | 2015 | 11 |
| 5t. Bobby Mitchell | 1962 | 11 |
| 7t. Gary Clark | 1991 | 10 |
| 7t. Bobby Mitchell | 1964 | 10 |
| 9t. Many tied | | 9 |

VERNON DAVIS

What does it take to have coaches, teammates and broadcasters refer to you as "The Ageless One"?

How about a 6-foot-3, 244-pound veteran registering only 3.8 percent body fat entering his 13th NFL season? What about that same man reportedly still running the 40-yard dash in the 4.4 range into his mid-30s?

For Vernon Davis, those astoundingly true facts tell only part of the story. A native of Washington, D.C., Davis came home in free agency in 2016 and has delivered 96 catches and 1,380 yards in his first three seasons in burgundy and gold. At age 32-34 in those seasons, he ranks second only to Redskins legend Jerry Smith in receptions among tight ends age 30 or older in team history and first in receiving yards, according to records provided by Pro Football Reference.

Davis took sole possession of seventh on the NFL's all-time career touchdown reception list among tight ends, passing Redskins great Jerry Smith after hauling in a 22-yard touchdown reception in the Redskins, 23-17, win vs. the Carolina Panthers in Week 6 of the 2018 season.

He now ranks in the top 10 in NFL history in career receptions, receiving yards and receiving touchdowns by a tight end. Davis passed Hall of Famer Shannon Sharpe for No. 6 on the NFL's all-time list for touchdown receptions by a tight end after recording a 48-yard touchdown against the Eagles in Week 1,


| CAREER RECEPTIONS [TIGHT ENDS, NFL HISTORY]: | | | |
|---|--------------------|-------|--|
| Player | Seasons | Rec. | |
| 1. Tony Gonzalez | 1997-2013 (17) | 1,325 | |
| 2. Jason Witten | 2003-17; 2019 (16) | 1,166 | |
| 3. Antonio Gates | 2003-18 (16) | 955 | |
| 4. Shannon Sharpe | 1990-2003 (14) | 815 | |
| 5. Greg Olsen | 2007-19 (13) | 682 | |
| 6. Ozzie Newsome | 1978-90 (13) | 662 | |
| 7. Jimmy Graham | 2010-19 (10) | 620 | |
| 8. Heath Miller | 2005-15 (11) | 592 | |
| 9. Vernon Davis | 2006-19 (14) | 583 | |
| 10. Jeremy Shockey | 2002-11 (10) | 547 | |
| 11. Kellen Winslow | 1979-87 (9) | 541 | |
| 12. Benjamin Watson | 2004-2018 (14) | 530 | |
| 13. Rob Gronkowski | 2010-18 (9) | 521 | |

CAREER RECEIVING YARDS (TIGHT ENDS, NFL HISTORY):

| Player | Seasons | Yards |
|-------------------|--------------------|--------|
| 1. Tony Gonzalez | 1997-2013 (17) | 15,127 |
| 2. Jason Witten | 2003-17; 2019 (15) | 12,592 |
| 3. Antonio Gates | 2003-18 (16) | 11,841 |
| 4. Shannon Sharpe | 1990-2003 (15) | 10,060 |
| 5. Greg Olsen | 2007-19 (13) | 8,068 |
| 6. Ozzie Newsome | 1978-90 (13) | 7,980 |
| 7. Jackie Smith | 1963-78 (16) | 7,918 |
| 8. Rob Gronkowski | 2010-18 (9) | 7,861 |
| 9. Vernon Davis | 2006-19 (14) | 7,562 |
| 10. Jimmy Graham | 2010-19 (10) | 7,527 |

CAREER RECEIVING TOUCHDOWNS (TIGHT ENDS, NFL HISTORY):

| Player | Seasons | <u>ם ד</u> |
|-------------------|--------------------|------------|
| 1. Antonio Gates | 2003-18 (16) | 116 |
| 2. Tony Gonzalez | 1997-2013 (17) | 111 |
| 3. Rob Gronkowski | 2010-18 (9) | 79 |
| 4. Jimmy Graham | 2010-19 (10) | 73 |
| 5. Jason Witten | 2003-17; 2019 (16) | 70 |
| 6. Vernon Davis | 2006-19 (14) | 63 |
| 7. Shannon Sharpe | 1990-2003 (14) | 62 |
| 8. Jerry Smith | 1965-77 (13) | 60 |
| 9. Greg Olsen | 2007-19 (13) | 59 |
| 10. Wesley Walls | 1989-2003 (14) | 54 |



"We all should get on Vernon Davis' diet. I mean, really. The guy's a freak. He's the most impressive guy I've been around really as far as taking care of his body, and whatever he's doing, he needs to tell all our young guys to do it because he's amazing.

He's running around like a 20-year-old kid. We're going to have to try to dive into that but I know he has a great routine in the offseason, during the season. His diet is top-notch. His workouts are on point. Not to mention he prepares and he's just always got a smile on his face.

He's just one of those guys you look forward to seeing every day and then you watch him practice and it's always hard and effective. Great guy, great player."

- Head Coach Jay Gruden on Vernon Davis

TERRY MCLAURIN



The Redskins drafted Wide Receiver Terry McLaurin out of Ohio State in the third round of the 2019 NFL Draft. In doing so, Washington may have landed one of the biggest steals of the draft. The 6-foot, 210 pound receiver posted the fifth fastest 40 time in the NFL Combine [4.35] and wasted no time displaying his speed at the NFL level. McLaurin spent training camp blowing by defensive backs and brandishing a well-rounded route tree, earning him a starting nod in his first NFL game in Week 1 against the Philadelphia Eagles.

In his first-ever NFL game, McLaurin finished with 125 yards and a touchdown on five receptions. His reputation of being a burner showed to be as true as advertised in the second quarter. With the Redskins leading 10-0, McLaurin dusted Eagles Cornerback Rousal Douglas on a post en route to a 69-yard touchdown pass from Quarterback Case Keenum. While McLaurin breezed past the goal line, Head Coach Jay Gruden gleamed on the sideline knowing he landed an explosive playmaker out the outside. Gruden has had only glowing things to say about McLaurin early on

"We drafted him because he's fast and a heck of a wide out. We had hopes that he would be a full-time starter eventually," Gruden said. "Quality person, leader, two-time captain at Ohio State. Really a no brainer at that spot. If we were smart, we would have taken him in the first round. He's been awesome. You know a guy from that program, as smart as he is, a captain, those guys can handle day one starter because nothing is too big for them."

MOVING THE CHAINS

Terry McLaurin has been one of the most consistent receivers in the NFL so far this season. Among rookies he is second in the NFL in total first downs and he is first in receptions.

TOTAL RECEPTIONS FOR ROOKIES (2019):

| Player | Rec. |
|-------------------------------|------|
| 1. Marquis Brown, Baltimore | 18 |
| 2. Terry McLaurin, Washington | 16 |
| 3. Preston Williams, Miami | 15 |
| 4. Three tied | 11 |
| 7. Three Tied | 10 |

RECEIVING TOUCHDOWNS FOR ROOKIES (2019):

| Player | Rec. TDs |
|---------------------------------|----------|
| 1. Terry McLaurin, Washington | 3 |
| 2t. Marquis Brown, Baltimore | 2 |
| 2t. Mecole Hardman, Kansas City | 2 |
| 2t. Miles Boykin, Baltimore | 2 |
| 2t. AJ Brown, Tennessee | 2 |
| | |

"We drafted him because he's fast and a heck of a wide out ... Quality person, leader, two-time captain at Ohio State. Really a no-brainer at that spot. If we were smart, we would have taken him

in the first round. He's been awesome."

- Head Coach Jay Gruden on Terry McLaurin

McLaurin marred his open-weeking performance with another five receptions in Week 2 against the Dallas Cowboys. This time, McLaurin finished with 62 yards and his second touchdown snag of the season. Gruden isn't the only coach to praise McLaurin.

McLaurin continued trending upwards after posting six receptions for 70 yards and a touchdown against the Bears on Monday Night Football in Week 3. He became the first player in NFL history to record five-plus receptions and a touchdown reception in each of his first three games.

HAULING IT IN

2019 ROOKIE RECEIVING LEADERS

| Player | Yards |
|-----------------------------|-------|
| 1. Marquis Brown, BAL | 304 |
| 2. Terry McLaurin, WAS | 257 |
| 3t. DK Metcalf, SEA | 223 |
| 3t. A.J. Brown, TEN | 223 |
| 5. Preston Williams, MIA | 201 |
| J. FIESCOIT WIIIIdITIS, MIA | 201 |



RYAN KERRIGAN

If patience is a virtue, the Redskins were virtuous in the first round of the 2011 NFL Draft, as the team opted to trade back from its No. 10 overall selection to the 16th overall pick. With the selection, the Redskins selected Kerrigan, the then-defensive end out of Purdue.

Kerrigan has started all 128 regular season games played by the Redskins since he entered the league in 2011, the longest active streak of consecutive starts by any NFL linebacker. In 2016, Kerrigan became the first member of the Redskins to start all 16 games in each of the first six seasons of an NFL career since the adoption of the 16-game schedule in 1978. In Week 4 of the 2017 season, Kerrigan became the first member of the Redskins since at least 1970 to open a career with 100 consecutive regular season starts.

The Muncie, Ind. native is only the fifth player in NFL history to open a career with at least 7.5 sacks in each of his first seven seasons, joining Jared Allen, Derrick Thomas, DeMarcus Ware and Reggie White. He also became only the fifth member of the Redskins to post multiple 10-sack seasons since 1982 (Dexter Manley, 4; Charles Mann, 4; Andre Carter, 2; Brian Orakpo, 2). He's also displayed aptitude with the ball in hands, as he has returned all three of his career interceptions for touchdowns, joining Julius Peppers and Pro Football Hall of Famer Jason Taylor as the only players in league history with 60+ sacks and three or more interception return touchdowns.

Kerrigan's impact on the Redskins has transcended football, as he was honored with the team's Walter Payton Man of the Year award in 2015. In addition to participating in numerous events through the Washington Redskins Charitable Foundation, Kerrigan welcomed 185 guests to the Grand Hyatt Washington in 2015 for his third Celebrity Waiter Night, raising more than \$100,000 for his Blitz for the Better Foundation, which provides support to seriously ill, special needs and physically challenged children throughout the Greater Washington D.C. area.

Kerrigan finished the 2018 season with 13 sacks, tied for the seventh best mark in the league. He passed Charles Mann for second on the Redskins all-time sack list after the team's Week 15 win over the Jacksonville Jaguars and became the third Redskin in franchise history to register 10-plus sacks in four or more seasons, joining Dexter Manley and Charles Mann.

SACK LEADERS OF 2018

| Player | Team | Sacks |
|---------------------|------|-------|
| 1. Aaron Donald | LAR | 20.5 |
| 2. J.J. Watt | HOU | 16.0 |
| 3. Chris Jones | KC | 15.5 |
| 4t. Danielle Hunter | MIN | 14.5 |
| 4t. Von Miller | DEN | 14.5 |
| 6. Myles Garrett | CLE | 13.5 |
| 7t. Ryan Kerrigan | WAS | 13.0 |
| 7t. Frank Clark | SEA | 13.0 |
| 7t. Dee Ford | KC | 13.0 |
| 7t. Chandler Jones | ARI | 13.0 |
| 7t. T.J. Watt | PIT | 13.0 |

MULTI-SACK

| MOST GAMES WITH 2-PLUS SACKS IN FRANCHISE |
|---|
| HISTORY SINCE 1982: |
| |

| Player | Multi-Sack Games |
|--------------------------------|------------------|
| 1. Dexter Manley | 23 |
| 2. Ryan Kerrigan | 16 |
| 3. Charles Mann | 13 |
| Ken Harvey | 10 |
| 5. Brian Orakpo | 8 |
| | |

REDSKINS ALL-TIME SACK LEADERS

SINCE SACKS BECAME OFFICIAL IN 1982:

| Seasons | Sacks |
|--------------|---|
| 1982-89 (8) | 91.0 |
| 2011-18 (8) | 85.5 |
| 1983-93 (11) | 82.0 |
| 1979-94 (16) | 43.5 |
| 1994-98 (5) | 41.5 |
| | 1982-89 (8) 2011-18 (8) 1983-93 (11) 1979-94 (16) |

DUAL THREAT

60+ CAREER SACKS AND 3+ INT RETURN TD (NFL HISTORY)

| Player | Seasons | Sacks | INT TD |
|----------------|----------------|-------|--------|
| Julius Peppers | 2002-17 (16) | 156.5 | 4 |
| Jason Taylor | 1997-2011 (15) | 139.5 | 3 |
| Ryan Kerrigan | 2011-18 (8) | 77.0 | 3 |

SINGLE-SEASON SACK LEADERS

REDSKINS SINCE SACKS BECAME OFFICIAL IN 1982:

| 1. Dexter Manley 1986 18.5 2. Dexter Manley 1985 15.0 3. Charles Mann 1985 14.5 |
|---|
| 3. Charles Mann 1985 14.5 |
| |
| |
| 4t. Ryan Kerrigan 2014 13.5 |
| 4t. Ken Harvey 1994 13.5 |

2011 NFL DRAFT

CAREER SACKS BY 2011 NFL DRAFT PICKS:

| Player | Team | Sacks |
|-------------------|------|-------|
| 1. Von Miller | DEN | 100.0 |
| 2. J.J. Watt | HOU | 95.0 |
| 3. Ryan Kerrigan | WAS | 85.5 |
| 4. Justin Houston | KC | 79.5 |
| 5. Cameron Jordan | ND | 73.5 |

FORCED FUMBLES

| SINCE KERRIGAN ENTERED THE NFL IN 2011: | | | |
|--|----|--|--|
| Player | FF | | |
| 1t. Ryan Kerrigan | 25 | | |
| 1t. Von Miller | 25 | | |
| 3. J.J. Watt | 23 | | |
| 3t. Robert Quinn | 22 | | |
| 4t. Chandler Jones | 22 | | |
| | | | |

Carlo Carlo Carlo

LANDON COLLINS



WREAKING HAVOC

Since being drafted in 2015, Collins has been one of the most consistent safeties in the league. He ranks top 10 in passes defensed and tackles for loss among all NFL safeties during that soan.

MOST PASSES DEFENSED (SAFETIES) (2015-2019)

| Player | PDs |
|----------------------|-----|
| 1. Damarious Randall | 42 |
| 2. Tyrann Mathieu | 39 |
| 3. Malcolm Jenkins | 36 |
| 4. Micah Hyde | 35 |
| 5t. Reggie Nelson | 33 |
| 5t. Ron Parker | 33 |
| 5t. Eric Weddle | 33 |
| 8t. Landon Collins | 32 |
| 8t. Earl Thomas III | 32 |
| 10 Two tied | 30 |

MOST TACKLES FOR LOSS (SAFETIES) (2015-2019)

| Player | TFL |
|---------------------|-----|
| 1. Tony Jefferson | 30 |
| 2. Tyrann Mathieu | 26 |
| 3t. Landon Collins | 24 |
| 3t. Harrison Smith | 24 |
| 5t. Malcolm Jenkins | 23 |
| 5t. Reshad Jones | 23 |
| 5t. Kenny Vaccaro | 23 |

The Washington Redskins kicked off the 2019 offseason by making a big addition to their defense. The team signed three-time Pro Bowler Landon Collins to a six-year deal to help bolster the secondary and provide a leader in the backend of the defense.

Collins comes to Washington after an impressive four seasons with the New York Giants. The hard hitting safety out of Alabama registered 428 total tackles [321 solo], four sacks for 39 total yards lost, eight interceptions, including a 44-yard interception returned for a touchdown, 32 passes defensed, 10 quarterback hits, 22 tackles for loss, three forced fumbles and three fumble recoveries during his four seasons with New York.

In the four seasons that Collins has been in the league, no safety has compiled more total tackles or solo tackles in that time-frame and he is also top 10 among safeties in tackles for loss and passes defensed during that span.

Collins' familiarity with the NFC East was also an intriguing part of bringing him to the nation's capital. In his four seasons with the Giants, Collins recorded 155 total tackles (112 solo), two sacks for 24 yards, two interceptions, 15 tackles for loss, two forced fumbles, one fumble recovery and seven passes defensed against the NFC East. His 15 tackles for loss against divisional opponents is the most in the NFL from 2015-18 among safeties.

Collins will be part of a defense that features a lot of familiar pieces. This season he will be reunited with former Alabama teammates Jonathan Allen, Ryan Anderson and Shaun Dion-Hamiliton. Collins will also be sharing the defensive backfield with his former teammate with the New York Giants, cornerback Dominique Rodgers-Cromartie. Collins and Rodgers-Cromartie both appeared in 45 games and started 31 games together with the Giants over the course of four seasons.

"You talk about a guy with leadership. We watched him for the last four years do what he does on the football field. We talked to a lot of people about him - one thing we found out and I know I did was that everything that people say about him was true. He has charisma, he has leadership, but most of all it's all about passion when it comes to football"

 Senior Vice President of Player Personnel Doug Williams at Landon Collins Introductory Press Conference

PRO BOWL SAFETIES

Landon Collins has been selected to the Pro Bowl in three-consecutive seasons dating back to 2016. During that timeframe only two other safeties have been selected to three Pro Bowls and only one other has been selected to multiple. The chart below breaks down the amount of Pro Bowls for safeties in the NFL from 2016-18.

MOST PRO BOWLS AMONG SAFETIES [2016-18]

| Player | Pro Bowls |
|--------------------|-----------|
| 1t. Landon Collins | 3 |
| 1t. Eric Weddle | 3 |
| 1t. Harrison Smith | 3 |
| 4. Malcolm Jenkins | 2 |
| 5. 13 Players Tied | 1 |
| | |

LANDON COLLINS

Collins hasn't wasted anytime making his impact felt on defense. The newly acquired free agent stepped right into a starting role and was voted as a captain. The fifth-year Alabama product has led the youthful secondary since stepping on the practice feild in June. Through three games, Collins leads the Redskins in tackles with 27.

Head Coach Jay Gruden loves Collins' fit with the team, on and off the field. Additionally, Gruden has been impressed with his ability to break the mold of being a one-dimensional player.

"It's well documented that he's a good leader, fits right in with the defense, but on the field, it's the mentality that he brings. He's a tough, physical football player," Gruden said. "He's been labeled as a 'box safety'... but I don't think that label is necessarily true. We love him in the box making tackles, but he can get there and cover and make some plays all over the place."

In his first game wearing the Burgundy and Gold, Collins recorded seven tackles with six solo stops. His seven tackles against the Eagles were a career-high for the three-time Pro Bowler in a season opener. Collins has caused headaches for the Eagles since coming into the league. He has played nine games against Philadelphia and has posted at least seven tackles in all but two games. Collins' seven tackles for loss against the Eagles were also the most against any team.

Collins followed up his performance against Philly with 12 tackles and a tackle for loss against the Cowboys in Week 2. The 12 tackles are the second most of his career and ninth doubledigit tackle outing of his career. To find Collins on the field, all you have to do is follow the ball and you'll see him fighting through blockers or making open field tackles. Defensive Coordinator Greg Manusky says Collins has a natural feel for where to be.

"I think more than anything, Landon's an instinctual guy. He knows exactly where things are going, he has a feel for the game which is outstanding," Manusky said.

AHEAD OF THE PACK

Landon Collins is known for his ability to always be in position around the ball carrier. His knack to fly to the ball has placed him tied for second in the league in tackles among safeties and tied for 11th overall.

MOST TACKLES BY A SAFETY [2019]

| Player | <u>Tackles</u> |
|------------------------------|----------------|
| 1. John Johnson III, Rams | 37 |
| 2t. Landon Collins, Redskins | 36 |
| 2t. Tracy Walker, Lions | 36 |
| 4. Eric Weddle, Rams | 34 |
| 5. Juntio Beid | 32 |
| 5. Justin Reid | 33 |

According to Stats LLC



"He's been labeled as a 'box safety' ... but I don't think that label is necessarily true. We love him in the box making tackles, but he can get there and cover and make some plays all over the place."

- Head Coach Jay Gruden on Landon Collins

FLYING TO THE BALL

Since 2017, Landon Collins has posted six games with doubledigit tackles. His career high is 14 tackles, achieving that mark three time seperate times

DOUBLE-DIGIT TACKLES BY A SAFETY SINCE 2017

| Player | No. of Games | |
|------------------------|--------------|--|
| 1. Budda Baker | 8 | |
| 2t. Jordan Poyer | 7 | |
| 2t. John Johnson III | 7 | |
| 4t. Landon Collins | 6 | |
| 4t. Jamal Adams | 6 | |
| 4t. Antoine Bethea | 6 | |
| According to Stats LLC | | |

JOSH NORMAN

A SOLID ADDITION

When the Carolina Panthers rescinded cornerback Josh Norman's franchise tag and allowed the All-Pro defender to enter unrestricted free agency on April 20, 2016, roles instantly became reversed. The then-28-year-old lockdown corner became the subject of teams trying to lock down his services.

The Redskins mobilized quickly, dispatching members of the Redskins' coaching staff on April 22 to pick up Norman and his family from his Carolina home and bring them to team headquarters. The group arrived back in Ashburn early that afternoon, and after the full press and a family vote, Norman was a member of the Washington Redskins by 9:30 p.m.

"It was an exciting 24 hours there and we're happy as heck to get him," Head Coach Jay Gruden said. "I think he's one of the premier corners in the National Football League."

Norman joined the Redskins having previously appeared in 53 regular season games with 38 starts for Carolina, recording 178 tackles (136 solo), 36 passes defensed, seven interceptions (two returned for touchdowns), four forced fumbles and three fumbles recovered from 2012-15.

In 2015, Norman started all 16 regular season games and all three postseason games for the Panthers, recording career highs in interceptions (four), forced fumbles (three) and fumbles recovered (two) in addition to tying for the league lead in interceptions returned for touchdowns (two). His highly decorated 2015 campaign resulted in a myriad of honors, including All-Pro selections from both the Associated Press and Pro Football Writers Association in addition to sharing PFWA Co-Most Improved Player of the Year honors with former teammate Kirk Cousins.

Since that breakout campaign in 2015, few defensive backs have been as disruptive as the man known colloquially as "J-No."


| FUMBLES FORCED SINCE 2015 (NFL DEFENSIVE BACKS): | | | |
|--|----|--|--|
| Player | FF | | |
| 1. Josh Norman | 10 | | |
| 2t. Byron Maxwell | 8 | | |
| 2t. Keanu Neal | 8 | | |
| 2t. Malcolm Jenkins | 8 | | |
| 5t. Mike Adams | 7 | | |
| 5t. Tony Jefferson | 7 | | |
| PASSES DEFENSED SINCE 2015 [NFL]: | | | |
| Player | PD | | |
| 1. Darius Slay | 72 | | |
| 2. Marcus Peters | 66 | | |
| 3. Robert Alford | 65 | | |
| 4t. Stephon Gilmore | 62 | | |
| 4t. Janoris Jenkins | 62 | | |
| 6t. Casey Hayward | 60 | | |
| 7t. Josh Norman | 59 | | |
| 7t. Ronald Darby | 59 | | |
| 7t. Malcolm Butler | 59 | | |

Norman's accolades and productivity speak for themselves, but what kind of person were the Redskins getting? Gruden and the Redskins learned early in 2016.

"I've been very impressed with Josh from the day that he got here," Gruden said. "He works extremely hard. He's got a great energy every single time that he walks out onto the field, and he's the last one off the field. He's attentive at meetings – he's excellent."

Norman had his best performance of the 2018 season against his former team in Week 6. He finished the game with five tackles (four solo), an interception, one forced fumble and one pass defensed. He was the first Redskin since Kendall Fuller (Week 3 of 2017) to record an interception and a forced fumble in a game.

In Week 13 against Philadelphia, Norman recorded his third interception of the season and is now one shy from tying his single season high.



FORCING TURNOVERS IN 2018

C8 Josh Norman was one of the Redskins biggest difference makers on defense this season. Norman finished the season with 40 tackles, three interceptions, nine passes defensed, three forced fumbles and one fumble recovery.

Norman was one-of-four players in the NFL in 2018 to register three-plus interceptions and three-plus forced fumbles, joining Miami LB Kiko Alonso, Seattle CB Bradley McDougald and Arizona S DJ Swearinger, Sr.

| PLAYERS WITH 3+ INTS AND 3+ FF (2018): | | | |
|--|--------------------|-----|--|
| Player | INT/FF | | |
| Josh Norman | Washington | 3/3 | |
| Kiko Alonso | Miami | 3/3 | |
| Bradley McDougald | Seattle | 3/3 | |
| DJ Swearinger Sr. | Washington/Arizona | 4/3 | |

30+ YARD INTERCEPTION RETURNS

Norman posted his fourth career season with 3-plus interceptions and his first since the 2016 campaign. Norman had an interception in Week 6 against Carolina, Week 10 at Tampa Bay and Week 13 at Philadelphia.

Of Norman's three interceptions, he returned two of them for 30-plus yards (32 yard return at Tampa Bay & 40 yard return at Philadelphia). He was one-of-four players in the league this season to post multiple games with 30+ yard interception returns, joining Tennessee CB Malcolm Butler, Los Angeles Chargers CB Desmond King II and Los Angeles Rams CB Marcus Peters.

| PLAYERS WITH MULTIPLE 30+ YARD INT RETURNS (2018): | | | | |
|--|-------------|---|--|--|
| Player Team No. 30+ Returns | | | | |
| Josh Norman | Washington | 2 | | |
| Malcolm Butler | Tennessee | 2 | | |
| Desmond King II | LA Chargers | 2 | | |
| Marcus Peters | LA Rams | 2 | | |
| | | | | |



CLIMBING THE RECORD BOOK

Dustin Hopkins was one of the most reliable kickers in 2018. Hopkins was 26-for-29 from field goal range this season and finished top 10 in the NFL in field goal percentage and in made 50+ yard field goals. His 56-yard kick against the Carolina Panthers in Week 6 was tied for the eighth longest made field goal in 2018.

BEST FIELD GOAL PERCENTAGE (2018):

| | _ | | |
|-------------------------------------|---------------|---------|------|
| <u>Player</u> | Team | FGM/FGA | Pct. |
| 1. Robbie Gould | San Francisco | 33/34 | 97.1 |
| 2. Aldrick Rosas | NY Giants | 32/33 | 97.0 |
| Matt Bryant | Atlanta | 20/21 | 95.2 |
| Michael Badgley | LA Chargers | 15/16 | 93.8 |
| 5. Wil Lutz | New Orleans | 28/30 | 93.3 |
| 6. Jason Myers | NY Jets | 33/36 | 91.7 |
| 7. Josh Lambo | Jacksonville | 19/21 | 90.5 |
| 8. Jason Sanders | Miami 16/18 | | 90.0 |
| 9t. Dustin Hopkins | Washington | 26/29 | 89.7 |
| 9t. Justin Tucker | Baltimore | 35/39 | 89.7 |

There were 19 kickers in the NFL this season who attempted five-plus 50-plus yard field goals. Of those 19 kickers, Hopkins ranked tied for third in the league this season in field goal percentage on kicks from 50-plus yards. Hopkins went 4-for-5 from 50plus yards with his only miss coming on a 63-yard attempt against the Houston Texans in Week 11.

| BEST FIELD GOAL PERCENTAGE FROM 50+ YARDS (2018): | | | | |
|---|-------------------|----------------|-------------|--|
| <u>Player</u> | Team | FGM/FGA | Pct. | |
| 1t. Brett Maher | Dallas | 6/7 | 85.7 | |
| 1t. Jason Myers | NY Jets | 6/7 | 85.7 | |
| 3t. Dustin Hopkins | Washington | 4/5 | 80.0 | |
| 3t. Matt Bryant | Atlanta | 4/5 | 80.0 | |
| 3t. Josh Lambo | Jacksonville | 4/5 | 80.0 | |
| 3t. Aldrick Rosas | NY Giants | 4.5 | 80.0 | |
| 7t. Mason Crosby | Green Bay | 5/7 | 71.4 | |
| 7t. Justin Tucker | Baltimore | 5/7 | 71.4 | |
| 9t. Ka'imi Fairbairn | Houston | 4/6 | 66.7 | |
| 9t. Adam Vinatieri | Indianapolis | 4/6 | 66.7 | |
| 9t. Greg Zuerlein | LA Rams | 4/6 | 66.7 | |
| *Minimum of 5 attempts | | | | |

DUSTIN HOPKINS

CLIMBING THE RECORD BOOK

The Redskins surprised many in Week 2 of the 2015 season when they elected to move on from kicker Kai Forbath, who exited as the franchise leader in field goal percentage among players with at least 50 attempts, in favor of signing kicker Dustin Hopkins.

After a solid debut in 2015, Hopkins went 34-for-42 on field goal attempts in 2016, breaking Mark Moseley's record [33 in 1883] for the most field goals in a single season in team history. In Week 3 that year, he tied a team record with five field goals in a 5-for-5 performance in a victory as part of an NFC Special Teams Player of the Week and Player of the Month performance.

| MOST FIELD GOALS MADE [SINGLE SEASON, REDSKINS HISTORY]: | | | | | |
|---|------|----|----|------|-----|
| Plaver Season FGM FGA FG Pct. Pts. | | | | | |
| 1. Dustin Hopkins | 2016 | 34 | 42 | 81.0 | 138 |
| 2. Mark Moseley | 1983 | 33 | 47 | 70.2 | 161 |
| 3t. Graham Gano | 2011 | 31 | 41 | 75.6 | 118 |
| 3t. Chip Lohmiller | 1991 | 31 | 43 | 72.1 | 149 |
| 5t. Chip Lohmiller | 1990 | 30 | 40 | 75.0 | 131 |
| 5t. Chip Lohmiller | 1992 | 30 | 40 | 75.0 | 120 |

Now in his fifth season with the Redskins, Hopkins already ranks third in franchise history in career field goals made.

| MOST FIELD GOALS MADE [CAREER, REDSKINS HISTORY]: | | | | | |
|--|---------|-----|-----|---------|--|
| Player | Seasons | FGM | FGA | FG Pct. | |
| 1. Mark Moseley | 1974-86 | 263 | 397 | 66.2 | |
| 2. Chip Lohmiller | 1988-94 | 175 | 245 | 71.4 | |
| 3. Dustin Hopkins | 2015-19 | 103 | 121 | 85.1 | |
| 4. Curt Knight | 1969-73 | 101 | 175 | 57.7 | |
| 5. Shaun Suisham | 2006-09 | 81 | 101 | 80.2 | |

Beyond Hopkins' ability to boot the ball through the uprights, his ability to get it to stop and turn on a dime after 10 yards was vital to a Redskins' victory against Tampa Bay in Week 7 of the 2015 season. Hopkins delivered a perfect onside kick to start the second half of that game, ending a league-wide D-for-24 skid on onside kick attempts to start the 2015 season. The onside kick helped jumpstart the Redskins en route to recording the largest comeback victory in franchise history.

It was only the fourth successful onside kick by the Redskins since 2000 and ended a streak of 18 unsuccessful onside kick attempts by the Redskins over the previous nine seasons.

| SUCCESSFUL ONSIDE KICKS (REDSKINS SINCE 2000): |
|--|
|--|

| Year | Week | Qtr. | Opp | Kicker |
|------|------|------|-----|----------------|
| 2015 | 7 | 3 | TB | Dustin Hopkins |
| 2007 | 9 | 2 | NYJ | Shaun Suisham |
| 2003 | 5 | 4 | Phi | John Hall |
| 2000 | 12 | З | StL | Scott Bentley |

In the Redskins Week 6 matchup against Carolina, Head Coach Jay Gruden trusted Hopkins with a 56 yard attempt instead of attempting to pin the Panthers deep in their own territory. The risk paid off as Hopkins connected on the kick, marking a new career high and tying him with Chip Lohmiller for the third longest made field goal in franchise history.

| LONGEST MADE FIELD GOAL (FRANCHISE HISTORY) | | | |
|---|----------|------|--|
| Player | Date | Long | |
| 1. Graham Gano | 11/06/11 | 59 | |
| 2. Steve Cox | 09/28/86 | 57 | |
| 3t. Dustin Hopkins | 10/14/18 | 56 | |
| 3t. Chip Lohmiller | 12/22/90 | 57 | |

TRESS WAY

PUNTER TRESS WAY

The Redskins spent the majority of the 2014 offseason evaluating a punting battle between newcomers Robert Malone and Blake Clingan, but the race received a darkhorse candidate when the team claimed Tress Way off waivers from Chicago on Aug. 20 that year. Way was given 10 days to stake a claim to the punting job.

Way accomplished the feat and has since posted historicallyrelevant numbers, earned the special teams captaincy in 2015 and been rewarded with a multi-year contract extension in 2016.

In 2014, Way's punting numbers rewarded the coaching staff's faith. Way averaged 47.5 yards per punt, the highest by a Redskins player since World War II. He finished the season averaging 47.5 yards per punt to rank fourth in team history, trailing only Sammy Baugh's full-season NFL record (51.4 yards per punt in 1940) and Baugh's 1941 and 1942 campaigns (48.7 and 48.2). Way became the first member of the Redskins to lead the NFL in punting for a season since Sam Baker in 1958 (45.4).

| REDSKINS TO LEAD NFL IN PUNTING SINCE 1939: | | | |
|---|--|--|--|
| Season | Avg. | | |
| 2014 | 47.5 | | |
| 1958 | 45.4 | | |
| 1945 | 43.3 | | |
| 1943 | 45.9 | | |
| 1942 | 48.2 | | |
| 1941 | 48.7 | | |
| 1940 | 51.4 | | |
| | Season 2014 1958 1945 1943 1942 1941 | | |

Throughout his career, Way has waged his field position war by dropping punts inside the 20 with regularity. In the Redskins Week 7 matchup against Dallas, Way pinned a single game career-high five punts inside the 20-yard line and was a key factor in the team's, 20-17, victory at FedExField. Way broke his previous single season record of punts inside the 20 with his mark of 41 this season. His previous high was 33 punts pinned inside the 20-yard line in 2017.

Way pinned four punts inside the 20 yard line in Week 2 of the 2019 season against Dallas and in doing so passed Matt Turk (134) for the franchise record in punts inside the 20. Way currently has 137 total punts inside the 20 (since the statistic began being tracked in 1976).

| PUNTS DOWNED INSIDE THE 20 SINGLE SEASON, REDSKINS SINCE 1976): | | | |
|--|---------|--------------------------------|------------------|
| Diever | | Season | Ne |
| Player 1. Tress Way | | 2018 | <u>No.</u> 41 |
| 2t Matt Tur | | 1998 | 33 |
| 2t. Tress Wa | | 2017 | 33 |
| PUNTS DOWNED INSIDE THE 20 [CAREER, REDSKINS SINCE 1976]: | | | |
| Player | | Years | No. |
| 1. Tress Way | / | 2014-19 (6) | 137 |
| 2. Matt Turk | | 1995-99 (5) | 134 |
| 3. Mike Brag |]g | 1968-79 (12)* | 79 |
| 4. Sav Rocc | а | 2011-13 (3) | 76 |
| 5. Derrick F | rost | 2005-07 (3) | 73 |
| * Stat not tr | acked u | ntil 1976 | |
| | | GAME HIGHS I D INSIDE THE 2 | |
| Date | Opp | onent | No. |
| 10/21/18 | Dal | as Cowboys | 5 |
| 11/22/18 | | Dallas Cowboys | |
| 11/11/18 Tampa Bay Bucaneers 4 | | | |

Atlanta Falcons

New York Giants

4

4

11/04/18

11/23/17



PINNING THEM DEEP

Tress Way led the league in punts inside the 20-yard line in 2018 while simulataneously breaking his own single franchise record in the process. Way tallied 41 punts inside the 20-yard line. With 41-of-79 total punts placed inside the 20-yard line, 52 percent of Way's total punts were downed deep in the opponents territory.

| MOST PUNTS INSIDE THE 20 (2018): | | | | |
|----------------------------------|--------------|-----|--|--|
| Player | Team | i20 | | |
| 1. Tress Way | Washington | 41 | | |
| 2. Brett Kern | Tennessee | 39 | | |
| 3. Logan Cooke | Jacksonville | 37 | | |
| 4. Trevor Daniel | Houston | 36 | | |
| 5. Matt Haack | Miami | 35 | | |

Even more impressive than the league leading 41 punts inside the 20 was the fact that Way did not have a single touchback in 16 games. Among punters who appeared in all 16 games last season, none besides Way had zero touchbacks and only three had two or less.

| FEWEST TOUCHBACKS (2018): | | | | |
|---------------------------|---|--|--|--|
| Team | TB | | | |
| Washington | 0 | | | |
| LA Rams | 2 | | | |
| Dallas | 2 | | | |
| Minnesota | 2 | | | |
| | Team Washington LA Rams Dallas | | | |

TOP 10 IN NET AVERAGE

Way was top 10 in the league in net average this season. He was a vital part of the team's success in forcing opposing offenses to start their drives deep in their territory.

HIGHEST NET PUNTING AVERAGE (2018):

| Player | Team | Net Avg. |
|-----------------------|--------------|----------|
| 1. Thomas Morstead | New Orleans | 43.2 |
| 2. Johnny Hekker | LA Rams | 43.0 |
| 3t. Rigoberto Sanchez | Indianapolis | 42.7 |
| 3t. Cameron Johnston | Philadelphia | 42.7 |
| 5. Andy Lee | Arizona | 42.6 |
| 6. Michael Dickson | Seattle | 42.5 |
| 7. Riley Dixon | NY Giants | 41.8 |
| 8. Brett Kern | Tennessee | 41.7 |
| 9t. Tress Way | Washington | 41.5 |
| 9t. Matt Wile | Minnesota | 41.5 |

ROSTERS/DEPTH/ TRANSACTIONS



2019 WASHINGTON REDSKINS ROSTER (ALPHABETICAL) as of October 1, 2019

| | LAST | FIRST | POS | HT | WT | D.O.B. | AGE | | COLLEGE | HS HOMETOWN | HOW ACQ. |
|-------|-----------------------|------------------|----------|------------|------------|------------------------|----------|---------|----------------------|---|------------------------------|
| | Allen Anderson | Jonathan Ryan | DL LB | 6-3 6-2 | 300 255 | 1/16/1995 8/12/1994 | 24 25 | 3 | Alabama Alabama | Ashburn, Va. Daphne, Ala. | D1-'17 D2-'17 |
| | Apke | Troy | S | 6-1 | 205 | 4/11/1995 | 23 | 2 | Penn State | Pittsburgh, Pa. | D2-17 D4-'18 |
| | Bergstrom | Tony | OL | 6-5 | 310 | 8/6/1986 | 33 | 8 | Utah | Salt Lake City, Utah | FA-'17 |
| | Bostic | Jon | LB | 6-1 | 245 | 5/5/1991 | 28 | 7 | Florida | Wellington, Fla. | FA-'19 |
| | Christian Sr. | Geron | T | 6-6 | 315 | 9/10/1996 | 23 | 2 | Louisville | Ocala, Fla. | D3-'18 |
| | Collins | Landon | ŝ | 6-0 | 218 | 1/10/1994 | 23 25 | 2 5 | Alabama | New Orleans, La. | UFA (NYG)-'1 |
| | Colvin | Aaron | CB | 6-0 | 191 | 10/2/1991 | 27 | 6 | Oklahoma | Tulsa, Okla. | FA-'19 |
| | Cunningham | Jerome | TE | 6-4 | 254 | 5/25/1991 | 28 | 4 | Southern Conn State | Waterbury, Conn. | FA-'19 |
| | Davis | Robert | WR | 6-3 | 210 | 4/2/1995 | 24 | 3 | Georgia State | Warner Robins, Ga. | FA-'19 |
| | Davis | Vernon | TE | 6-3 | 248 | 1/31/1984 | 35 27 | 14 | Maryland | Washington, D.C. | UFA (DEN)-'l |
| | Dunbar | Quinton | CB | 6-2 | 202 | 7/22/1992 | 27 | 5 | Florida | Miami, Fla. | CFA-'15 |
| | Everett | Deshazor | S | 6-0 | 203 | 2/22/1992 | 27 | 5 | Texas A&M | DeRidder, La. | FA-'15 |
| | Flowers Sr. | Ereck | Т | 6-6 | 330 | 4/25/1994 | 25 | 5 | Miami | Miami, Fla. | FA-'19 |
| | Hamilton | Shaun Dion | LB | 6-0 | 235 | 9/11/1995 | 24 | 2 | Alabama | Montgomery, Ala. | D6-'18 |
| | Harmon | Kelvin | WR | 6-2 | 215 | 12/15/1996 | 22 25 | R | North Carolina State | Palmyra, N.J. | D6-'19 |
| | Harvey-Clemons | Josh | LB | 6-4 | 245 | 2/20/1994 | 25 | 3 | Louisville | Valdosta, Ga. | D7a-'17 |
| | Haskins Jr. | Dwayne | QB | 6-4 | 230 | 5/3/1997 | 22 | R | Ohio State | Potomac, Md. | D1a-'19 |
| | Hester | Treyvon | DT | 6-2 | 304 | 9/21/1992 | 27 | 3 | Toledo | Pittsburgh, Pa. | FA-'19 |
| | Holcomb | Cole | LB | 6-1 | 240 | 7/30/1996 | 23 | R | North Carolina | New Smyrna Beach, Fla. | D5b-'19 |
| | Hopkins | Dustin | K | 6-2 | 205 | 10/1/1990 | 29 25 | 6 | Florida State | Houston, Texas | FA-'15 |
| | Ioannidis | Matt | DL | 6-3 | 310 | 1/11/1994 | | 4 | Temple | Flemington, N.J. | D5-'16 |
| | Keenum Kerrigan | Case | QB LB | 6-1 6-4 | 215 265 | 2/17/1988 8/16/1988 | 31 31 | 7 | Houston Purdue | Brownwood, Texas | T (DEN)-'19 D1-'11 |
| | | Ryan | | | 265 315 | 8/16/1988 5/9/1996 | 23 | 9 R | | Muncie, Ind. | |
| | Martin McCoy | Wes Colt | G OB | 6-3 | 212 | 5/9/1996 9/5/1986 | 33 | R 10 | Indiana Texas | West Milton, Ohio Tuscola, Texas | D4b-'19 UFA (SF)-'14 |
| | McKinzy | Cassanova | LB | 6-3 | 212 | 9/5/1986 | 26 | 2 | Auburn | Birmingham, Ala. | UFA (SF)-'14 UFA (TB)-'16 |
| | | | WR | 6-0 | 252 | | 26 | R | | | D3-'19 |
| | McLaurin Moreau | Terry Fabian | CB | 6-0 6-0 | 210 | 9/15/1995 4/9/1994 | 24 25 | к 3 | Ohio State UCLA | Indianapolis, Ind. Sunrise, Fla. | D3-'19 D3-'17 |
| | Moreland | Jimmy | CB | 5-11 | 182 | 8/26/1995 | 25 24 | R | James Madison | Sunrise, Fla. Royal Palm Beach, Fla. | D3-17 D7a-'19 |
| | Moses | Morgan | T | 6-6 | 330 | 3/3/1991 | 24 | 6 | Virginia | North Chesterfield, Va. | D3a-'14 |
| | Nicholson | Montae | S | 6-2 | 212 | 12/4/1995 | 23 | 3 | Michigan State | Monroeville, Pa. | D4b-'17 |
| | Norman | Josh | CB | 6-0 | 200 | 12/15/1987 | 31 | 8 | Coastal Carolina | Greenwood, S.C. | UFA (CAR)-'1 |
| | Payne | Daron | DL | 6-3 | 320 | 5/27/1997 | 22 | 2 | Alabama | Irondale, Ala. | D1-'18 |
| | Penn | Donald | T | 6-4 | 315 | 4/27/1983 | 36 | 13 | Utah State | Los Angeles, Calif. | FA-'19 |
| | Peterson | Adrian | RB | 6-1 | 220 | 3/21/1985 | 34 | 13 | Oklahoma | Palestine, Texas | FA-'18 |
| | Pierschbacher | Ross | C | 6-4 | 315 | 6/5/1995 | 24 | R | Alabama | Cedar Falls, Iowa | D5a-'19 |
| | Quinn | Trey | WR | 6-0 | 200 | 12/7/1995 | 23 | | SMU | Lake Charles, La. | D7b-'18 |
| | Reed | Jordan | TE | 6-2 | 242 | 7/3/1990 | 29 | 2 7 | Florida | New London, Conn. | D3-'13 |
| | Richardson Jr. | Paul | WR | 6-0 | 180 | 4/13/1992 | 27 | 6 | Colorado | Gardena, Calif. | UFA (SEA)-'1 |
| | Roullier | Chase | C | 6-4 | 312 | 8/23/1993 | 26 | 3 | Wyoming | Burnsville, Minn. | D6a-'17 |
| | Scherff | Brandon | Ğ | 6-5 | 315 | 12/26/1991 | 27 | 5 | Iowa | Denison, Iowa | D1-'15 |
| | Settle | Tim | DL | 6-3 | 308 | 7/11/1997 | 27 22 | 2 | Virginia Tech | Manassas, Va. | D5-'18 |
| | Sims Jr. | Steven | WR | 5-10 | 190 | 3/31/1997 | 2.2 | R | Kansas | Houston, Texas | CFA-'19 |
| | Smallwood | Wendell | RB | 5-10 | 208 | 1/20/1994 | 25 | 4 | West Virginia | Wilmington, Del. | FA-'19 |
| | Spence | Noah | LB | 6-2 | 251 255 | 1/8/1994 | 25 25 | 4 | Eastern Kentucky | Harrisburg, Pa. | FA-'19 |
| | Sprinkle | Jeremy | TE | 6-5 | 255 | 8/10/1994 | 25 | 3 | Arkansas | White Hall, Ark. | D5-'17 |
| | Sundberg | Nick | LS | 6-1 | 245 | 7/29/1987 | 32 | 10 | California | Phoenix, Ariz. | FA-'10 |
| | Sweat | Montez | LB | 6-6 | 262 | 9/4/1996 | 23 | R | Mississippi State | Stone Mountain, Ga. | D1b-'19 |
| | Thomas | Simeon | CB | 6-3 | 197 | 9/22/1993 | 26 | 1 | Louisiana | Miami, Fla. | FA-'19 |
| | Thompson | Chris | RB | 5-8 | 195 | 10/20/1990 | 28 | 6 | Florida State | Madison, Fla. | D5a-'13 |
| | Vallejo | Tanner | LB | 6-1 | 230 | 12/16/1994 | 24 | 3 | Boise State | Penn Valley, Calif. | FA-'19 |
| | Way | Tress | Р | 6-1 | 220 | 4/18/1990 | 29 | 6 | Oklahoma | Tulsa, Okla. | W (CHI)-'14 |
| CTI | CE SQUAD | | | | | | | | | | |
| | Alexander | Adonis | CB | 6-3 | 205 | 11/7/1996 | 22 | 2 | Virginia Tech | Charlotte, N.C. | SD6-'18 |
| | Bee | Ryan | DL | 6-7 | 280 | 11/12/1995 | 23 | R | Marshall | Ashland, Ohio | CFA-'19 |
| | Belcher | Drew | TE | 6-3 | 250 | 4/18/1996 | 23 | R | Maine | Reading, Mass. | FA-'19 |
| | Chesson | Jehu | WR | 6-2 | 205 | 12/29/1993 | 25 | 3 | Michigan | St. Louis, Mo. | FA-'18 |
| | Harris | Deion | CB | 6-3 | 205 | 12/18/1995 | 23 | R | North Dakota | Hibbing, Minn. | FA-'19 |
| | Odom | Chris | LB | 6-4 | 262 | 9/16/1994 | 25 | 2 | Arkansas State | Arlington, Texas | FA-'19 |
| | Parris | Timon | Т | 6-6 | 320 | 9/11/1995 | 24 | 1 | Stony Brook | Floral Park, N.Y. | CFA-'18 |
| | Reaves | Jeremy | S | 5-11 | 200 | 8/29/1996 | 23 | 1 | South Alabama | Pensacola, Fla. | FA-'18 |
| | Reynolds | Craig | RB | 5-11 | 225 | 6/15/1996 | 23 | R | Kutztown | Willow Grove, Pa. | CFA-'19 |
| | Sims | Cam | WR | 6-5 | 220 | 1/6/1996 | 23 | 2 | Alabama | Monroe, La. | CFA-'18 |
| ERV | E/INJURED | | | | | | | | | | |
| | Brailford | Jordan | LB | 6-3 | 252 | 10/9/1995 | 23 | R | Oklahoma State | Tulsa, Okla. | D7b-'19 |
| | Brantley | Caleb | DL | 6-2 | 305 | 9/2/1994 | 25 | 3 | Florida | Crescent City, Fla. | FA-'18 |
| | Foster | Reuben | LB | 6-1 | 235 | 4/4/1994 | 25 | 3 | Alabama | Auburn, Ala. | W (SF)-'18 |
| | Guice | Derrius | RB | 5-11 | 225 | 6/21/1997 | 22 | 2 | LSU | Baton Rouge, La. | D2-'18 |
| | Humphrey | Myles | LB | 6-3 | 238 | 9/7/1995 | 24 | 2 | Shepherd | Upper Marlboro, Md. | FA-'19 |
| | Rodgers-Cromartie | Dominique | CB | 6-2 | 205 | 4/7/1986 | 33 | 12 | Tennessee State | Bradenton, Fla. | FA-'19 |
| | Stroman | Greg | CB | 6-0 | 182 | 3/8/1996 | 23 | 2 | Virginia Tech | Warrenton, Va. | D7b-'19 |
| W | Wilson | Shaun | RB | 5-9 | 185 | 12/2/1995 | 23 | 2 | Duke | Charlotte, N.C. | FA-'19 |
| | Woodrum | Josh | QB | 6-3 | 230 | 11/7/1992 | 26 | 1 | Liberty | Roanoke, Va. | FA-'19 |
| /SIC/ | ALLY UNABLE TO | PERFORM | | | | | | _ | | | |
| | Johnson | Danny | CB | 5-9 | 181 | 11/17/1995 | 23 | 2 15 | Southern | Jackson, La. | FA-'18 |
| | | Alex | QB | 6-4 | 215 | 5/7/1984 | 35 | 15 | Utah | La Mesa, Calif. | T (KC)-'18 |
| | Smith | | | | | | | | | | |
| FO | OTBALL INJURY Love | Bryce | RB | 5-9 | 205 | 7/8/1997 | 22 | R | Stanford | Wake Forest, N.C. | D4a-'19 |

Key: UFA - unrestricted free agent | FA - free agent | FA - restricted free agent | CFA - college free agent | T - trade | W - waivers | D - draft | SD - supplemental draft | PS - signed from practice squad Head Coach: Jay Gruden

Ansistant Carebre: Bill Callahan (Assistant Head Coach/Offensive Linc), Nate Kaczor (Special Teams Coordinator), Greg Manusky (Defensive Coordinator), Kevin O'Connell (Offensive Coordinator), Brian Angelichio (Tight Ends), Chad Englebart (Strength & Condiniong), Matt Cavanuagh (Senior Offensive Assistant), Chad Grimm (Outside Linebackers), Ike Hilliard (Wide Receivers), Ray Horton (Defensive Backs), Kayboen Jarrett Defensive Quality Control), Randy Jordan (Ruming Backs), Paul Kelly (Director of Fochall Operations), Kawan Lafham (Asst. Strength & Condiniong), Camron Matthews Obersive You Quality Control), Ray Horton (Defensive Lance), Faret Mansey (Asst. Special Teams), Chris O'Hara (Offensive Quality Control), Phil Rauscher (Asst. Offensive Line), Tim Rattay (Quarterbacks), James Rowe (Asst. Defensive Backs), Rob Ryan (Inside Linebackers), Jake Sankal (Asst. Strength & Condiniong/Nutritonis), Jim Tomsial Defensive Line), Tim Rattay (Quarterbacks), James Rowe (Asst. Defensive Backs), Rob Ryan (Inside Linebackers), Jake Sankal (Asst.



2019 WASHINGTON REDSKINS ROSTER (NUMERICAL) as of October 1, 2019

| | FIRST | LAST | POS | HIT | WT | D.O.B. | AGE | | COLLEGE | HS HOMETOWN | HOW ACQ. |
|-------|----------------------|-------------------------|----------|------------|------------|------------------------|----------|---------|------------------------------|---|-----------------------------|
| | Dustin | Hopkins | K | 6-2 | 205 | 10/1/1990 | 29 29 | 6 | Florida State | Houston, Texas | FA-'15 |
| | Tress Dwavne | Way Haskins Jr. | P OB | 6-1 6-4 | 220 230 | 4/18/1990 5/3/1997 | 29 22 | 6 R | Oklahoma Ohio State | Tulsa, Okla. Potomac, Md. | W (CHI)-'14 D1a-'19 |
| | | | | | | | | | | | |
| | Case Paul | Keenum | QB WR | 6-1 6-0 | 215 180 | 2/17/1988 4/13/1992 | 31 | 7 | Houston | Brownwood, Texas Gardena, Calif. | T (DEN)-'19 UFA (SEA)-'1 |
| | Colt | Richardson Jr. McCoy | QB | 6-1 | 212 | 9/5/1986 | 27 33 | 10 | Colorado Texas | Tuscola, Texas | UFA (SEA)-1 |
| | Kelvin | Harmon | WR | 6-2 | 212 | 12/15/1996 | 22 | R | North Carolina State | Palmyra, N.J. | D6-'19 |
| | Steven | Sims Jr | WR | 5-10 | 190 | 3/31/1997 | 22 | R | Kansas | Houston, Texas | CFA-'19 |
| | Terry | McLaurin | WR | 6-0 | 210 | 9/15/1995 | 22 | R | Ohio State | Indianapolis, Ind. | D3-'19 |
| | Trev | | WR | 6-0 | 200 | 12/7/1995 | 24 | 2 | SMU | | D3-19 D7b-'18 |
| | Robert | Quinn Davis | WR | 6-3 | 210 | 4/2/1995 | 23 | 3 | Georgia State | Lake Charles, La. Warner Robins, Ga. | FA-'19 |
| | Landon | Collins | S | 6-0 | 210 | 1/10/1994 | 24 | 5 | Alabama | New Orleans, La. | UFA (NYG)-'I |
| | Deshazor | Everett | S | 6-0 | 203 | 2/22/1992 | 27 | 5 | Texas A&M | DeRidder, La. | FA-'15 |
| | Quinton | Dunbar | CB | 6-2 | 203 | 7/22/1992 | 27 | 5 | Florida | Miami, Fla. | CFA-'15 |
| | Josh | Norman | CB | 6-0 | 202 | 12/15/1992 | 31 | 8 | Coastal Carolina | Greenwood, S.C. | UFA (CAR)-'1 |
| | Chris | Thompson | RB | 5-8 | 195 | 10/20/1990 | 28 | 6 | Florida State | Madison, Fla. | D5a-'13 |
| | Adrian | Peterson | RB | 6-1 | 220 | 3/21/1985 | 34 | 13 | Oklahoma | Palestine, Texas | FA-'18 |
| | Trov | Apke | S | 6-1 | 205 | 4/11/1995 | 24 | 2 | Penn State | Pittsburgh, Pa. | D4-'18 |
| | Fabian | Moreau | CB | 6-0 | 203 | 4/9/1994 | 25 | 3 | UCLA | Sunrise, Fla. | D3-'17 |
| | Jimmy | Moreland | CB | 5-11 | 182 | 8/26/1995 | 23 | R | James Madison | Royal Palm Beach, Fla. | D7a-'19 |
| | Wendell | Smallwood | RB | 5-10 | 208 | 1/20/1993 | 24 | 4 | West Virginia | Wilmington, Del. | FA-'19 |
| | Montae | Nicholson | S | 6-2 | 212 | 12/4/1995 | 23 | 3 | Michigan State | Monroeville, Pa. | D4b-'17 |
| | Simeon | Thomas | CB | 6-3 | 197 | 9/22/1993 | 26 | 1 | Louisiana | Miami, Fla. | FA-'19 |
| | Josh | Harvey-Clemons | LB | 6-4 | 245 | 2/20/1993 | 26 25 | 3 | Louisville | Valdosta, Ga. | PA-19 D7a-'17 |
| | Josn Aaron | Colvin | CB | 6-0 | 245 191 | 10/2/1994 | 25 | 6 | Oklahoma | Tulsa, Okla. | FA-'19 |
| | | | LB | 6-1 | 230 | 12/16/1994 | 24 | | Boise State | Penn Valley, Calif. | FA-19 FA-'19 |
| | Tanner Shaun Dion | Vallejo Hamilton | LB | 6-0 | 230 | 9/11/1995 | 24 24 | 3 2 | Alabama | Montgomery, Ala. | D6-'18 |
| | Snaun Dion Ryan | Anderson | LB | 6-0 | 235 | 8/12/1994 | 24 25 | 3 | Alabama | Daphne, Ala. | D0-18 D2-'17 |
| | | | LB | | 255 245 | 5/5/1991 | 25 28 | 7 | | | FA-'19 |
| | Jon | Bostic | LB | 6-1 | 245 251 | 5/5/1991 | 28 | 4 | Florida Fostern Kentusky | Wellington, Fla. | FA-'19 FA-'19 |
| | Noah Cole | Spence | LB | 6-2 | 251 | 7/30/1994 | 25 23 | 4 R | Eastern Kentucky | Harrisburg, Pa. New Smyrna Beach, Fla. | D5b-'19 |
| | Nick | Holcomb Sundberg | LB | 6-1 | 240 245 | 7/29/1987 | 23 32 | к 10 | North Carolina California | | FA-'10 |
| | | | | 6-1 | | | | | | Phoenix, Ariz. | |
| | Cassanova Ross | McKinzy | LB C | 6-3 6-4 | 252 315 | 11/17/1992 6/5/1995 | 26 24 | 2 R | Auburn | Birmingham, Ala. | UFA (TB)-'16 |
| | | Pierschbacher | OL | | | | | | Alabama | Cedar Falls, Iowa | D5a-'19 |
| | Tony Wes | Bergstrom Martin | | 6-5 | 310 | 8/6/1986 5/9/1996 | 33 23 | 8 R | Utah Indiana | Salt Lake City, Utah | FA-'17 D4b-'19 |
| | | | G | 6-3 | 315 | | 25 36 | | | West Milton, Ohio | |
| | Donald Chase | Penn Roullier | T C | 6-4 6-4 | 315 312 | 4/27/1983 8/23/1993 | 26 | 13 | Utah State | Los Angeles, Calif. | FA-'19 D6a-'17 |
| | | | | | | | | | Wyoming | Burnsville, Minn. | |
| | Geron | Christian Sr. | T G | 6-6 | 315 | 9/10/1996 | 23 27 | 2 | Louisville | Ocala, Fla. | D3-'18 D1-'15 |
| | Brandon | Scherff | | 6-5 | 315 | 12/26/1991 | | | Iowa | Denison, Iowa | |
| | Morgan | Moses | T T | 6-6 | 330 330 | 3/3/1991 4/25/1994 | 28 25 | 6 | Virginia | North Chesterfield, Va. | D3a-'14 |
| | Ereck | Flowers Sr. | | 6-6 | | | | 5 | Miami | Miami, Fla. | FA-'19 |
| | Jerome | Cunningham | TE | 6-4 | 254 | 5/25/1991 | 28 | 4 | Southern Conn State | Waterbury, Conn. | FA-'19 |
| | Vernon | Davis | TE | 6-3 | 248 | 1/31/1984 | 35 | 14 | Maryland | Washington, D.C. | UFA (DEN)-'1 |
| | Jordan | Reed | TE | 6-2 | 242 | 7/3/1990 | | 7 | Florida | New London, Conn. | D3-'13 |
| | Jeremy | Sprinkle | TE | 6-5 | 255 | 8/10/1994 | 25 | 3 | Arkansas | White Hall, Ark. | D5-'17 |
| | Montez | Sweat | LB | 6-6 | 262 | 9/4/1996 | 23 | R | Mississippi State | Stone Mountain, Ga. | D1b-'19 |
| | Ryan | Kerrigan | LB | 6-4 | 265 | 8/16/1988 | 31 | 9 | Purdue | Muncie, Ind. | D1-'11 |
| | Jonathan | Allen | DL | 6-3 | 300 | 1/16/1995 | 24 22 | 3 | Alabama | Ashburn, Va. | D1-'17 D1-'18 |
| | Daron | Payne | DL | 6-3 | 320 | 5/27/1997 | | | Alabama | Irondale, Ala. | |
| | Treyvon | Hester | DL | 6-2 6-3 | 304 | 9/21/1992 | 27 22 | 3 | Toledo | Pittsburgh, Pa. | FA-'19 |
| | Tim | Settle | DL | | 308 | 7/11/1997 | 22 | 2 | Virginia Tech | Manassas, Va. | D5-'18 D5-'16 |
| | Matt | Ioannidis | DL | 6-3 | 310 | 1/11/1994 | 25 | 4 | Temple | Flemington, N.J. | D5-16 |
| | CE SQUAD | CI | WD | () | 205 | 12/20/1002 | 25 | 2 | MC | Ge L M. | EA 110 |
| | Jehu | Chesson | WR | 6-2 | 205 | 12/29/1993 | 25 22 | 3 | Michigan | St. Louis, Mo. | FA-'18 |
| | Adonis | Alexander | CB | 6-3 | 205 | 11/7/1996 | | 2 | Virginia Tech | Charlotte, N.C. | SD6-'18 |
| | Jeremy | Reaves | S | 5-11 | 200 | 8/29/1996 | 23 | 1 | South Alabama | Pensacola, Fla. | FA-'18 |
| | Deion | Harris | CB | 6-3 | 205 | 12/18/1995 | 23 | R | North Dakota | Hibbing, Minn. | FA-'19 |
| | Craig | Reynolds | RB | 5-11 | 225 | 6/15/1996 | 23 | R | Kutztown | Willow Grove, Pa. | CFA-'19 |
| | Odom | Chris | LB | 6-4 | 262 | 9/16/1994 | 25 | 2 | Arkansas State | Arlington, Texas | FA-'19 |
| | Timon | Parris | T | 6-6 | 320 | 9/11/1995 | 24 | 1 | Stony Brook | Floral Park, N.Y. | CFA-'18 |
| | Drew | Belcher | TE | 6-3 | 250 | 4/18/1996 | 23 | R | Maine | Reading, Mass. | FA-'19 |
| | Cam | Sims | WR | 6-5 | 220 | 1/6/1996 | 23 | 2 | Alabama | Monroe, La. | CFA-'18 |
| | Ryan | Bee | DL | 6-7 | 280 | 11/12/1995 | 23 | R | Marshall | Ashland, Ohio | CFA-'19 |
| ERV | E/INJURED | | | | | | | | | | |
| | Josh | Woodrum | QB | 6-3 | 230 | 11/7/1992 | 26 | 1 | Liberty | Roanoke, Va. | FA-'19 |
| | Derrius | Guice | RB | 5-11 | 225 | 6/21/1997 | 22 | 2 | LSU | Baton Rouge, La. | D2-'18 |
| | Shaun | Wilson | RB | 5-9 | 185 | 12/2/1995 | 23 | 2 | Duke | Charlotte, N.C. | FA-'19 |
| | Greg | Stroman | CB | 6-0 | 182 | 3/8/1996 | 23 | 2 | Virginia Tech | Warrenton, Va. | D7b-'19 |
| | Dominique | Rodgers-Cromartie | CB | 6-2 | 205 | 4/7/1986 | 33 | 12 | Tennessee State | Bradenton, Fla. | FA-'19 |
| | Myles | Humphrey | LB | 6-3 | 238 | 9/7/1995 | 24 | 2 | Shepherd | Upper Marlboro, Md. | FA-'19 |
| | Reuben | Foster | LB | 6-1 | 235 | 4/4/1994 | 25 | 3 | Alabama | Auburn, Ala. | W (SF)-'18 |
| | Jordan | Brailford | LB | 6-3 | 252 | 10/9/1995 | 23 | R | Oklahoma State | Tulsa, Okla. | D7b-'19 |
| | Caleb | Brantley | DL | 6-3 6-2 | 305 | 9/2/1994 | 25 | 3 | Florida | Crescent City, Fla. | FA-'18 |
| | LLY UNABLE | | | | | | | | | .,, | - |
| | Alex | Smith | QB | 6-4 | 215 | 5/7/1984 | 35 | 15 | Utah | La Mesa, Calif. | T (KC)-'18 |
| 'SIC/ | Danny | Johnson | CB | 5-9 | 190 | 11/17/1995 | 23 | 2 | Southern | Jackson, La. | CFA-'18 |
| | | | CD | 5*7 | 170 | 11/1//1773 | 43 | 4 | Southern | savaon, Lu. | CI II-10 |
| | | | | | | | | | | | |
| -FO | OTBALL INJU | | | | | | | | | | |
| -FO | | Love | RB | 5-9 | 205 | 7/8/1997 | 22 | R | Stanford | Wake Forest, N.C. | D4a-'19 |

Key: UFA - unrestricted free agent | FA - free agent | CFA - college free agent | T - trade | W - waivers | D - draft | SD - supplemental draft | PS - signed from practice squad

Head Coach: Jay Gruden

Assistant Coache: Bill Callahan (Assistant Head Coach/Offensive Line), Nate Kaczor (Special Teams Coordinator), Greg Manusky (Defensive Coordinator), Kevin O'Connell (Offensive Coordinator), Brian Angelichio (Tight Ends), Chad Englehart (Strength & Conditioning), Matt Cavanaugh (Senior Offensive Assistant), Chad Grimm (Outside Linebackers), Ike Hilliard (Wide Receivers), Ray Horton (Defensive Backs), Kyshoen Jarrett (Defensive Quality Control), Randy Jordan (Running Backs), Paul Kelly (Director of Football Operations), Kavan Latham (Asst. Strength & Conditioning), Cannon Matthews (Defensive Quality Control), Ret Musey (Asst. Strength & Conditioning), Natt Cavanaugh (Senior Offensive Line), Pin Rattay (Quarterbacks), James Rowe (Asst. Defensive Backs), Rob Ryan (Inside Linebackers), Jake Sankal (Asst. Strength & Conditioning/Nutritionist), Jim Tomsula (Defensive Line)



2019 WASHINGTON REDSKINS ROSTER (POSITIONAL)

as of October 1, 2019

| $ \begin{array}{c c c c c c c c c c c c c c c c c c c $ | NO. | FIRST | LAST | POS | HT | WT | D.O.B. | AGE | EXP | COLLEGE | HS HOMETOWN | HOW ACQ. |
|--|-----|------------|----------------|------|------|-----|------------|------|-------|---------------------|----------------------|---------------|
| 7 Dwayne Haskin Jr. QB 6-4 230 5/3/197 22 R Ohio State Potomac, ML D1a-'19 12 Colt McCoy QB 6-1 215 217/1978 31 7 Boordmond, Texas UFA (SF)-14 25 Chris Thompson RB 5-8 195 10201390 28 6 Florida State Madison, Flan, D5a-'13 26 Adrian Peterson RB 5-10 208 J1201394 25 4 Work Vignin Wilnington, Del. FA-'18 71 Terry McLaurin WR 6-0 100 915 Steven Sins f WR 5-10 190 33/11997 22 R Kainsas Houston Terry McLaurin WR 6-3 210 91/1997 24 Socard Satu Mcare Robins, Ga. CFA-'19 71< Terry McLaurin WR 6-3 210 91/1997 24 Socard Satu | 10. | | -/0124 | 1.05 | | | | | | | | |
| 8 Case ² Keenum OB 6-1 212 217/198 31 7 Houston Browsword, Feas UDEN/192 12 Cotis McCay OB 6-1 212 95/1940 33 10 Treass Final State Madison, Fin. D5/13 26 Adrian Peterson RB 6-1 220 32/1985 34 13 Oklahom Palestine, Texas FA-18 7 Houston Final Pale Reversol Gardena, Calif. UFA (SEA) 13 Kelvin Harmon WR 6-0 210 91/9199 22 R Neth Carolina State Palanyan, A.J. D6-19 15 Steven Davis WR 6-3 210 91/91995 24 R Othe State Halanyan, A.J. D6-19 17 Terry McLaurin WR 6-3 210 91/91995 24 R Othe State Halanyan Mastate Carbis, La Charlis Charlis, La | 7 | Dwayne | Haskins Jr. | QB | 6-4 | 230 | | | | | Potomac, Md. | D1a-'19 |
| 12 Colt McCoy QB 6-1 212 9/51986 31 10 Texas UFA (SF)-14 25 Chris Tompson RB 5-8 195 10/20190 28 6 Foriah State Madison, Fin. NS 34 Wendell Smallwood RB 5-10 208 11/201994 25 4 West Virginia Madison, Fin. NR 6-0 100 Palesine, Texas FA-19 10 Paul Richardson, Fr. WR 6-0 100 190 51909 28 A Cohrado Gardema, Calif. UFA (SF)-14 15 Stevern Sims Jr. WR 5-10 100 3/3/1997 22 R Konta Madison, Fin. N.5 0-19 11/1995 24 Sourgia State Madison, Fin. N.5 0-19 11/199 24 Sourgia State Wanterbury, Com. FA-19 18 Terry Qinin WR 5-10 29/07 Foriad Name Fobins, Ga. <td></td> <td>-</td> <td></td> | | - | | | | | | | | | | |
| 15 Chris Mompson RB 5.8 195 10 200 6 Florid State Mathema (Lamber) Description 34 Wendell Smallwood RB 5.10 200 1/20/1994 25 4 Westrignian | 12 | Colt | McCoy | QB | 6-1 | | 9/5/1986 | 33 | 10 | Texas | Tuscola, Texas | UFA (SF)-'14 |
| 26 Adrian Peterson RB 6-1 20. 3/2/1985 3 1 Okahoma Pacta (Factor) FA-19 34 Workell Smallwood RB 5-10 08 1/2/1996 25 4 West Virginia Gardem, Calif. UFA (SEA) 13 Kelvin Harmon WR 6-2 15 1/2/1996 24 R North Canolina Suce Palmyr, N.J. D6-19 15 Sircen Sirma WR 6-0 200 1/2/1995 24 R North Canolina Suce Palmyr, N.J. D6-19 18 Tery Quinn WR 6-0 200 1/2/1995 24 R Ohio Suce Indiana Suce Namer, Colin. Namer Colins, Ga FA-19 19 Robert Davis TE 6-3 24 7/3/190 29 7 Florida Water Robins, Ga FA-19 16 Jordan Red TE 6-2 255 S S <td< td=""><td></td><td></td><td></td><td>-</td><td></td><td></td><td>RUNNING</td><td>BACI</td><td>KS (3</td><td>9</td><td></td><td></td></td<> | | | | - | | | RUNNING | BACI | KS (3 | 9 | | |
| 14 Wendell Snallwood RB 5-10 20.0 1/201994 25 4 West priming Winnington, Dell. FA-19 10 Paul Richardson Jr. WR 6-0 180 4/131992 27 6 Colerado Gardano, Calif. UFA (SFA) 15 Steven Sins Jr WR 5-10 190 3/311997 22 R Kansas Houns, Casas CFA-19 17 Tery Quinn WR 6-0 210 1/211995 34 3 Gorgin State Houns, Crass CFA-19 18 Tery Quinn WR 6-0 210 1/211995 24 A Southern Conn State Waterbury, Conn. FA-19 8 Terron Davis TE 6-2 244 7/31990 27 Florida New London, Conn D3-13 Natificton, Davis | 25 | Chris | Thompson | RB | 5-8 | 195 | 10/20/1990 | 28 | 6 | Florida State | Madison, Fla. | D5a-'13 |
| WIDE RECEIVERS (6) WIG Vertices (6) With eventices (6) 13 Rehardson Jr. WR 6-2 215 12/15/1996 22 R North Carolina State Palaryn, N.J. D6-19 15 Steven Sims Jr WR 6-0 200 9/15/1995 23 R North Carolina State Indiana Diff. D5-19 18 Trey Quian WR 6-0 200 12/1995 23 SMU Lake Charles, La D7k-18 19 Robert Davis WR 6-3 24 25/1991 28 4 Souther Constate Warner Robins, Ga FA-19 84 Jacrone Davis TE 6-2 25 7/19/199 23 A Southard S | | | | | | | 3/21/1985 | | | | Palestine, Texas | |
| 10 Paul Relaradson Jr. WR 6-0 10 4/13/1992 27 6 Colorado Gamma Lange 15 Steven Sims Jr. WR 5-10 190 3/3/1/1997 22 R North Carolina State Palmyra, N.J. D6-19 17 Terry McLaurin WR 6-0 210 9/15/195 23 R Ansass Holisanpolis, Ind. D3-19 18 Trey Quinn WR 6-0 210 9/17/195 23 Gamma State Marange Ansass Varone Robins, Ga. A-19 8 Vernon Davis TE 6-3 248 1/3/194 35 14 Marange Ansass Waterbary, Con. FA-19 8 Vernon Davis TE 6-3 248 1/3/199 29 7 Florida Waterbary, Con. FA-19 6 Jordan Recd TE 6-3 315 S/10/194 25 Arbanss Waterbary, Con. FA-1 | 34 | Wendell | Smallwood | RB | 5-10 | 208 | | | | ç | Wilmington, Del. | FA-'19 |
| 13 Kelvin Harmon WR 6-2 21 12/15/1996 22 R North Carolina State Planuson, Ercas CFA-19 15 Steven Sims Jr WR 6-0 200 9/15/1995 23 S Mutuapolis, Ind. D3-19 18 Trey Quinn WR 6-0 200 12/7/1995 23 S Souther Lak Charlas, La D7-178 19 Robert Davis WR 6-3 210 4/2/1995 24 3 Georgia State Warner Robins, Ga. FA-19 8 Jerome Curningham TE 6-4 242 7/1990 27 Florida Nate Margino, DC. FA-19 8 Jeremy Sprinkle TE 6-5 310 8/01/980 23 R Alabanna Coetal, FA-19 64 Ross Pierschbacher C 6-4 315 5/9196 23 R Indina Wart Malon, Oho D4-17 7 | | | | | | | | | | | | |
| 15 Skven Skven Skven Skven Skven Frage CFA-19 17 Tery McLaurin WR 6.0 210 915/195 24 R Chansas Indiamapolis, LD D71-19 18 Rebert Davis WR 6.3 210 4/2/195 24 Southern Lake Charlss, La D71-18 83 Jerome Canningham TE 6.4 244 1/11/194 35 Hamre Robins, Ga. FA-19 85 Vernon Davis TE 6.4 244 1/3/194 35 A Massas Waterbury, Conn. FA-19 85 Vernon Davis TE 6.4 244 7/3/190 29 7 Florida Neachingham FA-19 87 Jaremy Sprinkle TE 6.4 315 6/5/195 24 A Alabarna Celar Falls, lowa D5'19 76 Morga Regrestrom OL 6.5 <t< td=""><td></td><td></td><td></td><td></td><td></td><td></td><td></td><td></td><td></td><td></td><td></td><td></td></t<> | | | | | | | | | | | | |
| 17 Terry McLaurin WR 6-0 210 9/15/195 24 R Ohio State Indiangolis, Ind. D3-19 18 Terry Quinn WR 6-0 200 2/7/195 23 2 SMU Lake Charles, La D7-18 19 Robert Davis WR 6-3 210 4/2/1995 24 3 Gozigu State Warner Robins, Ga. FA-19 8 Jerome Cunningham TE 6-4 242 7/190 27 Fiordal Net lendon, Conn. D5-17 64 Jordan Red TE 6-5 255 S/10/1994 25 3 Arkansas Wite Hall, Ark. D5-17 64 Ross Perschbacher C 6-4 315 6/1975 24 R Alabarna Ceala, Fia. D3-18 72 Donald Pern T 6-6 310 3/1793 26 3 Wyorning Burnin, Ina. D4-17 7 Geron <td></td> | | | | | | | | | | | | |
| 18 Trey Ouinn WR 6-6 200 127/1995 2.3 2 SMU Lake Charles, La. D7b-18 19 Robert Davis WR 6-3 210 42/1995 2.4 3 Georgin State Warer Robins, Ga. FA-19 85 Veronn Davis TE 6-4 254 525/1991 28 4 Southern Conn State Waterbury, Corn. FA-19 86 Jordan Reed TE 6-5 255 K10/1094 25 3 Arkansas White Hall, Ark. D5-19 66 Tony Bergstrom OL 6-5 310 8/61/98 3 8 Utah Satt Lake City, Utah FA-17 7 Genon Chursian Sr. T 6-6 315 5/9196 23 2 Louisville Ocala, Fia. D4-19 7 Berandon Scherff G 6-5 315 9/101996 23 2 Louisville Ocala, Fia. | | | | | | | | | | | | |
| 19 Robert Davis WR 6-3 210 4/2/1995 24 3 Georgia State Warner Robins, Ga. FA-19 83 Jerome Cunningham TE 6-4 254 5/25/1991 28 4 Southern Conn State Waterbury, Conn. FA-19 85 Vernon Davis TE 6-2 242 7/3/1990 29 7 Fordia New London, Conn. D3-13 87 Jeremy Sprinkle TE 6-5 248 R/3/1980 28 4 R Adabama Cedar Falls, Lova D5-17 64 Ross Pierschbacher C 6-4 315 S/9/1996 23 R Indiana Sut Lak Scity, Uah FA-17 FA-17 Face Also Advirus D5-17 Dorald Pean T 6-6 315 9/10/1996 23 R Indiana Les Angelse, Calit. FA-19 FA-19 73 Chase Roullier C 6-4 312 R/21904 25 | | | | | | | | | | | | |
| THETHENDE (4) THE VOID 10 String Counting Count in the Count State String Count State String Count State String Count State String Count String Co | | 2 | • | | | | | | | | | |
| 83 Jerome Cumningham TE 6-3 24 5/21091 28 4 Southern Conn State Watchbury, Conn. FA-19 84 Jordan Reed TE 6-3 248 13/1/984 35 14 Maryland Washington, D.C. UFA (DEN)- 0.5-11 87 Jeremy Sprinkle TE 6-5 255 8/10/1994 25 3 Arkansas White Hall, Ark. DS-17 64 Ross Pierschbacher C 6-4 315 6/5/1995 24 R Alabama Cedar Falls, lowa DS-19 65 TOM DEFENSTE LINEMENT Alabama Codar Falls, lowa DS-19 70 Wes Martin G 6-3 315 12/16/1991 23 R Indina West Milton, Ohio D4-19 73 Geron Christian Sr. T 6-6 33 3/3/1991 28 6 Viginia North Chesterfield, Va. D3-14 76 Morga | 19 | Kobert | Davis | WK | 0-5 | 210 | | | | Georgia State | wanter Koonis, Ga. | IA-19 |
| 85 Vernon Davis TE 6-3 248 1/3/1984 55 14 Maryland Washington, D.C. UTR (DEN). 86 Jordan Reed TE 6-2 242 7/3/1990 29 7 Florida New London, Com. D3-13 87 Jeremy Sprinkle TE 6-5 255 8/10/1994 25 3 Arkansas White Hall, Ark. D5-17 66 Tony Bergstrom OL 6-5 310 8/01/986 3 8 Unthan West Miton, Oho D4-19 70 Wes Martin G 6-3 315 4/27/1983 36 13 Utahan West Miton, Oho D4o-19 71 Geron Christan Sr. T 6-6 315 1/2/2/1991 27 5 Iowa D1-15 Oho-17 D6a-17 74 Geron Christan Sr. T 6-6 315 1/2/2/1994 25 S Marin Marin, Pia. Da-17 D4o Daordan Neth.Chestrefield, V.A. D1-15 D3-16 | 83 | Ierome | Cunningham | TE | 6-4 | 254 | | | | Southern Conn State | Waterbury Conn | FA-'19 |
| 86 Jordan Reed TE 6-2 242 7/3/190 29 7 Florida New London, Conn. D3-13 87 Jeremy Sprinkle TE 6-5 25 S 3 Arkanasa White Hall, Ark. D5-17 64 Ross Pierschbacher C 6-4 315 6/5/1995 24 R Alabama Cedar Falls, lowa D5-19 66 Tory Bergstrom OL 6-5 310 S(1946) 3 8 Utah Saltalec City, Utah D4-19 72 Donald Penn T 6-4 312 \$2/271933 26 3 Worming Burswille, Minn. D6-17 73 Geron Christian Sr. T 6-6 315 9/10/1996 23 2 Louisville Ocala, Fla. D3-114 75 Brandon Seleerr T 6-6 330 12/216/91 28 5 Minni Mintessati, EA-19 | | | ç | | | | | | | | | |
| 87 Jeremy Sprinkle TE 6.5 255 8/10/1994 2.5 3 Arkansas White Hall, Ark. D5-17 64 Ross Pierschbacher C 6.4 310 8/67/1982 24 R Alabama Cedar Fails, lowa D5-19 66 Tony Bergstrom OL 6.5 315 5/9/196 23 8 Iudian West Mitton, Oho D4b-19 72 Donald Penn T 6.4 315 4/27/1983 3.6 13 Undisan West Mitton, Oho D6a-17 73 Chase Roullen C 6.4 315 9/10/1996 23 2 Louisville Ocala, Fla. D3-18 74 Geron Christian Sr. T 6.4 315 9/2/2/19/199 23 5 Jourisville Minn D6a-17 75 Brandon Steefter T 6.4 315 2/2/19/19 23 4 Jourisville Maint, Fla. D3-17 76 Moran Allen D1 6.3 <th< td=""><td></td><td></td><td></td><td></td><td></td><td></td><td></td><td></td><td></td><td></td><td></td><td></td></th<> | | | | | | | | | | | | |
| 64 Ross Pierschacher C 64 315 65/1995 24 R Alabama Cedar Falls, Iowa D5/19 66 Tony Bergstrom OL 6-5 310 8/6/1986 23 R Alabama Cedar Falls, Iowa D5/19 67 Wes Martin G 6-5 315 5/9/19/96 23 R Indiana West Milton, Ohio D4b-19 72 Donald Penm T 6-6 315 9/0/19/96 23 21.01% State Los Angeles, Calif. FA-19 73 Greon Christim Sr. T 6-6 315 12/26/1991 27 5 Iowa Denison, Iowa D1-15 76 Morgan Moses T 6-6 330 3/3/1991 28 6 Virginia North Chesterfield, Va. D3a-14 76 Morgan Moses T 6-6 330 7/21/197 22 Niginia North Chesterfield, Va. D3a-14 <td></td> | | | | | | | | | | | | |
| 66 Tony Bergstrom OL 6-5 310 8/k/1986 33 8 Utah Salt Lake City, Utah FA-17 67 Wes Martin G 6-3 315 5/9/1996 23 R Indiana West Milton, Ohio D4b-119 72 Donald Penn T 6-4 315 4/2/11983 36 13 Utah State Los Angeles, Calif. FA-19 73 Chase Roullier C 6-4 312 8/23/1990 23 2 Louisville Ocala, Fla. D3:18 74 Geron Christian Sr. T 6-6 300 3/21991 25 5 Miani Marain, Fla. FA-19 76 Morgan Moses T 6-6 300 1/217917 22 2 Alabarna Asburn, Va. D1-17 76 Morgan Moses DL 6-3 302 5/271997 22 2 Alabarna Portopale, Ala. < | | , | 1 | | | | | LINE | ME | v (9) | | |
| 67 Wes Martin G 6-3 315 59/1996 23 R Indiana West Milton, Ohio D4b-19 72 Donald Penn T 6-4 315 427/1983 36 13 Uah State Los Angeles, Calif. FA-19 73 Chase Roullier C 6-4 315 91/01996 23 2 Louisville Ocala, Fla. D3-18 74 Geron Christian Sr. T 6-6 315 91/01996 23 2 Louisville Ocala, Fla. D3-14 75 Brandon Scherff G 6-5 315 12/261991 27 5 Iowa D1-17 76 Morgan Moses T 6-6 330 30/11/161995 24 3 Alabama Asburn, Va. D1-17 70 Darnhan Allen DL 6-3 308 7/11/1997 22 2 Virgini Tech Maassas, Va. D5-16 7 Tim Settle DL 6-3 308 7/11/1997 22 </td <td>64</td> <td>Ross</td> <td>Pierschbacher</td> <td>С</td> <td>6-4</td> <td>315</td> <td>6/5/1995</td> <td>24</td> <td>R</td> <td>Alabama</td> <td>Cedar Falls, Iowa</td> <td>D5-'19</td> | 64 | Ross | Pierschbacher | С | 6-4 | 315 | 6/5/1995 | 24 | R | Alabama | Cedar Falls, Iowa | D5-'19 |
| 72 Donald Penn T 6-4 315 4/27/1983 36 13 Utah State Los Angeles, Calif. FA-19 73 Chase Roullier C 6-4 312 8/23/1993 26 3 Wyoming Burnsville, Minn. D6a-17 74 Geron Christian Sr. T 6-6 315 9/10/1996 23 2 Louisville Dcala, Fla. D3:18 75 Brandon Scherff G 6-5 315 12/26/1991 27 5 Iowa Denison, Iowa D1-15 76 Morgan Moses T 6-6 330 4/25/1994 25 5 Miami Miami, Fla. FA-19 DEEFENSIVE LINEMEN DEFENSIVE LINEMEN 93 Jonathan Allen DL 6-3 300 1/16/199 22 2 Alabama Asburn, Va. D1-17 94 Daron Payne DL 6-3 300 1/11/1994 25 4 Temple Flemington, NJ. D5:18 <t< td=""><td>66</td><td>Tony</td><td>Bergstrom</td><td>OL</td><td>6-5</td><td>310</td><td>8/6/1986</td><td>33</td><td>8</td><td>Utah</td><td>Salt Lake City, Utah</td><td>FA-'17</td></t<> | 66 | Tony | Bergstrom | OL | 6-5 | 310 | 8/6/1986 | 33 | 8 | Utah | Salt Lake City, Utah | FA-'17 |
| 73 Chase Roullier C 6-4 312 8/23/1993 2.6 3 Wyoming Burnsville, Minn. D6a'17 74 Geron Christian Sr. T 6-6 315 9/10/1991 27 5 Iowal Denison, Iowa D1'15 75 Brandon Scherff 6 6.5 315 12/26/191 27 5 Iowal Denison, Iowa D1'15 76 Morgan Moses T 6-6 30 4/25/1991 27 5 Iowal Miami, Fla. FA'19 77 Ereck Flowers Sr. T 6-6 300 1/16/1995 24 3 Albarma Ashburn, Va. D1'17 74 Daron Payne DL 6-3 302 5/27/1997 22 2 Alabarma Irondale, Ala D1'17 74 Darnin Settle DL 6-3 308 711/1997 22 2 Vignini Tech Manasas, Va. D5'16 7 Time Settle DL 6-3 308 711/1 | 67 | Wes | Martin | G | 6-3 | 315 | 5/9/1996 | | R | Indiana | West Milton, Ohio | D4b-'19 |
| 74 Geron Christian Sr. T 6-6 315 9/10/1996 23 2 Louisville Ocala, Fla. D3-18 75 Brandon Scherff G 6-5 315 12/26/1991 28 6 Virginia North Chesterfield, Van D1-15 76 Morgan Moses T 6-6 30 4/25/1994 25 5 Miami, Pla. D3-14 77 Ereck Flowers Sr. T 6-6 30 4/25/1994 25 5 Miami, Mami, Pla. D1-17 94 Daron Payne DL 6-3 300 1/16/1995 24 3 Alabarna Ashburn, Va. D1-17 96 Treyon Hester DL 6-3 308 7/11/1992 27 3 Toldeon Pittsburgh, Pa. FA-19 97 Tim Settle DL 6-3 308 7/11/1992 25 3 Louisville Valdosta, Ga. D7-17 98 Matt Ioannidis DL 6-2 250 1/11/1994 25 | | Donald | Penn | | | 315 | 4/27/1983 | 36 | 13 | Utah State | Los Angeles, Calif. | FA-'19 |
| 75 Brandon Scherff G 6-6 315 12/26/1991 27 5 Iowa Denison, Iowa D1-15 76 Morgan Moses T 6-6 330 3/3/1991 28 6 Virginia North Chesterfield, Va. D3a-14 77 Ereck Flowers Sr. T 6-6 330 3/3/1991 28 6 Virginia Miami, Fla. FA-19 93 Jonathan Allen DL 6-3 300 1/16/1995 24 3 Alabama Ashburn, Va. D1-17 94 Daron Payne DL 6-3 300 7/1/1997 22 2 Alabama Ashburn, Va. D1-17 96 Tim Settle DL 6-3 308 7/11/1997 22 2 Virginia ech Manassas, Va. D5-18 97 Tim Settle DL 6-3 308 7/11/1994 25 4 Temple Flemington, NJ. D5-16 0 Josh Harvey-Clemons LB 6-4 245 < | | | | | | | | | | | | |
| 76 Morgan Moses T 6-6 330 3/3/1991 28 6 Virginia North Chesterfield, Va. D3a-14 77 Ereck Flowers Sr. T 6-6 330 4/25/1994 25 5 Miami, Ha. Flowers Sr. 93 Jonathan Allen DL 6-3 300 1/16/1995 24 3 Alabama Asbburn, Va. D1-17 94 Daron Payne DL 6-3 300 1/16/1995 24 3 Alabama Arbburn, Va. D1-17 96 Treyon Hester DL 6-3 308 7/11/1997 22 2 Virginia Tech Manassas, Va. D5-18 97 Tim Settle DL 6-3 308 7/11/1997 22 2 Virginia Monassas, Va. D5-18 98 Matt Ioannidis DL 6-3 210 1/11/194 24 3 Boise State Pent Nalley, Calif. FA-19< | | | | | | | | | | | | |
| 77 Ereck Flowers Sr. T 6-6 330 4/25/1994 25 5 Miami Miami, Fla. FA-19 93 Jonathan Allen DL 6-3 300 1/16/1995 24 3 Alabama Ashburn, Va. D1-17 94 Daron Payne DL 6-3 300 1/16/1995 24 3 Alabama Irondale, Ala. D1-17 94 Daron Payne DL 6-3 308 7/11/1997 22 2 Virginia Tech Manassas, Va. D5-18 97 Tim Settle DL 6-3 310 1/11/1994 25 4 Temple Flemington, N.J. D5-16 0 Josh Harvey-Clemons LB 6-4 245 220/1994 24 3 Boies State Penn Valley, Calif. FA-19 51 Shaun Dion Hamilton LB 6-1 245 5/1919 28 7 Florida Wellington, Fla. <td></td> | | | | | | | | | | | | |
| DEFENSIVE LINEMEN (5) 93 Jonathan Allen DL 6-3 300 1/16/1995 24 3 Albarma Ashburn, Va. D1-17 94 Daron Payne DL 6-3 300 5/27/1997 22 2 Alabarna Irondale, Ala. D1-17 96 Treyvon Hester DL 6-3 300 5/27/1997 22 2 Alabarna Irondale, Ala. D1-17 97 Tim Settle DL 6-3 308 7/11/1997 22 2 Virginia Tech Manassas, Va. D5-18 98 Matt Ioannidis DL 6-3 310 1/1/1997 22 2 Virginia Tech Manassas, Va. D5-18 98 Matt Ioannidis DL 6-3 310 1/1/1997 24 2 Alabarna Montgomery, Ala. D6-18 50 Tanner Vallejo LB 6-2 255 8/12/1994 25 | | | | | | | | | | | | |
| 93 Jonathan Allen DL 6-3 300 1/16/1995 24 3 Ålabama Ashburn, Va. D1-17 94 Daron Payne DL 6-3 320 5/27/1997 22 2 Alabama Irondale, Ala. D1-18 96 Treyvon Hester DL 6-3 308 7/11/1997 22 2 Virginia Tech Manassas, Va. D5-18 97 Tim Settle DL 6-3 308 7/11/1997 22 2 Virginia Tech Manassas, Va. D5-18 98 Matt Ioannidis DL 6-3 300 1/11/1994 25 4 Temple Flemington, NJ. D5-16 17 Jonsh Harvey-Clemons LB 6-1 230 12/16/1994 24 3 Boise State Penn Valley, Calif. FA-19 51 Shau Dion Hamilton LB 6-1 245 5/19191 28 7 Florida Wellington, Fla. FA-19 52 Roah Spence LB 6-2 | 77 | Ereck | Flowers Sr. | Т | 6-6 | | | | | | Miami, Fla. | FA-'19 |
| 94 Daron Payne DL 6-3 320 5/27/1997 22 2 Alabama Irondale, Ala. D1-18 96 Treyvon Hester DL 6-2 304 9/21/1992 27 3 Toldeo Pittsburgh, Pa. FA-19 97 Tim Settle DL 6-3 308 7/11/1997 22 2 Virginia Tech Manassas, Va. D5-18 98 Matt Ioannidis DL 6-3 310 1/11/1994 25 4 Temple Flemington, N.J. D5-16 97 Tanner Vallejo LB 6-4 245 2/20/1994 24 3 Boise State Penn Valley, Calif. FA-19 51 Shaun Dion Hamilton LB 6-2 255 8/12/1994 25 4 Alabama Daphne, Ala. D2-17 53 Jon Bostic LB 6-1 245 5/5/1991 Sa Alabama Montisyma, Ala. D5/-1 | 02 | Townshim | A 11 | DI | 62 | | | | | | A -h-h V | D1 /17 |
| 96 Treyvon Hester DL 6-2 304 9/21/1992 27 3 Toldeo Pittsburgh, Pa. FA-'19 97 Tim Settle DL 6-3 308 7/11/1997 22 2 Virginia Tech Manassas, Va. D5-'18 98 Matt Ioannidis DL 6-3 310 1/11/1994 25 3 Louisville Valdosta, Ga. D7a-'17 90 Josh Harvey-Clemons LB 6-4 245 2/20/1994 25 3 Louisville Valdosta, Ga. D7a-'17 50 Tanner Vallejo LB 6-1 230 12/16/1994 25 3 Alabama Dapme, Ala. D2-'17 51 Shau Dion Baseice LB 6-2 255 8/12/1994 25 3 Alabama Dapme, Ala. D2-'17 53 Jon Bostic LB 6-2 251 1/8/194 25 3 Alabama Dapme, Ala. <td></td> | | | | | | | | | | | | |
| 97 Tim Settle DL 6-3 308 7/11/1997 22 2 Virginia Tech Manassas, Va. D5-18 98 Matt Ioannidis DL 6-3 300 7/11/1994 25 4 Temple Flemington, N.J. D5-16 40 Josh Harvey-Clemons LB 6-4 245 2/20/1994 25 3 Louisville Valdosta, Ga. D7a'17 50 Tanner Vallejo LB 6-1 230 12/16/1994 24 3 Boise State Penn Valley, Calif. FA-19 51 Shaun Dion Hamilton LB 6-2 255 S /12/1994 25 3 Alabama Daphne, Ala. D2-17 53 Jon Bostic LB 6-1 245 5/5/1991 28 7 Florida Wellington, Fla. FA-19 54 Noah Spence LB 6-1 240 7/30/1996 23 R North Carolina | | | | | | | | | | | | |
| 98 Matt Ioannidis DL 6-3 310 1/11/1994 25 4 Temple Flemington, N.J. D5-16 40 Josh Harvey-Clemons LB 6-4 245 2/20/1994 25 3 Louisville Valdosta, Ga. D7a-'17 50 Tanner Vallejo LB 6-1 230 1/21/6/1994 24 3 Boise State Penn Valley, Calif. FA-'19 51 Shaun Dion Hamilton LB 6-2 255 8/12/1994 25 3 Alabama Daphne, Ala. D2-'17 53 Jon Bostic LB 6-2 251 1/8/199 25 4 Eastern Kentucky Harrisburg, Pa. FA-'19 54 Noah Spence LB 6-2 251 1/17/192 26 2 Auburn Birmingham, Ala. UFA (TB)-'10 55 Cole Holcomb LB 6-2 252 1/17/192 26 Auburn Birmingham, A | | - | | | | | | | | | U, | |
| HINEBACKERS (10) Valdosta, Ga. D7 40 Josh Harvey-Clemons LB 6.4 245 2/20/1994 25 3 Louisville Valdosta, Ga. D7a-17 50 Tanner Vallejo LB 6.1 230 12/16/1994 24 3 Boise State Penn Valley, Calif. FA-19 51 Shaun Dion Hamilton LB 6.0 235 9/11/1995 24 2 Alabama Montgomery, Ala. D6-18 52 Ryan Anderson LB 6.1 245 5/5/1991 28 7 Florida Wellington, Fla. FA-19 53 Jon Bostic LB 6.2 251 1/17/1992 26 2 Auburn Birmingham, Ala. UFA (TB)-10 55 Cole Holcomb LB 6.2 251 1/1/1/1992 26 2 Auburn Birmingham, Ala. UFA (TB)-10 90 Montez Sweat LB 6.4 2 | | | | | | | | | | | | |
| 50 Tanner Vallejo LB 6-1 230 12/16/1994 24 3 Boise State Penn Valley, Calif. FA-19 51 Shaun Dion Hamilton LB 6-0 235 9/11/1995 24 2 Alabama Montgomery, Ala. D6-18 52 Ryan Anderson LB 6-1 245 5/1911 28 7 Florida Wellington, Fla. D2-17 53 Jon Bostic LB 6-1 245 5/1991 28 7 Florida Wellington, Fla. FA-19 54 Noah Spence LB 6-2 251 1/8/1994 25 4 Eastern Kentucky Harrisburg, Pa. FA-19 55 Cole Holcomb LB 6-3 252 1/17/1992 26 2 Auburn Birmingham, Ala. UFA (TB)-11 90 Montez Sweat LB 6-6 262 9/4/1996 23 R Mississippi State Stone Mountain, Ga. D1b-19 91 Ryan Kerrigan LB < | ,,, | | Iouiiiiuio | 55 | 0.5 | 510 | | | | | i ioningion, i ioi | 55 10 |
| 50 Tanner Vallejo LB 6-1 230 12/16/1994 24 3 Boise State Penn Valley, Calif. FA-19 51 Shaun Dion Hamilton LB 6-0 235 9/11/1995 24 2 Alabama Montgomery, Ala. D6-18 52 Ryan Anderson LB 6-1 245 5/12/1994 25 3 Alabama Daphne, Ala. D2-17 53 Jon Bostic LB 6-1 245 5/5/1991 28 7 Florida Wellington, Fla. FA-19 54 Noah Spence LB 6-2 251 1/8/1994 25 4 Eastern Kentucky Harrisburg, Pa. FA-19 55 Cole Holcomb LB 6-1 240 7/30/1996 23 R Noth Carolina New Smyrna Beach, Fla. D5b-19 58 Cassanova McKinzy LB 6-6 262 9/4/1996 23 R Mississippi State Stone Mountain, Ga. D1b-19 91 Ryan Kerrigan L | 40 | Josh | Harvey-Clemons | LB | 6-4 | 245 | | | | | Valdosta, Ga. | D7a-'17 |
| 52 Ryan Anderson LB 6-2 255 8/12/1994 25 3 Alabama Daphe, Ala. D2-'17 53 Jon Bostic LB 6-1 245 5/5/1991 28 7 Florida Wellington, Fla. FA-'19 54 Noah Spence LB 6-2 251 1/8/1994 25 4 Eastern Kentucky Harrisburg, Pa. FA-'19 55 Cole Holcomb LB 6-1 240 7/30/1996 23 R North Carolina New Sinyma Beach, Fla. D5b-'19 56 Cole Holcomb LB 6-3 252 1/1/7/1992 26 2 Auburn Birmingham, Ala. UFA (TB)-'19 90 Montez Sweat LB 6-6 262 9/4/1996 23 R Mosticssippi State Stone Mountain, Ga. D1b-'19 91 Ryan Kerrigan LB 6-6 203 2/22/192 7 5 Alabama | 50 | Tanner | Vallejo | LB | 6-1 | 230 | 12/16/1994 | 24 | 3 | Boise State | Penn Valley, Calif. | FA-'19 |
| 53 Jon Bostic LB 6-1 245 5/5/1991 28 7 Florida Wellington, Fla. FA-19 54 Noah Spence LB 6-2 251 1/8/1994 25 4 Eastern Kentucky Harrisburg, Pa. FA-19 55 Cole Holcomb LB 6-1 240 7/30/1996 23 R North Carolina New Smyraa Beach, Fla. D5h-19 58 Cassanova McKinzy LB 6-3 252 11/17/1992 26 2 Auburn Birmingham, Ala. UFA (TB)-10 90 Montez Sweat LB 6-6 262 9/4/1996 23 R Mississippi State Stone Mountain, Ga. D1b-19 91 Ryan Kerrigan LB 6-6 262 9/4/1996 25 5 Alabama New Orleans, La. FA-19 20 Landon Collins S 6-0 203 2/22/1992 27 5 Florida <td>51</td> <td>Shaun Dion</td> <td>Hamilton</td> <td>LB</td> <td>6-0</td> <td>235</td> <td>9/11/1995</td> <td>24</td> <td>2</td> <td>Alabama</td> <td>Montgomery, Ala.</td> <td>D6-'18</td> | 51 | Shaun Dion | Hamilton | LB | 6-0 | 235 | 9/11/1995 | 24 | 2 | Alabama | Montgomery, Ala. | D6-'18 |
| 54 Noah Spence LB 6-2 251 1/8/1994 25 4 Eastern Kentucky Harrisburg, Pa. FA-'19 55 Cole Holcomb LB 6-1 240 7/30/1996 23 R North Carolina New Smyrna Beach, Fla. D5b-'19 58 Cassanova McKinzy LB 6-3 252 11/17/1992 26 2 Auburn Birmingham, Ala. UFA (TB)-'19 90 Montez Sweat LB 6-6 262 9/4/1996 23 R Mississippi State Stone Mountain, Ga. D1b-'19 91 Ryan Kerrigan LB 6-4 265 8/16/1988 31 9 Purdue Muncie, Ind. D1-'11 DEFENSIVE BACKS (10) 20 Landon Collins S 6-0 203 2/22/1992 27 5 Florida Miami, Fla. CFA-'15 23 Quinton Dunbar CB 6-0 200 12/1 | 52 | Ryan | Anderson | LB | 6-2 | 255 | 8/12/1994 | 25 | 3 | Alabama | Daphne, Ala. | D2-'17 |
| 55 Cole Holcomb LB 6-1 240 7/30/1996 23 R North Carolina New Smyra Beach, Fla. D5b-'19 58 Cassanova McKinzy LB 6-3 252 11/17/1992 26 2 Auburn Birmingham, Ala. UFA (TB)-'11 90 Montez Sweat LB 6-6 262 9/4/1996 23 R Mississippi State Stone Mountain, Ga. D1b-'19 91 Ryan Kerrigan LB 6-6 262 9/4/1996 23 R Missispi State Stone Mountain, Ga. D1b-'19 91 Ryan Kerrigan LB 6-6 262 9/4/1996 23 R Missispi State Muncie, Ind. D1-'11 92 Deshazor Everett S 6-0 218 1/10/1994 25 S Alaama New Orleans, La. FA-'15 23 Quinton Dunbar CB 6-0 200 12/15/1987 31 8 Coastal Carolina Greenwood, S.C. UFA (CAR)-'15 24 Josh | 53 | Jon | Bostic | LB | 6-1 | 245 | 5/5/1991 | 28 | 7 | Florida | Wellington, Fla. | FA-'19 |
| 58 Cassanova McKinzy LB 6-3 252 11/17/1992 26 2 Auburn Birmingham, Ala. UFA (TB)-10 90 Montez Sweat LB 6-6 262 9/4/1996 23 R Mississippi State Birmingham, Ala. UFA (TB)-10 91 Ryan Kerrigan LB 6-4 265 8/16/198 31 9 Purdue Muncie, Ind. D1-'10 90 Landon Collins S 6-0 218 1/10/1994 25 5 Alabama New Orleans, La. FA-'19 22 Deshazor Everett S 6-0 203 2/22/1992 27 5 Florida Miami, Fla. CFA-'15 24 Josh Norman CB 6-2 200 12/15/1987 31 8 Coastal Carolina Greenwood, S.C. UFA (CAR)-'16 30 Troy Apke S 6-1 205 4/11/1995 24 Penn State Pititsb | | | | | | | | | | | | |
| 90 Montez Sweat LB 6-6 262 9/4/1996 23 R Mississippi State Stone Mountain, Ga. D1b-'19 91 Ryan Kerrigan LB 6-4 265 8/16/1988 31 9 Purdue Muncie, Ind. D1-'11 00 Landon Collins S 6-0 218 1/10/1994 25 5 Alabama New Orleans, La. FA-'19 22 Deshazor Everett S 6-0 203 2/22/1992 27 5 Texas A&M DeRidder, La. FA-'15 23 Quinton Dunbar CB 6-2 202 7/22/1992 27 5 Florida Miami, Fla. CFA-'15 24 Josh Norman CB 6-0 201 12/15/1987 31 8 Coastal Carolina Greenwood, S.C. UFA (CAR)-'18 31 Fabian Moreau CB 5-11 182 8/26/1995 24 R James Madision | | | | | | | | | | | | |
| 91 Ryan Kerrigan LB 6-4 265 8/16/1988 31 9 Purdue Muncie, Ind. D1-'11 20 Landon Collins S 6-0 218 1/10/1994 25 5 Alabama New Orleans, La. FA-'19 22 Deshazor Everett S 6-0 203 2/22/1992 27 5 Texas A&M DeRidder, La. FA-'15 23 Quinton Dunbar CB 6-2 202 7/22/1992 27 5 Florida Miami, Fla. CFA-'15 24 Josh Norman CB 6-0 200 12/15/1987 31 8 Coastal Carolina Greenwood, S.C. UFA (CAR)-'15 30 Troy Apke S 6-1 205 4/11/1995 24 2 Penn State Pittsburgh, Pa. D4'18 31 Fabian Moreau CB 5-11 182 8/26/1995 24 R James Madison Roya | | | - | | | | | | | | Ç , | |
| DEFENSIVE BACKS (10) 20 Landon Collins S 6-0 218 1/10/1994 25 S Alabama New Orleans, La. FA-'19 22 Deshazor Everett S 6-0 203 2/22/1992 27 5 Texas A&M DeRidder, La. FA-'15 23 Quinton Dunbar CB 6-2 202 7/22/1992 27 5 Florida Miami, Fla. CFA-'15 24 Josh Norman CB 6-0 200 12/15/1987 31 8 Coastal Carolina Greenwood, S.C. UFA (CAR)- 30 Troy Apke S 6-1 205 4/11/1995 24 2 Penn State Pittsburgh, Pa. D4-'18 31 Fabian Moreau CB 5-11 182 8/26/1995 24 R James Madison Royal Palm Beach, Fla. D7a-'19 35 Montae Nicholson S 6-2 212 12/1/195 | | | | | | | | | | | | |
| 20 Landon Collins S 6-0 218 1/10/1994 25 5 Alabama New Orleans, La. FA-'19 22 Deshazor Everett S 6-0 203 2/22/1992 27 5 Texas A&M DeRidder, La. FA-'15 23 Quinton Dunbar CB 6-2 202 7/22/1992 27 5 Florida Miami, Fla. CFA-'15 24 Josh Norman CB 6-0 200 1/21/5/187 31 8 Coastal Carolina Greenwood, S.C. UFA (CAR)-'16 30 Troy Apke S 6-1 205 4/11/1995 24 2 Penn State Pittsburgh, Pa. D4-'18 31 Fabian Moreau CB 6-0 204 4/9/1994 25 3 UCLA Sumrise, Fla. D3-'17 32 Jimmy Moreland CB 5-11 182 8/26/1995 24 8 Jamse Madison Roya | 91 | Ryan | Kerrigan | LB | 6-4 | 265 | | | | | Muncie, Ind. | D1-'11 |
| 22 Deshazor Everett S 6-0 203 2/22/1992 27 5 Texas A&M DeRidder, La. FA-'15 23 Quinton Dunbar CB 6-2 202 7/22/1992 27 5 Florida Miami, Fla. CFA-'15 24 Josh Norman CB 6-2 200 1/2/15/1987 31 8 Coastal Carolina Greenwood, S.C. UFA (CAR)-'15 30 Troy Apke S 6-1 205 4/11/1995 24 2 Penn State Difty, Pa. D4-'18 31 Fabian Moreau CB 6-0 204 4/9/1994 25 3 UCLA Sumrise, Fla. D3-'17 32 Jimmy Moreland CB 5-11 182 8/26/1995 24 R James Madison Royal Palm Beach, Fla. D7a-'19 35 Montae Nicholson S 6-2 212 1/2/1919 23 3 Michigan State | 20 | Landon | Collins | s | 6-0 | 218 | | | | | New Orleans, La | FA-'19 |
| 23 Quinton Dunbar CB 6-2 202 7/22/1992 27 5 Florida Miami, Fla. CFA-'15 24 Josh Norman CB 6-0 200 12/15/1987 31 8 Coastal Carolina Greenwood, S.C. UFA (CAR)- 30 Troy Apke S 6-1 205 4/11/1995 24 2 Penn State Pittsburgh, Pa. D4'18 31 Fabian Moreau CB 6-0 204 4/9/1994 25 3 UCLA Surrise, Fla. D3'17 32 Jimmy Moreland CB 5-11 182 8/26/1995 24 R James Madison Royal Palm Beach, Fla. D7a'19 35 Montae Nicholson S 6-2 212 12/14/1995 23 3 Michigan State Monroeville, Pa. D4b'17 38 Simeon Thomas CB 6-0 191 10/2/1991 27 6 Oklahoma | | | | | | | | | | | | |
| 24 Josh Norman CB 6-0 200 12/15/1987 31 8 Coastal Carolina Greenwood, S.C. UFA (CAR)- 30 Troy Apke S 6-1 205 4/11/1995 24 2 Penn State Pittsburgh, Pa. D4.'18 31 Fabian Moreau CB 6-0 204 4/9/1994 25 3 UCLA Surrise, Fla. D3'17 32 Jimmy Moreland CB 5-11 182 8/26/1995 24 8 Jamse Madison Royal Palm Beach, Fla. D3'17 35 Montae Nicholson S 6-2 212 1/2/4/1995 23 3 Michigan State Morrocville, Pa. D4b'17 38 Simeon Thomas CB 6-0 191 10/2/1991 27 6 Oklahoma Tulsa, Okla. FA-'19 47 Aaron Colvin CB 6-0 191 10/2/1991 27 6 Oklahoma | | | | | | | | | | | | |
| 30 Troy Apke S 6-1 205 4/11/1995 24 2 Penn State Pittsburgh, Pa. D4-'18 31 Fabian Moreau CB 6-0 204 4/9/1994 25 3 UCLA Sunrise, Fla. D3-'17 32 Jimmy Moreland CB 5-11 182 8/26/1995 24 8 Jack Park Royal Palm Beach, Fla. D3-'17 35 Montae Nicholson S 6-2 212 1/2/4/1995 23 3 Michigan State Morroeville, Pa. D4b-'17 38 Simeon Thomas CB 6-3 197 9/22/1993 26 1 Louisiana Miami, Fla. FA-'19 47 Aaron Colvin CB 6-0 191 10/2/1991 27 6 Oklahoma Tulsa, Okla. FA-'19 sPECIALISTS (J Justin Houston, Texas FA-'15 | | | | | | | | | | | , | UFA (CAR)-'16 |
| 31 Fabian Moreau CB 6-0 204 4/9/1994 25 3 UCLA Sumrise, Fla. D3-'17 32 Jimmy Moreland CB 5-11 182 8/26/1995 24 R James Madison Royal Palm Beach, Fla. D3-'17 35 Montae Nicholson S 6-2 212 12/4/1995 23 3 Micingan State Morroeville, Pa. D4b-'17 38 Simeon Thomas CB 6-3 197 9/22/1993 26 1 Louisiana Miami, Fla. FA-'19 47 Aaron Colvin CB 6-0 191 10/2/1991 27 6 Oklahoma Tulas, Okla. FA-'19 spectraListrs (J) Justin Hopkins K 6-2 205 10/1/1990 29 6 Florida State Houston, Texas FA-'15 | | | | | | | | | | | | |
| 32 Jimmy Moreland CB 5-11 182 8/26/1995 24 R James Madison Royal Palm Beach, Fla. D7a-'19 35 Montae Nicholson S 6-2 212 12/4/1995 23 3 Michigan State Monroeville, Pa. D4b-'17 38 Simeon Thomas CB 6-3 197 9/22/1993 26 1 Louisiana Miami, Fla. FA-'19 47 Aaron Colvin CB 6-0 191 10/2/1991 27 6 Oklahoma Tulsa, Okla. FA-'19 SPECIALISTS (J) 3 Dustin Hopkins K 6-2 205 10/1/1990 29 6 Florida State Houston, Texas FA-'15 | | | | | | | | | - | | | |
| 35 Montae Nicholson S 6-2 212 12/4/1995 23 3 Michigan State Monroeville, Pa. D4b-'17 38 Simeon Thomas CB 6-3 197 9/22/1993 26 1 Louisiana Miami, Fla. FA-'19 47 Aaron Colvin CB 6-0 191 10/2/1991 27 6 Oklahoma Tulsa, Okla. FA-'19 SPECIALISTS (3) 3 Dustin Hopkins K 6-2 205 10/1/1990 29 6 Florida State Houston, Texas FA-'15 | | | | | | | | | | | | |
| 47 Aaron Colvin CB 6-0 191 10/2/1991 27 6 Oklahoma Tulsa, Okla. FA-'19 SPECIALISTS (3) 3 Dustin Hopkins K 6-2 205 10/1/1990 29 6 Florida State Houston, Texas FA-'15 | 35 | | | S | 6-2 | 212 | | 23 | 3 | | | |
| 47 Aaron Colvin CB 6-0 191 10/2/1991 27 6 Oklahoma Tulsa, Okla. FA-19 SPECIALISTS (3) 3 Dustin Hopkins K 6-2 205 10/1/1990 29 6 Florida State Houston, Texas FA-'15 | 38 | Simeon | Thomas | CB | 6-3 | 197 | | 26 | 1 | | Miami, Fla. | FA-'19 |
| SPECIALISTS (3) 3 Dustin Hopkins K 6-2 205 10/1/1990 29 6 Florida State Houston, Texas FA-'15 | 47 | Aaron | Colvin | CB | 6-0 | 191 | | 27 | 6 | Oklahoma | Tulsa, Okla. | |
| 3 Dustin Hopkins K 6-2 205 10/1/1990 29 6 Florida State Houston, Texas FA-15 | | | | | | | | | | | <i>,</i> | |
| 1 | 3 | Ductin | Honkins | K | 6.2 | 205 | | | | Florida State | Houston Texas | EA.'15 |
| | | | | | | | | | | | | |
| | | Tress | Way | | | | 4/18/1990 | | | Oklahoma | Tulsa, Okla. | W (CHI)-'14 |
| 57 Nick Sundberg LS 6-1 245 7/29/1987 32 10 California Phoenix, Ariz. FA-10 | 57 | | Sundberg | LS | 6-1 | 245 | //29/1987 | 32 | 10 | California | Phoenix, Ariz. | rA-'10 |

Head Coach: Jay Gruden

Assistant Coaches: Bill Callahan (Assistant Head Coach/Offensive Line), Nate Kaczor (Special Teams Coordinator), Greg Manusky (Defensive Coordinator), Kevin O'Connell (Offensive Coordinator), Brian Angelichio (Tight Ends), Chad Englehart (Strength & Conditioning), Matt Cavanaugh (Senior Offensive Assistant), Chad Grimm (Outside Linebackers), Ike Hilliard (Wide Receivers), Ray Horton (Defensive Backs), Randy Jordan (Running Backs), Paul Kelly (Director of Football Operations), Cannon Matthews (Defensive Quality Control), Bret Munsey (Asst. Special Teams), Kavan Latham (Asst. Strength & Conditioning), Nutritionist), James Rowe (Asst. Defensive Backs), Jim Tomsula (Defensive Line)

DEPTH CHART

2019 WASHINGTON REDSKINS OFFICIAL DEPTH CHART as of October 1, 2019

OFFENSE

| WR | 17 Terry McLaurin |
|----|-------------------------|
| LT | 72 Donald Penn |
| LG | 77 Ereck Flowers Sr. |
| С | 73 Chase Roullier |
| RG | 75 Brandon Scherff |
| RT | 76 Morgan Moses |
| TE | 86 Jordan Reed |
| WR | 18 Trey Quinn |
| WR | 10 Paul Richardson, Jr. |
| QB | 8 Case Keenum |
| RB | 26 Adrian Peterson |

13 Kelvin Harmon 74 Geron Christian Sr. 67 Wes Martin 66 Tony Bergstrom 67 Wes Martin 74 Geron Christian Sr. 85 Vernon Davis 15 Steven Sims Jr. 13 Kelvin Harmon 7 Dwavne Haskins Jr. 25 Chris Thompson

19 Robert Davis

64 Ross Pierschbacher

87 Jeremy Sprinkle

12 Colt McCoy 34 Wendell Smallwood 83 Jerome Cunningham

DEFENSE

| DT | 93 Jonathan Allen |
|-----|---------------------|
| DT | 94 Daron Payne |
| DT | 98 Matt Ioannidis |
| SLB | 90 Montez Sweat |
| MLB | 55 Cole Holcomb |
| MLB | 53 Jon Bostic |
| WLB | 91 Ryan Kerrigan |
| CB | 23 Quinton Dunbar |
| CB | 24 Josh Norman |
| SS | 20 Landon Collins |
| FS | 35 Montae Nicholson |

| 97 T | im Settle |
|-------|--------------------|
| 96 T | reyvon Hester |
| 52 R | yan Anderson |
| 40 Jo | osh Harvey-Clemons |
| 51 SI | haun Dion Hamilton |
| 58 C | assanova McKinzy |
| 31 Fa | abian Moreau |
| 47 A | aron Colvin |
| 22 D | eshazor Everett |
| 30 T | roy Apke |

54 Noah Spence 50 Tanner Vallejo

32 Jimmy Moreland

38 Simeon Thomas

SPECIAL TEAMS

| Р | 5 Tress Way |
|----|--------------------|
| К | 3 Dustin Hopkins |
| н | 5 Tress Way |
| LS | 57 Nick Sundberg |
| KR | 15 Steven Sims Jr. |
| PR | 18 Trey Quinn |

15 Steven Sims Jr.

34 Wendell Smallwood

Rookies Bolded and Underlined

(Injured players/players on Reserve not listed)

HOW THE 2019 REDSKINS WERE BUILT as of October 1, 2019

ROSTERS

| 'EAR | DRAFT/CFA 36 | FREE AGENT 25 | TRADE 2 | WAIVERS 2 | PRACTICE SQUAD 0 |
|------|-----------------------------|------------------------------------|----------------------|--------------------|---------------------|
| 010 | T Trent Williams (1) | LS Nick Sundberg | | | |
| 011 | LB Ryan Kerrigan (1) | | | | |
| 013 | TE Jordan Reed (3) | | | | |
| | RB Chris Thompson (5a) | | | | |
| 014 | T Morgan Moses (3a) | QB Colt McCoy (UFA - SF) | | P Tress Way (CHI) | |
| 015 | G Brandon Scherff(1) | S Deshazor Everett | | | |
| | CB Quinton Dunbar (CFA) | K Dustin Hopkins | | | |
| 016 | DL Matt Ioannidis (5) | TE Vernon Davis (UFA - DEN) | | | |
| | | CB Josh Norman (UFA - CAR) | | | |
| 017 | DL Jonathan Allen (1) | | | | |
| | LB Ryan Anderson (2) | | | | |
| | CB Fabian Moreau (3) | | | | |
| | S Montae Nicholson (4b) | | | | |
| | TE Jeremy Sprinkle (5) | | | | |
| | C Chase Roullier (6a) | | | | |
| | WR Robert Davis (6b) | | | | |
| | LB Josh Harvey-Clemons (7a) | | | | |
| 018 | DL Daron Payne (1) | DL Caleb Brantley | QB Alex Smith (KC) | Reuben Foster (SF) | |
| | RB Derrius Guice (2) | LB Cassanova McKinzy | | | |
| | T Geron Christian Sr. (3) | WR Paul Richardson Jr. (UFA - SEA) | | | |
| | S Troy Apke (4) | | | | |
| | DL Tim Settle (5) | | | | |
| | LB Shaun Dion Hamilton (6) | | | | |
| | CB Greg Stroman (7a) | | | | |
| | WR Trey Quinn (7b) | | | | |
| | CB Danny Johnson (CFA) | | | | |
| 019 | QB Dwayne Haskins (1a) | OL Tony Bergstrom | QB Case Keenum (DEN) | | |
| | LB Montez Sweat (1b) | LB Jon Bostic | | | |
| | WR Terry McLaurin (3) | S Landon Collins (UFA - NYG) | | | |
| | RB Bryce Love (4a) | CB Aaron Colvin | | | |
| | G Wes Martin (4b) | TE Jerome Cunningham | | | |
| | C Ross Pierschbacher (5a) | WR Robert Davis | | | |
| | LB Cole Holcomb (5b) | T Ereck Flowers Sr. | | | |
| | WR Kelvin Harmon (6) | DL Treyvon Hester | | | |
| | CB Jimmy Moreland (7a) | T Donald Penn | | | |
| | LB Jordan Brailford (7b) | RB Adrian Peterson | | | |
| | WR Steven Sims Jr. (CFA) | RB Wendell Smallwood | | | |
| | | LB Noah Spence | | | |
| | | CB Simeon Thomas | | | |
| | | RB Shaun Wilson | | | |
| | | QB Josh Woodrum | | | |
| | | | | | |

HOW THE 2019 REDSKINS ENTERED THE NFL as of October 1, 2019

ROSTERS

| YEAR | 1ST ROUND | 2ND ROUND | 3RD ROUND | 4TH ROUND |
|------|--|----------------------------------|---------------------------------|-------------------------------|
| | 13 | 6 | | 5 |
| 2005 | QB Alex Smith (SF, 1) | | | |
| 2006 | TE Vernon Davis (SF, 6) | | | |
| 2007 | RB Adrian Peterson (MIN, 7) | | | |
| 2008 | CB Dominique Rodgers-Cromartie (ARI, 1 | 6) | | |
| 2009 | | | | |
| 2010 | T Trent Williams (WAS, 4) | | QB Colt McCoy (CLE, 85) | |
| 2011 | LB Ryan Kerrigan (WAS, 16) | | | |
| 2012 | | | OL Tony Bergstrom (OAK, 95) | |
| 2013 | | LB Jon Bostic (CHI, 50) | TE Jordan Reed (WAS, 85) | |
| 2014 | | WR Paul Richardson Jr. (SEA, 45) | T Morgan Moses (WAS, 66) | CB Aaron Colvin (JAC, 114) |
| 2015 | G Brandon Scherff (WAS, 5) | S Landon Collins (NYG, 33) | | |
| | T Ereck Flowers Sr. (NYG, 9) | | | |
| 2016 | | LB Noah Spence (TB, 39) | | |
| 2017 | DL Jonathan Allen (WAS, 17) | LB Ryan Anderson (WAS, 49) | CB Fabian Moreau (WAS, 81) | |
| | LB Reuben Foster (SF, 31) | | | S Montae Nicholson (WAS, 123) |
| 2018 | DL Daron Payne (WAS, 13) | RB Derrius Guice (WAS, 59) | T Geron Christian Sr. (WAS, 74) | S Troy Apke (WAS, 109) |
| 2019 | QB Dwayne Haskins (WAS, 15) | | WR Terry McLaurin (WAS, 76) | RB Bryce Love (WAS, 112) |
| | LB Montez Sweat (WAS, 26) | | | G Wes Martin (WAS, 131) |

| YEAR | 5TH ROUND | 6TH ROUND | 7TH ROUND | FREE AGENT |
|------|---------------------------------|-----------------------------------|-----------------------------------|----------------------------|
| | 8 | | 6 | 13 |
| 2006 | | | | T Donald Penn (MIN) |
| 2009 | | | | LS Nick Sundberg (CAR) |
| 2011 | | | | |
| 2012 | CB Josh Norman (CAR, 143) | | | QB Case Keenum (HOU) |
| 2013 | RB Chris Thompson (WAS, 154) | K Dustin Hopkins (BUF, 177) | | P Tress Way (CHI) |
| 2014 | | | | TE Jerome Cunningham (NYG) |
| 2015 | | | | CB Quinton Dunbar (WAS) |
| | | | | CB Deshazor Everett (TB) |
| 2016 | DL Matt Ioannidis (WAS, 152) | | | LB Cassanova McKinzy (TB) |
| | RB Wendell Smallwood (PHI, 153) | | | QB Josh Woodrum |
| 2017 | TE Jeremy Sprinkle (WAS, 154) | C Chase Roullier (WAS, 199) | LB Josh Harvey-Clemons (WAS, 230) | |
| | | DL Caleb Brantley (CLE, 185) | DL Treyvon Hester (OAK, 244) | |
| | | WR Robert Davis (WAS, 209) | | |
| 2018 | DL Tim Settle (WAS, 163) | LB Shaun Dion Hamilton (WAS, 205) | CB Greg Stroman (WAS, 241) | C Casey Dunn (WAS) |
| | | CB Simeon Thomas (CLE, 188) | WR Trey Quinn (WAS, 256) | CB Danny Johnson (WAS) |
| 2019 | C Ross Pierschbacher (WAS, 153) | WR Kelvin Harmon (206) | CB Jimmy Moreland (227) | WR Steven Sims Jr. (WAS) |
| | LB Cole Holcomb (WAS, 173) | | LB Jordan Brailford (253) | LB Tanner Vallejo (WAS) |

PRONUNCIATION GUIDE

2018 WASHINGTON REDSKINS PRONUNCIATION GUIDE

ACTIVE ROSTER

| Troy Apke | app-KEY |
|---------------------------|----------------|
| Geron Christian, Sr. | JARE-en |
| Deshazor Everett | de-SHAY-zor |
| Shaun Dion Hamilton | Shawn DEE-on |
| Matt Ioannidis | eye-an-NYE-dis |
| Terry McLaurin | MICK-law-REN |
| Daron Payne | duh-RON |
| Ross Pierschbacher | Peersh-BAY-ker |
| Chase Roullier | ROO-lee-ay |
| Brandon Scherff | SCHER-eff |
| COAC | CHING STAFF |
| Brian Angelichio | an-juh-LEEK-o |
| Nate Kaczor | Kat-SIR |
| Kavan Latham | kuh-VON |
| Greg Manusky | man-US-key |
| Jim Tomsula | tom-SOO-luh |

2019 WASHINGTON REDSKINS TRANSACTIONS (FULL LIST)

| | | | | | <u> </u> | 51 | |
|----------|------------------------|----------|---------------------|--------------------------|--------------------------------------|--|--|
| NO. | DATE | POS | FIRST | LAST | NAME | FULL | TRANSACTION |
| 1 | January 2 | | Tre | McBride | Tre McBride | McBride, Tre | Signed Reserve/Futur |
| 2 | January 3 | RB | Russell | Hansbrough | Russell Hansbrough | Hansbrough, Russell | Signed Reserve/Futur |
| 3 | January 4 | T | Darius | James | Darius James | James, Darius | Signed Reserve/Futur |
| 4 5 | January 7 January 7 | | Carlos ArDarius | Henderson Stewart | Carlos Henderson ArDarius Stewart | Henderson, Carlos Stewart, ArDarius | Waived |
| 6 | January 19 | WK | Nate | Kaczor | Nate Kaczor | Kaczor, Nate | Named Special Teams |
| 7 | January 25 | | Ray | Horton | Ray Horton | Horton, Ray | Named Defensive Bac |
| 8 | January 25 | | Brian | Angelichio | Brian Angelichio | Angelichio, Brian | Named Tight Ends Co |
| 9 | January 29 | | Kevin | O'Connell | Kevin O'Connell | O'Connell, Kevin | Promoted to Offensive |
| 10 | January 29 | | Matt | Cavanaugh | Matt Cavanaugh | Cavanaugh, Matt | Named Senior Offensi |
| 11 | January 30 | | Rob | Ryan | Rob Ryan | Ryan, Rob | Named Inside Linebac |
| 12 | February 8 | | Tim | Rattay | Tim Rattay | Rattay, Tim | Named Quarterbacks |
| 13 | March 13 | | Case | Keenum | Case Keenum | Keenum, Case | Acquired from Denve |
| 14 15 | March 13 March 13 | | Zach Stacy | Brown McGee | Zach Brown Stacy McGee | Brown, Zach McGee, Stacy | Released Released |
| 16 | March 14 | S | Landon | Collins | Landon Collins | Collins, Landon | Signed as Unrestricted |
| 17 | March 15 | | Dominique | Rodgers-Cromartie | Dominique Rodgers-Cromartie | | Signed as Free Agent |
| 18 | March 18 | RB | Adrian | Peterson | Adrian Peterson | Peterson, Adrian | Re-signed |
| 19 | March 18 | Т | Ereck | Flowers | Ereck Flowers | Flowers, Ereck | Signed as Free Agent |
| 20 | March 19 | | Brian | Quick | Brian Quick | Quick, Brian | Signed as Free Agent |
| 21 | March 19 | OL | Zac | Kerin | Zac Kerin | Kerin, Zac | Signed as Unrestricted |
| 22 | April 8 | LB | Andrew | Ankrah | Andrew Ankrah | Ankrah, Andrew | Signed as Free Agent |
| 23 24 | April 8 | G | Salesi | Uhatafe Gates | Salesi Uhatafe DeMarquis Gates | Uhatafe, Salesi Gates, DeMarquis | Signed as Free Agent |
| 24 | April 11 April 18 | | DeMarquis Matt | Ioannidis | Matt Ioannidis | Ioannidis, Matt | Signed as Free Agent Signed Multi-Year Co |
| 26 | April 18 | | Josh | Woodrum | Josh Woodrum | Woodrum, Josh | Signed as Free Agent |
| 27 | April 24 | | Tony | Bergstrom | Tony Bergstrom | Bergstrom, Tony | Re-signed |
| 28 | April 25 | | Dwayne | Haskins | Dwayne Haskins | Haskins, Dwayne | Draft Selection (Roun |
| 29 | April 25 | | Montez | Sweat | Montez Sweat | Sweat, Montez | Draft Selection (Roun |
| 30 | April 26 | | Terry | McLaurin | Terry McLaurin | McLaurin, Terry | Draft Selection (Roun |
| 31 | April 27 | RB | Bryce | Love | Bryce Love | Love, Bryce | Draft Selection (Roun |
| 32 | April 27 | G | Wes | Martin | Wes Martin | Martin, Wes | Draft Selection (Roun |
| 33 34 | April 27 April 27 | C LB | Ross Cole | Pierschbacher Holcomb | Ross Pierschbacher Cole Holcomb | Pierschbacher, Ross Holcomb, Cole | Draft Selection (Roun Draft Selection (Roun |
| 34 | April 27 April 27 | | Kelvin | Harmon | Kelvin Harmon | Harmon, Kelvin | Draft Selection (Roun |
| 36 | April 27 | | Jimmy | Moreland | Jimmy Moreland | Moreland, Jimmy | Draft Selection (Roun |
| 37 | April 27 | | Jordan | Brailford | Jordan Brailford | Brailford, Jordan | Draft Selection (Roun |
| 38 | April 30 | DB | Alex | Carter | Alex Carter | Carter, Alex | Waived |
| 39 | April 30 | G | Kyle | Fuller | Kyle Fuller | Fuller, Kyle | Waived |
| 40 | April 30 | Т | Darius | James | Darius James | James, Darius | Waived |
| 41 | April 30 | WR | Tre | McBride | Tre McBride | McBride, Tre | Waived |
| 42 | April 30 | | Harlan Salesi | Miller Uhatafe | Harlan Miller | Miller, Harlan | Waived |
| 43 44 | April 30 April 30 | G DE | Ryan | Bee | Salesi Uhatafe Ryan Bee | Uhatafe, Salesi Bee, Ryan | Waived Signed as College Fre |
| 44 | April 30 | LB | B.J. | Blunt | B.J. Blunt | Blunt, B.J. | Signed as College Fre |
| 46 | April 30 | Т | Juwann | Bushell-Beatty | Juwann Bushell-Beatty | Bushell-Beatty, Juwann | Signed as College Fre |
| 47 | April 30 | TE | Elkanah | Dillon | Elkanah Dillon | Dillon, Elkanah | Signed as College Fre |
| 48 | April 30 | S | JoJo | McIntosh | JoJo McIntosh | McIntosh, JoJo | Signed as College Fre |
| 49 | April 30 | Т | Chidi | Okeke | Chidi Okeke | Okeke, Chidi | Signed as College Fre |
| 50 | April 30 | | T.J. | Rahming | T.J. Rahming | Rahming, T.J. | Signed as College Fre |
| 51 | April 30 | WR | Steven | Sims Jr. Haskins | Steven Sims Jr. | Sims Jr., Steven | Signed as College Fre |
| 52 53 | May 9 May 9 | QB RB | Dwayne Bryce | Love | Dwayne Haskins Bryce Love | Haskins, Dwayne Love, Bryce | Signed Contract Signed Contract |
| 54 | May 9 | G | Wes | Martin | Wes Martin | Martin, Wes | Signed Contract |
| 55 | May 9 | C | Ross | Pierschbacher | Ross Pierschbacher | Pierschbacher, Ross | Signed Contract |
| 56 | May 9 | LB | Cole | Holcomb | Cole Holcomb | Holcomb, Cole | Signed Contract |
| 57 | May 9 | | Kelvin | Harmon | Kelvin Harmon | Harmon, Kelvin | Signed Contract |
| 58 | May 9 | CB | Jimmy | Moreland | Jimmy Moreland | Moreland, Jimmy | Signed Contract |
| 59 | May 9 | LB | Jordan | Brailford | Jordan Brailford | Brailford, Jordan | Signed Contract |
| 60 61 | May 10 | TE DE | Elkanah Jonathan | Dillon Bonner | Elkanah Dillon Jonathan Bonner | Dillon, Elkanah | Waived |
| 62 | May 13 May 13 | G | Jerald | Foster | Jerald Foster | Bonner, Jonathan Foster, Jerald | Signed as College Fre Signed as College Fre |
| 63 | May 13 | | Deion | Harris | Deion Harris | Harris, Deion | Signed as College Fre |
| 64 | May 13 | | Austin | Maloata | Austin Maloata | Maloata, Austin | Signed as College Fre |
| 65 | May 13 | RB | Craig | Reynolds | Craig Reynolds | Reynolds, Craig | Signed as College Fre |
| 66 | May 13 | | Russell | Hansbrough | Russell Hansbrough | Hansbrough, Russell | Waived |
| 67 | May 13 | | Joshua | Holsey | Joshua Holsey | Holsey, Joshua | Waived |
| 68 | May 13 | T | Roubbens | Joseph | Roubbens Joseph | Joseph, Roubbens | Waived |
| 69 70 | May 22 May 22 | LB LB | Reuben Jon | Foster Bostic | Reuben Foster Jon Bostic | Foster, Reuben Bostic, Jon | Placed on Reserve/Inj Signed as Free Agent |
| 71 | May 22 May 23 | Т | Chidi | Okeke | Chidi Okeke | Okeke, Chidi | Waived |
| 72 | May 23 | Ť | Adam | Bisnowaty | Adam Bisnowaty | Bisnowaty, Adam | Signed as Free Agent |
| 73 | May 28 | T | Adam | Bisnowaty | Adam Bisnowaty | Bisnowaty, Adam | Waived |
| 74 | May 28 | Т | Juwann | Bushell-Beatty | Juwann Bushell-Beatty | Bushell-Beatty, Juwann | Waived |
| 75 | May 28 | Т | Brian | Wallace | Brian Wallace | Wallace, Brian | Signed as Free Agent |
| 76 | May 28 | Т | Jylan | Ware | Jylan Ware | Ware, Jylan | Signed as Free Agent |
| 77 | May 29 | | Montez | Sweat | Montez Sweat | Sweat, Montez | Signed Contract |
| 78 79 | May 30 June 3 | T T | Jylan Blake | Ware Hance | Jylan Ware Blake Hance | Ware, Jylan Hance, Blake | Waived Signed as Free Agent |
| 80 | June 3 June 6 | WR | Terry | McLaurin | Terry McLaurin | Mance, Blake McLaurin, Terry | Signed as Free Agent Signed Contract |
| 81 | June 6 | TE | Manasseh | Garner | Manasseh Garner | Garner, Manasseh | Waived |
| 82 | June 7 | TE | Donald | Parham | Donald Parham | Parham, Donald | Signed as Free Agent |
| 83 | June 11 | LB | DeMarquis | Gates | DeMarquis Gates | Gates, DeMarquis | Waived |
| 84 | June 11 | CB | Ashton | Lampkin | Ashton Lampkin | Lampkin, Ashton | Signed as Free Agent |
| 85 | July 23 | LB | Mason | Foster | Mason Foster | Foster, Mason | Released |
| 86 | July 24 | | Jordan | Brailford | Jordan Brailford | Brailford, Jordan | Placed on Active/Phys |
| 87 88 | July 24 July 24 | | Danny Alex | Johnson Smith | Danny Johnson Alex Smith | Johnson, Danny Smith, Alex | Placed on Active/Phys Placed on Active/Phys |
| 89 | July 24 July 24 | | Bryce | Love | Bryce Love | Love, Bryce | Placed on Active/Phys Placed on Active/Non |
| 90 | July 25 | T | Brian | Wallace | Brian Wallace | Wallace, Brian | Waived |
| 91 | July 25 | RB | Shaun | Wilson | Shaun Wilson | Wilson, Shaun | Signed as Free Agent |
| 92 | July 26 | LB | Myles | Humphrey | Myles Humphrey | Humphrey, Myles | Signed as Free Agent |
| 93 | July 27 | Т | Corey | Robinson | Corey Robinson | Robinson, Corey | Signed as Free Agent |
| | | | | | | | |

ed Reserve/Future Contract ed Reserve/Future Contract ed Reserve/Future Contract ed ьd ed ed Special Teams Coordinator ed Defensive Back Coach ed Tight Ends Coach noted to Offensive Coordinator ed Senior Offensive Assistant ed Inside Linebackers Coach ed Quarterbacks Coach ired from Denver via Trade sed ised ed as Unrestricted Free Agent ed as Free Agent igned ed as Free Agent ed as Free Agent ed as Unrestricted Free Agent ed as Free Agent ed as Free Agent ed as Free Agent ed Multi-Year Contract Extension ed as Free Agent gned Selection (Round 1, No. 15 Overall) Selection (Round 1, No. 26 Overall) Selection (Round 3, No. 76 Overall) t Selection (Round 3, No. 76 Overall) t Selection (Round 4, No. 112 Overall) t Selection (Round 4, No. 131 Overall) t Selection (Round 5, No. 153 Overall) t Selection (Round 5, No. 173 Overall) Selection (Round 5, No. 175 Overall) Selection (Round 7, No. 227 Overall) Selection (Round 7, No. 253 Overall) ed ed ed ed ed ed d as College Free Agent ed Contract ed Contract ed Contract ed Contract d Contract ed Contract ed Contract ed Contract ed ed as College Free Agent ed ed ьq d on Reserve/Injured List d as Free Agent ed ed as Free Agent ed ed ed as Free Agent ed as Free Agent ed Contract ed ed as Free Agent ed Contract ed ed as Free Agent ed ed as Free Agent sed ased ed on Active/Physically Unable to Perform List d on Active/Physically Unable to Perform List ed on Active/Physically Unable to Perform List ed on Active/Non-Football Injury List ьd ed as Free Agent Signed as Free Agent Signed as Free Agent

2019 WASHINGTON REDSKINS TRANSACTIONS (FULL LIST)

| 94 | Lub. 27 | Т | Trent |
|------------|------------------------------|----------|-----------------|
| | July 27 | - | |
| 95 | July 31 | С | Casey |
| 96 | July 31 July 31 | G | Tyler |
| 97 | July 51 | Т | |
| 97 | July 31 | | Donald |
| 98 | July 31 | G | Hugh |
| 99 | August 1 | FB | Elijah |
| 100 | August 1 August 1 | LB | |
| 100 | August 1 | | Garrett |
| 101 | August 2 | LS | Andrew |
| 102 | August 2 August 3 | DB | D.J. |
| 102 | August 2 | LB | |
| 103 | August 3 | | Jordan |
| 104 | August 11 | QB | Josh |
| | August 11 | ŴR | T.J. |
| 105 | August 11 August 11 | IR | |
| 106 | August 11 | | Garrett |
| 107 | August 11 | QB | Jalan |
| 108 | August 11 August 11 | DB | Dejuan |
| 100 | August 11 | | Dejuan |
| 109 | August 11 | LB | Darrell |
| 110 | August 18 | LB | Myles |
| 111 | August 18 | LB | Gary |
| 112 | August 18 August 18 | | Gary |
| 112 | August 18 | | DeJuan |
| 113 | August 18 | DL | Khairi |
| 114 | August 31 | CB LB | Adonis |
| 115 | August 51 | CD TD | Adoms |
| | August 31 | LB | Andrew |
| 116 | August 31 | DL | Ryan |
| 117 | August 31 August 31 | LB | Ryan B.J. |
| 118 | 1 10 21 | DL | |
| 118 | August 31 | | Jonathan |
| 119 | August 31 | WR | Jehu |
| 120 121 | August 31 | DL | Khairi |
| 120 | August 51 | | |
| 121 | August 31 | WR | Josh |
| 122 | August 31 | LB | Marquis |
| 123 | August 31 | G | Jerald |
| 125 | August 51 | | Jeraid |
| 124 | August 31 | Т | Blake |
| 125 | August 31 | CB | Deion |
| | August 31 | TE | J.P. |
| 120 | August 31 | | |
| 127 | August 31 | LB | Gary |
| 128 | August 31 | G | Zac |
| | | WR | Darvin |
| | August 31 | | |
| 130 | August 31 | CB | Ashton |
| 131 | August 31 | DL | Austin |
| 132 | August 31 | | |
| 132 | August 51 | QB | Jalan |
| 133 | August 31 | S | JoJo |
| 134 | August 31 | TE | Donald |
| 135 | August 21 | Т | Timon |
| | August 31 | | |
| 136 | August 31 | RB | Samaje |
| 137 | August 31 August 31 | WR | Brian |
| 138 | August 31 | S | Jeremy |
| | August 51 | | Jerenny |
| 139 | August 31 | RB | Craig |
| 140 | August 31 | Т | Corey |
| 141 | August 31 | WR | Cam |
| | rugust 51 | | |
| 142 | August 31 August 31 | LB | Marcus |
| 143 | August 31 | G | Hugh |
| 144 | August 31 | CB | D.J. |
| | 1 10 21 | DL | x : |
| | August 31 | | Jojo |
| 146 | August 31 | | Darrell |
| 147 | August 31 | TE | Matt |
| | 6 | | |
| | September 1 | CB | Adonis |
| 149 | September 1 | DL | Ryan |
| 150 | September 1 | WR | Jehu |
| | September 1 | TE | J.P. |
| 151 | September 1 | T | J.F. |
| | September 1 | | Timon |
| 153 | September 1 | S | Jeremy |
| | September 1 | RB | Craig |
| 155 | | WR | Cam |
| 155 | September 1 | | |
| 156 | September 1 September 1 | | Darrell |
| 157 | September 1 | RB | Wendell |
| 158 | September 1 | RB | Byron |
| | | | byion |
| 159 | September 1 | | Jordan |
| 160 | September 1 September 2 | RB | Shaun |
| 161 | Sentember 2 | DL | Treyvon |
| 101 | September 2 | | Treyvon |
| 162 | September 2 | | Chris |
| 163 | September 2 | LB | Tanner |
| 164 | September 7 | WR | Robert |
| 104 | September 7 | | |
| 165 | September 7 | TE | J.P. |
| 166 | September 10 | WR | Robert |
| 167 | September 10 September 10 | CB | Greg |
| 169 | Contombo- 10 | TE | J.P. |
| 168 | September 10 | TE | J.1". |
| 169 | September 10 September 10 | DL | T.Y. |
| 170 | September 10 | CB | Simeon |
| 171 | Contombo- 12 | | Donald |
| 1/1 | September 12 | | |
| 172 173 | September 13 September 13 | DL | Caleb |
| 173 | September 13 | RB | Derrius |
| 174 | September 13 | | Robert |
| . / 4 | September 15 | AM | |
| 175 | September 13 | CB CB | Aaron |
| 176 | September 13 September 13 | CB | Deion |
| 177 | September 18 | | Dominique |
| 1// | September 18 | CD | Dominique |
| 178 | September 18 | LB | Noah |
| 178 179 | September 18 September 24 | С | Casey |
| 180 | September 24 | DT | T.Y. |
| 101 | Contember 24 | | 1.1. Terrere |
| 181 | September 25 | TE | Jerome |
| | | | |

Dunn Catalina Penn Thornton Wellman Sickels East White Brailford Woodrum Rahming Sickels McClendon Neal Williams Humphrey Johnson Neal Clark Alexander Ankrah Bee Blunt Bonner Chesson Clark Doctson Flowers Foster Hance Harris Holtz Johnson Kerin Kidsy Jr. Lampkin Maloata McClendor McIntosh Parham Jr. Parris Perine Quick Reaves Reynolds Robinson Sims Smith II Thornton White Wicker Williams Flanagan Alexander Bee Chesson Holtz Parris Reaves Revnolds Sims Williams Smallwood Marshall Brailford Wilson Hester Odom Valleic Davis Holtz Davis Stroman Holtz McGill Thomas Parham Brantley Guice Davis Colvin Harris Rodgers-Cromartie Spence Dunn McGill Cunningham

NAME Trent William Casey Dunn Tyler Catalina Donald Penn Hugh Thornton Elijah Wellman Garrett Sickels Andrew East D.J. White Jordan Brailford Josh Woodrum T.J. Rahming Garrett Sickels Jalan McClendon Deiuan Neal Darrell Williams Myles Humphrey Gary Johnson DeJuan Neal Khairi Clark Adonis Alexander Andrew Ankrah Rvan Bee B.J. Blunt Jonathan Bonner Jehu Chesson Khairi Clark Josh Doctson Marquis Flowers Jerald Foster Blake Hance Deion Harris J.P. Holtz Gary Johnson Zac Kerin Darvin Kidsy Jr. Ashton Lampkin Austin Maloata Jalan McClendon JoJo McIntosh Donald Parham Jr. Timon Parris Samaie Perine Brian Quick Jeremy Reaves Craig Reynolds Corey Robinson Cam Sims Marcus Smith II Hugh Thornton D.J. White Jojo Wicker Darrell Williams Matt Flanagan Adonis Alexander Ryan Bee Jehu Chesson J.P. Holtz Timon Parris Jeremy Reaves Craig Reynolds Cam Sims Darrell Williams Wendell Smallwood Byron Marshall Jordan Brailford Shaun Wilson Treyvon Hester Chris Odom Tanner Vallejo Robert Davis J.P. Holtz Robert Davis Greg Stroman J.P. Holtz T.Y. McGill Simeon Thomas Donald Parham Caleb Brantley Derrius Guice Robert Davis Aaron Colvin Deion Harris Dominique Rodgers-Cromartie Noah Spence Casey Dunn T.Y. McGill Jerome Cunningham

FULL Williams, Tren Dunn, Casey Catalina, Tyler Penn, Donald Thornton, Hugh Wellman, Elijah Sickels, Garrett East, Andrew White, D.J. Brailford, Jordan Woodrum, Josh Rahming, T.J. Sickels, Garrett McClendon, Jalan Neal, Dejuan Williams, Darrell Humphrey, Myles Johnson, Gary Neal. DeJuar Clark, Khairi Alexander, Adonis Ankrah, Andrew Bee, Ryan Blunt, B.J. Bonner, Jonathan Chesson, Jehu Clark, Khairi Doctson, Josh Flowers, Marquis Foster, Jerald Hance, Blake Harris, Deion Holtz, J.P. Johnson, Gary Kerin, Zac Kidsy Jr., Darvin Lampkin, Ashton Maloata, Austin McClendon, Jalan McIntosh, JoJo Parham Jr., Donald Parris, Timon Perine, Samaie Quick, Brian Reaves. Jeremy Reynolds, Craig Robinson, Corey Sims, Cam Smith II, Marcus Thornton, Hugh White, D.J. Wicker, Jojo Williams, Darrell Flanagan, Matt Alexander, Adonis Bee, Ryan Chesson, Jehu Holtz, J.P. Parris, Timon Reaves, Jeremy Revnolds, Craig Sims, Cam Williams, Darrell Smallwood, Wendell Marshall, Byron Brailford, Jordan Wilson, Shaun Hester, Treyvon Odom, Chris Vallejo, Tanner Davis, Robert Holtz, J.P. Davis, Robert Stroman, Greg Holtz, J.P. McGill, T.Y. Thomas, Simeor Parham, Donald Brantley, Caleb Guice, Derrius Davis, Robert Colvin, Aaron Harris, Deion Rodgers-Cromartie, Dominique Spence, Noah Dunn, Casey McGill, T.Y. Cunningham, Jerome

Placed on Reserve/Did Not Report List Waived/Designated as Injured Waived Signed as Free Agent Signed as Free Agent Waived Signed as Free Agent Waived Signed as Free Agent Activated off of Physically Unable to Perform List Placed on Injured Reserve Waived Waived/Designated as Injured Signed as Free Agent Signed as Free Agent Signed as Free Agent Waived/Designated as Injured Signed as Free Agent Waived Signed as Free Agen Waived Waived/Designated as Injured Signed to the Practice Squad Signed Off Waivers Waived Placed on Reserve/Injured List Placed on Reserve/Injured List Signed as a Free Agent Signed to the Practice Squad Signed Off Waivers Waived Signed to the Active Roster Signed to the Practice Squad Waived, Designated Injured Waived Signed to the Active Roster Signed to the Active Roster Signed to the Practice Squad Placed on Reserve/Injured List Placed on Reserve/Injured List Promoted to the Active Roster from Practice Squad Signed as a Free Agent Signed to the Practice Squad Placed on Reserve/Injured List Signed as a Free Agent Waived Released Signed as a Free Agent

| DATE | POS | NAME | TRANSACTION |
|------------|-----|-----------------------------|--|
| January 2 | WR | Tre McBride | Signed Reserve/Future Contract |
| - | RB | Russell Hansbrough | Signed Reserve/Future Contract |
| January 3 | Т | Darius James | Signed Reserve/Future Contract |
| January 4 | WR | Carlos Henderson | Waived |
| January 7 | | ArDarius Stewart | Waived |
| January 7 | WR | Nate Kaczor | |
| January 19 | | | Named Special Teams Coordinator |
| January 25 | | Ray Horton | Named Defensive Back Coach |
| January 25 | | Brian Angelichio | Named Tight Ends Coach |
| January 29 | | Kevin O'Connell | Promoted to Offensive Coordinator |
| January 29 | | Matt Cavanaugh | Named Senior Offensive Assistant |
| January 30 | | Rob Ryan | Named Inside Linebackers Coach |
| February 8 | | Tim Rattay | Named Quarterbacks Coach |
| March 13 | QB | Case Keenum | Acquired from Denver via Trade |
| March 13 | LB | Zach Brown | Released |
| March 13 | DL | Stacy McGee | Released |
| March 14 | S | Landon Collins | Signed as Unrestricted Free Agent |
| March 15 | DB | Dominique Rodgers-Cromartie | |
| March 18 | RB | Adrian Peterson | Re-signed |
| March 18 | Т | Ereck Flowers | Signed as Free Agent |
| March 19 | WR | Brian Quick | Signed as Free Agent |
| March 19 | OL | Zac Kerin | Signed as Unrestricted Free Agent |
| April 8 | LB | Andrew Ankrah | Signed as Free Agent |
| April 8 | G | Salesi Uhatafe | Signed as Free Agent |
| April 11 | LB | DeMarquis Gates | Signed as Free Agent |
| April 18 | DL | Matt Ioannidis | Signed Multi-Year Contract Extension |
| April 18 | QB | Josh Woodrum | Signed as Free Agent |
| April 24 | OL | Tony Bergstrom | Re-signed |
| April 25 | QB | Dwayne Haskins | Draft Selection (Round 1, No. 15 Overall) |
| April 25 | LB | Montez Sweat | Draft Selection (Round 1, No. 26 Overall) |
| April 26 | WR | Terry McLaurin | Draft Selection (Round 3, No. 76 Overall) |
| April 27 | RB | Bryce Love | Draft Selection (Round 4, No. 112 Overall) |
| April 27 | G | Wes Martin | Draft Selection (Round 4, No. 131 Overall) |
| April 27 | С | Ross Pierschbacher | Draft Selection (Round 5, No. 153 Overall) |
| April 27 | LB | Cole Holcomb | Draft Selection (Round 5, No. 173 Overall) |
| April 27 | WR | Kelvin Harmon | Draft Selection (Round 6, No. 206 Overall) |
| April 27 | CB | Jimmy Moreland | Draft Selection (Round 7, No. 227 Overall) |
| April 27 | LB | Jordan Brailford | Draft Selection (Round 7, No. 253 Overall) |
| April 30 | DB | Alex Carter | Waived |
| April 30 | G | Kyle Fuller | Waived |
| April 30 | Т | Darius James | Waived |
| April 30 | WR | Tre McBride | Waived |
| April 30 | DB | Harlan Miller | Waived |
| April 30 | G | Salesi Uhatafe | Waived |
| April 30 | DE | Ryan Bee | Signed as College Free Agent |
| April 30 | LB | B.J. Blunt | Signed as College Free Agent |
| April 30 | Т | Juwann Bushell-Beatty | Signed as College Free Agent |
| April 30 | TE | Elkanah Dillon | Signed as College Free Agent |
| April 30 | S | JoJo McIntosh | Signed as College Free Agent |
| April 30 | Т | Chidi Okeke | Signed as College Free Agent |
| April 30 | WR | T.J. Rahming | Signed as College Free Agent |
| April 30 | WR | Steven Sims Jr. | Signed as College Free Agent |
| May 9 | QB | Dwayne Haskins | Signed Contract |
| - | - | - | |

| DATE | DOG | NAME | |
|-----------|-----|-----------------------|--|
| DATE | POS | | TRANSACTION |
| May 9 | RB | Bryce Love | Signed Contract |
| May 9 | G | Wes Martin | Signed Contract |
| May 9 | С | Ross Pierschbacher | Signed Contract |
| May 9 | LB | Cole Holcomb | Signed Contract |
| May 9 | WR | Kelvin Harmon | Signed Contract |
| May 9 | CB | Jimmy Moreland | Signed Contract |
| May 9 | LB | Jordan Brailford | Signed Contract |
| May 10 | TE | Elkanah Dillon | Waived |
| May 13 | DE | Jonathan Bonner | Signed as College Free Agent |
| May 13 | G | Jerald Foster | Signed as College Free Agent |
| May 13 | DB | Deion Harris | Signed as College Free Agent |
| May 13 | DL | Austin Maloata | Signed as College Free Agent |
| May 13 | RB | Craig Reynolds | Signed as College Free Agent |
| May 13 | RB | Russell Hansbrough | Waived |
| May 13 | DB | Joshua Holsey | Waived |
| May 13 | Т | Roubbens Joseph | Waived |
| May 22 | LB | Reuben Foster | Placed on Reserve/Injured List |
| May 22 | LB | Jon Bostic | Signed as Free Agent |
| May 23 | Т | Chidi Okeke | Waived |
| May 23 | Т | Adam Bisnowaty | Signed as Free Agent |
| May 28 | Т | Adam Bisnowaty | Waived |
| May 28 | Т | Juwann Bushell-Beatty | Waived |
| May 28 | Т | Brian Wallace | Signed as Free Agent |
| May 28 | Т | Jylan Ware | Signed as Free Agent |
| May 29 | LB | Montez Sweat | Signed Contract |
| May 30 | Т | Jylan Ware | Waived |
| June 3 | Т | Blake Hance | Signed as Free Agent |
| June 6 | WR | Terry McLaurin | Signed Contract |
| June 6 | TE | Manasseh Garner | Waived |
| June 7 | TE | Donald Parham | Signed as Free Agent |
| June 11 | LB | DeMarquis Gates | Waived |
| June 11 | CB | Ashton Lampkin | Signed as Free Agent |
| July 23 | LB | Mason Foster | Released |
| July 24 | LB | Jordan Brailford | Placed on Active/Physically Unable to Perform List |
| July 24 | CB | Danny Johnson | Placed on Active/Physically Unable to Perform List |
| July 24 | QB | Alex Smith | Placed on Active/Physically Unable to Perform List |
| July 24 | RB | Bryce Love | Placed on Active/Non-Football Injury List |
| July 25 | Т | Brian Wallace | Waived |
| July 25 | RB | Shaun Wilson | Signed as Free Agent |
| July 26 | LB | Myles Humphrey | Signed as Free Agent |
| July 27 | Т | Corey Robinson | Signed as Free Agent |
| July 27 | Т | Trent Williams | Placed on Reserve/Did Not Report List |
| July 31 | С | Casey Dunn | Waived/Designated as Injured |
| July 31 | G | Tyler Catalina | Waived |
| July 31 | T | Donald Penn | Signed as Free Agent |
| July 31 | G | Hugh Thornton | Signed as Free Agent |
| August 1 | FB | Elijah Wellman | Waived |
| August 1 | LB | Garrett Sickels | Signed as Free Agent |
| August 2 | LS | Andrew East | Waived |
| August 2 | DB | D.J. White | Signed as Free Agent |
| August 2 | LB | Jordan Brailford | Activated off of Physically Unable to Perform List |
| e | QB | Josh Woodrum | Placed on Injured Reserve |
| August 11 | ЧУ | sosii moodidiii | I meet on injured reserve |

| Datus Description August 11 LB Garrett Sickels Waived/Designated as Injured August 11 DB Data Machine Signed as Free Agent August 11 DB Dejuan Neal Signed as Free Agent August 11 DB Dejuan Neal Signed as Free Agent August 18 LB Myles Humphrey Waived/Designated as Injured August 18 DB DeJuan Neal Signed as Free Agent August 18 DB DeJuan Neal Waived/Designated as Injured August 13 DB Andrew Akcha Waived August 31 DL Rym Bee Waived August 31 DL Rym Bee Waived August 31 DL Rym Bee Waived August 31 DL Khain Clark Waived August 31 Dat Machenee | DATE | POS | NAME | TRANSACTION |
|---|-------------|-----|------------------|------------------------------|
| August 11CBGarret SicksWaived/Designated as InjuredAugust 11DBDejuan NealSigned as Free AgentAugust 11LBDorell WilliamsSigned as Free AgentAugust 18LBMyes HumphreyWaived/Designated as InjuredAugust 18LBGary JohnsonSigned as Free AgentAugust 18DLKaini ClarkSigned as Free AgentAugust 13DLAdams AlexanderWaivedAugust 31DLNameWaivedAugust 31DLRyan BeeWaivedAugust 31DLByan BeeWaivedAugust 31DLByan BeeWaivedAugust 31DLJonathan BonnerWaivedAugust 31DLJonathan Bonner | | | | |
| August 11QBJalan McClendonSigned as Free AgentAugust 11DBDejuan NealSigned as Free AgentAugust 11BDurell WilliamsSigned as Free AgentAugust 18LBGay JohnsonSigned as Free AgentAugust 18DBDeluan NealWaivedAugust 18DBDeluan NealWaivedAugust 18DBNealWaivedAugust 31CBAdonis AlexanderWaivedAugust 31DLRyan BeeWaivedAugust 31DLRyan BeeWaivedAugust 31DLJohnsonWaivedAugust 31DLJohnsonWaivedAugust 31DLJohnsonWaivedAugust 31DLJohnsonWaivedAugust 31DLKhairi ClarkWaivedAugust 31DLKhairi ClarkWaivedAugust 31DLMarquis FlowersWaivedAugust 31DLBortonWaivedAugust 31DLJohnsonWaivedAugust 31DLJohnsonWaivedAugust 31DLJohnsonWaivedAugust 31DLAsino LampkinWaivedAugust 31DLAsino LampkinWaivedAugust 31DLAsino LampkinWaivedAugust 31DLAsino LampkinWaivedAugust 31DLAsino LampkinWaivedAugust 31DLAsino LampkinWaivedAugust 31D | - | | - | |
| August 11DBDejnan NealSigned as Free AgentAugust 18LBMyles HumphreyWaivedDesignated as InjuredAugust 18LBGay JohnsonSigned as Free AgentAugust 18DBDelcuan NealWaivedAugust 18DLKhairi ClarkSigned as Free AgentAugust 13DLKhairi ClarkSigned as Free AgentAugust 13DLKhairi ClarkWaivedAugust 31DLSandersWaivedAugust 31DLJonathan BonnerWaivedAugust 31DLJonathan BonnerWaivedAugust 31DLKhairi ClarkWaivedAugust 31DLKhairi ClarkWaivedAugust 31DLKhairi ClarkWaivedAugust 31DLJonathan BonnerWaivedAugust 31DLKhairi ClarkWaivedAugust 31DLJonathan BonnerWaivedAugust 31DLJohn DectornWaivedAugust 31DLJohn DectornWaivedAugust 31DLJohn DectornWaivedAugust 31TBJohn DectornWaivedAugust 31DLJohn DectornWaivedAugust 31DLJohn DectornWaivedAugust 31DLJohn ClarkWaivedAugust 31DLJohn ClarkWaivedAugust 31DLJohn ClarkWaivedAugust 31DLJohn ClarkWaivedAugust 31DLJ | - | | | |
| August 11LBDarrell WilliamsSigned as Free AgentAugust 18LBGay JohnsonSigned as Free AgentAugust 18DBDe Jaan NealWaivedAugust 13DEAdonis AlexanderWaivedAugust 13LBAdonis AlexanderWaivedAugust 13DLRaymen NeadWaivedAugust 13DLRaymen NeadWaivedAugust 31DLBay BeeWaivedAugust 31DLNam BeeWaivedAugust 31DLNam BeeWaivedAugust 31DLKhairi ClarkWaivedAugust 31DLKhairi ClarkWaivedAugust 31WRJoh DoctsonWaivedAugust 31WRJoh DoctsonWaivedAugust 31GJenk HanceWaivedAugust 31GJenk HanceWaivedAugust 31TBJenk HanceWaivedAugust 31GJenk HanceWai | - | | | |
| August 18LBMyles HumphreyWnived/Designated as InjuredAugust 18LBGary JohnsonSigned as Free AgentAugust 18DLKhairi ClarkSigned as Free AgentAugust 13DLKhairi ClarkWaivedAugust 31DLKhairi ClarkWaivedAugust 31DLKhairi ClarkWaivedAugust 31DLJonathan BonnerWaivedAugust 31DLJonathan BonnerWaivedAugust 31DLKhairi ClarkWaivedAugust 31DLKhairi ClarkWaivedAugust 31DLKhairi ClarkWaivedAugust 31DLKhairi ClarkWaivedAugust 31DLKhairi ClarkWaivedAugust 31DLJonathan BonnerWaivedAugust 31DLKhairi ClarkWaivedAugust 31DLJonathan BonnerWaivedAugust 31DLJonathan BonnerWaivedAugust 31DLJonathan BonnerWaivedAugust 31DLJonathan BonnerWaivedAugust 31DLJonatorWaivedAugust 31DLJonathan BonnerWaivedAugust 31DLJonatorWaivedAugust 31TBJonatorWaivedAugust 31TBJonatorWaivedAugust 31TBJonatorWaivedAugust 31TBJonatorWaivedAugust 31TBJonatha BonnerWaived </td <td>-</td> <td></td> <td>5</td> <td></td> | - | | 5 | |
| August 18LBGary JohnsonSigned as Free AgentAugust 18DBKaini ClarkSigned as Free AgentAugust 31CBKahni ClarkWaivedAugust 31LBAndrew AnkrahWaivedAugust 31LBB.J. BluntWaivedAugust 31DLJonathan BonnerWaivedAugust 31DLJonathan BonnerWaivedAugust 31DLJonathan BonnerWaivedAugust 31DLJonathan BonnerWaivedAugust 31DLJosh DoctsonWaivedAugust 31GJenhoreWaivedAugust 31GJenhoreWaivedAugust 31GJosh DoctsonWaivedAugust 31GJosh DoctsonWaivedAugust 31GJeny JohnsonWaivedAugust 31GJeny JohnsonWaivedAugust 31GJack KrinnWaivedAugust 31GJack KrinnWaivedAugust 31GJack KrinnWaivedAugust 31GJack KrinnWaivedAugust 31GJanimyKinsyWaivedAugust 31GJack KrinnWaivedAugust 31GJack KrinnWaivedAugust 31GJonale Parham Jr.WaivedAugust 31TToonale Parham Jr.WaivedAugust 31TToonale Parham Jr.WaivedAugust 31RGrama Smit HitWaivedAugust 31 <t< td=""><td>e</td><td></td><td></td><td></td></t<> | e | | | |
| August 18DBDe Juan NealWaivedAugust 18DLKhairi ClarkSigned as Free AgentAugust 31CBAdonis AlexanderWaivedAugust 31DLRya BeeWaivedAugust 31DLRya BeeWaivedAugust 31DLJonathan BonnerWaivedAugust 31DLJonathan BonnerWaivedAugust 31DLJonathan BonnerWaivedAugust 31DLKhairi ClarkWaivedAugust 31DLKhairi ClarkWaivedAugust 31DLKhairi ClarkWaivedAugust 31BMarquis FlowersWaivedAugust 31GJerald FosterWaivedAugust 31TBlake HanceWaivedAugust 31GZac KerinWaivedAugust 31GZac KerinWaivedAugust 31GZac KerinWaivedAugust 31DLAustin MaloataWaivedAugust 31DLAustin MaloataWaivedAugust 31BSanae PerineWaivedAugust 31TTomo ParrisWaivedAugust 31BSanae PerineWaivedAugust 31BSanae PerineWaivedAugust 31BSanae PerineWaivedAugust 31TTomo ParrisWaivedAugust 31BCraig ReynoldsWaivedAugust 31BCraig ReynoldsWaivedAugust 31BC | - | | | |
| August 18DLKhairi ClarkSigned as Free AgentAugust 31CBAdonis AkzanderWaivedAugust 31LBAndrew AnkrahWaivedAugust 31DLBJ. BluttWaivedAugust 31DLBJ. BluttWaivedAugust 31DLJonathan BonnerWaivedAugust 31DLKhairi ClarkWaivedAugust 31DLKhairi ClarkWaivedAugust 31RJohn DoctsonWaivedAugust 31GJeal FosterWaivedAugust 31GJeal FosterWaivedAugust 31GJean FosterWaivedAugust 31GJean FosterWaivedAugust 31GJear KrinWaivedAugust 31GZar KerinWaivedAugust 31CBAshton LampkinWaivedAugust 31CBAshton LampkinWaivedAugust 31CBAshton LampkinWaivedAugust 31SJolo McIntoshWaivedAugust 31S | - | | | |
| August 31CBAdonis AlexanderWaivedAugust 31LBAndrew AnkrahWaivedAugust 31LDRyan BeeWaivedAugust 31LDJDJDAugust 31LDJDJDAugust 31DLJDJDAugust 31DLKaintWaivedAugust 31DLKhairi ClarkWaivedAugust 31DLKhairi ClarkWaivedAugust 31CBJDFlowersWaivedAugust 31CBJDJDWaivedAugust 31CBDeion HarrisWaivedAugust 31CBDeion HarrisWaivedAugust 31CBDeion HarrisWaivedAugust 31CBAcin LarkoWaivedAugust 31CBZa KerinWaivedAugust 31CBAshton LampkinWaivedAugust 31CBAshton LampkinWaivedAugust 31SJolo McIntoshWaivedAugust 31TDonal Parham Jr.WaivedAugust 31RBSamaje PerineWaivedAugust 31RBSamaje PerineWaivedAugust 31RBSamaje PerineWaivedAugust 31RBSamaje PerineWaivedAugust 31RBSamaje PerineWaivedAugust 31RBCraig ReynoldsWaivedAugust 31RBCraig ReynoldsWaivedAugust 31RBCraig ReynoldsWaived | - | | | |
| August 31LBAndrew AnknahWaivedAugust 31DLRyan BeeWaivedAugust 31DLJonathan BonnerWaivedAugust 31DLJonathan BonnerWaivedAugust 31DLJohn ChessonWaivedAugust 31DLKhairi ClarkWaivedAugust 31DLKhairi ClarkWaivedAugust 31DLMarquis FlowersWaivedAugust 31GJerald FosterWaivedAugust 31GDerald FosterWaivedAugust 31TBBlake HanceWaivedAugust 31TBJP. HoltzWaivedAugust 31TBJP. HoltzWaivedAugust 31GZar KerinWaivedAugust 31GZar KerinWaivedAugust 31CBAshton LampkinWaivedAugust 31DLAustin MaloataWaivedAugust 31TDDonald Parham/r.WaivedAugust 31TTimon ParrisWaivedAugust 31TDSamaje PerineWaivedAugust 31TTimon ParrisWaivedAugust 31RBSamaje PerineWaivedAugust 31RBSamaje PerineWaivedAugust 31RBGraig RynoldsWaivedAugust 31RBGraig RynoldsWaivedAugust 31RBGraig RynoldsWaivedAugust 31RBGraig RynoldsWaivedAugust 31RB <td< td=""><td>-</td><td></td><td></td><td></td></td<> | - | | | |
| August 31DLRyan BeeWaivedAugust 31DLB J. BluntWaivedAugust 31DLJonathan BonnerWaivedAugust 31DLKhairi ClarkWaivedAugust 31DLKhairi ClarkWaivedAugust 31DLKhairi ClarkWaivedAugust 31DLMarquis FlowersWaivedAugust 31DBMarquis FlowersWaivedAugust 31TBlake HanceWaivedAugust 31TBlake HanceWaivedAugust 31TBJ.P. HoltzWaivedAugust 31GZac KerinWaivedAugust 31GZac KerinWaivedAugust 31CBAustin MaloataWaivedAugust 31DLAustin MaloataWaivedAugust 31DLJol McIntoshWaivedAugust 31TDonald Parham Jr.WaivedAugust 31TJol McIntoshWaivedAugust 31TTimon ParrisWaivedAugust 31TCreig ReynoldsWaivedAugust 31TC | - | | | |
| August 31LBB.J. BluntWaivedAugust 31DLJonathan BonnerWaivedAugust 31WRJehu ChessonWaivedAugust 31DLKhairi ClarkWaivedAugust 31DLKhairi ClarkWaivedAugust 31DLMarquis FlowersWaivedAugust 31GJerald FosterWaivedAugust 31GJerald FosterWaivedAugust 31GJerald FosterWaivedAugust 31CBDeion HarrisWaivedAugust 31GZac KerinWaivedAugust 31GZac KerinWaivedAugust 31GZac KerinWaivedAugust 31GZac KerinWaivedAugust 31GJaholotaWaivedAugust 31DAustin MaloataWaivedAugust 31DAustin MaloataWaivedAugust 31TTimon ParrisWaivedAugust 31TTimon ParrisWaivedAugust 31RSarge PreineWaivedAugust 31RSarge PreineWaivedAugust 31RGraig ReynoldsWaivedAugust 31TCorey RobinsonWaivedAugust 31TCorey RobinsonWaivedAugust 31TCorey RobinsonWaivedAugust 31TCorey RobinsonWaivedAugust 31TCorey RobinsonWaivedAugust 31TCorey Robinson <td>-</td> <td></td> <td></td> <td></td> | - | | | |
| August 31DLJonathan BonnerWaivedAugust 31WRJehu ChessonWaivedAugust 31DLKhairi ClarkWaivedAugust 31WRJosh DoctsonWaivedAugust 31GJerald FosterWaivedAugust 31GDeion HarrisWaivedAugust 31CBDottarisWaivedAugust 31CBDoto HarrisWaivedAugust 31CBDoto HarrisWaivedAugust 31CBCare KerinWaivedAugust 31GZac KerinWaivedAugust 31CBAshton LampkinWaivedAugust 31CBAshton LampkinWaivedAugust 31CBJolan McClendonWaivedAugust 31SJolo McIntoshWaivedAugust 31RBSamaje PerineWaivedAugust 31RBSamaje PerineWaivedAugust 31RBSamaje PerineWaivedAugust 31RBGraig ReynoldsWaivedAugust 31RBCraig ReynoldsWaivedAugust 31 | - | | - | |
| August 31WRJehu ChessonWaivedAugust 31DLKhairi ClarkWaivedAugust 31WRJosh DoctsonWaivedAugust 31LBMarquis FlowersWaivedAugust 31GJerald FosterWaivedAugust 31GJerald FosterWaivedAugust 31TBBake HanceWaivedAugust 31TBJ.P. HoltzWaivedAugust 31TBJ.P. HoltzWaivedAugust 31GZac KerinWaivedAugust 31GZac KerinWaivedAugust 31GJac KerinWaivedAugust 31DLAustin MalontaWaivedAugust 31DLAustin MalontaWaivedAugust 31TTimon ParrisWaivedAugust 31TTimon ParrisWaivedAugust 31RBSamaje PerineWaivedAugust 31RBSamaje PerineWaivedAugust 31SJolo McIntoshWaivedAugust 31RBSamaje PerineWaivedAugust 31SJeremy ReavesWaivedAugust 31RBCarig ReynoldsWaivedAugust 31RBCarig ReynoldsWaivedAugust 31RBMarcus Smith IIWaivedAugust 31RBMarcus Smith IIWaivedAugust 31CBJo.J. WhiteWaivedAugust 31CBJo.J. WhiteWaivedAugust 31CBJo.J. | - | | | |
| August 31DLKhairi ClarkWaivedAugust 31WRJosh DoctsonWaivedAugust 31LBMarquis FlowersWaivedAugust 31GJenald FosterWaivedAugust 31TBlake HanceWaivedAugust 31TJBke HanceWaivedAugust 31TJLP. HoltzWaivedAugust 31TJ.P. HoltzWaivedAugust 31GZac KerinWaivedAugust 31GZac KerinWaivedAugust 31CBAshton LampkinWaivedAugust 31CBAshton LampkinWaivedAugust 31CBAshton LampkinWaivedAugust 31CBJohn McClendonWaivedAugust 31TDonald Parham Jr.WaivedAugust 31TDonald Parham Jr.WaivedAugust 31TDonald Parham Jr.WaivedAugust 31TDonald Parham Jr.WaivedAugust 31TCorey RobinsonWaivedAugust 31SJolereny ReavesWaivedAugust 31SJoreny ReavesWaivedAugust 31GHugh ThorntonWaivedAugust 31GHugh ThorntonWaivedAugust 31GJoly WiteWaivedAugust 31GHugh ThorntonWaivedAugust 31GHugh ThorntonWaivedAugust 31LJoj WiteWaived/Designated as InjuredAugust 3 | - | | | |
| August 31WRJosh DoctsonWaivedAugust 31LBMarquis FlowersWaivedAugust 31GJerald FosterWaivedAugust 31TBlake HanceWaivedAugust 31CBDeion HarrisWaivedAugust 31CBDeion HarrisWaivedAugust 31CBGary JohnsonWaivedAugust 31GZac KerinWaivedAugust 31CBAshton LampkinWaivedAugust 31CBAshton LampkinWaivedAugust 31CBAshton LampkinWaivedAugust 31CBJolo McIntoshWaivedAugust 31TJolo McIntoshWaivedAugust 31TTimon ParrisWaivedAugust 31TTimon ParrisWaivedAugust 31SJolo McIntoshWaivedAugust 31RBSamaje PerineWaivedAugust 31SJeremy ReavesWaivedAugust 31SJeremy ReavesWaivedAugust 31RBCraig ReynoldsWaivedAugust 31RBCraig ReynoldsWaivedAugust 31CBD.J.WhiteWaivedAugust 31CBD.J.WhiteWaivedAugust 31CBD.J.WhiteWaivedAugust 31CBD.J.WhiteWaivedAugust 31CBD.J.WhiteWaivedAugust 31CBD.J.WhiteWaivedAugust 31CBD.J.White | - | | | |
| August 31LBMarquis FlowersWaivedAugust 31GJeral FosterWaivedAugust 31TBlake HanceWaivedAugust 31CBDeion HarrisWaivedAugust 31TEJ.P. HoltzWaivedAugust 31GZac KerinWaivedAugust 31GZac KerinWaivedAugust 31CBAshton LampkinWaivedAugust 31CBAshton LampkinWaivedAugust 31CBAshton LampkinWaivedAugust 31CBJalan McClendonWaivedAugust 31SJolo McIntoshWaivedAugust 31TEDonald Parham Jr.WaivedAugust 31TEDonal Parham Jr.WaivedAugust 31RBSamaje PerineWaivedAugust 31SJeremy ReavesWaivedAugust 31RBGraig ReynoldsWaivedAugust 31TCorey RobinsonWaivedAugust 31RBGaring ReynoldsWaivedAugust 31GHugh TontonWaivedAugust 31GJoj WiteWaivedAugust 31GJoj WiteWaived <td>-</td> <td></td> <td></td> <td></td> | - | | | |
| August 31GJeraid FosterWaivedAugust 31TBlake HanceWaivedAugust 31CBDeion HarrisWaivedAugust 31CBJP. HoltzWaivedAugust 31LBGary JohnsonWaivedAugust 31GZac KerinWaivedAugust 31GZac KerinWaivedAugust 31CBAshton LampkinWaivedAugust 31DLAustin MaloataWaivedAugust 31DLAustin MaloataWaivedAugust 31SJoho McIntoshWaivedAugust 31TEDonald Parham Jr.WaivedAugust 31TTimon ParrisWaivedAugust 31RBSamaje PerineWaivedAugust 31SJeremy ReavesWaivedAugust 31RBGraig ReynoldsWaivedAugust 31TCorey RobinsonWaivedAugust 31RBGar SimsWaivedAugust 31GHugh ThorntonWaivedAugust 31GJoj WiteWaivedAugust | - | | | |
| August 31TBlake HanceWaivedAugust 31CBDeion HarrisWaivedAugust 31CBJ.P. HoltzWaivedAugust 31LBGary JohnsonWaivedAugust 31GZac KerinWaivedAugust 31GZac KerinWaivedAugust 31CBAshton LampkinWaivedAugust 31DLAustin MaloataWaivedAugust 31CBJohn LampkinWaivedAugust 31CBJohn ClendonWaivedAugust 31TJohn ClendonWaivedAugust 31TTimon ParrisWaivedAugust 31TTimon ParrisWaivedAugust 31RBSamaje PerineWaivedAugust 31RBSamaje PerineWaivedAugust 31RBGraig ReynoldsWaivedAugust 31RBCraig ReynoldsWaivedAugust 31RBCraig ReynoldsWaivedAugust 31GHugh ThorntonWaivedAugust 31GJoj WickerWaivedAugust 31CBD.J. WhiteWaivedAugust 31CBD.J. WhiteWaivedAugust 31CBJoj WickerWaivedAugust 31CBJoj WickerWaivedAugust 31CBJoj WickerSigned to the Practice SquadSeptember 1CBAdonis AlexanderSigned to the Practice SquadSeptember 1CBJohnis AlexanderSigned to the Pr | - | | * | |
| August 31CBDeion HarrisWaivedAugust 31TEJ.P. HoltzWaivedAugust 31TEJ.P. HoltzWaivedAugust 31GZac KerinWaivedAugust 31WRDarvin Kidsy Jr.WaivedAugust 31CBAshton LampkinWaivedAugust 31DLAustin MaloataWaivedAugust 31DLAustin MaloataWaivedAugust 31DJJola McClendonWaivedAugust 31TEDonald Parham Jr.WaivedAugust 31TTimon ParrisWaivedAugust 31TTimon ParrisWaivedAugust 31RBSamaje PerineWaivedAugust 31RBSamaje PerineWaivedAugust 31RBCraig ReynoldsWaivedAugust 31RBCraig ReynoldsWaivedAugust 31RBCraig ReynoldsWaivedAugust 31RBCraig ReynoldsWaivedAugust 31CBD.J. WhiteWaivedAugust 31LBMarcu Smith IIWaivedAugust 31LBMarcu Smith IIWaivedAugust 31DLJojo WickerWaivedAugust 31LBDarrell WilliamsWaivedAugust 31LBDarrell WilliamsWaivedAugust 31LBDarrell WilliamsWaivedAugust 31LBDarrell WilliamsWaivedAugust 31LBDarrell WilliamsWaived <t< td=""><td>-</td><td></td><td></td><td></td></t<> | - | | | |
| August 31TEJ.P. HoltzWaivedAugust 31LBGary JohnsonWaivedAugust 31GZac KerinWaivedAugust 31WDarvin Kidsy Jr.WaivedAugust 31CBAshton LampkinWaivedAugust 31DLAustin MaloataWaivedAugust 31GJalan McClendonWaivedAugust 31TEDonald Parham Jr.WaivedAugust 31TTimon ParrisWaivedAugust 31TTimon ParrisWaivedAugust 31RBSamaje PerineWaivedAugust 31RBJeremy RavesWaivedAugust 31RBJeremy RavesWaivedAugust 31RBGraig ReynoldsWaivedAugust 31RBGraig ReynoldsWaivedAugust 31GHugh ThorntonWaivedAugust 31GHugh ThorntonWaivedAugust 31GJojo WickerWaivedAugust 31DLJojo WickerWaivedAugust 31DLJojo WickerWaivedAugust 31TEMatt FlanaganWaived/Designated as InjuredSeptember 1CBAdonis AlexanderSigned to the Practice SquadSeptember 1TEJ.P. HoltzSigned to the Practice SquadSeptember 1TTimon ParrisSigned to the Practice SquadSeptember 1RBCraig ReynoldsSigned to the Practice SquadSeptember 1RBCraig Reynolds< | - | | | |
| August 31LBGary JohnsonWaivedAugust 31GZac KerinWaivedAugust 31WRDarvin Kidsy Jr.WaivedAugust 31CBAshton LampkinWaivedAugust 31DLAustin MaloataWaivedAugust 31QBJalan McClendonWaivedAugust 31SJol McIntoshWaivedAugust 31TDonald Parham Jr.WaivedAugust 31TTimon ParrisWaivedAugust 31RBSamaje PerineWaivedAugust 31SJeremy ReavesWaivedAugust 31SJeremy ReavesWaivedAugust 31TCorey RobinsonWaivedAugust 31BMarcus Smith IIWaivedAugust 31GHugh ThortonWaivedAugust 31GJojo WickerWaivedAugust 31DLJojo WickerWaivedAugust 31DLJojo WickerWaivedAugust 31TEMarcus Smith IIWaivedAugust 31DLJojo WickerWaivedAugust 31DLJojo WickerWaivedAugust 31TEMatr FlanaganWaived/Designated as InjuredSeptember 1DLRyan BeeSigned to the Practice SquadSeptember 1DLRyan BeeSigned to the Practice SquadSeptember 1TTimon ParrisSigned to the Practice SquadSeptember 1TJ. HoltzSigned to the Practice Squad | - | | | |
| August 31GZac KerinWaivedAugust 31WRDarvin Kidsy Jr.WaivedAugust 31CBAshton LampkinWaivedAugust 31DLAustin MaloataWaivedAugust 31QBJalan McClendonWaivedAugust 31SJoJo McIntoshWaivedAugust 31TEDonald Parham Jr.WaivedAugust 31TTimon ParrisWaivedAugust 31RBSamaje PerineWaivedAugust 31RBSamaje PerineWaivedAugust 31RBJeremy ReavesWaivedAugust 31RBCraig ReynoldsWaivedAugust 31RBCraig ReynoldsWaivedAugust 31RBCraig ReynoldsWaivedAugust 31RBCraig ReynoldsWaivedAugust 31CBD.J. WhiteWaivedAugust 31DLJojo WickerWaivedAugust 31DLDoj WickerWaivedAugust 31DLDare | August 31 | | | |
| August 31WRDarvin Kidsy Jr.WaivedAugust 31CBAshton LampkinWaivedAugust 31DLAustin MaloataWaivedAugust 31QBJalan McClendonWaivedAugust 31SJolo McIntoshWaivedAugust 31TEDonald Parham Jr.WaivedAugust 31TTimon ParrisWaivedAugust 31RBSamaje PerineWaivedAugust 31RBSamaje PerineWaivedAugust 31RBSamaje PerineWaivedAugust 31RBCraig ReynoldsWaivedAugust 31RBCraig ReynoldsWaivedAugust 31RBCraig ReynoldsWaivedAugust 31GHugh ThorntonWaivedAugust 31GHugh ThorntonWaivedAugust 31CBD.J. WhiteWaivedAugust 31DLJojo WickerWaivedAugust 31DL< | August 31 | | | |
| August 31CBAshton LampkinWaivedAugust 31DLAustin MaloataWaivedAugust 31QBJalan McClendonWaivedAugust 31SJolo McIntoshWaivedAugust 31TDonald Parham Jr.WaivedAugust 31TTimon ParrisWaivedAugust 31RBSamaje PerineWaivedAugust 31RBSamaje PerineWaivedAugust 31SJeremy ReavesWaivedAugust 31SJeremy ReavesWaivedAugust 31RCraig ReynoldsWaivedAugust 31TCorey RobinsonWaivedAugust 31GHugh ThorntonWaivedAugust 31GHugh ThorntonWaivedAugust 31DJojo WickerWaivedAugust 31DJojo WickerWaivedAugust 31DJojo WickerWaivedAugust 31DJojo WickerWaivedAugust 31TEMarcl FlanaganWaivedAugust 31DJojo WickerWaivedAugust 31DJojo WickerWaivedAugust 31TEMatri FlanaganWaivedAugust 31TEMatri FlanaganWaivedAugust 31TEMatri FlanaganWaivedAugust 31TEMatri FlanaganWaivedAugust 31TEMatri FlanaganWaivedSeptember 1CBAdonis AlexanderSigned to the Practice Squad <td>August 31</td> <td></td> <td></td> <td></td> | August 31 | | | |
| August 31DLAustin MaloataWaivedAugust 31QBJalan McClendonWaivedAugust 31SJoJo McIntoshWaivedAugust 31TEDonald Parham Jr.WaivedAugust 31TTimon ParrisWaivedAugust 31RBSamaje PerineWaivedAugust 31RBSamaje PerineWaivedAugust 31RBSamaje PerineWaivedAugust 31RJeremy ReavesWaivedAugust 31RCraig ReynoldsWaivedAugust 31RCorey RobinsonWaivedAugust 31TCorey RobinsonWaivedAugust 31GHugh ThorntonWaivedAugust 31GHugh ThorntonWaivedAugust 31DJojo WickerWaivedAugust 31DJojo WickerWaivedAugust 31DJojo WickerWaivedAugust 31TEMart FlanaganWaivedAugust 31TEMat FlanaganWaivedAugust 31TEMat FlanaganWaivedSeptember 1CBAdonis AlexanderSigned to the Practice SquadSeptember 1TJrimon ParrisSigned to the Practice SquadSeptember 1TJohnoltsSigned to the Practice SquadSeptember 1TTimon ParrisSigned to the Practice SquadSeptember 1TJrimon ParrisSigned to the Practice SquadSeptember 1TSigned to the Practice | - | | | |
| August 31QBJalan McClendonWaivedAugust 31SJoJo McIntoshWaivedAugust 31TEDonald Parham Jr.WaivedAugust 31TTimon ParrisWaivedAugust 31RBSamaje PerineWaivedAugust 31SJeremy ReavesWaivedAugust 31SJeremy ReavesWaivedAugust 31RBCraig ReynoldsWaivedAugust 31TCorey RobinsonWaivedAugust 31TCorey RobinsonWaivedAugust 31GHugh ThorntonWaivedAugust 31GHugh ThorntonWaivedAugust 31DJojo WickerWaivedAugust 31DJojo WickerWaivedAugust 31DJojo WickerWaivedAugust 31TEMatt FlanaganWaivedAugust 31TEMatt FlanaganWaivedAugust 31TEMatt FlanaganWaivedAugust 31TEMatt FlanaganWaivedAugust 31TEMatt FlanaganWaivedAugust 31TEMatt FlanaganWaivedAugust 31TEMatt FlanaganWaivedSeptember 1CBAdonis AlexanderSigned to the Practice SquadSeptember 1TJinon ParrisSigned to the Practice SquadSeptember 1TTimon ParrisSigned to the Practice SquadSeptember 1TTimon ParrisSigned to the Practice Squad <tr<< td=""><td>August 31</td><td></td><td></td><td></td></tr<<> | August 31 | | | |
| August 31SJoJo McIntoshWaivedAugust 31TEDonald Parham Jr.WaivedAugust 31TTimon ParrisWaivedAugust 31RBSamaje PerineWaivedAugust 31RBSamaje PerineWaivedAugust 31SJeremy ReavesWaivedAugust 31SJeremy ReavesWaivedAugust 31RBCraig ReynoldsWaivedAugust 31TCorey RobinsonWaivedAugust 31WRCam SimsWaivedAugust 31GHugh ThorntonWaivedAugust 31GHugh ThorntonWaivedAugust 31DLJojo WickerWaivedAugust 31DLJojo WickerWaivedAugust 31DLJojo WickerWaivedAugust 31TEMatr HanaganWaived/Designated as InjuredSeptember 1CBAdonis AlexanderSigned to the Practice SquadSeptember 1TEJ.P. HoltzSigned to the Practice SquadSeptember 1TTimon ParrisSigned to the Practice SquadSeptember 1SJeremy ReavesSigned to the Practice SquadSeptember 1RBCraig ReynoldsSigned to the Practice SquadSeptember 1TTimon ParrisSigned to the Practice SquadSeptember 1TTimon ParrisSigned to the Practice SquadSeptember 1RBCraig ReynoldsSigned to the Practice SquadSeptember 1RBCrai | August 31 | | | |
| August 31TEDonald Parham Jr.WaivedAugust 31TTimon ParrisWaivedAugust 31RBSamaje PerineWaivedAugust 31RBBrian QuickWaivedAugust 31SJeremy ReavesWaivedAugust 31RBCraig ReynoldsWaivedAugust 31TCorey RobinsonWaivedAugust 31WRCam SimsWaivedAugust 31GHugh ThorntonWaivedAugust 31GHugh ThorntonWaivedAugust 31DLJojo WickerWaivedAugust 31DLJojo WickerWaivedAugust 31TEMatrel FlanaganWaivedAugust 31DLJojo WickerWaivedAugust 31TEMatt FlanaganWaivedAugust 31TEMatt FlanaganWaivedAugust 31TEMatt FlanaganWaived/Designated as InjuredSeptember 1CBAdonis AlexanderSigned to the Practice SquadSeptember 1TJihon ParrisSigned to the Practice SquadSeptember 1TJ.P. HoltzSigned to the Practice SquadSeptember 1TSigned to the Practice SquadSeptember 1SJeremy ReavesSigned to the Practice SquadSeptember 1SJeremy ReavesSigned to the Practice SquadSeptember 1RCraig ReynoldsSigned to the Practice SquadSeptember 1RCraig ReynoldsSigned to the Practice Squ | August 31 | | | |
| August 31TTimon ParrisWaivedAugust 31RBSamaje PerineWaivedAugust 31WRBrian QuickWaivedAugust 31SJeremy ReavesWaivedAugust 31RBCraig ReynoldsWaivedAugust 31TCorey RobinsonWaivedAugust 31WRCam SimsWaivedAugust 31GHugh ThorntonWaivedAugust 31GHugh ThorntonWaivedAugust 31CBD.J. WhiteWaivedAugust 31DLJojo WickerWaivedAugust 31DLJojo WickerWaivedAugust 31TEMatt FlanaganWaived/Designated as InjuredSeptember 1CBAdonis AlexanderSigned to the Practice SquadSeptember 1TEJ.P. HoltzSigned to the Practice SquadSeptember 1TTimon ParrisSigned to the Practice SquadSeptember 1RBCraig ReynoldsSigned to the Practice SquadSeptember 1WRCam SimsSigned to the Practice SquadSeptember 1WRCam SimsSigned to the | August 31 | | | |
| August 31RBSamaje PerineWaivedAugust 31WRBrian QuickWaivedAugust 31SJeremy ReavesWaivedAugust 31RBCraig ReynoldsWaivedAugust 31TCorey RobinsonWaivedAugust 31TCorey RobinsonWaivedAugust 31WRCam SimsWaivedAugust 31LBMarcus Smith IIWaivedAugust 31GHugh ThorntonWaivedAugust 31CBD.J. WhiteWaivedAugust 31DLJojo WickerWaivedAugust 31DLJojo WickerWaivedAugust 31TEMatrell WilliamsWaivedAugust 31TEMatrell FlanaganWaived/Designated as InjuredSeptember 1CBAdonis AlexanderSigned to the Practice SquadSeptember 1DLRyan BeeSigned to the Practice SquadSeptember 1TTimon ParrisSigned to the Practice SquadSeptember 1SJeremy ReavesSigned to the Practice SquadSeptember 1SJeremy ReavesSigned to the Practice SquadSeptember 1RCraig ReynoldsSigned to the Practice SquadSeptember 1WRCam SimsSigned to the Practice Squad <td>August 31</td> <td></td> <td></td> <td></td> | August 31 | | | |
| August 31WRBrian QuickWaivedAugust 31SJeremy ReavesWaivedAugust 31RBCraig ReynoldsWaivedAugust 31TCorey RobinsonWaivedAugust 31WRCam SimsWaivedAugust 31LBMarcus Smith IIWaivedAugust 31GHugh ThorntonWaivedAugust 31CBD.J. WhiteWaivedAugust 31DLJojo WickerWaivedAugust 31DLJojo WickerWaivedAugust 31TEMatt FlanaganWaivedAugust 31TEMatt FlanaganWaivedSeptember 1CBAdonis AlexanderSigned to the Practice SquadSeptember 1TEJ.P. HoltzSigned to the Practice SquadSeptember 1TTimon ParrisSigned to the Practice SquadSeptember 1SJeremy ReavesSigned to the Practice SquadSeptember 1RBCraig ReynoldsSigned to the Practice SquadSeptember 1WRCam SimsSigned to the Practi | August 31 | | | |
| August 31SJeremy ReavesWaivedAugust 31RBCraig ReynoldsWaivedAugust 31TCorey RobinsonWaivedAugust 31WRCam SimsWaivedAugust 31LBMarcus Smith IIWaivedAugust 31GHugh ThorntonWaivedAugust 31CBD.J. WhiteWaivedAugust 31DLJojo WickerWaivedAugust 31DLJojo WickerWaivedAugust 31TEMatt FlanaganWaivedAugust 31TEMatt FlanaganWaived/Designated as InjuredSeptember 1CBAdonis AlexanderSigned to the Practice SquadSeptember 1TEJ.P. HoltzSigned to the Practice SquadSeptember 1TTimon ParrisSigned to the Practice SquadSeptember 1SJeremy ReavesSigned to the Practice SquadSeptember 1SJeremy ReavesSigned to the Practice SquadSeptember 1RCraig ReynoldsSigned to the Practice SquadSeptember 1RCraig ReynoldsSigned to the Practice SquadSeptember 1RCraig ReynoldsSigned to the Practice SquadSeptember 1WRCam SimsSigned to the Practice SquadSeptember 1WR <td< td=""><td>August 31</td><td></td><td></td><td></td></td<> | August 31 | | | |
| August 31RBCraig ReynoldsWaivedAugust 31TCorey RobinsonWaivedAugust 31WRCam SimsWaivedAugust 31LBMarcus Smith IIWaivedAugust 31GHugh ThorntonWaivedAugust 31CBD.J. WhiteWaivedAugust 31DLJojo WickerWaivedAugust 31LBDarrell WilliamsWaivedAugust 31TEMatt FlanaganWaived/Designated as InjuredSeptember 1CBAdonis AlexanderSigned to the Practice SquadSeptember 1DLRyan BeeSigned to the Practice SquadSeptember 1TEJ.P. HoltzSigned to the Practice SquadSeptember 1TTimon ParrisSigned to the Practice SquadSeptember 1SJeremy ReavesSigned to the Practice SquadSeptember 1RBCraig ReynoldsSigned to the Practice SquadSeptember 1RBCraig ReynoldsSigned to the Practice SquadSeptember 1WRCam SimsSigned to the Practice Squad< | - | | | |
| August 31TCorey RobinsonWaivedAugust 31WRCam SimsWaivedAugust 31LBMarcus Smith IIWaivedAugust 31GHugh ThorntonWaivedAugust 31CBD.J. WhiteWaivedAugust 31DLJojo WickerWaivedAugust 31LBDarrell WilliamsWaivedAugust 31TEMatt FlanaganWaived/Designated as InjuredSeptember 1CBAdonis AlexanderSigned to the Practice SquadSeptember 1DLRyan BeeSigned to the Practice SquadSeptember 1TEJ.P. HoltzSigned to the Practice SquadSeptember 1TTimon ParrisSigned to the Practice SquadSeptember 1SJeremy ReavesSigned to the Practice SquadSeptember 1RSigned to the Practice SquadSeptember 1RSigned to the Practice SquadSeptember 1RCraig ReynoldsSigned to the Practice SquadSeptember 1RCraig ReynoldsSigned to the Practice SquadSeptember 1WRCam SimsSigned to the Practice SquadSeptember 1 </td <td>August 31</td> <td></td> <td>•</td> <td></td> | August 31 | | • | |
| August 31WRCam SimsWaivedAugust 31LBMarcus Smith IIWaivedAugust 31GHugh ThorntonWaivedAugust 31CBD.J. WhiteWaivedAugust 31DLJojo WickerWaivedAugust 31LBDarrell WilliamsWaivedAugust 31TEMatt FlanaganWaived/Designated as InjuredSeptember 1CBAdonis AlexanderSigned to the Practice SquadSeptember 1DLRyan BeeSigned to the Practice SquadSeptember 1TEJ.P. HoltzSigned to the Practice SquadSeptember 1TJ.P. HoltzSigned to the Practice SquadSeptember 1SJeremy ReavesSigned to the Practice SquadSeptember 1SJeremy ReavesSigned to the Practice SquadSeptember 1RSigned to the Practice SquadSeptember 1FJeremy ReavesSigned to the Practice SquadSeptember 1RCraig ReynoldsSigned to the Practice SquadSeptember 1WRCam SimsSigned to the Practic | August 31 | | | Waived |
| August 31LBMarcus Smith IIWaivedAugust 31GHugh ThorntonWaivedAugust 31CBD.J. WhiteWaivedAugust 31DLJojo WickerWaivedAugust 31LBDarrell WilliamsWaivedAugust 31TEMatt FlanaganWaived/Designated as InjuredSeptember 1CBAdonis AlexanderSigned to the Practice SquadSeptember 1DLRyan BeeSigned to the Practice SquadSeptember 1TEJ.P. HoltzSigned to the Practice SquadSeptember 1TJ.P. HoltzSigned to the Practice SquadSeptember 1SJeremy ReavesSigned to the Practice SquadSeptember 1FJ.P. HoltzSigned to the Practice SquadSeptember 1RGraig ReynoldsSigned to the Practice SquadSeptember 1WRCam SimsSigned to the Practice Squad | August 31 | Т | | Waived |
| August 31GHugh ThorntonWaivedAugust 31CBD.J. WhiteWaivedAugust 31DLJojo WickerWaivedAugust 31LBDarrell WilliamsWaivedAugust 31TEMatt FlanaganWaived/Designated as InjuredSeptember 1CBAdonis AlexanderSigned to the Practice SquadSeptember 1DLRyan BeeSigned to the Practice SquadSeptember 1TEJ.P. HoltzSigned to the Practice SquadSeptember 1TJ.P. HoltzSigned to the Practice SquadSeptember 1TSigned to the Practice SquadSeptember 1SJeremy ReavesSigned to the Practice SquadSeptember 1RSeptemy ReavesSigned to the Practice SquadSeptember 1RGraig ReynoldsSigned to the Practice SquadSeptember 1WRCam SimsSigned to the Practice Squad | August 31 | | | |
| August 31CBD.J. WhiteWaivedAugust 31DLJojo WickerWaivedAugust 31LBDarrell WilliamsWaivedAugust 31TEMatt FlanaganWaived/Designated as InjuredSeptember 1CBAdonis AlexanderSigned to the Practice SquadSeptember 1DLRyan BeeSigned to the Practice SquadSeptember 1WRJehu ChessonSigned to the Practice SquadSeptember 1TEJ.P. HoltzSigned to the Practice SquadSeptember 1TTimon ParrisSigned to the Practice SquadSeptember 1SJeremy ReavesSigned to the Practice SquadSeptember 1RCraig ReynoldsSigned to the Practice SquadSeptember 1WRCam SimsSigned to the Practice Squad | August 31 | | | Waived |
| August 31DLJojo WickerWaivedAugust 31LBDarrell WilliamsWaivedAugust 31TEMatt FlanaganWaived/Designated as InjuredSeptember 1CBAdonis AlexanderSigned to the Practice SquadSeptember 1DLRyan BeeSigned to the Practice SquadSeptember 1WRJehu ChessonSigned to the Practice SquadSeptember 1TEJ.P. HoltzSigned to the Practice SquadSeptember 1TTimon ParrisSigned to the Practice SquadSeptember 1SJeremy ReavesSigned to the Practice SquadSeptember 1SJeremy ReavesSigned to the Practice SquadSeptember 1RBCraig ReynoldsSigned to the Practice SquadSeptember 1WRCam SimsSigned to the Practice Squad | August 31 | | 0 | Waived |
| August 31LBDarrell WilliamsWaivedAugust 31TEMatt FlanaganWaived/Designated as InjuredSeptember 1CBAdonis AlexanderSigned to the Practice SquadSeptember 1DLRyan BeeSigned to the Practice SquadSeptember 1WRJehu ChessonSigned to the Practice SquadSeptember 1TEJ.P. HoltzSigned to the Practice SquadSeptember 1TTimon ParrisSigned to the Practice SquadSeptember 1SJeremy ReavesSigned to the Practice SquadSeptember 1SJeremy ReavesSigned to the Practice SquadSeptember 1RBCraig ReynoldsSigned to the Practice SquadSeptember 1WRCam SimsSigned to the Practice Squad | August 31 | CB | D.J. White | Waived |
| August 31TEMatt FlanaganWaived/Designated as InjuredSeptember 1CBAdonis AlexanderSigned to the Practice SquadSeptember 1DLRyan BeeSigned to the Practice SquadSeptember 1WRJehu ChessonSigned to the Practice SquadSeptember 1TEJ.P. HoltzSigned to the Practice SquadSeptember 1TTimon ParrisSigned to the Practice SquadSeptember 1SJeremy ReavesSigned to the Practice SquadSeptember 1SJeremy ReavesSigned to the Practice SquadSeptember 1RBCraig ReynoldsSigned to the Practice SquadSeptember 1WRCam SimsSigned to the Practice Squad | August 31 | DL | Jojo Wicker | Waived |
| September 1CBAdonis AlexanderSigned to the Practice SquadSeptember 1DLRyan BeeSigned to the Practice SquadSeptember 1WRJehu ChessonSigned to the Practice SquadSeptember 1TEJ.P. HoltzSigned to the Practice SquadSeptember 1TTimon ParrisSigned to the Practice SquadSeptember 1SJeremy ReavesSigned to the Practice SquadSeptember 1SJeremy ReavesSigned to the Practice SquadSeptember 1RBCraig ReynoldsSigned to the Practice SquadSeptember 1WRCam SimsSigned to the Practice Squad | August 31 | LB | Darrell Williams | Waived |
| September 1DLRyan BeeSigned to the Practice SquadSeptember 1WRJehu ChessonSigned to the Practice SquadSeptember 1TEJ.P. HoltzSigned to the Practice SquadSeptember 1TTimon ParrisSigned to the Practice SquadSeptember 1SJeremy ReavesSigned to the Practice SquadSeptember 1SJeremy ReavesSigned to the Practice SquadSeptember 1RBCraig ReynoldsSigned to the Practice SquadSeptember 1WRCam SimsSigned to the Practice Squad | August 31 | TE | Matt Flanagan | Waived/Designated as Injured |
| September 1WRJehu ChessonSigned to the Practice SquadSeptember 1TEJ.P. HoltzSigned to the Practice SquadSeptember 1TTimon ParrisSigned to the Practice SquadSeptember 1SJeremy ReavesSigned to the Practice SquadSeptember 1RBCraig ReynoldsSigned to the Practice SquadSeptember 1WRCam SimsSigned to the Practice Squad | September 1 | CB | Adonis Alexander | Signed to the Practice Squad |
| September 1TEJ.P. HoltzSigned to the Practice SquadSeptember 1TTimon ParrisSigned to the Practice SquadSeptember 1SJeremy ReavesSigned to the Practice SquadSeptember 1RBCraig ReynoldsSigned to the Practice SquadSeptember 1WRCam SimsSigned to the Practice Squad | September 1 | | • | Signed to the Practice Squad |
| September 1TTimon ParrisSigned to the Practice SquadSeptember 1SJeremy ReavesSigned to the Practice SquadSeptember 1RBCraig ReynoldsSigned to the Practice SquadSeptember 1WRCam SimsSigned to the Practice Squad | September 1 | | Jehu Chesson | |
| September 1SJeremy ReavesSigned to the Practice SquadSeptember 1RBCraig ReynoldsSigned to the Practice SquadSeptember 1WRCam SimsSigned to the Practice Squad | • | | | |
| September 1RBCraig ReynoldsSigned to the Practice SquadSeptember 1WRCam SimsSigned to the Practice Squad | September 1 | Т | Timon Parris | Signed to the Practice Squad |
| September 1 WR Cam Sims Signed to the Practice Squad | September 1 | S | Jeremy Reaves | |
| | September 1 | RB | Craig Reynolds | č , |
| September 1 LB Darrell Williams Signed to the Practice Squad | September 1 | WR | Cam Sims | Signed to the Practice Squad |
| | September 1 | LB | Darrell Williams | Signed to the Practice Squad |

| DATE | POS | NAME | TRANSACTION |
|--------------|-----|-----------------------------|---|
| September 1 | RB | Wendell Smallwood | Signed Off Waivers |
| September 1 | RB | Byron Marshall | Waived |
| September 1 | LB | Jordan Brailford | Placed on Reserve/Injured List |
| September 1 | RB | Shaun Wilson | Placed on Reserve/Injured List |
| September 2 | DL | Treyvon Hester | Signed as a Free Agent |
| September 2 | LB | Chris Odom | Signed to the Practice Squad |
| September 2 | LB | Tanner Vallejo | Signed Off Waivers |
| September 7 | WR | Robert Davis | Waived |
| September 7 | TE | J.P. Holtz | Signed to the Active Roster |
| September 10 | WR | Robert Davis | Signed to the Practice Squad |
| September 10 | CB | Greg Stroman | Waived, Designated Injured |
| September 10 | TE | J.P. Holtz | Waived |
| September 10 | DL | T.Y. McGill | Signed to the Active Roster |
| September 10 | CB | Simeon Thomas | Signed to the Active Roster |
| Setpember 12 | TE | Donald Parham | Signed to the Practice Squad |
| Setpember 13 | DL | Caleb Brantley | Placed on Reserve/Injured List |
| Setpember 13 | RB | Derrius Guice | Placed on Reserve/Injured List |
| Setpember 13 | WR | Robert Davis | Promoted to the Active Roster from Practice Squad |
| Setpember 13 | CB | Aaron Colvin | Signed as a Free Agent |
| Setpember 13 | CB | Deion Harris | Signed to the Practice Squad |
| Setpember 18 | CB | Dominique Rodgers-Cromartie | Placed on Reserve/Injured List |
| Setpember 18 | LB | Noah Spence | Signed as a Free Agent |
| September 24 | С | Casey Dunn | Waived |
| September 24 | DT | T.Y. McGill | Released |
| September 25 | TE | Jerome Cunningham | Signed as a Free Agent |

2019 WASHINGTON REDSKINS TRANSACTIONS (BY NAME)

| No | FULL | POS | TRANSACTION | DATE |
|-----|------------------------|-----|--|--------------|
| | Alexander, Adonis | CB | Waived | August 31 |
| | Alexander, Adonis | CB | Signed to the Practice Squad | September 1 |
| 8 | Angelichio, Brian | 0.0 | Named Tight Ends Coach | January 25 |
| 22 | Ankrah, Andrew | LB | Signed as Free Agent | April 8 |
| | Ankrah, Andrew | LB | Waived | August 31 |
| 44 | | DE | Signed as College Free Agent | April 30 |
| | Bee, Ryan | DL | Waived | August 31 |
| | Bee, Ryan | DL | Signed to the Practice Squad | September 1 |
| 27 | | OL | Re-signed | April 24 |
| 72 | | Т | Signed as Free Agent | May 23 |
| 73 | | Т | Waived | May 28 |
| | Blunt, B.J. | LB | Signed as College Free Agent | April 30 |
| | Blunt, B.J. | LB | Waived | August 31 |
| | Bonner, Jonathan | DL | Waived | August 31 |
| 61 | Bonner, Jonathan | DE | Signed as College Free Agent | May 13 |
| | Bostic, Jon | LB | Signed as Free Agent | May 22 |
| 37 | Brailford, Jordan | LB | Draft Selection (Round 7, No. 253 Overall) | April 27 |
| 59 | Brailford, Jordan | LB | Signed Contract | May 9 |
| 86 | Brailford, Jordan | LB | Placed on Active/Physically Unable to Perform List | July 24 |
| | Brailford, Jordan | LB | Activated off of Physically Unable to Perform List | August 3 |
| | Brailford, Jordan | LB | Placed on Reserve/Injured List | September 1 |
| | Brantley, Caleb | DL | Placed on Reserve/Injured List | September 13 |
| 14 | | LB | Released | March 13 |
| | Bushell-Beatty, Juwann | Т | Signed as College Free Agent | April 30 |
| 74 | | Т | Waived | May 28 |
| | Carter, Alex | DB | Waived | April 30 |
| | Catalina, Tyler | G | Waived | July 31 |
| | Cavanaugh, Matt | | Named Senior Offensive Assistant | January 29 |
| | Chesson, Jehu | WR | Waived | August 31 |
| | Chesson, Jehu | WR | Signed to the Practice Squad | September 1 |
| | Clark, Khairi | DL | Signed as Free Agent | August 18 |
| 120 | Clark, Khairi | DL | Waived | August 31 |
| 16 | Collins, Landon | S | Signed as Unrestricted Free Agent | March 14 |
| 175 | Colvin, Aaron | CB | Signed as a Free Agent | September 13 |
| 181 | Cunningham, Jerome | TE | Signed as a Free Agent | September 25 |
| 174 | Davis, Robert | WR | Promoted to the Active Roster from Practice Squad | September 13 |
| 47 | Dillon, Elkanah | TE | Signed as College Free Agent | April 30 |
| 60 | Dillon, Elkanah | TE | Waived | May 10 |
| 164 | Davis, Robert | WR | Waived | September 7 |
| 166 | Davis, Robert | WR | Signed to the Practice Squad | September 10 |
| 121 | Doctson, Josh | WR | Waived | August 31 |
| 95 | Dunn, Casey | С | Waived/Designated as Injured | July 31 |
| 179 | Dunn, Casey | С | Waived | September 24 |
| 101 | East, Andrew | LS | Waived | August 2 |
| 147 | Flanagan, Matt | TE | Waived/Designated as Injured | August 31 |
| 19 | Flowers, Ereck | Т | Signed as Free Agent | March 18 |
| 122 | Flowers, Marquis | LB | Waived | August 31 |
| | Foster, Jerald | G | Signed as College Free Agent | May 13 |
| 123 | Foster, Jerald | G | Waived | August 31 |
| 85 | | LB | Released | July 23 |
| 69 | Foster, Reuben | LB | Placed on Reserve/Injured List | May 22 |
| 39 | Fuller, Kyle | G | Waived | April 30 |
| 81 | Garner, Manasseh | TE | Waived | June 6 |
| 24 | Gates, DeMarquis | LB | Signed as Free Agent | April 11 |
| 83 | Gates, DeMarquis | LB | Waived | June 11 |
| 173 | Guice, Derrius | RB | Placed on Reserve/Injured List | September 13 |

2019 WASHINGTON REDSKINS TRANSACTIONS (BY NAME)

| No. | FULL | POS | TRANSACTION | DATE |
|----------|--|----------|---|---------------------|
| | Kidsy Jr., Darvin | WR | Waived | August 31 |
| 84 | Lampkin, Ashton | CB | Signed as Free Agent | June 11 |
| 130 | Lampkin, Ashton | CB | Waived | August 31 |
| 31 | Love, Bryce | RB | Draft Selection (Round 4, No. 112 Overall) | April 27 |
| 53 | Love, Bryce | RB | Signed Contract | May 9 |
| 89 | Love, Bryce | RB | Placed on Active/Non-Football Injury List | July 24 |
| 64 | Maloata, Austin | DL | Signed as College Free Agent | May 13 |
| 131 | Maloata, Austin | DL | Waived | August 31 |
| 158 | Marshall, Byron | RB | Waived | September 1 |
| 32 | Martin, Wes | G | Draft Selection (Round 4, No. 131 Overall) | April 27 |
| 54 | Martin, Wes | G | Signed Contract | May 9 |
| 1 | McBride, Tre | WR | Signed Reserve/Future Contract | January 2 |
| 41 | McBride, Tre | WR | Waived | April 30 |
| 107 | McClendon, Jalan | QB | Signed as Free Agent | August 11 |
| 132 | McClendon, Jalan | QB | Waived | August 31 |
| 15 | McGee, Stacy | DL | Released | March 13 |
| 169 | McGill, T.Y. | DL | Signed to the Active Roster | September 10 |
| 180 | McGill, T.Y. | DT | Released | September 24 |
| 48 | McIntosh, JoJo | S | Signed as College Free Agent | April 30 |
| 133 | McIntosh, JoJo | S | Waived | August 31 |
| 30 | McLaurin, Terry | WR | Draft Selection (Round 3, No. 76 Overall) | April 26 |
| 80 | McLaurin, Terry | WR | Signed Contract | June 6 |
| 42 | Miller, Harlan | DB | Waived | April 30 |
| 36 | Moreland, Jimmy | CB | Draft Selection (Round 7, No. 227 Overall) | April 27 |
| 58 | Moreland, Jimmy | CB | Signed Contract | May 9 |
| 108 | Neal, Dejuan | DB | Signed as Free Agent | August 11 |
| 112 | Neal, DeJuan | DB | Waived | August 18 |
| 9 | O'Connell, Kevin | | Promoted to Offensive Coordinator | January 29 |
| | Odom, Chris | LB | Signed to the Practice Squad | September 2 |
| | Okeke, Chidi | Т | Signed as College Free Agent | April 30 |
| 71 | | Т | Waived | May 23 |
| 82 | , | TE | Signed as Free Agent | June 7 |
| | Parham Jr., Donald | TE | Waived | August 31 |
| | Parham, Donald | TE T | Signed to the Practice Squad | September 12 |
| | Parris, Timon | | Waived | August 31 |
| | Parris, Timon | T T | Signed to the Practice Squad | September 1 |
| 97 | | | Signed as Free Agent | July 31 March 18 |
| | Peterson, Adrian | RB RB | Re-signed Waived | March 18 |
| | Perine, Samaje | С | | August 31 |
| 33 55 | Pierschbacher, Ross Pierschbacher, Ross | c | Draft Selection (Round 5, No. 153 Overall) Signed Contract | April 27 May 9 |
| 55 20 | <i>'</i> | WR | Signed as Free Agent | March 19 |
| | Quick, Brian | WR | Waived | August 31 |
| 50 | Rahming, T.J. | WR | Signed as College Free Agent | April 30 |
| | Rahming, T.J. | WR | Waived | August 11 |
| | Rattay, Tim | 0 | Named Quarterbacks Coach | February 8 |
| | Reaves, Jeremy | Š | Waived | August 31 |
| | Reaves, Jeremy | S | Signed to the Practice Squad | September 1 |
| 65 | Reynolds, Craig | RB | Signed as College Free Agent | May 13 |
| | Reynolds, Craig | RB | Waived | August 31 |
| | Reynolds, Craig | RB | Signed to the Practice Squad | September 1 |
| 93 | Robinson, Corey | Т | Signed as Free Agent | July 27 |
| | Robinson, Corey | Т | Waived | August 31 |
| 17 | Rodgers-Cromartie, Dominique | DB | Signed as Free Agent | March 15 |
| 177 | Rodgers-Cromartie, Dominique | CB | Placed on Reserve/Injured List | September 18 |
| 11 | Ryan, Rob | | Named Inside Linebackers Coach | January 30 |

2019 WASHINGTON REDSKINS TRANSACTIONS (BY POSITION)

| No. | FULL | POS | TRANSACTION | DATE |
|----------|------------------------------|----------|---|------------------------------|
| 13 | Case Keenum | QB | QUARTERBACKS Acquired from Denver via Trade | March 13 |
| 26 | Josh Woodrum | QB | Signed as Free Agent | |
| 20 | Dwayne Haskins | QB | Draft Selection (Round 1, No. 15 Overall) | April 18 April 25 |
| 28 52 | Dwayne Haskins | QB QB | Signed Contract | May 9 |
| 88 | Alex Smith | QB | Placed on Active/Physically Unable to Perform List | July 24 |
| | Josh Woodrum | QB | Placed on Injured Reserve | August 11 |
| | Jalan McClendon | QB | Signed as Free Agent | August 11 August 11 |
| | Jalan McClendon | QB | Waived | August 31 |
| 132 | Jalah Weelendon | QВ | RUNNING BACKS/FULLBACKS | August 51 |
| 2 | Russell Hansbrough | RB | Signed Reserve/Future Contract | January 3 |
| 18 | Adrian Peterson | RB | Re-signed | March 18 |
| 31 | Bryce Love | RB | Draft Selection (Round 4, No. 112 Overall) | April 27 |
| 53 | Bryce Love | RB | Signed Contract | May 9 |
| 65 | Craig Reynolds | RB | Signed as College Free Agent | May 13 |
| 66 | Russell Hansbrough | RB | Waived | May 13 |
| 89 | Bryce Love | RB | Placed on Active/Non-Football Injury List | July 24 |
| 91 | Shaun Wilson | RB | Signed as Free Agent | July 25 |
| 99 | Elijah Wellman | FB | Waived | August 1 |
| 136 | Samaje Perine | RB | Waived | August 31 |
| | Craig Reynolds | RB | Waived | August 31 |
| | Craig Reynolds | RB | Signed to the Practice Squad | September 1 |
| | Wendell Smallwood | RB | Signed Off Waivers | September 1 |
| 158 | Byron Marshall | RB | Waived | September 1 |
| 160 | Shaun Wilson | RB | Placed on Reserve/Injured List | September 1 |
| 173 | Derrius Guice | RB | Placed on Reserve/Injured List | September 13 |
| | | | WIDE RECEIVERS | |
| 1 | Tre McBride | WR | Signed Reserve/Future Contract | January 2 |
| 4 | Carlos Henderson | WR | Waived | January 7 |
| 5 | ArDarius Stewart | WR | Waived | January 7 |
| 20 | Brian Quick | WR | Signed as Free Agent | March 19 |
| 30 | Terry McLaurin | WR | Draft Selection (Round 3, No. 76 Overall) | April 26 |
| 35 | Kelvin Harmon | WR | Draft Selection (Round 6, No. 206 Overall) | April 27 |
| 41 | Tre McBride | WR | Waived | April 30 |
| 50 | T.J. Rahming | WR | Signed as College Free Agent | April 30 |
| 51 | Steven Sims Jr. | WR | Signed as College Free Agent | April 30 |
| 57 | Kelvin Harmon | WR | Signed Contract | May 9 |
| 80 | Terry McLaurin | WR | Signed Contract | June 6 |
| | T.J. Rahming | WR | Waived | August 11 |
| | Jehu Chesson | WR | Waived | August 31 |
| | Josh Doctson | WR | Waived | August 31 |
| | Darvin Kidsy Jr. | WR | Waived | August 31 |
| | Brian Quick | WR | Waived | August 31 |
| | Cam Sims | WR | Waived | August 31 |
| | Jehu Chesson | WR | Signed to the Practice Squad | September 1 |
| | Cam Sims Robert Davis | WR | Signed to the Practice Squad | September 1 |
| | | WR | Waived | September 7 |
| | Robert Davis Robert Davis | WR WR | Signed to the Practice Squad | September 10 September 13 |
| 1/4 | Robert Davis | | Promoted to the Active Roster from Practice Squad TIGHT ENDS | September 15 |
| 47 | Elkanah Dillon | TE | Signed as College Free Agent | April 30 |
| 60 | Elkanah Dillon | TE | Waived | May 10 |
| 81 | Manasseh Garner | TE | Waived | June 6 |
| 82 | Donald Parham | TE | Signed as Free Agent | June 7 |
| | J.P. Holtz | TE | Waived | August 31 |
| | Donald Parham Jr. | TE | Waived | August 31 |
| 147 | Matt Flanagan | ΤE | Waived/Designated as Iniured | August 31 |

2019 WASHINGTON REDSKINS TRANSACTIONS (BY POSITION)

| 151 J.P. Holtz TE Signed to the Practice Squad September 165 J.P. Holtz TE Signed to the Active Roster September 171 Donald Parham TE Signed to the Practice Squad September 3 Darius James T Signed to the Practice Squad September 3 Darius James T Signed as Free Agent March 18 21 Zac Kerin OL Signed as Free Agent March 18 22 Salesi Ubhatafe G Signed as Free Agent April 34 33 Ross Fierschacher C Draft Selection (Round 4, No. 131 Overall) April 27 34 Salesi Ubhatafe G Waived April 30 35 Salesi Ubhatafe G Waived April 30 34 Salesi Ubhatafe G Waived April 30 35 Roubbens Joseph T Signed Contract May 9 36 Roubbens Joseph T Waived May 23 37 Adam Bisnowaty T Signed as Free Agent May 23 38 | Ne | | DOG | | DATE |
|--|-----|-----------------------|-----|---|---------------------|
| 165 J.P. Holtz TE Signed to the Active Roster September 168 J.P. Holtz TE Waived September 17 Donald Parham TE Signed to the Practice Squad September 18 Jarome Cunningham TE Signed as a Free Agent March 18 19 Ereck Flowers T Signed as Free Agent March 18 21 Zac Kerin OL Signed as Free Agent April 8 23 Salesi Uhatafe G Signed as Free Agent April 30 23 Ross Pierschbacher C Draft Selection (Round 4, No. 131 Overall) April 27 24 Wes Martin G Draft Selection (Round 4, No. 131 Overall) April 30 43 Salesi Uhatafe G Waived April 30 44 Diwand Bushell-Beatry T Signed as College Free Agent April 30 45 Wes Martin G Signed Contract May 9 46 Roubbens Joseph T Waived May 23 71 Dividi Okcke T Signed as Free Agent May 23 | | FULL LP. Holtz | POS | TRANSACTION Signed to the Practice Squad | DATE September 1 |
| 168 J.P. Holtz TE Waived September 171 Donald Parham TE Signed to the Practice Squad September 171 Doratius James T Signed to the Practice Squad September 0 Darius James T Signed as Pree Agent January 4 19 Ereck Flowers T Signed as Pree Agent March 18 21 Zac Kerin OL Signed as Pree Agent April 38 23 Salesi Uhatafe G Signed as Pree Agent April 34 24 Ross Preschbacher C Draft Selection (Round 4, No. 131 Overall) April 27 25 Wes Martin G Draft Selection (Round 4, No. 131 Overall) April 30 25 Ross Preschbacher C Signed as College Free Agent April 30 26 Uwann Bushell-Beatry T Signed as College Free Agent April 30 26 Roubbens Joseph T Waived May 9 27 Adam Bisnowaty T Waived May 23 28 Juwann Bushell-Beatry T Signed as Free Agent May 28 29 Brain Wallace T Waived May 28 29 Roubbens Joseph <td< td=""><td></td><td></td><td></td><td></td><td></td></td<> | | | | | |
| 17 Donald Parham TE Signed to the Practice Squad September 18 Jarome Cunningham TE Signed as Free Agent September 3 Darius James T Signed as Free Agent January 4 19 Ereck Flowers T Signed as Free Agent March 18 21 Zac Kerin OL Signed as Unrestricted Free Agent April 24 31 Borgstrom OL Ressigned April 24 32 Salesi Uhatafe G Signed as Unrestricted Free Agent April 24 33 Ross Pierschbacher C Draft Selection (Round 5, No. 153 Overall) April 27 34 Salesi Uhatafe G Waived April 30 45 Jawam Bushell-Beatty T Signed as College Free Agent April 30 46 Juwam Bushell-Beatty T Signed Contract May 9 57 Ross Pierschbacher C Signed as Free Agent May 13 51 Ross Pierschbacher C Signed as Free Agent May 23 7 Adam Bisnowaty T Waived May 23 | | | | 0 | |
| 181 Jerome Cunningham TE Signed as Free Agent September OFFENSIVE LINE 3 Darius James T Signed as Serve/Future Contract January 4 19 Ereck Flowers T Signed as Free Agent March 18 21 Zac Kerin OL Signed as Free Agent March 19 23 Salesi Uhatafe G Signed as Free Agent April 84 21 Zac Kerin OL Resigned April 34 23 Bors Pierschbacher C Draft Selection (Round 5, No. 153 Overall) April 30 23 Salesi Uhatafe G Waived April 30 34 Salesi Uhatafe G Waived April 30 45 Juwann Bushell-Beatty T Signed Contract May 9 46 Juwann Bushell-Beatty T Signed as Free Agent May 13 71 Chidi Okeke T Waived May 13 72 Adam Bisnowaty T Signed as Free Agent May 28 74 Juwann Bushell-Beatty T Waived May 28 | | | | | - |
| OFFENSIVE LINE January 4 3 Darius James T Signed Reserve/Future Contract January 4 12 Zac Kerin OL Signed as Prece Agent March 19 21 Zac Kerin OL Signed as Prece Agent March 19 23 Salesi Uhatafe G Signed as Free Agent April 8 27 Tony Bergstrom OL Ressigned April 24 38 Ross Pierschbacher C Draft Selection (Round 4, No. 131 Overall) April 30 39 Kyle Fuller G Waived April 30 40 Juwann Bushell-Beatty T Signed as College Free Agent April 30 41 Wess Martin G Signed Contract May 9 58 Ross Pierschbacher C Signed As Free Agent May 23 71 Chidi Okeke T Waived May 23 72 Adam Bisnowaty T Signed as Free Agent May 28 73 Adam Bisnowaty T Signed as Free Agent May | | | | | |
| 19Ereck FlowersTSigned as Free AgentMarch 1821Zac KerinOLSigned as Free AgentApril 823Salesi UhatafeGSigned as Free AgentApril 2423Ross PierschbacherCDraft Selection (Round 5, No. 153 Overall)April 2724Wes MartinGDraft Selection (Round 4, No. 131 Overall)April 2725Wes MartinGMaivedApril 3043Salesi UhatafeGWaivedApril 3044JutafeGWaivedApril 3045Wes MartinGSigned as College Free AgentApril 3046Juwann Bushell-BeattyTSigned ContractMay 957Ross PierschbacherCSigned ContractMay 968Roubbens JosephTWaivedMay 2371Chidi OkekeTSigned as Free AgentMay 2372Adam BisnowatyTSigned as Free AgentMay 2873Adam BisnowatyTSigned as Free AgentMay 2874Juwann Bushell-BeattyTWaivedMay 2875Brian WallaceTSigned as Free AgentMay 2876Jylan WareTSigned as Free AgentMay 2877Jylan WareTSigned as Free AgentJuly 2778Cracy RobinsonTSigned as Free AgentJuly 2779Carey RobinsonTSigned as Free AgentJuly 3179Donald | 101 | Jerome Cummignam | IL | 6 6 | September 25 |
| 21Zac KerinOLSigned as Unrestricted Free AgentMarch 1923Salesi UhatafeGSigned as Free AgentApril 2433Ross PierschbacherCDraft Selection (Round 5, No. 153 Overall)April 2732Wes MartinGDraft Selection (Round 4, No. 131 Overall)April 3734Salesi UhatafeGWaivedApril 3045Salesi UhatafeGWaivedApril 3046Juwan Bushell-BeattyTSigned as College Free AgentApril 3047Ves MartinGSigned College Free AgentApril 3048Roubbens JosephTWaivedMay 958Ross PierschbacherCSigned ContractMay 968Roubbens JosephTWaivedMay 2374Juwann Bushell-BeattyTSigned as Free AgentMay 2375Brian MalaceTSigned as Free AgentMay 2874Juwann Bushell-BeattyTWaivedMay 2875Brian WallaceTSigned as Free AgentMay 2876Jylan WareTSigned as Free AgentMay 2878Jylan WareTSigned as Free AgentJuly 2779Creey RobinsonTSigned as Free AgentJuly 2779Tent WilliamsTPlaced on Reserve/Did Not Report ListJuly 2779Tent WilliamsTPlaced on Reserve/Did Not Report ListJuly 3179Donald PennT< | 3 | Darius James | Т | Signed Reserve/Future Contract | January 4 |
| 23Salesi UhatafeGSigned as Free AgentApril 827Tony BergstromOLRe-signedApril 2428Ross DireschbacherCDraft Selection (Round 5, No. 153 Overall)April 2732Wes MartinGDraft Selection (Round 4, No. 131 Overall)April 2733Kyle FullerGWaivedApril 3044Juwann Bushell-BeattyTSigned as College Free AgentApril 3045Vesk MartinGSigned ContractMay 946Roubbens JosephTWaivedMay 1347Chidi OkckeTSigned ContractMay 948Roubbens JosephTWaivedMay 2344Juwann Bushell-BeattyTSigned ContractMay 2345Roam BisnowatyTSigned as Free AgentMay 2346Juwann Bushell-BeattyTSigned as Free AgentMay 2847Juwann Bushell-BeattyTSigned as Free AgentMay 2847Juwann Bushell-BeattyTSigned as Free AgentMay 2848Jylan WareTSigned as Free AgentJuly 2749Trent WilliamsTPlaced on Reserve/Did Not Report ListJuly 2749Trent WilliamsTPlaced on Reserve/Did Not Report ListJuly 3140Brian WallaceTWaivedAugust 3141JudyannGWaivedAugust 3142Sey DunnCWaivedAugust 31 <td>19</td> <td>Ereck Flowers</td> <td>Т</td> <td>Signed as Free Agent</td> <td>March 18</td> | 19 | Ereck Flowers | Т | Signed as Free Agent | March 18 |
| 27Tony BergstromOLRe-signedApril 2433Ross PierschbacherCDraft Selection (Round 5, No. 153 Overall)April 2734Wes MartinGDraft Selection (Round 4, No. 131 Overall)April 3043Salesi UhatafeGWaivedApril 3044Salesi UhatafeGWaivedApril 3045Kyle FullerGWaivedApril 3046Juwam Bushell-BeattyTSigned as College Free AgentApril 3047KeskTSigned ContractMay 948Roubbens JosephTWaivedMay 1371Chidi OkekeTWaivedMay 2372Adam BisnowatyTSigned as Free AgentMay 2373Adam BisnowatyTSigned as Free AgentMay 2374Juwann Bushell-BeattyTWaivedMay 2875Brian WallaceTSigned as Free AgentMay 2876Jylan WareTSigned as Free AgentMay 2877Jylan WareTSigned as Free AgentJuly 2578Jylan WareTSigned as Free AgentJuly 2779Trent WilliamsTPlaced on Reserve/Did Not Report ListJuly 2779Trent WilliamsTPlaced on Reserve/Did Not Report ListJuly 3179Donald PennTSigned as Free AgentJuly 3179Brack FrainGWaivedAugust 3170Obrian Ma | 21 | Zac Kerin | OL | Signed as Unrestricted Free Agent | March 19 |
| 33Ros PierschbacherCDraft Selection (Round 5, No. 153 Overall)April 2732Wes MartinGDraft Selection (Round 4, No. 131 Overall)April 3034Salesi UhatafeGWaivedApril 3045Juwann Bushell-BeattyTSigned as College Free AgentApril 3046Juwann Bushell-BeattyTSigned as College Free AgentApril 3047Chidi OkekeTSigned as College Free AgentApril 3048Wes MartinGSigned ContractMay 949Roubbers JosephTWaivedMay 2372Adam BisnowatyTSigned as Free AgentMay 2373Adam BisnowatyTSigned as Free AgentMay 2874Juwann Bushell-BeattyTSigned as Free AgentMay 2875Brian WallaceTSigned as Free AgentMay 2876Jylan WareTSigned as Free AgentJun 379Blake HanceTSigned as Free AgentJun 390Brian WallaceTWaivedJuly 2791Carey RobinsonTSigned as Free AgentJuly 2792Casey DunnCWaivedAugust 3193Hugh ThorntonGSigned as Free AgentJuly 3194Hugh ThorntonGSigned as Free AgentJuly 3195Casey DunnCWaivedAugust 3196Hyla DhorntonGSigned as Free AgentJuly 31 <td>23</td> <td>Salesi Uhatafe</td> <td>G</td> <td>Signed as Free Agent</td> <td>April 8</td> | 23 | Salesi Uhatafe | G | Signed as Free Agent | April 8 |
| 32Wes MartinGDraft Selection (Round 4, No. 131 Overall)April 2739Kyle FullerGWaivedApril 3043Salesi UhatafeGWaivedApril 3044Sulasi UhatafeGWaivedApril 3045Uwaan Bushell-BeattyTSigned as College Free AgentApril 3046Juwaan Bushell-BeattyTSigned as College Free AgentApril 3047Chidi OkekeTSigned ContractMay 958Ross PierschbacherCSigned ContractMay 968Roubbens JosephTWaivedMay 2373Adam BisnowatyTSigned as Free AgentMay 2374Juwann Bushell-BeattyTWaivedMay 2875Brian WallaceTSigned as Free AgentMay 2876Jylan WareTWaivedMay 2877Jylan WareTSigned as Free AgentMay 2878Jylan WareTWaivedMay 2879Biake HanceTSigned as Free AgentJuly 2779Casey DunnCWaivedJuly 2179Casey DunnCWaivedAugust 3170Donald PennTSigned as Free AgentJuly 3171Place Atrin GWaivedAugust 3173Jernd PennTSigned as Free AgentJuly 3174Trent WilliamsTPlace AgentJuly 3175Casey Dunn </td <td>27</td> <td>Tony Bergstrom</td> <td>OL</td> <td>Re-signed</td> <td>April 24</td> | 27 | Tony Bergstrom | OL | Re-signed | April 24 |
| 39Kyle FullerGWaivedApril 3043Salesi UhatafeGWaivedApril 3044Juwann Bushell-BeattyTSigned as College Free AgentApril 3045Wes MartinGSigned as College Free AgentApril 3054Wes MartinGSigned ContractMay 955Ross PierschbacherCSigned ContractMay 968Roubbens JosephTWaivedMay 2371Chidi OkekeTWaivedMay 2372Adam BisnowatyTSigned as Free AgentMay 2373Adam BisnowatyTWaivedMay 2874Juwann Bushell-BeattyTWaivedMay 2875Brian WallaceTSigned as Free AgentMay 2876Jylan WareTSigned as Free AgentMay 2877Blake HanceTSigned as Free AgentJuly 2778Casey DonnCWaivedJuly 2579Casey DonnCWaivedJuly 3170Donald PennTSigned as Free AgentJuly 3171Pile CatalinaGWaivedAugust 3178Hugh ThorntonGSigned as Free AgentJuly 3179Donald PennTSigned as Free AgentJuly 3179Donald PennTSigned as Free AgentJuly 3179Donald PennGSigned as Free AgentJuly 3170Donald Penn </td <td>33</td> <td>Ross Pierschbacher</td> <td>С</td> <td>Draft Selection (Round 5, No. 153 Overall)</td> <td>April 27</td> | 33 | Ross Pierschbacher | С | Draft Selection (Round 5, No. 153 Overall) | April 27 |
| 43Salesi UhataféGWaivedApril 3044Juwann Bushell-BeattyTSigned as College Free AgentApril 3045Chidi OkekeTSigned ContractMay 946Roubbens JosephTWaivedMay 1371Chidi OkekeTWaivedMay 1372Adam BisnowatyTSigned as Free AgentMay 2373Adam BisnowatyTSigned as Free AgentMay 2874Juwann Bushell-BeattyTWaivedMay 2875Brian WallaceTSigned as Free AgentMay 2876Jylan WareTSigned as Free AgentMay 2878Jian WareTSigned as Free AgentMay 2879Blake HanceTSigned as Free AgentMay 2879Blake HanceTSigned as Free AgentJuly 2790Brian WallaceTSigned as Free AgentJuly 2791Corey RobinsonTSigned as Free AgentJuly 2192Corey RobinsonTSigned as Free AgentJuly 3197Donald PennTSigned as Free AgentJuly 3198Hugh ThorntonGSigned as Free AgentJuly 3199BrianGWaivedAugust 31124Blake HanceTWaivedAugust 31124Blake HanceTWaivedAugust 31124Blake HanceTWaivedAugust 31124 <td< td=""><td>32</td><td>Wes Martin</td><td>G</td><td>Draft Selection (Round 4, No. 131 Overall)</td><td>April 27</td></td<> | 32 | Wes Martin | G | Draft Selection (Round 4, No. 131 Overall) | April 27 |
| 46Juwann Bushell-BeattyTSigned as College Free AgentApril 3049Chidi OkekeTSigned ContractMay 958Ross PierschbacherCSigned ContractMay 968Roubbens JosephTWaivedMay 1371Chidi OkekeTWaivedMay 2372Adam BisnowatyTSigned as Free AgentMay 2373Adam BisnowatyTSigned as Free AgentMay 2874Juwann Bushell-BeattyTWaivedMay 2875Brian WallaceTSigned as Free AgentMay 2876Jylan WareTSigned as Free AgentMay 2878Jylan WareTSigned as Free AgentMay 3079Blake HanceTSigned as Free AgentJuly 2593Corey RobinsonTSigned as Free AgentJuly 2794Trent WilliamsTPlaced on Reserve/Did Not Report ListJuly 2795Casey DunnCWaivedAugust 3197Donald PennTSigned as Free AgentJuly 3198Hugh ThorntonGSigned as Free AgentJuly 3198Hugh ThorntonGSigned as Free AgentJuly 3198Hugh ThorntonGSigned as Free AgentJuly 3199Donald PennTSigned as Free AgentJuly 31124Blake HanceTWaivedAugust 31125Timon ParrisTSigne | 39 | Kyle Fuller | G | Waived | |
| 49Chidi OkekeTSigned as College Free AgentApril 3054Wes MartinGSigned ContractMay 955Ross PierschbacherCSigned ContractMay 968Roubbens JosephTWaivedMay 1371Chidi OkekeTWaivedMay 2372Adam BisnowatyTSigned as Free AgentMay 2373Adam BisnowatyTWaivedMay 2874Juwan Bushell-BeattyTWaivedMay 2875Brian WallaceTSigned as Free AgentMay 2876Jylan WareTSigned as Free AgentMay 2877Bylan WareTSigned as Free AgentMay 2878Jular WareTSigned as Free AgentJuly 2779Brian WallaceTWaivedJuly 2590Brian WallaceTWaivedJuly 2794Trent WilliamsTPlace do n Reserve/Did Not Report ListJuly 2195Casey DunnCWaivedJuly 3196Tyler CatalinaGWaivedAugust 3197Donald PennTSigned as Free AgentJuly 3198Hugh ThorntonGSigned as Free AgentJuly 3191123Jerald FosterGWaivedAugust 31124Blake HanceTWaivedAugust 31123Jerald FosterGWaivedAugust 31124Blake Hance | 43 | Salesi Uhatafe | G | Waived | April 30 |
| 54Wes MartinGSigned ContractMay 955Ross PierschbacherCSigned ContractMay 968Roubbens JosephTWaivedMay 1371Chidi OkekeTWaivedMay 2372Adam BisnowatyTSigned as Free AgentMay 2373Adam BisnowatyTWaivedMay 2874Juwann Bushell-BeattyTWaivedMay 2875Brian WallaceTSigned as Free AgentMay 2876Jylan WareTSigned as Free AgentMay 2876Jylan WareTWaivedJuly 2878Jalan WareTSigned as Free AgentMay 3079Blake HanceTWaivedJuly 2590Brian WallaceTWaivedJuly 2794Trent WilliamsTPlaced on Reserve/Did Not Report ListJuly 2795Casey DunnCWaived/Designated as InjuredJuly 3196Tyler CatalinaGWaivedAugust 31123Jerald FosterGWaivedAugust 31124Blake HanceTWaivedAugust 31125Timon ParrisTSigned as Free AgentJuly 31128Zac KerinGWaivedAugust 31124Blake HanceTWaivedAugust 31125Timon ParrisTSigned as Free AgentAugust 31126Stacy McGeeDLReleased </td <td>46</td> <td>Juwann Bushell-Beatty</td> <td>Т</td> <td>Signed as College Free Agent</td> <td>April 30</td> | 46 | Juwann Bushell-Beatty | Т | Signed as College Free Agent | April 30 |
| 55Ross PierschbacherCSigned ContractMay 968Roubbens JosephTWaivedMay 1371Chidi OkekeTWaivedMay 2372Adam BisnowatyTSigned as Free AgentMay 2373Adam BisnowatyTWaivedMay 2874Juwann Bushell-BeattyTWaivedMay 2875Brian WallaceTSigned as Free AgentMay 2876Jylan WareTSigned as Free AgentMay 2876Jylan WareTSigned as Free AgentMay 2877Blake HanceTSigned as Free AgentJuly 2593Corey RobinsonTSigned as Free AgentJuly 2794Trent WilliamsTPlaced on Reserve/Did Not Report ListJuly 2795Casey DunnCWaivedJuly 3196Tyler CatalinaGWaivedJuly 3197Donald PennTSigned as Free AgentJuly 3198Hugh ThorntonGSigned as Free AgentJuly 31123Jerald FosterGWaivedAugust 31124Blake HanceTWaivedAugust 31123Jerald FosterGWaivedAugust 31124Blake HanceTWaivedAugust 31123Jerald FosterGWaivedAugust 31124Blake HanceTWaivedAugust 31125Timon ParrisTSi | 49 | Chidi Okeke | Т | Signed as College Free Agent | April 30 |
| 68Roubbens JosephTWaivedMay 1371Chidi OkekeTWaivedMay 2372Adam BisnowatyTSigned as Free AgentMay 2373Adam BisnowatyTWaivedMay 2874Juwann Bushell-BeattyTWaivedMay 2875Brian WallaceTSigned as Free AgentMay 2876Jylan WareTSigned as Free AgentMay 2877Blake HanceTSigned as Free AgentMay 2878Jylan WareTWaivedMay 3079Blake HanceTSigned as Free AgentJuly 2590Brian WallaceTWaivedJuly 2794Trent WilliamsTPlaced on Reserve/Did Not Report ListJuly 2795Casey DunnCWaivedJuly 3196Tyler CatalinaGWaivedJuly 3197Donald PennTSigned as Free AgentJuly 3198Hugh ThorntonGSigned as Free AgentJuly 31124Blake HanceTWaivedAugust 31123Jarald FosterGWaivedAugust 31124Blake HanceTSigned to the Practice SquadAugust 31125Timon ParrisTSigned to the Practice SquadSeptember128Zac KerinGWaivedAugust 31140Corey RobinsonTWaivedAugust 31152Timon Parris | 54 | Wes Martin | G | Signed Contract | May 9 |
| 71Chidi OkekeTWaivedMay 2372Adam BisnowatyTSigned as Free AgentMay 2373Adam BisnowatyTWaivedMay 2874Juwann Bushell-BeattyTWaivedMay 2875Brian WallaceTSigned as Free AgentMay 2876Jylan WareTSigned as Free AgentMay 2877Jylan WareTSigned as Free AgentMay 3079Blake HanceTSigned as Free AgentJule 379Blake HanceTSigned as Free AgentJuly 2779Corey RobinsonTSigned as Free AgentJuly 2779Trent WilliamsTPlaced on Reserve/Did Not Report ListJuly 2779Tyler CatalinaGWaivedJuly 3170Donald PennTSigned as Free AgentJuly 3171Signed as Free AgentJuly 31July 3173Jarald FosterGWaivedAugust 3174Blake HanceTWaivedAugust 3175Jarald FosterGWaivedAugust 3176Corey RobinsonTWaivedAugust 3177VaivedCWaivedAugust 3175Tasey DunnCWaivedAugust 3176August 31GWaivedAugust 3177Signed as College Free AgentAugust 3178Hugh ThorntonGWaivedAugust 31 <trr< td=""><td>55</td><td>Ross Pierschbacher</td><td>С</td><td>Signed Contract</td><td>May 9</td></trr<> | 55 | Ross Pierschbacher | С | Signed Contract | May 9 |
| 72Adam BisnowatyTSigned as Free AgentMay 2373Adam BisnowatyTWaivedMay 2874Juwann Bushell-BeattyTWaivedMay 2875Brian WallaceTSigned as Free AgentMay 2876Jylan WareTSigned as Free AgentMay 2878Jylan WareTWaivedMay 2879Blake HanceTSigned as Free AgentMay 2870Blake HanceTSigned as Free AgentJule 370Blake HanceTSigned as Free AgentJuly 2579Corey RobinsonTSigned as Free AgentJuly 2779Trent WilliamsTPlaced on Reserve/Did Not Report ListJuly 2779Casey DunnCWaivedJuly 3170Donald PennTSigned as Free AgentJuly 3171Donald PennTSigned as Free AgentJuly 3172Joratle FosterGWaivedAugust 3173Jarald FosterGWaivedAugust 3174TernGSigned to the Practice SquadAugust 3175Timon ParrisTSigned to the Practice SquadAugust 3174May 28March 13SeptemberDE75Stacy McGeeDLReleasedMarch 1375Matt DannidisDLSigned as College Free AgentApril 3076Austin MaloataDLSigned as College Free Agent | 68 | Roubbens Joseph | Т | Waived | May 13 |
| 73Adam BisnowalyTWaivedMay 2874Juwann Bushell-BeattyTWaivedMay 2875Brian WallaceTSigned as Free AgentMay 2876Jylan WareTSigned as Free AgentMay 2878Jylan WareTSigned as Free AgentMay 2879Blake HanceTSigned as Free AgentJune 390Brian WallaceTWaivedJuly 2593Corey RobinsonTSigned as Free AgentJuly 2794Trent WilliamsTPlaced on Reserve/Did Not Report ListJuly 2795Casey DunnCWaivedJuly 3196Tyler CatalinaGWaivedJuly 3197Donald PennTSigned as Free AgentJuly 3198Hugh ThorntonGSigned as Free AgentJuly 3198Hugh ThorntonGSigned as Free AgentJuly 31123Jerald FosterGWaivedAugust 31124Blake HanceTWaivedAugust 31125Zimon ParrisTSigned the Practice SquadSeptember125Timon ParrisTSigned as College Free AgentApril 30131Khairi ClarkDLSigned as College Free AgentApril 30131Khairi ClarkDLSigned as College Free AgentApril 30 | 71 | Chidi Okeke | Т | Waived | May 23 |
| 74Juwann Bushel-BeattyTWaivedMay 2875Brian WallaceTSigned as Free AgentMay 2876Jylan WareTSigned as Free AgentMay 2878Jylan WareTSigned as Free AgentMay 3079Blake HanceTSigned as Free AgentJule 390Brian WallaceTWaivedJuly 2593Corey RobinsonTSigned as Free AgentJuly 2794Trent WilliamsTPlaced on Reserve/Did Not Report ListJuly 2795Casey DunnCWaived/Designated as InjuredJuly 3196Tyler CatalinaGWaivedJuly 3197Donald PennTSigned as Free AgentJuly 3198Hugh ThorntonGSigned as Free AgentJuly 3198Hugh ThorntonGSigned as Free AgentJuly 3198Hugh ThorntonGWaivedAugust 31123Jerald FosterGWaivedAugust 31124Blake HanceTWaivedAugust 31125Zimon ParrisTSigned to the Practice SquadAugust 31135Timon ParrisTSigned to the Practice SquadSeptemberDE Stacy McGeeDLReleasedMarch 13SeptemberApril 3044Ryan BeeDLSigned as College Free AgentApril 3064Austin MaloataDLSigned as College Free AgentApril 30 <td>72</td> <td>Adam Bisnowaty</td> <td>Т</td> <td>Signed as Free Agent</td> <td>May 23</td> | 72 | Adam Bisnowaty | Т | Signed as Free Agent | May 23 |
| 75Brian WallaceTSigned as Free AgentMay 2876Jylan WareTSigned as Free AgentMay 3079Blake HanceTSigned as Free AgentJune 390Brian WallaceTWaivedJuly 2593Corey RobinsonTSigned as Free AgentJuly 2794Trent WilliamsTPlaced on Reserve/Did Not Report ListJuly 2795Casey DunnCWaivedJuly 3196Tyler CatalinaGWaivedJuly 3197Donald PennTSigned as Free AgentJuly 3198Hugh ThorntonGSigned as Free AgentJuly 3199Retard CosterGWaivedAugust 31123Jerald FosterGWaivedAugust 31124Blake HanceTWaivedAugust 31128Zac KerinGWaivedAugust 31143Hugh ThorntonGWaivedAugust 31152Timon ParrisTSigned to the Practice SquadSeptember179Casey DunnCWaivedMagust 31123FactorinGWaivedAugust 31124Hugh ThorntonGWaivedAugust 31125Timon ParrisTSigned to the Practice SquadSeptember179Casey DunnCWaivedMagust 31152Timon ParrisTSigned Multi-Year Contract ExtensionApril 1825 | 73 | Adam Bisnowaty | Т | Waived | May 28 |
| 76Jylan WareTSigned as Free AgentMay 2878Jylan WareTWaivedMay 3079Blake HanceTSigned as Free AgentJune 390Brian WallaceTWaivedJuly 2593Corey RobinsonTSigned as Free AgentJuly 2794Trent WilliamsTPlaced on Reserve/Did Not Report ListJuly 2795Casey DunnCWaived/Designated as InjuredJuly 3196Tyler CatalinaGWaivedJuly 3197Donald PennTSigned as Free AgentJuly 3198Hugh ThorntonGSigned as Free AgentJuly 3198Hugh ThorntonGSigned as Free AgentJuly 31123Jerald FosterGWaivedAugust 31124Blake HanceTWaivedAugust 31128Zac KerinGWaivedAugust 31143Hugh ThorntonGWaivedAugust 31152Timon ParrisTSigned to the Practice SquadSeptember179Casey DunnCWaivedSeptemberDEFENSIVE LINE15Stacy McGeeDLReleasedMarch 1325Matt IoannidisDLSigned as College Free AgentApril 3064Austin MaloataDLSigned as College Free AgentApril 3064Austin MaloataDLSigned as College Free AgentAugust 18113 <td< td=""><td>74</td><td>Juwann Bushell-Beatty</td><td>Т</td><td>Waived</td><td>May 28</td></td<> | 74 | Juwann Bushell-Beatty | Т | Waived | May 28 |
| 78Jylan WareTWaivedMay 3079Blake HanceTSigned as Free AgentJune 390Brian WallaceTWaivedJuly 2593Corey RobinsonTSigned as Free AgentJuly 2794Trent WilliamsTPlaced on Reserve/Did Not Report ListJuly 2795Casey DunnCWaived/Designated as InjuredJuly 3196Tyler CatalinaGWaivedJuly 3197Donald PennTSigned as Free AgentJuly 3198Hugh ThorntonGSigned as Free AgentJuly 3199Hugh ThorntonGSigned as Free AgentJuly 31123Jerald FosterGWaivedAugust 31124Blake HanceTWaivedAugust 31125Zimon ParrisTSigned to the Practice SquadSeptember179Casey DunnCWaivedSeptember179Casey DunnCWaivedMagust 31143Hugh ThorntonGWaivedAugust 31152Timon ParrisTSigned to the Practice SquadSeptember152Stacy McGeeDLReleasedMarch 13253Mat IoannidisDLSigned Multi-Year Contract ExtensionApril 1844Ryan BeeDESigned as College Free AgentApril 3064Austin MaloataDLSigned as College Free AgentMay 13113Khairi ClarkDL | 75 | Brian Wallace | Т | Signed as Free Agent | May 28 |
| 79Blake HanceTSigned as Free AgentJune 390Brian WallaceTWaivedJuly 2593Corey RobinsonTSigned as Free AgentJuly 2794Trent WilliamsTPlaced on Reserve/Did Not Report ListJuly 2795Casey DunnCWaived/Designated as InjuredJuly 3196Tyler CatalinaGWaivedJuly 3197Donald PennTSigned as Free AgentJuly 3198Hugh ThorntonGSigned as Free AgentJuly 31123Jerald FosterGWaivedAugust 31124Blake HanceTWaivedAugust 31128Zac KerinGWaivedAugust 31140Corey RobinsonTWaivedAugust 31152Timon ParrisTSigned to the Practice SquadSeptember179Casey DunnCWaivedSeptemberDEFENSIVE LINE15Stacy McGeeDLReleasedMarch 1325Matt IoannidisDLSigned as College Free AgentApril 3064Austin MaloataDLSigned as College Free AgentMay 13113Khairi ClarkDLSigned as College Free AgentAugust 18 | 76 | Jylan Ware | Т | Signed as Free Agent | May 28 |
| 90Brian WallaceTWaivedJuly 2593Corey RobinsonTSigned as Free AgentJuly 2794Trent WilliamsTPlaced on Reserve/Did Not Report ListJuly 2795Casey DunnCWaived/Designated as InjuredJuly 3196Tyler CatalinaGWaivedJuly 3197Donald PennTSigned as Free AgentJuly 3198Hugh ThorntonGSigned as Free AgentJuly 31123Jerald FosterGWaivedAugust 31124Blake HanceTWaivedAugust 31128Zac KerinGWaivedAugust 31140Corey RobinsonTWaivedAugust 31143Hugh ThorntonGWaivedAugust 31152Timon ParrisTSigned to the Practice SquadSeptember179Casey DunnCWaivedSeptemberDEFENSIVE LINE15Stacy McGeeDLReleasedMarch 1325Matt IoannidisDLSigned Multi-Year Contract ExtensionApril 1844Ryan BeeDESigned as College Free AgentApril 3064Austin MaloataDLSigned as College Free AgentMay 13113Khairi ClarkDLSigned as Free AgentAugust 18 | 78 | Jylan Ware | Т | Waived | May 30 |
| 93Corey RobinsonTSigned as Free AgentJuly 2794Trent WilliamsTPlaced on Reserve/Did Not Report ListJuly 2795Casey DunnCWaived/Designated as InjuredJuly 3196Tyler CatalinaGWaivedJuly 3197Donald PennTSigned as Free AgentJuly 3198Hugh ThorntonGSigned as Free AgentJuly 31123Jerald FosterGWaivedAugust 31124Blake HanceTWaivedAugust 31128Zac KerinGWaivedAugust 31140Corey RobinsonTWaivedAugust 31152Timon ParrisTSigned to the Practice SquadSeptember179Casey DunnCWaivedSeptember179Casey DunnCWaivedMarch 1325Matt IoannidisDLSigned Multi-Year Contract ExtensionApril 1844Ryan BeeDESigned as College Free AgentApril 3064Austin MaloataDLSigned as College Free AgentMay 13113Khairi ClarkDLSigned as Free AgentAugust 18 | 79 | Blake Hance | Т | Signed as Free Agent | June 3 |
| 94Trent WilliamsTPlaced on Reserve/Did Not Report ListJuly 2795Casey DunnCWaived/Designated as InjuredJuly 3196Tyler CatalinaGWaivedJuly 3197Donald PennTSigned as Free AgentJuly 3198Hugh ThorntonGSigned as Free AgentJuly 31123Jerald FosterGWaivedAugust 31124Blake HanceTWaivedAugust 31128Zac KerinGWaivedAugust 31140Corey RobinsonTWaivedAugust 31152Timon ParrisTSigned to the Practice SquadSeptember179Casey DunnCWaivedSeptember179Casey DunnCWaivedMarch 1325Matt IoannidisDLSigned Multi-Year Contract ExtensionApril 1844Ryan BeeDESigned as College Free AgentApril 3064Austin MaloataDLSigned as College Free AgentMay 13113Khairi ClarkDLSigned as Free AgentAugust 18 | 90 | Brian Wallace | Т | Waived | July 25 |
| 95Casey DunnCWaived/Designated as InjuredJuly 3196Tyler CatalinaGWaivedJuly 3197Donald PennTSigned as Free AgentJuly 3198Hugh ThorntonGSigned as Free AgentJuly 31123Jerald FosterGWaivedAugust 31124Blake HanceTWaivedAugust 31128Zac KerinGWaivedAugust 31140Corey RobinsonTWaivedAugust 31143Hugh ThorntonGWaivedAugust 31152Timon ParrisTSigned to the Practice SquadSeptember179Casey DunnCWaivedSeptemberDEFENSIVE LINE15Stacy McGeeDL15Stacy McGeeDLSigned Multi-Year Contract ExtensionApril 1844Ryan BeeDESigned as College Free AgentApril 3064Austin MaloataDLSigned as Free AgentMay 13113Khairi ClarkDLSigned as Free AgentAugust 18 | 93 | Corey Robinson | Т | Signed as Free Agent | July 27 |
| 96Tyler CatalinaGWaivedJuly 3197Donald PennTSigned as Free AgentJuly 3198Hugh ThorntonGSigned as Free AgentJuly 31123Jerald FosterGWaivedAugust 31124Blake HanceTWaivedAugust 31128Zac KerinGWaivedAugust 31140Corey RobinsonTWaivedAugust 31143Hugh ThorntonGWaivedAugust 31152Timon ParrisTSigned to the Practice SquadSeptember179Casey DunnCWaivedSeptemberDEFENSIVE LINE15Stacy McGeeDLReleasedMarch 1325Matt IoannidisDLSigned as College Free AgentApril 1844Ryan BeeDESigned as College Free AgentApril 3064Austin MaloataDLSigned as Free AgentMay 13113Khairi ClarkDLSigned as Free AgentAugust 18 | 94 | Trent Williams | Т | Placed on Reserve/Did Not Report List | July 27 |
| 97Donald PennTSigned as Free AgentJuly 3198Hugh ThorntonGSigned as Free AgentJuly 31123Jerald FosterGWaivedAugust 31124Blake HanceTWaivedAugust 31128Zac KerinGWaivedAugust 31140Corey RobinsonTWaivedAugust 31143Hugh ThorntonGWaivedAugust 31152Timon ParrisTSigned to the Practice SquadSeptember179Casey DunnCWaivedSeptemberDEFENSIVE LINE15Stacy McGeeDL15Stacy McGeeDLSigned Multi-Year Contract ExtensionApril 1844Ryan BeeDESigned as College Free AgentApril 3064Austin MaloataDLSigned as Free AgentMay 13113Khairi ClarkDLSigned as Free AgentAugust 18 | 95 | Casey Dunn | С | Waived/Designated as Injured | July 31 |
| 98Hugh ThorntonGSigned as Free AgentJuly 31123Jerald FosterGWaivedAugust 31124Blake HanceTWaivedAugust 31128Zac KerinGWaivedAugust 31140Corey RobinsonTWaivedAugust 31143Hugh ThorntonGWaivedAugust 31152Timon ParrisTSigned to the Practice SquadSeptember179Casey DunnCWaivedSeptemberDEFENSIVE LINE15Stacy McGeeDLReleasedMarch 1325Matt IoannidisDLSigned Multi-Year Contract ExtensionApril 1844Ryan BeeDESigned as College Free AgentApril 3064Austin MaloataDLSigned as Free AgentMay 13113Khairi ClarkDLSigned as Free AgentAugust 18 | 96 | Tyler Catalina | G | Waived | July 31 |
| 123Jerald FosterGWaivedAugust 31124Blake HanceTWaivedAugust 31128Zac KerinGWaivedAugust 31140Corey RobinsonTWaivedAugust 31143Hugh ThorntonGWaivedAugust 31152Timon ParrisTSigned to the Practice SquadSeptember179Casey DunnCWaivedSeptemberDEFENSIVE LINE15Stacy McGeeDLReleasedMarch 1325Matt IoannidisDLSigned Multi-Year Contract ExtensionApril 1844Ryan BeeDESigned as College Free AgentApril 3064Austin MaloataDLSigned as Free AgentMay 13113Khairi ClarkDLSigned as Free AgentAugust 18 | 97 | Donald Penn | Т | Signed as Free Agent | July 31 |
| 124Blake HanceTWaivedAugust 31128Zac KerinGWaivedAugust 31140Corey RobinsonTWaivedAugust 31143Hugh ThorntonGWaivedAugust 31152Timon ParrisTSigned to the Practice SquadSeptember152Timon ParrisCWaivedSeptemberDEFENSIVE LINE15Stacy McGeeDLReleasedMarch 1325Matt IoannidisDLSigned Multi-Year Contract ExtensionApril 1844Ryan BeeDESigned as College Free AgentApril 3064Austin MaloataDLSigned as Free AgentMay 13113Khairi ClarkDLSigned as Free AgentAugust 18 | 98 | Hugh Thornton | G | Signed as Free Agent | July 31 |
| 128Zac KerinGWaivedAugust 31140Corey RobinsonTWaivedAugust 31143Hugh ThorntonGWaivedAugust 31152Timon ParrisTSigned to the Practice SquadSeptember179Casey DunnCWaivedSeptemberDEFENSIVE LINE15Stacy McGeeDLReleasedMarch 1325Matt IoannidisDLSigned Multi-Year Contract ExtensionApril 1844Ryan BeeDESigned as College Free AgentApril 3064Austin MaloataDLSigned as Free AgentMay 13113Khairi ClarkDLSigned as Free AgentAugust 18 | 123 | Jerald Foster | G | Waived | August 31 |
| 140Corey RobinsonTWaivedAugust 31143Hugh ThorntonGWaivedAugust 31152Timon ParrisTSigned to the Practice SquadSeptember179Casey DunnCWaivedSeptemberDEFENSIVE LINE15Stacy McGeeDLReleasedMarch 1325Matt IoannidisDLSigned Multi-Year Contract ExtensionApril 1844Ryan BeeDESigned as College Free AgentApril 3064Austin MaloataDLSigned as Free AgentMay 13113Khairi ClarkDLSigned as Free AgentAugust 18 | 124 | Blake Hance | Т | Waived | August 31 |
| 143 Hugh Thornton G Waived August 31 152 Timon Parris T Signed to the Practice Squad September 179 Casey Dunn C Waived September DEFENSIVE LINE 15 Stacy McGee DL Released March 13 25 Matt Ioannidis DL Signed Multi-Year Contract Extension April 18 44 Ryan Bee DE Signed as College Free Agent April 30 64 Austin Maloata DL Signed as Free Agent May 13 113 Khairi Clark DL Signed as Free Agent August 18 | 128 | Zac Kerin | | Waived | August 31 |
| 152Timon ParrisTSigned to the Practice SquadSeptember179Casey DunnCWaivedSeptemberDEFENSIVE LINE15Stacy McGeeDLReleasedMarch 1325Matt IoannidisDLSigned Multi-Year Contract ExtensionApril 1844Ryan BeeDESigned as College Free AgentApril 3064Austin MaloataDLSigned as Crollege Free AgentMay 13113Khairi ClarkDLSigned as Free AgentAugust 18 | 140 | Corey Robinson | Т | Waived | August 31 |
| 179Casey DunnCWaivedSeptember15Stacy McGeeDLReleasedMarch 1325Matt IoannidisDLSigned Multi-Year Contract ExtensionApril 1844Ryan BeeDESigned as College Free AgentApril 3064Austin MaloataDLSigned as College Free AgentMay 13113Khairi ClarkDLSigned as Free AgentAugust 18 | | 0 | | Waived | August 31 |
| DEFENSIVE LINE15Stacy McGeeDLReleasedMarch 1325Matt IoannidisDLSigned Multi-Year Contract ExtensionApril 1844Ryan BeeDESigned as College Free AgentApril 3064Austin MaloataDLSigned as College Free AgentMay 13113Khairi ClarkDLSigned as Free AgentAugust 18 | 152 | Timon Parris | | | September 1 |
| 15Stacy McGeeDLReleasedMarch 1325Matt IoannidisDLSigned Multi-Year Contract ExtensionApril 1844Ryan BeeDESigned as College Free AgentApril 3064Austin MaloataDLSigned as College Free AgentMay 13113Khairi ClarkDLSigned as Free AgentAugust 18 | 179 | Casey Dunn | С | | September 24 |
| 25Matt IoannidisDLSigned Multi-Year Contract ExtensionApril 1844Ryan BeeDESigned as College Free AgentApril 3064Austin MaloataDLSigned as College Free AgentMay 13113Khairi ClarkDLSigned as Free AgentAugust 18 | 15 | Story McGee | DI | | March 12 |
| 44Ryan BeeDESigned as College Free AgentApril 3064Austin MaloataDLSigned as College Free AgentMay 13113Khairi ClarkDLSigned as Free AgentAugust 18 | | | | | |
| 64Austin MaloataDLSigned as College Free AgentMay 13113Khairi ClarkDLSigned as Free AgentAugust 18 | | | | 8 | |
| 113 Khairi Clark DL Signed as Free Agent August 18 | | • | | | - |
| | | | | 0 0 | |
| | | | DL | Waived | - |
| | | | | | - |
| 5 | | | | | 0 |
| e e | | | | | - |
| 8 | | | | | - |
| | | - | | | - |
| | | | | | September 1 |
| | | - | | 0 | September 2 |
| | | | | - | September 10 |
| 172 Caleb Brantlev DL Placed on Reserve/Iniured List September | 172 | Caleo Brantiev | DL | riaced on Reserve/Influred List | September 13 |

2019 WASHINGTON REDSKINS TRANSACTIONS (BY POSITION)

| | ······ | | | | | |
|-----|-----------------------------|-----|--|--------------|--|--|
| No. | FULL | POS | TRANSACTION | DATE | | |
| 180 | T.Y. McGill | DT | Released | September 24 | | |
| | | | LINEBACKERS | | | |
| 14 | Zach Brown | LB | Released | March 13 | | |
| 22 | Andrew Ankrah | LB | Signed as Free Agent | April 8 | | |
| 24 | DeMarquis Gates | LB | Signed as Free Agent | April 11 | | |
| 29 | Montez Sweat | LB | Draft Selection (Round 1, No. 26 Overall) | April 25 | | |
| 34 | Cole Holcomb | LB | Draft Selection (Round 5, No. 173 Overall) | April 27 | | |
| 37 | Jordan Brailford | LB | Draft Selection (Round 7, No. 253 Overall) | April 27 | | |
| 45 | B.J. Blunt | LB | Signed as College Free Agent | April 30 | | |
| 56 | Cole Holcomb | LB | Signed Contract | May 9 | | |
| 59 | Jordan Brailford | LB | Signed Contract | May 9 | | |
| 69 | Reuben Foster | LB | Placed on Reserve/Injured List | May 22 | | |
| 70 | Jon Bostic | LB | Signed as Free Agent | May 22 | | |
| 77 | Montez Sweat | LB | Signed Contract | May 29 | | |
| 83 | DeMarquis Gates | LB | Waived | June 11 | | |
| | Garrett Sickels | LB | Signed as Free Agent | August 1 | | |
| | Jordan Brailford | LB | Activated off of Physically Unable to Perform List | August 3 | | |
| | Garrett Sickels | LB | Waived/Designated as Injured | August 11 | | |
| | Darrell Williams | LB | Signed as Free Agent | August 11 | | |
| 110 | Myles Humphrey | LB | Waived/Designated as Injured | August 18 | | |
| | Gary Johnson | LB | Signed as Free Agent | August 18 | | |
| 115 | Andrew Ankrah | LB | Waived | August 31 | | |
| 117 | B.J. Blunt | LB | Waived | August 31 | | |
| 122 | Marquis Flowers | LB | Waived | August 31 | | |
| 127 | Gary Johnson | LB | Waived | August 31 | | |
| 142 | Marcus Smith II | LB | Waived | August 31 | | |
| 146 | Darrell Williams | LB | Waived | August 31 | | |
| 156 | Darrell Williams | LB | Signed to the Practice Squad | September 1 | | |
| 159 | Jordan Brailford | LB | Placed on Reserve/Injured List | September 1 | | |
| 162 | Chris Odom | LB | Signed to the Practice Squad | September 2 | | |
| 163 | Tanner Vallejo | LB | Signed Off Waivers | September 2 | | |
| 178 | Noah Spence | LB | Signed as a Free Agent | September 18 | | |
| 16 | | c | DEFENSIVE BACKS | NG 1.14 | | |
| | Landon Collins | S | Signed as Unrestricted Free Agent | March 14 | | |
| 17 | Dominique Rodgers-Cromartie | DB | Signed as Free Agent | March 15 | | |
| 36 | Jimmy Moreland | CB | Draft Selection (Round 7, No. 227 Overall) | April 27 | | |
| 38 | Alex Carter | DB | Waived | April 30 | | |
| 42 | Harlan Miller | DB | Waived | April 30 | | |
| 48 | JoJo McIntosh | S | Signed as College Free Agent | April 30 | | |
| 58 | Jimmy Moreland | CB | Signed Contract | May 9 | | |
| 63 | Deion Harris | DB | Signed as College Free Agent | May 13 | | |
| 67 | Joshua Holsey | DB | Waived | May 13 | | |
| 84 | Ashton Lampkin | CB | Signed as Free Agent | June 11 | | |
| 87 | Danny Johnson | CB | Placed on Active/Physically Unable to Perform List | July 24 | | |
| | D.J. White | DB | Signed as Free Agent | August 2 | | |
| | Dejuan Neal | DB | Signed as Free Agent | August 11 | | |
| | DeJuan Neal | DB | Waived | August 18 | | |
| | Adonis Alexander | CB | Waived | August 31 | | |
| | Deion Harris | CB | Waived | August 31 | | |
| 130 | Ashton Lampkin | CB | Waived | August 31 | | |
| | JoJo McIntosh | S | Waived | August 31 | | |
| | Jeremy Reaves | S | Waived | August 31 | | |
| | D.J. White | CB | Waived | August 31 | | |
| 148 | | CB | Signed to the Practice Squad | September 1 | | |
| 153 | Jeremy Reaves | S | Signed to the Practice Squad | September 1 | | |
| 167 | 0 | CB | Waived, Designated Injured | September 10 | | |
| 170 | Simeon Thomas | CB | Signed to the Active Roster | September 10 | | |

2019 WASHINGTON REDSKINS TRANSACTIONS (BY POSITION)

| No. | FULL | POS | TRANSACTION | DATE |
|-----|-----------------------------|-----|-----------------------------------|--------------|
| 175 | Aaron Colvin | CB | Signed as a Free Agent | September 13 |
| 176 | Deion Harris | CB | Signed to the Practice Squad | September 13 |
| 177 | Dominique Rodgers-Cromartie | CB | Placed on Reserve/Injured List | September 18 |
| | | | SPECIALISTS | |
| 101 | Andrew East | | Waived | August 2 |
| | | | COACHES | |
| 8 | Brian Angelichio | | Named Tight Ends Coach | January 25 |
| 10 | Matt Cavanaugh | | Named Senior Offensive Assistant | January 29 |
| 7 | Ray Horton | | Named Defensive Back Coach | January 25 |
| 6 | Nate Kaczor | | Named Special Teams Coordinator | January 19 |
| 9 | Kevin O'Connell | | Promoted to Offensive Coordinator | January 29 |
| 12 | Tim Rattay | | Named Quarterbacks Coach | February 8 |
| 11 | Rob Ryan | | Named Inside Linebackers Coach | January 30 |
| | | | | |

2019 STATISTICS

WASHINGTON REDSKINS / WEEK 4 / THROUGH MONDAY, SEPTEMBER 30, 2019

| WON 0. LOST 4 | | | | * BUSHING | No. Yds Avg Long TD 3 90 2.7 10 1 16 46 2.9 11 0 2 23 11.5 14 0 10 2 23 11.5 14 0 10 18 1.8 5 0 3 16 5.3 8 0 1 4 4.0 4 0 3 2 0.7 5 0 68 199 2.9 14 1 126 590 4.7 42 3 No. Yds Avg Long TD 20 251 12.6 39 0 18 149 8.3 22 2 16 257 16.1 69t 3 15 109 7.3 14 1 10 123 12.3 48t 1 5 58 11.6 20 0 4 45 11.3 21 0 3 27 9.0 13 0 3 23 7.7 14 0 10 107 10.7 69t 7 102 1038 10.2 53t 10 No. Yds Avg Long TD 2 6 3.0 6 0 1 23 23.0 23 10 1 11 11.0 11 0 101 1077 10.7 69t 7 102 1038 10.2 53t 10 No. Yds Avg Long TD 2 6 3.0 6 0 1 23 23.0 23 0 7 145 20.7 59 2 No. Yds Avg Long TD 2 6 3.0 6 0 1 23 23.0 23 0 7 145 20.7 59 2 No. Yds Avg Net TB In Lg B 16 837 52.3 48.5 0 8 66 0 11 560 50.9 45.4 1 4 57 0 Ret FC Yds Avg Long TD 5 3 41 8.2 11 0 5 3 41 8.2 11 0 11 2 61 5.5 17 0 No. Yds Avg Long TD 9 205 22.8 45 0 9 205 22.8 45 0 9 205 22.8 45 0 9 205 22.8 45 0 9 205 22.8 45 0 11 2 61 5.5 17 0 No. Yds Avg Long TD 9 205 22.8 45 0 9 205 22.8 45 0 9 205 22.8 45 0 11 2 61 5.5 17 0 No. Yds Avg Long TD 9 205 22.8 45 0 9 205 22.8 45 0 9 205 22.8 45 0 11 2 61 5.5 17 0 No. Yds Avg Long TD 9 205 22.8 45 0 9 205 22. |
|---|---|---|---|--|---|
| 09/08 T. 27-32 | at Phi | ladelphia | 69 796 | Peterson | 33 90 2 7 10 1 |
| 09/15 L 21-31 | Dallas | radorphira | 75,128 | Thompson | 16 46 2 9 11 0 |
| 09/23 L 15-31 | Chicag | 0 | 67,327 | Haskins | 2 23 11.5 14 0 |
| 09/29 L 3-24 | at N.Y | . Giants | 74,149 | Guice | 10 18 1.8 5 0 |
| 10/06 | New En | aland | , = | S. Sims | 3 16 5.3 8 0 |
| 10/13 | at Mia | n i | | Smallwood | 1 4 4.0 4 0 |
| 10/20 | San Fra | ancisco | | Keenum | 3 2 0.7 5 0 |
| 10/24 | at Min | nesota | | TEAM | 68 199 2.9 14 1 |
| 11/03 | at Buf | falo | | OPPONENTS | 126 590 4.7 42 3 |
| 11/17 | N.Y. J | ets | | * RECEIVING | No. Yds Avg Long TD |
| 11/24 | Detroi | t | | Thompson | 20 251 12.6 39 0 |
| 12/01 | at Car | olina | | Richardson | 18 149 8.3 22 2 |
| 12/08 | at Gree | en Bav | | McLaurin | 16 257 16.1 69t 3 |
| 12/15 | Philad | elphia | | Ouinn | 15 109 7.3 14 1 |
| 12/22 | N.Y. G | iants | | V. Davis | 10 123 12.3 48t 1 |
| 12/29 | at Dal | las | | Sprinkle | 5 58 11.6 20 0 |
| | W | ash. | . 990 | Harmon | 4 45 11.3 21 0 |
| TOTAL FIRST DOW | NS | 67 | 92 | S. Sims | 3 27 9.0 13 0 |
| Rushing | | 8 | 29 | Smallwood | 3 23 7.7 14 0 |
| Passing | | 53 | 53 | Guice | 3 20 6.7 8 0 |
| Penalty | | 6 | 10 | Peterson | 3 4 1.3 7 0 |
| 3rd Down: Mad | e/Att | 12/42 | 34/54 | R. Davis | 1 11 11.0 11 0 |
| 3rd Down Pct. | | 28.6 | 63.0 | TEAM | 101 1077 10.7 69t 7 |
| 4th Down: Mad | e/Att | 6/8 | 2/3 | OPPONENTS | 102 1038 10.2 53t 10 |
| 4th Down Pct. | | 75.0 | 66.7 | * INTERCEPTIONS | No. Yds Avg Long TD |
| POSSESSION AVG. | | 26:07 | 33:54 | Dunbar | 2 6 3.0 6 0 |
| TOTAL NET YARDS | | 1185 | 1597 | Nicholson | 1 23 23.0 23 0 |
| Avg. Per Game | | 296.3 | 399.3 | Norman | 1 2 2.0 2 0 |
| Total Plays | | 229 | 262 | TEAM | 4 31 7.8 23 0 |
| Avg. Per Play | | 5.2 | 6.1 | OPPONENTS | 7 145 20.7 59 2 |
| NET YARDS RUSHI | NG | 199 | 590 | * PUNTING | No. Yds Avg Net TB In Lg B |
| Avg. Per Game | | 49.8 | 147.5 | Way | 16 837 52.3 48.5 0 8 66 0 |
| Total Rushes | | 68 | 126 | TEAM | 16 837 52.3 48.5 0 8 66 0 |
| NET YARDS PASSI | NG | 986 | 1007 | OPPONENTS | 11 560 50.9 45.4 1 4 57 0 |
| Avg. Per Game | | 246.5 | 251.8 | * PUNT RETURNS | Ret FC Yds Avg Long TD |
| Sacked/Yards | Lost | 9/91 | 5/31 | Quinn | 5 3 41 8.2 11 0 |
| Gross Yards | | 1077 | 1038 | TEAM | 5 3 41 8.2 11 0 |
| Att./Completi | ons 1 | 52/101 | 131/102 | OPPONENTS | 11 2 61 5.5 17 0 |
| Completion Pc | t. | 66.4 | 77.9 | * KICKOFF RETURNS | No. Yds Avg Long TD |
| Had Intercept | ed | 7 | 4 | S. Sims | 9 205 22.8 45 0 |
| PUNTS/AVERAGE | | 16/52.3 | 11/50.9 | TEAM | 9 205 22.8 45 0 |
| NET PUNTING AVG | | 16/48.5 | 11/45.4 | OPPONENTS * FIELD GOALS Hopkins TEAM OPPONENTS | 3 63 21.0 29 0 |
| PENALTIES/YARDS | | 39/259 | 28/226 | * FIELD GOALS | 1-19 20-29 30-39 40-49 50+ |
| FUMBLES/BALL LO | ST | 3/2 | 4/2 | Hopkins | 0/0 1/1 1/1 2/3 0/0 |
| TOUCHDOWNS | | 8 | 15 | TEAM | 0/0 1/1 1/1 2/3 0/0 |
| Rushing | | 1 | 3 | OPPONENTS | 0/0 2/2 2/2 0/1 0/0 |
| Passing | | 7 | 10 | Hopkins: (41G, 48G) OPP: (22G) (25G) (44 | () (43N, 35G) (21G) |
| Returns | | 0 | 2 | OPP: (22G) (25G) (44 | N, 38G) (30G) |
| * SCORE BY PERI | ODS Q | 1 Q2 Q3 | Q4 OT PTS | | |
| TEAM | | | 20 0 66 | | |
| OPPONENTS | | | 24 0 118 | | |
| * SCORING | | | | | |
| DCOILTING | | | FG S PTS | | |
| Hopkins | 0 0 0 | 0 6/6 | 4/5018 | | |
| Hopkins McLaurin | 0 0 0 3 0 3 | 0 6/6 0 | | | |
| Hopkins McLaurin Richardson | 0 0 0 3 0 3 2 0 2 | 0 6/6 0 | 4/5018 | | |
| Hopkins McLaurin Richardson V. Davis | 0 0 0 3 0 3 2 0 2 1 0 1 | 0 6/6 0 0 | 4/50 18 0 18 | | |
| Hopkins McLaurin Richardson V. Davis Peterson | 0 0 0 3 0 3 2 0 2 | 0 6/6 0 0 | 4/5018 018 012 | | |
| Hopkins McLaurin Richardson V. Davis Peterson Quinn | $\begin{array}{ccccccc} 0 & 0 & 0 \\ 3 & 0 & 3 \\ 2 & 0 & 2 \\ 1 & 0 & 1 \\ 1 & 1 & 0 \\ 1 & 0 & 1 \end{array}$ | 0 6/6 0 0 0 0 | 4/5018 018 012 06 06 06 06 | | |
| Hopkins McLaurin Richardson V. Davis Peterson Quinn | 0 0 0 3 0 3 2 0 2 1 0 1 1 1 0 1 0 1 9 1 7 | 0 6/6 0 0 0 0 | 4/5018 018 012 06 06 06 | | |
| Hopkins McLaurin Richardson V. Davis Peterson Quinn TEAM OPPONENTS | $\begin{array}{ccccccc} 0 & 0 & 0 \\ 3 & 0 & 3 \\ 2 & 0 & 2 \\ 1 & 0 & 1 \\ 1 & 1 & 0 \\ 1 & 0 & 1 \\ 8 & 1 & 7 \\ 15 & 3 & 10 \end{array}$ | 0 6/6 0 0 0 0 0 0 0 6/6 2 14/14 | 4/5018 018 012 06 06 06 | | |
| Hopkins McLaurin Richardson V. Davis Peterson Quinn | $\begin{array}{ccccccc} 0 & 0 & 0 \\ 3 & 0 & 3 \\ 2 & 0 & 2 \\ 1 & 0 & 1 \\ 1 & 1 & 0 \\ 1 & 0 & 1 \\ 8 & 1 & 7 \\ 15 & 3 & 10 \end{array}$ | 0 6/6 0 0 0 0 0 0 0 6/6 2 14/14 | 4/5018 018 012 06 06 06 | | |
| Hopkins McLaurin Richardson V. Davis Peterson Quinn TEAM OPPONENTS 2-Pt Conv: TM 0 SACKS: Ioannidi | 0 0 0 0 3 0 3 2 0 2 1 0 1 1 1 0 1 0 1 8 1 7 15 3 10 -2, OPP s 1, Ker | 0 6/6 0 0 0 0 6/6 2 14/14 1-1 rigan 1, 1 | 4/ 5 0 18 0 18 0 6 0 6 0 6 4/ 5 0 66 4/ 5 0 118 | | |
| Hopkins McLaurin Richardson V. Davis Peterson Quinn TEAM OPPONENTS 2-Pt Conv: TM 0 SACKS: Ioannidi Norman 1, Sweat | 0 0 0 0 3 0 3 2 0 2 1 0 1 1 1 0 1 1 1 0 1 8 1 7 15 3 10 -2, OPP s 1, Ker: 1, TM 5 | 0 6/6 0 0 0 0 6/6 2 14/14 1-1 rigan 1, 1 | 4/ 5 0 18 0 18 0 6 0 6 0 6 4/ 5 0 66 4/ 5 0 118 | | |
| Hopkins McLaurin Richardson V. Davis Peterson Quinn TEAM OPPONENTS 2-Pt Conv: TM 0 SACKS: Ioannidi | 0 0 0 0 3 0 3 2 0 2 1 0 1 1 1 0 1 1 1 0 1 8 1 7 15 3 10 -2, OPP s 1, Ker: 1, TM 5 | 0 6/6 0 0 0 0 6/6 2 14/14 1-1 rigan 1, 1 | 4/ 5 0 18 0 18 0 6 0 6 0 6 4/ 5 0 66 4/ 5 0 118 | | |
| Hopkins McLaurin Richardson V. Davis Peterson Quinn TEAM OPPONENTS 2-Pt Conv: TM 0 SACKS: Ioannidi Norman 1, Sweat FUM/LOST: Keenu | 0 0 0 0 3 0 3 2 0 2 1 0 1 1 1 0 1 1 1 0 1 8 1 7 15 3 10 -2, OPP s 1, Ker: 1, TM 5 | 0 6/6 0 0 0 0 2 14/14 1-1 rigan 1, 1 , OPP 9 | 4/ 5 0 18 0 18 0 12 0 6 0 6 4/ 5 0 66 4/ 5 0 118 McKinzy 1, | | |
| Hopkins McLaurin Richardson V. Davis Peterson Quinn TEAM OPPONENTS 2-Pt Conv: TM 0 SACKS: Ioannidi Norman 1, Sweat FUM/LOST: Keenu * PASSING | 0 0 0 0 3 0 3 2 0 2 1 0 1 1 1 0 1 1 1 0 1 8 1 7 15 3 10 -2, OPP s 1, Ker: 1, TM 5 | 0 6/6 0 0 0 0 2 14/14 1-1 rigan 1, 1 , OPP 9 Att Cmy | 4/ 5 0 18 0 18 0 12 0 6 0 6 4/ 5 0 66 4/ 5 0 118 McKinzy 1, p Yds Cmp% | | nt Int% Long Sack/Lost Rating |
| Hopkins McLaurin Richardson V. Davis Peterson Quinn TEAM OPPONENTS 2-Pt Conv: TM 0 SACKS: Ioannidi Norman 1, Sweat FUM/LOST: Keenum | 0 0 0 0 3 0 3 2 0 2 1 0 1 1 1 0 1 1 1 0 1 8 1 7 15 3 10 -2, OPP s 1, Ker: 1, TM 5 | 0 6/ 6 0 0 0 6/ 6 2 14/14 1-1 rigan 1, 1 , OPP 9 Att Cmy 135 | 4/ 5 0 18 0 19 0 12 0 6 0 6 4/ 5 0 66 4/ 5 0 118 McKinzy 1, p Yds Cmp% 92 970 68.3 | 1 7.19 7 5.2 | 4 3.0 69t 7/ 70 93.8 |
| Hopkins McLaurin Richardson V. Davis Peterson Quinn TEAM OPPONENTS 2-Pt Conv: TM 0 SACKS: Ioannidi Norman 1, Sweat FUM/LOST: Keenu * PASSING Keenum Haskins | 0 0 0 0 3 0 3 2 0 2 1 0 1 1 1 0 1 1 1 0 1 8 1 7 15 3 10 -2, OPP s 1, Ker: 1, TM 5 | 0 6/ 6 0 0 0 6/ 6 2 14/14 1-1 rigan 1, 1 7 0PP 9 Att Cmu 135 | 4/ 5 0 18 0 18 0 12 0 6 6/ 5 0 6 4/ 5 0 6 4/ 5 0 118 McKinzy 1, c Yds Cmp% 92 970 68.3 9 107 52.3 | 1 7.19 7 5.2 9 6.29 0 0.0 | 4 3.0 69t 7/ 70 93.8 3 17.6 39 2/ 21 32.8 |
| Hopkins McLaurin Richardson V. Davis Peterson Quinn TEAM OPPONENTS 2-Pt Conv: TM 0 SACKS: Ioannidi Norman 1, Sweat FUM/LOST: Keenum | 0 0 0 0 3 0 3 2 0 2 1 0 1 1 1 0 1 1 1 0 1 8 1 7 15 3 10 -2, OPP s 1, Ker: 1, TM 5 | 0 6/ 6 0 0 0 6/ 6 2 14/14 1-1 rigan 1, 1 rigan 1, 1 1-3 5 17 152 1 | 4/ 5 0 18 0 19 0 12 0 6 0 6 4/ 5 0 66 4/ 5 0 118 McKinzy 1, p Yds Cmp% 92 970 68.3 | 1 7.19 7 5.2 9 6.29 0 0.0 4 7.09 7 4.6 | 4 3.0 69t 7/ 70 93.8 3 17.6 39 2/ 21 32.8 7 4.6 69t 9/ 91 83.1 |

| | | | 2015 V | VASHIN | IGTON | REDSK | INS STA | TISTIC | S | | | | |
|----------------------|-------|------|----------|----------|--------------|---------|----------|---------|---------|-------|----|----|--------|
| | | | | REGUL | AR SEASO | N DEFEN | SIVE STA | TISTICS | | | | | |
| | | (TAC | KLES, TF | L, QBP/H | AND PD A | CCORDI | NG TO CO | DACHES' | FILM RE | VIEW) | | | |
| Player | Total | Solo | Asst. | TFL | Sacks | Yds | QBP | Ints | Yds | PD | FF | FR | Safety |
| Cole Holcomb | 36 | 25 | 11 | 3 | 0 | 0 | 2 | 0 | 0 | 1 | 1 | 0 | 0 |
| Landon Collins | 44 | 32 | 12 | 6 | 0 | 0 | 0 | 0 | 0 | 0 | 0 | 0 | 0 |
| Montez Sweat | 22 | 14 | 8 | 3 | 1 | 14 | 5 | 0 | 0 | 0 | 0 | 0 | 0 |
| Quinton Dunbar | 9 | 8 | 1 | 0 | 0 | 0 | 0 | 2 | 6 | 3 | 0 | 0 | 0 |
| Montae Nicholson | 29 | 20 | 9 | 0 | 0 | 0 | 0 | 1 | 23 | 2 | 0 | 1 | 0 |
| Daron Payne | 22 | 10 | 12 | 2 | 0 | 0 | 7 | 0 | 0 | 2 | 0 | 0 | 0 |
| Matt Ioannidis | 27 | 17 | 10 | 1.5 | 1 | 9 | 10 | 0 | 0 | 16 | 2 | 1 | 0 |
| Jon Bostic | 36 | 24 | 12 | 0 | 0 | 0 | 1 | 0 | 0 | 0 | 0 | 0 | 0 |
| Shaun Dion Hamilton | 12 | 10 | 2 | 0 | 0 | 0 | 0 | 0 | 0 | 0 | 0 | 0 | 0 |
| Josh Norman | 19 | 17 | 2 | 1 | 1 | 0 | 0 | 1 | 2 | 4 | 0 | 0 | 0 |
| Jimmy Moreland | 18 | 15 | 3 | 0 | 0 | 0 | 0 | 0 | 0 | 1 | 0 | 0 | 0 |
| Tim Settle | 9 | 5 | 4 | 0 | 0 | 0 | 0 | 0 | 0 | 0 | 1 | 0 | 0 |
| Jonathan Allen | 13 | 6 | 7 | 0 | 0 | 0 | 5 | 0 | 0 | 0 | 0 | 0 | 0 |
| Ryan Kerrigan | 8 | 4 | 3 | 2 | 1 | 8 | 13 | 0 | 0 | 0 | 0 | 0 | 0 |
| D. Rodgers-Cromartie | 6 | 4 | 2 | 0 | 0 | 0 | 0 | 0 | 0 | 0 | 0 | 0 | 0 |
| Cassanova McKinzy | 1 | 1 | 0 | 1 | 1 | 0 | 1 | 0 | 0 | 0 | 0 | 0 | 0 |
| Caleb Brantley | 0 | 0 | 0 | 0 | 0 | 0 | 0 | 0 | 0 | 0 | 0 | 0 | 0 |
| Noah Spence | 1 | 0 | 1 | 0 | 0 | 0 | 2 | 0 | 0 | 0 | 0 | 0 | 0 |
| Josh Harvey-Clemons | 0 | 0 | 0 | 0 | 0 | 0 | 0 | 0 | 0 | 0 | 0 | 0 | 0 |
| Deshazor Everett | 3 | 2 | 1 | 0 | 0 | 0 | 0 | 0 | 0 | 0 | 0 | 0 | 0 |
| Trevvon Hester | 3 | 1 | 2 | 0 | 0 | 0 | 1 | 0 | 0 | 0 | 0 | 1 | 0 |
| Fabian Moreau | 6 | 4 | 2 | 0 | 0 | 0 | 0 | 0 | 0 | 1 | 0 | 0 | 0 |
| Ryan Anderson | 8 | 6 | 2 | 0 | 0 | 0 | 4 | 0 | 0 | 0 | 0 | 0 | 0 |
| TOTALS | 331 | 225 | 106 | 19.5 | 5 | 31 | 51 | 4 | 31 | 30 | 4 | 3 | 0 |

REGULAR SEASON SPECIAL TEAMS STATISTICS

| | | (AU | AULUIKIDI NU | | AUDITONIC | III WEREN | LEW1 | | | | |
|-------------------|-------|------|--------------|----|-----------|-------------|--------|--------------|---------------|--------|-----|
| Player | Total | Solo | Asst. | FF | FR | PATs Blk | FG Blk | Punts Blk | Inside 20* | Safety | TDs |
| Deshazor Everett | 2 | 1 | 1 | 0 | 0 | 0 | 0 | 0 | 0 | 0 | 0 |
| Cole Holcomb | 1 | 1 | 0 | 0 | 0 | 0 | 0 | 0 | 0 | 0 | 0 |
| Nick Sundberg | 1 | 1 | 0 | 0 | 0 | 0 | 0 | 0 | 0 | 0 | 0 |
| Troy Apke | 2 | 1 | 1 | 0 | 0 | 0 | 0 | 0 | 0 | 0 | 0 |
| Kelvin Harmon | 1 | 1 | 0 | 0 | 0 | 0 | 0 | 0 | 0 | 0 | 0 |
| Wendell Smallwood | 1 | 1 | 0 | 0 | 0 | 0 | 0 | 0 | 0 | 0 | 0 |
| Simeon Thomas | 0 | 0 | 0 | 0 | 0 | 0 | 0 | 0 | 0 | 0 | 0 |
| J.P. Holtz | 1 | 0 | 1 | 0 | 0 | 0 | 0 | 0 | 0 | 0 | 0 |
| TOTAL | 9 | 6 | 3 | 0 | 0 | 0 | 0 | 0 | 0 | 0 | 0 |

*Indicates player who downed a punt/tackled a returner inside the 20. Fair catches/punts out of bounds not included.

RECORD WHEN ...

2019 WASHINGTON REDSKINS STATISTICS

0-0

0-1

0-0

0-4

0-0

0-0

0-0

0-0

0-0

vs. NFC West

vs. NFC North

vs. NFC South

vs. AFC East

vs. AFC West

vs. AFC North

vs. AFC South

vs. AFC

vs. NFC

| | W-L |
|--------------------------------|-----|
| dskins win time of possession | 0-0 |
| dskins lose time of possession | 0-4 |
| Time of possession is even | 0-0 |
| Redskins win turnover battle | 0-1 |
| Redskins lose turnover battle | 0-1 |
| Turnover battle is even | 0-2 |
| edskins wear Burgundy pants | 0-3 |

Redskins wear Burgundy pants 0-0

Redskins win time of no

Redskins lose time of po

- Redskins wear Gold pants Redskins wear White pants 0-1
- Redskins wear Throwback pants 0-0
- 0-1 Redskins wear Burgundy jerseys
- Redskins wear White jersevs 0-3
- Redskins wear Throwback jerseys 0-0
- Redskins score 17 points or less 0-2 0-0
- Opponent scores 17 points or less 0-2 Redskins score 18 points or more
- 0-4 Opponent scores 18 points or more
- W-L Redskins score first 0-2Opponent scores first 0-2Redskins score on first possession 0-1 0-2 Redskins lead after 1st quarter Redskins trail after 1st quarter 0-2 Score tied after 1st quarter 0-0 0-1 Redskins lead at halftime Redskins trail at halftime 0-3 Score tied at halftime 0-0 Redskins lead after 3rd quarter 0-00-4 Redskins trail after 3rd quarter 0-0Score tied after 3rd quarter Redskins score under two-minute warning 0-1 0-0 Opponent scores under two-minute warning Game goes to overtime 0-0 0-3 vs. NFC East vs. NFC East at home 0-1 vs. NFC East on road 0-2

W-L Redskins Overall 0-4Redskins at FedExField 0-2Redskins on the road 0-2 Redskins on Sunday Night 0-0 Redskins on Monday Night 0-1 Redskins on Thursday Night 0-0 Redskins on grass 0-3Redskins on artificial turf 0-1 Redskins in a dome 0-0 Redskins in September 0-4Redskins in October 0-0 0-0 Redskins in November Redskins in December 0-0 0-0 Redskins in January Redskins win coin toss 0 - 1Redskins lose coin toss 0-3 Redskins total 0-199 net yards 0-1 Redskins total 200-299 net yards 0-1 0-2Redskins total 300-399 net yards Redskins total 400+ net yards 0-0 0-4 0-0 0-0

Redskins total 0-99 rushing yards Redskins total 100-149 rushing yards Redskins total 150+ rushing yards Redskins have (a) 100-yard rusher(s) Redskins total 0-149 passing yards Redskins total 150-199 passing yards Redskins total 200-299 passing yards Redskins total 300+ passing yards

0-0

0 - 1

0-0

0 - 1

0-2

0-2

Redskins have a 300-yard passer

| Player | @PHI | DAL | CHI | @NYG | NE | MIA | PAR | MIN | | NJJ | DET | CAR | GB | PHI | NYG | DAL | GP-GS-DNP-INA |
|------------------------------------|------------|------------|------------|------------|-----|-----|-----|----------|-----|------|-----|-----|----|-----|-----|-----|--------------------|
| Allen, Jonathan | DT | INA | DT | DT | INE | MIA | 51 | MIN | BUT | 1433 | DEI | CAR | GB | rm | NIG | DAL | 3-3-0-1 |
| Anderson, Ryan | SUB | SUB | SUB | SUB | | | | | - | - | - | | | - | - | _ | 4-0-0-0 |
| Apke, Troy | SUB | SUB | SUB | SUB | | | | | | | | | | | | | 4-0-0-0 |
| Bergstrom, Tony | SUB | SUB | SUB | C | | | - | | | | | - | - | | | | 4-1-0-0 |
| Bostic, Jon | MLB | MLB | MLB | MLB | | | | | | | | | | | | | 4-4-0-0 |
| Brantley, Caleb | SUB | IR | IR | IR | | | | | | | | | | | | | 1-0-0-3 |
| Christian Sr., Geron | SUB | SUB | SUB | SUB | | | | | | | | | | | | | 4-0-0-0 |
| Collins, Landon | SS | SS | SS | SS | | | | 1 | | | | | | | | | 4-4-0-0 |
| Colvin, Aaron | NWT | INA | DNP | INA | | | | 1 | | | | | | | | | 0-0-1-2 |
| Davis, Vernon | SUB | SUB | TE | SUB | | | | | | | | | | | | | 3-1-0-0 |
| Dunbar, Quinton | CB | INA | INA | CB | | | | | | | | | | | | | 2-2-0-2 |
| Everett, Deshazor | SUB | SUB | SUB | SUB | | | | | | | | | | | | | 4-0-0-0 |
| Flowers Sr., Ereck | LG | LG | LG | LG | | | | | | | | | | | | | 4-4-0-0 |
| Guice, Derrius | RB | IR | IR | IR | | | | | | | | | | | | | 1-1-0-3 |
| Hamilton, Shaun Dion | SUB | SUB | SUB | SUB | | | | | | | | | | | | | 4-0-0-0 |
| Harvey-Clemons, Josh | SUB | SUB | SUB | SUB | | | | | | | | | | | | | 4-0-0-0 |
| Haskins Jr., Dwayne | DNP | DNP | DNP | SUB | | | | | | | | | | | | | 0-1-3-0 |
| Hester, Treyvon | INA | SUB | SUB | SUB | | | | | | | | | | | | | 3-0-0-1 |
| Holcomb, Cole | MLB | MLB | MLB | MLB | | | | | | | | | | | | | 4-4-0-0 |
| Holtz, J.P. | SUB | NWT | NWT | NWT | | | | | | | | | | | | | 1-0-0-3 |
| Hopkins, Dustin | SUB | SUB | SUB | SUB | _ | | _ | | | | | | | | | | 4-0-0-0 |
| Ioannidis, Matt | SUB | DT | DT | DT | | | | - | | | | | | | | | 4-3-0-0 |
| Keenum, Case | QB | QB | QB | QB | | - | - | - | | | | - | - | | | | 4-4-0-0 |
| Kerrigan, Ryan | OLB | OLB | OLB | OLB | | | | - | | | | | | | | | 4-4-0-0 |
| Martin, Wes McCov, Colt | INA INA | INA INA | INA INA | RG INA | - | - | - | - | | | | - | - | - | | | 1-1-0-3 0-0-0-4 |
| | | | | | | - | - | <u> </u> | | | | - | - | | | | |
| McGill, T.Y. McKinzy, Cassanova | NWT SUB | DNP SUB | INA SUB | NWT INA | - | - | - | <u> </u> | | | | - | - | | | | 0-0-1-1 3-0-0-1 |
| McLaurin, Terry | WR | WR | WR | INA | | | | | | | | | | | | | 4-4-0-0 |
| McLaurin, Terry Moreau, Fabian | INA | INA | CB | SUB | _ | | | - | | | | | | | | | 2-1-0-2 |
| Moreau, Fabian Moreland, Jimmy | CB | SUB | CB | SUB | | | | | | | | | | | | | 4-2-0-0 |
| Moreland, Jimmy Moses, Morgan | RT | RT | RT | RT | _ | | | - | | | | | | | | | 4-2-0-0 |
| Moses, Morgan Nicholson, Montae | FS | FS | FS | FS | | | | | | | | | | | | | 4-4-0-0 |
| Norman, Josh | CB | CB | CB | CB | - | - | - | | | | | - | - | | | | 4-4-0-0 |
| Payne, Daron | DT | DT | DT | DT | | | | | | | | | | | | | 4-4-0-0 |
| Penn, Donald | LT | LT | LT | LT | - | - | - | | | | | - | - | | | | 4-4-0-0 |
| Peterson, Adrian | INA | RB | RB | RB | | | | | | | | | | | | | 3-3-0-1 |
| Pierschacher, Ross | INA | INA | INA | SUB | | - | - | | | | | - | - | | | _ | 1-0-0-3 |
| Quinn, Trey | WR | WR | SUB | WR | | | | | | | | | | | | | 4-3-0-0 |
| Reed, Jordan | INA | INA | INA | INA | - | - | | | | | | | | | | | 0-0-0-4 |
| Richardson Jr., Paul | WR | SUB | WR | WR | | | | | | | | | | | | | 4-3-0-0 |
| Rodgers-Cromartie, Dominique | SUB | CB | IR | IR | | | | | | | | | | | | | 2-0-0-2 |
| Roullier, Chase | С | С | С | INA | | | | | | | | | | | | | 3-3-0-1 |
| Scherff, Brandon | RG | RG | RG | INA | | | | | | | | | | | | | 3-3-0-1 |
| Settle, Tim | SUB | DT | SUB | SUB | | | | | | | | | | | | | 4-1-0-0 |
| Sims Jr., Steven | SUB | SUB | SUB | SUB | | | | | | | | | | | | | 4-0-0-0 |
| Smallwood, Wendell | SUB | SUB | SUB | SUB | | | | 1 | | | | | | | | | 4-0-0-0 |
| Spence, Noah | NWT | NWT | DNP | SUB | | | | 1 | | | | | | | | | 1-0-1-0 |
| Sprinkle, Jeremy | TE | TE | TE | TE | | | | | | | | | | | | | 4-4-0-0 |
| Stroman, Greg | SUB | NWT | NWT | NWT | | | | | | | | | | | | | 1-0-0-0 |
| Sundberg, Nick | SUB | SUB | SUB | SUB | | | | | | | | | | | | | 4-0-0-0 |
| Swear, Montez | OLB | OLB | OLB | OLB | | | | | | | | | | | | | 4-4-0-0 |
| Thompson, Chris | SUB | SUB | SUB | SUB | | | | | | | | | | | | | 4-0-0-0 |
| Vallejo, Tanner | SUB | SUB | SUB | SUB | | | | | | | | | | | | | 4-0-0-0 |
| Way, Tress | SUB | SUB | SUB | SUB | | | | | | | | | | | | | 4-0-0-0 |
| | | | | | | | | | | | | | | | | | |
| | | | | | | | | | | | | | | | | | |
| | | | | | _ | | | | | | | | | | | | |
| | - | | | | | | _ | | | | | | | | | | |
| | I | | | | | | | - | | | | | | | | | |
| | - | | | | | | | - | | | | - | - | | | | |
| | I | | | | | | | - | | | | | | | | | |
| | | | | | | | - | | | | | | | | | | |
| | I | | | | | | | - | | | | | | | | | |
| | | | | | | | _ | - | | | | | | | | | |
| | l | - | | | | | | l | - | - | - | | | | - | | |
| | - | | - | | | | - | - | | | | - | - | - | | | |
| | L | | | | _ | | | <u> </u> | | | | | | | | | |
| | - | | | | - | | - | - | | | | - | - | - | | | |
| | | | | | | | | | | | | | | | | | |
| | - | | | | - | | - | - | | | | - | - | - | | | |
| | L | | | | _ | | | <u> </u> | | | | - | - | | | | |
| | - | | | | | | - | <u> </u> | | | | - | - | | | | |
| | | | | | _ | | | - | | | | | | | | | |
| | - | | | | | | - | <u> </u> | | | | - | - | | | | |
| | | | | | | | | | | | | | | | | | |
| | 1 | | | | | | _ | - | | | | | | | | | |
| | | | | | | | | | | | | | | | | | |
| | - | | | | - | | - | - | | | | - | - | - | | | |
| | | | | | | | | - | | | | | | | | | |
| | - | | | | | | | - | | | | | | | | | |
| | | | | | | | | | | | | | | | | | |
| | 1 | | | | - | | - | 1 | | | | | - | | | | |
| | | | | | | | 1 | | | | | | | | | | |

| | | | | | STARTING | LINEUPS | | | | | |
|--|-------------|----------|---------------|--------------|---------------|-------------|---------------|-------------------|------------|--------------|--------------|
| | | | | | OFFE | ENSE | | | | | |
| | WR | LT | LG | С | RG | RT | TE | WR | QB | RB | WR/RB/TE |
| 9/8 @PHI | T. McLaurin | D. Penn | E. Flowers Sr | C. Roullier | B. Scherff | M. Moses | J. Sprinkle | P. Richardson Jr. | C. Keenum | D. Guice | T. Quinn |
| 9/15 DAL | T. McLaurin | D. Penn | E. Flowers Sr | C. Roullier | B. Scherff | M. Moses | J. Sprinkle | P. Richardson Jr. | C. Keenum | A. Peterson | T. Quinn |
| 9/22 CHI | T. McLaurin | D. Penn | E. Flowers Sr | C. Roullier | B. Scherff | M. Moses | J. Sprinkle | P. Richardson Jr. | C. Keenum | A. Peterson | V. Davis |
| 9/29 @NYG | T. Quinn | D. Penn | E. Flowers Sr | T. Bergstorm | W. Martin | M. Moses | J. Sprinkle | P. Richardson Jr. | C. Keenum | A. Peterson | R. Davis |
| 10/6 NE | | | | | | | | | | | |
| 10/13 @MIA | | | | | | | | | | | |
| 10/20 SF | | | | | | | | | | | |
| 10/24 MIA | | | | | | | | | | | |
| 11/3 @BUF | | | | | | | | | | | |
| 11/17 NYJ | | | | | | | | | | | |
| 11/24 DET | | | | | | | | | | | |
| 12/1 @CAR | | | | | | | | | | | |
| 12/8 @GB | | | | | | | | | | | |
| 12/15 PHI | | | | | | | | | | | |
| 12/22 NYG | | | | | | | | | | | |
| 12/29 @DAL | | | | | | | | | | | |
| | DT | DT | OLB | MLB | DEFE WLB | MLB/DB | CB | CB | s | s | CB/DL |
| 9/8 @PHI | J. Allen | D. Payne | M. Sweat | J. Bostic | R. Kerrigan | C. Holcomb | O. Dunbar | J. Norman | L. Collins | M. Nicholson | J. Moreland |
| 9/15 DAL | T. Settle | D. Payne | M. Sweat | J. Bostic | R. Kerrigan | | Rodgers-Croma | J. Norman | L. Collins | M. Nicholson | M. Ioannidis |
| 9/22 CHI | J. Allen | D. Payne | M. Sweat | J. Bostic | R. Kerrigan | J. Moreland | F. Moreau | J. Norman | L. Collins | M. Nicholson | M. Ioannidis |
| 9/29 @NYG | J. Allen | D. Payne | M. Sweat | J. Bostic | R. Kerrigan | C. Holcomb | Q. Dunbar | J. Norman | L. Collins | M. Nicholson | M. Ioannidis |
| 10/6 NE | 5. 7 men | D. Fujik | M. Offent | 5. 100000 | it. iteringun | c. noicomo | | | | | |
| | | | | | | | | | | M. Menoboli | |
| 10/12 @MIA | | | | | | | | | | | |
| 10/13 @MIA 10/20 SF | | | | | | | | | | | |
| 10/20 SF | | | | | | | | | | 51.14161301 | |
| 10/20 SF 10/24 MIA | | | | | | | | | | | |
| 10/20 SF 10/24 MIA 11/3 @BUF | | | | | | | | | | | |
| 10/20 SF 10/24 MIA 11/3 @BUF 11/17 NYJ | | | | | | | | | | | |
| 10/20 SF 10/24 MIA 11/3 @BUF 11/17 NYJ 11/24 DET | | | | | | | | | | | |
| 10/20 SF 10/24 MIA 11/3 @BUF 11/17 NYJ 11/24 DET 12/1 @CAR | | | | | | | | | | | |
| 10/20 SF 10/24 MIA 11/3 @BUF 11/17 NYJ 11/24 DET 12/1 @CAR 12/8 @GB | | | | | | | | | | | |
| 10/20 SF 10/24 MIA 11/3 @BUF 11/17 NYJ 11/24 DET 12/1 @CAR 12/8 @GB 12/15 PHI | | | | | | | | | | | |
| 10/20 SF 10/24 MIA 11/3 @BUF 11/17 NYJ 11/24 DET 12/1 @CAR 12/8 @GB | | | | | | | | | | | |

| | | | | | | | | | | | | | | | | REDS | SKINS/ | OPPON | ENTS TOT | ALS | | |
|------------|------|-------|-------|------|------|-------|------|------|-------|-------|------|-------|------|------------|-----|--------|--------|-------|----------|-----|--------|------|
| | | | | | | | | | | | | | | | | | J | REDSK | INS | | | |
| | | FIRST | DOWNS | 5 | | | | | TOTAL | OFFEN | SE | | | | IN | T BY R | EDSKI | NS | PUNTS | I | PUNT R | ETUR |
| | Tot. | Rush | Pass | Pen. | Yds. | Plays | Rush | Att. | Avg. | Pass | Att. | Comp. | Int. | Sk. (Yds.) | No. | Yds. | Long | TD | NoAvg. | No. | Yds. | Avg. |
| 9/8 @PHI | 15 | 0 | 15 | 0 | 398 | 58 | 28 | 13 | 2.2 | 380 | 44 | 30 | 0 | 1 10 | 0 | 0 | 0 | 0 | 5-54.4 | 1 | 11 | 11.0 |
| 9/15 DAL | 19 | 4 | 12 | 3 | 255 | 55 | 47 | 17 | 2.8 | 208 | 37 | 26 | 0 | 1 13 | 1 | 0 | 0 | 0 | 4-49.5 | 1 | 9 | 9.0 |
| 9/22 CHI | 25 | 2 | 20 | 3 | 356 | 68 | 69 | 21 | 3.3 | 287 | 43 | 30 | 3 | 4 45 | 1 | 2 | 2 | 0 | 1-45.0 | 2 | 15 | 7.5 |
| 9/29 @NYG | 8 | 2 | 6 | 0 | 176 | 48 | 55 | 17 | 3.2 | 121 | 28 | 15 | 4 | 3 23 | 2 | 6 | 6 | 0 | 6-53.2 | 1 | 6 | 6.0 |
| 10/6 NE | | | | | | 1 | | | | | | | | 1 | | | | | | | | |
| 10/13 @MIA | | | | | | | | | | | | | | | | | | | | | | |
| 10/20 SF | | | | | | | | | | | | | | | | | | | | | | |
| 10/24 MIA | | | | | | | | | | | | | | | | | | | | | | |
| 11/3 @BUF | | | | | | | | | | | | | | | | | | | | | | |
| 11/17 NYJ | | | | | | | | | | | | | | | | | | | | | | |
| 11/24 DET | | | | | | | | | | | | | | | | | | | | | | |
| 12/1 @CAR | | | | | | | | | | | | | | | | | | | | | | |
| 12/8 @GB | | | | | | | | | | | | | | | | | | | | | | |
| 12/15 PHI | | | | | | | | | | | | | | | | | | | | | | |
| 12/22 NYG | | | | | | | | | | | | | | | | | | | | | | |
| 12/29 @DAL | | | | | | | | | | | | | | | | | | | | | | |
| TOTALS | 67 | 8 | 53 | 6 | 1185 | 229 | 199 | 68 | 2.9 | 996 | 152 | 101 | 7 | 9 (-68) | 4 | 8 | 6 | 0 | 5-54.4 | 5 | 41 | 8.2 |

| | _ | | | | | | | | | | | | | | | | 0 | PPONE | INTS | | | |
|------------|------|-------|------|------|------|-------|------|------|-------|-------|------|-------|------|------------|-----|-------|------|-------|--------|-----|--------|------|
| | | FIRST | DOWN | 5 | | | | 1 | TOTAL | OFFEN | SE | | | | INT | BY OI | PONE | NTS | PUNTS | 1 | PUNT R | ETUR |
| | Tot. | Rush | Pass | Pen. | Yds. | Plays | Rush | Att. | Avg. | Pass | Att. | Comp. | Int. | Sk. (Yds.) | No. | Yds. | Long | TD | NoAvg. | No. | Yds. | Avg. |
| 9/8 @PHI | 22 | 9 | 13 | 0 | 436 | 71 | 123 | 31 | 4.0 | 313 | 39 | 28 | 0 | 1 0 | 0 | 0 | 0 | 0 | 3-51.3 | 4 | 46 | 11.5 |
| 9/15 DAL | 25 | 11 | 12 | 2 | 474 | 65 | 213 | 34 | 6.3 | 261 | 30 | 26 | 1 | 18 | 1 | 23 | 23 | 0 | 2-50.5 | 2 | 4 | 2.0 |
| 9/22 CHI | 21 | 2 | 15 | 4 | 298 | 58 | 90 | 24 | 3.8 | 208 | 31 | 25 | 1 | 3 23 | 3 | 96 | 59 | 1 | 3-46.7 | 1 | 3 | 3.0 |
| 9/29 @NYG | 24 | 7 | 13 | 4 | 389 | 68 | 164 | 37 | 4.4 | 225 | 31 | 23 | 1 | 0.0 | 4 | 49 | 32 | 1 | 3-55.0 | 4 | 8 | 2.0 |
| 10/6 NE | | | | | | 1 | 1 | | | | | | | 1 | | | | | | | | |
| 10/13 @MIA | | | | | | | | | | | | | | | | | | | | | | |
| 10/20 SF | | | | | | | | | | | | | | | | | | | | | | |
| 10/24 MIA | | | | | | | | | | | | | | | | | | | | | | |
| 11/3 @BUF | | | | | | | | | | | | | | | | | | | | | | |
| 11/17 NYJ | | | | | | | | | | | | | | | | | | | | | | |
| 11/24 DET | | | | | | | | | | | | | | | | | | | | | | |
| 12/1 @CAR | | | | | | | | | | | | | | | | | | | | | | |
| 12/8 @GB | | | | | | | | | | | | | | | | | | | | | | |
| 12/15 PHI | | | | | | | | | | | | | | | | | | | | | | |
| 12/22 NYG | | | | | | | | | | | | | | | | | | | | | | |
| 12/29 @DAL | 1 | | | | | | | | | | | | | | | | | | | | | |
| TOTALS | 92 | 29 | 53 | 10 | 1597 | 262 | 590 | 126 | 4.7 | 1007 | 131 | 102 | 3 | 5 (-31) | 8 | 168 | 0 | 2 | 3-51.3 | 11 | 61 | 5.5 |

| | | | | | PASSING | | | | | |
|------------|-----|-----|-----|-------|--------------|----|-----|----|----------|-------|
| | _ | | | | 8 Case Keenu | m | | | | |
| | ATT | COM | YDS | PERC | YDS/ATT | TD | INT | LG | SK (YDS) | RATE |
| 9/8 @PHI | 44 | 30 | 380 | 68.2% | 8.6 | 3 | 0 | 69 | 1 (10) | 117.6 |
| 9/15 DAL | 37 | 26 | 221 | 70.3% | 6.0 | 2 | 0 | 27 | 1 (13) | 103.5 |
| 9/22 CHI | 43 | 30 | 332 | 69.8% | 7.7 | 2 | 3 | 33 | 4 (45) | 78.8 |
| 9/29 @NYG | 11 | 6 | 37 | 54.5% | 3.4 | 0 | 1 | 14 | 1 (2) | 23.7 |
| 10/6 NE | | | | | | | | | | |
| 10/13 @MIA | | | | | | | | | | |
| 10/20 SF | | | | | | | | | | |
| 10/24 MIA | | | | | | | | | | |
| 11/3 @BUF | | | | | | | | | | |
| 11/17 NYJ | | | | | | | | | | |
| 11/24 DET | | | | | | | | | | |
| 12/1 @CAR | | | | | | | | | | |
| 12/8 @GB | | | | | | | | | | |
| 12/15 PHI | | | | | | | | | | |
| 12/22 NYG | | | | | | | | | | |
| 12/29 @DAL | | | | | | | | | | |
| TOTALS | 135 | 92 | 970 | 68.1% | 7.2 | 7 | 4 | 69 | 1 (10) | 93.8 |

| | | | | | 7 Dwayne Haski | ns Jr. | | | | |
|------------|-----|-----|-----|--------|----------------|------------|-----|----|----------|------|
| | ATT | COM | YDS | PERC | YDS/ATT | TD | INT | LG | SK (YDS) | RATE |
| 9/8 @PHI | | | | | Di | d Not Play | | | | |
| 9/15 DAL | | | | | Di | d Not Play | | | | |
| 9/22 CHI | | | | | Di | d Not Play | | | | |
| 9/29 @NYG | 17 | 9 | 107 | 52.90% | 10.7 | 0 | 3 | 37 | 2 (21) | 32.8 |
| 10/6 NE | | | • | | | • | | | | |
| 10/13 @MIA | | | | | | | | | | |
| 10/20 SF | | | | | | | | | | |
| 10/24 MIA | | | | | | | | | | |
| 11/3 @BUF | | | | | | | | | | |
| 11/17 NYJ | | | | | | | | | | |
| 11/24 DET | | | | | | | | | | |
| 12/1 @CAR | | | | | | | | | | |
| 12/8 @GB | | | | | | | | | | |
| 12/15 PHI | | | | | | | | | | |
| 12/22 NYG | | | | | | | | | | |
| 12/29 @DAL | | | | | | | | | | |
| TOTALS | 17 | 9 | 107 | 52.9% | 6.3 | 0 | 3 | 37 | 0 (0) | 32.8 |

| | | | | | 12 Colt McCo | by | | | | |
|------------|-----|-----|-----|------|--------------|------------|-----|----|----------|------|
| | ATT | COM | YDS | PERC | YDS/ATT | TD | INT | LG | SK (YDS) | RATE |
| 9/8 @PHI | | | | | Di | d Not Play | | | | |
| 9/15 DAL | | | | | Di | d Not Play | | | | |
| 9/22 CHI | | | | | Di | d Not Play | | | | |
| 9/29 @NYG | | | | | | | | | | |
| 10/6 NE | | | | | | | | | | |
| 10/13 @MIA | | | | | | | | | | |
| 0/20 SF | | | | | | | | | | |
| 0/24 MIA | | | | | | | | | | |
| 1/3 @BUF | | | | | | | | | | |
| 1/17 NYJ | | | | | | | | | | |
| 1/24 DET | | | | | | | | | | |
| 2/1 @CAR | | | | | | | | | | |
| 2/8 @GB | | | | | | | | | | |
| 2/15 PHI | | | | | | | | | | |
| 2/22 NYG | | | | | | | | | | |
| 2/29 @DAL | | | | | | | | | | |
| TOTALS | 0 | 0 | 0 | 0 | 0 | 0 | 0 | 0 | 0 (0) | 0.0 |

| | | | | | RUS | SHING | | | | | |
|------------|-----|-----|---------------|----|-----|------------|-----|-----|--------------|-----|----|
| - | | 29 |) Derrius Gui | ce | | _ | | 26 | Adrian Peter | son | |
| | ATT | YDS | AVG. | LG | TD |] | ATT | YDS | AVG. | LG | TD |
| 9/8 @PHI | 10 | 18 | 1.8 | 5 | 0 | 9/8 @PHI | | | Inactive | | |
| 9/15 DAL | | | Inactive | | | 9/15 DAL | 10 | 25 | 2.5 | 10 | 1 |
| 9/22 CHI | | | Inactive | | | 9/22 CHI | 12 | 37 | 3.1 | 7 | 0 |
| 9/29 @NYG | | | Inactive | | | 9/29 @NYG | 11 | 28 | 2.5 | 9 | 0 |
| 10/6 NE | | | | | | 10/6 NE | | | | | |
| 10/13 @MIA | | | | | | 10/13 @MIA | | | | | |
| 10/20 SF | | | | | | 10/20 SF | | | | | |
| 10/24 MIA | | | | | | 10/24 MIA | | | | | |
| 11/3 @BUF | | | | | | 11/3 @BUF | | | | | |
| 11/17 NYJ | | | | | | 11/17 NYJ | | | | | |
| 11/24 DET | | | | | | 11/24 DET | | | | | |
| 12/1 @CAR | | | | | | 12/1 @CAR | | | | | |
| 12/8 @GB | | | | | | 12/8 @GB | | | | | |
| 12/15 PHI | | | | | | 12/15 PHI | | | | | |
| 12/22 NYG | | | | | | 12/22 NYG | | | | | |
| 12/29 @DAL | | | | | | 12/29 @DAL | | | | | |
| TOTALS | 10 | 18 | 1.8 | 5 | 0 | TOTALS | 33 | 90 | 2.7 | 10 | 1 |

| | | 34 W | endall Small | wood | | | | 25 | Chris Thomp | son | |
|------------|-----|------|--------------|------|----|------------|-----|-----|-------------|-----|----|
| | ATT | YDS | AVG. | LG | TD | | ATT | YDS | AVG. | LG | TD |
| 9/8 @PHI | 0 | 0 | 0 | 0 | 0 | 9/8 @PHI | 3 | 10 | 3.3 | 7 | 0 |
| 9/15 DAL | 1 | 4 | 4.0 | 4 | 0 | 9/15 DAL | 2 | 3 | 1.5 | 2 | 0 |
| 9/22 CHI | 0 | 0 | 0.0 | 0 | 0 | 9/22 CHI | 7 | 29 | 4.1 | 11 | 0 |
| 9/29 @NYG | 0 | 0 | 0.0 | 0 | 0 | 9/29 @NYG | 4 | 4 | 1.0 | 3 | 0 |
| 10/6 NE | | | | | | 10/6 NE | | 1 | | | |
| 10/13 @MIA | | | | | | 10/13 @MIA | | | | | |
| 10/20 SF | | | | | | 10/20 SF | | | | | |
| 10/24 MIA | | | | | | 10/24 MIA | | | | | |
| 11/3 @BUF | | | | | | 11/3 @BUF | | | | | |
| 11/17 NYJ | | | | | | 11/17 NYJ | | | | | |
| 11/24 DET | | | | | | 11/24 DET | | | | | |
| 12/1 @CAR | | | | | | 12/1 @CAR | | | | | |
| 12/8 @GB | | | | | | 12/8 @GB | | | | | |
| 12/15 PHI | | | | | | 12/15 PHI | | | | | |
| 12/22 NYG | | | | | | 12/22 NYG | | | | | |
| 12/29 @DAL | | | | | | 12/29 @DAL | | | | | |
| TOTALS | 1 | 4 | 4.0 | 4 | 0 | TOTALS | 16 | 46 | 2.9 | 11 | 0 |

| | | 8 | Case Keenu | m | | | | 7 Dv | vayne Haskin | s Jr. | |
|------------|-----|-----|------------|----|----|------------|-----|------|--------------|-------|----|
| _ | ATT | YDS | AVG. | LG | TD | | ATT | YDS | AVG. | LG | TD |
| 9/8 @PHI | 0 | 0 | 0.0 | 0 | 0 | 9/8 @PHI | | | Did Not Play | | |
| 9/15 DAL | 1 | -1 | -1.0 | -1 | 0 | 9/15 DAL | | | Did Not Play | | |
| 9/22 CHI | 2 | 3 | 1.5 | 5 | 0 | 9/22 CHI | | | Did Not Play | | |
| 9/29 @NYG | 0 | 0 | 0.0 | 0 | 0 | 9/29 @NYG | 2 | 23 | 11.5 | 14 | 0 |
| 10/6 NE | | | | | | 10/6 NE | | | | | |
| 10/13 @MIA | | | | | | 10/13 @MIA | | | | | 1 |
| 10/20 SF | | | | | | 10/20 SF | | | | | 1 |
| 10/24 MIA | | | | | | 10/24 MIA | | | | | 1 |
| 11/3 @BUF | | | | | | 11/3 @BUF | | | | | 1 |
| 11/17 NYJ | | | | | | 11/17 NYJ | | | | | 1 |
| 11/24 DET | | | | | | 11/24 DET | | | | | 1 |
| 12/1 @CAR | | | | | | 12/1 @CAR | | | | | 1 |
| 12/8 @GB | | | | | | 12/8 @GB | | | | | 1 |
| 12/15 PHI | | | | | | 12/15 PHI | | | | | |
| 12/22 NYG | | | | | | 12/22 NYG | | | | | 1 |
| 12/29 @DAL | | | | | | 12/29 @DAL | | | | | |
| TOTALS | 3 | 2 | 0.7 | 5 | 0 | TOTALS | 2 | 23 | 11.5 | 14 | 0 |

| | | | | | RECI | EIVING | | | | | |
|------------|-----|-----------|---------|----|------|------------|-----|-----|-------------|-----|----|
| | | 85 Vernor | 1 Davis | | | | | 13 | Kelvin Harn | ion | |
| | REC | YDS | AVG. | LG | TD | | REC | YDS | AVG. | LG | TD |
| 9/8 @PHI | 4 | 59 | 14.8 | 48 | 1 | 9/8 @PHI | 2 | 31 | 15.5 | 21 | 0 |
| 9/15 DAL | 3 | 29 | 9.7 | 15 | 0 | 9/15 DAL | 0 | 0 | 0.0 | 0 | 0 |
| 9/22 CHI | 2 | 30 | 15.0 | 15 | 0 | 9/22 CHI | 0 | 0 | 0 | 0 | 0 |
| 9/29 @NYG | 1 | 5 | 5.0 | 5 | 0 | 9/29 @NYG | 2 | 14 | 7.0 | 9 | 0 |
| 10/6 NE | | | | | | 10/6 NE | | | | | |
| 10/13 @MIA | | | | | | 10/13 @MIA | | | | | |
| 10/20 SF | | | | | | 10/20 SF | | | | | |
| 10/24 MIA | | | | | | 10/24 MIA | | | | | |
| 11/3 @BUF | | | | | | 11/3 @BUF | | | | | |
| 11/17 NYJ | | | | | | 11/17 NYJ | | | | | |
| 11/24 DET | | | | | | 11/24 DET | | | | | |
| 12/1 @CAR | | | | | | 12/1 @CAR | | | | | |
| 12/8 @GB | | | | | | 12/8 @GB | | | | | |
| 12/15 PHI | | | | | | 12/15 PHI | | | | | |
| 12/22 NYG | | | | | | 12/22 NYG | | | | | |
| 12/29 @DAL | | | | | | 12/29 @DAL | | | | | |
| TOTALS | 10 | 123 | 12.3 | 48 | 1 | TOTALS | 4 | 45 | 11.3 | 21 | 0 |

| | | | 82 J.P. Holtz | | | | _ | 17 | Terry McLau | ırin | |
|------------|-----|-----|---------------|----|----|------------|-----|-----|--------------|------|----|
| | REC | YDS | AVG. | LG | TD | | REC | YDS | AVG. | LG | TD |
| 9/8 @PHI | 0 | 0 | 0.0 | 0 | 0 | 9/8 @PHI | 5 | 125 | 25 | 69 | 1 |
| 9/15 DAL | | l | Not With Tean | 1 | | 9/15 DAL | 5 | 62 | 12.4 | 27 | 1 |
| 9/22 CHI | | 1 | Not With Tean | 1 | | 9/22 CHI | 6 | 70 | 11.7 | 17 | 1 |
| 9/29 @NYG | | ſ | Not With Tean | 1 | | 9/29 @NYG | | | Did Not Play | | |
| 10/6 NE | | | | | | 10/6 NE | | | | | |
| 10/13 @MIA | | | | | | 10/13 @MIA | | | | | |
| 10/20 SF | | | | | | 10/20 SF | | | | | |
| 10/24 MIA | | | | | | 10/24 MIA | | | | | |
| 11/3 @BUF | | | | | | 11/3 @BUF | | | | | |
| 11/17 NYJ | | | | | | 11/17 NYJ | | | | | |
| 11/24 DET | | | | | | 11/24 DET | | | | | |
| 12/1 @CAR | | | | | | 12/1 @CAR | | | | | |
| 12/8 @GB | | | | | | 12/8 @GB | | | | | |
| 12/15 PHI | | | | | | 12/15 PHI | | | | | |
| 12/22 NYG | | | | | | 12/22 NYG | | | | | |
| 12/29 @DAL | | | | | | 12/29 @DAL | | | | | |
| TOTALS | 0 | 0 | 0 | 0 | 0 | TOTALS | 16 | 257 | 16.1 | 69 | 3 |

| | | 1 | 8 Trey Quin | n | | | | 8 | 6 Jordan Ree | ed | |
|------------|-----|-----|-------------|----|----|------------|-----|-----|--------------|----|----|
| _ | REC | YDS | AVG. | LG | TD | | REC | YDS | AVG. | LG | TD |
| 9/8 @PHI | 4 | 33 | 8.3 | 14 | 1 | 9/8 @PHI | | | Inactive | | |
| 9/15 DAL | 4 | 36 | 9.0 | 12 | 0 | 9/15 DAL | | | Inactive | | |
| 9/22 CHI | 5 | 30 | 6.0 | 7 | 0 | 9/22 CHI | | | Inactive | | |
| 9/29 @NYG | 2 | 10 | 5.0 | 6 | 0 | 9/29 @NYG | | | Inactive | | |
| 10/6 NE | | | | | | 10/6 NE | | | | | |
| 10/13 @MIA | | | | | | 10/13 @MIA | | | | | |
| 10/20 SF | | | | | | 10/20 SF | | | | | |
| 10/24 MIA | | | | | | 10/24 MIA | | | | | |
| 11/3 @BUF | | | | | | 11/3 @BUF | | | | | |
| 11/17 NYJ | | | | | | 11/17 NYJ | | | | | |
| 11/24 DET | | | | | | 11/24 DET | | | | | |
| 12/1 @CAR | | | | | | 12/1 @CAR | | | | | |
| 12/8 @GB | | | | | | 12/8 @GB | | | | | |
| 12/15 PHI | | | | | | 12/15 PHI | | | | | |
| 12/22 NYG | | | | | | 12/22 NYG | | | | | |
| 12/29 @DAL | | | | | | 12/29 @DAL | | | | | |
| TOTALS | 15 | 109 | 7.3 | 14 | 1 | TOTALS | 0 | 0 | 0 | 0 | 0 |

| | | 10 Pa | ul Richardso | on Jr. | | _ | | 15 | Steven Sims | Jr. | |
|------------|-----|-------|--------------|--------|----|------------|-----|-----|-------------|-----|----|
| | REC | YDS | AVG. | LG | TD | | REC | YDS | AVG. | LG | TD |
| 9/8 @PHI | 4 | 36 | 9.0 | 17 | 0 | 9/8 @PHI | 0 | 0 | 0.0 | 0 | 0 |
| 9/15 DAL | 3 | 16 | 5.3 | 9 | 1 | 9/15 DAL | 1 | 3 | 3.0 | 3 | 0 |
| 9/22 CHI | 8 | 83 | 10.4 | 22 | 1 | 9/22 CHI | 2 | 30 | 15.0 | 13 | 0 |
| 9/29 @NYG | 3 | 14 | 4.7 | 6 | 0 | 9/29 @NYG | 0 | 0 | 0.0 | 0 | 0 |
| 10/6 NE | | | | | | 10/6 NE | | | | | |
| 10/13 @MIA | | | | | | 10/13 @MIA | | | | | |
| 10/20 SF | | | | | | 10/20 SF | | | | | |
| 10/24 MIA | | | | | | 10/24 MIA | | | | | |
| 11/3 @BUF | | | | | | 11/3 @BUF | | | | | |
| 11/17 NYJ | | | | | | 11/17 NYJ | | | | | |
| 11/24 DET | | | | | | 11/24 DET | | | | | |
| 12/1 @CAR | | | | | | 12/1 @CAR | | | | | |
| 12/8 @GB | | | | | | 12/8 @GB | | | | | |
| 12/15 PHI | | | | | | 12/15 PHI | | | | | |
| 12/22 NYG | | | | | | 12/22 NYG | | | | | |
| 12/29 @DAL | | | | | | 12/29 @DAL | | | | | |
| TOTALS | 18 | 149 | 8.3 | 40t | 2 | TOTALS | 3 | 33 | 11.0 | 13 | 0 |

| _ | 87 | Jeremy Sprir | ıkle | | | 29 |) Derrius Gui | ce | |
|-----|-----|--------------|------|----|-----|-----|---------------|----|----|
| REC | YDS | AVG. | LG | TD | REC | YDS | AVG. | LG | TD |

2019 WASHINGTON REDSKINS STATISTICS

| 9/8 @PHI | 1 | 8 | 8.0 | 8 | 0 | 9/8 @PHI | 3 | 20 | 6.7 | 8 | 0 |
|------------|---|----|------|----|---|------------|---|----|----------|---|---|
| 9/15 DAL | 1 | 11 | 11.0 | 11 | 0 | 9/15 DAL | | | Inactive | | |
| 9/22 CHI | 2 | 19 | 9.5 | 11 | 0 | 9/22 CHI | | | Inactive | | |
| 9/29 @NYG | 1 | 20 | 20.0 | 20 | 0 | 9/29 @NYG | | | Inactive | | |
| 10/6 NE | | | | | | 10/6 NE | | | | | |
| 10/13 @MIA | | | | | | 10/13 @MIA | | | | | |
| 10/20 SF | | | | | | 10/20 SF | | | | | |
| 10/24 MIA | | | | | | 10/24 MIA | | | | | |
| 11/3 @BUF | | | | | | 11/3 @BUF | | | | | |
| 11/17 NYJ | | | | | | 11/17 NYJ | | | | | |
| 11/24 DET | | | | | | 11/24 DET | | | | | |
| 12/1 @CAR | | | | | | 12/1 @CAR | | | | | |
| 12/8 @GB | | | | | | 12/8 @GB | | | | | |
| 12/15 PHI | | | | | | 12/15 PHI | | | | | |
| 12/22 NYG | | | | | | 12/22 NYG | | | | | |
| 12/29 @DAL | | | | | | 12/29 @DAL | | | | | |
| TOTALS | 5 | 58 | 11.6 | 20 | 0 | TOTALS | 3 | 20 | 6.7 | 8 | 0 |

| | | 29 | Adrian Peter | son | | _ | | 34 W | endall Small | wood | |
|------------|-----|-----|--------------|-----|----|------------|-----|------|--------------|------|----|
| | REC | YDS | AVG. | LG | TD | | REC | YDS | AVG. | LG | TD |
| 9/8 @PHI | | | Inactive | | | 9/8 @PHI | 0 | 0 | 0.0 | 0 | 0 |
| 9/15 DAL | 2 | 7 | 3.5 | 7 | 0 | 9/15 DAL | 2 | 9 | 4.5 | 5 | 0 |
| 9/22 CHI | 1 | -3 | -3.0 | -3 | 0 | 9/22 CHI | 0 | 0 | 0.0 | 0 | 0 |
| 9/29 @NYG | 0 | 0 | 0.0 | 0 | 0 | 9/29 @NYG | 1 | 14 | 14.0 | 14 | 0 |
| 10/6 NE | | | | | | 10/6 NE | | | | | |
| 10/13 @MIA | | | | | | 10/13 @MIA | | | | | |
| 10/20 SF | | | | | | 10/20 SF | | | | | |
| 10/24 MIA | | | | | | 10/24 MIA | | | | | |
| 11/3 @BUF | | | | | | 11/3 @BUF | | | | | |
| 11/17 NYJ | | | | | | 11/17 NYJ | | | | | |
| 11/24 DET | | | | | | 11/24 DET | | | | | |
| 12/1 @CAR | | | | | | 12/1 @CAR | | | | | |
| 12/8 @GB | | | | | | 12/8 @GB | | | | | |
| 12/15 PHI | | | | | | 12/15 PHI | | | | | |
| 12/22 NYG | | | | | | 12/22 NYG | | | | | |
| 12/29 @DAL | | | | | | 12/29 @DAL | | | | | |
| TOTALS | 3 | 4 | 1.3 | 7 | 0 | TOTALS | 3 | 23 | 7.7 | 0 | 0 |

| | | 25 | Chris Thomp | son | |
|------------|-----|-----|-------------|-----|----|
| | REC | YDS | AVG. | LG | TD |
| 9/8 @PHI | 7 | 68 | 9.7 | 18 | 0 |
| 9/15 DAL | 5 | 48 | 9.6 | 16 | 0 |
| 9/22 CHI | 4 | 79 | 19.8 | 33 | 0 |
| 9/29 @NYG | 4 | 56 | 14.0 | 39 | 0 |
| 10/6 NE | | | | | |
| 10/13 @MIA | | | | | |
| 10/20 SF | | | | | |
| 10/24 MIA | | | | | |
| 11/3 @BUF | | | | | |
| 11/17 NYJ | | | | | |
| 11/24 DET | | | | | |
| 12/1 @CAR | | | | | |
| 12/8 @GB | | | | | |
| 12/15 PHI | | | | | |
| 12/22 NYG | | | | | |
| 12/29 @DAL | | | | | |
| TOTALS | 20 | 251 | 12.6 | 39 | 0 |

25 Chris Thompson

2019 WASHINGTON REDSKINS STATISTICS

DEFENSIVE LINE 99 Caleb Brantley 95 Jonathan Allen TOT SOLO ASST. SACKS/YDS TFL INT. FR FF TOT SOLO ASST. SACKS/YDS TFL INT. FR FF 9/8 @PH 0/0 0 0 0 0 9/8 @PHI 0 0 0 0 0 0 0 0 0 0 0 9/15 DAL 9/15 DAL Inactive Inactive 9/22 CHI 3 2 1 0/00 0 0 0 9/22 CHI Inactive 9/29 @NYG 4 0 4 0 0 0 0 9/29 @NYG Inactive 10/6 NE 10/6 NE 10/13 @MIA 10/13 @MIA 10/20 SF 10/20 SF 10/24 MIA 10/24 MIA 11/3 @BUF 11/3 @BUF 11/17 NYJ 11/17 NYJ 11/24 DET 11/24 DET 12/1 @CAR 12/1 @CAR 12/8 @GB 12/8 @GB 12/15 PHI 12/15 PHI 12/22 NYG 12/22 NYG 12/29 @DAL 12/29 @DAL 0/0 0 0 0 TOTALS 0/0 TOTALS 0 0 0 0 1 2 5 0 0 0 0

| | | | 96 T | reyvon Hester | | | | | | | | 98 N | 4att Ioannidis | | | | |
|------------|-----|------|-------|---------------|-----|------|----|----|------------|-----|------|-------|----------------|-----|------|-----|----|
| | TOT | SOLO | ASST. | SACKS/YDS | TFL | INT. | FR | FF | | TOT | SOLO | ASST. | SACKS/YDS | TFL | INT. | FR | FF |
| 9/8 @PHI | | | | Inactive | | | | | 9/8 @PHI | 3 | 1 | 2 | 0/0 | 0 | 0 | 0 | 0 |
| 9/15 DAL | 0 | 0 | 0 | 0/0 | 0 | 0 | 0 | 0 | 9/15 DAL | 5 | 4 | 1 | 0/0 | 0 | 0 | 0 | 0 |
| 9/22 CHI | 0 | 0 | 0 | 0/0 | 0 | 0 | 0 | 0 | 9/22 CHI | 4 | 3 | 1 | 1/9 | 1 | 0 | 0 | 0 |
| 9/29 @NYG | 2 | 0 | 2 | 0/0 | 0 | 0 | 1 | 0 | 9/29 @NYG | 7 | 2 | 5 | 0/0 | 0 | 0 | 0 | 0 |
| 10/6 NE | | | | | | | | | 10/6 NE | | | | | | | | |
| 10/13 @MIA | | | | | | | | | 10/13 @MIA | | | | | | | | |
| 10/20 SF | | | | | | | | | 10/20 SF | | | | | | | | |
| 10/24 MIA | | | | | | | | | 10/24 MIA | | | | | | | | |
| 11/3 @BUF | | | | | | | | | 11/3 @BUF | | | | | | | | |
| 11/17 NYJ | | | | | | | | | 11/17 NYJ | | | | | | | i I | |
| 11/24 DET | | | | | | | | | 11/24 DET | | | | | | | | |
| 12/1 @CAR | | | | | | | | | 12/1 @CAR | | | | | | | | |
| 12/8 @GB | | | | | | | | | 12/8 @GB | | | | | | | | |
| 12/15 PHI | | | | | | | | | 12/15 PHI | | | | | | | | |
| 12/22 NYG | | | | | | | | | 12/22 NYG | | | | | | | | |
| 12/29 @DAL | | | | | | | | | 12/29 @DAL | | | | | | | | |
| TOTALS | 2 | 0 | 2 | 0/0 | 0 | 0 | 1 | 0 | TOTALS | 19 | 10 | 9 | 1/4.0 | 1 | 0 | 0 | 0 |

| | | | 95 | Daron Payne | | | | | | | | 93 | 7 Tim Settle | | | | |
|------------|-----|------|-------|-------------|-----|------|----|----|------------|-----|------|-------|--------------|-----|------|----|----|
| _ | TOT | SOLO | ASST. | SACKS/YDS | TFL | INT. | FR | FF | _ | TOT | SOLO | ASST. | SACKS/YDS | TFL | INT. | FR | FF |
| 9/8 @PHI | 2 | 2 | 1 | 0/0 | 1 | 0 | 0 | 0 | 9/8 @PHI | 0 | 0 | 0 | 0/0 | 0 | 0 | 0 | 0 |
| 9/15 DAL | 3 | 0 | 3 | 0/0 | 0 | 0 | 0 | 0 | 9/15 DAL | 1 | 0 | 1 | 0/0 | 0 | 0 | 0 | 0 |
| 9/22 CHI | 4 | 1 | 3 | 0/0 | 0 | 0 | 0 | 0 | 9/22 CHI | 0 | 0 | 0 | 0/0 | 0 | 0 | 0 | 0 |
| 9/29 @NYG | 6 | 1 | 5 | 0/0 | 0 | 0 | 0 | 0 | 9/29 @NYG | 2 | 1 | 1 | 0/0 | 0 | 0 | 0 | 1 |
| 10/6 NE | | | | | | | | | 10/6 NE | | | | | | | | |
| 10/13 @MIA | | | | | | | | | 10/13 @MIA | | | | | | | | 1 |
| 10/20 SF | | | | | | | | | 10/20 SF | | | | | | | | |
| 10/24 MIA | | | | | | | | | 10/24 MIA | | | | | | | | |
| 11/3 @BUF | | | | | | | | | 11/3 @BUF | | | | | | | | |
| 11/17 NYJ | | | | | | | | | 11/17 NYJ | | | | | | | | |
| 11/24 DET | | | | | | | | | 11/24 DET | | | | | | | | |
| 12/1 @CAR | | | | | | | | | 12/1 @CAR | | | | | | | | |
| 12/8 @GB | | | | | | | | | 12/8 @GB | | | | | | | | |
| 12/15 PHI | | | | | | | | | 12/15 PHI | | | | | | | | 1 |
| 12/22 NYG | | | | | | | | | 12/22 NYG | | | | | | | | |
| 12/29 @DAL | | | | | | | | | 12/29 @DAL | | | | | | | | |
| TOTALS | 16 | 4 | 12 | 0/0 | 1 | 0 | 0 | 0 | TOTALS | 3 | 1 | 2 | 0/0 | 0 | 0 | 0 | 1 |

| | | | | | | | LI | NEB/ | ACKERS | | | | | | | | |
|------------|-----|------|-------|--------------|-----|------|----|------|------------|-----|------|-------|---------------|-----|------|----|----|
| | | | 52 F | yan Anderson | | | | | | | | 91 F | Ryan Kerrigan | | | | |
| | TOT | SOLO | ASST. | SACKS/YDS | TFL | INT. | FR | FF | | TOT | SOLO | ASST. | SACKS/YDS | TFL | INT. | FR | FF |
| 9/8 @PHI | 0 | 0 | 0 | 0/0 | 0 | 0 | 0 | 0 | 9/8 @PHI | 1 | 0 | 1 | 0/0 | 0 | 0 | 0 | 0 |
| 9/15 DAL | 3 | 2 | 1 | 0/0 | 0 | 0 | 0 | 0 | 9/15 DAL | 2 | 0 | 2 | 1/8 | 1 | 0 | 0 | 0 |
| 9/22 CHI | 2 | 0 | 2 | 0/0 | 0 | 0 | 0 | 0 | 9/22 CHI | 0 | 0 | 0 | 0/0 | 0 | 0 | 0 | 0 |
| 9/29 @NYG | 2 | 1 | 1 | 0/0 | 0 | 0 | 0 | 0 | 9/29 @NYG | 3 | 1 | 2 | 0/0 | 0 | 0 | 0 | 0 |
| 10/6 NE | | | | | | | | | 10/6 NE | | | | | | | | |
| 10/13 @MIA | | | | | | | | | 10/13 @MIA | | | | | | | | |
| 10/20 SF | | | | | | | | | 10/20 SF | | | | | | | | |
| 10/24 MIA | | | | | | | | | 10/24 MIA | | | | | | | | |
| 11/3 @BUF | | | | | | | | | 11/3 @BUF | | | | | | | | |
| 11/17 NYJ | | | | | | | | | 11/17 NYJ | | | | | | | | |
| 11/24 DET | | | | | | | | | 11/24 DET | | | | | | | | |
| 12/1 @CAR | | | | | | | | | 12/1 @CAR | | | | | | | | |
| 12/8 @GB | | | | | | | | | 12/8 @GB | | | | | | | | |
| 12/15 PHI | | | | | | | | | 12/15 PHI | | | | | | | | |
| 12/22 NYG | | | | | | | | | 12/22 NYG | | | | | | | | |
| 12/29 @DAL | | | | | | | | | 12/29 @DAL | | | | | | | | |
| TOTALS | 7 | 3 | 4 | 0/0 | 0 | 0 | 0 | 0 | TOTALS | 6 | 1 | 5 | 1/8 | 1 | 0 | 0 | 0 |

| | | | 58 Cas | sanova McKinzy | 7 | | | | | 90 Montez Sweat | | | | | | | |
|------------|----------|------|--------|----------------|-----|------|----|----|------------|-----------------|------|-------|-----------|-----|------|----|----|
| | TOT | SOLO | ASST. | SACKS/YDS | TFL | INT. | FR | FF | | TOT | SOLO | ASST. | SACKS/YDS | TFL | INT. | FR | FF |
| 9/8 @PHI | 1 | 1 | 0 | 1/0 | 0 | 0 | 0 | 0 | 9/8 @PHI | 5 | 3 | 1 | 0/0 | 0 | 0 | 0 | 0 |
| 9/15 DAL | 0 | 0 | 0 | 0 | 0 | 0 | 0 | 0 | 9/15 DAL | 4 | 3 | 1 | 0/0 | 0 | 0 | 0 | 0 |
| 9/22 CHI | Inactive | | | | | | | | 9/22 CHI | 7 | 4 | 3 | 1/14 | 1 | 0 | 0 | 0 |
| 9/29 @NYG | Inactive | | | | | | | | 9/29 @NYG | 2 | 1 | 1 | 0/0 | 0 | 0 | 0 | 0 |
| 10/6 NE | | | | | | | | | 10/6 NE | | | | | | | | |
| 10/13 @MIA | | | | | | | | | 10/13 @MIA | | | | | | | | |
| 10/20 SF | | | | | | | | | 10/20 SF | | | | | | | | |
| 10/24 MIA | | | | | | | | | 10/24 MIA | | | | | | | | |
| 11/3 @BUF | | | | | | | | | 11/3 @BUF | | | | | | | | |
| 11/17 NYJ | | | | | | | | | 11/17 NYJ | | | | | | | | |
| 11/24 DET | | | | | | | | | 11/24 DET | | | | | | | | |
| 12/1 @CAR | | | | | | | | | 12/1 @CAR | | | | | | | | |
| 12/8 @GB | | | | | | | | | 12/8 @GB | | | | | | | | |
| 12/15 PHI | | | | | | | | | 12/15 PHI | | | | | | | | |
| 12/22 NYG | | | | | | | | | 12/22 NYG | | | | | | | | |
| 12/29 @DAL | | | | | | | | | 12/29 @DAL | | | | | | | | |
| TOTALS | 1 | 1 | 0 | 0/0 | 0 | 0 | 0 | 0 | TOTALS | 17 | 11 | 6 | 0/0 | 1 | 0 | 0 | 0 |

| | | | 5. | 3 Jon Bostic | | | | | | | | 51 Shau | ın Dion Hamiltoi | n | | | |
|------------|-----|------|-------|--------------|----|------|----|----|------------|-----|------|---------|------------------|----|------|----|----|
| | TOT | SOLO | ASST. | SACKS/YDS | PD | INT. | FR | FF | | TOT | SOLO | ASST. | SACKS/YDS | PD | INT. | FR | FF |
| 9/8 @PHI | 2 | 0 | 2 | 0/0 | 0 | 0 | 0 | 0 | 9/8 @PHI | 3 | 0 | 3 | 0/0 | 0 | 0 | 0 | 0 |
| 9/15 DAL | 7 | 4 | 3 | 0/0 | 0 | 0 | 0 | 0 | 9/15 DAL | 5 | 4 | 1 | 0/0 | 0 | 0 | 0 | 0 |
| 9/22 CHI | 9 | 5 | 4 | 0/0 | 0 | 0 | 0 | 0 | 9/22 CHI | 0 | 0 | 0 | 0/0 | 0 | 0 | 0 | 0 |
| 9/29 @NYG | 11 | 6 | 5 | 0/0 | 0 | 0 | 0 | 0 | 9/29 @NYG | 1 | 0 | 1 | 0/0 | 0 | 0 | 0 | 0 |
| 10/6 NE | | | | | | | | | 10/6 NE | | | | | | | | 1 |
| 10/13 @MIA | | | | | | | | | 10/13 @MIA | | | | | | | | |
| 10/20 SF | | | | | | | | | 10/20 SF | | | | | | | | 1 |
| 10/24 MIA | | | | | | | | | 10/24 MIA | | | | | | | | |
| 11/3 @BUF | | | | | | | | | 11/3 @BUF | | | | | | | | |
| 11/17 NYJ | | | | | | | | | 11/17 NYJ | | | | | | | | |
| 11/24 DET | | | | | | | | | 11/24 DET | | | | | | | | |
| 12/1 @CAR | | | | | | | | | 12/1 @CAR | | | | | | | | |
| 12/8 @GB | | | | | | | | | 12/8 @GB | | | | | | | | |
| 12/15 PHI | | | | | | | | | 12/15 PHI | | | | | | | | |
| 12/22 NYG | | | | | | | | | 12/22 NYG | | | | | | | | |
| 12/29 @DAL | | | | | | | | | 12/29 @DAL | | | | | | | | |
| TOTALS | 29 | 15 | 14 | 0/0 | 0 | 0 | 0 | 0 | TOTALS | 9 | 4 | 5 | 0/0 | 0 | 0 | 0 | 0 |

| | | | 40 Josh | Harvey-Clemon | s | | | | | | | 55 0 | Cole Holcomb | | | | |
|------------|-----|------|---------|---------------|-----|------|----|----|------------|-----|------|-------|--------------|-----|------|----|----|
| | TOT | SOLO | ASST. | SACKS/YDS | TFL | INT. | FR | FF | | TOT | SOLO | ASST. | SACKS/YDS | TFL | INT. | FR | FF |
| 9/8 @PHI | 0 | 0 | 0 | 0/0 | 0 | 0 | 0 | 0 | 9/8 @PHI | 8 | 7 | 1 | 0/0 | 0 | 0 | 0 | 0 |
| 9/15 DAL | 0 | 0 | 0 | 0/0 | 0 | 0 | 0 | 0 | 9/15 DAL | 6 | 4 | 2 | 0/0 | 1 | 0 | 0 | 0 |
| 9/22 CHI | 1 | 1 | 0 | 0/0 | 0 | 0 | 0 | 0 | 9/22 CHI | 9 | 6 | 3 | 0/0 | 0 | 0 | 0 | 0 |
| 9/29 @NYG | 0 | 0 | 0 | 0/0 | 0 | 0 | 0 | 0 | 9/29 @NYG | 4 | 3 | 1 | 0/0 | 0 | 0 | 0 | 1 |
| 10/6 NE | | | | | | | | | 10/6 NE | | | | | | | | |
| 10/13 @MIA | | | | | | | | | 10/13 @MIA | | | | | | | | |
| 10/20 SF | | | | | | | | | 10/20 SF | | | | | | | | |
| 10/24 MIA | | | | | | | | | 10/24 MIA | | | | | | | | |
| 11/3 @BUF | | | | | | | | | 11/3 @BUF | | | | | | | | 1 |
| 11/17 NYJ | | | | | | | | | 11/17 NYJ | | | | | | | | |
| 11/24 DET | | | | | | | | | 11/24 DET | | | | | | | | |
| 12/1 @CAR | | | | | | | | | 12/1 @CAR | | | | | | | | |
| 12/8 @GB | | | | | | | | | 12/8 @GB | | | | | | | | 1 |
| 12/15 PHI | | | | | | | | | 12/15 PHI | | | | | | | | |
| 12/22 NYG | | | | | | | | | 12/22 NYG | | | | | | | | |
| 12/29 @DAL | | | | | | | | | 12/29 @DAL | | | | | | | | |
| TOTALS | 1 | 1 | 0 | 0/0 | 0 | 0 | 0 | 0 | TOTALS | 27 | 20 | 7 | 0/0 | 1 | 0 | 0 | 1 |

| | | | 50 T | anner Vallejo | | | | | 1 | | | 54 1 | Noah Spence | | | | |
|------------|-----|------|-------|---------------|----|------|----|----|------------|-----|------|-------|--------------|-----|------|----|----|
| | TOT | SOLO | ASST. | SACKS/YDS | PD | INT. | FR | FF | | TOT | SOLO | ASST. | SACKS/YDS | TFL | INT. | FR | FF |
| 9/8 @PHI | 0 | 0 | 0 | 0/0 | 0 | 0 | 0 | 0 | 9/8 @PHI | | | No | ot With Team | | | | |
| 9/15 DAL | 0 | 0 | 0 | 0/0 | 0 | 0 | 0 | 0 | 9/15 DAL | | | No | ot With Team | | | | |
| 9/22 CHI | 0 | 0 | 0 | 0/0 | 0 | 0 | 0 | 0 | 9/22 CHI | | | Ι | Did Not Play | | | | |
| 9/29 @NYG | 0 | 0 | 0 | 0/0 | 0 | 0 | 0 | 0 | 9/29 @NYG | 1 | 1 | 0 | 0/0 | 0 | 0 | 0 | 0 |
| 10/6 NE | | | | | | | | | 10/6 NE | | | | | | | | |
| 10/13 @MIA | | | | | | | | | 10/13 @MIA | | | | | | | | |
| 10/20 SF | | | | | | | | | 10/20 SF | | | | | | | | |
| 10/24 MIA | | | | | | | | | 10/24 MIA | | | | | | | | |
| 11/3 @BUF | | | | | | | | | 11/3 @BUF | | | | | | | | |
| 11/17 NYJ | | | | | | | | | 11/17 NYJ | | | | | | | | |
| 11/24 DET | | | | | | | | | 11/24 DET | | | | | | | | |
| 12/1 @CAR | | | | | | | | | 12/1 @CAR | | | | | | | | |
| 12/8 @GB | | | | | | | | | 12/8 @GB | | | | | | | | |
| 12/15 PHI | | | | | | | | | 12/15 PHI | | | | | | | | |
| 12/22 NYG | | | | | | | | | 12/22 NYG | | | | | | | | |
| 12/29 @DAL | | | | | | | | | 12/29 @DAL | | | | | | | | |
| TOTALS | 0 | 0 | 0 | 0/0 | 0 | 0 | 0 | 0 | TOTALS | 1 | 1 | 0 | 0/0 | 0 | 0 | 0 | 0 |

| | | | | | | 1 | DEFF | INSI | VE BACKS | | | | | | | | |
|------------|-----|------|-------|---------------|----|------|------|------|------------|-----|------|-------|--------------|----|------|-----|----|
| | | | 23 Q | uinton Dunbar | | | | | | | | 31 F | abian Moreau | | | | |
| | TOT | SOLO | ASST. | SACKS/YDS | PD | INT. | FR | FF | | TOT | SOLO | ASST. | SACKS/YDS | PD | INT. | FR | FF |
| 9/8 @PHI | 9 | 8 | 1 | 0/0 | 0 | 0 | 0 | 0 | 9/8 @PHI | | | | Inactive | | | | _ |
| 9/15 DAL | | | | Inactive | | | | | 9/15 DAL | | | | Inactive | | | | |
| 9/22 CHI | | | | Inactive | | | | | 9/22 CHI | 1 | 1 | 0 | 0/0 | 0 | 0 | 0 | 0 |
| 9/29 @NYG | 3 | 3 | 0 | 0/0 | 2 | 2 | 0 | 0 | 9/29 @NYG | 6 | 2 | 4 | 0/0 | 0 | 0 | 0 | 0 |
| 10/6 NE | | | | | | | | | 10/6 NE | | | | | | | ĺ | |
| 10/13 @MIA | | | | | | | | | 10/13 @MIA | | | | | | | i i | |
| 10/20 SF | | | | | | | | | 10/20 SF | | | | | | | | |
| 10/24 MIA | | | | | | | | | 10/24 MIA | | | | | | | i i | |
| 11/3 @BUF | | | | | | | | | 11/3 @BUF | | | | | | | | |
| 11/17 NYJ | | | | | | | | | 11/17 NYJ | | | | | | | i i | |
| 11/24 DET | | | | | | | | | 11/24 DET | | | | | | | | |
| 12/1 @CAR | | | | | | | | | 12/1 @CAR | | | | | | | | |
| 12/8 @GB | | | | | | | | | 12/8 @GB | | | | | | | | |
| 12/15 PHI | | | | | | | | | 12/15 PHI | | | | | | | | |
| 12/22 NYG | | | | | | | | | 12/22 NYG | | | | | | | | |
| 12/29 @DAL | | | | | | | | | 12/29 @DAL | | | | | | | | |
| TOTALS | 12 | 11 | 1 | 0/0 | 2 | 2 | 0 | 0 | TOTALS | 7 | 3 | 4 | 0/0 | 0 | 0 | 0 | 0 |

| | | | 32 Jii | nmy Moreland | | | | | | | | 24 . | Josh Norman | | | | |
|------------|-----|------|--------|--------------|----|------|----|----|------------|-----|------|-------|-------------|----|------|----|----|
| | TOT | SOLO | ASST. | SACKS/YDS | PD | INT. | FR | FF | | TOT | SOLO | ASST. | SACKS/YDS | PD | INT. | FR | FF |
| 9/8 @PHI | 3 | 3 | 0 | 0/0 | 0 | 0 | 0 | 0 | 9/8 @PHI | 4 | 0 | 4 | 0/0 | 1 | 0 | 0 | 0 |
| 9/15 DAL | 6 | 6 | 0 | 0/0 | 1 | 0 | 0 | 0 | 9/15 DAL | 4 | 3 | 1 | 0/0 | 1 | 0 | 0 | 0 |
| 9/22 CHI | 7 | 6 | 1 | 0/0 | 0 | 0 | 0 | 0 | 9/22 CHI | 4 | 3 | 1 | 0/0 | 1 | 1 | 0 | 0 |
| 9/29 @NYG | 1 | 0 | 1 | 0/0 | 0 | 0 | 0 | 0 | 9/29 @NYG | 6 | 4 | 2 | 0/0 | 1 | 0 | 0 | 0 |
| 10/6 NE | | | | | | | | | 10/6 NE | | | | | | | | |
| 10/13 @MIA | | | | | | | | | 10/13 @MIA | | | | | | | | 1 |
| 10/20 SF | | | | | | | | | 10/20 SF | | | | | | | | |
| 10/24 MIA | | | | | | | | | 10/24 MIA | | | | | | | | |
| 11/3 @BUF | | | | | | | | | 11/3 @BUF | | | | | | | | |
| 11/17 NYJ | | | | | | | | | 11/17 NYJ | | | | | | | | |
| 11/24 DET | | | | | | | | | 11/24 DET | | | | | | | | |
| 12/1 @CAR | | | | | | | | | 12/1 @CAR | | | | | | | | |
| 12/8 @GB | | | | | | | | | 12/8 @GB | | | | | | | | |
| 12/15 PHI | | | | | | | | | 12/15 PHI | | | | | | | | |
| 12/22 NYG | | | | | | | | | 12/22 NYG | | | | | | | | |
| 12/29 @DAL | | | | | | | | | 12/29 @DAL | | | | | | | | |
| TOTALS | 17 | 15 | 2 | 0/0 | 1 | 0 | 0 | 0 | TOTALS | 18 | 10 | 8 | 0/0 | 4 | 1 | 0 | 0 |

2019 WASHINGTON REDSKINS STATISTICS

| | | 45 | Dominiqu | e Rodgers-Cron | artie | | | | _ | | | 37 (| Greg Stroman | | | | |
|------------|-----|------|----------|----------------|-------|------|----|----|------------|-----|------|-------|--------------|----|------|----|----|
| | TOT | SOLO | ASST. | SACKS/YDS | PD | INT. | FR | FF | | TOT | SOLO | ASST. | SACKS/YDS | PD | INT. | FR | FF |
| 9/8 @PHI | 3 | 0 | 3 | 0/0 | 0 | 0 | 0 | 0 | 9/8 @PHI | 0 | 0 | 0 | 0/0 | 0 | 0 | 0 | 0 |
| 9/15 DAL | 4 | 2 | 2 | 0/0 | 0 | 0 | 0 | 0 | 9/15 DAL | | | No | t With Team | | | | |
| 9/22 CHI | | | | Inactive | | | | | 9/22 CHI | | | No | t With Team | | | | |
| 9/29 @NYG | | | | Inactive | | | | | 9/29 @NYG | | | No | t With Team | | | | |
| 10/6 NE | | | | | | | | | 10/6 NE | | | | | | | | |
| 10/13 @MIA | | | | | | | | | 10/13 @MIA | | | | | | | | |
| 10/20 SF | | | | | | | | | 10/20 SF | | | | | | | | |
| 10/24 MIA | | | | | | | | | 10/24 MIA | | | | | | | | |
| 11/3 @BUF | | | | | | | | | 11/3 @BUF | | | | | | | | |
| 11/17 NYJ | | | | | | | | | 11/17 NYJ | | | | | | | | |
| 11/24 DET | | | | | | | | | 11/24 DET | | | | | | | | |
| 12/1 @CAR | | | | | | | | | 12/1 @CAR | | | | | | | | |
| 12/8 @GB | | | | | | | | | 12/8 @GB | | | | | | | | |
| 12/15 PHI | | | | | | | | | 12/15 PHI | | | | | | | | |
| 12/22 NYG | | | | | | | | | 12/22 NYG | | | | | | | | |
| 12/29 @DAL | | | | | | | | | 12/29 @DAL | | | | | | | | |
| TOTALS | 7 | 2 | 5 | 0/0 | 0 | 0 | 0 | 0 | TOTALS | 0 | 0 | 0 | 0/0 | 0 | 0 | 0 | 0 |

| | | | Sin | ieon Thomas | | | | | | | | 30 | Troy Apke | | | | |
|------------|-----|------|-------|-------------|----|------|----|----|------------|-----|------|-------|-----------|----|------|----|----|
| | TOT | SOLO | ASST. | SACKS/YDS | PD | INT. | FR | FF | | TOT | SOLO | ASST. | SACKS/YDS | PD | INT. | FR | FF |
| 9/8 @PHI | | | No | t With Team | | | | | 9/8 @PHI | 0 | 0 | 0 | 0/0 | 0 | 0 | 0 | 0 |
| 9/15 DAL | 1 | 0 | 1 | 0/0 | 0 | 0 | 0 | 0 | 9/15 DAL | 0 | 0 | 0 | 0/0 | 0 | 0 | 0 | 0 |
| 9/22 CHI | 0 | 0 | 0 | 0/0 | 0 | 0 | 0 | 0 | 9/22 CHI | 0 | 0 | 0 | 0/0 | 0 | 0 | 0 | 0 |
| 9/29 @NYG | 1 | 1 | 0 | 0/0 | 0 | 0 | 0 | 0 | 9/29 @NYG | 0 | 0 | 0 | 0/0 | 0 | 0 | 0 | 0 |
| 10/6 NE | | | | | | | | | 10/6 NE | | | | | | | | |
| 10/13 @MIA | | | | | | | | | 10/13 @MIA | | | | | | | | |
| 10/20 SF | | | | | | | | | 10/20 SF | | | | | | | | |
| 10/24 MIA | | | | | | | | | 10/24 MIA | | | | | | | | |
| 11/3 @BUF | | | | | | | | | 11/3 @BUF | | | | | | | | |
| 11/17 NYJ | | | | | | | | | 11/17 NYJ | | | | | | | | |
| 11/24 DET | | | | | | | | | 11/24 DET | | | | | | | | |
| 12/1 @CAR | | | | | | | | | 12/1 @CAR | | | | | | | | |
| 12/8 @GB | | | | | | | | | 12/8 @GB | | | | | | | | |
| 12/15 PHI | | | | | | | | | 12/15 PHI | | | | | | | | |
| 12/22 NYG | | | | | | | | | 12/22 NYG | | | | | | | | |
| 12/29 @DAL | | | | | | | | | 12/29 @DAL | | | | | | | | |
| TOTALS | 2 | 1 | 1 | 0/0 | 0 | 0 | 0 | 0 | TOTALS | 0 | 0 | 0 | 0/0 | 0 | 0 | 0 | 0 |

20 Landon Collins

35 Montae Nicholson

| 1 | mom | 0.01.0 | 1007 | 0. OX 10.7 TP 0 | | | | | | mom | 0.01.0 | 1000 | 0.00000000 | | X N 100 | | |
|------------|-----|--------|-------|-----------------|----|------|----|----|------------|------------|--------|-------|------------|----|----------------|----|-----|
| | TOT | SOLO | ASST. | SACKS/YDS | PD | INT. | FR | FF | | TOT | SOLO | ASST. | SACKS/YDS | PD | INT. | FR | FF |
| 9/8 @PHI | 7 | 6 | 1 | 0/0 | 0 | 0 | 0 | 0 | 9/8 @PHI | 5 | 4 | 0 | 0/0 | 1 | 0 | 0 | 0 |
| 9/15 DAL | 12 | 9 | 3 | 0/0 | 0 | 0 | 0 | 0 | 9/15 DAL | 9 | 7 | 2 | 0/0 | 1 | 1 | 0 | 0 |
| 9/22 CHI | 7 | 6 | 1 | 0/0 | 0 | 0 | 0 | 0 | 9/22 CHI | 4 | 2 | 2 | 0/0 | 0 | 0 | 0 | 0 |
| 9/29 @NYG | 9 | 2 | 7 | 0/0 | 0 | 0 | 0 | 0 | 9/29 @NYG | 6 | 5 | 1 | 0/0 | 0 | 0 | 1 | 0 |
| 10/6 NE | | | | | | | | | 10/6 NE | | | | | | | | |
| 10/13 @MIA | | | | | | | | | 10/13 @MIA | | | | | | | | |
| 10/20 SF | | | | | | | | | 10/20 SF | | | | | | | | |
| 10/24 MIA | | | | | | | | | 10/24 MIA | | | | | | | | |
| 11/3 @BUF | | | | | | | | | 11/3 @BUF | | | | | | | | |
| 11/17 NYJ | | | | | | | | | 11/17 NYJ | | | | | | | | |
| 11/24 DET | | | | | | | | | 11/24 DET | | | | | | | | |
| 12/1 @CAR | | | | | | | | | 12/1 @CAR | | | | | | | | |
| 12/8 @GB | | | | | | | | | 12/8 @GB | | | | | | | | |
| 12/15 PHI | | | | | | | | | 12/15 PHI | | | | | | | | |
| 12/22 NYG | | | | | | | | | 12/22 NYG | | | | | | | | l l |
| 12/29 @DAL | | | | | | | | | 12/29 @DAL | | | | | | | | i i |
| TOTALS | 35 | 23 | 12 | 0/0 | 0 | 0 | 0 | 0 | TOTALS | 23 | 18 | 5 | 0/0 | 2 | 1 | 1 | 0 |

| | | | | | | KICKOF | F RETURNS | | | | | | |
|------------|-----|-----|-----------|------------|----|--------|------------|-----|-----|------|----|----|----|
| | | | 15 Stever | n Sims Jr. | | | _ | | | | | | |
| | NO. | YDS | AVG. | FC | LG | TD | | NO. | YDS | AVG. | FC | LG | TD |
| 9/8 @PHI | 3 | 46 | 15.3 | 0 | 19 | 0 | 9/8 @PHI | | | | | | |
| 9/15 DAL | 1 | 20 | 20.0 | 0 | 20 | 0 | 9/15 DAL | | | | | | |
| 9/22 CHI | 3 | 102 | 34.0 | 0 | 45 | 0 | 9/22 CHI | | | | | | |
| 9/29 @NYG | 2 | 37 | 18.5 | 0 | 19 | 0 | 9/29 @NYG | | | | | | |
| 10/6 NE | | | | | | | 10/6 NE | | | | | | |
| 10/13 @MIA | | | | | | | 10/13 @MIA | | | | | | |
| 10/20 SF | | | | | | | 10/20 SF | | | | | | |
| 10/24 MIA | | | | | | | 10/24 MIA | | | | | | |
| 11/3 @BUF | | | | | | | 11/3 @BUF | | | | | | |
| 11/17 NYJ | | | | | | | 11/17 NYJ | | | | | | |
| 11/24 DET | | | | | | | 11/24 DET | | | | | | |
| 12/1 @CAR | | | | | | | 12/1 @CAR | | | | | | |
| 12/8 @GB | | | | | | | 12/8 @GB | | | | | | |
| 12/15 PHI | | | | | | | 12/15 PHI | | | | | | |
| 12/22 NYG | | | | | | | 12/22 NYG | | | | | | |
| 12/29 @DAL | | | | | | | 12/29 @DAL | | | | | | |
| TOTALS | 9 | 205 | 22.8 | 0 | 45 | 0 | TOTALS | 0 | 0 | 0 | 0 | 0 | 0 |

| | NO. | YDS | AVG. | FC | LG | TD |
|------------|-----|-----|------|----|----|----|
| 9/8 @PHI | | | | | | |
| 9/15 DAL | | | | | | |
| 9/22 CHI | | | | | | |
| 9/29 @NYG | | | | | | |
| 10/6 NE | | | | | | |
| 10/13 @MIA | | | | | | |
| 10/20 SF | | | | | | |
| 10/24 MIA | | | | | | |
| 11/3 @BUF | | | | | | |
| 11/17 NYJ | | | | | | |
| 11/24 DET | | | | | | |
| 12/1 @CAR | | | | | | |
| 12/8 @GB | | | | | | |
| 12/15 PHI | | | | | | |
| 12/22 NYG | | | | | | |
| 12/29 @DAL | | | | | | |
| TOTALS | 0 | 0 | 0 | 0 | 0 | 0 |

| | | | | | | PUNT I | RETURNS | | | | | | |
|------------|-----|-----|---------|---------|----|--------|------------|-----|-----|------|----|----|----|
| | | | 18 Trey | y Quinn | | | _ | | | | | | |
| | NO. | YDS | AVG. | FC | LG | TD | | NO. | YDS | AVG. | FC | LG | TD |
| 9/8 @PHI | 1 | 11 | 11 | 0 | 11 | 0 | 9/8 @PHI | | | | | | |
| 9/15 DAL | 1 | 9 | 9.0 | 1 | 9 | 0 | 9/15 DAL | | | | | | |
| 9/22 CHI | 2 | 15 | 7.5 | 0 | 9 | 0 | 9/22 CHI | | | | | | |
| 9/29 @NYG | 1 | 6 | 6.0 | 0 | 6 | 0 | 9/29 @NYG | | | | | | |
| 10/6 NE | | | | | | | 10/6 NE | | | | | | |
| 10/13 @MIA | | | | | | | 10/13 @MIA | | | | | | |
| 10/20 SF | | | | | | | 10/20 SF | | | | | | |
| 10/24 MIA | | | | | | | 10/24 MIA | | | | | | |
| 11/3 @BUF | | | | | | | 11/3 @BUF | | | | | | |
| 11/17 NYJ | | | | | | | 11/17 NYJ | | | | | | |
| 11/24 DET | | | | | | | 11/24 DET | | | | | | |
| 12/1 @CAR | | | | | | | 12/1 @CAR | | | | | | |
| 12/8 @GB | | | | | | | 12/8 @GB | | | | | | |
| 12/15 PHI | | | | | | | 12/15 PHI | | | | | | |
| 12/22 NYG | | | | | | | 12/22 NYG | | | | | | |
| 12/29 @DAL | | | | | | | 12/29 @DAL | | | | | | |
| TOTALS | 5 | 41 | 8.2 | 1 | 11 | 0 | TOTALS | 0 | 0 | 0 | 0 | 0 | 0 |

| | | | | | | | | | | | | 1 | KICK | (IN) | G | | | | | | | | | | | |
|------------|----|-------|-----|----|------|-----|----|------|-----|----|-------|------|-------|-------|-------|----|------|-----|----|-------------------|-----|------|--------|----------|-------|----|
| | | | | | | | | | | | | 3 Di | ıstin | Hop | okins | | | | | | | | | | | |
| | | | | | ıder | | |)-29 | | | -39 1 | | - | | Yds | |)+ Y | | | Tota | l | OPPC | DNENTS | ' KICKOI | F RET | |
| | XP | - | XPA | FG | - | FGA | FG | - | FGA | FG | - | FGA | FG | - | FGA | FG | - | FGA | FG | - | FGA | NO. | YDS | AVG. | TB | TD |
| 9/8 @PHI | 3 | - | 3 | 0 | - | 0 | 0 | - | 0 | 0 | - | 0 | 2 | - | 2 | 0 | - | 0 | 2 | - | 2 | 4 | 0 | 0.0 | 4 | 0 |
| 9/15 DAL | 3 | - | 3 | 0 | - | 0 | 0 | - | 0 | 0 | - | 0 | 0 | - | 0 | 0 | - | 0 | 0 | <mark>=V6(</mark> | 0 | 1 | 11 | 11.0 | 3 | 0 |
| 9/22 CHI | 0 | - | 0 | 0 | - | 0 | 0 | - | 0 | 1 | - | 1 | 0 | - | 1 | 0 | - | 0 | 1 | - | 2 | 2 | 52 | 26.0 | 1 | 0 |
| 9/29 @NYG | 0 | - | 0 | 0 | - | 0 | 1 | - | 1 | 0 | - | 0 | 0 | - | 0 | 0 | - | 0 | 1 | - | 1 | 0 | 0 | 0.0 | 2 | 0 |
| 10/6 NE | | - | | | - | | | - | | | - | | | - | | | - | | | | | | | | | |
| 10/13 @MIA | | - | | | - | | | - | | | - | | | - | | | - | | | | | | | | | |
| 10/20 SF | | - | | | - | | | - | | | - | | | - | | | - | | | | | | | | | |
| 10/24 MIA | | - | | | - | | | - | | | - | | | - | | | - | | | | | | | | | |
| 11/3 @BUF | | - | | | - | | | - | | | - | | | - | | | - | | | | | | | | | |
| 11/17 NYJ | | - | | | - | | | - | | | - | | | - | | | - | | | | | | | | | |
| 11/24 DET | | - | | | - | | | - | | | - | | | - | | | - | | | | | | | | | |
| 12/1 @CAR | | - | | | - | | | - | | | - | | | - | | | - | | | | | | | | | |
| 12/8 @GB | | - | | | - | | | - | | | - | | | - | | | - | | | | | | | | | |
| 12/15 PHI | | - | | | - | | | - | | | - | | | - | | | - | | | | | | | | | |
| 12/22 NYG | | - | | | - | | | - | | | - | | | - | | | - | | | | | | | | | |
| 12/29 @DAL | | | | | | | | | | | | | | | | | | | | | | | | | | |
| TOTALS | 6 | - | 6 | 0 | - | 0 | 1 | - | 1 | 1 | - | 1 | 2 | - | 3 | 0 | - | 0 | 4 | - | 5 | 7 | 63 | 9.0 | 10 | 0 |
| | 1 | 00.09 | % | | 0.0% | 6 | 1 | 00.0 | % | 1 | 00.0 | 1% | 6 | 66.79 | % | | 0.09 | 6 | | 80.0 | % | | | | | |

| | | | | | | PUNTI | NG | | | | | | |
|------------|-----|-----|----|-------|------|---------|--------|-----|-----|---------|-----------|---------|----|
| | | | | | | 5 Tress | Way | | | | | | |
| | | | | GROSS | NET | | INSIDE | | | OPPONEN | NTS' PUNT | RETURNS | |
| | NO. | YDS | LG | AVG. | AVG. | TB | 20 | BLK | NO. | YDS | AVG. | FC | TD |
| 9/8 @PHI | 5 | 272 | 58 | 54.4 | 45.2 | 0 | 1 | 0 | 4 | 46 | 11.5 | 0 | 0 |
| 9/15 DAL | 4 | 198 | 56 | 49.5 | 48.5 | 0 | 4 | 0 | 2 | 4 | 2.0 | 1 | 0 |
| 9/22 CHI | 1 | 48 | 48 | 48 | -92 | 0 | 0 | 0 | 3 | 140 | 46.7 | 0 | 0 |
| 9/29 @NYG | 6 | 319 | 66 | 53.2 | 51.8 | 0 | 3 | 0 | 4 | 8 | 2.0 | 1 | 0 |
| 10/6 NE | | | | | | | | | | | | | |
| 10/13 @MIA | | | | | | | | | | | | | |
| 10/20 SF | | | | | | | | | | | | | |
| 10/24 MIA | | | | | | | | | | | | | |
| 11/3 @BUF | | | | | | | | | | | | | |
| 11/17 NYJ | | | | | | | | | | | | | |
| 11/24 DET | | | | | | | | | | | | | |
| 12/1 @CAR | | | | | | | | | | | | | |
| 12/8 @GB | | | | | | | | | | | | | |
| 12/15 PHI | | | | | | | | | | | | | |
| 12/22 NYG | | | | | | | | | | | | | |
| 12/29 @DAL | | | | | | | | | | | | | |
| TOTALS | 16 | 837 | 66 | 52.3 | 39.9 | 0 | 8 | 0 | 13 | 198 | 15.2 | 2 | 0 |

2019 WASHINGTON REDSKINS STATISTICS

| | | | TAKEAWAYS REDSKINS | | | |
|---|--------------|----------------|-----------------------|----------------------|--------|---------|
| | TAKEAWAY | FORCED BY | REC'D BY/INTERCEPTOR | DOWN-DIST-YD LINE-QT | RT YDS | PTS OFF |
| 9/8 @PHI | | | NA | | | |
| 9/15 DAL | Interception | D. Prescott | M. Nicholson | 3-1-DAL 49-2 | 23 | 6 |
| 9/22 CHI | Interception | M. Trubisky | J. Norman | 2-3-WAS 6-3 | 2 | 6 |
| 9/29 @NYG | Interception | D. Jones | Q. Dunbar | 1-10-NYG 40-2 | 6 | 0 |
| - | Interception | D. Jones | Q. Dunbar | 2-3- NYG 21-2 | 0 | 3 |
| | Fumble | W. Gallman Jr. | T. Settle | 2-5- WAS 5-3 | 0 | 0 |
| | Fumble | J. Hillman | C. Holcomb | 2-9-NYG 31-4 | 0 | 0 |
| 10/13 @MIA 10/20 SF 10/24 MIA 11/3 @BUF 11/17 NYJ 11/24 DET 12/1 @CAR 12/8 @GB 12/15 PHI 12/22 NYG | | | | | | |
| 12/29 @DAL | | | | | | |
| 12/30 PHI | | | | | | |

| | TAKEAWAY | FORCED BY (REDSKIN) | REC'D BY/INTERCEPTOR | DOWN-DIST-YD LINE-QT | RT YDS | PTS OFF |
|------------|--------------|---------------------|----------------------|----------------------|--------|---------|
| 9/8 @PHI | | · · · · · · | NA | | | |
| 9/15 DAL | | | NA | | | |
| 9/22 CHI | Interception | C. Keenum | H. Clinton-Dix | 3-9-WAS 21-1 | 37t | 6 |
| | Fumble | C. Keenum | K. Mack | 1-15 WAS 20-2 | 4 | 6 |
| | Interception | C. Keenum | K. Fuller | 2-6 CHI 49-2 | 0 | 6 |
| | Interception | C. Keenum | H. Clinton-Dix | 2-7 CHI 39-3 | 59 | 0 |
| 9/29 @NYG | Interception | C. Keenum | R. Connelly | 3-5-WAS 30-1 | 5 | 6 |
| | Interception | D. Haskins Jr. | J. Peppers | 1-10- WAS 22-3 | 32 | 6 |
| | Interception | D. Haskins Jr. | J. Jenkins | 1-10- NYG 43-4 | 0 | 0 |
| | Interception | D. Haskins Jr. | J. Jenkins | 3-4- NYG 31-4 | 12 | 0 |
| 10/6 NE | | | · | | | |
| 10/13 @MIA | | | | | | |
| 10/20 SF | | | | | | |
| 10/24 MIA | | | | | | |
| 11/3 @BUF | | | | | | |
| 11/17 NYJ | | | | | | |
| 11/24 DET | | | | | | |

11/24 DET

2019 WASHINGTON REDSKINS STATISTICS

| | | SCORING DRIVES | | | | | | |
|-----------|--------------|---|-------|-----|------------|---------|----|-----------|
| | | REDSKINS | | | | | | |
| | OBTAINED | SCORING PLAY | PLAYS | YDS | DRIVE TIME | WAS-OPP | QT | REMAINING |
| 9/8 @PHI | Kickoff | V. Davis 48-yard reception from C. Keenum (D. Hopkins kick) | 7 | 80 | 4:06 | 7-0 | 1 | 10:54 |
| | Punt | D. Hopkins 41-yard field goal | 11 | 57 | 5:55 | 10-0 | 1 | 2:48 |
| | Downs | T. McLaurin 69-yard reception from C. Keenum (D. Hopkins kick) | 2 | 71 | 0:52 | 17-0 | 2 | 9:57 |
| - | Punt | D. Hopkins 48-yard field goal | 9 | 41 | 1:41 | 20-7 | 2 | 0:00 |
| | Kickoff | T. Quinn 4-yard reception from C. Keenum (D. Hopkins kick) | 15 | 75 | 3:04 | 27-32 | 4 | 0:06 |
| 9/15 DAL | Interception | A. Peterson 1-yard run | 10 | 48 | 5:53 | 7-0 | 2 | 14:15 |
| | Kickoff | P. Richardson Jr. 9-yard reception from C. Keenum (D. Hopkins kick) | 11 | 75 | 5:28 | 14-21 | 3 | 4:30 |
| | Kickoff | T. McLaurin 1-yard reception from C. Keenum (D. Hopkins kick) | 11 | 75 | 2:50 | 21-31 | 4 | 2:17 |
| 9/23 CHI | Kickoff | D. Hopkins 35-yard field goal | 5 | 56 | 0:43 | 3-28 | 2 | 0:00 |
| | Missed FG | T. McLaurin 15-yard reception from C. Keenum (2-point attempt fails) | 8 | 66 | 3:37 | 9-28 | 3 | 6:39 |
| | Interception | P. Richardson Jr. 2-yard reception from C. Keenum (2-point attempt fails) | 12 | 97 | 4:56 | 15-28 | 4 | 13:11 |
| 9/29 @NYG | Interception | D. Hopkins 21-yard field goal | 11 | 34 | 4:21 | 3-14 | 2 | 2:14 |
| | | | | | | | 1 | |
| | | | | | | | | |
| | | | | | | | | |
| | | | | | | | | |
| | | | | | | | | |
| | | | | | | | | |
| | | | | | | | | |
| | | | | | | | | |
| | | | | | | | | |
| | | | | | | | | |
| | | | | | | | | |
| | | | | | | | | |
| | | | | | | | | |
| | | | | | | | | |
| | | | | | | | | |
| | | | | | | | | |
| | | | | | | | | |
| | | | | | | | | |
| | | | | | | | | |
| | | | | | | | | |
| | | | | | | | | |
| | 1 | | 1 | | | | | |
| | | | | | | | 1 | |
| | | | | | | | 1 | |
| | | | | | | | | |
| | | | | | | | 1 | |
| | | | | | | | 1 | |
| | | | | - | | | - | |
| | | | | | | | 1 | |

Returns of any kind for touchdowns are not included on this chart; they do not count as drives.

2019 WASHINGTON REDSKINS STATISTICS

| | | SCORING DRIVES | | | | | | |
|-------------|-----------------|---|-------|----------|--------------|----------------|--------|-----------|
| | | OPPONENTS | | | | | | |
| 0.0 0 0 0 0 | OBTAINED | SCORING PLAY | PLAYS | | | WAS-OPP | QT | REMAINING |
| 9/8 @PHI | Punt Kickoff | D. Jackson 51-yard reception from C. Wentz (J. Elliott kick) | 5 | 62 75 | 1:28 | 17-7 | 1 3 | 4:19 |
| | 1 | A. Jeffery 5-yard recepiton from C. Wentz (J. Elliott kick) | 12 | | 7:10 | 20-14 | | 7:50 |
| | Punt Punt | D. Jackson 53-yard reception from C. Wentz (J. Elliott kick) A. Jeffery 5-yard rush (D. Sproles run) | 3 | 53 71 | 0:15 | 20-21 | 3 | 5:07 |
| | Punt Punt | | 19 | 71 74 | 4:42 8:55 | 20-29 20-32 | 4 | 14:55 |
| 9/15 DAL | Punt | J. Elliott 22-yard field goal D. Smith 51-yard pass from D. Prescott (B. Maher kick) | 7 | 97 | 3:34 | 7-7 | 2 | 3:10 6:10 |
| 9/15 DAL | Punt | J. Witten 2-yard pass from D. Prescott (B. Maher kick) | 11 | 83 | 4:23 | 7-14 | 2 | 0:09 |
| | Kickoff | A. Cooper 10-yard pass from D. Prescott (B. Maher kick) | 9 | 83 75 | 4:23 | 7-14 | 3 | 4:40 |
| | Kickoff | | 11 | 68 | 5:39 | 14-24 | 4 | 13:51 |
| | Downs | B. Maher 25-yard field goal E. Elliott 2-yard rush (B. Maher kick) | 10 | 68 54 | 5:39 | 14-24 | 4 | 5:07 |
| 9/23 CHI | Interception | H. Clinton-Dix 37-yard interception (E Pineiro kick) | 0 | 34 | 0:00 | 0-7 | 4 | 9:42 |
| 9/23 CHI | Missed FG | | 11 | 67 | 6:23 | 0-14 | | 7:00 |
| | Fumble | T. Gabriel 3-yard reception form M. Trubisky (E. Pineiro kick) | 2 | 07 | 0:23 | 0-14 0-21 | 2 2 | 5:42 |
| | | T. Gabriel 1-yard reception form M. Trubisky (E. Pineiro kick) | 2 | 63 | | | 2 | - |
| | Interception | T. Gabriel 36-yard reception from M. Trubisky (E. Pineiro kick) | | | 4:23 | 0-28 | 4 | 0:43 |
| | Fumble | E. Pineiro 38-yard field goal | 10 | 58 | 5:12 | 15-31 | | 1:50 |
| 9/29 @NYG | Interception | W. Gallman Jr. 6-yard run (A. Rosas kick) | 8 | 32 94 | 5:15 | 0-7 | 1 2 | 8:45 |
| | Punt | W. Gallman Jr. 1-yard run (A. Rosas kick) | 13 | | 6:59 | 0-14 | 2 | 12:01 |
| | Kickoff | A. Rosas 30-yard field goal | 10 | 63 | 2:14 | 3-17 | | 0:00 |
| | Interception | J. Peppers 32-yard interception return (A. Rosas kick) | 0 | 32 | 0:00 | 3-24 | 3 | 1:19 |
| | | | _ | | | | _ | |
| | | | | | | | | |
| | | | | | | | | |
| | | | | | | | | |
| | | | | | | | | |
| | | | | | | | | |
| | | | _ | | | | | |
| | | | | | | | | |
| | | | | | | | | |
| | | | | | | | | |
| | | | | | | | | |
| | | | | | | | | |
| | _ | | | | | | | |
| | | | | | | | | |
| | | | | | | | | |
| | | | | | | | | |
| | | | | | | | | |
| | | | | | | | | |
| | | | | | | | | |
| | I | 1 | 1 | 1 | I | I | 1 | l |

Returns of any kind for touchdowns are not included on this chart; they do not count as drives.

2019 WASHINGTON REDSKINS STATISTICS

| | | | | | | | | | RESULTS | | | | | | |
|------------|-------|----|----|--------|------|-----|-----|-------|-----------|------|--------|------------|------|-----------|-----------|
| | | | | FIELD | GOAL | PUI | NTS | I | OST DRIVE | 2 | | DRIVE ENDS | | | |
| | Total | TD | FG | Missed | Blk | No. | Blk | Downs | Fumble | Int. | Safety | Half/Game | Pts. | Scoring % | 1st Drive |
| 9/8 @PHI | 10 | 3 | 1 | 0 | 0 | 5 | 0 | 0 | 0 | 0 | 0 | 6/10 | 27 | 40.0% | TD |
| 9/15 DAL | 9 | 3 | 0 | 0 | 0 | 4 | 0 | 1 | 0 | 0 | 0 | 6/9 | 21 | 33.3% | Punt |
| 9/22 CHI | 11 | 2 | 1 | 1 | 0 | 1 | 0 | 0 | 2 | 3 | 0 | 6/11 | 15 | 27.3% | INT |
| 9/29 @NYG | 11 | 0 | 1 | 0 | 0 | 6 | 0 | 0 | 0 | 4 | 0 | 5/11 | 3 | 9.1% | INT |
| 10/6 NE | | | | | | | | | | | | | | | |
| 10/13 @MIA | | | | | | | | | | | | | | | |
| 10/20 SF | | | | | | | | | | | | | | | |
| 10/24 MIA | | | | | | | | | | | | | | | |
| 11/3 @BUF | | | | | | | | | | | | | | | |
| 11/17 NYJ | | | | | | | | | | | | | | | |
| 11/24 DET | | | | | | | | | | | | | | | |
| 12/1 @CAR | | | | | | | | | | | | | | | |
| 12/8 @GB | | | | | | | | | | | | | | | |
| 12/15 PHI | | | | | | | | | | | | | | | |
| 12/22 NYG | | | | | | | | | | | | | | | |
| 12/29 @DAL | | | | | | | | | | | | | | | |
| TOTALS | 41 | 8 | 3 | 1 | 0 | 16 | 0 | 1 | 2 | 7 | 0 | 4/10 | 66 | 26.8% | |

| | | | | | | | | OPPON | NENTS | | | | _ | | |
|------------|-------|----|----|--------|------|-----|-----|-------|-----------|------|--------|------------|------|-----------|-----------|
| | | | | FIELD | GOAL | PU | NTS | L | OST DRIVE | 2 | | DRIVE ENDS | | | |
| | Total | TD | FG | Missed | Blk | No. | Blk | Downs | Fumble | Int. | Safety | Half/Game | Pts. | Scoring % | 1st Drive |
| 9/8 @PHI | 10 | 4 | 1 | 0 | 0 | 3 | 0 | 1 | 0 | 0 | 0 | 5/10 | 32 | 50.0% | Punt |
| 9/15 DAL | 9 | 4 | 1 | 0 | 0 | 2 | 0 | 0 | 0 | 1 | 0 | 5/9 | 31 | 55.6% | Punt |
| 9/22 CHI | 9 | 3 | 1 | 1 | 0 | 3 | 0 | 0 | 0 | 1 | 0 | 5/9 | 31 | 44.4% | Punt |
| 9/29 @NYG | 11 | 2 | 1 | 0 | 0 | 3 | 0 | 0 | 2 | 2 | 0 | 5/11 | 24 | 27.3% | TD |
| 10/6 NE | | | | | | | | | | | | | | | |
| 10/13 @MIA | | | | | | | | | | | | | | | |
| 10/20 SF | | | | | | | | | | | | | | | |
| 10/24 MIA | | | | | | | | | | | | | | | |
| 11/3 @BUF | | | | | | | | | | | | | | | |
| 11/17 NYJ | | | | | | | | | | | | | | | |
| 11/24 DET | | | | | | | | | | | | | | | |
| 12/1 @CAR | | | | | | | | | | | | | | | |
| 12/8 @GB | | | | | | | | | | | | | | | |
| 12/15 PHI | | | | | | | | | | | | | | | |
| 12/22 NYG | | | | | | | | | | | | | | | |
| 12/29 @DAL | | | | | | | | | | | | | | | |
| TOTALS | 39 | 13 | 4 | 1 | 0 | 11 | 0 | 1 | 2 | 4 | 0 | 5/10 | 118 | 43.6% | |

Returns of any kind for touchdowns are not included on this chart; they do not count as drives.

| | | | | OPEN | NING DRIVES | | | | |
|------------|-------|-----|--------|---------|-------------|-------|-----|----------|---------|
| | | RE | DSKINS | | | | OF | PPONENTS | |
| | PLAYS | YDS | TIME | RESULTS | | PLAYS | YDS | TIME | RESULTS |
| 9/8 @PHI | 8 | 38 | 4:47 | Punt | 9/8 @PHI | 7 | 32 | 4:26 | Punt |
| 9/15 DAL | 5 | 17 | 2:25 | Punt | 9/15 DAL | 3 | 6 | 1:32 | Punt |
| 9/22 CHI | 9 | 20 | 4:20 | Punt | 9/22 CHI | 3 | 1 | 0:58 | INT |
| 9/29 @NYG | 3 | 5 | 1:00 | INT | 9/29 @NYG | 8 | 46 | 5:15 | TD |
| 10/6 NE | | | | | 10/6 NE | | | | 1 |
| 10/13 @MIA | | | | | 10/13 @MIA | | | | |
| 10/20 SF | | | | | 10/20 SF | | | | |
| 10/24 MIA | | | | | 10/24 MIA | | | | |
| 11/3 @BUF | | | | | 11/3 @BUF | | | | |
| 11/17 NYJ | | | | | 11/17 NYJ | | | | |
| 11/24 DET | | | | | 11/24 DET | | | | |
| 12/1 @CAR | | | | | 12/1 @CAR | | | | |
| 12/8 @GB | | | | | 12/8 @GB | | | | |
| 12/15 PHI | | | | | 12/15 PHI | | | | |
| 12/22 NYG | | | | | 12/22 NYG | | | | |
| 12/29 @DAL | | | | | 12/29 @DAL | | | | |

| | IN THE RED ZONE REDSKINS | | | | | | | | | | | | | | |
|------------|-----------------------------|----|----|-------------|-----|-----|-------|-----------|-------------|--|--|--|--|--|--|
| ſ | POSS | TD | FG | MISS/BLK FG | INT | FUM | DOWNS | HALF/GAME | AVG. POINTS | | | | | | |
| 9/8 @PHI | 2 | 1 | 1 | 0/0 | 0 | 0 | 0 | 1/2 | 4.5 | | | | | | |
| 9/15 DAL | 3 | 3 | 0 | 0/0 | 0 | 0 | 0 | 1/3 | 6.0 | | | | | | |
| 9/22 CHI | 5 | 2 | 1 | 1/0 | 0 | 1 | 0 | 2/5 | 3.0 | | | | | | |
| 9/29 @NYG | 1 | 0 | 1 | 0/0 | 0 | 0 | 0 | 1/1 | 3.0 | | | | | | |
| 10/6 NE | | | | | | | | | | | | | | | |
| 10/13 @MIA | | | | | | | | | | | | | | | |
| 10/20 SF | | | | | | | | | | | | | | | |
| 10/24 MIA | | | | | | | | | | | | | | | |
| 11/3 @BUF | | | | | | | | | | | | | | | |
| 11/17 NYJ | | | | | | | | | | | | | | | |
| 11/24 DET | | | | | | | | | | | | | | | |
| 12/1 @CAR | | | | | | | | | | | | | | | |
| 12/8 @GB | | | | | | | | | | | | | | | |
| 12/15 PHI | | | | | | | | | | | | | | | |
| 12/22 NYG | | | | | | | | | | | | | | | |
| 12/29 @DAL | | | | | | | | | | | | | | | |
| TOTALS | 11 | 6 | 3 | 0/1 | 0 | 0 | 0 | 2/5 | 4.1 | | | | | | |

| | | | | OPPON | ENTS | | | | |
|------------|----|----|--------|-------|------|-----|-------|-----------|-------------|
| POSS | TD | FG | MISS/B | LK FG | INT | FUM | DOWNS | HALF/GAME | AVG. POINTS |
| 9/8 @PHI | 3 | 2 | 1 | 0/0 | 0 | 0 | 0 | 1/3 | 5.0 |
| 9/15 DAL | 4 | 3 | 1 | 0/0 | 0 | 0 | 0 | 0/4 | 7.0 |
| 9/22 CHI | 3 | 2 | 0 | 0/0 | 1 | 0 | 0 | 2/3 | 4.0 |
| 9/29 @NYG | 4 | 2 | 1 | 0/0 | 0 | 1 | 0 | 3/4 | 3.8 |
| 10/6 NE | | | | | | | | | |
| 10/13 @MIA | | | | | | | | | |
| 10/20 SF | | | | | | | | | |
| 10/24 MIA | | | | | | | | | |
| 11/3 @BUF | | | | | | | | | |
| 11/17 NYJ | | | | | | | | | |
| 11/24 DET | | | | | | | | | |
| 12/1 @CAR | | | | | | | | | |
| 12/8 @GB | | | | | | | | | |
| 12/15 PHI | | | | | | | | | |
| 12/22 NYG | | | | | | | | | |
| 12/29 @DAL | | | | | | | | | |
| TOTALS | 14 | 9 | 3 | 0/0 | 1 | 1 | 0 | 1/7 | 4.5 |

| | | | | | | | | _ | | | _ | | 3 | RD I | DOV | VN I | EFF | ICI | ENC | ΞY | _ | _ | _ | _ | _ | _ | | | | | | | _ | |
|-----------------------|--------|-------|---|----------|-------|---|------|------|---|---|------|---|-----|------|---------|--------|----------|----------|-----|------|---|--------|-------|---------------|-----|------|------|---|-----|-----|----|------|-----|------------|
| | | | | _ | | | | | | | | | _ | | | EDS | | | _ | | _ | | | | _ | | | _ | | | | | | |
| | 3 | & | 1 | 3 | & | 2 | 3 | & | 3 | 3 | & | 4 | 3 | & | | | & | | 3 | | 7 | 3 | & | 8 | 3 | & | 9 | 3 | & | 10+ | | | ATT | % |
| 9/8 @PHI | 0 | - | 0 | 1 | - | 1 | 1 | - | 2 | 1 | - | 1 | 0 | - | 0 | 0 | - | 1 | 1 | - | 2 | 1 | - | 1 | 0 | - | 0 | 0 | - | 5 | 5 | - | 13 | 38.5% |
| 9/15 DAL | 1 | - | 1 | 1 | - | 1 | 0 | - | 3 | 0 | - | 1 | 0 | - | 0 | 0 | - | 0 | 0 | | 0 | 1 | - | 1 | 0 | - | 0 | 0 | - | 2 | 3 | - | 9 | 33.3% |
| 9/22 CHI | 1 | - | 3 | 1 | - | 2 | 0 | - | 0 | 0 | - | 0 | 1 | - | 1 | 1 | - | 1 | 0 | - | 0 | 0 | - | 0 | 0 | - | 1 | 0 | - | 1 | 4 | - | 9 | 44.4% |
| 9/29 @NYG | 0 | - | 0 | 0 | - | 0 | 1 | - | 2 | 0 | - | 1 | 0 | - | 2 | 2 | - | 2 | 0 | - | 0 | 0 | - | 1 | 0 | - | 0 | 0 | - | 3 | 3 | - | 11 | 27.3% |
| 10/6 NE | | - | | | - | | | - | | | - | | | - | | | - | _ | | - | | | - | | | - | | | - | | | | | |
| 10/13 @MIA | | - | | | - | | | - | | | - | | | - | | | - | | | - | | | - | | | - | | | - | | | | | |
| 10/20 SF | | - | | | - | | | - | | | - | | | - | | | - | | | - | | | - | | | - | | | - | | | | | |
| 10/24 MIA | | - | | | - | | | - | | | - | | | - | | | - | | | - | | | - | | | - | | | - | | | | | |
| 11/3 @BUF | | - | | | - | | | - | | | - | | | - | | | - | | | - | | | - | | | - | | | - | | | | | |
| 11/17 NYJ | | - | | | - | | | - | | | - | | | - | | | - | | | - | | | - | | | - | | | - | | | | | |
| 11/24 DET | | - | | | - | | | - | | | - | | | - | | | - | | | - | | | - | | | - | | | - | | | | | |
| 12/1 @CAR | | - | | | - | | | - | | | - | | | - | | | - | | | - | | | - | | | - | | | - | | | | | |
| 12/8 @GB | | - | | | - | | | - | | | - | | | - | | | - | | | - | | | - | | | - | | | - | | | | | |
| 12/15 PHI | | - | | | - | | | - | | | - | | | - | | | - | | | - | | | - | | | - | | | - | | | | | |
| 12/22 NYG | | - | | | - | | | - | | | - | | | - | | | - | | | - | | | - | | | - | | | - | | | | | |
| 12/29 @DAL | | | | | | | | | | | | | | | | | | | | | | | | | | | | | | | | | | |
| TOTALS | 2 | - | 4 | 3 | - | 4 | 2 | - | 7 | 1 | - | 3 | 1 | - | 3 | | - | 4 | 1 | - | 2 | 2 | - | 3 | 0 | - | | 0 | - | 11 | 15 | - | 42 | 35.7% |
| | 4 | 50.0% | 6 | 1 | 75.09 | % | | 28.6 | % | 3 | 3.3% | 6 | | 3.3% | | 7 | 5.0% | 6 | 5 | 0.0% | 6 | - 1 | 66.7% | ó | (| 0.0% | | | 0.0 | % | | | | |
| | | | | 3R. | D & | - | | | | | | | 3RI |)&(| 4-6 | | | | | | | | 3 | RD | & 7 | | | | | | | | | |
| | | 7 | - | 15 | | 4 | 6.7% | % | | | 5 | - | 10 | | 5 | 0.0% | ó | | | | 3 | - | 17 | | | 1 | 7.69 | % | | | | | | |
| | | | | | | | | | | | | | | | | | | | | | | | | | | | | | | | | | | |
| | 1 | 0 | 1 | 3 | & | 2 | 1.1 | & | 1 | 2 | 0 | 4 | 2 | & | OP 5 | PO! | NEN & | | 2 | & | 7 | - 1 | & | 8 | 1.1 | & | 9 | 3 | & | 10+ | 00 | NIX7 | ATT | % |
| 9/8 @PHI | 3 3 | & | 4 | 3 | ~ | 2 | 3 | ~ | 3 | 3 | & | 4 | 3 | ~ | 2 | 3 0 | ~ | 6 | 3 | | 2 | 3 0 | ~ | 8 0 | 3 | ~ | 9 | 3 | ~ | 6 | 11 | | 17 | % 64.7% |
| | 2 | | 2 | 0 | | 1 | 0 | - | 0 | 1 | - | 2 | 2 | - | 2 | 0 | - | 0 | 0 | - | 2 | 0 | | | 0 | | 0 | 0 | - | 0 | 7 | - | 10 | 70.0% |
| 9/15 DAL 9/22 CHI | 2 | - | 2 | 3 | - | 3 | 0 | - | 0 | 1 | - | 2 | 2 | - | 2 | 0 | | 0 | 0 | - | 0 | 2 | - | 1 | 0 | - | 1 | 1 | - | 3 | 8 | - | 13 | 61.5% |
| 9/22 CHI 9/29 @NYG | 0 | - | 1 | 3 | - | 3 | 0 | - | 0 | 1 | | 2 | 0 | - | 2 | | - AJ3 | 1 | 0 | - | 0 | 0 | | 2 | 1 | - | 1 | 2 | - | 4 | 8 | - | 13 | 66.7% |
| <u> </u> | 0 | - | 1 | 2 | - | 3 | 0 | - | 0 | 1 | - | 1 | 0 | - | 1 | 1 | AJ 5 | 1 | 0 | | 0 | 0 | | 0 | 1 | - | 1 | 2 | - | 4 | 0 | | 12 | 00.770 |
| 10/6 NE 10/13 @MIA | | | | | | | | | | | | | | | _ | | | _ | | | | | | | | | _ | | | | | | _ | |
| | | | | | | | | | | | - | | | | | | | | | | | | - | | | - | | | - | | | | | |
| 10/20 SF | | - | | | - | | | - | | | | | | - | _ | | - | _ | | - | | | | | | | _ | | | | | | _ | |
| 10/24 MIA | | - | | | - | | | - | | | - | | | - | | | - | | | - | | | - | | | - | | | - | | | | | |
| 11/3 @BUF | | - | | | - | | | | | | | | _ | - | _ | _ | - | _ | | - | | | | | | | _ | _ | | | | | | |
| 11/17 NYJ | | - | | | - | | | - | | | - | | | - | | | - | | | - | | | - | | | - | | | - | | | | | |
| 11/24 DET | | - | | | - | | | - | | | | | _ | - | _ | _ | - | _ | | - | | | - | | | - | _ | _ | | | | | | |
| 12/1 @CAR | | - | | | - | | | - | | | - | | | - | | | - | | | - | | | - | | | - | | | - | | | | | |
| 12/8 @GB | | - | | | - | | | - | | | - | | | - | | | - | | | - | | | - | | | - | | | - | | | | | |
| 12/15 PHI | | - | | | - | | | - | | | - | | | - | | | - | | | - | | | - | | | - | | | - | | | | | |
| 12/22 NYG | | - | | | - | | | - | | | - | | | - | _ | | - | _ | | - | | | - | | | - | _ | | - | | | | | |
| 12/29 @DAL | | | _ | | | _ | | | _ | | | | | | | | | | | | | | | _ | | | | | | | | | | |
| TOTALS | 5 | - | 7 | 7 | - | 7 | 1 | - | 1 | 4 | - | 6 | 4 | - | 8 | 1 | - | 1 | 1 | - | 2 | 3 | - | 3 | 2 | - | 3 | 6 | - | 14 | 26 | - | 52 | 50.0% |

| | | | GAM | E-BY-GAME INDIV | VIDUAL HIGHS | | | |
|------------|----------------------|---------------------|--------------------|------------------|------------------|------------------------|-----------------------|-----------------|
| | | | | RI | EDSKINS | | | |
| | | PASSING | | RUS | SHING | RECE | IVING | TACKLES |
| | Yards | Attempts | Completions | Yards | Attempts | Yards | Receptions | Total |
| 9/8 @PHI | C. Keenum (380) | C. Keenum (44) | C. Keenum (30) | D. Guice (18) | D. Guice (10) | T. McLaurin (125) | C. Thompson (7) | Q. Dunbar (9) |
| 9/15 DAL | C. Keenum (221) | C. Keenum (37) | C. Keenum (26) | A. Peterson (25) | A. Peterson (10) | T. McLaurin (62) | Multiple (5) | L. Collins (12) |
| 9/22 CHI | C. Keenum (332) | C. Keenum (43) | C. Keenum (30) | A. Peterson (37) | A. Peterson (12) | P. Richardson Jr. (83) | P. Richardson Jr. (8) | Multiple (9) |
| 9/29 @NYG | D. Haskins Jr. (107) | D. Haskins Jr. (17) | D. Haskins Jr. (9) | A. Peterson (28) | A. Peterson (11) | C. Thompson (56) | C. Thompson () | J. Bostic (11) |
| 10/6 NE | | | | | | | | |
| 10/13 @MIA | | | | | | | | |
| 10/20 SF | | | | | | | | |
| 10/24 MIA | | | | | | | | |
| 11/3 @BUF | | | | | | | | |
| 11/17 NYJ | | | | | | | | |
| 11/24 DET | | | | | | | | |
| 12/1 @CAR | | | | | | | | |
| 12/8 @GB | | | | | | | | |
| 12/15 PHI | | | | | | | | |
| 12/22 NYG | | | | | | | | |
| 12/29 @DAL | | | | | | | | |

| | | OPPONENTS | | | | | | | |
|------------|-------------------|------------------|------------------|---------------------|---------------------|------------------|----------------|--------------------|--|
| | | PASSING | | RUS | SHING | RECEIVING | | TACKLES | |
| | Yards | Attempts | Completions | Yards | Attempts | Yards | Receptions | Total | |
| 9/8 @PHI | C. Wentz (313) | C. Wentz (39) | C. Wentz (28) | D. Sproles (47) | M. Sanders (11) | D. Jackson (154) | D. Jackson (8) | N. Bradham (8) | |
| 9/15 DAL | D. Prescott (269) | D. Prescott (30) | D. Prescott (26) | E. Elliott (111) | E. Elliott (23) | M. Gallup (68) | M. Gallup (6) | J. Smith (11) | |
| 9/22 CHI | M. Trubisky (231) | M. Trubisky (31) | M. Trubisky (25) | D. Montgomery (67) | D. Montgomery (13) | T. Gabriel (75) | Multiple (6) | H. Clinton-Dix (9) | |
| 9/29 @NYG | D. Jones (225) | D. Jones (31) | D. Jones (23) | W. Gallman Jr. (63) | W. Gallman Jr. (18) | S. Shepard (76) | S. Shepard (7) | D. Mayo (8) | |
| 10/6 NE | | | | | | | | | |
| 10/13 @MIA | | | | | | | | | |
| 10/20 SF | | | | | | | | | |
| 10/24 MIA | | | | | | | | | |
| 11/3 @BUF | | | | | | | | | |
| 11/17 NYJ | | | | | | | | | |
| 11/24 DET | | | | | | | | | |
| 12/1 @CAR | | | | | | | | | |
| 12/8 @GB | | | | | | | | | |
| 12/15 PHI | | | | | | | | | |
| 12/22 NYG | | | | | | | | | |
| 12/29 @DAL | | | | | | | | | |

| | | | | OVERA | LL | | | |
|------------|-------------------|----------------|--------------|--|---------------------|------------------------|-----------------------|-----------------|
| | PAS | SING | | RUSHING | | RECEIVI | NG | TACKLES |
| | | | | | | | | |
| | Yards | Attempts | Completion | s Yards | Attempts | Yards | Receptions | Total |
| 9/8 @PHI | C. Keenum (380) | C. Keenum (44) | C. Keenum (3 | D. Sproles (47) | M. Sanders (11) | D. Jackson (154) | D. Jackson (8) | Q. Dunbar (9) |
| 9/15 DAL | D. Prescott (269) | C. Keenum (37) | Tied (26) | E. Elliott (111) | E. Elliott (23) | M. Gallup (68) | M. Gallup (6) | L. Collins (12) |
| 9/22 CHI | C. Keenum (332) | C. Keenum (43) | C. Keenum (3 | D. Montgomery (67) | D. Montgomery (13) | P. Richardson Jr. (83) | P. Richardson Jr. (8) | Tied (9) |
| 9/29 @NYG | D. Jones (225) | D. Jones (31) | D. Jones (23 |) W. Gallman Jr. (63) | W. Gallman Jr. (18) | S. Shepard (76) | S. Shepard (7) | J. Bostic (11) |
| 10/6 NE | | | | | | | | |
| 10/13 @MIA | | | | | | | | |
| 10/20 SF | | | | | | | | |
| 10/24 MIA | | | | | | | | |
| 11/3 @BUF | | | | | | | | |
| 11/17 NYJ | | | | | | | | |
| 11/24 DET | | | | | | | | |
| 12/1 @CAR | | | | | | | | |
| 12/8 @GB | | | | | | | | |
| 12/15 PHI | | | | | | | | |
| 12/22 NYG | | | | | | | | |
| 12/29 @DAL | | | | | | | | |

| | | REGULAR SEASON HIGH | S/LOWS | |
|----------------------------------|-----------------------------|---------------------------|---------------------------|------------------------------|
| | | REDSKINS | | OPPONENTS |
| | HIGH | LOW | HIGH | LOW |
| Points | 27 @ PHI | 3 @ NYG | 32 @ PHI | 24 @ NYG |
| First Downs | 25 CHI | 8 @ NYG | 25 DAL | 11 @ PHI |
| Total Offense | 398 @ PHI | 176 @ NYG | 474 DAL | 389 @ NYG |
| Net Yards Rushing | 47 DAL | 28 @ PHI | 213 DAL | 132 @ PHI |
| Net Yards Passing | 370 @ PHI | 121 @ NYG | 313 @ PHI | 225 @ NYG |
| Offensive Plays | 58 @ PHI | 48 @ NYG | 71 @ PHI | 65 DAL |
| Rushing Attempts | 17 DAL | 13 @ PHI | 34 DAL | 31 @ PHI |
| Pass Attempts | 44 @ PHI | 28 @ NYG | 39 @ PHI | 30 DAL |
| Pass Completions | 30 @ PHI | 15 @ NYG | 28 @ PHI | 23 @ NYG |
| Passes Had Intercepted | 4 NYG | 0 Multiple | 2 NYG | 0 @ PHI |
| Sacks Allowed | 3 NYG | 1 Multiple | 3 CHI | 1 Multiple |
| Fumbles | 0 Multiple | 0 Multiple | 3 @ NYG | 0 Mutiple |
| Fumbles Lost | 0 Multiple | 0 Multiple | 2 @ NYG | 0 Mutiple |
| Total Turnovers | 4 Multiple | 0 Multiple | 4 @ NYG | 0 @ PHI |
| Penalties | 12 @ PHI | 6 DAL | 8 DAL | 5 @ NYG |
| Yards Penalized | 96 @ PHI | 44 DAL | 67 DAL | 45 @ NYG |
| Time of Possession | 26:38 DAL | 23:51 @ NYG | 34:27 @ PHI | 33:22 DAL |
| Defensive Interceptions | 2 NYG | 0 @ PHI | 4 @ NYG | 0 Mutiple |
| Total Takeaways | 4 NYG | 0 @ PHI | 5 CHI | 0 Mutiple |
| Drive (plays) | 11 Multiple | 2 @ NYG | 19 @ PHI | 3 Multiple |
| Drive (yards) | 80 @ PHI | 5 @ NYG | 104 @ PHI | 6 DAL |
| Third Down Conversions | 5 @ PHI | 2 Multiple | 11 @ PHI | 7 DAL |
| | | | | |
| | | REGULAR SEASON INDI@ID | UAL HIGHS | |
| | | REDSKINS | | OPPONENTS |
| Yards Rushing | 37 by Adrian Peterson CHI | | 111 by Ezekiel Elliott D. | |
| Rushing Attempts | 12 by Adrian Peterson CHI | | 23 by Ezekiel Elliott DAI | L |
| Rushing TDs | 1 by Adrian Peterson DAL | | 1 by Multiple | |
| Receptions | 7 by Chris Thompson @ PH | | 8 by DeSean Jackson @ | |
| Yards Receiving | 125 by Terry McLaurin @ 1 | PHI | 154 by DeSeaon Jackson | |
| Receiving TDs | 1 Multiple | | 2 by DeSean Jackson @ | |
| Combined Yards (rush/rec) | 125 by Terry McLaurin @ 1 | | 154 by DeSeaon Jackson | <u> </u> |
| All-Purpose Yards (rush/rec/ret) | 125 by Terry McLaurin @ I | | 154 by DeSeaon Jackson | <u> </u> |
| Yards Passing | 380 by Case Keenum @ PH | I | 313 by Carson Wentz @ | |
| Pass Attempts | 44 by Case Keenum @ PHI | | 39 by Carson Wentz @ P | |
| Pass Completions | 30 by Case Keenum @ PHI | | 29 by Carson Wentz @ P | |
| TD Passes | 3 by Case Keenum @ PHI | | 3 by Carson Wentz @ PH | |
| Interceptions Thrown | 3 by Dwayne Haskins Jr. @ | | 2 by Daniel Jones @ NY | |
| Longest Run | 14 by Dwaynce Haskins Jr. | | 42 yards by Dak Prescott | |
| Longest Pass Completion | 69 yards from Case Keenun | n to Terry McLaurin @ PHI | 53 yards from Carson We | entz to DeSean Jackson @ PHI |
| Longest Kickoff Return | 20 yards by Steven Sims Jr. | DAL | 11 yards by Randall Cob | b |
| Longest Punt Return | 11 by Trey Quinn @ PHI | | 17 yards by Daren Sprole | es @ PHI |
| Longest Interception Return | 23 yards by Monae Nichols | on | 59 yards by Ha Ha Clinto | on-Dix CHI |
| Longest Punt | 66 by Tress Way @ NYG | | 57 yards by Riley Dixon | @ NYG |
| Longest Field Goal | 48 by Dustin Hopkins @ Pl | П | 25 yards by Brett Maher | DAL |
| Touchdowns Scored | 1 by Multiple | | 2 by D. Jackson and A. J | effery @ PHI |
| Points Scored | 8 by Dustin Hopkins @ PH | | 12 by D. Jackson and A. | |

| | | 20-YARD | PLAYS FI | ROM SCRIMM. | AGE | |
|-----------|-----|---------------------------------------|----------|-------------|-----|-------------------------------------|
| | | REDSKINS | | | | OPPONENTS |
| | YDS | PLAY | | | YDS | |
| 9/8 @ PHI | 69 | Case Keenum to Terry McLaurin (TD) | | 9/8 @ PHI | 51 | Carson Wentz to DeSean Jackson (TD) |
| | 48 | Case Keenum to Vernon Davis (TD) | | | 53 | Carson Wentz to DeSean Jackson (TD) |
| | 22 | Case Keenum to Terry McLaurin | | 9/15 DAL | 51 | Dak Prescott to Devin Smith (TD) |
| | 21 | Case Keenum to Kelvin Harmon | | | 42 | Dak Prescott run |
| 9/15 DAL | 27 | Case Keenum to Terry McLaurin | | | 27 | Ezekiel Elliot run |
| | 20 | Case Keenum to Terry McLaurin | | | 22 | Dak Prescott to Brett Jarwin |
| 9/23 CHI | | | | 9/23 CHI | | |
| 9/29 @NYG | 39 | Dwayne Haskins Jr. to Chris Thompson | | 9/29 @NYG | 23 | Daniel Jones to Sterling Shepard |
| | 20 | Dwayne Haskins Jr. to Jeremy Sprinkle | | | 22 | Wayne Gallman Jr. run |
| | | | | | 20 | Daniel Jones to Wayne Gallman Jr. |
| | | | | | 1 | |
| | | | | | | |
| | | | I | | | |
| | 1 | | | | | |
| | | | | | | |
| | | | | | | |
| | | | | | | |
| | | | | | | |
| | | | | - | | |
| | | | | | | |
| | | | | | | |
| | _ | | | | | |
| | | | | | | |
| | | | | | | |
| | | | | | _ | |
| | | | | | _ | |
| | | | | | | |
| | | | | | | |
| | | | | | | |
| | | | | | | |
| | | | | | | |
| | | | | | | |
| | | | | | | |
| | | | | | | |
| | | | | | | |
| | | | | | | |
| | | | | | | |
| | | | I | 1 | | |
| | 1 | | | 1 | 1 | |
| | | | I | 1 | | |
| | | | | | 1 | |
| | | I | | 1 | | 1 |

| | INSTANT REPL | VS | |
|----------------------|------------------|---------------------|---------------|
| | CHALLENGE BY RE | | |
| QT TIME DOWN YDS | PLAY | RULING ON THE FIELD | REVIEW RESULT |
| | | | |
| | | | |
| | | | |
| | | | |
| | | | |
| | CHALLENGE BY OPF | ONENTS | |

| QT TIME | DOWN | YDS | PLAY | RULING ON THE FIELD | REVIEW RESULT |
|-------------|------|-----|------|---------------------|---------------|
| | | | | | |
| | | | | | |
| | | | | | |

| | | | | | CHA | LLENGE BY R | EVIEW ASSISTANT | ſ | | |
|---|------|-------|------|-----|-----|-------------|-----------------|---------------|-------|---------------|
| | QT T | TME 1 | DOWN | YDS | | PLAY | | RULING ON THE | FIELD | REVIEW RESULT |
| | | | | | | | | | | |
| | | | | | | | | | | |
| | | | | | | | | | | |
| | | | | | | | | | | |
| - | | | | | | | | | | |
| | | | | | | | | | | |
| | | | | | | | | | | |
| | | | | | | | | | | |
| | | | | | | | | | | |
| | | | | | | | | | | |
| | | | | | | | | | | |
| | | | | | | | | | | |
| | | | | | | | | | | |
| | | | | | | | | | | |
| | | | | | | | | | | |
| | | | | | | | | | | |
| | | | | | | | | | | |
| | | | | | | | | | | |
| L | | | | | | | | | | |
| | | | | | | | | | | |
| | | | | | | | | | | |
| | | | | | | | | | | |
| | | | | | | | | | | |
| | | | | | | | | | | |
| | | | | | | | | | | |

2019 WASHINGTON REDSKINS STATISTICS (THE LAST TIME)

TEAM TOTALS

| Won in Overtime | | |
|---|----------|--|
| By Redskins: | 12/26/10 | at Jacksonville Jaguars, 20-17 OT (last score at 12:13 by G. Gano 31 yd. FG) |
| By Opponent: | 11/20/11 | vs. Dallas Cowboys, 27-24 OT (last score at 5:47 by D. Bailey 39 yd. FG) |
| Won by Scoring in the L | | |
| By Redskins: | 9/30/12 | at Tampa Bay Buccaneers, 24-22 (last score at 0:03 by B. Cundiff 41 yd. FG) |
| By Opponent: | 10/21/12 | at New York Giants, 27-23 (last score at 1:13 by Eli Manning 77-yd. pass to Victor Cruz) |
| Tied Game by Scoring in By Redskins: | 11/20/11 | loss vs. Dallas Cowboys, 27-24 OT (tied game at 24 with 0:14 by D. Stallworth 4 yd. pass from R. Grossman) |
| By Opponent: | 12/6/09 | loss vs. New Orleans Saints, 33-30 OT (tied game at 30 with 1:19 by R. Meachem 53 yd. pass from D. Brees) |
| Shutout | | |
| By Redskins: | 9/30/91 | vs. Philadelphia Eagles, 23-0 |
| By Opponent: | 10/30/11 | at Buffalo Bills, 23-0 |
| Held Opponent without | | |
| By Redskins: | 9/26/11 | loss at Dallas Cowboys, 18-16 |
| By Opponent: | 11/13/11 | loss at Miami Dolphins, 20-9 |
| Game Finished in a Tie | | |
| Redskins Home: | 11/23/97 | vs. New York Giants, 7-7 |
| Redskins Away: | 10/5/69 | at San Francisco 49ers, 17-17 |
| Scoreless First Half | 10/10/22 | |
| Redskins Home: | 10/19/08 | win vs. Cleveland Browns, 14-11 |
| Redskins Away: | | None since 1970 |
| Won by 20 or More Poin | | |
| By Redskins: | 12/13/09 | at Oakland Raiders, 34-13 |
| By Opponent: | 1/1/12 | at Philadelphia Eagles, 34-10 |
| Won After Trailing by 2 | | |
| By Redskins: | 10/2/99 | vs. Carolina Panthers, 38-36 (trailed 0-21 in 2nd quarter) |
| By Opponent: | 9/12/99 | vs. Dallas Cowboys, 41-35 OT (trailed 14-35 in 4th quarter) |
| Held a 28 or More Point | | |
| By Redskins: | 10/7/07 | win vs. Detroit Lions, 34-3 (33) |
| By Opponent: | 12/5/10 | loss at New York Giants, 31-7 (28) |
| Held a 21 or More Point | | |
| By Redskins: | 12/13/09 | win at Oakland Raiders, 34-13 (21) |
| By Opponent: | 1/1/12 | loss at Philadelphia Eagles, 34-10 (24) |
| Scored 20 or More Point | | |
| By Redskins: | 12/18/05 | win vs. Dallas Cowboys, 35-7 (21 points in 2nd quarter) |
| By Opponent: | 11/15/10 | loss vs. Philadelphia Eagles, 59-28 (28 points in 1st quarter) |
| Scored 20 or More Point | | |
| By Redskins: | 10/14/12 | win vs. Minnesota Vikings, 38-26 (21 points in 2nd half) |
| By Opponent: | 9/23/12 | loss vs. Cincinnati Bengals, 38-31 (24 points in 1st half) |
| Touchdowns Scored by O | | |
| By Redskins: | 10/14/12 | win vs. Minnesota Vikings, 38-26 (4 offense, 1 defense) |
| By Opponent: | 12/11/11 | loss vs. New England Patriots, 34-27 (3 offense, 1 defense) |
| Touchdowns Scored by O | | |
| By Redskins: | 12/7/97 | win vs. Arizona Cardinals, 38-28 (3 offense, 1 defense, 1 special teams) |
| By Opponent: | 9/5/88 | loss at New York Giants, 27-20 (1 offense, 1 defense, 1 special teams) |
| Safety Scored | 10/00/07 | |
| By Redskins: | 12/23/07 | Kedric Golston vs. Minnesota Vikings (Stopped RB Tony Richardson in end zone) |
| By Opponent: | 10/18/09 | Tamba Hali vs. Kansas City Chiefs (Sacked QB Todd Collins in end zone) |
| Two-Point Conversion | | |
| By Redskins: | 11/6/11 | John Beck pass to Leonard Hankerson vs. San Francisco 49ers |
| By Opponent: No Bonalties in Come | 10/14/12 | Christian Ponder pass to Kyle Rudolph vs. Minnesota Vikings |
| No Penalties in Game | | |

2019 WASHINGTON REDSKINS STATISTICS (THE LAST TIME)

| | | | TEAM TOTA |
|---------------------|------------------|-------------------------------------|-----------|
| By Redskins: | 11/16/03 | loss at Carolina Panthers, 20-17 | |
| By Opponent: | 11/5/89 | loss vs. Dallas Cowboys, 13-3 | |
| 50 or More Points S | Scored in a Game | | |
| By Redskins: | 9/19/99 | win at New York Giants, 50-21 | |
| By Opponent: | 11/15/10 | loss vs. Philadelphia Eagles, 59-28 | |
| | | | |
| | | | |

40 or More Points Scored in a Game By Redskins: 9/9/12

By Opponent:

 9/9/12
 win at New Orleans Saints, 40-32

 11/15/10
 loss vs. Philadelphia Eagles, 59-28

2019 WASHINGTON REDSKINS STATISTICS (THE LAST TIME)

| | | TEAM TOTALS |
|--|---------------------------|---|
| Won in Overtime | | TEAM IOTALS |
| By Redskins: | 10/27/14 | at Dallas Cowboys, 20-17 OT (last score at 9:43 on 40-yard field goal by Kai Forbath) |
| By Opponent: | 11/19/17 | at New Orleans Saints, 34-31 OT (last score at 7:25 on 28-yard field goal by Wil Lutz) |
| Won by Scoring in the | Last Two Min | utes of Regulation |
| By Redskins: | 12/16/18 | at Jacksonville Jaguars, 16-13 (go-ahead score at :04 on 36-yard field goal from Dustin Hopkins) |
| By Opponent: | 10/2/17 | at Kansas City Chiefs, 29-20 (go-ahead score at :04 on 43-yard field goal from Harrison Butker) |
| Tied Came by Scoring i | in the Last Tw | o Minutes of Regulation |
| By Redskins: | 10/2/17 | loss at Kansas City Chiefs, 29-20 (tied game, 20-20, at :47 on 40-yard field goal by Dustin Hopkins) |
| By Opponent: | 11/19/17 | loss at New Orleans Saints, 34-31 OT (tied game at 31 with 1:03 on Alvin Kamara 18-yard touchdown pass from Drew Brees) |
| Shutout | | |
| By Redskins: | 9/30/91 | vs. Philadelphia Eagles, 23-0 |
| By Opponent: | 12/30/18 | vs. Philadelphia Eagles, 24-0 |
| Held Opponent without | a Touchdown | |
| By Redskins: | 11/11/18 | win at Tampa Bay, 16-3 |
| By Opponent: | 12/30/18 | loss vs. Philadelphia Eagles, 24-0 |
| Game Finished in a Tie | | |
| Redskins Home: | 11/23/97 | vs. New York Giants, 7-7 |
| Redskins Away: | 10/30/16 | at Cincinnati Bengals, 27-27 |
| Scoreless First Half, Bo | th Teams | |
| Redskins Home: | 10/19/08 | win vs. Cleveland Browns, 14-11 |
| Redskins Away: | 10/13/00 | None since 1970 |
| H-H One | : F:4 H-k | e |
| Held Opponent Scorele By Redskins: | ss in First Hal 9/9/18 | t win at Arizona Cardinals, 24-6 (led 21-0 at halftime) |
| By Opponent: | 12/9/18 | loss vs. New York Giants, 40-16 (trailed 34-0 at halftime) |
| | | |
| Won by 20 or More Poi | | |
| By Redskins: By Opponent: | 12/24/16 12/30/18 | at Chicago Bears, 41-21 vs. Philadelphia Eagles, 24-0 |
| By Opponent. | 12/30/18 | vs. r maacipina Lagies, 24-0 |
| Won After Trailing by | | |
| By Redskins: | 10/25/15 | vs. Tampa Bay Buccaneers, 31-30 (trailed 24-0 in 2nd quarter) |
| By Opponent: | 9/12/99 | vs. Dallas Cowboys, 41-35 OT (trailed 14-35 in 4th quarter) |
| Held a 28 or More Poin | | |
| By Redskins: | 11/15/15 | win vs. New Orleans Saints, 47-14 (33) |
| By Opponent: | 12/9/18 | loss vs. New York Giants, 40-16 (40) |
| Held a 21 or More Poin | t Lead | |
| By Redskins: | 9/9/18 | win at Arizona Cardinals, 24-6 (led 21-0 in the 3rd quarter) |
| By Opponent: | 9/29/19 | loss at New York Giants, 24-3 (led 24-3 in the 4th quarter) |
| Scored 20 or More Poir | its in a Quarte | r |
| By Redskins: | 9/9/18 | win at Arizona Cardinals, 24-6 (21 points in the 2nd quarter) |
| By Opponent: | 12/9/18 | loss vs. New York Giants, 40-16 (27 points in the 2nd quarter) |
| Scored 20 or More Poir | ıts in a Half | |
| By Redskins: | 9/8/19 | loss at Philadelphia, 32-27 (20 points in 1st half) |
| By Opponent: | 9/8/19 | loss at Philadelphia, 32-27 (25 points in 2nd half) |
| Touchdowns Scored by | Offense and I | Defense |
| By Redskins: | 10/21/18 | win vs. Dallas Cowboys, 20-17 (1 offense, 1 defense) |
| By Opponent: | 12/22/18 | loss at Tennessee Titans, 25-16 (2 offense, 1 defense) |
| Touchdowns Scored by | Offense, Defe | nse and Special Teams |
| By Redskins: | 12/7/97 | win vs. Arizona Cardinals, 38-28 (3 offense, 1 defense, 1 special teams) |
| By Opponent: | 9/5/88 | loss at New York Giants, 27-20 (1 offense, 1 defense, 1 special teams) |
| Safety Scored | | |
| By Redskins: | 1/10/16 | Preston Smith vs. Green Bay Packers (NFC Wild Card) (Aaron Rodgers sacked in end zone) |
| By Opponent: | 11/5/17 | Bobby Wagner at Seattle Seahawks (Kirk Cousins sacked in end zone) |
| Successful Two Doint C | onvorsion | |
| Successful Two-Point C By Redskins: | 12/9/18 | Josh Johnson pass to Vernon Davis and Josh Johnson pass to Michael Floyd vs. New York Giants |
| By Opponent: | 9/9/19 | Darren Sproles run at Philadelphia |
| | | |

2019 WASHINGTON REDSKINS STATISTICS (THE LAST TIME)

| | | 2019 WASHINGTON REDSKINS STATISTICS (THE LAST TIME) |
|--|------------------------|---|
| | | TEAM TOTALS |
| No Penalties in Game | | |
| By Redskins: | 11/16/03 | loss at Carolina Panthers, 20-17 |
| By Opponent: | 11/5/89 | loss vs. Dallas Cowboys, 13-3 |
| 50 or More Points Scor | ed in a Game | |
| By Redskins: | 10/23/05 | win vs. San Francisco 49ers, 52-17 |
| By Opponent: | 11/15/10 | loss vs. Philadelphia Eagles, 59-28 |
| | l' c | |
| 40 or More Points Scor By Redskins: | 12/24/16 | win at Chicago Bears, 41-21 |
| By Opponent: | 12/9/18 | loss vs. New York Giants, 40-16 |
| | | |
| 500 or More Total Net | Vards of Offe | OFFENSIVE TOTALS |
| By Redskins: | 11/24/16 | loss at Dallas Cowboys, 31-26 (505; 56 rushing, 449 passing) |
| By Opponent: | 11/11/18 | win at Tampa Bay, 16-3 (501; 103 rushing, 398 passing) |
| | | |
| 400 or More Total Net | | |
| By Redskins: By Opponent: | 9/9/18 9/8/19 | win at Arizona Cardinals, 24-6 (429; 182 rushing, 247 passing) loss at Philadelphia, 32-27 (436; 123 rushing, 313 passing) |
| By Opponent. | 9/ 8/ 19 | loss at r infaucipina, 52-27 (450, 125 tusting, 515 passing) |
| 300 or More Net Yards | Rushing by T | eam |
| By Redskins: | 11/3/85 | win at Atlanta Falcons, 44-10 (307) |
| By Opponent: | 11/29/59 | loss at New York Giants, 45-14 (351) |
| 200 or More Net Yards | Duching by T | aam |
| By Redskins: | 9/17/17 | win at Los Angeles Rams, 27-20 (229) |
| By Opponent: | 12/9/18 | loss vs. New York Giants, 40-16 (227) |
| | | |
| Individual 200-Yard R | | |
| By Redskins: | 12/30/12 12/30/06 | Alfred Morris (33-200-3 TDs) vs. Dallas Cowboys |
| By Opponent: | 12/30/06 | Tiki Barber (23-234-3 TDs) vs. New York Giants |
| Individual 150-Yard Ru | ushing Game | |
| By Redskins: | 12/30/12 | Alfred Morris (33-200-3 TDs) vs. Dallas Cowboys |
| By Opponent: | 12/9/18 | Saquon Barkley (14-170-1 TD) vs. New York Giants |
| Individual 100-Yard R | ishing Game | |
| By Redskins: | 12/22/18 | Adrian Peterson (26-119-0 TDs) at Tennessee Titans |
| By Opponent: | 12/9/18 | Saquon Barkley (14-170-1 TD) vs. New York Giants |
| | | |
| Two 100-Yard Rushers | | |
| By Redskins: By Opponent: | 12/4/05 11/3/96 | Clinton Portis (27-136-2 TDs) & Rock Cartwright (9-118) at St. Louis Rams Darick Holmes (22-122-3 TDs) & Thurman Thomas (23-107-1 TD) at Buffalo Bills |
| By Opponent. | 11/5/90 | $Darrow Homes (22-122-5 Hos) \ll Harman Homas (25-10)-1 Ho) a Darrao Dins$ |
| Consecutive 100-Yard | | es (Same Season) |
| By Redskins: | 11/19/17 - | Samaje Perine (23-117-1 TD) at New Orleans Saints / Samaje Perine (24-100) vs. New York Giants |
| 5 | 11/23/17 12/19/16 - | |
| By Opponent: | 12/19/16 - | Jonathan Stewart (25-132) vs. Carolina Panthers / Jordan Howard (18-119) at Chicago Bears / Paul Perkins (21-102) vs. New York Giants |
| | | |
| Combined 200-Yard R | | |
| By Redskins: | 12/30/12 | 263 by Alfred Morris (33-200-3 TDs) & Robert Griffin III (6-63-1 TD) vs. Dallas Cowboys |
| By Opponent: | 12/9/18 | 208 by Saquon Barkley (14-170-1 TD) & Wayne Gallman (14-38- 0 TDs) vs. New York Giants |
| Individual with 30 or M | Iore Carries | |
| By Redskins: | 12/30/12 | Alfred Morris (33-200-3 TDs) vs. Dallas Cowboys |
| By Opponent: | 10/29/17 | Ezekiel Elliott (33-150-2 TDs) vs. Dallas Cowboys |
| Tedaddool 10 07 | Less Co. | |
| Individual with 25 or N | | Advise Datason (26,110,0) at Tampason Titans |
| By Redskins: By Opponent: | 12/22/18 11/22/18 | Adrian Peterson (26-119-0) at Tennessee Titans Ezekiel Elliott (26-121-1) at Dallas Cowboys |
| 25 opponent. | . 1/22/10 | Louis Lines (20-121-1) a ballo Corroys |
| Rushing Play of 60 or M | Aore Yards | |
| By Redskins: | 12/3/18 | 90t by Adrian Peterson at Philadelphia Eagles |
| By Opponent: | 12/9/18 | 78t by Saquon Barkley vs. New York Giants |
| | | |

2019 WASHINGTON REDSKINS STATISTICS (THE LAST TIME)

OFFENSIVE TOTALS

| | | OFFENSIVE TOTALS |
|---|---------------------------|---|
| Rushing Play of 40 or | | |
| By Redskins: | 12/3/18 | 90t by Adrian Peterson at Philadelphia Eagles |
| By Opponent: | 9/15/19 | 42 by Dak Prescott vs. Dallas Cowboys |
| Individual with Two or | r More Rushin | g Tauchdawns |
| By Redskins: | 11/18/18 | Adrian Peterson (16-51-2 TDs) vs. Houston Texans |
| By Opponent: | 10/29/17 | Ezekiel Elliott (33-150-2 TDs) vs. Dallas Cowboys |
| -) - [[| | |
| 400 Net Yards Passing | | |
| By Redskins: | 11/24/16 | loss at Dallas Cowboys, 31-26 (449) |
| By Opponent: | 1/3/16 | win at Dallas Cowboys, 34-23 (412) |
| 300 Net Yards Passing | hy Team | |
| By Redskins: | 9/8/19 | loss at Philadelphia Eagles, 32-27 (370) |
| By Opponent: | 9/8/19 | loss at Philadelphia Eagles, 32-27 (313) |
| | | |
| Individual with 50 or N | | |
| By Redskins: | 11/24/16 | Kirk Cousins (53-41-449-3 TDs) vs. Dallas Cowboys |
| By Opponent: | 12/26/15 | Sam Bradford (56-37-380-1 TD-0 INTs) at Philadelphia Eagles |
| Individual with 40 or N | Aore Pass Atte | empts |
| By Redskins: | 9/23/19 | Case Keenum (43-30-332-2 TDs-3 INT) vs. Chicago |
| By Opponent: | 11/11/18 | Ryan Fitzpatrick (41-29-406-0 TD-2 INTs) at Tampa Bay |
| Individual with 30 or M | Aoro Poss Con | mations |
| By Redskins: | 9/23/19 | Case Keenum (43-30-332-2 TDs-3 INT) vs. Chicago |
| By Opponent: | 10/28/18 | Eli Manning (47-30-316-1 TD-2 INTs) at New York Giants |
| by opponenti | 10/20/10 | |
| Individual with 25 or M | | |
| By Redskins: | 9/15/19 | Case Keenum (26-37-221-2 TDs-0 INT) vs. Dallas Cowboys |
| By Opponent: | 9/15/19 | Dak Prescott (26-30-269-3 TDs-1 INT) vs. Dallas Cowboys |
| No Sacks Allowed | | |
| By Redskins: | 10/28/18 | win at New York Giants (32 attempts by Alex Smith) |
| By Opponent: | 12/3/18 | loss at Philadelphia Eagles (39 attempts by Carson Wentz) |
| | | |
| Individual 400-Yard P | | |
| By Redskins: | 11/24/16 11/11/18 | Kirk Cousins (53-41-449-3 TDs) at Dallas Cowboys |
| By Opponent: | 11/11/18 | Ryan Fitzpatrick (41-29-406-0 TD-2 INTs) at Tampa Bay |
| Individual 300-Yard P | assing Game | |
| By Redskins: | 9/8/19 | Case Keenum (44-30-380-3 TDs-0 INT) at Philadelphia |
| By Opponent: | 9/8/19 | Carson Wentz (28-39-313-3 TDs-0 INT) at Philadelphia Eagles |
| Consecutive 300-Yard | Passing Come | s (Samo Season) |
| | 9/8/19 - | |
| By Redskins: | 9/23/18 | Kirk Cousins (45-26-327-1 TD-1 INT) vs. Minnesota Vikings; Kirk Cousins (32-22-322-3 TDs) at New Orleans Saints |
| By Oppoport | 10/28/18 - | Eli Manning (47-30-316-1 TD-2 INTs) at New York Giants; Matt Ryan (38-26-350-4 TDs-1 INT) vs. Atlanta Falcons; Ryan |
| By Opponent: | 11/11/18 | Fitzpatrick (41-29-406-0 TD-2 INTs) at Tampa Bay |
| | | |
| Individual with Four o | | |
| By Redskins: | 12/26/15 11/4/18 | Kirk Cousins (46-31-365-4 TDs) at Philadelphia Eagles |
| By Opponent: | 11/4/18 | Matt Ryan (38-26-350-4 TDs-1 INT) vs. Atlanta Falcons |
| Individual with Five or | • More Toucho | lown Passes |
| By Redskins: | 11/10/91 | Mark Rypien (31-16-442-6 TDs) vs. Atlanta Falcons |
| By Opponent: | 11/22/15 | Cam Newton (34-21-246-5 TDs) at Carolina Panthers |
| Individual with 10 N | Iono Dooor 4 | |
| Individual with 10 or M By Redskins: | 10re Reception 11/4/18 | |
| By Opponent: | 11/4/18 11/5/17 | Maurice Harris (10-124) vs. Atlanta Falcons Zach Ertz (10-112) at Philadelphia Eagles |
| sy opponent. | 11/5/1/ | Lavi Live (10-112) at 1 mauripina Lagies |
| Individual 200-Yard R | eceiving Game | |
| By Redskins: | 10/21/01 | Rod Gardner (6-208-1 TD) vs. Carolina Panthers |
| By Opponent: | 11/16/14 | Mike Evans (7-209-2 TDs) vs. Tampa Bay Buccaneers |
| | | |

2019 WASHINGTON REDSKINS STATISTICS (THE LAST TIME)

OFFENSIVE TOTALS

| | | OFFENSIVE TOTALS |
|--|------------------------|---|
| Individual 150-Yard Reco | | |
| By Redskins: | 9/24/17 | Chris Thompson (6-150-1 TD) vs. Oakland Raiders |
| By Opponent: | 9/8/19 | DeSean Jackson (8-154-2 TDs) at Philadelphia Eagles |
| Individual 100 Vand Daar | iving Come | |
| Individual 100-Yard Reco By Redskins: | 9/8/19 | Terry McLaurin (5-125-1 TD) at Philadelphia Eagles |
| By Opponent: | 9/8/19 | DeSean Jackson (8-154-2 TDs) at Philadelphia Eagles |
| By Opponent. | 3/ 8/ 1 9 | Descal Jackson (8-154-2 TDS) at Finladelpina Lagres |
| Two 100-Yard Receivers | in the Same (| Game |
| By Redskins: | 11/20/16 | Pierre Garçon (6-116-1 TD) & Jamison Crowder (3-102-1 TD) vs. Green Bay Packers |
| By Opponent: | 11/11/18 | Jacquizz Rodgers (8-102) & Chris Godwin (7-103) at Tampa Bay |
| | | |
| Consecutive 100-Yard Re | | |
| By Redskins: | 12/11/16 - 12/24/16 | DeSean Jackson (3-102-1 TD) at Philadelphia Eagles; DeSean Jackson (7-111) vs. Carolina Panthers; DeSean Jackson (5-114) at Chicago Bears |
| | 12/24/16 | Odell Beckham Jr. (8-136) at New York Giants; Julio Jones (7-121-1 TD) vs. Atlanta Falcons; Jacquizz Rodgers (8-102) & Chris |
| By Opponent: | 11/11/18 | Godwin (7-103) at Tampa Bay |
| | | |
| Pass Play of 80 or More Y | Yards | |
| By Redskins: | 12/11/16 | 80t by Kirk Cousins to DeSean Jackson at Philadelphia Eagles |
| By Opponent: | 11/22/18 | 90t by Dak Prescott to Amari Cooper at Dallas Cowboys |
| | | |
| Pass Play of 60 or More Y | | |
| By Redskins: | 9/8/19 | 69t by Case Keenum to Terry McLaurin at Philadelphia Eagles |
| By Opponent: | 11/22/18 | 90t by Dak Prescott to Amari Cooper at Dallas Cowboys |
| Pass Play of 40 or More Y | Vards | |
| By Redskins: | 9/8/19 | 69t by Case Keenum to Terry McLaurin at Philadelphia Eagles |
| By Opponent: | 9/15/19 | 51t by Dak Prescott to Devin Smith vs. Dallas Cowboys |
| 5 11 | | |
| Individual with Four or M | More Touchd | own Receptions |
| By Redskins: | | Never |
| By Opponent: | 11/18/07 | Terrell Owens (8-173-4 TDs) at Dallas Cowboys |
| Individual with Three or | More Touch | lown Decentions |
| By Redskins: | 10/1/06 | Santana Moss (4-138-3 TDs) vs. Jacksonville Jaguars |
| By Opponent: | 12/14/14 | Odell Beckham Jr. (12-143-3 TDs) at New York Giants |
| -) | | |
| | | ing Yards in the Same Game |
| By Redskins: | 9/9/18 | Adrian Peterson (26-96 rushing, 2-70 receiving) at Arizona Cardinals |
| By Opponent: | 12/4/16 | David Johnson (18-84 rushing, 9-91 receiving) at Arizona Cardinals |
| 100-Yard Rusher & 100-' | Vard Receive | r in the Same Came |
| By Redskins: | 11/23/17 | Samaje Perine (24-100) & Jamison Crowder (7-141-1 TD) vs. New York Giants |
| By Opponent: | 11/22/18 | Ezekiel Elliott (26-121-1 TD) & Amari Cooper (8-180-2 TDs) at Dallas Cowboys |
| -, -rponenti | | |
| 100-Yard Rusher, 100-Ya | ard Receiver a | & 300-Yard Passer in the Same Game |
| By Redskins: | 11/20/16 | Kirk Cousins (30-21-375-3 TDs) Rob Kelley (24-137-3 TDs) Pierre Garçon (6-116-1 TD) Jamison Crowder (3-102-1 TD) vs. Green |
| By ROUSKIIIS. | 11/20/10 | Bay Packers |
| By Opponent: | 12/24/16 | Jordan Howard (18-119) Cameron Meredith (9-135-1 TD) Matt Barkley (40-24-323-2 TDs-5 INTs) at Chicago Bears |
| | | |
| | | Touchdown and One Receiving Touchdown in the Same Game |
| By Redskins: | 10/28/18 | Adrian Peterson (26-149-1 TD rushing, 1-7 1 TD receiving) at New York Giants |
| By Opponent: | 9/17/17 | Todd Gurley II (16-88-1 TD rushing, 3-48-1 TD receiving) at Los Angeles Rams |
| Individual with at Loset (| One Rushing | Touchdown and One Touchdown Pass in the Same Game |
| By Redskins: | 12/9/18 | Josh Johnson (11-16-195- 1 TD passing, 7-45-1 TD rushing) vs. New York Giants |
| By Opponent: | 10/2/17 | Alex Smith (37-27-293-1 TD passing, 7-56-1 TD rushing) at Kansas City Chiefs |
| | | |
| No Turnovers | | |
| By Redskins: | 9/15/19 | loss vs. Dallas Cowboys, 31-21 |
| By Opponent: | 9/8/19 | loss at Philadelphia Eagles, 32-27 |
| Touchdown Scored on Fi | ret Drive | |
| By Redskins: | 9/8/19 | loss at Philadelphia Eagles, 32-27 (7 plays, 80 yards, 4:06 / V. Davis 48 yd. catch) |
| By Opponent: | 12/22/18 | loss at Tennessee Titans, 25-16 (11 plays, 69 yards, 6:32 / D. Henry 1 yd. run) |
| by opponent. | 12/22/10 | 1055 at remessee mans, 25-10 (11 pays, 07 yalus, 0.527 D. Helly 1 yu. luli) |
| | | |

2019 WASHINGTON REDSKINS STATISTICS (THE LAST TIME)

| 12/16/18 12/30/18 | win at New York Giants, 20-13 (37) loss vs. Dallas Cowboys, 31-21 (47) ing win at New York Giants, 20-13 (37) loss vs. Dallas Cowboys, 31-21 (47) |
|--|---|
| 12/30/18 00 Net Yards 9/23/19 9/15/19 0 Yards Rush 10/28/18 9/15/19 5 Yards Rush 10/28/18 9/15/19 0 Yards Rush 9/15/19 00 Yards Rush | loss vs. Philadelphia Eagles, 24-0 (89; 21 rushing, 68 passing) of Total Offense loss vs. Chicago Bears, 31-15 (298; 90 rushing, 208 passing) loss vs. Dallas Cowboys, 31-21 (255; 47 rushing, 208 passing) ming win at New York Giants, 20-13 (37) loss vs. Dallas Cowboys, 31-21 (47) ming win at New York Giants, 20-13 (37) loss vs. Dallas Cowboys, 31-21 (47) shing |
| 9/23/19 9/15/19 0 Yards Rush 10/28/18 9/15/19 5 Yards Rush 10/28/18 9/15/19 00 Yards Rus 9/23/19 | loss vs. Chicago Bears, 31-15 (298; 90 rushing, 208 passing) loss vs. Dallas Cowboys, 31-21 (255; 47 rushing, 208 passing) iing win at New York Giants, 20-13 (37) loss vs. Dallas Cowboys, 31-21 (47) iing win at New York Giants, 20-13 (37) loss vs. Dallas Cowboys, 31-21 (47) ihing |
| 9/15/19 9 Yards Rush 10/28/18 9/15/19 5 Yards Rush 10/28/18 9/15/19 00 Yards Rus 9/23/19 | loss vs. Dallas Cowboys, 31-21 (255; 47 rushing, 208 passing) ing win at New York Giants, 20-13 (37) loss vs. Dallas Cowboys, 31-21 (47) ing win at New York Giants, 20-13 (37) loss vs. Dallas Cowboys, 31-21 (47) shing |
| 0 Yards Rush 10/28/18 9/15/19 5 Yards Rush 10/28/18 9/15/19 00 Yards Rus 9/23/19 | win at New York Giants, 20-13 (37) loss vs. Dallas Cowboys, 31-21 (47) ning win at New York Giants, 20-13 (37) loss vs. Dallas Cowboys, 31-21 (47) shing |
| 10/28/18 9/15/19 5 Yards Rush 10/28/18 9/15/19 00 Yards Rus 9/23/19 | win at New York Giants, 20-13 (37) loss vs. Dallas Cowboys, 31-21 (47) iing win at New York Giants, 20-13 (37) loss vs. Dallas Cowboys, 31-21 (47) shing |
| 9/15/19 5 Yards Rush 10/28/18 9/15/19 00 Yards Rus 9/23/19 | loss vs. Dallas Cowboys, 31-21 (47) ing win at New York Giants, 20-13 (37) loss vs. Dallas Cowboys, 31-21 (47) ihing |
| 5 Yards Rush 10/28/18 9/15/19 00 Yards Rus 9/23/19 | ning win at New York Giants, 20-13 (37) loss vs. Dallas Cowboys, 31-21 (47) hing |
| 10/28/18 9/15/19 00 Yards Rus 9/23/19 | win at New York Giants, 20-13 (37) loss vs. Dallas Cowboys, 31-21 (47) shing |
| 9/15/19 00 Yards Rus 9/23/19 | loss vs. Dallas Cowboys, 31-21 (47) |
| 00 Yards Rus 9/23/19 | shing |
| 9/23/19 | |
| | loss vs. Chicago Bears, 31-15 (298; 90 rushing, 208 passing) |
| 9/15/19 | |
| | loss vs. Dallas Cowboys, 31-21 (47) |
| 00 Net Yards | Passing |
| 12/16/18 | win at Jacksonville Jaguars, 16-13 (20) |
| 12/30/18 | loss vs. Philadelphia Eagles, 24-0 (68) |
| 50 Net Yards | Passing |
| 12/16/18 | win at Jacksonville Jaguars, 16-13 (20) |
| 12/30/18 | loss vs. Philadelphia Eagles, 24-0 (68) |
| a Touchdowi | n |
| 12/10/17 | Bashaud Breeland at Los Angeles Chargers (96 yards) |
| 9/23/19 | Ha Ha Clinton-Dix vs. Chicago Bears (37 yards) |
| More Interc | reptions |
| 10/24/10 | DeAngelo Hall at Chicago Bears (4) |
| 11/22/18 | Kurt Coleman vs. Philadelphia Eagles (3) |
| More Interce | ptions |
| 9/29/19 | Quinton Dunbar at New York Giants (2) |
| 9/29/19 | Janoris Jenkins vs. New York Giants (2) |
| Team | |
| 10/28/18 | win at New York Giants, 20-13 (7) |
| 12/14/14 | loss at New York Giants, 24-13 (7) |
| am | |
| | win at Jacksonville Jaguars (6) |
| 11/23/17 | win vs. New York Giants (6) |
| eam | |
| | win at Jacksonville Jaguars (6) |
| 12/9/18 | loss vs. New York Giants, 40-16 (5) |
| More Sacks | |
| | Ryan Kerrigan vs. Jacksonville Jaguars (4) |
| 12/1/13 | Justin Tuck vs. New York Giants (4) |
| Mono So-l | |
| | Preston Smith at Philadelphia Eagles (3) |
| | Fletcher Cox vs. Philadelphia Eagles (3) |
| 12/30/10 | receice COA vs. I initiatelpina Lagres (3) |
| | |
| | Jonathan Allen and Ryan Kerrigan at Jacksonville Jaguars (2) |
| 9/23/19 | Khalil Mack vs. Chicago Bears (2) |
| | |
| 10/21/18 | Preston Smith vs. Dallas Cowboys (1 yard) |
| 10/2/17 | Justin Houston at Kansas City Chiefs (13 yards) |
| | 12/30/18 50 Net Yards 12/16/18 12/30/18 a Touchdown 12/10/17 9/23/19 * More Interce 9/29/19 9/29/19 9/29/19 9/29/19 7 Ceam 10/28/18 12/14/14 am 12/16/18 12/ |

2019 WASHINGTON REDSKINS STATISTICS (THE LAST TIME)

SPECIAL TEAMS TOTALS

| 0/16/16 wn 0/9/16 2/16/18 0/18/15 /24/15 t 1/22/18 2/22/18 t | Andre Roberts at Carolina Panthers (99 yards) Wendell Smallwood vs. Philadelphia Eagles (86 yards) Jamison Crowder at Baltimore Ravens (85 yards) Dede Westbrook at Jacksonville Jaguars (74 yards) Jeron Johnson at New York Jets Rashad Jennings at New York Giants Dustin Hopkins at Dallas Cowboys (wide left) Ryan Succop at Tennessee Titans (wide left) |
|---|---|
| 0/9/16 2/16/18 0/18/15 /24/15 tt 1/22/18 2/22/18 t | Jamison Crowder at Baltimore Ravens (85 yards) Dede Westbrook at Jacksonville Jaguars (74 yards) Jeron Johnson at New York Jets Rashad Jennings at New York Giants Dustin Hopkins at Dallas Cowboys (wide left) |
| 0/9/16 2/16/18 0/18/15 /24/15 tt 1/22/18 2/22/18 t | Dede Westbrook at Jacksonville Jaguars (74 yards) Jeron Johnson at New York Jets Rashad Jennings at New York Giants Dustin Hopkins at Dallas Cowboys (wide left) |
| 2/16/18 0/18/15 /24/15 tt 1/22/18 2/22/18 t | Dede Westbrook at Jacksonville Jaguars (74 yards) Jeron Johnson at New York Jets Rashad Jennings at New York Giants Dustin Hopkins at Dallas Cowboys (wide left) |
| 0/18/15 /24/15 tt 1/22/18 2/22/18 t | Jeron Johnson at New York Jets Rashad Jennings at New York Giants Dustin Hopkins at Dallas Cowboys (wide left) |
| /24/15 tt 1/22/18 2/22/18 tt | Rashad Jennings at New York Giants Dustin Hopkins at Dallas Cowboys (wide left) |
| /24/15 tt 1/22/18 2/22/18 tt | Rashad Jennings at New York Giants Dustin Hopkins at Dallas Cowboys (wide left) |
| 1/22/18 2/22/18 t | |
| 2/22/18 t | |
| ŕt | Ryan Succop at Tennessee Titans (wide left) |
| | |
| 2/24/16 | |
| | Preston Smith at Chicago Bears |
| 0/29/17 | Tyrone Crawford vs. Dallas Cowboys |
| d for a TD | |
| | Mike Bass vs. St. Louis Cardinals (32 yards) |
| /8/00 | Ron Rice vs. Detroit Lions (94 yards) |
| re Field Goa | |
| | Dustin Hopkins at New York Giants (5) Phil Dayson via Asirona Cardinala (5) |
| 2/1//1/ | Phil Dawson vs. Arizona Cardinals (5) |
| ore Field Gos | |
| | Dustin Hopkins vs. Minnesota Vikings (4) |
| 2/1//1/ | Phil Dawson vs. Arizona Cardinals (5) |
| lore Field Go | |
| | Dustin Hopkins at Tennessee Titans (3) |
| 1/18/18 | Ka'imi Fairbairn vs. Houston Texans (3) |
| More Punt | Tress Way vs. New York Giants (77 yards) |
| | Logan Cooke at Jacksonville Jaguars (72 yards) |
| 2/10/18 | Logan Cooke at Jacksonvine Jaguars (72 yards) |
| More Punt | |
| | Tress Way vs. New York Giants (63 yards) |
| 2/16/18 | Logan Cooke at Jacksonville Jaguars (72 yards) |
| More Field (| |
| | Dustin Hopkins at Tennessee Titans (50 yards) |
| 1/18/18 | Ka'imi Fairbairn vs. Houston Texans (54 yards) |
| rns for Touc | |
| | Herb Mul-Key at St. Louis Cardinals (97 yards) Don Shy at St. Louis Cardinals (97 yards) |
| | |
| | n Rashad Ross at New York Jets (recovery in end zone) |
| | Alfred Blue at Houston (5 yards) |
| | |
| 0/25/15 | vs. Tampa Bay Buccaneers (kicked by Dustin Hopkins, recovered by Trenton Robinson) |
| | at New England Patriots (kicked by Stephen Gostkowski, recovered by Jonathan Freeny) |
| | |
| 1/5/00 | loss at Arizona Cardinals, 16-15 |
| | loss at New Orleans Saints, 43-19 |
| | |
| 1/19/17 | Niles Paul five-yard run at New Orleans |
| | Johnny Hekker 28-yard pass to Josh Reynolds at Los Angeles Rams |
| | |
| | Hunter Smith 35-yard pass to Mike Sellers vs. Denver Broncos |
| 0/6/14 | Jon Ryan five-yard run vs. Seattle Seahawks |
| | 224/72 88/00 re Field Goa 25/16 2/17/17 ore Field Goa 2/17/17 lore Field Goa 2/22/18 1/18/18 More Punt 2/5/14 2/16/18 More Punt 2/5/14 2/16/18 More Punt 2/1/8 2/16/18 More Field G 2/22/18 1/18/18 more Field G 2/22/18 1/18/18 1/18/18 more Field G 2/22/18 1/18/18 more Field G 2/22/18 1/17/17 1/15/09 1/15/09 |