WEEK 9 **GAME RELEASE**

#SFvsAZ

- Director, Media Relations Mike Helm - Manager, Media Relations Chris Melvin Imani Suber - Media Relations Coordinator Chase Russell - Media Relations Coordinator



SAN FRANCISCO 49ERS (7-0)

ARIZONA CARDINALS (3-4-1)

State Farm Stadium | October 31, 2019 | 5:20 PM



THIS WEEK'S PREVIEW

Looking for their fourth win in the month of October, the Cardinals host the undefeated and NFC West-leading San Francisco 49ers in a Thursday Night showdown at State Farm Stadium.

Thursday's game is the first of two meetings between the Cardinals and 49ers in a span of three weeks. After hosting San Francisco on Thursday Night Football, Arizona will travel to Tampa Bay in Week 10 before facing the 49ers at Levi's Stadium in Week 11.

Arizona enters the contest having won eight in a row against San Francisco and nine of last the 10. A win this week and the Cardinals would tie their longest winning streak in franchise history against a single opponent (9 straight vs. Philadelphia between 1974-78).

The series between the two teams dates back to 1951 and in the 17 seasons since they became division rivals (2002-18), the Cardinals and 49ers have split their 34 meetings at 17 wins apiece. Since the the Cardinals joined the NFC West in 2002, Arizona has won the season series against San Francisco nine times, the 49ers have won the series five times and they have split three times. The Cardinals have won the season series each of the last four years and haven't lost it since 2010.

No player on the field Thursday evening will have played in more games in this series than WR Larry Fitzgerald, who has put up record-breaking numbers against the 49ers. Fitzgerald has 173 receptions for 2,306 yards and 18 TDs in 30 career games against the SF. His 11 career 100-yard receiving performances against the Niners are tied with Jerry Rice (11 vs. Atlanta) for the most in NFL history vs. a single opponent.

Rookie QB Kyler Murray is looking for his fourth career win and for the second consecutive week will try to earn it while facing one of the NFL's top defenses. After facing the NFL's #6 ranked defense last week in New Orleans, Murray squares up against the NFL's #1 ranked overall defense and #2 ranked defense in points allowed.

Arizona's defensive effort this week will look to the pressure and turnovers produced by the LB duo of Chandler Jones and Terrell Suggs, who combined for 13.5 sacks and eight forced fumbles in 2019. They will serve as the front line in slowing a 49ers offense that produced 51 points last week vs. Carolina.

After facing the 49ers in Week 9, the Cardinals will embark on their third East Coast road trip of the year when they travel to face Tampa Bay at Raymond James Stadium in Week 10.

GAME RELEASE INDEX

Page 2 3-4 5 6	Contents Celebrating the life and legacy of William V. Bidwill Cardinals-49ers Series Info / Fitzgerald vs. SF & the NFC West Cardinals in Primetime / Results on Halloween / New RBs By The Numbers / What To Look For / Week 9 Schedules Season Highlights
Page 2 3-4 5 6 7 8-9 10 11 12 13-16 17 18 19 20-22 23 24-65	Kyler Murray Highlights Chandler Jones NFL Sack Leaders Since 2016 Terrell Sugs Climbs The All-Time Sacks List David Johnson / Chase Edmonds Highlights Larry Fitzgerald Career Highlights & All-Time Rankings Patrick Peterson / Rookie Defenders / Zane Gonzalez Scoring Big NFL 100 / Cardinals History in NFL Michael Bidwill Highlights / State Farm Stadium / Palmer ROH Coaching Staff Highlights / Kingsbury Highlights Cardinals in the Community Transactions / 2019 Stats / Rosters / Depth Chart / Standings

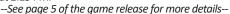
ARIZONA CARDINALS - 2019 SCHEDULE Regular Season

<u>Date</u>	Opponent	Location	AZ Time
Sep. 8	DETROIT	State Farm Stadium	T, 27-27
Sep. 15	@ Baltimore	M&T Bank Stadium	L, 23-17
Sep. 22	CAROLINA	State Farm Stadium	L, 38-20
Sep. 29	SEATTLE	State Farm Stadium	L, 27-10
Oct. 6	@ Cincinnati	Paul Brown Stadium	W, 26-23
Oct. 13	ATLANTA	State Farm Stadium	W, 34-33
Oct. 20	@ N.Y. Giants	MetLife Stadium	W, 27-21
Oct. 27	@ New Orleans	Mercedes-Benz Superdome	L, 31-9
Oct. 31	SAN FRANCISCO#	State Farm Stadium	5:20 PM
Nov. 10	@ Tampa Bay	Raymond James Stadium	11:00 AM
Nov. 17	@ San Francisco* -BYE-	Levi's Stadium	2:05 PM
Dec. 1	L.A. RAMS*	State Farm Stadium	2:05 PM
Dec. 8	PITTSBURGH*	State Farm Stadium	2:25 PM
Dec. 15	CLEVELAND*	State Farm Stadium	2:05 PM
Dec. 22	@ Seattle*	CenturyLink Field	2:25 PM
Dec. 29	@ L.A. Rams*	L.A. Memorial Coliseum	2:25 PM

FOX/NFL Network Thursday Night Football Subject to flexible scheduling decisions

IT'S HALLOWEEN - SO ARRIVE EARLY FOR THE FESTIVITIES

With this Sunday's matchup vs. the 49ers being held on Halloween night, the Cardinals want to remind fans to arrive early to enjoy a variety of holiday-themed activities in and around the stadium prior to the game. Thursday's family-friendly events begin at 2:15 PM.





THIS WEEK'S HIGHLIGHTS

- The Cardinals and 49ers square off for the 56th time when Arizona hosts San Francisco on Thursday. The Cardinals have won eight straight - and nine of the last 10 - against the 49ers.
- · Arizona has an active streak of four consecutive games without committing a turnover and has an NFL-low four giveaways so far this season. San Francisco is tied for second in the NFL with 16 takeaways in 2019.
- Arizona's eight straight victories over San Francisco represent the team's longest winning streak in the history of the series. It's also tied for the longest active win streak in the NFL against a division opponent. The Cardinals enter Thursday's game having won five in a row at home against the 49ers.
- In two games since returning to the starting lineup, CB Patrick Peterson has 13 tackles, an INT, a sack and a forced fumble.
- One of the NFL's all-time leaders with 137.5 career sacks, LB Terrell Suggs will face San Francisco QB Jimmy Garoppolo for the first time on Thursday night. Suggs has sacked 75 different QBs in his NFL career; only Reggie White (77), Julius Peppers (77) and Bruce Smith (76) have sacked more.

BROADCAST INFORMATION



Television: FOX-NFLN / Play-By-Play: Joe Buck Analyst: Troy Aikman Sideline: Kristina Pink Sideline: Erin Andrews Streaming: Amazon Prime Video / Multiple Announcing Crew Options (see box on page 3 for details)

National Radio: Westwood One Radio / Play-By-Play: Kevin Kugler Analyst: Matt Millen Cardinals Radio: Arizona Sports 98.7 FM / Play-By-Play: Dave Pasch Analyst: Ron Wolfley Sideline: Paul Calvisi

Cardinals Spanish Radio: TUDN Phoenix 105.1 FM / Play-By-Play: Gabriel Trujillo Analyst: Rolando Cantu



THE LIFE OF MR. B



William V. (Bill) Bidwill passed away on October 2 at the age of 88.

"Our dad passed away the same way he lived his life: peacefully, with grace, dignity and surrounded by family and loved ones," said Cardinals Chairman and President **Michael Bidwill**. "Above all else, we will remember him as a man devoted to the three central pillars of his life – his immense faith, his love for his family and his life-long passion for the Cardinals and the sport of football."

Born on July 31, 1931 in Chicago, he is the son of Charles and Violet Bidwill. His father purchased the Chicago Cardinals of the NFL in 1932, starting Bill's life-long association with the team which

spanned eight decades and started as a ball boy when he was a child. A two-sport athlete playing football and baseball at Georgetown Prep outside of Washington, DC, Bidwill received the school's highest honor, the Insignis Medal, in 1990 and was selected to the school's Athletic Hall of Fame in 2017.

After earning his undergraduate degree from Georgetown University, Bidwill proudly served in the United States Navy before taking on a full-time role with the team in 1960. That same year he married Nancy, his wife of more than 56 years until her passing in 2016 and had five children: daughter Nicole and sons Bill Jr., Michael, Patrick and Timothy. While well-known for his understated nature and a preference for staying out of the spotlight, "Mr. B" was recognized often for his contributions and accomplishments as Cardinals owner.

In 2017, he was enshrined in the Arizona Sports Hall of Fame which honors those who have made significant contributions to state's athletics community. In 2010, Bidwill was inducted into the Sports Faith Hall of Fame in Lake Forest, IL. At its December 2010 commencement exercises, Northern Arizona University awarded Bidwill an honorary doctor of humane letters degree for "his contributions to the university, his community and his profession."

In addition to his five children, 10 grandchildren and one great-grandchild, Bidwill is survived by his brother Charles (Stormy).

A LEADER IN DIVERSITY



Bidwill was at the forefront of diversity in hiring practices, which was evidenced by the hiring of the NFL's first African American female executive (Adele Harris), first African American contract negotiator (Bob Wallace) and first African American head coach/GM tandem (Dennis Green and Rod Graves). In 2015, the team established the Bill Bidwill Coaching Fellowship to increase diversity and provide opportunities to gain NFL coaching experience.

"He didn't care about the color of your skin, race or gender if he felt like you could do the job to the best of your ability to help us become better then you were the right person for it," Larry Fitzgerald said.

At the 2010 annual NFL Combine in Indianapolis, Bidwill was honored with the Paul "Tank" Younger Award from the Fritz Pollard Alliance, whose purpose is to promote diversity and equality of job opportunity in the NFL.

ANOTHER SIGNIFICANT WIN IN CINCINNATI



Arizona's Week 5 victory in Cincinnati was the first game following the passing of team owner **Bill Bidwill** the previous Wednesday (10/2). Bill's father, Charles, purchased the team in 1932 and the first season the Cardinals played under Bidwill ownership was in 1933.

The first victory for the Cards during that 1933 season – which came on October 8th – was a 3-0 win in Cincinnati against the Reds.

On Tuesday (10/8/19) – exactly 86 years after that 1933 victory over the Reds – funeral services were held to honor the life of Bill Bidwill.

"It has been an emotional week," Chairman and President **Michael Bidwill** said after the victory over the Bengals. "The coaches and players all told me they were going to win it for (Bill Bidwill). It is great to get the win."

AN UNHERALDED COMMUNITY CHAMPION



Bidwill's devotion to the Cardinals and the game of football was matched by his passion for giving back to the community and supporting charitable causes, though he never sought recognition for his consistent and generous donations.

"He valued love, and loyalty and life. All of that came together to manifest itself in his giving," former Cardinals Pro Bowl fullback Ron Wolfley said. "The way that he would give millions and millions of dollars and nobody knew what he was giving so much of the time. He didn't sound the trumpet to let people know what he was doing."

Fitzgerald was inspired by Bidwill's work in the community without seeking the spotlight.

"The thing I really cherished about him was his selflessness and commitment to the community," WR **Larry Fitzgerald** said. "It was something he was passionate about and he wanted zero fanfare, and I always respected that about him."

STATEMENTS REGARDING THE PASSING OF ARIZONA CARDINALS OWNER BILL BIDWILL

CARDINALS WIDE RECEIVER LARRY FITZGERALD: "The NFL family lost a pioneer today. Bill Bidwill loved the Arizona Cardinals and the great State of Arizona. He paved the way for so many by being on the forefront of giving minorities the opportunity to thrive as coaches and executives in the NFL. He was also a man of quiet generosity giving of his time and resources to make lives better."



NFL COMMISSIONER ROGER GOODELL: "Bill Bidwill was part of the NFL family his entire life, starting from his days as a ball boy through his time as an owner. Although never one to seek the spotlight, Bill had an incredible sense of humor and he made extraordinary contributions to the NFL. Bill's vision brought the Cardinals, the NFL and multiple Super Bowls to Arizona. He was a leader in embracing diversity and employed the first African American female executive, and the first African American general manager and head coach tandem."

PATRIOTS CHAIRMAN AND CEO ROBERT KRAFT: "Bill Bidwill was one of the first owners to reach out to me and welcome me into the league when I bought the Patriots in 1994. He was one of the longest-tenured owners in the league and I always appreciated his historical perspective and his love of the game. When it came to the game of football and the NFL, we were mostly like-minded and aligned. The only thing more important to him than his beloved Cardinals was his family and I know how proud he was of his children."

COWBOYS OWNER, PRESIDENT AND GENERAL MANAGER JERRY JONES: "I always viewed Bill as a man who, through his father and his literally growing up with the NFL, was an extension of the founding fathers of the NFL. His leadership and influence contributed greatly to bridging the gap between what the earliest years of our professional game looked like and the growth and massive popularity of what it has become. He had a unique perspective of where the game began and where he thought it needed to go. I enjoyed him as a competitor and a colleague, and regardless of the circumstance, he had a unique gift of humor that not everyone knew about."

GIANTS PRESIDENT AND CEO JOHN MARA: "Bill Bidwill was one of the most important owners in the history of the National Football League. He was a kind and decent man who loved his team and the League. He leaves behind a wonderful family. Bill was someone I greatly admired and respected. I was proud to call him a friend."

BEARS CHAIRMAN GEORGE H. McCASKEY: "One of our family's proudest associations in the NFL is with the Bidwill family. It goes back three generations, and at the heart of it is Bill Bidwill. His sacrifices on behalf of our great game are not properly documented, nor properly appreciated. He was a gracious man, a raconteur, and a great friend."

FALCONS OWNER AND CHAIRMAN ARTHUR BLANK: "Bill was a quiet, yet influential man who had a profound impact on our league. Today we not only remember a good man, we remember a proud veteran of the U.S. Navy and a champion for diversity across our league."

CHIEFS CHAIRMAN AND CEO CLARK HUNT: "As one of the longest tenured owners in professional football, Bill built and cared for his franchise with the utmost passion and integrity. He always put the best interests of the league first and his philanthropy made a lasting impact in communities throughout Arizona."

LIONS OWNER AND CHAIRMAN MARTHA FIRESTONE FORD: "The Lions and Cardinals have always shared a proud bond as two of the NFL's original franchises, and the Bidwill Family holds a treasured place in the history of professional football. His more than 80 years of life as part of the Cardinals organization will be remembered through a legacy marked by countless contributions to our great game."

COLTS OWNER AND CEO JIM IRSAY: "Rest in peace, Bill Bidwill, legendary owner of the Cardinals. Bill was involved with our league since 1932, and was a leader on the initiative of minority front office hiring."

ARIZONA GOV. DOUG DUCEY: "A dad. A husband. A giant of the NFL and an Arizona icon – Bill Bidwill never forgot he was part of our community, and he showed it throughout his long and remarkable life. Bill was passionate about many things, but especially his faith, family and the Cardinals football team he loved so much."

CARDS-SAINTS CONNECTIONS

49ers Connections
Cardinals P Andy Lee (2004-14), CB Tramaine Brock Sr. (2010-16), LB Cassius Marsh Sr. (2017-18) and RB Alfred Morris (2018) played for the 49ers.

Cardinals Asst. Head Coach/Special Teams Coordinator Jeff Rodgers was the 49ers special teams quality control coach (2003-04) and assistant special teams coach (2005-07).

Cardinals Defensive Coordinator Vance Joseph was the assistant DBs coach (2005) and DBs coach (2006-10) for the 49ers.

Cardinals LBs coach Bill Davis was the 49ers defensive coordinator from 2005-06.

Cardinals Offensive Asst. Jerry Sullivan was the WRs coach for the 49ers from 2005-10.

Cardinals Senior Personnel Executive **Terry McDonough** began his NFL scouting career as an intern with the 49ers in 1989.

<u>Cardinals Connections</u>
49ers CB **Dontae Johnson** spent part of the 2018 season with the Cardinals.

49ers Assistant Special Teams coach Stan Kwan is a Phoenix native who was the Cardinals special teams assistant/defensive quality control coach from

49ers VP of Sales and Services Jamie Brandt was the senior director of ticket sales for the Cardinals from 2001-08.

49ers Director of Pro Personnel Ran Carthon's father, Maurice, was the Cardinals RBs coach from 2007-2008.

<u>Bay Area/California Connections</u> Cardinals TE **Darrell Daniels** (Pittsburg) and WR **KeeSean Johnson** (East Palo Alto) are from the Bay Area. Johnson and Cardinals S Charles Washington attended Fresno State.

Cardinals CBs coach Greg Williams played for the San Francisco Demons of the XFL in 2001.

From 2016-17, Cardinals Assistant Strength and Condition coach **Vernon Stephens** was the strength and conditioning coach at Dublin (CA) High School, which is about 30 miles north of Levi's Stadium.

Arizona Connections
49ers LS **Kyle Nelson** has worked with middle school football players in Phoenix, teaching them the craft of long snapping.

49ers President Al Guido served as the Phoenix Coyotes senior director of ticket sales from 2004-07.

49ers Pro Personnel Analyst **Fred Gammage III** is a native of Tempe, AZ and played at Arizona State from 2013-16.

49ers Asst. Equipment Manager Robert Lloyd began his career at the University of Arizona as a student equipment manager for the football program.

<u>College/Pro Connections</u>
Cardinals Head Coach **Kliff Kingsbury** (1999-02) played at Texas Tech with 49ers
D-Line coach **Kris Kocurek** (1997-00) and WRs coach **Wes Welker** (2000-03).

Cardinals Asst. Head Coach/Special Teams Coordinator **Jeff Rodgers** (2015-17) coached for the Bears while 49ers K **Robbie Gould** (2005-15) played for the team. Rodgers also worked with 49ers Special Teams Coordinator Richard Hightower, who was Chicago's assistant special teams coach in 2016.

Cardinals LB Chandler Jones (2012-15) played for the Patriots with 49ers QB Jimmy Garappolo (2014-17) and WRs coach Wes Welker (2007-12).

Cardinals LB Terrell Suggs (2003-18), TE Maxx Williams (2015-18) and OL A.Q. Shipley (2013) played for the Ravens with 49ers RB Raheem Mostert (2015) and FB Kyle Juszcyk (2013-16).

Cardinals OL Justin Pugh (2013-17) played for the Giants with 49ers C Weston Richburg (2014-17) and K Robbie Gould (2016).

Cardinals S Budda Baker (2014-16), CB Byron Murphy (2017-18), TE Darrell Daniels (2013-16) and LB Zeke Turner (2015-17) played at Washington with 49ers WR Dante Pettis (2014-17).

Cardinals LB Jordan Hicks (2010-14) played with 49ers WR Marquise Goodwin (2009-12) at Texas.

Cardinals LB Haason Reddick (2013-16) and DL Michael Dogbe (2014-18) played at Temple with 49ers DT Jullian Taylor (2014-17).

49ers CB **Richard Sherman** (2011-17) played for the Seahawks with Cardinals LB **Cassius Marsh Sr.** (2015-16), DL **Clinton McDonald** (2011-13) and OL J.R. Sweezy (2012-15).

Cardinals OL J.R. Sweezy (2017) and DL Clinton McDonald (2014-17) played for the Buccaneers with 49ers LB Kwon Alexander (2015-18).

Cardinals OL **D.J. Humphries** (2012-14) and DL **Jonathan Bullard** (2012-15) played at Florida with 49ers S **Marcell Harris** (2014-17).

Cardinals CB Tramaine Brock Sr. (2018) and DL Zach Kerr (2017-18) played for the Broncos with 49ers WR Emmanuel Sanders (2014-19) and WRs coach Wes Welker (2013-14), during which time Cardinals Asst. Head Coach/Special Teams Jeff Rodgers (2011-14), Defensive Coordinator Vance Joseph (2017-18), O-Line coach Sean Kugler (2018), DBs coach Marcus Robertson (2017-18), CBs coach Greg Williams (2018) and 49ers DBs coach/Pass Game Coordinator Joe Woods (2015-18) were on the coaching staff.

CARDINALS/49ERS IN PRIMETIME

The Cardinals host the 49ers on Thursday Night Football this week in Arizona's first primetime appearance of the 2019 regular season.

This week's game will mark the ninth primetime matchup between the Cardinals and 49ers and the second-ever on Thursday Night. During the 2016 season - in the last primetime matchup between the division rivals - Arizona defeated San Francisco 33-21 at Levi's Stadium on TNF.



CATCH ARIZONA ON FOX/NFL NETWORK & AMAZON

In addition to airing on FOX and the NFL Network, this week's Cards-49ers Thursday Night matchup <u>can also be seen streaming on Amazon Prime</u>

On Prime Video, Amazon offers viewers the option to watch the Fox broadcast (Joe Buck, Trov Aikman, Erin Andrews and Kristina Pink) as well as with three additional audio options: a feed featuring Andrea Kremer and Hannah Storm, a version with Spanish-language announcers and a feed from a U.K. broadcast team.



Amazon Prime Video Announcing Crews STORM + KREMER

Play-By-Play: Hannah Storm Analyst: Andrea Kremer

BRITISH ENGLISH Play-By-Play: Derek Rae Analyst: Tommy Smyth

<u>SPANISH</u> <u>Play-By-Play:</u> Jorge Perez-Navarro

0-0

1st

Analyst: Oscar Benítez

The NFL Thursday Night Football streams are available in more than 200 countries and territories worldwide.

THE HEAD COACHES

Kliff Kinsgbury



3-4-1 **Overall Record** 17-22-0 3-4-1 Regular Season Record 17-22-0 **Playoff Record** 0-0Years as NFL Head Coach 3rd

Years with Team



Kliff Kingsbury was hired by the Cardinals on January 11, 2019, coming to Arizona after spending the previous six seasons (2013-18) as the head coach at his alma mater, Texas Tech. A former star QB at Texas Tech, Kings-bury was drafted by the Patriots in the sixth round of the 2003 NFL Draft and also spent time with the Saints and Jets during his playing career.

Hired as the 20th head coach in 49ers history on February 6, 2017, Kyle **Shanahan** is in his third season with San Francisco. Now in his 16th season in the NFL coaching ranks, Shanahan previously spent nine seasons as an offensive coordinator with the Falcons (2015-16), Browns (2014), Redskins (2010-13) and Texans (2008-09). After playing collegiately at Duke and the Univ. of Texas, Shanahan coached at the college level with UCLA in 2003.

CARDINALS/49ERS - SEASON STATS

Statistic Points Scored Points Allowed Scoring Drives TDs Scored TDs Allowed Rushing TDs Passing TDs Return TDs Rushing TDs Allowed Passing TDs Allowed Passing TDs Allowed Sacked/Yards Lost Fumbles/Lost	Cards 170 223 36 15 26 8 7 0 4 20 0 27/177 2/0	Rank 17 31 t-7 25 30 t-12 t-27 t-23 t-6 32 t-1 t-27 1	49ers 207 77 35 24 8 13 9 2 2 2 5 2 11/62 8/5	Rank 9 2 t-10 10 2 1 t-21 t-11 t-2 t-2 t-2 t-4 t-15

CARDS & 49ERS - SERIES BREAKDOWN

The Cardinals and 49ers meet for the 56th time in a series that dates back to 1951. This game will mark the 35th meeting between the two teams since division realignment in 2002. The teams split the previous 34 meetings 17-17 but Arizona enters this week's game having won eight straight and nine of the last 10 overall.

The Cardinals eight-game win streak over the 49ers - which dates back to 2015 - is their longest winning streak in the history of the series. It also represents their longest active win streak against any opponent.

In the 17 seasons they have been division rivals (2002-18), the Cardinals have won the season series nine times, the 49ers have won the series five times and they have split three times. Arizona has won the season series each of the last four years and hasn't lost it since 2010.

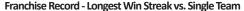
CARDS-49ERS REGULAR SEASON SERIES

- Overall Regular Season Series: 26-29

- Cardinals at home vs. San Francisco: 14-12 First Meeting: 11/18/51 @ SF, W, 27-21 Last Meeting: 10/28/18 vs. SF, W, 18-15 Last Cardinals Home Win: 10/28/18 vs. SF, W, 18-15

GOING FOR 9 STRAIGHT VS. THE NINERS

The Cardinals enter Thursday's game looking for their ninth consecutive win over the 49ers. Should Arizona earn a victory against San Francisco this week, it will tie for the longest winning streak in franchise history vs. a single team. The Cardinals won nine straight vs. Philadelphia between 1974-78.



Rnk	Opponent	Wins	Years	
1	Philadelphia	9	1974- 78	
2t	San Francisco	8	2015-	
2t	St. Louis	8	2006-10	
4t	Green Bay	7	1946-49	
4t	Detroit	7	2006-15	
4t	NY Giants	7	1974-77	
				_



Arizona's eight straight victories over San Francisco represent the team's longest winning streak in the history of the series. It's also tied for the longest active winning streak in the NFL against a division opponent.

Longest Active Winning Streak vs. Division Opponent

Rnk	Team	Wins	Opponent
1t	Arizona	8	San Francisco
1t	Kansas City	8	Denver
1t	New England	8	NY Jets
1t	Pittsburgh	8	Cincinnati
5	New England	6	Buffalo

The Cardinals have won five in a row at home against the 49ers, who haven't won in Arizona since 2013.

NOTES VS. 49ERS - KIRK SHINES AS ROOKIE

As a rookie in 2018, WR Christian Kirk scored his first two career TDs against the 49ers. Both TDs were crucial plays in games the Cards went on to win.

In two games against San Francisco last season, Kirk totaled six receptions for 127 yards (21.2 avg.) and

Week 5 @ San Francisco: On the Cardinals first offensive play of the game, Kirk hauled in a 75-yard TD pass for his first career TD. It tied for the longest TD reception by a rookie in the NFL last season. Kirk finished the game with three receptions for 85 yards and a TD.

Week 8 vs. San Francisco: Kirk hauled in his second career TD reception when he caught a nine-yard game-winning TD with 34 seconds remaining in the fourth quarter to give Arizona an 18-15 win over the 49ers. He finished the game with three receptions for 42 yards and a TD.

JOHNSON COMES UP BIG AGAINST SAN FRANCISCO

In six career games against the 49ers, RB David Johnson has totaled 527 scrimmage yards (372 rushing, 155 receiving) and seven TDs. In his only career primetime appearance against the 49ers (2016 on TNF), Johnson finished with 185 total yards (157 rushing, 28 receiving) and two TDs.

David Johnson - Most TDs vs. Opponent

<u>Rnk</u>	<u>Opponent</u>	TD:
1	San Francisco	7
2t	Seattle	4
2t	Atlanta	4
4t	NYJ, Min, Chi, Was, NO, Phi, Det, LAR	3
	., , . , , , ,	

ALWAYS GIVING THE 49ERS FITZ

In 30 career games against the 49ers, WR Larry Fitzgerald has 173 receptions for 2,306 yards and 18 TDs. Fitzgerald's success against the 49ers throughout his career has been historic. He has more receptions, receiving yards and TD receptions against San Francisco than any other player in NFL history.

Fitzgerald has more receiving yards against the 49ers (2,306) than any other active player has against any opponent. In NFL history, only Jerry Rice (2,731 vs. Atlanta; 2,551 vs. LA Rams) has more receiving yards against any single opponent.

NFL	NFL History – Receiving Yards vs. Single Opponent						
Rnk	Player	Yds	Opponent	Gms			
1	Jerry Rice	2,7 31	Falcons	30			
2 3	Jerry Rice	2,551	Rams	32			
3	Larry Fitzgerald	2,306	49ers	30			
4	Larry Fitzgerald	2,098	Rams	30			
5	Reggie Wayne	2,028	Jaguars	25			
5 6	Jerry Rice	2,025	Saints	29			
7	Larry Fitzgerald	2,069	Seahawks	30			
8	Tim Brown	2,021	Chiefs	27			
9	Isaac Bruce	1,925	49ers	26			
10	Tim Brown	1.826	Broncos	29			



Only two players in NFL history have more career receiving TDs vs. a single opponent than Fitzgerald has against both the 49ers (18) and Rams (18).

NFL History - TD Receptions vs. Single Opponent						
Rnk	Player	TDs	Opponent	Gms		
1	Jerry Rice	25	Falcons	30		
2	Jerrý Rice	20	Rams	32		
3	Bob Hayes	19	Giants	16		
4t	Larry Fitzgerald	18	49ers	30		
4t	Larry Fitzgerald	18	Rams	30		
4t	Don Hutson	18	Rams	18		

Fitzgerald's reception totals against the Rams (185), Seahawks (175) and 49ers (173) are three of the four highest in NFL history against a single opponent.

NFL History – Receptions vs. Single Opponent						
Rnk	Player	Rec	Opponent	Gms		
1	Larry Fitzgerald	185	Rams	30		
2t	Larry Fitzgerald	175	Seattle	30		
2t	Jerry Rice	175	Falcons	30		
4	Larry Fitzgerald	173	49ers	30		
5	Jerry Rice	166	Rams	32		

#11 WITH 11 CAREER 100-YARD OUTINGS VS. THE NINERS

The Cardinals Week 8 win over San Francisco in 2018 was Fitzgerald's 11th career 100-yard performance against the 49ers and third in four seasons. <u>No player in NFL history has more 100-yard receiving performances against a single</u> opponent than Fitzgerald has against San Francisco.

NFL History - 100-Yard Receiving Games vs. Single Opponent

Rnk	<u>Player</u>	Gms	Opponent
1t	Larry Fitzgerald	11	49ers
1t	Jerry Rice	11	Falcons
3t	Julió Jones	9	Tampa Bay
3t	Don Maynard	9	Patriots
3t	Reggie Wayne	9	Jaguars
3t	Rod Smith	9	Chiefs

CARDS TOP PERFORMANCES VS. 49ERS

Below is a look at the Cardinals top performances against the 49ers:

Below is a look at the Cardinals top performances against the 49ers:						
<u>Statistic</u>	Total	<u>Player</u>	<u>Date</u>			
Total Points	19	Neil Rackers	10/2/05 vs. SF*			
Total TDs	3	Derrick McAdoo	10/18/87 @ SF			
Longest TD	80t (Rec)	Elmer Angsman	11/18/51 @ SF			
Rushing Yards	165	Marcel Shipp	10/26/03 vs. SF			
Rushing Avg.	6.8	Terry Metcalf	10/6/74 @ SF			
Rushing TDs	3	Derrick McAdoo	10/18/87 @ SF			
Longest TD Run	39t	Joe Childress	9/29/57 @ SF			
Receiving Yards	166		12/30/12 @ SF			
Receptions	12 (2x) last		11/13/16 vs. SF			
Receiving TDs	2 (11x) last		10/6/16 @ SF			
Longest TD Reception	80t		11/18/51 @ SF			
Passing Yards	484	Kurt Warner	11/25/07 vs. SF			
Passing TDs	3 (8x) last	John Skelton	12/11/11 vs. SF			
Passer Rating	121.9	Kurt Warner	11/10/08 vs. SF			
Completion Pct.	76.2	Kurt Warner	11/10/08 vs. SF			
Longest TD Pass	80t	Charley Trippi	11/18/51 @ SF			
Sacks Interceptions Long INT Return Field Goals Long Field Goal *Game held in Mexico City	2 (13x) last 2 (2x) last 50t 6 53	Chandler Jones Tyrann Mathieu Tyrann Mathieu Neil Rackers Tim Duncan	11/13/16 vs. SF 9/27/15 vs. SF 9/27/15 vs. SF 9/27/15 vs. SF 10/2/05 @ SF* 10/26/03 vs. SF			

ARIZONA ADDS THREE NEW BACKS

On Monday (10/28) the Cardinals announced a trade with the Miami Dolphins in which Arizona acquired RB Kenyan Drake. The former Alabama standout became the third RB acquired by Arizona in the last week - joining Alfred Morris and Zach Zenner, who the Cards signed last Wednesday (10/23).

Zenner played for the Cardinals last week in New Orleans after Chase Edmonds - who was starting for the injured David Johnson - left due to injury in the third gúarter.

Drake played in 54 games (16 starts) with the Dolphins since entering the league with Miami as a third-round selection (73rd overall) in the 2016 NFL Draft. He has run for 1,532 yards and nine TDs on 333 carries to go along with 116 receptions for 936 yards and six receiving TDs.
The 25-year old Drake has also returned 31 kickoffs for 772 yards and one TD.

Morris has appeared in 104 games (70 starts) with the 49ers (2018), Cowboys (2016-17) and Redskins (2012-15) in his NFL career and has 1,373 carries for 5,931 yards (4.3-yard avg.) and 34 TDs while also catching 65 passes for 494 yards.

The trio have combined for 196 career games played and have accumulated 8,149 rushing yards and 51 TDs to go along with 210 receptions for 1,712 yards and six TDs.

Cardinals New Running Back Additions

Player	GP/GS 54/16	Att	Yds	Avg.	TD	Rec	Yds	TD
Kenyan Drake	54/16	333	1,532	4.6	9	116	936	6
Alfred Morris	104/70	1,373	5,931	4.3	34	65	494	0
Zach Zenner	38/6	176	686	3.9	8	29	282	0
Totals	196/92	1 882	8 149	43	51	210	1 712	6



CARDS IN THE "COLOR RUSH"

Arizona will wear its "Color Rush" uniforms on Thursday Night Football this week.

It will be Arizona's third time wearing its "Color Rush" uniform. The team unveiled them for the first time in 2017 when they faced the Seahawks on TNF.

The "Color Rush" alternate jersey for all 32 teams was introduced in 2016, when each team had an alternate uniform specially designed for their appearance on Thursday Night Football.



For every Color Rush jersey purchased by fans, 100% of the proceeds go to the NFL Foundation to support youth football and health and wellness programs across the country.



CARDS PLAY ON HALLOWEEN FOR THE 16TH TIME

Below are some notes on the Cardinals history playing on Halloween

- This week's matchup against the 49ers marks the Cardinals second primetime game on Halloween. Its first was a Monday Night Football showdown against the New York Giants in 1977, which resulted in a 28-0 victory.
- The Cardinals have played the 49ers once before on Halloween, a 23-20 overtime road win in 1976.

Result

- The Cardinals are 8-7 in 15 games played on Halloween and enter this Sunday's game looking for their first win on October 31 since 1977.
- The Cardinals are 6-4 in 10 home games played on Halloween.
- The franchise's fourth-ever NFL game was played on Halloween, a 21-0 victory over the Detroit Heralds at Normal Park in Chicago.
- The Cardinals have shut out their opponent twice on Halloween (21-0 vs. Detroit Heralds in 1920 and 28-0 vs. New York Giants in 1977).
- Cardinals WR Larry Fitzgerald has at least one reception in 241 of his 242 career games. The lone exception was Arizona's Halloween matchup against the Bills in 2004, in which the windy conditions limited the Cardinal to nine total completions.

Cardinals All-Time Results on Halloween

Opponent

ICai	Opponent	Location	<u>ItC3uit</u>
2010	Tampa Bay Buccaneers	Home	L, 35-38
2004	Buffalo Bills	Road	L, 14-38
1999	New England Patriots	Home	L, 3-27
1993	New Orleans Saints	Home	L, 17-20
1977	New York Giants	Home	Ŵ, 28-0*
1976	San Francisco 49ers	Home	W, 23-20 (OT
1971	Buffalo Bills	Road	W, 28-23 `
1966	Chicago Bears	Home	W, 24-17
1965	New York Giants	Road	L, 10-14
1954	Pittsburgh Steelers	Home	Ŵ, 17-14
1948	Los Angeles Rams	Road	W, 27-22
1943	PhilaPitt. Steagles	Road	L. 13-34
1937	Cleveland Rams	Home	W, 13-7
1926	Green Bay Packers	Home	L, 0-3
1920	Detroit Héralds	Home	Ŵ, 21-0
*Prime	etime (MNF)	Home	6-4
	. ,	Road	2-3
		Total	8-7

PLENTY OF HALLOWEEN ACTIVITIES FOR FANS TO ENJOY ON THURSDAY

The Cardinals are hosting a variety of Halloween-themed activities at Thursday's game. The "Halloween Pregame Party," the in-game "Costume of the Quarter" and the Cardinal Cardina Cardina Card dinals "Halloween Halftime Show" will provide fans both young and old with the opportunity to celebrate the holiday at the game.

Family-friendly pregame fesitivies begin on Thursday afternoon at 2:15 PM and will take place on the Cardinals Fright Deck (also known as the Cardinals Flight Deck") and Witch's Brew Brew Haus (also known as the Brew Haus presented by Four Peaks Brewing Company) and run until 30 minutes prior to kickoff.

For more information on Halloween activities and costume restrictions, fans can visit www.azcardinals.com/halloween.



DEFENSIVE TOUCHDOWNS COMMON FOR THE CARDINALS ON HALLOWEEN

The Cardinals have scored five defensive TDs (4 INTs; 1 fumble return) in their last eight games on Halloween. Three combined defensive touchdowns were scored in Arizona's most recent Halloween game against Tampa Bay in 2010 – Cardinals LB Gerald Hayes (21-yard fumble return), Buccaneers LB Geno Hayes (41-yard interception return) and Buccaneers CB Aqib Talib (45-yard interception return).

Cardinals All-Time Defensive Touchdowns on Halloween

Opponent Tampa Bay Buccaneers <u>Touchdown</u> 21-yard fumble return Year 2010 <u>Player</u> LB Gerald Hayes New Orleans Saints **CB** Aeneas Williams 20-yard interception return 1993 46-yard interception return 1977 **New York Giants** S Mike Sensibaugh 79-yard interception return 1966 Chicago Bears S Larry Wilson 29-yard interception return

<u>CARDINALS BIG PERFORMANCES/PLAYS ON HALLOWEEN</u>
WR **Steve Breaston** gained 147 yards on eight receptions vs. Tampa Bay on Oct. 31, 2010 RB Jim Otis rushed for 109 yards on 23 carries vs. San Francisco on Oct. 31, 1976 WR **Mel Gray** gained 115 yards on three receptions vs. San Francisco on Oct. 31, 1976 QB **Jim Hart** connected with WR Mel Gray for a 77-yard touchdown vs. San Francisco on Oct. 31, 1976 S Larry Wilson had three interceptions (one returned for a touchdown) vs. Chicago on Oct. 31, 1966 RB **Bill Triplett** rushed for 176 yards on 23 carries at N.Y. Giants on Oct. 31, 1965 RB **Bill Triplett** scored on a 59-yard carry at N.Y. Giants on Oct. 31, 1965 E Billy Dewell gained 144 yards on eight receptions vs. L.A. Rams on Oct. 31, 1948



BY THE NUMBERS

Different decades in which Bill Bidwill - who passed away on October 2nd at the age of 88 - was affiliated with the Cardinals. Beginning as a ball boy, he served the franchise in countless fashions - public address announcer, ticket promotions, scouting, advertising, public relations and contract negotiator - in his time with the Cardinals.

140

Consecutive sellouts at State Farm Stadium (including preseason and postseason). The Cardinals have sold out every game played at the stadium since it opened in 2006. A sellout of this week's Thursday Night matchup vs. San Francisco would make it 141 in a row.

Consecutive wins for the Cardinals against the 49ers. That is tied for the longest winning streak in the NFL against a division opponent. Arizona has won five in a row at home against San Francisco.

2,306Receiving yards for WR Larry Fitzgerald in 30 career games against San Francisco. He has more receiving yards and TD receptions (18) against the 49ers than any other active player has against any opponent.

Games in which Fitzgerald has posted 100+ receiving yards against the 49ers. That is tied with Jerry Rice (11 vs. Atlanta) for the most 100-yard receiving performances against a single opponent in NFL history.

1,341

Career receptions for WR Larry Fitzgerald, who passed Hall of Fame TE Tony Gonzalez (1,325) for second place on the NFL's all-time receptions list in Week 4 vs. Seattle. Fitzgerald also ranks #2 all-time in receiving yards (16,626) and #6 all-time in TD receptions (118).

1,106Total scrimmage yards (802 rushing; 304 receiving) for RB David Johnson in 10 career prime time games, to go along with 10 total TDs. Johnson has averaged 110.6 scrimmage yards per game while playing in prime time.

Giveaways for the Cardinals this season, the lowest total in the NFL. The 2019 season marks the first time in franchise history that Arizona committed four or fewer turnovers through the first eight games of a season. Arizona's active streak of four consecutive games without a turnover is tied for the longest in franchise history.

294

Consecutive plays the Cardinals offense has run without committing a turnover. The streak covers over 19 full quarters stretching back to the first quarter of the Week 4 matchup vs. Seattle.

49.5

Sacks for LB Chandler Jones in 56 career games with the Cardinals. Since being acquired by Arizona in a trade with New England in 2016, Jones has 5.0 more sacks than any other player in the NFL.

15

Forced fumbles for the Cardinals this season. That total leads the NFL in 2019. Arizona has forced multiple fumbles in a game five times this season, including three games with at least three forced fumbles.

Strip-sacks for the Cardinals defense in 2019. That total leads the NFL.

137.5

Career sacks for LB Terrell Suggs, which is tied with Hall of Fame defenders John Randle and Richard Dent for ninth place on the NFL's all-time sacks list.

Different QBs Suggs has sacked in his career. He will face 49ers QB Jimmy Garoppolo for the first time on Thursday night.

Career forced fumbles for Suggs, which is the most among active players. Suggs has four forced fumbles this season, including two in the last three games.

80

Tackles for LB Jordan Hicks through seven games. Hicks ranks second in the NFL in tackles in 2019 and is the first Cardinals player since Ronald McKinnon in 2000 (84) with 80+ tackles through the first eight games of a season.

Career TDs (33 rushing, 14 receiving, 1 KOR) for RB David Johnson, which is the most in franchise history through a player's first five seasons. Johnson missed 15 games in 2017 and has played seven games this season.

Points for K Zane Gonzalez in 2019 (21 FG, 13 PAT). The former ASU standout is tied for the NFL lead in FGs made (21) and leads in the NFL in total points in 2019

WHAT TO LOOK FOR IN WEEK 9 ...

WITH A WIN THIS WEEK...

• The Cardinals would have more wins in the month of October (4) than they had in all of 2018.

 Arizona would run its winning streak against San Francisco to nine straight. That would tie for the longest winning streak in franchise history against a single opponent.

• QB Kyler Murray would tie the franchise record for wins by a rookie QB (4).

MILESTONES WITHIN REACH

WR Larry Fitzgerald

• With a reception, Fitzgerald would have at least one catch in 236 consecutive games, the second-longest reception streak in NFL history (Jerry Rice - 274).

With 74 receiving yards, Fitzgerald would pass Andre Johnson (7,776 at NRG Stadium) for the second-most receiving yards in NFL history in a single stadium.

• With 100+ receiving yards, Fitzgerald would have 12 career 100-yard outings against the 49ers. That would represent a new NFL record for 100-yard receiving performances against a single opponent.

RB David Johnson

 With a receiving TD, Johnson would become just the fifth player in NFL history with 30+ rushing TDs and 15+ receiving TDs in their first five NFL seasons.

• With two TDs (of any kind), Johnson would have 50 career TDs. That would tie Hall of Famer Ollie Matson for sixth place on the franchise all-time list for career TDs.

QB Kyler Murray

With 35 rushing yards, Murray would break the franchise record for rushing yards by a rookie QB, a mark currently held by Bud Schwenk (313 in 1942).
 With two TD passes, Murray would have four games with multiple TD passes

in 2019. That would tie Jake Plummer (1997) and M.C. Reynolds (1958) for the most such performances by a rookie in franchise history.

<u>LB Terrell Suggs</u>
• With a sack, Suggs would tie Demarcus Ware (138.5) for 8th place on the NFL's all-time sacks list.

 With a sack, 49ers QB Jimmy Garoppolo would become the 76th different QB Suggs has sacked in his career. Only Hall of Famer Reggie White (77) and Julius Peppers (77) would have sacked more QBs in their career.

LB Chandler Jones

• With a sack, Jones would tie Curtis Greer (50.5) for fourth place on the franchise all-time sacks list.

• With 1.5 sacks, Jones would become the first Cardinals player with 10.0+ sacks in four consecutive seasons.

NFL SCHEDULE - WEEK 9

Teams on BYE: Atlanta, Cincinnati, L.A. Rams, New Orleans

Thursday, October 31

San Francisco 49ers at Arizona Cardinals - 5:20 PM (FOX/NFLN/Amazon)

Houston Texans at Jacksonville Jaguars - 7:30 AM (NFLN) - London Chicago Bears at Philadelphia Eagles - 11:00 AM (FOX) Indianapolis Colts at Pittsburgh Steelers - 11:00 AM (CBS) New York Jets at Miami Dolphins - 11:00 AM (CBS) Minnesota Vikings at Kansas City Chiefs - 11:00 AM (FOX) Tennessee Titans at Carolina Panthers - 11:00 AM (FOX) Washington Redskins at Buffalo Bills - 11:00 AM (FOX) Tampa Bay Buccaneers at Seattle Seahawks - 2:05 PM (FOX) Detroit Lions at Oakland Raiders - 2:05 PM (FOX) Green Bay Packers at Los Angeles Chargers - 2:25 PM (CBS) Cleveland Browns at Denver Broncos - 2:25 PM (CBS) New England Patriots at Baltimore Ravens - 6:20 PM (NBC)

Monday, November 4

Dallas Cowboys at New York Giants - 6:15 PM (ESPN)

MEDIA SCHEDULE - WEEK 9

The Cardinals practice and media schedule for this week is listed below. Practice is open each day for approximately the first 10 minutes and the locker room will be open for 45 minutes.

All requests for assistant coach availability need to be made in advance through the Cardinals Media Relations staff.



10:00 AM - Coordinators Tom Clements (Pass Game) and Vance Joseph (Defense) available in media room

11:20 AM - Practice

12:45 PM - Players available in the locker room

Wed 10/30 11:30 AM - Practice

12:30 PM - Kliff Kingsbury available and players also available in locker room

Thur, 10/31 5:20 PM - 49ers at Cardinals (State Farm Stadium)

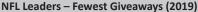
Fri, 11/1 12:45 PM - Kliff Kingsbury press conference

FOUR STRAIGHT WITH NO TURNOVERS

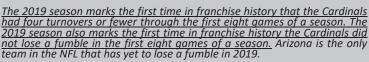
Last Sunday's matchup against the Saints marked the fifth game this season — and fourth in a row - in which the Cardinals did not commit a turnover.

Arizona's current four-game stretch without a turnover is tied for the longest streak in franchise history (Games 11-14 in 2015).

Through eight games, Arizona has committed just four turnovers and has yet to lose a fumble. The Cardinals four turnovers in 2019 are the fewest in the NFL.



		,,	curra	, - \-
<u>Rnk</u>	<u>Team</u>	<u>GA</u>	INT	Fu
1	Arizona	4	4	0
2t	New Orleans	6	5	1
2t	Tennessee	6	4	2
4t	Green Bay	7	2	6
4t	Indianapólis	7	3	4
4t	Baltimore	7	5	2



GIVEAWAY NOTES - OVER 19 QUARTERS WITHOUT A TURNOVER

- Dating back to the first quarter of the Week 4 contest vs. Seattle, the Cardinals offense has run 294 consecutive plays without a turnover.
- Dating back to Week 4 vs. Seattle, rookie QB Kyler Murray has attempted 148 consecutive passes without throwing an INT. He has also run the ball 51 times this season without losing a fumble.
- In his last five games, Murray has 1,351 total yards (1,158 passing; 193 rushing), five TDs and one turnover in 192 combined pass/rush attempts.

PLAYER OF THE WEEK - TIMES TWO

The Cardinals have had two players win NFC Player of the Week so far this season. An Arizona player - one on offense and one on defense - was named Player of the Week in both Weeks 6 and 7.

It is the first time the Cardinals have won an "Offensive Player of the Week" and "Defensive Player of the Week" in consecutive weeks since the 2015 season (Larry Fitzgerald-Week 2/Tyrann Mathieu-Week 3).

WEEK 6 VS. ATLANTA - QB KYLER MURRAY

Murray had the best game of his young career in the Cardinals victory over the Falcons in Week 6. <u>He completed 27-of-37 pass attempts (72.9%)</u> for 340 yards, 3 TDs, 0 INTs and a 128.2 passer rating. His completion percentage, TD total and passer rating were all career highs.

Murray was named "NFC Offensive Player of the Week" and "Pepsi NFL Rookie of the Week" for his performance. He became just the second Cardinals rookie ever to be chosen as "NFC Offensive Player of the Week" and the first since RB Ronald Moore in 1993 (Weeks 14 & 17).



Murray became the ninth rookie in team history to be selected as NFC Player of the Week and the first since David Johnson (Special Teams, Week 2) in 2015.

WEEK 7 AT NY GIANTS - LB CHANDLER JONES Jones was named the "NFC Defensive Player of the Week" for his performance in Arizona's 27-21 victory over the Giants, when he totaled a career-high 4.0 sacks, three tackles for loss, four QB hits, a forced fumble and a fumble recovery.

It was Jones' third career "Defensive Player of the Week" selection and his second with the Cardinals. Jones previously was named "AFC Defensive Player of the Week" in 2014 with the New England Patriots.



A SIGNIFICANTLY IMPROVED OFFENSE

The Cardinals offense through eight games in 2019 compared to the first eight games in 2018 shows the

unit's dramtic improvement this season.				
Statistic	2019	2018	+/- +60	
Total Points	170	110	+60	
First Downs	155	110	+45	
Scoring Drives	36	16	+20	
Field Goals Made	21/24	4/6	+17	
Total Net Yards	2,743	1,866	+877	
Total Yards/Game	342.9	233.3	+109.6	
Passing Yards (Net)	1,811	1,326	+485	
Passing Yards/Game	226.4	165.8	+60.6	
Rushing Yards	932	540	+392	
Yards/Rush	4.8	3.4	+1.4	
Rushing TDs	8	5	+3	
3rd Down Efficiency	40.2 (45/112)	26.1 (24/92)	+14.1	
Notes on the Offensive Comparison 2010 vs 2019				



- Notes on the Offensive Comparison 2019 vs. 2018

 The Cardinals have 21 FGs through seven games in 2019. Arizona had 12 FGs all of last season.
- Arizona has rushed for 100+ yards six times in eight games this season. The Cardinals had just two games with 100+ rushing yards in 2018.
- The Cardinals single-game high for passing yards last season was 252. Rookie QB **Kyler Murray** already has four performances that top that total (253, 308, 340 and 349 yards) in 2019.
- The Cards piled up a season-high 514 total yards in the victory over the Bengals in Week 5 (266 yards rushing and 248 net yards passing). It was just the second time in the last 11 seasons Arizona posted 500+ yards in a game. Prior to the win over the Bengals, the last time Arizona had 500+ total yards and 250+ rushing yards in a game was on 11/20/60 at Washington.

UP TO 36 SCORING DRIVES IN 2019

The Cardinals have posted 36 total scoring drives through eight games this season. That is the exact number of scoring drives the Cardinals had in 16 games last season (36).

Arizona's 36 scoring drives this season are tied for the seventh-highest total in the NFL. In 2018, the Cards ranked #32 in the NFL in total scoring drives.

NFL Leaders – Scoring Drives Drives Drives Team Kansas City 38 2t 2t 4t 4t 4t Baltimore 38 37 37 37 L.A. Rams Green Bay Minnesota New England 36 Houston Jacksonville

AZ FORCING THE ISSUE IN 2019

The Cardinals have forced an NFL-high 15 fumbles through eight games this season.

NFL Leaders – Forced Fumbles (2019)

Team	FF
Arizona	15
New England	14
Detroit	14
San Francisco	13
L.A. Chargers	13
	Arizona New England Detroit San Francisco



The Cardinals have forced multiple fumbles in a game five times this season, including three games with at least three forced fumbles.

CARDS LEAD LEAGUE IN STRIP-SACKS

Arizona's defense has recorded an NFL-high 10 strip-sacks of opposing QBs this season.

NFL Team Leaders – Strip Sacks (2019)

<u>n</u>	<u>Rnk</u>	<u>S</u>
ona	1	10
ston	2	8
delphia	3	6
lina	3t	5
as City	3t	5
Francisco	3t	5
ston Idelphia Ilina Ias City	2 3 3t 3t	6

A CAREER YEAR CONTINUES FOR #58

LB Jordan Hicks - signed as a free agent in the offseason after four seasons with the Eagles - has 80 tackles, four tackles for loss, four QB hits, an INT, four passes defensed and two forced fumbles this season.

Hicks' 80 tackles in 2019 rank second in the NFL. He is the first AZ defender with 80+ tackles through eight games since LB Ronald McKinnon (84) in 2000.

NFL Leaders - Total Tackles (2019)

	caacis iotal lackies (2015)	
Rnk	Player (Team)	Tackles
1	LB Blake Martinez (GB)	83
2	LB Jordan Hicks (AZ)	80
3	LB Bobby Wagner (Sea)	75
4	LB Joe Schobert (Cle)	73
5	LB Luke Kuechly (Car)	72



Last week's game in New Orleans (10 tackles) was Hicks' fifth game with doubledigit tackles in 2019. He is the only player in the NFL 10+ tackles in five games.

#1 GOES FOR WIN #4

Rookie QB Kyler Murray led the Cardinals to three straight victories in Weeks 5-7 before the team fell to the Saints in New Orleans last week. He became the first rookie QB to win at least three consecutive games for Arizona since Neil Lomax won four straight in 1981 (Games 11-14).

Taking on the 49ers this week in his first-ever prime time appearance, Murray will look to tie the franchise record for wins by a rookie QB. He has already tied the franchise record for road wins by a rookie QB (2).

Franchise History – Wins by Rookie QB			
Rnk	Player (Year)	Wins	
1t	Matt Leinart (2006)	4	
1t	Neil Lomax (1981)	4	
3t	Kyler Murray (2019)	3	
3t	Josh Rosen (2018)	3	
3t	Jake Plummer (1997)	3	



Murray and Jacksonville's Gardner Minshew are tied for the NFL lead for most wins by a rookie QB this season.

NFL Leaders - Wins by Rookie QB Rnk Player (Team) Wins Kyler Murray (AZ) 1t Gardner Minshew (Jax) 3 Daniel Jones (NYG) Devlin Hodges (Pit)

UNFLAPPABLE IN CRUNCH TIME

In the Cardinals first two wins of the season, Arizona's opponents came from behind with a game-tying TD in the fourth quarter: Cincinnati tied it 23-23 with 2:00 remaining in regulation and Atlanta tied it 27-27 early in the fourth.

Following each of those TDs, Murray responded with a game-winning scoring drives for the Cardinals. According to ProFootballReference.com, Murray is the first rookie QB in franchise history to lead a game-winning scoring drive in consecutive games

Week 5 @ Cincinnati GW Drive: 6 plays, 62 yards, 2:00 - FG

Murray: 1-of-1 for 24 yards, 1 rush for 24 yards

Week 6 vs. Atlanta
GW Drive: 5 plays, 45 yards, 2:00 - TD
Murray: 2-of-3 for 22 yards, 14-yard GW TD pass to RB David Johnson

Leading 18-point Comeback vs. Detroit in Week 1

During his NFL debut in Week 1 vs. Detroit, Murray led the Cardinals to an 18-point fourth guarter comeback to tie the Lions. He sparked the comeback with his performance in the fourth quarter and OT, when he completed 20-of-29 pass attempts (68.9%) for 238 yards, 2 TDs, 0 INTs.

300-YARD OUTINGS FOR MURRAY

After throwing for 340 yards against the Falcons in Week 6, Murray <u>became the first rookie QB in</u> franchise history to throw for 300+ yards in a win.

Prior to 2019, a rookie QB had thrown for 300+ yards in a game for the Cardinals just five times and Arizona lost all five of those games. Murray is 1-1-1 when throwing for 300+ yards this year.

Murray is the first rookie in franchise history with at least three 300-yard performances. The only other rookie in franchise history with multiple 300yard outings was Jake Plummer (2, 1997).

.. . / 300+ Pass Yards ns

Franchise Rookie Record – Games W/			
Rnk	Player (Year)	Gn	
1	Kyler Murray (2019)	3	
2	Jake Plummer (1997)	2	
3t	Ryan Lindley (2012)	1	
3t	Matt Leinart (2006)	1	
3t	Pat Coffee (1937)	1	



Murray became one of just six players in NFL history with at least three 300-yard passing performances in their first six career games. He joined Cam Newton (3 in 2011) and Andrew Luck (3 in 2012) as the only rookies to accomplish that feat.

MURRAY THROWS FOR 300+ IN 1st TWO GAMES

Playing his first-ever game in the Cardinals season-opener vs. Detroit, rookie Murray threw for 308 yards. <u>In doing so, he became just the fifth rookie in NFL history to throw for 300+ yards in a season-opener.</u> He is the first Cardinals rookie in history to throw for 300+ yards in his first career game.

In Week 2 at Baltimore, Murray exceeded that total, throwing for 349 yards against the Ravens. He joined Cam Newton (2011) as the only QBs in NFL history to throw for 300+ yards in each of their two career games.

MURRAY MAKING A RUN FOR IT

In the Cardinals Week 5 victory over Cincinnati, **Murray** ran for a career-high 93 yards. It represents the third-highest single-game rushing total by a QB in franchise history.

It was the highest total for a Cardinals QB since 1958. Despite having appeared in just eight games, Murray already owns two of the top six single-game rushing totals by a QB in franchise history

Franchise Single-Game Record - Rush Yards By QB Opponent
12/16/51 @ Chicago
11/2/58 vs. Philadelphia
10/6/19 @ Cincinnati
10/5/52 vs. Chicago
11/18/51 @ San Francisco Rnk Player
Charley Trippi
Charley Trippi
M.C. Reynolds*
Kyler Murray*
Charley Trippi
Charley Trippi
Kyler Murray* Yds 145 99 93 86 81

*Rookie Season



After rushing for 17 yards in the first two games, Murray has 262 yards and two rushing TDs in the last six games. Murray has 279 rushing yards on the year, already the sixth-best single-season total by a QB in franchise history.

9/22/19 vs. Carolina

Murray enters Week 9 needing five yards to pass Jake Plummer (283 in 2002) for fifth place on the franchise all-time list for rushing yards by a QB. He needs 35 yards to set a new franchise record for rushing yards by a rookie QB.

Rushing Yards By Quarterback - Season (All-Time)

IVUSII	ilig raius by Quarterback — s	casu
Rnk	Player (Year)	Yds
1	Charley Trippi (1951)	501
2 3	Timm Rosenbach (1990)	470
3	Charley Trippi (1952)	350
4	Bud Schwenk (1942)*	313
5 6	Jake Plummer (2002)	283
6	Kyler Murray (2019)*	279
7	M.C. Reynolds (1958)*	252
8	Jake Plummer (1998)	217
9	Jake Plummer (1997)*	217
10	Lamar McHan (1955)	194
*Rook	kie Season	

COMPLETION TOTAL KEEPS CLIMBING

Through the first eight games, Murray has completed 186 of his 292 pass attempts (63.7%).

In NFL history, only former Colts QB Andrew Luck (190) had more completions in their first eight career games than Murray has in 2019.

NFL History - Completions in 1st 8 Career Games

Rnk	Player (Year)	Cmp	Team	
	Andrew Luck (2012)*	190	Indianapolis	
2	Kyler Murray (2019)*	186	Arizona	
1 2 3 4 5t	Patrick Mahomes (2017-18)	185	Kansas City	
4	Carson Wentz (2016)*	177	Philadelphia	
5t	Baker Mayfield (2018)*	176	Cleveland	
5t	Nick Mullens (2018)	176	San Francisco	
5t	Blake Bortles (2014)*	176	Jacksonville	
5t Blake Bortles (2014)* 176 Jacksonville *Rookie Season				



MURRAY SETS NFL RECORD WITH 20+ COMPLETIONS IN FIRST SIX GAMES After completing 27 passes in the win over the Falcons in Week 6, Murray be-came the first player in NFL history with 20+ completions in each of his first six <u>career games.</u> That streak was snapped in Week 7 at New York when Murray completed 14 passes.

NFL Record - Games w/ 20+ Completions in 1st Six Career Games

Rnk	Player (Year)	Gms	Team	
1	Kyler Murray (2019)*	6	Arizona	
2t	Patrick Mahomes (2017-18)	5	Kansas City	
2t	Baker Mayfield (2018)*	5	Cleveland [']	
2t	Marcus Mariota (2015)*	5	Tennessee	
2t	Andrew Luck (2012)*	5	Indianapolis	
2t	Marc Bulger (2002)	5	St. Louis	
*Rookie Season				

A RECORD STREAK TO START HIS CAREER

With 29 (vs. Det) and 25 (@ Bal) completions in the first two weeks, Murray became the first player in NFL history with 25+ completions in each of his first two career games. He extended that record vs. Carolina with 30 completions against the Panthers.

Murray was the first QB in franchise history with 25+ completions in each of the first three games of a season. In just eight career outings, Murray already has three of the top-five single-game completion totals by a rookie in franchise history

Franchise History – Single-Game Completions (Rookie)

<u>Player (Year)</u>	Com	<u>Opponent</u>
Matt Leinart (2006)	31	11/26 @ Minnesota
Ryan Lindley (2012)	31	11/25 vs. St. Louis
Kyler Murray (2019)	30	9/22 vs. Carolina
Kyler Murray (2019)	29	9/8 vs. Detroit*
Kýler Murray (2019)	27	10/13 vs. Atlanta
	Matt Leinart (2006) Ryan Lindley (2012) Kyler Murray (2019) Kyler Murray (2019)	Matt Leinart (2006) 31 Ryan Lindley (2012) 31 Kyler Murray (2019) 30 Kyler Murray (2019) 29

RELYING HEAVILY ON THE ROOKIE

Murray's statistics in 2019 bear out just how much the Cardinals have relied on their rookie signal-caller so far this season. He has:

292 pass attempts (5th in the NFL)

186 completions (7th in the NFL)

1,988 passing yards (14th in the NFL)

51 rush attempts (3rd among starting QBs)

279 rushing yards (2nd among starting QBs)

2 rushing TDs (8th among starting QBs)

250+ PASS ATTEMPTS/50+ RUNS THRU 8 GAMES

• Murray (292 pass attempts; 51 rushes) is the only QB in the NFL this season with 250+ pass attempts and at least 50 rushing attempts.





CLIMBING THE RECORD BOOKS

Despite being at the halfway point of his inaugural NFL campaign, Murray's 1,988 passing yards represent the fourth-highest total in franchise history by a rookie.

He now needs just 560 yards to establish a new franchise rookie record for passing yards.

Franchise Rookie Record - Passing Yards (Season)

Transcribe Roome Record		. 4551116		-case,
<u>Rnk</u>	Player (Year)	Yds	<u>Gms</u>	To Pas
1	Matt Leinart (2006)	2,547	12	560
2	Josh Rosen (2018)	2,278	14	291
3	Jake Plummer (1997)	2,203	10	216
4	Kyler Murray (2019)	1,988	8	-
5	Neil Lomax (1981)	1,575	14	-



Murray's 186 completions represent the third-highest total in franchise history by a rookie. Entering Week 9, he needs 29 completions for second place on the list and 32 completions to establish a new franchise rookie record.

Franchise Rookie Record - Completions (Season)

<u>Rnk</u>	Player (Year)	Cmp	<u>Gms</u>	To Pas
1	Josh Rosen (2018)	217	14	32
2	Matt Leinart (2006)	214	12	29
3	Kyler Murray (2019)	186	8	-
4	Jake Plummer (1997)	157	10	-
5	Bud Schwenk (1942)	126	11	-

TOUCHDOWN TOTAL RISING

Murray has nine combined TDs this season, including seven passing TDs and two rushing TDs. The franchise rookie record for combined passing/rushing TDs is 17 - set by Jake Plummer in 1997.

Franchise Rookie QB Record - Combined TDs Rushing & Passing

i i alicilise kookie QD kecola - collibiliea 103 kasi					
Rnk	Player (Year)	TDs	Pass	Rush	
1	Jake Plummer (1997)	17	15	2	
2	Matt Leinart (2006)	13	11	2	
3t	M.C. Reynolds (1959)	11	11	0	
3t	Josh Rosen (2018)	11	11	0	
5t	Kyler Murray (2019)	9	7	2	
5t	Jim Root (1953)	9	8	1	
	· · · · · · · · · · · · · · · · · · ·				

The Week 6 game vs. Atlanta (3 TD passes) marked Murray's third with multiple TD passes.

Only two rookie QBs in franchise history had more games with multiple TD passes than Murray: Jake Plummer (4 times in 10 games played) and M.C. Reynolds (4 times in 11 games played).



Franchise Rookie Record - Games with Multiple TD Passes

Rnk 1t 1t 3t 3t	Player (Year) Jake Plummer (1997) M.C. Reynolds (1958) Kyler Murray (2019) Matt Leinart (2006)	<u>Gi</u> 4 4 3 3
5t 5t 5t	Josh Rosen (2018) Jim Root (1953)	2 2

#1'S RECORD-BREAKING DEBUT

When Arizona hosted Detroit in Week 1, Murray became the first Cardinals rookie QB to start a season opener since Lamar McHan in 1954.

That wasn't the only history Murray made in that contest. Below are a few more highlights:

 Led the Cardinals to an 18-point fourth quarter comeback to tie the Lions, completing 29-of-54 pass attempts for 308 yards and 2 TDs.

Became the first player in franchise history to throw for 300+ yards in his first career game.

• Joined Jake Plummer (1997) as the only players in franchise history to throw for 300+ yards and multiple TDs in a game during their rookie season.

• Sparked the comeback with his performance in

the fourth quarter and OT, when he completed 20-of-29 pass attempts (68.9%) for 238 yards, 2 TDs, 0 INTs.



Murray is one of eight active QBs who were selected #1 overall in the NFL Draft. He is the only one of the eight not to lose in their NFL debut. Below is a look at the stat lines in their debut for all eight active QBs taken with the #1 overall:

NEL Dobut of 9 Active OBs Drafted #1 Overall

INFL DEDUCTOR ACTIVE QDS DIGITED #1 OVERAIL					
Opponent	W-L	Cm/Att	Yds	TD/INT	Rate
9/8/19 vs. Det	T, 27-27	29/54	308	2/1	75.2
9/30/18 @ Oak	L, 45-42	21/41	295	2/2	70.7
11/20/16 vs. Mia	L, 14-10	17/31	134	0/0	65.8
9/13/15 vs. Ten	L, 42-14	16/33	210	2/2	64.0
9/11/11 @ AZ	L, 28-21	24/37	422	2/1	110.4
9/13/09 @ NO	L, 45-27	16/37	205	0/3	27.4
10/9/05 vs. Ind	L, 28-3	9/23	74	0/4	8.5
11/21/04 vs. Atl	L, 14-10	17/37	162	1/2	45.1
	Opponent 9/8/19 vs. Det 9/30/18 @ Oak 11/20/16 vs. Mia 9/13/15 vs. Ten 9/11/11 @ AZ 9/13/09 @ NO 10/9/05 vs. Ind	Opponent 9/8/19 vs. Det 7, 27-27 9/30/18 @ Oak L, 45-42 11/20/16 vs. Mia L, 14-10 9/13/15 vs. Ten L, 42-14 9/13/19 @ NO L, 28-21 10/9/05 vs. Ind L, 28-3	Opponent W-L Cm/Att 9/8/19 vs. Det T, 27-27 29/54 9/30/18 @ Oak L, 45-42 21/41 11/20/16 vs. Mia L, 14-10 17/31 9/13/15 vs. Ten L, 42-14 16/33 9/11/11 @ AZ L, 28-21 24/37 9/13/09 @ NO L, 45-27 16/37	Opponent W-L Cm/Att Yds 9/8/19 vs. Det T, 27-27 29/54 308 9/30/18 @ Oak L, 45-42 21/41 295 11/20/16 vs. Mia L, 14-10 17/31 134 9/13/15 vs. Ten L, 42-14 16/33 210 9/11/11 @ AZ L, 28-21 24/37 422 9/13/09 @ NO L, 45-27 16/37 205 10/9/05 vs. Ind L, 28-3 9/23 74	Opponent W-L Cm/Att Yds TD/INT 9/8/19 vs. Det T, 27-27 29/54 308 2/1 9/30/18 @ Oak L, 45-42 21/41 295 2/2 11/20/16 vs. Mia L, 14-10 17/31 134 0/0 9/13/15 vs. Ten L, 42-14 16/33 210 2/2 9/11/11 @ AZ L, 28-21 24/37 422 2/1 9/13/09 @ NO L, 45-27 16/37 205 0/3 10/9/05 vs. Ind L, 28-3 9/23 74 0/4

CARDS TAKE MURRAY #1 OVERALL

Holding the #1 overall selection in the NFL Draft for just the fifth time in franchise history - and first time since 1958 - the Cardinals took Murray with the top pick this past April.

A STAR IS BORN AT OKLAHOMA

After starting his college career at Texas A&M in 2015, Murray played two seasons at Oklahoma (2017-18). In his first season with the Sooner's in 2017, Murray backed up Heisman Trophy winner and 2018 #1 overall pick Baker Mayfield.

Murray took over in 2018, starting 13 of 14 games and completing 260-of-377 pass attempts (69.0%) for 4,361 yards, 42 TDs and just seven INTs while also rushing for 1,001 yards and 12 TDs on 140 carries (7.2 avg.).



Below is a look at what Murray accomplished with the Sooners in 2018: Became the first FBS player ever to average at least 300 passing yards (311.5) and at least 60 rushing yards (71.5) per game for a full season.

- Joined Clemson's Deshaun Watson (2015) as the only FBS players to ever record at least 4,000 passing yards and at least 1,000 rushing yards in a season.
- Led the nation in total yards (school-record 5,362), points responsible for (324), yards/completion (16.8) and yards/pass attempt (single-season FBS record of 11.6).
- Only player in school history to throw for 300 yards and rush for 100 in a game and did so three times.
- Threw at least two TD passes in all but one game and threw at least three TD passes in 10 of 14 contests.
- Set school and Big 12 records with at least three TD passes in eight straight games.

Murray's Honors in 2018

- Heisman Trophy (7th Sooner to win the award)
- Davey O'Brien Quarterback of the Year Award and Manning Award recipient
- Associated Press Player of the Year
- Maxwell Award and Walter Camp Player of the Year Award finalist
- 1st-team All-American (AP and FWAA)
- Big 12 Offensive Player of the Year 1st-team All-Big 12
- Most Outstanding Player of Big 12 Championship
- 5-time Big 12 Offensive Player of the Week (tied league record)

CARDINALS ADD A HEISMAN WINNER
The winner of the 2018 Heisman Trophy, Kyler Murray became just the third Heisman recipient ever drafted by the Cardinals.

When Murray took the field with Arizona in the season opener against Detroit in Week 1, he became the fifth Heisman Trophy winner to play for the Cardinals, joining Sam Bradford, Carson Palmer, Matt Leinart and John David Crow.

LEADING THE NFL IN SACKS SINCE 2016

After collecting a career-high 4.0 sacks in Week 7 against the Giants, LB **Chandler Jones** now has 8.5 sacks this season (third in the NFL).

Since being acquired by the Cardinals in a trade with New England prior to the 2016 sea-son, Jones' 49.5 sacks lead the NFL. He has 5.0 more sacks than any other player in the league during that stretch.

NFL Leaders - Sacks (2016-19)

<u>Rnk</u>	<u>Player (Team)</u>	Sack
1	Chandler Jones (AZ)	49.5
2	Aaron Donald (LAR)	44.5
3t	Danielle Hunter (Min)	42.0
3t	Von Miller (Den)`	42.0
5	Cameron Jordan (NO)	40.5

GAME AFTER GAME, JONES GETS A SACK

Jones has at least one sack in 36 of 56 games in three-plus seasons (2016-19) with Arizona. Since his arrival in Arizona in 2016, no player in the NFL has a sack in more games than Jones.

NFL Leaders - Games with 1.0+ Sack (2016-19) Rnk Player (Team) Games

Chandler Jones (Arizona) Danielle Hunter (Minnesota) 3 Khalil Mack (Chicago) 29 4t Four Players

<u>SOMETIMES IT IS MORE THAN ONE</u> Dating back to 2013 – his second season in the NFL – Jones' 21 games with multiple sacks ranks second in the NFL behind only Houston's J.J. Watt (22).

STRIP BROTHERS

There are just four players in the NFL with at least four strip-sacks this season. Arizona LBs Chandler Jones (4) and Terrell Suggs (4) are two of the four.

Most recently - both Jones and Suggs had a strip-sack of Daniel Jones in Week 7 at New York.

NFL Leaders – Strip Sacks (2019)
Rnk Player (Team)
1t Chandler Jones (AZ)
1t Terrell Suggs (AZ)
1t Whitney Mercilus (Hou)
1t Shaquil Barrett (TB)
5t Khalil Mack (Chi 4

Vernon Butler (Car) 5t

AMONG THE NFL'S TOP PASS-RUSHING DUOS

Jones and Suggs constitute the NFL's second-ranked rushing duo in 2019 - having amassed 13.5 sacks between them.

NFL's Top Pass Rush Duos in 2019

Rnk Players <u>Team</u> Za'Darius Smith (8.0) & Preston Smith (7.0) Chandler Jones (8.5) & Terrell Suggs (5.0) Myles Garrett (10.0) & Larry Ogunjobi (3.0) Green Bay 15.0 13.5 Arizona 3t 13.0 Cleveland Shaquil Barrett (10.0) & Carl Nassib (3.0) Danielle Hunter (8.0) & Everson Griffen (4.5) Nick Bosa (7.0) & Arik Armstead (5.5) 3t 13.0 Tampa Bay 12.5 Minnesotá 5t 12.5 San Francisco 5t Dante Fowler (6.5) & Clay Matthews (6.00 12.5 L.A. Rams

FLYING UP THE FRANCHISE SACKS LIST

Jones now ranks fifth on the franchise all-time sacks list with 49.5 after passing Ken Harvey (47.5) with his 4.0-sack game against the Giants in Week 7.

Jones' 49.5 sacks have come in just 56 games with the Cardinals, 23 fewer

games than any other player in the top-five. His next sack will tie Curtis Greer (50.5 sacks in 94 games) for fourth place in team history.

Franchise Career Leaders - Sacks

Rnk	Player (Years)	Sacks	<u>Gms</u>
1	Freddie Joe Nunn (1985-93)	66.5	131
2	Calais Campbell (2008-16)	56.5	138
3	Simeon Rice (1996-2000)	53.5	79
4	Curtis Greer (1980-88)	50.5	94
5	Chandler Jones (2016-)	49.5	56
6	Ken Harvey (1988-93)	47.5	90
7	Eric Swann (1991-99)	45.5	110
8	Darnell Dockett (2004-14)	40.5	158
9	Bertrand Berry (2004-09)	40.0	72
10	Al Baker (1983-86)	37.5	63



BIG GAME IN THE BIG APPLE

In Week 7, Jones had five tackles, a careerhigh 4.0 sacks, three tackles for loss, four QB hits, a forced fumble and a fumble recovery against the Giants at MetLife Stadium.

Nearly Exceeds Career Season High in College While playing at Syracuse University, Jones posted 10.0 career sacks and his most in a single season was 4.5 as a senior in 2011. He nearly equaled that total against the Giants.



Jones became just the fifth NFL player with at least 4.0 sacks, a forced fumble and a fumble recovery in a game since 2000.

Players with 4.0+ Sacks, FF & FR in a Game (2000-2019)					
Year	Player (Team)	Opponent	Sack	FF	FR
2019	Chandler Jones (AZ)	10/20 @ NY Giants	4.0	1	1
2018	Aaron Donald (LAR)	10/21 @ San Francisco	4.0	1	1
2017	Adrian Clayborn (Atl)	11/12 vs. Dallas	6.0	2	1
2013	Justin Houston (KC)	9/19 @ Philadelphia	4.5	1	2
2003	Simeon Rice (TB)	10/12 @ Washington	4.0	1	1

Jones joined Curtis Greer (4.5 in 1983) and Bertrand Berry (4.0 in 2004) as the only players in Cardinals history to record at least 4.0 sacks in a game.

8.5 SACKS THROUGH 8 GAMES

Jones has 8.5 sacks this season, which represents the third highest total in franchise history through the eight seven games of a season.

Jones and Simeon Rice own the record with 9.0 sacks in the first eight games of the 2017 and 1999 seasons, respectively. Jones went on to lead the NFL with a career-high 17.0 sacks that

Franchise Record - Sacks Thru 1st Eight Games



His 8.5 sacks rank third in the NFL this season, trailing league leaders Myles Garrett and Shaquil Barrett (10.0).

NFL Leaders - Sacks (2019)

Player (Team)	Sacks				
	10.0				
Shaquil Barrett (TB)	10.0				
Chandler Jones (AZ)	8.5				
Za'Darius Smith (GB)	8.0				
Cameron Jordan (NÓ)	8.0				
Danielle Hunter (Min)	8.0				
	Myles Garrett (Cle) Shaquil Barrett (TB) Chandler Jones (AZ) Za'Darius Smith (GB) Cameron Jordan (NO)				

41 QBs AND COUNTING

Giants rookie QB Daniel Jones became the 41st different NFL QB that Jones has sacked.

This week, the Cardinals host division rival San Francisco, marking Jones' second-career match up against 49ers QB Jimmy Garoppolo. Jones had a sack in their first meeting, which was his Cardinals debut against his former team – New England – in Week 1 of the 2016 season.





SUGGS BREAKS INTO TOP-10 WITH 137.5 SACKS

LB **Terrell Suggs** enters this week's game tied with Hall of Famers John Randle and Richard Dent for ninth on the NFL's all-time sacks list with 137.5. He will move up the chart with each of his next two sacks and needs four to tie HOFer Michael Strahan for sixth with 141.5 career sacks.

14110110	When der Strainant for Sixter With 1 11.5 career Sacks.					
Rnk	ll-Time Sack Leaders Player	(Top 10) Sacks	Years			
1	Bruce Smith+	200.0	1985-2003			
2 3	Reggie White+	198.0	1985-2000			
3	Kevin Greene+	160.0	1985-1999			
	Julius Peppers	159.5	2002-2018			
5	Chris Doleman+	150.5	1985-1999			
4 5 6	Michael Strahan	141.5	1993-2007			
7	Jason Taylor+	139.5	1997-2011			
8	DeMarcus Ware	138.5	2005-2016			
9t	Terrell Suggs*	137.5	2003-			
9t	John Randle+	137.5	1990-2003			
9t	Richard Dent+	137.5	1983-1997			
+Hall c	of Fame Inductee *Act	ive Player				



<u>Suggs' 137.5 sacks lead all active NFL players.</u> He and LB **Chandler Jones** are the only teammates ranked in the top-10 in the NFL.

	eaders – Career Sacks (Ac	
<u>Rnk</u>	Player (Team)	Sacks
1	Terrell Suggs (AZ)	137.5
2	Von Miller (Den)	102.0
2 3	Cameron Wake (Ten)	100.5
4	J.J. Watt (Hou) ` ´	96.0
4 5 6	Clay Matthews (LAR)	89.5
6	Ryan Kerrigan (Was)	86.5
7	Calais Campbell (Jax)	86.0
8	Chandler Jones (AZ)	85.5
9	Justin Houston (Ind)	83.5
10	Cameron Jordan (NO)	79.5

SUGGS' SACKS BY QUARTERBACK

Giants QB Daniel Jones became the 75th different QB **Suggs** has sacked in his NFL career. Only three players in NFL history – Julius Peppers, Reggie White and Bruce Smith – have sacked more QBs than Suggs.

NFL Leaders – QBs Sacked (All-Time)					
Rnk	Player (Seasons)	Sacks			
1t	Julius Peppers (2002-18)	77			
1t	Reggie White (1985-2000)+	77			
3	Bruce Smith (1985-2003)+	76			
4	Terrell Suggs (2003-)*	75			
5	Jason Taylor (1997-11)+	70			
+Hall c	f Fame Inductee *Active Player				



The Cardinals remaining schedule includes several teams whose current starting QBs have never been sacked by Suggs — 49ers (Jimmy Garoppolo), Buccaneers (Jameis Winston), Rams (Jared Goff) and Steelers (Mason Rudolph/Devlin Hodges).

Terrell Suggs Sacks By Quarterback (75)

Terrell Suggs Sacks By Qua	rterback (75)	
Quarterback	<u>Sacks</u> 12.0	Quarterback	Sacks
Ben Roethlisberger	12.0	Connor Shaw	<u>Sacks</u> 1.0
Andy Dalton	6.0	JaMarcus Russell	1.0
Ryań Tannehill	4.5	Sage Rosenfels	1.0
Blake Bortles	4.5	Aaron Rodgers	1.0
Matt Ryan	4.5	Nathan Peterman	1.0
Carson Palmer	4.0	Chad Pennington	1.0
Drew Brees	4.0	Colt McCoy	1.0
Derek Anderson	4.0	Josh McCown	1.0
Philip Rivers	3.5	Baker Mayfield	1.0
Charlie Frye	3.5	Peyton Manning	1.0
Alex Smith	3.0	Eli Manning	1.0
Matt Schaub	3.0	J.P. Losman	1.0
Dan Orlovsky	4.0 4.0 3.5 3.5 3.0 3.0	Cleo Lemon	1.0 1.0
David Carr '	3.0	Byron Leftwich	1.0
Tom Brady	3.0 3.0	Kevin Kolb	1.0
Matthew Stafford	3.0	DeShone Kizer	1.0
Andrew Walter	2.0	Danny Kanell	1.0
Tom Savage	2.0 2.0	Daniel Jones	1.0
Marcus Mariota	2.0	Kelly Holcomb	1.0
E.J. Manuel	2.0	Cha'd Henne	1.0
Tommy Maddox	2.0 2.0	Mike Glennon	1.0 1.0
Jon Kitna	2.0	Blaine Gabbert	1.0
Brett Hundley	2.0	Gus Frerotte	1.0
Matt Hasselbeck	2.0 2.0	<u>Trent Edwards</u>	1.0
Trent Green	2.0	Trent Dilfer	1.0
Tim Couch	2.0	Kirk Cousins	1.0
Jason Campbell	2.0 2.0	Sam Bradford	1.0 1.0
Mark Brunell	2.0	Charlie Batch	1.0
Drew Bledsoe	2.0	Mitchell Trubisky	0.5
Zach Mettenberger	1.5 1.5	Mark Sanchez ´	0.5 0.5 0.5 0.5 0.5 0.5
Case Reenuin	1.5	Tony Romo	0.5
Russell Wilson	1.5	Cam Newton	0.5
Brandon Weeden	1.0	Patrick Mahomes	0.5
Seneca Wallace	1.0	Brad Johnson	0.5
Micha <u>e</u> l Vick	1.0	Jeff Garcia	0.5
Vinny Testaverde	1.0	Ryan Fitzpatrick	0.5 0.5
Tyrod Taylor	1.0	Brooks Böllinger	0.5
Brian St. Pierre	1.0		

SUGGS AGAINST THE NFL

<u>Suggs</u> has recorded at least a partial sack against 30 of the 32 NFL franchises in his <u>career.</u> After playing Baltimore, his former team of 16 seasons, in Week 2, the only two teams Suggs has played without recording a sack are the Ravens and Eagles.

Suggs has more sacks against the Browns (19.0) than he does against any other team.

Sacks Opponent (Regular Season)

Sucks Opponient	Incenia .	ocu <u>s</u> o.
Opponent Cleveland	Sacks	<u>Gm</u>
Cleveland	19.0	29
Pittsburgh	15.0	29
Cincinnati Miami	12.5	29
Houston	0.5 9.0	9
Buffalo	7.0	9
Jacksonville	6.5	7
Atlanta	5.5	5
Oakland	5.0	8
LA Chargers Washington	4.5	8
Washington	4.0	3
Denver	3.5	9
Seattle	3.5	4
Tennessee	3.5	7
Detroit	3.0	5
Green Bay	3.0	3
Indianapolis	3.0	6
New England New Orleans	3.0	5
San Francisco	3.0	3
Kansas City	2.5	5
LA Rams	2.0	3
Kansas City LA Rams NY Giants	2.0	5
Carolina Dallas	1.5	5
Dallas	1.5	3
Arizona NY Jets	1.0	3
NY Jets	Sacks 19.0 15.0 15.5 8.0 7.0 6.5 5.5 4.0 3.5 3.5 3.0 3.0 3.0 3.0 3.0 2.5 2.0 1.5 1.0	Gm 29 29 29 87 75 88 83 94 75 37 65 37 53 55 53 56 44 44
Tampa Bay	1.0	4
Chicago Minnesota	0.5 0.5	4
iviiiiiesold	0.5	4





NFL LEADER IN FORCED FUMBLES

With a forced fumble against the Giants in Week 7, **Suggs** now has 37 forced fumbles in his career. That total leads all active players.

Suggs' Arizona teammate LB **Chandler Jones** is tied for fourth among active players with 23 career forced fumbles.

	eaders - Forced Fumble	es (Active)
Rnk	Player (Team)	FF
1	Terrell Suggs (AZ)	37
2	Von Miller (Den)	26
2 3	Ryan Kerrigan (Was)	25
4t	Chandler Jones (AZ)	23
4t	Robert Quinn (Dal)	23
Δt	LL Watt (Hou)	23



This year marks the fourth time in his career Suggs has had at least four forced fumbles in a season. He led the NFL and established a Ravens single-season record with seven forced fumbles during the 2011 season.

Suggs Seasons with 4+ Forced Fumbles

rear	ieam	- 1
2011	Baltimore	7
2003	Baltimore	5
2019	Arizona	4
2017	Baltimore	4
*Led NF	-L	

Suggs and LB **Chandler Jones** are tied for the NFL lead with four forced fumbles so far in 2019.

	eaders – Forced Fumbles (2019)
Rnk	Player (Team)	Gms
1t	Terrell Suggs (AZ)	4
1t	Chandler Jones (AZ)	4
1t	Shaguil Barrett (TB)	4
1t	Khalil Mack (Chi)	4
1t	Shaquil Barrett (TB) Khalil Mack (Chi) Whitney Mercilus (Hou)	4

NFL-HIGH 5 GAMES WITH MULTIPLE FORCED FUMBLES

Suggs has forced multiple fumbles in a game five times in his career. That is the highest total among active players. His career high for a single game is three (12/11/11 vs. Indianapolis).

NFL Leaders – Games with 2+ Forced Fumbles (Active)

Rnk	Player (Team)	Gms
1	Terrell Suggs (AZ) Cameron Wake (Ten)	5
2	Cameron Wake (Ten)	4
3	Von Miller (Den)	3
4t	6 players tied	2

48 TOUCHDOWNS IN 56 CAREER GAMES

RB **David Johnson** scored his fourth and fifth TDs of the season in Week 6 against the Falcons, a one-yard TD run in the second quarter and a gamewinning 14-yard TD reception in the fourth quarter.

Johnson has 48 TDs (33 rushing, 14 receiving, 1 KOR) in 56 career games. His 48 TDs rank seventh on the franchise all-time list for career TDs.

Franchise Record - Total Touchdowns

Transcribe Necora Total Touchaowins				
Rnk	Player (Years)	TDs	Gms	
1	Larry Fitzgerald (2004-)	118	241	
2	Roy Green (1979-90)	69	168	
3	Sonny Randle (1959-66)	60	99	
4t	Ottis Anderson (1979-86)	51	99	
4t	John David Crow (1958-64)	51	69	
6	Ollie Matson (1952, '54-58)	50	72	
7	David Johnson (2015-)	48	56	
8	Mel Gray (1971-82)	46	145	
9	Anguan Boldin (2003-09)	45	95	
10	Jackie Smith (1963-77)	43	198	



ONE OF JUST FIVE WITH 40 TOUCHDOWNS SINCE 2015

Despite missing 15 games due to injury during the 2017 season, Johnson is one of only five active players in the NFL with 40+ TDs dating back to his rookie season in 2015.

Active NFL Leaders - Total Touchdowns (2015-19)

Rnk	Player (Team)	TÒs	Gm
1	RB Todd Gurley (LAR)	63	65
2	RB David Johnson (AZ)	48	56
3	RB Mark Ingram (Bal)	42	63
4	WR DeAndre Hopkins (Hou)	42	71
5	RB Ezekiel Elliott (Dal) ` ´	40	47

33 CAREER RUSHING TOUCHDOWNS

Johnson's second quarter TD run against the Falcons in Week 6 was his second rushing TD of the season. It was his 33rd career rushing TD, tying John David Crow for third place on the franchise all-time list for career rushing TDs.

Johnson needs just five more to reach second place in team history behind only Ottis Anderson (46).

Franchise Record - Career Rushing TDs

Rnk	Player (Years)	TDs	Games	
1	Ottis Anderson (1979-86)	46	99	
2	Wavne Morris (1976-83)	37	110	
3t	David Johnson (2015-)	33	56	
3t	John David Crow (1958-64)	33	69	
5	Stump Mitchell (1981-89)	32	116	

THE MOST IN TEAM HISTORY IN FIRST FIVE SEASONS

Johnson's 48 TDs are more than any other player in franchise history had in their first five seasons. He surpassed the previous record of 46, established by WR Larry Fitzgerald (2004-08).

Franchise Record - Touchdowns in 1st Five Seasons

<u>Gms</u>
56
76
64
53
60

DAVID'S 14TH CAREER MULTI-TD PERFORMANCE

The Week 6 victory over the Falcons was Johnson's 14th career multi-TD performance. Despite missing virtually all of 2017, Johnson's 14 multi-TD outings trail only Rams RB Todd Gurley (17) for the most in the NFL since 2015.

NFL Leaders - Games with Multiple TDs (2015-19)

141 -	LCaucis Gailles With	IVIGILIDIC
Rnk	Player (Team)	Games
1	Todd Gurley (LAR)	17
2	David Johnson (AZ)	14
3t	Antonio Brown (FA)	11
3t	Alvin Kamara (NO)	11
3t	Mark Ingram (Bal)	11

The game against Atlanta was Johnson's fifth career outing with both a rushing and receiving TD. That is the most such performances in franchise history.

Franchise History – Games with Rush & Receiving TD

Francisce history – dames with Rush & i					
Rnk	Player (Years)	Gm			
1	David Johnson (2015-)	5			
2	John David Crow (1958-64)	4			
3t	Ottis Anderson (1979-86)	3			
3t	Terry Metcalf (1973-77)	3			
3t	Charley Trippi (1947-55)	3			

Dating back to Johnson's rookie season in 2015, only two players have more games with both a rushing and receiving TD.

NFL Leaders - Games with Rush & Receiving TD (2015-19)

Rnk	Player (Team)	Gms
1t	Alvin Kamara (NO)	6
1t	Christian McCaffréy (Car)	6
3	David Johnson (AZ)	5
4t	Ezekiel Elliott (Dal)	4
4t	Todd Gurley (LAR)	4
4t	Kareem Hunt (Clé)	4
4t	Lamar Miller (Hoú)	4

JOHNSON GOING OVER 100

During his record-shattering 2016 campaign, **Johnson** became the first player in NFL history to post 100+ scrimmage yards in each of the first 15 games of a season.

Before an injury limited him to just three plays in Week 7 against Giants and forced him out of last week's game in New Orleans, Johnson had posted 100+ scrimmage yards in three consecutive games. He has four total outings with 100+ scrimmage yards in 2019.

Despite missing virtually all of Week 7 and sitting out last week's game in New Orleans, Johnson's four outings with 100+ scrimmage yards are tied for fifth the NFL.



NFL Leaders – Games with 100+ Scrimmage Yards (2019)

Rnk		Gm
1	RB Dalvin Cook (Min)	6
2t	WR Cooper Kupp (LAR)	5
2t	RB Christian McCaffrey (Car)	5 5 5
2t	RB Leonard Fournette (Jax)	
5t	RB David Johnson (AZ)	4
5t	WR Chris Godwin (TB)	4
5t	RB Austin Ekeler (LAC)	4
5t	RB Josh Jacobs (Oak)	4
5t	WR Julio Jones (Atl)	4
5t	RB Nick Chubb (Cle)	4
5t	WR Stefan Diggs (Min)	4
5t	WR Stefan Diggs (Min) WR Michael Thomas (NO)	4
5t	RB Ezekiel Elliott (Dal) '	4

Johnson has posted 100+ yards from scrimmage in a game 28 times. Dating back to his rookie season in 2015, only three players have more such performances: WR Julio Jones (34), RB Ezekiel Elliott (33) and RB Todd Gurley (29).

RECORD DAY NEAR HIS OLD STOMPING GROUNDS

Filling in for injured Pro Bowl RB **David Johnson**, second-year RB **Chase Edmonds** finished the Cardinals Week 7 victory over the Giants with career highs in total scrimmage yards (150), rushing yards (126) and TDs (3).

He rushed for 126 yards and three TDs on 27 carries and added four receptions for 24 yards in a record-breaking performance.

Edmonds' three rushing TDs covered 20, 20 and 22 yards. He became the first player in franchise history — and just the sixth player in NFL history — with at least three rushing TDs of 20+ yards in a game.



NFL History - Most Rushing TDs of 20+ Yards (Game)

Player (Team)	TDs	Opponent
Chase Edmonds (AZ)	3	10/20/19 @ NY Giants
Doug Martin (TB)	3	11/4/12 @ Oakland
Adrian Peterson (Min)	3	10/14/07 @ Chicago
Clinton Portis (Den)	3	12/7/03 vs. Kansas City
Mercury Morris (Mia)	3	9/30/73 vs. New England
Ernie Caddel (Det)	3	9/20/35 vs. Philadelphia

Edmonds had two 20-yard rushing TDs in the first quarter in the victory over New York. Prior to Edmonds, the last Cardinals player to have two rushing TDs in the first quarter of a game was Earl Ferrell on 10/22/1989 vs. Atlanta.

Edmonds became the first player in Cardinals history with multiple rushing TDs of 20+ yards in the first quarter of a game.

Combined with his 37-yard rushing TD at Cincinnati in Week 5 and his two-yard rushing TD in Week 6 vs. Atlanta, Edmonds had at least one TD in three consecutive games for the first time in his career.

Edmonds has over twice as many TDs in the last four games (5) than he had in his first 20 career games combined (2).

FIRST 100-YARD GAME SINCE HIS DAYS AT FORDHAM

The game against the Giants two weeks ago was Edmonds' first career outing with 100+ rushing yards. His previous career high was 68, which he established in Week 5 in Cincinnati (10/6) earlier this season.

Prior to the win over the Giants in Week 7, Edmonds last rushed for 100+ yards in a game during the final outing of his college career at Fordham. In that contest, Edmonds ran for 185 yards on 28 carries against Bucknell on 11/18/17

That game was held at Jack Coffey Field in The Bronx, just 18 miles from MetLife Stadium. Jack Coffey Field has a capacity of 7,000 while the attendance at MetLife Stadium was 73,577.

FITZ PASSES GONZALEZ FOR #2 IN RECEPTIONS

With all-time receptions leader Jerry Rice on hand at State Farm Stadium in Week 4, WR Larry Fitzgerald caught five passes against Seattle and passed Hall of Fame TE Tony Gonzalez (1,325) for second place on the NFL's all-time list for career receptions.





Below is a breakdown of the reception total - by passer - for all players in top-5 in NFL history.

RECEPTIONS BY PASSER - RICE/FITZGERALD/GONZALEZ/WITTEN/HARRISON

Jerry Rice (23)			Larry Fitzgerald (21)		Tony Gonzalez (13)	
Rec	<u>Passer</u>	Rec	<u>Passer</u>	Rec 419	<u>Passer</u>	
Rec 618	Steve Young	363	Carson Palmer	419	Trent Green	
354	Joe Montana	345	Kurt Warner	383	Matt Ryan	
202	Rich Gannon	84	Josh McCown	207	Elvis Grbac	
121	Jeff Garcia	82	John Skelton	120	Damon Huard	
62	Elvis Grbac	70	Matt Leinart	74	Tyler Thigpen	
53	Steve Bono	70	Kevin Kolb	53	Rich Gannon	
32	Jeff Kemp	68	Drew Stanton	38	Brodie Croyle	
25	Rick Mirer	54	Josh Rosen	24	Chris Redman	
22	Matt Hasselbeck	49	Derek Anderson	2	Dominique Davis	
10	Steve Stenstrom	38	Kyler Murray	2	Quinn Gray	
8	Mike Moroski	32	Blaine Gabbert	1	Todd Collins	
8	Margues Tuiasosopo	21	Ryan Lindley	1	Larry Johnson (RB)	
7	Jeff Brohm	13	Max Hall '	1	Warren Moon	
6	Ty Detmer	12	Sam Bradford			
6 5	Matt Cavanaugh	10	Shaun King			
Ē	Too Martin	0	John Navarro			

John Navarre Rich Bartel

Brian Hoyer

Tim Rattay

Mike Glennon

Brian St. Pierre

1	John Taylor (WR)
Jason	Witten (13)
Rec	Passer
649	Tony Romo
157	Dak Prescott
87	Vinny Testaverde
82	Drew Bledsoe
64	Jon Kitna
35	Quincy Carter
33	Matt Ćassel
24	Brandon Weeden
16	Kyle Orton
12	Stephen McGee
11	Kellen Moore
7	Brad Johnson

Dez Bryant (WR)

Tee Martin

Trent Dilfer **Kerry Collins**

Rob Johnson

Cary Conklin

Terry Kirby (RB)

Harry Sydney (RB)

Marvin Harrison (7)

6

5

3

953 90 34 11 11	Peyton Manning Jim Harbaugh Paul Justin Jim Sorgi Kelly Holcomb Kerwin Bell
1	Ken Dilger (TE)

A FACT ABOUT THESE TOTALS

Fitz (21) has a reception from more passers in his career than Jason Witten and Marvin Harrison combined (20) and Tony Gonzalez and Marvin Harrison combined (20).

NFL RECORD FOR RECEPTIONS WITH ONE TEAM
Fitzgerald has more catches with the Cardinals (1,341) than any other player in NFL history has had with a single team.

NFL History – Receptions with One Team Rnk Player Rec Team					
1	Larry Fitzgerald*	1,341	Arizona		
2	Jerry Rice+	1,281	San Francisco		
3	Jason Witten*	1,178	Dallas		
4	Marvin Harrison+	1,102	Indianapolis		
5t	Reggie Wayne	1,070	Indianapolis		
5t	Tim Brown+	1,070	L.A./Oakland		
+Hal	ll of Fame Inductee	*Activ	ie Plaver		

FITZGERALD'S 1,341 RECEPTIONS BROKEN DOWN BY OPPONENT

Rec	Opponent	Rec	Opponent	Rec	Opponent
Rec 185	L.A. Rams	<u>Rec</u> 34	Tampa Bay	<u>Rec</u> 18	Kansas City
175	Seattle	32	New Orleans	17	Jacksonville
173	San Francisco	28	Cincinnati	17	NY Jets
65	Carolina	27	Chicago	17	New England
57	Detroit	23	Houston	16	Green Bay
55	Minnesota	22	Miami	16	Baltimoré
52	Washington	22	Pittsburgh	14	L.A. Chargers
49	NY Giants	21	Indianapolis	12	Cleveland
47	Philadelphia	20	Buffalo .	8	Oakland
44	Atlanta [']	19	Tennessee		
38	Dallas	18	Denver		

SITTING AT #2 IN RECEIVING YARDS

Fitzgerald moved into second place on the NFL's all-time receiving yardage list in Week 10 of the 2018 season at Kansas City. In that contest, Fitzgerald passed Hall of Fame WR Terrell Owens (15,934) to move into second. Through 242 career games, Fitzgerald has accumulated 16,726 career receiving vards.

NFL All-Time Receiving Yardage Leaders

Rnk	Yards	Player	Years
1	22,895	Jerry Rice+	1985-2004
2	16,726	Larry Fitzgerald	2004-
3	15,934	Terrell Owens+	1996-2010
4	15,292	Randy Moss+	1998-2012
5	15,208	Isaac Bruce	1994-2009
+На	22,895 16,726 15,934 15,292 15,208	Inductee	

HOW THEY GOT WHERE THEY ARE

Below is a breakdown of Fitzgerald's career receiving yards by quarterback, compared to the career total of Rice.



Jerry Rice			Larry Fitzgerald		
Receiving Yds By QB (23)		Receiv	ing Yds By QB (21)		
Yds	Quarterback	<u>Yds</u>	Quarterback		
8,763	Steve Young	4,583	Kurt Warner		
6,121	Joe Montana	4,033			
2,721	Rich Gannon	1,255			
1,428	Jeff Garcia	1,207	Josh McCown		
916	Elvis Grbac	1,017	Kevin Kolb		
727	Jeff Kemp	967	Matt Leinart		
648	Steve Bono	726	Drew Stanton		
352	Rick Mirer	629	Derek Anderson		
276	Matt Hasselbeck	567	Josh Rosen		
110	Steve Stenstrom	447	Kyler Murray		
106	Matt Cavanaugh	305	Blaine Gabbert		
94	Marques Tuiasosopo	218	Ryan Lindley		
93	Mike Moroski	141	Max Hall		
87	Ty Detmer	129	Shaun King		
86	Trent Dilfer	113	Sam Bradford		
62	Tee Martin	97	John Navarre		
52	Jeff Brohm	91	Rich Bartel		
50	Harry Sydney	81	Tim Rattay		
41	John Taylor	63	Brian Hoyer		
36	Kerry Collins	54	Mike Glennon		
28	Cary Conklin	3	Brian St. Pierre		
26	Rob Johnson				
24	Terry Kirby				

ALONE AT #6 WITH 118 TD CATCHES

Fitzgerald's first quarter TD reception against the Panthers in Week 3 was his 118th career TD catch. He sits alone in sixth place on the NFL's all-time list for career TD receptions. His 118 career TD catches are 45 more than any other active player (Packers TE Jimmy Graham ranks

2 nd with 73).					
NFL C	areer Leaders—Touchdown Recept	ions			
Rnk	Player (Years)	TDs			
1	WR Jerry Rice (1985-04)+	197			
2	WR Randy Moss (1998-12)+	156			
3	WR Terrell Owens (1996-10)+	153			
4	WR Cris Carter (1987-02)+ '	130			
5	WR Marvin Harrison (1996-08)+	128			
6	WR Larry Fitzgerald (2004-)*	118			
7	TE Antonio Gates (2003-18)	116			
8	TE Tony Gonzalez (1997-14)+	111			
9t	WR Stéve Largent (1976-89)+	100			
9t	WR Tim Brown (1988-04)+	100			
+Hall	of Fame Inductee *Active Player				



Only Hall of Fame WRs Jerry Rice (176 with San Francisco) and Marvin Harrison (128 with Indianapolis) had more career receiving TDs with a single team than Fitzgerald has with Arizona (118).

NFL Leaders - TDs with Single Team (All-Time)					
Rnk	Player	Team	<u>ŤDs</u> 187	Туре	
1	WR Jerry Rice+	49ers	187	176 Rec; 10 Rush, 1 FR	
2	RB Emmitt Smith+	Cowboys	164	153 Rush; 11 Rec	
3	RB LaDainian Tomlinson+	Chargers	153	138 Rush; 15 Rec	
4	WR Marvin Harrison+	Colts	128	128 Rec	
5	RB Jim Brown+	Browns	126	106 Rush; 20 Rec	
6	RB Walter Payton+	Bears	125	110 Rush, 15 Rec	
6 7	WR Larry Fitzgerald*	Cardinals	118	118 Rec	
8	TE Antonio Gates	Chargers	116	116 Rec	
9	HB Lenny Moore+	Colts	113	63 Rush; 48 Rec; 2 Ret	
10	RB Shaun Alexander	Seahawks	112	100 Rush; 12 Rec	
+Hall	+Hall of Fame Inductee *Active Player				

FAR AND AWAY, FITZ IS ON TOP

Fitzgerald has not only surpassed virtually every single franchise réceiving record - hé has made them nearly untouchable.

Fitzgerald broke the franchise record for receptions in 2010 and since then has more than doubled the previous record. He has over 700 more than any other player in team history.



Franchise Record—Career Receptions

<u>Rnk</u>	Player (Years)	Rec	<u>Difference</u>	
1	Larry Fitzgerald (2004-)	1,341	-	
2	Anguan Boldin (2003-09)	586	-757	
3	Larry Centers (1990-98)	535	-806	
4	Roy Green (1979-90)	522	-819	
5	Frank Sanders (1995-02)	493	-848	
Established record in Week 14 of 2010 season				

Fitzgerald's 16,726 career receiving yards eclipse the second-highest total in franchise history by over 8,000 yards.

Franchise Record—Career Receiving Yards

Rnk	Player (Years)	<u>Yds</u>	Difference		
1	Larry Fitzgerald (2004-)	16,726	-		
2	Roy Green (1979-90)	8,497	-8,229		
3	Jackie Smith (1963-77)	7,918	-8,808		
4	Anquan Boldin (2003-09)	7,520	-9,206		
5	Pat Tilley (1976-86)	7,005	-9,721		
Estab	Established record in Week 4 of 2011 season				

Fitzgerald has 52 more TD catches than any other player in franchise history.

Franchise Record—Touchdown Receptions

ice				
5 Anquan Boldin (2003-09) 44 -74 Established record in Week 3 of 2011 season				

<u>Fitzgerald would hold the franchise record for receptions with all 31 other NFL</u> franchises. He would hold the record for receiving yards with 30 of the 31 other teams. The lone exception would be Jerry Rice (19,247) in San Francisco.

THRILLING THE HOME FANS

Fitzgerald has been thrilling fans at State Farm Stadium since the venue opened in 2006. He has played 106 career regular season games in 13-plus seasons at State Farm Stadium.

In those contests, he has totaled 622 receptions. In NFL history, only WR Jerry Rice had more receptions in a single stadium. Fitzgerald needs 25 receptions



over the final four homes games in 2019 to pass Rice for the most catches in a single venue.

NFL History - Receptions By Stadium

Rnk	Player (Team)	Ŕec	Stadium	To Pass
1	Jerry Rice (SF)	646	Candlestick Park	25
2 3	Larry Fitzgerald (AZ)		State Farm Stadium	-
3	Andre Johnson (Hou)	560	NRG Stadium	-
4	Cris Carter (Min)	531	Mall of America	-
5	Marvin Harrison (Ind)	515	RCA Dome	-

Fitzgerald's 7,703 career receiving yards at State Farm Stadium rank third in NFL history for a single venue.

NFL History - Receiving Yards By Stadium

Rnk	Player (Team)	Yds		Stadium	To Pass
1	Jerry Rice (SF)	9,403	119	Candlestick Park	1,701
2	Andre Johnson (Hou)	7,776	88	NRG Stadium	74
3	Larry Fitzgerald (AZ)	7,703	106	State Farm Stadium	-
4	Marvin Harrison (Ind)	7,189	87	RCA Dome	-
5	Steve Largent (Sea)	6,822	101	Kingdome	-

Fitzgerald has 55 career TD catches at State Farm Stadium. Only four players in NFL history have more TD catches in a single stadium.

NEL History - TD Recentions By Stadium

INI ET IISTOTY — TO NECEPTIONS BY STAUTUM					
Rnk	Player (Team)	TDs	Stadium		
1	Jerry Rice (SF)	91	Candlestick Park		
2	Antonio Gates (LAC)	67	Qualcomm Stadium		
3	Marvin Harrison (Ind)	65	RCA Dome		
4	Cris Carter (Min) `	60	Mall of America		
5	Larry Fitzgerald (AZ)	55	State Farm Stadium		

Fitzgerald (106) has played in more regular season games at State Farm Stadium than any other player in franchise history.

A RECORD 242 GAMES FOR FITZ

Selected by the Cardinals #3 overall in the 2004 NFL Draft, Fitzgerald is now in his 16th season with Arizona in 2019.

In Arizona's 2019 season-opener against the Lions, Fitzgerald appeared in his 235th career game, establishing a new franchise record for career games played. He played in career game #242 last week in New Orleans.

<u>Fitzgerald surpassed the previous record for games</u> played held by former K Jim Bakken (234).

Franchise Record - Career Games Played

<u>Rnk</u>	<u>Player (Years)</u>	<u>Games</u>
1	WR Larry Fitzgerald (2004-)	242
2	K Jim Bakken (1962-78)	234
3	QB Jim Hart (1966-83)	199
4	TE Jackie Smith (1963-77)	198
5	CB Roger Wehrli (1969-82)	193



FITZGERALD'S ACTIVE STARTS STREAK THE LONGEST AMONG WRS

Last week against the Saints, Fitzgerald made his 76th consecutive start in a streak that dates back to 2014. His 76 consecutive starts represent the longest streak among active NFL receivers and the 9th-longest streak among all active offensive players in the league.

NFL Leaders – Consecutive Starts Offensive Players (Active)

INIF	Leauers — Consecutive Starts	OHEHSI
Rnk	Player (Team)	Starts
1	QB Philip Rivers (LAC)	216
2	QB Matthew Stafford (Det)	135
3t	QB Russell Wilson (Sea)	120
3t	T Mitchell Schwartz (KC)	120
3t 3t 5	C Ben Jones (Ten) `´	88
6 7	T Jake Matthews (Atl)	86
7	C Jason Kelce (Phi)	81
8	G Kevin Zeitler (NYG)	80
9	WR Larry Fitzgerald (AZ)	76
10	TE Kyle Rudolph (Min)	73

235 STRAIGHT WITH A CATCH

Last week in New Orleans, Fitzgerald extended his streak to 235 consecutive games with a reception. That represents the second-longest streak in NFL history behind only Jerry Rice (274 straight).

Fitzgerald's streak of 235 consecutive games with a catch is the longest in NFL history with a single team.

NFL Record - Consecutive Games with a Reception

<u>Rnk</u>	Player (Years)	<u>Games</u>	<u>Duration</u>
1	Jerry Rice (1985-2004)	274	18 years, 8 months, 15 days
2	Larry Fitzgerald (2004-)	235	14 years, 11 months, 20 days
3	Tony Gonzalez (2000-2013)	211	13 years, 26 days
4	Marvin Harrison (1996-2008)	190	12 years, 3 months, 28 days
5	Hines Ward (1998-2010)	186	12 years

A Look at Fitzgerald's Reception Streak

-Fitzgerald has at least one catch in 241 of 242 career games played. His streak began in Week 9 of his rookie season in 2004 at Miami. That is seven weeks after Rice's 274-game streak – the longest in NFL history – ended.

--Fitzgerald has at least one reception in all 42 different stadiums he has played in during his NFL career.

100 TIMES 49

There are only eight players in NFL history that have more career 100-yard receiving performances during the regular season than Fitzgerald (49). The only active player on that list is Atlanta's Julio Jones (53).

NFL History - Games w/ 100+ Receiving Yards

ALFL	iistory – Garries W/ 100+ necen	mig id
<u>Rnk</u>	Player (Years)	<u>Gms</u>
1	Jerry Rice (1985-04)+	76
2	Randy Moss (1998-12)+	64
3	Marvin Harrison (1996-08)+	59
1	Julio Jones (2011-)#	53
5t	Andre Johnson (2003-2016)	51
5t	Terrell Owens (1996-10)+	51
7t	Steve Smith (2001-16)	50
7t	Don Maynard (1958-73)+	50
9	Larry Fitzgerald (2004-)#	49
10t	Michael Irvin (1998-99)+	47
10t	Torry Holt (1999-09)	47
+Hall	of Fame Inductee #Active Player	



Fitzgerald's 49 games with 100+ receiving yards are a franchise record. In fact, he has as many 100-yard receiving games as the next two players on the list combined (Anguan Boldin - 27; Jackie Smith - 22).

BREAKDOWN OF FITZGERALD'S 118 CAREER TOUCHDOWNS

CAREER TOUCHDOWN SPLITS

TDs Copponent L.A./StL Rams L.	TĎs 39 28 12 7 6 5 4 3 2 1 1 1 1	Jarterback (16) Quarterback Kurt Warner Carson Palmer Josh McCown John Skelton Josh Rosen Kevin Kolb Matt Leinart Derek Anderson Drew Stanton Kyler Murray Blaine Gabbert Max Hall Richard Bartel John Navarre Shaun King Brian St. Pierre Jarter Quarter 2 nd 4 th 3 rd 1 st OT	TDs 55 7 7 6 6 5 5 3 2 2 2 2 2 1 1 1 1 1 1 1 1 1 1 1 1 1 1	Stadium (27) Stadium State Farm Stadium State Farm Stadium* Sun Devil Stadium* Edward Jones Dome* Candlestick Park* CenturyLink Field Soldier Field Lincoln Financial Field Ford Field Levi's Stadium NRG Stadium Paul Brown Stadium TIAA Bank Field Arrowhead Stadium Bank of America Stadium Estadio Azteca (Mexico City) FirstEnergy Stadium Giants Stadium* Gillette Stadium Hard Rock Stadium Lambeau Field Los Angeles Memorial Coliseum Mercedes-Benz Superdome RCA Dome* Raymond James Stadium Dignity Health Sports Park Qualcomm Stadium* dium no longer an NFL venue
--	----------------------------------	---	--	---

19 GAMES WITH MORE THAN ONE

Fitzgerald finished the Cardinals Week 11 matchup vs. Oakland last season with two receptions, both of which went for TDs.

It marked Fitzgerald's 19th outing with multiple TD catches. That represents the highest total among all active players in the NFL.

NFL Leaders - Games with 2+ TD Catches (Active)

<u>Rnk</u>	Player (Team)	<u>Gan</u>
1	Larry Fitzgerald (AZ)	19
2	Jimmy Graham (GB)	15
3t	Odell Beckham (Cle)	11
3t	Demaryius Thomas (NYJ)	11
3t	Julio Jones (Atl)	11



GIVING DIVISION OPPONENTS FITZ

Only two players in NFL history (Jerry Rice and Bob Hayes) have more career receiving TDs vs. a single opponent than Fitzgerald has against both the Rams (18) and 49ers (18).

NFL History - TD Receptions vs. Single Opponent

Rnk	<u>Player</u>	TDs	Opponent	Gms			
1	Jerry Rice	25	Falcons	30			
2	Jerry Rice	20	Rams	32			
3	Bob Hayes	19	Giants	16			
4t	Larry Fitzgerald	18	Rams	30			
4t	Larry Fitzgerald	18	49ers	30			
4t	Don Hutson	18	Rams	18			

10 MORE IN THE POSTSEASON

In addition to his 118 career TD catches in the regular season, **Fitzgerald** has 10 TD catches in nine career postseason games.

Fitzgerald is one of just eight players in NFL history with 10+ TD receptions in the postseason. Of those eight, only Fitzgerald (9) has played in fewer than 15 career playoff games. Only Hall of Fame WRs Jerry Rice (22 in 29 games) and John Stallworth (12 in 17 games) and Patriots TE Rob Gronkowski (12 in 16 games) have more TD receptions in the postseason.

Career TD Receptions In The Postseason - NFL History

<u>Knk</u>	Player	IDS	Gm
1	Jerry Rice	22	29
2t	John Stallworth	12	17
2t	Rob Gronkowski	12	16
4t	Larry Fitzgerald	10	9
4t	Fred Biletnikoff	10	18
4t	Antonio Freeman	10	16
4t	Randy Moss	10	15
4t	Hines Ward	10	18

A chr	onological loc	ok at every one	of F	itzgerald's 118 TD re
#T234567891111111111111222222233333333333344444444	Date 10/10/2004	Opp @ SF SEA	Yds 24 25 21 8 4 29 29	Quarterback Josh McCown
2	10/24/2004 11/7/2004	© ŠEA @ MIA	25 2	Josh McCown Josh McCown Josh McCown Josh McCown Josh McCown Josh McCown Josh McCown Josh McCown
4 5	11/21/2004 12/19/2004	@ MIA @ CAR STL STL @ SEA @ SEA	21 8	Shaun King Josh McCown
6 7	12/19/2004 12/26/2004	ŠŤĹ @ SEA	4 29	Josh McCown Josh McCown
8	12/26/2004 9/11/2005	@ SEA @ NYG	<u>29</u>	
10 11	10/2/2005	@ NYG SF CAR TEN @ DET @ STL	17 26	Josh McCown Josh McCown Josh McCown Kurt Warner Kurt Warner
12	10/23/2005	TEN Ø DET	34	Josh McCown
14 15	11/20/2005	@ DET @ STL JAX	7	Kurt Warner Kurt Warner
16 17	12/18/2005	@ HOU PHI	12	John Navarre
18 19	1/1/2006	@ ind STL	17 26 34 87 5 12 25 12 5	Josh McCown Josh McCown Kurt Warner
20 21	10/8/2006	KAN	5	Matt Leinart Matt Leinart
22	12/10/2006	SEΔ	11 5 6 9	Matt Leinart
24	12/31/2006	(a) S I I	<u>ğ</u>	Kurt Warner Kurt Warner
26 27	11/11/2007	DET	7 1 20 5 28 48 11 18 21 6	Kurt Warner Kurt Warner
28	11/18/2007	@ CIN SF SF @ SEA	5	Kurt Warner
30	11/25/2007	SF @ SFA	48	Kurt Warner Kurt Warner Kurt Warner Kurt Warner
32	12/16/2007	@ SEA @ NO STL	18	Kurt Warner Kurt Warner
34	12/30/2007	STL	6	Kurt Warner Kurt Warner
36 36	9/21/2008	@ SF @ WAS BUF	62	Kurt Warner Kurt Warner Kurt Warner
38	10/5/2008	DITE	62 2 2 5 1	Kurt Warner Kurt Warner Kurt Warner
40 41	11/10/2008	SF @ DUI	5	Kurt Warner
42	11/27/2008	DAL SF @ PHI @ PHI STL	7	Kurt Warner Kurt Warner Kurt Warner
44	12/21/2008		78	Matt Leinart Kurt Warner
46	12/28/2008	SEA SEA SFO	7 12 78 5 38 5 22 9 26 11 17 18 11	Kurt Warner Kurt Warner
48	9/20/2009	@ JAX	22	Kurt Warner
50	10/11/2009	HOU	26	Kurt Warner Kurt Warner
52	11/8/2009	@ SEA @ CHI	11	Kurt Warner Kurt Warner
54 54	11/15/2009	@ JAX HOU HOU @ SEA @ CHI SEA @ STL	18	Kurt Warner Kurt Warner
55 56	12/6/2009	IVIIN	34	Kurt Warner Kurt Warner
57 58	12/27/2009	@ DET STL	10	Kurt Warner Kurt Warner
47 449 4555 5555 5555 556666 667 772	10/10/2004 10/24/2004 11/24/2004 11/21/2004 11/21/2004 11/21/2004 12/19/2004 12/19/2004 12/19/2005 10/2/2005 10/2/2005 10/2/2005 11/20/2006 12/24/2006 12/24/2006 12/24/2006 12/24/2006 12/24/2006 12/24/2006 12/24/2006 12/24/2006 12/24/2006 11/21/2007 11/25/2007 11/25/2007 11/25/2007 11/25/2008 10/5/2008 11/27/2008 11/27/2008 11/27/2008 11/27/2008 11/27/2008 11/27/2008 11/27/2008 11/27/2008 11/27/2009 11	@ STL	34 10 321 835 31 173 130 7236	Kurt Warner Kurt Warner Kurt Warner Brian St. Pierre Derek Anderson Derek Anderson Max Hall Derek Anderson
62	10/31/2010	OAK TB TB @ KC @ SF	3	Max Hall
64 65	11/21/2010	@ KC	3	Derek Anderson Derek Anderson
66 67	9/18/2011		73	Kevin Kolb
68 68	11/6/2011	STL	13	John Skelton
70 70	11/13/2011	@ PHI @ SF @ SF	7	John Skelton
72	12/11/2011	SE.	46	John Skelton
74 74		@ CIN PHI MIA BUF @ GB @ STL @ STL @ SF ATL	37	Derek Anderson Derek Anderson John Skelton Kevin Kolb Kevin Kolb John Skelton John Skelton John Skelton Richard Bartel John Skelton Kevin Kolb Kevin Kolb Kevin Kolb Kevin Kolb Kevin Kolb Kevin Kolb Carson Palmer Carson Palmer Carson Palmer
75 76	10/14/2012	BUF	37 39 31 4 24 13 75 10 14 4 26 43 7	Kevin Kolb
// 78	9/8/2013	@ <u>GB</u> @ STL @ STI	4	Carson Palmer
80 81	9/29/2013	@ STL @ STL @ TB @ SF	13	Carson Palmer Carson Palmer
82	10/27/2013	ATL @ JAX	10	Carson Palmer Carson Palmer
84	11/24/2013	IND	4	Carson Palmer
86 87	12/1/2013	@ JAX IND IND @ PHI STL	43	Carson Palmer Carson Palmer Carson Palmer
88	10/12/2014	WAS	24	Çarson Paimer
90	9/20/2015	WAS PHI Q CHI Q CHI SF CLE GB SEA	8	Carson Palmer Carson Palmer Carson Palmer
92	9/20/2015	@ CHI @ CHI @ CHI	9	Carson Palmer
94	9/27/2015	SF ODET	8	Carson Palmer Carson Palmer
96	11/1/2015	@ DET @ CLE	6	Carson Palmer Carson Palmer
98	1/3/2016	SEA NIE	<u>1</u> 7	Carson Palmer
100	9/11/2016	NE NE TB SF @ SF	1	Carson Palmer
102	10/6/2016	@ SF	21	Drew Stanton
104	1/1/2017	@ SF @ SF @ LA	24 80 8 28 9 4 8 26 3 17 3 1 4 21 29 11 15 11 11 11 11 11 11 11 11 11 11 11	Carson Palmer
105	10/1/2017 10/1/2017	DAL SF TB @ Hou LAR NYG	19	Carson Palmer
108	11/19/17	@ Hou	20	Blaine Gabbert
1109	12/24/17	NYG	13	Drew Stanton
112	10/28/18	DEN	13 18 5 25 15	Josh Rosen
114	11/18/18	Öak Oak @ LAC @ Sea	2 2 2	Josh Rosen Josh Rosen
73 77 77 77 77 77 77 77 77 77 77 77 77 7	9/30/2012 9/30/2012 9/30/2012 11/4/2012 11/4/2013 9/8/2013 9/8/2013 9/29/2013 10/13/2013 10/13/2013 10/13/2013 11/12/2013 11/12/2013 11/12/2013 11/12/2013 11/12/2013 11/12/2013 10/12/2014 10/26/2014 10/26/2015 9/20/2015 9/20/2015 9/20/2015 9/20/2015 9/20/2015 9/20/2015 9/20/2015 10/11/2016 9/11/2016 9/11/2016 9/11/2016 9/11/2016 9/11/2017 10/15/18 10/15/18 10	@ LAC @ Sea	25 15	Josh Rosen Kyler Murray
118	9/22/19	Det Car	3	Carson Palmer Drew Stanton Carson Palmer Carson Palmer Carson Palmer Carson Palmer Carson Palmer Carson Palmer Blaine Gabbert Blaine Gabbert Drew Stanton Josh Rosen Kyler Murray
			_	

#11 HAS HALL OF FAME CREDENTIALS

Below is a look at the career of Larry Fitzgerald through his first 242 career games compared to the 27 modern era WRs currently in the HOF and where they stood at that point in their career.

At this point in his career, Fitzgerald has more receptions (1,341) than all of the receivers enshrined in Canton had through 242 games. Fitzgerald also has more receiving yards (16,726) than all HOF receivers except Jerry Rice (22,895).

Fitzgerald Vs. Modern Era WRs in the Hall of Fame (242 Games) 100-								100-
Player, HOF Year	<u>Years</u>	<u>G</u>	Rec	<u>Yds</u>	Avg.	Y/G	<u>TD</u>	Yd G
Larry Fitzgerald	2004-	242	1,341	16,726	12.4	69.1	118	49
Jerry Rice, '10	1985-04	242	1,302	19,483	15.0	80.5	176	65
Marvin Harrison, '16	1996-08	190	1,102	14,580	13.2	76.7	128	59
Cris Carter, '13	1987-02	234	1,101	13,899	12.6	59.4	130	41
Terrell Owens, '18	1996-2010	219	1,078	15,934	14.8	72.8	153	51
Tim Brown, '15	1988-04	242	1,081	14,806	13.7	61.2	99	43
Randy Moss, '18	1998-2012	218	982	15,292	15.6	70.1	156	64
Andre Reed, '14	1985-00	234	951	13,198	13.9	56.4	87	36
Art Monk, '08	1980-95	224	940	12,721	13.5	56.8	68	33
Steve Largent, '95	1976-89	200	819	13,089	16.0	65.4	100	40
James Lofton, '03	1978-93	233	764	14,004	18.3	60.1	75	43
Michael Irvin, '07	1988-99	159	750	11,904	15.9	74.9	65	47
Charlie Joiner, '96	1969-86	239	750	12,146	16.2	50.8	65	28
Charley Taylor, 84	1964-77	165	649	9,110	14.0	55.2	79	21
Don Maynard, '87	1958, 60-73	186	633	11,834	18.7	63.6	88	50
Raymond Berry, '73	1955-67	154	631	9,275	14.7	60.2	68	23
Fred Biletnikoff, '88	1965-78	190	589	8,974	15.2	47.2	76	21
Lance Alworth, '78	1962-72	136	542	10,266	18.9	75.5	85	41
John Stallworth, '02	1974-87	165	537	8,723	16.2	52.9	63	25
Bobby Mitchell, '83	1958-68	148	521	7,954	15.3	53.7	65	25
Tommy McDonald, '98	1957-68	152	495	8,410	17.0	55.3	84	24
Paul Warfield, '83	1964-77	157	427	8,565	20.1	54.6	85	22
Tom Fears, '70	1948-56	87	400	5,397	13.5	62.0	38	15
Elroy "Crazy Legs" Hirsch, '68	1946-57	127	387	7,029	18.2	55.3	60	-
Dante Lavelli, '75	1946-56	123	386	6,488	16.8	52.7	62	-
Pete Pihos, '70	1947-55	107	373	5,619	15.1	52.5	61	14
Bob Hayes, '09	1965-75	132	371	7,414	20.0	56.2	71	23
Lynn Swann, '01	1974-82	116	336	5,462	16.3	47.1	51	11



In fact, Fitzgerald's career numbers already surpass all but one receiver currently in the HOF (Rice). He has more career receptions than 26 of the 27 receivers in the HOF: Swann (336), Hayes (371), Pihos (373), Lavelli (386), Hirsch (387), Fears (400), Warfield (427), McDonald (495), Mitchell (521), Stallworth (537), Alworth (542), Biletnikoff (589), Berry (631), Maynard (633), Taylor (649), Irvin (750), Joiner (750), Lofton (764), Largent (819), Monk (940), Reed (951), Moss (982), Owens (1,078), Brown (1,094), Carter (1,101) and Harrison (1,102).

He has more career receiving yards than 26 of the 27 receivers in the HOF: Fears (5,397), Swann (5,462), Pihos (5,619), Lavelli (6,488), Hirsch (7,029), Hayes (7,414), Mitchell (7,954), McDonald (8,410), Warfield (8,565), Stallworth (8,723), Biletnikoff (8,974), Taylor (9,110), Berry (9,275), Alworth (10,266), Maynard (11,834), Irvin (11,904), Joiner (12,146), Monk (12,721), Largent (13,089), Reed (13,198), Carter (13,899), Lofton (14,004), Brown (14,934), Harrison (14,580), Moss (15,292) and Owens (15,934).

A Career Full of Accomplishments:

- Franchise career leader in receptions (1,341), receiving yards (16,726), receiving TDs (118), total TDs (118) and 100-yard receiving games (49). His nine 1,000-yard seasons are also a franchise record.
- •Led the NFL with 107 receptions in 2016, marking the second time in his career (103 in 2005; tied with Steve Smith) he had done so. He became the first player in NFL history to lead the NFL in receptions at least 11 years apart. Prior to Fitzgerald, the longest span between leading the league in receptions was six by Jerry Rice (1990, 1996).
- •Fitzgerald (11) joins Hall of Famer Jerry Rice (13) as the only wide receivers in NFL history to be named to the Pro Bowl at least 11 times.
- •Fitzgerald had more receptions in his first 200 career games (1,116) than any player in NFL history.
- •One of just seven players in NFL history to record at least 1,400 receiving yards in a season four times in their career: Jerry Rice (6), Julio Jones (5), Randy Moss (4), Marvin Harrison (4), Antonio Brown (4) and Andre Johnson (4).
- •At 28 years, 74 days old, he became the third-youngest player in NFL history to reach 70 career receiving TDs behind only Randy Moss (26 years, 269 days old) and Hall of Famer Jerry Rice (28 years, one day old).
- •At 32 years, 97 days old, he became the youngest player in NFL history to reach 1,000 career receptions.
- •At 31 years, 102 days old, he became the youngest player in NFL history to reach 900 career receptions.
- •At 30 years, 57 days old, he became the youngest player in NFL history to reach 800 career receptions.
- •At 30 years, 85 days old, he became the youngest player in NFL history to reach 11,000 receiving yards.
- •In 2010, he became the first player in NFL history to record 90+ receptions five times in their first seven seasons.
- •During the 2008 postseason, he broke virtually every major playoff receiving record, establishing new single-season marks for receptions (30), receiving yards (546) and TDs (7). His four 100-yard receiving games in the postseason established a new NFL record for consecutive games with 100 yards receiving.
- •His 10 TD receptions in nine career postseason games are an NFL record for a player in their first nine career playoff contests.
- •With a then franchise-record 103 receptions during the 2005 season, he became the youngest player in NFL history to record a 100-catch campaign when he reached the mark at 22 years, 123 days old.
- •Led the NFL in receiving TDs in both the 2008 (12) and 2009 (13) seasons. In addition to his 10 receiving TDs in 2007, he became the first player in franchise history to record at least 10 TDs in three consecutive seasons.
- •At 29 years, 44 days old, joined Randy Moss (28 years, 314 days) as the only players in NFL history to reach 10,000 career receiving yards before the age of 30.
- One of just five players in NFL history to record 15,000+ receiving yards and 100+ TD receptions in their career.

21 HAS 24 INTERCEPTIONS

The Cardinals selected CB Patrick Peterson with the fifth pick in the 2011 NFL Draft, and in his first eight seasons, he earned eight Pro Bowl selections and was named first-team All-Pro three times. Considered one of the game's best shutdown corners, he has proven to be one of the most unique talents in NFL history.

Since his rookie season in 2011, only three players have more INTs than Peterson.

NFL Leaders – Interceptions (2011-19)							
Rnk	Player (Team)	INTs					
1	Richard Sherman (Sea/SF)	35					
2	Reggie Nelson (Cin/Oak)	29					
3	Marcus Peters (KC/LAR)	25					
4t	Patrick Peterson (AZ)	24					
4t	Earl Thomas (Sea/Bal)	24					



Only six players in franchise history, including

four Pro Football Hall of Fame inductees, have more INTs than Peterson.

Franchise Leaders – Interceptions (All-Time)						
Rnk	Player (Years)	INTs				
1	Larry Wilson (1960-72)+	52				
2	Aeneas Williams (1991-2000)+	46				
3	Roger Wehrli (1969-82)+	40				
4	Night Train Lane (1954-59)+	30				
5 6	Pat Fischer (1961-67)	29				
6	Adrian Wilson (2001-12)	27				
7t	Patrick Peterson (2011-)	24				
7t	Kwamie Lassiter (1995-2002)	24				
9	Norm Thompson (1971-76)	22				
10t	Jerry Davis (1948-51)	21				
10t	Ray Ramsey (1950-53)	21				
	of Fame Inductee					
	•					

PETERSON STOOD OUT IN 2018

Last season, Cardinals All-Pro CB Patrick Peterson not only maintained his status among the NFL's most elite pass defenders - he posted one of the best years of his career.

Peterson ranked near the top in several key coverage categories among NFL CBs with at least 700 snaps in 2018, according to ProFootballFocus.com.

Breakdown of Peterson's 2018 Season

Category	Stat	Rnk
Total Snaps	1,107	2
Targets	52	4t
Receptions	30	6t
Receiving Yards	364	4
Yards Allowed per Snap	0.63	1
Snaps per Reception	19.2	2
Snaps per Target	11.1	3
Source: ProFootballFocus com: CRs	with at leas	st 700 sr

In 1,107 plays last season, Peterson was targeted 52 times and allowed just 30 receptions for 364 yards and three TDs. His 30 receptions allowed ranked first among NFL CBs who played at least 80% of defense snaps, according to *PFF*.

Receptions Allowed - NFL CBs (2018)

Player	Team	Ťgt	Rec	Yds	TD	INT
Patrick Peterson	AZ	52	30	364	3	2
Tre'Davious White	Buf	52	30	357	2	2
Tramon Williams	GB	51	32	387	8	0
Casey Hayward Jr.	LAC	56	32	488	3	0
Minkah Fitzpatrick	Mia	62	35	416	1	2
	Patrick Peterson Tre'Davious White Tramon Williams Casey Hayward Jr.	Patrick Peterson Tre'Davious White Tramon Williams Casey Hayward Jr. LAC	Patrick Peterson AZ 52 Tre'Davious White Buf 52 Tramon Williams GB 51 Casey Hayward Jr. LAC 56	Patrick Peterson AZ 52 30 Tre'Davious White Buf 52 30 Tramon Williams GB 51 32 Casey Hayward Jr. LAC 56 32	Patrick Peterson AZ 52 30 364 Tre'Davious White Buf 52 30 357 Tramon Williams GB 51 32 387 Casey Hayward Jr. LAC 56 32 488	Patrick Peterson AZ 52 30 364 3 Tre'Davious White Tramon Williams Buf GB 52 30 357 2 Tramon Williams Casey Hayward Jr. GB 51 32 387 8 Casey Hayward Jr. LAC 56 32 488 3

Source: ProFootballFocus.com; CBs who played at least 80% of defensive snaps

Peterson allowed just 194 yards and two TDs on 10 receptions to the seven receivers he "shadowed" 2018 – Vikings WR Stefon Diggs, 49ers WR Marquise Goodwin, Chiefs WR Tyreek Hill, Lions WR Kenny Golladay, Falcons WR Julio Jones and Rams WR Brandin Cooks, according to PFF.

Receivers "Shadowed" By Peterson in 2018

Wk	Receiver	Opp	Tar	Rec	Yds	TD	
6	Stefon Diggs	Min	2	2	26	0	
8	Marquise Goodwin	SF	3	1	55	1	
10	Tyreek Hill	KC	3	2	42	0	
13	Davante Adams	GB	4	1	8	0	
14	Kenny Golladay	Det	0	0	0	0	
15	Julio Jones	Atl	4	3	45	1	
16	Brandin Cooks	LAR	1	1	18	0	
Tota			17	10	194	2	

Source: ProFootballFocus.com

Peterson's performance in 2018 earned him the second highest coverage grade (83.7) of his career by *ProFootballFocus.com*. He faced the fewest targets of any season in his eight-year career, while allowing the second-fewest receptions, the fewest receiving yards and he fewest TD catches.

THE LEAGUE'S LEADING SCORER

K Zane Gonzalez was perfect on three FG attempts against the Saints last week. He has now made 11 straight FG attempts in the last four games (since Week 5 at Cincinnati).

After scoring nine points in New Orleans, Gonzalez leads in the NFL with 76 points

NFL Scoring Leaders (2019)						
<u>Rnk</u>	Player (Team)	<u>Points</u>				
1	K Zane Gonzalez (AZ)	76				
2	K Josh Lambo (Jax)	75				
3	K Greg Zuerlein (LAR)	70				
4	K Justin Tucker (Bal)	68				
5	K Wil Lutz (NO)	67				

Gonzalez's 76 points in 2019 represent the third-best total in franchise history through the first eight games of a season.

Franchise Record - Points Through 1st Eight Games

	i layer (rear)	1 011
1	K Jim Bakken (1967)	90
2	K Neil Rackers (2005)	86
3	K Zane Gonzalez (2019)	76
4	MacArthur Lane (1970)	72
5	Chandler Catanzaro (2015)	69

Through the first eight weeks of the 2019 season, Gonzalez is tied for the NFL lead with 21 made FGs. The Cardinals had 12 total FGs in all of 2018.

NFL Leaders – Made FGs (2019)

Rnk Player (Year)

<u>Rnk</u>	Player (Team)	FGs
1t	Zane Gonzalez (AZ)	21
1t	Josh Lambo (Jax)	21
3t	Justin Tucker (Bal)	16
3t	Wil Lutz (NO)	16
3t	Greg Zuerlein (LAR)	16

DEFENSIVE DRAFT PICKS START FOR THE CARDS









Four rookie draft picks - DL Zach Allen (one game), CB Byron Murphy Jr. (eight), S Deionte Thompson (two) and S Jalen Thompson (three) – have àll started for the Cardinals on defense this season.

B BYRON MURPHY JR.

The first pick in the second round of the 2019 NFL Draft out of Washington, Murphy started all 20 games he played during his final two seasons (2017-18) with the Huskies. He earned first-team All-America and All-Pac-12 honors with four INTs and 17 passes defensed as a senior.

This season, Murphy has 40 tackles, a tackle for loss and five passes defensed, which is tied for the lead among NFL rookies.

NFL Leaders - Passes Defensed by Rookies (2019)

Rnk	Player (Team)	PD	Draft Rd (Pk)
1t	CB Byron Murphy (AZ)	5	Second (33rd)
1t	CB Lonnie Johnson (Hou)	5	Second (54th)
3	DB Chauncey Gardner-Johnson	4	Fourth (105th)

ZACH ALLEN

Allen was drafted by the Cardinals in the third round (65th overall) out of Boston College, where he was the ACC's highest-rated edge defender last season according to *ProFootballFocus.com*. He played four seasons (2015-18) for the Eagles, appearing in 50 games and totaling 199 tackles, 40.5 tackles for loss, 18.5 sacks, 16 passes defensed, two INTs and two blocked kicks.

DEIONTE THOMPSON

Arizona's fifth-round pick (139th overall) in the 2019 NFL Draft, **Thompson** has played all eight games this season, starting against the Ravens (Week 2) and Falcons (Week 6). He played 43 games (17 starts) and had 113 tackles, 4.5 tackles for loss, three INTs and 10 passes defensed at Alabama. He was a consensus first-team All-American as a senior in 2018.

JALEN THOMPSON

Selected in the fifth round of the 2019 NFL Supplemental Draft, **Thompson** has started three games and registered a career-high eight tackles in Week 5 against the Bengals. He had 191 tackles, 11.5 tackles for loss, six INTs, 23 passes defensed, two forced fumbles and five fumble recoveries in 39 games (all starts) in three seasons (2016-18) at Washington State.

CARDS JOIN NFL TO CELEBRATE 100TH SEASON

The NFL is celebrating its 100th season in 2019. As the United States' oldest professional football franchise still in existence, the Cardinals hold a unique place in league history.

The Cardinals were founded in 1898 as the Morgan Athletic Club, predating the formation



of the NFL by over 20 years. By the time the NFL was founded in 1920 as the American Professional Football Association (APFA), the team was known as the Racine Cardinals when it became one of the 14 charter members of the upstart league after paying a \$100 franchise fee. Today, the Cardinals and Chicago Bears represent the only two charter members of the NFL still in existence.

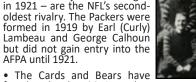
In 1932, Hall of Fame owner Charles W. Bidwill, Sr., then a vice president of the Bears, purchased the Cardinals. After divesting himself of his Bears' holdings, that began a period of family ownership that continues to this

In 2019, the Cardinals have joined the NFL in celebrating 100 years of play with a year-long series of "NFL 100" events, initiatives and programs celebrating fans, players and communities.

The historic and unprecedented celebration is a salute to the millions of fans who love the game; highlighting the unifying nature of football and its positive impact in communities; bringing together generations of past, present and future players; and looking ahead to the NFL's next 100 years.

CARDS A MEMBER OF NFL'S TWO OLDEST RIVALRIES

Having met twice during the NFL's inaugural season in 1920, the Cardinals and Bears represent the oldest rivalry in league history. The Cardinals and Packer's – who joined the league in 1921 – are the NFL's second-





1920 Racine Cardinals

- faced each other 90 times during the regular season, dating back to 1920.
- The first-ever meeting between the Cardinals and Bears then known as the Racine Cardinals and Decatur Staleys – occurred at Normal Park in Chicago on November 28th, 1920, exactly 72 days after the league was conceived as the APFA during a meeting in Canton, OH. In that game, the Cardinals defeated the Staleys 7-6 at Normal Park.
- The first meeting between the Cardinals and Packers (a 3-3 tie) occurred on November 20, 1921 at Normal Park in Chicago. The following week (November 27, 1921), the Packers and Bears met for the first time.

FRIENDSHIP OF THE HALL OF FAME OWNERS

Cardinals Hall of Fame owner Charles Bidwill and Bears Hall of Fame owner George Halas had a friendship that endured even as their team's were cross-town rivals during their shared time in Chicago.

At one point during the Great Depression, that friendship helped save Halas' ownership of the Bears.

In 1931, Halas' co-owner Edward "Dutch" Sternaman proposed being bought out of his stake in the Bears



Charles Bidwill (left) and George Halas (right)

for \$38,000, which was to be payed in installments. After suffering \$18,000 in losses during the 1932 season, Halas was \$15,000 short when the final payment was due in 1933. Defaulting on the payment meant ownership would revert to Sternaman.

"It was a case of finding \$15,000 in a hurry, or losing everything I'd worked for since moving the Staleys from Decatur to Chicago in 1921," Halas wrote in 1967 in a history of the Bears published in the Chicago Tribune. "From this desperate situation, I was rescued by the joint efforts of my mother and my good friend Charley Bidwill. Mother bought \$5,000 worth of stock from her savings. Bidwill purchased \$5,000 in stock and also arranged a bank loan for the remaining \$5,000 needed. But it was a mighty close call. As I remember, I finally got all the money together at 11:10 a.m. on the day the final note came due. Forfeit time was 12 o'clock noon."

A HISTORY OF BEING THE FIRST

In addition to being the oldest professional football team in the country, the Cardinals also have a long history of serving as a pioneer in the sport - both on and off the playing field.

DIVERSITY

1st Female Owner in NFL History: Following the 1947 death of Cardinals owner and Pro Football HOFer Charles Bidwill, his wife Violet oversaw operations of the franchise for the next 15 years. As such, she became the first female to serve as principal own-



Violet Bidwil

er in NFL history and is believed to be the first female owner in American pro sports.

1st African American Female Executive in NFL History:

Adele Harris spent 26 seasons with the franchise before retiring in 2001. She holds the distinction of being the first African American female to hold a front office position with an NFL team. Harris first worked as a secretary for the St. Louis Football Cardinals from 1971-74. She left the club to pursue a degree in business management and returned to the team in 1978 as a publicity assistant. By 1980, Harris became the team's director of community relations, and was instrumental in the team's civic efforts when it relocated to Arizona in 1988. Harris passed away in November of 2007.

1st African American to Handle Contract Negotiations for NFL Team: In 1981, the team hired attorney Bob Wallace, making him the first African American to handle contract negotiations for an NFL club.

1st African American Head Coach/General Manager Tandem: In 2004, the Cardinals hired Dennis Green as the team's head coach. Joining General Manager Rod Graves, they became the first African American general manager/ head coach pairing. Hired by Arizona in 1997 as Assistant to the President, Graves spent 16 seasons with the organization, including the last six years at the team's GM.

1st Female Coach in NFL History: In 2015, the Cardinals hired Jen Welter as a coaching intern for training camp and the preseason to work with inside linebackers, making her the first female coach of any kind in NFL history.

INTERNATIONAL PLAY

1st NFL Game Outside of North America: The most popular sport in the United States played before an international audience for the first time ever when the Cardinals and San Diego Chargers met for a preseason matchup at Korakuen Stadium in Tokyo, Japan. On August 16, 1976 the Cardinals defeated the Chargers 20-10 before an estimated crowd of 38,000.

1st NFL Game in Europe: On August 6, 1983 the Cardinals faced the Minnesota Vikings in a preseason matchup at Wembley Stadium in London. The Vikings defeated the Cardinals 28-10 in front of 32,847 fans at the landmark event.

1st NFL Regular Season Game Played Outside United States: On October 2, 2005 the Cardinals earned a 17-point come-from-behind victory over the San Francisco 49ers in a game played in front of a then-record crowd of 103,467 at Mexico City's Estadio Azteca. It was the first NFL regular season game ever played outside of the US.

FOOTBALL FIRSTS

1st Night Game in NFL History: On November 6, 1929 the Providence Steamrollers became the first team to host a game at night using floodlights in a matchup against the Cardinals. That night contest also featured the first use of a football painted white during an actual game. With fan attendance crucial to generate revenue, the game was played in



NFL's 1st Night Game - 11/6/29

the evening rather than during the workday. The minor league baseball field of Kinsley Park was adorned with floodlights and the Cards earned a 16-0 victory over the Steamrollers.

1st Out of Town Training Camp: Prior to the 1929 season, the Cardinals conducted what is believed to be the NFL's first extended out-of-town training camp when the team spent the summer at Waterworks Park in Coldwater, Michigan.

1st Indoor NFL Game: With the country struggling through the Great Depression in late 1930, the Chicago Cardinals challenged the cross-town Bears to play a game to raise money for the governor's fund for unemployment relief. To battle the freezing temperatures the teams agreed to play at Chicago Stadium, then the largest indoor arena in the world. On December 15, 1930 the Bears earned a 9-7 victory in front of 10,000 fans. Six inches of dirt were hauled in and rolled for a playing surface, forcing the teams to use a white ball to increase visibility for both the players and fans. In addition to raising thousands of dollars for charity, it was a precursor to the 1932 championship when the Bears played for the NFL title in the same venue against the Portsmouth Spartans.

1st Retractable Grass Field in NFL History: When the Cardinals opened their new stadium in 2006, the venue broke the mold in terms of design and architecture. Among its most unique features is a fully retractable grass playing surface that resides outside the stadium for 300+ days a year and rolls in when needed. The first of its kind in NFL history, the stadium's grass playing surface has consistently ranked #1 in surveys of the league's players.

ELEVATING A FRANCHISE

The 2019 season is the 13th since Michael **Bidwill** took over as team President in 2007. His leadership during that time has been instrumental in transforming the franchise both on and off the field.

Highlights of Bidwill's tenure:
• Leading the list of Bidwill's accomplishments with the Cardinals is the creation of State Farm Stadium. Since it opened in 2006, the team has sold out all 140 games (preseason and postseason included) played at the venue, which has also hosted a pair of Super Bowls.



- In addition to his role in helping Arizona land Super Bowls XLII and XLIX, he led the effort to land Super Bowl LVII (2023) in the spring of 2018. Michael was instrumental in getting the 2015 Pro Bowl moved to Arizona; played a week before Super Bowl XLIX and the 2015 Pro Bowl combined to deliver a record economic impact of \$720 million to the region.
- Of the Cardinals seven all-time postseason wins, five have come during Bidwill's 12 years as team president. Arizona has played in nine postseason contests since Bidwill took over in 2007.
- AZ has appeared in the NFC Championship Game twice during Bidwill's time as president (2008, 2015), including a victory in the 2008 conference title game that led to the team's first-ever Super Bowl appearance (Super Bowl XLIII).
- Arizona's 50 wins between 2013-17 were the most in any five-year span in franchise history.
- In January of 2016, the National Football Foundation (NFF) and College Hall of Fame inducted Bidwill and Arizona Governor Doug Ducey into the NFF Leadership Hall of Fame.
- In January of 2018, Michael was one of five owners named to the NFL's Player-Owner Committee focused on social and racial justice initiatives. In December of 2014, Commissioner Roger Goodell tapped Bidwill to chair the league's
- In January of 2019, Michael received the Paul Tagliabue Award from the Fritz Pollard Alliance for demonstrating integrity and leadership in the area of career development for minorities and advocating for diversity.

Cardinals Under Michael Bidwill (2007-Present) <u>Statistic</u> Regular Season Record Totals 100-98-2 Postseason Record Overall Record 5-4 105-102-2 Regular Season Win Pct. Regular Season Home Record 60-38-2 Postseason Home Record Overall Home Record (RS+post) 4-0 64-37-2 Regular Season Home Win Pct.
Seasons with .500 Record or Better
Seasons with 10+ Wins
Best Regular Season Record .610 13-3 Postseason Berths Division Titles Conference Championship Games Super Bowl Appearances

140 GAMES AND 140 SELLOUTS

In Week 6 the Cardinals hosted the Atlanta Falcons at State Farm Stadium.

After selling out the contest against Atlanta, the Cardinals have sold out all 140 games played at State Farm Stadium since the world-class venue opened in 2006.

There were only 12 total games that sold out in time to be televised locally in 18 years at Sun Devil Stadiúm.



Below is a look at the results at State Farm Stadium compared to 18 seasons at Sun Devil Stadium.

Overall Comparison Statistic Sellouts Regular Season Home Record Home Win % Postseason Record Postseason Home Record Seasons with Winning Record Postseason Berths Division Titles Conference Championship Games Super Rowl Appearances	13+ seasons at State Farm Stadium 140 63-43-2 .593 5-4 4-0 5 4 3 2 1	18 seasons at <u>Sun Devil Stadium</u> 12 64-80 .444 1-1 0-0 1 0 0
Super Bowl Appearances	1	Ö
Conference Championship Games	2	0

IT GETS LOUD IN THERE

Having a sellout crowd on hand every game has given Arizona one of the NFL's most distinct home field advantages.

Dating back to the inaugural year at State Farm Stadium in 2006, Cards opponents have accumu-<u>lated 173 accepted false start pen-</u> alties in the regular season. That is the most for any home team in the NFL during that span.



NFL Leaders - Opponent False Start Penalties (2006-Present)

<u>Knk</u>	<u>Home Ieam</u>	<u>FS</u>	<u>Stadium</u>
1	Cardinals	173	State Farm Stadiur
2	Seahawks	155	CenturyLink Field
3	Titans	154	Nissan Stadium
		4 40	

Vikings U.S. Bank Stadium/Metrodome/TCF Bank 149 5 Lions

SUPER BOWL COMING BACK TO AZ

Valley Will Host 4th Super Bowl When Game Returns in 2023

Date

1/28/96

The biggest event in American sports is returning to Arizona as State Farm Stadium was se lected to host Super Bowl LVII that will cap the 2022 NFL season

Super Bowl LVII will be the fourth Super Bowl played in Arizona and the third in 15 years at State Farm Stadium. The Valley last hosted Super Bowl XLIX following the 2014 season. With Super Bowl LVII being held at State Farm Stadium, Arizona will join South Florida, New Orleans, Los Angeles and Tampa Bay as the only sites selected to host the Super Bowl at least four times



Patriots 28, Seahawks 24 Giants 17, Patriots 14 Cowboys 27, Steelers 17

Super Bowl

XLIX (49) XLII (42) XXX (30)

Past Super Bowls in Arizona

Site

Future Super Bowl Sites Super Bowl Site Site
Mercedes-Benz Stadium (Atlanta)
Hard Rock Stadium (Miami)
Raymond James Stadium (Tampa Bay)
SoFi Stadium (Los Angeles)
State Farm Stadium (Arizona) LIII (53) LIV (54) LV (55) IVI (56) **LVII (57)** LVIII (58) Mercedes-Benz Superdome (New Orleans)

Univ. of Phoenix Stadium Univ. of Phoenix Stadium

Sun Devil Stadium

Feb. 3, 2019 Feb. 2, 2020 Feb. 7, 2021 Feb. 6, 2022 2023

PALMER ENTERS THE RING OF HONOR

The Cardinals inducted QB **Carson Palmer** into its Ring of Honor at halftime of the matchup vs. Seattle in Week 4.

Palmer became the 18th member of the Cardinals Ring of Honor, the creation of which coincided with the opening of State Farm Stadium in 2006.

Cardinals Ring of Honor Inductees Member Charles Bidwill, Sr.* **Position ROH Year** Owner 2006 Jimmy Conzelman* 2006 QB/Coach Ernie Nevers*
John "Paddy" Driscoll* Fullback 2006 Quarterback 2006 Charley Trippi* QB/Halfback 2006 Ollie Matson* Halfback 2006 Dick "Night Train' Lane* Cornerback 2006 Marshall Goldberg Halfback 2006 Dan Dierdorf* Tackle 2006 Pat Tillman 2006 Safety Larry Wilson* Safety 2006 Roger Wehrli* Cornérback 2007 Aeneas Williams* Cornerback 2008 Kurt Warner* Quarterback 2014 Adrian Wilson 2015 Safety Receiver Roy Green 2016 Jim Hart Quarterback 2017 **Carson Palmer** Quarterback 2019 *Hall of Fame Inductee



"It was the most fun I've had playing football, and I had a lot of fun in college," Palmer said of his time with the Cardinals. "I had some fun playing for the Bengals, but it's the most fun I've had playing the game. I met some unbelievable (people). It's not just the coaches and the players. It's everybody that's affiliated with this organization.

THE KINGSBURY ERA BEGINS IN ARIZONA

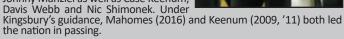
COLE

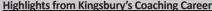
TAKING THE REINS

On January 8, 2019 the Cardinals announced the hiring of Kliff Kingsbury as the team's head coach.

The 40-year old Kingsbury spent the past six seasons (2013-18) as the head coach at his alma mater, Texas Tech, and was hired as USC's offensive coordinator in December. The New Braunfels, TX native is an 11-year coaching veteran who has also worked at Texas A&M (2012) and at the University of Houston (2008-11) where he began his coaching career.

Recognized as one of the profession's brightest and most-innovative offensive originest and most-innovative oriensive minds, Kingsbury has tutored six future NFL QBs, including first-round selections Patrick Mahomes, Baker Mayfield and Johnny Manziel as well as Case Keenum,





- Highlights from Kingsbury's Coaching Career

 While at Texas Tech, Kingsbury served as the play-caller for one of college football's most explosive and productive offenses. The Red Raiders featured a passing attack that ranked in the top-10 in the country in all six seasons of his tenure, ranked in the top-20 nationally for total offense in all six seasons and finished in the top-25 in scoring five times.
- Under Kingsbury, Texas Tech averaged at least 30 points per game, 470 total yards per game and 300 passing yards per game in all six seasons. The Red Raiders averaged more than 500 yards of offense in four seasons and over 450 passing yards twice. They also averaged at least 140 rushing yards per game four times in six seasons under Kingsbury and averaged more than 40 points per game twice.
- At both Houston (2011) and Texas Tech (2016) Kingsbury's offenses led the nation in total offense and passing offense.
- Dating back to his first offensive coordinator job at Houston in 2011, a Kingsbury-led offense never finished outside the top-20 in the nation in total offense and never finished outside the top-15 in passing offense.
- In 2016, Texas Tech led the nation in total offense (566.6 ypg) and passing offense (463.0 ypg) while finishing #5 in scoring (43.7 ppg). It was the sixth consecutive season a Kingsbury-led unit finished in the top-10 in total offense dating back to his time at both Houston and Texas A&M.
- In 2015, the Red Raiders finished #2 in the nation in total offense (579.5 • In 2015, the Red Raiders finished #2 in the nation in total offense (579.5 ypg), #2 in scoring offense (45.1 ppg) and had the nation's second ranked passing offense (388.2 ypg). The 45.1 points per game average established a school single-season record and Texas Tech was one of just two schools in the nation to score at least 25 points in every game. The Red Raiders featured a 4,000-yard passer, 1,000-yard receiver and a 1,000-yard rusher for the first time in school history.
- With Kingsbury serving as co-offensive coordinator in 2011, Houston led the nation in total offense (599.1 ypg), passing offense (450.1 ypg) and scoring (49.3 ppg) as quarterback Case Keenum finished his collegiate career as the most prolific passer in NCAA FBS history.

Kingsbury spent the 2012 season at Texas A&M as offensive coordinator/QBs coach working under current University of Arizona head coach Kevin Sumlin. Texas A&M finished third nationally in total offense (558.5 ypg) with an attack that finished 13th nationally in rushing (242.1 ypg) and 14th in passing (316.5 ypg). The Aggies beat #1 Alabama on the road and #11 Oklahoma in the Cotton Bowl.

Kingsbury began his coaching career at the University of Houston under Sumlin as the offensive quality control coach (2008-09) prior to being elevated to QBs coach (2010) and then co-offensive coordinator in 2011.

Kingsbury played QB at Texas Tech (1999-2002) where he set 39 school records, 16 Big 12 marks and 17 NCAA records during his collegiate career while throwing for 12,423 yards and 95 TDs. As a senior in 2012, he was awarded the Sammy Baugh Trophy as the nation's top college QB and was also named the Associated Press Big 12 Offensive Player of the Year while finishing ninth in Heisman Trophy voting.

He was drafted in the sixth round of the NFL Draft by New England in 2003 and spent his rookie season on the Patriots injured reserve list before spending the 2004 season on the Saints practice squad. Kingsbury played in one game with the Jets in 2005 and attended training camp with the Bills in 2006. He also played with the Cologne Centurions of NFL Europe in 2006 before playing with the Winnipeg Blue Bombers of the Canadian Football League in 2007.

In 2018, Kingsbury was inducted into the Texas High School Football Hall of Fame. He played high school football under his father, Tim, at New Braunfels (TX) High School where he threw for more than 3,000 yards and 34 TDs as a senior.

CARDS IMPROVING UNDER KINGSBURY

The Cardinals have a 3-4-1 under head coach Kliff Kingsbury. Arizona has as many wins this month as it had in all of 2018.


Among the eight first-year head coaches in 2019, Green Bay's Matt LaFleur (7-1) and Kingsbury (3-4-1) have the two best records. LaFleur (7) and Kingsbury (3) have more combined wins (10) than the other six first-year head coaches combined (7).

First-Year Head Coaches in 2019

Coach
Matt LaFleur
Kliff Kingsbury
Vic Fangio
Freddie Kitchens
Bruce Arians
Adam Gase
Brian Flores

Zac Taylor

[eam	R
Green Bay	7
Arizona ′	3
Denver	2
Cleveland	2
ampa Bay	2
NY Jets	1
∕liami	0
Cincinnati	0



COACHING QUARTERBACKS

<u>ecord</u>

After joining the coaching ranks with the University of Houston in 2008, **Kliff Kingsbury** mentored six future NFL QBs during his coaching tenure: *Patrick Mahomes, Baker Mayfield, Johnny Manziel, Case Keenum, Davis Webb* and *Nic* Shimonek. Mahomes, Mayfield and Manziel were all selected in the 1st round of the NFL Draft.

NEL OBs Under Kingsbury

THE QUS OTHER KINGSDUTY											
Year	Player (School)	Com	Att	Pct	Yds	TD	INT	Rate			
2017	Nick Shimonek (TT)	328	493	66.5	3,963	33	10	152.1			
2016	Patrick Mahomes, II (TT)	388	591	65.7	5,052*	41	10	156.9			
2015	Patrick Mahomes, II (TT)	336	517	56.0	4,283	32	14	149.6			
2014	Patrick Mahomes, II (TT)	211	345	61.2	2,539	24	13	138.4			
2013	Baker Mayfield (TT)	218	340	64.1	2,315	12	9	127.7			
2013	Davis Webb (TT)	226	361	62.6	2,718	20	9	139.1			
2012	Johnny Manziel (A&M)^	295	434	68.0	3,706	26	9	155.3			
2011	Case Keenum (Hou)	428*	603*	71.0	5,631*	48*	5	174.0			
2009	Case Keenum (Hou)	492*	700*	70.3	5,671*	44*	15	154.8			
2008	Case Keenum (Hou)	397	589	67.4	5,020	44	11	159.9			

^1st Freshman ever to win Heisman Trophy *Total led the nation

Mahomes (Texas Tech)

Under Kingsbury's tutelage, Mahomes spent two full seasons (2015-16) as the starter at Texas Tech. In those two years the Red Raiders finished #2 (2015) and #1 (2016) in the nation in total offense while Mahomes threw for a combined 9,705 yards and 77 TDs in 25

As a sophomore in 2015, Mahomes became the youngest QB in NCAA history to amass 5,000 yards of total offense. He eclipsed the 5,000-yard mark again in 2016, becoming just the third quarterback ever to record 5,000+ vards of total offense in back-to-back seasons.

Keenum (Univ. of Houston)

Kingsbury began his coaching career at the University of Houston where he was a quality control coach from 2008-09 before being promoted to QBs coach in 2010 and co-offensive

coordinator in 2011. The Cougars led the nation in total offense, passing offense

and scoring in 2011, while Keenum completed his record-setting career by placing seventh in the Heisman Trophy voting and winning the Sammy Baugh Award. With Kingsbury calling plays, the Cougars averaged 599.1 total yards per game,

including 450.1 through the air, while scoring over 49 points per game. Keenum wrapped up his career as the most prolific passer in NCAA FBS history. In his one season with Kingsbury as his QBs coach, Keenum completed 428-of-604 passes for 5,631 yards and 48 TDs, all of which led the NCAA FBS.

Manziel (Texas A&M)

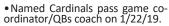
Prior to taking over at Texas Tech, Kingsbury spent one season (2012) as the offensive coordinator at Texas A&M. In his lone season with the Aggies, Kingsbury played a crucial role in Manziel becoming the first freshman ever to win the Heisman Trophy.

Webb and Shimonek (Texas Tech)

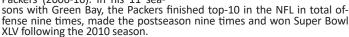
Two other Kingsbury quarterbacks have also moved on to the league in recent years as Webb was selected by the New York Giants in the third round of the 2017 draft while Shimonek signed an undrafted free agent agreement with the Los Angeles Chargers in 2018.

TOM CLEMENTS - PASS GAME COORDINATOR/QBS

Now in his first season as the Cardinals Pass Game Coordinator/ QBs coach, veteran assistant **Tom** Clements (CLEM-ents) is a 24-year coaching veteran who has spent 20 seasons as an assistant coach in the NFL, including five seasons as an offensive coordinator.



• Coached for 11 seasons with the Packers (2006-16). In his 11 sea-



- During his tenure with the Packers, Clements helped with the development of QB Aaron Rodgers who was selected to six Pro Bowls and earned NFL MVP honors in 2011 and 2014.
- In three seasons as offensive coordinator with Green Bay (2012-14), the Packers ranked #3 in the NFL in scoring (27.8 ppg), #5 in total offense (381.9 ypg), #3 in giveaways (54) and #5 in first downs (1,048).
- The Packers finished top-10 in the NFL in scoring in each season Clements worked as offensive coordinator, including in 2014 when the Packers led the NFL with 486 points.
- Also coached QB Brett Favre, who in 2007 was selected to the Pro Bowl after throwing for more than 4,000 yards for the fifth time in his career and led the Packers to the NFC Championship game.
- Has coached 13 different offensive players to a total of 21 Pro Bowls and tutored five quarterbacks who had 13 total 3,000-yard passing seasons, including eight 4,000-yard campaigns.

Prior to joining Green Bay, Clements spent two seasons (2004-05) as the offensive coordinator in Buffalo. He spent the previous seven years as a QBs coach with Pittsburgh, Kansas City and New Orleans. Clements helped Elvis Grbac (Chiefs in 2000) and Kordell Stewart (Steelers in 2001) earn Pro Bowl selections while Tommy Maddox (Pittsburgh) was named NFL Comeback Player of the Year in 2002.

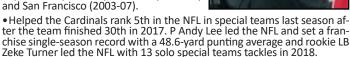
Clements got his start in coaching at his alma mater, Notre Dame, spending four seasons (1992-95) working under Lou Holtz. He played 12 years in the Canadian Football League as a QB and was a seven-time divisional All-Star, 1987 CFL MVP, 1975 CFL Rookie of the Year and two-time Gray Cup Champion with Ottawa (1976) and Winnipeg (1984), earning the Outstanding Offensive Player award in each game.

JEFF RODGERS - ASST. HEAD COACH/SPECIAL TEAMS

Jeff Rodgers is in his second season with Arizona and first as the team's assistant head coach/special teams coordinator.

He came to Cardinals in January, 2018 as the team's special teams coordinator and added the title of assistant head coach in

- Hired as Cardinals special teams coordinator in 2018 after working in the same capacity for three seasons (2015-17) with the Chicago Bears.
- Has 18 years of coaching experience, including 15 seasons coaching special teams in the NFL with Arizona, Chicago (2015-17), Denver (2011-14), Carolina (2009-10)



CARDINALS

- The Broncos returned six kicks for TDs during Rodgers tenure in Denver (2011-14), tied for the second most in the NFL in that span. In 2012, Trindon Holliday became the first player in NFL history to record multiple return TDs in a playoff game when he scored on a 90-yard punt return and a 104-yard kickoff return in a 38-35 double-overtime loss to the Ravens.
- Under Rodgers tutelage, Broncos K Matt Prater was named to the Pro Bowl in 2013 after setting franchise records in field goal percentage (96.2%; 25-of-26) and points scored (150). Prater's 64-yard field goal in 2013 is the longest in NFL history. In 2014, K Connor Barth's 93.8 field-goal percentage (15-of-16) was the second-highest in team history.

Rodgers began his coaching career at the University of Arizona in 2001, spending two seasons as a graduate assistant working with the secondary and LBs under head coach John Mackovic. He entered the NFL coaching ranks with San Francisco in 2003 as a special teams quality control coach for two seasons.



VANCE JOSEPH - DEFENSIVE COORDINATOR

Vance Joseph was hired as Arizona's Defensive Coordinator this offseason and joined the Cardinals after two years (2017-18) as head coach of the Denver Broncos.

He is a 20-year coaching veteran, including 14 seasons in the NFL with San Francisco (2005-10), Houston (2011-13), Cincinnati (2014-15), Miami (2016) and Denver (2017-18)

- Hired as Cardinals defensive coordinator on 1/11/19.
- Joseph has 12 years of coaching experience on the defensive side of the ball in the NFL, including as defensive coordinator with Miami in 2016.



- In Joseph's initial season with the Broncos in 2017, Denver had the NFL's #3 ranked defense and joined Minnesota as the only teams in the NFL that season to rank in the top-five in both run defense and pass defense. The Broncos ranked #5 in run defense in '17 after finishing the previous year ranked #28 in that category.
- In 2018, the Broncos defense ranked in the top-10 in the NFL in INTs (17), takeaways (28) and sacks (44). Rookie LB Bradley Chubb – Denver's first-round selection in the 2018 NFL Draft – led all NFL rookies with 12.0 sacks last season. Pro Bowl LB Von Miller had 14.5 sacks, tied for fourth in the NFL last season. Denver was one of three teams (Seattle, Kansas City) to have two players record double digit sacks in 2018.
- In a stretch from 2011-16, which spanned jobs in Houston, Cincinnati and Miami, Joseph's teams made the postseason five times in six seasons.
- Joseph's teams have ranked in the top-10 in INTs in four of the past five seasons.
- Four different DBs earned a combined five Pro Bowl selections Johnathan Joseph (2), Reggie Nelson (1), Adam Jones (1) and Walt Harris (1) — during Joseph's time coaching defensive backs in Cincinnati, Houston and San Francisco.

Prior to his tenure in Miami, Joseph coached DBs for two seasons (2014-15) with Cincinnati, helping the Bengals to back-to-back postseason appearances. During his two seasons with Cincinnati, the Bengals led the NFL with 41 INTs. Cincinnati was the only team to post more INTs than TDs allowed (36) during that two-year stretch while holding opposing QBs to the lowest combined passer rating (77.4) in the NFL.

Prior to beginning his coaching career as a grad assistant at the University of Colorado in 2000, Joseph appeared in 30 games for the Buffaloes (1990-94), playing QB, RB and on special teams, and was a member of the Buffaloes 1990 National Championship team. He served as a backup to All-American QBs Darian Hagan and Kordell Stewart and completed 34-of-61 passes for 454 yards and four TDs to go along with 50 carries for 237 yards and one TD in his college career.

He converted to CB in the NFL and signed with the Jets as an undrafted rookie free agent in 1995. As a rookie, Joseph played in 13 games and had 21 tackles (17 solo), two INTs and five passes defensed. He played in four games with the Colts in 1996 before spending the preseason with Denver in 1997.

COACHING STAFF HIGHLIGHTS

•Of the 25 coaches on the Cards staff, 18 are new to the organization. The seven coaches who returned are Chris Achuff (Defensive Line), Steve Heiden (Tight Ends), Randall McCray (Asst. Special Teams), Buddy Morris Strength & Conditioning), Jeff Rodgers (Asst. Head Coach/Special Teams Coordinator), Vernon Stephens (Asst. Strength & Conditioning) and Cam Turner (Offensive Asst./Asst. Quarterbacks).



- The Cards coaching staff entered the 2019 season with a combined 419 years of coaching experience at the college and NFL levels: 201 in the NFL; 218 in college. Of the 25 coaches on staff, 21 entered the season with NFL coaching experience.
- In addition to their experience on the sidelines, the Cardinals staff features seven coaches who played a combined 38 years in the NFL: Kliff Kingsbury (3), Vance Joseph (2), Tom Clements (1), Steve Heiden (11), Brian Natkin (1), Marcus Robertson (12) and James Saxon (8).
- Nine members of the Arizona staff entered the year having coached at least 10 seasons in the NFL: Jerry Sullivan (24), Bill Davis (24), Tom Clements (20), James Saxon (19), Jeff Rodgers (15), Vance Joseph (14), Sean Kugler (12), Marcus Robertson (12) and Greg Williams (10).
- Three members of the staff Kingsbury (Texas Tech), Joseph (Denver Broncos) and Sean Kugler (Texas-El Paso) - have previously served as a head coach either at the college or NFL level.

THE ASSISTANT COACHING STAFF IN 2019

CHRIS ACHUFF - Defensive Line



Last name pronounced "A-cuff" ... long-time college assistant is in his second season with the Cardinals and first as the D-Line coach ... joined the Cardinals in 2018 after 19 years coaching at the collegiate level, coaching the D-line at Baylor (2008-16), Tennessee-Martin (2006-07), Charleston Southern (2005) and Tennessee-Chattanooga (2004).

PETER BEDOVINAC - Asst. Wide Receivers



Last name pronounced "buh-DOE-vuh-nack" ... spent the last six seasons (2013-18) at the college level ... a former QB at Michigan State (2010-12), spent the 2018 season as a defensive graduate assistant at Ohio State ... spent the previous three seasons (2015-17) coaching LBs at Missouri State after beginning his coaching career at Missouri in 2013.

CHARLIE BULLEN - Asst. Linebackers



Is in his first season with Arizona and eighth in the NFL ... spent the last seven seasons (2012-18) with Miami, including the past three seasons as the Dolphins assistant LBs coach ... prior to working with the Dolphins, coached for three seasons (2009-11) as a graduate assistant, working with defensive backs at his alma mater, the University of Iowa.

BILL DAVIS - Linebackers



Returned to the Cardinals for his second tenure with the team after previously working as Arizona's defensive coordinator (2009-10) and LBs coach (2007-08) ... has 24 years of coaching experience in the NFL, including seven seasons as a defensive coordinator with Arizona, Philadelphia and San Francisco ... spent the past two seasons (2017-18) as LBs coach at Ohio State.

ROB GROSSO - Defensive Quality Control



Is in his first season in Arizona after working as the assistant to the head coach under Vance Joseph in Denver in 2018 ... previously served as an operations intern with the Broncos in 2017 ... a former WR at John Carroll University (2011-13), worked with the Arizona Rattlers of the IFL during the 2017 season as a coaching/player personnel intern.

STEVE HEIDEN - Tight Ends



Veteran NFL tight end is in his seventh season with the Cardinals and first as TEs coach after working the past six seasons as asst. O-Line coach (2018) and asst. special teams/asst. TEs coach (2013-17) ... after playing in the NFL for 11 seasons (1999-2009), entered the coaching ranks in 2012 as TEs coach at Concordia University in St. Paul, MN.

SEAN KUGLER - Offensive Line



Last name pronounced "KOOG-ler" ... a 29-year coaching veteran, has spent 12 seasons as an assistant in the NFL having previously coached with Detroit (2001-05), Buffalo (2007-09) and Pittsburgh (2010-12) in addition to last season with Denver as the Broncos O-Line/guards/centers coach ... was the head coach at his alma mater, Texas-El Paso, for five seasons (2013-17).

RANDALL McCRAY - Asst. Special Teams



Now in his second year with the Cardinals in '19 ... a college assistant coach for 26 seasons, was hired by the Cardinals in 2018 ... came to Arizona after spending two years as Texas State's assistant head coach, defensive coordinator and LBs coach ... began his coaching career as a grad assistant at South Carolina in 1991.

RUSTY MCKINNEY - Defensive Asst.



In his first season with the Cardinals - and sixth in the NFL - after after spending the past three seasons as a defensive quality control coach with Miami, including working under Cardinals defensive coordinator Vance Joseph in 2016 ... started in the NFL with Cleveland as a coaching intern for two seasons (2014-15) after five seasons (2009-13) at Bentley University.

BUDDY MORRIS - Strength & Conditioning



Now in his fifth season as the Cards strength and conditioning coach ... previously with the Browns (2002-04), returned to the NFL in 2014 with the Cardinals following stints at the Univ. of Buffalo and the Univ. of Pittsburgh ... in 2009, Muscle & Fitness Magazine named his private gym (New York Sports Center) one of the 10 toughest in America.

BRIAN NATKIN - Asst. Offensive Line



Joined the Cardinals in 2019 after spending the last 15 seasons at the college level ... a consensus All-American TE as a player at the University of Texas-El Paso, spent the 2018 season as run-game coordinator/O-Line coach at Hutchinson (KS) Community College ... worked the previous six seasons (2012-17) at his alma mater, UTEP.

DAVID RAIH - Wide Receivers



Last name pronounced "RYE" ... spent the last five seasons with Green Bay as WRs coach (2018), offensive perimeter coach (2017), asst. O-Line coach (2016) and coaching administrator (2014-15) ... played QB at lowa (1999-2003) and helped the Hawkeyes to a 2002 Big Ten Conference Championship and a berth in the 2003 FedEx Orange Bowl.

MARCUS ROBERTSON - Defensive Backs



A former NFL DB, is in his first season as Arizona's DBs coach after spending the past two seasons (2017-18) in the same role with the Broncos ... has spent the last 28 seasons in the NFL as a player, coach, and administrator and has coached DBs for the past 12 seasons with Tennessee (2007-11), Detroit (2012-13), Oakland (2014-16) and Denver.

JAMES SAXON - Running Backs



Has 19 seasons of experience as a RBs coach (2000-18) in the NFL after an eight-year playing career in the league with the Chiefs (1988-91), Dolphins (1992-94) and Eagles (1995)... came to AZ after coaching Pittsburgh's RBs the past five seasons (2014-18) ... has coached for four different franchises that had eight total postseason appearances.

DON SHUMPERT - Bill Bidwill Fellowship/RBs



Came to the Cardinals after spending last season with the NY Giants as an offensive assistant ... former WR who attended rookie mini-camp with the Chicago Bears and Kansas City Chiefs ... served as a graduate assistant at his alma mater, the University of Iowa, for two seasons (2016-17), assisting the Hawkeyes WRs and special teams.

JERRY SULLIVAN - Offensive Asst.



Returned to the Cardinals as an offensive assistant for his second tenure with the team after previously serving as WRs coach (2001-02) and offensive coordinator (2003) ... has 47 years of experience, including 24 seasons in the NFL with the Chargers (1992-96), Lions (1997-2000), Cardinals (2001-03), Dolphins (2004), 49ers (2005-10) and Jaguars (2012-16).

CAM TURNER - Offensive Asst./Asst. Quarterbacks



A former WR and QB at The Citadel, now in his second year with Arizona's coaching staff in '19 ... spent three seasons (2015-17) in Carolina, where he assisted WRs for two years before serving as the assistant QBs coach in 2017 ... prior to Carolina, spent two seasons (2013-14) as the QBs and WRs coach at Florida International.

SPENCER WHIPPLE - Offensive Quality Control



In his first NFL season after spending the past seven years at the college level ... coached the last five seasons (2014-18) at the Univ. of Massachusetts where he served as the passing game coordinator/QBs coach in '18 ... joined the UMass staff in 2014 as TEs coach before working the following three seasons (2015-17) as passing game coordinator/WRs coach.

GREG WILLIAMS - Cornerbacks



Came to Arizona after spending last season coaching DBs with the Broncos ... has 15 years of coaching experience, including 10 seasons in the NFL ... a former WR and DB at the University of North Carolina (1994-97), spent time in training camp with the Bears and Giants ... began his coaching career at Arizona State as an intern in 2003.

CHRIS WILSON - Defensive Asst.



Is in his first season with the Cardinals as a defensive assistant ... came to Arizona after spending the past three seasons (2016-18) as the D-Line coach with the Eagles ... previously coached with the Cardinals as part of the NFL's minority internship program in 1997 ... son, Caleb, is a TE drafted by the Cardinals in the seventh round of the 2019 NFL Draft.

CARDINALS IN THE COMMUNITY



FITZ AND GARTH TEAM UP



Cardinals WR Larry Fitzgerald recently partnered with country music artist and friend Garth Brooks to donate electronics to 32 schools in the Phoenix and Minneapolis metro areas to increase digital literacy.

In September (9/12), Fitzgerald and Brooks (via video call) visited Academia Del Pueblo, a low-income K-8 charter school in Phoenix, to announce their donation.

The visit was known by few, including principal Frank Lomeli, who said "place just absolutely erupted" when Fitzgerald was introduced.

"Technology bridges all gaps," Fitzgerald said in an interview with The *Arizona Republic*. "It doesn't matter what school you go to. A young person can sit down and learn about anything that they desire to learn about."

The donations include multiple devices from the Microsoft Store, which partnered with Brooks' Teammates for Kids Foundation and Fitzgerald's The First Down Fund.

Digital literacy is described as the ability to understand and use digital tools "in communicative, collaborative ways" by the American Library Association.

In March (3/23), Fitzgerald joined Brooks on stage during his performance at State Farm Stadium to present him a Cardinals jersey.

"Arizona, let me tell you, you might have the greatest human being I've ever met in Larry Fitzgerald," Brooks told the crowd of 77,653.

DAVID'S LOCKER OPENS AT RYAN'S HOUSE



In September (9/10), Cardinals RB **David Johnson** and his wife, **Meghan**, presented a gift young patients at Ryan's House in Phoenix on behalf of their non-profit Johnson Family's Mission 31 Foundation.

"This is really why I play football, just to be able to give back to the community and give back to people in need," said Johnson.

The organization donated its fourth "David's Locker," a mobile cart containing Nintendo Switches, iPads, noise-cancelling headphones and video games to serve as a welcome diversion for patients during treatment.

"If something ever happened to our kids, we would want the same support so this just means the world to us," said Meghan.

The Johnson Family's Mission 31 Foundation provides opportunities, encouragement and resources to seriously ill children and their families by offering daily support and life changing experiences.

"It's going to give our kids an opportunity to use technology that they may or may not have at home and here in a setting where they feel supported and can do all kinds of fun things," said Tracy Leonard-Warner with Ryan's House.

Through their family foundation, created in 2017, the Johnsons are inspired to make a positive impact on children's lives. Before professional football, David planned on a career in teaching and coaching.

Meghan's dream was to work as a nurse at a children's oncology unit. They both are involved in volunteering at children's hospitals in the Valley and enjoy combining their passions into one cause through their foundation work.

COREY'S BOOK CLUB



Cardinals DL **Corey Peters** hosts a bi-weekly book club at South Pointe High School through his Peters Educational Enrichment Project (PEEP).

In 2015, Peters established PEEP, which works to supplement the educational system and improve learning environments by providing programs, seminars, motivational speaking and football camps for students of all ages.

A NIGHT OUT WITH THE ARIZONA CARDINALS



Earlier this month (10/7), Cardinals DL Zach Allen, LB Dennis Gardeck, DL Corey Peters and LB Joe Walker showed off their culinary skills during "A Night Out with the Arizona Cardinals" at Sakana Sushi & Grill in Phoenix, an annual event that honors cancer survivors.

Gardeck and his teammates were the featured attraction, but hardly the stars of the evening.

That distinction was reserved for the invited guests, survivors of breast cancer and other forms of cancer.

CARDS "FEED THE FAMILIES"



On Wednesday, Oct. 16, Cardinals RB David Johnson, LBs Dennis Gardeck and Joe Walker, Big Red and Cardinals Cheerleaders visited the Ronald McDonald House in Phoenix for a "Feed the Families" event hosted by the Arizona Cardinals Women's Club. The group from the Cardinals provided the families with dinner, drinks and dessert.

The Ronald McDonald House Charities of Phoenix provides a welcoming "home away from home" for children and their families who travel to Phoenix to receive treatment for serious, often life-threatening illnesses and injuries. They help lessen the burden by ensuring families have the stability they need to support their children by providing an atmosphere of comfort, hope and courage while also supporting programs that directly benefit children and their families in the community.

SAGUARO CARDINALS RETURN



In September (9/23), the Cardinals hosted an NFL Fantennial pep rally featuring RB D.J. Foster, WR Christian Kirk, CB Byron Murphy, Nicole Bidwill, team mascot Big Red and Cardinals Cheerleaders at Saguaro High School.

The three players addressed the students at the pep rally highlighting Saguaro athletics and took part in a Q&A session while also signing autographs and taking pictures.

The Saguaro High School football team also attended the Cardinals Week 4 home game (9/29) against the Seahawks as guests of the team. Foster, Kirk and Murphy all attended Saguaro High School and won a collective six state championships with the Sabercats from 2008-15.

"NFL100" is a year-long celebration to commemorate the centennial season of the National Football League and bring generations of football fans, players, communities and all 32 clubs together for a unique line-up of programming and activities.

JONES GIVES BACK



In September, LB Chandler Jones donated Nike cleats to the football team at his high school alma mater, Union-Endicott in upstate New York.

"I think they're more excited because they're getting a gift from Chandler Jones," said Tom Baleno, the U-E Football Coach, via *Spectrum News*. "He's top-notch, he's mastered his craft in the NFL, and just to have – it could be anything – a gift from him is what's really special."

Jones, a 2008 graduate of U-E, went on to star at Syracuse before the Patriots selected him with the $21^{\rm st}$ overall pick in the 2012 NFL Draft.

"I think it's fantastic that he inspires us to be the best version of ourselves," Baleno said. "He's a great role model. I think he really embodies what U-E football is. And us as a community, we're very proud of him."



CARDINALS PLAYER NOTES - OFFENSE

QUARTERBACKS

Brett Hundley – Chandler, AZ native and 2009 Arizona Gatorade Player of the Year. Packers 2015 fifth-round pick out of UCLA, spent his first four NFL seasons with Green Bay (2015-17) and Seattle (2018).

Kyler Murray – First player in NFL history with 20+ completions in each of his first six career games and set a league record for completions in a player's first seven career games (167). Has attempted 148 consecutive passes without an INT this season.

RUNNING BACKS

Kenyan Drake – Had 1,532 yards and nine TDs on 333 carries and 116 receptions for 936 yards and six TDs in 54 games (16 starts) with the Dolphins. Entered the league with Miami as a thirdround pick (73rd overall) in the 2016 NFL Draft out of Alabama.

Chase Edmonds – Had career highs in scrimmage yards (150), rushing yards (126) and TDs (3) against the Giants in Week 7, becoming the first player in team history – and sixth player in NFL history – with three rushing TDs of 20+ yards in a game.

David Johnson – Only three players have more games with 100+ scrimmage yards than Johnson (28) since 2015, and his 14 multi-TD games during that span rank second in the NFL. Ranks fourth among NFL RBs with 315 receiving yards in 2019.

Alfred Morris – Two-time Pro Bowler has 1,373 carries for 5,931 yards and 34 TDs in 104 games (70 starts) with the 49ers (2018), Cowboys (2016-17) and Redskins (2012-15). Washington's sixth-round pick (173rd overall) out of Florida Atlantic in 2012.

Zach Zenner – Fifth-year NFL veteran has 176 carries for 686 yards, 28 receptions for 282 yards and 10 special teams tackles in 38 games (six starts) for the Lions (2015-18), Saints (2019) and Cardinals (2019). Signed with Detroit as an undrafted rookie free agent out of South Dakota State in 2015.

WIDE RECEIVERS

Damiere Byrd – Signed a one-year contract with the Cardinals in March after playing 17 games (three starts) in three seasons with the Panthers. Has 17 receptions for 178 yards and four kickoff returns for 59 yards in six games (three starts) this year.

Pharoh Cooper – Spent the offseason and training camp with Arizona and rejoined the Cardinals in Week 5 after spending Weeks 1-2 with Cincinnati. Earned All-Pro and Pro Bowl honors with 932 kick return yards and 399 punt return yards in 2017 when he led the NFL with 1,331 combined return yards.

Larry Fitzgerald – Passed HOF TE Tony Gonzalez (1,325) for the second most receptions in NFL history in Week 4 against Seattle. Franchise leader in receptions (1,341), receiving yards (16,726), receiving TDs (118), total TDs (118), 100-yard receiving games (49), games played (242) and Pro Bowls (11).

Andy Isabella – Consensus first-team All-American at Massachusetts after leading the FBS with a single-season program-record 1,698 receiving yards on 102 receptions (second in FBS) during his senior season in 2018.

KeeSean Johnson – Set a Fresno State record with 3,463 career receiving yards and led the Bulldogs in all receiving categories in each of his final three seasons on campus. Has 17 catches for 151 yards in seven games (three starts) this season.

Christian Kirk – Third player in franchise history with 65+catches in his first 16 career games – Anquan Boldin (101 in 2003) and Sonny Randle (77 in 1959-60). High school teammate of RB D.J. Foster (2011) and CB Byron Murphy (2014) before playing with QB Kyler Murray at Texas A&M in 2015.

Trent Sherfield – Has 23 receptions for 290 yards and a TD in 21 games (three starts) after signing with the Cardinals as an undrafted free agent out of Vanderbilt in 2018.

TIGHT ENDS

Charles Clay – Eight-year NFL veteran has 350 receptions for 3,789 yards and 23 TDs in 120 games (104 starts). First TE in Bills history with 500 receiving yards in three consecutive seasons – 528 in 2015, 552 in 2016 and 558 in 2017.

Darrell Daniels – Has played five games and inactive for another while splitting time between the active roster and practice squad this season. Has played 28 games (six starts) for the Cardinals (2018-19), Seahawks (2018) and Colts (2017).

Maxx Williams – Signed a one-year contract with the Cardinals after four seasons in Baltimore, where he was selected in the second round (55th overall) of the 2015 NFL Draft out of Minnesota. Has nine catches for 112 yards and a TD this year.

OFFENSIVE LINE

Mason Cole – Cardinals third-round pick (97th overall) in the 2018 NFL Draft was one of just six NFL rookie offensive lineman to start all 16 games last season and the fourth in franchise history to accomplish the feat.

Lamont Gaillard – Selected by the Cardinals in the sixth round (179th overall) of the 2019 NFL Draft out of Georgia, where he started all 42 games in his final three years and earned first-team All-SEC accolades as a senior in 2018.

D.J. Humphries – Cardinals first-round selection (24th overall) in the 2015 NFL Draft has started all 35 NFL games he has played, including the first 10 at RT before moving to LT full-time prior to the 2017 season.

Josh Miles – Selected by Arizona with its first pick in the seventh round (248th overall) of the 2019 NFL Draft, becoming the first Morgan State player ever selected by the Cardinals and just the second player from the program drafted since 1983.

Justin Murray – Started six games at RT after being claimed off waivers on 9/1. Spent time with the Broncos, Buccaneers, Saints, Bengals and Raiders since entering the NFL as an undrafted rookie free agent with Denver in 2016 out of Cincinnati.

Justin Pugh – Started all 78 games he has played with the Giants (2013-17) and Cardinals (2018-19). The former first-round pick (19th overall) signed a five-year contract with Arizona before the 2018 season.

A.Q. Shipley – Originally drafted by the Steelers in the seventh round (226th overall) of the 2009 NFL Draft and has played 97 games (62 starts) for the Colts (2012, '14), Ravens (2013) and Cardinals (2015-19). Started 32 consecutive games for the Cardinals during the 2016-17 seasons.

J.R. Sweezy – Entered the NFL with Seattle as a seventh-round selection (225th overall) in the 2012 NFL Draft and has played 96 games (86 starts) with the Seahawks (2012-15, '18), Buccaneers (2016-17) and Cardinals (2019).

CARDINALS PLAYER NOTES - DEFENSE



DEFENSIVE LINE

Zach Allen – Selected by the Cardinals in the third round (65th overall) of the 2019 NFL Draft out of Boston College where he was the highest-rated edge defender in the ACC in 2018, according to *ProFootballFocus.com*.

Jonathan Bullard – Chicago's 2016 third-round pick (72nd overall) has 81 tackles, three sacks, 11 tackles for loss and four passes defensed in 52 games (nine starts) with the Bears (2016-18) and Cardinals (2019).

Michael Dogbe – Picked by the Cardinals in the seventh round (249th overall) of the 2019 NFL Draft out of Temple, where he played with Cardinals LB Haason Reddick and wore a single-digit jersey number reserved for the team's toughest players.

Rodney Gunter – Arizona's 2015 fourth-round pick (116th overall) re-signed with the Cardinals after setting career highs with 48 tackles, 14 for loss, 4.5 sacks, one pass defensed and two forced fumbles in 2018.

Zach Kerr – Five-year NFL veteran has played 67 career games (nine starts) with Arizona (2019), Denver (2017-18), Indianapolis (2014-16), totaling 120 tackles, 7.5 sacks, one forced fumble, one fumble recovery and five passes defensed.

Clinton McDonald – 10th-year NFL veteran has totaled 280 tackles, 21 sacks, two INTs and four fumble recoveries in 120 games (38 starts) for the Bengals (2010), Seahawks (2011-13), Buccaneers (2014-17), Raiders (2018) and Cardinals (2019).

Corey Peters – Signed a three-year extension through 2020. Has played 121 games (104 starts) for the Cardinals (2015-19) and Falcons (2010-14), totaling 315 tackles, 17.0 sacks, a forced fumble and two fumble recoveries.

LINEBACKERS

Dennis Gardeck – Signed as an undrafted rookie free agent out of Sioux Falls, played a team-high 386 snaps on special teams and scored a TD on a blocked punt in the season finale at Seattle in 2018. Deflected three punts in the last nine games.

Jordan Hicks – Ranks second in the NFL with 80 tackles this season and trials only Panthers LB Luke Kuechly (10) for the most INTs by an NFL inside LB since in 2015. Philly's 2015 third-round pick signed a four-year contract with Arizona.

Chandler Jones – Two-time Pro Bowler (2015, '17) leads the NFL in sacks (49.5) and ranks second in tackles for loss (60) since joining the Cardinals in 2016. Ranks third in the NFL with 8.5 sacks, which represents the third-highest total in franchise history through the first eight games of a season.

Cassius Marsh Sr. – Sixth-year NFL veteran has 123 tackles, 23 tackles for loss, 12.5 sacks, four forced fumbles and two fumble recoveries in 75 games with Seattle (2014-16, '17), New England (2017), San Francisco (2017-18) and Arizona (2019).

Haason Reddick – Cardinals first-round pick (13th overall) in the 2017 NFL Draft has 201 tackles, 7.5 sacks, 10 passes defensed, three forced fumbles, a fumble recovery and six special teams tackles in 40 games (20 starts).

Brooks Reed – Tucson native was selected by the Texans in second round (42nd overall) of the 2011 NFL Draft and has played 128 games (86 starts) with the Texans (2011-14), Falcons (2015-18) and Cardinals (2019).

Terrell Suggs – Seven-time Pro Bowler, 2011 first-team All-Pro and 2011 NFL Defensive Player of the Year. Leads all active NFL defenders in games played (237), career sacks (137.5) and forced fumbles (39).

Ezekiel Turner – Signed with Arizona as an undrafted rookie free agent out of Washington and led the NFL with 13 solo tackles on special teams in 2018, according to league stats.

Joe Walker – Pick in the seventh round (251st overall) of the 2016 NFL Draft by Philadelphia and won Super Bowl LII with the Eagles. Started at ILB and had a career-high seven tackles in the season-opener against the Lions.

DEFENSIVE BACKS

Budda Baker – Tied for third among NFL DBs with 63 tackles this season. Recorded 107 tackles in his first year as a full-time starter last season after earning Pro Bowl and first-team All-Pro honors as a special teamer in 2017.

Chris Banjo – Six-year NFL veteran has 42 special teams tackles in 81 career games (two starts) with Arizona (2019), New Orleans (2016-18) and Green Bay (2013-16). Signed with the Cardinals in Week 4 after being released by the Saints.

Tramaine Brock Sr. – Entered the league as a rookie free agent out of Belhaven College in 2010 and has played 109 games (51 starts) with San Francisco (2010-16), Minnesota (2017), Denver (2018) and Arizona (2019).

Byron Murphy Jr. – First pick in the second round of the 2019 NFL Draft leads all rookies with five passes defensed. Once a teammate of Arizona's previous two second-rounders – WR Christian Kirk (Saguaro HS) and S Budda Baker (Washington).

Kevin Peterson – Entered the NFL as an undrafted rookie free agent with the Bears out of Oklahoma State in 2016. Has 19 tackles, two INTs, seven passes defensed, a fumble recovery and four special teams tackles in 14 career games (two starts).

Patrick Peterson – Eight-time Pro Bowler is tied for seventh in franchise history and tied for fourth among active NFL defenders with 24 INTs. Allowed just 30 catches for 364 yards and three TDs on 52 targets in 2018, according to *ProFootballFocus.com*.

Deionte Thompson – Has played all eight games (two starts) after being drafted in the fifth round (139th overall) of the 2019 NFL Draft out of Alabama where he earned consensus first-team All-American honors in his final season with the Crimson Tide.

Jalen Thompson – Fifth-round pick in the 2019 supplemental draft out of Washington State, where he totaled 191 tackles, six INTs and 23 passes defensed in 39 games. Has played seven games with three starts and totaled 20 tackles this season.

Charles Washington – Has played 34 games with the Lions (2016-18) and Cardinals (2019) since entering the league as a rookie free agent with Detroit in 2016 out of Fresno State.

SPECIALISTS

Aaron Brewer – Has played 109 regular season and eight playoff games for Arizona (2016-19) and Denver (2012-15).

Zane Gonzalez – ASU product and Lou Groza Award winner leads the NFL with 76 points and tied for first with 21 FGs.

Andy Lee – Four-time All-Pro led the NFL in gross punting average with a franchise-record 48.6-yard mark last season.





WEEK 1 Detroit Lions 27, Arizona Cardinals 27 State Farm Stadium 📕 Sep 8, 2019



Detroit Lions 0	17	0	73—	27
Arizona Cardinals 0	3	3	18 3 —	27

For the 1st 3 quarters of Arizona's regular season opener, the visiting Lions were spoiling the debut of new head coach Kliff Kingsbury and rookie QB Kyler Murray. Early in the 4th quarter, Detroit went up 18 and to that point had held AZ to just 2 FGs. But down 24-6, Murray shrugged off a challenging start and led the Cards to 21 consecutive points. He threw one TD pass with 5:51 remaining to cut it to 8 and then with :43 left completed a TD pass and two-point conversion to force overtime. After each team notched a FG on their opening possession of OT, the game would end in a rare week 1 tie. In the 4th quarter and OT, Murray was 20-29 passing for 238 yards with 2 TDs & no INTs (116.7 rating). The game's leading receiver was the ageless Larry Fitzgerald (8-113, TD) who also set the franchise record for career games played (235).

Early on Detroit DB Tracy Walker picked off a Murray pass along the sideline midway thru the 1st, setting the Lions up at the AZ24. But on the next snap, LB Chandler Jones sacked QB Matthew Stafford forcing a fumble that Jones recovered himself. The next Lions drive reached the AZ37 and Matt Prater's 55-yard FG made it 3-0. Two plays into the ensuing DET possession, Stafford found WR Danny Amendola open down the right sideline for a 47-yard TD and a 10-0 lead. That lead increased to 17-0 on the next Lions series when Stafford capped a 9-play, 95-yard drive with a 9-yard pass to WR Kenny Golladay. AZ created a spark 2 minutes later when DET's Jamal Agnew muffed a punt and Trent Sherfield recovered at the DET8 with 1:40 before intermission. David Johnson's 7-yard run took it to the 1, but the Cards couldn't punch it in on either of the next 2 plays and Zane Gonzalez's 20-yard FG made it 17-3 at the half.

The 3rd quarter's only points came on a 42-yard Gonzalez FG but early in the 4th, Stafford hit rookie TE T.J. Hockenson with a 23-yard TD pass in the back of the end zone that made it 24-6. Three plays later the Cards faced a 3rd-n-14 at their own 22 when Fitzgerald hauled in a 41-yarder to the DET 37 that set-up another Gonzalez FG. With 5:57 left, Murray ended a 7-play, 70-yard drive with a 27-yard TD pass to David Johnson down the middle that made it an 8-point game (24-17). DET then advanced to its own 49 but AZ forced a punt that LB Dennis Gardeck tipped, setting the Cards up at their own 40. With under a minute to play, they reached the DET4 when Fitzgerald hauled in a TD pass and Christian Kirk tied the game with his catch on the 2-point conversion. AZ won the coin toss in OT and on the 2nd play of it Murray & Fitzgerald connected on a 45-yard pass to the DET23. The Cards would reach the 8 but no further and went up 3 on a 28-yard Gonzalez FG. The Lions responded by advancing to the AZ 15 where Prater's 33-yarder made it 27-27. Each team would get the ball once more. AZ advanced to the DET46 but punted on 4th-n-7 with 1:10 to go. The decision nearly paid off on a 3rd-n-9 at the DET15 with :11 left when Stafford was nearly picked by Tramaine Brock but the veteran DB could not hold on.

Scoring Drives

TEAM	QTR	TIME 14:07	SCORING PLAY	DET	ARI
Lions	2		M. Prater: 55-yard FG (10-43, 5:38)	3	0
Lions	2	12:23	D. Amendola: 47-vard pass from M. Stafford (M. Prater kick) (2-51, 0:46)	10	0
Lions	2	03:38	K. Golladay: 9-yard pass from M. Stafford (M. Prater kick) (9-95, 6:09)	17	Ó
Cardinals	2	01:19	Z. Gonzalez: 20-vard FG (4-6, 0:21)	17	3
Cardinals	3	04:38	Z. Gonzalez: 42-vard FG (8-42, 2:34)	17	6
Lions	4	14:47	T. Hockenson: 23-yard pass from M. Stafford (M. Prater kick) (10-82, 4:51)	24	6
Cardinals	4	11:09	Z. Gonzalez: 34-yard FG (10-58, 3:38)	24	9
Cardinals	4	05:57	D. Johnson: 27-yard pass from K. Murray (Z. Gonzalez kick) (7-70, 2:55)	24	16
Cardinals	4	00:43	L. Fitzgerald: 4-yard pass from K. Murray (9-60, 1:48)	24	22
Cardinals	5	07:17	Z. Gonzalez: 28-yard FG (7-65, 2:43)	24	27
Lions	5	03:48	M. Prater: 33-vard FG (8-60, 3:29)	27	27

Arizona Cardinale

Dotroit Lions

Detroit Lions							Arizona Card	imais						
PASSING Matthew Stafford TOTAL	ATT 45 45	CP YDS 27 385 27 385	SK/YD T 3/24 3/24	D LG 3 47 3 47	INT 0 0	RTG 110.0 110.0	PASSING Kyler Murray TOTAL	ATT 54 54	CP 29 29	YDS 308 308	5K/YD 5/33 5/33	TD 2 2	LG I 45 45	NT RTG 1 75.2 1 75.2
RUSHING Kerryon Johnson C.J. Anderson Matthew Stafford Ty Johnson Marvin Jones Jr. TOTAL	ATT 16 11 3 1 3 2	YDS 49 35 22 6 4 116	AVG 3.1 3.2 7.3 6.0 4.0 3.6		LG 9 9 12 6 4 12	TD 0 0 0 0 0	RUSHING David Johnson Kyler Murray Christian Kirk Chase Edmonds TOTAL	ATT 18 3 1 1 23		YDS 82 13 12 5 112	1	4.6 4.3 2.0 5.0 4.9	LG 18 9 12 5 18	TD 0 0 0 0
RECEIVING Danny Amendola T.J. Hockenson Kenny Golladay Marvin Jones Jr. J.D. McKissic Kerryon Johnson Jesse James Nick Bawden TOTAL	NO 7 6 4 4 2 2 1 1 27	YDS 104 131 42 56 24 13 15 0 385	AVG 14.9 21.8 10.5 14.0 12.0 6.5 15.0 0.0		LG 47t 39 13 23 12 7 15 0 47	TD 1 1 1 0 0 0 0 0 0 3	RECEIVING Larry Fitzgerald David Johnson KeeSean Johnson Christian Kirk Damiere Byrd Charles Clay Maxx Williams TOTAL	NO 8 6 5 4 4 1 1 29		YDS 113 55 46 32 42 5 15 308	1 1 1	4.1 9.2 9.2 8.0 0.5 5.0 0.6	LG 45 27t 15 10 19 5 15	TD 1 1 0 0 0 0 0 0 2
TOP DEFENSE Tracy Walker Rashaan Melvin Christian Jones	TOT 9 8 5	SOLO 9 8 5	AST 0 0 0	SCK 0.0 0.0 1.0	YDS 0.0 0.0 3.0	INT 1 0 0	TOP DEFENSE Jordan Hicks Budda Baker Chandler Jones	TOT 16 9 9		50L0 13 7 7	AST 3 2 2	SCK 0.0 0.0 1.0	0. 0.	0 0
FIELD GOALS Matt Prater TOTAL		I	FGA/FGM 2-2 2-2			PERCENT 100.0 100.0	FIELD GOALS Zane Gonzalez TOTAL			F	GA/FGM 4-4 4-4			PERCENT 100.0 100.0

Team Statistics	Lions	Cardinals
First Downs	23	21
Total Net Yards	477	387
Rushes/Net Yards	32/116	23/112
Net Passing	361	275
Pass Attempts/Completions	45/27	54/29
Had Intercepted	0	1
Sacked/Yards Lost	3/24	5/33
Punts/Average	8/39.3	8/47.5
Penalties/Yards	9/59	7/35
Fumbles/Lost	3/2	0/0
Possession Time	39:23	30:37





WEEK 2 Arizona Cardinals 17, Baltimore Ravens 23 70.126 M&T Stadium Sep 15, 2019



Arizona Cardinals 3 17 Baltimore Ravens 7 6 23 0

Recap
In week 2 at Baltimore, the Cardinals faced a Ravens team that scored 59 points and 8 touchdowns in its season opening win at Miami 7 days earlier. It was also a showdown of young, dynamic QBs pitting AZ's rookie Kyler Murray vs. BAL's 2nd-year player Lamar Jackson. Neither disappointed. Jackson threw for 272 yards and a pair of touchdowns while adding another 120 yards on the ground. Murray completed 25 of 40 passes for 349 yards and joined Cam Newton as the only players in NFL history to eclipse 300 passing yards in their 1st two career games. Early in the 4th quarter, Murray led a 79-yard TD drive that pulled the Cards to within 3 points. After a Ravens FG on the ensuing drive made it a 6-point game, AZ got it back twice more with the chance to score a go-ahead TD but was not able. WR Christian Kirk finished with his 1st career 100-yard day and led all receivers with 114 yards on 6 catches. Fellow wideout Larry Fitzgerald topped the century mark for the 2nd straight week and finished with 5 receptions for 104 yards. The loss dropped the Cards to 0-1-1 while the Ravens improved to 2-0.

Baltimore opened the scoring on its first possession when Jackson's 27-yard scoring pass to TE Mark Andrews capped a 7-play, 94-yard drive. The Ravens penetrated AZ territory on their next drive but turned it over on downs thanks to a Cards stop on 4th-n-3 at the AZ43. Murray then completed 4 straight passes to get AZ to the Ravens 4 but AZ came away with just a Zane Gonzalez FG that made it 7-3. After Justin Tucker's 33-yarder made it 10-3 on the next series, the Cards again marched into the red zone. They got as far as the 4 but had to settle for a short Gonzalez FG. The Ravens then went up 17-6 just before halftime thanks to a 1-yard Jackson TD pass to TE Hayden Hurst at the end of an 85-yard drive.

On its 1st possession of the 3rd quarter, the AZ offense again reached the Baltimore 5 thanks to 4 Murray completions that included a 40-yarder to Fitzgerald. For the 3rd time they came away with a Gonzalez FG and the score was 17-9. The next series saw the Ravens reach the 6 but they too had to settle for a short FG that made it 20-9 early in the 4th. On the next play from scrimmage, Murray & Fitzgerald connected to a 54-yard completion to the 25 and 3 plays later, David Johnson ran it in from a yard out. That TD combined with a Murray to KeeSean Johnson pass on the 2-point tyr made it 20-17 with 12:52 left. Tucker's 51-yard FG midway thru the 4th made it a 6-point game. The Cards would get the ball back twice more but could not threaten. With 3:13 remaining, the Ravens faced a 3rd-n-11 at their own 44 when Jackson hit rookie WR Marquise Brown deep down the right sideline for a 41-yard game that iced the game.

Scoring Drives

TEAM Ravens Cardinals Ravens Cardinals Ravens Cardinals Ravens Cardinals Ravens Cardinals Ravens	QTR 1 1 2 2 2 3 4 4 4	TIM 08:0 02: 14:0 08:0 03:4 09:1 14:1 12:0	1E 06 18 07 31 49 00 56 52	M. Andrev Z. Gonzale J. Tucker: Z. Gonzale H. Hurst: Z. Gonzale J. Tucker: D. Johnso J. Tucker:	PLAY vs: 27-yard p ez: 22-yard F 33-yard FG o ez: 21-yard F 1-yard pass o ez: 21-yard F 28-yard FG o n: 1-yard FG o	ass from G (7-53, (9-60, 3) G (13-8) From L. 3 G (9-81, (16-70, 9) I (4-79, (9-42, 3)	1 L. Jacks 2:16) :11) 3, 5:36) Jackson (3:48) 9:04) 2:04)	oon (J. Tu	cker kick) (7-	94, 3:56)							ARI 0 3 6 6 9 9 15 17	BAL 7 7 10 10 17 17 20 20 23
Arizona Ca	rdina	ls								Baltimore Ra	avens							
PASSING Kyler Murray TOTAL		40 40	25 25	YDS 349 349	SK/YD 3/20 3/20	TD 0 0	LG 54 54	INT 0 0	RTG 90.5 90. 5	PASSING Lamar Jackson TOTAL	ATT 37 37	CP 24 24	YDS 272 272	SK/YD 2/14 2/14	TD 2 2 2	LG 41 41	INT 0 0	RTG 104.8 104.8
RUSHING David Johnson Kyler Murray Chase Edmonds TOTAL		ATT 7 3 1 11		YDS 14 4 2 20	ž.	VG 2.0 1.3 2.0	l	.G 4 7 2 7	TD 1 0 0	RUSHING Lamar Jackson Mark Ingram Gus Edwards Justice Hill TOTAL	ATT 16 13 3 1 1		YDS 120 47 11 4 182		7.5 3.6 3.7 4.0 5.5		LG 19 16 4 4 19	TD 0 0 0 0
RECEIVING Christian Kirk Damiere Byrd Larry Fitzgerald Chase Edmonds Michael Crabtree Charles Clay David Johnson KeeSean Johnson		NO 6 6 5 2 2 1 1		YDS 114 45 104 15 13 6 0 31	2	.VG 9.0 7.5 0.8 7.5 6.5 6.0 0.0		LG 34 13 54 10 9 6 0	TD 0 0 0 0 0	RECEIVING Mark Andrews Marquise Brown Mark Ingram Hayden Hurst Justice Hill Miles Boykin Nick Boyle Patrick Ricard	NO 8 8 2 1 1 1 1		YDS 112 86 30 1 10 11 14 3		AVG 14.0 10.8 15.0 1.0 10.0 11.0 14.0 3.0		LG 28 41 20 1t 10 11 14 3	TD 1 0 0 1 0 0

KeeSean Johnson Maxx Williams TOTAL	1 1 25	31 21 349	2	1.0 1.0 4.0	31 21 54	0 0 0	Patrick Ricard Willie Snead IV TOTAL	1 1 24	272		3.0 5.0 1.3	5 41	0 0 2
TOP DEFENSE Budda Baker Jordan Hicks D.J. Swearinger Sr.	TOT 12 12 10	SOLO 6 10 8	AST 6 2 2	SCK 0.0 0.0 0.0	YDS 0.0 0.0 0.0	INT 0 0 0	TOP DEFENSE Brandon Carr Marlon Humphrey Anthony Averett	TOT 7 6 4	SOLO 6 5 4	AST 1 1 0	5CK 1.0 0.0 0.0	7.0 0.0 0.0	INT 0 0 0
FIELD GOALS Zane Gonzalez TOTAL		FG	3-3 3-3		ا	PERCENT 100.0 100.0	FIELD GOALS Justin Tucker TOTAL		FC	3-3 3-3 3-3			PERCENT 100.0 100.0

Team Statistics	Cardinals	Ravens
First Downs	15	26
Total Net Yards	349	440
Rushes/Net Yards	11/20	33/182
Net Passing	329	258
Pass Attempts/Completions	40/25	37/24
Had Intercepted	, O	, O
Sacked/Yards Lost	3/20	2/14
Punts/Average	5/53.4	3/43.0
Penalties/Yards	8/70	10/62
Fumbles/Lost	1/0	2/0
Possession Time	22:22	37:38





WEEK 3

Carolina Panthers 38, Arizona Cardinals 20 60,104 State Farm Stadium Sep 22, 2019



Carolina Panthers 0	14	14	10	_	38
Arizona Cardinals 7	3	10	Λ	_	20

Recap
Hosting the Panthers in week 3, the Cardinals took a 17-14 lead early in the 3rd quarter on a 3-yard TD catch & run by RB David Johnson. From there, though, Carolina outscored Arizona 24-3 on the strength of big plays, a pair of AZ turnovers and the right arm of young back-up QB Kyle Allen. The Scottsdale native and one-time college teammate of Cards starter Kyler Murray made his 2nd career start in place of Cam Newton and threw for 261 yards and 4 TDs. Two of the TD passes went to TE Greg Olsen while RB Christian McCaffrey ran for 153 yards and a score to pace the Panthers.

On the game's opening drive, Carolina reached the AZ15 where they faced a 3rd-n-5. Cards LB Chandler Jones came off the edge and strip-sacked Allen, forcing a fumble that he recovered himself at the CAR26. From there the AZ offense methodically moved 74 yards in 14 plays and Murray ended it with a 1-yard TD pass to Larry Fitzgerald. On that drive Murray completed 7 of 8 passes and ran 3 times for 28 yards. Carolina answered quickly. WR Curtis Samuel's 5-yard catch in the back of the end zone capped an 11-play, 75-yard drive and the game was tied at 7 early in the 2nd. Late in the quarter, the Cards advanced to the CAR18 and Zane Gonzalez's 34-yard FG made it 10-7 with 1:36 to go before halftime. That was more than enough time for Carolina. On the 3rd play of the next drive, Allen connected on a deep crossing pattern with WR D.J. Moore who turned it into a 52-yard score. The Cardinals nearly answered on the next snap from scrimmage when Murray appeared to hit Christian Kirk on a huge pass play down the deep middle but the WR could not hold on and the Panthers led 14-10 at intermission.

The Cards got the ball to open the 2nd half and took the lead on that possession; on 3rd-n-goal from the 3, Murray hit Johnson with a short pass that the RB muscled into the end zone to give AZ a 3-point lead. The Panthers again had an answer and ended a 7-play, 80-yard drive with Allen's 3-yard scoring pass to Olsen that put Carolina back up 21-17. The Cards looked like they'd reclaim the lead when WR Trent Sherfield was wide open down the left sideline but he and Murray could not connect and a 47-yard Gonzalez FG trimmed the lead to 1. However, on the 2nd play of the next drive McCaffrey would burst thru the middle for a 76-yard 1D runhat made it 28-20. Things went from bad to worse for AZ two plays later when CB Donte Jackson picked off Murray and returned it to the AZ22. Another 3-yard Olsen TD catch followed and in the blink of an eye, the Panthers suddenly had a 15-point lead with 13:32 remaining. The Cardinals would get no closer and a 36-yard Joey Slye FG with 4:27 left provided the game's final points.

Scoring Drives

TEAM	QTR	TIME 04:30	SCORING PLAY	CAR	ARI
Cardinals	1	04:30	L. Fitzgerald: 1-yard pass from K. Murray (Z. Gonzalez kick) (14-74, 6:17)	0	7
Panthers	2	14:09	C. Samuel: 5-vard pass from K. Allen (J. Slve kick) (11-75, 5:21)	7	7
Cardinals	2	01:36	Z. Gonzalez: 34-vard FG (15-53, 5:58)	7	10
Panthers	2	00:49	D. Moore: 52-yard pass from K. Allen'(J. Slye kick) (3-75, 0:47)	14	10
Cardinals	3	11:20	D. Johnson: 3-vard pass from K. Murrày (Z. Gonzależ kick) (9-75, 3:40)	14	17
Panthers	3	07:44	G. Olsen: 3-yard pass from K. Allen (J. Slye kick) (7-80, 3:36)	21	17
Cardinals	3	02:47	Z. Gonzalez: 47-vard FG (12-49, 4:50)	21	20
Panthers	3	01:53	C. McCaffrey: 76-vard run (J. Slye kick) (2-84, 0:54)	28	20
Panthers	4	13:32	G. Olsen: 3-vard pass from K. Allen (J. Slye kick) (6-22, 2:42)	35	20
Panthers	4	04:27	J. Slye: 36-yard FG (4-4, 0:18)	38	20

Carolina Panthe	ers						Arizona Card	dinals						
PASSING Kyle Allen TOTAL	ATT Cl 26 19 26 19	P YDS 9 261 9 261	SK/YD 2/21 2/21	TD L 4 5 4 5	G INT 2 0 2 0	RTG 144.4 144.4	PASSING Kyler Murray TOTAL	ATT 43 43	CP 30 30	YDS 173 173	SK/YD 8/46 8/46	TD 2 2	LG INT 23 2 23 2	73.1 73.1
RUSHING Christian McCaffrey D.J. Moore Reggie Bonnafon Alex Armah Kyle Allen TÖTAL	ATT 24 1 2 1 3 3 3 1	YDS 153 12 5 4 -1 173	AVG 6.4 12.0 2.5 4.0 -0.3 5.6		LG 76t 12 4 4 1 76	TD 1 0 0 0 0	RUSHING Kyler Murray David Johnson Chase Edmonds TOTAL	ATT 8 11 3 22		YDS 69 37 15 121		VG 3.6 3.4 5.0 5.5	LG 20 15 8 20	TD 0 0 0 0
RECEIVING Greg Olsen Curfis Samuel Christian McCaffrey Jarius Wright Alex Armah Chris Hogan D.J. Moore	NO 6 5 3 2 1 1 1 19	YDS 75 53 35 38 2 6 52 261	AVC 12.5 10.6 11.7 19.0 2.0 6.0 52.0 13.7))))	LG 20 15 18 33 2 6 52t 52	TD 2 1 0 0 0 0 0 1 4	RECEIVING Christian Kirk David Johnson Larry Fitzgerald KeeSean Johnson Damiere Byrd Michael Crabtree Charles Clay Chase Edmonds TOTAL	NO 10 6 5 3 2 2 2 1 1 30		YDS 59 28 36 13 9 9 10 173	1	VG 5.9 4.7 7.2 4.3 4.5 4.5 9.0 0.0 5.8	LG 13 17 23 5 11 6 9 10 23	TD 0 1 1 0 0 0 0 0 2
TOP DEFENSE Shaq Thompson Luke Kuechly Eric Reid	TOT 11 10 6	SOLO 9 8 6	AST 2 2 0	SCK 1.0 0.0 1.0	YDS 4.0 0.0 1.0	INT 0 0 0	TOP DEFENSE Haason Reddick Jordan Hicks Budda Baker	TOT 11 11 6	9	8 7 4	AST 3 4 2	SCK 0.0 0.0 0.0	YDS 0.0 0.0 0.0	INT 0 0 0
FIELD GOALS Joey Slye TOTAL		F	GA/FGM 1-1 1-1			PERCENT 100.0 100.0	FIELD GOALS Zane Gonzalez TOTAL			F	GA/FGM 2-2 2-2			PERCENT 100.0 100.0

ream Statistics	Pantners	Cardinais
First Downs	21	21
Total Net Yards	413	248
Rushes/Net Yards	31/173	22/121
Net Passing	240	127
Pass Attempts/Completions	26/19	43/30
Had Intercepted	0	2
Sacked/Yards Lost	2/21	8/46
Punts/Average	3/48.3	5/42.4
Penalties/Yards	3/35	7/52
Fumbles/Lost	2/1	0/0
Possession Time	28:16	31:44

Caudinal





WEEK 4

Seattle Seahawks 27, Arizona Cardinals 10 📕 State Farm Stadium 🌉 Sep 29, 2019



Seattle Seahawks	10	10	0	7	_	27
Arizona Cardinals	0	3	0	7	_	10

Recap
In a week 4 match-up that was the 1st divisional contest for each team, the Cardinals hosted the Seahawks at State Farm Stadium. The game was nearly even in most statistical categories including 1st downs (21-20), offensive plays (59-59) rushing yards (115-115) and passing yards (225-206). But in the only category that counts, Seattle outscored the Cards 27-10 by capitalizing on its big plays and scoring opportunities while the Cards did not. With the victory, the Seahawks improved to 3-1 while Arizona fell to 0-3-1.

RB David Johnson led the Cardinals with 139 total yards from scrimmage, including 99 receiving yards on 8 catches. With his 5 receptions, WR Larry Fitzgerald moved passed TE Tony Gonzalez into 2nd place on the NFL's all-time receptions list behind only Jerry Rice.

Arizona got the ball to open the game and advanced to the Seattle 25 on that possession but came away with no points when Zane Gonzalez was wide on his 43-yard FG try. It was his first miss of the year after starting the season 9-for-9 on FGs. The Seahawks then moved 52 yards in 10 plays to the AZ15 but their drive stalled there and Jason Myers' 33-yard kick made it 3-0. Two plays to the lead instantly grew to 10-0 when Seahawks DE Jadeveon Clowney snared Kyler Murray's screen pass attempt to David Johnson near the line of scrimmage and returned it 27 yards for a TD. On the next AZ drive, Murray & Johnson did connect, this time on a short pass that the RB took that 31 yards down the middle of the field. It led to a 33-yard Gonzalez FG that made it 10-3. But Seattle would push it to 17-3 on the next series when consecutive Russell Wilson passes picked up 32 & 28 yards and his 9-yard TD toss to TE Will Dissly capped the drive. The Cards were in position to answer on their next series when they reached the SEA30 but another FG miss – this one from 48 – kept the Seahawks lead at 14. A short Myers FG (24) in the closing seconds of the half made it 20-7 at intermission.

The AZ defense forced punts on all 3 Seattle possessions in the 3td quarter and when Murray capped an 8-play, 80-yard drive with his 1st career rushing TD (9 yards), the score was 20-10 with 10:21 remaining. However, SEA would chew off most of that time on its next drive. It covered 75 yards in 15 plays and consumed 8:08. The possession was aided by a pair of AZ personal fouls and ended with a 9-yard C.J. Prosise TD run that made the final score 27-10.

Scoring Drives

EEAM Seahawks Seahawks Cardinals Seahawks Seahawks Cardinals Seahawks	1 1 2 2 2 4 4	04:59 04:15 13:49 10:48 00:17 10:21 02:13	J. Clow Z. Gonz W. Diss J. Myer	s: 33-yard F ney: 27-yard alez: 33-var	l interce d FG (12 ass from G (10-50	ption ret -60, 5:20 R. Wilso . 3:53)	5) n (J. Mye	rs kick) (6-7	5, 3:01)							3 10 10 17 20 20 27	0 0 3 3 3 10 10
Seattle Sea	ahawks								Arizona Car	dinals							
PASSING Russell Wilson	ATT 28 28	22	YDS 240 240	SK/YD 4/15 4/15	TD 1	LG 32 32	INT 0	RTG 114.3	PASSING Kyler Murray TOTAI	ATT 32 32	CP 22 22	YDS 241 241	SK/YD 4/35 4/35	TD 0	LG 31	INT 1	RTG 77.7

Scattle Scallav	W INS								Alizona Cara	iiiuis							
PASSING Russell Wilson TOTAL	ATT 28 28	CP 22 22	YDS 240 240	SK/YD 4/15 4/15	TD 1 1	LG 32 32	INT 0 0	RTG 114.3 114.3	PASSING Kyler Murray TOTAL	ATT 32 32	CP 22 22	YDS 241 241	SK/YD 4/35 4/35	TD 0 0	LG 31 31	INT 1 1	77.7 77.7
RUSHING Chris Carson Russell Wilson C.J. Prosise TOTAL	ATT 22 2 3 27		YDS 104 7 4 115		4.7 3.5 1.3 4.3		LG 12 5 9t 12	TD 0 0 1 1	RUSHING David Johnson Chase Edmonds Kyler Murray Christian Kirk Andy Isabella TOTAL	ATT 11 6 4 1 1 23		YDS 40 37 27 6 5 115		3.6 6.2 6.8 6.0 5.0		LG 14 10 15 6 5	TD 0 0 1 0 0 1
RECEIVING Will Dissly Chris Carson Tyler Lockett Jaron Brown Luke Willson DK Metcalf David Moore TOTAL	NO 7 4 4 3 2 1 1 22		YDS 57 41 51 50 26 6 9 240	1 1 1	8.1 10.3 12.8 16.7 13.0 6.0 9.0		LG 17 17 28 32 17 6 9	TD 1 0 0 0 0 0 0	RECEIVING David Johnson Larry Fitzgerald Christian Kirk KeeSean Johnson Charles Clay Maxx Williams Trent Sherfield TOTAL	NO 8 5 4 2 1 1 1 22		YDS 99 47 37 19 3 21 15 241	-	AVG 12.4 9.4 9.3 9.5 3.0 21.0 15.0		LG 31 15 18 11 3 21 15	TD 0 0 0 0 0 0 0
TOP DEFENSE Bobby Wagner K.J. Wright Shaquill Griffin	TOT 11 7 7	SO	6 2 3	AST 5 5 4	\$0 0 0	.0	YDS 0.0 0.0 0.0	INT 0 0 0	TOP DEFENSE Jordan Hicks Haason Reddick D.J. Swearinger Sr.	TOT 12 10 8		50L0 10 5 6	AST 2 5 2	SCI 0.5 1.0 0.0	5	YDS 2.5 0.0 0.0	INT 0 0 0
FIELD GOALS Jason Myers TOTAL			F	GA/FGM 2-2 2-2				PERCENT 100.0 100.0	FIELD GOALS Zane Gonzalez TOTAL			F	GA/FGM 3-1 3-1			ı	PERCENT 33.3 33.3

Team Statistics	Seahawks	Cardinals
First Downs	21	20
Total Net Yards	340	321
Rushes/Net Yards	27/115	23/115
Net Passing	225	206
Pass Attempts/Completions	28/22	32/22
Had Intercepted	0	1
Sacked/Yards Lost	4/15	4/35
Punts/Average	4/42.8	3/47.0
Penalties/Yards	7/65	7/44
Fumbles/Lost	3/0	0/0
Possession Time	33:24	26:36





26

WEEK 5

Arizona Cardinals 26, Cincinnati Bengals 23
46.012 Paul Brown Stadium Cct 6, 2019



Arizona Cardinals	7	6	0	13	_	26
Cincinnati Rengals	3	3	3	14	_	23

The Cards offense amassed 514 total yards, its most since 2015, and gained 266 rushing yards, the most since 2011. QB Kyler Murray led the way with 93 rushing yards (10 attempts), the 3rd-highest total ever by a Cardinals QB and the most since 1958. Arizona would need every single one of them to earn a hard-fought 26-23 walk-off victory in Cincinnati. RB Chase Edmonds' 37-yard TD scamper down the left sideline put the Cards up 23-9 with 7:13 to play. But the Bengals, who had been held out of the end zone all game, mounted back-to-back TD drives and tied the contest at 23 with exactly 2:00 remaining. That was just enough time for Murray to lead the Cardinals down the field and set-up Zane Gonzalez's 31-yard FG that sailed thru the uprights as time expired. The win improved AZ to 1-3-1 on the season while Cincy fell to 0-5. It came just 4 days after the passing of long-time Cards owner Bill Bidwill and was also the first win for 1st-year head coach Kliff Kingsbury; both occasions were marked with game ball presentations in the post-game locker room.

The Bengals opened the game's scoring on their 1st offensive possession, moving 65 yards in 12 plays but came away with just 3 points via a 23-yard Randy Bullock FG. RB Joe Mixon ran 8 times for 60 yards on that drive but the rest of the game would be limited to just 33 yards on 11 rushes. The Cards answered with a lengthy drive of their own that penetrated deep into Bengals territory. Looking at 4th-n-2 from the 6, Kingsbury opted to go for it and Murray validated his faith by taking it 6 yards off the left side for a TD. Up 7-3, AZ had a chance for more its next possession but it stalled at the 19 and Gonzalez was wide right from 37 yards. Later in the 2nd quarter, he was true from 23, capping a 12-play, 75-yard AZ drive and the Cards were up 10-3. Brandon Wilson returned the ensuing kickoff 52 yards to midfield and that set-up a 48-yard Bullock FG that made it 10-6. In the closing seconds of the 1st half, AZ reached the Cincy 1-yard line but got no closer and Gonzalez's 20-yarder made it 13-6 at intermission.

Bullock provided the only points of the 3rd quarter when his 23-yarder midway thru made it 13-9. On the Bengals next possession, they faced a 4th-n-1 at their own 42 and went for it but the Cards D stopped Andy Dalton at the line of scrimmage to turn it over on downs. Three plays later, the Cards had a 3rd-n-7 at the 39 when Murray lofted it down the middle and Pharoh Cooper made a diving catch for a 28-yard gain to 11. That led to another short Gonzalez FG, this one from 22 that made it 16-9 early in the 4th. After a Bengals punt, the Cards moved to the CIN37 on a 17-yard completion to David Johnson. On the next play, Edmonds ran it round the left end for the TD that gave AZ a 14-point lead midway thru the 4th. The Bengals would not go away. Dalton led them 79 yards in 10 plays and threw a 2-yard TD toss to Auden Tate, trimming the deficit to 7. After a 3-n-out by the Cards, CIN took over at its 19 with 3:41 left. A 29-yard completion to Tyler Boyd moved it to the 48. After back-to-back runs gained 10, Dalton hit Boyd for a 42-yard TD crossing the deep middle to tie it. AZ's offense then rose to the occasion. After an 8-yard Johnson run on the 1st play, the RB hauled in a 24-yard pass from Murray, tight-roping the sideline in front of the Cincy bench. A play later Murray scrambled 24 yards to the 15 and a play after that, Gonzalez nailed the game winner from 31.

Scoring Drives

TEAM	QTR	TIME 08:28	SCORING PLAY	ARI	CIN
Bengals	1	08:28	R. Bullock: 23-vard FG (12-65, 5:39)	0	3
Cardinals	1	03:40	K. Murray: 6-yard run (Ż. Gonzalez Kick) (9-68, 4:48)	7	3
Cardinals	2	05:09	Z. Gonzalez: 23-yard FG (12-75, 5:01)	10	3
Bengals	2	03:27	R. Bullock: 48-yard FG (5-20, 1:42)	10	6
Cardinals	2	00:00	Z. Gonzalez: 20-yard FG (12-73, 3:27)	13	6
Bengals	3	08:34	R. Bullock: 23-yard FG (15-70, 6:26)	13	9
Cardinals	4	13:25	Z. Gonzalez: 22-yard FG (7-38, 3:12)	16	9
Cardinals	4	07:13	C. Edmonds: 37-yard run (Z. Gonzalez kick) (6-78, 3:08)	23	9
	4	04:08	A. Tate: 2-yard pass from A. Dalton (R. Bullock kick) (10-79, 3:05)	23	16
Bengals Bengals	4	02:00	T. Boyd: 42-yard pass from A. Dalton (R. Bullock kick) (4-81, 1:41)	23	23
Cardinals	4	00:00	7. Gonzalez: 31-yard FG (6-62, 2:00)	26	23
caramats	·		2. doi:20.02. 31 yara 10 (0 02, 2.00)		

Arizona Cardinal	S								Cincinnati E	Bengals							
PASSING Kyler Murray TOTAL	32 32	20 20	YDS 253 253	SK/YD 1/5 1/5	0 0	LG 28 28	INT 0 0	87.1 87.1	PASSING Andy Dalton TOTAL	ATT 38 38	CP 27 27	YDS 262 262	SK/YD 1/0 1/0	TD 2 2	LG 42 42	INT 0 0	RTG 107.6 107.6
RUSHING Kyler Murray David Johnson Chase Edmonds Andy Isabella KeeSean Johnson TOTAL	ATT 10 17 8 2 1 38		YDS 93 91 68 11 3		VG 9.3 5.4 8.5 5.5 8.0 7.0	3	.G 24 17 7t 6 3	TD 1 0 1 0 0 2	RUSHING Joe Mixon Giovani Bernard Andy Dalton TOTAL	ATT 19 2 2 2 23		YDS 93 10 5 108		4.9 5.0 2.5 4.7		LG 18 9 5 18	TD 0 0 0 0
RECEIVING Larry Fitzgerald Chase Edmonds David Johnson Keesean Johnson Pharoh Cooper Charles Clay Maxx Williams Trent Sherfield TOTAL	NO 6 3 3 2 1 1 2 0		YDS 58 18 65 22 33 27 7 23 253	2 1 2	9.7 6.0 11.7 7.3 6.5 17.0 7.0 13.0 2.7	1 2 2	.G 17 8 24 9 28 27 7 7 23	TD 0 0 0 0 0 0 0 0	RECEIVING Tyler Boyd Damion Willis Auden Tate Giovani Bernard C.J. Uzomah Tyler Effert Alex Erickson Joe Mixon Stanley Morgan TOTAL	NO 10 4 3 3 2 2 2 1 1 1 1 2 7		YDS 123 38 26 16 16 14 7 16 6		AVG 12.3 9.5 8.7 5.3 8.0 7.0 7.0 16.0 6.0 9.7		LG 42t 12 15 7 8 7 7 16 6 42	TD 1 0 1 0 0 0 0 0 0
TOP DEFENSE Byron Murphy Jr. Jalen Thompson Jonathan Bullard	TOT 9 8 8		SOLO 8 5 6	AST 1 3 2	SCI 0.0 0.0 0.0))	YDS 0.0 0.0 0.0	INT 0 0 0	TOP DEFENSE Nick Vigil Shawn Williams Dre Kirkpatrick	TO 11 11	3	50L0 6 11 6	AST 7 2 2 2	SC 0. 0. 0.	0	YDS 0.0 0.0 0.0	INT 0 0 0
FIELD GOALS Zane Gonzalez TOTAL			F	GA/FGM 5-4 5-4				PERCENT 80.0 80.0	FIELD GOALS Randy Bullock TOTAL			F	GA/FGM 3-3 3-3				PERCENT 100.0 100.0

Team Statistics	Cardinals	Bengals
First Downs	26	21
Total Net Yards	514	370
Rushes/Net Yards	38/266	23/108
Net Passing	248	262
Pass Attempts/Completions	32/20	38/27
Had Intercepted	0	0
Sacked/Yards Lost	1/5	1/0
Punts/Average	3/50.0	3/49.0
Penalties/Yards	12/96	7/60
Fumbles/Lost	0/0	1/0
Possession Time	31:03	28:57





WEEK 6

Atlanta Falcons 33, Arizona Cardinals 34 State Farm Stadium 🔲 Oct 13, 2019



Atlanta Falcons 7	3	10	13	_	33
Arizona Cardinals 3	17	7	7	_	34

The Cardinals offense scored on its first 5 possessions of the game (3 TDs, 2 FGs) for the first time since 2009 and held a 27-10 lead early in the 3rd quarter. However, the visiting Falcons would catch fire and comeback with 23 points in the 2nd half of a back-n-forth affair that would come down to the wire. Cards RB David Johnson scored his 2nd TD of the game with a diving catch of a Kyler Murray pass in the end zone that put AZ up 34-27 with 5:12 remaining. ATL QB Matt Ryan quickly led the Falcons down the field and with 1:53 remaining tossed a 12-yard scoring pass to RB Devonta Freeman; however on the pivotal game-tying PAT, veteran Matt Bryant missed it to the left. Needing one 1st down to salt the game away, Murray ran for exactly 5 on 3rd-n-5 to win the game. The rookie signal-caller was sharp all afternoon, completing 27 of 37 passes for 340 yards with 3 TDs, no INTs and no sacks while finishing with a 128.2 passer rating. The win was Arizona's 2nd straight and improved the Cards to 2-3-1 on the season. For the Falcons, it was their 4th straight loss and dropped them to 1-5.

Atlanta opened the scoring on the game's 1st series when Ryan's 9-yard TD pass to WR Calvin Ridley capped a 10-play, 80-yard drive. The Cards answered with a 39-yard Zane Gonzalez FG and then took the lead on their next possession. Murray hit WR Damiere Byrd with a 58-yard bomb to the 1 and 2 plays later, he found RB Chase Edmonds for a TD. A 9-yard sack by Corey Peters and Rodney Gunter on 3rd down sent the Falcons 3-n-out and the Cards moved quickly. On 3 consecutive plays AZ moved to the 1 thanks to a 17-yard Johnson run, a 30-yard Johnson catch-n-run, and a short pass to Edmonds that picked up 31. From there Johnson punched it in from a yard away to make it 17-7. A 29-yard Bryant FG made it 17-10 but just before intermission, Gonzalez pushed the lead back to 10 with his 22-yard FG, making it 20-10 at halftime.

The Cards got the ball to open the 2nd half and advanced to the ATL35 where they faced a 4th-n-2. Opting to go for it, TE Charles Clay moved the chains on a 6-yard catch. Two plays later, his fellow TE Maxx Williams caught a cross-field pass from Murray that he took for a TD. Down 27-10, Atlanta started its comeback. A 44-yard Bryant FG was followed by a 93-yard scoring drive that ended when Freeman & Ryan connected on a 7-yard TD pass that made it 27-20 with 1:02 left in the 3rd. After an AZ punt, Ryan moved the Falcons 83 yards in 8 plays and found TE Austin Hooper with a 6-yard game-tying TD. After the teams traded punts, the Cardinals advanced deep into ATL territory and faced a 3rd-n-5 at the 14. Murray lofted a pass into the end zone in Johnson's direction and despite being interfered with, the RB made an incredible diving grab to put AZ up 34-27. The Falcons were not done. Ryan led them 75 yards in 7 plays and again found Freeman for a TD. But this time Bryant did not add the PAT and the Cards still led by 1 with 1:53 remaining. Because ATL had 2 timeouts, one AZ 1st down would be enough to end the game. On 3rd-n-5, Murray kept it around the right end and the spot gave the Cards the pivotal 1st down.

Scoring Drives

TEAM	QŢR	TIME 09:23	SCORING PLAY	A <u>T</u> L	ARI
Falcons	1	09:23	C. Ridley: 9-yard pass from M. Ryan (M. Bryant kick) (10-80, 5:37)	/	0
Cardinals	1	05:41	Z. González: 39-yard FG (9-57, 3:42)	7	3
Cardinals	2	13:02	C. Edmonds: 2-vard pass from K. Murray (Z. Gonzalez kick) (9-86, 4:52)	7	10
Cardinals	2	09:02	D. Johnson: 1-yard run (Z. Gonzalez kičk) (4-79, 1:52)	7	17
Falcons	2	03:37	M. Bryant: 29-yard FG (11-64, 5:25)	10	17
Cardinals	2	00:04	Z. Goňzalez: 2ž-yard FG (15-71, 3:33)	10	20
Cardinals	3	11:25	M. Williams: 20-yard pass from K. Murray (Z. Gonzalez kick) (9-64, 3:35)	10	27
Falcons	3	07:46	M. Bryant: 44-vard FG (8-49, 3:39)	13	27
Falcons	3	01:02	D. Fréeman: 7-yard pass from M. Ryan (M. Bryant kick) (10-93, 4:34)	20	27
Falcons	4	10:50	A. Hooper: 6-yard pass from M. Ryan (M. Bryant kick) (8-83, 3:12)	27	27
Cardinals	4	05:12	D. Johnson: 14-yard pass from K. Murray (Z. Gonzaleź kick) (5-45, 2:00)	27	34
Falcons	4	01:53	D. Freeman: 12-vard pass from M. Rvan (kick failed) (7-75, 3:19)	33	34

Atlanta Falcons

Atlanta Falcons									Arizona Card	inals							
PASSING Matt Ryan TOTAL	36 36	CP 30 30	YDS 356 356	SK/YD 2/15 2/15	TD 4 4	LG 30 30	INT 0 0	RTG 144.9 144.9	PASSING Kyler Murray TOTAL	ATT 37 37	CP 27 27	YDS 340 340	SK/YD 0/0 0/0	TD 3 3	LG 58 58	INT 0 0	RTG 128.2 128.2
RUSHING Devonta Freeman Matt Ryan Ito Smith Keith Smith TOTAL	ATT 19 2 3 1 25		YDS 88 7 6 2 103		4.6 3.5 2.0 2.0 4.1		LG 15 6 3 2 15	TD 0 0 0 0 0	RUSHING Chase Edmonds David Johnson Kyler Murray Pharoh Cooper TOTAL	ATT 5 12 11 1 29		YDS 34 34 32 2 102		6.8 2.8 2.9 2.0 3.5		LG 15 17 14 2 17	TD 0 1 0 0
RECEIVING Austin Hooper Julio Jones Calvin Ridley Devonta Freeman Mohamed Sanu Jaeden Graham Kaleb McGary Luke Stocker Russell Gage TOTAL	NO 8 8 4 3 3 1 1 1 1 3 0		YDS 117 108 48 30 29 21 -3 0 6		AVG 14.6 13.5 12.0 10.0 9.7 21.0 -3.0 0.0 6.0 11.9		LG 30 22 23 12t 15 21 -3 0 6 30	TD 1 0 1 2 0 0 0 0 0	RECEIVING David Johnson Larry Fitzgerald Maxx Williams Pharoh Cooper Charles Clay Chase Edmonds Damiere Byrd KeeSean Johnson Trent Sherfield TOTAL	NO 6 6 3 3 2 2 2 2 2 1 27		YDS 68 69 34 16 8 33 60 14 38 340		AVG 11.3 11.5 11.3 5.3 4.0 16.5 30.0 7.0 38.0 12.6		LG 30 22 20t 7 6 31 58 7 38 58	TD 1 0 1 0 0 1 0 0 0 0 0 0 0 0 0 0 0 0 0
TOP DEFENSE De'Vondre Campbell Deion Jones Grady Jarrett	TOT 9 6 6		SOLO 8 5 2	AST 1 1 4	SC 0. 0. 0.	.0 .0	YDS 0.0 0.0 0.0	INT 0 0 0	TOP DEFENSE Haason Reddick Jordan Hicks Budda Baker	TOT 9 9 8		SOLO 6 6 6	AST 3 3 2	0	.0 .0 .0	YDS 0.0 0.0 0.0	INT 0 0 0
FIELD GOALS Matt Bryant TOTAL			F	GA/FGM 2-2 2-2				PERCENT 100.0 100.0	FIELD GOALS Zane Gonzalez TOTAL			F	GA/FGM 2-2 2-2				PERCENT 100.0 100.0

Team Statistics	Falcons	Cardinals
First Downs	31	24
Total Net Yards	444	442
Rushes/Net Yards	25/103	29/102
Net Passing	341	340
Pass Attempts/Completions	36/30	37/27
Had Intercepted	0	. 0
Sacked/Yards Lost	2/15	0/0
Punts/Average	3/43.3	3/52.0
Penalties/Yards	8/72	8/57
Fumbles/Lost	1/0	0/0
Possession Time	32:47	27:13





WEEK 7 Arizona Cardinals 27, New York Giants 21 73,577 MetLife Stadium Oct 20, 2019



Arizona Cardinals 14 27 New York Giants 0 7

On a dreary, drizzly Sunday afternoon at the Meadowlands, the Cardinals extended their win streak to 3 games and improved to 3-3-1 on the season with a 27-21 road win over the Giants. Second-year RB Chase Edmonds saw the most extensive action of his young career, carrying the load due to a David Johnson ankle injury, and he was exceptional. Playing just 18 miles from the Fordham campus where he starred in college, Edmonds ran for 126 yards and 3 TDs, both career bests. The defense was buoyed by the return of all-pro CB Patrick Peterson from a 6-game suspension and led by star LB Chandler Jones whose career-high 4 sacks were all game-altering. In all, AZ dropped NYG rookie QB 8 times, including 7 in the 2nd half and 3 that forced fumbles.

Despite the early east coast start, the Cards started out on fire. On the game's opening series, QB Kyler Murray was 7-7 passing for 46 yards as AZ moved 75 yards in 13 plays; along the way they converted three 3rd downs and a 4th down. Edmonds capped the drive with his 20-yard TD run around the left side. It was the 1st of 3 scoring runs of 20+ yards for Edmonds – something accomplished just 5 other times in NFL history. On the ensuing NYG drive, Chandler Jones' 1st sack backed the Giants into a 3rd-n-13 and was followed by AZ's 1st INT of the year, this one courtesy of LB Jordan Hicks that set the offense up at the NY32. Two Edmonds runs moved it to the 20 and from there he took a delayed handoff and ran up the middle for a score that made it 14-0. Zane Gonzalez's 47-yard FG early in the 2nd extended the lead to 17-0 but the Giants would soon storm back. Their next drive went 79 yards in 4 plays and ended with Jones' 28-yard pass to TE Rhett Ellison. Three snaps later, a lengthy sack on 3rd down forced the Cards to punt from deep in their own end zone; it was blocked by NYG S Michael Thomas and recovered by RB Eli Penny for a TD that pulled the Giants to within 3 with 9:52 left in the half. Just before intermission, NY was driving and had reached the AZ37 but a hold backed them up and the half ended with the Cards leading 17-14.

Midway thru the 3rd, the Giants were again at the AZ37 and trailing by just 3. But on 2nd-n-8 from there, Chandler Jones again got to Daniel Jones, forcing a fumble that he recovered himself at the AZ49. An 11-yard Murray scramble and late hit moved it to the NY22 and from there Edmonds again raced around the left end for his 3rd TD of the day. Down 10 late in the 3rd, NY was again on the move and reached the AZ25. But another Jones sack helped stall the drive and Aldrick Rosas' 37-yard FG try bounced off the right upright. Midway thru the 4th, the Giants capped an 8-play, 82-yard drive with a 7-yard TD run from Saquon Barkley who returned to the lineup after a 3-game absence caused by an ankle injury. Trailing by just 3, NY would get the ball back at its own 25 with 4:23 remaining. They picked up 13 yards on a 1st down completion but on the next play, Jones' 4th sack of the game resulted in a big 8-yard loss. After Barkley picked up just 3 on a 3rd-n-18 draw, NY went for it on 4th-n-15 at its own 33 with 2:35 remaining. Coming untouched on a corner blitz, Peterson leveled Jones forcing a fumble that LB Haason Reddick recovered at the NY17. Three runs forced NY to exhaust its remaining timeouts and Gonzalez's 35-yard FG made it 27-21 with 2:09 left. Sacks by LBs Terrell Suggs and Brooks Reed on the next possession effectively ended the game.

Scoring Drives

TEAM OTR TIME SCORING PLAY Cardinals 1 08:14 C. Edmonds: 20-yard run (Z. Gonzalez kick) (13-75, 6:46) 7 7 7 7 7 7 7 7 7	NYG 0 0 7 14 14 21 21
---	--

Arizona Cardina	ls								New York Gi	ants							
PASSING Kyler Murray TOTAL	ATT 21 21	CP 14 14	YDS 104 104	SK/YD 2/15 2/15	TD 0 0	LG 12 12	INT 0 0	78.3 78.3	PASSING Daniel Jones TOTAL	ATT 35 35	CP 22 22	YDS 223 223	SK/YD 8/67 8/67	TD 1 1	LG 28 28	INT 1 1	78.6 78.6
RUSHING Chase Edmonds Kyler Murray David Johnson TOTAL	ATT 27 10 1 38		YDS 126 28 2 156		VG 4.7 2.8 2.0 4.1		2t 11 2 22	TD 3 0 0 3	RUSHING Saquon Barkley Daniel Jones TOTAL	ATT 18 4 22		YDS 72 35 107		VG 4.0 3.8 i.9	LG 20 11 20		TD 1 0 1
RECEIVING Pharoh Cooper Andy Isabella Chase Edmonds Charles Clay Damiere Byrd KeeSean Johnson Larry Fitzgerald Maxx Williams Trent Sherfield TOTAL	NO 4 2 2 1 1 1 1 1 1 1		YDS 29 8 24 12 4 6 12 5 4 104	1	7.3 4.0 12.0 12.0 4.0 6.0 12.0 5.0 4.0 7.4		LG 10 5 12 12 4 6 12 5 4 12	TD 0 0 0 0 0 0 0 0 0 0 0 0 0 0 0 0 0 0 0	RECEIVING Golden Tate Bennie Fowler III Cody Latimer Saquon Barkley Darius Slayton Rhett Ellison Evan Engram TOTAL	NO 6 4 4 3 2 2 1 22		YDS 80 35 33 8 28 33 6 223	1, 1, 1,	VG 3.3 3.8 3.3 2.7 4.0 5.5 5.0	LG 20 13 13 10 20 28t 6 28		TD 0 0 0 0 0 0 1 1
TOP DEFENSE Budda Baker Jordan Hicks Patrick Peterson	TOT 9 8 7		SOLO 7 5 7	AST 2 3 0	SCK 0.0 0.0 1.0))	YDS 0.0 0.0 13.0	INT 0 1 0	TOP DEFENSE Antoine Bethea Alec Ogletree Jabrill Peppers	T01 9 8 8		SOLO 5 3 4	AST 4 5 4	90.0 0.0 0.0 0.0	0	.0 .0 .0	INT 0 0 0
FIELD GOALS Zane Gonzalez TOTAL			FO	6A/FGM 2-2 2-2				PERCENT 100.0 100.0	FIELD GOALS Aldrick Rosas TOTAL			F	GA/FGM 1-0 1-0			P	0.0 0.0

Team Statistics	Cardinals	Giants
First Downs	18	21
Total Net Yards	245	263
Rushes/Net Yards	38/156	22/107
Net Passing	89	156
Pass Attempts/Completions	21/14	35/22
Had Intercepted	. 0	1
Sacked/Yards Lost	2/15	8/67
Punts/Average	5/33.8	3/37.3 6/75
Penalties/Yards	10/85	6/75
Fumbles/Lost	0/0	3/2
Possession Time	29:59	30:01





WEEK 8

Arizona Cardinals 9, New Orleans Saints 31
73,064 Mercedes-Benz Superdome Oct 27, 2019



Winners of three straight, the Cardinals closed the first half of their 2019 schedule with a road game in New Orleans. The Saints had won five in a row and all without All-Pro QB Drew Brees (thumb) but the future Hall of Famer returned to the lineup on this day and was sharp, throwing for 373 yards and 3 TDs. The Cards kept it close and were within 4 points of New Orleans midway thru the 3rd, but all 3 of Brees' scoring tosses came after that point and were instrumental in helping the Saints earn the 31-9 victory. The win improved New Orleans to 7-1 and dropped AZ to 3-4-1. The Cards were buoyed by the return of WR Christian Kirk, who missed the previous 3 games with an ankle injury and he gained 79 receiving yards on 8 catches from QB Kyler Murray, who played his 4th straight turnover-free game.

The Saints got the ball to start the game and advanced to the AZ29 but Will Lutz's 44-yard FG try was wide left. Two snaps later, Murray handed it to Kirk who took it right, threw back to Murray, who hit TE Charles Clay deep down the field for a 47-yard gain to the NO14. That led to a 31-yard Zane Gonzalez FG that made it 3-0. The Saints would tie it on the ensuing drive that covered 68 yards in 12 plays and Lutz capped it with a 26-yard FG. On the next New Orleans possession, Brees completions of 28 & 16 yards to WR Michael Thomas helped set-up a 9-yard RB Latavius Murray Driven to 10-3 with 9 minutes left in the 1st half. On the next AZ drive, 4 Kyler Murray passes gained 44 yards and set up another 31-yard FG by Gonzalez. Up 10-6, the Saints appeared in position to increase their lead right before halftime when they advanced to the AZ24 with :33 left. With 6 seconds remaining, they snapped it on a 3rd-n-6 play from the AZ20 and Brees seemingly completed a TD pass to back-up TE Dan Arnold, but a holding penalty not only wiped away the score but also caused the half to end.

On their opening drive of the 3rd, the Saints crossed into Cardinals territory. On a 1st down play from the AZ46, Brees' pass down the left sideline was picked by CB Patrick Peterson setting up the offense at the NO21. Three plays later on 3rd-n-1 from the 30, Murray's pass was incomplete. The Cards went for it on 4th down but RB Chase Edmonds was stopped for no gain and they turned it over on downs. The Saints made them pay 5 plays later when Brees and Murray connected on a 15-yard scoring pass that made it 17-6 with 5:25 to go in the 3rd. The Cards advanced to the NO32 on the next possession and a defensive pass interference penalty appears to set them up at the 1. However, referee Clay Martin's crew picked up the flag and AZ instead settled for a 50-yard Zane Gonzalez FG that made it 17-9. The Cards would get no close as a pair of 4th quarter Brees TD passes made the final 31-9.

SCORING PLAY Z. Gonzalez: 31-yard FG (6-50, 3:13)

Scoring Drives

TEAM Cardinals

Saints Saints Cardinals Saints Cardinals Saints Saints	2 14:13 2 08:59 2 05:18 3 05:25 3 01:42 4 12:48 4 05:18	W. Lutz: 26- L. Murray: 8 Z. Gonzalez: L. Murray: 1 Z. Gonzalez: T. Hill: 5-ya M. Thomas:	-yard FG (12-b8, 6: 8-yard run (W. Lutz : 31-yard FG (9-51, 15-yard pass from D : 50-yard FG (9-43, ard pass from D. Bre 9-yard pass from D	28) / kick) (7-71, 3:59 3:41) . Brees (W. Lutz 3:43) ees (W. Lutz kick . Brees (W. Lutz	9) kick) (5-30, 2:0) (7-75, 3:54) kick) (3-73, 1:2	7)					3 6 6 9 9	3 10 10 17 17 24 31
Arizona C PASSING Kyler Murray Brett Hundley TOTAL	ATT 33	CP YDS 19 220 0 0 19 220	SK/YD TD 3/19 0 1/4 0 4/23 0	LG INT 47 0 0 0 47 0		New Orleans Sa PASSING Drew Brees TOTAL	ATT CF 43 34 43 34	YDS 373 373	SK/YD 1 0/0 0/0	D LG 3 36 3 36	INT 1 1	RTG 116.4 116.4
RUSHING Christian Kirk Kyler Murray Chase Edmonds Zach Zenner TOTAL	ΑΠ 1 2 7 1 11	YDS 19 13 8 0 40	AVG 19.0 6.5 1.1 0.0 3.6	LG 19 8 3 0 19	TD 0 0 0 0 0	RUSHING Latavius Murray Dwayne Washington Zach Line Teddy Bridgewater Michael Thomas TOTAL	ATT 21 3 2 2 1 1 29	YDS 102 38 8 -2 -9 137	AVG 4.9 12.7 4.0 -1.0 -9.0 4.7		LG 28 31 4 -1 -9 31	TD 1 0 0 0 0
RECEIVING Christian Kirk Charles Clay Chase Edmonds Damiere Byrd Larry Fitzgerald Maxx Williams Zach Zenner TOTAL	NO 8 3 2 2 2 2 1 1 19	YDS 79 88 5 18 8 9 13 220	AVG 9.9 29.3 2.5 9.0 4.0 9.0 13.0	LG 16 47 7 9 6 9 13	TD 0 0 0 0 0 0 0 0 0 0 0 0 0 0 0 0 0 0 0	RECEIVING Michael Thomas Latavius Murray Josh Hill Taysom Hill Dan Arnold Deonte Harris Ted Ginn Jr. Austin Carr Zach Line TOTAL	NO 11 9 3 3 2 2 2 2 1 1	YDS 112 55 39 63 25 17 42 9 11	AVG 10.2 6.1 13.0 21.0 12.5 8.5 21.0 9.0 11.0		LG 28 15t 29 36 19 9 28 9 11	TD 1 1 0 1 0 0 0 0 0 0 0 0 3
TOP DEFENSE Budda Baker Jordan Hicks Byron Murphy Jr.	TOT 14 10 6	SOLO 7 6 3	4 0	CK YDS .0 0.0 .0 0.0 .0 0.0	INT 0 0 0	TOP DEFENSE Demario Davis A.J. Klein C.J. Gardner-Johnson	TOT 8 5 5	50L0 6 3 4	AST 2 2 1	SCK 0.0 0.0 0.0	YDS 0.0 0.0 0.0	INT 0 0 0
FIELD GOALS Zane Gonzalez TOTAL		FG	GA/FGM 3-3 3-3		PERCENT 100.0 100.0	FIELD GOALS Wil Lutz TOTAL		F	GA/FGM 2-1 2-1			PERCENT 50.0 50.0
			am Statis	tics		Cardinals	Sain	ts				

Team Statistics	Cardinals	Saints
First Downs	10	28
Total Net Yards	237	510
Rushes/Net Yards	11/40	29/137
Net Passing	197	373
Pass Attempts/Completions	34/19	43/34
Had Intercepted	, 0	1
Sacked/Yards Lost	4/23	0/0
Punts/Average	5/47.6	2/44.0
Penalties/Yards	5/35	2/15
Fumbles/Lost	1/0	0/0
Possession Time	22:01	37:59



CARDINALS TEAM STATS

0,008 1, 27,27	WON 3, LOST 4, TIED	1								RUSHING	NC)	YDS	Δ۱	/G	LONG		TD
09/19 L 17-22 at Batthmore 9 70,126 C Edmonds 98 295 51 374 4 99 972 L 20-38 C Arolinos 1 60,000 K Murray 51 279 5.5 24 90 992 L 10-27 Seattle 60,000 C Kirk 3 3 37 12.3 19 0 10,000 W 20-23 34 C Inclinate 1 46,012 A Isabella 3 16 5.3 6 0 0 10,000 W 20-23 1 C Inclinate 1 46,012 A Isabella 3 16 5.3 6 0 0 0 10,000 W 20-23 1 C Inclinate 1 46,012 A Isabella 3 16 5.3 6 0 0 0 10,000 W 20-23 1 C Inclinate 1 46,012 A Isabella 3 16 5.3 6 0 0 0 0 0 0 0 0 0 0 0 0 0 0 0 0 0 0			roit						60.687									
9/92 1.0 2 -0.3 Carrier 60,004 K. Murray 51 279 5.5 244 20 20 20 20 20 20 2	•			re							58	3	295	5	.1	37t		
19/22 1.0 27	•								•	K. Murray	51	L	279	5	.5	24		
10/13 10/13 13/13 13 13 13 13 13 1	09/29 L 10-27									C. Kirk	3		37	12	2.3	19		0
10/29 27-21 at N.Y. Giants 73,977 P. Cooper 1 2 2,0 2 0 0 0 0 0 0 0 0	10/06 W 26-23	at C	incinn	ati					46,012	A. Isabella	3		16	5	.3	6		0
10/27 1 9-31 at New Orleans 173,064 2 zenor 1 0 0 0 0 0 0 0 0 0 0 0 0 0 0 0 0 0 0	10/13 W 34-33	Atla	nta						60,140	K. Johnson	1		3	3	.0	3		0
TEAM	10/20 W 27-21	at N	I.Y. Gia	nts					73,577	P. Cooper	1		2	2	.0	2		0
PRIST DOWNS	10/27 L 9-31	at N	lew Or	leans	;				73,064	Z. Zenner	1		0	0	.0	0		0
MRY MAY		-	2019 ТІ	FΔM	STATIO	STICS				TEAM	19	5	932	4	.8	37t		8
Rushing 94 123 C. Kirk 48 32 321 10.0 34 0 Passing 94 123 C. Kirk 48 32 321 10.0 34 0 Passing Penalty 13 16 D. Johnson 41 30 315 10.5 58 0 Third Down-Made/Att 45/112 43/99 D. Byrd 27 17 178 10.5 58 0 Passing 140 Passing 95 Passing 96 Passing 96 Passing 97 Passing			-015 11	LAIVI	JIAII			OPF	· · · · · · · · · · · · · · · · · · ·	OPPONENTS	22	2	1,041	4	.7	76t		4
Pensing 94 123	FIRST DOWNS					155		19	2	RECEIVING	TAR	NO.	YD:	s i	AVG	LON	G	TD
Penalty	Rushing					48		5	3	L. Fitzgerald	59							2
Third Down-Hade/Att	Passing					94		12	3	C. Kirk								0
Third Down Efficiency	•									D. Johnson								
Fourth Down-Made/Alt 2,5/7 1/6			•			-				•								
TOTAL NETYARDS AWB, Per Game 342,9 407,1 Total Plays 53 6.1 F. Cedmonds 19 12 12.4 21 10 58.8 31 1 1 Total Plays 53 6.1 F. Cedmonds 10 10 9 878 8.7 28 0 0 0 38 0 0 0 0 38 0 0 0 0 0 0 0 0 0 0 0 0 0 0 0 0 0 0 0			•							•								
Awg. Per Game		vn-Ma	de/Att			-												
TOTAI Plays Avg. Per Play Avg. Per Play Avg. Per Game 116.5 130.1 Avg. Per Game 126.4 Avg. Per Bush Avg. Push Avg. Pus																		
Avg. Per Play NET YARDS RUSHING Avg. Per Game 116.5 130.1 2.22 1 1.041 M. Crabtree 5 4 22 5.5 9 0 Avg. Per Game 116.5 130.1 2.22 1 1 1 1 3 13.0 13 10 Avg. Per Game 127.0 1 1 1 1 1 3 13.0 13 0 Avg. Per Game 128.4 2 2 2 8 4.0 5 0 Avg. Per Game 129.5 1 2 2 2 8 4.0 5 0 Avg. Per Game 120.6 4 277.0 NET YARDS PASSING 1.811 2.216 Avg. Per Game 221.6 277.0 Avg. Per Game 222.6 4 277.0 Avg. Per Game 223.1 1 1 1 1 3 13.0 13 0 Avg. Per Game 221.6 2 5 2 2 8 4.0 5 0 Avg. Per Game 221.6 2 5 2.372 11.6 52t 20 Avg. Per Game 231.8 1 2.215 Avg. Per Game 241.7 1 2.215 Avg. Per Game 252.6 2 77.0 Avg. Per Game 252.6 2 77.0 Avg. Per Game 279.1 2 2.155 Avg. Per Game 116.5 130.1 2 2.25 Avg. Per Game 129.1 2 2 5 5 0	•	ime																
NET YARDS RUSHING Avg. Per Game 116.5 130.1 2.2 cenner 1 1 1 3 13 0 13 0 13 Avg. Per Rush	,																	
Avg. Per Game	•	•																
Total Rushes																		
Avg. Per Bamb NET YARDS PASSING AVg. Per Game 226.4 277.0 AVg. Per Game 226.4 277.0 AVg. Per Game 226.4 277.0 AVg. Per Game 327.177 22/156 Gross Yards 1,988 2,372 Attempts/Completions 293/186 288/205 Pt. of Completion 63.5% 71.2% Pt. of Completion 63.5% 71.2% PUNTS/AVERAGE Net Punting Average 42.0 40.0 PUNT RETURN/AVG. 11/6.4 20/5.0 RETURN PONNOT RETURN/AVG. 11/6.4 20/6.0 RETURN P	•																	
NET YARDS PASSING Avg. Per Game 226.4 277.0 Avg. Per Game 226.4 277.0 Avg. Per Game 226.4 277.0 Avg. Per Game 327.177 227.156 Gross Yards 1,988 2,372 Pct. of Completions 293/186 288/205 Pct. of Completion 63.5% 71.2% Publity Average 36/47.6 29/42.6 Publity Average 42.0 40.0 Net Punting Average 42.0 Net Punting Average 42																		
Avg. Per Game		ish																
Sacked/Mards Lost 27/177 22/156 MiteRetPriONS NO, YOS AVG LONG 10 10 10 10 10 10 10 1								-		OPPONENTS	2/6	205	2,37	2	11.6	52t		20
Gross Varids Attempts/Completions Attempts/Completions Attempts/Completions Attempts/Completions PCt. of Completion Had Intercepted A 2 2 14 7.0 14 0 OPPONENTS A 52 13.0 27 1 PNTS/AVERAGE 36/47.6 29/42.6 FUMBLES NET PUNT RETURN/AVG. 112/6.4 20/5.0 RICKICKOF RETURN/AVG. 15/21.2 18/23.2 OPPONENTS A 52 13.0 27 1 PUNT RETURN/AVG. 115/21.2 18/23.2 OPPONENTS A 64/474 52/433 FUMBLES/BALL LOST TOUCHODOWNS 15 26 2 GONZalez Returns Rushing Returns Retu	•									INTERCEPTIONS	NC).	YDS	A۱	/G	LONG	ì	TD
Attempts/Completions	•		ι							J. Hicks	1			14	1.0			0
Pct. of Completion			tions		2			-		P. Peterson								0
Hadd Intercepted A	• •	•				•				TEAM								0
PUNTS/AVERAGE A 2.0 A0.0 C		•	11							OPPONENTS	4		52	13	3.0	27		1
PUNT RETURN/AVG. 11/6.4 20/5.0 TEAM 2 0 0 0 2 0 KICKOFF RETURN/AVG. 15/21.2 18/23.2 OPPONENTS 15 5 0 5 0 FINALTIES/YARDS 64/474 52/443 FUMBLES/BALL LOST 2/0 15/5 TOUCHDOWNS 15 26 Rushing 8 8 4 4 Passing 7 20 EXTRA POINTS/ATTEMPTS 13/13 25/26 FILED GOALS/ATTEMPTS 2/2 0/0 AVG. TIME OF POSSESSION 27:42 33:34 SCORE BY PERIODS 01 Q2 03 Q4 OT PTS COPPONENTS 29 1,236 42.6 40.0 0 12 63 FILED GOALS/ATTEMPTS 27:42 33:34 SCORE BY PERIODS 01 Q2 03 Q4 OT PTS COPPONENTS 29 1,236 42.6 40.0 0 12 63 FILED GOALS/ATTEMPTS 27:42 33:34 SCORE BY PERIODS 01 Q2 03 Q4 OT PTS COPPONENTS 29 1,236 42.6 40.0 0 12 63 FILED GOALS/ATTEMPTS 21/24 14/16 AVG. TIME OF POSSESSION 27:42 33:34 SCORE BY PERIODS 01 Q2 03 Q4 OT PTS COPPONENTS 29 1,236 42.6 40.0 0 12 63 FILED GOALS/ATTEMPTS 21/24 14/16 AVG. TIME OF POSSESSION 27:42 33:34 SCORING TD RU PA RT K-PAT FG 2PT S PTS C. Gonzalez 0 0 0 0 0 13/13 21/24 0 0 76 C. Edmonds 5 4 1 0 0/0 0/0 0 0 0 30 D. Johnson 5 2 3 0 0/0 0/0 0/0 0 0 0 30 D. Johnson 5 2 3 0 0 0/0 0/0 0/0 0 0 12 FILEM M. WIIIBMS 1 0 1 0 0/0 0/0 0 0 0 12 FILEM M. WIIIBMS 1 0 1 0 0/0 0/0 0 0 0 12 FILEM GOALS/ATTEMPTS 1 0 13/13 21/24 0 0 76 C. Edmonds 5 4 1 0 0/0 0/0 0 0 0 0 0 0 0/0 0/0 0 0 12 FILEM M. WIIIBMS 1 0 1 0 0/0 0/0 0 0 0 0 0 0 0/0 0/0 0 0 0	PUNTS/AVERAGE	pica			3					FUMBLES	FUI	VI	LST	F	F	REC		TD
KICKOFF RETURN/AVG. 15/21.2 18/23.2 OPPONENTS 15 5 0 5 0 5 0 NITERCEPTION RETURN/AVG. 2/7.0 4/13.0 PUNTING NO. YDS AVG NET TB IN LG B PUNTING NO. YDS AVG NET TB IN LG NO. YDS NET TB IN LG NO. YDS AVG NET TB IN LG NO. YDS NET TB IN LG	Net Punting	g Avera	age			42.0		40.	0	K. Murray	2		0	(0	2		0
NTERCEPTION RETURN/AVG 2/7.0	PUNT RETURN/AVG.	-				12/6.4		20/5.	0	TEAM	2		0	(0	2		0
PENALTIES/YARDS 64/474 52/43 FUMBLES/BALL LOST 7 CUCHDOWNS 15 26 Rushing Rushing Rushing Returns 0 0 0 0 0 0 0 0 0 0 0 0 0 0 0 0 0 0 0	KICKOFF RETURN/AV	G.			1	15/21.2		18/23.	2	OPPONENTS	15	;	5	(0	5		0
PENALTIES/YARDS 64/474 52/443 A. Lee 28 1,338 47.8 41.5 2 10 59 1 FUMBLES/BALL LOST 2/0 15/5 R. Winslow 6 291 48.5 44.2 1 2 55 0 Rushing 8 4 TEAM 36 1,713 47.6 42.0 3 12 59 1 Passing 7 20 OPPONENTS 29 1,236 42.6 40.0 0 12 63 0 EXTRA POINTS/ATTEMPTS 13/13 25/26 OPPONENTS 29 1,236 42.6 40.0 0 12 63 0 EXTRA POINTS/ATTEMPTS 13/13 25/26 OPPONENTS 29 1,236 42.6 40.0 0 12 63 0 EXTRA POINTS/ATTEMPTS 21/24 14/16 OPPONENTS 29 1,236 42.6 40.0 0 12 63 0 EXTRA POINTS/ATTEMPTS 21/24 14/16 OPPONENTS 29 1,236 42.6 40.0 0 12 63 0 EXTRA POINTS/ATTEMPTS 21/24 14/16 OPPONENTS 29 1,236 42.6 40.0 0 12 63 0 EXTRA POINTS/ATTEMPTS 21/24 14/16 OPPONENTS 29 1,236 42.6 40.0 0 12 63 0 EXTRA POINTS/ATTEMPTS 21/24 14/16 OPPONENTS 29 1,236 42.6 40.0 0 12 63 0 EXTRA POINTS/ATTEMPTS 21/24 14/16 OPPONENTS 29 1,236 42.6 40.0 0 12 63 0 EXTRA POINTS/ATTEMPTS 21/24 14/16 OPPONENTS 29 1,236 42.6 40.0 0 12 63 0 EXTRA POINTS/ATTEMPTS 21/24 14/16 OPPONENTS 29 1,236 42.6 40.0 0 12 63 0 EXTRA POINTS/ATTEMPTS 21/24 14/16 OPPONENTS 29 1,236 42.6 40.0 0 12 63 0 EXTRA POINTS/ATTEMPTS 21/24 14/16 OPPONENTS 20 5 100 5 .0 25 0 EXTRA POINTS/ATTEMPTS 21/24 14/16 OPPONENTS 20 5 100 5 .0 25 0 EXTRA POINTS/ATTEMPTS 21/24 20 10 77 6.4 20 0 0 EXTRA POINTS/ATTEMPTS 21/24 20 10 77 6.4 20 0 0 EXTRA POINTS/ATTEMPTS 21/24 20 10 77 6.4 20 0 0 0 EXTRA POINTS/ATTEMPTS 21/24 20 10 77 6.4 20 0 0 0 0 0 0 0 0	INTERCEPTION RETUR	RN/AV	G.			2/7.0		4/13.	0	PUNTING	NO	VDS	AVG	NET	TR	IN	ıG	В
FUMBLES/BALL LOST TOUCHOOWNS 15 26 Rushing Rushing Passing Passing Returns 0 2 Returns 0 2 RETURN POINTS/ATTEMPTS 13/13 25/26 FIELD GOALS/ATTEMPTS 21/24 14/16 AVG. TIME OF POSSESSION 27:42 33:34 SCORE BY PERIODS 17 RETURN 18 134 78 3 223 C. Gonzalez 18 4 4 2.0 42.0 0 0 0 44 0 0 POPONENTS 29 1,236 42.6 40.0 0 12 63 0 PUNT RETURNS RET FC YDS AVG LONG TD C. Kirk 7 6 39 5.6 20 0 C. Kirk 7 6 39 5.6 20 0 FIELD GOALS/ATTEMPTS AVG. TIME OF POSSESSION 27:42 33:34 TEAM 12 10 77 6.4 20 0 P. Cooper 5 4 38 7.6 17 0 OPPONENTS 20 5 100 5.0 25 0 FIELD GOALS/ATTEMPTS AVG. TIME OF POSSESSION 27:42 33:34 TEAM 12 10 77 6.4 20 0 OPPONENTS 20 5 100 5.0 25 0 FIELD GOALS/ATTEMPTS AVG. TIME OF POSSESSION 27:42 33:34 TEAM 12 10 77 6.4 20 0 OPPONENTS 20 5 100 5.0 25 0 FIELD GOALS/ATTEMPTS AVG. TIME OF POSSESSION 27:42 33:34 TEAM 12 10 77 6.4 20 0 OPPONENTS 20 5 100 5.0 25 0 FIELD GOALS/ATTEMPTS AVG. TIME OF POSSESSION 27:42 33:34 TEAM 12 10 77 6.4 20 0 OPPONENTS 20 5 100 5.0 25 0 FIELD GOALS/ATTEMPTS AVG. TIME OF POSSESSION TEAM 15 8 37 0 13/13 21/24 0 0 0 76 TEAM 15 8 41 25.7 39 0 OPPONENTS 20 5 100 5.0 25 0 OPPONENTS 20 6 154 25.7 39 0 OPPONENTS 20 5 100 5.0 25 0 OPPONENTS 20 5 100 5.0 25 0 OPPONENTS 20 6 154 25.7 39 0 OPPONENTS 20 5 100 5.0 25 0 OPPONENTS 20 6 154 25.7 39 0 OPPONENTS 20 5 100 5.0 25 0 OPPONENTS 20 6 154 25.7 39 0 OPPONENTS 20 6 154 25.7 39 0 OPPONENTS 20 5 100 5.0 25 0 OPPONENTS 20 6 154 25.7 39 0 OPPONENTS 20 7 164 25.7 10 0 OPPONENTS 20 8 1 14 20 0 0 0 0 0 0 0	PENALTIES/YARDS					64/474		52/44	3									
TOUCHDOWNS Rushing Passing Passing Returns 0 2 5 6 7 2 0 0 0 0 0 0 0 0 0 0 0 0 0 0 0 0 0 0	FUMBLES/BALL LOST					2/0		15/	5									
Rushing Passing 7 20 OPPONENTS 29 1,236 42.0 3 12 59 1 Passing Returns 0 2 2 EXTRA POINTS/ATTEMPTS 13/13 25/26 PUNT RETURNS RET FC YDS AVG LONG TD TWO POINT CONVERSION/ATTEMPTS 21/24 14/16 AVG. TIME OF POSSESSION 27:42 33:34 TEAM 12 10 77 6.4 20 0 SCORE BY PERIODS Q1 Q2 Q3 Q4 OT PTS TEAM 37 41 33 56 3 170 OPPONENTS 20 5 100 5.0 25 0 SCORE BY PERIODS 27 81 34 78 3 223 P. Cooper 6 154 25.7 39 0 SCORING TD RU PA RT K-PAT FG 2PT S PTS Z. Gonzalez 0 0 0 13/13 21/24 0 0 76 C. Edmonds 5 4 1 0 0/0 0/0 0 0 0 30 D. Johnson 5 2 3 0 0/0 0/0 0 0 0 30 D. Johnson 5 2 3 0 0/0 0/0 0 0 0 30 D. Johnson 5 2 3 0 0/0 0/0 0 0 0 30 D. Johnson 5 2 2 0 0 0/0 0/0 0 0 0 30 D. Johnson 5 2 2 0 0 0/0 0/0 0 0 0 0 0/0 0/0 0 0 0 0	TOUCHDOWNS					15		2	6			84		42.0	0	0	44	
RETURNS 13/13 25/26 PUNT RETURNS RET FC YDS AVG LONG TD TEAM 37 41 33 56 3 170 OPPONENTS 27 81 34 78 3 223 P. Cooper 6 154 25.7 39 0 SCORE BY PERIODS 27 81 34 78 3 223 P. Cooper 6 154 25.7 39 0 OPPONENTS C. Kirk D. Byrd AVG. STIME SCORE BY RETURNS RET FC YDS AVG LONG TD RU 77 6.4 20 OPPONENTS OPPONENTS OPPONENTS OPPONENTS D. Byrd A Isabella SCORE BY RETURNS RET FC YDS AVG LONG TD OPPONENTS OPPONENTS	Rushing										36	1,713	47.6	42.0	3	12	59	
TRAM POINTS TEMPTS TAY TEMPTS	•									OPPONENTS	29	1,236	42.6	40.0	0	12	63	0
TWO POINT CONVERSION/ATTEMPTS		ADTC								PLINT RETLIENS	DET		FC	VDS	۸۷G	10	NG	TD
FIELD GOALS/ATTEMPTS AVG. TIME OF POSSESSION 27:42 33:34 SCORE BY PERIODS Q1 Q2 Q3 Q4 OT PTS TEAM 37 41 33 56 3 170 OPPONENTS 27 81 34 78 3 223 P. Cooper 5 4 38 7.6 17 0 OPPONENTS 20 5 100 5.0 25 0 DPONENTS NO. TO RU PA RT R-PAT FG PTS R-PAT FG PTS R-PAT FG PTS R-PAT	•			DTC														
AVG. TIME OF POSSESSION 27:42 33:34 TEAM 12 10 77 6.4 20 0 OPPONENTS 20 5 100 5.0 25 0 OPPONENTS EAM OPPONENTS 0PPONENTS 0		-	AIIEW	IP13														
SCORE BY PERIODS Q1 Q2 Q3 Q4 OT PTS TEAM 37 41 33 56 3 170 OPPONENTS 27 81 34 78 3 223 P. Cooper 6 154 25.7 39 0 SCORING TD RU PA RT K-PAT FG 2PT S PTS Z. Gonzalez 0 0 0 0 13/13 21/24 0 0 76 C. Edmonds 5 4 1 0 0/0 0/0 0 0 30 D. Johnson 5 2 3 0 0/0 0/0 0 0 0 30 L. Fitzgerald 2 0 2 0 0 0/0 0/0 0 0 0 12 K. Murray 2 2 0 0 0 0/0 0/0 0 0 0 12 K. Murray 3 2 2 0 0 0 0/0 0/0 0 0 0 12 K. Johnson 0 0 0 0 0 0 0/0 0/0 0 0 0 12 K. Johnson 0 0 0 0 0 0 0/0 0/0 0 0 0 0 0 C. Kirk 0 0 0 0 0 0 0/0 0/0 0 0 0 0 0 C. Kirk 0 0 0 0 0 0 0/0 0/0 0 0 0 0 0 C. Kirk 0 0 0 0 0 13/13 21/24 2 0 170 OPPONENTS 0 0PPONENTS 0 0PPONENTS 0 0PPONENTS 0 0PPONENTS 0 0 0 0 0 0/0 0/0 0 0 0 12 TEAM 0 0 0 0 0 0 0/0 0/0 0 0 0 12 TEAM 0 0 0 0 0 0 0/0 0/0 0 0 0 12 TEAM 0 0/0 9/9 8/9 3/5 1/1	•							•										
TEAM 37 41 33 56 3 170 KICKOFF RETURNS NO. YDS AVG LONG TD COPPONENTS 27 81 34 78 3 223 P. Cooper 6 154 25.7 39 0 OSCORING TD RU PA RT K-PAT FG PT S PTS A. Isabella 5 105 21.0 32 0 OSCORING TD C. Edmonds 5 4 1 0 0/0 0/0 0 0 0 30 OSCORING TEAM 15 318 21.2 39 0 OSCORING TEAM		SSICIN			03		04											
OPPONENTS 27 81 34 78 3 223 P. Cooper 6 154 25.7 39 0 SCORING TD RU PA RT K-PAT FG 2PT S PTS A. Isabella 5 105 21.0 32 0 Z. Gonzalez O O O 13/13 21/24 O 76 D. Byrd 4 59 14.8 23 O C. Edmonds 5 4 1 O 0/0 0/0 0 30 D. Johnson 5 2 3 O 0/0 0/0 0 30 D. Johnson 5 2 3 O 0/0 0/0 30 TEAM 15 318 21.2 39 0 D. Johnson 5 2 3 O 0/0 0/0 0 12 FIELD GOALS 1-19 20-29 30-39 40-49 50+										KICKOEE BETLIBNS	NC		VDS	۸۱	ıc	LONG		TD
SCORING TD RU PA RT K-PAT FG 2PT S PTS A. Isabella 5 105 21.0 32 0 Z. Gonzalez 0 0 0 13/13 21/24 0 0 76 D. Byrd 4 59 14.8 23 0 C. Edmonds 5 4 1 0 0/0 0/0 0 30 D. Johnson 5 2 3 0 0/0 0/0 0 30 D. Johnson 5 2 3 0 0/0 0/0 0 30 D. Johnson 5 2 3 0 0/0 0/0 0 12 FIELD GOALS 1-19 20-29 30-39 40-49 50+ K. Murray 2 2 0 0/0 0/0 0 0 2 2. Gonzalez 0/0 9/9 8/9 3/5 1/1 1/1 M. Williams																		
D. Byrd 4 59 14.8 23 0							_			•								
C. Edmonds D. Johnson																		
C. Edition 3 4 1 0 0/0 0/0 0 30 D. Johnson 5 2 3 0 0/0 0/0 0 0 30 L. Fitzgerald 2 0 2 0 0/0 0/0 0 12 FIELD GOALS 1-19 20-29 30-39 40-49 50+ K. Murray 2 2 0 0 0/0 0 0 12 Z. Gonzalez 0/0 9/9 8/9 3/5 1/1 M. Williams 1 0 1 0 0/0 0/0 0 6 6 4/5 2/3 2/2 C. Kirk 0 0 0 0/0 0/0 1 0 2 2 2Pt Conv: C. Kirk 1, K. Johnson 1 TM 2-2 OPP 0-0										•								
L. Fitzgerald L.																		
K. Murray 2 2 2 0 0 0 0/0 0/0 0 0 12 Z. Gonzalez 0/0 9/9 8/9 3/5 1/1 M. Williams 1 0 1 0 0/0 0/0 0 0 6 TEAM 0/0 9/9 8/9 3/5 1/1 K. Johnson 0 0 0 0 0/0 0/0 1 0 2 C. Kirk 0 0 0 0 0 0/0 0/0 1 0 2 TEAM 15 8 7 0 13/13 21/24 2 0 170 OPPONENTS 26 4 20 2 25/26 14/16 0 0 223																		-
M. Williams 1 0 1 0 0/0 0/0 0 0 0 6 TEAM 0/0 9/9 8/9 3/5 1/1 K. Johnson 0 0 0 0 0/0 0/0 1 0 2 C. Kirk 0 0 0 0 0 0/0 0/0 1 0 2 TEAM 15 8 7 0 13/13 21/24 2 0 170 OPPONENTS 26 4 20 2 25/26 14/16 0 0 223	•					•	•)	
K. Johnson 0 0 0 0 0 0/0 0/0 1 0 2 C. Kirk 0 0 0 0 0 0/0 0/0 1 0 2 TEAM 15 8 7 0 13/13 21/24 2 0 170 OPPONENTS 26 4 20 2 25/26 14/16 0 0 223	•					•												
C. Kirk 0 0 0 0 0/0 0/0 1 0 2 TEAM 15 8 7 0 13/13 21/24 2 0 170 OPPONENTS 26 4 20 2 25/26 14/16 0 0 223						•			-									
TEAM 15 8 7 0 13/13 21/24 2 0 170 OPPONENTS 26 4 20 2 25/26 14/16 0 0 223									_						ъ	2/ 3		2/ 2
OPPONENTS 26 4 20 2 25/26 14/16 0 0 223							-			2-Pt Conv: C. Kirk 1,	K. Johns	on 1 TN	/I 2-2 OI	PP 0-0				
SACKS: C. Jones 8.5. T. Suggs 5.0. C. Peters 2.5. H. Reddick 1.0. J. Bullard 1.0. B. Reed 1.0. P. Peterson 1.0. C. Marsh Sr. 1.0. R. Gunter 0.5. J. Hicks 0.5. TM 22.0.						•	-			Dood 1 O D Det	0.0	unk C	105	·		- ۲ - داد:	T. 4	2.0

SACKS: C. Jones 8.5, T. Suggs 5.0, C. Peters 2.5, H. Reddick 1.0, J. Bullard 1.0, B. Reed 1.0, P. Peterson 1.0, C. Marsh Sr. 1.0, R. Gunter 0.5, J. Hicks 0.5, **TM** 22.0, **OPP** 26.0 **FUM/LOST:** K. Murray 2/0, **TM** 2/0, **OPP** 15/5

PASSING	ATT	CMP	YDS	CMP%	YDS/ATT	TD	TD%	INT	INT%	LONG	SACK/	LOST	RATING
K. Murray	292	186	1,988	63.7	6.8	7	2.4	4	1.4	58	26/	173	85.8
B. Hundley	1	0	0	0.0	0.0	0	0.0	0	0.0	0	1/	4	39.6
TEAM	293	186	1,988	63.5	6.8	7	2.4	4	1.4	58	27/	177	85.5
OPPONENTS	288	205	2,372	71.2	8.2	20	6.9	2	0.7	52t	22/	156	116.0

CARDINALS DEFENSIVE STATS



BASED ON COACHES FILM REVIEW

POS.	PLAYER	SOLO	ASST.	TOTAL	TFL	SACKS/YDS.	QH	FR	FF	INT./YDS.	PD
LB	Hicks, Jordan	62	24	86	4	0.5/3	4	0	2	1/14	4
S	Baker, Budda	46	23	69	1	0.0/0	0	0	1	0/0	1
LB	Reddick, Haason	41	21	62	4	1.0/0	3	1	0	0/0	4
CB	Murphy Jr., Byron	38	7	45	1	0.0/0	0	0	0	0/0	5
S	Swearinger Sr., D.J.	22	10	32	0	0.0/0	1	0	0	0/0	1
LB	Jones, Chandler	23	8	31	3	8.5/63	9	3	4	0/0	2
СВ	Brock Sr., Tramaine	27	3	30	1	0.0/0	2	0	0	0/0	2
DL	Peters, Corey	16	9	25	3	2.5/18	5	0	0	0/0	0
LB	Suggs, Terrell	16	5	21	6	5.0/39	6	0	4	0/0	0
LB	Marsh Sr., Cassius	14	6	20	5	1.0/7	2	0	0	0/0	0
S	Thompson, Jalen	13	7	20	0	0.0/0	0	0	0	0/0	0
DL	Gunter, Rodney	11	9	20	5	0.5/5	3	0	0	0/0	0
DL	Bullard, Jonathan	12	7	19	2	1.0/5	4	0	0	0/0	0
DB	Peterson, Patrick	12	1	13	0	1.0/13	1	0	1	1/0	1
S	Thompson, Deionte	10	3	13	0	0.0/0	1	0	0	0/0	0
LB	Walker, Joe	5	7	12	1	0.0/0	0	0	0	0/0	0
CB	Peterson, Kevin	8	1	9	0	0.0/0	0	0	0	0/0	1
DT	McDonald, Clinton	5	4	9	0	0.0/0	1	0	0	0/0	0
DL	Allen, Zach	7	1	8	1	0.0/0	3	0	0	0/0	0
СВ	Jones, Chris	7	0	7	0	0.0/0	0	0	0	0/0	1
DL	Kerr, Zach	4	0	4	0	0.0/0	0	0	0	0/0	1
LB	Reed, Brooks	3	1	4	1	1.0/5	1	0	0	0/0	0
DL	Brown, Miles	1	1	2	0	0.0/0	0	0	0	0/0	0
	TOTALS	403	158	561	38	22.0/158	46	4	12	2/14	23

DEFENSIVE SCORES

INT (0) FR (0) Safety (0)

SPECIAL TEAMS BIG PLAYS

FR (1) (1:49) A.Lee punts 53 yards to DET 11, Center-A.Brewer. J.Agnew MUFFS catch, touched at DET 11, RECOVERED by ARZ-T.Sherfield at DET 8. Penalty on DET-J.Coleman, Illegal Block Above the Waist, declined. vs. DET (09/08/19)

POS.	PLAYER	TKLS.	ASST.	TOTAL
LB	Gardeck, Dennis	4	2	6
WR	Sherfield, Trent	4	1	5
S	Washington, Charles	4	0	4
LB	Turner, Ezekiel	3	1	4
RB	Foster, D.J.	2	2	4
TE	Williams, Maxx	2	2	4
S	Banjo, Chris	3	0	3
WR	Isabella, Andy	3	0	3
LB	Walker, Joe	3	0	3
LB	Reed, Brooks	2	1	3
СВ	Peterson, Kevin	1	2	3
СВ	Jones, Chris	2	0	2
LS	Brewer, Aaron	1	1	2
WR	Cooper, Pharoh	1	0	1
RB	Edmonds, Chase	1	0	1
P	Lee, Andy	1	0	1
	TOTALS	37	12	49



CARDINALS GAME-BY-GAME OFFENSIVE STATS

2010 DECLU	ADCEACON	AMF-RV-GAM	F OFFERICE

		201	9 REGUL	AK SEAS	ON CAR	DINALS	GAIVIE-B	Y-GAIVII	OFFE	NSE						
	09/08	09/15	09/22	09/29	10/06	10/13	10/20	10/27	10/31	11/10	11/17	12/01	12/08	12/15	12/22	12/29
	vs.	@	VS.	VS.	@	VS.	@	@	vs.	@	@	VS.	VS.	VS.	@	@
	DET	BAL	CAR	SEA	CIN	ATL	NYG	NO	SF	TB	SF	LAR	PIT	CLE	SEA	LAR
FIRST DOWNS																
Total	21	15	21	20	26	24	18	10								
Rushing	3	2	10	6	11	6	8	2								
Passing	16	12	9	12	13	16	8	8								
Penalty	2	1	2	2	2	2	2	0								
THIRD DOWNS																
Attempts	22	11	17	9	13	13	15	12								
Converted	9	2	9	3	6	7	7	2								
Percentage	40.9%	18.2%	52.9%	33.3%	46.2%	53.8%	46.7%	16.7%								
	40.570	10.270	32.370	33.370	40.270	33.070	40.770	10.770								
TOT. OFFENSE	207	240	240	224	544	4.42	2.45	227								
Net Yards	387	349	248	321	514	442	245	237								
Plays	82	54	73	59	71	66	61	49								
Avg./Play	4.7	6.5	3.4	5.4	7.2	6.7	4.0	4.8								
RUSHING																
Net Yards	112	20	121	115	266	102	156	40								
Rush. Att.	23	11	22	23	38	29	38	11								
Avg./Att.	4.9	1.8	5.5	5.0	7.0	3.5	4.1	3.6								
PASSING																
Net Yards	275	329	127	206	248	340	89	197								
Attempts	54	40	43	32	32	37	21	34								
Completions	29	25	30	22	20	27	14	19								
Intercepted	1	0	2	1	0	0	0	0								
Gross Yards	308	349	173	241	253	340	104	220								
Sacked	5.0	3.0	8.0	4.0	1.0	0.0	2.0	4.0								
Yards Lost	33	20	46	35	5	0	15	23								
ADVANCES																
Rushes	23	11	22	23	38	29	38	11								
Completions	29	25	30	22	20	27	14	19								
Totals	52	36	52	45	58	56	52	30								
	0_		0_				0_									
<u>PENALTIES</u> Number	7	8	7	7	12	8	10	5								
	, 35	70	, 52	44	96	57	85	35								
Yards	33	70	32	44	90	37	65	33								
<u>FUMBLES</u>	•		•	•	•	•	0									
Number	0	1	0	0	0	0	0	1								
Lost	0	0	0	0	0	0	0	0								
SCORING																
Points	27	17	20	10	26	34	27	9								
TD Rushing	0	1	0	1	2	1	3	0								
TD Passing	2	0	2	0	0	3	0	0								
TD KO Returns	0	0	0	0	0	0	0	0								
TD Punt Returns	0	0	0	0	0	0	0	0								
TD Sp. Teams	0	0	0	0	0	0	0	0								
TD Def. Returns	0	0	0	0	0	0	0	0								
FG Attempts	4	3	2	3	5	2	2	3								
FG Made	4	3	2	1	4	2	2	3								
Safety	0	0	0	0	0	0	0	0								
•																

CARDINALS GAME-BY-GAME DEFENSIVE STATS



2019 REGULAR SEASON CARDINALS GAME-BY-GAME DEFENSE

		2019	9 REGUL	AR SEAS	ON CAR	DINALS	GAME-B	SY-GAM	E DEFE	NSE						
	09/08 V S.	09/15 @	09/22 VS.	09/29 VS.	10/06 @	10/13 VS.	10/20 @	10/27 @	VS.	@	@	VS.	VS.	VS.	@	@
	DET	BAL	CAR	SEA	CIN	ATL	NYG	NO	SF	TB	SF	LAR	PIT	CLE	SEA	LAR
FIRST DOWNS Total Rushing	23 5	26 9	21 4	21 9	21 6	31 7	21 5	28 8								
Passing Penalty	17 1	16 1	14 3	10 2	12 3	20 4	14 2	20 0								
THIRD DOWNS																
Attempts	18	14	10	10	12	11	12	12								
Converted	6	7	4	4	5	6	4	7								
Percentage	33.3%	50.0%	40.0%	40.0%	41.7%	54.5%	33.3%	58.3%								
TOT. OFFENSE																
Net Yards	477	440	413	340	370	444	263	510								
Plays	80	72	59	59	62	63	65	72								
Avg./Play	6.0	6.1	7.0	5.8	6.0	7.0	4.0	7.1								
RUSHING																
Net Yards	116	182	173	115	108	103	107	137								
Rush. Att.	32	33	31	27	23	25	22	29								
Avg./Att.	3.6	5.5	5.6	4.3	4.7	4.1	4.9	4.7								
PASSING	264	250	240	225	262	244	456	272								
Net Yards	361	258	240	225	262	341	156	373								
Attempts	45 27	37 24	26 19	28 22	38 27	36 30	35 22	43 34								
Completions Intercepted	0	0	0	0	0	0	1	34 1								
Gross Yards	385	272	261	240	262	356	223	373								
Sacked	3.0	2.0	2.0	4.0	1.0	2.0	8.0	0.0								
Yards Lost	24	14	21	15	0	15	67	0								
ADVANCES							-									
Rushes	32	33	31	27	23	25	22	29								
Completions	27	24	19	22	27	30	22	34								
Totals	59	57	50	49	50	55	44	63								
PENALTIES																
Number	9	10	3	7	7	8	6	2								
Yards	59	62	35	65	60	72	75	15								
FUMBLES																
Number	3	2	2	3	1	1	3	0								
Lost	2	0	1	0	0	0	2	0								
SCORING																
Points	27	23	38	27	23	33	21	31								
TD Rushing	0	0	1	1	0	0	1	1								
TD Passing	3	2	4	1	2	4	1	3								
TD KO Returns	0	0	0	0	0	0	0	0								
TD Punt Returns	0	0	0	0	0	0	0	0								
TD Sp. Teams	0	0	0	0	0	0	1	0								
TD Def. Returns	0 2	0 3	0 1	1 2	0 3	0 2	0 1	0								
FG Attempts	2	3	1	2	3	2	0	2 1								
FG Made Safety	0	0	0	0	0	0	0	0								
Saiety	U	J	J	J	J	J	J	U								



THE LAST TIME - REGULAR SEASON

RUSHING

200 Yards Rushing

By Cardinals: 228, Beanie Wells at St. Louis, Nov. 27, 2011 (27 att., 1 TD) By Opponent: 228, Clinton Portis at Denver, Dec. 29, 2002 (24 att., 2 TD)

150 Yards Rushing

By Cardinals: 159, Adrian Peterson at San Francisco, Nov. 5, 2017 (37 att., 0 TD) By Opponent: 153, Christian McCaffrey vs. Carolina, Sep. 22, 2019 (24 att., 1 TD)

100 Yards Rushing

By Cardinals: 126, Chase Edmonds at NY Giants, Oct. 20, 2019 (27 att., 3 TD) By Opponent: 102, Latavius Murray at New Orleans, Oct. 27, 2019 (21 att., 1 TD)

Two 100-Yard Rushers

By Cardinals: 126 yards, Ottis Anderson/102 yards, Wayne Morris at New Orleans, Oct. 5. 1980

By Opponent: 128 yards, Marshawn Lynch/108 yards, Robert Turbin at Seattle, Dec. 9, 2012

Three Rushing Touchdowns

By Cardinals: Chase Edmonds at NY Giants, Oct. 20, 2019 (20, 20, 22 yards) By Opponent: Todd Gurley at LA Rams, Sep. 16, 2018 (11, 1, 2 yards)

Two Rushing Touchdowns

By Cardinals: Chase Edmonds (3) at NY Giants, Oct. 20, 2019 (20, 20, 22 yards) By Opponent: Melvin Gordon at LA Chargers, Nov. 25, 2018 (28, 5 yards)

PASSING

500 Yards Passing

By Cardinals: 522, Boomer Esiason at Washington, Nov. 10, 1996-OT (35 comp., 59 att.)

By Opponent: Never happened

400 Yards Passing

By Cardinals: 421, Carson Palmer at Pittsburgh, Oct. 18, 2015 (29 comp., 45 att.) By Opponent: 411, Nick Foles vs. Philadelphia, Oct. 26, 2014 (36 comp., 62 att.)

300 Yards Passing

By Cardinals: 340, Kyler Murray vs. Atlanta, Oct. 13, 2019 (27 comp., 37 att.) By Opponent: 373, Drew Brees at New Orleans, Oct. 27, 2019 (34 comp., 43 att.)

Six Touchdown Passes

By Cardinals: Charley Johnson vs. New Orleans, Nov. 2, 1969 (32, 14, 28, 31, 26, 14 yards)

By Opponent: Brett Favre at NY Jets, Sep. 28, 2008 (12, 34, 2, 17, 40, 24 yards)

Five Touchdown Passes

By Cardinals: Kurt Warner at Chicago, Nov. 8, 2009 (11, 6, 17, 15, 4 yards) By Opponent: Brett Favre (6) at NY Jets, Sep. 28, 2008 (12, 34, 2, 17, 40, 24 yards)

Four Touchdown Passes

By Cardinals: Carson Palmer vs. Cincinnati, Nov. 22, 2015 (18, 64, 18, 16 yards) By Opponent: Matt Ryan vs. Atlanta, Oct. 13, 2019 (9, 7, 6, 12 yards)

Three Touchdown Passes

By Cardinals: Kyler Murray vs. Atlanta, Oct. 13, 2019 (2, 20, 14 yards) By Opponent: Drew Brees at New Orleans, Oct. 27, 2019 (15, 5, 9 yards)

RECEIVING

200 Yards Receiving

By Cardinals: 217, Anquan Boldin at Detroit, Sep. 7, 2003 (10 receptions, 2 TD) By Opponent: 226, Demaryius Thomas at Denver, Oct. 5, 2014 (8 rec., 2 TD)

150 Yards Receiving

By Cardinals: 196, John Brown at Pittsburgh, Oct. 18, 2015 (10 rec.) By Opponent: 159, Brandin Cooks at LA Rams, Sep. 16, 2018 (7 rec.)

100 Yards Receiving

By Cardinals: 114, Christian Kirk (6 rec., 0 TD), 104, Larry Fitzgerald (5 rec., 0 TD) at Baltimore, Sep. 15, 2019

By Opponent: 112, Michael Thomas at New Orleans, Oct. 27, 2019 (11 rec., 1 TD)

Two 100-Yard Receivers

By Cardinals: 114, Christian Kirk (6 rec., 0 TD), 104, Larry Fitzgerald (5 rec., 0 TD) at Baltimore, Sep. 15, 2019

By Opponent: 117, Austin Hooper (8 rec., 1 TD), 108, Julio Jones (8 rec., 0 TD) vs. Atlanta, Oct. 13, 2019

Four Receiving Touchdowns

By Cardinals: Roy Green vs. Seattle, Nov. 13, 1983 (15, 23, 7, 63 yards) By Opponent: Earnest Gray vs. NY Giants, Sep. 7, 1980 (10, 37, 42, 20 yards)

Three Receiving Touchdowns

By Cardinals: Larry Fitzgerald at Chicago, Sep. 20, 2015 (8, 28, 9 yards) By Opponent: Greg Olsen at Chicago, Nov. 8, 2009 (33, 3, 20 yards)

Two Receiving Touchdowns

By Cardinals: Larry Fitzgerald vs. Oakland, Nov. 18, 2018 (18, 5 yards) By Opponent: Devonta Freeman vs. Atlanta, Oct. 13, 2019 (7, 12 yards)

10 or More Receptions in a Game

By Cardinals: Christian Kirk (10 for 59 yards) vs. Carolina, Sep. 22, 2019 By Opponent: Michael Thomas (11 for 112 yards) at New Orleans, Oct. 27, 2019

COMBOS

100-Yard Rusher/100-Yard Receiver

By Cardinals: Adrian Peterson, 134 rushing yards/Larry Fitzgerald, 138 receiving yards vs. Tampa Bay, Oct. 15, 2017

By Opponent: Latavius Murray, 102 rushing yards/Michael Thomas, 112 receiving yards at New Orleans, Oct. 27, 2019

100-Yard Rusher/Two 100-Yard Receivers

By Cardinals: Johnny Johnson, 103 rushing yards/Ernie Jones, 117 receiving yards/Roy Green, 120 receiving yards vs. Green Bay, Nov. 18, 1990 By Opponent: Marshawn Lynch, 113 rushing yards/Luke Willson, 139 receiving yards/Doug Baldwin, 113 receiving yards vs. Seattle, Dec. 21, 2014

100-Yard Rusher/100-Yard Receiver/300-Yard Passer

By Cardinals: Chris Johnson, 109 rushing yards/Michael Floyd, 106 receiving yards/Carson Palmer 374 passing yards at Cleveland, Nov. 1, 2015 By Opponent: Latavius Murray, 102 rushing yards/Michael Thomas, 112 receiving yards/Drew Brees, 373 passing yards at New Orleans, Oct. 27, 2019

Two 100-Yard Receivers/300-Yard Passer

By Cardinals: Christian Kirk, 114; Larry Fitzgerald, 104; Kyler Murray, 349, at Baltimore, Sep. 15, 2019

By Opponent: Austin Hooper, 117; Julio Jones, 108; Matt Ryan, 356 vs. Atlanta, Oct. 13, 2019

SCORING

Four Total Touchdowns

By Cardinals: Ronald Moore vs. LA Rams, Dec. 5, 1993 (4 rush)

By Opponent: Brian Westbrook at Philadelphia, Nov. 27, 2008 (2 rush, 2 rec.)

Three Total Touchdowns

By Cardinals: Chase Edmonds at NY Giants, Oct. 20, 2019 (3 rush) By Opponent: Todd Gurley at LA Rams, Sep. 16, 2018 (3 rush)

Two-Point Conversion

By Cardinals: KeeSeason Johnson reception at Baltimore, Sep. 15, 2019 By Opponent: Malcolm Brown reception at LA Rams, Sep. 16, 2018

Safety

By Cardinals: Calais Campbell sacked Blaine Gabbert in end zone at San Francisco, Oct. 6, 2016

By Opponent: Intentional grounding by Josh Rosen in end zone vs. San Francisco, Oct. 28, 2018

KICKING

Six Field Goals

By Cardinals: Neil Rackers vs. San Francisco, Oct. 2, 2005 (40, 45, 48, 23, 43, 24 yards)

By Opponent: Never happened

Five Field Goals

By Cardinals: Phil Dawson at Washington, Dec. 17, 2017 (40, 35, 19, 34, 32 yards) By Opponent: Robbie Gould vs. San Francisco, Oct. 1, 2017 (49, 39, 47, 48, 23 yards)

Four Field Goals

By Cardinals: Zane Gonzalez at Cincinnati, Oct. 6, 2019 (23, 20, 22, 31 yards) By Opponent: Greg Zuerlein vs. LA Rams, Dec. 3, 2017 (56, 20, 24, 41 yards)

Three Field Goals

By Cardinals: Zane Gonzalez at New Orleans, Oct, 27, 2019 (31, 31, 50 yards) By Opponent: Randy Bullock at Cincinnati, Oct. 6, 2019 (23, 48, 23 yards)

Missed Point-After-Touchdown

By Cardinals: Zane Gonzalez vs. LA Rams, Dec. 23, 2018 (wide right) By Opponent: Matt Bryant vs. Atlanta, Oct. 13, 2019 (wide left)

THE LAST TIME - REGULAR SEASON



Blocked Punt

By Cardinals: Cameron Malveaux at Seattle, Dec. 30, 2018 (Michael Dickson punt) By Opponent: Michael Thomas at NY Giants, Oct. 20, 2019 (Andy Lee punt)

Blocked Punt Return For Touchdown

By Cardinals: Dennis Gardeck (Cameron Malveaux block) at Seattle, Dec. 30, 2018, 0 yards (Michael Dickson punt)

By Opponent: Elijhaa Penny (Michael Thomas block) at NY Giants, Oct. 20, 2019, 0 yards (Andy Lee punt)

Blocked Field Goal Attempt

By Cardinals: Rodney Gunter at Seattle, Dec. 24, 2016 (Steven Hauschka 45-yard attempt)

By Opponent: Michael Brockers vs. LA Rams, Dec. 3, 2017 (Phil Dawson 45-yard attempt)

Blocked Field Goal Attempt For Touchdown

By Cardinals: Justin Bethel (Adrian Wilson block) vs. Chicago, Dec. 23, 2012, 82 yards (Olindo Mare kick)

By Opponent: Mike Bass (Verlon Biggs block) at Washington, Sep. 24, 1972, 32 yards (Jim Bakken kick)

RETURNS

Punt Return For Touchdown

By Cardinals: Ted Ginn, Jr. at NY Giants, Sep. 14, 2014, 71 yards (Steve Weatherford punt)

By Opponent: Nick Miller at St. Louis, Nov. 27, 2011, 88 yards (Dave Zastudil punt)

Kickoff Return For Touchdown

By Cardinals: David Johnson at Chicago, Sep. 20, 2015, 108 yards (Robbie Gould kickoff)

By Opponent: Tyler Lockett at Seattle, Dec. 31, 2017, 99 yards (Phil Dawson kickoff)

Interception Return For Touchdown

By Cardinals: Justin Bethel at Detroit, Sep. 10, 2017 (82 yards, Matthew Stafford pass)

By Opponent: Jadeveon Clowney vs. Seattle, Sep. 29, 2019 (27 yards, Kyler Murray pass)

Fumble Return For Touchdown

By Cardinals: Budda Baker at Minnesota, Oct. 14, 2018, 36 yards (Kirk Cousins fumble)

By Opponent: Calais Campbell vs. Jacksonville, Nov. 26, 2017, 10 yards (Blaine Gabbert fumble)

DEFENSE

Four Interceptions

By Cardinals: Kwamie Lassiter vs. San Diego, Dec. 27, 1998

By Opponent: Never happened

Three Interceptions

By Cardinals: Antrel Rolle at Cincinnati, Nov. 18, 2007

By Opponent: Marcus Trufant at Seattle, Dec. 9, 2007

Two Interceptions

By Cardinals: Antoine Bethea vs. NY Giants, Dec. 24, 2017

By Opponent: Donte Jackson vs. Carolina, Sep. 22, 2019

Two Interceptions By Teammates

By Cardinals: At Washington, Oct. 16, 1994 (Aeneas Williams and James Williams) By Opponent: At Seattle, Dec. 9, 2012 (Richard Sherman and Bobby Wagner)

Four Quarterback Sacks

By Cardinals: Chandler Jones at NY Giants, Oct. 20, 2019

By Opponent: Cameron Wake (4.5) vs. Miami, Sep. 30, 2012

Three Quarterback Sacks

By Cardinals: Chandler Jones (4.0) at NY Giants, Oct. 20, 2019

By Opponent: Mario Addison vs. Carolina, Sep. 22, 2019

Two Quarterback Sacks By Teammates

By Cardinals: at San Francisco, Oct. 6, 2016 (Markus Golden 2.0, Calais Campbell 2.0)

By Opponent: vs. Carolina, Sep. 22, 2019 (Mario Addison 3.0, Christian Miller 2.0)

Two Opponent Fumble Recoveries

By Cardinals: Jerraud Powers vs. Green Bay, Dec. 27, 2015

By Opponent: J.J. Watt vs. Houston, Nov. 10, 2013

TEAM SCORING

50 Points Scored By Team

By Cardinals: St. Louis 56 at Minnesota 14, Oct. 6, 1963 By Opponent: At Seattle 58, Arizona 0, Dec. 9, 2012

40 Points Scored By Team

By Cardinals: Arizona 44, at LA Rams 6, Jan. 1, 2017 By Opponent: Arizona 14, at Atlanta 40, Dec. 16, 2018

20 First-Quarter Points

By Cardinals: 21 vs. San Francisco, Sep. 10, 2006

By Opponent: 21 vs. Denver, Oct. 18, 2018

20 Second-Quarter Points

By Cardinals: 24 vs. Tampa Bay, Sep. 18, 2016 By Opponent: 28 at LA Chargers, Nov. 25, 2018

20 Third-Quarter Points

By Cardinals: 21 vs. Green Bay, Dec. 27, 2015

By Opponent: 21 at San Francisco, Jan. 2, 2011

20 Fourth-Quarter Points

By Cardinals: 20 at Seattle, Dec. 24, 2016

By Opponent: 27 vs. Tampa Bay, Oct. 15, 2017

30 One-Half Points

By Cardinals: 31 in first half vs. San Francisco, Sep. 27, 2015

By Opponent: 35 in first half vs. Denver, Oct. 18, 2018

Score Touchdown In Each Quarter

By Cardinals: vs. Tampa Bay, Oct. 15, 2017 (14, 10, 7, 7 points)

By Opponent: at Atlanta, Dec. 16, 2018 (10, 16, 7, 7 points)

OFFENSE

500 Yards Total Offense

By Cardinals: 510 at New Orleans, Oct. 27, 2019

By Opponent: 596 vs. Seattle, Dec. 21, 2014

No Sacks/No Interceptions Allowed

By Cardinals: vs. Atlanta, October 13, 2019

By Opponent: at Kansas City, Nov. 21, 2010

DEFENSE

Shutout

By Cardinals: Arizona 23, vs. NY Giants 0, Dec. 24, 2017 (State Farm Stadium) By Opponent: Arizona 0, at LA Rams 34, Sep. 16, 2018 (Los Angeles Memorial

Coliseum)

Shutout At Home

By Cardinals: Arizona 23, vs. NY Giants 0, Dec. 24, 2017 (State Farm Stadium)

By Opponent: Arizona 0, vs. Seattle 38, Sep. 14, 2003 (Sun Devil Stadium)

Shutout On The Road

By Cardinals: Arizona 38, at Dallas 0, Nov. 16, 1970 (Cotton Bowl)

By Opponent: Arizona 0, at LA Rams 34, Sep. 16, 2018 (Los Angeles Memorial Coliseum)

MISCELLANEOUS

Overtime Win At Home

By Cardinals: Oct. 1, 2017 vs. San Francisco, 18-15 (State Farm Stadium)

By Opponent: Oct. 14, 2012 vs. Buffalo, 19-16 (State Farm Stadium)

Overtime Win On The Road

By Cardinals: Sep. 17, 2017 at Indianapolis, 16-13 (Lucas Oil Stadium)

By Opponent: Nov. 7, 2010 at Minnesota, 27-24 (Metrodome)

10 Or More Penalties

By Cardinals: 10, at NY Giants, Oct. 20, 2019 (85 yards)

By Opponent: 10, at Baltimore, Sep. 15, 2019 (62 yards)

Tie Game

By Cardinals: Sep. 8, 2019 vs. Detroit, 27-27

Over 40:00 Time of Possession (Non-OT)

By Cardinals: 42:50 at Seattle, Oct. 18, 2009

By Opponent: 40:12 at San Francisco, Oct. 7, 2018



CARDINALS MISCELLANEOUS STATS

	3-4-1	At Home	1-2-1	When won coin toss	0-2-1
111 111 C VV CSL G	ames 0-1	On the Road	2-2	When lost coin toss	
	mes 1-0	Outdoors		When scored first	
	ames 0-0-1		1-3-1	When opp. scores first	
	Sames 1-2	On Natural Gra	ss <u>1-3-1</u>	In overtime games	
	0.04		\\\\\\\\\\\\\\\\\\\\\\\\\\\\\\\\\\\\\\		4.0
	0-3-1			ushed opponent	
	3-1		when Cards out-page	assed opponent	0-2
	0-0 0-0		While wearing whit	e jersey/white pants	2.1
	<u>0-0</u>			e jersey/red pants	
iii January	0-0			jersey/white pants	
With roof open :	at State Farm Stadium	0-0	While wearing red	jersey/red pants	0-0-1
	d at State Farm Stadiu		While wearing blac	k jersey/white-black pants	1-0
		***		, , , , , , , , , , , , , , , , , , ,	
When Yielding 2	20 Points or Less	0-0	When Tied at Halft	ime	0-0
	20 Points or More		When Led at the E	nd of 3 rd Quarter	3-0
When Led at Ha	alftime	3-0		e End of 3 rd Quarter	
When Trailed at	t Halftime	0-4-1	When Tied at the E	End of 3 rd Quarter	0-0
\\/\langle_a_a_\\\\\		4.0	\\\/\ _\\\\\\\\\\\\\\\\\\\\\\\\\\\\\\\	- 200	4 4 4
	nad a 100-yd rusher			a 300-yard passer	
When Arizona h	a 100-yd rusher nad a 100-yd receiver_	0-4	When Arizona wor	ad a 300-yard passer	1-1-1
	a 100-yd receiver			n turnover marginon turnover margin	
when opp. had	a 100-yu lecelvel	<u> </u>	when opponent w	on turnover margin	<u>0-2</u>
		2019 Boot	h Initiated Reviews		
Date Opp	Explanation				Result
9-8 vs. DET			or ARZ RB David John		Upheld
			B Kyler Murray(No fii DET TE T.J. Hockensoi	st down/Out of bounds)	Reversed
9-29 vs. SEA			ing for ARZ WR Larry F		Upheld Upheld
10-13 vs. ATL	Reviewed the first dov			nzgorala	Upheld
10-27 @ NO			ew Brees(No fumble	/Incomplete pass)	Reversed
		2010 Arizona Inata	ont Banlay Challanges	(0.2)	
Date Opp	Explanation	2019 Arizona insta	ent Replay Challenges	5 (0-2)	Result
9-8 vs. DET		plete pass ruling for	r ARZ WR Damiere Byr	rd	Upheld
9-15 @ BAL	Challenged the pass of	completion ruling fo	r BAL TE Mark Andrew	S	Upheld
	2	010 Oppopont Ins	tant Replay Challenge	sc (1-2)	
		o is Opponent insi	iani Kepiay Chanenge	is (1-3)	
Date Opp	Explanation				Result
Date Opp 9-15 @ BAL	Explanation Challenged the incom	plete pass for possi	ble defensive pass inte	rference by ARZ CB Byron Murphy	Result Upheld
9-15 @ BAL 10-6 @ CIN	Challenged the incom Challenged the incom	plete pass ruling for	r CIN WR Alex Erickson	n (Complete/First down)	Upheld Reversed
9-15 @ BAL 10-6 @ CIN 10-13 vs. ATL	Challenged the incom Challenged the incom Challenged the runne	plete pass ruling for r was down by cont	r CIN WR Alex Erickson act ruling for ARZ WR I	n (Complete/First down) Damiere Byrd	Upheld Reversed Upheld
9-15 @ BAL 10-6 @ CIN	Challenged the incom Challenged the incom Challenged the runne	plete pass ruling for r was down by cont	r CIN WR Alex Erickson	n (Complete/First down) Damiere Byrd	Upheld Reversed
9-15 @ BAL 10-6 @ CIN 10-13 vs. ATL	Challenged the incom Challenged the incom Challenged the runne	plete pass ruling for r was down by cont sive pass interferen	r CIN WR Alex Ericksor act ruling for ARZ WR I ce ruling for NYG CB J	n (Complete/First down) Damiere Byrd anoris Jenkins	Upheld Reversed Upheld
9-15 @ BAL 10-6 @ CIN 10-13 vs. ATL	Challenged the incom Challenged the incom Challenged the runne Challenged the defense Play	plete pass ruling for r was down by cont sive pass interferen 2019 Overtime	r CIN WR Alex Erickson act ruling for ARZ WR I ce ruling for NYG CB Je Scoring Plays (0-0-1	n (Complete/First down) Damiere Byrd anoris Jenkins	Upheld Reversed Upheld
9-15 @ BAL 10-6 @ CIN 10-13 vs. ATL 10-20 @ NYG	Challenged the incom Challenged the incom Challenged the runne Challenged the defens Play ARZ K Zane Gonzale:	plete pass ruling for was down by cont sive pass interferen 2019 Overtimez made 28-yard field	r CIN WR Alex Ericksor act ruling for ARZ WR I ce ruling for NYG CB J e Scoring Plays (0-0-1 d goal	n (Complete/First down) Damiere Byrd anoris Jenkins	Upheld Reversed Upheld
9-15 @ BAL 10-6 @ CIN 10-13 vs. ATL 10-20 @ NYG	Challenged the incom Challenged the incom Challenged the runne Challenged the defense Play	plete pass ruling for was down by cont sive pass interferen 2019 Overtimez made 28-yard field	r CIN WR Alex Ericksor act ruling for ARZ WR I ce ruling for NYG CB J e Scoring Plays (0-0-1 d goal	n (Complete/First down) Damiere Byrd anoris Jenkins	Upheld Reversed Upheld
9-15 @ BAL 10-6 @ CIN 10-13 vs. ATL 10-20 @ NYG	Challenged the incom Challenged the incom Challenged the runne Challenged the defens Play ARZ K Zane Gonzale:	plete pass ruling for was down by conting the sive pass interferen 2019 Overtime z made 28-yard field go	r CIN WR Alex Ericksor act ruling for ARZ WR I ce ruling for NYG CB J e Scoring Plays (0-0-1 d goal	n (Complete/First down) Damiere Byrd anoris Jenkins	Upheld Reversed Upheld
9-15 @ BAL 10-6 @ CIN 10-13 vs. ATL 10-20 @ NYG	Challenged the incom Challenged the incom Challenged the runne Challenged the defens Play ARZ K Zane Gonzale:	plete pass ruling for was down by conting the sive pass interferen 2019 Overtime z made 28-yard field go	r CIN WR Alex Erickson act ruling for ARZ WR I ce ruling for NYG CB Je Scoring Plays (0-0-1 d goal	n (Complete/First down) Damiere Byrd anoris Jenkins	Upheld Reversed Upheld
9-15 @ BAL 10-6 @ CIN 10-13 vs. ATL 10-20 @ NYG Date Opp 9-8 vs. DET	Challenged the incom Challenged the incom Challenged the runne Challenged the defens Play ARZ K Zane Gonzale: DET K Matt Prater ma	plete pass ruling for was down by conting the sive pass interferen 2019 Overtime z made 28-yard field go	r CIN WR Alex Erickson act ruling for ARZ WR I ce ruling for NYG CB Je Scoring Plays (0-0-1 d goal	n (Complete/First down) Damiere Byrd anoris Jenkins	Upheld Reversed Upheld
9-15 @ BAL 10-6 @ CIN 10-13 vs. ATL 10-20 @ NYG Date Opp 9-8 vs. DET	Challenged the incom Challenged the incom Challenged the runne Challenged the defens Play ARZ K Zane Gonzale: DET K Matt Prater ma	plete pass ruling for was down by conting round was down by conting the pass interferent with the pass interferent was also with the pass of the pass	r CIN WR Alex Erickson act ruling for ARZ WR I ce ruling for NYG CB J e Scoring Plays (0-0-1 d goal al Defensive Touchdown	n (Complete/First down) Damiere Byrd anoris Jenkins	Upheld Reversed Upheld
9-15 @ BAL 10-6 @ CIN 10-13 vs. ATL 10-20 @ NYG Date Opp 9-8 vs. DET Date Opp	Challenged the incom Challenged the incom Challenged the runne Challenged the defens Play ARZ K Zane Gonzale: DET K Matt Prater ma Play	plete pass ruling for was down by conting round was down by conting the pass interferent with the pass interferent was also with the pass of the pass	r CIN WR Alex Erickson act ruling for ARZ WR I ce ruling for NYG CB Je Scoring Plays (0-0-1 d goal	n (Complete/First down) Damiere Byrd anoris Jenkins	Upheld Reversed Upheld
9-15 @ BAL 10-6 @ CIN 10-13 vs. ATL 10-20 @ NYG Date Opp 9-8 vs. DET	Challenged the incom Challenged the incom Challenged the runne Challenged the defens Play ARZ K Zane Gonzale: DET K Matt Prater ma	plete pass ruling for was down by conting round was down by conting the pass interferent with the pass interferent was also with the pass of the pass	r CIN WR Alex Erickson act ruling for ARZ WR I ce ruling for NYG CB J e Scoring Plays (0-0-1 d goal al Defensive Touchdown	n (Complete/First down) Damiere Byrd anoris Jenkins	Upheld Reversed Upheld
9-15 @ BAL 10-6 @ CIN 10-13 vs. ATL 10-20 @ NYG Date Opp 9-8 vs. DET Date Opp	Challenged the incom Challenged the incom Challenged the runne Challenged the defens Play ARZ K Zane Gonzale: DET K Matt Prater ma Play Play Play	plete pass ruling for was down by conting round was down by conting the pass interferent with the pass interferent was also with the pass of the pass	r CIN WR Alex Erickson act ruling for ARZ WR I ce ruling for NYG CB J e Scoring Plays (0-0-1 d goal al Defensive Touchdown n Return Touchdowns	n (Complete/First down) Damiere Byrd anoris Jenkins)	Upheld Reversed Upheld
9-15 @ BAL 10-6 @ CIN 10-13 vs. ATL 10-20 @ NYG Date Opp 9-8 vs. DET Date Opp Date Opp	Challenged the incom Challenged the incom Challenged the runne Challenged the defens Play ARZ K Zane Gonzale: DET K Matt Prater ma Play Play Play	plete pass ruling for was down by conting round was down by conting the pass interferent with the pass interferent was also with the pass of the pass	r CIN WR Alex Erickson act ruling for ARZ WR I ce ruling for NYG CB J e Scoring Plays (0-0-1 d goal al Defensive Touchdown	n (Complete/First down) Damiere Byrd anoris Jenkins)	Upheld Reversed Upheld
9-15 @ BAL 10-6 @ CIN 10-13 vs. ATL 10-20 @ NYG Date Opp 9-8 vs. DET Date Opp Date Opp	Challenged the incom Challenged the incom Challenged the runne Challenged the defens Play ARZ K Zane Gonzale DET K Matt Prater ma Play Play Play	plete pass ruling for was down by control was down by control with pass interferent with pass interferent with pass and 28-yard field go 2019 Arizona I 2019 Arizona Arizona Two-Point	r CIN WR Alex Erickson act ruling for ARZ WR I ce ruling for NYG CB J e Scoring Plays (0-0-1 d goal al Defensive Touchdown a Return Touchdowns c Conversion Attempts	n (Complete/First down) Damiere Byrd anoris Jenkins)	Upheld Reversed Upheld
9-15 @ BAL 10-6 @ CIN 10-13 vs. ATL 10-20 @ NYG Date Opp 9-8 vs. DET Date Opp Date Opp	Challenged the incom Challenged the incom Challenged the runne Challenged the defens Play ARZ K Zane Gonzale: DET K Matt Prater ma Play Play Play Play Pass attempt from QE	plete pass ruling for was down by control was down by control with pass interferent was pass interferent with pass and 2019 Overtime and 33-yard field go 2019 Arizona I 2019 Arizona I Arizona Two-Point Wyler Murray to W	r CIN WR Alex Erickson act ruling for ARZ WR I ce ruling for NYG CB J e Scoring Plays (0-0-1 d goal al Defensive Touchdown n Return Touchdowns	(Complete/First down) Damiere Byrd anoris Jenkins) s (2-2) plete	Upheld Reversed Upheld
9-15 @ BAL 10-6 @ CIN 10-13 vs. ATL 10-20 @ NYG Date Opp 9-8 vs. DET Date Opp Date Opp Date Opp 9-8 vs. DET	Challenged the incom Challenged the incom Challenged the runne Challenged the defens Play ARZ K Zane Gonzale: DET K Matt Prater ma Play Play Play Pass attempt from QE Pass attempt from QE	plete pass ruling for was down by control was down by control with sive pass interferent 2019 Overtime z made 28-yard field go 2019 Arizona I 2019 Arizona I 2019 Arizona I 3 Kyler Murray to W 3 Kyler Murray to W	r CIN WR Alex Erickson act ruling for ARZ WR I ce ruling for ARZ WR I ce ruling for NYG CB J e Scoring Plays (0-0-1 d goal al Defensive Touchdowns a Return Touchdowns R Christian Kirk is compared to the R KeeSean Johnson is	(Complete/First down) Damiere Byrd anoris Jenkins) s (2-2) Delete complete	Upheld Reversed Upheld
9-15 @ BAL 10-6 @ CIN 10-13 vs. ATL 10-20 @ NYG Date Opp 9-8 vs. DET Date Opp Date Opp Date Opp 9-8 vs. DET 0 pp	Challenged the incom Challenged the incom Challenged the runne Challenged the defens Play ARZ K Zane Gonzale: DET K Matt Prater ma Play Play Play Pass attempt from QE Pass attempt from QE	plete pass ruling for was down by control was down by control with sive pass interferent 2019 Overtime z made 28-yard field go 2019 Arizona I 2019 Arizona I 2019 Arizona I 3 Kyler Murray to W 3 Kyler Murray to W	r CIN WR Alex Erickson act ruling for ARZ WR I ce ruling for NYG CB J e Scoring Plays (0-0-1 d goal al Defensive Touchdown a Return Touchdowns Conversion Attempts R Christian Kirk is com	(Complete/First down) Damiere Byrd anoris Jenkins) s (2-2) Delete complete	Upheld Reversed Upheld
9-15 @ BAL 10-6 @ CIN 10-13 vs. ATL 10-20 @ NYG Date Opp 9-8 vs. DET Date Opp Date Opp Date Opp 9-8 vs. DET	Challenged the incom Challenged the incom Challenged the runne Challenged the defens Play ARZ K Zane Gonzale: DET K Matt Prater ma Play Play Play Pass attempt from QE Pass attempt from QE	plete pass ruling for was down by control was down by control with sive pass interferent 2019 Overtime z made 28-yard field go 2019 Arizona I 2019 Arizona I 2019 Arizona I 3 Kyler Murray to W 3 Kyler Murray to W	r CIN WR Alex Erickson act ruling for ARZ WR I ce ruling for ARZ WR I ce ruling for NYG CB J e Scoring Plays (0-0-1 d goal al Defensive Touchdowns a Return Touchdowns R Christian Kirk is compared to the R KeeSean Johnson is	(Complete/First down) Damiere Byrd anoris Jenkins) s (2-2) Delete complete	Upheld Reversed Upheld

CARDINALS SCORING DRIVES



CARDINALS 2019 REGULAR SEASON SCORING DRIVES

				NALS 2019	REGULA	K SEA	SON SCO	RING DRIVI	<u> </u>
			DRIVE					FIRST	
DATE	OPPONENT	ACQUIRED	START	PLAYS	YARDS	Q	TIME	DOWNS	SCORING PLAY
09/08	Detroit	Muffed Punt	DET 8	4	6	Q2	0:21	0	Z. Gonzalez: 20-yard FG
		Punt	ARI 34	8	42	Q3	2:34	2	Z. Gonzalez: 42-yard FG
		Kickoff	ARI 26	10	58	Q4	3:38	2	Z. Gonzalez: 34-yard FG
		Punt	ARI 30	7	70	Q4	2:55	5	D. Johnson: 27-yard pass from K. Murray
		Punt	ARI 40	9	60	Q4	1:48	5	L. Fitzgerald: 4-yard pass from K. Murray
		Kickoff	ARI 25	7	65	ОТ	2:43	2	Z. Gonzalez: 28-yard FG
09/15	at Baltimore	Downs	ARI 43	7	53	Q1	2:16	2	Z. Gonzalez: 22-yard FG
		Kickoff	ARI 14	13	83	Q2	5:36	3	Z. Gonzalez: 21-yard FG
		Punt	ARI 17	9	81	Q3	3:48	3	Z. Gonzalez: 21-yard FG
		Kickoff	ARI 21	4	79	Q4	2:04	4	D. Johnson: 1-yard run
09/22	Carolina	Fumble	ARI 26	14	74	Q1	6:17	6	L. Fitzgerald: 1-yard pass from K. Murray
		Punt	ARI 31	15	53	Q2	5:58	4	Z. Gonzalez: 34-yard FG
		Kickoff	ARI 25	9	75 40	Q3	3:40	5	D. Johnson: 3-yard pass from K. Murray
		Kickoff	ARI 21	12	49	Q3	4:57	3	Z. Gonzalez: 47-yard FG
09/29	Seattle	Kickoff	ARI 25	12	60	Q1	5:26	3	Q2: Z. Gonzalez: 33-yard FG
		Punt	ARI 20	8	80	Q4	3:11	6	K. Murray: 9-yard run
10/06	at Cincinnati	Kickoff	ARI 32	9	68	Q1	4:48	5	K. Murray: 6-yard run
		Punt	ARI 20	12	75	Q2	5:01	4	Z. Gonzalez: 23-yard FG
		Kickoff	ARI 25	12	73	Q2	3:27	5	Z. Gonzalez: 20-yard FG
		Downs	CIN 42	7	38	Q3	3:12	1	Q4: Z. Gonzalez: 22-yard FG
		Punt	ARI 22	7	78	Q4	3:08	4	C. Edmonds: 37-yard run
		Kickoff	ARI 25	6	62	Q4	2:00	2	Z. Gonzalez: 31-yard FG
10/13	Atlanta	Kickoff	ARI 22	9	57	Q1	3:42	2	Z. Gonzalez: 39-yard FG
		Punt	ARI 14	9	86	Q1	4:52	4	Q2: C. Edmonds: 2-yard pass from K. Murray
		Punt	ARI 21	4	79 	Q2	1:52	4	D. Johnson: 1-yard run
		Kickoff	ARI 25	15	71	Q2	3:33	5	Z. Gonzalez: 22-yard FG
		Kickoff	ARI 36	9	64	Q3	3:35	4	M. Williams: 20-yard pass from K. Murray
		Punt	ATL 45	5	45	Q4	2:00	3	D. Johnson: 14-yard pass from K. Murray
10/20	at N.Y. Giants	Kickoff	ARI 25	13	75	Q1	6:46	5	C. Edmonds: 20-yard run
		Interception	NYG 32	3	32	Q1	1:23	2	C. Edmonds: 20-yard run
		Punt	ARI 17	9	54 51	Q1	4:29	3	Q2: Z. Gonzalez: 47-yard FG
		Fumble	ARI 49	3 4	51 0	Q3 Q4	1:21 0:19	3 0	C. Edmonds: 22-yard run
		Fumble	NYG 17						Z. Gonzalez: 35-yard FG
10/27	at New Orleans	Missed FG	ARI 37	6	50 51	Q1	3:13	1	Z. Gonzalez: 31-yard FG
		Kickoff	ARI 36	9	51	Q2	3:41	3	Z. Gonzalez: 31-yard FG
10 /2 :		Kickoff	ARI 25	9	43	Q3	3:43	2	Z. Gonzalez: 50-yard FG
10/31	San Francisco								
11/10	at Tampa Bay								
11/17	at San Francisco								
12/01	L.A. Rams								
12/08	Pittsburgh								
12/15	Cleveland								
12/22	at Seattle								
12/29	at L.A. Rams								
12/23				8.6	59.4		3:25.47		
	AVG			0.0	33.4		3.23.47	3.3	



CARDINALS DEFENSIVE SUMMARIES

SEPTEMBER 8, 2019 CARDINALS VS. DETROIT LIONS T 27-27 (OT)

TOP TACKLERS	S	SAC	KS	INT	S	FORCED F	UMBLES	RECOVERED	FUMBLES
PLAYER	NO.	PLAYER	NO.	PLAYER	NO.	PLAYER	NO.	PLAYER	NO.
J. Hicks	16	T. Suggs	2.0			C. Jones	1	C. Jones	1
B. Baker	9	C. Jones	1.0			T. Suggs	1		
C. Jones	9								
D. Swearinger Sr.	8								
H. Reddick	7								

SEPTEMBER 15, 2019 CARDINALS @ BALTIMORE RAVENS L 23-17

TOP TACKLERS	;	SACKS		INTS		FORCED FU	MBLES	RECOVERED	FUMBLES
PLAYER	NO.	PLAYER	NO.	PLAYER	NO.	PLAYER	NO.	PLAYER	NO.
B. Baker	12	C. Marsh Sr.	1.0			B. Baker	1		
J. Hicks	12	C. Peters	1.0						
D. Swearinger Sr.	10								
H. Reddick	9								
B. Murphy Jr.	7								

SEPTEMBER 22, 2019 CARDINALS VS. CAROLINA PANTHERS L 38-20

TOP TACKLER	S	SAC	CKS	INT	S	FORCED FL	JMBLES	RECOVERED	FUMBLES
PLAYER	NO.	PLAYER	NO.	PLAYER	NO.	PLAYER	NO.	PLAYER	NO.
J. Hicks	11	C. Jones	2.0			C. Jones	2	C. Jones	1
H. Reddick	11								
B. Baker	6								
C. Jones	6								
D. Swearinger Sr.	6								

SEPTEMBER 29, 2019 CARDINALS VS. SEATTLE SEAHAWKS L 27-10

TOP TACKLER	S	SACKS		INT	S	FORCED FI	UMBLES	RECOVERED	FUMBLES
PLAYER	NO.	PLAYER	NO.	PLAYER	NO.	PLAYER	NO.	PLAYER	NO.
J. Hicks	12	T. Suggs	1.5			J. Hicks	2		
H. Reddick	10	J. Bullard	1.0			T. Suggs	1		
D. Swearinger Sr.	8	H. Reddick	1.0						
B. Baker	7	J. Hicks	0.5						
T. Suggs	6								
				0.000.000					

OCTOBER 6, 2019 CARDINALS @ CINCINNATI BENGALS W 26-23

TOP TACKLERS	5	SA	CKS	INT	S	FORCED FU	JMBLES	RECOVERED	FUMBLES
PLAYER	NO.	PLAYER	NO.	PLAYER	NO.	PLAYER	NO.	PLAYER	NO.
B. Murphy Jr.	9	C. Jones	1.0						
J. Bullard	8								
J. Hicks	8								
J. Thompson	8								
H. Reddick	6								

OCTOBER 13, 2019 CARDINALS VS. ATLANTA FALCONS W 34-33

TOP TACKLER	S	SACKS		INTS	6	FORCED FU	JMBLES	RECOVERED	FUMBLES
PLAYER	NO.	PLAYER	NO.	PLAYER	NO.	PLAYER	NO.	PLAYER	NO.
J. Hicks	9	R. Gunter	0.5			T. Suggs	1		
H. Reddick	9	C. Jones	0.5						
B. Baker	8	C. Peters	0.5						
B. Murphy Jr.	6	T. Suggs	0.5						
C. Peters	5								

CARDINALS DEFENSIVE SUMMARIES



OCTOBER 20, 2019 CARDINALS @ NEW YORK GIANTS W 27-21

TOP TACKLER	S	SACKS		INT	S	FORCED FUI	VIBLES	RECOVERED F	UMBLES
PLAYER	NO.	PLAYER	NO.	PLAYER	NO.	PLAYER	NO.	PLAYER	NO.
B. Baker	9	C. Jones	4.0	J. Hicks	1	C. Jones	1	C. Jones	1
J. Hicks	8	C. Peters	1.0			P. Peterson	1	H. Reddick	1
P. Peterson	7	P. Peterson	1.0			T. Suggs	1		
C. Jones	5	B. Reed	1.0						
B. Murphy Jr.	5	T. Suggs	1.0						

OCTOBER 27, 2019 CARDINALS @ NEW ORLEANS SAINTS L 31-9

TOP TACKLERS	5	S	ACKS	INTS		FORCED FI	UMBLES	RECOVERE	D FUMBLES
PLAYER	NO.	PLAYER	NO.	PLAYER	NO.	PLAYER	NO.	PLAYER	NO.
B. Baker	14			P. Peterson	1				
J. Hicks	10								
B. Murphy Jr.	6								
P. Peterson	6								
J. Thompson	6								



CARDINALS TURNOVER ANALYSIS

		2019 REGULAR SEASON - DEFENSIVE TAKEAWAYS			
ATE	OPPONENT	TAKEAWAY	QT		
9/8	Detroit	C. Jones FR (C. Jones FF)	1	ARZ-34	Punt
9/15	at Baltimore	None			
9/22	Carolina	C. Jones FR (C. Jones FF)	1	ARZ-26	TD.
9/29	Seattle	None			
10/6	at Cincinnati	None			
10/13	Atlanta	None			
10/20	at N.Y. Giants	J. Hicks INT (D. Jones) C. Jones FR (C. Jones FF) H. Reddick FR (P. Peterson FF)	1 3 4	ARZ-49	TD
10/27	at New Orleans	P. Peterson INT (D. Brees)	3	ARZ-21	. Down
10/31	San Francisco	-			
11/10	at Tampa Bay				
11/17	at San Francisco				
12/01	L.A. Rams				
12/08	Pittsburgh				
12/15	Cleveland				
12/22	at Seattle	-			
12/29	at L.A. Rams				
		2019 REGULAR SEASON - OFFENSIVE GIVEAWAYS			
DATE	OPPONENT	GIVEAWAY	QT		
9/8	Detroit	K. Murray INT (T. Walker)	1	ARZ-24	Fumbl
9/15	at Baltimore	None		407.45	
9/22	Carolina	K. Murray INT (D. Jackson) K. Murray INT (D. Jackson)	3 4		
9/29	Seattle	K. Murray INT (J. Clowney)	1	ARZ-27	' TD
10/6	at Cincinnati	None			
10/13	Atlanta	None			
10/20	at N.Y. Giants	None			
10/27	at New Orleans	None			
10/31	San Francisco				
11/10	at Tampa Bay				
11/17	at San Francisco				
12/01	L.A. Rams				
12/08	Pittsburgh				
12/15	Cleveland				
12/22	at Seattle				
12/29	at L.A. Rams				
		2019 REGULAR SEASON - SPECIAL TEAMS/MISC TAKEAWAYS			
DATE	OPPONENT	TAKEAWAY	QTR.	YD-LINE	RESULT
9/8	Detroit	T. Sherfield FR (J. Agnew fumble)	2	DET-8	FG

		2019 REGULAR SEASON - SPECIAL TEAMS/MISC TAKEAWAYS			
DATE	OPPONENT	TAKEAWAY	QTR.	YD-LINE	RESULT
9/8	Detroit	T. Sherfield FR (J. Agnew fumble)	2	DET-8	FG

2019 REGULAR SEASON - TURNOVERS

Offense: 4 Giveaways

17 Points (2 TD, 1 FG)

Ratio

Defense:

6 Takeaways 24 Points (3 TD, 1 FG)

+3 (7 takeaways, 4 giveaways)

Special Teams:

0 Giveaway 0 Points (0 TD, 0 FG)

1 Takeaway 3 Points (0 TD, 1 FG)

Points Off Turnovers Ratio +10 (27 scored, 17 allowed)

CARDINALS BIG PLAYS



			RUSHES				RECEPTION	_			RETURNS		
DATE	OPPONENT	GAIN	PLAYER	QTR		GAIN	PLAYER		RESULT	GAIN	PLAYER	QTR	
09/08	Detroit	18	David Johnson	3	FG	41	Larry Fitzgerald	4	FG	32	Andy Isabella (KR)	3	Punt
		12	Christian Kirk	4	FG	27t	David Johnson	4	TD				
		10	David Johnson	4	TD	45	Larry Fitzgerald	5	FG				
09/15	at Baltimore					34	Christian Kirk	1	FG				
						26	Christian Kirk	2'	FG				
						31	KeeSean Johnson	2'	FG				
						24	Christian Kirk	2	Half				
						40	Larry Fitzgerald	3'	FG				
						21	Maxx Williams	3'	FG				
						54	Larry Fitzgerald	4	TD				
09/22	Carolina	12	Kyler Murray	1'	TD	23	Larry Fitzgerald	3	TD				
		15	David Johnson	1'	TD								
		17	Kyler Murray	3	TD								
		20	Kyler Murray	3	FG								
09/29	Seattle	15	Kyler Murray	2'	Miss FG	31	David Johnson	1	FG				
		10	Chase Edmonds	2'	Miss FG	28	David Johnson	2	Miss FG				
		14	David Johnson	4	Game	21	Maxx Williams	4	TD				
10/06	at Cincinnati	11	Kyler Murray	1	TD	27	Charles Clay	1	Miss FG	30	Pharoh Cooper (KR)	1	TD
,		17	David Johnson	1	Miss FG	23	Trent Sherfield	2	FG		,		
		14	David Johnson	2	FG	24	David Johnson	3	Punt				
		15	David Johnson	2'	FG	28	Pharoh Cooper	3	FG				
		19	Kyler Murray	2'	FG	24	David Johnson	4	FG				
		12	Kyler Murray	4'	TD		24114 3011115011						
		37t	Chase Edmonds	4'	TD								
		24	Kyler Murray	4	FG								
10/13	Atlanta	17	David Johnson	2	TD	38	Trent Sherfield	1	FG	37	Pharoh Cooper (KR)	3	TD
10/13	Attairea	15	Chase Edmonds	2	FG	58	Damiere Byrd	2	TD	-	maron cooper (itit)	-	
		14	Kyler Murray	3	TD	30	David Johnson	2'	TD				
			ityici iviairay	-		31	Chase Edmonds	2'	TD				
						20t	Maxx Williams	3	TD				
						22	Larry Fitzgerald	3	Punt				
10/20	at N.Y. Giants	20t	Chase Edmonds	1	TD		Larry Trezgerara						
10,20	at W.T. Glarits	11	Chase Edmonds	1'	TD								
		20t	Chase Edmonds	1'	TD								
		12	Chase Edmonds	1	FG								
		11	Kyler Murray	3'	TD								
		22t	Chase Edmonds	3'	TD								
		11	Chase Edmonds	3	Punt								
10/27	at New Orleans	19	Christian Kirk	4	Downs	47	Charles Clay	1	FG	39	Pharoh Cooper (KR)	2	FG
10/2/	at New Offeatis	15	CHIISUAH KIIK	-	DOWIIS	22	Charles Clay	3	FG	33	Pilatoti Coopei (KK)	-	10
10/31	San Francisco												
11/10	at Tampa Bay												
11/10	at San Francisco		 										
12/01	L.A. Rams												
12/08	Pittsburgh												
12/15	Cleveland												
12/22	at Seattle												
12/29	at L.A. Rams												



OPPONENT BIG PLAYS

			RUSHES				RECEPTION	S			RETURNS		
DATE	OPPONENT	GAIN	PLAYER	QTR	RESULT	GAIN	PLAYER	QTR	RESULT	GAIN	PLAYER	QTR	RESULT
09/08	Detroit	12	Matthew Stafford	2	TD	28	T.J. Hockenson	1	Punt				
						47t	Danny Amendola	2	TD				
						39	T.J. Hockenson	2	TD				
						24	T.J. Hockenson	3'	TD				
						23t	T.J. Hockenson	4'	TD				
						21	Marvin Jones Jr.	5'	FG				
						23	Marvin Jones Jr.	5'	FG				
09/15	at Baltimore	19	Lamar Jackson	1	TD	27t	Mark Andrews	1	TD				
03/13	at Baitimore	16	Mark Ingram	1'	FG	28	Mark Andrews	1	FG				
		16	Lamar Jackson	1'	FG	24	Mark Andrews	2'	TD				
		18	Lamar Jackson	2	TD	20	Mark Ingram	2'	TD				
		11	Lamar Jackson	3	Punt	41	Marguise Brown	4	Game				
		19	Lamar Jackson	3	FG	'-	ivial quise blowii	'	Curric				
		10	Lamar Jackson	4	FG								
		14	Lamar Jackson	4	Punt								
		11	Mark Ingram	4	Game								
09/22	Carolina	12	D.J. Moore	1	TD	52t	D.J. Moore	2	TD				
03/22	Carollila	76t	Christian McCaffrey	3	TD	20	Greg Olsen	3'	TD				
		700	Chiristian Miccanney	3	'0	33	Jarius Wright	3'	TD				
09/29	Seattle	11	Chris Carson	2	FG	32	Jarius Wright Jaron Brown	2'	TD				
09/29	Seattle	10	Chris Carson	3	Punt	28		2'	TD				
		12		4	TD	20	Tyler Lockett	2	ם ו				
10/06	-1.6:::		Chris Carson	1'	FG	20	T I D I	4'	TD	52	Described Miles (MD)	2	FG
10/06	at Cincinnati	13 18	Joe Mixon	1'	FG	29 42t	Tyler Boyd	4'	TD	52	Brandon Wilson (KR)	2	FG
			Joe Mixon		_	421	Tyler Boyd	4	טו				
40/40	A.1 .	15	Joe Mixon	3	FG	21		1	FC	22			Donat
10/13	Atlanta	15	Devonta Freeman	1	TD	21	Jaeden Graham	2	FG	33	Ito Smith (KR)	2	Punt
		14	Devonta Freeman	3	TD	20	Julio Jones	3	FG				
						22	Austin Hooper	3	TD				
						23	Calvin Ridley	4'	TD				
						30	Austin Hooper	4'	TD				
						22	Julio Jones	4	TD				
10/20	at N.Y. Giants	11	Daniel Jones	1	INT	20	Golden Tate	2'	TD	30	Darius Slayton (KR)	3	Miss FG
		20	Saquon Barkley	2	TD	28t	Rhett Ellison	2'	TD				
		11	Saquon Barkley	4	TD	20	Darius Slayton	4	TD				
10/27	at New Orleans	10	Latavius Murray	1'	FG	22	Taysom Hill	1	FG				
		11	Latavius Murray	1'	FG	28	Michael Thomas	2	TD				
		10	Latavius Murray	2	TD	28	Ted Ginn Jr.	3'	TD				
		28	Latavius Murray	4	TD	29	Josh Hill	4'	TD				
		31	Dwayne Washington	4		36	Taysom Hill	4	TD				
10/31	San Francisco												
11/10	at Tampa Bay												
11/17	at San Francisco												
12/01	L.A. Rams												
12/08	Pittsburgh												
12/15	Cleveland												
12/22	at Seattle												

CARDINALS SCORING AND TAKEAWAY-GIVEAWAY



					CARI	DINALS					OPPC	NENTS			POINT	OVERALL
DATE	OPPONENT	W/L/T	1ST	2ND	3RD	4TH	ОТ	TOTAL	1ST	2ND	3RD	4TH	ОТ	TOTAL	DIFF	RECORD
9/8	Detroit	Т	0	3	3	18	3	27	0	17	0	7	3	27	0	0-0-1
9/15	at Baltimore	L	3	3	3	8		17	7	10	0	6		23	-6	0-1-1
9/22	Carolina	L	7	3	10	0		20	0	14	14	10		38	-18	0-2-1
9/29	Seattle	L	0	3	0	7		10	10	10	0	7		27	-17	0-3-1
10/6	at Cincinnati	W	7	6	0	13		26	3	3	3	14		23	3	1-3-1
10/13	Atlanta	W	3	17	7	7		34	7	3	10	13		33	1	2-3-1
10/20	at N.Y. Giants	W	14	3	7	3		27	0	14	0	7		21	6	3-3-1
10/27	at New Orleans	L	3	3	3	0		9	0	10	7	14		31	-22	3-4-1
10/31	San Francisco															
11/10	at Tampa Bay															
11/17	at San Francisco															
12/1	L.A. Rams															
12/8	Pittsburgh															
12/15	Cleveland															
12/22	at Seattle															
12/29	at L.A. Rams															
	2019 TOTALS:	3-4-1	37	41	33	56	3	170	27	81	34	78	3	223	-53	3-4-1
	AVG/GAME:		4.6	5.1	4.1	7.0	3.0	21.3	3.4	10.1	4.3	9.8	3.0	27.9	-6.6	

2019 REGULAR SEASON TAKEAWAY/GIVEAWAY CHART

DATE	OPPONENT	ARI +/- RATIO	ARI TAKEAWAYS	POINTS OFF TAKEAWAYS	ARI GIVEAWAYS	POINTS OFF GIVEAWAYS	POINTS OFF TO RATIO
09/08	Detroit	+1	2 (2 FUM, 0 INT)	3	1 (0 FUM, 1 INT)	0	+3
09/15	at Baltimore	0	0 (0 FUM, 0 INT)	0	0 (0 FUM, 0 INT)	0	0
09/22	Carolina	-1	1 (1 FUM, 0 INT)	7	2 (0 FUM, 2 INT)	10	-3
09/29	Seattle	-1	0 (0 FUM, 0 INT)	0	1 (0 FUM, 1 INT)	7	-7
10/06	at Cincinnati	0	0 (0 FUM, 0 INT)	0	0 (0 FUM, 0 INT)	0	0
10/13	Atlanta	0	0 (0 FUM, 0 INT)	0	0 (0 FUM, 0 INT)	0	0
10/20	at N.Y. Giants	+3	3 (2 FUM, 1 INT)	17	0 (0 FUM, 0 INT)	0	+17
10/27	at New Orleans	+1	1 (0 FUM, 1 INT)	0	0 (0 FUM, 0 INT)	0	0
10/31	San Francisco						
11/10	at Tampa Bay						
11/17	at San Francisco						
12/01	L.A. Rams						
12/08	Pittsburgh						
12/15	Cleveland						
12/22	at Seattle						
12/29	at L.A. Rams						
	TOTALS	+3	7 (5 FUM, 2 INT)	27	4 (0 FUM, 4 INT)	17	+10



CARDINALS POSSESSION BREAKDOWN

DATE	OPPONENT	QB	POSS	TD	PAT	2-PT	M-2PT	FG	FGA	FGM	BK-FG	PUNT	INT	FUM	SAF	DWNS	HF	GM	PTS	TD%	SCORE%	PTS/POSS
9/8	Detroit	K. Murray	16	2	1	1	1	4	4	0	0	8	1	0	0	0	1	0	27	12.5	37.5	1.69
9/15	at Baltimore	K. Murray	10	1	0	1	1	3	3	0	0	5	0	0	0	0	1	0	17	10.0	40.0	1.70
9/22	Carolina	K. Murray	11	2	2	0	0	2	2	0	0	5	2	0	0	0	0	0	20	18.2	36.4	1.82
9/29	Seattle	K. Murray	10	1	1	0	0	1	3	2	0	3	1	0	0	0	1	1	10	10.0	20.0	1.00
10/6	at Cincinnati	K. Murray	10	2	2	0	0	4	5	1	0	3	0	0	0	0	0	0	26	20.0	60.0	2.60
10/13	Atlanta	K. Murray	10	4	4	0	0	2	2	0	0	3	0	0	0	0	0	1	34	40.0	60.0	3.40
10/20	at N.Y. Giants	K. Murray	12	3	3	0	0	2	2	0	0	5	0	0	0	0	1	1	27	25.0	41.7	2.25
10/27	at New Orleans	K. Murray	10	0	0	0	0	3	3	0	0	5	0	0	0	2	0	0	9	0.0	30.0	0.90
10/31	San Francisco																					
11/10	at Tampa Bay																					
11/17	at San Francisco																					
12/1	L.A. Rams																					
12/8	Pittsburgh																					
12/15	Cleveland																					
12/22	at Seattle																					
12/29	at L.A. Rams																					
	K. MURRAY TOTALS:		89	15	13	2	2	21	24	3	0	37	4	0	0	2	4	3	170	16.9	40.4	1.91
	2019 TOTALS:		89	15	13	2	2	21	24	3	0	37	4	0	0	2	4	3	170	16.9	40.4	1.91

DATE	OPPONENT	QB	POSS	TD	PAT	2-PT	M-2PT	FG	FGΔ	FGM	BK-FG	PLINT	INT	FUM	SAF	DWNS	HE	GM	PTS	TD%	SCORE%	PTS/POSS
9/8	Detroit	M. Stafford		3	3	0	0	2	2	0	0	8	0	2	0	1	0	0	27	20.0	33.3	1.80
9/15	at Baltimore	L. Jackson	10	2	2	0	0	3	3	0	0	3	0	0	0	1	0	1		20.0	50.0	2.30
		K. Allen	12			0	0	1	1	0	0	3	_	1	0	0	1	1				3.17
9/22	Carolina			5	5								0	1			T	T		41.7	50.0	
9/29	Seattle	R. Wilson	8	2	3	0	0	2	2	0	0	4	0	0	0	0	0	0	20	25.0	50.0	2.50
10/6	at Cincinnati	A. Dalton	9	2	2	0	0	3	3	0	0	3	0	0	0	1	0	0	23	22.2	55.6	2.56
10/13	Atlanta	M. Ryan	9	4	4	0	0	2	2	0	0	3	0	0	0	0	1	0	33	44.4	66.7	3.67
10/20	at N.Y. Giants	D. Jones	10	2	3	0	0	0	1	1	0	3	1	2	0	1	0	0	14	20.0	20.0	1.40
10/27	at New Orleans	D. Brees	12	4	4	0	0	1	2	1	0	2	1	0	0	0	1	1	31	33.3	41.7	2.58
10/31	San Francisco																					
11/10	at Tampa Bay																					
11/17	at San Francisco																					
12/1	L.A. Rams																					
12/8	Pittsburgh																					
12/15	Cleveland																					
12/22	at Seattle																					
12/29	at L.A. Rams																					
	2019 ΤΟΤΔΙ S:		85	24	26	0	0	14	16	2	0	29	2	5	0	4	3	3	209	28.2	44.7	2.46

THIRD DOWN EFFICIENCY ANALYSIS



CARDINALS 2019 REGULAR SEASON THIRD DOWN EFFICIENCY

					CA	ARDINALS						
Date	Opponent	3rd & 1	3rd & 2	3rd & 3	3rd & 4	3rd & 5	3rd & 6	3rd & 7	3rd & 8	3rd & 9	3rd & 10+	Total
09/08	Detroit	1/2	1/2	0/0	1/2	1/1	0/0	3/5	1/2	0/1	1/7	9 / 22
09/15	at Baltimore	0/1	0/0	0/1	0/0	0/1	1/1	0/0	0/1	1/1	0/5	2 / 11
09/22	Carolina	6/6	0/0	0/0	1/1	1/2	0/0	0/2	1/1	0/0	0/5	9 / 17
09/29	Seattle	0/0	0/0	1/1	0/1	0/0	0/0	0/0	2/3	0/1	0/3	3/9
10/06	at Cincinnati	1/1	0/0	1/1	0/1	1/1	0/1	1/3	0/0	1/2	1/3	6 / 13
10/13	Atlanta	1/2	2/2	0/0	0/0	2/3	0/0	0/1	1/1	0/0	1/4	7 / 13
10/20	at N.Y. Giants	1/1	1/1	0/0	0/0	2/3	1/2	1/2	0/0	0/0	1/6	7 / 15
10/27	at New Orleans	0/1	1/2	0/1	1/2	0/1	0/0	0/1	0/0	0/1	0/3	2 / 12
10/31	San Francisco											
11/10	at Tampa Bay											
11/17	at San Francisco											
12/01	L.A. Rams											
12/08	Pittsburgh											
12/15	Cleveland											
12/22	at Seattle											
12/29	at L.A. Rams											
	TOTALS	10 / 14	5 / 7	2/4	3/7	7 / 12	2/4	5 / 14	5/8	2/6	4 / 36	45 / 112
		71.4%	71.4%	50.0%	42.9%	58.3%	50.0%	35.7%	62.5%	33.3%	11.1%	40.2%
		3RD 8	1-3: 17 / 25 =	68.0%	3RD 8	4-6: 12 / 23 =	52.2%		3RD & 7-10+:	16 / 64 = 25 0	%	

OPPONENT 2019 REGULAR SEASON THIRD DOWN EFFICIENCY

					0	PPONENT						
Date	Opponent	3rd & 1	3rd & 2	3rd & 3	3rd & 4	3rd & 5	3rd & 6	3rd & 7	3rd & 8	3rd & 9	3rd & 10+	Total
09/08	Detroit	2 / 4	1/1	1/1	0/0	0/1	0/2	1/2	0/1	0/0	1/6	6 / 18
09/15	at Baltimore	1/1	0/1	0/0	1/2	0/0	1/1	2/2	0/0	0/0	2/7	7 / 14
09/22	Carolina	0/0	0/0	1/1	0/1	3/5	0/0	0/2	0/0	0/0	0/1	4 / 10
09/29	Seattle	0/0	2/2	0/0	1/2	0/1	0/1	0/0	0/0	0/1	1/3	4 / 10
10/06	at Cincinnati	1/1	2/2	0/0	0/0	1/5	0/0	0/1	0/1	0/0	1/2	5 / 12
10/13	Atlanta	2/2	1/2	0/0	2/2	0/0	0/0	0/2	0/0	0/0	1/3	6/11
10/20	at N.Y. Giants	0/0	0/0	0/1	1/1	0/0	0/0	1/1	1/1	0/0	1/8	4 / 12
10/27	at New Orleans	2/2	1/2	1/1	0/1	0/0	1/2	2/2	0/1	0/0	0/1	7 / 12
10/31	San Francisco											
11/10	at Tampa Bay											
11/17	at San Francisco											
12/01	L.A. Rams											
12/08	Pittsburgh											
12/15	Cleveland											
12/22	at Seattle											
12/29	at L.A. Rams											
	TOTALS	8 / 10	7 / 10	3/4	5/9	4 / 12	2/6	6 / 12	1/4	0/1	7 / 31	43 / 99
		80.0%	70.0%	75.0%	55.6%	33.3%	33.3%	50.0%	25.0%	0.0%	22.6%	43.4%

3RD & 1-3: 18 / 24 = 75.0% 3RD & 4-6: 11 / 27 = 40.7% 3RD & 7-10+: 14 / 48 = 29.2%



RED ZONE BREAKDOWN

								CARD	INALS									
						Miss			Blk/								Score	Pts/
Date	Opponent	Pos	TD	PAT	2-Pt.	PAT	FG	FGA	MFG	INT	Fum	Dwns	Half	Game	Pts	TD%	Pct.	Poss
09/08	Detroit	4	1	0	1	0	3	3	0	0	0	0	0	0	17	25.0	100.0	4.3
09/15	at Baltimore	4	1	0	1	0	3	3	0	0	0	0	0	0	17	25.0	100.0	4.3
09/22	Carolina	3	2	2	0	0	1	1	0	0	0	0	0	0	17	66.7	100.0	5.7
09/29	Seattle	3	1	1	0	0	1	1	0	0	0	0	0	1	10	33.3	66.7	3.3
10/06	at Cincinnati	6	1	1	0	0	4	5	1	0	0	0	0	0	19	16.7	83.3	3.2
10/13	Atlanta	4	3	3	0	0	1	1	0	0	0	0	0	0	24	75.0	100.0	6.0
10/20	at N.Y. Giants	2	0	0	0	0	1	1	0	0	0	0	0	1	3	0.0	50.0	1.5
10/27	at New Orleans	2	0	0	0	0	2	2	0	0	0	0	0	0	6	0.0	100.0	3.0
10/31	San Francisco																	
11/10	at Tampa Bay																	
11/17	at San Francisco																	
12/01	L.A. Rams																	
12/08	Pittsburgh																	
12/15	Cleveland																	
12/22	at Seattle																	
12/29	at L.A. Rams																	
	TOTALS	28	9	7	2	0	16	17	1	0	0	0	0	2	113	32.1	89.3	4.0

\sim	D	D	n	N	Е	N	т

					Miss			Blk/								Score	Pts/
Date Opponent	Pos	TD	PAT	2-Pt.	PAT	FG	FGA	MFG	INT	Fum	Dwns	Half	Game	Pts	TD%	Pct.	Poss
09/08 Detroit	3	2	2	0	0	1	1	0	0	0	0	0	0	17	66.7	100.0	5.7
09/15 at Baltimo	re 4	1	1	0	0	2	2	0	0	0	0	0	1	13	25.0	75.0	3.3
09/22 Carolina	5	3	3	0	0	1	1	0	0	1	0	0	0	24	60.0	80.0	4.8
09/29 Seattle	4	2	2	0	0	2	2	0	0	0	0	0	0	20	50.0	100.0	5.0
10/06 at Cincinna	nti 3	1	1	0	0	2	2	0	0	0	0	0	0	13	33.3	100.0	4.3
10/13 Atlanta	5	4	3	0	1	1	1	0	0	0	0	0	0	30	80.0	100.0	6.0
10/20 at N.Y. Gia	nts 2	1	1	0	0	0	1	1	0	0	0	0	0	7	50.0	50.0	3.5
10/27 at New Orl	eans 6	4	4	0	0	1	1	0	0	0	0	0	1	31	66.7	83.3	5.2
10/31 San Francis	sco																
11/10 at Tampa E	Bay																
11/17 at San Fran	rcisco																
12/01 L.A. Rams																	
12/08 Pittsburgh																	
12/15 Cleveland																	
12/22 at Seattle																	
12/29 at L.A. Ran	ns																
TOTALS	32	18	17	0	1	10	11	1	0	1	0	0	2	155	56.3	87.5	4.8

CARDINALS HIGHS AND LOWS



OFFENSIVE

			OFFENSIVE			
HIGH	DATE	OPPONENT		OPPONENT	DATE	LOW
34	10/13	vs. Atlanta	Points	at New Orleans	10/27	9
4	10/13	vs. Atlanta	Total Touchdowns	at New Orleans	10/27	Ö
82	9/8	vs. Detroit	Total Plays	at New Orleans	10/27	49
514	10/6	at Cincinnati	Total Net Yards	at New Orleans	10/27	237
26	10/6	at Cincinnati	Total First Downs	at New Orleans	10/27	10
11	10/6	at Cincinnati	First Downs Rushing	at Baltimore	9/15	2
11	10/0	at Ciriciiniati	i ii st Downs Rushing			
4.5	0.40	5		at New Orleans	10/27	
16	9/8	vs. Detroit	First Downs Passing	at N.Y. Giants	10/20	8
	10/13	vs. Atlanta		at New Orleans	10/27	
2	9/8	vs. Detroit	First Down Penalties	at New Orleans	10/27	0
_	9/22	vs. Carolina			10, 1	
	9/29	vs. Seattle				
	10/6	at Cincinnati				
	10/13	vs. Atlanta				
	10/20	at N.Y. Giants				
53.9%	10/13	vs. Atlanta	Third Down Efficiency	at New Orleans	10/27	16.7%
7.2	10/6	at Cincinnati	Average Yards Per Play	vs. Carolina	9/22	3.4
266	10/6	at Cincinnati	Total Net Yards Rushing	at Baltimore	9/15	20
38	10/6	at Cincinnati	Rushing Attempts	at Baltimore	9/15	11
	10/20	at N.Y. Giants	· ·	at New Orleans	10/27	
7	10/20	at Cincinnati	Rushing Average Yards	at Baltimore	9/15	1.8
3	10/20	at N.Y. Giants	Rushing Touchdowns	vs. Detroit	9/8	0
				vs. Carolina	9/22	
				at New Orleans	10/27	
340	10/13	vs. Atlanta	Total Net Yards Passing	at N.Y. Giants	10/20	89
54		vs. Detroit	Passing Attempts	at N.Y. Giants		21
	9/8				10/20	
30	9/22	vs. Carolina	Passing Completions	at N.Y. Giants	10/20	14
3	10/13	vs. Atlanta	Passing Touchdowns	at Baltimore	9/15	0
				vs. Seattle	9/29	
				at Cincinnati	10/6	
				at N.Y. Giants	10/20	
				at New Orleans	10/27	
9.2	10/13	vs. Atlanta	Passing Yards Average	vs. Carolina	9/22	2.5
2	9/22	vs. Carolina	Passes Thrown for Interception	at Baltimore	9/15	0
_	3,22	vs. caronia		at Cincinnati	10/6	
				vs. Atlanta	10/13	
				at N.Y. Giants	10/20	
				at New Orleans	10/27	
8	9/22	vs. Carolina	Times Sacked	vs. Atlanta	10/13	0
46	9/22	vs. Carolina	Sack Yards Lost	vs. Atlanta	10/13	0
8	9/22	vs. Carolina	QB Sacks	vs. Atlanta	10/13	0
8	9/8	vs. Detroit	Total Punts	vs. Seattle	9/29	3
				at Cincinnati	10/6	
				vs. Atlanta	10/13	
380	9/8	vs. Detroit	Total Punt Yards	vs. Seattle	9/29	141
53.4	9/15	at Baltimore	Punt Gross Average Yards	at N.Y. Giants	10/20	33.8
48	9/29	vs. Seattle	Punt Net Average Yards	at N.Y. Giants	10/20	22
3	9/8	vs. Detroit	Punt Returns	at Baltimore	9/15	1
				vs. Seattle	9/29	
				vs. Atlanta	10/13	
				at N.Y. Giants	10/20	
				at New Orleans	10/27	
24	10/6	at Cincinnati	Punt Return Yards	at Baltimore	9/15	0
12.0	10/6	at Cincinnati	Punt Return Yards Average	at Baltimore	9/15	0.0
4	9/8	vs. Detroit	Kickoff Returns	vs. Seattle	9/29	0.0
4			NICKOTI NELUTIS	vs. Seattle	3123	"
	9/15	at Baltimore	10 L 27			
86	9/8	vs. Detroit	Kickoff Return Yards	vs. Seattle	9/29	0
				at N.Y. Giants	10/20	
12	10/6	at Cincinnati	Total Penalties	at New Orleans	10/27	5
96		at Cincinnati	Penalty Yards	vs. Detroit	9/8	35
90	10/6	at Ciricilliati	relially failus			33
				at New Orleans	10/27	
1	9/15	at Baltimore	Total Fumbles	vs. Detroit	9/8	0
	10/27	at New Orleans		vs. Carolina	9/22	
	,			vs. Seattle	9/29	
				at Cincinnati	10/6	
	1			vs. Atlanta	10/13	
				at N.Y. Giants	10/20	



CARDINALS HIGHS AND LOWS

0	9/8 9/15 9/22 9/29 10/6 10/13 10/20 10/27	vs. Detroit at Baltimore vs. Carolina vs. Seattle at Cincinnati vs. Atlanta at N.Y. Giants at New Orleans	Fumbles Lost	vs. Detroit at Baltimore vs. Carolina vs. Seattle at Cincinnati vs. Atlanta at N.Y. Giants at New Orleans	9/8 9/15 9/22 9/29 10/6 10/13 10/20 10/27	0
31:44	9/22	vs. Carolina	Time of Possession	at New Orleans	10/27	22:01

CARDINALS HIGHS AND LOWS



DEFENSIVE

			DEFENSIVE			
HIGH	DATE	OPPONENT		OPPONENT	DATE	LOW
38	9/22	vs. Carolina	Points	at N.Y. Giants	10/20	21
5	9/22	vs. Carolina	Total Touchdowns	at Baltimore	9/15	2
	·			at Cincinnati	10/6	
80	9/8	vs. Detroit	Total Plays	vs. Carolina	9/22	59
			•	vs. Seattle	9/29	
510	10/27	at New Orleans	Total Net Yards	at N.Y. Giants	10/20	263
31	10/13	vs. Atlanta	Total First Downs	vs. Carolina	9/22	21
_	-,			vs. Seattle	9/29	
				at Cincinnati	10/6	
				at N.Y. Giants	10/20	
9	9/15	at Baltimore	First Downs Rushing	vs. Carolina	9/22	4
J	9/29	vs. Seattle		101 001 01110	5,	
20	10/13	vs. Atlanta	First Downs Passing	vs. Seattle	9/29	10
	10/27	at New Orleans		10.000.00	,	
4	10/13	vs. Atlanta	First Down Penalties	at New Orleans	10/27	0
58.3%	10/27	at New Orleans	Third Down Efficiency	vs. Detroit	9/8	33.3%
	,		,	at N.Y. Giants	10/20	
7.1	10/27	at New Orleans	Average Yards Per Play	at N.Y. Giants	10/20	4
182	9/15	at Baltimore	Total Net Yards Rushing	vs. Atlanta	10/13	103
33	9/15	at Baltimore	Rushing Attempts	at N.Y. Giants	10/20	22
5.6	9/22	vs. Carolina	Rushing Average Yards	vs. Detroit	9/8	3.6
1	9/22	vs. Carolina	Rushing Touchdowns	vs. Detroit	9/8	0
	9/29	vs. Seattle	ŭ	at Baltimore	9/15	
	10/20	at N.Y. Giants		at Cincinnati	10/6	
	10/27	at New Orleans		vs. Atlanta	10/13	
373	10/27	at New Orleans	Total Net Yards Passing	at N.Y. Giants	10/20	156
45	9/8	vs. Detroit	Passing Attempts	vs. Carolina	9/22	26
34	10/27	at New Orleans	Passing Completions	vs. Carolina	9/22	19
4	9/22	vs. Carolina	Passing Touchdowns	vs. Seattle	9/29	1
	10/13	vs. Atlanta	-	at N.Y. Giants	10/20	
9	10/13	vs. Atlanta	Passing Yards Average	at N.Y. Giants	10/20	3.6
1	10/20	at N.Y. Giants	Passes Thrown for Interception	vs. Detroit	9/8	0
	10/27	at New Orleans		at Baltimore	9/15	
				vs. Carolina	9/22	
				vs. Seattle	9/29	
				at Cincinnati	10/6	
	_			vs. Atlanta	10/13	
8	10/20	at N.Y. Giants	Times Sacked	at New Orleans	10/27	0
67	10/20	at N.Y. Giants	Sack Yards Lost	at Cincinnati	10/6	0
	40/00			at New Orleans	10/27	
8	10/20	at N.Y. Giants	QB Sacks	at New Orleans	10/27	0
8	9/8	vs. Detroit	Total Punts	at New Orleans	10/27	2
314	9/8	vs. Detroit	Total Punt Yards	at New Orleans	10/27	88
49	10/6	at Cincinnati	Punt Gross Average Yards	at N.Y. Giants	10/20	37.3
43	9/15	at Baltimore	Punt Net Average Yards Punt Returns	at N.Y. Giants	10/20	36.3
5	9/8	vs. Detroit	ruit netuiis	vs. Carolina at N.Y. Giants	9/22 10/20	1
45	9/15	at Baltimore	Punt Return Yards	vs. Seattle	9/29	. 2
45 17.0	10/20	at Baitimore at N.Y. Giants	Punt Return Yards Punt Return Yards Average	vs. Seattle	9/29	-3 -1.5
4	10/20	at N.Y. Giants	Kickoff Returns	at New Orleans	10/27	0
97	10/20	at N.Y. Glants	Kickoff Return Yards	at New Orleans	10/27	0
10	9/15	at Baltimore	Total Penalties	at New Orleans	10/27	2
75	10/20	at N.Y. Giants	Penalty Yards	at New Orleans	10/27	15
3	9/8	vs. Detroit	Total Fumbles	at New Orleans	10/27	0
5	9/29	vs. Seattle	i otal i allipies	at New Officalis	10/2/	
	10/20	at N.Y. Giants				
2	9/8	vs. Detroit	Fumbles Lost	at Baltimore	9/15	0
_	10/20	at N.Y. Giants	I dilibica Lost	vs. Seattle	9/29	
	10/20	at it.i. Giairts		at Cincinnati	10/6	
				vs. Atlanta	10/0	
				at New Orleans	10/13	
39:23	9/8	vs. Detroit	Time of Possession	vs. Carolina	9/22	28:16
_ 5 5	٥,٥				, -,	



CARDINALS SUPERLATIVES

2019 REGULAR SEASON	CARDINALS	INDIVIDUAL SINGLE-GAME HIGHS	OPPONENT	DATE
Passes Attempted	54	Kyler Murray	vs. Lions	9/8
Passes Completed	30	Kyler Murray	vs. Panthers	9/22
Passing Yards	349	Kyler Murray	at Ravens	9/15
Touchdown Passes	3	Kyler Murray	vs. Falcons	10/13
Pass Receptions	10	Christian Kirk	vs. Panthers	9/22
Receiving Yards	114	Christian Kirk	at Ravens	9/15
Touchdown Receptions	5 1	Chase Edmonds	vs. Falcons	10/13
		David Johnson	vs. Falcons	10/13
		Maxx Williams	vs. Falcons	10/13
		Larry Fitzgerald	vs. Panthers	9/22
		David Johnson	vs. Panthers	9/22
		Larry Fitzgerald	vs. Lions	9/8
		David Johnson	vs. Lions	9/8
Rushing Attempts	27	Chase Edmonds	at Giants	10/20
Rushing Touchdowns	3	Chase Edmonds	at Giants	10/20
Yards From Scrimmage	156	David Johnson	at Bengals	10/6
Combined Net Yards	156	David Johnson	at Bengals	10/6
Interceptions Made	1	Patrick Peterson	at Saints	10/27
		Jordan Hicks	at Giants	10/20
INT Return Yards	14	Jordan Hicks	at Giants	10/20
Sacks	4.0	Chandler Jones	at Giants	10/20
Punts	8	Andy Lee	vs. Lions	9/8
Punt Returns	3	Christian Kirk	vs. Lions	9/8
Punt Return Yards	24	Pharoh Cooper	at Bengals	10/6
Kickoff Returns	4	Damiere Byrd	at Ravens	9/15
		Andy Isabella	vs. Lions	9/8
Kickoff Return Yards	86	Andy Isabella	vs. Lions	9/8
Field Goals Attempted	5	Zane Gonzalez	at Bengals	10/6
Field Goals Made	4	Zane Gonzalez	at Bengals	10/6
		Zane Gonzalez	vs. Lions	9/8
		ARDINALS LONGEST PLAYS	OPPONENT	DATE
Run From Scrimmage	37	Chase Edmonds	at Bengals	10/6
Touchdown Run	37	Chase Edmonds	at Bengals	10/6
Pass Reception	58	Damiere Byrd	vs. Falcons	10/13
Touchdown Reception	27	David Johnson	vs. Lions	9/8
Interception Return	14	Jordan Hicks	at Giants	10/20
Punt Return	20	Christian Kirk	vs. Panthers	9/22
Kickoff Return	39	Pharoh Cooper	at Saints	10/27
Punt	59	Andy Lee	vs. Falcons	10/13
		Andy Lee	at Ravens	9/15
Field Goal	50	Zane Gonzalez	at Saints	10/27

OPPONENT SUPERLATIVES



2019 REGULAR SEASON	N OPPONENTS	INDIVIDUAL SINGLE-GAME HIGHS	OPPONENT	DATE
Passes Attempted	45	Matthew Stafford	vs. Lions	9/8
Passes Completed	34	Drew Brees	at Saints	10/27
Passing Yards	385	Matthew Stafford	vs. Lions	9/8
Touchdown Passes	4	Matt Ryan	vs. Falcons	10/13
		Kyle Allen	vs. Panthers	9/22
Pass Receptions	11	Michael Thomas	at Saints	10/27
Receiving Yards	131	T.J. Hockenson	vs. Lions	9/8
Touchdown Receptions	s 2	Devonta Freeman	vs. Falcons	10/13
		Greg Olsen	vs. Panthers	9/22
Rushing Yards	153	Christian McCaffrey	vs. Panthers	9/22
Rushing Attempts	24	Christian McCaffrey	vs. Panthers	9/22
Rushing Touchdowns	1	Latavius Murray	at Saints	10/27
		Saquon Barkley	at Giants	10/20
		C.J. Prosise	vs. Seahawks	9/29
		Christian McCaffrey	vs. Panthers	9/22
Yards From Scrimmage	188	Christian McCaffrey	vs. Panthers	9/22
Combined Net Yards	188	Christian McCaffrey	vs. Panthers	9/22
Interceptions Made	2	Donte Jackson	vs. Panthers	9/22
INT Return Yards	27	Jadeveon Clowney	vs. Seahawks	9/29
Sacks	3.0	Mario Addison	vs. Panthers	9/22
		Devon Kennard	vs. Lions	9/8
Punts	8	Sam Martin	vs. Lions	9/8
Punt Returns	5	Jamal Agnew	vs. Lions	9/8
Punt Return Yards	45	Cyrus Jones	at Ravens	9/15
Kickoff Returns	4	Darius Slayton	at Giants	10/20
Kickoff Return Yards	97	Brandon Wilson	at Bengals	10/6
Field Goals Attempted	3	Randy Bullock	at Bengals	10/6
		Justin Tucker	at Ravens	9/15
Field Goals Made	3	Randy Bullock	at Bengals	10/6
		Justin Tucker	at Ravens	9/15
2019 REGULAR SEASON		LONGEST DI AVS	OPPONENT	DATE
Run From Scrimmage	76	Christian McCaffrey	vs. Panthers	9/22
Touchdown Run	76	Christian McCaffrey	vs. Panthers	9/22
Pass Reception	52	D.J. Moore	vs. Panthers	9/22
Touchdown Reception	52	D.J. Moore	vs. Panthers	9/22
Interception Return	27	Jadeveon Clowney	vs. Seahawks	9/29
Punt Return	25	Cyrus Jones	at Ravens	9/15
Kickoff Return	52	Brandon Wilson	at Bengals	10/6
Punt	63	Kevin Huber	at Bengals	10/6
Field Goal	55	Matt Prater	vs. Lions	9/8
				٠, ٠



CARDINALS TRANSACTIONS

	_		
DATE	POS.	NAME	TRANSACTION
10/28		D.J. Foster	Placed on injured reserve (hamstring)
10/28		Kenyan Drake	Acquired from Miami in exchange for a conditional pick in
-,		,,,,,,,,,,,,,,,,,,,,,,,,,,,,,,,,,,,,,,,	the 2020 NFL Draft
10/23	RB	Alfred Morris	Signed
10/23		Trevor Williams	Released
10/23		Zach Zenner	Signed
10/22		Ramik Wilson	Released
10/19 10/19		Patrick Peterson	Activated to the 53-man roster
10/19		Brett Toth Andre Chachere	Placed on the non-football injury (NFI) list (illness) Released from the practice squad
10/11		Chris Jones	Re-signed to the practice squad
10/9		Chris Jones	Released
	LB	Ramik Wilson	Signed
	RB	Justin Davis	Re-signed to the practice squad
10/8	CB	Trevor Williams	Awarded waiver claim (LA Chargers)
10/8	Р	Ryan Winslow	Released
	TE	Darrell Daniels	Elevated to the active roster from the practice squad
10/5	OL	Jordan Mills	Placed on injured reserve (knee)
10/3 10/3	DL RB	Miles Brown Justin Davis	Signed to the practice squad
10/3	DL	Zach Kerr	Released from the practice squad Signed
10/1	DL		Released
		Pharoh Cooper	Re-signed
	TE	Darrell Daniels	Re-signed to the practice squad
•		Johnnie Dixon	Placed on the practice squad injured reserve list
		A.J. Richardson	Signed to the practice squad
9/30	S	D.J. Swearinger Sr.	Released
9/28 9/28	TE D	Darrell Daniels	Release
9/28	P S	Ryan Winslow Chris Banjo	Elevated to the active roster from the practice squad Signed
9/25	э Р	Ryan Winslow	Signed to the practice squad
9/23		Michael Crabtree	Released
9/21	TE	Darrell Daniels	Elevated to the active roster from the practice squad
9/21	OL	Jeremy Vujnovich	Released
9/11		Andre Chachere	Signed to the practice squad
9/11	TE	Darrell Daniels	Signed to the practice squad
9/10 9/10	OL OL	Marcus Gilbert Jordan Mills	Placed on injured reserve (knee) Signed
9/10	LB	Dante Booker	Released from the practice squad
9/9	TE	Darrell Daniels	Released
9/9	OL	Jeremy Vujnovich	Re-signed
9/7	TE	Darrell Daniels	Elevated to the active roster from the practice squad
9/7 9/3	OL CB	Jeremy Vujnovich Jalen Davis	Released Signed to the practice squad
9/3	RB	Justin Davis	Signed to the practice squad
9/3		Johnnie Dixon	Signed to the practice squad
9/3	LB	Kylie Fitts	Signed to the practice squad
9/3	LB	Pete Robertson	Signed to the practice squad
9/3		Kyle Sloter	Signed to the practice squad
9/3	CB LB	Nate Brooks	Released from the practice squad
9/3 9/2	OL	Vontarrius Dora Sam Jones	Released from the practice squad Signed to the practice squad
9/2	QB	Drew Anderson	Released from the practice squad
9/2		A.J. Richardson	Released from the practice squad
9/1	LB	Cassius Marsh Sr.	Signed to a one-year contract
9/1	СВ	Robert Alford	Placed on injured reserve (leg)
9/1	QB	Drew Anderson	Signed to the practice squad
9/1	LB	Dante Booker	Signed to the practice squad
9/1	CB	Nate Brooks	Signed to the practice squad
9/1 9/1	TE LB	Darrell Daniels Vontarrius Dora	Signed to the practice squad Signed to the practice squad
9/1		A.J. Richardson	Signed to the practice squad Signed to the practice squad
9/1	TE	Caleb Wilson	Signed to the practice squad
9/1	DL	Jonathan Bullard	Awarded waiver claim (Chicago)
9/1	OL	Justin Murray	Awarded waiver claim (Oakland)
9/1	CB	Kevin Peterson	Awarded waiver claim (LA Rams)
9/1	OL c	Brett Toth	Awarded waiver claim (Philadelphia)
9/1 9/1	S RB	T.J. Logan	Awarded waiver claim (Detroit) Released
9/1	LB	Pete Robertson	Released
9/1	LB	Tanner Vallejo	Released
8/31	RB	Wes Hills	Reached an injury settlement
8/31	OL	Rees Odhiambo	Waived/injured (chest)
8/31	OL	William Sweet	Waived/injured (foot)
8/31 8/31	LB CB	Pita Taumoepenu Brandon Williams	Waived/injured (hamstring) Waived/injured (shoulder)
8/31	OL	Max Garcia	Placed on the Reserve/Physically Unable to Perform (PUP)
			list
8/31	DL	Siupeli Anau	Released
8/31	QB	Drew Anderson	Released
8/31 8/31	DL TE	Sterling Bailey Drew Belcher	Released Released
8/31	LB	Dante Booker	Released
8/31	СВ	Nate Brooks	Released

0/21	M/D	Dharah Caanar	Dalascad
8/31 8/31	TE	Pharoh Cooper Darrell Daniels	Released Released
8/31	LB	Vontarrius Dora	Released
8/31	OL	Parker Ehinger	Released
8/31	OL	Colby Gossett	Released
8/31	DL	Bruce Hector	Released
8/31	QB	Charles Kanoff	Released
8/31	OL	Patrick Lawrence	Released
8/31 8/31	LB CB	Cameron Malveaux Deatrick Nichols	Released
8/31	OL	Jacob Ohnesorge	Released
8/31	S	Jonathan Owens	Released
8/31		A.J. Richardson	Released
8/31	TE	Ricky Seals-Jones	Released
8/31	OL	Coleman Shelton	Released
8/31	S	Tyler Sigler	Released
8/31	RB	Dontae Strickland	Released
8/31 8/31	DL W/P	Pasoni Tasini Chad Williams	Released Released
8/31	TE	Caleb Wilson	Released
8/31	P	Ryan Winslow	Released
8/31		Isaac Zico	Released
8/29	OL	Korey Cunningham	Traded to New England for a sixth-round pick in the 2020 NFL
- /		- "	Draft
8/27	DL	Terrell McClain	Released
8/27 8/25	OL LB	Jacob Ohnesorge Andre Branch	Signed Released
8/25		Hakeem Butler	Placed on injured reserve (hand)
8/25	LB	Jeff Holland	Released
8/25	LB	Hayes Pullard	Released
8/25	DB	Josh Shaw	Placed on injured reserve (shoulder)
8/22	S	Rudy Ford	Traded to Philadelphia for DL Bruce Hector
8/22	DL	Bruce Hector	Acquired from Philadelphia in exchange for S Rudy Ford
8/21		Michael Crabtree	Agreed to terms on a one-year contract
8/21		Kevin White	Released
8/12 8/11	LB TE	Jeff Holland Charles Clay	Awarded waiver claim (Denver) Activated off PUP
8/11	DL	Pasoni Tasini	Re-signed
8/11	CB	Brandon Williams	Activated off PUP
8/10	DL	Darius Philon	Released
8/8	DL	Vincent Valentine	Waived/Injured
8/2	OL	Tariq Cole	Released
8/2	OL	Parker Ehinger	Signed
8/2	LB	Hayes Pullard	Signed
8/2	RB WR	Xavier Turner Isaac Zico	Released
8/2 8/2	OL	Patrick Lawrence	Signed Signed
7/30	LB	Dante Booker	Activated off PUP
7/30	LB	Andre Branch	Signed to a one-year contract
7/28	LB	Matt Longacre	Released
7/27	DL	Robert Nkemdiche	Released
7/27	LB	Brooks Reed	Activated off PUP
7/24	LB	Matt Longacre	Signed to a one-year contract
7/20	DL	Sterling Bailey Dante Booker	Signed Placed on PUP (back)
7/20 7/20	LB TE	Charles Clay	Placed on PUP (knee)
7/20	OL	Max Garcia	Placed on PUP (knee)
7/20	OL	Will Holden	Released
7/20	DL	Robert Nkemdiche	Placed on PUP (knee)
7/20	LB	Brooks Reed	Placed on PUP (hip)
7/20	OL	Immanuel Turner	Released
7/20 7/17	CB OL	Brandon Williams Desmond Harrison	Placed on PUP (back) Released
7/17	S	Jalen Thompson	Signed (Supplemental Draft, 5th round) to a four-year
	_	Jaien mompson	contract
6/13	СВ	David Amerson	Released
6/6	OL	Desmond Harrison	Awarded waiver claim (Cleveland)
6/6	OL	Andrew Lauderdale	
5/29	LB	James Folston, Jr.	Released
5/29	LB	Pita Taumoepenu	Awarded waiver claim (San Francisco)
5/22 5/22	DL	Malachi Dupre Terrell McClain	Released Signed
5/13	TE	Jerome Washington	•
5/13	CB	Ryan Pulley	Released
5/13	RB	Dontae Strickland	Signed
5/13	S	Tyler Sigler	Signed
5/10	RB	Brandon Wilds	Released
5/10	OL	Brant Weiss	Released
5/10		Jalen Tolliver	Released
5/10	DL	Pasoni Tasini	Released
5/10 5/10	CB WR	Jonathan Moxey Bryant Mitchell	Released Released
5/10	OL	Will House	Released
5/10	OL	Justin Evans	Released
5/10	OL	Zack Golditch	Released

CARDINALS TRANSACTIONS

	(J	
1			

5/10 CB Nate Brooks Signed 5/10 DL Michael Dogbe Signed (7th round) to a four-year contract 5/10 DL Lamont Gaillard Signed (6th round) to a four-year contract 5/10 WR Hakeem Butler Signed (5th round) to a four-year contract 5/10 WR Andy Isabella Signed (2nd round) to a four-year contract 5/10 WR Andy Isabella Signed (7th round) to a four-year contract 5/9 TE Caleb Wilson Signed (7th round) to a four-year contract 5/9 D. Josh Miles Signed (7th round) to a four-year contract 5/9 WR KeeSean Johnson Signed (3rd round) to a four-year contract 5/9 D. Byron Murphy Jr. Signed (2nd round) to a four-year contract 5/9 G. R. Byron Murphy Jr. Signed (2nd round) to a four-year contract 5/9 G. R. Maw Williams Signed (2nd round) to a four-year contract 5/9 G. R. Maw Williams Signed (3rd round) to a four-year contract 5/2 K.				
5/10 DL Michael Dogbe Signed (7th round) to a four-year contract 5/10 Deionte Thompoon Signed (5th round) to a four-year contract 5/10 WR Hakeem Butler Signed (2th round) to a four-year contract 5/10 WR Andy Isabella Signed (2th round) to a four-year contract 5/9 WR Andy Isabella Signed (7th round) to a four-year contract 5/9 U. Josh Miles Signed (7th round) to a four-year contract 5/9 WR KeeSean Johnson Signed (3rd round) to a four-year contract 5/9 DL Byron Murphy Jr. Signed (3rd round) to a four-year contract 5/9 DR Kyler Murray Signed (1st round) to a four-year contract 5/9 QB Byron Murphy Jr. Signed (1st round) to a four-year contract 5/9 QB Kyler Murray Signed (1st round) to a four-year contract 5/9 QB Byron Murphy Jr. Signed (3rd round) to a four-year contract 5/9 QB Byron Murphy Jr. Signed (1st round) to a four-year contract 5/9 QB Byron Murphy Jr. Signed	5/10	CB	Nate Brooks	Signed
5/10OLLamont GaillardSigned (6th round) to a four-year contract5/10SDeionte ThompsonSigned (4th round) to a four-year contract5/10WRMady IsabellaSigned (2nd round) to a four-year contract5/9TECaleb WilsonSigned (7th round) to a four-year contract5/9TECaleb WilsonSigned (7th round) to a four-year contract5/9DLJosh MilesSigned (7th round) to a four-year contract5/9DLZach AllenSigned (3rd round) to a four-year contract5/9CBByron Murphy Jr.Signed (1st round) to a four-year contract5/9DRKyler MurraySigned (1st round) to a four-year contract5/9TEMaxx WilliamsSigned (1st round) to a four-year contract5/2FValum WinslowSigned5/2FPayan WinslowSigned5/2FPayan WinslowSigned5/2PRyan WinslowSigned4/29Derew AndersonAgreed to terms as a rookie free agent4/29BDante BookerAgreed to terms as a rookie free agent4/29DLMiles BrownAgreed to terms as a rookie free agent4/29DLJames Folston, Jr.Agreed to terms as a rookie free agent4/29DLWilliam SweetAgreed to terms as a rookie free agent4/29DLWilliam SweetAgreed to terms as a rookie free agent4/29DLWilliam SweetAgreed to terms as a rookie free agent4/2		RB	Wes Hills	Signed
5/10SDeionte ThompsonSigned (5th round) to a four-year contract5/10WRHakeem ButlerSigned (2nd round) to a four-year contract5/9TECaleb WilsonSigned (2nd round) to a four-year contract5/9DLJosh MilesSigned (7th round) to a four-year contract5/9DLJosh MilesSigned (6th round) to a four-year contract5/9DLZach AllenSigned (6th round) to a four-year contract5/9CBByron Murphy Jr.Signed (2nd round) to a four-year contract5/9QBKyler MurraySigned (1st round) to a four-year contract5/3TEMax WilliamsSigned (1st round) to a four-year contract5/2KCole MurphyReleased5/2FPayan WinslowSigned4/29QBDrew AndersonAgreed to terms as a rookie free agent4/29QBDrew AndersonAgreed to terms as a rookie free agent4/29LBDante BookerAgreed to terms as a rookie free agent4/29LBJames Folston, Jr.Agreed to terms as a rookie free agent4/29LBJames Folston, Jr.Agreed to terms as a rookie free agent4/29CBRyan PulleyAgreed to terms as a rookie free agent4/29LBJames Folston, Jr.Agreed to terms as a rookie free agent4/29DLImmanuel TurnerAgreed to terms as a rookie free agent4/29DLImmanuel TurnerAgreed to terms as a rookie free agent4/29DL	5/10	DL	Michael Dogbe	Signed (7th round) to a four-year contract
5/10 WR Hakeem Butler 5/10 WR Andy Isabella 5/90 TE Caleb Wilson 5/90 LJ osh Miles 5/90 WR KeeSean Johnson 5/90 DL Zach Allen 5/90 DL Zach Allen 5/90 DL Zach Allen 5/90 DR Wyler Murray 5/90 B Wyron Murphy Jr. 5/90 WR KeeSean Johnson 5/90 L Cole Murphy 5/90 Cole Murphy 5/90 Cole Murphy 5/90 Cole Murphy 5/90 Cole Murphy 6/90 Cole Murphy 6/90 Cole Murphy 6/90 Cole Murphy 7/90 Cole Williams 7/90 Cole Wyron Wyr	5/10	OL	Lamont Gaillard	Signed (6th round) to a four-year contract
5/10WRAndy IsabellaSigned (2nd round) to a four-year contract5/9TECaleb WilsonSigned (7th round) to a four-year contract5/9DLJosh MilesSigned (7th round) to a four-year contract5/9DLZach AllenSigned (3rd round) to a four-year contract5/9DBByron Murphy Jr.Signed (2nd round) to a four-year contract5/9CBByron Murphy Jr.Signed (1st round) to a four-year contract5/3TEMaxx WilliamsSigned (1st round) to a four-year contract5/2KCole MurphyReleased5/2KCole MurphyReleased4/29QBDrew AndersonAgreed to terms as a rookie free agent4/29QBDrew AndersonAgreed to terms as a rookie free agent4/29LBDante BookerAgreed to terms as a rookie free agent4/29DLMiles BrownAgreed to terms as a rookie free agent4/29DLJames Folston, Jr.Agreed to terms as a rookie free agent4/29CBRyan PulleyAgreed to terms as a rookie free agent4/29WRAJ. RichardsonAgreed to terms as a rookie free agent4/29WRAJ. RichardsonAgreed to terms as a rookie free agent4/29DLImmanuel TurnerAgreed to terms as a rookie free agent4/29RBXavier TurnerAgreed to terms as a rookie free agent4/29TEJerome WashingtonAgreed to terms as a rookie free agent4/20DLBrant		S	Deionte Thompson	Signed (5th round) to a four-year contract
TE Caleb Wilson Signed (7th round) to a four-year contract	5/10	WR	Hakeem Butler	Signed (4th round) to a four-year contract
5/9OLJosh MilesSigned (7th round) to a four-year contract5/9WRKeeSean JohnsonSigned (6th round) to a four-year contract5/9DLZach AllenSigned (3rd round) to a four-year contract5/9QBKyler MurraySigned (1st round) to a four-year contract5/9QBKyler MurraySigned (1st round) to a four-year contract5/3TEMaxx WilliamsSigned to a one-year contract5/2KCole MurphyReleased5/2PRyan WinslowSigned4/29QBDrew AndersonAgreed to terms as a rookie free agent4/29DEDante BookerAgreed to terms as a rookie free agent4/29DEDante BookerAgreed to terms as a rookie free agent4/29DLMiles BrownAgreed to terms as a rookie free agent4/29DLJames Folston, Jr.Agreed to terms as a rookie free agent4/29DLJames Folston, Jr.Agreed to terms as a rookie free agent4/29WRAJ. RichardsonAgreed to terms as a rookie free agent4/29DLImmanuel TurnerAgreed to terms as a rookie free agent4/29DLImmanuel TurnerAgreed to terms as a rookie free agent4/29DLImmanuel TurnerAgreed to terms as a rookie free agent4/29TEJerome WashingtonAgreed to terms as a rookie free agent4/29TEJerome WashingtonAgreed to terms as a rookie free agent4/20DLBrant Weiss <td>5/10</td> <td>WR</td> <td>Andy Isabella</td> <td>Signed (2nd round) to a four-year contract</td>	5/10	WR	Andy Isabella	Signed (2nd round) to a four-year contract
S/9WRKeeSean JohnsonSigned (6th round) to a four-year contract5/9DLZach AllenSigned (3rd round) to a four-year contract5/9CBByron Murphyly Jr.Signed (2nd round) to a four-year contract5/9QBKyler MurraySigned (1st round) to a four-year contract5/3TEMaxx WilliamsSigned (1st round) to a four-year contract5/2KCole MurphyReleased5/2KCole MurphyReleased5/2PRyan WinslowSigned4/29QBDrew AndersonAgreed to terms as a rookie free agent4/29De Drew AndersonAgreed to terms as a rookie free agent4/29LBDante BookerAgreed to terms as a rookie free agent4/29DLMiles BrownAgreed to terms as a rookie free agent4/29DLJames Folston, Jr.Agreed to terms as a rookie free agent4/29DLAgreed to terms as a rookie free agent4/29WRA.J. RichardsonAgreed to terms as a rookie free agent4/29WRA.J. RichardsonAgreed to terms as a rookie free agent4/29DLWilliam SweetAgreed to terms as a rookie free agent4/29DLImmanuel TurnerAgreed to terms as a rookie free agent4/29DLJanne MashingtonAgreed to terms as a rookie free agent4/29DLJanne WashingtonAgreed to terms as a rookie free agent4/29TEJerome WashingtonAgreed to terms as a rookie free agent <td>5/9</td> <td>TE</td> <td>Caleb Wilson</td> <td>Signed (7th round) to a four-year contract</td>	5/9	TE	Caleb Wilson	Signed (7th round) to a four-year contract
5/9DLZach AllenSigned (3rd round) to a four-year contract5/9CBByron Murphy Jr.Signed (2nd round) to a four-year contract5/9QBKyler MurraySigned (1st round) to a four-year contract5/3TEMaxx WilliamsSigned (1st round) to a four-year contract5/2KCole MurphyReleased5/2PRyan WinslowSigned4/29QBDrew AndersonAgreed to terms as a rookie free agent4/29Derw BelcherAgreed to terms as a rookie free agent4/29DLDante BookerAgreed to terms as a rookie free agent4/29DLMiles BrownAgreed to terms as a rookie free agent4/29DLMiles BrownAgreed to terms as a rookie free agent4/29DLJames Folston, Jr.Agreed to terms as a rookie free agent4/29DLRyan PulleyAgreed to terms as a rookie free agent4/29WRA.J. RichardsonAgreed to terms as a rookie free agent4/29DLImmanuel TurnerAgreed to terms as a rookie free agent4/29DLImmanuel TurnerAgreed to terms as a rookie free agent4/29TEJerome WashingtonAgreed to terms as a rookie free agent4/29TEJerome WashingtonAgreed to terms as a rookie free agent4/20TEJeremiah PoutasiAgreed to terms as a rookie free agent4/20Termina PoutasiSigned to a one-year contract4/15OLJeremi PoutasiSigned his one-y	5/9	OL	Josh Miles	Signed (7th round) to a four-year contract
5/9 CB Byron Murphy Jr. Signed (2nd round) to a four-year contract 5/9 CB Kyler Murray Signed (1st round) to a four-year contract 5/3 TE Maxx Williams Signed to a one-year contract 5/2 K Cole Murphy Released 5/2 P Ryan Winslow Signed 4/29 QB Drew Anderson Agreed to terms as a rookie free agent 4/29 TE Drew Belcher Agreed to terms as a rookie free agent 4/29 LB Dante Booker Agreed to terms as a rookie free agent 4/29 DL Milles Brown Agreed to terms as a rookie free agent 4/29 LB James Folston, Jr. Agreed to terms as a rookie free agent 4/29 CB Ryan Pulley Agreed to terms as a rookie free agent 4/29 WR A.J. Richardson Agreed to terms as a rookie free agent 4/29 DL William Sweet Agreed to terms as a rookie free agent 4/29 DL Immanuel Turner Agreed to terms as a rookie free agent 4/29 DL Immanuel Turner Agreed to terms as a rookie free agent 4/29 TE Jerome Washington Agreed to terms as a rookie free agent 4/29 TE Jerome Washington Agreed to terms as a rookie free agent 4/29 TE Jerome Washington Agreed to terms as a rookie free agent 4/29 TE Jerome Washington Agreed to terms as a rookie free agent 4/29 TE Jerome Washington Agreed to terms as a rookie free agent 4/29 TE Jerome Washington Agreed to terms as a rookie free agent 4/29 TE Jerome Washington Agreed to terms as a rookie free agent 4/29 TE Jerome Washington Agreed to terms as a rookie free agent 4/29 TE Jerome Washington Agreed to terms as a rookie free agent 4/29 TE Jerome Washington Agreed to terms as a rookie free agent 4/20 TE Jerome Washington Agreed to terms as a rookie free agent 4/20 TE Jerome Washington Agreed to terms as a rookie free agent 4/20 TE Jerome Washington Agreed to terms as a rookie free agent 4/20 TE Jerome Washington Agreed to terms as a rookie free agent 4/20 TE Jerome Washington Agreed to terms as a rookie free agent 4/20 TE Jerome Washington Agreed to terms as a rookie free agent 4/20 TE Jerome Washington Agreed to terms as a rookie free agent 4/20 TE Jerome Washington Agreed to terms as a rookie free agent 4/20 TE Jerome Washington	5/9	WR	KeeSean Johnson	Signed (6th round) to a four-year contract
Signed (1st round) to a four-year contract 5/3 TE Maxx Williams Signed to a one-year contract 5/2 K Cole Murphy Released 5/2 P Ryan Winslow Signed 4/29 QB Drew Anderson Agreed to terms as a rookie free agent 4/29 TE Drew Belcher Agreed to terms as a rookie free agent 4/29 LB Dante Booker Agreed to terms as a rookie free agent 4/29 LB Dante Booker Agreed to terms as a rookie free agent 4/29 LB James Folston, Jr. Agreed to terms as a rookie free agent 4/29 LB James Folston, Jr. Agreed to terms as a rookie free agent 4/29 WR A.J. Richardson Agreed to terms as a rookie free agent 4/29 WR A.J. Richardson Agreed to terms as a rookie free agent 4/29 UL Immanuel Turner Agreed to terms as a rookie free agent 4/29 DL Immanuel Turner Agreed to terms as a rookie free agent 4/29 TE Jerome Washington Agreed to terms as a rookie free agent 4/29 TE Jerome Washington Agreed to terms as a rookie free agent 4/29 TE Jerome Washington Agreed to terms as a rookie free agent 4/29 TE Jerome Washington Agreed to terms as a rookie free agent 4/29 TE Jerome Washington Agreed to terms as a rookie free agent 4/29 TE Jerome Washington Agreed to terms as a rookie free agent 4/29 TE Jerome Washington Agreed to terms as a rookie free agent 4/29 TE Jerome Washington Agreed to terms as a rookie free agent 4/29 TE Jerome Washington Agreed to terms as a rookie free agent 4/29 TE Jerome Washington Agreed to terms as a rookie free agent 4/29 TE Jerome Washington Agreed to terms as a rookie free agent 4/29 TE Jerome Washington Agreed to terms as a rookie free agent 4/29 TE Jerome Washington Agreed to terms as a rookie free agent 4/29 TE Jerome Washington Agreed to terms as a rookie free agent 4/29 TE Jerome Washington Agreed to terms as a rookie free agent 4/29 TE Jerome Washington Agreed to terms as a rookie free agent 4/29 TE Jerome Washington Agreed to terms as a rookie free agent 4/29 TE Jerome Washington Agreed to terms as a rookie free agent 4/29 TE Jerome Washington Agreed to terms as a rookie free agent 4/29 T	5/9	DL	Zach Allen	Signed (3rd round) to a four-year contract
5/3 TE Maxx Williams Signed to a one-year contract 5/2 K Cole Murphy Released 5/2 P Ryan Winslow Signed 4/29 QB Drew Anderson Agreed to terms as a rookie free agent 4/29 TE Drew Belcher Agreed to terms as a rookie free agent 4/29 LB Dante Booker Agreed to terms as a rookie free agent 4/29 DL Miles Brown Agreed to terms as a rookie free agent 4/29 UL Tariq Cole Agreed to terms as a rookie free agent 4/29 LB James Folston, Jr. Agreed to terms as a rookie free agent 4/29 LB James Folston, Jr. Agreed to terms as a rookie free agent 4/29 LB James Folston Agreed to terms as a rookie free agent 4/29 LB James Folston Agreed to terms as a rookie free agent 4/29 LB James Folston Agreed to terms as a rookie free agent 4/29 LB James Folston Agreed to terms as a rookie free agent 4/29 DL William Sweet Agreed to terms as a rookie free agent 4/29 DL Immanuel Turner Agreed to terms as a rookie free agent 4/29 DL Immanuel Turner Agreed to terms as a rookie free agent 4/29 RB Xavier Turner Agreed to terms as a rookie free agent 4/29 RB Xavier Turner Agreed to terms as a rookie free agent 4/29 RB Xavier Turner Agreed to terms as a rookie free agent 4/20 RB Xavier Turner Agreed to terms as a rookie free agent 4/20 RB Xavier Turner Agreed to terms as a rookie free agent 4/20 RB Xavier Turner Agreed to terms as a rookie free agent 4/20 RB Xavier Turner Agreed to terms as a rookie free agent 4/20 RB Xavier Turner Agreed to terms as a rookie free agent 4/20 RB Xavier Turner Agreed to terms as a rookie free agent 4/20 RB Xavier Turner Agreed to terms as a rookie free agent 4/20 RB Xavier Turner Agreed to terms as a rookie free agent 4/20 RB Xavier Turner Agreed to terms as a rookie free agent 4/20 RB Xavier Turner Agreed to terms as a rookie free agent 4/20 LB Xavier Turner Agreed to terms as a rookie free agent 4/20 LB Xavier Turner Agreed to terms as a rookie free agent 4/20 LB Xavier Turner Agreed to terms as a rookie free agent 4/20 LB Xavier Turner Agreed to terms as a rookie free agent 4/20 LB Xavier Turner Agreed to terms as a r	5/9	CB	Byron Murphy Jr.	Signed (2nd round) to a four-year contract
5/2KCole MurphyReleased5/2PRyan WinslowSigned4/29QBDrew AndersonAgreed to terms as a rookie free agent4/29TEDrew BelcherAgreed to terms as a rookie free agent4/29DLMiles BrownAgreed to terms as a rookie free agent4/29DLMiles BrownAgreed to terms as a rookie free agent4/29OLTariq ColeAgreed to terms as a rookie free agent4/29BJ James Folston, Jr.Agreed to terms as a rookie free agent4/29CBRyan PulleyAgreed to terms as a rookie free agent4/29CBRyan PulleyAgreed to terms as a rookie free agent4/29OLWilliam SweetAgreed to terms as a rookie free agent4/29DLImmanuel TurnerAgreed to terms as a rookie free agent4/29DLImmanuel TurnerAgreed to terms as a rookie free agent4/29RBXavier TurnerAgreed to terms as a rookie free agent4/29RBXavier TurnerAgreed to terms as a rookie free agent4/29RBXavier TurnerAgreed to terms as a rookie free agent4/20RBXavier TurnerAgreed to terms as a rookie free agent4/15OLBrant WeissSigned to a one-year contr	5/9	QB	Kyler Murray	Signed (1st round) to a four-year contract
Signed	5/3	TE	Maxx Williams	Signed to a one-year contract
A/29 QB Drew Anderson Agreed to terms as a rookie free agent 4/29 TE Drew Belcher Agreed to terms as a rookie free agent 4/29 LB Dante Booker Agreed to terms as a rookie free agent 4/29 DL Miles Brown Agreed to terms as a rookie free agent 4/29 DL Tariq Cole Agreed to terms as a rookie free agent 4/29 LB James Folston, Jr. Agreed to terms as a rookie free agent 4/29 CB Ryan Pulley Agreed to terms as a rookie free agent 4/29 WR A.J. Richardson Agreed to terms as a rookie free agent 4/29 DL William Sweet Agreed to terms as a rookie free agent 4/29 DL Immanuel Turner 4/29 RB Xavier Turner Agreed to terms as a rookie free agent 4/29 TE Jerome Washington Agreed to terms as a rookie free agent 4/20 QB Josh Rosen Traded to Miami for a second-round selection (#62) in the 2019 NFL Draft and a fifth-round pick in the 2020 NFL Draft 4/15 OL Jeremiah Poutasi Signed to a one-year contract 4/8 TE Darrell Daniels Signed his one-year contract for the 2019 season 4/8 OL Jeremih Poutasi Signed 4/8 OL Jeremih Poutasi Signed 4/8 OL Jeremy Vujnovich Signed his one-year contract 4/2 CB Tramaine Brock Sr. Signed to a one-year contract 4/2 CB Tramaine Brock Sr. Signed to a one-year contract 3/26 WR Damiere Byrd Signed to a one-year contract 3/21 TE Ricky Seals-Jones Signed to a one-year contract 3/21 D Darius Philon Signed to a one-year contract 3/21 D Darius Philon Signed to a one-year contract 3/15 WR Kevin White Signed to a one-year contract 3/15 VR Kevin White Signed to a two-year contract 3/15 VR Kevin White Signed to a two-year contract 3/15 OL J.R. Sweezy Signed to a two-year contract	5/2	K	Cole Murphy	Released
4/29TEDrew BelcherAgreed to terms as a rookie free agent4/29LBDante BookerAgreed to terms as a rookie free agent4/29DLMiles BrownAgreed to terms as a rookie free agent4/29OLTariq ColeAgreed to terms as a rookie free agent4/29LBJames Folston, Jr.Agreed to terms as a rookie free agent4/29LBJames Folston, Jr.Agreed to terms as a rookie free agent4/29CBRyan PulleyAgreed to terms as a rookie free agent4/29WRA.J. RichardsonAgreed to terms as a rookie free agent4/29DLWilliam SweetAgreed to terms as a rookie free agent4/29DLImmanuel TurnerAgreed to terms as a rookie free agent4/29DLJereme WashingtonAgreed to terms as a rookie free agent4/29TEJerome WashingtonAgreed to terms as a rookie free agent4/20QBJosh RosenTraded to Miami for a second-round selection (#62) in the 2019 NFL Draft and a fifth-round pick in the 2020 NFL Draft4/16OLBrant WeissSigned to a one-year contract4/8TEDarrell DanielsSigned his one-year contract4/8OLAndrew LauderdaleSigned4/8OLJeremiah PoutasiSigned4/8OLJeremy VujnovichSigned his one-year contract4/2CBTramaine Brock Sr.Signed to a one-year contract3/26WRDamiere ByrdSigned to a one-year contract <td< td=""><td>5/2</td><td>Р</td><td>Ryan Winslow</td><td>Signed</td></td<>	5/2	Р	Ryan Winslow	Signed
A/29 LB Dante Booker Agreed to terms as a rookie free agent 4/29 DL Miles Brown Agreed to terms as a rookie free agent 4/29 OL Tariq Cole Agreed to terms as a rookie free agent 4/29 LB James Folston, Jr. Agreed to terms as a rookie free agent 4/29 CB Ryan Pulley Agreed to terms as a rookie free agent 4/29 WR A.J. Richardson Agreed to terms as a rookie free agent 4/29 DL William Sweet Agreed to terms as a rookie free agent 4/29 DL Immanuel Turner Agreed to terms as a rookie free agent 4/29 RB Xavier Turner Agreed to terms as a rookie free agent 4/29 RB Xavier Turner Agreed to terms as a rookie free agent 4/29 TE Jerome Washington Agreed to terms as a rookie free agent 4/20 B Josh Rosen Traded to Miami for a second-round selection (#62) in the 2019 NFL Draft and a fifth-round pick in the 2020 NFL Draft 4/16 OL Brant Weiss Signed to a one-year contract 4/15 OL Jeremiah Poutasi Signed his one-year contract for the 2019 season 4/8 TE Darrell Daniels Signed 4/8 OL Jeremiah Poutasi Signed 4/8 OL Jeremy Vujnovich Signed his one-year contract for the 2019 season 4/8 DL Rodney Gunter Re-signed to a one-year contract 4/2 CB Tramaine Brock Sr. Signed to a one-year contract 3/16 WR Damiere Byrd Signed to a one-year contract 3/16 DL Darius Philon Signed to a one-year contract 3/16 OL Max Garcia Signed to a one-year contract 3/15 WR Kevin White Signed to a one-year contract 3/15 OL J.R. Sweezy Signed to a two-year contract 3/15 OL J.R. Sweezy Signed to a two-year contract	4/29	QB	Drew Anderson	Agreed to terms as a rookie free agent
4/29DLMiles BrownAgreed to terms as a rookie free agent4/29OLTariq ColeAgreed to terms as a rookie free agent4/29LBJames Folston, Jr.Agreed to terms as a rookie free agent4/29CBRyan PulleyAgreed to terms as a rookie free agent4/29WRA.J. RichardsonAgreed to terms as a rookie free agent4/29OLWilliam SweetAgreed to terms as a rookie free agent4/29DLImmanuel TurnerAgreed to terms as a rookie free agent4/29RBXavier TurnerAgreed to terms as a rookie free agent4/29REJerome WashingtonAgreed to terms as a rookie free agent4/20TEJerome WashingtonAgreed to terms as a rookie free agent4/20REJosh RosenTraded to Miami for a second-round selection (#62) in the 2019 NFL Draft and a fifth-round pick in the 2020 NFL Draft4/16OLBrant WeissSigned to a one-year contract4/15OLJeremiah PoutasiSigned his one-year contract for the 2019 season4/8OLJeremiah PoutasiSigned4/8OLJeremy VujnovichSigned his one-year contract4/8OLJeremy VujnovichSigned his one-year contract4/8OLTramaine Brock Sr.Signed to a one-year contract3/20WRDamiere ByrdSigned to a one-year contract3/21TERicky Seals-JonesSigned to a one-year contract3/15OLMax GarciaSigned to a one-year co	4/29	TE	Drew Belcher	Agreed to terms as a rookie free agent
4/29 OL Tariq Cole Agreed to terms as a rookie free agent 4/29 LB James Folston, Jr. Agreed to terms as a rookie free agent 4/29 CB Ryan Pulley Agreed to terms as a rookie free agent 4/29 WR A.J. Richardson Agreed to terms as a rookie free agent 4/29 WR A.J. Richardson Agreed to terms as a rookie free agent 4/29 DL William Sweet Agreed to terms as a rookie free agent 4/29 RB Xavier Turner Agreed to terms as a rookie free agent 4/29 TE Jerome Washington Agreed to terms as a rookie free agent 4/29 TE Jerome Washington Agreed to terms as a rookie free agent 4/29 TE Jerome Washington Agreed to terms as a rookie free agent 4/29 TE Jerome Washington Agreed to terms as a rookie free agent 4/20 TE Jerome Washington Agreed to terms as a rookie free agent 4/20 TE Jerome Washington Agreed to terms as a rookie free agent 4/20 TE Jerome Washington Agreed to terms as a rookie free agent 4/20 TE Jerome Washington Agreed to terms as a rookie free agent 4/20 TE Jerome Washington Agreed to terms as a rookie free agent 4/20 TE Jerome Washington Agreed to terms as a rookie free agent 4/20 TE Jerome Washington Agreed to terms as a rookie free agent 4/20 TE Jerome Washington Agreed to terms as a rookie free agent 4/20 TE Jerome Washington Agreed to terms as a rookie free agent 4/20 TE Jerome Washington Agreed to terms as a rookie free agent 4/20 TE Jerome Washington Agreed to terms as a rookie free agent 4/20 TE Jerome Washington Agreed to terms as a rookie free agent 4/20 TE Jerome Washington Agreed to terms as a rookie free agent 4/20 TE Jerome Washington Agreed to terms as a rookie free agent 4/21 TE Ricky Seals-Jones Signed to a one-year contract 4/21 TE Ricky Seals-Jones Signed to a one-year contract 4/21 TE Ricky Seals-Jones Signed to a one-year contract 4/22 TE Te Ricky Seals-Jones Signed to a one-year contract 4/23 TE Te Ricky Seals-Jones Signed to a one-year contract 4/24 TE Te Ricky Seals-Jones Signed to a one-year contract 4/25 TE	4/29	LB	Dante Booker	Agreed to terms as a rookie free agent
4/29 LB James Folston, Jr. Agreed to terms as a rookie free agent 4/29 WR A.J. Richardson Agreed to terms as a rookie free agent 4/29 DL William Sweet Agreed to terms as a rookie free agent 4/29 DL Immanuel Turner Agreed to terms as a rookie free agent 4/29 DL Immanuel Turner Agreed to terms as a rookie free agent 4/29 TE Jerome Washington Agreed to terms as a rookie free agent 4/29 TE Jerome Washington Agreed to terms as a rookie free agent 4/20 TE Jerome Washington Agreed to terms as a rookie free agent 4/20 TE Jerome Washington Agreed to terms as a rookie free agent 4/20 TE Jerome Washington Agreed to terms as a rookie free agent 4/20 TE Jerome Washington Agreed to terms as a rookie free agent 4/20 TE Jerome Washington Agreed to terms as a rookie free agent 4/20 TE Jerome Washington Agreed to terms as a rookie free agent 4/20 TE Jerome Washington Agreed to terms as a rookie free agent 4/20 TE Jerome Washington Agreed to terms as a rookie free agent 4/20 TE Jerome Washington Agreed to terms as a rookie free agent 4/20 TE Jerome Washington Agreed to terms as a rookie free agent 4/20 TE Jerome Washington Agreed to terms as a rookie free agent 4/20 TE Jerome Washington Agreed to terms as a rookie free agent 4/20 TE Jerome Washington Agreed to terms as a rookie free agent 4/20 TE Jerome Washington Agreed to terms as a rookie free agent 4/20 TE Jerome Washington Agreed to terms as a rookie free agent 4/20 TE Jerome Washington Agreed to terms as a rookie free agent 4/20 TE Jerome Washington Agreed to terms as a rookie free agent 4/20 TE Jerome Washington Agreed to terms as a rookie free agent 4/20 TE Jerome Washington Agreed to terms as a rookie free agent 4/20 TE Jerome Washington Agreed to terms as a rookie free agent 4/20 TE Jerome Washington Agreed to terms as a rookie free agent 4/20 TE Jerome Washington Agreed to terms as a rookie free agent 4/20 TE Jerome Washington Agreed to terms as a rookie free agent 4/20 TE Jerome Washington Agreed to Erms as a rookie free agent 4/20 TE Jerome Washington Agreed to Erms	4/29	DL	Miles Brown	Agreed to terms as a rookie free agent
A/29 CB Ryan Pulley Agreed to terms as a rookie free agent 4/29 WR A.J. Richardson Agreed to terms as a rookie free agent 4/29 OL William Sweet Agreed to terms as a rookie free agent 4/29 DL Immanuel Turner 4/29 RB Xavier Turner Agreed to terms as a rookie free agent 4/29 TE Jerome Washington Agreed to terms as a rookie free agent 4/29 TE Jerome Washington Agreed to terms as a rookie free agent 4/29 TE Jerome Washington Agreed to terms as a rookie free agent 4/20 QB Josh Rosen Traded to Miami for a second-round selection (#62) in the 2019 NFL Draft and a fifth-round pick in the 2020 NFL Draft 4/16 OL Brant Weiss Signed to a one-year contract 4/15 OL Jeremiah Poutasi Signed his one-year contract for the 2019 season 5/20 Signed None-year contract for the 2019 season 5/20 Signed None-year contract 5/20 WR Damiere Byrd Signed to a one-year contract 5/21 TE Ricky Seals-Jones Signed to a one-year contract 5/21 DL Darius Philon Signed to a one-year contract 5/22 DL Max Garcia Signed to a one-year contract 5/23 VR Kevin White Signed to a one-year contract 5/25 OL J.R. Sweezy Signed to a two-year contract 5/26 UL N. Sweezy Signed to a two-year contract 5/27 DL J.R. Sweezy Signed to a one-year contract 5/28 VR Kevin White Signed to a one-year contract 5/29 CL N. Sweezy Signed to a two-year contract 5/20 CL J.R. Sweezy Signed to a two-year contract	4/29	OL	Tariq Cole	Agreed to terms as a rookie free agent
A/29 WR A.J. Richardson Agreed to terms as a rookie free agent 4/29 OL William Sweet Agreed to terms as a rookie free agent 4/29 DL Immanuel Turner Agreed to terms as a rookie free agent 4/29 RB Xavier Turner Agreed to terms as a rookie free agent 4/29 TE Jerome Washington Agreed to terms as a rookie free agent 4/26 QB Josh Rosen Traded to Miami for a second-round selection (#62) in the 2019 NFL Draft and a fifth-round pick in the 2020 NFL Draft 4/16 OL Brant Weiss Signed to a one-year contract 4/15 OL Jeremiah Poutasi Signed his one-year contract for the 2019 season 4/8 TE Darrell Daniels Signed his one-year contract for the 2019 season 5/18 OL Jeremy Vujnovich Signed his one-year contract for the 2019 season 6/18 DL Rodney Gunter Re-signed to a one-year contract 6/18 Tramaine Brock Sr. Signed to a one-year contract 6/19 TE Ricky Seals-Jones Signed to a one-year contract 6/20 TRAMBIER SIGNED Signed to a one-year contract 6/21 TE Ricky Seals-Jones Signed to a one-year contract 6/22 DL Darius Philon Signed to a two-year contract 6/23 DL Darius Philon Signed to a one-year contract 6/24 DL Max Garcia Signed to a one-year contract 6/25 DL Max Garcia Signed to a one-year contract 6/26 DL Max Garcia Signed to a one-year contract 6/27 DL J.R. Sweezy Signed to a two-year contract 6/23 DL J.R. Sweezy Signed to a two-year contract	4/29	LB	James Folston, Jr.	Agreed to terms as a rookie free agent
4/29OLWilliam SweetAgreed to terms as a rookie free agent4/29DLImmanuel TurnerAgreed to terms as a rookie free agent4/29RBXavier TurnerAgreed to terms as a rookie free agent4/29TEJerome WashingtonAgreed to terms as a rookie free agent4/26QBJosh RosenTraded to Miami for a second-round selection (#62) in the 2019 NFL Draft and a fifth-round pick in the 2020 NFL Draft4/16OLBrant WeissSigned to a one-year contract4/15OLJeremiah PoutasiSigned his one-year contract for the 2019 season4/8TEDarrell DanielsSigned4/8OLJeremy VujnovichSigned his one-year contract for the 2019 season4/8OLJeremy VujnovichSigned his one-year contract4/8DLRodney GunterRe-signed to a one-year contract4/2CBTramaine Brock Sr.Signed to a one-year contract3/26WRDamiere ByrdSigned to a one-year contract3/21TERicky Seals-JonesSigned to a one-year contract3/21DLDarius PhilonSigned to a one-year contract3/15OLMax GarciaSigned to a one-year contract3/15OLJ.R. SweezySigned to a one-year contract3/15OLJ.R. SweezySigned to a two-year contract	4/29	CB	Ryan Pulley	Agreed to terms as a rookie free agent
4/29DLImmanuel TurnerAgreed to terms as a rookie free agent4/29RBXavier TurnerAgreed to terms as a rookie free agent4/29TEJerome WashingtonAgreed to terms as a rookie free agent4/26QBJosh RosenTraded to Miami for a second-round pick in the 2020 NFL Draft and a fifth-round pick in the 2020 NFL Draft4/16OLBrant WeissSigned to a one-year contract4/15OLJeremiah PoutasiReleased4/8TEDarrell DanielsSigned his one-year contract for the 2019 season4/8OLAndrew LauderdaleSigned4/8OLJeremiah PoutasiSigned4/8OLJeremy VujnovichSigned his one-year contract for the 2019 season4/8OLJeremy VujnovichSigned his one-year contract4/8DLRodney GunterRe-signed to a one-year contract4/2CBTramaine Brock Sr.Signed to a one-year contract3/26WRDamiere ByrdSigned to a one-year contract3/21TERicky Seals-JonesSigned to a one-year contract3/21DLDarius PhilonSigned to a two-year contract3/18DBJosh ShawSigned to a one-year contract3/15WRKevin WhiteSigned to a one-year contract3/15OLJ.R. SweezySigned to a two-year contract	4/29	WR	A.J. Richardson	Agreed to terms as a rookie free agent
4/29 RB Xavier Turner Agreed to terms as a rookie free agent 4/29 TE Jerome Washington Agreed to terms as a rookie free agent 4/26 QB Josh Rosen Traded to Miami for a second-round selection (#62) in the 2019 NFL Draft and a fifth-round pick in the 2020 NFL Draft 4/16 OL Brant Weiss Signed to a one-year contract 4/15 OL Jeremiah Poutasi Released 4/8 TE Darrell Daniels Signed his one-year contract for the 2019 season 4/8 OL Andrew Lauderdale Signed 4/8 OL Jeremiah Poutasi Signed 4/8 OL Jeremy Vujnovich Signed his one-year contract for the 2019 season 4/8 DL Rodney Gunter Re-signed to a one-year contract 4/2 CB Tramaine Brock Sr. Signed to a one-year contract 3/26 WR Damiere Byrd Signed to a one-year contract 3/21 TE Ricky Seals-Jones Signed to a one-year contract 3/21 DL Darius Philon Signed to a two-year contract 3/21 DL Darius Philon Signed to a one-year contract 3/23 DL Max Garcia Signed to a one-year contract 3/24 WR Kevin White Signed to a one-year contract 3/25 UL J.R. Sweezy Signed to a two-year contract	4/29	OL	William Sweet	Agreed to terms as a rookie free agent
4/29 TE Jerome Washington Agreed to terms as a rookie free agent 4/26 QB Josh Rosen Traded to Miami for a second-round selection (#62) in the 2019 NFL Draft and a fifth-round pick in the 2020 NFL Draft 4/16 OL Brant Weiss Signed to a one-year contract 4/15 OL Jeremiah Poutasi Released 4/8 TE Darrell Daniels Signed his one-year contract for the 2019 season 4/8 OL Jeremiah Poutasi Signed 4/8 OL Jeremiah Poutasi Signed 4/8 OL Jeremy Vujnovich Signed his one-year contract for the 2019 season 4/8 DL Rodney Gunter Re-signed to a one-year contract 4/2 CB Tramaine Brock Sr. Signed to a one-year contract 3/26 WR Damiere Byrd Signed to a one-year contract 3/21 TE Ricky Seals-Jones Signed his one-year contract 3/21 DL Darius Philon Signed to a one-year contract 3/18 DB Josh Shaw Signed to a one-year contract 3/16 OL Max Garcia Signed to a one-year contract 3/15 WR Kevin White Signed to a one-year contract 3/15 OL J.R. Sweezy Signed to a two-year contract 3/15 OL J.R. Sweezy Signed to a two-year contract	4/29	DL	Immanuel Turner	Agreed to terms as a rookie free agent
4/26 QB Josh Rosen Traded to Miami for a second-round selection (#62) in the 2019 NFL Draft and a fifth-round pick in the 2020 NFL Draft 4/15 OL Jeremiah Poutasi Released 4/8 TE Darrell Daniels Signed his one-year contract for the 2019 season 4/8 OL Andrew Lauderdale Signed 4/8 OL Jeremiah Poutasi Signed 4/8 OL Jeremiah Poutasi Signed 4/8 OL Jeremy Vujnovich Signed his one-year contract for the 2019 season 4/8 DL Rodney Gunter Re-signed to a one-year contract 4/2 CB Tramaine Brock Sr. Signed to a one-year contract 3/26 WR Damiere Byrd Signed to a one-year contract 3/27 TE Ricky Seals-Jones Signed to a one-year contract 3/28 Darius Philon Signed to a two-year contract 3/29 Darius Philon Signed to a one-year contract 3/16 OL Max Garcia Signed to a one-year contract 3/15 WR Kevin White Signed to a one-year contract 3/15 OL J.R. Sweezy Signed to a two-year contract	4/29	RB	Xavier Turner	Agreed to terms as a rookie free agent
2019 NFL Draft and a fifth-round pick in the 2020 NFL Draft 4/15 OL Jeremiah Poutasi 4/8 TE Darrell Daniels Signed his one-year contract for the 2019 season 4/8 OL Jeremiah Poutasi Signed 4/8 OL Jeremiah Poutasi Signed 4/8 OL Jeremy Vujnovich Signed his one-year contract for the 2019 season 4/8 DL Rodney Gunter Re-signed to a one-year contract 4/2 CB Tramaine Brock Sr. Signed to a one-year contract 3/26 WR Damiere Byrd Signed to a one-year contract 3/21 TE Ricky Seals-Jones Signed to a one-year contract 3/21 DL Darius Philon Signed to a two-year contract 3/18 DB Josh Shaw Signed to a one-year contract 3/15 WR Kevin White Signed to a one-year contract 3/15 OL J.R. Sweezy Signed to a two-year contract	4/29	TE	Jerome Washington	Agreed to terms as a rookie free agent
4/15 OL Jeremiah Poutasi Released 4/8 TE Darrell Daniels Signed his one-year contract for the 2019 season 4/8 OL Andrew Lauderdale Signed 4/8 OL Jeremiah Poutasi Signed 4/8 OL Jeremy Vujnovich Signed his one-year contract for the 2019 season 4/8 DL Rodney Gunter Re-signed to a one-year contract 4/2 CB Tramaine Brock Sr. Signed to a one-year contract 3/26 WR Damiere Byrd Signed to a one-year contract 3/21 TE Ricky Seals-Jones Signed his one-year contract 3/21 DL Darius Philon Signed to a two-year contract 3/18 DB Josh Shaw Signed to a one-year contract 3/16 OL Max Garcia Signed to a one-year contract 3/15 WR Kevin White Signed to a one-year contract 3/15 OL J.R. Sweezy Signed to a two-year contract	4/26	QB	Josh Rosen	
4/15 OL Jeremiah Poutasi Released 4/8 TE Darrell Daniels Signed his one-year contract for the 2019 season 4/8 OL Andrew Lauderdale Signed 4/8 OL Jeremiah Poutasi Signed 4/8 OL Jeremiah Poutasi Signed 4/8 OL Jeremy Vujnovich Signed his one-year contract for the 2019 season 4/8 DL Rodney Gunter Re-signed to a one-year contract 4/2 CB Tramaine Brock Sr. Signed to a one-year contract 3/26 WR Damiere Byrd Signed to a one-year contract 3/21 TE Ricky Seals-Jones Signed his one-year contract 3/21 DL Darius Philon Signed to a two-year contract 3/18 DB Josh Shaw Signed to a one-year contract 3/16 OL Max Garcia Signed to a one-year contract 3/15 WR Kevin White Signed to a one-year contract 3/15 OL J.R. Sweezy Signed to a two-year contract	4/16	OL	Brant Weiss	Signed to a one-year contract
4/8 OL Andrew Lauderdale Signed 4/8 OL Jeremiah Poutasi Signed 4/8 OL Jeremy Vujnovich Signed his one-year contract for the 2019 season 4/8 DL Rodney Gunter Re-signed to a one-year contract 4/2 CB Tramaine Brock Sr. Signed to a one-year contract 3/26 WR Damiere Byrd Signed to a one-year contract 3/21 TE Ricky Seals-Jones Signed to a one-year contract 3/21 DL Darius Philon Signed to a two-year contract 3/18 DB Josh Shaw Signed to a one-year contract 3/16 OL Max Garcia Signed to a one-year contract 3/15 WR Kevin White Signed to a one-year contract 3/15 OL J.R. Sweezy Signed to a two-year contract	4/15	OL	Jeremiah Poutasi	Released
4/8 OL Jeremiah Poutasi Signed 4/8 OL Jeremy Vujnovich Signed his one-year contract for the 2019 season 4/8 DL Rodney Gunter Re-signed to a one-year contract 4/2 CB Tramaine Brock Sr. Signed to a one-year contract 3/26 WR Damiere Byrd Signed to a one-year contract 3/21 TE Ricky Seals-Jones Signed his one-year contract for the 2019 season 3/21 DL Darius Philon Signed to a two-year contract 3/18 DB Josh Shaw Signed to a one-year contract 3/16 OL Max Garcia Signed to a one-year contract 3/15 WR Kevin White Signed to a one-year contract 3/15 OL J.R. Sweezy Signed to a two-year contract	4/8	TE	Darrell Daniels	Signed his one-year contract for the 2019 season
4/8 OL Jeremy Vujnovich Signed his one-year contract for the 2019 season 4/8 DL Rodney Gunter Re-signed to a one-year contract 4/2 CB Tramaine Brock Sr. Signed to a one-year contract 3/26 WR Damiere Byrd Signed to a one-year contract 3/21 TE Ricky Seals-Jones Signed his one-year contract 3/21 DL Darius Philon Signed to a two-year contract 3/18 DB Josh Shaw Signed to a one-year contract 3/15 WR Kevin White Signed to a one-year contract 3/15 OL J.R. Sweezy Signed to a two-year contract	4/8	OL	Andrew Lauderdale	Signed
4/8 DL Rodney Gunter 4/2 CB Tramaine Brock Sr. 3/26 WR Damiere Byrd Signed to a one-year contract 3/21 TE Ricky Seals-Jones Signed to a one-year contract on the 2019 season 3/21 DL Darius Philon Signed to a two-year contract 3/18 DB Josh Shaw Signed to a one-year contract 3/16 OL Max Garcia Signed to a one-year contract 3/15 WR Kevin White Signed to a one-year contract 3/15 OL J.R. Sweezy Signed to a two-year contract	4/8	OL	Jeremiah Poutasi	Signed
4/2CBTramaine Brock Sr.Signed to a one-year contract3/26WRDamiere ByrdSigned to a one-year contract3/21TERicky Seals-JonesSigned his one-year contract for the 2019 season3/21DLDarius PhilonSigned to a two-year contract3/18DBJosh ShawSigned to a one-year contract3/16OLMax GarciaSigned to a one-year contract3/15WRKevin WhiteSigned to a one-year contract3/15OLJ.R. SweezySigned to a two-year contract	4/8	OL	Jeremy Vujnovich	Signed his one-year contract for the 2019 season
3/26 WR Damiere Byrd Signed to a one-year contract 3/21 TE Ricky Seals-Jones Signed his one-year contract for the 2019 season 3/21 DL Darius Philon Signed to a two-year contract 3/18 DB Josh Shaw Signed to a one-year contract 3/16 OL Max Garcia Signed to a one-year contract 3/15 WR Kevin White Signed to a one-year contract 3/15 OL J.R. Sweezy Signed to a two-year contract	4/8	DL	Rodney Gunter	Re-signed to a one-year contract
3/21 TE Ricky Seals-Jones Signed his one-year contract for the 2019 season 3/21 DL Darius Philon Signed to a two-year contract 3/18 DB Josh Shaw Signed to a one-year contract 3/16 OL Max Garcia Signed to a one-year contract 3/15 WR Kevin White Signed to a one-year contract 3/15 OL J.R. Sweezy Signed to a two-year contract	4/2	CB	Tramaine Brock Sr.	Signed to a one-year contract
3/21 DL Darius Philon Signed to a two-year contract 3/18 DB Josh Shaw Signed to a one-year contract 3/16 OL Max Garcia Signed to a one-year contract 3/15 WR Kevin White Signed to a one-year contract 3/15 OL J.R. Sweezy Signed to a two-year contract	3/26	WR	Damiere Byrd	Signed to a one-year contract
3/18 DB Josh Shaw Signed to a one-year contract 3/16 OL Max Garcia Signed to a one-year contract 3/15 WR Kevin White Signed to a one-year contract 3/15 OL J.R. Sweezy Signed to a two-year contract	3/21	TE	Ricky Seals-Jones	Signed his one-year contract for the 2019 season
3/16 OL Max Garcia Signed to a one-year contract 3/15 WR Kevin White Signed to a one-year contract 3/15 OL J.R. Sweezy Signed to a two-year contract	3/21	DL	Darius Philon	Signed to a two-year contract
3/15 WR Kevin White Signed to a one-year contract 3/15 OL J.R. Sweezy Signed to a two-year contract	3/18	DB	Josh Shaw	Signed to a one-year contract
3/15 OL J.R. Sweezy Signed to a two-year contract	3/16	OL	Max Garcia	Signed to a one-year contract
, , ,	3/15	WR	Kevin White	Signed to a one-year contract
3/15 LB Jordan Hicks Signed to a four-year contract	3/15	OL	J.R. Sweezy	Signed to a two-year contract
	3/15	LB	Jordan Hicks	Signed to a four-year contract

3/14	QB	Brett Hundley	Agreed to terms on a one-year contract
3/14	LB	Terrell Suggs	Agreed to terms on a one-year contract
3/13	K	Cole Murphy	Signed
3/13	TE	Jermaine Gresham	Released
3/13	OL	Marcus Gilbert	Acquired from Pittsburgh in exchange for a sixth-round pick
			(#207) in the 2019 NFL Draft
3/8	OL	Jeremy Vujnovich	Tendered contract to exclusive rights free agent
3/8	TE	Ricky Seals-Jones	Tendered contract to exclusive rights free agent
3/8	TE	Darrell Daniels	Tendered contract to exclusive rights free agent
3/8	RB	D.J. Foster	Re-signed to a one-year contract
3/8	QB	Mike Glennon	Released
3/8	S	Antoine Bethea	Released
3/6	LB	Josh Bynes	Released
2/20	LB	Thurston Armbrister	Released
2/11	TE	Charles Clay	Signed to a one-year contract
2/11		Rusty McKinney	Hired (defensive assistant)
2/11		Don Shumpert	Hired (Bill Bidwill Fellowship/RBs)
2/9	LB	Brooks Reed	Signed to a one-year contract
2/7	СВ	Robert Alford	Signed to a three-year contract
2/6		Chris Achuff	Returned to the coaching staff (defensive line)
2/6		Peter Badovinac	Hired (assistant wide receivers)
2/6		Charlie Bullen	Hired (assistant linebackers)
2/6		Rob Grosso	Hired (defensive quality control)
2/6		Randall McCray	Returned to the coaching staff (assistant special teams)
2/6		Buddy Morris	Returned to the coaching staff (strength and conditioning)
2/6		Marcus Robertson	Hired (defensive backs)
2/6		James Saxon	Hired (Running Backs)
2/6		Vernon Stephens	Returned to the coaching staff (assistant strength and
_, -			conditioning)
2/6		Cam Turner	Returned to the coaching staff (offensive assistant/assistant
			quarterbacks)
2/6		Spencer Whipple	Hired (offensive quality control)
2/6		Greg Williams	Hired (cornerbacks)
2/5	LB	Tanner Vallejo	Awarded waiver claim (Cleveland)
1/23	WR	Larry Fitzgerald	Re-signed to a one-year contract
1/22		Tom Clements	Hired (pass game coordinator/quarterbacks coach)
1/13		Steve Heiden	Retained (tight ends)
1/13		Sean Kugler	Hired (offensive line)
1/13		Brian Natkin	Hired (assistant offensive line)
1/13		David Raih	Hired (wide receivers)
1/11		Bill Davis	Hired (linebackers)
1/11		Vance Joseph	Hired (defensive coordinator)
1/11		Jeff Rodgers	Retained (special teams coordinator)
1/10	WR	Bryant Mitchell	Signed to a future contract for 2019
1/8		Kliff Kingsbury	Hired as head coach and agreed to terms on a four-year
			contract with a team option for a fifth year



CARDINALS PARTICIPATION

						2019 REG	ULAR SEAS	ON ARIZON	IA CARDINA	ALS PLAYER	R PARTICIPA	ATION								
	1 DET	2 @ BAL	3 CAR	4 SEA	5 @ CIN	6 ATL	7 @ NYG	8 @ NO	9 SF	10 @ TB	11 @ SF	12 LAR	13 PIT	14 CLE	15 @ SEA	16 @ LAR		20)19	
PLAYERS	9/8	9/15	9/22	9/29	10/6	10/13	10/20	10/27	10/31	11/10	11/17	12/1	12/8	12/15	12/22	12/29	GP	GS	DNP	IN
Alford, Robert	IR	IR	IR	IR	IR	IR	IR	IR	-	-	-	-	-	-	-	-	0	0	0	0
Allen, Zach	DE FS	P FS	P FS	P FS	IAJ FS	IAJ FS	IAJ SS	IAJ FS	-	-	-	-	-	-	-	-	4 8	1 8	0 0	4 0
Baker, Budda Banjo, Chris	-	-	-	P	P	P	93 P	P	-	-		-	-		-		5	0	0	0
Booker, Dante	PS	-	-						-	-	-	-	-	-	-	-	0	0	Ō	0
Brewer, Aaron	Р	Р	Р	Р	Р	Р	Р	Р	-	-	-	-	-	-	-	-	8	0	0	0
Brock Sr., Tramaine	СВ	СВ	СВ	СВ	СВ	СВ	P	P	-	-	-	-	-	-	-	-	8	6	0	0
Brown, Miles	<i>IA</i> P	P	P	P	PS	<i>PS</i> P	PS	PS	-	-	-	-	-	-	-	-	3	0 4	0	1
Bullard, Jonathan Butler, Hakeem	IR	IAJ IR	IAJ IR	DE IR	DE IR	IR	DE IR	DE IR	-	-		-	-				6 0	0	0 0	2 0
Byrd, Damiere	WR	WR	WR	IAJ	IAJ	P	P	P	-	-	-	-	-	-	-	-	6	3	0	2
Chachere, Andre	-	PS	PS	PS	PS	-	-	-	-	-	-	-	-	-	-	-	0	0	0	0
Clay, Charles	P	P	TE	P	TE	Р	TE	TE	-	-	-	-	-	-	-	-	8	4	0	0
Cole, Mason	Р	Р	Р	Р	P	P	P	P	-	-	-	-	-	-	-	-	8	0	0	0
Cropper, Pharoh	IA	WR	- P		P -	WR	P -	Р	-	-	-	-	-	-	-	-	2	1	0	
Crabtree, Michael Daniels, Darrell	IA	PS	P	-	- P	- P	- P	- P	-	-		-	-		-		5	0	0	1
Davis, Jalen	PS	PS	PS	PS	PS	PS	PS	PS	-	-	-	-	-	-	-	-	0	o	0	0
Davis, Justin	PS	PS	PS	PS	-	PS	PS	PS	-	-	-	-	-	-	-	-	0	0	0	0
Dixon, Johnnie	PS	PS	PS	PS	PS/IR	PS/IR	PS/IR	PS/IR	-	-	-	-	-	-	-	-	0	0	0	0
Dogbe, Michael	IA D	IA	IA D	IA DB	P	P	IA D	IA DB	-	-	-	-	-	-	-	-	2	0	0	6 0
Edmonds, Chase Fitts, Kylie	P PS	P PS	P PS	RB PS	P PS	P PS	P PS	RB PS	-	-		-	-				8 0	2 0	0 0	0
Fitzgerald, Larry	WR	WR	WR	WR	WR	WR	WR	WR	-	-	-	-	-	-	-	-	8	8	0	0
Foster, D.J.	Р	Р	Р	Р	Р	Р	IAJ	IAJ	-	-	-	-	-	-	-	-	6	0	Ō	2
Gaillard, Lamont	IAJ	IAJ	IAJ	IAJ	DNP	IA	IA	IA	-	-	-	-	-	-	-	-	0	0	1	7
Garcia, Max	PUP	PUP	PUP	PUP	PUP	PUP	PUP	PUP	-	-	-	-	-	-	-	-	0	0	0	0
Gardeck, Dennis	P	P	P	P	IAJ	IAJ	P	P	-	-	-	-	-	-	-	-	6	0	0	2
Gilbert, Marcus	<i>IAJ</i> P	<i>IR</i> P	<i>IR</i> P	<i>IR</i> P	<i>IR</i> P	<i>IR</i> P	<i>IR</i> P	IR P	-	-		-	-	-	-	-	0 8	0	0 0	1 0
Gonzalez, Zane Gunter, Rodney	DE	DE	DE	DE	DE	DE	DE	DE									- 8	- 8	0	0
Hicks, Jordan	ILB	ILB	ILB	ILB	ILB	ILB	ILB	ILB	-	-	-	-	-	-	-	-	8	8	Ō	0
Humphries, D.J.	LT	LT	LT	LT	LT	LT	LT	LT	-	-	-	-	-	-	-	-	8	8	0	0
Hundley, Brett	DNP	DNP	DNP	DNP	DNP	DNP	DNP	Р	-	-	-	-	-	-	-	-	1	0	7	0
Isabella, Andy	P	IA .	P	P	P	P	WR	P	-	-	-	-	-	-	-	-	7	1	0	1
Johnson, David	RB WR	RB P	RB P	RB P	RB WR	RB WR	RB P	IAJ IA	-	-	-	-	-	-	-	-	7 7	7 3	0 0	1
Johnson, KeeSean Jones, Chandler	SAM	SAM	SAM	SAM	SAM	SAM	SAM	SAM	-	-		-	-		-		8	8	0	1 0
Jones, Chris	Р	P	DB	Р	Р	PS	PS	PS	-	-	-	-	-	-	-	-	5	1	0	0
Jones, Sam	PS	PS	PS	PS	PS	PS	PS	PS	-	-	-	-	-	-	-	-	0	0	0	0
Kerr, Zach	-	-	-	-	Р	Р	Р	Р	-	-	-	-	-	-	-	-	4	0	0	0
Kirk, Christian	WR P	WR P	WR P	WR	<i>IAJ</i> P	<i>IAJ</i> P	IAJ	WR P	-	-	-	-	-	-	-	-	5 7	5 0	0	3
Lee, Andy Marsh Sr., Cassius	P P	P P	P	<i>IAJ</i> P	P P	P	P D	P	-	-		-	-		-	-	8	0	0	1 0
McDonald, Clinton	P	P	P	P	P	P	P	P	-	-		-	-		-		8	0	0	0
Miles, Josh	P	IA	IA	IA	P	P	P	P	-	-	-	-	-	-	-	-	5	0	0	3
Mills, Jordan	-	Р	RT	RT	IR	IR	IR	IR	-	-	-	-	-	-	-	-	3	2	0	0
Morris, Alfred	-	-	-	-	-	-	-	IA	-	-	-	-	-	-	-	-	0	0	0	1
Murphy Jr., Byron	CB	СВ	СВ	CB P	СВ	СВ	СВ	СВ	-	-	-	-	-	-	-	-	8	8	0	0
Murray, Justin Murray, Kyler	RT QB	RT QB	Р QB	QB	RT QB	RT QB	RT QB	RT QB									8	6 8	0	0
Peters, Corey	NT	NT	NT	NT	NT	NT	NT	NT	-	-		-	_		-		8	8	0	0
Peterson, Kevin	Р	Р	Р	Р	Р	DB	Р	Р	-	-	-	-	-	-	-	-	8	1	0	0
Peterson, Patrick	SUS	SUS	SUS	SUS	SUS	SUS	СВ	СВ	-	-	-	-	-	-	-	-	2	2	0	0
Pugh, Justin	LG	LG	LG	LG	LG	LG	LG	LG	-	-	-	-	-	-	-	-	8	8	0	0
Reddick, Haason	P P	ILB P	ILB P	ILB P	ILB P	ILB P	P P	P P	-	-	-	-	-	-	-	-	8 8	5 0	0	0
Reed, Brooks Richardson, A.J.	-	-	-	-	PS	PS	PS	PS	-	-		-	-		-		0	0	0	0
Robertson, Pete	PS	PS	PS	PS	PS	PS	PS	PS	-	-	-	-	-	-	-	-	0	o	0	0
Shaw, Josh	IR	IR	IR	IR	IR	IR	IR	IR	-	-	-	-	-	-	-	-	0	0	0	0
Sherfield, Trent	Р	Р	Р	Р	Р	WR	Р	Р	-	-	-	-	-	-	-	-	8	1	0	0
Shipley, A.Q.	C	С	C	C	С	С	С	С	-	-	-	-	-	-	-	-	8	8	0	0
Sloter, Kyle	PS WILL	PS WILL	PS WILL	PS WILL	PS WILL	PS	PS WILL	PS	-	-	-	-	-	-	-	-	0	0	0	0
Suggs, Terrell Swearinger Sr., D.J.	SS	SS	SS	SS	WILL -	WILL	WILL -	WILL		-		-	-				8 4	8 4	0 0	0
Sweet, William	IR	IR	IR	IR	IR	IR	IR	IR	-			-	-	-	-	-	0	0	0	0
Sweezy, J.R.	RG	RG	RG	RG	RG	RG	RG	RG	-	-	-	-	-	-	-	-	8	8	Ō	0
Taumoepenu, Pita	IR	-	-	-	-	-	-	-	-	-	-	-	-	-	-	-	0	0	0	0
Thompson, Deionte	Р	DB	Р	Р	P	SS	Р	Р	-	-	-	-	-	-	-	-	8	2	0	0
Thompson, Jalen	P //	P	IA IA	P	FS	P (4	FS	SS	-	-	-	-	-	-	-	-	7	3	0	1
Toth, Brett	<i>IA</i> P	<i>IA</i> P	IA IAJ	<i>IA</i> P	IA IAJ	IA IAJ	NFIN IAJ	<i>NFIN</i> P	-	-	-	-	-	-	-	-	0 4	0 0	0 0	6 4
Turner, Ezekiel Vujnovich, Jeremy	P -	IA	iAJ	P -	IAJ -	iAJ	IAJ -	P -	-	-	-	-	-	-	-	-	0	0	0	1
Walker, Joe	ILB	P	P	- P	- P	- P	ILB	ILB	-	-	-	-	-	-	-	-	8	3	0	0
Washington, Charles	P	P	P	IAJ	IAJ	IAJ	P	P	-	-	-	-	-	-	-	-	5	0	Ō	3
Williams, Brandon	IR	IR	IR	IR	IR	IR	IR	IR	-	-	-	-	-	-	-	-	0	0	0	0
Williams, Maxx	Р	Р	P	TE	TE	P	TE	TE	-	-	-	-	-	-	-	-	8	4	0	0
Williams, Trevor	-	-	-	-	-	P	P	-	-	-	-	-	-	-	-	-	2	0	0	0
Wilson, Caleb Wilson, Ramik	PS -	PS -	PS -	PS -	PS -	<i>PS</i> P	PS IA	PS -	-	-	-	-	-	-	-	-	1	0	0 0	0 1
Wilson, Ramik Winslow, Ryan				- P	- P	<u> </u>	- IA							-			2	0	0	0
LEGEND:					•															

LEGEND:

Position=Started, P=Played, IA=On Inactive List, IAJ=Inactive/Injured, DNP=Did Not Play, PS=Practice Squad, IR=Injured Reserve, SUS=Reserve/Suspension, PUP=Reserved/Physically Unable to Perform, PS/IR=Practice Squad/Injured Reserve, NFIN=Non-Football Injury, -=With Other Team/Not on Roster

CARDINALS STARTERS AND INACTIVES



					OFFENSE					
DATE	OPPONENT	WR	LT	LG	С	RG	RT	TE	QB	RB
9/8	Detroit	L. Fitzgerald/ K. Johnson/ C. Kirk/ D. Byrd	D. Humphries	J. Pugh	A. Shipley	J. Sweezy	J. Murray		K. Murray	D. Johnson
9/15	at Baltimore	L. Fitzgerald/ M. Crabtree/ C. Kirk/ D. Byrd	D. Humphries	J. Pugh	A. Shipley	J. Sweezy	J. Murray		K. Murray	D. Johnson
9/22	Carolina	L. Fitzgerald/ C. Kirk/ D. Byrd	D. Humphries	J. Pugh	A. Shipley	J. Sweezy	J. Mills	C. Clay	K. Murray	D. Johnson
9/29	Seattle	L. Fitzgerald/ C. Kirk	D. Humphries	J. Pugh	A. Shipley	J. Sweezy	J. Mills	M. Williams	K. Murray	D. Johnson/ C. Edmonds
10/6	at Cincinnati	L. Fitzgerald/ K. Johnson	D. Humphries	J. Pugh	A. Shipley	J. Sweezy	J. Murray	M. Williams/ C. Clay	K. Murray	D. Johnson
10/13	Atlanta	L. Fitzgerald/ T. Sherfield/ P. Cooper/ K. Johnson	D. Humphries	J. Pugh	A. Shipley	J. Sweezy	J. Murray		K. Murray	D. Johnson
10/20	at N.Y. Giants	L. Fitzgerald/ A. Isabella	D. Humphries	J. Pugh	A. Shipley	J. Sweezy	J. Murray	C. Clay/ M. Williams	K. Murray	D. Johnson
10/27	at New Orleans	L. Fitzgerald/ C. Kirk	D. Humphries	J. Pugh	A. Shipley	J. Sweezy	J. Murray	C. Clay/ M. Williams	K. Murray	C. Edmonds
10/31	San Francisco									
11/10	at Tampa Bay									
11/17	at San Francisco									
12/1	L.A. Rams									
12/8	Pittsburgh									
12/15	Cleveland									
12/22	at Seattle									
12/29	at L.A. Rams									

					DEFENSE					
DATE	OPPONENT	DE	NT	SAM	ILB	WILL	СВ	SS	FS	DB
9/8	Detroit	R. Gunter/ Z. Allen	C. Peters	C. Jones	J. Walker/ J. Hicks	T. Suggs	B. Murphy Jr./ T. Brock Sr.	D. Swearinger Sr.	B. Baker	
9/15	at Baltimore	R. Gunter	C. Peters	C. Jones	H. Reddick/ J. Hicks	T. Suggs	B. Murphy Jr./ T. Brock Sr.	D. Swearinger Sr.	B. Baker	D. Thompson
9/22	Carolina	R. Gunter	C. Peters	C. Jones	H. Reddick/ J. Hicks	T. Suggs	B. Murphy Jr./ T. Brock Sr.	D. Swearinger Sr.	B. Baker	C. Jones
9/29	Seattle	J. Bullard/ R. Gunter	C. Peters	C. Jones	H. Reddick/ J. Hicks	T. Suggs	B. Murphy Jr./ T. Brock Sr.	D. Swearinger Sr.	B. Baker	-
10/6	at Cincinnati	J. Bullard/ R. Gunter	C. Peters	C. Jones	H. Reddick/ J. Hicks	T. Suggs	B. Murphy Jr./ T. Brock Sr.	J. Thompson	B. Baker	
10/13	Atlanta	R. Gunter	C. Peters	C. Jones	H. Reddick/ J. Hicks	T. Suggs	B. Murphy Jr./ T. Brock Sr.	D. Thompson	B. Baker	K. Peterson
10/20	at N.Y. Giants	J. Bullard/ R. Gunter	C. Peters	C. Jones	J. Hicks/ J. Walker	T. Suggs	P. Peterson/ B. Murphy Jr.	B. Baker	J. Thompson	
10/27	at New Orleans	J. Bullard/ R. Gunter	C. Peters	C. Jones	J. Hicks/ J. Walker	T. Suggs	P. Peterson/ B. Murphy Jr.	J. Thompson	B. Baker	
10/31	San Francisco									
11/10	at Tampa Bay	-								
11/17	at San Francisco									
12/1	L.A. Rams									
12/8	Pittsburgh									
12/15	Cleveland	-								
12/22	at Seattle									
12/29	at L.A. Rams	-								

2019 REGULAR SEASON INACTIVES

09/08	Detroit							
	Detroit	DL Miles Brown	WR Michael Crabtree	TE Darrell Daniels	DL Michael Dogbe	OL Lamont Gaillard	OL Marcus Gilbert	OL Brett Toth
09/15	at Baltimore	DL Jonathan Bullard	DL Michael Dogbe	OL Lamont Gaillard	WR Andy Isabella	OL Josh Miles	OL Brett Toth	OL Jeremy Vujnovich
09/22	Carolina	DL Jonathan Bullard	DL Michael Dogbe	OL Lamont Gaillard	OL Josh Miles	S Jalen Thompson	OL Brett Toth	LB Ezekiel Turner
09/29	Seattle	WR Damiere Byrd	DL Michael Dogbe	OL Lamont Gaillard	P Andy Lee	OL Josh Miles	OL Brett Toth	S Charles Washington
10/06	at Cincinnati	DL Zach Allen	WR Damiere Byrd	LB Dennis Gardeck	WR Christian Kirk	OL Brett Toth	LB Ezekiel Turner	S Charles Washington
10/13	Atlanta	DL Zach Allen	OL Lamont Gaillard	LB Dennis Gardeck	WR Christian Kirk	OL Brett Toth	LB Ezekiel Turner	S Charles Washington
10/20	at N.Y. Giants	DL Zach Allen	DL Michael Dogbe	RB D.J. Foster	OL Lamont Gaillard	WR Christian Kirk	LB Ezekiel Turner	LB Ramik Wilson
10/27	at New Orleans	DL Zach Allen	DL Michael Dogbe	RB D.J. Foster	OL Lamont Gaillard	RB David Johnson	WR KeeSean Johnson	RB Alfred Morris
10/31	San Francisco			-				
11/10	at Tampa Bay			-				
11/17	at San Francisco							
12/01 I	L.A. Rams			-				
12/08 I	Pittsburgh							
12/15	Cleveland							
12/22	at Seattle							
12/29	at L.A. Rams							



CARDINALS ROSTER BY POSITION

				•	ARTERBAC			
NO. NAME	POS.	HT.	WT.	AGE	EXP.	COLLEGE	HOMETOWN	HOW ACQ.
1 Kyler Murray 7 Brett Hundley	QB QB	5-10 6-3	207 226	22 26	R 5	Oklahoma UCLA	Allen, TX	D1-19
7 Brett Hundley	QБ	0.3	220		INING BA		Chandler, AZ	UFA-19 (Sea)
NO. NAME	DOC		MAT			COLLEGE	HOMETOWN	HOW ACQ.
## Kenyan Drake	POS. RB	HT. 6-1	WT. 211	AGE 25	EXP. 4	Alabama	Marietta, GA	TR-19 (Mia)
22 Zach Zenner	RB	5-11	224	28	5	South Dakota State	Eagan, Minn.	FA-19
29 Chase Edmonds	RB	5-9	205	23	2	Fordham	Harrisburg, PA	D4-18
31 David Johnson	RB	6-1	224	27	5	Northern Iowa	Clinton, IA	D3-15
36 Alfred Morris	RB	5-10	222	30	8	Florida Atlantic	Pensacola, FL	FA-19
				WID	E RECEIVI			
NO. NAME	POS.	HT.	WT.	AGE	EXP.	COLLEGE	HOMETOWN	HOW ACQ.
11 Larry Fitzgerald	WR WR	6-3 5-11	218 208	36 24	16 4	Pittsburgh	Minneapolis, MN	D1-04 FA-19
12 Pharoh Cooper13 Christian Kirk	WR	5-11	200	22	2	South Carolina Texas A&M	Havelock, NC Scottsdale, AZ	D2-18
14 Damiere Byrd	WR	5-9	180	26	4	South Carolina	Sicklerville, NJ	UFA-19 (Car)
16 Trent Sherfield	WR	6-1	219	23	2	Vanderbilt	Danville, IL	FA-18
19 KeeSean Johnson	WR	6-1	201	23	R	Fresno State	East Palo Alto, CA	D6a-19
89 Andy Isabella	WR	5-9	188	22	R	Massachusetts	Mayfield, OH	D2b-19
				TI	GHT END	S (3)		
NO. NAME	POS.	HT.	WT.	AGE	EXP.	COLLEGE	HOMETOWN	HOW ACQ.
81 Darrell Daniels	TE TE	6-3 6-3	256 246	24 30	3 9	Washington	Pittsburg, CA	WV-18 (Sea)
85 Charles Clay 87 Maxx Williams	TE	6-4	252	25	5	Tulsa Minnesota	Little Rock, AR Waconia, MN	FA-19 UFA-19 (Bal)
O7 IVIAAA VVIIIIAITIS		•			ENSIVE LI		vvacoma, iviiv	OTA 13 (Bal)
NO. NAME	DOC	UT.	VACT			COLLEGE	HOMETOWN	HOW ACQ.
52 Mason Cole	POS. OL	HT. 6-5	WT. 307	AGE 23	EXP. 2	Michigan	Tarpon Springs, FL	D3-18
53 A.Q. Shipley	OL	6-1	307	33	8	Penn State	Moon Township, PA	FA-15
64 J.R. Sweezy	OL	6-5	310	30	8	North Carolina State	Mooresville, NC	UFA-19 (Sea)
65 Lamont Gaillard	OL	6-3	305	23	R	Georgia	Fayetteville, NC	D6b-19
66 Josh Miles	OL OL	6-5 6-5	325 311	23 29	R 7	Morgan State	Baltimore, MD	D7a-19
67 Justin Pugh 71 Justin Murray	OL	6-5	315	29	2	Syracuse Cincinnati	Holland, PA Cincinnati, OH	UFA-18 (NYG) WV-19 (Oak)
74 D.J. Humphries	OL	6-5	307	25	5	Florida	Charlotte, NC	D1-15
·				LIN	NEBACKER	RS (9)	•	
NO. NAME	POS.	HT.	WT.	AGE	EXP.	COLLEGE	HOMETOWN	HOW ACQ.
42 Dennis Gardeck	LB	6-0	232	25	2	Sioux Falls	Lake in the Hills, IL	FA-18
43 Haason Reddick	LB	6-1	235	25	3	Temple	Camden, NJ	D1-17
47 Ezekiel Turner	LB	6-2	214	23	2	Washington	Pasadena, MD	FA-18
50 Brooks Reed 54 Cassius Marsh Sr.	LB LB	6-3 6-4	254 254	32 27	9 6	Arizona UCLA	Tucson, AZ	FA-19 FA-19
54 Cassius Marsh Sr.55 Chandler Jones	LB	6-5	255	29	8	Syracuse	Simi Valley, CA Endicott, NY	TR-16 (NE)
56 Terrell Suggs	LB	6-3	265	37	17	Arizona State	Chandler, AZ	UFA-19 (Bal)
58 Jordan Hicks	LB	6-1	236	27	5	Texas	Cincinnati, OH	UFA-19 (Phí)
59 Joe Walker	LB	6-2	236	26	4	Oregon	Palos Verdes, CA	FA-18
				DEFE	NSIVE BA	CKS (9)		
NO. NAME	POS.	HT.	WT.	AGE	EXP.	COLLEGE	HOMETOWN	HOW ACQ.
20 Tramaine Brock Sr.	CB	6-0	188	31	10	Belhaven College	Long Beach, MS	UFA-19 (Den)
21 Patrick Peterson	CB CB	6-1 5-11	203 185	29 25	9 3	LSU Oklahoma State	Pompano Beach, FL	D1-11 WV-19 (LAR)
27 Kevin Peterson28 Charles Washington	S	5-10	192	26	3	Fresno State	Wagoner, OK Inglewood, CA	WV-19 (LAK) WV-19 (Det)
32 Budda Baker	S	5-10	195	23	3	Washington	Bellevue, WA	D2-17
33 Byron Murphy Jr.	CB	5-11	190	21	R	Washington	Scottsdale, AZ	D2a-19
34 Jalen Thompson	S	6-0	190	21	R	Washington State	Downey, CA	SD5-19
35 Deionte Thompson	S S	6-1 5-10	195 207	22 29	R 7	Alabama Southern Methodist	Orange, TX	D5-19 FA-19
38 Chris Banjo	3	3-10	207				Sugar Land, TX	FA-19
NO NAME	200				ENSIVE LI		HOMETOWN	11014/400
NO. NAME 90 Jonathan Bullard	POS. DL	HT. 6-3	WT. 296	AGE 26	EXP. 4	COLLEGE Florida	HOMETOWN Shelby, NC	HOW ACQ. WV-19 (Chi)
91 Michael Dogbe	DL	6-3	280	23	R	Temple	Morris Plains, NJ	D7b-19
92 Zach Kerr	DL	6-2	334	29	6	Delaware	Virginia Beach, VA	FA-19
93 Clinton McDonald	DL	6-2	297	32	10	Memphis	Jacksonville, AR	FA-19
95 Rodney Gunter	DL	6-5	305	27	5	Delaware State	Lake Hamilton, FL	D4-15
97 Zach Allen	DE DL	6-4 6-3	281 335	22 31	R 10	Boston College	New Canaan, CT	D3-19
98 Corey Peters	DL	0-3	333			Kentucky	Louisville, KY	UFA-15 (Atl)
NO NASE					PECIALIST		HOMETOWN	
NO. NAME	POS. P	HT. 6-1	WT. 185	AGE 37	EXP.	COLLEGE	HOMETOWN Westminster SC	HOW ACQ.
4 Andy Lee 5 Zane Gonzalez	K	6-0	202	37 24	16 3	Pittsburgh Arizona State	Westminster, SC Deer Park, TX	FA-17 FA-18
46 Aaron Brewer	LS	6-5	232	29	8	San Diego State	Fullerton, CA	FA-16
						-	•	

CARDINALS HOW THEY WERE BUILT



DRAFTEES (20)	FREE AGENTS (26)	TRADES (2)	WAIVERS (5)
WR Larry Fitzgerald (1)			
CB Patrick Peterson (1)			
OL D.J. Humphries (1) RB David Johnson (3) DL Rodney Gunter (4)	DL Corey Peters (UFA-15 Atl) OL A.Q. Shipley (FA-15)		
	LS Aaron Brewer (FA-16)	LB Chandler Jones (TR-16 NE)	
LB Haason Reddick (1) S Budda Baker (2)	P Andy Lee (FA-17)		
WR Christian Kirk (2) OL Mason Cole (3) RB Chase Edmonds (4)	LB Dennis Gardeck (FA-18) K Zane Gonzalez (FA-18) OL Justin Pugh (UFA-18 NYG) WR Trent Sherfield (FA-18) LB Ezekiel Turner (FA-18) LB Joe Walker (FA-18)		TE Darrell Daniels (WV-18 Sea)
QB Kyler Murray (1) WR Andy Isabella (2) CB Byron Murphy Jr. (2) DE Zach Allen (3) S Deionte Thompson (5) OL Lamont Gaillard (6) WR KeeSean Johnson (6) DL Michael Dogbe (7) OL Josh Miles (7) S Jalen Thompson (SD 5)	CB Tramaine Brock Sr. (UFA-19) Den) WR Damiere Byrd (UFA-19 Car) TE Charles Clay (FA-19) WR Pharoh Cooper (FA-19) LB Jordan Hicks (UFA-19 Phi) QB Brett Hundley (UFA-19 Sea) DL Zach Kerr (FA-19) LB Cassius Marsh Sr. (FA-19) DL Clinton McDonald (FA-19) RB Alfred Morris (FA-19) LB Brooks Reed (FA-19) LB Terrell Suggs (UFA-19 Bal) OL J.R. Sweezy (UFA-19 Sea) TE Maxx Williams (UFA-19 Bal)	RB Kenyan Drake (TR-19 Mia)	DL Jonathan Bullard (WV-19 Chi) OL Justin Murray (WV-19 Oak) CB Kevin Peterson (WV-19 LAR) S Charles Washington (WV-19 Det)
	WR Larry Fitzgerald (1) CB Patrick Peterson (1) OL D.J. Humphries (1) RB David Johnson (3) DL Rodney Gunter (4) LB Haason Reddick (1) S Budda Baker (2) WR Christian Kirk (2) OL Mason Cole (3) RB Chase Edmonds (4) QB Kyler Murray (1) WR Andy Isabella (2) CB Byron Murphy Jr. (2) DE Zach Allen (3) S Deionte Thompson (5) OL Lamont Gaillard (6) WR KeeSean Johnson (6) DL Michael Dogbe (7) OL Josh Miles (7)	WR Larry Fitzgerald (1) CB Patrick Peterson (1) OL D.J. Humphries (1) RB David Johnson (3) DL Rodney Gunter (4) LS Aaron Brewer (FA-16) LB Haason Reddick (1) S Budda Baker (2) WR Christian Kirk (2) UR Christian Kirk (2) UR Chase Edmonds (4) RB Chase Edmonds (4) QB Kyler Murray (1) WR Andy Isabella (2) CB Tramaine Brock Sr. (UFA-19 DE Zach Allen (3) S Deionte Thompson (5) OL Lamont Gaillard (6) WR KeeSean Johnson (6) DL Michael Dogbe (7) OL Josh Miles (7) S Jalen Thompson (SD 5) LB Cassius Marsh Sr. (FA-19) UR Andy Isages (UFA-19) RB Cassius Marsh Sr. (FA-19) LB Brooks Reed (FA-19) LB Brooks Reed (FA-19) LB Terrell Suggs (UFA-19 Sea) OL J.R. Sweezy (UFA-19 Sea)	WR Larry Fitzgerald (1) CB Patrick Peterson (1) OL D.J. Humphries (1) RB David Johnson (3) OL A.Q. Shipley (FA-15) DL Rodney Gunter (4) LS Aaron Brewer (FA-16) LB Chandler Jones (TR-16 NE) LB Haason Reddick (1) S Budda Baker (2) WR Christian Kirk (2) UMR Christian Kirk (2) UMR Christian Kirk (2) ULB Dennis Gardeck (FA-18) CD L Justin Pugh (UFA-18 NYG) WR Trent Sherfield (FA-18) LB Ezekiel Turner (FA-18) LB Joe Walker (FA-18) CB Walker (FA-18) CB Byron Murray (1) WR Andy Isabella (2) CB Tramaine Brock Sr. (UFA-19 DE Zach Allen (3) WR Damiere Byrd (UFA-19 Car) S Deionte Thompson (5) TE Charles Clay (FA-19) UL Lamont Gaillard (6) WR Pharoh Cooper (FA-19) WR KeeSean Johnson (6) LB Jordan Hicks (UFA-19 Sea) OL Josh Miles (7) D L Zach Kerr (FA-19) EB Cassius Marsh Sr. (FA-19) DL Clinton McDonald (FA-19) RB Alfred Morris (FA-19) LB Terrell Suggs (UFA-19 Bal) OL J.R. Sweery (UFA-19 Bal) OL J.R. Sweery (UFA-19 Bal)



CARDINALS DEPTH CHART

(As of October 28, 2019)

Prepared by Team's Media Relations Department

OFFENSE

			OFFE	:NSE		
WR	11 Larry Fitzgerald	89 Andy Isabella				
LT	74 D.J. Humphries	66 Josh Miles				
LG	67 Justin Pugh	52 Mason Cole				
С	53 A.Q. Shipley	52 Mason Cole				
RG	64 J.R. Sweezy	65 Lamont Gaillard				
RT	71 Justin Murray	66 Josh Miles				
TE	85 Charles Clay	87 Maxx Williams	81 Darre	ll Daniels		
WR	13 Christian Kirk	19 KeeSean Johnson				
WR	14 Damiere Byrd	16 Trent Sherfield	12 Pharo	h Cooper		
QB	1 Kyler Murray	7 Brett Hundley				
RB	31 David Johnson	29 Chase Edmonds	22 Zach Z	Zenner	36 Alfred Morris	## Kenyan Drake
			DEFE	ENSE		
DE	97 Zach Allen	90 Jonathan Bullard	91 Micha			
NT	98 Corey Peters	92 Zach Kerr				
DE	95 Rodney Gunter	93 Clinton McDonald				
SAM	55 Chandler Jones	50 Brooks Reed				
ILB	43 Haason Reddick	59 Joe Walker				
ILB	58 Jordan Hicks	42 Dennis Gardeck	47 Ezekie	el Turner		
WILL	56 Terrell Suggs	54 Cassius Marsh Sr.				
СВ	33 Byron Murphy Jr.	27 Kevin Peterson				
СВ	21 Patrick Peterson	20 Tramaine Brock Sr.				
SS	35 Deionte Thompson	38 Chris Banjo				
FS	32 Budda Baker	34 Jalen Thompson	28 Charle	es Washington		
			SPECIA	ALISTS		
К	5 Zane Gonzalez					
P	4 Andy Lee					
LS	46 Aaron Brewer					
Н	4 Andy Lee					
KR	12 Pharoh Cooper	89 Andy Isabella				
PR	12 Pharoh Cooper	13 Christian Kirk				
		p	PRONUNCIA	TION GUIDE		
Dami	ere Byrd	d			ard	GILL-yar
	•					CASH-is
				Haason Redo	dick	ha-SAH

NOTE: Rookies are underlined

Michael Dogbe DOG-bee

CARDINALS NUMERICAL ROSTER



NO.	NAME	POS.	HT.	WT.	AGE	EXP.	COLLEGE	HOW ACQ.	GP	GS	DNP	IA
##	Drake, Kenyan	RB	6-1	211	25	4	Alabama	TR-19 (Mia)	0	0	0	0
1	Murray, Kyler	QB	5-10	207	22	R	Oklahoma	D1-19	8	8	0	0
4	Lee, Andy	Р	6-1	185	37	16	Pittsburgh	FA-17	7	0	0	1
5	Gonzalez, Zane	K	6-0	202	24	3	Arizona State	FA-18	8	0	0	0
7	Hundley, Brett	QB	6-3	226	26	5	UCLA	UFA-19 (Sea)	1	0	7	0
11	Fitzgerald, Larry	WR	6-3	218	36	16	Pittsburgh	D1-04	8	8	0	0
12	Cooper, Pharoh	WR	5-11	208	24	4	South Carolina	FA-19	4	1	0	0
13	Kirk, Christian	WR	5-11	200	22	2	Texas A&M	D2-18	5	5	0	3
14	Byrd, Damiere	WR	5-9	180	26	4	South Carolina	UFA-19 (Car)	6	3	0	2
16	Sherfield, Trent	WR	6-1	219	23	2	Vanderbilt	FA-18	8	1	0	0
19	Johnson, KeeSean	WR	6-1	201	23	R	Fresno State	D6a-19	7	3	0	1
20	Brock Sr., Tramaine	СВ	6-0	188	31	10	Belhaven College	UFA-19 (Den)	8	6	0	0
21	Peterson, Patrick	СВ	6-1	203	29	9	LSU	D1-11	2	2	0	0
22	Zenner, Zach	RB	5-11	224	28	5	South Dakota State	FA-19	0	0	0	0
27	Peterson, Kevin	СВ	5-11	185	25	3	Oklahoma State	WV-19 (LAR)	8	1	0	0
28	Washington, Charles	S	5-10	192	26	3	Fresno State	WV-19 (Det)	5	0	0	3
29	Edmonds, Chase	RB	5-9	205	23	2	Fordham	D4-18	8	2	0	0
	•	RB	6-1	224		5			7	7	0	1
31	Johnson, David	S	5-10		27	3	Northern Iowa	D3-15	8	8	0	0
32	Baker, Budda	CB		195	23		Washington	D2-17				
33	Murphy Jr., Byron		5-11	190	21	R	Washington	D2a-19	8	8	0	0
34	Thompson, Jalen	S	6-0	190	21	R	Washington State	SD5-19	7	3		1
35	Thompson, Deionte	S	6-1	195	22	R	Alabama	D5-19	8	2	0	0
36	Morris, Alfred	RB	5-10	222	30	8	Florida Atlantic	FA-19	0	0	0	1
38	Banjo, Chris	S	5-10	207	29	7	Southern Methodist	FA-19	5	0	0	0
42	Gardeck, Dennis	LB	6-0	232	25	2	Sioux Falls	FA-18	6	0	0	2
43	Reddick, Haason	LB	6-1	235	25	3	Temple	D1-17	8	5	0	0
46	Brewer, Aaron	LS	6-5	232	29	8	San Diego State	FA-16	8	0	0	0
47	Turner, Ezekiel	LB	6-2	214	23	2	Washington	FA-18	4	0	0	4
50	Reed, Brooks	LB	6-3	254	32	9	Arizona	FA-19	8	0	0	0
52	Cole, Mason	OL	6-5	307	23	2	Michigan	D3-18	8	0	0	0
53	Shipley, A.Q.	OL	6-1	307	33	8	Penn State	FA-15	8	8	0	0
54	Marsh Sr., Cassius	LB	6-4	254	27	6	UCLA	FA-19	8	0	0	0
55	Jones, Chandler	LB	6-5	255	29	8	Syracuse	TR-16 (NE)	8	8	0	0
56	Suggs, Terrell	LB	6-3	265	37	17	Arizona State	UFA-19 (Bal)	8	8	0	0
58	Hicks, Jordan	LB	6-1	236	27	5	Texas	UFA-19 (Phi)	8	8	0	0
59	Walker, Joe	LB	6-2	236	26	4	Oregon	FA-18	8	3	0	0
64	Sweezy, J.R.	OL	6-5	310	30	8	North Carolina State	UFA-19 (Sea)	8	8	0	0
65	Gaillard, Lamont	OL	6-3	305	23	R	Georgia	D6b-19	0	0	1	7
66	Miles, Josh	OL	6-5	325	23	R	Morgan State	D7a-19	5	0	0	3
67	Pugh, Justin	OL	6-5	311	29	7	Syracuse	UFA-18 (NYG)	8	8	0	0
71	Murray, Justin	OL	6-5	315	26	2	Cincinnati	WV-19 (Oak)	8	6	0	0
74	Humphries, D.J.	OL	6-5	307	25	5	Florida	D1-15	8	8	0	0
81	Daniels, Darrell	TE	6-3	256	24	3	Washington	WV-18 (Sea)	5	0	0	1
85	Clay, Charles	TE	6-3	246	30	9	Tulsa	FA-19	8	4	0	0
87	Williams, Maxx	TE	6-4	252	25	5	Minnesota	UFA-19 (Bal)	8	4	0	0
89	Isabella, Andy	WR	5-9	188	22	R	Massachusetts	D2b-19	7	1	0	1
90	Bullard, Jonathan	DL	6-3	296	26	4	Florida	WV-19 (Chi)	6	4	0	2
91	Dogbe, Michael	DL	6-3	280	23	R	Temple	D7b-19	2	0	0	6
92	Kerr, Zach	DL	6-2	334	25 29	6	Delaware	FA-19	4	0	0	0
93	McDonald, Clinton	DL	6-2	297	32	10			8	0	0	0
		DL	6-5	305			Memphis Delaware State	FA-19	8	8	0	0
95	Gunter, Rodney				27	5 B	Delaware State	D4-15				
97	Allen, Zach	DE	6-4	281	22	R 10	Boston College	D3-19	4	1	0	4
98	Peters, Corey HING STAFF	DL	6-3	335	31	10	Kentucky	UFA-15 (Atl)	8	8	0	0

COACHING STAFF

HEAD COACH: Kliff Kingsbury

ASSISTANTS: Jeff Rodgers (Asst. Head Coach/Special Teams Coordinator), Vance Joseph (Defensive Coordinator), Tom Clements (Pass Game Coordinator/QBs), Chris Achuff (Defensive Line), Peter Badovinac (Asst. Wide Receivers), Charlie Bullen (Asst. Linebackers), Bill Davis (Linebackers), Rob Grosso (Defensive Quality Control), Steve Heiden (Tight Ends), Sean Kugler (Offensive Line), Randall McCray (Asst. Special Teams), Rusty McKinney (Defensive Asst.), Buddy Morris (Strength & Conditioning), Brian Natkin (Asst. Offensive Line), David Raih (Wide Receivers), Marcus Robertson (Defensive Backs), James Saxon (Running Backs), Don Shumpert (Bill Bidwill Fellowship/RBs), Vernon Stephens (Asst. Strength and Conditioning), Stephens (Asst. Strength and Conditioning), Jerry Sullivan (Offensive Asst.), Cam Turner (Offensive Asst.), Chris Wilson (Defensive Asst.)



64

CARDINALS ALPHABETICAL ROSTER

NO.	NAME	POS.	HT.	WT.	DOB	EXP.	COLLEGE	HOMETOWN	HOW ACQ.
97	Allen, Zach	DE	6-4	281	8/20/1997	R	Boston College	New Canaan, CT	D3-19
32	Baker, Budda	S	5-10	195	1/10/1996	3	Washington	Bellevue, WA	D2-17
38	Banjo, Chris	S	5-10	207	2/26/1990	7	Southern Methodist	Sugar Land, TX	FA-19
46	Brewer, Aaron	LS	6-5	232	7/5/1990	8	San Diego State	Fullerton, CA	FA-16
20	Brock Sr., Tramaine	CB	6-0	188	8/20/1988	10	Belhaven College	Long Beach, MS	UFA-19 (Den)
90	Bullard, Jonathan	DL	6-3	296	10/22/1993	4	Florida	Shelby, NC	WV-19 (Chi)
14	Byrd, Damiere	WR	5-9	180	1/27/1993	4	South Carolina	Sicklerville, NJ	UFA-19 (Car)
85	Clay, Charles	TE	6-3	246	2/13/1989	9	Tulsa	Little Rock, AR	FA-19
52	Cole, Mason	OL	6-5	307	3/28/1996	2	Michigan	Tarpon Springs, FL	D3-18
12	Cooper, Pharoh	WR	5-11	208	3/7/1995	4	South Carolina	Havelock, NC	FA-19
81	Daniels, Darrell	TE	6-3	256	11/22/1994	3	Washington	Pittsburg, CA	WV-18 (Sea)
91	Dogbe, Michael	DL	6-3	280	5/5/1996	R	Temple	Morris Plains, NJ	D7b-19
##	Drake, Kenyan	RB	6-1	211	1/26/1994	4	Alabama	Marietta, GA	TR-19 (Mia)
29	Edmonds, Chase	RB	5-9	205	4/13/1996	2	Fordham	Harrisburg, PA	D4-18
11	Fitzgerald, Larry	WR	6-3	218	8/31/1983	16	Pittsburgh	Minneapolis, MN	D1-04
65	Gaillard, Lamont	OL	6-3	305	2/8/1996	R	Georgia	Fayetteville, NC	D6b-19
42	Gardeck, Dennis	LB	6-0	232	8/9/1994	2	Sioux Falls	Lake in the Hills, IL	FA-18
5	Gonzalez, Zane	K	6-0	202	5/7/1995	3	Arizona State	Deer Park, TX	FA-18
95	Gunter, Rodney	DL	6-5	305	1/19/1992	5	Delaware State	Lake Hamilton, FL	D4-15
58	Hicks, Jordan	LB	6-1	236	6/27/1992	5	Texas	Cincinnati, OH	UFA-19 (Phi)
74	Humphries, D.J.	OL	6-5	307	12/28/1993	5	Florida	Charlotte, NC	D1-15
7	Hundley, Brett	QB	6-3	226	6/15/1993	5	UCLA	Chandler, AZ	UFA-19 (Sea)
89	Isabella, Andy	WR	5-9	188	11/18/1996	R	Massachusetts	Mayfield, OH	D2b-19
31	Johnson, David	RB	6-1	224	12/16/1991	5	Northern Iowa	Clinton, IA	D3-15
19	Johnson, KeeSean	WR	6-1	201	10/9/1996	R	Fresno State	East Palo Alto, CA	D6a-19
55	Jones, Chandler	LB	6-5	255	2/27/1990	8	Syracuse	Endicott, NY	TR-16 (NE)
92	Kerr, Zach	DL	6-2	334	8/29/1990	6	Delaware	Virginia Beach, VA	FA-19
13	Kirk, Christian	WR	5-11	200	11/18/1996	2	Texas A&M	Scottsdale, AZ	D2-18
4	Lee, Andy	Р	6-1	185	8/11/1982	16	Pittsburgh	Westminster, SC	FA-17
54	Marsh Sr., Cassius	LB	6-4	254	7/7/1992	6	UCLA	Simi Valley, CA	FA-19
93	McDonald, Clinton	DL	6-2	297	1/6/1987	10	Memphis	Jacksonville, AR	FA-19
66	Miles, Josh	OL	6-5	325	1/4/1996	R	Morgan State	Baltimore, MD	D7a-19
36	Morris, Alfred	RB	5-10	222	12/12/1988	8	Florida Atlantic	Pensacola, FL	FA-19
33	Murphy Jr., Byron	CB	5-11	190	1/18/1998	R	Washington	Scottsdale, AZ	D2a-19
71	Murray, Justin	OL	6-5	315	4/19/1993	2	Cincinnati	Cincinnati, OH	WV-19 (Oak)
1	Murray, Kyler	QB	5-10	207	8/7/1997	R	Oklahoma	Allen, TX	D1-19
98	Peters, Corey	DL	6-3	335	6/8/1988	10	Kentucky	Louisville, KY	UFA-15 (Atl)
27	Peterson, Kevin	CB	5-11	185	3/22/1994	3	Oklahoma State	Wagoner, OK	WV-19 (LAR)
21	Peterson, Patrick	CB	6-1	203	7/11/1990	9	LSU	Pompano Beach, FL	D1-11
67	Pugh, Justin	OL	6-5	311	8/15/1990	7	Syracuse	Holland, PA	UFA-18 (NYG)
43	Reddick, Haason	LB	6-1	235	9/22/1994	3	Temple	Camden, NJ	D1-17
50	Reed, Brooks	LB	6-3	254	2/28/1987	9	Arizona	Tucson, AZ	FA-19
16	Sherfield, Trent	WR	6-1	219	2/26/1996	2	Vanderbilt	Danville, IL	FA-18
53	Shipley, A.Q.	OL	6-1	307	5/22/1986	8	Penn State	Moon Township, PA	FA-15
56	Suggs, Terrell	LB	6-3	265	10/11/1982	17	Arizona State	Chandler, AZ	UFA-19 (Bal)
64	Sweezy, J.R.	OL	6-5	310	4/8/1989	8	North Carolina State	Mooresville, NC	UFA-19 (Sea)
35	Thompson, Deionte	S	6-1	195	2/11/1997	R	Alabama	Orange, TX	D5-19
34	Thompson, Jalen	S	6-0	190	7/18/1998	R	Washington State	Downey, CA	SD5-19
47	Turner, Ezekiel	LB	6-2	214	6/9/1996	2	Washington	Pasadena, MD	FA-18
59	Walker, Joe	LB	6-2	236	12/11/1992	4	Oregon	Palos Verdes, CA	FA-18
28	Washington, Charles	S	5-10	192	3/10/1993	3	Fresno State		
87	Williams, Maxx	TE	6-4	252	4/12/1994	5	Minnesota	Waconia, MN	UFA-19 (Bal)
22	Zenner, Zach	RB	5-11	224	9/13/1991	5	South Dakota State	Eagan, Minn.	FA-19
	0 1/40								
	ce Squad (10)	DI	<i>c</i> 2	220	0/4/4007			0	54.40
72	Brown, Miles	DL	6-2	320	9/4/1997	R	Wofford	Cheverly, MD	FA-19
30	Davis, Jalen	CB	5-10	185	2/2/1996	2	Utah State	La Mesa, CA	FA-19
39	Davis, Justin	RB	6-1	199	11/11/1995	3	USC	Stockton, CA	FA-19
49 25	Fitts, Kylie	LB	6-4	260	10/11/1994	2	Utah	San Bernardino, CA	FA-19
25	Jones, Chris	CB	6-0	200	8/13/1995	1	Nebraska Arizona Stata	Jacksonville, FL	FA-18
70	Jones, Sam	OL W/P	6-5	290	2/21/1996	2	Arizona State	Highlands Ranch, CO	FA-19
83 45	Richardson, A.J.	WR LB	6-0 6-2	212 243	6/2/1995	R 2	Boise State	Lomita, CA	FA-19
45 2	Robertson, Pete	QB	6-2 6-5	243 218	12/2/1992	3	Texas Tech	Longview, TX	FA-18
2 84	Sloter, Kyle Wilson, Caleb	TE	6-4	240	2/7/1994 7/15/1996	S R	Northern Colorado UCLA	Johns Creek, GA Dallas, TX	FA-19 D7c-19
04	Wilson, Caleb	1.	0-4	240	//15/1990	11	UCLA	Dallas, TA	D7C-19
Reserv	ved/Physically Unable to	Perform	(1)						
73	Garcia, Max	OL	6-4	309	11/9/1991	5	Florida	Norcross, GA	UFA-19 (Den)
,,,	Garcia, Iviax	01	0 1	303	11/3/1331	3	1101100	110101033, 47	OTA 13 (BCII)
Iniure	d Reserve (8)								
23	Alford, Robert	CB	5-10	186	11/1/1988	7	Southeastern Louisiana	Hammond, LA	FA-19
17	Butler, Hakeem	WR	6-5	227	5/16/1996	Ŕ	Iowa State	Baltimore, MD	D4-19
37	Foster, D.J.	RB	6-0	205	11/22/1993	4	Arizona State	Scottsdale, AZ	FA-17
76	Gilbert, Marcus	OL	6-6	330	2/15/1988	9	Florida	Fort Lauderdale, FL	TR-19 (Pit)
79	Mills, Jordan	ŎĹ	6-5	316	12/24/1990	7	Louisiana Tech	Napoleonville, LA	FA-19
27	Shaw, Josh	DB	6-1	197	3/27/1992	5	USC	Palmdale, CA	UFA-19 (TB)
75	Sweet, William	OL	6-6	313	4/29/1997	Ř	North Carolina	Jacksonville, FL	FA-19
26	Williams, Brandon	CB	6-0	200	9/9/1992	4	Texas A&M	Brookshire, TX	D3-16
		-			-,-, - 55 -				
Non-F	ootball Injury (1)								
78	Toth, Brett	OL	6-6	304	9/1/1996	R	Army	Charleston, SC	WV-19 (Phi)
	· · · · · · · · · · · · · · · · · · ·						-	•	· ·
	ce Squad/Injured Reserv		5 4 4	400	011-11-	_		=	
10	Dixon, Johnnie	WR	5-11	198	9/16/1994	R	Ohio State	West Palm Beach, FL	FA-19

щ
\exists
ب
ш
CHE
$\overline{\mathcal{Q}}$
S
Z
4
10
NGS AND
3
_
$\overline{\Box}$
TANDINGS AND SCHEDU
7
STA.
S
F.S
正
R
019 NF
읩
Ö
7

NFC EAST	M	-	Div	Conf	Wk 1	Wk 2	Wk 3	Wk 4	Wk 5	Wk 6	Wk 7	Wk 8	Wk 9	Wk 10	Wk 11	Wk 12	Wk 13	Wk 14	Wk 15	Wk 16	Wk 17
Dallas	4	0	3-0	3-2	NYG	at Was	Mia	at NO	GB	at NYJ	Phi	(BYE)	at NYG	Min	at Det	at NE	Buf	at Chi	LAR	at Phi	Was
Philadelphia	4	0	1-1	2-4	Was	at Atl	Det	at GB	N	at Min	at Dal	at Buf	Chi	(BYE)	NE	Sea	at Mia	NYG	at Was	Dal	at NYG
NY Giants	2 6	0	1-1	2-4	at Dal	Buf	at TB	Was	Min	at NE	AZ	at Det	Dal	at NYJ	(BYE)	at Chi	GB	at Phi	Mia	at Was	Phi
Washington	1 7	0 ,	0-3	9-0	at Phi	Dal	Chi	at NYG	NE	at Mia	SF	at Min	at Buf	(BYE)	NYJ	Det	at Car	at GB	Phi	NYG	at Dal
NFC NORTH	×	⊢	Div	Conf	Wk 1	Wk 2	Wk3	Wk 4	Wk 5	Wk 6	Wk 7	Wk 8	Wk 9	Wk 10	Wk 11	Wk 12	Wk 13	Wk 14	Wk 15	Wk 16	Wk 17
Green Bay	7 1	0	3-0	4-1	at Chi	Min	Den	Phi	at Dal	Det	Oak	at KC	at LAC	Car	(BYE)	at SF	at NYG	Was	Chi	at Min	at Det
Minnesota	,7	0	1-2	5-2	Atl	at GB	Oak	at Chi	at NYG	Phi	at Det	Was	at KC	at Dal	Den	(BYE)	at Sea	Det	at LAC	GB	Chi
Detroit	m	. 1	0-2	2-2-1	at AZ	LAC	at Phi	KC	(BYE)	at GB	Min		at Oak	at Chi	Dal	at Was	Chi	at Min	TB	at Den	GB
Chicago	3 4	0	1-1	2-2	GB	at Den	at Was	Min	at Oak	(BYE)	NO		at Phi	Det	at LAR	NYG	at Det	Dal	at GB	KC	at Min
NFC SOUTH	M	⊢	Div	Conf	Wk 1	Wk 2	Wk 3	Wk 4	Wk 5		Wk 7		Wk 9	Wk 10	Wk 11	Wk 12	Wk 13	Wk 14	Wk 15	Wk 16	Wk 17
New Orleans	7 1	0	1-0	5-1	Hon	at LAR	at Sea	Dal	13		at Chi		(BYE)	Atl	at TB	Car	at Atl	SF	pul	at Ten	at Car
Carolina	4	0	1-1	2-3	LAR	TB	at AZ	at Hou	Jax		(BYE)	at SF	Ten	at GB	Atl	at NO	Was	at Atl	Sea	at Ind	NO
Tampa Bay	2 5	0	1-2	2-4	SF	at Car	NYG	at LAR	at NO		(BYE)	at Ten	at Sea	AZ	NO	at Atl	at Jax	lnd	at Det	Hou	Atl
Atlanta	1 ,	0	0-0	1-4	at Min	Phi	at Ind	Ten	at Hou		LAR	Sea	(BYE)	at NO	at Car	TB	NO	Car	at SF	Jax	at TB
NFC WEST	W	⊢	Div	Conf	Wk 1	Wk 2	Wk3	Wk 4	Wk 5		Wk 7	Wk 8	Wk 9	Wk 10	Wk 11	Wk 12	Wk 13	Wk 14	Wk 15	Wk 16	Wk 17
San Francisco	7 (0	1-0	4-0	at TB	at Cin	Pit	(BYE)	Cle		at Was	Car	at AZ	Sea	AZ	GB	at Bal	at NO	Atl	LAR	at Sea
Seattle	,7	0	2-0	3-1	Ci	at Pit	NO	at AZ	LAR		Bal	at Atl	TB	at SF	(BYE)	at Phi	Min	at LAR	at Car	AZ	SF
LA Rams	5	0	0-2	3-3	at Car	ON ON	at Cle	TB	at Sea		at Atl	Ci	(BYE)	at Pit	Chi	Bal	at AZ	Sea	at Dal	at SF	AZ
Arizona	3 4	1 1	0-1	2-3-1	Det	at Bal	Car	Sea	at Cin		at NYG	at NO	SF		at SF	(BYE)	LAR	Pit	Cle	at Sea	at LAR
AFC EAST	×	⊢	Div	Conf	Wk 1	Wk 2	Wk 3	Wk 4	Wk 5		Wk 7		Wk 9		Wk 11	Wk 12	Wk 13	Wk 14	Wk 15	Wk 16	Wk 17
New England	8	0	4-0	0-9	Pit	at Mia	Z	at Buf	at Was	NYG	at NYJ		at Bal		at Phi	Dal	at Hou	KC	at Cin	Buf	Mia
Buffalo	5	0	2-1	4-1	at NYJ	at NYG	Ci	NE	at Ten	(BYE)	Mia		Was	at Cle	at Mia	Den	at Dal	Bal	at Pit	at NE	N
NY Jets	1 6	0	0-3	0-5	Buf	Cle	at NE	(BYE)	at Phi	Dal	NE		at Mia		at Was	Oak	at Cin	Mia	at Bal	Pit	at Buf
Miami	0 6	0	0-2	0-4	Bal	NE	at Dal	LAC	(BYE)	Was	at Buf		NYJ		Buf	at Cle	Phi	at NYJ	at NYG	Cin	at NE
AFC NORTH	8	+	Div	Conf	Wk 1	Wk 2	Wk 3	Wk 4	Wk 5	Wk 6	Wk 7		Wk 9		Wk 11	Wk 12	Wk 13	Wk 14	Wk 15	Wk 16	Wk 17
Baltimore	5 2	0	2-1	3-2	at Mia	AZ	at KC	Cle	at Pit	Cin	at Sea		NE		Hou	at LAR	SF	at Buf	NYJ	at Cle	Pit
Pittsburgh	2 4	0	1-1	2-2	at NE	Sea	at SF	Ci	Bal	at LAC	(BYE)	Mia	lnd	LAR	at Cle	at Cin	Cle	at AZ	Buf	at NYJ	at Bal
Cleveland	2 5	0	1-0	2-2	Ten	at NYJ	LAR	at Bal	at SF	Sea	(BYE)	at NE	at Den	Buf	Pit	Mia	at Pit	Cin	at AZ	Bal	at Cin
Cincinnati	3 0	o ~	0-5	0-4	at Sea	R	at Buf	at Pit	ΑZ	at Bal	Jax	at LAR	(BYE)	Bal	at Oak	Pit	ΝΑΊ	at Cle	NE	at Mia	Cle
AFC SOUTH	M	⊢	Div	Conf	Wk 1	Wk 2	Wk3	Wk 4	Wk 5	Wk 6	Wk 7	Wk 8	Wk 9	Wk 10	Wk 11	Wk 12	Wk 13	Wk 14	Wk 15	Wk 16	Wk 17
Indianapolis	2	0	2-0	4-2	at LAC	at Ten	Atl	Oak	at KC	(BYE)	Hou	Den	at Pit	Mia	Jax	at Hou	Ten	at TB	at NO	Car	at Jax
Houston	2	0	1-1	4-1	at NO	Jax	at LAC	Car	<u>Atl</u>	at KC	at Ind	Oak	at Jax	(BYE)	at Bal	lnd	NE	Den	at Ten	at TB	Ten
Jacksonville	7	0	1-1	4-2	KC	at Hou	Ten	at Den	at Car	ON N	at Cin	Ž	Hon	(BYE)	at Ind	at Ten	TB	LAC	at Oak	at Atl	pul
Tennessee	4	0	0-5	2-4	at Cle	lud	at Jax	at Atl	Buf	at Den	LAC	뗌	at Car	KC	(BYE)	Jax	at Ind	at Oak	Hon	ON	at Hou
AFC WEST	×	⊢	Div	Conf	Wk 1	Wk 2	Wk 3	Wk 4	Wk 5	Wk 6	Wk 7	Wk 8	Wk 9	Wk 10	Wk 11	Wk 12	Wk 13	Wk 14	Wk 15	Wk 16	Wk 17
Kansas City	7	0	2-0	4-2	at Jax	at Oak	Bal	at Det	lnd	Hon	at Den	GB	Min	at Ten	at LAC	(BYE)	Oak	at NE	Den	at Chi	LAC
Oakland	7	0	1-1	2-2	Den	KC	at Min	at Ind	S F	(BYE)	at GB	at Hou	Det	LAC	Cin	at NYJ	at KC	Ten	Jax	at LAC	at Den
LA Chargers	ω	0	0-1	2-4	lud	at Det	Hon	at Mia	Den	Pit	at Ten	at Chi	GB	at Oak	Ϋ́	(BYE)	at Den	at Jax	Min	Oak	at KC
Denver	2 (0	1-2	2-4	at Oak	Chi	at GB	Лах	at LAC	Ten	KC	at Ind	Cle	(BYE)	at Min	at Buf	LAC	at Hou	at KC	Det	Oak

Italics - Tie *Clinched Playoff Berth **Clinched Division Title Bolded and Underlined Opponent - win

***Clinched First -Round Bye

****Clinched Home-Field Advantage