

SUNDAY, OCT. 20, 2019 · AT&T STADIUM

PHILADELPHIA EAGLES GAME NOTES

PHILADELPHIA EAGLES GAME NOTES



COWROYS

443.72

138.8.....7

304.8.....3

25.5.....10t

50.8.....2

0.0 28t

65.0 6t

COWBOYS

331.89

93.8.....12

238.012

19.0.....8

25.4.....2

44.4.....14

50.0 8t

COWBOYS

(-3).....23t

8.0 20t

78.3.....31

Rk

Stats

<u>Rk</u>

Stats

Stats



PHILADELPHIA EAGLES (3-3)

Head Coach: Doug Pederson (4th Year) **Division:** NFC East (T-1st)



DALLAS COWBOYS (3-3)

Head Coach: Jason Garrett (9th Year) **Division:** NFC East (T-1st)

SUNDAY, OCT. 20, 2019 8:20 PM EST (NBC) AT&T STADIUM

Since 2000, Philadelphia has produced a 21-17 regularseason record vs. Dallas, which marks the highest winning percentage (.553) by an NFC East team against the Cowboys in that span. The Eagles have also registered a 6-4 (.600) regular-season record at AT&T Stadium, winning 4 of their last 6 games at the venue.

BROADCAST INFORMATION

TELEVISION (NBC)

Al Michaels (play-by-play)

Cris Collinsworth (analyst) • Michele Tafova (sideline)



NATIONAL RADIO (Westwood One)

Kevin Kugler (play-by-play) Jason Taylor (analyst)



EAGLES RADIO (94 WIP)

Merrill Reese (play-by-play)

Mike Quick (analyst) • Howard Eskin (sideline)



EAGLES SPANISH RADIO (WTTM 1680 AM)

Rickie Ricardo (play-by-play) • Bill Kulik (analyst)

Luis Torres (analyst) • Maria Berral (reporter)

REGULAR SEASON ······

Penalty Yards/Game

Category

Total Offense

Rush Offense

Pass Offense

Points Per Game

3rd-Down Off. %

4th-Down Off. %

Category

Category

Turnover Diff.

Penalties/Game

Total Defense

Rush Defense

Pass Defense

Points Per Game

3rd-Down Def. %

4th-Down Def. %

Red Zone Def. (TD%)

Red Zone Off. (TD%)

PRESEASON 2

PRESEASON



THU · AUG 8 7:30 PM LINCOLN FINANCIAL FIELD

PRESEASON 1

L, 10-27

WEEK 5

SUN · OCT 6

1:00 PM

LINCOLN FINANCIAL FIELD

W, 31-6

WEEK 14

PRESEASON 3



THU · AUG 15 7:00 PM TIAA BANK FIELD

W, 24-10

SUN · OCT 13

1:00 PM

U.S. BANK STADIUM

L. 20-38

WEEK 15

SUN · DEC 15

1:00 PM

FEDEXFIELD

FOX

WFFK 6



THU · AUG 22 7:30 PM LINCOLN FINANCIAL FIELD

L, 15-26

WEEK 7



SUN · OCT 20 8:20 PM **MUIDATS T&TA**

12

WFFK 16



SUN · DEC 22 4:25 PM LINCOLN FINANCIAL FIELD

FOX

PRESEASON 4



THU · AUG 29 7:00 PM **METLIFE STADIUM**

L, 0-6

SUN · OCT 27

1:00 PM

NEW ERA FIELD

FOX

WEEK 17

SUN · DEC 29

1:00 PM

METLIFE STADIUM

FOX

W, 32-27 WEEK 9

WEEK 1

SUN · SEP 8

1:00 PM

LINCOLN FINANCIAL FIELD



SUN · NOV 3 1:00 PM LINCOLN FINANCIAL FIELD

FOX

WEEK 11

SUN · SEP 15

8:20 PM

MERCEDES-BENZ STADIUM

L, 20-24



4:25 PM LINCOLN FINANCIAL FIELD

©CBS

WEEK 3



REGULAR-SEASON RANKINGS

349.3 20

111.2 15

238.2 16

26.8 9

50.03

33.3 23

70.0 4

······ DEFENSE ······

EAGLES

353.0 14

72.8 2

280.2 29

24.8 23

34.7 12

66.723t

55.017t

EAGLES

(+1).....12t

7.0 11

60.5 14

Stats

Rk

Rk

Stats

Stats

OFFENSE ······ **FAGIFS**

> SUN·SEP 22 1:00 PM LINCOLN FINANCIAL FIELD

L, 24-27

WEEK 12

SUN·NOV 24

8:20 PM

LINCOLN FINANCIAL FIELD

W, 34-27

LAMBEAU FIELD

THU · SEP 26

8:20 PM

WEEK 4

WEEK 13



SUN · DEC 1 1:00 PM HARD ROCK STADIUM

FOX







www.philadelphiaeagles.com

Lincoln Financial Field

LINCOLN FINANCIAL FIELD 7711

HOME

MON · DEC 9

AWAY

WILD CARD JAN 4-5 · DIVISIONAL JAN 11-12 · CHAMPIONSHIP JAN 19 · PRO BOWL JAN 26 · SUPER BOWL LIV FEB 2

PHILADELPHIA EAGLES GAME NOTES



NFC EAST STANDINGS Team W-L W% PF PA Home Away Conf Eagles 3-3 .500 161 149 2-1 1-2 2-3 Cowboys 3-3 .500 153 114 2-1 1-2 2-2 Giants 2-4 333 111 160 1-2 1-2 2-2								
								Div
_								1-0 2-0
Giants	2-4	.333	111	160	1-2	. –		1-1
Redskins	1-5	.167	90	167	0-3	1-2	0-4	0-3

DOUG PEDERSON ERA

■ **Doug Pederson** has led the Eagles to a 36-23 record since 2016 (including playoffs), which marks the highest winning percentage (.610) by a head coach in franchise history.

HEAD COACH WINNING PERCENTAGE (Eagles All-Time History, Including Playoffs)

Rk.	<u>Team</u>	W %	W-L
1.	Doug Pederson (2016-)	.610	36-23
2.	Greasy Neale (1941-50)	.596	66-44-5
3.	Andv Reid (1999-2012)	.578	140-102-1

BIRDS ON PRIMETIME

 Since 2016, Philadelphia ranks 4th in the NFL in primetime winning percentage (.722, 13-5) (including playoffs), trailing only Seattle (.781, 12-3-1) in the NFC.

PRIMETIME WINNING PERCENTAGE (NFL Teams Since 2016, Including Playoffs)

		_	-
Rk.	<u>Team</u>	<u>W%</u>	W-L
1.	New England Patriots	.783	18-5
2.	Seattle Seahawks	.781	12-3-1
3.	Pittsburgh Steelers	.765	13-4
4.	Philadelphia Eagles	.722	13-5
5.	Atlanta Falcons	.692	9-4
6.	Dallas Cowboys	.684	13-6

■ The Eagles own the 3rd-highest overall winning percentage (.667, 6-3) in primetime road games since 2016, behind Pittsburgh (.778, 7-2) and New England (.714, 5-2).

NOTES TO KNOW

- Philadelphia owns the No. 2-ranked rushing defense (72.8), trailing only Tampa Bay (68.0). The Eagles also lead that category since 2016 (including playoffs), allowing just 91.2 rushing yards per game in that span. Philadelphia has not allowed a 100+ yard rusher in 9 consecutive regular-season contests.
- The Eagles have produced the 3rd-best third-down offense (50.0%) in the NFL, behind Houston (51.4%) and Dallas (50.7%). Philadelphia's 50.0% third-down conversion rate is the team's 3rd best mark through 6 games since at least 1991, behind 1994 (51.0%) and 2017 (50.6%).
- Philadelphia ranks 4th in the NFL with a 70.0% red zone TD efficiency, trailing only Houston (71.4%), Buffalo (71.4%), and Seattle (70.8%) in that category.

TEAM LEADERS								
PASSING YARI	PASSING YARDS (TDs/INTs)							
Carson Wentz 1,458 [12/3]	Dak Prescott1,883 (11/6)							
Josh McCown 24 [0/0]								
RUSHING Y	(ARDS (TDs)							
Jordan Howard297 [4]	Ezekiel Elliot 491 [5]							
Miles Sanders 199 (0)	Tony Pollard181 (1)							
Carson Wentz 82 (1)	Dak Prescott							
RECEIVING Y	YARDS (TDs)							
Zach Ertz 366 [1]	Amari Cooper515 (5)							
Nelson Agholor 230 (3)	Michael Gallup387 [1]							
Miles Sanders 219 (1)	Jason Witten 230 (2)							
Alshon Jeffery 215 (3)	Randall Cobb 210 (1)							
POI	NTS							
Jake Elliott37	Brett Maher 39							
Jordan Howard30	Ezekiel Elliot30							
Alshon Jeffery24	Amari Cooper30							
Nelson Agholor 18	Several players tied12							
INTERCEPTION	DNS (YARDS)							
Nathan Gerry2 (51)	Jourdan Lewis 1 (20)							
Several players tied1	Chidobe Awuzie 1 [0]							
SACKS ((YARDS)							
Brandon Graham4.0 (-24)	Robert Quinn5.0 (-37)							
Derek Barnett 2.0 (-15)	DeMarcus Lawrence 2.5 (-6)							
Orlando Scandrick 2.0 (-16)	Several players tied2.0							
GROSS PUN	ITING (NET)							
Cameron Johnston 47.2 (44.3)	Chris Jones							
FIELD GO	IALS (%)							
Jake Elliott	Brett Maher 7 (63.6%)							

KEY PLAYER NOTES

- Carson Wentz ranks 2nd among NFL QBs in passing TDs per game (2.2) since 2017, behind Patrick Mahomes (2.8). Wentz also owns the 6th highest passer rating (100.5) in the NFL in that span, trailing only Mahomes (111.8), Drew Brees (108.8), Russell Wilson (105.8), Deshaun Watson (104.1) and Matt Ryan (100.7) (min. 500 attempts).
- Miles Sanders ranks 3rd among NFL RBs in scrimmage yards per touch (5.97), behind Dalvin Cook (6.08) and Matt Breida (5.99) (min. 60 touches). Sanders has recorded a 30+ yard play from scrimmage in each of the least 4 games, totaling six 30+ yard plays (5 receiving, 1 rushing).
- **Jordan Howard** ranks 6th in the NFL in rushing first down percentage (27.3%) and 8th in rushing TDs (4).
- Alshon Jeffery is tied for the team lead with 3 receiving TDs. Since joining the Eagles in 2017, Jeffery ranks 7th among NFL WRs with 18 receiving TDs (16 in the red zone).
- **Zach Ertz** is tied for the 4th-most receptions (33) by an NFL TE this season (also ranks 5th with 366 receiving yards).
- **Brandon Graham** leads the Eagles with 4.0 sacks (posted a career-high 3.0 sacks in Week 5 vs. N.Y. Jets).

2019 DALLAS COWBOYS STATS



DALLAS COWBOYS / WEEK 6 / THROUGH SUNDAY, OCTOBER 13, 2019

WON 3, LOST 3 09/08 W 35-17 09/15 W 31-21 09/22 W 31-6 09/29 L 10-12 10/06 L 24-34 10/13 L 22-24 10/20 11/04 11/10 11/17 11/24 11/28 12/05 12/15 12/22	N.Y. Giants at Washington Miami at New Orleans Green Bay at N.Y. Jets Philadelphia at N.Y. Giants Minnesota at Detroit at New England Buffalo at Chicago L.A. Rams at Philadelphia Washington	75,128 90,127 73,086 93,024 78,523	TEAM OPPONENTS * RECEIVING Cooper Gallup Witten Elliott Cobb Jarwin Austin D. Smith	No. Yds Avg Long TD 113 491 4.3 27 5 37 181 4.9 28 1 19 133 7.0 42 2 2 17 8.5 14 0 2 11 5.5 7 0 173 833 4.8 42 8 134 563 4.2 59 7 No. Yds Avg Long TD 33 515 15.6 53t 5 24 387 16.1 62 1 22 230 10.5 33 2 18 139 7.7 27 0 17 210 12.4 32 1 10 119 11.9 35 1 8 90 11.3 23 0 5 113 22.6 51t 1
TOTAL FIRST DOWN	Dal. 'S 149	Opp. 123	C. Wilson Pollard	5 46 9.2 14 0 4 28 7.0 12 0
Rushing	50	39	Schultz	1 6 6.0 6 0
Passing	84	68	TEAM	147 1883 12.8 62 11
Penalty 3rd Down: Made	15 /Att 34/67	16 18/71	OPPONENTS * INTERCEPTIONS	147 1542 10.5 92t 5 No. Yds Avg Long TD
3rd Down Pct.	50.7	25.4	Lewis	1 20 20.0 20 0
4th Down: Made 4th Down Pct.	/Att 0/2 0.0	4/9 44.4	Awuzie TEAM	1 0 0.0 0 0 2 20 10.0 20 0
POSSESSION AVG.	29:19	30:41	OPPONENTS	6 104 17.3 37 0
TOTAL NET YARDS	2662	1991	* PUNTING	No. Yds Avg Net TB In Lg B
Avg. Per Game Total Plays	443.7 391	331.8 370	C. Jones TEAM	19 817 43.0 38.7 1 8 58 0 19 817 43.0 38.7 1 8 58 0
Avg. Per Play	6.8	5.4	OPPONENTS	27 1235 45.7 43.6 0 13 62 0
NET YARDS RUSHIN		563	* PUNT RETURNS	Ret FC Yds Avg Long TD
Avg. Per Game Total Rushes	138.8 173	93.8 134	Austin Cobb	6 4 26 4.3 10 0 2 4 18 9.0 14 0
NET YARDS PASSIN		1428	C. Wilson	2 2 13 6.5 13 0
Avg. Per Game Sacked/Yards L	304.8 ost 7/54	238.0 14/114	TEAM OPPONENTS	10 10 57 5.7 14 0 8 7 62 7.8 23 0
Gross Yards	1883	1542	* KICKOFF RETURNS	No. Yds Avg Long TD
Att./Completio		222/147	Pollard	3 73 24.3 28 0
Completion Pct Had Intercepte		66.2 2	Cobb TEAM	2 11 5.5 11 0 5 84 16.8 28 0
PUNTS/AVERAGE	19/43.0	27/45.7	OPPONENTS	9 217 24.1 29 0
NET PUNTING AVG. PENALTIES/YARDS	19/38.7 48/470	27/43.6 45/412	* FIELD GOALS Maher	1-19 20-29 30-39 40-49 50+ 0/ 0 3/ 3 2/ 3 0/ 1 2/ 4
FUMBLES/BALL LOS		6/3	TEAM	0/0 3/3 2/3 0/1 2/4
TOUCHDOWNS	19	12	OPPONENTS	1/1 4/4 3/3 2/3 0/0
Rushing Passing	8 11	7 5	Maner: ()(25G)(28G 62G,32G,40N)	,55N) (28G) (54N,36G,33N) (50G,
Returns	0	0	OPP: (28G)()(47N,2	2G,33G)(40G,42G,19G,26G)(20G,
* SCORE BY PERIO	DS Q1 Q2 Q3 20 34 55		38G) (38G)	
OPPONENTS	31 36 24			
	D-Ru-Pa-Rt K-PAT			
	0 0 0 0 18/18 5 0 5 0	7/11 0 39 0 30		
	5 5 0 0	0 30		
	2 2 0 0 2 0	0 12 0 12		
	1 0 1 0	0 6		
- · · · · ·	1 0 1 0	0 6		
	1 0 1 0 1 1 0 1 1 0 0	0 6 0 6		
D. Smith	1 0 1 0	0 6		
		7/11 0 153 10/11 0 114		
2-Pt Conv: TM 0-		10/11 0 114		
	Lawrence 2.5, M.	·		
J. Smith 2, Arms Vander Esch 0.5,	trong 1, Crawfor TM 14, OPP 7	α 1,		
FUM/LOST: Austin	1/0, Elliott 1/	1,		
Witten 1/1				
* PASSING	Att Cm	p Yds Cmp%	Yds/Att TD TD% I	nt Int% Long Sack/Lost Rating
Prescott	211 1	47 1883 69.	7 8.92 11 5.2	6 2.8 62 7/ 54 102.9
TEAM OPPONENTS		47 1883 69.° 47 1542 66.°		
11101.01110	222 1		_ 0.30 0 2.3	_ 0.0 0.0 11/ 114 00.0

JEFFREY LURIE CHAIRMAN & CEO



In 1994, **Jeffrey Lurie** purchased the Philadelphia Eagles, launching the most successful run in franchise history.

During his time as Chairman and CEO, the Eagles have become a perennial contender, establishing a winning tradition by capturing eight NFC East titles, playing in six NFC Championships and making appearances in **Super Bowls XXXIX** and **LII**. In 2017, Philadelphia captured the first **Super Bowl** victory in franchise history by defeating the New



England Patriots, 41-33, in **Super Bowl LII**. This unprecedented run of success has led to a greater overall winning percentage, more playoff games (28), and more playoff victories (15) than under all previous ownership groups combined.

While Lurie's teams have thrived on the field, he has also built a successful business and community-oriented organization over the two decades that he has served as Chairman and CEO.

After purchasing the Eagles, Lurie recognized that the organization was in need of a total reconstruction, design, and relocation of its office headquarters, practice facility, and stadium. He immediately committed to providing the franchise with everything it needed to succeed and constructed two state-of-the-art facilities in South Philadelphia: the **NovaCare Complex** (2001) and **Lincoln Financial Field** (2003).

Although **Lincoln Financial Field** was erected specifically to house its primary tenant, the Philadelphia Eagles, Lurie also created a multidimensional event destination that could house a wide variety of events. Fittingly, the first ticketed event at the new stadium was a soccer match between Manchester United and FC Barcelona in August 2003.

Since then, **Lincoln Financial Field** has continued to evolve with an ever-changing entertainment landscape and underwent a two-year, \$125 million revitalization in 2013. Over the years, the venue has hosted high-profile events including sold-out concerts, national and international soccer matches, the NCAA Lacrosse Championships, the Army-Navy Game, Monster Jam, Temple University football games, and more.

A thoughtful and compassionate philanthropist with family ties to autism, Lurie is devoted to raising critical funds for the neurodevelopmental disorder, and has leveraged his resources as a professional sports owner to turn autism awareness into action.

In 2018, Lurie launched the inaugural **Eagles Autism Challenge** to help drive scientific breakthroughs and establish Philadelphia as a major center for autism research and care. The team's signature cycling and 5K run/walk event directs 100 percent of participant-raised funds to the groundbreaking research being conducted at leading Philadelphia institutions. Over the first two years, the Eagles Autism Challenge has raised more than \$6 million in new money for the city, which has gone on to fund institutions conducting important work in the field of autism.

"Autism is one of the most under-funded conditions in the country and we need to turn awareness into action," Lurie has noted. "Those who have autism are wonderful people, usually highly intelligent, sweet, and caring. They are often unable to effectively communicate with others. We need to support as

	CONFERENCE CHAMPIONSHIP APPEARANCES (SINCE 1995)					
Rk	Team	Appearances				
1.	New England Patriots	14				
2.	Pittsburgh Steelers	8				
3.	Green Bay Packers	7				
4.	Philadelphia Eagles	6				
5t.	Denver Broncos	5				
	Indianapolis Colts	5				

	REGULAR-SEASON RECORDS & PLAYOFF APPEARANCES (SINCE 1995)						
Rk	Team	Record (Pct.)	Appearances				
1.	New England Patriots	275-115 (.705)	19				
2.	Green Bay Packers	245-143-2 (.631)	17				
3.	Pittsburgh Steelers	244-144-2 (.628)	15				
4.	Indianapolis Colts	230-159 (.591)	17				
5.	Denver Broncos	230-160 (.590)	12				
6.	Philadelphia Eagles	218-170-2 (.562)	14				
7.	Seattle Seahawks	216-173-1 (.555)	13				

LURIE'S LANDMARKS



- Is the winningest owner in Eagles history and has led the franchise longer than any owner in team history
- One of Lurie's philanthropic endeavors was the creation of the team's non-profit charitable wing in 1995. For 20 years, Eagles Youth Partnership (EYP) served more than 50,000 at-risk children in the Greater Philadelphia region annually with a focus on health and education programming
- In 2015, Lurie oversaw EYP's transition to the Eagles Charitable Foundation that now provides children in the local community with greater access to vision care and autism research and services. Its signature program the Eagles Eye Mobile travels to local schools to provide free eye exams and prescription eyeglasses to under- and uninsured students
- Under Lurie's direction, the Eagles launched the groundbreaking *Go Green* initiative aimed at reducing the organization's footprint on the environment and creating programs that improve the quality of life in the Philadelphia region. In December 2018, Lincoln Financial Field was awarded LEED Gold certification by the U.S. Green Building Council. Additionally, the Eagles are the first professional sports team in the world to have received the prestigious ISO 20121 Event Sustainability Management System certification
- Lurie's Screen Pass Pictures served as executive producers of *Inside Job*, the 2010 documentary film, which earned the Academy Award for Best Documentary Feature and *Inocente*, which earned an Academy Award for Best Short Documentary in 2013
- Lurie is a director of the NLM Family Foundation, which devotes resources to autism research and education, and he also established the Lurie Family Foundation

JEFFREY LURIE CHAIRMAN & CEO



much dynamic research as possible in order to create real breakthroughs."

Through his ongoing work to find cures for neurodevelopmental diseases and disorders, the American Brain Foundation presented Lurie with the Commitment to Cures Award on May 8, 2019.

A year earlier, during the 2018 offseason, Lurie was honored by the Fritz Pollard Alliance with the 2018 Paul "Tank" Younger Award. The award is granted annually to an NFL executive, coach or owner who promotes racial and gender diversity. Lurie's efforts to foster civic responsibility throughout the organization have also led to the Philadelphia Eagles being recognized by many for supporting social justice and human rights initiatives.

In 2011, in acknowledgment of the organization's commitment to the community, as well as their **Tackling Breast Cancer** and **Go Green** campaigns, the Eagles were presented with the coveted Sports Team of the Year Award by Beyond Sport.

Prior to entering business, Lurie served as an adjunct assistant professor of social policy at Boston University. He earned a B.A. from Clark University, a master's in psychology from Boston University, and a Ph.D. in social policy from Brandeis University.

Currently, he serves on numerous NFL committees, including the Finance Committee, Broadcast Committee, International Committee, and the Super Bowl Advisory Committee.

Born on September 8, 1951, Lurie has two children. He is married and resides in the Philadelphia area with his wife, Tina. In his free time, he enjoys traveling, golfing, tennis, movies, music, and discovering great restaurants.

BEHIND THE SCENES



Favorite Philadelphia restaurants: Barclay Prime, Nomad, Osteria, Radicchio Café, Tequilas, Tinto, Vernick and Vietnam

Favorite Philadelphia breakfast spot: Honey's Sit N Eat

Favorite music: Ranges from The Doors to Bob Marley to Shakira

First concert attended: Beach Boys
Favorite player growing up: Bobby Orr
Favorite TV shows of all-time: Hogan's
Heroes, The Fugitive, 24

Favorite books: When Breath Becomes Air, The Kite Runner

Favorite all-time movies: The Great Escape, The Godfather Part II, Silver Linings Playbook, Lion

Favorite dog breeds: Bernese Mountain Dog, Wheaten Terrier



DON SMOLENSKI PRESIDENT



Don Smolenski, now in his 21st season with the organization, was originally hired by the team in 1998 as chief financial officer. He was promoted to senior vice president/chief financial officer in 2001 and was named the team's chief operating officer in 2010. In 2012, he was named to his current role of team president.



As president, Smolenski directs the club's business and strategic efforts,

including sales, marketing, communications, and operations. He has played a key role in significant projects from the construction of **Lincoln Financial Field** to the club's internationally recognized environmental and philanthropic programs. During his tenure as president, Smolenski has infused energy and creativity throughout the organization with his engaging leadership style. In 2015, he was named to the Most Admired CEOs list by the *Philadelphia Business Journal* and the Philadelphia Eagles were twice named to Philly.com's Top Workplaces list in 2016 and 2018.

During his time as the team's president, Smolenski and the Eagles saw their first **Super Bowl** victory in franchise history after defeating the New England Patriots, 41-33, in **Super Bowl LII**.

In his first year as president, Smolenski spearheaded a twoyear, \$125 million **Lincoln Financial Field** revitalization project that added 1,600 seats, HD video boards, and graphics paying tribute to the team's history. Over the years, **Lincoln Financial Field** has hosted high-profile events including sold-out concerts, national and international soccer matches, the NCAA Lacrosse Championships, the Army-Navy Game, Monster Jam, Temple University football, and more.

Smolenski plays an important role in the team's environmental initiatives. Because of their **Go Green** program, the Eagles have emerged as a leader in environmental stewardship in the sports industry. Those efforts include conservation efforts, recycling programs, and use of renewable energy including wind and solar.

Smolenski serves as the treasurer of the team's public charity, **Eagles Charitable Foundation**, which provides children in the Philadelphia region with greater access to vision care and provides funds to support autism research and services. In 2018, Smolenski helped launch the **Eagles Autism Challenge**, a one-day bike ride and family-friendly 5K run/walk dedicated to raising funds for innovative research and programs to help unlock the mystery of autism. In addition, Smolenski helped launch the **Eagles Care** initiative in 2013. The **Eagles Care** program forges annual, strategic partnerships with five local nonprofit organizations in order to deepen the impact of the team's community efforts. The Eagles also host an annual **Huddle Up For Autism** event at **Lincoln Financial Field** in partnership with the Center for Autism Research at the Children's Hospital of Philadelphia.

In addition to his leadership roles within the Eagles organization, Smolenski is a member of the Greater Philadelphia Chamber of Commerce Board, the FM Global Advisory Board, the Philadelphia Sports Congress, the Panasonic Advisory Board, and the Children's Hospital of Philadelphia (CHOP) Foundation Board of Overseers. Smolenski is also the co-chair of the CHOP Corporate Council and is involved with Leadership Philadelphia, a nonprofit organization that promotes leadership and community involvement. In 2017, in partnership with the Philadelphia Sports Congress, Smolenski assisted in bringing the NFL Draft back to Philadelphia for the first time since 1961.

Before joining the Eagles, Smolenski served as chief financial officer for the International Hockey League, where he oversaw all league financial matters and played an integral role in the expansion of the league. Through the development of expansion models and the analysis of league performance models, Smolenski saw the league grow from 12 to 19 teams.

Smolenski began his career as a public accountant with Arthur Andersen.

An outdoor enthusiast, Smolenski enjoys an active lifestyle and has completed the Detroit, Pittsburgh, and Boston Marathons. He earned his Bachelor of Arts degree in biology from Amherst College and holds a Master of Science degree in accounting. Don and his wife, Karen, have two sons, Jake and Shane.



HOWIE ROSEMAN EXECUTIVE VICE PRESIDENT/



Howie Roseman, Executive Vice President/General Manager, is in his 20th season with the Philadelphia Eagles. Roseman's role within the organization is to provide perspective on decisions that help shape the franchise.

In 2018, Roseman built a team that navigated several key injuries on the way to winning a Wild Card game against the Chicago Bears and advancing to the NFC Divisional Round.



Roseman was named 2017 Executive of the Year by the Pro Football Writers of America for his integral role in constructing the team's Super Bowl LII-winning roster. In addition, Roseman was voted the 2017 Sporting News NFL Executive Of The Year by league executives. During the 2017 offseason, Roseman and the Eagles front office utilized free agency to add key veterans such as LeGarrette Blount, Nick Foles, Alshon Jeffery, Chris Long, Patrick Robinson and Torrey Smith, while also executing trades for veteran defenders Ronald Darby and Tim Jernigan. The team later traded for running back Jay Ajayi just before the NFL trade deadline in October. Additionally, Roseman infused the roster with talent and youth during April's NFL Draft, which was held in Philadelphia for the first time since 1961. Roseman's moves paid dividends when the Eagles captured the first Super Bowl title in franchise history with a 41-33 victory over the New England Patriots.

In addition to 2017's acquisitions, Roseman has overseen the reshaping of a roster that included two separate trades that allowed the Eagles to move up in the first round of the 2016 NFL draft to select North Dakota State QB **Carson Wentz**. Eight days prior to the start of the 2016 regular season, Roseman executed another trade that sent QB **Sam Bradford** to the Minnesota Vikings in exchange for a 2017 first-round pick, which the Eagles used to select Tennessee's **Derek Barnett**, and a 2018 fourth-round pick. Prior to the 2016 and 2017 seasons, Roseman continued to solidify the team's core by retaining key veterans while adding to the team through free agency and the draft.

Prior to being promoted to Executive Vice President of Football Operations (2016-18), Roseman served as the team's general manager from 2010-14. At the time of his 2010 promotion to general manager, Roseman became the youngest NFL executive to be named to the post in three decades, at just 34 years old. In his first year as general manager, he oversaw a major overhaul of the roster, making it one of the youngest in the NFL. The revamped Eagles squad earned an NFC East division crown in 2010 and then again in 2013. In 2014, the Eagles won ten games with an NFC-high nine **Pro Bowl** players.

Since hiring Roseman in 2000, the Eagles have earned 12 playoff berths, eight division titles, six NFC Championship appearances, two NFC Championship crowns and trips to **Super Bowl XXXIX** and **Super Bowl LII**.

In addition to overseeing the team's roster moves, Roseman is also responsible for establishing the organization's scouting and personnel department, as well as overseeing the executives who specialize in analytics, sports science, player engagement and NFL compliance.

After relentlessly pursuing jobs in NFL front offices, Roseman finally got his foot in the door as an intern with the Eagles when the team was headquartered at Veterans Stadium.

Roseman was elevated to director of football administration in 2003 and then to vice president of football administration in 2006. In that role, he worked in the personnel department evaluating players around the NFL and for the draft. He also represented the team to the NFL on contract, salary cap and player personnel matters

In 2007, Roseman was invited to participate in the NFL-Stanford Program for managers at the Stanford Graduate School of Business, a program developed by the NFL to promote development of leaders within the league.

From 2008-09, Roseman served as the team's vice president of player personnel. In that role, he managed the college scouting staff, organized and ran draft meetings, and scouted the top college prospects around the country.

Roseman is also active in the Philadelphia-area community, contributing to a variety of initiatives involving military and children. He was named Honorary Commander for the Joint Base McGuire-Dix-Lakehurst for his continued efforts with the military. His charitable endeavors have benefited the Alex's Lemonade Stand Foundation, the Boys & Girls Clubs of America, USA Football, Pop Warner and Cop Wheels. He is also a member of the Governing Body of the Global Sports Management Summit and YPO. In 2018, Roseman was the recipient of the Steinberg-DeNicola Humanitarian Award, an honor presented by the Maxwell Football Club to an NFL representative that has committed themselves to doing good in their community.

Born in Brooklyn, NY, Roseman earned his bachelor's degree from the University of Florida before earning a JD degree from Fordham Law School. Howie and his wife, Mindy, reside in suburban Philadelphia with their four children.



DOUG PEDERSON HEAD COACH



Doug Pederson was named head coach of the Philadelphia Eagles on January 18, 2016, rejoining the organization after a three-year run as the offensive coordinator of the Kansas City Chiefs from 2013-15.

In just his second season as a head coach in 2017, Pederson led the Eagles to a 13-3 regular-season record en route to the first Super Bowl title in franchise history, a 41-33 victory over the New England Patriots in **Super Bowl LII**.



Altogether, Pederson has engineered two playoff appearances and four postseason victories in his first three seasons. In 2018, he led the team to a 9-7 regular-season record and a victory over the Chicago Bears in the Wild Card round.

In 2017, the Eagles tied a franchise record with 13 regular season wins, earning an NFC East title and the No. 1 seed in the NFC playoffs. Pederson became the eighth head coach in NFL history to win the Super Bowl in his first two seasons and the seventh to win the Super Bowl in his first playoff appearance. Additionally, Pederson became just the fourth head coach in NFL history to lead his team to a Super Bowl title following a sub-.500 record the previous season, joining **Bill Walsh** (1981 49ers), **Dick Vermeil** (1999 Rams) and **Bill Belichick** (2001 Patriots).

As a first-year head coach with the Eagles in 2016, Pederson earned a 7-9 record while developing rookie quarterback **Carson Wentz**, the No. 2-overall pick in the NFL Draft. Under Pederson's direction, Wentz set a team and all-time NFL rookie record with 379 completions, while posting franchise rookie records in pass attempts (607), passing yards (3,782), passing touchdowns (16) and completion percentage (62.4%). Wentz also produced the 4thmost passing yards (3,782) in single-season team history and NFL rookie history. Wentz started all 16 games in his rookie season, becoming the first Eagles quarterback to start all 16 regular-season games since **Donovan McNabb** in 2008.

Prior to arriving in Philadelphia, Pederson served as the offensive coordinator in Kansas City from 2013-15 and helped guide the Chiefs to a 31-17 regular-season record.

In 2015, Pederson helped the Chiefs rebound from a 1-5 start to win a franchise-record 11 consecutive games, including Kansas City's first playoff victory in 22 years.

Kansas City acquired QB **Alex Smith** via trade in 2013 and the 10-year veteran experienced the most productive stretch of his career under Pederson's tutelage: a three-year span during which he set a Chiefs record for wins by a starting quarterback in his first three years as a starter (30). During his three years in Pederson's offense, Smith notched three consecutive 3,000-yard seasons, threw the second-fewest interceptions among quarterbacks with at least 1,000 attempts (20) and ranked fourth among all quarterbacks with 1,183 rushing yards. Smith's 20 interceptions from 2013-15 marked the lowest three-season total of his career in years that he played more than 10 games.

Before joining Kansas City, Pederson served as the quarterbacks coach in Philadelphia from 2011-12. In his first season as the Eagles quarterbacks coach, Pederson helped QB **Michael Vick** become the second quarterback in NFL history to top the 3,000-yard passing and 500-yard rushing plateaus in consecutive seasons. That year, under Pederson's direction, Vick

set career highs in completions (253) and passing yards (3,303) while throwing the third-most touchdowns of his career (18). Vick's yards through the air, combined with his 589 rushing yards, helped Philadelphia's offense record a then-franchise-record 6,386 net yards (now the second-highest total) and notch a teamrecord 356 first downs. Additionally, the 2011 Eagles offense ranked second in the league in plays of 10-plus yards (258) and tied for second in plays of 20-plus yards (84).

Pederson began his pro coaching career as an offensive quality control coach with the Eagles from 2009-10. During that span, the Eagles scored 868 points and set single-season franchise scoring records in back-to-back years (429 in 2009 and 439 in 2010).

In 2010, Pederson assisted an Eagles offense that recorded a then-franchise-record 6,230 net yards (now fourth), which ranked second in the NFL that season, and a then-franchise-record 439 points, which ranked third in the league.

During Pederson's first season as an NFL coach (2009), the Eagles offense recorded the fifth-most passing yards in team history (4,089), which at the time ranked second in club annals.

A 12-year NFL veteran, Pederson played quarterback for the Green Bay Packers, Miami Dolphins, Philadelphia Eagles and Cleveland Browns after originally being drafted by the Carolina Panthers in the 1995 expansion draft. Pederson was coached by three of the most successful coaches in NFL history: **Don Shula, Mike Holmgren** and **Andy Reid**. Additionally, Pederson played alongside Pro Bowl quarterbacks **Brett Favre**, **Dan Marino**, **Donovan McNabb** and **Jim McMahon**.

Pederson served as a backup quarterback for Green Bay from 1995-98 and 2001-04, and was part of Packer teams that won **Super Bowl XXXI**, two NFC Championships (1996 and 1997) and six division titles. Pederson made eight starts for the Browns in 2000 and logged 1,047 yards and two touchdowns on 117 completions. In 1999, Pederson made nine starts for the Eagles, completing 119 passes for 1,276 yards and seven touchdowns.

In a 1993 contest against the Eagles, Pederson was pressed into duty when Dolphins starter **Scott Mitchell** left the game with a shoulder injury. In the second half, he helped guide Miami to a 19-14 win that marked **Don Shula**'s 325th career victory.

Pederson attended Northeast Louisiana (now Louisiana Monroe) where he was a three-year starter at quarterback. He finished his college career with 6,445 yards and 33 TDs on 571-of-1,032 passing. As a senior, Pederson led the Southland Conference in passing when he completed 205 of 367 passes for 2,282 yards and 10 TDs. In 1989, he set a school record with 619 passing yards against Stephen F. Austin. Pederson graduated from Northeast Louisiana with a B.B.A. in business management.

The Bellingham, WA, native (born January 31, 1968) earned three letters each in football, baseball and basketball at Ferndale (WA) H.S., where he was an all-league selection at quarterback, safety and kicker and finished his high school career with 1,880 yards and 19 TDs on 106-of-250 passing.

Pederson and his wife, Jeannie, have three sons: Drew, Josh and Joel. Jeannie played basketball at Louisiana College.



MIKE GROH Offensive Coordinator

3rd year in Philadelphia



- Was promoted to offensive coordinator during the 2018 offseason. In his first season as offensive coordinator, Philadelphia registered the 7th-ranked passing offense (267.2) and 8th-ranked team passer rating (100.7) in the NFL. The Eagles also finished 9th in 10+ yard plays (235) and 10th in passing yards per play (6.7). Additionally, QB Carson Wentz ranked 3rd in the NFL with a team-record 69.6 completion percentage and TE Zach Ertz set the NFL record for receptions by a TE (116)
- Joined the Eagles in 2017 as wide receivers coach. In his first season in Philadelphia, coached a wide receiver unit that made significant improvements. The Eagles were the only team with two wide receivers that produced eight-or-more receiving TDs. Alshon Jeffery tied for 4th in the NFL with nine receiving TDs and Nelson Agholor enjoyed a breakout year as he recorded a career-high eight receiving TDs and ranked 1st in the NFL in third-down receiving average
- Coached receivers for the Chicago Bears from 2013-15 and oversaw a position group that featured Pro Bowlers Alshon Jeffery and Brandon Marshall
- Won national championships in 2011-12 as wide receivers coach and recruiting coordinator for the University of Alabama
- Coached at UVA from 2001-08 and served as the OC in his final three seasons. Also played QB for the Cavaliers and led the team to bowl victories in 1994 and 1995

JIM SCHWARTZ **Defensive Coordinator**

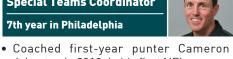
4th year in Philadelphia



- In 2018, Philadelphia ranked 1st in the NFL in red zone defense (44.6%) during the regular season. The Eagles also ranked 6th in third-down defense (35.3%) and 7th in opponent rushing yards per game (96.9)
- During Philadelphia's 2017 Super Bowl LII-winning campaign, led an Eagles defense that finished No. 1 in the NFL against the run (79.2 ypg), produced the fourth-most takeaways in the league (31) and ranked 3rd in third-down defense (32.2%). The Eagles gave up just seven rushing TDs on the year, which tied with the 2008 defense for the fewest rushing TDs surrendered by an Eagles defense since 2002. In total, Philadelphia's defense gave up 31 TDs on the season,

- which marks the fewest TDs surrendered by an Eagles defense since 2008 (26)
- In 2016, his first season with the Eagles, guided the team's transition from a 3-4 to a 4-3 defense and oversaw a unit that featured Pro Bowl DT Fletcher Cox and second-team All-Pro Brandon Graham. In addition to Cox and Graham's accolades, second-year linebacker Jordan Hicks led all NFL LBs with five INTs. The Eagles defense finished third in the NFL in red zone defense (45.1 pct.)
- In 2014, directed a Bills defense that allowed the second-fewest points in the NFL (16.9 ppg), notched a league-high 54 sacks, held opponents to a leaguebest 33.2 percent third-down conversion rate and allowed the second-lowest quarterback rating (74.5)
- Served as head coach of the Detroit Lions from 2009-2013. Guided the team to its first playoff berth since 1999 when he coached Detroit to a 10-6 record in 2011
- Spent 10 years with the Tennessee Titans, serving as defensive coordinator from 2001-08. Helped the Titans reach Super Bowl XXXIV and win three division titles

DAVE FIPP Special Teams Coordinator



- Johnston in 2018. In his first NFL season, Johnston posted single-season team records in gross punting average (48.1) and net punting average (42.7), while placing 3rd and 4th, respectively, in the NFL in those categories
- In 2017, tutored rookie kicker Jake Elliott after the team lost veteran kicker Caleb Sturgis to injury in Week 1. Elliott enjoyed a historic rookie campaign, kicking the longest regular-season (61 yards vs. NYG in Week 3) and postseason FGs (53 yards in the Divisional Round vs. Atl.) in franchise and NFL rookie history. He also kicked the two longest FGs by a rookie in Super Bowl history (42 and 46 yards) in Philadelphia's 41-33 win vs. New England in Super Bowl LII
- In 2016, the Eagles ranked second in the NFL with a franchise record 27.314 kickoff return average, led the league with five kickoff returns of 50-plus yards, and were the only team to record multiple kickoff returns for TDs (two)
- In 2014, the Eagles ranked first in the annual Dallas Morning News special teams rankings compiled by Rick Gosselin. That year, special teams accounted for a franchise-best and NFL-high seven TDs

- Served as assistant special teams coach with the Miami Dolphins (2011-12) and the San Francisco 49ers (2008-10)
- Coached in college for 10 years at San Jose St., Nevada, Cal Poly, Holy Cross and his alma mater, Arizona
- Walked on at Arizona and played from 1994-97 as a safety and special teamer

DUCE STALEY Assistant Head Coach/ **Running Backs** 9th year in Philadelphia



- Originally a third-round pick of Eagles in 1997, enters his 9th year as a member of the Philadelphia coaching staff. Earned the added title of assistant head coach during the 2018 offseason
- Philadelphia ranks 5th in the NFL in rushing offense (122.9 ypg) during his tenure as running backs coach (2013-18)
- The Eagles ground game helped propel the team to its first Super Bowl title in 2017, ranking 3rd overall in rushing offense (132.2 yards per game) and 4th in rushing average (4.47 yards per attempt)
- In 2013, helped All-Pro RB LeSean McCov become the first Eagle to lead the NFL in rushing and scrimmage yards since 1947
- Worked first two seasons in Philadelphia as an assistant special teams coach, while helping with the running backs
- Gained 5,785 yards during his 10-year NFL career with Philadelphia (1997-2003) and Pittsburgh (2004-06)
- Ranks 5th on team's all-time rushing list. Is one of three Eagles to top 200 yards rushing in a game (Steve Van Buren and
- Won a Super Bowl with Pittsburgh in 2005
- His Eagle teammates voted him offensive MVP three times (1998, 1999, and 2002)

PHILLIP DANIELS Defensive Line

4th year in Philadelphia



- Originally hired by the Eagles during the 2016 offseason as the team's defensive quality control/assistant defensive line coach and was promoted to defensive line coach during the 2019 offseason
- In 2018, coached a unit that produced more sacks (36.5) than any defensive line in the NFL. The unit was led by All-Pro DT Fletcher Cox, who notched a career-high 10.5 sacks and ranked second in the NFL in QB hits (34) (according to radar360)
- In 2017, the defensive line featured four players with 5-plus sacks, marking the first time since 2002 that four individual Eagles defensive linemen recorded 5-plus sacks in a single season



• Originally a fourth-round pick of the Seahawks in 1996, he played for Seattle (1996-99), Chicago (2000-03) and Washington (2004-10). Totaled 512 tackles, 62 sacks, 51 PDs, 15 forced fumbles and 12 fumble recoveries in his career

KEN FLAJOLE Linebackers



- In 2017, helped the defense overcome the loss of starting MLB Jordan Hicks in Week 7 by preparing veteran LB Nigel Bradham to take over the radio and call the defense. Bradham led Eagles LBs with 85 tackles (67 solo) and had a career-high 8 PDs, adding 12 tackles (10 solo) and a sack during the team's Super Bowl LII-winning postseason run
- In 2016, Hicks led all NFL LBs with 5 INTs
- Has coached every defensive position in his 38-year coaching career
- · Served as the St. Louis Rams' defensive coordinator from 2009-2011 and coached the Carolina Panthers LBs from 2003-08
- Spent 21 years coaching in the college ranks prior to entering the NFL in 1998
- Played collegiately at Pacific Lutheran and Wenatchee Valley CC

TIM HAUCK Safeties

4th year in Philadelphia



- In 2017 and 2018, S Malcolm Jenkins earned back-to-back Pro Bowls after leading the Eagles in tackles both years. In 2016, Jenkins returned 2 INTs for TDs and Rodney McLeod set career highs in tackles (117), INTs (3) and PDs (10)
- · Served as the defensive coordinator and CBs coach for UNLV from 2013-14
- Enjoyed a 13-year NFL playing career and appeared in 183 regular-season games. Totaled 357 tackles, 16 PDs, six FFs, four FRs and 162 special teams tackles
- Played in 51 games for the Eagles (1999-2002) and logged 158 tackles on defense and 47 tackles on special teams. Started alongside Brian Dawkins in 1999 and finished second on the team with 122 tackles
- Was a two-time first-team All-American safety at Montana

JUSTIN PEELLE Tight Ends

7th year in Philadelphia



• In 2018, Zach Ertz set the NFL record for receptions (franchise record 116) by a TE, surpassing the previous mark of 110 by Jason Witten in 2012. Ertz's 116 receptions ranked 2nd in the NFL, trailing only Saints WR Michael Thomas (125). In ad-

- dition to Ertz's 2018 success, rookie Dallas Goedert registered 33 catches for 334 yards and 4 touchdowns
- Eagles TEs excelled during the team's 2017 Super Bowl season. Philadelphia was one of just two teams in the NFL to boast two TEs with at least 5 receiving TDs (Ertz and Trey Burton). Ertz was named to his first career Pro Bowl after finishing 3rd among NFL tight ends with 824 receiving yards and logging a career-high 8 TDs
- Drafted by the Chargers in 4th round in 2002. Played TE for 10 seasons in NFL with San Diego, Miami, Atlanta and San Francisco. Caught 123 passes and 12 TDs

JEFF STOUTLAND Offensive Line/ Run Game Coordinator





- Originally joined the Eagles as the team's offensive line coach in 2013 and took on the added responsibility of run game coordinator during the 2018 offseason
- Following the 2018 season, T Lane Johnson and G Brandon Brooks were voted to the Pro Bowl, while C Jason Kelce was named first-team All-Pro by the Associated Press
- In 2017, coached one of the most dominant offensive lines in the NFL. Philadelphia's line paved the way for a ground attack that ranked 3rd in the NFL in rushing offense (132.2 yards per game) and 4th in rushing average (4.47 yards per carry). T Lane Johnson and G Brandon Brooks were voted to their first career Pro Bowls, while Johnson and C Jason Kelce earned AP All-Pro recognition. Helped the Eagles overcome a season-ending injury to All-Pro LT Jason Peters in Week 7 by preparing second-year T Halapoulivaati Vaitai to step into the starting lineup
- Coached one of the best lines in the nation at Alabama from 2011-12 and helped the team to a National Championship in 2012

PRESS TAYLOR Quarterbacks

7th year in Philadelphia

- Joined the Eagles as an offensive quality control coach in 2013, added the responsibility of assistant quarterbacks coach in 2016 and was promoted to quarterbacks coach during the 2018 offseason
- In Taylor's first season as quarterbacks coach (2018), Carson Wentz ranked 3rd in the NFL with a team-record 69.6 (279-of-401) completion percentage, trailing only Drew Brees (74.4%) and Kirk Cousins (70.1%) (min. 400 attempts). Wentz also

- ranked 7th in the NFL with a career-high 102.2 passer rating (min. 400 attempts)
- Philadelphia's QBs excelled during the 2017 season. Wentz received his first career Pro Bowl nod and was named Associated Press second-team All-Pro after leading the Eagles to an 11-2 record and ranking 2nd in the NFL with a franchise-record 33 passing TDs. Following a season-ending injury to Wentz, Nick Foles led Philadelphia to its first Super Bowl title, recording a 100-plus passer rating in all three playoff games and earning Super Bowl LII MVP honors
- In 2016, his first season with the added responsibilities of assistant QBs coach, worked with rookie Wentz and helped him set a team and all-time NFL rookie record with 379 completions
- Lettered two years as a QB at Marshall after transferring from Butler Community College, where he led the school to two JUCO championships (2007-08)

CORY UNDLIN Defensive Backs

5th year in Philadelphia



- During Philadelphia's 2017 Super Bowl LII-winning campaign, Undlin coaches an Eagles defense that produced the 4th-most takeaways in the league (31) and ranked 3rd in third-down defense (32.2%). On the year, Philadelphia gave up just 24 TD receptions, which marked the fewest TD catches surrendered by an Eagles defense since 2008 (19)
- Coached the safety tandem of Jenkins and Rodney McLeod in 2016 and helped McLeod set career highs in tackles (117), INTs (3) and PDs (10). In his first year coaching Eagles DBs (2015), Jenkins earned his first career trip to the Pro Bowl
- Spent three years with the Denver Broncos prior to arriving in Philadelphia and worked with three Pro Bowl DBs in 2014 -Agib Talib, Chris Harris Jr., and T.J. Ward

CARSON WALCH Wide Receivers

2nd year in Philadelphia



- Promoted to wide receivers coach during the 2019 offseason after originally joining the Eagles coaching staff in 2018 as the assistant wide receivers coach
- During his first season with the Eagles (2018). Walch worked with a unit that featured veteran wide receivers Alshon Jeffery and Nelson Agholor. Under Walch's direction, Jeffery recorded his highest receiving yardage (843) and reception totals (65) in a single season since 2014, despite missing the first three games of



- the regular season. Agholor recorded career highs in receptions (64) and yards after the catch (350)
- Came to Philadelphia after two seasons with the Edmonton Eskimos as offensive coordinator/receivers coach (2017) and receivers/passing game coordinator (2016)
- From 2013-14, served as an offensive quality control coach with the Chicago Bears, where he worked with Eagles offensive coordinator and former Bears wide receivers coach Mike Groh
- An All-American, all-region and all-conference running back, receiver and return specialist for Winona State from 1996-99. During his final season, was named a regional finalist for the Harlon Hill Award, which is earned by the top player in NCAA Division II football

MIKE BARTRUM Assistant Tight Ends

1st year in Philadelphia



- Played for the Eagles from 2000-2006 as a tight end and long snapper and returned to Philadelphia in the 2019 offseason as the team's assistant tight ends coach. Most recently, served as the head coach at Meigs High School in Pomeroy, OH
- Signed with the Kansas City Chiefs in 1993 as a UDFA out of Marshall and went on to play 13 seasons in the NFL
- Predominately a long snapper during his NFL career, appeared in 188 career games (including playoffs) and added 11 catches for 65 yards and six touchdowns.
 Was a part of 10 playoffs teams, appeared in five Championship Games (one AFC and four NFC) and played in two Super Bowls.
 Also earned NFC Pro Bowl honors following the 2005 season
- Was a two-year starter and three-year letterman at Marshall. Totaled 109 career receptions for 1,187 yards and 10 TDs

MATTHEW HARPER Assistant Wide Receivers

7th year in Philadelphia



- Enters his seventh year in Philadelphia and his first as assistant wide receivers
- Has spent the majority of his tenure with the Eagles as the assistant special teams coach (2013-14 and 2016-18). Also worked as assistant defensive backs coach in 2015
- During his time working with Philadelphia's special teams, the Eagles have fielded some of the top units and individual specialists in the NFL. In 2018, first-year punter Cameron Johnston set single-season franchise records in gross

(48.15) and net averages (42.7), while ranking third and fourth in the NFL, respectively, in both categories. In 2017, rookie kicker Jake Elliott enjoyed a historic rookie campaign, kicking the longest regular-season (61 yards vs. NYG in Week 3) and postseason FGs (53 yards in the Divisional Round vs. Atl.) in franchise and NFL rookie history

- In 2014, the Eagles ranked first in Rick Gosselin's annual Dallas Morning News special teams ranking
- Was as a coaching intern and G.A. at Oregon from 2009-12. Played two seasons as a safety at Oregon (2006-07) after transferring from City College of San Francisco

ROY ISTVAN Assistant Offensive Line

1st year in Philadelphia



- Joins the Eagles from Keiser University, where he served as the Seahawks assistant head coach, offensive coordinator and offensive line coach during the school's inaugural football season in 2018
- Prior to his year at Keiser, served as the offensive coordinator and offensive line coach at Cornell University from 2014-16
- Began his coaching career in 1990 as a GA at Southern Connecticut State University, where he worked alongside Eagles offensive line/run game coordinator Jeff Stoutland who served as the Owls offensive coordinator from 1988-92
- Played under Stoutland at SCSU and went on to coach at his alma mater for 11 years

NATHAN OLLIE Assistant Defensive Line

1st year in Philadelphia



- Joined the Eagles coaching staff during the 2019 offseason as assistant defensive line coach. Prior to coming to Philadelphia, spent the 2018 season as the defensive line coach at Eastern Kentucky
- Served as a GA at the University of Tennessee from 2015-17 where he worked with Eagles defensive end Derek Barnett
- Played defensive line at Ball State from 2010-13. Was a three-time All-Mid-American Conference selection, was a captain as a senior in 2013 and was also named the team's defensive MVP

RYAN PAGANETTI Assistant Linebackers/ Game Management

5th year in Philadelphia

 Originally joined the Eagles as an analyst in March 2015, was named a coaching assistant in 2017 and worked with the linebackers. Was elevated to defensive quality control and assistant linebackers coach during the 2018 offseason and added the responsbility of game management in 2019

· Played running back at Dartmouth

T.J. PAGANETTI Assistant Running Backs

4th year in Philadelphia



- Enters 4th season on Philadelphia's coaching staff and first as the team's assistant running backs coach
- Originally joined the organization in 2013 as an analyst working with the offense and quarterbacks. Re-joined the team in 2017 as the offensive quality control/ assistant offensive line coach
- Held numerous stints with the Oregon Ducks football program including undergraduate intern (2007-2008) and student assistant coach (2009-2012). After two seasons with the Eagles as an analyst (2013-14), returned to Oregon as a Graduate Assistant/Linebackers coach

SPENCER PHILLIPS Assistant Quarterbacks

4th year in Philadelphia



- Promoted to offensive quality control/ assistant quarterbacks during the 2018 offseason. Originally joined the Eagles as a coaching assistant/assistant to the head coach during the 2016 offseason
- In his first season working with the quarterbacks, Carson Wentz ranked 3rd in the NFL with a team-record 69.6 (279-of-401) completion percentage. Wentz also registeredcareer-high 102.2 passer rating (min. 400 attempts)
- Spent 2015 as the defensive quality control coach at Samford University
- Was an All-Conference quarterback at West Los Angeles Junior College before transferring to Murray State University

LUKE THOMPSON Assistant Special Teams

1st year in Philadelphia



- Joined the Eagles coaching staff during the 2019 offseason from Lafayette College where he served as the Leopards' defensive coordinator and linebackers coach from 2017-18
- Coached in the collegiate ranks for 20 years, including two stints at Georgetown University (2014-16, defensive coordinator/linebackers coach; 2006-12, special teams coordinator/linebackers coach). Also served as the special teams coordinator and linebackers coach for Army from 2012-13



 A graduate of Assumption College in Worcester, MA, began his coaching career in 1998 at Bowdoin College

DINO VASSO Assistant Secondary

4th year in Philadelphia



- During the 2017 Super Bowl campaign, the Eagles defense produced the 4thmost takeaways in the league (31). On the year, Philadelphia's secondary gave up 24 TD receptions, which marks the fewest TDs surrendered by an Eagles defense since 2008 (19)
- Served as a coaching assistant with the Kansas City Chiefs (2013-15). Worked primarily with the secondary in K.C.
- Was a four-year DB at New Hampshire
- A native of Crum Lynne, PA, lettered in football at Ridley H.S. in Folsom, PA

MATT BURKE Defensive Special Assistant

1st year in Philadelphia



- Joined the Eagles coaching staff during the 2019 offseason and brings 15 years of NFL coaching experience to Philadelphia. Most recently served as the defensivecoordinator of the Miami Dolphins from 2017-18
- In his first season as Miami's defensive coordinator (2017), the Dolphins defense improved from 29th overall in the NFL to 16th. Additionally, Miami's run defense improved from 30th in 2016 to 14th in 2017
- Coached linebackers for the Cincinnati Bengals from 2014-15 and the Detroit Lions from 2009-13
- While working in Detriot, coached under current Eagles defensive coordinator and former Lions head coach Jim Schwartz. Began NFL coaching career with the Tennessee Titans in 2004 and spent the next five years working under Schwartz, who served as the Titans defensive coordinator from 2001-08.
- A native of Hudson, MA, played safety at Dartmouth

G.J. KINNE Offensive Special Projects





 Joined the Eagles coaching staff after spending the 2018 season as an offensive analyst/quarterbacks coach at the University of Arkansas. Began his coaching career in 2017 as a graduate assistant at SMU

- A former quarterback and wide receiver, spent time on the Philadelphia Eagles practice squad from 2013-15
- Originally entered the NFL in 2012 as an undrafted free agent quarterback with the New York Jets and finished NFL playing career as a member of the New York Giants practice squad in 2015. Last played football as a member of the Saskatchewan Roughriders in 2016
- Played collegiately at Tulsa and finished his three-year career ranked 2nd in school history in passing yards (9,472), total offense (10,831) and passing touchdowns (81). Was also a three-time team captain for the Golden Hurricane

JOE PANNUNZIO Director of Team Development

3rd year in Philadelphia



- Re-joined the Eagles staff during the 2019 offseason after spending the 2017-18 seasons at the University of Alabama
- Originally joined the Eagles in 2015 as thedirector of personnel operations
- Before entering the NFL with the Eagles in 2015, spent four years as the University of Alabama's director of football operations

WR NELSON AGHOLOR 13





DOB: May 24, 1993 (Age 26)

Tampa,

Berkeley Pren



MOST RECEIVING YARDS

EAGLES PLAYERS SINCE 2017

Zach Ertz	2,353
Alshon Jeffery	1,847
Nelson Agholor	1,734

MOST RECEIVING TDS

EAGLES PLAYERS SINCE 2017

Alshon Jeffery	18
Zach Ertz	17
Nelson Agholor	15

Zach Ertz 17	
Nelson Agholor 15	

MOST RECEPTIONS

EAGLES PLAYERS SINCE 2017

223	Zach Ertz
149	Nelson Agholor
146	Alshon Jeffery

D1-15 (20th overall)

by Philadelphia

THREE-STEP DROP

If he could be a superhero: The Flash

First job: Cashier at PDQ

Hobbies: Cooking. "My best meal is rice, pork chops and plantains."

Pregame ritual: Calls his mother on the phone to pray with her

Best player he has faced: "Patrick Peterson is a great competitor."

Favorite books: Things Fall Apart by Chinua Achebe & Oh, the Places You'll Go by Dr. Seuss

Three favorite throwback jerseys: Michael Jordan, Emsley A. Laney High School; Reggie Bush. USC: Charlie Ward. Florida State

CAREER HIGHLIGHTS

Recorded a career-high 9 catches for 84 yards in Super Bowl LII at NE (2/4/18). Tied for the 2nd-most receptions in Eagles playoff history, behind Brent Celek's 10 catches on 1/18/09 at Arizona

SEASON HIGHLIGHTS

2019 - PHILADELPHIA EAGLES (6/6)

- Posted a season-high-tying 8 receptions for 50 yards and a careerhigh-tying 2 TDs vs. Det. (9/22/19). Became the fifth player in Eagles history to log 8+ receptions and 1+ TD in back-to-back games, joining Terrell Owens (9/25/05-10/2/05), Irving Fryar (11/3/96-11/10/96), Mike Quick [11/24/85-12/1/85] and **Bud Grant** (11/30/52-12/7/52)
- Recorded his 3rd career 100+ yard game after leading the offense with 107 yards and 1 TD on 8 receptions at Atl. (9/15/19). Caught a 4-yard TD pass from Carson Wentz on fourthand-goal in the third quarter

WR NELSON AGHOLOR 13



CAREER STATISTICS									
	RECEIVING OFF SNAPS								
Year	Team	GP/S	Rec	Yds	Avg	Lg	TD	No	Pct
2015	Philadelphia	13/12	23	283	12.3	53t	1	671	58%
2016	Philadelphia	15/14	36	365	10.1	40t	2	883	78%
2017	Philadelphia	16/10	62	768	12.4	72t	8	813	72%
2018	Philadelphia	16/16	64	736	11.5	83t	4	985	90%
2019	Philadelphia	6/6	23	230	10.0	43	3	385	90%
Totals 66/58		208	2,382	11.5	83t	18			
			PLA	YOFFS					
2017	Philadelphia	3/3	15	167	11.1	42	0	154	74%
2018	Philadelphia	2/2	4	38	9.5	13	0	107	90%
Totals		5/5	19	205	10.8	42	0		
		ADDIT	ONAI	L STAT	ISTIC	S			
Fumbl	les/Lost: <u>3/1</u> - 20	118 (1/0), 2	2016 (1)	<i>(0)</i> , 2015	(1/1)				
Fumbl	e Recovery TD:	1 - 11/16/1	17 vs. C	hi.					

	CAREER	HIGHS
Receptions	9	2/4/18 at NE (SB)
Receiving Yards	141	12/3/17 at Sea.
Receiving Long	72t	10/8/17 vs. Ari.
Receiving TDs	2	2x, last: 9/22/19 vs. Det.

Rushing: 9-53 (5.9 avg.) - 2018 (3-32), 2017 (1-7), 2016 (5-14) Postseason: 5-41

SEASON HIGHLIGHTS (Continued)

2018 - PHILADELPHIA EAGLES (16/16, 2/2)

[8.2 avg.] - 2018 (1-12), 2017 (4-29) **Passing:** 1-of-1 for 15 yards - 9/6/18 vs. Atl. **Kickoff Returns:** 5-92 (18.4 avg.) in 2016

- Posted his first career multi-TD game in the 24-0 playoff-clinching victory at Was. (12/30/18)
- Led the Eagles with a season-high 116 yards in the 32-30 win vs. Hou. (12/23/18), marking the 2nd-highest single-game total of his career (141 yards on 12/3/17 at Seattle)
- In the third quarter of the Texans game, caught an 83yard TD pass from **Nick Foles** that gave the Eagles a 23-16 lead. The score was the longest receiving TD by an Eagle since **DeSean Jackson** caught a 91-yard TD from **Michael Vick** on 12/12/10 at Dallas
- With the score tied and just 2:39 remaining in the game, caught a crucial 4th-and-1 pass from Carson Wentz for a 12-yard gain to set up a game-winning 43-yard FG by Jake Elliott in the 25-22 win vs. NYG (11/25/18)
- Led the team with 91 yards on 3 catches in the 34-13 win at NYG (10/11/18), including a season-long 58-yard reception in the second quarter that set up a 10-yard TD pass from Carson Wentz to Zach Ertz on the next play
- Recorded a season-high-tying 8 receptions for 88 yards at TB (9/16/18). Became just the second player in Eagles history to post 8+ receptions in 3 straight games

	2019 GAME-BY-GAME STATISTICS (PHI)									
					RE	CEIVIN	G		SN	APS
Date	Орр		GP/S	Rec	Yds	Avg	Lg	TD	No	Pct
Sep 8	Was	W	1/1	2	11	5.5	7	0	59	80%
Sep 15	at Atl	L	1/1	8	107	13.4	43	1	78	96%
Sep 22	Det	L	1/1	8	50	6.3	20t	2	75	99%
Sep 26	at GB	W	1/1	0	0	0.0	0	0	56	90%
Oct 6	NYJ	W	1/1	1	20	20.0	20	0	61	90%
Oct 13	at Min	L	1/1	4	42	10.5	23	0	56	86%
Oct 20	at Dal									
Oct 27	at Buf									
Nov 3	Chi									
Nov 17	NE									
Nov 24	Sea									
Dec 1	at Mia									
Dec 9	NYG									
Dec 15	at Was									
Dec 22	Dal									
Dec 29	at NYG									
Totals	•	•	6/6	23	230	10.0	43	3	385	90%



WR J.J. ARCEGA-WHITESIDE 19



6-2 | 225 ® Rookie

DOB: Dec. 31, 1996 (Age 22)

Roebuck, South Carolina

Dorman High School



Stanford

D2b-19 (57th overall) by Philadelphia

THREE-STEP DROP

First job: Interned for former Secretary of State Condoleezza Rice in college

Bucket list: Front row at Real Madrid vs. Barcelona soccer match

Surprisingly good at: "I'm good at eating fast. It's kind of nasty. All my friends think it's impressive how I am always the first one to finish their food."

If he could play another sport:

Basketball, Philadelphia 76ers

Favorite athlete growing up: Cristiano Ronaldo

Favorite meal: Spaghetti fettuccine with either chicken or shrimp

Favorite music: Hip-hop

Moment left starstruck:

"When I was in high school, we had a 7-on-7 tournament and Steve Smith was there. He came up, spoke to me, and handed me his game gloves. He was giving me advice and I didn't hear anything because I was just too starstruck."

Originally selected by the Eagles in the 2nd round (57th overall) of the 2019 NFL Draft, J.J. Arcega-Whiteside played collegiately at Stanford, where he produced the 2nd-most receiving TDs (28) in school history. As a junior in 2018, he garnered All-Pac-12 honors after leading the conference in receiving TDs (14) and ranking 3rd in receiving yards (1,059).

MOST RECEIVING TDS

NCAA FBS PLAYERS IN 2018

John Ursua (Hawaii)	16
David Sills (West Virginia)	15
Jerry Jeudy (Alabama)	14
J.J. Arcega-Whiteside* (Stan.)	14
P. Williams (Colorado St.)	14

* Led Pac-12 Conference

STANFORD ALL-TIME HISTORY

Ken Margerum (1977-80)	30
J.J. Arcega-Whiteside (2015-18)	28
Troy Walters (1996-99)	26
Deronnie Pitts (1997-2000)	24
Justin Armour (1992-94)	20

MOST YARDS PER RECEPTION

NCAA FBS PLAYERS IN 2018

Hakeem Butler (Iowa State)	22.0	
Jerry Jeudy (Alabama)	19.3	
CeeDee Lamb (Oklahoma)	17.8	
Marqise Brown (Oklahoma)	17.6	
Tylan Wallace (Oklahoma State)	17.3	
Travis Fulgham (Old Dominion)	17.2	
J.J. Arcega-Whiteside (Stanford)	16.8	

COLLEGE HIGHLIGHTS

- Totaled 135 receptions for 2,219 yards (16.4 avg.) and 28 TDs in 33 games at Stanford. Finished with the 2nd-most receiving TDs in school history
- As a junior in 2018, garnered All-Pac-12 honors after leading the conference in receiving TDs (14) and ranking 3rd in receiving yards (1,059)

WR J.J. ARCEGA-WHITESIDE 19



CAREER STATISTICS									
	RECEIVING OFF SI				NAPS				
Year	Team	GP/S	Rec	Yds	Avg	Lg	TD	No	Pct
2019 Philadelphia 6/1		2	14	7.0	10	0	148	35%	
Totals		6/1	2	14	7.0	10	0		

CAREER HIGHS						
Receptions 1 2x, last:9/22/19 vs Det						
Receiving Yards	10	9/22/19 vs Det				
Receiving Long	10	9/22/19 vs Det				
Receiving TDs						

COLLEGE HIGHLIGHTS (Continued)

- Led the team with 63 receptions and his 1,059 receiving yards ranked 5th in school single-season history. His 14 TDs also tied for 3rd-most in the nation
- Notched a team-high 48 receptions for 781 yards and 9 TDs in 2017, earning All-Pac-12 honorable mention
- Saw action in 12 games in 2016, recording 24 receptions for 379 yards and a team-high 5 TDs

TRA	NC	VC.	TIN	PINC
I RA	II D	AЬ	ΙIU	143

2019 Drafted by PHI in 2nd round (57th overall) Signed 4-year contract



	2019 GAME-BY-GAME STATISTICS (PHI)									
			RE	CEIVIN	G		SN	SNAPS		
Date	Орр		GP/S	Rec	Yds	Avg	Lg	TD	No	Pct
Sep 8	Was	W	1/0	0	0			0	5	7%
Sep 15	at Atl	L	1/0	1	4	4.0	4	0	75	93%
Sep 22	Det	L	1/1	1	10	10.0	10	0	55	72%
Sep 26	at GB	W	1/0	0	0			0	6	10%
Oct 6	ИУЛ	W	1/0	0	0			0	2	3%
Oct 13	at Min	L	1/0	0	0			0	5	8%
Oct 20	at Dal									
Oct 27	at Buf									
Nov 3	Chi									
Nov 17	NE									
Nov 24	Sea									
Dec 1	at Mia									
Dec 9	NYG									
Dec 15	at Was									
Dec 22	Dal									
Dec 29	at NYG									
Totals			6/1	2	14	7.0	10	0	148	35%

BIRDSEED

Arcega-Whiteside majored in international relations while at Stanford and interned at the office of Condoleezza Rice. He delivered mail, screened calls and responded to emails on behalf of Rice throughout his internship.

Arcega-Whiteside was born in Zaragoza, Spain, and moved to South Carolina at age 6. He learned English as a third language and has lived in several countries, including Spain, Portugal and Italy. He is also the son of Joaquin Arcega and Valorie Whiteside, who both played basketball professionally overseas.

Arcega-Whiteside prepped at Dorman (SC) High School, where he was the school's career leader in receptions (207), receiving yards (3,779) and TDs (38), while averaging 18.2 yards per catch as a three-year varsity starter. He also lettered in basketball and track and field.

DE DEREK BARNETT 96



6-3 | 259 # 3rd Year

DOB: June 25, 1996 (Age 23)

Brentwood, Tennessee

Brentwood Academy



Tennessee D1-17 (14th overall) by Philadelphia

MOST TACKLES FOR LOSS

EAGLES PLAYERS IN 2017

	16	Brandon Graham
	13	Vinny Curry
	11	Malcolm Jenkins
	9	Derek Barnett
Ī	9	Tim Jernigan
		·

THREE-STEP DROP

First job: Worked on a farm cutting grass and weeding

Bucket list: Travel to Africa

Prized possession: His old college and high school jerseys

Desired talent: Ability to sing

If he could play another sport: Baseball

Best player he ever lined up against: Jason Peters in practice

Player he models his game after: Patriots DE Michael Bennett

Favorite movie: Boyz n the Hood

Favorite meal: Crab legs

Originally selected by the Eagles with the 14th-overall pick in the 2017 NFL Draft, Derek Barnett was named to the PFWA All-Rookie Team after finishing his debut season with 5.0 sacks. He also recovered the Tom Brady fumble forced by Brandon Graham in the fourth quarter of Super Bowl LII, which is regarded as one of the most important plays in franchise history.

MOST SACKS

EAGLES PLAYERS IN 2017

Brandon Graham	9.5
Fletcher Cox	5.5
Derek Barnett	5.0
Chris Long	5.0
Vinny Curry	3.0

EAGLES ROOKIE HISTORY (SINCE 1982)

Corey Simon (2000)	9.5
Derrick Burgess (2001)	6.0
Fletcher Cox (2012)	5.5
Mike Mamula (1995)	5.5
Derek Barnett (2017)	5.0
Trent Cole (2005)	5.0

At the University of Tennessee, Barnett set a school record with 33.0 career sacks, breaking the previous mark of 32.0 set by Pro Football Hall of Famer and Eagles legend Reggie White (1980-83).

CAREER HIGHLIGHTS

- Named to the PFWA All-Rookie
 Team in 2017 after producing the
 most sacks (5.0) by an Eagles rookie
 since Fletcher Cox (5.5) during the
 2012 season
- Delivered on the most important defensive play of **Super Bowl LII** when he recovered the fumble on **Brandon Graham**'s fourth-quarter strip-sack of Patriots QB **Tom Brady**. The takeaway set up a 46-yard FG by **Jake Elliott** that gave the Eagles a 41-33 lead with 1:05 remaining

DE DEREK BARNETT 96





MOTHER'S INSPIRATION

Barnett considers his mother, Christine, his best friend and inspiration. Christine, who works in a UPS warehouse and at times has held three jobs to support her three children, instilled a humble attitude in Barnett at an early age.

"She always told me, 'Stay humble and put your head down and just work.' I think I get that attitude from her. Even though she worked a lot, she was still always there and made sure I had everything I needed."

Barnett noted in his pre-draft *Players' Tribune* article that his mother deserves to be taken care of for all of her hard work, but she admirably prefers to live her life as usual.

"She's already told me that she's going to keep her same job at the UPS warehouse — on her feet, sweating, sorting packages on a tight deadline — even after I make it to the league."



NFL DRAFT COVER LETTER

Prior to the 2017 NFL Draft, Barnett penned a letter in *The Players' Tribune* to the league's general managers.

"I just thought it was a great way to express my feelings, and my mom thought it would be a good idea to get that letter out as well."

Barnett expressed his admiration for Reggie White, whose career sacks record he broke at the University of Tennessee, but assured readers that his work was not done yet.

"Right now, you might know me as the kid who broke Reggie White's sack record at Tennessee, but that's not the only thing I'm going to be remembered for by the time I leave this game. I promise you that."



REGGIE WHITE'S RECORD

As a junior at the University of Tennessee in 2016, Barnett set a new school record with 33.0 career sacks, surpassing the previous record of 32.0 set by Pro Football Hall of Famer and Eagles legend Reggie White (1980-83). After breaking the record, Barnett received a phone call from Sara White.

"She was just congratulating me on everything I've accomplished. Even though I broke the record, I told her Reggie is still Reggie. I don't think I'm better than Reggie. It meant a lot."

Barnett admires the games of several other NFL players, past and present. "I like watching [Patriots DE] Michael Bennett play. I like his demeanor. He uses his hands very well. When I was younger, [Pro Football Hall of Famer and former Giants DE] Michael Strahan was one of the best to do it. I look up to a lot of those guys."

MAKING AN IMPRESSION

Prior to the 2017 NFL Combine, Barnett caught the flu and his numbers were not as good as he originally anticipated. However, that did not keep him from making an impression on NFL teams, especially the Eagles.

"I caught the flu a few days before we ran, and I knew I probably wasn't going to test my best. But I knew it was an important job interview and I knew I had to go out there and grind it out. I told myself to just go out there and do my best and control what I can control, and I did so."

BIRDSEED

Barnett lettered at Brentwood Academy (Brentwood, TN), where he earned all-state honors as a defensive end. As a senior, Barnett recorded 60 tackles, 18 TFL, 5.5 sacks and 1 FF and helped lead his team to a state semifinal berth.

Barnett began playing football at an early age as both a guard and defensive end. He developed an immediate love for the game.

"The first time I picked it up, I started playing football in fifth grade, and I always used to play backyard football when I was younger. When I picked it up the first day of practice I had a blast, and I knew I was going to go a long way with it."

Barnett majored in communication studies at Tennessee.

DE DEREK BARNETT 96



							CARE	ER STA	ATISTI	CS								
					TACKLES	;				PASS D	EFENSE				FUMBLE	S	DEF S	NAPS
Year	Team	GP/S	Total	Solo	Asst	TFL	Sacks	Int	Yds	Lg	TD	PD	QPH	FF	FR	Yds	No	Pct
2017	Philadelphia	15/0	25	18	7	9	5.0	0	0		0	0	32	1	2	0	424	41%
2018	Philadelphia	6/6	19	13	6	4	2.5	0	0		0	0	15	0	0	0	235	23%
2019	Philadelphia	6/6	18	14	4	4	2.0	0	0		0	0	13	1	0	0	306	76%
Totals		27/12	62	45	17	17	9.5	0	0		0	0	60	2	2	0		
								PLAYO	FFS									
2017	Philadelphia	3/0	3	3	0	1	1.0	0	0		0	0	8	1	1	-3	83	40%
2018	Philadelphia	0/0			•	,	PLACI	ED ON II	NJURED	RESER\	/E (SHO	JLDER)	ON 10/25	5/18	•			
Totals	i	3/0	3	3	0	1	1.0	0	0		0	0	8	1	1	-3		
							NDITIO	MAI C	TATIC	TIOC								

ADDITIONAL STATISTICS

Fumble Recovery TD: 12/25/17 vs. Oak. Blocked FG: 10/29/17 vs. SF Blocked PAT: 12/17/17 at NYG Blocked FG Recovery: 10/29/17 vs. SF

	CAREER	HIGHS
Tackles	5	2x, last: 9/23/18 vs. Ind.
Sacks	2.0	2x, last: 11/19/17 at Dal.
INTs		
PDs		
FFs	1	3x, last: 9/26/19 at GB
FRs	1	3x, last: 2/4/18 at NE (SB)

SEASON HIGHLIGHTS

2019 - PHILADELPHIA EAGLES (6/6)

- Sacked Jets QB David Fales in the fourth quarter of the win vs. NYJ (10/6/19)
- Recorded a strip-sack of Packers QB Aaron Rodgers (recovered by Brandon Graham) to set up an Eagles TD drive in the second quarter of the win at GB (9/26/19). Marked his 3rd career strip-sack and first since the 2017 NFC Championship Game on 1/21/18 vs. Minnesota (Case Keenum)

2018 - PHILADELPHIA EAGLES (6/6, 0/0)

- Sacked Titans QB Marcus Mariota for a 7-yard loss in the second quarter at Ten. (9/30/18). Recorded 1.0+ sacks in back-to-back games for the first time in his career
- Produced his third-career multi-sack game after totaling
 1.5 sacks against Colts QB Andrew Luck vs. Ind. (9/23/18).
 Also registered a career-high-tying 5 tackles (3 solo)

2017 - PHILADELPHIA EAGLES (15/0, 3/0)

- Named to the PFWA **All-Rookie Team** after producing the most sacks (5.0) by an Eagles rookie since **Fletcher Cox** (5.5) during the 2012 season
- Delivered on the most important defensive play of Super Bowl LII when he recovered the fumble on Brandon Graham's fourth-quarter strip-sack of Patriots QB Tom Brady. The takeaway set up a 46-yard FG by Jake Elliott that gave the Eagles a 41-33 lead with 1:05 remaining

	2	019	GAMI	E-BY	-GAN	IE ST	ATIS	STIC	S (F	HI)		
Date	Opp	,	GP/S	Tot	Solo	Sk	Int	PD	FF	FR	Snaps	Pct
Sep 8	Was	W	1/1	4	3	0.0	0	0	0	0	52	81%
Sep 15	at Atl	L	1/1	3	3	0.0	0	0	0	0	50	76%
Sep 22	Det	L	1/1	3	2	0.0	0	0	0	0	43	67%
Sep 26	at GB	W	1/1	4	3	1.0	0	0	1	0	61	75%
Oct 6	NYJ	W	1/1	2	2	1.0	0	0	0	0	43	73%
Oct 13	at Min	L	1/1	2	1	0.0	0	0	0	0	57	80%
Oct 20	at Dal											
Oct 27	at Buf											
Nov 3	Chi											
Nov 17	NE											
Nov 24	Sea											
Dec 1	at Mia											
Dec 9	NYG											
Dec 15	at Was											
Dec 22	Dal											
Dec 29	at NYG											
Totals			6/6	18	14	2.0	0	0	1	0	306	76%



LB NIGEL BRADHAM 53



6-2 241 8th Year

DOB: Sept. 4, 1989 (Age 30)



Wakulla High School



Florida State D4a-12 (105th overall) by Buffalo Acquired: FA-Buf-16

THREE-STEP DROP

First job: Stocked frozen foods in the dairy section at Winn-Dixie. "I quit after three days. It was too cold!"

"Welcome to the NFL" moment:
Having to hit former NFL fullback
Vonta Leach his rookie year. "I was
sore after that one."

Unique training methods: Yoga

NFL players he looked up to growing up: Derrick Brooks & Ray Lewis

If he could play another sport, what position: First or third base for the Miami Marlins

Three favorite throwback jerseys:
Deion Sanders, Atlanta Falcons;
Derrick Brooks, Tampa Bay
Buccaneers; Dick Butkus,
Chicago Bears

Nigel Bradham (pronounced BRAD-em) has produced more tackles (308), sacks (5.0), FFs (3) and PDs (19) than any Eagles LB since he joined the team in 2016. Bradham, who was signed by Philadelphia to a 5-year contract extension in the 2018 offseason, played a key role on the Eagles' Super Bowl LII-winning defense in 2017.

MOST TACKLES

EAGLES PLAYERS IN 2018

Malcolm Jenkins	136
Nigel Bradham*	97
Jordan Hicks*	89
Corey Graham	82
Rasul Douglas	60

EAGLES PLAYERS IN 2017

Malcolm Jenkins	119
Jalen Mills	86
Nigel Bradham*	85
Rodney McLeod	78
Mychal Kendricks*	72

EAGLES PLAYERS IN 2016

Rodney McLeod	117	
Malcolm Jenkins	114	
Nigel Bradham*	99	
Jordan Hicks*	95	
Jalen Mills	67	

^{*} Eagles linebackers

SEASON HIGHLIGHTS

2019 - PHILADELPHIA EAGLES (6/6)

With the Packers trailing, 34-27, and facing second-and-goal at the PHI 3 with 0:28 remaining, intercepted an Aaron Rodgers pass (tipped by Craig James) in the end zone and returned it 22 yards to seal the win

2018 - PHILADELPHIA EAGLES (15/15, 2/2)

 Registered 8 tackles (7 solo), 2 TFL, career-high-tying 2 PDs and 1 QB pressure and hit in the 16-15 win at Chi. (1/6/19) in the Wild Card round

LB NIGEL BRADHAM 53



							CARE	ER STA	ATISTI	CS								
					TACKLES	;				PASS D	EFENSE			ı	FUMBLE	S	DEF S	SNAPS
Year	Team	GP/S	Total	Solo	Asst	TFL	Sacks	Int	Yds	Lg	TD	PD	QPH	FF	FR	Yds	No	Pct
2012	Buffalo	16/11	47	27	20	2	0.0	0			0	1	0	0	1	0	395	36%
2013	Buffalo	16/2	38	21	17	1	0.0	0			0	0	0	0	0		285	25%
2014	Buffalo	14/14	102	65	37	6	2.5	1	0	0	0	7	7	2	0		805	74%
2015	Buffalo	11/11	57	42	15	4	1.0	0			0	4	3	0	0		728	67%
2016	Philadelphia	16/16	99	67	32	7	2.0	1	28	28	0	5	2	2	1	0	990	97%
2017	Philadelphia	15/15	85	67	18	5	1.0	0			0	8	2	1	1	37	923	90%
2018	Philadelphia	15/15	97	77	20	3	2.0	0			0	4	3	0	1	0	920	89%
2019	Philadelphia	6/6	27	21	6	0	0.0	1	22		0	2	1	0	0		358	88%
Totals		109/90	552	387	165	28	8.5	3	50	28	0	31	18	5	4	37		
								PLAYO	FFS									
2017	Philadelphia	3/3	12	10	2	1	1.0	0			0	1	1	0	0		206	100%
2018	Philadelphia	2/2	16	13	3	2	0.0	0			0	2	1	0	0		135	96%
Totals	,	5/5	28	23	5	3	1.0	0			0	3	2	0	0			
							DDITIO	NAI S	ZITATE	TICS								

Special Teams Tackles: 28 - 2016 (3), 2015 (1), 2014 (1), 2013 (13), 2012 (10) Fumble Recovery TD: 11/19/17 at Dallas (Dak Prescott fumble forced by Derek Barnett)

	CAREER	HIGHS
Tackles	14	12/22/16 vs. NYG
Sacks	1.5	9/28/14 at Hou.
INTs	1	3x, last: 9/26/19 at GB
PDs	2	6x, last: 1/6/19 at Chi. (WC)
FFs	1	5x, last: 12/10/17 at LAR
FRs	1	4x, last: 10/7/18 vs. Min.



BIRDSEED

Bradham was a consensus five-star prospect and earned Parade All-America honors after finishing his career at Wakulla High School with over 430 tackles and 20 sacks. As a senior in 2007, Bradham earned first-team 3A All-State honors and was named the Tallahassee Democrat All-Big Bend Defensive Player of the Year, compiling 145 tackles, 8 sacks and 4 INTs. He was a finalist for the 2008 U.S. Army Player of the Year award and earned a spot in the U.S. Army All-American Bowl.

Bradham graduated from Florida State in December 2011 with a degree in social science.





@5trey_

SEASON HIGHLIGHTS (Continued)

- Sacked Giants QB Eli Manning and recorded 1 PD in the 34-13 win at NYG (10/11/8)
- Recovered a fumble by Vikings RB Roc Thomas in the fourth quarter vs. Min. (10/7/18). Has recovered a fumble in each of the last three seasons with the Eagles
- Posted 7 tackles (3 solo) and 1.0 sack of Buccaneers QB Ryan Fitzpatrick in his season debut at TB (9/16/18)

2017 - PHILADELPHIA EAGLES (15/15, 3/3)

- Led Eagles LBs with 85 tackles (67 solo) and had a careerhigh 8 PDs. Added 12 tackles (10 solo), 1.0 sack and 1 PD during the team's Super Bowl LII-winning postseason run
- Sacked Falcons QB Matt Ryan on third down in the third quarter of the NFC Divisional Playoff vs. Atl. (1/13/18). Helped set up a scoring drive that culminated with a gamewinning, 37-yard FG by Jake Elliott
- Forced a fumble of Rams WR Tavon Austin on a lateral play that was picked up by Brandon Graham and returned for the victory sealing TD in the 43-35 win at LAR (12/10/17)
- Recovered the fumble on a Derek Barnett strip-sack of Cowboys QB Dak Prescott and returned it 37 yards for his first career TD at Dal. (11/19/17)

2016 - PHILADELPHIA EAGLES (16/16)

- Led Eagles LBs with 99 tackles (67 solo) and a career-high 7 TFL while tying for the team-lead with 2 FFs
- Totaled a career-high 14 tackles vs. NYG (12/22/16)
- Intercepted Bears QB Jay Cutler in the third quarter at Chi. (9/19/16). Returned it 28 yards to Chicago's 2-yard line to set up a Carson Wentz-to-Trey Burton TD

LB NIGEL BRADHAM 53



	2	019	GAMI	E-BY	-GAN	IE ST	ATIS	STIC	S (F	HI)		
Date	Opp)	GP/S	Tot	Solo	Sk	Int	PD	FF	FR	Snaps	Pct
Sep 8	Was	W	1/1	9	6	0.0	0	0	0	0	64	100%
Sep 15	at Atl	L	1/1	4	3	0.0	0	0	0	0	66	100%
Sep 22	Det	L	1/1	3	3	0.0	0	1	0	0	63	98%
Sep 26	at GB	W	1/1	6	6	0.0	1	1	0	0	81	100%
Oct 6	NYJ	W	1/1	3	1	0.0	0	0	0	0	55	93%
Oct 13	at Min	L	1/1	2	2	0.0	0	0	0	0	29	41%
Oct 20	at Dal											
Oct 27	at Buf											
Nov 3	Chi											
Nov 17	NE											
Nov 24	Sea											
Dec 1	at Mia											
Dec 9	NYG											
Dec 15	at Was											
Dec 22	Dal											
Dec 29	at NYG											
Totals			6/6	27	21	0.0	1	2	0	0	358	88%

	2	018	GAMI	E-BY	-GAN	IE ST	ATI	STIC	S (F	PHI)			
Date	Opp)	GP/S	Tot	Solo	Sk	Int	PD	FF	FR	Snaps	Pct	
Sep 6	Atl	W	0/0		SUSPENDED BY NF								
Sep 16	at TB	L	1/1	7	3	1.0	0	0	0	0	47	81%	
Sep 23	Ind	W	1/1	2	2	0.0	0	0	0	0	41	69%	
Sep 30	at Ten	L	1/1	6	4	0.0	0	0	0	0	57	80%	
Oct 7	Min	L	1/1	8	6	0.0	0	0	0	1	59	95%	
Oct 11	at NYG	W	1/1	6	6	1.0	0	1	0	0	64	98%	
Oct 21	Car	L	1/1	7	5	0.0	0	0	0	0	59	100%	
Oct 28	at Jax	W	1/1	7	6	0.0	0	1	0	0	62	97%	
Nov 11	Dal	L	1/1	9	8	0.0	0	0	0	0	69	100%	
Nov 18	at NO	L	1/1	5	3	0.0	0	0	0	0	70	100%	
Nov 25	NYG	W	1/1	7	5	0.0	0	0	0	0	62	100%	
Dec 3	Was	W	1/1	5	3	0.0	0	0	0	0	45	100%	
Dec 9	at Dal	L	1/1	11	10	0.0	0	0	0	0	99	100%	
Dec 16	at LAR	W	1/1	7	6	0.0	0	0	0	0	76	100%	
Dec 23	Hou	W	1/1	6	6	0.0	0	0	0	0	65	100%	
Dec 30	at Was	W	1/1	4	4	0.0	0	2	0	0	45	100%	
Totals	'		15/15	97	77	2.0	0	4	0	1	920	89%	
					PLAY	OFFS	;						
Jan 6	at Chi	W	1/1	8	7	0.0	0	2	0	0	64	100%	
Jan 13	at NO	L	1/1	8	6	0.0	0	0	0	0	71	92%	
Totals		,	2/2	16	13	0.0	0	2	0	0	135	96%	



SEASON HIGHLIGHTS (Continued)

2015 - BUFFALO BILLS (11/11)

Registered 57 tackles (42 solo), 1.0 sack and 4 PDs

2014 - BUFFALO BILLS (14/14)

- Set career highs in tackles (102) and sacks (2.5)
- Recorded the first INT of his career when he picked off Texans QB Ryan Fitzpatrick at Hou. (9/28/14)

2013 - BUFFALO BILLS (16/2)

■ Finished with 38 tackles (21 solo) and also posted a career-high 13 special teams tackles

2012 - BUFFALO BILLS (16/11)

 Started the final 11 contests of his rookie season and recorded 47 tackles (27 solo). 1 PD and 1 FR

COLLEGE HIGHLIGHTS

- Appeared in 53 games (39 starts) at Florida State. During his four-year career, recorded 306 tackles (189 solo), 21.5 TFL and 9.0 sacks. Led the Seminoles in tackles in three consecutive seasons (2009-11)
- Earned All-ACC honorable mention honors in 2011 and was named the Seminoles' MVP after totaling a team-high 86 tackles with 5 PDs, 2 sacks and 2 INTs
- In 2009, received honorable mention Sophomore All-American honors from *College Football News* after starting 12 games and leading the team with 93 tackles (61 solo)

TRANSACTIONS

2012	Drafted by BUF in 4th round (105th overall)
	Signed 4-year contract
7/30/14	Suspended by NFL for 1 game
9/8/14	Activated from reserve/suspended list
3/10/16	Agreed to terms with PHI on 2-year contract
3/14/18	Agreed to terms with PHI on 5-year contract
6/29/18	Suspended by NFL for 1 game
9/7/18	Activated from Reserve/Commissioner
	Exempt List

G BRANDON BROOKS 79





Milwaukee, Wisconsin

Riverside University High School





Miami (Ohio) D3b-12 (76th overall) by Houston Acquired: FA-Hou-16

THREE-STEP DROP

First jersey: Ray Allen, Milwaukee Bucks

If he could be any superhero:

Deadpool, The Flash, or Wolverine

First job: Worked on the grounds crew in college at Miami. Landscaped and poured concrete

Best players he has faced: Geno Atkins and Ndamukong Suh

Hobbies: Golfing and reading

Favorite Halloween costume: The Black Ranger from *Power Rangers*

Three favorite throwback jerseys: Reggie White, Philadelphia Eagles; Satchel Paige; George Gervin

Favorite Philadelphia restaurant: Ralph's Italian Resturant

Favorite books: Zero to One by
Peter Thiel, Outliers by Malcolm
Gladwell, and The Road to
Character by David Brooks

One of the top offensive guards in the NFL, Brandon Brooks has been voted to the Pro Bowl following each of the last two seasons. Originally selected by the Texans in the 3rd round (76th overall) of the 2012 NFL Draft, Brooks signed a 5-year contract with the Eagles during the 2016 offseason.

CAREER HIGHLIGHTS

- Started all 16 regular-season games and both of the team's postseason contests in 2018. Earned **Pro Bowl** honors for the second-consecutive season
- Earned his first career Pro Bowl nod after playing an integral role on the Eagles' Super Bowl LIIwinning offensive line. In 2017, helped the team rank 3rd in the NFL in offensive points (414, tied) and rushing offense (132.2) and 7th in total offense (365.8)
- Started 14 games at right guard in his first season with the Eagles in 2016
- In 2015, started 14 games for Houston, opening 13 contests at right guard and 1 at left guard. Also started the Texans' Wild Card game vs. KC (1/9/16)
- Opened 15 games for the Texans at right guard in 2014 and paved the way for the Texans ground game to accumulate 2,161 yards, the 2nd-most rushing yards in a single season in franchise history and the 5th-highest total in the NFL that season. Was part of an offensive line that surrendered just 26 sacks, marking the 4thbest total in the NFL
- Became a full-time starter in 2013 and opened 15 contests for the Texans at right guard

COLLEGE HIGHLIGHTS

 Started 41 of the 45 games he played for the Miami University (Ohio) RedHawks and was a three-time All-Mid-American Conference selection



G BRANDON BROOKS 79





COMMENCEMENT SPEECH

In May 2018, Brooks returned to his alma mater at Miami (Ohio) to deliver a commencement speech to a graduating class of more than 4,000 students. His inspirational speech highlighted his battle with anxiety and also touched on the importance of having a positive outlook on life.


"I am proud of a number of accomplishments I achieved this year - Pro Bowl, Super Bowl - but I am especially proud of defeating the anxiety that has affected me in the past. Truth be told - today I'm feeling a little anxious, but I've learned through therapy to not worry or care about making a mistake. Why? Because the best thing about life is that it goes on."

AN EARLY INFLUENCE

Brooks cites his former neighbor, Jarrod Johnson, as the biggest influence on his football career. Johnson, a former offensive lineman, played with the San Diego Chargers, the Pittsburgh Steelers and the Sacramento Surge of the World League. The two still talk to this day.

BIRDSEED

Brooks took up football at the age of 12 when he played tight end and middle linebacker for the Riverside Tigers. He cites his former neighbor, Jarrod Johnson, as the biggest influence on his football career. Johnson, a former offensive lineman himself, played with the San Diego Chargers, the Pittsburgh Steelers and the Sacramento Surge of the World League. The two still talk to this day.



		CAREE	R STATIS	TICS			
			STA	RTS	OFF S	NAPS	
Year	Team	GP/S	LG	RG	No	Pct	
2012	Houston	6/0	0	0	110	10%	
2013	Houston	15/15	0	15	1043	93%	
2014	Houston	15/15	0	15	985	89%	
2015	Houston	14/14	1	13	981	83%	
2016	Philadelphia	14/14	0	14	991	87%	
2017	Philadelphia	16/16	0	16	1077	95%	
2018	Philadelphia	16/16	0	16	1087	99%	
2019	Philadelphia	6/6	0	6	406	95%	
Totals		102/96	1	95			
		P	LAYOFFS				
2012	Houston	2/0	0	0	63	40%	
2015	Houston	1/1	0	1	64	100%	
2017 Philadelphia		3/3	0	3	207	100%	
2018	Philadelphia	2/2	0	2	82	69%	
Totals		8/6	0	6			

COLLEGE HIGHLIGHTS (Continued)

- Registered 287 knockdowns and 47 touchdown-resulting blocks, including 35 touchdown-resulting blocks on the RedHawks' 40 rushing touchdowns during his career
- Made the switch to right guard for his senior season (2011) and started all 12 games, earning an appearance in the East-West Shrine Game
- Missed the beginning of his junior season (2010) with an injury, but returned to start two games at left tackle and four games at left guard, helping the RedHawks go 6-0 in those contests. Despite the injury, earned All-MAC second-team honors for a second-consecutive season
- As a sophomore in 2009, earned second-team All-MAC honors after starting 12 games at left tackle and registering 12 touchdown-resulting blocks
- Was named the RedHawks Freshman of the Year as a redshirt freshman in 2008 after he started all 12 games at left guard and recorded 70 knockdowns

TRANSACTIONS

2012 Drafted by HOU in 3rd round (76th overall)

Signed 4-year contract

3/9/16 Agreed to terms with PHI on a 5-year contract

RB COREY CLEMENT 30



5-10 | 220 # 3rd Year

DOB: Nov. 2, 1994 (Age 24)

Glassboro, New Jersey

Glassboro High School



Wisconsin
UDFA ('17) by Philadelphia

MOST SUPER BOWL RECEIVING YARDS

NFL ROOKIE HISTORY

1	09	Chris Matthews (XLIX)
1	09	Torry Holt <i>(XXXIV)</i>
1	07	Cris Collinsworth (XVI)
1	00	Corey Clement (LII)

THREE-STEP DROP

Prized possession: His college degree

Desired talent: Ability to sing like Bruno Mars

Surprisingly good at: Making breakfast

If he could play another sport, what position: NBA point guard

Player he models his game after: Le'Veon Bell

Favorite athletes growing up: Marshall Faulk, Derek Fisher, Steve Nash, Barry Sanders

Favorite TV show: Friends

Signed by Philadelphia as an undrafted free agent in 2017, Corey Clement (pronounced CLEM-int) became the first undrafted Eagle to register 1,200+ all-purpose yards (1,294) in their first two NFL seasons since Derrick Witherspoon from 1995-96 (1,737). Clement caught a team-high 100 receiving yards in Super Bowl LII and fielded the snap on the "Philly Special," one of the most memorable trick plays in league history.

MOST OFFENSIVE TDS

EAGLES RUNNING BACKS SINCE 2017

Corey Clement	8
Wendell Smallwood	6
Jay Ajayi	5
Jordan Howard	5

MOST ALL-PURPOSE YARDS

UNDRAFTED EAGLES (FIRST TWO SEASONS)

D. Witherspoon (1995-96)	1,737
Bosh Pritchard (1942, '46)	1,325
Vaughn Hebron (1993-94)	1,319
Corey Clement (2017-18)	1,294
Hal Giancanelli (1953-54)	1,163

CAREER HIGHLIGHTS

- Posted a career-high 100 receiving yards in Super Bowl LII, including a 22-yard TD reception. Became just the fourth rookie in NFL history with 100+ receiving yards in the Super Bowl, joining Chris Matthews (109 XLIX with Seattle), Torry Holt (109 XXXIV with St. Louis) and Cris Collinsworth (107 XVI with Cincinnati)
- Fielded the snap on one of the most memorable trick plays in NFL history in Super Bowl LII, known as the "Philly Special," when Nick Foles caught a TD from Trey Burton on fourth down

RB COREY CLEMENT 30



								CARE	ER ST	ATISTI	CS									
				F	RUSHIN	G			R	ECEIVIN	G			OFF 9	NAPS		KIC	K RETU	RNS	
Year	Team	GP/S	Att	Yds	Avg	Lg	TD	Rec	Yds	Avg	Lg	TD	TYS	No	Pct	Ret	Yds	Avg	Lg	TD
2017	Philadelphia	16/0	74	321	4.3	28	4	10	123	12.3	28	2	444	256	23%	2	49	24.5	35	0
2018	Philadelphia	11/0	68	259	3.8	32	2	22	192	8.7	23	0	451	238	22%	13	333	25.6	48	0
2019	Philadelphia	4/0	0	0			0	0	0			0	0	3	1%	3	73	24.3	26	0
Totals		31/0	142	580	4.1	32	6	32	315	9.8	28	2	895			18	455	25.3	48	0
									PLAYO	FFS										
2017	Philadelphia	3/0	6	33	5.5	14	0	10	139	13.9	55	1	172	61	29%	2	47	23.5	25	0
2018	Philadelphia	0/0						PLA	ACED OI	N INJUR	ED RES	ERVE (KNEE) (N 12/1	1/18			•		
Totals		3/0	6	33	5.5	14	0	10	139	13.9	55	1	172	61	29%	2	47	23.5	25	0
							A	DITIO	MAI C	ETATIS	TIPE				<u> </u>					

ADDITIONAL STATISTICS

Fumbles/Lost: 4/0 - 2018 (4/0) Special Team Fumbles/Lost: 4/2 - 2019 (2/2); /2018 (2/0) Punt Returns: 6-17 - 2018 (6-17) 2-Pt Conversions: 1 rush at Dal. (11/19/17) Special Teams Tackles: 15 - 2019 (1); 2018 (4); 2017 (10) Postseason Special Teams Tackles: 1 - 2017 (1)

	CAREER HIGHS										
Rush Attempts	16	9/23/18 vs. Ind.									
Rushing Yards	56	9/23/18 vs. Ind.									
Rushing Long	32	11/25/18 vs. NYG									
Rushing TDs	2	11/5/17 vs. Den.									
Receptions	5	2x, last: 9/16/18 at TB									
Receiving Yards	100	2/4/18 at NE (SB)									
Receiving Long	55	2/4/18 at NE (SB)									
Receiving TDs	1	3x, last: 2/4/18 at NE (SB)									
Scrimmage Yards	108	2/4/18 at NE (SB)									
Offensive TDs	3	11/5/17 vs. Den.									
Kickoff Returns	4	2x, last: 11/18/18 at NO									
Kickoff Return Yards	114	11/18/18 at NO									
Kickoff Return Long	48	11/18/18 at NO									



SEASON HIGHLIGHTS

2018 - PHILADELPHIA EAGLES (11/0, 0/0)

- Totaled career highs in receptions (22), receiving yards (192) and scrimmage yards (451). Also led the team in kickoff return yards (333) and kickoff return average (25.6)
- Registered a career-long 32-yard run in the second quarter of the 25-22 win vs. NYG (11/25/18). Marked the 2nd-longest play from scrimmage of his career (55-yard reception on 2/4/18 vs. New England in Super Bowl LII)
- Recorded career highs in kickoff returns (4) and kickoff return yards (114) and registered the longest kickoff return (48 yards) of his career at NO (11/18/18)
- Produced career highs in rush attempts (16) and rushing yards (56) in the 20-16 win vs. Ind. (9/23/18)
- Rushed for a game-tying (7-7), 15-yard TD in the second quarter at TB (9/16/18). The score tied for the longest rushing TD of his career (also 9/24/17 vs. N.Y. Giants)

2017 - PHILADELPHIA EAGLES (16/0, 3/0)

Posted a career-high 100 receiving yards in Super Bowl LII, including a 22-yard TD reception. Became just the fourth rookie in NFL history with 100+ receiving yards in the Super Bowl, joining Chris Matthews (109 - XLIX with Seattle), Torry Holt (109 - XXXIV with Seattle) and Cris Collinsworth (107- XVI with Cincinnati)

BIRDSEED

Clement prepped at Glassboro HS (Glassboro, NJ), where he was coached by Mark Maccarone. He was selected to the Semper Fidelis All-American Bowl after finishing his high school career with an outstanding 6,245 rushing yards, 34 rushing TDs and 90 total TDs. Clement, who set the New Jersey state record with 479 yards against Gloucester City, earned first-team all-state honors after rushing for 2,323 yards and 33 TDs while also recording 47 tackles and 8.0 sacks as a senior. He also ran for 2,510 yards and 36 total TDs as a junior and tallied 1,205 rushing yards and 15 TDs as a sophomore Clement is the son of Latanya and Steve Clement. He majored in life sciences communication at the University of Wisconsin and interned at Merrill Lynch during the summer of 2016.



@CoreyClement_6



@yeroc_

DT FLETCHER COX 91



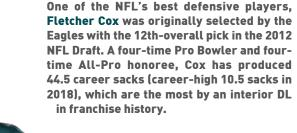
6-4 310 # 8th Year

DOB: Dec. 13, 1990 (Age 28)

Yazoo City, Mississippi



Yazoo City High School



AP	AP	AP	AP
2014	2015	2017	2018
PRO BOWL	PRO BOWL	PRO BOWL	PRO BOW



Mississippi State D1-12 (12th overall) by Philadelphia

CAREER SACKS

ALL-TIME EAGLES INTERIOR DL





FLETCHER COX 44.5

ANDY HARMON 39.5





KEN CLARKE 32.5

COREY SIMON

MOST SACKS

EAGLES PLAYERS IN 2018

10.5	Fletcher Cox
9.0	Michael Bennett
6.5	Chris Long
4.0	Brandon Graham
3.0	Jordan Hicks

THREE-STEP DROP

Favorite meal: Mom's baked beans, mac and cheese, grilled chicken and pork chops

Best player he has ever faced: Cowboys T Tyron Smith

If he could play another sport, what position: First baseman, New York Yankees

First jersey owned: LaDanian Tomlinson, San Diego Chargers

Three favorite throwback jerseys:
Michael Jordan, Chicago Bulls;
Ronnie Lott, San Francisco 49ers;
Ken Griffey Jr., Cincinnati Reds

CAREER HIGHLIGHTS

- Is a four-time **Pro Bowl** selection (2015-18), the most ever by an Eagles DT
- Earned first-team All-Pro honors from the Associated Press for the first time in his career after producing a career-high 10.5 sacks in 2018. Also voted second-team All-Pro in 2014, 2015 and 2017
- His 44.5 career sacks are the most by an interior DL in Eagles history. Ranks 7th in team history, behind **Reggie White** (124.0), **Trent Cole** (85.5), **Clyde Simmons** (76.0), **Hugh Douglas** (54.5), **Greg Brown** (50.5) and **Brandon Graham** (45.5)

SEASON HIGHLIGHTS

2018 - PHILADELPHIA EAGLES (16/16, 2/2)

 Named to the Pro Bowl and voted firstteam All-Pro by the Associated Press after logging a career-high 10.5 sacks

DT FLETCHER COX 91



							CARE	ER STA	TISTI	CS								
					TACKLES	;				PASS D	EFENSE			FUMBLES			DEF SNAPS	
Year	Team	GP/S	Total	Solo	Asst	TFL	Sacks	Int	Yds	Lg	TD	PD	QPH	FF	FR	Yds	No	Pct
2012	Philadelphia	15/9	65	46	19	7	5.5	0	0		0	2	24	0	0	0	509	49%
2013	Philadelphia	16/16	66	44	22	1	3.0	0	0		0	3	21	0	1	3	882	73%
2014	Philadelphia	16/16	70	59	11	7	4.0	0	0		0	0	14	1	3	21	921	80%
2015	Philadelphia	16/16	104	80	24	16.5	9.5	0	0		0	0	32	3	2	0	983	81%
2016	Philadelphia	16/16	53	34	19	10	6.5	0	0		0	4	21	1	1	0	773	76%
2017	Philadelphia	14/14	35	23	12	4	5.5	0	0		0	3	34	1	2	20	608	59%
2018	Philadelphia	16/16	53	38	15	15	10.5	0	0		0	1	74	1	1	0	830	80%
2019	Philadelphia	6/6	17	13	4	4	0.0	0	0		0	1	14	0	0	0	296	73%
Totals		115/109	463	337	126	64.5	44.5	0	0		0	14	233	7	10	44		
								PLAYO	FFS									
2013	Philadelphia	1/1	3	3	0	0	0.0	0	0		0	0	0	0	0	0	61	85%
2017	Philadelphia	3/3	13	10	3	2	1.0	0	0		0	0	13	0	0	0	178	86%
2018	Philadelphia	2/2	7	4	3	1	0.0	0	0		0	0	5	0	0	0	96	68%
Totals	;	6/6	23	17	6	3	1.0	0	0		0	0	18	0	0	0		

ADDITIONAL STATISTICS

Fumble Recovery TDs: 2 - 9/10/17 at Washington (20 yards); 9/7/14 at Jacksonville (17 yards)

	CAREER HIGHS											
Tackles	13	12/7/14 vs. Sea.										
Sacks	3.0	2x, last: 12/30/18 at Was.										
INTs												
PDs	2	10/12/17 at Car.										
FFs	2	10/11/15 vs. NO										
FRs	1	10x, last: 12/23/18 vs. Hou.										



THE MECHANIC

One of Cox's passions off the field is fixing up old cars. In fact, he believes he'd most likely work as a mechanic if he wasn't playing football. "I didn't have much of a choice. It runs in the family," said Cox, who now has his own drag racing team using a 1991 Ford Mustang drag radial, which is driven by Shawn Ayers. The team competes in professional events around the country.



@fcoxx_91



@fcoxx_91

SEASON HIGHLIGHTS (Continued)

- Earned NFC Defensive Player of the Week honors after leading the Eagles defense with a career-high-tying 3.0 sacks along with 4 solo tackles (4 TFL), 1 FF and 6 QB pressures and hits in the 24-0 win at Was. (12/30/18)
- Recovered a key fourth-quarter fumble following a stripsack of Texans QB Deshaun Watson by Chris Long in the 32-30 win vs. Hou. (12/23/18). His 10 career FRs are tied for the 4th-most in Eagles all-time history, behind Mike Jarmoluk (12, 1949-55), Reggie White (11, 1985-92) and Vic Sears (11, 1941-53).
- Totaled 7 QB pressures and hurries, including 1.5 sacks, and added 3 tackles (1 TFL) at Dal. (12/9/18)
- Sacked Buccaneers QB Ryan Fitzpatrick in the first quarter at TB (9/16/18). Also totaled a season-high 7 tackles (5 solo), 2 TFL and a team-high 7 QB pressures and hits
- Recorded 1.5 sacks and 1 TFL along with a team-leading 7 QB pressures and hits vs. Atl. (9/6/18)

2017 - PHILADELPHIA EAGLES (14/14, 3/3)

- Was named to his third consecutive Pro Bowl and earned second-team All-Pro honors from the Associated Press
- Posted a team-high-tying 13 QB pressures and hits along with 1.0 sack and a team-leading 2 TFL during the Eagles' Super Bowl LII-winning postseason run
- Totaled a team-high 8 QB pressures and hits in Super **Bowl LII** at NE (2/4/18)
- Recorded a season-high 7 tackles and sacked Falcons QB Matt Ryan in the Divisional Playoff win vs. Atl. (1/13/18)
- Recovered a forced fumble by Vinny Curry in the third quarter to set up a game-tying 35-yard FG by Jake Elliott in the 19-10 victory vs. Oak. (12/25/17)

DT FLETCHER COX 91



	2019 GAME-BY-GAME STATISTICS (PHI)												
Date	Орр)	GP/S	Tot	Solo	Sk	Int	PD	FF	FR	Snaps	Pct	
Sep 8	Was	W	1/1	2	2	0.0	0	0	0	0	42	66%	
Sep 15	at Atl	L	1/1	1	1	0.0	0	1	0	0	49	74%	
Sep 22	Det	L	1/1	0	0	0.0	0	0	0	0	46	72%	
Sep 26	at GB	W	1/1	2	2	0.0	0	0	0	0	61	75%	
Oct 6	NYJ	W	1/1	6	4	0.0	0	0	0	0	46	78%	
Oct 13	at Min	L	1/1	6	4	0.0	0	0	0	0	52	73%	
Oct 20	at Dal												
Oct 27	at Buf												
Nov 3	Chi												
Nov 17	NE												
Nov 24	Sea												
Dec 1	at Mia												
Dec 9	NYG												
Dec 15	at Was												
Dec 22	Dal												
Dec 29	at NYG												
Totals	Totals			17	13	0.0	0	1	0	0	296	73%	

SEASON	HIGHLIGHTS ((Continued)
---------------	--------------	-------------

- Made an impact play to preserve a 31-29 lead late in the third quarter at NYG (12/17/17) when he sacked Giants QB Eli Manning on a 2-point conversion attempt
- Provided a boost to the Eagles defense at Car. (10/12/17) after missing 2 games due to a calf injury. With Carolina leading, 10-3, in the second quarter, bulled Panthers G **Trai Turner** into QB **Cam Newton** to force an errant pass that was intercepted by **Rasul Douglas** inside the CAR 20. The turnover led to an Eagles TD that tied the game, 10-10. Philadelphia never trailed again following the score. Also recorded a half-sack of Newton at the end of the first half to push Carolina out of FG range
- Sealed the victory for Philadelphia in the season opener at Was. (9/10/17) when he grabbed a fourth-quarter fumble and returned it 20 yards for his second career TD. Also stripsacked Redskins QB Kirk Cousins in the first quarter

2016 - PHILADELPHIA EAGLES (16/16)

- Voted to the Pro Bowl for the second time in his career after tying for the 5th-most sacks (6.5) by an NFL DT, trailing only Geno Atkins (9.0), Aaron Donald (8.0), Gerald McCoy (7.0) and Leonard Williams (7.0)
- Posted 1.5 sacks of Redskins Cousins vs. Was. (12/11/16), marking his fifth-career multi-sack game
- Named NFC Defensive Player of the Month for September 2016 after totaling 3.0 sacks and 1 FF in three contests
- Sacked Steelers QB Ben Roethlisberger twice and forced him to fumble once (recovered by Brandon Graham) as part of an 8-tackle effort vs. Pit. (9/25/16)
- With a sack of Browns QB **Robert Griffin III** vs. Cle. (9/11/16), became the ninth player since 1982 to record a sack on opening day in at least four of his first five NFL seasons

	2	018	GAME	E-BY	GAN	IE ST	ATIS	STIC	S (P	HI)		
Date	Opp	,	GP/S	Tot	Solo	Sk	Int	PD	FF	FR	Snaps	Pct
Sep 6	Atl	W	1/1	2	2	1.5	0	0	0	0	65	93%
Sep 16	at TB	L	1/1	5	4	1.0	0	0	0	0	46	79%
Sep 23	Ind	W	1/1	5	3	0.5	0	0	0	0	52	88%
Sep 30	at Ten	L	1/1	2	2	0.0	0	0	0	0	60	85%
Oct 7	Min	L	1/1	3	1	0.0	0	0	0	0	53	85%
Oct 11	at NYG	W	1/1	6	3	1.0	0	0	0	0	45	69%
Oct 21	Car	L	1/1	2	2	0.0	0	0	0	0	45	76%
Oct 28	at Jax	W	1/1	2	2	0.0	0	1	0	0	53	83%
Nov 11	Dal	L	1/1	6	4	0.0	0	0	0	0	56	81%
Nov 18	at NO	L	1/1	2	2	0.0	0	0	0	0	49	70%
Nov 25	NYG	W	1/1	3	2	0.0	0	0	0	0	49	79%
Dec 3	Was	W	1/1	3	3	1.0	0	0	0	0	40	89%
Dec 9	at Dal	L	1/1	3	1	1.5	0	0	0	0	79	80%
Dec 16	at LAR	W	1/1	3	2	1.0	0	0	0	0	57	75%
Dec 23	Hou	W	1/1	2	1	0.0	0	0	0	1	49	75%
Dec 30	at Was	W	1/1	4	4	3.0	0	0	1	0	32	71%
Totals			16/16	53	38	10.5	0	1	1	1	830	80%
PLAYOFFS												
Jan 6	at Chi	W	1/1	4	2	0.0	0	0	0	0	54	84%
Jan 13	at NO	L	1/1	3	2	0.0	0	0	0	0	42	55%
Totals			2/2	7	4	0.0	0	0	0	0	96	68%



SMALL-TOWN ROOTS

Cox grew up in the small town of Yazoo, MS, which has a population of less than 30,000 people.

Cox's graduating class was just 100 students.

HIGH SCHOOL STANDOUT

Cox attended Yazoo City HS (Yazoo, MS), where he recorded 104 tackles, 10 sacks, 1 INT and 1 FR as a senior. Cox notched 103 tackles, 11 sacks and 2 INTs (one of which he returned for a TD) during his junior season. He also played basketball and participated in track in the second leg of the 4×100 meter team.

DE VINNY CURRY 75



6-3 279 # 8th Year

DOB: June 30, 1988 (Age 31)

Neptune, New Jersey

Neptune High School



Marshall D2b-12 (59th overall) by Philadelphia Acquired: FA-19

THREE-STEP DROP

First jobs: Stocking milk in a grocery store at 16 and washing dishes at a nursing home at 17

Hobbies: Fashion, bowling, watching movies

If he could play another sport, what team/ position: Point guard, N.Y. Knicks

Collects: Jordans (over 600 pairs)

Favorite Halloween costume:
The Ultimate Warrior

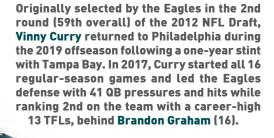
Favorite meal: Crab

Favorite movie: Friday

Favorite TV show: Martin

Three favorite throwback jerseys: Jerome Brown, Philadelphia Eagles; Allen Iverson, Philadelphia 76ers; Michael Jordan, Chicago Bulls

Favorite quote: "To be the man, you gotta beat the man!" - Ric Flair



QB PRESSURES & HITS

EAGLES PLAYERS IN 2017

Vinny Curry	41	
Chris Long	38	
Fletcher Cox	36	
Derek Barnett	32	
Brandon Graham	26	

MOST TACKLES FOR LOSS

EAGLES PLAYERS IN 2017

Brandon Graham	16	
Vinny Curry	13	
Malcolm Jenkins	11	
Derek Barnett	9	
Tim Jernigan	9	

SEASON HIGHLIGHTS

2019 - PHILADELPHIA EAGLES (6/0)

Sacked Jets QB Luke Falk in the third quarter of the Eagles' 10.0-sack performance (tied for 2nd-most in franchise history) in the win vs. NYJ (10/6/19)

2018 - TAMPA BAY BUCCANEERS (12/7)

 Posted 21 tackles (15 solo), 5 TFLs and 2.5 sacks in his only season with the Buccaneers

2017 - PHILADELPHIA EAGLES (16/16, 3/3)


- Finished the regular season with the most QB pressures and hits (41) on the Eagles defense. Also ranked 2nd on the team with a career-high 13 TFLs, behind Brandon Graham (16)
- Recorded 10 tackles (6 solo) and 9 QB pressures and hits during the Eagles'
 Super Bowl LII-winning playoff run

DE VINNY CURRY 75



							CARE	ER ST <i>i</i>	TISTI	es								
					TACKLES	5				PASS D	EFENSE			F	UMBLE	S	DEF S	SNAPS
Year	Team	GP/S	Total	Solo	Asst	TFL	Sacks	Int	Yds	Lg	TD	PD	QPH	FF	FR	Yds	No	Pct
2012	Philadelphia	6/0	9	7	2	1	0.0	0	0		0	0	3	0	0		88	8%
2013	Philadelphia	14/0	21	17	4	1	4.0	0	0		0	5	29	0	0		317	26%
2014	Philadelphia	16/0	16	12	4	2	9.0	0	0		0	0	32	4	1	0	371	32%
2015	Philadelphia	16/0	26	16	10	4.5	3.5	0	0		0	0	40	0	0		427	35%
2016	Philadelphia	16/0	27	19	8	6	2.5	0	0		0	0	22	0	0		435	43%
2017	Philadelphia	16/16	48	32	16	13	3.0	0	0		0	1	41	1	0		578	56%
2018	Tampa Bay	12/7	21	15	6	5	2.5	0	0		0	0	12	0	0		445	43%
2019	Philadelphia	6/0	8	4	4	1	1.0	0	0		0	0	8	0	0		128	32%
Totals	•	102/23	176	122	54	33.5	25.5	0	0	-	0	6	187	5	1	0		
								PLAYO	FFS									
2013	Philadelphia	1/0	3	1	2	0	0	0	0		0	0	0	0	0		14	19%
2017	Philadelphia	3/3	10	6	4	0	0	0	0		0	0	9	0	0		127	62%
Totals	3	4/3	13	7	6	0	0	0	0		0	0	9	0	0			

	CAREER	HIGHS
Tackles	6	2x, last: 11/28/16 vs. GB
Sacks	2.0	2x, last: 11/26/15 at Det.
INTs		
PDs	2	12/1/13 vs. Ari.
FFs	1	5x, last: 12/25/17 vs. Oak.
FRs	1	11/10/14 vs. Car.



SEASON HIGHLIGHTS (Continued)

2016 - PHILADELPHIA EAGLES (16/0)

Ranked 4th on the Eagles defense in TFLs (6). Also produced 27 tackles (19 solo), 2.5 sacks and 10 hurries

2015 - PHILADELPHIA EAGLES (16/0)

■ Logged 26 tackles (16 solo), 4.5 TFLs and 3.5 sacks, while ranking 2nd on the team with 21 hurries

2014 - PHILADELPHIA EAGLES (16/0)

- Registered a career-high 9.0 sacks, which ranked 2nd on the Eagles defense, trailing only Connor Barwin (14.5). His career-high 4 FFs tied for the 2nd-most in the NFL, behind Ryan Kerrigan (5) and Robert Quinn (5)
- Only six NFL players posted 9.0+ sacks and 4+ FFs during the 2014 season: Curry (9.0-4), Justin Houston (22.0-4), J.J. Watt (20.5-4), Ryan Kerrigan (13.5-5), Paul Kruger (11.0-4) and Robert Quinn (10.5-5)

2013 - PHILADELPHIA EAGLES (14/0, 1/0)

■ Finished tied for the 3rd-most sacks (4.0) on the team, behind **Trent Cole** (8.0) and **Connor Barwin** (5.0)

COLLEGE HIGHLIGHTS

- Totaled 26.0 sacks, 49 TFLs and 10 FFs during his career
- Named Conference USA Defensive Player of the Year in 2011 after posting 11.0 sacks, 22 TFLs and 7 FFs as as a senior
- Earned first-team All-Conference USA honors as a junior in 2010, leading all defensive linemen in the nation in tackles (94) and ranking 5th in sacks (12.0). Also earned honorable mention all-conference accolades in 2009

DE VINNY CURRY 75



	2	019	GAMI	E-BY	-GAN	IE ST	ATI	STIC	S (F	HI)		
Date	Opp)	GP/S	Tot	Solo	Sk	Int	PD	FF	FR	Snaps	Pct
Sep 8	Was	W	1/0	2	1	0.0	0	0	0	0	22	34%
Sep 15	at Atl	L	1/0	1	1	0.0	0	0	0	0	17	26%
Sep 22	Det	L	1/0	0	0	0.0	0	0	0	0	26	41%
Sep 26	at GB	W	1/0	0	0	0.0	0	0	0	0	27	33%
Oct 6	NYJ	W	1/0	4	1	1.0	0	0	0	0	18	31%
Oct 13	at Min	L	1/0	1	1	0.0	0	0	0	0	18	25%
Oct 20	at Dal											
Oct 27	at Buf											
Nov 3	Chi											
Nov 17	NE											
Nov 24	Sea											
Dec 1	at Mia											
Dec 9	NYG											
Dec 15	at Was											
Dec 22	Dal											
Dec 29	at NYG											
Totals	•		6/0	8	4	0.0	0	0	0	0	128	32%

	2	018	GAM	E-BY	-GAN	NE ST	[ATI	STIC	es (1	TB)			
Date	Opp)	GP/S	Tot	Solo	Sk	Int	PD	FF	FR	Snaps	Pct	
Sep 9	at NO	W	1/1	1	1	1.0	0	0	0	0	48	75%	
Sep 16	Phi	W	1/1	0	0	0.0	0	0	0	0	50	63%	
Sep 24	Pit	L	1/1	3	1	0.5	0	0	0	0	55	83%	
Sep 30	at Chi	L	1/1	3	2	0.0	0	0	0	0	44	72%	
Oct 14	at Atl	L	1/1	3	3	0.0	0	0	0	0	47	70%	
Oct 21	Cle	W	0/0	INACTIVE (ANKLE)									
Oct 28	at Cin	L	0/0	INACTIVE (ANKLE)									
Nov 4	at Car	L	1/1	1	0	0.0	0	0	0	0	41	66%	
Nov 11	Was	L	0/0				NACT	TIVE (ANKL	.E)			
Nov 18	at NYG	L	0/0			- 1	NACT	TIVE (ANKL	.E)			
Nov 25	SF	W	1/0	4	3	0.0	0	0	0	0	27	42%	
Dec 2	Car	W	1/0	1	1	1.0	0	0	0	0	25	36%	
Dec 9	N0	L	1/0	2	2	0.0	0	0	0	0	17	27%	
Dec 16	at Bal	L	1/0	1 0 0.0 0 0 0 0 20 26%									
Dec 23	at Dal	L	1/0	0	0	0.0	0	0	0	0	18	35%	
Dec 30	Atl	L	1/1	2	2	0.0	0	0	0	0	53	69%	
Totals			12/7	21	15	2.5	0	0	0	0	445	43%	

TRANSACTIONS

2012 Drafted by PHI in 2nd round (59th overall)

Signed 4-year contract

2/3/16 Signed by PHI to 5-year contract

3/16/18 Released by PHI

3/17/18 Signed by TB to 3-year contract

2/12/19 Released by TB

3/21/19 Signed by PHI to 1-year contract

	2	017	GAME	-BY	-GAN	IE ST	ATI	STIC	S (P	HI)		
Date	Opp)	GP/S	Tot	Solo	Sk	Int	PD	FF	FR	Snaps	Pct
Sep 10	at Was	W	1/1	1	0	0.0	0	0	0	0	37	59%
Sep 17	at KC	L	1/1	4	4	0.0	0	0	0	0	33	62%
Sep 24	NYG	W	1/1	3	1	0.0	0	0	0	0	46	67%
Oct 1	at LAC	W	1/1	1	0	0.0	0	0	0	0	30	53%
Oct 8	Ari	W	1/1	4	4	1.0	0	0	0	0	34	57%
Oct 12	at Car	W	1/1	4	3	0.0	0	0	0	0	40	49%
Oct 23	Was	W	1/1	2	1	0.0	0	0	0	0	27	42%
Oct 29	SF	W	1/1	5	5	1.0	0	0	0	0	32	48%
Nov 5	Den	W	1/1	3	2	1.0	0	0	0	0	34	53%
Nov 19	at Dal	W	1/1	4	1	0.0	0	0	0	0	34	54%
Nov 26	Chi	W	1/1	3	2	0.0	0	0	0	0	26	47%
Dec 3	at Sea	L	1/1	1	1	0.0	0	0	0	0	35	56%
Dec 10	at LAR	W	1/1	1	0	0.0	0	0	0	0	30	62%
Dec 17	at NYG	W	1/1	4	2	0.0	0	0	0	0	46	52%
Dec 25	Oak	W	1/1	4	3	0.0	0	1	1	0	51	74%
Dec 31	Dal	L	1/1	4	3	0.0	0	0	0	0	43	63%
Totals			16/16	48	32	3.0	0	1	1	0	578	56%
					PLAY	OFFS	;					
Jan 13	Atl	W	1/1	3	2	0.0	0	0	0	0	47	75%
Jan 21	Min	W	1/1	2	1	0.0	0	0	0	0	36	54%
Feb 4	at NE	W	1/1	5	3	0.0	0	0	0	0	44	58%
Totals			3/3	10	6	0.0	0	0	0	0	127	62%



CB RONALD DARBY 21



5-11 | 193 👼 5th Year

DOB: Jan. 2, 1994 (Age 25)

Oxon Hill, Maryland



Potomac High School



Florida State D2-15 (50th overall) by Buffalo Acquired: T-Buf-17 Originally selected by Buffalo in the 2nd round (50th overall) of the 2015 NFL Draft, Ronald Darby was acquired by Philadelphia via trade in 2017. In his debut season in midnight green, Darby tied for 2nd on the defense with a career-high 3 INTs and also led the team with 7 PDs in the playoffs. In 2018, he paced the Eagles defense with 18 PDs (his most since 21 PDs in 2015).

MOST PASSES DEFENSED

EAGLES PLAYERS IN 2018

Ronald Darby	18
Jalen Mills	14
Malcolm Jenkins	11
Corey Graham	9
Avonte Maddox	7

MOST INTERCEPTIONS

EAGLES PLAYERS IN 2017

Patrick Robinson	4	
Ronald Darby	3	
Rodney McLeod	3	
Jalen Mills	3	
Several plavers tied	2	

BIRDSEED

Darby has not only excelled on the gridiron during his athletic career, he was also a high school track star. Darby was a member of the USA medley relay team that brought home a gold medal from the 2011 World Youth Championships in France.

Darby is the son of Jarina and Ronald Darby Sr. He majored in social science at Florida State.



@realronalddarby



@realronalddarby

THREE-STEP DROP

First jersey: Darrell Green, Washington Redskins

Favorite movie: Black Hawk Down

Favorite TV show: Power

Favorite meal: Hibachi

CAREER HIGHLIGHTS

- Led the Eagles with 22 tackles and 7 PDs during their Super Bowl LIIwinning playoff run in 2017
- Named the NFL's Defensive Rookie of the Year by Pro Football Focus and voted to the PFWA All-Rookie Team after recording a career-high 21 PDs and 2 INTs in 2015

SEASON HIGHLIGHTS

2019 - PHILADELPHIA EAGLES (3/3)

Intercepted Falcons QB Matt Ryan on a pass intended for WR Julio Jones and returned the ball 13 yards to the ATL 27 in the third quarter at Atl. (9/15/19). Marked his 5th INT as an Eagle

CB RONALD DARBY 21



							CARE	ER STA	TISTI	CS								
					TACKLES	;				PASS D	EFENSE			ı	FUMBLE	S	DEF 9	NAPS
Year	Team	GP/S	Total	Solo	Asst	TFL	Sacks	Int	Yds	Lg	TD	PD	QPH	FF	FR	Yds	No	Pct
2015	Buffalo	15/15	68	61	7	3	0.0	2	48	27	0	21	0	0	0	0	914	84%
2016	Buffalo	14/14	69	60	9	1	0.0	0	0		0	12	1	0	0	0	821	77%
2017	Philadelphia	8/7	39	35	4	1	0.0	3	42	37	0	11	0	0	0	0	382	37%
2018	Philadelphia	9/9	59	50	9	3	0.0	1	0		0	18	0	0	0	0	542	52%
2019	Philadelphia	3/3	17	16	1	0	0.0	1	13	13	0	5	0	0	0	0	127	31%
Totals		49/48	252	222	30	8	0.0	7	103	37	0	64	1	0	0	0		
								PLAYO	FFS									
2017	Philadelphia	3/3	22	17	5	1	0.0	0	0		0	7	0	0	0	0	203	99%
2018	Philadelphia	0/0					PL	ACED OI	N INJUR	ED RESI	ERVE (KI	NEE) ON	11/17/18	3	•	•		
Totals	1	3/3	22	17	5	1	0.0	0	0		0	7	0	0	0	0		

	CAREER	HIGHS
Tackles	10	4x, last: 9/30/18 at Ten.
Sacks		
INTs	1	7x, last: 9/15/19 at Atl.
PDs	5	2x, last: 10/21/18 vs. Car.
FFs		
FRs		

	2	019	GAMI	E-BY	-GAN	IE ST	ATIS	STIC	S (F	HI)			
Date	Орр	,	GP/S	Tot	Solo	Sk	Int	PD	FF	FR	Snaps	Pct	
Sep 8	Was	W	1/1	5	5	0.0	0	2	0	0	45	70%	
Sep 15	at Atl	L	1/1	7	6	0.0	1	3	0	0	59	89%	
Sep 22	Det	L	1/1	5	5	0.0	0	0	0	0	23	36%	
Sep 26	at GB	W			I	NACTI	VE (H	AMS1	TRING	3)			
Oct 6	NYJ	W			I	NACTI	VE (H	AMS1	RING	3)			
Oct 13	at Min	L		INACTIVE (HAMSTRING)									
Oct 20	at Dal												
Oct 27	at Buf												
Nov 3	Chi												
Nov 17	NE												
Nov 24	Sea												
Dec 1	at Mia												
Dec 9	NYG												
Dec 15	at Was												
Dec 22	Dal												
Dec 29	at NYG												
Totals			3/3	17	16	0.0	1	5	0	0	127	31%	



SEASON HIGHLIGHTS (Continued)

2018 - PHILADELPHIA EAGLES (9/9, 0/0)

- Led the Eagles defense with 18 PDs, which are his most in a single season since posting 21 PDs as a rookie with the Bills in 2015
- Posted a career-high-tying 5 PDs along with 6 tackles (5 solo) vs. Car. (10/21/18)
- Totaled a team-high 4 PDs along with 2 solo tackles (1 TFL) in the 34-13 win at NYG (10/11/18)
- Registered a career-high-tying 10 tackles at Ten. (9/30/18)
- Picked off Buccaneers QB Ryan Fitzpatrick on a ball tipped by Rodney McLeod in the first quarter at TB (9/16/18)
- Led the Eagles with a career-high 5 PDs and recorded 6 tackles (5 solo) in the win vs. Atl. (9/6/18)

2017 - PHILADELPHIA EAGLES (8/7, 3/3)

- Led the Eagles with 22 tackles (17 solo) and 7 PDs during their **Super Bowl LII**-winning playoff run
- Produced a career-high-tying 4 PDs in the NFC Championship vs. Min. (1/21/18). Also registered a career-high-tying 10 tackles (8 solo) in the Divisional Round vs. Atl. (1/13/18)
- Despite missing 8 games due to injury, ranked 2nd on the Eagles defense with a career-high 3 INTs
- Picked off Raiders QB **Derek Carr** with less than 1 minute remaining in regulation vs. Oak. (12/25/17). Set up an Eagles drive that resulted in a game-winning FG by **Jake Elliott**
- Sparked an Eagles comeback with an INT of Giants QB Eli
 Manning in the win at NYG (12/17/17)
- Intercepted Cowboys QB **Dak Prescott** in the second quarter and led the team with 8 solo tackles at Dal. (11/19/17)

2016 - BUFFALO BILLS (14/14)

- Recorded a career-high 69 tackles (60 solo) and 12 PDs
- After batting down a pass at Sea. (11/7/16), became the fastest Bills player to reach 30 career PDs
- Registered a career-high-tying 10 tackles vs. Pit. (12/11/16)

T ANDRE DILLARD 77





DOB: Oct. 3, 1995 (Age 23)



Woodinville, Washington

Woodinville, High School



Washington State D1-19 (22nd overall) by Philadelphia

BIRDSEED

Dillard attended Woodinville
(WA) High School, where he was
named All-KingCo First Team
and KingCo 4A Credit Division
Off. Lineman of the Year as a senior.

Dillard's father Mitch was an offensive lineman for the Cougars in the late 1980's.

Dillard earned a bachelor's degree in social science.



@andredillard_

THREE-STEP DROP

Surprisingly good at: Impressions

Bucket list: Vacation outside of the U.S.

If he could play another sport: Golf

Favorite meal: Cheeseburger and fries

Favorite music: Metal

Favorite athlete growing up: Shaquille O'Neal



CAREER HIGHLIGHTS

- Appeared in 42 career games, starting the final 39 at left tackle for the Cougars. Was a two-time All-Pac-12 selection
- Started all 13 games at LT as a senior in 2018, allowing just 1.0 sack and 13 total pressures in 722 pass-blocking snaps (per Pro Football Focus). Earned All-America honors and firstteam All-Pac-12 accolades
- Started all 13 games at LT as a junior in 2017 and was named All-Pac-12 honorable mention
- Received second-team All-Pac-12 recognition from Pro Football Focus after starting all 13 games at LT during his sophomore year in 2016
- As a freshman in 2015, played in 3 games at LT

TRANSACTIONS

2019 Drafted by PHI in 1st round (22nd overall)

Signed 5-year contract

CAREER STATISTICS						
			STARTS		OFF SNAPS	
Year	Team	GP/S	LT	RT	No	Pct
2019	Philadelphia	6/0	0	0	63	15%
Totals		6/0	0	0		

According to Pro Football Focus, Dillard played 722 pass-blocking snaps (T-1st among FBS offensive linemen) in 2018, allowing only 1.0 sack and 13 total pressures (1.8%).

EAGLES

CB RASUL DOUGLAS 32



6-2 | 209 # 3rd Year

DOB: Aug. 29, 1995 (Age 24)

East Orange, New Jersey $\stackrel{\wedge}{\Box}$

East Orange High School



West Virginia D3-17 (99th overall) by Philadelphia

MOST PASSES DEFENSED

EAGLES PLAYERS IN 2017

22	Jalen Mills
22	Patrick Robinson
14	Pasul Douglas

THREE-STEP DROP

Hobbies: Bowling

If he could play another sport: Shortstop, baseball

Favorite athletes growing up: Brian Dawkins, Derek Jeter, Dirk Nowitzki, Ed Reed

Moment left star struck:
When he went to the Vince Carter
basketball camp

Favorite quote: "If you don't plan, you are planning to fail."

Favorite movie: Law Abiding Citizen

Favorite TV show: Power

Favorite meal: Chicken alfredo

Rasul Douglas (pronounced RAH-sool) was selected by Philadelphia in the 3rd round (99th overall) of the 2017 NFL Draft. He played all 16 games (7 starts) in 2018 and led the Eagles defense with a career-high 3 INTs. A native of New Jersey, Douglas played collegiately at West Virginia, where he tied for the NCAA lead with 8 INTs as a senior in 2016.

MOST INTERCEPTIONS

EAGLES PLAYERS IN 2018

Rasul Douglas	3	
Avonte Maddox	2	
Several players tied	1	
EAGLES PLAYERS IN 2018		
Rasul Douglas (WVU)	8	
Tarvarus McFadden (FSU)	8	
	_	

Rasul Douglas (WVU)	8
Tarvarus McFadden (FSU)	8
Malik Hooker (Ohio State)	7
Damontae Kazee (SDSU)	7
Weston Steelhammer (AF)	7
Tedric Thompson (Colorado)	7

SEASON HIGHLIGHTS

2018 - PHILADELPHIA EAGLES (16/7, 2/2)

- Picked off Redskins QB Josh Johnson on the Redskins' first play from scrimmage in a 24-0 victory vs Was. (12/30/18). Became the first Eagle to record an INT on an opponent's first play from scrimmage since Eric Allen picked off Steve Young on a pass intended for Jerry Rice on 10/2/94 at San Francisco
- Picked off Cowboys QB Dak Prescott with a second quarter INT vs. Dal (12/9/18) on a 3rd-and-3 pass intended for WR Amari Cooper at the PHI 1 and returned the ball 17 yards to the PHI 18 for a career-high-tying 2 INTs this season
- Halted a Falcons red zone drive with a fourth-quarter INT of QB Matt Ryan at the PHI 4 vs Atl. (9/6/18)

2017 - PHILADELPHIA EAGLES (14/5. 3/0)

 Recorded the 3rd-most PDs (14) on the team, behind Jalen Mills (22) and Patrick Robinson (22). Also had 2 INTs



CB RASUL DOUGLAS 32



	CAREER STATISTICS																	
					TACKLES	;				PASS D	EFENSE				FUMBLE	S	DEF S	NAPS
Year	Team	GP/S	Total	Solo	Asst	TFL	Sacks	Int	Yds	Lg	TD	PD	QPH	FF	FR	Yds	No	Pct
2017	Philadelphia	14/5	39	32	7	0	0.0	2	7	7	0	14	0	0	0	0	420	41%
2018	Philadelphia	16/7	60	54	6	5	0.0	3	0	0	0	4	0	0	0	0	543	52%
2019	Philadelphia	6/4	24	21	3	3	0.0	0	0		0	8	0	0	0	0	350	86%
Totals	i	36/16	123	107	16	8	0.0	5	7	7	0	26	0	0	0	0		
								PLAYO	FFS									
2017	Philadelphia	3/0	0	0	0	0	0.0	0	0		0	0	0	0	0	0	0	0%
2018	Philadelphia	2/2	10	9	1	0	0.0	0	0		0	2	0	0	0	0	118	84%
Totals	,	5/2	10	9	1	0	0.0	0	0		0	2	0	0	0	0		
							DDITIO	NAL C	TATIO	TIOO								

ADDITIONAL STATISTICS

Special Teams Tackes: <u>3</u> - 2017 (2), 2018 (1)

	CAREER	HIGHS
Tackles	13	12/16/18 at LAR
Sacks		
INTs	1	5x, last: 12/30/18 at Was
PDs	3	3x, last: 9/22/19 vs. Det
FFs		
FRs		



BIRDSEED

Douglas is one of seven siblings and was raised by his grandmother in East Orange, NJ. He credits his little league baseball coach, Mike Davis, for helping turn his life around. Davis was also the P.A. announcer for East Orange HS and a mentor for at-risk youth. "He was the one who took me out of the streets. He made sure we did what we had to do."

Nassau Community College had no dorms, so Douglas lived in an apartment eight miles from campus and took the bus to and from school and practice each day. On his own financially, Douglas slept on the floor and battled hunger.

Douglas would wait until the end of the day to eat and often ordered off the dollar menu at McDonald's, eating half of the meal and saving the rest for later. "Every time I eat, I always think I'm making up a meal that I missed in junior college ... It definitely fuels me all the time, just thinking about what I went through."

SEASON HIGHLIGHTS (Continued)

- Notched his 2nd career INT in the 28-23 victory at Car. (10/12/17). With the Eagles down 10-3 in the second quarter, picked off Panthers QB **Cam Newton** at the CAR 19 and returned it to the 12. The pick set up a **Carson Wentz** TD pass that tied the game
- Made his first career start in the 27-24 win vs. NYG (9/24/17). Picked off Giants QB Eli Manning for his first career INT. Became the first Eagle to record an INT within his first 2 career games since Nate Allen in 2010

COLLEGE HIGHLIGHTS

- Collected first-team All-Big 12 honors as a senior in 2016, when he tied for the NCAA lead with 8 INTs (also Florida State's **Tarvarus McFadden**). Returned an interception 54 yards for a TD in a win vs. Brigham Young (9/24/16)
- Played in 11 games as a junior in 2015, adding depth at CB and seeing action on special teams. Recorded his 1st INT with the Mountaineers in a win at Kansas (11/21/15)
- Prior to transferring to WVU, played at Nassau Community College (Garden City, NY). Named NJCAA All-American First Team and was selected as a PrepStar JUCO All-American after leading his team to a 10-0 record, No. 6 national ranking and a victory in the Valley of the Sun Bowl in 2014

TRANSACTIONS

2017

Drafted by PHI in 3rd round (99th overall) Signed 4-year contract



CB RASUL DOUGLAS 32

5	

	2	019	GAM	E-BY	-GAN	IE ST	ATIS	STIC	S (F	HI)		
Date	Opp)	GP/S	Tot	Solo	Sk	Int	PD	FF	FR	Snaps	Pct
Sep 8	Was	W	1/1	3	3	0.0	0	1	0	0	55	86%
Sep 15	at Atl	L	1/0	2	2	0.0	0	2	0	0	39	59%
Sep 22	Det	L	1/0	3	2	0.0	0	3	0	0	50	78%
Sep 26	at GB	W	1/1	5	4	0.0	0	0	0	0	79	98%
Oct 6	NYJ	W	1/1	4	3	0.0	0	2	0	0	58	98%
Oct 13	at Min	L	1/1	7	7	0.0	0	0	0	0	69	97%
Oct 20	at Dal											
Oct 27	at Buf											
Nov 3	Chi											
Nov 17	NE											
Nov 24	Sea											
Dec 1	at Mia											
Dec 9	NYG											
Dec 15	at Was											
Dec 22	Dal											
Dec 29	at NYG											
Totals			6/4	24	21	0.0	0	8	0	0	350	86%



	2018 GAME-BY-GAME STATISTICS (PHI)												
Date	Opp)	GP/S	Tot	Solo	Sk	Int	PD	FF	FR	Snaps	Pct	
Sep 6	Atl	W	1/0	0	0	0.0	1	1	0	0	2	3%	
Sep 16	at TB	L	1/0	0	0	0.0	0	0	0	0	1	2%	
Sep 23	Ind	W	1/0	0	0	0.0	0	0	0	0	3	5%	
Sep 30	at Ten	L	1/0	0	0	0.0	0	0	0	0	0	0%	
Oct 7	Min	L	1/0	0	0	0.0	0	0	0	0	3	5%	
Oct 11	at NYG	W	1/0	0	0	0.0	0	0	0	0	42	65%	
Oct 21	Car	L	1/0	0	0	0.0	0	0	0	0	0	0%	
Oct 28	at Jax	W	1/0	0	0	0.0	0	0	0	0	42	66%	
Nov 11	Dal	L	1/1	8	7	0.0	0	0	0	0	67	97%	
Nov 18	at NO	L	1/1	4	4	0.0	0	0	0	0	51	73%	
Nov 25	NYG	W	1/0	0	0	0.0	0	0	0	0	2	3%	
Dec 3	Was	W	1/1	8	7	0.0	0	0	0	0	45	100%	
Dec 9	at Dal	L	1/1	11	10	0.0	1	1	0	0	99	100%	
Dec 16	at LAR	W	1/1	13	11	0.0	0	0	0	0	76	100%	
Dec 23	Hou	W	1/1	11	10	0.0	0	1	0	0	65	100%	
Dec 30	at Was	W	1/1	5	5	0.0	1	1	0	0	45	100%	
Totals			16/7	60	54	0.0	3	4	0	0	543	52%	
				ı	PLAY	OFFS							
Jan 6	at Chi	W	1/1	8	7	0.0	0	1	0	0	64	100%	
Jan 13	at NO	L	1/1	2	2	0.0	0	1	0	0	54	70%	
Totals			2/2	10	9	0.0	0	2	0	0	118	84%	

	2017 GAME-BY-GAME STATISTICS (PHI)												
Date	Opp	,	GP/S	Tot	Solo	Sk	Int	PD	FF	FR	Snaps	Pct	
Sep 10	at Was	W	0/0		INACTIVE								
Sep 17	at KC	L	1/0	6	5	0.0	0	1	0	0	39	74%	
Sep 24	NYG	W	1/1	6	5	0.0	1	1	0	0	69	100%	
Oct 1	at LAC	W	1/1	3	2	0.0	0	1	0	0	57	100%	
Oct 8	Ari	W	1/1	3	3	0.0	0	1	0	0	20	33%	
Oct 12	at Car	W	1/1	5	4	0.0	1	3	0	0	56	68%	
Oct 23	Was	W	1/0	1	1	0.0	0	0	0	0	28	44%	
Oct 29	SF	W	1/0	2	1	0.0	0	2	0	0	30	46%	
Nov 5	Den	W	1/0	4	3	0.0	0	2	0	0	37	58%	
Nov 19	at Dal	W	1/0	0	0	0.0	0	0	0	0	0	0%	
Nov 26	Chi	W	1/0	2	2	0.0	0	3	0	0	11	20%	
Dec 3	at Sea	L	1/0	0	0	0.0	0	0	0	0	1	2%	
Dec 10	at LAR	W	1/0	0	0	0.0	0	0	0	0	0	0%	
Dec 17	at NYG	W	0/0				11	NACT	IVE				
Dec 25	Oak	W	1/0	0	0	0.0	0	0	0	0	4	6%	
Dec 31	Dal	L	1/1	7	6	0.0	0	0	0	0	68	100%	
Totals			14/5	39	32	0.0	2	14	0	0	420	41%	
				ا	PLAY	OFFS							
Jan 13	Atl	W	1/0	0	0	0.0	0	0	0	0	0	0%	
Jan 21	Min	W	1/0	0	0	0.0	0	0	0	0	0	0%	
Feb 4	at NE	W	1/0	0	0	0.0	0	0	0	0	0	0%	
Totals			3/0	0	0	0.0	0	0	0	0	0	0%	

LB T.J. EDWARDS 57



6-1 | 242 # Rookie

DOB: Aug. 12, 1996 (Age 23)



Lakes Community High School



Wisconsin UDFA ('19) by Philadelphia

CAREER STARTS

WISCONSIN HISTORY

54	Michael Deiter (2015-18)
52	T.J. Edwards (2015-18)
51	Sojourn Shelton (2013-16)

THREE-STEP DROP

First job: Golf course for two days

Surprisingly good at: Golf and video games

Bucket list: Go skydiving

Biggest pet peeve: When people don't take off their shoes

If he could play another sport, what position/team: Shorstop or center field, **Chicago Cubs**

Favorite meal: Italian food, fettuccine

Favorite athletes growing up: **Brian Urlacher**

Moment left starstruck: "Just coming into the NFL and being around all these guys you played with in Madden."



CAREER TACKLES

WISCONSIN HISTORY

1	Pete Monty (1993-96)	451	
	Gary Casper (1989-92)	447	
	Tim Krumrie (1979-82)	444	
	Dave Lokanc (1970-72)	427	
	Dave Crossen (1975-78)	427	
	Chris Borland (2009-13)	420	
	Jim Melka (1981-84)	399	
	Mike Taylor (2009-12)	377	
	T.J. Edwards (2015-18)	367	

COLLEGE HIGHLIGHTS

- Played in 53 games (52 starts) at LB during his four-year collegiate career at Wisconsin. His 52 starts are the 2nd-most in school history and 5thmost by a Big Ten player
- Made 367 tackles, ranking No. 9 all-time at Wisconsin, and led the Badgers in tackles in three separate seasons (2015, 2016, 2018)
- Additionally, logged 37.5 TFLs, 8.0 sacks and 10 INTs during his career. His 10 INTs are the most by a LB in Wisconsin history
- Part of a Badgers senior class that went 42-12 (.778), including a 27-8 (.771) mark in Big Ten play and a 4-0 record in bowl games
- In 2018, earned first-team All-Big Ten honors from the media and secondteam All-Big Ten honors from the league's coaches
 - Named first-team All-America in 2017 and was a consensus All-Big Ten honoree. Was also selected as a **Butkus Award finalist**



LB T.J. EDWARDS 57



	CAREER STATISTICS																	
	TACKLES PASS DEFENSE FUMBLES DEF SNA													NAPS				
Year	Team	GP/S	Total	Solo	Asst	TFL	Sacks	Int	Yds	Lg	TD	PD	QPH	FF	FR	Yds	No	Pct
2019	Philadelphia	6/0	0	0	0	0	0.0	0	0		0	0	0	0	0	0	12	3%
Totals 6/0		0	0	0	0	0.0	0	0		0	0	0	0	0	0	12	3%	

ADDITIONAL STATISTICS

Special Teams Tackles: 3 - 2019 (3)

CAREER HIGHS									
Tackles									
Sacks									
INTs									
PDs									
FFs									
FRs									

COLLEGE HIGHLIGHTS (Continued)

- In 2016, earned All-Big Ten honorable mention accolades and was voted Goodyear Cotton Bowl Classic Defensive MVP
- As a freshman in 2015, received Freshman All-America (FWAA) and Big Ten All-Freshman (ESPN) honors

TRANSACTIONS

2019 Signed by PHI as undrafted free agent



	2019 GAME-BY-GAME STATISTICS (PHI)											
Date	GP/S	Tot	Solo	Sk	Int	PD	FF	FR	Snaps	Pct		
Sep 8	Was	W	1/0	0	0	0.0	0	0	0	0	0	0%
Sep 15	at Atl	L	1/0	0	0	0.0	0	0	0	0	0	0%
Sep 22	Det	L	1/0	0	0	0.0	0	0	0	0	0	0%
Sep 26	at GB	W	1/0	0	0	0.0	0	0	0	0	0	0%
Oct 6	NYJ	W	1/0	0	0	0.0	0	0	0	0	2	3%
Oct 13	at Min	L	1/0	0	0	0.0	0	0	0	0	10	14%
Oct 20	at Dal											
Oct 27	at Buf											
Nov 3	Chi											
Nov 17	NE											
Nov 24	Sea											
Dec 1	at Mia											
Dec 9	NYG											
Dec 15	at Was											
Dec 22	Dal											
Dec 29	at NYG											
Totals			6/0	0	0	0.0	0	0	0	0	12	3%

BIRDSEED

Edwards played at Lakes Community (IL) High School, where he received all-state honors as a junior and senior. In addition to football, Edwards also lettered four years in basketball and two years in baseball.

T.J. is the son of Cathy and Vince Edwards. He has a brother, Lee Chiakas, who played rugby at Southern Illinois from 2006-08.

Edwards graduated from the University of Wisconsin with a degree in life sciences communication.

K JAKE ELLIOTT 4



5-9 | 167 # 3rd Year

DOB: Jan. 21, 1995 (Age 24)

La Grange, Illinois

Lyons Township High School



Memphis D5a-17 (153rd overall) by Cincinnati Acquired: PS-Cin-17

THREE-STEP DROP

Hobbies: Golf

First job: Tennis instructor

Bucket list: Travel to Australia

If he could play another sport, what position/team: Shortstop, Chicago Cubs

Player he models his game after: Fellow Memphis alum Stephen Gostkowski

Favorite meal: Deep dish pizza

Favorite quote: "Success isn't owned. It's rented and rent is due every day."

MOST 40+ YARD FIELD GOALS

NFL PLAYERS FROM 2017-18

32	Robbie Gould	
30	Wil Lutz	
30	Justin Tucker	200
28	Matt Bryant	
26	Jake Elliott	
26	Several players tied	

Jake Elliott was signed by the Eagles from the Bengals practice squad in Week 2 of 2017. In the last two seasons, Elliott has kicked both the longest regular-season (61 yards vs. NYG on 9/24/17) and playoff FGs (53 yards vs. Atl. on 1/13/18) in team history while adding the single-season franchise record for 50+ yard FGs (5 in 2017). He has also produced 6 career game-winning FGs and ranks 6th in the NFL in 40+ yard FGs (29) since 2017.

LONGEST FIELD GOALS

EAGLES ALL-TIME HISTORY

Jake Elliott* (9/24/17 vs. NYG)	61
Tony Franklin (11/12/79 at Dal.)	59
David Akers (9/14/03 vs. NE)	57
Jake Elliott (11/11/18 vs. Dal.)	56
Caleb Sturgis (10/30/16 at Dal.)	55

* Tied for 10th-longest FG in NFL history, tied for 4th-longest game-ending FG in NFL history, NFL rookie record

EAGLES POSTSEASON HISTORY

Jake Elliott* (1/13/18 vs. Atl.)	53
David Akers (1/4/09 at Min.)	51
David Akers (1/7/07 vs. NYG)	48
Jake Elliott^ (2/4/18 vs. NE - <i>SB LII</i>)	46
Several players tied	46

* NFL rookie record ^ Longest FG by rookie in SB history

CAREER HIGHLIGHTS

- Kicked a game-winning, franchise-record 61-yard FG as time expired in the 27-24 win vs. NYG (9/24/17). Tied for the 10thlongest FG in NFL history (also tied for the 4th-longest game-ending FG)
- Connected on the longest playoff FG (53 yards) in Eagles history in the 15-10 win vs. Atl. (1/13/18) in the Divisional Round
- Recorded the two longest FGs (43 and 46 yards) by a rookie in Super Bowl history in Philadelphia's 41-33 win vs. New England in Super Bowl LII
- Produced the most 50+ yard FGs (5) in single-season franchise history in 2017

NOTES TO KNOW

Ranks 6th in the NFL in 40+ yard FGs (29) since 2017

K JAKE ELLIOTT 4



	CAREER STATISTICS														
Year	Team	GP	FG-FGA	Pct	0-19	20-29	30-39	40-49	50+	Lg	XP-XPA	Pct	Pts	КО	ТВ
2017	Philadelphia	15	26-31	83.9	0-0	5-5	4-7	12-13	5-6	61	39-42	92.9	117	83	42
2018	Philadelphia	16	26-31	83.9	0-0	7-7	10-11	7-8	2-5	56	33-35	94.3	111	81	57
2019	Philadelphia	6	7-7	100.0	0-0	3-3	1-1	2-2	1-1	53	16-16	100.0	37	32	24
Totals	i	37	59-69	85.5	0-0	15-15	15-19	21-23	8-12	61	88-93	94.6	265	198	123
							PLAYO	FS							
2017	Philadelphia	3	7-7	100.0	0-0	2-2	2-2	2-2	1-1	53	7-9	77.8	28	19	13
2018	Philadelphia	2	1-1	100.0	0-0	0-0	0-0	1-1	0-0	43	3-3	100.0	6	7	2
Totals		5	8-8	100.0	0-0	2-2	2-2	3-3	1-1	53	10-12	83.3	34	26	1
	ADDITIONAL STATISTICS														

Successful Onside Kick: 9/17/17 at KC



	CAREER HIGHS										
Points	14	10/1/17 at LAC									
FGs	4	10/1/17 at LAC									
FG Attempts	4	10/1/17 at LAC									
Longest FG	61	9/24/17 vs. NYG									
Longest Attempt	61	9/24/17 vs. NYG									
PATs	6	11/5/17 vs. Den.									

	FIELD GOAL S	PLITS			
	FG-FGA	Pct	Lg		
vs. NFC	46-53	86.8	61		
vs. AFC	19-22	86.4	53		
Home	32-37	86.5	61		
Away	30-35	85.7	53		
Turf	13-15	86.7	53		
Grass	52-60	86.7	61		
Indoors	8-8	100.0	53		
Outdoors	57-67	85.1	61		
September	14-18	77.8	61		
October	21-24	87.5	53		
November	7-8	87.5	56		
December	15-17	88.2	51		
January	5-5	100.0	53		
February	3-3	100.0	46		
When Tied	11-13	84.6	61		

SEASON HIGHLIGHTS

2019 - PHILADELPHIA EAGLES (6/0)

Connected on FGs from 53 and 40 yards at Min. (10/13/19).
 His 53-yard FG tied for the 3rd-longest of his career (61 yards on 9/24/17 vs. NYG; 56 yards on 11/11/18 vs. Dal.)

2018 - PHILADELPHIA EAGLES (16/0, 2/0)

- With 0:03 remaining and the Eagles trailing 29-30, kicked the game-winning, 35-yard FG as time expired to make the final score 32-30 in the win vs. Hou. (12/23/18)
- Nailed a game-winning FG with 0:22 left on the clock in the 25-22 win vs. NYG (11/25/18). Marked his 5th career gamewinning FG and 2nd against the Giants (franchise-record 61-yard FG on 9/24/17)
- Connected on 2-of-2 FGs vs. Dal. (11/11/18), including a 56-yard FG that cut the Eagles' deficit to 6-3 in the second quarter. The 56-yarder was the 2nd-longest of his career and the 4th-longest in franchise history
- Converted 3-of-3 FGs at Ten. (9/30/18), including a 37-yard
 FG in overtime to give the Eagles a 23-20 lead

2017 - PHILADELPHIA EAGLES (15/0, 3/0)

 Recorded the two longest FGs by a rookie in Super Bowl history (43 and 46 yards) in Super Bowl LII. His 46-yarder gave the Eagles a 41-33 lead with 1:05 remaining

	50+ YARD FIELD GOALS (9)	
Date	Opponent	Yds
9/24/17	vs. New York Giants (W, 27-24)	61
11/11/18	vs. Dallas Cowboys (L, 20-27)	56
10/13/19	at Minnesota Vikings (L, 20-38)	53
1/13/18	vs. Atlanta Falcons (Div.) (W, 15-10)	53
10/1/17	at Los Angeles Chargers (W, 26-24)	53
12/16/18	at Los Angeles Rams (W, 30-23)	51
10/29/17	vs. San Francisco 49ers (W, 33-10)	51
10/23/17	vs. Washington Redskins (W, 34-24)	50
10/12/17	at Carolina Panthers (W, 28-23)	50

K JAKE ELLIOTT 4



	2019 GAME-BY-GAME STATISTICS (PHILADELPHIA)													
Date	Орр		FG-FGA	Pct	0-19	20-29	30-39	40-49	50+	Lg	XP-XPA	Pct	Pts	Kick by Kick
Sep 8	Was	W	1-1	100.0	0-0	1-1	0-0	0-0	0-0	22	3-3	100.0	6	(22)
Sep 15	at Atl	L	2-2	100.0	0-0	0-0	1-1	1-1	0-0	41	0-0		6	(34), (41)
Sep 22	Det	L	1-1	100.0	0-0	1-1	0-0	0-0	0-0	25	3-3	100.0	6	(25)
Sep 26	at GB	W	0-0		0-0	0-0	0-0	0-0	0-0		4-4	100.0	4	
Oct 6	NYJ	W	1-1	100.0	0-0	1-1	0-0	0-0	0-0	28	4-4	100.0	7	(28)
Oct 13	at Min	L	2-2	100.0	0-0	0-0	0-0	1-1	1-1	53	2-2	100.0	8	(53), (40)
Oct 20	at Dal													
Oct 27	at Buf													
Nov 3	Chi													
Nov 17	NE													
Nov 24	Sea													
Dec 1	at Mia													
Dec 9	NYG													
Dec 15	at Was													
Dec 22	Dal													
Dec 29	at NYG													
Totals			7-7	100.0	0-0	3-3	1-1	2-2	1-1	53	16-16	100.0	37	

	GAME-WINNING FIELD GOALS (6)										
Date	Opponent	Score	Time (Q)	Yds	Final						
12/23/18	vs. Hou.	29-30	0:03 (4)	35	32-30						
11/25/18	vs. NYG	22-22	0:22 (4)	43	25-22						
1/13/18	vs. Atl. (Div.)	9-10	0:15 (3)	37	15-10						
12/25/17	vs. Oak.	10-10	0:27 (4)	48	19-10						
12/10/17	at LAR	34-35	3:50 (4)	41	43-35						
9/24/17	vs. NYG	24-24	0:01 (4)	61	27-24						

BIRDSEED

Elliott prepped at Lyons Township High School (La Grange, IL), which is located outside of Chicago. Elliott connected on 15-of-21 FGs as a senior, as well as 43of-44 PATs, en route to being named All-Illinois First Team by the Chicago Tribune.

Elliott was named the 2016 American Athletic Conference Football Scholar-Athlete of the Year. He was also a seven-time Dean's List student and threetime AAC All-Academic Team member.



@jake_elliott22



@jelliott46

SEASON HIGHLIGHTS (Continued)

- Kicked the longest FG (53 yards) in team and NFL rookie postseason history in the 15-10 win vs. Atl. (1/13/18) in the Divisional Round, breaking the previous mark of 51 yards by **David Akers** on 1/4/09 at Minnesota
- Produced the most 50+ yard FGs (5) in single-season franchise history. Also tied **David Akers** in 2004 for the most 40+ yard FGs (17) in Eagles single-season history
- Named NFC Special Teams Player of the Week for Week 3 after kicking a game-winning, franchise-record 61-yard FG as time expired vs. NYG (9/24/17). Erased a 24-21 deficit with FGs from 46 and 61 yards in the last 0:51. The 61-yarder is tied for the 10th-longest FG in NFL history (also tied for the 4th-longest game-ending FG)

COLLEGE HIGHLIGHTS

- Four-time Lou Groza Award semifinalist (top collegiate placekicker), including finalist recognition in 2015
- Totaled school-best 445 career points, topping **Stephen** Gostkowski (369) and DeAngelo Williams (362)
- During his four seasons at Memphis, ranked 2nd among NCAA kickers in points (445), behind Zane Gonzalez (492)
- Holds school record for longest FG (56 yards) and kicked 4 of the 5 longest FGs in program history (56, 54, 53, 53)

TRANSACTIONS

2017 Drafted by CIN in 5th round (153rd overall)

Signed 4-year contract

9/2/17 Waived by CIN

9/3/17 Signed by CIN to practice squad 9/12/17 Signed by PHI from CIN practice squad 2/22/19 Signed by PHI to 1-year contract





DOB: Feb. 10, 1993 (Age 26)

Delmar, Delaware

> Delmar High School



Tennessee UDFA (*16) by Tennessee Acquired: FA-KC-19



Ellis excelled as a quarterback at Delmar (DE) High School and also lettered in lacrosse.

Ellis graduated from the University of Tennessee with a degree in biomedical engineering.

Ellis made his NFL debut with the Jaguars in 2016, when he totaled 3 catches for 11 yards in 6 games played (3 starts). Alex Ellis originally signed with the Eagles during the team's 2019 training camp and has split time on the team's practice squad and active roster. A Maryland native, Ellis was originally signed by the Titans as an undrafted free agent in 2016 and made his NFL debut with the Jaguars that year, totaling 3 receptions for 11 yards in 6 games (3 starts). Ellis played collegiately atthe University of Tennessee, where he appeared in 26 career games.

SEASON HIGHLIGHTS

2016 - JACKSONVILLE JAGUARS (6/4)

 Debuted as a rookie with the Jaguars. Saw action in 6 games (4 starts) and totaled 3 receptions for 11 yards

COLLEGE HIGHLIGHTS

- Appeared in 26 games and totaled 14 receptions for 232 yards and 1 TD at Tennessee
- Named the 2016 Muscle Milk Male Athlete of the Year
- As a senior in 2015, played in all 13 games and made 8 catches for 117 yards
- As a redshirt junior in 2014, appeared in all 13 games (1 start) and hauled in 6 catches for 115 yards

Ellis played collegiately at the University of Tennessee, where he caught 14 passes for 232 yards in 26 games.

TE ALEX ELLIS 85



	CAREER STATISTICS										
				RE	OFF S	NAPS					
Year	Team	GP/S	Rec	No	Pct						
2016	Jacksonville	6/3	3	11	3.7	6	0	124	11%		
2018	Kansas City	2/0	0	0			0	11	1%		
2019	Philadelphia	3/0	0	0			0	6	2%		
Totals		11/3	3	11	3.7	6	0				
			PLAY	OFFS							
2018	Kansas City	0/0	PLA	CED ON	I INJUF	RED RE	SERVE	ON 10,	/3/18		
Totals	Totals 0/0 0 0 0										

CAREER HIGHS									
Receptions	2	12/24/16 vs. Ten.							
Receiving Yards	10	12/24/16 vs. Ten.							
Receiving Long	6	12/24/16 vs. Ten.							
Receiving TDs									

TRANSACTIONS

2016 Signed by TEN as UDFA

9/2/16 Waived by TEN

9/5/16 Signed by JAX to practice squad

11/26/16 Promoted by JAX from practice squad to 53-man

roster

9/2/17 Waived by JAX

11/29/17 Signed by NO to practice squad

1/16/18 Signed by NO **5/7/18** Waived by NO

5/8/18 Claimed off waivers by KC **10/3/18** Placed on Injured Reserve

8/2/19 Signed by PHI **8/31/19** Waived by PHI

9/1/19 Signed by PHI to practice squad

9/6/19 Promoted by PHI from practice squad to 53-man

roster

9/10/19 Waived by PHI

9/11/19 Signed by PHI to practice squad

9/17/19 Promoted by PHI from practice squad to 53-man

roster

	201	9 GA	ME-B	Y-GAI	ME ST	ATIST	ics (PHI)		
					RE		SN	APS		
Date	Орр		GP/S	Rec	Yds	Avg	Lg	TD	No	Pct
Sep 8	Was	W	1/0	0	0			0	2	3%
Sep 15	at Atl	L			EAGLE	S PRAC	TICES	QUAD		
Sep 22	Det	L	1/0	0	0			0	1	1%
Sep 26	at GB	W	1/0	0	0			0	3	5%
Oct 6	NYJ									
Oct 13	at Min									
Oct 20	at Dal									
Oct 27	at Buf									
Nov 3	Chi									
Nov 17	NE									
Nov 24	Sea									
Dec 1	at Mia									
Dec 9	NYG									
Dec 15	at Was									
Dec 22	Dal									
Dec 29	at NYG									
Totals 3/0					0			0	6	2%



TE ZACH ERTZ 86





DOB: Nov. 10, 1990 (Age 28)

Danville. California

Monte Vista High School



Stanford

D2-13 (35th overall) by Philadelphia

MOST RECEIVING YARDS

NFL TIGHT ENDS IN 2018

1,3	77 G	eorge Kittle (SF)
1,3	36 T	ravis Kelce (KC)
1,1	63 Z	ach Ertz (Phi.)
89	6 J	ared Cook (Oak.)
75	0 E	ric Ebron (Ind.)

THREE-STEP DROP

Bucket list: Skydiving

Talent he'd most like to have: The ability to read minds

'Welcome to the NFL' moment: Seeing Michael Vick in a meeting

Favorite musician: Jason Aldean

Favorite TV shows: Game of Thrones and Homeland

A two-time Pro Bowler who caught the game-winning TD in Super Bowl LII, Zach Ertz was selected by Philadelphia in the 2nd round (35th overall) of the 2013 NFL Draft. In 2018. Ertz set the NFL singleseason record for receptions (franchiserecord 116) by a TE, breaking the previous mark of 110 by Jason Witten in 2012. He also ranks 2nd in Eagles all-time history with 470 career receptions.

MOST RECEPTIONS

NFL PLAYERS IN 2018

Michael Thomas (NO)	125
Zach Ertz (Phi.)	116
DeAndre Hopkins (Hou.)	115
Julio Jones (Atl.)	113
Adam Thielen (Min.)	113

* Ranks 1st among NFL TEs

EAGLES SINGLE-SEASON HISTORY

Zach Ertz (2018)	116
Brian Westbrook (2007)	90
Irving Fryar (1996)	88
Irving Fryar (1997)	86
Jordan Matthews (2015)	85
Jeremy Maclin (2014)	85

EAGLES ALL-TIME HISTORY







ERTZ 470



RETZLAFF WESTBROOK 452 (1956-66)

MOST RECEPTIONS BY A TIGHT END

NFL SINGLE-SEASON HISTORY







116

110

KFICF 103

TE ZACH ERTZ 86



		CAR	EER S	TATIS	TICS						
				RE	CEIVIN	G	OFF SNAPS				
Year	Team	GP/S	Rec	Yds	Avg	Lg	TD	No	Pct		
2013	Philadelphia	16/3	36	469	13.0	38	4	450	41%		
2014	Philadelphia	16/5	58	702	12.1	35t	3	587	50%		
2015	Philadelphia	15/7	75	853	11.4	60	2	790	68%		
2016	Philadelphia	14/12	78	816	10.5	30	4	851	75%		
2017	Philadelphia	14/13	74	824	11.1	53	8	778	69%		
2018	Philadelphia	16/16	116	1,163	10.0	34	8	1,000	92%		
2019	Philadelphia	6/6	33	366	11.1	26	1	375	88%		
Totals		97/62	470	5,193	11.0	60	30				
			PLAY	OFFS							
2013	Philadelphia	1/0	3	22	7.3	15	1	23	40%		
2017	Philadelphia	3/2	18	192	10.7	36	1	176	85%		
2018	Philadelphia	2/2	10	102	10.2	17	0	107	90%		
Totals		6/4	31	316	10.2	36	2				

AUUIII	UNAL	STATIS	1163	

Fumbles/Lost: <u>5/4</u> - 2019 (1/1), 2018 (1/0), 2017 (1/1), 2015 (1/1), 2014 (1/1)

Forced Fumbles: 11/22/15 vs. TB

	CAREER	HIGHS
Receptions	15	12/20/14 at Was.
Receiving Yards	152	1/3/16 at NYG
Receiving Long	60	1/3/16 at NYG
Receiving TDs	2	4x, last: 11/11/18 vs. Dal.

CAREER HIGHLIGHTS

- In 2018, set the single-season record for receptions by a TE (116), surpassing Jason Witten in 2012 (110)
- In 2018, named to his second career **Pro Bowl** after ranking 2nd in the NFL with a career-high 116 receptions (franchise and NFL TE record), trailing only **Michael Thomas** (125)
- In 2017, earned his first career **Pro Bowl** nod after leading the Eagles in receptions (72) and receiving yards (824) and tying for the 2nd-most TDs (career-high 8) by an NFL TE
- Established an Eagles single-game record with a careerhigh 15 receptions on 12/20/14 at Washington
- Caught the game-winning TD in Super Bowl LII at NE (2/4/18) on an 11-yard pass from Nick Foles that gave the Eagles a 38-33 lead with 2:21 remaining
- Became the 4th-fastest TE in NFL history to reach 5,000+ career receiving yards (94 games), behind Travis Kelce (75),
 Rob Gronkowski (81) and Antonio Gates (90)

NOTES TO KNOW

- Ranks 2nd on the Eagles' all-time receptions list (470), trailing only Harold Carmichael (589, 1971-83)
- Has produced 4 career games with 13+ receptions, tied for the 2nd-most such performances in NFL history, trailing only **Wes Welker** (5, 2004-15). His 10 career games with 10+ catches are the 3rd-most ever by an NFL TE



ERTZ FAMILY FOUNDATION

Ertz and his wife, Julie, who is a star defender on the U.S. Women's National Soccer team, married during the 2017 offseason. In 2018, the couple launched the **Ertz Family Foundation**, which focuses on:

- Providing opportunities for youth to learn the value of exercise, nutrition, leadership, work ethic, accountability and team work
- Improving the quality of education through supporting teachers, students and schools
- Restoring hope and building communities for families that need it most

HIGH SCHOOL STANDOUT

Ertz graduated from Monte Vista HS (Danville, CA), where he was a first-team all-state selection as a senior after catching 56 passes for 756 yards and 14 TDs. He earned All-Northern California first-team honors from NorCalPreps.com, first-team All-Metro honors from the San Francisco Chronicle, All-East Bay honors from the Contra Costa Times and first-team All-East Bay Athletic League honors and was also named the 2008 Cal-Hi Sports North Coast Section Scholar Athlete of the Year.

Ertz also played high school basketball with Mark Appel, who was selected by the Houston Astros with the No. 1-overall pick in the 2013 MLB Draft and now plays in the Phillies organization. Their basketball team went 32-4 and lost in the NorCal finals. Ertz was a center and Appel was a small forward.

BIRDSEED

Ertz is the son of Lisa and Douglas, and has three younger brothers: Shane, Nic and Jackson. Lisa is an office manager and legal assistant, and Doug is a software salesman. Ertz also has a Bernese Mountain dog named Apollo. His father, Douglas, played football at Lehigh University from 1981-84 and his uncle, Davis, played baseball at Vermont from 1970-72.

Ertz earned his bachelor's degree in management science and engineering at Stanford.





TE ZACH ERTZ 86



	201	9 GA	ME-B	Y-GAN	ME ST	ATIST	ics ((PHI)		
					RE	SNAPS				
Date	Орр		GP/S	Rec	Yds	Avg	Lg	TD	No	Pct
Sep 8	Was	W	1/1	5	54	10.8	26	0	61	82%
Sep 15	at Atl	L	1/1	8	72	9.0	16	0	81	100%
Sep 22	Det	L	1/1	4	64	16.0	23	0	76	100%
Sep 26	at GB	W	1/1	7	65	9.3	14	0	47	76%
Oct 6	ИУЛ	W	1/1	5	57	11.4	21	1	58	85%
Oct 13	at Min	L	1/1	4	54	13.5	20	0	52	80%
Oct 20	at Dal									
Oct 27	at Buf									
Nov 3	Chi									
Nov 17	NE									
Nov 24	Sea									
Dec 1	at Mia									
Dec 9	NYG									
Dec 15	at Was									
Dec 22	Dal									
Dec 29	at NYG									
Totals			6/6	33	366	11.1	26	1	375	88%

CEAC	MO	ш	CHI	IGHTS
OLAG		ш	чпь	JUNIO

2019 - PHILADELPHIA EAGLES (6/6)

- Posted a team-high 57 yards and 1 TD on 5 catches in the win vs. NYJ (10/6/19). Caught a 7-yard TD pass from Carson Wentz to give the Eagles a 21-0 second-quarter advantage
- Led the Eagles in receptions (7) and receiving yards (65) in the win at GB (9/26/19)
- Tied for the team lead with a season-high 8 receptions for 72 yards at Atl. (9/15/19)

2018 - PHILADELPHIA EAGLES (16/16, 2/2)

- Set the single-season record for receptions by an NFL TE (116), surpassing the previous mark of 110 by Jason Witten in 2012. His 116 catches are also a single-season team record, surpassing Brian Westbrook in 2007 (90)
- Finished the season ranked 2nd in the NFL in receptions (116), trailing only Michael Thomas (125)
- Ranked 3rd among NFL TEs in receiving yards (1,163), behind George Kittle (1,377) and Travis Kelce (1,336). Also ranked 3rd among NFL TEs in receiving TDs
- Posted a team-high 12 receptions for 110 yards in the 32-30 win vs. Hou. (12/23/18), breaking Jason Witten's (110 in 2012) single-season record for receptions by a TE
- Established a new franchise single-season record for receptions (93) in the 28-13 win vs. Was. (12/3/18). Led the Eagles with a team-high 9 receptions for 83 yards

	201	8 GA	ME-B	Y-GAI	ME ST	ATIST	ics (PHI)		
					RE	CEIVIN	G		SNA	APS
Date	Орр		GP/S	Rec Yds		Avg	Lg	TD	No	Pct
Sep 6	Atl	W	1/1	5	48	9.6	18	0	70	97%
Sep 16	at TB	L	1/1	11	94	8.5	34	0	74	94%
Sep 23	Ind	W	1/1	5	73	14.6	28	0	81	99%
Sep 30	at Ten	L	1/1	10	112	11.2	24	0	76	97%
Oct 7	Min	L	1/1	10	110	11.0	23	1	57	97%
Oct 11	at NYG	W	1/1	7	43	6.1	15	1	71	100%
Oct 21	Car L		1/1	9	138	15.3	27	0	65	97%
Oct 28	at Jax	at Jax W		4	26	6.5	15	1	57	92%
Nov 11	Dal	L 1/1		14	145	10.4	10.4 23		62	100%
Nov 18	at NO	L	1/1	2	15	7.5	7.5 8		47	92%
Nov 25	NYG	W	1/1	7	91	13.0	24	1	52	80%
Dec 3	Was	W	1/1	9	83	9.2	20	0	59	79%
Dec 9	at Dal	L	1/1	5	38	7.6	12	0	44	85%
Dec 16	at LAR	W	1/1	3	22	7.3	11	0	59	92%
Dec 23	Hou	W	1/1	12	110	9.2	23t	2	73	89%
Dec 30	at Was	W	1/1	3	15	5.0	7	0	53	75%
Totals			16/16	116	1,163	10.0	34	8	1,000	92%
				PLAY	OFFS					
Jan 6	at Chi	W	1/1	5	52	10.4	17	0	61	90%
Jan 13	at NO	L	1/1	5	50	10.0	17	0	46	90%
Totals			2/2	10	102	10.2	17	0	107	90%







DOB: Nov. 1, 1994 (Age 24)

New Hope. Alahama

New Hope High School



D6-17 (208th overall) by Arizona **Acquired: T-Ari-19**

THREE-STEP DROP

First job: Chores around the house

Bucket list: Travel to Australia

Surprisingly good at: Cooking

If he played another sport, what position/team: Center field, Atlanta

Braves

Favorite athlete growing up: **Bo Jackson**

Favorite music: "It depends on my mood. I like chill vibes and I also like hip-hop."

Favorite meal: "Fried chicken, but I can't eat it right now because I'm on a diet."

Rudy Ford was acquired by the Eagles on Aug. 22, 2019 in a trade with the Arizona Cardinals. Originally a sixth-round pick of the Cardinals in 2017, Ford played in 23 games for Arizona and totaled 4 defensive tackles and 13 special teams tackles during his first two seasons. Was a three-year starter at Auburn and finished his college career with 275 tackles, give INTs, three FF and 1 FR.

BIRDSEED

Ford attended New Hope (AL) High School, where he gained 1,669 yards and scored 27 TDs as as enior. A Class 3A first-team All-State selection, Ford was also chosen to play in the Alabama-Mississippi All-Star game. Ford was once named the top RB prospect in Alabama on Rivals.com.

Ford's given first name is Johnathan. He was nicknamed "Rudy" as a child by his Uncle Phillip.

CAREER HIGHLIGHTS

Made the first NFL start of his career vs. Den. (10/18/18) and logged a career-high three tackles

COLLEGE HIGHLIGHTS

- Played in 52 games (34 starts) at Auburn and totaled 275 tackles, 1.5 sacks, 11.5 TFL and five INTs during his career. Also forced three fumbles and registered one FR
- Led the Tigers in tackles in 2014 (93) and 2015 (118)
- Named to the Bednarik, Paul Hornung and Senior Bowl watch lists as a senior in 2016

TRANSACTIONS

2017 Drafted by ARI in 6th round

(208th overall)

12/7/17 Placed on Injured Reserve

(knee)

8/22/19 Traded to PHI in exchange

for DT Bruce Hector

S RUDY FORD 36



	CAREER STATISTICS																	
TACKLES				PASS DEFENSE						FUMBLES			DEF S	DEF SNAPS				
Year	Team	GP/S	Total	Solo	Asst	TFL	Sacks	Int	Yds	Lg	TD	PD	QPH	FF	FR	Yds	No	Pct
2017	Arizona	10/0	0	0	0	0	0.0	0	0		0	0	0	0	0	0	0	0%
2018	Arizona	13/1	4	2	2	0	0.0	0	0		0	0	0	0	0	0	62	6%
2019	Philadelphia	6/0	0	0	0	0	0.0	0	0		0	0	0	0	0	0	0	0%
Totals 29/1		4	2	2	0	0.0	0	0		0	0	0	0	0	0			

ADDITIONAL STATISTICS

Special Teams Tackles: <u>16</u> - 2019 (3), 2018 (8), 2017 (5)

CAREER HIGHS									
Tackles	3	10/18/18 vs. Den.							
Sacks									
INTs									
PDs									
FFs									
FRs									



	2019 GAME-BY-GAME STATISTICS (PHI)												
Date	Opp)	GP/S	Tot	Solo	Sk	Int	PD	FF	FR	Snaps	Pct	
Sep 8	Was	W	1/0	0	0	0.0	0	0	0	0	0	0%	
Sep 15	at Atl	L	1/0	0	0	0.0	0	0	0	0	0	0%	
Sep 22	Det	L	1/0	0	0	0.0	0	0	0	0	0	0%	
Sep 26	at GB	W	1/0	0	0	0.0	0	0	0	0	0	0%	
Oct 6	NYJ	W	1/0	0	0	0.0	0	0	0	0	0	0%	
Oct 13	at Min	L	1/0	0	0	0.0	0	0	0	0	0	0%	
Oct 20	at Dal												
Oct 27	at Buf												
Nov 3	Chi												
Nov 17	NE												
Nov 24	Sea												
Dec 1	at Mia												
Dec 9	NYG												
Dec 15	at Was												
Dec 22	Dal												
Dec 29	at NYG												
Totals			6/0	0	0.0	0	0	0	0	0	0	0%	

LB NATHAN GERRY 47



6-2 230 and Year

DOB: Feb. 23, 1995 (Age 24)

Sioux Falls, South Dakota

Washington High School



Nebraska

D5b-17 (184th overall) by Philadelphia

MOST INTERCEPTIONS

NCAA SAFETIES (2014-16)

14	Gerod Holliman (Louisville)
14	Xavier Woods (La. Tech)
13	Nathan Gerry (Nebraska)
13	Dylan Haines (Texas)

THREE-STEP DROP

First job: Host at Famous Dave's

Best player he ever lined up against: Vikings RB Ameer Abdullah

Player he models his game after: Vikings S Harrison Smith

Moment left star struck:

"My first preseason game. I was on the sidelines and Green Bay made a play on our sideline and I was like, 'Oh wow, that's Clay Matthews.' That was probably the first time I was really star struck."

Favorite Quote: "A winner never quits and a quitter nevers wins."

Nathan Gerry (pronounced GARY) was selected by the Eagles in the 5th round (184th overall) of the 2017 NFL Draft. Formerly a safety at Nebraska, Gerry made the transition to linebacker as a rookie and has seen the majority of his action on Philadelphia's special teams units. In 2018, Gerry recorded 18 tackles (13 solo), 1 INT, 1 PD and 4 special teams tackles in a career-high 13 games (2 starts).

SPECIAL TEAMS SNAPS

EAGLES PLAYERS IN 2018

LaRoy Reynolds	359 (83%)	
Kamu Grugier-Hill	344 (79%)	
Nathan Gerry	257 (59%)	
D.J. Alexander	237 (55%)	
Wendell Smallwood	214 (49%)	

SEASON HIGHLIGHTS

2019 - PHILADELPHIA EAGLES (6/2)

- In the first quarter of the win vs. NYJ (10/6/19), intercepted Jets QB Luke Falk on a pass intended for RB Le'Veon Bell on fourth-and-1 and returned it 51 yards for a TD. Marked the Eagles' first pick-six since Patrick Robinson's 50-yard return on 1/21/18 vs. Minnesota (Vikings QB Case Keenum) in the 2017 NFC Championship Game
- His 51-yard INT-TD against the Jets marked the first and longest pick-six by an Eagles LB since Jordan Hicks' 67-yard return on 11/8/15 at Dallas (Cowboys QB Matt Cassel). The INT-TD was the longest by any Eagles player at Lincoln Financial Field since Brandon Boykin's 54-yard return vs. Chicago (Bears QB Jay Cutler)
- Picked off Falcons QB Matt Ryan in the end zone on a second-down pass intended for TE Austin Hooper in the third quarter at Atl. (9/15/19). Marked the 2nd INT of his career and first since 12/3/18 vs. Washington (Mark Sanchez)

2018 - PHILADELPHIA EAGLES (13/2, 2/0)

Recorded his 1st career INT when he picked off Redskins QB **Mark Sanchez** in the 28-13 win vs. Was. (12/3/18)



LB NATHAN GERRY 47



	CAREER STATISTICS																	
TACKLES PASS DEFENSE FUMBLES DEF SNAP									NAPS									
Year	Team	GP/S	Total	Solo	Asst	TFL	Sacks	Int	Yds	Lg	TD	PD	QPH	FF	FR	Yds	No	Pct
2017	Philadelphia	10/1	1	1	0	0	0.0	0	0		0	1	0	0	0	0	20	2%
2018	Philadelphia	13/2	18	13	5	0	0.0	1	8	8	0	1	0	0	0	0	134	13%
2019	Philadelphia	6/2	13	9	4	0	0.0	2	0		0	0	0	0	0	0	142	35%
Totals		29/5	32	23	9	0	0.0	3	8	8	0	2	0	0	0	0		
								PLAYO	FFS									
2017	Philadelphia	3/0	0	0	0	0	0.0	0	0		0	0	0	0	0	0	1	1%
2018	Philadelphia	2/0	0	0	0	0	0.0	0	0		0	0	0	0	0	0	5	4%
Totals		5/0	0	0	0	0	0.0	0	0		0	0	0	0	0	0		
						_	DDITIO	NAL O	TATIO	TIOO								

ADDITIONAL STATISTICS

Special Teams Tackles: 11 - 2019 (1), 2018 (4), 2017 (6) Postseason Special Teams Tackles: 1 - 2018 (1)

CAREER HIGHS								
Tackles	6	10/13/19 at Min.						
Sacks								
INTs	1	3x, last: 10/6/19 vs. NYJ						
PDs	1	2x, last: 9/6/18 vs. Atl.						
FFs								
FRs								

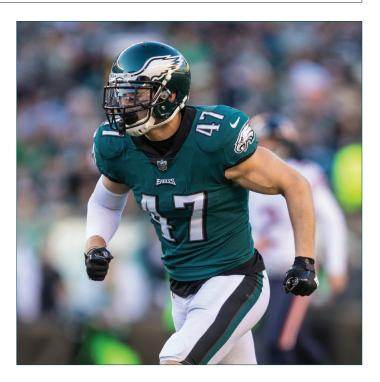
 Started and recorded career highs in tackles (4) and defensive snaps played (33) in the 25-22 win vs. NYG (11/25/18)

2017 - PHILADELPHIA EAGLES (10/1, 3/0)

- Finished tied for 6th on the team with 181 special teams snaps and registered 6 special teams tackles
- Saw the first defensive action of his NFL career vs. Dal. (12/31/17) and recorded 1 solo tackle and 1 PD

COLLEGE HIGHLIGHTS

- Named a Bednarik Award semi-finalist, earned All-America and first-team All-Big Ten honors as a senior in 2016
- Played in 11 games (all starts) and finished 2nd on the team with 74 tackles. Added 4 INTs for the third-consecutive season
- Voted third-team All-Big Ten by the media as a junior in 2015 after leading the Huskers with 79 tackles and 4 INTs
- Earned Honorable Mention All-Big Ten accolades as a sophomore in 2014. Started every game and led Nebraska with a career-high 5 INTs, all in conference games. Totaled a career-high 15 tackles and an INT at Iowa (11/28/14) to earn Big Ten Defensive Player of the Week honors



BIRDSEED

Gerry is the son of Kelli and Brian Gerry. During college, Gerry majored in sociology and volunteered his time with team hospital visits, Big Brothers/Big Sisters and Uplifting Athletes.

Gerry helped lead Washington (SD) High School's football team to a 48-3 record and three state championships. He was a two-way starter, playing running back and wide receiver. Gerry also handled kicking and punting duties as a senior.

Gerry was also a track standout in high school, winning his second straight 200-meter state title as a senior as well as the 100-meter event. Gerry set the state record in the 200 meters with a time of 21.52.



@NathanGerry



@nathangerry

LB NATHAN GERRY 47



	2019 GAME-BY-GAME STATISTICS (PHI)											
Date	Орр	,	GP/S	Tot	Solo	Sk	Int	PD	FF	FR	Snaps	Pct
Sep 8	Was	W	1/0	0	0	0.0	0	0	0	0	2	3%
Sep 15	at Atl	L	1/0	2	2	0.0	1	0	0	0	20	30%
Sep 22	Det	L	1/0	3	1	0.0	0	0	0	0	24	38%
Sep 26	at GB	W	1/0	1	1	0.0	0	0	0	0	12	15%
Oct 6	NYJ	W	1/1	1	1	0.0	1	0	0	0	22	37%
Oct 13	at Min	L	1/1	6	4	0.0	0	0	0	0	62	87%
Oct 20	at Dal											
Oct 27	at Buf											
Nov 3	Chi											
Nov 17	NE											
Nov 24	Sea											
Dec 1	at Mia											
Dec 9	NYG											
Dec 15	at Was											
Dec 22	Dal											
Dec 29	at NYG											
Totals		6/2	13	9	0.0	2	0	0	0	142	35%	

TRANSACTIONS


2017 Drafted by PHI in 5th round (184th overall)

Signed 4-year contract

9/2/17 Waived by PHI

9/4/17 Signed by PHI to practice squad

10/19/17 Signed by PHI from practice squad to active roster



	2018 GAME-BY-GAME STATISTICS (PHI)											
Date	Opp	,	GP/S	Tot	Solo	Sk	Int	PD	FF	FR	Snaps	Pct
Sep 6	Atl	W	1/1	1	1	0.0	0	1	0	0	26	37%
Sep 16	at TB	L	1/0	0	0	0.0	0	0	0	0	4	7%
Sep 23	Ind	W	1/0	0	0	0.0	0	0	0	0	0	0%
Sep 30	at Ten	L	1/0	0	0	0.0	0	0	0	0	1	1%
Oct 7	Min	L	1/0	0	0	0.0	0	0	0	0	0	0%
Oct 11	at NYG	W	0/0			INA	CTIVE	(AN	(LE, Ł	KNEE]	
Oct 21	Car	L	0/0		INACTIVE (ANKLE, KNEE)							
Oct 28	at Jax	W	0/0	INACTIVE (ANKLE, KNEE)								
Nov 11	Dal	L	1/0	0	0	0.0	0	0	0	0	2	3%
Nov 18	at NO	L	1/0	1	0	0.0	0	0	0	0	8	11%
Nov 25	NYG	W	1/1	4	2	0.0	0	0	0	0	33	53%
Dec 3	Was	W	1/0	2	2	0.0	1	0	0	0	11	24%
Dec 9	at Dal	L	1/0	5	4	0.0	0	0	0	0	29	29%
Dec 16	at LAR	W	1/0	5	4	0.0	0	0	0	0	20	26%
Dec 23	Hou	W	1/0	0	0	0.0	0	0	0	0	0	0%
Dec 30	at Was	W	1/0	0	0	0.0	0	0	0	0	0	0%
Totals			13/2	18	13	0.0	1	1	0	0	134	13%
					PLAY	OFFS						
Jan 6	at Chi	W	1/0	0	0	0.0	0	0	0	0	0	0%
Jan 13	at NO	L	1/0	0	0	0.0	0	0	0	0	5	6%
Totals			2/0	0	0	0.0	0	0	0	0	5	4%

	2017 GAME-BY-GAME STATISTICS (PHI)													
Date	Opp	,	GP/S	Tot	Solo	Sk	Int	PD	FF	FR	Snaps	Pct		
Sep 10	at Was	W				EAGI	EAGLES PRACTICE SQUAD							
Sep 17	at KC	L				EAGI	_ES P	RAC1	TICE S	SQUA	D			
Sep 24	NYG	W				EAGI	_ES P	RAC1	TICE S	SQUA	D			
Oct 1	at LAC	W			EAGLES PRACTICE SQUAD									
Oct 8	Ari	W			EAGLES PRACTICE SQUAD									
Oct 12	at Car	W				EAGI	_ES P	RAC1	TICE S	SQUA	D			
Oct 23	Was	W	1/0	0	0	0.0	0	0	0	0	0	0%		
Oct 29	SF	W	1/0	0	0	0.0	0	0	0	0	0	0%		
Nov 5	Den	W	1/0	0	0	0.0	0	0	0	0	0	0%		
Nov 19	at Dal	W	1/0	0	0	0.0	0	0	0	0	0	0%		
Nov 26	Chi	W	1/0	0	0	0.0	0	0	0	0	0	0%		
Dec 3	at Sea	L	1/0	0	0	0.0	0	0	0	0	0	0%		
Dec 10	at LAR	W	1/0	0	0	0.0	0	0	0	0	0	0%		
Dec 17	at NYG	W	1/0	0	0	0.0	0	0	0	0	0	0%		
Dec 25	Oak	W	1/0	0	0	0.0	0	0	0	0	0	0%		
Dec 31	Dal	L	1/1	1	1	0.0	0	1	0	0	20	29%		
Totals			10/1	1	1	0.0	0	1	0	0	20	2%		
				ļ	PLAY	OFFS								
Jan 13	Atl	W	1/0	0	0	0.0	0	0	0	0	0	0%		
Jan 21	Min	W	1/0	0	0	0.0	0	0	0	0	1	1%		
Feb 4	at NE	W	1/0	0	0	0.0	0	0	0	0	0	0%		
Totals		3/0	0	0	0.0	0	0	0	0	1	1%			

TE DALLAS GOEDERT 88





DOB: Jan. 3, 1995 (Age 24)

Britton, South Dakota

> Britton-Hecla High School



South Dakota State
D2-18 (49th overall)
by Philadelphia

NCAA FCS PLAYERS (2016-17)

MOST RECEPTIONS

164	Dallas Goedert* (SDSU)
170	Justin Watson (Penn)
181	Keelan Doss (UC Davis)
201	Troy Pelletier (Lehigh)

MOST RECEIVING YARDS

Nathan Stewart (SHSU)
Troy Pelletier (Lehigh)
Keelan Doss (UC Davis)
Dallas Goedert* (SDSU)

* Led all NCAA FBS tight ends

THREE-STEP DROP

First job: Owned a lawn care company

Surprisingly good at: Unicycling

Players he models his game after: Zach Ertz and Travis Kelce

Favorite athletes growing up:
Brett Favre and Aaron Rodgers

Favorite TV show: The Office

Favorite music: Country, Sam Hunt

Originally selected by the Eagles in the 2nd round (49th overall) of the 2018 NFL Draft, Dallas Goedert (prounced GOD-ert) tied for the most receiving TDs (4) by an NFL rookie TE last season. Goedert was a two-time FCS All-American (2016-17) at South Dakota State, where he amassed 1,000+ receiving yards as a junior and senior and totaled a school-record 92 receptions in 2016.

2018 ROOKIE TIGHT ENDS

MOST RECEIVING TDS

Dallas Goedert (Phi.)	4	
Christopher Herndon (עץא)	4	
Jordan Thomas (Hou.)	4	

MOST RECEIVING YARDS

Mark Andrews (Bal.)	552
Christopher Herndon (עצא)	502
Dallas Goedert (Phi)	334

MOST RECEPTIONS

Christopher Herndon (NYJ)	39	
lan Thomas (Car.)	36	
Mark Andrews (Bal.)	34	
Dallas Goedert (Phi.)	33	

SEASON HIGHLIGHTS

2019 - PHILADELPHIA EAGLES (5/2)

Caught a 3-yard TD pass from Carson Wentz in the second quarter that gave the Eagles their first lead of the game, 14-13, in the win at GB (9/26/19). Including playoffs, 5 of Goedert's 6 career receiving TDs have either tied the game or given the Eagles the lead

2018 - PHILADELPHIA EAGLES (16/8, 2/0)

Hauled in a 10-yard TD reception from QB **Nick Foles** in the third quarter of the team's Wild Card Playoff win at Chi. (1/6/19). Became the first NFL rookie TE to catch a go-ahead TD in a playoff game since **Richard Rodgers** with Green Bay on 1/11/15 vs. Dallas (13-yard TD from **Aaron Rodgers** that gave the Packers a 26-21 advantage in the fourth quarter)

TE DALLAS GOEDERT 88



	CAREER STATISTICS								
				RE	CEIVIN	G		OFF S	NAPS
Year	Team	GP/S	Rec	Yds	Avg	Lg	TD	No	Pct
2018	Philadelphia	16/8	33	334	10.1	32t	4	525	48%
2019	Philadelphia	5/2	10	91	9.1	13	1	189	44%
Totals		21/10	43	425	9.9	32t	5		
			PLAY	OFFS					
2018	Philadelphia	2/0	2	20	10.0	10t	1	50	42%
Totals		2/0 2 20 10.0 10t 1 50 42						42%	

ADDITIONAL STATISTICS

Special Teams Tackles: 5 - 2019 (2), 2018 (3) Postseason Special Teams Tackles: 1 - 2018 (1)

CAREER HIGHS										
Receptions 7 9/23/18 vs. Ind.										
Receiving Yards	73	9/23/18 vs. Ind.								
Receiving Long	32t	10/28/18 at Jax.								
Receiving TDs	1	6x, last: 9/26/19 at GB								



SEASON HIGHLIGHTS (Continued)

- His 4 receiving TDs tied for the most by a rookie TE in 2018 and tied for 6th among all rookies. They also tied for the 3rdmost by a rookie TE in Eagles history
- Corralled a fourth-quarter TD to tie the game at 16-16 at Dal. (12/9/18)
- Scored a TD for the second-consecutive week when he registered a 32-yard catch-and-run score just before halftime to give the Eagles a 10-6 lead at Jax. (10/28/18)
- Hauled in the second TD of his career vs. Car. (10/21/18), while totaling 4 catches for 43 yards
- Led the team in receptions (7) and receiving yards (73) vs. Ind. (9/23/18). Hauled in his first NFL TD on a 13-yard catch from QB Carson Wentz on the opening drive. Became the first Eagles rookie TE with 70+ receiving yards and 1+ TD in a single game since **Keith Jackson** on 12/18/88 at Dal. (92 yards, 1 TD). TE Zach Ertz finished the game with 5 catches for 73 yards and the two became the first Eagles TE duo to register 70+ receiving yards in the same game since Ray Poage (5 receptions, 142 yards) and Pete Retzlaff (6 receptions, 118 yards) on 12/5/65 vs. Dallas

EXPERT UNICYCLIST

Goedert is not just an athlete in the traditional sense - he is also a skilled unicyclist. "I was looking through the JCPenney catalog one day - the Christmas catalog, the thick one. I saw a unicycle and I told my mom that I wanted one. She said, 'Well, your grandpa has a bunch of unicycles. We used to ride them all the time.' So I said, 'Can we go get one?' Let's do it.' So I learned how. I have three other cousins that know how, too. And we ride in parades or centennials, 125th, Fourth of July parades in small towns around Britain. It was one of the biggest attractions in the parade, people love seeing it." Perhaps the greatest feat of Goedert's unicycling career is learning how to ride a six-foot unicycle, which he says requires starting off the back of a truck.

DALLAS IN PHILLY

Goedert's first name, Dallas, comes from his dad, who was a Dallas Cowboys fan, though his stepdad raised him to root for the Green Bay Packers. That being said, Goedert assures that everyone in his family now loves the Eagles. Additionally, shortly after he was selected by Philadelphia in the 2nd round of the 2018 NFL Draft, Goedert took notice of a handful of GoFundMe pages lobbying for him to change his name to 'Philly.'

"We're going to have a little bit of trouble with that, but hopefully I can make enough plays that they'll get over [my name being Dallas]."

BASKETBALL STAR

Goedert was a very talented basketball player and considers the sport his first 'true love.' However, his mom helped him focus on football with some friendly advice. "She said I'm going to have a better chance playing college football than basketball because 22 people start in football and only five start in basketball. I think she was just telling me that being 6'5" is being too short to be a three, four or five guy in the NBA."

Goedert definitely notices the impact that basketball has had on his football career. "Beating man coverage is a lot like driving to the hole, doing a crossover to get by somebody. And then any time you're in the red zone you're using your body like you're boxing out, or go up and catch a fade ball like you are high-pointing a rebound. A lot of things translate."

BIRDSEED

Goedert was a two-time honorable mention all-state selection and three-time all-conference pick in both football and basketball at Britton-Hecla High School.



@goedert33



@goedert33

TE DALLAS GOEDERT 88



	201	9 GA	ME-B	Y-GAI	ME ST	ATIST	ics ((PHI)		
					RE	SNAPS				
Date	Орр		GP/S	Rec	Yds	Avg	Lg	TD	No	Pct
Sep 8	Was	W	1/0	2	16	8.0	9	0	41	55%
Sep 15	at Atl	L	0/0			DID	NOT P	LAY		
Sep 22	Det	L	1/0	0	0	0.0	0	0	9	12%
Sep 26	at GB	W	1/1	2	16	8.0	13	1	43	69%
Oct 6	NYJ	W	1/0	1	11	11.0	11	0	50	74%
Oct 13	at Min	L	1/1	5	48	9.6	13	0	46	71%
Oct 20	at Dal									
Oct 27	at Buf									
Nov 3	Chi									
Nov 17	NE									
Nov 24	Sea									
Dec 1	at Mia									
Dec 9	NYG									
Dec 15	at Was									
Dec 22	Dal									
Dec 29	at NYG									
Totals	•		5/2	10	91	9.1	13	1	189	44%

CULI	FCF	HIGI	HIT	SHTS
UULL	LUL			411 I U

- A two-time FCS All-America First Team selection (2016-17) and two-time FCS Walter Payton Award finalist (2016-17) at South Dakota State, where he finished with the 3rd-most receptions (198), 4th-most receiving yards (2,988) and 5th-most receiving TDs (21) in school history
- Over his last two seasons at South Dakota State (2016-17), led all FCS TEs in receptions (164) and receiving yards (2,404) and ranked 2nd among that group in receiving TDs (18)
- As a senior in 2017, earned first-team All-MVFC honors after leading the nationally-ranked Jackrabbits with 72 receptions and 1,111 receiving yards
- Also ranked 2nd on the team with 7 receiving TDs as a senior. Caught TDs in FCS playoff games against Northern lowa (12/2/17) and at James Madison (12/16/17)
- Earned all-conference honors as a junior in 2016 after setting a South Dakota State single-season record with 92 receptions. His 1,293 receiving yards were the 5th-most in a season by a Jackrabbit and the most by a TE. Caught 8 passes for 204 yards and tied a school record with 4 TDs in the home win over Western Illinois (10/1/16)
- Named first-team All-MVFC following his sophomore year in 2015. Recorded 2 receptions for 43 yards, including a 30yard TD, in the FCS playoff game at Montana (11/28/15)

TRANSA	CTI	ONS
---------------	-----	-----

2018 Drafted by PHI in 2nd round (49th overall)
Signed 4-year contract

	201	8 G <u></u> A	ME-B	Y-GAI	ME ST	ATIST	ics (PHI)		
					RE	CEIVIN	G		SN	APS
Date	Орр		GP/S	Rec	Yds	Avg	Lg	TD	No	Pct
Sep 6	Atl	W	1/0	1	4	4.0	4	0	17	24%
Sep 16	at TB	L	1/0	0	0			0	17	22%
Sep 23	Ind	W	1/1	7	73	10.4	19	1	55	67%
Sep 30	at Ten	L	1/1	2	13	6.5	10	0	31	40%
Oct 7	Min	L	1/0	2	16	8.0	11	0	35	59%
Oct 11	at NYG	W	1/1	1	7	7.0	7	0	32	45%
Oct 21	Car	L	1/1	4	43	10.8	21	1	37	55%
Oct 28	at Jax	W	1/0	1	32	32.0	32t	1	30	48%
Nov 11	Dal	L	1/0	0	0			0	18	29%
Nov 18	at NO	L	1/1	0	0			0	16	31%
Nov 25	NYG	W	1/0	3	33	11.0	16	0	36	55%
Dec 3	Was	W	1/1	0	0			0	39	52%
Dec 9	at Dal	L	1/1	4	44	11.0	26	1	31	60%
Dec 16	at LAR	W	1/1	2	12	6.0	10	0	39	61%
Dec 23	Hou	W	1/0	3	30	10.0	24	0	48	59%
Dec 30	at Was	W	1/0	3	27	9.0	25	0	44	62%
Totals			16/8	33	334	10.1	32t	4	525	48%
				PLAY	OFFS					
Jan 6	at Chi	W	1/0	2	20	10.0	10t	1	30	44%
Jan 13	at NO	L	1/0	0	0			0	20	39%
Totals			2/0	2	20	10.0	10t	1	50	42%



DE BRANDON GRAHAM 55

ΔP

2016





DOB: April 3, 1988 (Age 31)

Detroit, Michigan

Crockett Vocational Technical



Michigan D1-10 (13th overall) by Philadelphia

MOST TACKLES FOR LOSS

EAGLES PLAYERS (2016-18)

42	Di diluvii di dildili
29	Fletcher Cox
26	Malcolm Jenkins
19	Vinny Curry
15	Several players tied

THREE-STEP DROP

Bucket list: Drive a NASCAR car

First jersey: Dave Bing, Detroit Pistons

First job: Working the grill at McDonald's

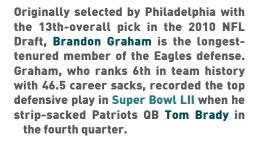
Favorite Halloween costume: Batman, when he was 10 years old

Favorite movie: Equalizer

Favorite book: New Money: Staying Rich

by Phillip Buchanon

Favorite quote: "Those who stay, will be champions." - Bo Schembechler



CAREER SACKS

EAGLES ALL-TIME HISTORY

Reggie White (1985-92)	124.0	
Trent Cole (2005-14)	85.5	
Clyde Simmons (1986-93)	76.0	
Hugh Douglas (1998-2002, '04)	54.5	
Greg Brown (1982-86)	50.5	
Brandon Graham (2010-)	46.5	
Fletcher Cox (2012-)	44.5	

CAREER HIGHLIGHTS

- Recorded the top defensive play of Super Bowl LII when he strip-sacked Patriots QB Tom Brady in the fourth quarter (recovered by Derek Barnett). The takeaway set up a 46-yard FG by Jake Elliott that gave the Eagles a 41-33 lead with 1:05 remaining
- Named a **Pro Bowl** first alternate in 2017 after leading the Eagles defense with a career-high 9.5 sacks
- Voted second-team All-Pro in 2016, when he ranked 1st in the NFL with 78 combined sacks, hurries and QB knockdowns (according to Stats LLC)

NOTES TO KNOW

Ranks 6th in Eagles history with 46.5 career sacks, behind Reggie White (124.0), Trent Cole (85.5), Clyde Simmons (76.0), Hugh Douglas (54.5) and Greg Brown (50.5)

In 2016, Graham led the NFL with 78 combined sacks, hurries and QB knockdowns.

DE BRANDON GRAHAM 55



							CARE	ER STA	ATISTI	CS								
					TACKLES	;				PASS D	EFENSE				FUMBLE	S	DEF S	NAPS
Year	Team	GP/S	Total	Solo	Asst	TFL	Sacks	Int	Yds	Lg	TD	PD	QPH	FF	FR	Yds	No	Pct
2010	Philadelphia	13/6	19	12	7	1	3.0	0	0		0	0	13	2	0	0	N/A	N/A
2011	Philadelphia	3/0	4	2	2	1	0.0	0	0		0	0	1	0	0	0	N/A	N/A
2012	Philadelphia	16/6	50	34	16	7	5.5	0	0		0	1	27	2	1	0	420	40%
2013	Philadelphia	16/0	21	14	7	2	3.0	0	0		0	0	7	1	0	0	323	27%
2014	Philadelphia	16/1	43	29	14	13.5	5.5	0	0		0	0	18	4	0	0	499	43%
2015	Philadelphia	16/10	63	44	19	12.5	6.5	0	0		0	1	7	3	0	0	858	71%
2016	Philadelphia	16/16	64	50	14	14	5.5	0	0		0	1	30	2	1	4	764	75%
2017	Philadelphia	15/15	51	43	8	16	9.5	0	0		0	1	27	2	1	0	666	65%
2018	Philadelphia	16/16	46	37	9	12	4.0	0	0		0	2	40	1	1	0	753	72%
2019	Philadelphia	6/6	24	21	3	7	4.0	0	0		0	1	18	0	1	0	308	76%
Totals	•	133/76	385	286	99	86	46.5	0	0		0	7	188	17	5	4		
								PLAYO	FFS									
2010	Philadelphia	0/0					PLA	ACED 01	N INJUR	ED RESI	ERVE (KI	NEE) ON	12/14/10)				
2013	Philadelphia	1/0	2	1	1	0	1.0	0	0		0	0	1	0	0	0	22	31%
2017	Philadelphia	3/3	5	4	1	0	1.0	0	0		0	0	13	1	0	0	162	79%
2018	Philadelphia	2/2	5	4	1	1	1.5	0	0		0	0	4	1	0	0	123	87%
Totals	;	6/5	12	9	3	1	3.5	0	0		0	0	18	2	0	0		
	ADDITIONAL STATISTICS																	
Eumbl	le Recovery TD:	16-vard TD	(forced b	v Nigel F	radham)						os. 15 - 1	2017. (8)	2013 (7)					

CAREER HIGHS										
Tackles	10	12/13/12 vs. Cin.								
Sacks	3.0	10/6/19 vs. NYJ								
INTs										
PDs	1	6x, last: 12/30/18 at Was.								
FFs	2	11/8/15 at Dal.								
FRs	1	5x, last: 9/26/19 at GB								



SEASON HIGHLIGHTS

2019 - PHILADELPHIA EAGLES (6/6)

- Recorded his team-leading 4th sack of the season when he brought down Vikings QB Kirk Cousins for an 8-yard loss on third-and-4 in the second guarter at Min. (10/13/19)
- Led the Eagles' 10.0-sack performance (tied for 2nd-most in franchise history) with a career-high 3.0 sacks in the win vs. NYJ (10/6/19). Became the first Eagle to register 3.0 sacks in a game since **Fletcher Cox** on 12/30/18 at Washington. Also added 6 QB pressures and hits and 3 TFLs
- Recovered the fumble on the strip-sack of Packers QB Aaron Rodgers by Derek Barnett that set up an Eagles TD drive in the second quarter of the win at GB (9/26/19). Marked his 5th career FR and first since 12/9/18 at Dallas (Cowboys QB Dak Prescott, forced by Michael Bennett)

2018 - PHILADELPHIA EAGLES (16/16, 2/2)

- Notched the second postseason strip-sack of his career when he sacked Saints QB **Drew Brees** and forced a fumble at NO (1/13/19)
- Recorded a half-sack in the Wild Card win at Chi. (1/6/19)
- Logged a strip-sack of QB Mark Sanchez vs. Was. (12/3/18)
- Registered 1.5 sacks of Cowboys QB Dak Prescott vs. Dal. (11/11/18)

DE BRANDON GRAHAM 55



	2	019	GAMI	E-BY	-GAN	IE ST	ATIS	STIC	S (F	HI)		
Date	Opp)	GP/S	Tot	Solo	Sk	Int	PD	FF	FR	Snaps	Pct
Sep 8	Was	W	1/1	5	3	0.0	0	0	0	0	46	72%
Sep 15	at Atl	L	1/1	2	2	0.0	0	0	0	0	51	77%
Sep 22	Det	L	1/1	5	4	0.0	0	0	0	0	55	86%
Sep 26	at GB	W	1/1	2	2	0.0	0	0	0	1	60	74%
Oct 6	NYJ	W	1/1	6	6	3.0	0	1	0	0	41	69%
Oct 13	at Min	L	1/1	4	4	1.0	0	0	0	0	55	77%
Oct 20	at Dal											
Oct 27	at Buf											
Nov 3	Chi											
Nov 17	NE											
Nov 24	Sea											
Dec 1	at Mia											
Dec 9	NYG											
Dec 15	at Was											
Dec 22	Dal											
Dec 29	at NYG											
Totals			6/6	24	21	4.0	0	1	0	1	308	76%

SEASON HIGHLIGHTS (Continued)

2017 - PHILADELPHIA EAGLES (15/15, 3/3)

- Recorded the top defensive play of Super Bowl LII when he strip-sacked Patriots QB Tom Brady in the fourth quarter (recovered by Derek Barnett). The takeaway set up a 46yard FG by Jake Elliott that gave the Eagles a 41-33 lead with 1:05 remaining
- Named a **Pro Bowl** first alternate after leading the team with a career-high 9.5 sacks, which are the most by an Eagle since **Fletcher Cox** in 2015 (9.5)
- Sealed the victory with a 16-yard fumble recovery TD forced by Nigel Bradham in the 43-35 win at LAR (12/10/17)
- Recorded 2.0 sacks at Was. (9/10/17), including a strip-sack of Redskins QB Kirk Cousins that led to a 20-yard fumble recovery TD by Fletcher Cox

2016 - PHILADELPHIA EAGLES (16/16)

- Named second-team All-Pro and voted a first alternate to the Pro Bowl after leading the NFL with 78 combined sacks, hurries and QB knockdowns (according to Stats LLC)
- Started all 16 games for the first time in his career and led the Eagles with career highs in TFL (14) and hurries (30)
- Was a disruptive force throughout a 21-10 win vs. Min. (10/23/16), recording 3 tackles (2 solo), 6 hurries and a strip-sack of Vikings QB Sam Bradford
- Registered sacks in 3 straight games to open the year, becoming the first Eagle to accomplish that feat since **Jason** Babin, Trent Cole and Cullen Jenkins in 2011

2015 - PHILADELPHIA EAGLES (16/10)

■ Finished the season tied for the team lead with 3 FFs and ranked 3rd with a then-career-high 6.5 sacks

	2	018	GAMI	E-BY	-GAN	IE ST	ATI	STIC	S (F	HI)		
Date	Орј)	GP/S	Tot	Solo	Sk	Int	PD	FF	FR	Snaps	Pct
Sep 6	Atl	W	1/1	2	2	0.0	0	0	0	0	46	66%
Sep 16	at TB	L	1/1	8	6	0.0	0	0	0	0	39	67%
Sep 23	Ind	W	1/1	2	2	0.0	0	0	0	0	34	58%
Sep 30	at Ten	L	1/1	4	3	0.0	0	0	0	0	41	58%
Oct 7	Min	L	1/1	5	4	1.0	0	1	0	0	52	84%
Oct 11	at NYG	W	1/1	2	2	0.0	0	0	0	0	39	60%
Oct 21	Car	L	1/1	2	1	0.5	0	0	0	0	39	66%
Oct 28	at Jax	W	1/1	2	2	0.0	0	0	0	0	51	80%
Nov 11	Dal	L	1/1	5	3	1.5	0	0	0	0	55	80%
Nov 18	at NO	L	1/1	1	1	0.0	0	0	0	0	42	60%
Nov 25	NYG	W	1/1	3	2	0.0	0	0	0	0	49	79%
Dec 3	Was	W	1/1	4	3	1.0	0	0	1	0	37	82%
Dec 9	at Dal	L	1/1	3	3	0.0	0	0	0	1	83	84%
Dec 16	at LAR	W	1/1	0	0	0.0	0	0	0	0	57	75%
Dec 23	Hou	W	1/1	1	1	0.0	0	0	0	0	54	83%
Dec 30	at Was	W	1/1	2	2	0.0	0	1	0	0	35	78%
Totals	•		16/16	46	37	4.0	0	2	1	1	753	72%
					PLAY	OFF <u>s</u>						
Jan 6	at Chi	W	1/1	2	2	0.5	0	0	0	0	58	91%
Jan 13	at NO	L	1/1	3	2	1.0	0	0	1	0	65	84%
Totals	-		2/2	5	4	1.5	0	0	1	0	123	87%

BIRDSEED

Graham is the son of Tasha Graham and Derrick Walton and has three younger sisters: Brittany, Mikayla and Brianna. Graham married Carlyne Williams in 2014 and resides in Philadelphia. The couple has two children, a son and daughter, and they also have a cocker spaniel named Midnight.

Graham began playing football as a linebacker, center and running back for the Detroit Giants when he was 7 years old. His greatest love besides football growing up was doing flips in gymnastics. "I started doing it when I was young and I just got better and better. It's really fun. I can do about 10 in a row now."

BIGGEST INFLUENCE

Graham names his mother, Tasha Graham, as being the most influential person in his life. A cancer survivor, Tasha was diagnosed with leukemia at a young age. She spent most of her life working at a Chrysler auto plant to support Brandon and his three sisters.

Recalled Tasha, "The doctors told me I would never be able to have kids, so I cherish them because of that. When I was working at Chrysler, working hard, trying to make ends meet, it was for them and Brandon saw that."

LB KAMU GRUGIER-HILL 54

6-2 230 4th Year

DOB: May 16, 1994 (Age 25)



Honolulu, _Hawaii

Kamehameha High School



EASTERN ILLINOIS,

Eastern Illinois

D6a-16 (208th overall) by New England Acquired: W-NE-16

THREE-STEP DROP

Hobbies: Surfing and going to the beach

If he could be a superhero: The Incredible Hulk

Biggest pet peeve:

Making plans with someone who doesn't follow through

Favorite teams/athletes growing up: San Francisco 49ers, Brian Dawkins and Randy Moss

First jersey owned: Randy Moss, Vikings

Favorite athletes to watch now: Steph Curry and Lionel Messi

Favorite food: Hawaiian foods, especially Laulau (pig wrapped in a luau leaf)

Favorite movies: Horrible Bosses 1 and 2, Wedding Crashers

Favorite TV show: Shark Tank



EAGLES SPECIAL TEAMS

SINGLE-SEASON TACKLES SINCE 2009

Moise Fokou (2009)	20	
Sean Jones (2009)	20	
Kamu Grugier-Hill (2017)	19	
Trey Burton (2015)	19	
Moise Fokou (2010)	19	
Joe Mays (2009)	19	

TOTAL TACKLES SINCE 2017

Kamu Grugier-Hill	30
Corey Clement	15
Corey Graham	13
Malcolm Jenkins	12

SEASON HIGHLIGHTS

2019 - PHILADELPHIA EAGLES (3/0)

- Named a team captain for a second straight season
- Recovered his first career fumble (forced by Malcolm Jenkins on Vikings RB Alexander Mattison) and returned the ball 29 yards to the PHI 34 with two minutes remaining in the fourth quarter at Min. (10/13/19)

2018 - PHILADELPHIA EAGLES (16/10, 2/1)

- Named a team captain for the first time in his career
- Recorded a strip-sack of Rams QB Jared Goff at LAR (12/16/18) forcing a fumble that was picked up by Corey Graham and returned 15 yards to the Rams 12. The turnover set up a TD that gave the Eagles a 30-13 lead late in the 3rd quarter

LB KAMU GRUGIER-HILL 54



							CARE	ER STA	TISTI	CS								
	TACKLES PASS DEFENSE FUMBLES DEF SNAPS																	
Year	Team	GP/S	Total	Solo	Asst	TFL	Sacks	Int	Yds	Lg	TD	PD	QPH	FF	FR	Yds	No	Pct
2016	Philadelphia	12/0	1	1	0	1	0.0	0	0		0	0	0	0	0	0	1	0%
2017	Philadelphia	16/0	9	8	1	0	0.0	0	0		0	0	0	0	0	0	85	8%
2018	Philadelphia	16/10	34	23	11	4	1.0	1	24	24	0	1	0	1	0	0	330	32%
2019	Philadelphia	3/0	3	1	2	1	0.0	0	0		0	0	1	0	1	0	68	17%
Totals	1	47/10	47	33	14	6	1.0	1	24	24	0	1	1	1	1	0		
								PLAYO	FFS									
2017	Philadelphia	3/0	0	0	0	0	0.0	0	0		0	0	0	0	0	0	0	0%
2018	Philadelphia	2/1	1	0	1	0	0.0	0	0		0	0	0	0	0	0	22	16%
Totals		5/1	1	0	1	0	0.0	0	0		0	0	0	0	0	0		

ADDITIONAL STATISTICS

Special Teams Tackles: <u>35</u> - 2018 (11), 2017 (19), 2016 (5) Postseason Special Teams Tackles: <u>1</u> - 2018 (1) Blocked Punt: 12/17/17 at N.Y. Giants

SEASON HIGHLIGHTS (Continued)

- Registered a career-high 8 tackles (5 solo) at Dal. (12/9/18)
- Notched his first career INT in the team's Week 6 win at NYG (10/11/18) when he picked off a deflected **Eli Manning** pass on New York's first drive and returned the pick 24 yards to the Giants 16

2017 - PHILADELPHIA EAGLES (16/0, 3/0)

- Named a Pro Bowl alternate after registering a team-high 19 special teams tackles, which tied for the 3rd-most by an Eagle since 2009
- Ranked 1st on the team with 345 special teams snaps (75%)
- Made several impact special teams plays in the win at NYG (12/17/17). With the Eagles trailing 14-20 in the second quarter, blocked a punt deep in NYG territory to help set up a TD drive that gave Philadelphia a 21-20 lead. Also notched a team season-high 4 special teams tackles
- Stepped forward to handle kickoff duties following an early injury to K Jake Elliott at Dal. (11/19/17). Kicked off 4 times and posted 1 touchback

COLLEGE HIGHLIGHTS

- Played in 49 games (27 starts) at Eastern Illinois, where he finished his career with 236 tackles, 9.0 sacks, 6 INTs, 9 PDs. 4 FFs and 5 FRs
- Made 10 starts as a senior in 2015 and was named firstteam Ohio Valley Conference after compiling 70 tackles and a career-high 6.5 sacks. Also registered an INT and set a single-season career high with 3 FRs
- Appeared in 12 games (11 starts) as a junior in 2014 and garnered first-team OVC accolades after leading the team with a career-high 97 tackles. Added 1.5 sacks, 2 FFs, 2 FRs and 3 INTs. Named OVC Defensive Player of the Week after posting 19 tackles in a win at Tennessee Tech (11/1/14)

	CAREER	HIGHS
Tackles	8	12/9/18 at Dal.
Sacks	1.0	12/16/18 at LAR
INTs	1	10/11/18 at NYG
PDs	1	11/11/18 vs. Dal.
FFs	1	12/16/18 at LAR
FRs	1	10/13/19 at Min.

BIRDSEED

Grugier-Hill is the son of Elina Grugier-Hill and has three siblings: two older brothers and one older sister. Grugier-Hill started playing football as a junior in high school. He began playing because one of his best friends suggested he try out for the team. Before Grugier-Hill began playing football, he played soccer and volleyball. Grugier-Hill was a safety and punter at Kamehameha (HI) High School, where he totaled 86 tackles and 5.0 sacks as a senior in 2011 and was named first-team All-Interscholastic League.

Grugier-Hill earned his bachelor's degree in kinesiology from Eastern Illinois.



@k_grugierhill



@kamugrugierhill

TRANSACTIONS

2016 Drafted by NE in 6th round (208th overall)

Signed 4-year contract

9/3/16 Waived by NE

9/4/16 Acquired off waivers by PHI

LB KAMU GRUGIER-HILL 54



	2	019	GAMI	E-BY	-GAN	IE ST	ATIS	STIC	S (F	HI)				
Date	Opp)	GP/S	Tot	Solo	Sk	Int	PD	FF	FR	Snaps	Pct		
Sep 8	Was	W	0/0				INAC	TIVE	(KNE	E)				
Sep 15	at Atl	L	0/0				INAC	TIVE	(KNE	E)				
Sep 22	Det	L	0/0				INAC	TIVE	(KNE	E)				
Sep 26	at GB	W	1/0	0	0	0.0	0	0	0	0	13	16%		
Oct 6	NYJ	W	1/0	0 0 0.0 0 0 0 0 20 34%										
Oct 13	at Min	L	1/0	1 0 0.0 0 0 0 1 35 49%										
Oct 20	at Dal													
Oct 27	at Buf													
Nov 3	Chi													
Nov 17	NE													
Nov 24	Sea													
Dec 1	at Mia													
Dec 9	NYG													
Dec 15	at Was													
Dec 22	Dal													
Dec 29	at NYG													
Totals			3/0	1	0	0.0	0	0	0	1	68	17%		

	2	018	GAME	-BY	-GAN	IE ST	ATIS	STIC	S (P	HI)		
Date	Opp	,	GP/S	Tot	Solo	Sk	Int	PD	FF	FR	Snaps	Pct
Sep 6	Atl	W	1/0	2	2	0.0	0	0	0	0	28	40%
Sep 16	at TB	L	1/1	3	0	0.0	0	0	0	0	22	38%
Sep 23	Ind	W	1/1	0	0	0.0	0	0	0	0	9	15%
Sep 30	at Ten	L	1/1	2	1	0.0	0	0	0	0	18	25%
Oct 7	Min	L	1/1	0	0	0.0	0	0	0	0	20	32%
Oct 11	at NYG	W	1/0	1	1	0.0	1	0	0	0	15	23%
Oct 21	Car	L	1/0	0	0	0.0	0	0	0	0	9	15%
Oct 28	at Jax	W	1/1	3	2	0.0	0	0	0	0	6	9%
Nov 11	Dal	L	1/0	2	1	0.0	0	1	0	0	20	29%
Nov 18	at NO	L	1/0	0	0	0.0	0	0	0	0	29	41%
Nov 25	NYG	W	1/1	7	6	0.0	0	0	0	0	34	55%
Dec 3	Was	W	1/1	2	2	0.0	0	0	0	0	23	51%
Dec 9	at Dal	L	1/1	8	5	0.0	0	0	0	0	64	65%
Dec 16	at LAR	W	1/1	4	3	1.0	0	0	1	0	27	36%
Dec 23	Hou	W	1/1	0	0	0.0	0	0	0	0	5	8%
Dec 30	at Was	W	1/0	0	0	0.0	0	0	0	0	1	2%
Totals			16/10	34	23	1.0	1	1	1	0	330	32%
					PLAY	OFFS						
Jan 6	at Chi	W	1/1	0	0	0.0	0	0	0	0	7	11%
Jan 13	at NO	L	1/0	1	0	0.0	0	0	0	0	15	19%
Totals			2/1	1	0	0.0	0	0	0	0	22	16%

	2	017	GAMI	E-BY	-GAN	IE ST	ATIS	STIC	S (P	HI)		
Date	Opp)	GP/S	Tot	Solo	Sk	Int	PD	FF	FR	Snaps	Pct
Sep 10	at Was	W	1/0	0	0	0.0	0	0	0	0	0	0%
Sep 17	at KC	L	1/0	0	0	0.0	0	0	0	0	0	0%
Sep 24	NYG	W	1/0	0	0	0.0	0	0	0	0	0	0%
Oct 1	at LAC	W	1/0	0	0	0.0	0	0	0	0	0	0%
Oct 8	Ari	W	1/0	1	1	0.0	0	0	0	0	7	12%
Oct 12	at Car	W	1/0	0	0	0.0	0	0	0	0	0	0%
Oct 23	Was	W	1/0	0	0	0.0	0	0	0	0	0	0%
Oct 29	SF	W	1/0	0	0	0.0	0	0	0	0	0	0%
Nov 5	Den	W	1/0	1	1	0.0	0	0	0	0	10	16%
Nov 19	at Dal	W	1/0	0	0	0.0	0	0	0	0	0	0%
Nov 26	Chi	W	1/0	2	2	0.0	0	0	0	0	11	20%
Dec 3	at Sea	L	1/0	0	0	0.0	0	0	0	0	2	3%
Dec 10	at LAR	W	1/0	0	0	0.0	0	0	0	0	0	0%
Dec 17	at NYG	W	1/0	1	1	0.0	0	0	0	0	2	2%
Dec 25	0ak	W	1/0	0	0	0.0	0	0	0	0	0	0%
Dec 31	Dal	L	1/0	4	3	0.0	0	0	0	0	53	78%
Totals			16/0	9	8	0.0	0	0	0	0	85	8%
					PLAY	OFFS	;					
Jan 13	Atl	W	1/0	0	0	0.0	0	0	0	0	0	0%
Jan 21	Min	W	1/0	0	0	0.0	0	0	0	0	0	0%
Feb 4	at NE	W	1/0	0	0	0.0	0	0	0	0	0	0%
Totals			3/0	0	0	0.0	0	0	0	0	0	0%

	2	016	GAMI	E-BY	-GAN	IE ST	ATIS	STIC	S (F	HI)			
Date	Opp)	GP/S	Tot	Solo	Sk	Int	PD	FF	FR	Snaps	Pct	
Sep 11	Cle	W	1/0	1	1	0.0	0	0	0	0	1	2%	
Sep 19	at Chi	W	1/0	0	0	0.0	0	0	0	0	0	0%	
Sep 25	Pit	W	1/0	0	0	0.0	0	0	0	0	0	0%	
Oct 9	at Det	L	1/0	0	0	0.0	0	0	0	0	0	0%	
Oct 16	at Was	L	1/0	0	0	0.0	0	0	0	0	0	0%	
Oct 23	Min	W	1/0	0	0	0.0	0	0	0	0	0	0%	
Oct 30	at Dal	L	0/0	0/0 INACTIVE (HAMSTRING)									
Nov 6	at NYG	L	0/0			INA	CTIVI	E (HA	MSTF	RING)			
Nov 13	Atl	W	0/0			INA	CTIVI	E (HA	MSTF	RING)			
Nov 20	at Sea	L	1/0	0	0	0.0	0	0	0	0	0	0%	
Nov 28	GB	L	1/0	0	0	0.0	0	0	0	0	0	0%	
Dec 4	at Cin	L	1/0	0	0	0.0	0	0	0	0	0	0%	
Dec 11	Was	L	0/0				11	NACT	IVE				
Dec 18	at Bal	L	1/0	0	0	0.0	0	0	0	0	0	0%	
Dec 22	NYG	W	1/0	0	0	0.0	0	0	0	0	0	0%	
Jan 1	Dal	W	1/0	0	0	0.0	0	0	0	0	0	0%	
Totals			12/0	1	1	0.0	0	0	0	0	1	0%	

DE DAESHON HALL 74



6-5 265 # 3rd Year

DOB: June 14, 1995 (Age 24)

Lancaster, Texas

 \triangle

Lancaster High School



Texas A&M
D3-17 (77th overall)
by Carolina
Acquired: PS-Hou-18

BIRDSEED

Hall prepped at Lancaster HS in Texas, where he earned first-team All-State honors and the Class 4A Defensive Player of the Year as a senior after making 83 tackles, inlcuding 23 tackles for loss and 23 QB sacks. Hall majored in sports management at Texas A&M.

THREE-STEP DROP

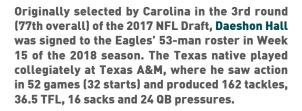
First job: Basketball camp counselor

Surprisingly good at: Fishing

Favorite athletes growing up:
LeBron James, Amare Stoudemire
and DeMarcus Ware

Favorite music: Hip-hop, R&B

Favorite meal: "I dibble and dabble in a little bit of everything."



SACK LEADERS

TEXAS A&M PLAYERS IN 2016

	Myles Garrett	8.5	
\	Daeshon Hall	4.5	
)	Jarrett Johnson	4.5	
	Kingsley Keke	4.0	

SEASON HIGHLIGHTS

2019 - PHILADELPHIA EAGLES (3/0)

Registered his first sack as an Eagle when he brought down Jets QB Luke Falk for a 7-yard loss in the fourth quarter of the team's 10.0-sack performance (tied for 2nd-most in franchise history) in the win vs. NYJ (10/6/19)

2018 - PHILADELPHIA EAGLES (3/0, 2/0)

 Notched his first career half-sack in the win vs. Hou. (12/23/18)

COLLEGE HIGHLIGHTS

- Played in 52 games (32 starts) and produced 162 tackles, 36.5 TFL, 16 sacks, 24 quarterback pressures, 4 forced fumbles, 2 fumble recoveries, 1 INT and 3 PD
- As a senior in 2016, started 13 games. Tied for second on the team with 4.5 sacks while leading the Aggies with 12 quarterback pressures. Recorded 50 tackles and finished second on the team with 13 TFL. Accounted for 2 FF, 2 FR and 1 PD
- Started 13 games as a junior in 2015. Ranked second on the team with 14.5 TFL, seven sacks and four quarterback pressures, while posting 54 tackles, 2 FF and 2 PD



DE DAESHON HALL 74

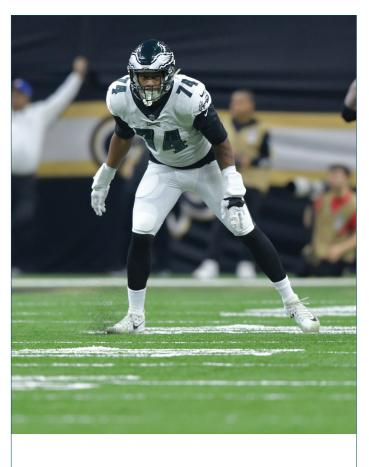


							CARE	ER STA	TISTI	CS								
					TACKLES					PASS D	EFENSE				FUMBLE	S	DEF S	NAPS
Year	Team	GP/S	Total	Solo	Asst	TFL	Sacks	Int	Yds	Lg	TD	PD	QPH	FF	FR	Yds	No	Pct
2017	Carolina	1/0	0	0	0	0	0.0	0	0		0	0	0	0	0	0	9	1%
2018	Philadelphia	3/0	2	2	0	0	0.5	0	0		0	0	1	0	0	0	16	2%
2019	Philadelphia	3/0	1	1	0	1	1.0	0	0		0	0	2	0	0	0	12	3%
Totals	3	7/0	3	3	0	1	1.5	0	0		0	0	3	0	0	0		
								PLAYO	FFS									
2018	Philadelphia	2/0	0	0	0	0	0.0	0	0		0	0	0	0	0	0	7	5%
Totals	3	2/0	0	0	0	0	0.0	0	0		0	0	0	0	0	0	0	
		<u>'</u>					MITIO	NAI S	TATIS	TICS								

ADDITIONAL STATISTICS

Special Teams Tackles: 1 - 2018 (1)

	CAREER	HIGHS
Tackles	2	12/23/18 vs Hou
Sacks	1.0	10/6/19 vs NYJ
INTs		
PDs		
FFs		
FRs		



	2	019	GAMI	E-BY	-GAN	IE ST	ATIS	STIC	S (F	HI)		
Date	Орј)	GP/S	Tot	Solo	Sk	Int	PD	FF	FR	Snaps	Pct
Sep 8	Was	W	0/0				11	NACT	IVE			
Sep 15	at Atl	L	0/0	INACTIVE								
Sep 22	Det	L	0/0	DID NOT PLAY								
Sep 26	at GB	W	1/0	0 0 0.0 0 0 0 0 2 2%								
Oct 6	NYJ	W	1/0	1	1	1.0	0	0	0	0	7	12%
Oct 13	at Min	L	1/0	0	0	0.0	0	0	0	0	3	4%
Oct 20	at Dal											
Oct 27	at Buf											
Nov 3	Chi											
Nov 17	NE											
Nov 24	Sea											
Dec 1	at Mia											
Dec 9	NYG											
Dec 15	at Was											
Dec 22	Dal											
Dec 29	at NYG											
Totals	•		3/0	1	1	1.0	0	0	0	0	12	3%

COLLEGE HIGHLIGHTS (CONTINUED)

- Played in 13 games as a sophomore with five starts, and tied for second on the team with 4.5 sacks to go along with five quarterback pressures. Compiled 29 tackles and 6 TFL, which stood second on the team
- As a freshman in 2013, played in 13 games with one start and notched 29 tackles, 3 TFL, 3 QBP and 1 INT

TRANSACTIONS

2017 Drafted by CAR in 3rd round (77th overall)

Signed 4-year contract

9/1/18 Cut by CAR

9/6/18 Signed by SF to practice squad9/25/18 Signed by HOU to active roster

10/20/18 Cut by HOU

10/23/18 Signed by HOU to practice squad **12/11/18** Signed by PHI to active roster

C/G NATE HERBIG 67



6-4 334 ® Rookie

DOB: Oct. 7, 1994 (Age 24)



Honolulu, _Hawaii

Saint Louis School



Stanford UDFA ('19) by Philadelphia

BIRDSEED

Played at the Saint Louis School in Honolulu, HI, where he earned first-team all-state and all-conference accolades. Helped lead the Crusaders to a pair of conference titles.

Is the son of Bruce and Robyn Herbig and has two brothers, Jake and Nick. Nick currently plays outside linebacker for the Saint Louis Crusaders and recently committed to the University of Wisconsin.

Originally born in Lihue, HI, Herbig moved from Kauai to Oahu during high school.

THREE-STEP DROP

First job: Selling lemonade in his front yard

Surprisingly good at: Floating in water

Bucket list: Travel to Italy

Favorite meal: "My mom's fried chicken."

Favorite music: Rap

Moment left starstruck: Meeting Jason Peters

A 2019 undrafted free agent, Nate Herbig became one of just two UDFAs to make Philadelphia's 53-man roster out of training camp. Herbig played in 33 games during his collegiate career at Stanford, earning All-Pac-12 honors (second team) as a junior in 2018 and as a sophomore in 2017 (first team). In 2016, he became the first true freshman to start on the offensive line since 2012, and just the second true freshman to do so since 2000.

COLLEGE HIGHLIGHTS

- As a junior in 2018, played in 7 games (all starts), opening 6 contests at RG and 1 at RT. Earned secondteam All-Pac-12 honors and was named preseason first team All-America by the Associated Press. Was also named to the Outland Trophy watch list
- Played in 13 games as a sophomore in 2017 and earned first-team All-Pac-12 honors
- In 2016, became the first true freshman to start on the offensive line since 2012, and just the second true freshman to do so since 2000

TRANSACTIONS

2019 Signed by PHI as UDFA

	CAREER STATISTICS											
OFF SNAPS												
Year	Team	GP/S	No	Pct								
2019	Philadelphia	0/0	0	0%								
Totals		0/0										

WR MACK HOLLINS 16





DOB: Sept. 16, 1993 (Age 26)

Rockville. **Maryland**

Wootton **High School**



North Carolina

D4a-17 (118th overall) by Philadelphia

HIGHEST RECEIVING AVG.

EAGLES ROOKIES SINCE 2000

21.1	Hank Baskett (2006)
14.7	DeSean Jackson (2008)
14.1	Mack Hollins (2017)
13.8	Jeremy Maclin (2009)
13.5	Freddie Mitchell (2001)
(min. 15 r	recentions)

Hollins ranked 3rd in the NCAA with 22.9 yards per reception from 2015-16. including an NCAA-high 24.8 receiving average in 2015.

THREE-STEP DROP

Dream job: Own a worldrenowned aquarium

Interesting pets: Owned a python and boa during college and bred African Cichlid fish in high school. "My dad had a lion growing up, so we've had it all."

Favorite TV shows: Good Times, Sanford & Son Originally drafted by Philadelphia in the 4th round (118th overall) of the 2017 NFL Draft, Mack Hollins caught 16 passes for 226 yards (14.1 avg.) and 1 TD during his rookie season. Hollins played collegiately at North Carolina, where he set the UNC career record for yards per catch (20.6 avg.) and ranks 3rd on the school's all-time list for receiving TDs (20).

HIGHEST CATCH RATE

NFL ROOKIE WIDE RECEIVERS IN 2017

JuJu Smith-Schuster (Pit.)	73.4%
Mack Hollins (Phi.)	72.7%
Trent Taylor (SF)	71.7%
Cooper Kupp (LAR)	66.0%
Chris Godwin (TB)	61.8%
(min 4F manufilms)	

(min. 15 receptions)

MOST YARDS PER TARGET

NFL ROOKIES IN 2017

JuJu Smith-Schuster (Pit.)	11.6
O.J. Howard (TB)	11.1
Mack Hollins (Phi.)	10.3
Kenny Golladay (Det.)	9.9
Chris Godwin (TB)	9.5

(min. 15 receptions)

SEASON HIGHLIGHTS

2019 - PHILADELPHIA EAGLES (3/1)

- Played a career-high 69 offensive snaps (85%) and logged a career-high 5 catches for 50 yards at Atl. (9/15/19)
- Totaled 4 receptions for 62 yards (15.5 avg.) vs. Det. (9/22/19). His 62 receiving yards marked the 2nd-highest singlegame total of his career (64 yards on 10/23/17 vs. Washington)

2017 - PHILADELPHIA EAGLES (16/0, 3/0)

Produced 14.1 yards per reception, which is the 3rd-highest mark by an Eagles rookie since 2000, behind Hank Baskett in 2006 (21.1) and DeSean

WR MACK HOLLINS 16



	CAREER STATISTICS													
				RE	CEIVIN	G		OFF S	NAPS					
Year	Team	GP/S	Rec	Yds	Avg	Lg	TD	No	Pct					
2017	Philadelphia	16/0	16	226	14.1	64t	1	287	25%					
2018	Philadelphia	0/0		PLACE	D ON II	R (GRO	IN) ON	9/6/18						
2019 Philadelphia		6/2	10	125	12.5	20	0	264	62%					
Totals		22/2	26	351	13.5	64t	1							
			PLAY	OFFS										
2017 Philadelphia		3/0	1 9 9.0 9 0					48	23%					
2018	Philadelphia	0/0		PLACE	D ON II	R (GRO	IN) ON	9/6/18						
Totals		3/0	1	9	9.0	9	0							

ADDITIONAL STATISTICS

Special Teams Tackles: 5 - 2017 (5)

Miscellaneous Fumble Recovery: 1 on 12/31/17 vs. Dal.

CAREER HIGHS									
Receptions 5 9/15/19 at Atl.									
Receiving Yards	64	10/23/17 vs. Was.							
Receiving Long	64t	10/23/17 vs. Was.							
Receiving TDs	1	10/23/17 vs. Was.							

WALK-ON STORY

Hollins, who was a four-time special teams captain at North Carolina, joined the Tar Heels football team as a walk-on and finished his career as one of the top receivers in school history, totaling 81 receptions for 1,667 yards (20.6 avg.) and 20 TDs. Hollins credits taking advantage of special teams opportunities for leading to his on-field success in college.

EXOTIC ANIMALS

Hollins, whose dream job is to own a world-renowned aquarium, has been interested in exotic animals for quite some time. He is the owner of two snakes – a Ball Python and a Sunglow Boa – and has previously owned turtles. He also bred African Cichlid fish in high school.

BIRDSEED

Hollins is the son of Karyn and Richard Hollins. Hollins prepped at Wootton HS (Rockville, MD), where he played wide receiver and on defense and also participated in basketball and lacrosse. He also spent a postgrad semester at Fork Union Military Academy (Fork Union, VA). Hollins graduated from the University of North Carolina with a degree in exercise and sport science.







	2019 GAME-BY-GAME STATISTICS (PHI)													
					RE	CEIVIN	G		SN	SNAPS				
Date	Орр		GP/S	Rec	Yds	Avg	Lg	TD	No	Pct				
Sep 8	Was	W	1/0	0	0			0	10	14%				
Sep 15	at Atl	L	1/0	5	50	10.0	17	0	69	85%				
Sep 22	Det	L	1/1	4	62	15.5	20	0	75	99%				
Sep 26	at GB	W	1/0	1	13	13.0	13	0	40	65%				
Oct 6	NYJ	W	1/1	0	0			0	31	46%				
Oct 13	at Min	L	1/0	0	0			0	39	60%				
Oct 20	at Dal													
Oct 27	at Buf													
Nov 3	Chi													
Nov 17	NE													
Nov 24	Sea													
Dec 1	at Mia													
Dec 9	NYG													
Dec 15	at Was													
Dec 22	Dal													
Dec 29	at NYG													
Totals			6/2	10	125	12.5	20	0	264	62%				



SEASON HIGHLIGHTS (Continued)

Jackson in 2008 (14.7) (min. 15 receptions)

- Ranked 2nd among NFL rookie WRs in catch rate (72.7%), trailing only JuJu Smith-Schuster (73.4%) (min. 15 receptions)
- Averaged the 3rd-most yards per target (10.3) among NFL rookies, behind JuJu Smith-Schuster (11.6) and 0.J. Howard (11.1) (min. 15 receptions)
- Caught a 64-yard TD in the 34-24 Monday Night Football victory vs. Was. (10/23/17), marking the longest TD reception by an Eagles rookie since Hank Baskett (89-yard TD) on 12/31/06 vs. Atlanta

COLLEGE HIGHLIGHTS

- Came to UNC as a walk-on and finished his career as one of the top receivers in school history. Totaled 81 receptions for 1,667 yards (20.6 avg.) and 20 TDs
- Set the UNC career record for yards per reception and ranked 3rd on the school's all-time list for receiving TDs. Led the NCAA with a career-high 24.8 yards per reception (24.8 avg.) as a junior in 2015

TRANSACTIONS

2017 Drafted by PHI in 4th round (118th overall)

Signed 4-year contract

9/6/18 Placed on Injured Reserve (groin)

RB JORDAN HOWARD 24



6-0 224 # 4th Year

DOB: Nov. 2, 1994 (Age 24)



Gardendale,

Gardendale High School



Indiana D5-16 (150th overall) by Chicago Acquired: T-Chi-19

MOST RUSHING TDS

NFL RUNNING BACKS SINCE 2017

	35	Todd Gurley	
	25	Mark Ingram	
	23	Alvin Kamara	
	22	Jordan Howard	
	22	Jordan Howard Derrick Henry	
į			

THREE-STEP DROP

Bucket list: Travel to Greece

Surprisingly good at: "Well, I am going to learn the piano, so let's go with that, whenever I learn it."

If he could play another sport: Baseball

Favorite athlete growing up: Allen Iverson

Moment left starstruck:

"When I met Allen Iverson at my first Sixers game."

Favorite meal: Spaghetti

Favorite music: Hip-hop

Jordan Howard was acquired by the Eagles in a trade with the Bears during the 2019 offseason. The 24-year-old Pro Bowler was originally a 5th-round draft choice (150th overall) by Chicago in 2016 and is one of only three NFL RBs with 3,400+ rushing yards (3,667) since 2016, joining Ezekiel Elliott (4,539) and Todd Gurley (3,711). Howard and Gurley were the only NFL RBs to record 9+ rushing TDs in both the 2018 and 2019 seasons.

MOST RUSHING YARDS

NFL RUNNING BACKS SINCE 2016

Ezekiel Elliott	4,539
Todd Gurley	3,711
Jordan Howard	3,667
Mark Ingram	3,236
LeSean McCoy	3,177

THREE CONSECUTIVE SEASONS WITH 900+ RUSHING YARDS

NFL RUNNING BACKS (2016-18)





EZEKIEL

JORDAN HOWARD

CAREER HIGHLIGHTS

- In 2017, became the first Bear to rush for 1,000+ yards in each of his first two seasons. Also became the fastest Bear to reach 2,000+ career rushing yards (24 games), doing so in fewer games than **Walter Payton** (26) and **Gale Sayers** (28)
- Earned his first career Pro Bowl nod and was named to the PFWA All-Rookie Team in 2016. Became the first Bears rookie running back to be voted to the Pro Bowl since Gale Sayers in 1965
- Finished the 2016 season with the 2nd-most rushing yards (careerhigh 1,313) in the NFL, trailing only Ezekiel Elliott (1,631). Marked the first time since the 1970 merger that two rookies finished in the Top 2 in the NFL in rushing yardage

RB JORDAN HOWARD 24



						CAR	EER ST	ATISTIC	S						
			RUSHING						RECEIVING					OFF S	NAPS
Year	Team	GP/S	Att	Yds	Avg	Lg	TD	Rec	Yds	Avg	Lg	TD	TYS	No	Pct
2016	Chicago	15/13	252	1,313	5.2	69	6	29	298	10.3	34	1	1,611	654	65%
2017	Chicago	16/16	276	1,122	4.1	53	9	23	125	5.4	12	0	1,247	576	58%
2018	Chicago	16/15	250	935	3.7	42	9	20	145	7.3	18	0	1,080	624	58%
2019	Philadelphia	6/1	66	297	4.5	19	4	6	47	7.8	20t	1	344	163	38%
Totals	3	53/45	844	3,667	4.3	69	28	78	615	7.9	34	2	4,282		
							PLAYO	FFS							
2018	Chicago	1/1	10	35	3.5	12	0	0	0			0	35	22	34%
Totals	;	1/1	10	35	3.5	12	0	0	0			0	35		

ADDITIONAL STATISTICS

Fumbles/Lost: 5/3 - 2018 (2/1), 2017 (1/1), 2016 (2/1)

CAREER HIGHS					
Rush Attempts	36	10/15/17 at Bal.			
Rushing Yards	167	10/15/17 at Bal.			
Rushing Long	69	10/31/16 vs. Min.			
Rushing TDs	3	12/4/16 vs. SF			
Receptions	5	2x, last: 9/9/18 at GB			
Receiving Yards	49	10/31/16 vs. Min.			
Receiving Long	34	10/31/16 vs. Min.			
Receiving TDs	1	2x, last: 9/26/19 at GB			
Scrimmage Yards	202	10/31/16 vs. Min.			



NOTES TO KNOW

- Ranks 3rd in the NFL in rushing yards (3,667) since 2016, trailing only Ezekiel Elliott (4,539) and Todd Gurley (3,711). Joined Elliott as the only NFL RBs to record 900+ rushing yards in each of the last three seasons (2016-18)
- Has registered the 2nd-most rushes of 10+ yards (103) in the NFL since 2016, behind **Ezekiel Elliott** (126)
- Has the 4th-most rushing TDs (22) in the NFL since 2017, trailing only Todd Gurley (35), Mark Ingram (25) and Alvin Kamara (23). Howard and Gurley are the only NFL RBs with 9+ rushing TDs in 2017 and 2018

SEASON HIGHLIGHTS

2019 - PHILADELPHIA EAGLES (6/1)

- Paced the Eagles' rushing attack with 62 yards and 1 TD on 13 carries (4.8 avg.) in the win vs. NYJ (10/6/19). Became the first Eagles RB with 5+ offensive TDs in a 3-game span since **LeSean McCoy** from 12/1/11-12/18/11 (also 5 TDs). Is the first Eagle to rush for a TD in 3 straight games since **Ryan Mathews** from 10/30/16-11/13/16
- Led the Eagles with a season-high 87 rushing yards and combined for a career-high-tying 3 offensive TDs (2 rushing, 1 receiving) in the win at GB (9/26/19). Became just the third Eagles RB with 3 offensive TDs in a single game since 2010, joining Corey Clement (11/5/17 vs. Den.) and LeSean McCoy (12/18/11 vs. NYJ and 9/19/10 at Det.). Only two visiting players in NFL history have recorded 2+ rushing TDs and 1+ receiving TD against the Packers at Lambeau Field: Howard and Willie Galimore (9/28/58 with Chicago)

BIRDSEED

Howard played running back at Gardendale (AL) High School, where he collected 2,876 yards on 380 attempts in his two varsity seasons, including 1,388 yards and 21 TDs in 10 games as a senior. Howard was named the *Birmingham News* North/East Player of the Year and also received 2011 Honorable Mention All-State accolades.



@JHowardx24





RB JORDAN HOWARD 24



2019 GAME-BY-GAME STATISTICS (PHILADELPHIA)																
						RUSHING			RECEIVING					SNAPS		
Date	Орр		GP/S	Att	Yds	Avg	Lg	TD	Rec	Yds	Avg	Lg	TD	TYS	No	Pct
Sep 8	Was	W	1/0	6	44	7.3	17	0	2	11	5.5	6	0	55	17	23%
Sep 15	at Atl	L	1/0	8	18	2.3	5	0	1	8	8.0	8	0	26	35	22%
Sep 22	Det	L	1/0	11	37	3.4	11	1	0	0			0	37	25	33%
Sep 26	at GB	W	1/0	15	87	5.8	19	2	3	28	9.3	20t	1	115	33	53%
Oct 6	NYJ	W	1/0	13	62	4.8	15	1	0	0			0	62	29	43%
Oct 13	at Min	L	1/1	13	49	3.8	12	0	0	0			0	49	41	63%
Oct 20	at Dal															
Oct 27	at Buf															
Nov 3	Chi															
Nov 17	NE															
Nov 24	Sea															
Dec 1	at Mia															
Dec 9	NYG															
Dec 15	at Was															
Dec 22	Dal															
Dec 29	at NYG															
Totals			6/1	66	297	4.5	19	4	6	47	7.8	20t	1	344	163	38%

	100+ YARD RUSHING GAMES (14)	
Date	Opponent	Yds
10/15/17	at Baltimore Ravens (W, 27-24)	167
10/31/16	vs. Minnesota Vikings (W, 20-10)	153
12/10/17	at Cincinnati Bengals (W, 33-7)	147
9/24/17	vs. Pittsburgh Steelers (W, 23-17)	140
1/1/17	at Minnesota Vikings (L, 10-38)	135
11/19/17	vs. Detroit Lions (L, 24-27)	125
12/24/16	vs. Washington Redskins (L, 21-41)	119
10/9/16	at Indianapolis Colts (L, 23-29)	118
12/4/16	vs. San Francisco 49ers (W, 26-6)	117
10/2/16	vs. Detroit Lions (W, 17-14)	111
12/30/18	at Minnesota Vikings (W, 24-10)	109
10/29/17	at New Orleans Saints (L, 12-20)	102
12/9/18	vs. Los Angeles Rams (W, 15-6)	101
11/13/16	at Tampa Bay Buccaneers (L, 10-36)	100

MULTI-TOUCHDOWN GAMES (7)				
Date	Opponent	TDs		
9/26/19	at Green Bay Packers (W, 34-27)	3		
12/4/16	vs. San Francisco 49ers (W, 26-6)	3		
12/30/18	at Minnesota Vikings (W, 24-10)	2		
11/4/18	at Buffalo Bills (W, 41-9)	2		
12/24/17	vs. Cleveland Browns (W, 20-3)	2		
12/10/17	at Cincinnati Bengals (W, 33-7)	2		
9/24/17	vs. Pittsburgh Steelers (W, 23-17)	2		

SEASON HIGHLIGHTS (Continued)

Capped a 9-play, 75-yard scoring drive with a 1-yard TD plunge to help the Eagles reclaim the lead, 10-7, in the first quarter vs. Det. (9/22/19). Marked his first TD as an Eagle and first overall since a multi-TD performance (2 rushing TDs) on 12/30/18 at Minnesota with Chicago

2018 - CHICAGO BEARS (16/15, 1/1)

- Led the Bears with 935 rushing yards and posted a careerhigh-tying 9 rushing TDs for the second straight season
- Totaled 88 carries for 399 yards (4.53 avg.) and 4 TDs over the last 5 games of the regular season, including two 100+ yard performances. Rushed for 101 yards vs. LAR (12/9/18) and 109 yards at Min. (12/30/18)

2017 - CHICAGO BEARS (16/16)

- Ranked 6th in the NFL with 1,122 rushing yards, behind Kareem Hunt (1,327), Todd Gurley (1,305), Le'Veon Bell (1,291), LeSean McCoy (1,138) and Mark Ingram (1,124)
- Became the first Bear to rush for 1,000+ yards in each of his first two seasons. Also became the fastest Bear to reach 2,000+ career rushing yards (24 games)
- Tied with Le'Veon Bell and Leonard Fournette for the 3rd-most rushing TDs (career-high 9) in the NFL, trailing only
 Todd Gurley (13) and Mark Ingram (12)

WR DESEAN JACKSON 10



5-10 | 175 # 12th Year

DOB: Dec. 1, 1986 (Age 32)

Long Beach, California

Long Beach Polytechnic High School



2nd round (49th overall) of the 2008 NFL Draft, DeSean Jackson rejoined the Eagles following a trade with Tampa Bay during the 2019 offseason, Jackson has posted the most 60+ yard TDs (24) in NFL history and ranks 6th all-time in yards per reception (17.5) (min. 500 receptions). Among active players, the three-time Pro Bowler also ranks 5th in career receiving yards (10,415).

Originally selected by Philadelphia in the

YARDS PER RECEPTION

NFL PLAYERS IN 2018

NFL HISTORY

Stanley Morgan (1977-90)	19.2
Lance Alworth (1962-72)	18.9
Don Maynard (1958-73)	18.7
James Lofton (1978-93)	18.3
Harold Jackson (1968-83)	17.9
DeSean Jackson (2008-)	17.5

(min. 500 receptions)

California

D2b-08 (49th overall) by Philadelphia **Acquired: T-TB-19**

MOST 60+ YARD TOUCHDOWNS

NFL HISTORY









DESEAN **JACKSON** 24

JERRY RICE 23

DEVIN HESTER 21

MOST 50+ YARD TOUCHDOWNS

NFL HISTORY



JERRY

RICE

36











220M 29

CAREER RECEIVING YARDS

ACTIVE NFL PLAYERS

Larry Fitzgerald	16,706
Jason Witten	12,678
Antonio Brown	11,263
Julio Jones	11,198
DeSean Jackson	10,415

EAGLES ALL-TIME HISTORY

Har	old Carmichael (1971-83)	8,978	
Pet	e Retzlaff (1956-66)	7,412	
Mik	e Quick (1982-90)	6,464	
DeS	ean Jackson (2008-)	6,271	
Pet	e Pihos (1947-55)	5,619	

Jackson's 37 career games with 100+ receiving yards are the 4th-most among active NFL players, behind Julio Jones (52), Larry Fitzgerald (49) and Antonio Brown (42).

WR DESEAN JACKSON 10



CAREER STATISTICS									
				RE	CEIVIN	G		OFF S	NAPS
Year	Team	GP/S	Rec	Yds	Avg	Lg	TD	No	Pct
2008	Philadelphia	16/15	62	912	14.7	60	2	N/A	N/A
2009	Philadelphia	15/15	62	1,156	18.6	71t	9	N/A	N/A
2010	Philadelphia	14/14	47	1,056	22.5	91t	6	N/A	N/A
2011	Philadelphia	15/15	58	961	16.6	62t	4	N/A	N/A
2012	Philadelphia	11/11	45	700	15.6	77t	2	700	62%
2013	Philadelphia	16/16	82	1,332	16.2	61t	9	987	89%
2014	Washington	15/13	56	1,169	20.9	81t	6	755	72%
2015	Washington	9/9	30	528	17.6	77t	4	359	34%
2016	Washington	15/15	56	1,005	17.9	80t	4	706	67%
2017	Tampa Bay	14/13	50	668	13.4	41	3	609	56%
2018	Tampa Bay	12/10	41	774	18.9	75t	4	452	41%
2019	Philadelphia	2/2	8	154	19.3	53t	2	62	15%
Totals		153/147	597	10,415	17.5	91t	55		
			PLAY	OFFS)					
2008	Philadelphia	3/3	11	207	18.8	62t	1	N/A	N/A
2009	Philadelphia	1/1	3	14	4.7	6	1	N/A	N/A
2010	Philadelphia	1/1	2	47	23.5	28	0	N/A	N/A
2013	Philadelphia	1/1	3	53	17.7	40	0	49	84%
2015	Washington	1/1	2	17	8.5	14	0	52	72%
Totals		7/7	21	338	16.1	62t	2		

ADDITIONAL STATISTICS

Fumbles/Lost: <u>15/6</u> - 2015 (*1/1*), 2013 (*1/0*), 2012 (*1/0*), 2011 (*1/1*), 2010 (*4/1*), 2009 (*3/1*), 2008 (*4/2*) **Postseason:** <u>1/1</u> - 2008 (*1/1*)

Rushing: <u>70-447-4</u> - 2018 (*6-29-1*), 2017 (*3-38*), 2014 (*4-7*), 2013 (*3-2*), 2012 (*3-(-7)*), 2011 (*7-41*), 2010 (*16-104-1*), 2009 (*11-137-1*), 2008 (*17-96-1*) **Postseason:** <u>1-2</u> - 2008 (*1-2*)

Punt Returns: <u>139-1,313-4</u> - 2018 (*5-24*), 2015 (*2-(-5)*], 2014 (*1-0*), 2013 (*14-71*), 2012 (*1-(-3)*], 2011 (*17-114*), 2010 (*20-231-1*), 2009 (*29-441-2*), 2008 (*50-440-1*) **Postseason:** <u>11-174</u> - 2013 (*1-29*), 2010 (*1-14*), 2009 (*2-9*), 2008 (*7-122*)

Kickoff Returns: 5-37 - 2015 (1-8), 2013 (1-10), 2011 (1-7), 2009 (1-0), 2008 (1-12)



	CAREER HIGHS							
Receptions	10	12/15/13 at Min.						
Receiving Yards	210	12/12/10 at Dal.						
Receiving Long	91t	12/12/10 at Dal.						
Receiving TDs	2	3x, last: 9/8/19 vs. Was.						
Rush Attempts	3	3x, last: 11/7/10 vs. Ind.						
Rushing Yards	67	10/26/09 at Was.						
Rushing Long	67t	10/26/09 at Was.						
Rushing TDs	1	4x, last: 10/21/18 vs. Cle.						
Scrimmage Yards	216	12/12/10 at Dal.						
Punt Returns	8	9/7/08 vs. StL						
Punt Return Yards	109	1/4/09 at Min. (WC)						
Punt Return Long	85t	9/13/09 at Car.						
Punt Return TDs	1	4x, last: 12/19/10 at NYG						
All-Purpose Yards	261	12/13/09 at NYG						

CAREER HIGHLIGHTS

- Is a three-time **Pro Bowl** selection (2010, 2011, 2014) and 2009 Associated Press **All-Pro** honoree. In 2009, became the first player in NFL history to earn a **Pro Bowl** berth at two different positions (WR and RS) in the same year
- Has led the NFL in yards per reception four times in his career: 2018 (18.9), 2016 (17.9), 2014 (20.9), 2010 (22.5)
- Joins Mike Quick (1982-90) and Harold Carmichael (1971-83) as the only players in Eagles history to register at least three seasons with 1,000+ receiving yards
- Posted a career-high 1,332 receiving yards in 2013, which marks the 2nd-highest single-season total in franchise history, trailing only Mike Quick in 1983 (1,409)
- Is tied with **Darren Sproles** for the most punt return TDs
 (4) in franchise history
- Recorded one of the most memorable plays in franchise history, known by Eagles fans as the "Miracle at the New Meadowlands" – a game-winning, 65-yard punt return TD as time expired on 12/19/10 at N.Y. Giants

NOTES TO KNOW

- Has produced the most 60+ yard TDs (24) in NFL history and ranks 2nd in 50+ yard TDs (31), trailing only **Jerry Rice** (36, 1985-2004)
- Owns the 6th-highest career receiving average (17.5) in NFL history, trailing only **Stanley Morgan** (19.2, 1977-90), **Lance Alworth** (18.9, 1962-72), **Don Maynard** (18.7, 1958-73), **James Lofton** (18.3, 1978-93) and **Harold Jackson** (17.9, 1968-83) (min. 500 receptions)
- Among active players, ranks 5th in career receiving yards (10,415), behind Larry Fitzgerald (16,706), Jason Witten (12,678), Antonio Brown (11,263) and Julio Jones (11,198)
- Ranks 4th in Eagles history with 6,271 receiving yards, trailing only Harold Carmichael (8,978, 1971-83), Pete Retzalff (7,412, 1956-66) and Mike Quick (6,464, 1982-90)
- Leads the NFL in 40+ yard receptions (65) since 2008

WR DESEAN JACKSON 10



	201	9 GA	ME-B	Y-GAN	ME ST	ATIST	ics (PHI)		
					RE	CEIVIN	G		SN	APS
Date	Орр		GP/S	Rec	Yds	Avg	Lg	TD	No	Pct
Sep 8	Was	W	1/1	8	154	19.3	53t	2	51	69%
Sep 15	at Atl	L	1/1	0	0			0	11	14%
Sep 22	Det	L	0/0			NACTI\	/E (ABE	OMEN	1)	
Sep 26	at GB	W	0/0			NACTI\	/E (ABE	OMEN	1)	
Oct 6	NYJ	W	0/0		I	INACTI\	/E (ABE	OMEN	1)	
Oct 13	at Min	L	0/0			NACTI\	/E (ABE	OMEN	1)	
Oct 20	at Dal									
Oct 27	at Buf									
Nov 3	Chi									
Nov 17	NE									
Nov 24	Sea									
Dec 1	at Mia									
Dec 9	NYG									
Dec 15	at Was									
Dec 22	Dal									
Dec 29	at NYG									
Totals			2/2	8	154	19.3	53t	2	62	15%



	TOP-10 RECEIVING GAMES								
Date	Date Opponent								
12/12/10	at Dallas Cowboys (W, 30-27)	210							
12/15/13	at Minnesota Vikings (L, 30-48)	195							
9/15/13	vs. San Diego Chargers (L, 30-33)	193							
12/13/09	at New York Giants (W, 45-38)	178							
10/2/11	vs. San Francisco 49ers (L, 23-24)	171							
10/6/14	vs. Seattle Seahawks (L, 17-27)	157							
9/8/19	vs. Washington Redskins (W, 32-27)	154							
12/20/15	vs. Buffalo Bills (W, 35-25)	153							
9/26/10	at Jacksonville Jaguars (W, 28-3)	153							
11/3/13	at Oakland Raiders (W, 49-20)	150							

2018 GAME-BY-GAME STATISTICS (TB)										
					RE	SNAPS				
Date	Орр		GP/S	Rec	Yds	Avg	Lg	TD	No	Pct
Sep 9	at NO	W	1/1	5	146	29.2	58t	2	20	30%
Sep 16	Phi	W	1/1	4	129	32.3	75t	1	34	59%
Sep 24	Pit	L	1/1	3	37	12.3	17	0	42	58%
Sep 30	at Chi	L	1/1	5	112	22.4	48	0	39	62%
Oct 14	at Atl	L	1/1	4 77 19.3 21 0 34				34	52%	
Oct 21	Cle	W	1/0	2 25 12.5 14 0		0	43	45%		
Oct 28	at Cin	L	1/1	3	68	22.7	60t	1	46	52%
Nov 4	at Car	L	1/1	2	32	16.0	20	0	32	48%
Nov 11	Was	L	1/1	5	67	13.4	24	0	44	64%
Nov 18	at NYG	L	1/1	4	38	9.5	20	0	53	75%
Nov 25	SF	W	1/1	3	19	6.3	14	0	36	49%
Dec 2	Car	W	0/0			INACT	IVE (TH	IUMB)		
Dec 9	N0	L	0/0			INACT	IVE (TH	IUMB)		
Dec 16	at Bal	L	0/0			INACT	IVE (TH	IUMB)		
Dec 23	at Dal	L	1/0	1	24	24.0	24	0	29	36%
Dec 30	Atl	L	0/0	INACTIVE (ACHILLES)						
Totals	•	•	12/10	41	774	18.9	75t	4	452	41%

SEASON HIGHLIGHTS

2019 - PHILADELPHIA EAGLES (2/2)

- Led the Eagles offense with 8 receptions for 154 yards (19.3 avg.) and 2 TDs (51 and 53 yards) in the win vs. Was. (9/8/19). Became just fourth player in team history to catch multiple 50+ yard TDs in a single game, joining **Tommy Brown** (12/16/62 at StL), **Ben Hawkins** (12/3/67 at Was.) and **Tommy McDonald** (12/18/60 at Was.; 12/16/62 at StL)
- At 32 years, 281 days old, became the 3rd-oldest player in NFL history to record multiple 50+ yard receiving TDs in a single game, trailing only **Don Maynard** (34 years, 268 days on 10/20/69 vs. Hou.) and **Jim Doran** (33 years, 44 days on 9/24/60 vs. Pit.)
- His 154-yard performance against the Redskins marked his 6th career opening day game with 100+ receiving yards, which is tied with **Michael Irvin** (1988-99) for the most such games in NFL history

2018 - TAMPA BAY BUCCANEERS (12/10)

■ Led the NFL in yards per reception (18.9 avg.) for the fourth time in his career. Marked his highest receiving average since 2014 (20.4) with Washington

2017 - TAMPA BAY BUCCANEERS (14/13)

■ Totaled 50 receptions for 668 yards (13.4 avg.) and 3 TDs in his debut season with the Buccaneers

2016 - WASHINGTON REDSKINS (15/15)

 Ranked 1st in the NFL in yards per reception (17.9 avg.) for the third time in his career. Also led the team in receiving yards per game (67.0) and produced his fifth career season with 1,000+ receiving yards (1,005)

DT MALIK JACKSON 97





DOB: Jan. 11, 1990 (Age 29)

Van Nuys, California

> Birmingham High School





Tennessee D5-12 (137th overall) by Denver Acquired: FA-19

MOST GAMES PLAYED

NFL DEFENSIVE TACKLES (2012-18)

121	Malik Jackson
117	Ndamukong Suh
116	Dontari Poe
115	Fletcher Cox
114	Akiem Hicks
114	Ricky Jean Francois
(includin	g playoffs)

MOST CONSECUTIVE GAMES PLAYED

NFL DEFENSIVE TACKLES (LEADING INTO 2019 SEASON)

Ndamukong Suh
Malik Jackson
Damon Harrison
Geno Atkins
Lawrence Guy

Malik Jackson (first name pronounced muh-LEEK) was signed by the Eagles during the 2019 offseason following a three-year stint with the Jaguars (2016-18). Originally a 5thround draft choice (137th overall) by the Broncos in 2012, Jackson was a key member of Denver's Super Bowl 50-winning defense.

He was also named to his first Pro Bowl in 2017 after ranking 5th among NFL DTs with a career-high 8.0 sacks.

MOST SACKS

NFL DEFENSIVE TACKLES IN 2017

Cameron Heyward (Pit.)	12.0	
Aaron Donald (LAR)	11.0	
Geno Atkins (Cin.)	9.0	
Akiem Hicks (Chi.)	8.5	
Malik Jackson (Jax.)	8.0	

MOST PASSES DEFENSED

NFL DEFENSIVE TACKLES (2015-18)

	Ndakumong Suh	17	
•	Malik Jackson	15	
	Jordan Phillips	14	
	A'Shawn Robinson	13	
	Cameron Heyward	12	
	David Irving	12	

From 2015-18, Jackson ranked 9th among NFL DTs in sacks (23.0) and TFLs (36).

CAREER HIGHLIGHTS

- Named to his first career **Pro Bowl** after ranking 5th among NFL DTs
 with a career-high 8.0 sacks during
 the 2017 season
- Played a key role on the Broncos' Super Bowl 50-winning defense in 2015. Recovered a fumble by Panthers QB Cam Newton and returned it for a TD in the first quarter of Super Bowl 50

DT MALIK JACKSON 97



							CARE	ER STA	TISTI	CS								
				TACKLES PASS DEFENSE FUMBLES DEF SNAPS														
Year	Team	GP/S	Total	Solo	Asst	TFL	Sacks	Int	Yds	Lg	TD	PD	QPH	FF	FR	Yds	No	Pct
2012	Denver	14/0	5	3	2	0	0.0	0	0		0	0	4	0	0	0	113	11%
2013	Denver	16/5	42	30	12	11	6.0	0	0		0	4	43	1	0	0	591	52%
2014	Denver	16/3	42	33	9	8	3.0	0	0		0	4	41	1	0	0	565	52%
2015	Denver	16/16	45	34	11	8	5.0	0	0		0	7	51	0	2	-2	824	75%
2016	Jacksonville	16/16	33	28	5	11	6.5	0	0		0	4	33	0	1	0	717	67%
2017	Jacksonville	16/16	40	31	9	10	8.0	0	0		0	3	31	4	0	0	756	73%
2018	Jacksonville	16/10	32	25	7	7	3.5	0	0		0	1	21	0	0	0	628	61%
2019	Philadelphia	1/1	1	0	1	0	0.0	0	0		0	0	0	0	0	0	32	8%
Totals	3	111/67	240	184	56	55	32.0	0	0		0	23	224	6	3	-2		
								PLAYO	FFS									
2012	Denver	1/0	0	0	0	0	0.0	0	0		0	0	0	0	0	0	3	4%
2013	Denver	3/3	8	7	1	1	1.0	0	0		0	2	3	0	0	0	123	72%
2014	Denver	1/1	4	1	3	0	0.0	0	0		0	0	5	0	0	0	45	60%
2015	Denver	3/3	9	8	1	1	0.0	0	0		0	0	13	0	1	0	174	77%
2017	Jacksonville	3/3	8	6	2	3	1.0	0	0		0	1	15	0	0	0	166	76%
Totals	3	11/10	29	22	7	5	2.0	0	0		0	3	36	0	1	0		
							DDITIO	NIAL C	TATIO	TIOO								

 IUNAL STAT	16111-6

Postseason Fumble Recovery TD: 2/7/16 vs. Carolina (Super Bowl 50) (Cam Newton fumble forced by Von Miller)

CAREER HIGHS								
Tackles	7	10/13/13 vs. Jax.						
Sacks	2.0	3x, last: 1/1/17 at Ind.						
INTs								
PDs	2	6x, last: 12/13/15 vs. 0ak.						
FFs	1	6x, last: 12/17/17 vs. Hou.						
FRs	1	4x, last: 12/11/16 vs. Min.						

	MULTI-SACK GAMES (6)									
Date	Opponent	Yds								
1/1/17	at Indianapolis Colts (L, 20-24)	2.0								
11/27/16	at Buffalo Bills (L, 21-28)	2.0								
10/13/13	vs. Jacksonville Jaguars (W, 35-19)	2.0								
12/30/18	at Houston Texans (L, 3-20)	1.5								
10/22/17	at Indianapolis Colts (W, 27-0)	1.5								
12/20/15	at Pittsburgh Steelers (L, 27-34)	1.5								



NOTES TO KNOW

- Leads all NFL DTs with a combined 121 regular-season and postseason games played since 2012. Has appeared in 106 consecutive games, which marks the 2nd-longest active streak by a NFL DT, trailing only Ndamukong Suh (115)
- Since 2015, ranks 2nd among NFL DTs with 15 PDs, behind **Ndamukong Suh** (17). Also ranks 9th among NFL DTs in sacks (23.0) and TFLs (36) in that span

SEASON HIGHLIGHTS

2018 - JACKSONVILLE JAGUARS (16/10)

 Registered 32 tackles (25 solo), 7 TFLs, 3.5 sacks and 1 PD for a Jaguars defense that ranked 5th in the NFL in total yards allowed per game (311.4)

2017 - JACKSONVILLE JAGUARS (16/16, 3/3)

- Earned his first career Pro Bowl nod after ranking 5th among NFL DTs with a career-high 8.0 sacks, trailing only Cameron Heyward (12.0), Aaron Donald (11.0), Geno Atkins (9.0) and Akiem Hicks (8.5). Also ranked 2nd among NFL DTs with a career-high 4 FFs, behind Donald (5)
- Anchored a unit that led all NFL defensive lines in sacks (48.5), FFs (16), hurries (118) and total pressures (202)
- Helped the Jaguars reach their first AFC Championship Game since the 1999 playoffs

2016 - JACKSONVILLE JAGUARS (16/16)

■ Tied for the 5th-most sacks (6.5, 2nd-most on the team) by an NFL DT, behind **Geno Atkins** (9.0), **Aaron Donald** (8.0), **Akiem Hicks** (7.0) and **Gerald McCoy** (7.0)

CB CRAIG JAMES 39





DOB: April 29, 1996 (Age 23)

Edwardsville, Illinois

Edwardsville High School



Southern Illinois UDFA ('18) by Minnesota **Acquired: FA-19**

of the Minnesota Vikings, Craig James signed to the Eagles practice squad in 2019 and was elevated to the 53-man roster in Week 2. As a rookie in 2018, he played in three games for the Vikings after spending time on the team's practice squad. Collegiately, James played two years at the University of Minnesota before

Originally an undrafted free agent

transferring to Southern Illinois for his junior and senior seasons.

SEASON HIGHLIGHTS

2019 - PHILADELPHIA EAGLES (4/1)

- Made the first start of his NFL career in Week 5 vs. NYJ [10/6/19] and recorded his first career tackles (3)
- With the Eagles holding a 34-27 lead with 0:28 seconds remaining at GB (9/26/19) and the Packers facing a second-and-goal at the PHI 3, deflected an Aaron Rodgers pass intended for WR Marquez Valdes-Scantling that resulted in a game-clinching INT by Nigel Bradham in the end zone. His game-saving play happened on just the 3rd defensive snap of his NFL career

2018 - MINNESOTA VIKINGS (3/0)

- Was elevated to the 53-man roster from the Vikings practice squad in Week 13. Played in three games and made his NFL debut at NE (12/2/18)
- Along with Chad Beebe, was one of two players to appear on the Vikings active roster in 2018 after attending the team's rookie mini-camp on a tryout basis

BIRDSEED

Attended Edwardsville (IL) High School and was named a three-star recruit by ESPN, Rivals, Scout and 247Sports.

Is the son of Pamela James and has one brother, Cameron.

CB CRAIG JAMES 39



	CAREER STATISTICS																	
	TACKLES							PASS D	EFENSE			F	FUMBLES DEF SNAPS					
Year	Team	GP/S	Total	Solo	Asst	TFL	Sacks	Int	Yds	Lg	TD	PD	QPH	FF	FR	Yds	No	Pct
2018	Minnesota	3/0	0	0	0	0	0.0	0	0		0	0	0	0	0		0	0%
2019	Philadelphia	4/1	5	4	1	0	0.0	0	0		0	2	0	0	0		65	16%
Totals		7/1	5	4	1	0	0.0	0	0		0	2	0	0	0			

ADDITIONAL STATISTICS

Special Teams Tackles: 1 - 2019 (1)

CAREER HIGHS								
Tackles	3	10/6/19 vs. NYJ						
Sacks								
INTs								
PDs	1	2x, last: 10/6/19 vs. NYJ						
FFs								
FRs								

COLLEGE HIGHLIGHTS

- Played at Southern Illinois as a junior (2016) and senior (2017) after beginning his collegiate career at the University of Minnesota
- Totaled 67 tackles, 5 INTs and 25 PDs in 20 career games at Southern Illinois
- Was named to the Missouri Valley Football Conference All-Newcomer Team in 2016 after finishing the season ranked second in the conference in passes defended per game. Led the Salukis with 3 INTs
- Played two years at Minnesota appeared in 18 games for the Golden Gophers. Also served as the team's primary punt returner

TRANSACTIONS

2018	Signed by MIN as UDFA
9/1/18	Waived/Injured by MIN
40/4//40	C' II MINI I

10/16/18 Signed by MIN to practice squad

11/27/18 Signed by MIN from practice squad to active roster

8/31/19 Waived by MIN

9/3/19 Signed by PHI to practice squad

9/11/19 Signed by PHI from practice squad to active roster

9/17/19 Waived by PHI

9/18/19 Signed by PHI to practice squad

9/24/19 Signed by PHI from practice squad to active roster

	2019 GAME-BY-GAME STATISTICS (PHI)											
Date	Opp	,	GP/S	Tot	Solo	Sk	Int	PD	FF	FR	Snaps	Pct
Sep 8	Was	W			EΑ	GLES	PRAC	CTICE	SQU	AD		
Sep 15	at Atl	L	1/0	0	0	0.0	0	0	0	0	1	2%
Sep 22	Det	L			ΕA	GLES	PRAC	CTICE	SQU	AD		
Sep 26	at GB	W	1/0	0	0	0.0	0	1	0	0	2	3%
Oct 6	NYJ	W	1/1	3	2	0.0	0	1	0	0	57	97%
Oct 13	at Min	L	1/0	2	2	0.0	0	0	0	0	5	7%
Oct 20	at Dal											
Oct 27	at Buf											
Nov 3	Chi											
Nov 17	NE											
Nov 24	Sea											
Dec 1	at Mia											
Dec 9	NYG											
Dec 15	at Was											
Dec 22	Dal											
Dec 29	at NYG											
Totals			4/1	5	4	0.0	0	2	0	0	65	16%



WR ALSHON JEFFERY 17



6-3 218 **8th Year**

DOB: Feb. 14, 1990 (Age 29)

St. Matthews, South Carolina



Calhoun County High School



South Carolina D2-12 (45th overall) by Chicago Acquired: FA-Chi-17

THREE-STEP DROP

First job: Doing inventory at a kids store at the mall

Desired talent: Ability to sing

If he could play another sport, what position/team: Point guard or shooting guard, Chicago Bulls

Best player he ever lined up against: "Myself, because you have to beat yourself first before you do anything else."

Player he models his game after: Randy Moss

Favorite movie: Friday

Favorite TV shows:

Power and Game of Thrones

Favorite meal: Lasagna

Three favorite throwback jerseys: Michael Jordan, Chicago Bulls; Penny Hardaway, Orlando Magic; Kobe Bryant, Los Angeles Lakers



MOST RECEIVING TDs

NFL WIDE RECEIVERS SINCE 2017

DeAndre Hopkins	26	
Antonio Brown	25	
Davante Adams	23	
Tyreek Hill	21	
Stefon Diggs	21	
Amari Cooper	19	
Alshon Jeffery	18	

MOST RED ZONE TDS

NFL WIDE RECEIVERS SINCE 2017

Davante Adams	19
DeAndre Hopkins	17
Alshon Jeffery	16
Michael Thomas	15
Stefon Diggs	13

CAREER HIGHLIGHTS

- Led the Eagles with 219 receiving yards and 3 TDs during the team's **Super Bowl LII**-winning playoff run. Both totals marked franchise records for receiving yards and receiving TDs in a single postseason
- Caught 3 passes for 73 yards (24.3 avg.) in Super Bowl LII at NE (2/4/18), including a 34-yard TD from QB Nick Foles that gave the Eagles a 9-3 lead in the first quarter

NOTES TO KNOW

Has posted 18 receiving TDs since the 2017 season, which ranks 7th among NFL WRs in that span, behind DeAndre Hopkins (26), Antonio Brown (25), Davante Adams (23), Tyreek Hill (21), Stefon Diggs (21) and Amari Cooper (19). Also ranks 3rd among NFL WRs in red zone receiving TDs (16) since 2017



WR ALSHON JEFFERY 17



	CAREER STATISTICS								
				RE	OFF SNAPS				
Year	Team	GP/S	Rec	Yds	Avg	Lg	TD	No	Pct
2012	Chicago	10/6	24	367	15.3	55	3	431	41%
2013	Chicago	16/14	89	1,421	16.0	80t	7	963	91%
2014	Chicago	16/16	85	1,133	13.3	74	10	957	90%
2015	Chicago	9/8	54	807	14.9	50	4	502	46%
2016	Chicago	12/12	52	821	15.8	54	2	692	69%
2017	Philadelphia	16/16	57	789	13.8	53t	9	927	82%
2018	Philadelphia	13/13	65	843	13.0	52	6	770	71%
2019	Philadelphia	5/5	24	215	9.0	26	3	240	56%
Totals		97/90	450	6,396	14.2	80t	44		
	PLAYOFFS								
2017	Philadelphia	3/3	12	219	18.3	53t	3	184	89%
2018	Philadelphia	2/2	11	145	13.2	30	0	111	93%
Totals		5/5	23	364	15.8	53t	3		

ADDITIONAL STATISTICS

Fumbles/Lost: 6/1 - 2018 (1/0), 2015 (1/0), 2014 (1/0), 2013 (3/1)

2-Point Conversions: 3 (all receiving) - 9/10/17 at Was., 10/29/17 vs. SF, 11/19/17 at Dal. **Rushing:** 22-138, 1 TD - 2019 (1-2, 1 TD), 2014 (6-33), 2013 (16-105)

Pass Defensed: 1 - 10/29/17 vs. SF

CAREER HIGHS								
Receptions	12	12/1/13 at Min.						
Receiving Yards	249	12/1/13 at Min.						
Receiving Long	80t	12/1/13 at Min.						
Receiving TDs	2	4x, last: 1/21/18 vs. Min. (Conf.)						





SEASON HIGHLIGHTS

2019 - PHILADELPHIA EAGLES (5/5)

- Paced the offense with season highs in receptions (10) and receiving yards (76) while adding 1 TD at Min. (10/13/19). Marked his 6th career game with 10+ receptions and first since 11/9/15 at San Diego with Chicago (also 10). Also logged a season-long 26-yard reception that helped set up an Eagles scoring drive in the third quarter
- Caught 3 passes for 38 yards (12.7 avg.) and 1 TD in the win at GB (9/26/19)
- Posted 5 receptions for 49 yards and 1 TD and registered his first career rushing TD in the win vs. Was. (9/18/19). Became the first Eagles WR to record a rushing TD and receiving TD in the same game since **DeSean Jackson** on 10/17/10 at Atlanta. Marked his 6th career multi-TD performance and first since 10/11/18 at N.Y. Giants (2 receiving TDs)

2018 - PHILADELPHIA EAGLES (13/13, 2/2)

- Led the Eagles with 6 receptions for 82 yards (13.7 avg.) in the 16-15 win at Chi. (1/6/19) in the Wild Card Round
- Caught a 2-yard TD pass from **Nick Foles** in the 24-0 playoffclinching victory at Was. (12/30/18). The score capped a 19play, 87-yard drive that lasted 11:49, marking the Eagles' longest drive by plays since 9/7/97 vs. Green Bay (also 19 plays) (longest TD drive by NFL team since 2014)

BIRDSEED

Jeffery attended Calhoun County (SC) High School, where he was named first-team all-state as a defensive back. As a senior, he caught 35 passes for 740 yards and 14 TDs, averaged 65 yards on kickoff returns and 35 yards on punt returns with 3 TDs and totaled 50 tackles on defense. Jeffery, who was also a standout basketball player, helped lead Calhoun County to four state titles.



@TheWorldof_AJ



@calhounpresident

WR ALSHON JEFFERY 17



					RE		SNAPS			
Date	Орр		GP/S	Rec	Yds	Avg	Lg	TD	No	Pct
Sep 8	Was	W	1/1	5	49	9.8	16	1	59	80%
Sep 15	at Atl	L	1/1	0	0			0	6	7%
Sep 22	Det	L	0/0			INAC	TIVE (C	ALF)		
Sep 26	at GB	W	1/1	3	38	12.7	16	1	50	81%
Oct 6	NYJ	W	1/1	6	52	8.7	13	0	63	93%
Oct 13	at Min	L	1/1	10	76	7.6	26	1	62	95%
Oct 20	at Dal									
Oct 27	at Buf									
Nov 3	Chi									
Nov 17	NE									
Nov 24	Sea									
Dec 1	at Mia									
Dec 9	NYG									
Dec 15	at Was									
Dec 22	Dal									
Dec 29	at NYG									
Totals			5/5	24	215	9.0	26	3	240	56%



2018 GAME-BY-GAME STATISTICS (PHI)										
					RE	SNAPS				
Date	Орр		GP/S	Rec	Yds	Avg	Lg	TD	No	Pct
Sep 6	Atl	W	0/0		1	NACTIV	E (SHO	ULDE	R)	
Sep 16	at TB	L	0/0		- 1	NACTIV	E (SHO	ULDE	R)	
Sep 23	Ind	W	0/0		1	NACTIV	E (SHO	ULDE	R)	
Sep 30	at Ten	L	1/1	8	105	13.1	31	1	65	21%
Oct 7	Min	L	1/1	2	39	19.5	31	0	54	92%
Oct 11	at NYG	W	1/1	8	74	9.3	17	2	59	83%
Oct 21	Car	L	1/1	7	88	12.6	29	1	64	96%
Oct 28	at Jax	W	1/1	4	35	8.8	13	0	54	87%
Nov 11	Dal	L	1/1	4	48	12.0	17	0	60	97%
Nov 18	at NO	L	1/1	4	33	8.3	12	0	51	100%
Nov 25	NYG	W	1/1	3	39	13.0	21	0	64	98%
Dec 3	Was	W	1/1	3	31	10.3	16	0	66	88%
Dec 9	at Dal	L	1/1	6	50	8.3	12	1	51	98%
Dec 16	at LAR	W	1/1	8	160	20.0	50	0	64	100%
Dec 23	Hou	W	1/1	3	82	27.3	52	0	61	74%
Dec 30	at Was	W	1/1	5	59	11.8	19	1	57	80%
Totals			13/13	65	843	13.0	52	6	770	71%
				PLAY	OFFS					
Jan 6	at Chi	W	1/1	6	82	13.7	30	0	66	97%
Jan 13	at NO	L	1/1	5	63	12.6	30	0	45	88%
Totals			2/2	11	145	13.2	30	0	111	93%

SEASON HIGHLIGHTS (Continued)

- Posted 82 yards on 3 receptions (27.3 avg.) in the 32-30 win vs. Hou. (12/23/18), including a season-long 52-yard reception in the third quarter. Became the first Eagle to record 50+ yard receptions in back-to-back games since **Jeremy Maclin** from 10/26/14-11/2/14
- Recorded 8 receptions for a season-high 160 yards (20.0 avg.) in the 30-23 win at LAR (12/16/18). His 160 receiving yards are his most as an Eagle and the 3rd-most of his NFL career, behind 12/1/13 at Minnesota with Chicago (249 yards) and 10/6/13 vs. New Orleans with Chicago (218 yards)
- Caught 7 passes for 88 yards (12.6 avg.) vs. Car. (10/21/18), including an 11-yard TD
- Totaled a season-high-tying 8 catches for 73 yards and 2 TDs in the 34-13 win at NYG (10/11/18). Marked his 5th career multi-TD game and first since the 2017 NFC Championship
- Produced his 14th career 100+ yard game (first as an Eagle) after logging 8 receptions for 105 yards and 1 TD in his season debut at Ten. (9/30/18)

2017 - PHILADELPHIA EAGLES (16/16, 3/3)

■ Led the Eagles with 219 receiving yards and 3 TDs during the team's **Super Bowl LII**-winning playoff run. Both totals marked franchise records for receiving yards and receiving TDs in a single postseason

S MALCOLM JENKINS 27

ΔP





DOB: Dec. 20, 1987 (Age 31)

Piscataway, New Jersey

> Piscataway High School



Ohio State D1-09 (14th overall) by New Orleans Acquired: FA-NO-14

MOST TACKLES

EAGLES PLAYERS IN 2018

136	Malcolm Jenkins*
97	Nigel Bradham
89	Jordan Hicks
82	Corey Graham

* Career high

THREE-STEP DROP

First job: Working in the township parks department in high school

Favorite movie: School Daze

If he could play another sport, what position/ team: Anchor for the U.S. Olympic track team in the 4x4 relay

Best player he has lined up against: Former Lions WR Calvin Johnson

Favorite athlete growing up: Ray Lewis

Three favorite throwback jerseys: Joe Namath, New York Jets; Sean Taylor, Washington Redskins; Michael Jordan, UNC



NFL PLAYERS SINCE 2009

Aqib Talib	10
Janoris Jenkins	7
Malcolm Jenkins	6
Jonathan Joseph	6
Charles Tillman	6

Malcolm Jenkins signed with Philadelphia

NFL PLAYERS SINCE 2014

Aqib Talib	6
Malcolm Jenkins	4
William Gay	4
Janoris Jenkins	4
Trumaine Johnson	4

EAGLES ALL-TIME HISTORY

Eric Allen (1988-94)	5	
Malcolm Jenkins (2014-)	4	
Sheldon Brown (2002-09)	3	
Lito Sheppard (2002-08)	3	
Joe Scarpati (1964-69)	3	

CAREER HIGHLIGHTS

- A member of two Super Bowl-winning teams with New Orleans in 2009 (XLIV) and Philadelphia in 2017 (LII)
- Earned Pro Bowl honors following the 2015, 2017 and 2018 seasons with the Eagles and was also named secondteam All-Pro by the Associated Press in 2010 with the Saints

NOTES TO KNOW

Is one of just five NFL players (only safety) with 6 INT-TDs since he entered the league with New Orleans in 2009, joining Aqib Talib (10), Janoris Jenkins (7), Jonathan Joseph (6) and Charles Tillman (6)

S MALCOLM JENKINS 27



HUMBLE BEGINNINGS

For a player who won a Super Bowl and played in a Pro Bowl, Jenkins' career did not exactly begin in a blaze of glory. Jenkins was originally a 9-year-old, back-up guard for the Piscataway Braves of his Pop Warner squad in New Jersey. Jenkins recalled that he played just seven plays per game that was mandatory for all players in that league. "All I remember is that I got my seven plays in and from there it was a race to get the free hot dog."



STYLIN' IN THE SECONDARY

Jenkins has immersed himself in the world of fashion and, more specifically, the bow tie. At the suggestion from his wife, Morrisa, Jenkins launched his own company, **Rock Avenue Bow Ties**, which specializes in the design and creation of neck wear



and pocket squares and encourages self expression in its customers. For more info, visit **rockavenuebowties.com**.

During the 2017 offseason, Jenkins opened his own custom suite store in Philadelphia, **Damari Savile**.

MALCOLM JENKINS FOUNDATION

Launched in 2010, the **Malcolm Jenkins Foundation** aims to provide resources, experiences and opportunities for the underserved youth. The organization's goal is to inspire and create positive change in the lives of children. Said Jenkins, "For as much as I have been given in life, I feel obligated to give children the guidance, experience and an opportunity. And then watch them take off." For more info, please visit **TheMalcolmJenkinsFoundation.org**.



CELEBRITY FAMILY FEUD

In 2016, Jenkins participated in a NFL version of *Celebrity Family Feud* hosted by Steve Harvey, which aired on July 3. Jenkins and the rest of the NFC defense defeated the AFC offense and collected \$25,000 for Got Your 6 charity.

THE WALKING DEAD

After reading *The Zombie Survival Guide* by Max Brooks, Jenkins began collecting an array of different survival tools in what he describes as a "half-hearted attempt at doomsday prepping." Jenkins' favorite TV show is *The Walking Dead*.

BIRDSEED

Jenkins is the son of Willie Lee and Gwendolyn V. Jenkins. His dad is a software engineer for Comcast and his mom is the president of the Malcolm Jenkins Foundation. Jenkins was a leader in the Omega Psi Phi fraternity at Ohio State, graduating with a bachelor's degree in communications.



MOTIVATING VOICES

Jenkins credits many for helping him get to where he is today, but he singled out three people: his father, Lee Jenkins; his high school football and track coach, Larry Lester; and his college coach, Jim Tressel. "My father's best advice was, 'You don't know what you don't know,' meaning you constantly need to learn more. Larry Lester taught me how to prepare and how to train. We'd sometimes be the only two people on the field on a weekend, just trying to get myself better. And Coach Tressel taught me about integrity and how to be a pro before I even became a pro."

BYRON 'WHIZZER' WHITE AWARD

In February 2017, Jenkins was announced as the recipient of the NFLPA's Byron "Whizzer" White Award for his outstanding charitable efforts off the field. As the winner, Jenkins received \$100,000 to donate to the charity of his choice. Jenkins joined Brian Dawkins, Troy Vincent and Reggie White as Eagles who have won the Byron "Whizzer" White Award. Byron "Whizzer" White led the NFL in rushing yards in 1938 and 1940 and later served as a Supreme Court Justice from 1962-93.

MALCOLM & MORRISA

Jenkins and his wife, Morrisa, have two daughters, Elle and Selah. Malcolm and Morrisa met on Facebook while he was a senior at Ohio State. "She was at Southern Miss, so we talked on Facebook for a while and I just happened to get drafted by the Saints. New Orleans was only an hour and 10 minutes from where she was in Hattiesburg, so we started hanging out and the rest is history."

Morrisa recently started a company called Meaux Moisture (meauxmoisture.com), which sells all-natural body care products. "I give all the credit for my beard to my wife."



@malcolmjenkins27

S MALCOLM JENKINS 27



							CARE	ER ST <i>i</i>	ATISTI	CS								
					TACKLES	;				PASS D	EFENSE			F	UMBLE	S	DEF S	SNAPS
Year	Team	GP/S	Total	Solo	Asst	TFL	Sacks	Int	Yds	Lg	TD	PD	QPH	FF	FR	Yds	No	Pct
2009	New Orleans	14/6	55	49	6	0	0.0	1	14	14	0	4	2	0	0	0	N/A	N/A
2010	New Orleans	15/15	64	54	10	3	1.0	2	105	96t	1	12	1	1	2	0	N/A	N/A
2011	New Orleans	15/15	77	63	14	0	1.0	0	0		0	9	4	1	1	30	N/A	N/A
2012	New Orleans	13/13	94	65	29	2	0.0	1	55	55t	1	7	2	0	0	0	873	77%
2013	New Orleans	14/14	68	44	24	4	2.5	2	35	31	0	6	3	2	0	0	819	84%
2014	Philadelphia	16/16	113	68	45	3	0.0	3	67	53t	1	14	0	0	1	0	1153	99%
2015	Philadelphia	16/16	120	92	28	13	0.0	2	99	99t	1	15	0	3	1	0	1214	99%
2016	Philadelphia	16/16	114	82	32	5	1.0	3	98	64t	2	13	3	0	1	0	1019	99%
2017	Philadelphia	16/16	119	83	36	11	1.0	2	0	0	0	12	5	1	1	0	948	92%
2018	Philadelphia	16/16	136	103	33	10	1.0	1	25	25	0	11	6	3	1	0	1039	100%
2019	Philadelphia	6/6	42	28	14	2	0.0	0	0		0	3	3	2	0	0	405	100%
Totals		157/149	1,002	731	271	53	7.5	17	498	99t	6	106	29	13	8	30		
								PLAYO	FFS									
2009	New Orleans	2/0	5	5	0	1	0.0	0	0		0	1	0	0	0	0	N/A	N/A
2010	New Orleans	0/0	0	0	0	0	0.0	0	0		0	0	0	0	0	0	N/A	N/A
2011	New Orleans	2/2	13	12	1	1	1.0	0	0		0	1	1	0	0	0	N/A	N/A
2013	New Orleans	2/2	8	4	4	0	0.0	0	0		0	0	0	0	0	0	118	100%
2017	Philadelphia	3/3	21	16	5	0	0.0	0	0		0	3	2	0	0	0	206	100%
2018	Philadelphia	2/2	18	13	5	2	0.0	0	0		0	0	0	0	0	0	141	100%
Totals		11/9	65	50	15	4	1.0	0	0		0	5	3	0	0	0		

ADDITIONAL STATISTICS

 $\textbf{Blocked Field Goals: } \underline{3} - 9/22/19 \text{ vs. Det. } \textbf{(Matt Prater), } 12/17/17 \text{ at NYG } \textbf{(Aldrick Rosas), } 11/25/12 \text{ vs. SF } \textbf{(David Akers), } 11/25/12 \text{ vs. } \textbf{(Matt Prater), } 12/17/17 \text{ at NYG } \textbf{(Matt Prater), } 12/17/17 \text{$

 $\textbf{Special Teams FFs:} \ \underline{3} - 2014 \ [1], \ 2009 \ [2] \ \ \textbf{Special Teams FRs:} \ \underline{1} - 2009 \ [1] \ \ \textbf{Lost Fumbles:} \ \underline{1} - 2017 \ [1]$

Special Teams Tackles: <u>42</u> - 2018 (4), 2017 (8), 2016 (3), 2015 (9), 2014 (4), 2013 (1), 2010 (4), 2009 (9)

	CAREER	HIGHS
Tackles	14	2x, last: 12/16/18 at LAR
Sacks	1.5	10/13/13 at NE
INTs	2	2x, last: 12/22/16 vs. NYG
PDs	3	10x, last: 2/4/18 at NE (SB)
FFs	2	9/27/15 at NYJ
FRs	1	8x, last: 10/28/18 at Jax.



SEASON HIGHLIGHTS

2019 - PHILADELPHIA EAGLES (6/6)

- Registered his 2nd FF of the season against Vikings RB Alexander Mattison (recovered by Kamu Grugier-Hill) with two minutes remaining in the game at Min. (10/13/19)
- Blocked a 46-yard FG attempt by Lions K Matt Prater to keep the Eagles' deficit at a 24-27 score with 1:53 remaining vs. Det. (9/22/19). Became the first Eagle to block a FG since Treyvon Hester in the 2018 NFC Wild Card on 1/6/19 at Chicago (Bears K Cody Parkey)
- Forced a fumble by Falcons TE Luke Stocker in the third quarter at Atl. (9/15/19)

2018 - PHILADELPHIA EAGLES (16/16, 2/2)

- Totaled a career-high-tying 14 tackles (10 solo) in the 30-23 victory at LAR (12/16/18). Also registered 2 TFL as well as 1 QB pressure and hit
- Recorded 8 tackles (6 solo), 1 INT, 3 PDs and 1 FF in the 25-22 win vs. NYG (11/25/18). Intercepted Giants QB **Eli Manning** at the PHI 2 and returned the ball 25 yards to the PHI 27 at the end of the second quarter
- Recovered a fumble forced by **Avonte Maddox** and returned the ball 11 yards in the win at Jax. (10/28/18)

S	MALCOLM JENKINS	27	
	2019 GAME-BY-GAME STATISTICS (PHI)	2018 GAME-B	Y-GAME STATISTICS (PHI)

	2	019	GAMI	E-BY	-GAN	IE ST	ATIS	STIC	S (F	HI)		
Date	Орр)	GP/S	Tot	Solo	Sk	Int	PD	FF	FR	Snaps	Pct
Sep 8	Was W		1/1	7	4	0.0	0	0	0	0	64	100%
Sep 15	at Atl	L	1/1	4	2	0.0	0	0	1	0	66	100%
Sep 22	Det	L	1/1	8	5	0.0	0	1	0	0	64	100%
Sep 26	at GB	W	1/1	7	4	0.0	0	0	0	0	81	100%
Oct 6	NYJ	W	1/1	5	4	0.0	0	1	0	0	59	100%
Oct 13	at Min	L	1/1	11	9	0.0	0	1	1	0	71	100%
Oct 20	at Dal											
Oct 27	at Buf											
Nov 3	Chi											
Nov 17	NE											
Nov 24	Sea											
Dec 1	at Mia											
Dec 9	NYG											
Dec 15	at Was											
Dec 22	Dal											
Dec 29	at NYG											
Totals			6/6	42	28	0.0	0	3	2	0	405	100%



	TOUCHDOWNS (7)	
Date	Opponent	TDs
12/6/15	at New England Patriots (W, 35-28)	99-yard INT
12/12/10	vs. St. Louis Rams (W, 31-13)	96-yard INT
10/16/16	at Washington Redskins (L, 20-27)	64-yard INT
11/18/12	at Oakland Raiders (W, 38-17)	55-yard INT
9/28/14	at San Francisco 49ers (L, 21-26)	53-yard INT
12/22/16	vs. New York Giants (W, 24-19)	34-yard INT
12/26/11	vs. Atlanta Falcons (W, 45-16)	30-yard FR

	2	018	GAMI	E-BY	-GAN	IE ST	ATIS	STIC	S (P	HI)		
Date	Opp	,	GP/S	Tot	Solo	Sk	Int	PD	FF	FR	Snaps	Pct
Sep 6	6 Atl W		1/1	4	2	0.0	0	0	0	0	70	100%
Sep 16 at TB L		1/1	9	5	0.0	0	0	1	0	58	100%	
Sep 23	Sep 23 Ind W		1/1	5	4	0.0	0	2	0	0	59	100%
Sep 30 at Ten L		1/1	9	8	0.0	0	1	0	0	70	99%	
Oct 7 Min L		1/1	9	7	0.0	0	0	0	0	62	100%	
Oct 11	Oct 11 at NYG W		1/1	10	7	0.0	0	0	0	0	65	100%
Oct 21	1 Car L		1/1	10	6	0.0	0	2	0	0	59	100%
Oct 28	at Jax	W	1/1	7	7	0.0	0	2	0	1	64	100%
Nov 11	Dal	L	1/1	13	10	0.0	0	0	1	0	69	100%
Nov 18	at NO	L	1/1	10	8	0.0	0	0	0	0	70	100%
Nov 25	NYG	W	1/1	8	6	0.0	1	3	1	0	62	100%
Dec 3	Was	W	1/1	4	3	1.0	0	0	0	0	45	100%
Dec 9	at Dal	L	1/1	12	10	0.0	0	0	0	0	99	100%
Dec 16	at LAR	W	1/1	14	10	0.0	0	0	0	0	76	100%
Dec 23	Hou	W	1/1	8	6	0.0	0	0	0	0	65	100%
Dec 30	at Was	W	1/1	4	4	0.0	0	1	0	0	45	100%
Totals			16/16	136	103	1.0	1	11	3	1	1039	100%
					PLAY	OFFS						
Jan 6	at Chi	W	1/1	7	5	0.0	0	0	0	0	64	100%
Jan 13	at NO	L	1/1	11	8	0.0	0	0	0	0	77	100%
Totals			2/2	18	13	0.0	0	0	0	0	141	100%

SEASON HIGHLIGHTS (Continued)

 Punched the ball out of Buccaneers WR Mike Evans' hands (recovered by Jordan Hicks) at TB (9/6/18)

2017 - PHILADELPHIA EAGLES (16/16, 3/3)

- Earned his second career **Pro Bowl** nod after finishing the regular season with a team-high 119 tackles, which marked the 2nd-highest total of his career (120 in 2015)
- Led the Eagles with 3 PDs in **Super Bowl LII** at NE (2/4/18), which tied a single-game career high
- With the Raiders threatening to break a 10-10 tie late in the fourth quarter vs. Oak. (12/25/17), ripped the ball away from RB **Jalen Richard** and recovered the fumble
- Blocked his 2nd career FG in the fourth quarter at NYG (12/17/17) to preserve Philadelphia's lead in an eventual 34-29 win that secured a first-round playoff bye
- Snagged an INT for the 2nd consecutive game when he picked off Bears QB Mitchell Trubisky vs. Chi. (11/26/17)
- Registered his first INT of the season in Week 11 at Dal. (11/19/17) when he picked off Cowboys QB Dak Prescott in the end zone during the fourth quarter

2016 - PHILADELPHIA EAGLES (16/16)

Was one of only four NFL players to produce 2 INT-TDs in 2016 (also Eric Berry, Deion Jones and Bradley Roby). Became just the fourth player in Eagles history to record multiple INT-TDs in a single season, joining Lito Sheppard (2 in 2004), Eric Allen (4 in 1993), Seth Joyner (2 in 1992) and Bibbles Bawel (2 in 1955)

DT TIM JERNIGAN 93





Lake City,

Columbia High School



Florida State
D2-14 (48th overall)
by Baltimore
Acquired: T-Bal-17

THREE-STEP DROP

First job: Bag boy at Winn-Dixie

Hobbies: Antique cars. Owns 1964 and 1972 Chevrolet Impalas

Bucket list: Learning how to ski

If he could play another sport:

"Every big man dreams of being a
point guard. I would've definitely
been a point guard if I could've
had it my way."

Best players he's lined up against: Mike and Maurkice Pouncey

Favorite athletes: Muhammad Ali, Mike Tyson, Terrell Owens

Moment left star struck: Meeting Michael Vick after playing the Steelers in 2015

Favorite movie: Next Friday

Favorite TV show: *Power*Favorite music: Rick Ross

Originally selected by the Ravens in the 2nd round (48th overall) of the 2014 NFL Draft, Tim Jernigan was acquired by the Eagles in a trade with Baltimore during the 2017 offseason. In 2017, Jernigan totaled 33 tackles (21 solo), including a career-high-tying 9 TFLs (T-6th among NFL DTs), 2.5 sacks and 18 QB pressures and hits.

TACKLES FOR LOSS

NFL DEFENSIVE TACKLES IN 2017

Aaron Donald (LAR)	15
Grady Jarrett (Atl.)	15
Gerald McCoy (TB)	13
Jurrell Casey (Ten.)	12
Geno Atkins (Cin.)	10
Tim Jernigan* (Phi.)	9
Several players tied	9

EAGLES PLAYERS IN 2017

Brandon Graham	16
Vinny Curry	13
Malcolm Jenkins	11
Tim Jernigan*	9
Derek Barnett	9

* career-high-tying 9 TFLs

SEASON HIGHLIGHTS

2019 - PHILADELPHIA EAGLES (2/1)

Registered Philadelphia's first sack of the 2019 season when he brought down Case Keenum for a 10-yard loss in the 2nd quarter vs. Was. (9/8/19)

2018 - PHILADELPHIA EAGLES (3/3, 2/1)

- Recorded a split-sack of Saints QB **Drew Brees** with **Chris Long** in the Divisional Round matchup at NO (1/13/19)
- Teamed with Brandon Graham to take down Bears QB Mitchell Trubisky in the 16-15 Wild Card victory at Chi. (1/6/19)

DT TIM JERNIGAN 93



							CARE	ER ST	ATISTI	CS								
			TACKLES							PASS D	EFENSE		ı	FUMBLE	DEF SNAPS			
Year	Team	GP/S	Total	Solo	Asst	TFL	Sacks	Int	Yds	Lg	TD	PD	QPH	FF	FR	Yds	No	Pct
2014	Baltimore	12/3	23	11	12	3	4.0	0	0		0	0	18	0	0	0	304	28%
2015	Baltimore	15/6	37	18	19	4	4.0	0	0		0	0	24	0	0	0	531	50%
2016	Baltimore	16/15	31	16	15	9	5.0	1	0	0	0	3	19	0	1	0	630	60%
2017	Philadelphia	15/15	34	21	13	9	2.5	0	0		0	0	18	0	0	0	492	48%
2018	Philadelphia	3/3	4	3	1	1	0.0	0	0		0	0	1	0	0	0	46	4%
2019	Philadelphia	2/1	2	1	1	1	1.0	0	0		0	0	3	0	0	0	50	12%
Totals		63/43	131	70	61	27	16.5	1	0	0	0	3	83	0	1	0		
								PLAYO	FFS									
2014	Baltimore	1/0	2	2	0	1	1.0	0	0		0	0	2	0	0	0	18	26%
2017	Philadelphia	3/3	7	2	5	0	0.0	0	0		0	0	2	0	0	0	95	46%
2018	Philadelphia	2/1	4	2	2	1	1.0	0	0		0	0	3	0	0	0	58	41%
Totals		6/4	13	6	7	2	2.0	0	0		0	0	7	0	0	0		

CAREER HIGHS								
Tackles	6	3x, last: 9/18/16 at Cle.						
Sacks	2.0	12/14/14 vs. Jax.						
INTs	1	11/6/16 vs. Pit.						
PDs	2	9/25/16 at Jax.						
FFs								
FRs	1	10/23/16 at NYJ						



SEASON HIGHLIGHTS (Continued)

2017 - PHILADELPHIA EAGLES (15/15, 3/3)

- Tied for 6th among NFL DTs with a career-high-tying 9 TFLs, behind Aaron Donald (15), Grady Jarrett (15), Gerald McCoy (13), Jurrell Casey (12) and Geno Atkins (10)
- Sacked Cowboys QB Dak Prescott in the fourth quarter of the 37-9 win at Dal. (11/19/17)
- Combined with Brandon Graham to sack Chiefs QB Alex
 Smith at KC (9/7/17)
- Recorded his first sack as an Eagle against Redskins QB **Kirk Cousins** in the 30-17 win at Was. (9/10/17). Became the first Eagles DL to post a sack in his first game with the team since **Fletcher Cox** on 9/9/12 at Cleveland

2016 - BALTIMORE RAVENS (16/15)

- Produced 31 tackles (16 solo) and registered career highs with 5.0 sacks and 9 TFL
- Intercepted a Steelers QB **Ben Roethlisberger** pass tipped by DT **Brandon Williams** for his first career INT in the 21-14 victory vs. Pit. (11/6/16)
- Recorded his first career fumble recovery and tallied 4 tackles, 2 hurries and 1.0 sack at NYJ (10/23/16)
- Posted 2 tackles, a career-high 2 PDs (one of which led to an INT) and 1.0 sack in the 19-17 win at Jax. (9/25/16)
- Tied his career-high with 6 tackles (4 solo) and notched 1.0 sack, 3 hurries and 2 TFL in a 25-20 win at Cle. (9/18/16)

BIRDSEED

Jernigan prepped at Columbia High School (Lake City, FL), where he earned U.S. Army All-American and All-USA first-team defense recognition (*USA Today*), was named to the 2010 All-First Coast first-team (*Florida Times-Union*) and was rated a five-star defensive lineman (*Scout.com*). Jernigan recorded 77 tackles, 32 TFL, 14.0 sacks and 1 INT as a senior, while also scoring 4 goal-line TDs as a short-yardage running back.

DT TIM JERNIGAN 93



	2	019	GAMI	E-BY	-GAN	IE ST	ATIS	STIC	S (F	HI)		
Date	Opp)	GP/S	Tot Solo Sk Int PD FF FR Snaps Pct						Pct		
Sep 8	Was	W	1/0	1	1	1.0	0	0	0	0	24	38%
Sep 15	at Atl	L	1/1	1	0	0.0	0	0	0	0	26	39%
Sep 22	Det	L	0/0				INAC	TIVE	(F00	Γ)		
Sep 26	at GB	W	0/0				INAC	TIVE	(F00	T)		
Oct 6	NYJ	W	0/0				INAC	TIVE	(F00	Τ)		
Oct 13	at Min	L	0/0				INAC	TIVE	(F00	T)		
Oct 20	at Dal											
Oct 27	at Buf											
Nov 3	Chi											
Nov 17	NE											
Nov 24	Sea											
Dec 1	at Mia											
Dec 9	NYG											
Dec 15	at Was											
Dec 22	Dal											
Dec 29	at NYG											
Totals			2/1	2	1	1.0	0	0	0	0	50	12%

2018 GAME-BY-GAME STATISTICS (PHI)												
Date	Opp)	GP/S	Tot	Solo	Sk	Int	PD	FF	FR	Snaps	Pct
Sep 6	Atl	W	0/0			RES	ERVE,	/NFI	LIST (BACI	()	
Sep 16	at TB	L	0/0			RES	ERVE,	/NFI	LIST (BAC	()	
Sep 23	Ind	W	0/0			RES	ERVE,	/NFI	LIST (BAC	()	
Sep 30	at Ten	L	0/0			RES	ERVE,	/NFI	LIST (BACI	<)	
Oct 7	Min	L	0/0			RES	ERVE,	/NFI	LIST (BAC	()	
Oct 11	at NYG	W	0/0			RES	ERVE,	/NFI	LIST (BAC	<)	
Oct 21	Car	L	0/0			RES	ERVE,	/NFI	LIST (BACI	()	
Oct 28	at Jax	W	0/0			RES	ERVE,	/NFI	LIST (BAC	()	
Nov 11	Dal	L	0/0			RES	ERVE,	/NFI	LIST (BAC	()	
Nov 18	at NO	L	0/0			RES	ERVE,	/NFI	LIST (BAC	<)	
Nov 25	NYG	W	1/1	1	1	0.0	0	0	0	0	20	32%
Dec 3	Was	W	0/0				DID	NOT	PLAY	,		
Dec 9	at Dal	L	0/0				INAC	TIVE	(BAC	K)		
Dec 16	at LAR	W	0/0				INAC	TIVE	(BAC	K)		
Dec 23	Hou	W	1/1	2	2	0.0	0	0	0	0	17	26%
Dec 30	at Was	W	1/1	1	0	0.0	0	0	0	0	9	20%
Totals			3/3	4	3	0.0	0	0	0	0	46	4%
				ı	PLAY	OFFS	;					
Jan 6	at Chi	W	1/1	1	1	0.5	0	0	0	0	22	34%
Jan 13	at NO	L	1/0	3	1	0.5	0	0	0	0	36	47%
Totals			2/1	4	2	1.0	0	0	0	0	58	41%



SEASON HIGHLIGHTS (Continued)

2015 - BALTIMORE RAVENS (15/6)

- Established a career high with 37 tackles (18 solo) and added 4.0 sacks for a second consecutive season
- Led all Ravens defensive linemen with a career-high-tying 6 tackles at Cin. (1/3/16)
- Posted a career-high 6 tackles (3 solo) vs. KC (12/20/15)

2014 - BALTIMORE RAVENS (12/3, 1/0)

- Contributed 23 tackles (11 solo) and 4.0 sacks as a rookie
- Saw action in his first career postseason game, posting 2 tackles and 1.0 sack in the Divisional playoff at NE (1/10/15)
- Started his first career game vs. Jax. (12/14/14), tallying 4 tackles (3 solo) and a career-high 2.0 sacks

COLLEGE HIGHLIGHTS

- Played in 40 games (16 starts) at Florida State, totaling 139 tackles (73 solo), 25 TFL, 8.5 sacks, 1 PD and 1 FR
- Registered a career-high 63 tackles (35 solo), a team-high 11 TFL and 4.5 sacks, helping lead the NCAA's No. 3 overall defense (281.4 ypg) as a junior in 2013
- Helped the Seminoles win the BCS National Championship over Auburn in a dramatic 34-31 game
- Named a first-team (The NFL Draft Report and ESPN.com) and second-team (Football Writers Association, Associated Press, USA Today, CBSSports.com and Sports Illustrated) All-American and earned first-team All-Atlantic Coast Conference accolades (league coaches) in 2013

TRANSACTIONS

4/25/19

2014	Drafted by BAL in 2nd round (48th overall)
	Signed 4-year contract
4/4/17	Traded with 2017 3rd-round draft choice (99th
	overall) from BAL to PHI for 2017 3rd-round draft
	choice (74th overall)
11/9/17	Signed by PHI to 4-year contract extension
	through 2021
7/26/18	Placed on Active/Non-Football Injury List
9/1/18	Placed on Reserve/Non-Football Injury List
11/20/18	Activated from Reserve/Non-Football Injury List

Agreed to terms with PHI on 1-year contract

T LANE JOHNSON 65





Groveton, Texas

Groveton High School



Oklahoma

D1-13 (4th overall) by Philadelphia

THREE STEP DROP

Hobbies: Hunting and fishing

Favorite movie: Forrest Gump

Favorite TV show: Impractical Jokers

First job: Grave digger in high school

Biggest pet peeve: Drivers that take a long time to make a turn

Favorite teams/athletes growing up: Houston Rockets,

Green Bay Packers & Brett Favre

If he could play another sport,

what position/team: Small forward, Houston Rockets

Three favorite throwback jerseys:
Hakeem Olajuwon, Houston
Rockets; Michael Vick, Atlanta
Falcons; Bo Jackson, Los
Angeles Raiders



CAREER HIGHLIGHTS

- Has been voted to two career Pro Bowls (2018, 2019) and was named first-team All-Pro following the 2017 season, when he played a vital role on the Eagles' Super Bowl LIIwinning offensive line
- In 2017, helped the Eagles rank 3rd in the NFL in offensive points (414, tied) and rushing offense (132.2) and 7th in total offense (365.8)
- Started all 16 games in 2015, opening 14 contests at RT and his first 2 career starts at LT at Dal. (11/8/15) and vs. Mia. (11/15/15)
- Opened 12 contests at RT in 2014, helping pave the way for the NFL's 3rd-leading rusher, LeSean McCoy (1,319 yards). Allowed just 1 sack
- In 2013, helped the Eagles set then-team records in points (442) and total yards (6,676). Was part of an offensive line that blocked for the NFL's leading rusher, **LeSean McCoy** (team-record 1,607 yards)
- Made his debut at Was. (9/9/13), becoming the first Eagles rookie to start at tackle on opening day since John Welbourn in 1999

COLLEGE HIGHLIGHTS

As a senior in 2012, started 11 games at LT and garnered third-team All-America accolades from CBSSports. com and second-team All-Big 12 honors from the league's coaches



T LANE JOHNSON 65



LIFE IN THE FAST LANE

Johnson did not start playing football until the 7th grade when he was a quarterback for his middle school team in Coldspring, TX. He earned all-state honors as a QB in high school, but did not receive a scholarship offer.

He began his college career at Kilgore (TX) College, where, at 202 pounds, he quarterbacked the Rangers in 2008. After transfering to Oklahoma as a tight end in 2009, he redshirted for one year before playing tight end and defensive end in 2010.

He finally settled in as a right tackle in 2011 before moving to the left side in 2012.

MOTHER'S INFLUENCE

Johnson credits his mother, Ray Ann, for being where he is today. Ray Ann has a degree in criminal justice and works as a social worker with death-row inmates at a prison in Riverside, TX. Lane was proud to purchase his mother a new home in 2014.

"She was a single mother and she raised me by herself. She didn't have a lot, but she made sure I was happy."

FAMILY TIES

Johnson leans on the advice of his father-in-law, John Goodman, who played defensive line for the Pittsburgh Steelers from 1981-85.

"He's been a mentor to me. He's been in my shoes been there, done that. He's taught me how to best work through adversity and the tough times."

SMALL TOWN ROOTS

Johnson's graduating class from Groveton High School consisted of just 35 students. In fact, Groveton's listed population in 2010 was just 1,057.

Johnson played quarterback and safety at Groveton, where he was an all-region and honorable mention all-state selection. Johnson also lettered in track and field, as he placed 4th in the shot put at the state's track championships. He was also a member of Groveton's baseball and basketball teams.

BIRDSEED

Johnson and his wife, Chelsea, reside in Edmond, OK. They have two sons, Jace and Channing; a daughter, Journey Lane; and a dog, Mox. Johnson majored in human relations at Oklahoma.



@Lanejohnson65



@lanejohnson65

CAREER STATISTICS											
	STARTS OFF SNAPS										
Year	Team	GP/S	LT	RT	No	Pct					
2013	Philadelphia	16/16	0	16	1102	100%					
2014	Philadelphia	12/12	0	12	889	76%					
2015	Philadelphia	16/16	2	14	1156	100%					
2016	Philadelphia	6/6	0	6	407	36%					
2017	Philadelphia	15/15	0	15	964	85%					
2018	Philadelphia	15/15	0	15	962	88%					
2019	Philadelphia	6/6	0	6	426	100%					
Totals		86/86	2	84							
		P	LAYOFFS								
2013	Philadelphia	1/1	0	1	58	100%					
2017	Philadelphia	3/3	0	3	207	100%					
2018	Philadelphia	2/2	0	2	119	100%					
Totals		6/6	0	6							



COLLEGE HIGHLIGHTS (Continued)

- Anchored a Sooner offense that ranked 12th in the nation with 497.9 total yards per game and posted a team-best 123 knockdowns. Led the Big 12 with 19 TD-resulting blocks
- Started 12 games at RT as a junior in 2011 as the Sooners ranked 10th in the nation in scoring (39.5 ppg), 5th in offense (512.3 ypg) and 5th in passing (349.4 ypg), while allowing the 7th-fewest sacks in the nation [11]
- Began his sophomore season in 2010 as a TE before converting to the defensive line
- Was a two-time Academic All-Big 12 first-team honoree
- Redshirted in 2009 after transferring from Kilgore (TX)
- Appeared in 9 games as a reserve QB at Kilgore, completing 32 of 61 passes for 510 yards, 3 TDs and 7 INTs, while adding 24 yards and 1 TD on 17 carries

TRANSACTIONS

2013	Drafted by PHI in 1st round (4th overall)
	Signed 4-year contract
7/23/14	Suspended by NFL for 4 games
9/29/14	Activated from reserve/suspended list
1/29/16	Signed 6-year contract through 2021
10/11/16	Suspended by NFL for 10 games
12/20/16	Activated from reserve/suspended list

P CAMERON JOHNSTON 1



5-11 | 194 # 2nd Year

DOB: Feb. 24, 1992 (Age 27)

Geelong, Australia

St. Joseph's College



Ohio State UDFA (*17) by Philadelphia Acquired: FA-18 In his first NFL season (2018), Cameron Johnston established single-season franchise records in gross punting average (48.1) and net punting average (42.7), ranking 3rd and 4th in the NFL, respectively, in those categories. Additionally, Johnston ranked T-5th in 60+ yard punts (5) and T-8th in 50+ yard punts (28). The Aussie punter produced a record-breaking career at Ohio State, where he collected All-America and All-Big Ten accolades.

GROSS PUNTING AVERAGE

NFL PLAYERS SINCE 2018

Andy Lee (Ari.)	48.7
Cameron Johnston (Phi.)	47.9
Michael Dickson (Sea.)	47.4
Sam Koch (Bal.)	47.3
Johnny Hekker (LAR)	47.2

EAGLES SINGLE-SEASON HISTORY

Cameron Johnston (2018)	48.1
Joe Muha (1948)	47.3
Donnie Jones (2015)	47.0
(min 40 attaments)	

BIRDSEED

In 2010, Johnston was drafted by the Melbourne Demons of the Australian Football League with the 52nd selection in the NAB Rookie Draft. Although he never played in a game for Melbourne, he made 6 appearances for the Casey Scorpions, a reserve squad for Melbourne which competes in the Victorian Football League.

Johnston trained at Prokick Australia in Melbourne, where he worked with founder Nathan Chapman to hone his craft in order to make the transition to American football.



@Cam_Johnston



@camjjohnston

NET PUNTING AVERAGE

NFL PLAYERS SINCE 2018

Thomas Morstead (NO)	43.2
Cameron Johnston (Phi.)	43.1
Andy Lee (Ari.)	43.0
Tress Way (Was.)	42.5
Johnny Hekker (LAR)	42.4

EAGLES SINGLE-SEASON HISTORY

Cameron Johnston (2018)	42.7
Donnie Jones (2015)	41.6
Donnie Jones (2016)	40.7

(min. 40 attempts)

THREE-STEP DROP

Favorite TV show: Prison Break

Favorite music: Country

Favorite sports moment: Winning the national championship at Ohio State

If he could play another sport: PGA Tour golfer

As a first-year player in 2018, Johnston ranked T-5th in the NFL in 60+ yard punts (5) and T-8th in 50+ yard punts (28).

P CAMERON JOHNSTON 1



	CAREER STATISTICS													
Year	Team	GP	No	Yds	Avg	Opp Ret	Yds	ТВ	Net Yds	Net Avg	In20	Lg	Blk	ST
2018	Philadelphia	16	61	2,937	48.1	31	194	7	2,603	42.7	24	68	0	1
2019	Philadelphia	6	22	1,039	47.2	9	65	0	974	44.3	12	60	0	1
Totals	;	22	83	3,976	47.9	40	259	7	3,577	43.1	36	68	0	2
						PI	LAYOFFS							
2018	Philadelphia	2	10	467	46.7	3	8	0	459	45.9	4	54	0	0
Totals		2	10	467	46.7	3	8	0	459	45.9	4	54	0	0



CAREER HIGHS								
Punts	6	3x, last: 12/9/18 at Dal.						
Punt Yards	313	9/6/18 vs. Atl.						
Punt Long	68	9/30/18 at Ten.						
Inside 20	3	6x, last: 10/6/19 vs. NYJ						
Gross Average	56.0	9/16/18 at TB						
Net Average	52.3	12/16/18 at LAR						

TOP-10 LONGEST PUNTS									
Date	Opponent	Yds							
9/30/18	at Tennessee Titans (L, 23-26) (OT)	68							
9/16/18	at Tampa Bay Buccaneers (L, 21-27)	65							
9/6/18	vs. Atlanta Falcons (W, 18-12)	65							
9/16/18	at Tampa Bay Buccaneers (L, 21-27)	63							
10/6/19	vs. New York Jets (W, 31-6)	60							
10/28/18	at Jacksonville Jaguars (W, 24-18)	60							
11/25/18	vs. New York Giants (W, 25-22)	59							
9/30/18	at Tennessee Titans (L, 23-26) (OT)	58							
9/6/18	vs. Atlanta Falcons (W, 18-12)	58							
9/22/19	vs. Detroit Lions (L, 24-27)	57							
9/15/19	at Atlanta Falcons (L, 20-24)	57							
10/7/18	vs. Minnesota Vikings (L, 21-23)	57							

CAREER HIGHLIGHTS

■ In 2018, established Eagles single-season records in gross punting average (48.1) and net punting average (42.7)

SEASON HIGHLIGHTS

2019 - PHILADELPHIA EAGLES (6/0)

- Booted 3 of 5 punts inside the 20-yard line in the win vs. NYJ (10/6/19), including a season-long 60-yard punt. Marked the second straight game that he landed 3 punts inside the 20
- Produced season highs in gross average (52.3) and net average (49.3) while recording 3 punts of 50+ yards (52, 54 and 57) at Atl. (9/15/19). His gross and net averages marked the 2nd-highest single-game totals of his career in each category. His net average of 49.3 marked the 2nd-highest single-game net average in franchise history (min. 4 punts)
- Recorded punts of 52, 54 and 48 yards to post a 51.3 gross average and 47.7 net average in the win vs. Was. (9/8/19).
 His 51.3 gross average was the 6th-best single-game mark of his career and his 47.7 net average was his 4th-highest

2018 - PHILADELPHIA EAGLES (16/0, 2/0)

- Set single-season team records in gross punting average (48.1) and net punting average (42.7). Placed 3rd and 4th, respectively, in the NFL in those categories
- Ranked T-5th in the NFL in 60+ yard punts (5), trailing only Michael Dickson (11), Lac Edwards (8), Matt Haack (8) and Andy Lee (8). Also finished T-8th in 50+ yard punts (28)

COLLEGE HIGHLIGHTS

- Finished 2nd all-time in Ohio State history with a 44.9 punting average, trailing only **Andy Groom** (45.0). Also landed 109 punts inside the 20-yard line, shattering the previous Ohio State career record of 78
- In 2016, was named Big Ten Eddleman-Fields Punter of the Year, earned first-team All-Big Ten honors and was a second-team All-America selection
- Named second-team All-Big Ten and was a semifinalist for the Ray Guy Award after ranking 2nd in the Big Ten in punting average (43.9) in 2015
- Earned honorable mention All-Big Ten recognition and was a semifinalist for the Ray Guy Award after leading the Big Ten in punting average (45.1) in 2014

P CAMERON JOHNSTON 1



	20	D19	GAMI	E-BY-0	AME	STATI	STICS	(PHI)		
Date	Opp)	No	Yds	Avg	Net	ТВ	In20	Lg	Blk
Sep 8	Was	W	3	154	51.3	47.7	0	1	54	0
Sep 15	at Atl	L	4	209	52.3	49.3	0	3	57	0
Sep 22	Det	L	3	144	48.0	40.0	0	1	57	0
Sep 26	at GB	W	4	167	41.8	41.8	0	3	51	0
Oct 6	NYJ	W	5	234	46.8	44.4	0	3	60	0
Oct 13	at Min	L	3	131	43.7	41.7	0	1	47	0
Oct 20	at Dal									
Oct 27	at Buf									
Nov 3	Chi									
Nov 17	NE									
Nov 24	Sea									
Dec 1	at Mia									
Dec 9	NYG									
Dec 15	at Was									
Dec 22	Dal									
Dec 29	at NYG									
Totals			22	1039	47.2	44.3	0	12	60	0

TRANSACTIONS

2017 Signed by PHI as undrafted free agent

9/2/17 Waived by PHI

1/3/18 Signed by PHI to reserve/future contract

	20	D18	GAM	E-BY-G	AME	STATI	STICS	(PHI)		
Date	Opp	,	No	Yds	Avg	Net	ТВ	In20	Lg	Blk
Sep 6	Atl	W	6	313	52.2	47.0	1	1	65	0
Sep 16	at TB	L	5	280	56.0	46.2	1	3	65	0
Sep 23	Ind	W	3	128	42.7	42.0	0	0	52	0
Sep 30	at Ten	L	6	308	51.3	40.0	3	2	68	0
Oct 7	Min	L	4	187	46.8	41.3	0	2	57	0
Oct 11	at NYG	W	5	240	48.0	48.0	0	2	53	0
Oct 21	Car	L	3	135	45.0	41.0	0	1	53	0
Oct 28	at Jax	W	3	155	51.7	41.3	0	0	60	0
Nov 11	Dal	L	2	88	44.0	44.0	0	2	49	0
Nov 18	at NO	L	4	159	39.8	36.5	0	2	46	0
Nov 25	NYG	W	4	201	50.3	39.0	1	2	59	0
Dec 3	Was	W	2	93	46.5	46.0	0	1	50	0
Dec 9	at Dal	L	6	276	46.0	43.7	0	3	53	0
Dec 16	at LAR	W	3	155	51.7	52.3	0	2	56	0
Dec 23	Hou	W	2	96	48.0	34.0	1	0	48	0
Dec 30	at Was	W	3	123	41.0	34.3	0	1	45	0
Totals			61	2,937	48.1	42.7	7	24	68	0
PLAYOFFS										
Jan 6	at Chi	W	5	226	45.2	45.2	0	1	53	0
Jan 13	at NO	L	5	241	48.2	46.6	0	3	54	0
Totals			10	467	46.7	45.9	0	4	54	0

CB SIDNEY JONES 22



6-0 | 181 @ 2nd Year

DOB: May 21, 1996 (Age 23)

Diamond Bar, California

West Covina High School





Washington D2-17 (43th overall) by Philadelphia

THREE-STEP DROP

Nickname: Sid the Kid

Bucket list: Skydiving

Surprisingly good at: Cooking

If he could play another sport, what position/team: Center, L.A. Lakers

Players he models his game after: Marcus Peters, Richard Sherman, Desmond Trufant

Favorite athletes growing up: Randy Moss, Kobe Bryant

Favorite movie: Transformers

Favorite music: Hip Hop, R&B

Favorite meal: Pasta

Three favorite throwback jerseys:
Kobe Bryant, Los Angeles Lakers;
Kevin Durant, Seattle Supersonics;
Allen Iverson, Philadelphia 76ers



Sidney Jones was originally selected by the Eagles in the 2nd round (43rd overall) of the 2017 NFL Draft. Jones attended the University of Washington, where he was a two-time first-team All-Pac-12 selection (2015-16) and second-team All-America honoree in 2016. In 40 career games with the Huskies, Jones posted 145 tackles, 30 PDs, 9 INTs, 6 FFs and 3 FRs.

CAREER INTERCEPTIONS

WASHINGTON PLAYERS (SINCE 1996)

Marcus Peters (2012-14)	11	
Sean Parker (2010-13)	11	
Derrick Johnson (2000-04)	11	
Sidney Jones (2014-16)	9	
Sidney Jones (2014-16) Evan Benjamin (2002-05)	9	

SEASON HIGHLIGHTS

2019 - PHILADELPHIA EAGLES (5/4)

 Recorded his 1st career INT when he picked off Falcons QB Matt
 Ryan and returned the ball 1 yard to the ATL 41 with 0:41 remaining in the first half at Atl. (9/15/19)

2018 - PHILADELPHIA EAGLES (9/4, 0/0)

- Made his first career start as a nickel cornerback in the 34-13 win at NYG [10/11/18]
- Recorded a career-high 8 tackles (7 solo) vs. Min. (10/7/18)

2017 - PHILADELPHIA EAGLES (13/13, 0/0)

Activated from the Non-Football Injury List (Achilles) to the 53-man roster in Week 17 and recorded 3 tackles (2 solo) in his NFL debut vs. Dal. (12/31/17). Saw action in 29 defensive snaps at cornerback and 7 special teams snaps on the punt return unit

CB SIDNEY JONES 22



	CAREER STATISTICS																	
	TACKLES PASS DEFENSE FUMBLES DEF SNAP											NAPS						
Year	Team	GP/S	Total	Solo	Asst	TFL	Sacks	Int	Yds	Lg	TD	PD	QPH	FF	FR	Yds	No	Pct
2017	Philadelphia	1/0	3	2	1	0	0.0	0	0		0	0	0	0	0		29	3%
2018	Philadelphia	9/4	36	27	9	1	0.0	0	0		0	3	0	0	0		322	31%
2019	Philadelphia	5/4	19	17	2	1	0.0	1	1		0	4	0	0	0		175	43%
Totals		15/8	58	46	12	2	0.0	1	1		0	7	0	0	0			
								PLAYO	FFS									
2017	Philadelphia	0/0	0	0	0	0	0.0	0	0		0	0	0	0	0		0	0%
2018	Philadelphia	0/0	0	0	0	0	0.0	0	0		0	0	0	0	0		0	0%
Totals	;	0/0	0	0	0	0	0.0	0	0		0	0	0	0	0			

CAREER HIGHS							
Tackles	8	10/7/18 at NYG					
Sacks							
INTs	1	9/15/19 at Atl.					
PDs	2	9/22/19 vs. Det.					
FFs							
FRs							

COLLEGE HIGHLIGHTS

- In 2016, was named second-team All-America (Sports Illustrated, Football Writers) while garnering first-team All-Pac-12 accolades
- Started all 14 games in 2016 and finished with 9 PDs, 3 INTs and 2 FFs. Named the Pac-12 Player of the Week after intercepting two passes and adding two other PDs in a win at California (11/5/16). Totaled 3 tackles and 1 FF in the Pac-12 Championship Game victory vs. Colorado (12/2/16)
- Started all 13 games in 2015 and finished the year as the Pac-12 leader in PDs (14). Forced a fumble, picked it up and ran 70 yards for a TD vs. California (9/26/15). Returned a 35yard INT for a TD against Utah (11/7/15). Notched a 69-yard INT-TD and 3 other PDs vs. Washington State (11/27/15)



TRANSACTIONS

2017 Drafted by PHI in 2nd round (43rd overall)

Signed 4-year contract

9/1/17 Placed on Reserve/Non-Football Injury List

12/30/17 Activated to 53-man roster

BIRDSEED

Jones prepped at West Covina (CA) High School, where he was named Hacienda League Defensive Player of the Year and earned first-team All-CIF Southern Section Southeast Division honors at defensive back as a senior in 2013. Jones, who played cornerback, free safety, running back and wide receiver while also returning kicks and punts for the Bulldogs, helped lead West Covina into the CIF Southern Section Southeast Division playoffs that year as well.

As a junior in 2012, Jones received first-team All-CIF SS Southeast Division and first-team All-Hacienda League honors at defensive back and helped lead the Bulldogs to the CIF-SS Southeast Division semifinals. As a sophomore in 2011, West Covina finished the season 13-1 and won the CIF-SS Southeast Division, beating La Serna, 84-21, in the championship game. That squad scored 240 points in four postseason contests.



@SidneyJonesIV



@sidneyjonesiv

CB SIDNEY JONES 22



2019 GAME-BY-GAME STATISTICS (PHI)												
Date	Орр)	GP/S	Tot	Solo	Sk	Int	PD	FF	FR	Snaps	Pct
Sep 8	Was	W	1/0	4	3	0.0	0	1	0	0	32	50%
Sep 15	at Atl	L	1/1	6	6	0.0	1	1	0	0	32	48%
Sep 22	Det	L	1/1	5	4	0.0	0	2	0	0	49	77%
Sep 26	at GB	W	1/1	2	2	0.0	0	0	0	0	10	12%
Oct 6	NYJ	W	0/0				DID	NOT	PLAY	,		
Oct 13	at Min	L	1/1	2	2	0.0	0	0	0	0	52	73%
Oct 20	at Dal											
Oct 27	at Buf											
Nov 3	Chi											
Nov 17	NE											
Nov 24	Sea											
Dec 1	at Mia											
Dec 9	NYG											
Dec 15	at Was											
Dec 22	Dal											
Dec 29	at NYG											
Totals			5/4	19	17	0.0	1	4	0	0	175	43%



	2	018	GAMI	E-BY	-GAN	IE ST	ATIS	STIC	S (F	HI)		
Date	Opp	,	GP/S	Tot	Solo	Sk	Int	PD	FF	FR	Snaps	Pct
Sep 6	Atl	W	1/0	4	2	0.0	0	0	0	0	45	64%
Sep 16	at TB	L	1/0	2	0	0.0	0	0	0	0	31	53%
Sep 23	Ind	W	1/0	5	4	0.0	0	1	0	0	46	78%
Sep 30	at Ten	L	1/0	3	3	0.0	0	1	0	0	48	68%
Oct 7	Min	L	1/0	8	7	0.0	0	0	0	0	40	65%
Oct 11	at NYG	W	1/1	1	0	0.0	0	0	0	0	8	12%
Oct 21	Car	L	0/0		•	INA	CTIV	E (HA	MSTF	RING)		
Oct 28	at Jax	W	0/0			INA	CTIV	E (HA	MSTF	RING)		
Nov 11	Dal	L	0/0			INA	CTIV	E (HA	MSTF	RING)		
Nov 18	at NO	L	1/1	3	2	0.0	0	0	0	0	22	31%
Nov 25	NYG	W	0/0			INA	CTIV	E (HA	MSTF	RING)		
Dec 3	Was	W	1/1	4	3	0.0	0	0	0	0	45	100%
Dec 9	at Dal	L	1/1	6	6	0.0	0	1	0	0	37	37%
Dec 16	at LAR	W	0/0			INA	CTIV	E (HA	MSTF	RING)		
Dec 23	Hou	W	0/0			INA	CTIV	E (HA	MSTF	RING)		
Dec 30	at Was	W	0/0			INA	CTIV	E (HA	MSTF	RING)		
Totals			9/4	36	27	0.0	0	3	0	0	322	31%
PLAYOFFS												
Jan 6	at Chi	W	0/0			INA	CTIV	E (HA	MSTF	RING)		
Jan 13	at NO	L	0/0			INA	CTIV	E (HA	MSTF	RING)		
Totals			0/0	0	0	0.0	0	0	0	0	0	0%

	2017 GAME-BY-GAME STATISTICS (PHI)											
Date	Opp)	GP/S	Tot	Solo	Sk	Int	PD	FF	FR	Snaps	Pct
Sep 10	at Was	W	0/0		NON-FOOTBALL INJURY LIST (ACHILLES)						5)	
Sep 17	at KC	L	0/0		NON-FOOTBALL INJURY LIST (ACHILLES)							
Sep 24	NYG	W	0/0		NON-	FOOTE	BALL	INJUI	RY LIS	ST (A	CHILLES	5)
Oct 1	at LAC	W	0/0		NON-	FOOTE	BALL	INJUI	RY LIS	ST (A	CHILLES	5)
Oct 8	Ari	W	0/0		NON-	FOOTE	BALL	INJUI	RY LIS	ST (A	CHILLES	5)
Oct 12	at Car	W	0/0		NON-	FOOTE	BALL	INJUI	RY LIS	ST (A	CHILLES	5)
Oct 23	Was	W	0/0		NON-	FOOTE	BALL	INJUI	RY LIS	ST (A	CHILLES	5)
Oct 29	SF	W	0/0		NON-	FOOTE	BALL	INJUI	RY LIS	ST (A	CHILLES	5)
Nov 5	Den	W	0/0		NON-	FOOTE	BALL	INJUI	RY LIS	ST (A	CHILLES	5)
Nov 19	at Dal	W	0/0		NON-	FOOTE	BALL	INJUI	RY LIS	ST (A	CHILLES	5)
Nov 26	Chi	W	0/0		NON-	FOOTE	BALL	INJUI	RY LIS	ST (A	CHILLES	5)
Dec 3	at Sea	L	0/0		NON-	FOOTE	BALL	INJUI	RY LIS	ST (A	CHILLES	5)
Dec 10	at LAR	W	0/0		NON-	FOOTE	BALL	INJUI	RY LIS	ST (A	CHILLES	5)
Dec 17	at NYG	W	0/0		NON-	FOOTE	BALL	INJUI	RY LIS	ST (A	CHILLES	5)
Dec 25	Oak	W	0/0		NON-	FOOTE	BALL	INJUI	RY LIS	ST (A	CHILLES	5)
Dec 31	Dal	L	1/0	3	2	0.0	0	0	0	0	29	43%
Totals			1/0	3	2	0.0	0	0	0	0	29	3%
					PLAY	OFFS	;					
Jan 13	Atl	W	0/0	INACTIVE (HAMSTRING)								
Jan 21	Min	W	0/0	INACTIVE								
Feb 4	at NE	W	0/0	INACTIVE								
Totals			0/0	0	0	0.0	0	0	0	0	0	0%

C JASON KELCE 62





Cleveland, Ohio

Cleveland Heights High School



Cincinnati D6a-11 (191st overall) by Philadelphia

THREE-STEP DROP

If he could play another sport: Center for the Philadelphia Flyers

First job: Worked a youth hockey camp when he was 14 years old

First football team: Played LB and FB for the Roxboro Rockets in 7th grade

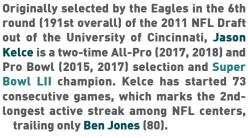
Three items needed on deserted island: Duct tape, lighter, fishing pole

Three favorite throwback jerseys: Chuck Bednarik, Philadelphia Eagles Jim Brown, Cleveland Browns Wayne Gretzky, Edmonton Oilers

Pregame ritual: Listens to Christmas music and combs his beard

Favorite movies: The Big Lebowski and The Last Gladiators

Favorite teams/athletes as a kid: All Cleveland teams. Michael Jordan, Wayne Gretzky and Jerome Bettis



CAREER HIGHLIGHTS

- In 2018, named first-team All-Pro by the Associated Press for a second straight season after allowing only 1.0 sack in 16 games started. He was integral in helping block for a unit that ranked 3rd in the NFL in offensive points per game (27.0) from Weeks 12-18, when the Eagles finished the season 5-1 en route to their second consecutive playoff berth
- Named first-team All-Pro by the Associated Press after playing an integral role on the Eagles' Super Bowl LII-winning offensive line. In 2017, helped the team rank 3rd in the NFL in offensive points (414, tied) and rushing offense (132.2) as well as 7th in total offense (365.8)
- In 2016, earned his second Pro Bowl nod in three seasons after seeing action in all 1,133 of the Eagles' offensive snaps
- Voted to the Pro Bowl for the first time in 2014, becoming the first Eagles center to gain such recognition since Jim Ringo was named to his 10th Pro Bowl following the 1967 campaign
- Was the recipient of the team's Ed Block Courage Award in 2013. The award honors those NFL players who exemplify commitment to the principles of sportsmanship and courage and is given by a vote of the team for efforts as well as individual performance
- In 2013, helped the Eagles set a team record with 6,676 total yards and a then-team record 442 points



C JASON KELCE 62





HUNGRY DOGS RUN FASTER

Dressed in Mummers regalia at the podium atop the steps of the Philadelphia Museum of Art, Kelce closed the Eagles' Parade of Champions with an emotional, powerful and memorable speech that solidified his unique place in Philadelphia folklore. Inspired by the "underdog" theme associated with the Eagles' playoff run, Kelce delivered an ode to his teammates and the resilient spirit of the city of Philadelphia.

"It was a very real moment for myself and I think that the fans and really everybody watching it picked up on that as well, that it was really coming from the heart. It wasn't some sort of show, even though it might have looked like it with the Mummer outfit and all the spectacle around it. It was something that came from a burning place down inside that had been engrained through a lot of hard work, a lot of failures, a lot of success throughout my entire career, and the same thing with the city and this entire organization."

FOOTBALL IS FAMILY

Kelce comes from a football lineage, as his younger brother, Travis, was a teammate at Cincinnati (2008-10) as a tight end and was drafted by Kansas City in 2013. His uncle, Don Blalock, played defensive tackle for Purdue (1976-77) and his grandfather, Don Blalock, played football at Ohio University.

BIRDSEED

Kelce is the son of Donna and Ed Kelce. Donna works in banking, while Ed is a sales rep in the steel business. He cites his dad as the biggest influence on his career.

Kelce and his wife, Kylie, have two dogs, Winnie and Baloo. Kelce graduated from Cincinnati with a bachelor's degree in marketing.

CAREER STATISTICS								
			STARTS	OFF S	NAPS			
Year	Team	GP/S	С	No	Pct			
2011	Philadelphia	16/16	16	N/A	N/A			
2012	Philadelphia	2/2	2	136	12%			
2013	Philadelphia	16/16	16	1095	99%			
2014	Philadelphia	12/12	12	828	70%			
2015	Philadelphia	16/16	16	1156	100%			
2016	Philadelphia	16/16	16	1133	100%			
2017	Philadelphia	16/16	16	1079	95%			
2018	Philadelphia	16/16	16	1037	95%			
2019	Philadelphia	6/6	6	426	100%			
Totals		116/116	116					
		PLA	YOFFS					
2013	Philadelphia	1/1	1	58	100%			
2017	Philadelphia	3/3	3	207	100%			
2018	Philadelphia	2/2	2	119	100%			
Totals		6/6	6					

SEASON HIGHLIGHTS (Continued)

- Was named to Dallas Morning News columnist Rick Gosselin's NFL All-Rookie team after starting all 16 games for an offense that set a team record in first downs (356)
- Became the first Eagles rookie offensive lineman to start all 16 games since **Doug Brzezineski** did so in 1999 and the first rookie in team history to start every game at center

COLLEGE HIGHLIGHTS

- Started his final 38 games at Cincinnati during a 47-game career – 26 at left guard and 12 at center
- Started 12 games at center in 2010, and was an All-American honorable mention and All-Big East Conference first-team selection by The NFL Draft Report
- As a junior in 2009, earned All-Big East Conference secondteam honors while starting all 13 games at left guard
- In 2008, earned Sophomore All-American third-team and All-Big East Conference second-team honors from The NFL Draft Report in his first season as a starter
- In 2007, the former walk-on linebacker added more than 40 pounds to his frame during the offseason, shifting to the offensive line, where he competed in nine games as a reserve at center and both offensive guard positions
- Joined the team as a walk-on in 2006, earning Scout Team Defensive Player of the Year honors as a 240-pound LB

TRANSACTIONS

2011 Drafted by PHI in 6th round (191st overall)

Signed 4-year contract

9/8/12 Placed on Injured Reserve (knee)

2/27/14 Signed by PHI to a 7-year contract through 20203/2/19 Agreed to terms with PHI on a 1-year contract

extension through 2021

CB CRE'VON LEBLANC 34



5-10 | 190 # 4th Year

DOB: July 25, 1994 (Age 25)

Belle Glade, Florida

Glades Central High School





Florida Atlantic UDFA (*16) by New England Acquired: W-Det-18

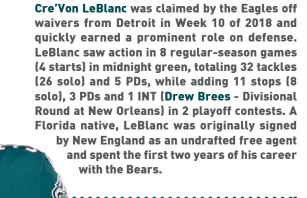
SEASON HIGHLIGHTS

2018 - LIONS & EAGLES (11/4, 2/1)

- Intercepted **Drew Brees** on the Saints' first play from scrimmage of the Divisional Round playoff game at NO (1/13/19). Became the first NFL player to record an INT on an opponent's first play from scrimmage in a playoff game since **Domonique Rodgers-Cromartie** vs. Green Bay on 1/10/10 with Arizona. Finished the game with 7 tackles and 2 PDs
- Logged a career-high 8 tackles (7 solo) and a PD in the team's Week
 15 win at LAR (12/16/18)
- Started his first game as an Eagle vs. Was. (12/3/18) and notched 5 tackles, including a TFL, and 1 PD

2017 - CHICAGO BEARS (15/1)

 Saw action in a career-high 15 games (1 start) and finished with 15 tackles (12 solo), 1.0 sack, 3 PDs and 1 FF



MOST INTERCEPTIONS

NFL ROOKIES IN 2016

Briean Boddy-Calhoun (Cle.)	3
Artie Burns (Pit.)	3
Deion Jones (Atl.)	3
Cre'Von LeBlanc (Chi.)	2
Several players tied	2
NFL UNDRAFTED ROOKIES IN 20	016

Cre'Von LeBlanc (Chi.)	2
Several plavers tied	1

Briean Boddy-Calhoun (Cle.)

2016 - CHICAGO BEARS (13/9)

- Started nine games as a rookie and finished the season with 46 tackles, two INTs, 10 PDs and a TD. Also logged five punt returns for 43 yards (8.6 avg.)
- Logged the second pick of his career when he intercepted Vikings QB Sam Bradford in the end zone at Min. (1/1/17)
- Returned his first NFL interception for a TD when he picked off Lions QB Matthew Stafford at Det. (12/11/16). The 24-yard INT return gave Chicago a 17-13 lead in the fourth quarter

COLLEGE HIGHLIGHTS

 Earned All-Conference USA honors and was named the Owls' defensive MVP after notching four INTs during his senior season (2015)



CB CRE'VON LEBLANC 34



							CARE	ER ST	TISTI	CS								
					TACKLES	;				PASS D	EFENSE			F	UMBLE	S	DEF S	NAPS
Year	Team	GP/S	Total	Solo	Asst	TFL	Sacks	Int	Yds	Lg	TD	PD	QPH	FF	FR	Yds	No	Pct
2016	Chicago	13/9	46	36	10	0	0.0	2	24	24t	1	10	0	0	0	0	695	65%
2017	Chicago	15/1	15	12	3	0	1.0	0	0		0	3	0	1	0	0	212	20%
2018	Detroit	3/0	2	2	0	0	0.0	0	0		0	0	0	0	0	0	29	6%
	Philadelphia	8/4	32	26	6	1	0.0	0	0		0	5	0	0	0	0	351	34%
	Totals	11/4	34	28	6	1	0.0	0	0		0	5	0	0	0	0		
Totals	3	39/14	95	76	19	1	1.0	2	24	24t	1	18	0	1	0	0		
								PLAYO	FFS									
2018	Philadelphia	2/1	11	8	3	0	0.0	1	0	0	0	3	0	0	0	0	108	77%
Totals	3	2/1	11	8	3	0	0.0	1	0	0	0	3	0	0	0	0		
							DDITIO	NIAL O	TATIO	TIOO								

ADDITIONAL STATISTICS

Punt Returns: <u>5-43</u> - 2016 (5-43) Special Teams Tackles: <u>3</u> - 2018 (1), 2017 (2) Postseason Special Teams Tackles: <u>1</u> - 2018 (1)

	CAREER	HIGHS
Tackles	8	12/16/18 at LAR
Sacks	1.0	11/12/17 vs. GB
INTs	1	3x, last: 1/13/19 at NO (Div.)
PDs	3	2x, last: 12/11/16
FFs	1	11/26/17 at Phi.
FRs		

	2018	GA	ME-B	Y-GA	ME S	TATI	STIC	CS (I	DET	& P	HI)		
Date	Орј)	GP/S	Tot	Solo	Sk	Int	PD	FF	FR	Snaps	Pct	
Sep 10	NYJ	L			LIONS PRACTICE SQUAD								
Sep 16	at SF	L				LIO	NS PF	RACT	ICE S	QUAE)		
Sep 23	NE	W				LIO	NS PF	RACT	ICE S	QUAE)		
Sep 30	at Dal	L			LIONS PRACTICE SQUAD								
Oct 7	GB	W	1/0	1	1	0.0	0	0	0	0	26	32%	
Oct 21	at Mia	W	1/0	0	0	0.0	0	0	0	0	0	0%	
Oct 28	Sea	L	1/0	1	1	0.0	0	0	0	0	3	5%	
			W	AIVED	BY LI	ONS (1	1/3/1	8)					
		CL	AIMED E	BY EAG	GLES (DFF W	AIVER	S (11	/5/18)			
Nov 11	Dal	L	1/0	0	0	0.0	0	0	0	0	0	0%	
Nov 18	at NO	L	1/0	4	2	0.0	0	1	0	0	44	63%	
Nov 25	NYG	W	1/0	4	2	0.0	0	2	0	0	45	73%	
Dec 3	Was	W	1/1	5	5	0.0	0	1	0	0	34	76%	
Dec 9	at Dal	L	1/1	5	5	0.0	0	0	0	0	71	72%	
Dec 16	at LAR	W	1/1	8	7	0.0	0	1	0	0	74	97%	
Dec 23	Hou	W	1/0	3	2	0.0	0	0	0	0	41	63%	
Dec 30	at Was	W	1/1	3	3	0.0	0	0	0	0	42	93%	
Totals			11/4	34	28	0.0	0	5	0	0			
					PLAY	OFFS							
Jan 6	at Chi	W	1/0	4	3	0.0	0	1	0	0	51	80%	
Jan 13	at NO	L	1/1	7	5	0.0	1	2	0	0	57	74%	
Totals			2/1	11	8	0.0	1	3	0	0	108	77%	



COLLEGE HIGHLIGHTS (Continued)

■ Logged the first two INTs of his career as a junior in 2014. Returned the first pick of his career 76 yards for a TD against University of Texas at San Antonio

TRANSACTIONS

2016	Signed by NE as UDFA
9/3/16	Waived by NE
9/4/16	Claimed by CHI off waivers from NE
9/1/18	Waived by CHI
9/3/18	Signed by DET to practice squad
10/6/18	Signed by DET from practice squad to active roster
11/3/18	Waived by DET
11/5/18	Claimed by PHI off waivers from DET
9/2/19	Signed by PHI to 1-year contract extension
	Placed on Injured Reserve

LS RICK LOVATO 45



6-2 | 249 # 3rd Year

DOB: Sept. 9, 1992 (Age 27)

Middletown. **New Jersey**

Middletown South **High School**



Old Dominion UDFA ('15) by Chicago **Acquired: FA-16**

BIRDSEED

Lovato began long-snapping as a freshman at Middletown South (NJ) High School, where he also played center and defensive line. Following his senior year, Lovato was named third-team all-Monmouth County and was an all-conference selection.



@TheSnappingLife



@ricklovato45

THREE-STEP DROP

First job: Worked at his dad's sub shop

Hobbies: Playing guitar and skateboarding

Surprisingly good at: "Flexibility. I'm probably the most flexible person on the team."

Favorite athlete growing up: Derek Jeter

Favorite movie: Fast and Furious

Favorite TV show: The Office

Rick Lovato was signed by the Eagles in Week 15 of 2016 and has helped bring stability and success to Philadelphia's special teams units. In his first full season as the long snapper in 2017. Lovato helped rookie kicker Jake Elliott connect on the longest FGs in Eagles regularseason (61 yards) and postseason history (53 yards). In 2018, he snapped for first-year punter Cameron Johnston, who set franchise records in both gross punting average (48.1) and net punting average (42.7).

CAREER HIGHLIGHTS

- In 2018, snapped for first-year punter Cameron Johnston, who set team records in both gross punting average (48.1) and net punting average (42.7)
- In his first full season as Philadelphia's long snapper in 2017, helped rookie kicker Jake Elliott kick the longest FGs in Eagles regular-season (61 yards) and playoff history (53 yards)

COLLEGE HIGHLIGHTS

Served as Old Dominion's long snapper in all 50 games during his four-year career. Earned FCS All-America honors in 2012

TRANSACTIONS

2015 Signed by CHI as UDFA 8/31/15 Waived by CHI 12/22/15 Signed by GB 9/3/16 Waived by GB 11/19/16 Signed by WAS 11/29/16 Waived by WAS 12/12/16 Signed by PHI

	CAREER SERV	ICE	
			ST
Year	Team	GP	Т
2015	Green Bay	2	0
2016	Washington	2	0
	Philadelphia	3	0
	Totals	5	0
2017	Philadelphia	16	4
2018	Philadelphia	16	3
2019	Philadelphia	6	1
Totals		45	8
	PLAYOFFS		
2015	Green Bay	2	0
2017	Philadelphia	3	0
2018	Philadelphia	2	0
Totals		7	0

CB AVONTE MADDOX 29



5-9 | 184 # 2nd Year

DOB: March 31, 1996 (Age 23)

Detroit. Michigan

Martin **Luther King High School**





Pittsburgh D4a-18 (125th overall) by Philadelphia

MOST SACKS

ACC DEFENSIVE BACKS IN 2017

4.0	Avonte Maddox (Pitt)
3.0	C.J. Avery (Louisville)
3.0	Shawn Boone (NC State)
2.0	Amari Carter (Miami)
2.0	Terrell Edmunds (Va. Tech)
2.0	Mook Reynolds (Va. Tech)
2.0	M.J. Stewart (UNC)

THREE-STEP DROP

Hobbies: Bowling and playing

video games

Surprisingly good at: Playing the piano

Favorite movie: All About the Benjamins

Favorite TV show: The Flash

Favorite music: R&B and hip-hop

Favorite meal: Crab legs and shrimp

If he could play another sport, what position/team: **Shortstop, Detroit Tigers**

Originally selected by the Eagles in the 4th round (125th overall) of the 2018 NFL Draft, Avonte Maddox put his versatility on display as a rookie and played a valuable role at the cornerback, nickel and safety positions. One of the top defensive backs in the ACC during his time at the University of Pittsburgh, the Detroit native produced 183 tackles (136 solo), 42 PDs, 8 INTs (including 2 TDs), 7.0 sacks, 3 FFs and 1 FR in 46 career games.

MOST INTERCEPTIONS

ACC PLAYERS (2015-17)

T. Washington (Louisville)	10
Greg Stroman (Va. Tech)	9
C. Tankersley (Clemson)	9
Chucky Williams (Louisville)	9
Avonte Maddox (Pitt)	8
Lukas Denis (BC)	8
T. McFadden (FSU)	8

ACC PLAYERS (2015-17)

Avonte Maddox	8
Dane Jackson	3
Terrish Webb	3
Jordan Whitehead	3
Saleem Brightwell	2
Matt Galambos	2
Ryan Lewis	2

SEASON HIGHLIGHTS

2018 - PHILADELPHIA EAGLES (13/9, 2/2)

- Registered a split sack of Texans QB **Deshaun Watson** vs. Hou. [12/23/18]
- Intercepted Rams QB Jared Goff in the 30-23 road win at LAR (12/16/18)
- Forced a fumble of Jaquars WR Keelan Cole at Jax. (10/28/18) which was recovered by Malcolm Jenkins. Became the 1st Eagles rookie DB to force a fumble since Brandon Bovkin on 12/23/12 (vs. Was.)
- Made his 1st-career start and played every defensive snap vs. Min. (10/7/18)
- Picked off Marcus Mariota for his 1st-career INT at Ten. (9/30/18). The takeaway set up a 27-yard FG to give the Eagles a 10-3 halftime lead

CB AVONTE MADDOX 29



							CARE	ER STA	TISTI	CS									
					TACKLES	;				PASS D	EFENSE			F	FUMBLES			DEF SNAPS	
Year	Team	GP/S	Total	Solo	Asst	TFL	Sacks	Int	Yds	Lg	TD	PD	QPH	FF	FR	Yds	No	Pct	
2018	Philadelphia	13/9	50	43	7	2	0.5	2	23	23	0	7	1	1	0		540	52%	
2019	Philadelphia	4/3	27	22	5	1	0.0	0	0		0	4	0	0	0		199	49%	
Totals		17/12	77	65	12	3	0.5	2	23	23	0	11	1	1	0				
								PLAYO	FFS										
2018	Philadelphia	2/2	17	13	4	0	0.0	0	0		0	4	0	0	0		135	96%	
Totals		2/2	17	13	4	0	0.0	0	0	-	0	4	0	0	0				

ADDITIONAL STATISTICS

Special Teams Tackles: 5 - 2018 (5)

	CAREER HIGHS Tackles 13 9/26/19 at GB Sacks 0.5 12/23/18 vs. Hou. INTs 1 2x, last: 12/16/18 at LAR PDs 3 1/6/19 at Chi. (WC) FFs 1 10/28/18 at Jax. FRs					
Tackles	13	9/26/19 at GB				
Sacks	0.5	12/23/18 vs. Hou.				
INTs	1	2x, last: 12/16/18 at LAR				
PDs	3	1/6/19 at Chi. (WC)				
FFs	1	10/28/18 at Jax.				
FRs						

COLLEGE HIGHLIGHTS

- One of the top defensive backs in the ACC during his time at Pitt. In 46 career games, produced 183 tackles (136 solo), 42 PDs, 8 INTs (including 2 TDs), 7.0 sacks, 3 FFs and 1 FR
- From 2015-17, his 8 career INTs led the Panthers and tied for 5th in the ACC
- As a senior in 2017, posted a team-high 11 PDs and 2 INTs. Also ranked 2nd in the ACC with a team-leading 3 FFs and led all ACC defensive backs with a career-high 4.0 sacks
- Following his senior season, earned All-ACC honors from the league's coaches and Associated Press. Also named the Eastern College Athletic Conference (ECAC) Defensive Player of the Year
- Led the Panthers with 3 INTs and 11 PDs (tied) for the second straight season as a junior in 2016. Closed out the Panthers' win over Marshall with a 33-yard INT-TD (10/1/16)
- Received All-ACC recognition after leading Pitt with 3 INTs and 15 PDs as a sophomore in 2015. Blocked an extra-point attempt in the Military Bowl (12/28/15). Had a career-high 4 PDs and 30-yard INT-TD vs. Louisville (11/21/15). Returned a kickoff 89 yards for a TD vs. Youngstown State (9/5/15

TRANSACTIONS

2018 Drafted by PHI in 4th round (125th overall) Signed 4-year contract



BIRDSEED

One of the top athletes in the state of Michigan, Maddox played only two years of football at Martin Luther King (Detroit) High School as a slot receiver, running back, defensive back and kick returner. He also played baseball and basketball. Maddox is the son of Michael and Melanie Jackson and has two brothers and one sister. Maddox majored in communication at Pitt.



@2live_AM



@2live_am

CB AVONTE MADDOX 29



	2	019	GAMI	E-BY	-GAN	IE ST	ATIS	STIC	S (F	HI)		
Date	Opp)	GP/S	Tot	Solo	Sk	Int	PD	FF	FR	Snaps	Pct
Sep 8	Was	W	1/1	8	6	0.0	0	1	0	0	58	91%
Sep 15	at Atl	L	1/1	5	3	0.0	0	1	0	0	43	65%
Sep 22	Det	L	1/1	1	1	0.0	0	0	0	0	27	42%
Sep 26	at GB	W	1/0	13	12	0.0	0	2	0	0	71	88%
Oct 6	NYJ	W	0/0		11	NACTI	/E (C	ONCL	ISSI0	N, N	ECK)	
Oct 13	at Min	L	0/0		11	VACTI	/E (C	ONCL	ISSI0	N, NE	ECK)	
Oct 20	at Dal											
Oct 27	at Buf											
Nov 3	Chi											
Nov 17	NE											
Nov 24	Sea											
Dec 1	at Mia											
Dec 9	NYG											
Dec 15	at Was											
Dec 22	Dal											
Dec 29	at NYG											
Totals	1		4/3	27	22	0.0	0	4	0	0	199	49%

	2	018	GAMI	E-BY	-GAN	IE ST	ATIS	STIC	S (F	HI)		
Date	Opp)	GP/S	Tot	Solo	Sk	Int	PD	FF	FR	Snaps	Pct
Sep 6	Atl W		1/0	0	0	0.0	0	0	0	0	0	0%
Sep 16	at TB	L	1/0	0	0	0.0	0	0	0	0	0	0%
Sep 23	Ind	W	1/0	0	0	0.0	0	0	0	0	0	0%
Sep 30	at Ten	L	1/0	3	2	0.0	1	1	0	0	20	28%
Oct 7	Min	L	1/1	7	6	0.0	0	0	0	0	62	100%
Oct 11	at NYG	W	1/1	6	6	0.0	0	0	0	0	65	100%
Oct 21	Car	L	1/1	5	5	0.0	0	0	0	0	58	98%
Oct 28	at Jax	W	1/1	6	4	0.0	0	0	1	0	64	100%
Nov 11	Dal	L	1/1	7	4	0.0	0	0	0	0	68	99%
Nov 18	at NO	L	1/1	2	2	0.0	0	1	0	0	17	24%
Nov 25	NYG	W	0/0			INA	CTIVE	(AN	KLE, I	KNEE)	
Dec 3	Was	W	0/0			INA	CTIVE	(AN	KLE, I	KNEE]	
Dec 9	at Dal	L	0/0			INA	CTIVE	(AN	KLE, I	KNEE)	
Dec 16	at LAR	W	1/1	6	6	0.0	1	2	0	0	76	100%
Dec 23	Hou	W	1/1	5	5	0.5	0	2	0	0	65	100%
Dec 30	at Was	W	1/1	3	3	0.0	0	1	0	0	45	100%
Totals			13/9	50	43	0.5	2	7	1	0	540	52%
					PLAY	OFFS	3					
Jan 6	at Chi	W	1/1	7	6	0.0	0	3	0	0	64	100%
Jan 13	at NO	L	1/1	10	7	0.0	0	1	0	0	71	92%

T JORDAN MAILATA 68





DOB: March 31, 1997 (Age 22)

Sydney, Australia



D7-18 (233rd overall) by Philadelphia

THREE-STEP DROP

First job: McDonald's

Hobbies: Playing guitar

Desired talent: Swimming

If he could play another sport:

Horse jockey

Player he models his game after:

Jason Peters

Favorite athlete growing up: Usain Bolt

Moment left star struck: Getting drafted

Favorite sports moment: Winning the Rugby Grand Final when he was 14 years old

Favorite quote: "You think darkness is your ally? I was born in it, molded by it." - Bane, The Dark Knight Rises

Favorite movies: The Lord of the Rings trilogy and Star Wars movies

Favorite TV show:
The Walking Dead

Favorite music: Everything

A former professional rugby player and an Australian native of Samoan heritage, Jordan Mailata (pronounced my-LOT-uh) was originally selected by Philadelphia in the 7th round (233rd overall) of the 2018 NFL Draft, despite having no prior football experience. In 2017, Mailata, who was a front rower for the National Rugby League's South Sydney Rabbitohs, entered the NFL's International Pathway program and conducted his training at IMG Academy in Florida.

BIRDSEED

Mailata's size was no longer compatible for playing rugby, as he was asked to drop 50 pounds from his 310-pound playing weight. That goal quickly became unrealistic given his 10-percent body fat.

Mailata played rugby for the South Sydney Rabbitohs, a club owned by actor Russell Crowe.

Mailata, who was born Lafoga Jordan Mailata, is named after NBA legend Michael Jordan.

CAREER STATISTICS													
OFF SNAPS													
Year	Team	GP/S	No	Pct									
2018	Philadelphia	0/0	0	0%									
2019	Philadelphia	0/0	0	0%									
Totals		0/0											

CAREER HIGHLIGHTS

 Selected by the Eagles as a tackle in the 7th round (233rd overall) of the 2018 NFL Draft

TRANSACTIONS

12/14/18

ARMOUR

2018 Drafted by PHI in 7th round

(233rd overall)

Signed 4-year contract
Placed on Injured Reserve

(hack)

9/21/19 Placed on Injured Reserve

(back)

QB JOSH MCCOWN 18



6-4 | 218 # 17th Year

DOB: July 4, 1979 (Age 40)

Jacksonville, Texas 🏡

> Jacksonville High School



Sam Houston State D3a-02 (81st overall) by Arizona Acquired: FA-NYJ-19

NFL TEAM AWARDS

During his first season with the New York Jets (2017), earned the Curtis Martin Team MVP, becoming the first Jets QB to win the award since Chad Pennington in 2002.

Was nominated as the Cleveland Browns' representative for the 2015 Art Rooney Sportsmanship Award and also earned the 2015 Dino Lucarelli Good Guy Award from the Cleveland media.

In 2014, was awarded the Chicago Bears Piccolo Award given annually to the teammate that exemplifies courage, loyalty, teamwork and dedication.

@JoshMcCown12



A 17-year NFL veteran, Josh McCown signed with the Eagles on August 17, 2019. After originally announcing his retirement following the 2018 season, McCown joined the Eagles late in training camp following injuries to quarterbacks Nate Sudfeld and Cody Kessler. Originally a third-round pick of the Arizona Cardinals in 2002, McCown has played in 104 games (76 starts) and thrown for 17,731 yards and 98 TDs in his career.

CAREER HIGHLIGHTS

- In 2017, was voted by his Jets teammates as the 2017 Curtis Martin Team MVP, becoming the first Jets QB to win the award since **Chad Pennington** in 2002. Started 13 games, completing 267-of-397 passes for 2,926 yards and 18 TDs. Also registered a career-high 5 rushing TDs
- Named AFC Offensive Player of the Week for the second time in his career after throwing for 331 yards and scoring 3 TDs (1 pass, 2 rush) in a Jets win vs. KC (12/3/17)
- Set a Cleveland Browns franchise single-game record with 457 passing yards and earned **AFC Offensive**Player of the Week following an OT victory at Bal. (10/11/15). Finished the contest with 2 TD passes and a 111.3 QB rating. Also became the only Cleveland quarterback to throw for 300-plus passing yards in three consecutive games
- Recorded a career-best 109.0 QB rating with the Chicago Bears in 2013. Threw for 1,829 yards with 13 TDs and 1 INT. Led the NFL in interception percentage (0.4) and finished 2nd in TD-INT ratio (13.0)

SEASON HIGHLIGHTS

2019 - PHILADELPHIA EAGLES (3/0)

Made Eagles debut when he relieved Carson Wentz for 6 plays in the second quarter at Atl. (9/15/19). Completed 3-of-5 attempts for 24 yards and moved the offense into the red zone on a scoring drive. Joined Ryan Fitzpatrick as the only players in NFL history to throw a pass for 8 different teams (according to ESPN Stats & Info)

QB JOSH MCCOWN 18



							CAR	EER :	STATI	STIC	S								
		PASSING												R	OFF SNAPS				
Year	Team	GP/S	Att	Cmp	Pct	Yds	Y/A	TD	Int	Lg	Sk/Yds	Rate	Att	Yds	Avg	Lg	TD	No	Pct
2002	Arizona	2/0	18	7	38.9	66	3.7	0	2	26	5/50	10.2	1	20	20.0	20	0		
2003	Arizona	10/3	166	95	57.2	1018	6.1	5	6	60	25/174	70.3	28	158	5.6	16	1		
2004	Arizona	14/13	408	233	57.1	2511	6.2	11	10	48	31/263	74.1	36	112	3.1	12	2		
2005	Arizona	9/6	270	163	60.4	1836	6.8	9	11	49	18/101	74.9	29	139	4.8	12	0		
2006	Detriot	2/0	0	0		0		0	0		0/0		0	0			0		
2007	Oakland	9/9	190	111	58.4	1151	6.1	10	11	46t	14/92	69.4	29	143	4.9	24	0		
2008	Carolina	2/0	0	0		0		0	0		0/0		4	-3	-0.8	0	0		
2009	Carolina	1/0	6	1	16.7	2	0.3	0	0	2	1/6	39.6	0	0			0		
2011	Chicago	3/2	55	35	63.6	414	7.5	2	4	49	7/43	68.3	12	68	5.7	28	0		
2012	Chicago	0/0	0	0		0		0	0		0/0		0	0			0	0	0%
2013	Chicago	8/5	224	149	66.5	1829	8.2	13	1	80t	11/37	109	13	69	5.3	20	1	422	40%
2014	Tampa Bay	11/11	327	184	56.3	2206	6.7	11	14	56t	36/235	70.5	25	127	5.1	16t	3	630	63%
2015	Cleveland	8/8	292	186	63.7	2109	7.2	12	4	56	23/137	93.3	20	98	4.9	13	1	509	46%
2016	Cleveland	5/3	165	90	54.5	1100	6.7	6	6	54	18/126	72.3	7	21	3.0	7	0	262	25%
2017	N.Y. Jets	13/13	397	267	67.3	2926	7.4	18	9	69t	39/264	94.5	37	124	3.4	22	5	819	79%
2018	N.Y. Jets	4/3	110	60	54.5	539	4.9	1	4	41	7/35	55.8	5	32	6.4	12	0	191	19%
2019	Philadelphia	3/0	5	3	60.0	24	4.8	0	0	13	0/0	72.1	2	-2	-1.0	-1	0	15	4%
Totals	;	104/76	2633	1584	60.2	17731	6.7	98	82	80t	235/1563	79.7	248	1106	4.5	28	13		
								PLA	YOFF	S									
2008	Carolina	0/0	0	0		0		0	0		0/0		0	0			0	0	0%
Totals	•	0/0	0	0		0		0	0		0/0		0	0			0		

	CAREER	HIGHS							
Pass Attempts	51	10/11/15 at Bal.							
Completions	36	2x, last: 10/11/15 at Bal.							
Passing Yards	457	10/11/15 at Bal.							
Yards/Attempt	12.5	11/16/14 at Was.							
Passing Long	80t	12/1/13 at Min.							
Passing TDs	4	12/9/13 vs. Dal.							
Completion %	81.3	10/25/15 at StL							
Passer Rating	141.9	12/9/13 vs. Dal.							
Rush Attempts	9	12/19/04 vs. StL							
Rushing Yards	48	12/14/03 vs. Car.							
Rushing Long	28	1/1/12 at Min.							
Rushing TDs	2	3x, last: 12/19/04 vs. StL							



SEASON HIGHLIGHTS (Continued)

2017 - NEW YORK JETS (13/13)

- Was voted by his Jets teammates as the 2017 Curtis Martin Team MVP, becoming the first Jets QB to win the award since **Chad Pennington** in 2002. Completed 267-of-397 passes for 2,926 yards and 18 TDs. Also registered a careerhigh 5 rushing TDs
- Finished the season with a QB rating of 94.5, marking the fourth-highest single-season total in franchise history. Also registered a 67.3 completion percentage, which was the third-highest completion percentage in team history
- Named AFC Offensive Player of the Week for the second time in his career after throwing for 331 yards and scoring 3 TDs (1 pass, 2 rush) in a Jets win vs. KC (12/3/17)

2015 - CLEVELAND BROWNS (8/8)

- Despite playing in just half of the team's games, threw for 2,109 yards and 12 TDs
- Set a Cleveland Browns franchise single-game record with 457 passing yards and earned AFC Offensive Player of the Week following an OT victory at Bal. (10/11/15). Finished the contest with 2 TD passes and a 111.3 QB rating. Also became the only Cleveland quarterback to throw for 300plus passing yards in three consecutive games

QB JOSH MCCOWN 18



						2019 G	AME-E	BY-GA	ME S	TATIS	TICS	(PHILAD	ELPHI <i>A</i>)						
					PASSING											RUSHING				
Date	Орр		GP/S	Att	Cmp	Pct	Yds	Y/A	TD	Int	Lg	Sk/Yds	Rat	Att	Yds	Avg	Lg	TD	No	Pct
Sep 8	Was	W	0/0				,				D	ID NOT PLA	ΔY				,		,	
Sep 15	at Atl	L	1/0	5	3	60.0	24	4.8	0	0	13	0/0	72.1	0	0			0	6	7%
Sep 22	Det	L	0/0		DID NOT PLAY															
Sep 26	at GB	W	0/0		DID NOT PLAY															
Oct 6	NYJ	W	1/0	0	0		0		0	0		0/0		2	-2	-1.0	-1	0	5	7%
Oct 13	at Min	L	1/0	0	0		0		0	0		0/0		0	0			0	4	6%
Oct 20	at Dal																			
Oct 27	at Buf																			
Nov 3	Chi																			
Nov 17	NE																			
Nov 24	Sea																			
Dec 1	at Mia																			
Dec 9	NYG																			
Dec 15	at Was																			
Dec 22	Dal																			
Dec 29	at NYG																			
Totals 3/0			3/0	5	3	60.0	24	4.8	0	0	13	0/0	72.1	2	-2	-1.0	-1	0	15	4%

					2	018 G/	ME-B	Y-GAN	IE ST	ATIST	ICS (NEW YO	RK JET	S)							
					PASSING											RUSHING					
Date	Орр		GP/S	Att	Cmp	Pct	Yds	Y/A	TD	Int	Lg	Sk/Yds	Rat	Att	Yds	Avg	Lg	TD	No	Pct	
Sep 10	at Det	W	0/0		DID NOT PLAY																
Sep 16	Mia	L	0/0		DID NOT PLAY																
Sep 20	at Cle	L	0/0		DID NOT PLAY																
Sep 30	at Jax	L	0/0		DID NOT PLAY																
Oct 7	Den	W	0/0		DID NOT PLAY																
Oct 14	Ind	W	0/0		DID NOT PLAY																
Oct 21	Min	L	0/0		DID NOT PLAY																
Oct 28	at Chi	L	0/0								D	ID NOT PLA	Υ								
Nov 4	at Mia	L	0/0								D	ID NOT PLA	·Υ								
Nov 11	Buf	L	1/1	34	17	50.0	135	4.0	0	2	22	3/19	35.8	1	4	4.0	4	0	56	100%	
Nov 25	NE	L	1/1	45	26	57.8	276	6.1	1	1	41	2/12	73.9	3	25	8.3	12	0	64	100%	
Dec 2	at Ten	L	1/1	30	17	56.7	128	4.3	0	1	20	2/4	53.2	1	3	3.0	3	0	68	100%	
Dec 9	at Buf	W	1/0	1	0	0.0	0	0.0	0	0		0/0	39.6	0	0			0	3	6%	
Dec 15	Hou	L	0/0								D	ID NOT PLA	Υ				,		,		
Dec 23	GB	L	0/0								D	ID NOT PLA	·Υ								
Dec 30	at NE	L	0/0								D	ID NOT PLA	Υ								
Totals			4/3	110	60	54.5	539	4.9	1	4	41	7/35	55.8	5	32	6.4	12	0	191	19%	

S RODNEY MCLEOD 23



5-10 | 195 📾 8th Year

DOB: June 23, 1990 (Age 29)

Hyattsville, Maryland

DeMatha Catholic High School



Virginia UDFA ('12) by St. Louis

Acquired: FA-LAR-16

One of the hardest-hitting safeties in the NFL, Rodney McLeod joined the Eagles as a free agent in 2016 and has produced a career-high 3 INTs in each of his last two full seasons (2016-17). Originally signed by the Rams as an undrafted rookie in 2012, McLeod is one of just four NFL safeties with 12+ INTs and 9+ FFs since 2013.

MOST TACKLES

EAGLES PLAYERS IN 2017

Malcolm Jenkins	119
Jalen Mills	86
Nigel Bradham	85
Rodney McLeod	78
Mychal Kendricks	72

MOST INTERCEPTIONS

EAGLES PLAYERS IN 2017

Patrick Robinson	4
Rodney McLeod	3
Ronald Darby	3
Jalen Mills	3
Several players tied	2

THREE-STEP DROP

Hobbies: Puzzles and video games

Bucket list: Ride in a helicopter, skydive and travel to Paris

If he could be any superhero: Batman

Favorite movies: Any Given Sunday, The Dark Knight, Friday

Favorite musicians: Drake, Fabolous, Future

Best player he has faced: Packers QB Aaron Rodgers

Player he models his game after: Ravens S Earl Thomas

Favorite athletes growing up: Kobe Bryant, Deion Sanders

Favorite athletes now: Steph Curry, LeBron James

Three favorite throwback jerseys: Walter Payton, Jerry Rice, Deion Sanders

McLeod is one of only four NFL safeties with 12+ INTs and 9+ FFs since 2013.

NOTES TO KNOW

Joins Mike Adams (18 INTs, 9 FFs),
Malcolm Jenkins (13 INTs, 11 FFs)
and D.J. Swearinger (14 INTs, 9
FFs) as the only NFL safeties to
produce 12+ INTs and 9+ FFs since
2013 (according to *Pro Football Reference*)

SEASON HIGHLIGHTS

2019 - PHILADELPHIA EAGLES (6/6)

Recorded his first INT of the season (12th of his career) when he picked off Jets QB Luke Falk in the second quarter of the win vs. NYJ (10/6/19)

2018 - PHILADELPHIA EAGLES (3/3, 0/0)

 Led the team with 10 tackles in the season-opening win vs. Atl. (9/6/18) and tied a career high with 3 PDs

S RODNEY MCLEOD 23



							CARE	ER STA	TISTI	CS								
					TACKLES					PASS D	EFENSE			ı	FUMBLE	S	DEF S	SNAPS
Year	Team	GP/S	Total	Solo	Asst	TFL	Sacks	Int	Yds	Lg	TD	PD	QPH	FF	FR	Yds	No	Pct
2012	St. Louis	16/0	0	0	0	0	0.0	0	0		0	0	0	0	0	0	4	1%
2013	St. Louis	16/16	87	68	19	2	0.0	2	2	2	0	6	0	2	2	7	1060	99%
2014	St. Louis	16/16	96	64	32	3	0.0	2	1	1	0	5	0	2	2	9	1025	99%
2015	St. Louis	16/16	106	73	33	2	0.0	1	4	4	0	5	0	3	1	20	1153	99%
2016	Philadelphia	16/16	117	78	39	3	1.0	3	5	5	0	10	1	1	0	0	1014	99%
2017	Philadelphia	14/14	78	52	26	2	0.0	3	54	50	0	11	2	1	1	0	846	82%
2018	Philadelphia	3/3	16	9	7	0	0.0	0	0		0	5	0	0	0	0	162	16%
2019	Philadelphia	6/6	39	26	13	1	0.0	1	23	23	0	4	2	0	0	0	404	99%
Totals		103/87	539	370	169	13	1.0	12	89	50	0	45	5	9	6	36		
								PLAYO	FFS									
2017	Philadelphia	3/3	18	16	2	1	1.0	0	0		0	3	1	0	0	0	206	100%
2018	Philadelphia	0/0					PL	ACED 0	N INJUF	ED RES	ERVE (K	NEE) ON	9/29/18					
Totals	;	3/3	18	16	2	1	1.0	0	0		0	3	1	0	0	0		
						Į.	ADDITIO	NAI S	TATIS	TICS								

Fumble Recovery TD: 20 yards on 10/25/15 vs. Cleveland Special Teams Tackles: 29 - 2017 (4), 2016 (5), 2014 (1), 2013 (3), 2012 (16)

	CAREER	HIGHS
Tackles	17	10/16/16 at Was.
Sacks	1.0	2x, last: 1/13/18 vs. Atl. (Div.)
INTs	1	11x, last: 11/19/17 at Dal.
PDs	3	2x, last: 9/6/18 vs. Atl.
FFs	1	9x, last: 10/8/17 vs. Ari.
FRs	1	6x, last: 12/10/17 at LAR



SEASON HIGHLIGHTS (Continued)

2017 - PHILADELPHIA EAGLES (14/14, 3/3)

- Sacked Falcons QB Matt Ryan for a 10-yard loss in the third quarter of the 15-10 win vs. Atl. (1/13/18) in the Divisional Round. Became the first Eagles safety to record a sack in a playoff game since **Brian Dawkins** on 1/4/09 at Minnesota
- Combined for a season-high 13 tackles (8 solo) and recovered a fumble forced by Chris Long, which he returned 9 yards to set up a 33-yard Jake Elliott FG in 43-35 win at LAR (12/10/17)
- Picked off Cowboys QB Dak Prescott in the first quarter of the 37-9 win at Dal. (11/19/17). Became the first Eagle to post an INT in 3+ straight games since Malcolm Jenkins from 9/15/14-9/28/14 (also 3)

HOMETOWN FOOTBALL CAMP

McLeod hosts an annual football camp at his high school alma mater, DeMatha Catholic, in Hyattsville, MD. The free camp focuses on improving football fundamentals for kids between the ages of 9-14. The camp features motivational speakers who guide campers through a variety of topics, including perseverance, dedication to academics and healthy living.

BIRDSEED

McLeod is the son of Kimberly Holloman and Rodney McLeod. He has five siblings and an English bulldog named Caesar.

McLeod owns a bachelor's degree in sociology.

HIGH SCHOOL STANDOUT

McLeod played defensive back, wide receiver and kick returner in high school at DeMatha Catholic, where he earned all-state and all-conference honors as a senior defensive back in 2007 after intercepting 3 passes. McLeod also hauled in 24 receptions for 52 yards (21.7 avg.) and 8 TDs while returning 3 kickoffs for scores.

As a junior in 2006, McLeod helped lead DeMatha to its fourth-straight conference title, recording 2 INTs and earning all-conference recognition. On offense, McLeod snagged 20 passes for 400 yards (20.0 avg.) and 7 TDs.

McLeod was a member of DeMatha's 400-meter relay team.





S RODNEY MCLEOD 23

	3	
-		

	2019 GAME-BY-GAME STATISTICS (PHI)														
Date	Орр	,	GP/S	Tot	Solo	Sk	Int	PD	FF	FR	Snaps	Pct			
Sep 8	Was	W	1/1	4	3	0.0	0	0	0	0	64	100%			
Sep 15	at Atl	L	1/1	6	2	0.0	0	2	0	0	66	100%			
Sep 22	Det	L	1/1	4	2	0.0	0	0	0	0	64	100%			
Sep 26	at GB	W	1/1	10	7	0.0	0	1	0	0	81	100%			
Oct 6	NYJ	W	1/1	7	5	0.0	1	1	0	0	58	98%			
Oct 13	at Min	L	1/1	6	3	0.0	0	0	0	0	71	100%			
Oct 20	at Dal														
Oct 27	at Buf														
Nov 3	Chi														
Nov 17	NE														
Nov 24	Sea														
Dec 1	at Mia														
Dec 9	NYG														
Dec 15	at Was														
Dec 22	Dal														
Dec 29	at NYG														
Totals			6/6	39	26	0.0	1	4	0	0	404	99%			



	2	018	GAMI	E-BY	-GAN	IE ST	ATIS	STIC	S (P	HI)			
Date	Opp)	GP/S	Tot	Solo	Sk	Int	PD	FF	FR	Snaps	Pct	
Sep 6	Atl	W	1/1	10	6	0.0	0	3	0	0	70	100%	
Sep 16	at TB	L	1/1	5	3	0.0	0	1	0	0	58	100%	
Sep 23	Ind	W	1/1	1	0	0.0	0	1	0	0	34	58%	
Sep 30	at Ten	L	0/0			INJU	RED	RESE	RVE (KNEI	E)		
Oct 7	Min	L	0/0			INJU	RED	RESE	RVE (KNEI	E)		
Oct 11	at NYG	W	0/0		INJURED RESERVE (KNEE)								
Oct 21	Car	L	0/0		INJURED RESERVE (KNEE)								
Oct 28	at Jax	W	0/0			INJU	RED	RESE	RVE (KNEI	E)		
Nov 11	Dal	L	0/0			INJU	RED	RESE	RVE (KNEI	E)		
Nov 18	at NO	L	0/0			INJU	RED	RESE	RVE (KNEI	E)		
Nov 25	NYG	W	0/0			INJU	RED	RESE	RVE (KNEI	E)		
Dec 3	Was	W	0/0			INJU	RED	RESE	RVE (KNEI	E)		
Dec 9	at Dal	L	0/0			INJU	RED	RESE	RVE (KNEI	E)		
Dec 16	at LAR	W	0/0			INJU	RED	RESE	RVE (KNEI	E)		
Dec 23	Hou	W	0/0			INJU	RED	RESE	RVE (KNEI	E)		
Dec 30	at Was	W	0/0			INJU	RED	RESE	RVE (KNEI	E)		
Totals			3/3	16	9	0.0	0	5	0	0	162	16%	
					PLAY	OFFS	;						
Jan 6	at Chi	W	0/0			INJU	RED	RESE	RVE (KNEI	E)		
Jan 13	at NO	L	0/0			INJU	RED	RESE	RVE (KNEI	E)		
Totals			0/0	0	0	0.0	0	0	0	0	0	0%	

SEASON HIGHLIGHTS (Continued)

- Intercepted Broncos QB **Brock Osweiler** in the third quarter and returned it a career-long 50 yards to set up an Eagles TD drive in the 51-23 win vs. Den. (11/51/7)
- Recorded his first INT of the season when he picked off 49ers QB C.J. Beathard in the second quarter of the 33-10 win vs. SF (10/29/17)
- Totaled a career-high 3 PDs along with 6 tackles (4 solo) in the 28-23 win at Car. (10/12/17)
- Forced a goal-line fumble (**J.J. Nelson**) on the Cardinals' final possession in the 34-7 win vs. Ari. (10/8/17)

2016 - PHILADELPHIA EAGLES (16/16)

- Led the team with a career-high 117 tackles. Also added career highs with 3 INTs and 10 PDs
- Made a game-changing INT in the first quarter when he picked off Vikings QB Sam Bradford in the end zone in the win vs. Min. (10/23/16). Also recorded a strip-sack of Bradford, which was the first QB takedown of his career
- Set a new single-game career high when he collected 17 tackles (12 solo) at Was. (10/16/16)
- Intercepted Browns QB Robert Griffin III in his Eagles debut vs. Cle. (9/11/16)

2015 - ST. LOUIS RAMS (16/16)

 Posted his first-career 100+ tackle campaign (106). Also recorded a career-high 3 FFs and a fumble recovery TD, while adding 5 PDs and 1 INT

DE SHAREEF MILLER 51



6-4 254 ® Rookie

DOB: March 14, 1997 (Age 22)

Philadelphia, Pennsylvania

George Washington 🏠 High School



Penn State D4-19 (138th overall) by Philadelphia

MOST TACKLES FOR LOSS

PENN STATE PLAYERS (2017-18)

26.5	Shareef Miller
22.0	Yetur Gross-Matos
14.5	Kevin Givens
13.0	Shaka Toney
12.5	Robert Windsor

THREE-STEP DROP

First job: Summer job at a windows company

Surprisingly good at: Playing the drums

Biggest pet peeve: Bad teeth, bad feet

Moment left starstruck: Meeting Jay-Z

If he could play another sport, what position/team: Shooting guard, New York Knicks

Favorite athlete growing up: Kobe Bryant

Favorite music/artists:

Rap, Meek Mill, Jay-Z, Nas

Favorite meal: Mom's spaghetti

A 4th round selection (138th overall) by the Eagles in the 2019 NFL Draft, Shareef Miller was regarded as one of the top defensive ends in the Big Ten during his three seasons at Penn State. A member of the 2018 Bednarik Award preseason watch list, Miller compiled 100 tackles (58 solo), 31.5 TFL and 14.5 sacks in 40 career games.

MOST SACKS

PENN STATE PLAYERS (2017-18)

Shareef Miller	13.0
Yetur Gross-Matos	9.5
Kevin Givens	8.5
Shaka Toney	8.5
Robert Windsor	8.5

COLLEGE HIGHLIGHTS

- In 40 career games, registered 100 tackles (58 solo), 31.5 TFL, 14.5 sacks, 1 FF and 2 FRs
- A team co-MVP as a junior in 2018, earned third-team All-Big Ten honors after recording single-season career highs in tackles (41), TFL (15 2nd on team) and sacks (7.5 2nd on team) in 13 starts. Was named to the Bednarik Award preseason watch list
- Was voted as a third-team All-Big Ten honoree by the media and Phil Steele as a sophomore in 2017, where he tallied 37 tackles (20 solo), 11 TFL, 5 sacks, 1 FF and 1 FR in 13 games (12 starts)
- Appeared in all 14 games as a redshirt freshman in 2016, recording 5.5 TFL and 2 sacks

TRANSACTIONS

2019

Drafted by PHI in 4th round (138th overall) Signed 4-year contract

Miller finished 2nd on Penn State's defense in TFL (15) and sacks (7.5) as a junior in 2018.

DE SHAREEF MILLER 51



							CARE	ER STA	TISTIC	CS								
	TACKLES PASS DEFENSE FUMBLES DEF SNAP														NAPS			
Year	Team	GP/S	Total	Solo	Asst	TFL	Sacks	Int	Yds	Lg	TD	PD	QPH	FF	FR	Yds	No	Pct
2019	Philadelphia	0/0	0	0	0	0	0.0	0	0		0	0	0	0	0	0	0	0%
Totals 0/0 0 0 0 0 0.				0.0	0	0		0	0	0	0	0	0					

	CAREER	HIGHS
Tackles		
Sacks		
INTs		
PDs		
FFs		
FRs		



	2	019	GAMI	E-BY	-GAN	AE ST	ATIS	STIC	S (F	HI)		
Date	Орј)	GP/S	Tot	Solo	Sk	Int	PD	FF	FR	Snaps	Pct
Sep 8	Was	W	0/0			,	11	NACT	IVE			
Sep 15	at Atl	L	0/0				11	NACT	IVE			
Sep 22	Det	L	0/0				11	NACT	IVE			
Sep 26	at GB	W	0/0				11	NACT	IVE			
Oct 6	NYJ	W	0/0				11	NACT	IVE			
Oct 13	at Min	L	0/0				11	NACT	IVE			
Oct 20	at Dal											
Oct 27	at Buf											
Nov 3	Chi											
Nov 17	NE											
Nov 24	Sea											
Dec 1	at Mia											
Dec 9	NYG											
Dec 15	at Was											
Dec 22	Dal											
Dec 29	at NYG											
Totals			0/0	0	0	0.0	0	0	0	0		

BIRDSEED

A native of Philadelphia, Miller earned Philadelphia Inquirer first-team All-Southeastern Pennsylvania honors during his final prep season at George Washington High School in 2014.

Prior to transferring to George Washington. Miller played at Frankford High School where he was named All-Southeastern Pennsylvania first-team.

Miller is the son of Tekeya Cook and has five siblings: Najier, Destiny, Sharde, Tayda and Jaydua. At Penn State, he majored in rehabilitation and human services.







CB JALEN MILLS 31



6-0 | 191 @ 4th Year

DOB: April 6, 1994 (Age 25)

DeSoto, Texas



DeSoto High School

LSU

Louisiana State D7a-16 (233rd overall) by Philadelphia

THREE-STEP DROP

First job: Sold a local newspaper doorto-door when he was 14

Bucket list: Go on a safari, scuba dive with sharks, travel to Australia, Dubai and Paris

Desired talent: Be a genius. "I would want to be the next Albert Einstein."

Player he models his game after: Texans S Tyrann Mathieu

First jersey: Allen Iverson, Philadelphia 76ers (black jersey)

Favorite athletes growing up: Allen Iverson, Tracy McGrady, Roy Jones Jr.

Favorite athletes to watch now: LeBron James, Derrick Rose, Usain Bolt. Serena Williams

Favorite movies: Belly, Finding Nemo, Paid in Full, Scarface

Favorite music: Future, Kodak Black, Lil Uzi Vert, Young Thug

Favorite meal: Shrimp and rice

Originally selected by the Eagles in the 7th round (233rd overall) of the 2016 NFL Draft, Jalen Mills earned a starting role on Philadelphia's defense in 2017, when he tied for the team lead with 22 PDs, ranked 2nd with 86 total tackles and tied for 2nd with 3 INTs (including 1 TD). Mills was a four-year starter at LSU, where he earned All-America honors in 2015.

MOST PASSES DEFENSED

EAGLES PLAYERS IN 2018

Ronald Darby	18
Jalen Mills	14
Malcolm Jenkins	11
Corey Graham	9
Avonte Maddox	7

SEASON HIGHLIGHTS

2018 - PHILADELPHIA EAGLES (8/8, 0/0)

- Totaled 50 tackles (40 solo), 2 TFLs and 14 PDs in his third season with the Eagles. Missed the second half of the season due to injury (foot)
- Registered 9 tackles (8 solo) and recorded 3 PDs at NYG (10/11/18)
- Recorded a career-high 4 PDs vs.
 Ind. (9/23/18) and added 5 solo tackles

2017 - PHILADELPHIA EAGLES (15/15, 3/3)

- As Philadelphia held a 15-10 lead with just over a minute remaining in the Divisional Playoff vs. Atl. (1/13/18), blanketed Falcons WR Julio Jones on fourth-and-goal and forced an incompletion in the corner of the end zone to seal the win. Led the defense with a career-high-tying 3 PDs
- Tied for the team lead with 22 PDs, ranked 2nd with 86 total tackles and tied for 2nd with 3 INTs
- Named NFC Defensive Player of the Week after posting a 37-yard INT-TD (49ers QB C.J. Beathard) in the win vs. SF (10/29/17). Marked his first career TD. Became the first Eagle to win the award since 2007

CB JALEN MILLS 31



	CAREER STATISTICS																	
					TACKLES	;				PASS D	EFENSE			F	UMBLE	S	DEF S	SNAPS
Year	Team	GP/S	Total	Solo	Asst	TFL	Sacks	Int	Yds	Lg	TD	PD	QPH	FF	FR	Yds	No	Pct
2016	Philadelphia	16/2	67	55	12	0	0.0	0	0		0	10	0	0	0	0	661	65%
2017	Philadelphia	15/15	86	68	18	1	0.0	3	53	37t	1	22	0	0	0	0	932	90%
2018	Philadelphia	8/8	50	40	10	2	0.0	0	0		0	14	0	0	0	0	457	44%
Totals	i	39/25	203	163	40	3	0.0	3	53	37t	1	46	0	0	0	0		
								PLAYO	FFS									
2017	Philadelphia	3/3	15	11	4	0	0.0	0	0		0	6	0	0	0	0	206	100%
2018	Philadelphia	0/0					PL	ACED 0	N INJUF	RED RES	ERVE (F	00T) 0N	12/8/18					
Totals	i	3/3	15	11	4	0	0.0	0	0		0	6	0	0	0	0		
	ADDITIONAL STATISTICS																	
INT-T	Ds: 37-yard INT-1	TD vs. San	Francisco	(10/29/1	17) (49ers	QB C.J.	Beathard)										

CAREER HIGHS										
Tackles	12	9/24/17 vs. NYG								
Sacks										
INTs	1	3x, last: 10//29/17 vs. SF								
PDs	4	9/23/18 vs. Ind.								
FFs										
FRs										



SEASON HIGHLIGHTS (Continued)

- Tallied his 2nd INT of the season at Car. (10/12/17) when he picked off Panthers QB Cam Newton deep in Eagles territory late in the fourth quarter
- Earned a starting job in his second season and recorded his first career INT in the season opener at Was. (9/10/17). With the Eagles clinging to a 2-point lead and the Redskins threatening to score in the fourth quarter, picked off a Kirk Cousins pass on the goal line

2016 - PHILADELPHIA EAGLES (16/2)


- Finished his rookie campaign tied for 4th on the Eagles defense with 10 PDs and ranked 5th with 67 total tackles
- Made the first start of his career at Was. (10/16/16) and recorded 7 tackles (5 solo) and 1 PD
- Had 2 tackles and 1 PD in his NFL debut vs. Cle. (9/11/16)

COLLEGE HIGHLIGHTS

- Played in 7 games as a senior in 2015 after breaking his ankle in the preseason. Was a first-team All-America selection by CBS Sports after finishing the season with 30 tackles, 1.0 sack and 3 PDs
- As a junior in 2014, started 12 games at safety and one at nickelback and tallied 62 tackles, 1 INT and 5 PDs

FÚTBOL FAN

A big soccer fan to this day, Mills played left midfield and left forward in high school. He attended the COPA America Centenario games at Lincoln Financial Field in the 2016 offseason and says if he could play any other sport he would be a forward for the U.S. national team. His favorite soccer players are Cristiano Ronaldo and Lionel Messi.



BIRDSEED

Mills is the son of Kisa Mills and has an older brother, Jaquan, and a dog, a Morkie named Baby. Mills spent one season at DeSoto (TX) High School and helped lead his team to a 10-2 record as a senior, after transferring from Lancaster High School. He moved to WR and QB before switching to the secondary as a junior in high school.



@greengoblin

CB JALEN MILLS 31



	2	018	GAMI	E-BY	-GAN	IE ST	ATIS	STIC	S (F	HI)		
Date	Орј)	GP/S	Tot	Solo	Sk	Int	PD	FF	FR	Snaps	Pct
Sep 6	Atl	W	1/1	6	6	0.0	0	2	0	0	67	96%
Sep 16	at TB	L	1/1	7	6	0.0	0	0	0	0	58	100%
Sep 23	Ind	W	1/1	5	5	0.0	0	4	0	0	55	93%
Sep 30	at Ten	L	1/1	6	3	0.0	0	1	0	0	71	100%
Oct 7	Min	L	1/1	9	5	0.0	0	3	0	0	62	100%
Oct 11	at NYG	W	1/1	9	8	0.0	0	3	0	0	63	97%
Oct 21	Car	L	1/1	7	7	0.0	0	1	0	0	58	98%
Oct 28	at Jax	W	1/1	1	0	0.0	0	0	0	0	23	36%
Nov 11	Dal	L	0/0				INAC	TIVE	(F00	Τ)		
Nov 18	at NO	L	0/0				INAC	TIVE	(F00	T)		
Nov 25	NYG	W	0/0				INAC	TIVE	(F00	T)		
Dec 3	Was	W	0/0				INAC	TIVE	(F00	Τ)		
Dec 9	at Dal	L	0/0			INJU	IRED	RESE	RVE	(F00	T)	
Dec 16	at LAR	W	0/0			INJU	IRED	RESE	RVE	(F00	T)	
Dec 23	Hou	W	0/0			INJU	RED	RESE	RVE	(F00	T)	
Dec 30	at Was	W	0/0			INJU	IRED	RESE	RVE	(F00	T)	
Totals			8/8	50	40	0.0	0	14	0	0	457	44%
				ا	PLAY	OFFS						
Jan 6	at Chi	W	0/0			INJU	RED	RESE	RVE	(F00	T)	
Jan 13	at NO	L	0/0	INJURED RESERVE (FOOT)								
Totals			0/0	0	0	0.0	0	0	0	0	0	0%



COLLEGE HIGHLIGHTS (Continued)

- Picked up 67 tackles, 3.0 sacks and 3 INTs (tied for the team lead) over 13 starts as a sophomore in 2013
- Earned 2012 Freshman First-Team All-America honors after starting all 13 games at cornerback and finishing 4th on the team with 57 total tackles, while adding 2 INTs and 5 PDs

TRANSACTIONS

2016 Drafted by PHI in 7th round (233rd overal	ll)
---	-----

Signed 4-year contract

12/8/18 Placed on Injured Reserve (foot)7/25/19 Placed on Active/PUP List (foot)8/31/19 Placed on Reserve/PUP List (foot)

	2017 GAME-BY-GAME STATISTICS (PHI)											
Date	Opp	,	GP/S	Tot	Solo	Sk	Int	PD	FF	FR	Snaps	Pct
Sep 10	at Was	W	1/1	9	9	0.0	1	2	0	0	63	100%
Sep 17	at KC	L	1/1	2	2	0.0	0	0	0	0	53	100%
Sep 24	NYG	W	1/1	12	11	0.0	0	2	0	0	69	100%
Oct 1	at LAC	W	1/1	5	3	0.0	0	1	0	0	57	100%
Oct 8	Ari	W	1/1	6	5	0.0	0	3	0	0	58	97%
Oct 12	at Car	W	1/1	5	3	0.0	1	1	0	0	81	99%
Oct 23	Was	W	1/1	6	6	0.0	0	0	0	0	64	100%
Oct 29	SF	W	1/1	8	5	0.0	1	2	0	0	61	92%
Nov 5	Den	W	1/1	4	3	0.0	0	2	0	0	64	100%
Nov 19	at Dal	W	1/1	8	7	0.0	0	3	0	0	63	100%
Nov 26	Chi	W	1/1	2	2	0.0	0	1	0	0	44	80%
Dec 3	at Sea	L	1/1	7	5	0.0	0	1	0	0	60	97%
Dec 10	at LAR	W	1/1	0	0	0.0	0	0	0	0	48	100%
Dec 17	at NYG	W	1/1	4	3	0.0	0	2	0	0	85	97%
Dec 25	Oak	W	1/1	8	4	0.0	0	2	0	0	62	90%
Dec 31	Dal	L	0/0			ı	NACT	IVE (ANKL	.E)		
Totals			15/15	86	68	0.0	3	22	0	0	932	90%
					PLAY	OFFS						
Jan 13	Atl	W	1/1	1	1	0.0	0	3	0	0	63	100%
Jan 21	Min	W	1/1	5	4	0.0	0	1	0	0	67	100%
Feb 4	at NE	W	1/1	9	6	0.0	0	2	0	0	76	100%
Totals			3/3	15	11	0.0	0	6	0	0	206	100%

	2016 GAME-BY-GAME STATISTICS (PHI)												
Date	Орј)	GP/S	Tot	Solo	Sk	Int	PD	FF	FR	Snaps	Pct	
Sep 11	Cle	W	1/0	2	2	0.0	0	1	0	0	12	23%	
Sep 19	at Chi	W	1/0	6	6	0.0	0	1	0	0	43	83%	
Sep 25	Pit	W	1/0	8	7	0.0	0	0	0	0	53	88%	
Oct 9	at Det	L	1/0	4	4	0.0	0	1	0	0	24	39%	
Oct 16	at Was	L	1/1	7	5	0.0	0	1	0	0	73	99%	
Oct 23	Min	W	1/0	4	4	0.0	0	1	0	0	27	36%	
Oct 30	at Dal	L	1/0	4	3	0.0	0	1	0	0	47	60%	
Nov 6	at NYG	L	1/0	2	1	0.0	0	0	0	0	36	56%	
Nov 13	Atl	W	1/1	7	6	0.0	0	1	0	0	50	100%	
Nov 20	at Sea	L	1/0	1	0	0.0	0	0	0	0	40	60%	
Nov 28	GB	L	1/0	5	5	0.0	0	2	0	0	49	69%	
Dec 4	at Cin	L	1/0	4	2	0.0	0	0	0	0	23	36%	
Dec 11	Was	L	1/0	1	1	0.0	0	0	0	0	40	83%	
Dec 18	at Bal	L	1/0	3	3	0.0	0	0	0	0	34	59%	
Dec 22	NYG	W	1/0	9	6	0.0	0	0	0	0	66	74%	
Jan 1	Dal	W	1/0	0	0	0.0	0	0	0	0	44	79%	
Totals			16/2	67	55	0.0	0	9	0	0	661	65%	

T JASON PETERS 71





DOB: Jan. 22, 1982 (Age 37)

Queen City, 🏠 Texas

> **Queen City High School**



Arkansas UDFA ('04) by Buffalo Acquired: T-Buf-09

THREE-STEP DROP

Hobbies: Dominoes, fishing, camping in Texas and DJing

Favorite teams/athletes growing up: Buffalo Bills, Texas Rangers, Bruce Smith

First jersey: Shaquille O'Neal, Magic

First job: Working the grill at a Wendy's in Atlanta, TX. "After practice, I would ride three miles on my bike to get to work."

If he could play another sport: Pitcher, New York Yankees

Best player he ever faced:
Dwight Freeney. "He'll change the
whole game around if you can't
block him."

Talent he'd like to have: To be an engineer for Microsoft and invent something as impactful as the Internet In 2000, Jason Peters was a redshirt defensive lineman laboring on Arkansas' scout team. In 2004, he was an undrafted rookie tight end working to earn playing time in Buffalo. Now, he is a nine-time Pro Bowl and six-time All-Pro offensive tackle who is building his resume for

a spot in the Pro Football Hall of Fame. Widely regarded as the best offensive tackle in the NFL, the 16-year veteran has anchored the Eagles offensive line since he was acquired in a trade with Buffalo in 2009.

AP	AP	AP	AP	AP
2007	2008	2010	2011	2013
AP	PROBOWL	PROBOWL	PRO BOWL	PRO BOWL
2014	2008	2009	2010	2011
PRO BOWL 2012	PRO BOWL 2014	PRO BOWL 2015	PRO BOWL 2016	PRO BOWL

PRO BOWL BERTHS

EAGLES ALL-TIME HISTORY



CHUCK BEDNARIK

Z

JASON Peters



BRIAN DAWKINS



REGGIE WHITE



DONOVAN McNabb



PETE PIHOS 6

EAGLES ALL-TIME TACKLES



JASON PETERS



TRA THOMAS



BOB BROWN



FRANK KILROY

T JASON PETERS 71





AN UNCONVENTIONAL PATH

Peters originally signed with the Buffalo Bills in 2004 as a tight end with a signing bonus of \$5,000. He went undrafted despite an impressive workout at the combine, which included a 4.8 time in the 40-yard dash.

He began the 2004 season on the Bills practice squad, but was elevated to the 53-man roster in November and saw action at both tight end and offensive tackle. In a Dec. 19 contest at Cincinnati, Peters started his first career NFL game when the team opened up in a two-TE set. During the contest, he blocked a punt and recovered it in the end zone for a TD (pictured above).

In 2005, Peters made the transition from tight end to tackle and credits former Bills coach **Mike Mularkey** for the career-changing move. "Offensive line was one of our weak points and I remember wanting to get on the field any way I could. Coach Mularkey told me about it and Mouse (offensive line coach **Jim McNally**) and I got to work."

Peters officially made the switch to tackle in the middle of the season and started the final nine games of the year at RT. He went on to open the 2006 season as the starting RT and switched to LT for the final nine games of the season. That year, he was named to Peter King's SI.com All-Pro team. After proving to be the Bills' most dominant offensive lineman in 2006, Peters opened 15 contests at LT in 2007 and garnered Pro Bowl honors for the first time in his career.

In 2009, the Eagles acquired Peters in a trade with Buffalo in exchange for a first-round draft pick in 2009, a fourth-round pick in 2009 and a sixth-round pick in 2010. Since then, Peters has made the Pro Bowl seven times, marking the second-most Pro Bowl berths in franchise history.

EARLY ATHLETICISM

As a 9-year old, Peters was taken out of a baseball game after the umpire and opposing coach were convinced he was too old to play in the league. "I struck out 9 batters in the first three innings. My mother had to go home and get my birth certificate before I was allowed back in the game. After I did, I hit a home run."

Peters attended Queen City (TX) High School and earned All-District and All-Area honors as a defensive end. He also lettered in basketball, averaging 18.4 points per game to garner All-District and All-Area honors.



CUSTOM WHEELS

Peters owns a business in Shreveport, LA, named Greedy Boy Customs. "We do custom car work or on really anything with wheels," said Peters. "We've actually done work on a few golf carts." ... Thanks to his grandfather, Dallas Wiggins, buying and restoring cars has been a passion in Jason's life. "He used to take all these old cars and fix them up. When I was little, I was always hanging around watching him and my uncle, and I got hooked."



BRAND JORDAN

Peters started a collection of Jordans in 2006 and now has a collection of over 2,500 that he displays in one closet in his home. His personal favorites are the "black and red 13's."

BIRDSEED

Full name is Jason Raynard Peters. His mother is Teledeo (pronounced Toledo) Simington and his stepfather is Ivory Simington. He has two sisters, Ivy and Chrissy.

Jason is quick to name his mother as the hero in his life, "My mom means everything to me. I definitely wouldn't be where I am today without her. She worked multiple jobs so she could provide for us. In the last year or so she lost over 100 pounds before undergoing two knee replacement surgeries. Now she's doing so much better. She continues to be such a big inspiration to me."

He is single and resides in South Jersey and in Atlanta, TX. He has a son, Jayshaun, who plays football, baseball, and basketball. Majored in vocational education at Arkansas.

T JASON PETERS 71

5	

		CARE	ER STA	TISTICS	5			
				STARTS		OFF SNAPS		
Year	Team	GP/S	LT	RT	TE	No	Pct	
2004	Buffalo	5/1	0	0	1	N/A	N/A	
2005	Buffalo	16/10	0	9	1	N/A	N/A	
2006	Buffalo	16/16	9	7	0	N/A	N/A	
2007	Buffalo	15/15	15	0	0	N/A	N/A	
2008	Buffalo	13/13	13	0	0	N/A	N/A	
2009	Philadelphia	15/15	15	0	0	N/A	N/A	
2010	Philadelphia	13/13	13	0	0	N/A	N/A	
2011	Philadelphia	14/14	14	0	0	N/A	N/A	
2012	Philadelphia	0/0	PLA	ACED ON I	R (ACHILI	_ES) (8/27	/12)	
2013	Philadelphia	16/16	16	0	0	1018	92%	
2014	Philadelphia	16/16	16	0	0	1146	97%	
2015	Philadelphia	14/14	14	0	0	760	66%	
2016	Philadelphia	16/16	16	0	0	1100	97%	
2017	Philadelphia	7/7	7	0	0	422	37%	
2018	Philadelphia	16/16	16	0	0	868	79%	
2019	Philadelphia	6/6	6	0	0	356	84%	
Totals		198/188	170	16	2			
			PLAYO	FS				
2009	Philadelphia	1/1	1	0	0	N/A	N/A	
2010	Philadelphia	1/1	1	0	0	N/A	N/A	
2013	Philadelphia	1/1	1	0	0	58	100%	
2018	Philadelphia	2/2	2	0	0	105	88%	
Totals		5/5	5	0	0			



CAREER HIGHLIGHTS

- With his 9th Pro Bowl selection and 7th as an Eagle in 2016, Peters has garnered the second-most Pro Bowl nods in team history behind Chuck Bednarik (eight)
- Earned Associated Press All-Pro honors following the 2007, '08, '10, '11, '13 and '14 campaigns. Was named to the first team in 2011 and 2013
- Joined **Frank "Bucko" Kilroy** (1953-55) as the only two offensive linemen in franchise history to earn a **Pro Bowl** berth in three consecutive years
- Since Peters' first Pro Bowl selection in 2007, only Joe Thomas (10) has been selected to as many Pro Bowls as an offensive lineman
- Has two career touchdowns: Blocked a punt and recovered it in the end zone (12/19/04 at Cin.) and caught J.P. Losman's first career TD pass (9/11/05 vs. Hou.)
- In 2014, was named a second-team AP All-Pro and garnered All-NFC honors from the Pro Football Writers of America
- Was part of an Eagles offensive line in 2013 that blocked for the NFL's leading rusher, **LeSean McCoy**, who finished with a franchise-best 1,607 rushing yards. Also helped the Eagles set a team record with 6,676 total yards and record the second-most points in franchise history (442)

COLLEGE HIGHLIGHTS

- Left Arkansas after his junior season. Played in 36 games and caught 28 passes for 300 yards and 4 TDs as a tight end
- In 2003, earned All-SEC second team honors after starting every game at TE and ranking third on the team with 21 receptions for 218 yards and four TDs
- Played in 13 games (12 starts) as a tight end in 2002
- In 2001, played in 10 games (three starts). He began the season as a reserve defensive end and tackle, moving to tight end for the Auburn contest
- Redshirted in 2000, spending the season as a scout team defensive lineman

Signed by BUF as undrafted free agent

TRANSACTIONS

2004

9/1/04	Waived by BUF
9/7/04	Signed by BUF to practice squad
11/13/04	Signed by BUF from practice squad to active roster
7/14/06	Signed by BUF to 5-year contract extension
4/17/09	Traded from BUF to PHI for a 1st-round draft pick
	in 2009, a 4th-round pick in 2009 and a 6th-round
	pick in 2010 Signed by PHI to 6-year contract
8/27/12	Placed on Reserve/Non-Football Injury List
	(Achilles)
2/26/14	Signed by PHI to a 5-year contract
6/14/17	Signed by PHI to 1-year contract extension
10/25/17	Placed on Injured Reserve (knee)
3/11/19	Signed by PHI to 1-year contract extension

G/T MATT PRYOR 69



6-7 | 332 and Year DOB: Dec. 16, 1994 (Age 24)

Lakewood, California

Lakewood High School



TCU

D6-18 (206th overall) by Philadelphia

THREE-STEP DROP

First job: Was a bouncer at Varsity Bar near TCU's campus

Surprisingly good skill:
Proficient at graphic design and
using technology

First jersey: Magic Johnson, L.A. Lakers

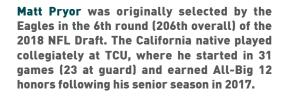
Three favorite throwback jerseys:
Michael Jordan, Chicago Bulls;
Allen Iverson, Philadelphia 76ers;
Kobe Bryant, Los Angeles Lakers

Best player he has faced:
San Francisco 49ers and former
Oregon DE DeForest Buckner

Favorite TV shows:

Breaking Bad, Sons of Anarchy
and Blacklist

Prized possession: His family



Pryor started every game during his junior and senior seasons at TCU. In 2017, he was named second-team All-Big 12 after blocking for an offense that ranked 17th in the nation in total TDs (62).

COLLEGE HIGHLIGHTS

- Started in 31 games (23 at guard) during his time with the Horned Frogs, including an Alamo Bowl victory over Stanford to end his collegiate career
- Started every game his junior and senior seasons, winning 17 games during that span
- Named second-team All-Big 12 at the guard position as a senior, when he helped TCU rank 17th in the nation in total TDs (62)
- Blocked for QB Kenny Hill, who threw for 3,152 yards and rushed for 325 yards in 2017. Helped Hill achieve the 2ndbest completion percentage in the Big 12

TRANSACTIONS

2018

Drafted by PHI in 6th round (206th overall) Signed 4-year contract

CAREER STATISTICS										
			OFF S	NAPS						
Year	Team	GP/S	No	Pct						
2018	Philadelphia	0/0	0	0%						
2019	Philadelphia	3/0	0	0%						
Totals		3/0								
	PL	.AYOFFS								
2018	Philadelphia	0/0	0	0%						
Totals		0/0								

DT HASSAN RIDGEWAY 98



6-3 305 # 4th Year

DOB: Nov. 2, 1994 (Age 24)

Mansfield, Texas



Mansfield High School



Texas
D4-16 (116th overall)
by Indianapolis
Acquired: T-Ind-19

Ridgeway posted a careerhigh 3.0 sacks in 13 games with the Colts in 2017.

THREE-STEP DROP

First job: Security guard

Surprisingly good at: Cooking

Bucket list: Learn how to swim

Biggest pet peeve: Getting woken up

If he could play another sport: Basketball, power forward

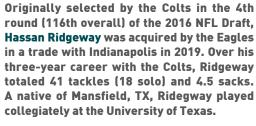
Moment left starstruck:

"Going through the combine and realizing the position you are in."

Favorite music/artist: Hip-hop, R&B, J Cole

Favorite athlete: Shaquille O'Neal

Favorite meal: Jambalaya



CAREER HIGHLIGHTS

2019 - PHILADELPHIA EAGLES (5/3)

Registered his first sack as an Eagle when he brought down Jets QB Luke Falk for a 8-yard loss in the fourth quarter of the team's 10.0-sack performance (tied for 2nd-most in franchise history) in the win vs. NYJ (10/6/19)

2018 - INDIANAPOLIS COLTS (5/0, 2/0)

- Competed in 7 games, including
 2 playoff games, recording 9
 tackles (6 solo)
- In the AFC Wild Card Round at Houston (1/5), he registered 2 tackles and half a sack.

2017 - INDIANAPOLIS COLTS (13/1)

 Played in 13 games (1 start) and totaled 14 tackles (5 solo), 3.0 sacks, 3 TFLs and 4 QB hits in his second year with the Colts

2016 - INDIANAPOLIS COLTS (16/5)

Competed in all 16 games (5 starts) during his rookie year.
 Posted 23 tackles (9 solo), 1.5 sacks, 2 TFLs, 5 QB hits, 1 PD and 1 blocked extra point

COLLEGE HIGHLIGHTS

 A two-year starter who played in 36 games (18 starts) and totaled 92 tackles (58 solo), 9.5 sacks, 2 FRs (1 returned for a TD) and 1 PD



DT HASSAN RIDGEWAY 98



							CAREE	R ST	TIST	CS								
TACKLES								PASS DEFENSE							UMBLE	DEF SNAPS		
Year	Team	GP/S	Total	Solo	Asst	TFL	Sacks	Int	Yds	Lg	TD	PD	QPH	FF	FR	Yds	No	Pct
2016	Indianapolis	16/5	21	8	13	2	1.5	0	0		0	1	5	0	0	0	442	41%
2017	Indianapolis	13/1	14	5	9	3	3.0	0	0		0	0	4	0	0	0	177	16%
2018	Indianapolis	5/0	6	5	1	1	0.0	0	0		0	0	0	0	0	0	65	6%
2019	Philadelphia	6/4	9	6	3	4	1.0	0	0		0	0	3	0	0	0	229	57%
Totals	5	40/10	50	24	26	10	5.5	0	0		0	1	12	0	0	0		

	CAREER	HIGHS
Tackles	5	12/11/16 vs. Hou.
Sacks	1.0	4x, last: 12/31/17 vs. Hou.
INTs		
PDs	1	10/2/16 at Jax.
FFs		
FRs		

COLLEGE HIGHLIGHTS (Continued)

- Earned All-Big 12 honorable mention and was named First Team All-Big 12 by ESPN.com as a senior in 2015. Appeared in 11 games (8 starts) and totaled 36 tackles (24 solo), 6.5 TFLs, 3.5 sacks and 2 FRs
- In 2014, played in 13 games (10 starts) and totaled 43 tackles (27 solo) and finished second on the team in sacks (6.0) and 4th in tackles for loss (11)
- Saw action in 12 games as a reserve in 2013, notching 13 tackles (7 solo) and 1 PD

TRANSACTIONS

2016 Drafted by IND in 4th round (116th overall) 4/26/19 Traded by IND to PHI



	2	019	GAMI	E-BY	-GAN	IE ST	ATI	STIC	S (F	HI)		
Date	Opp)	GP/S	Tot	Solo	Sk	Int	PD	FF	FR	Snaps	Pct
Sep 8	Was	W	1/0	1	1	0.0	0	0	0	0	23	36%
Sep 15	at Atl	L	1/0	1	0	0.0	0	0	0	0	31	47%
Sep 22	Det	L	1/1	1	1	0.0	0	0	0	0	38	59%
Sep 26	at GB	W	1/1	1	1	0.0	0	0	0	0	48	59%
Oct 6	NYJ	W	1/1	2	1	1.0	0	0	0	0	41	69%
Oct 13	at Min	L	1/1	3	2	0.0	0	0	0	0	48	68%
Oct 20	at Dal											
Oct 27	at Buf											
Nov 3	Chi											
Nov 17	NE											
Nov 24	Sea											
Dec 1	at Mia											
Dec 9	NYG											
Dec 15	at Was											
Dec 22	Dal											
Dec 29	at NYG											
Totals			6/4	9	6	1.0	0	0	0	0	229	57%

BIRDSEED

Ridegway prepped at Mansfield High School in Texas, where he lettered in football and basketball and earned All-America and all-state honors. Despite not playing football until his sophmore year, he was a two-time all area and all-district honoree on the defensive line.

He tallied 57 tackles, 7.5 sacks, one forced fumble and one fumble recovery in his senior season and helped lead Mansfield to an 11-2 record and advance to the third round of the state playoffs.

Majored in applied learning and development with a minor in social work at Texas.





@big_ridge1

LB DUKE RILEY 50



DOB: May 16, 1994 (Age 25)

John Curtis Christian High School

River Ridge,



Louisiana State **D3-17 (75th overall) by Acquired: T-ATL-19**

Originally a third-round draft choice of the Atlanta Falcons in 2017, Duke Riley was acquired by the Eagles in a trade with Atlanta during Week 5 of 2019. During his time with Atlanta, Riley played in 32 games (16 starts) and totaled 81 tackles on defense and 9 tackles on special teams. As a senior at LSU in 2016, Riley was voted as the Tigers' Most Valuable Player and served as a defensive captain.

SEASON HIGHLIGHTS

2018 - ATLANTA FALCONS (16/10)

- Recorded a career-high 57 tackles (36 solo), 2 TFL and 2 PDs. Also added 3 tackles on special teams
- Notched a single-game career-high 13 tackles (9 solo) vs. NO (9/23/18)

2017 - ATLANTA FALCONS (12/6, 2/0)

- Registered 24 tackles (12 solo) as a rookie and added 6 tackles on special teams
- Made his NFL debut and first career start in the season-opening win at Chi. (9/10/17)

COLLEGE HIGHLIGHTS

- Played in 50 games during his fouryear career at LSu and finished with 144 tackles, 10 TFL, 1.5 sacks, 1 INT and 2 FRs
- As a senior in 2016, was voted LSU's Most Valuable Player and finished his final season with 93 tackles, 9 TFLs and 1.5 sacks. His 93 tackles led the **Tigers**
- Was a standout on special teams as a junior in 2015 and notched 24 tackles

BIRDSEED

Riley helped led John Curtis Christian (LA) High School to the Class 2A State Championship game as a junior and a senior. In 2012, after registering 124 tackles, he was honored as the Most Outstanding Defensive Player in Class 2A by the Louisiana Sports Writers Association.

Riley is the son Kesha Riley and Duke Bergham.



@1Goal1Dream



@d_riley40

RB MILES SANDERS 26



5-11 | 211 @ Rookie

DOB: May 1, 1997 (Age 22)

Pittsburgh, Pennsylvania



Woodland Hills High School



Penn State D2a-19 (53rd overall) by Philadelphia One of the most productive running backs in Penn State history, Miles Sanders was selected by the Eagles in the 2nd round (53rd overall) of the 2019 NFL Draft. Sanders earned All-Big Ten honors as a junior in 2018, when he ranked 2nd in the conference with a career-high 1,274 rushing yards (marked the 5th-most rushing yards by a Nittany Lion since 2000).

ALL PURPOSE YARDS

NFL ROOKIES IN 2019

Miles Sanders (Phi.)	640
Josh Jacobs (Oak.)	507
Mecole Hardman (KC)	467
Terry McLaurin (Was.)	408
D.K. Metcalf (Sea.)	340

YARDS PER TOUCH

NFL RUNNING BACKS IN 2019

Dalvin Cook (Min.)	6.1
Matt Breida (SF)	6.0
Miles Sanders (Phi.)	6.0

(min. 70 touches)

BIRDSEED

Sanders attended Woodland Hills (PA) HS, where he was tabbed as PIAA Class AAA All-State first team in 2014 and 2015. He helped lead the school to 39 victories during his career, finishing with 4,573 yards on 508 carries and 59 touchdowns, landing him fifth in WPIAL Class AAAA history.

Sanders also ran track for Woodland Hills, competing in the 100, 200 and 4x100.

Miles is the son of Marlene Sanders and has one older brother, Brian, and a younger brother, Kobe. His hobbies include playing video games, training and watching Netflix.



@BoobieMilesXXIV



@boobiemilesxxiv

As a junior in 2018, Sanders ranked 2nd in the Big Ten Conference with a career-high 1,274 rushing yards, which are the 5th-most by a Penn State RB since 2000.

NOTES TO KNOW

- Through Week 6, ranks 3rd among NFL running backs with 6.0 yards per touch, trailing only **Dalvin Cook** (6.1) and **Matt Breida** (6.0) (min. 70 touches)
- Has registered a 30+ yard play from scrimmage in 4 consecutive games, totaling six 30+ yard plays (5 receiving, 1 rushing) in that span. His five 30+ yard receptions are the most by an NFL rookie RB through 6 games since at least 1991

SEASON HIGHLIGHTS

2019 - PHILADELPHIA EAGLES (6/4)

- Led the Eagles with a career-high 86 receiving yards, including a 32-yard TD reception, at Min. (10/13/19). The TD marked his first score as a pro
- Combined for 88 all-purpose yards, including 49 yards on 4 receptions, in the win vs. NYJ (10/6/19). Registered a 36-yard catch in the first quarter.

RB MILES SANDERS 26



						CAR	EER ST	TISTICS	3						
	RUSHING RECEIVING												OFF SNAPS		
Year	Team	GP/S	Att	Yds	Avg	Lg	TD	Rec	Yds	Avg	Lg	TD	TYS	No	Pct
2019	Philadelphia	6/4	57	199	3.5	30	0	13	219	16.8	45	1	418	167	39%
Totals	Totals 6/4			199	3.5	30	0	13	219	16.8	45	1	418		

CAREER STATISTICS

Fumbles/Lost: <u>2/1</u> - 2019 (2/1) Kickoff Returns: <u>9-222</u> - 2019 (9-222)

					2019	9 GAME	BY-GAN	ME STAT	ISTICS	PHILAD	ELPHIA)					
						RUSHING					RECEIVING	3			SN	APS
Date	Орр		GP/S	Att	Yds	Avg	Lg	TD	Rec	Yds	Avg	Lg	TD	TYS	No	Pct
Sep 8	Was	W	1/0	11	25	2.3	19	0	1	2	2.0	2	0	27	36	49%
Sep 15	at Atl	L	1/1	10	28	2.8	5	0	3	9	3.0	7	0	37	35	43%
Sep 22	Det	L	1/1	13	53	4.1	14	0	2	73	36.5	40	0	126	26	34%
Sep 26	at GB	W	1/1	11	72	6.5	30	0	0	0			0	72	22	36%
Oct 6	NYJ	W	1/1	9	15	1.7	8	0	4	49	12.3	36	0	64	29	43%
Oct 13	at Min	L	1/0	3	6	2.0	3	0	3	86	28.7	45	1	92	19	29%
Oct 20	at Dal															
Oct 27	at Buf															
Nov 3	Chi															
Nov 17	NE															
Nov 24	Sea															
Dec 1	at Mia															
Dec 9	NYG															
Dec 15	at Was															
Dec 22	Dal															
Dec 29	at NYG															
Totals		-	6/4	57	199	3.5	30	0	13	219	16.8	45	1	418	167	39%

	CAREER	HIGHS
Rush Attempts	13	9/22/19 vs. Det.
Rushing Yards	72	9/26/19 at GB
Rushing Long	30	9/26/19 at GB
Rushing TDs		
Receptions	4	10/6/19 vs. NYJ
Receiving Yards	86	10/13/19 at Min.
Receiving Long	45	10/13/19 at Min.
Receiving TDs	1	10/13/19 at Min.
Scrimmage Yards	126	9/22/19 vs. Det.
Offensive TDs	1	10/13/19 at Min.
Kickoff Returns	3	9/22/19 vs. Det.
Kickoff Return Yards	77	9/26/19 at GB
Kickoff Return Long	67	9/26/19 at GB



SEASON HIGHLIGHTS (Continued)

- Rushed for a career-high 72 yards (6.5 avg.) in the win at GB (9/26/19), including a career-long 30-yard run on the first play from scrimmage of the Eagles' game-winning TD drive. Marked the longest rush by an Eagles rookie since Bryce Brown on 12/2/12 at Dallas (39 yards).
- Also posted a career-long 67-yard kickoff return to set up the Eagles' first TD drive at GB (9/26/19). It was the longest kickoff return by an Eagles rookie since **Wendell Smallwood**'s 86-yard return TD on 10/16/16 at Washington and the longest by any Eagle since **Josh Huff**'s 98-yard kickoff return TD on 10/23/16 vs. Minnesota
- Led the team with 126 scrimmage yards (53 rushing, 73 receiving) vs. Det. (9/22/19). Became the first Eagle to lead the team in both rushing yards and receiving yards in the same game since **LeSean McCoy** on 12/30/12 at NYG. Additionally, became the first NFL rookie RB (and only such Eagle since 2000) to record multiple 30+ yard receptions in a single game since **D'Onta Foreman** (Hou.) on 9/24/17 at New England. His 40-yard catch was the longest by an Eagles rookie RB since **LeSean McCoy** on 11/8/09 vs. Dallas (45 yards)
- Made first NFL start at Atl. (9/15/19)

CB ORLANDO SCANDRICK 35





DOB: Feb. 10, 1987 (Age 32)

Los Angeles, California

Los Alamitos High School



Boise State UDFA ('08) by Dallas **Acquired: FA-KC-19**



MOST PASSES DEFENSED

CHIEFS PLAYERS IN 2018

	Steven Nelson	15	
	Orlando Scandrick*	13	
	Kendall Fuller	12	
	Chris Jones	5	
1	Ron Parker	5	

* Career-high 13 PDs

SEASON HIGHLIGHTS

2019 - PHILADELPHIA EAGLES (2/0)

- Contributed a career-high 2.0 sacks (both strip-sacks), 2 FFs and 1 fumble recovery TD in the Eagles' 10.0-sack performance (tied for 2nd-most in franchise history) in the win vs. NYJ (10/6/19)
- In the win against the Jets, became just the fifth NFL defensive back since 1993 to record 2.0+ sacks and 2.0+ FFs in a game, joining Brandon Meriweather (10/27/14 at Dallas with Washington), Drew Coleman (12/19/10 at Pittsburgh with N.Y. Jets), Kerry Rhodes (9/24/06 at Buffalo with N.Y. Jets) and **John Lynch** (12/31/05 at San Diego with Denver)

2018 - KANSAS CITY CHIEFS (15/7, 1/0)

Ranked 2nd on the Chiefs defense with a career-high 13 PDs, trailing only Steven Nelson (15) in that category. Also added 44 tackles (38 solo), 1 INT and 1 FF

2017 - DALLAS COWBOYS (11/11)

- Served as a team captain and recorded 38 tackles (32 solo) and 3 PDs in 11 games
- Recorded a season-high 8 tackles (7 solo) and returned a blocked FG 86 yards to set up a Dallas TD run at Was. (10/29/17)

BIRDSEED

Scandrick attended Los Alamitos (CA) High School, where he contributed as a wide receiver, defensive back and kick returner. He was named to the long Beach Dream Team first team and was a first-team All-Sunset League selection. As a high school senior, Scandrick caught 52 passes for 832 yards and 12 TDs along with 54 tackles and 3 INTs. He also returned 22 kickoffs for 1,024 yards and 1 TD.

Scandrick is the son of LaTonya Lee. He earned his degree from Boise State in communications. Scandrick and DeSean Jackson have been great friends since childhood.



@OScandrick



@orlandoscandrick

CB ORLANDO SCANDRICK 35



							CARE	ER STA	TISTI	CS								
					TACKLES	;				PASS D	EFENSE				FUMBLE	S	DEF S	NAPS
Year	Team	GP/S	Total	Solo	Asst	TFL	Sacks	Int	Yds	Lg	TD	PD	QPH	FF	FR	Yds	No	Pct
2008	Dallas	16/2	27	26	1	1	1.0	0	0		0	4	2	0	0	0	N/A	N/A
2009	Dallas	16/4	46	43	3	1	1.0	1	0	0	0	9	5	2	1	15	N/A	N/A
2010	Dallas	16/3	45	40	5	7	2.5	1	40	40t	1	9	9	0	0	0	N/A	N/A
2011	Dallas	13/7	49	42	7	4	2.0	1	0	0	0	5	13	0	0	0	N/A	N/A
2012	Dallas	11/3	21	16	5	2	0.0	0	0		0	4	1	0	0	0	326	32%
2013	Dallas	16/15	64	59	5	4	2.0	2	0	0	0	12	7	1	0	0	1,089	95%
2014	Dallas	14/14	55	50	5	2	1.0	2	2	2	0	9	4	2	0	0	862	84%
2015	Dallas	0/0					PI	ACED C	N INJUI	RED RES	ERVE (K	(NEE) OI	N 9/1/15					
2016	Dallas	12/10	46	39	7	2	2.0	1	0	0	0	8	5	3	0	0	642	61%
2017	Dallas	11/11	38	32	6	4	0.0	0	0		0	3	4	0	0	0	614	59%
2018	Kansas City	15/7	44	38	6	0	0.0	1	0	0	0	13	0	1	0	0	788	67%
2019	Philadelphia	2/0	5	3	2	2	2.0	0	0		0	0	1	2	1	44	48	12%
Totals		142/76	440	388	52	29	13.5	9	42	40t	1	76	51	11	2	59		
								PLAYO	FFS									
2009	Dallas	2/1	4	4	0	0	0.0	0	0		0	0	0	0	0	0	N/A	N/A
2014	Dallas	2/2	8	6	2	0	0.0	0	0		0	0	0	0	0	0		
2016	Dallas	1/1	3	3	0	1	1.0	0	0		0	0	2	0	0	0		
2018	Kansas City	1/0	0	0	0	0	0.0	0	0		0	0	0	0	0	0		
Totals		6/4	15	13	2	1	1.0	0	0		0	0	2	0	0	0		

	CAREER	HIGHS
Tackles	9	2x, last: 12/2/18 at Oak.
Sacks	2.0	10/6/19 vs. NYJ
INTs	1	9x, last: 10/7/18 vs. Jax.
PDs	4	2x, last: 10/7/18 vs. Jax.
FFs	2	2x, last: 10/619 vs. NYJ
FRs	1	2x, last: 10/6/19 vs. NYJ

SEASON HIGHLIGHTS (Continued)

2016 - DALLAS COWBOYS (12/10, 1/1)

- Finished the season with 46 tackles (39 solo), 2.0 sacks, 1
 INT, 8 PDs and a career-high 3 FFs in 12 games (10 starts)
- Sacked Packers QB Aaron Rodgers in the NFC Divisional Round vs. GB (1/17/17)

2014 - DALLAS COWBOYS (14/14, 2/2)

Posted a career-high 55 tackles (50 solo), 1.0 sack, 2 INTs,
 9 PDs and 2 FFs. Marked his second straight year with multiple INTs

2013 - DALLAS COWBOYS (16/15)

Started a career-high 15 of 16 games and recorded a career-high 64 tackles (59 solo), 2.0 sacks, 2 INTs and 12 PDs

2011 - DALLAS COWBOYS (13/7)

Notched 49 tackles (42 solo), 2.0 sacks, 1 INT and 5 PDs in 13 games (7 starts)



CB ORLANDO SCANDRICK 35



	2	019	GAMI	E-BY	-GAN	IE ST	ATIS	STIC	S (F	HI)			
Date	Opp	,	GP/S	Tot	Solo	Sk	Int	PD	FF	FR	Snaps	Pct	
				NOT	ON NF	L ROS	TER						
				NOT	ON NF	L ROS	TER						
NOT ON NFL ROSTER													
NOT ON NFL ROSTER													
Oct 6 NYJ W 1/0 5 3 2.0 0 0 2 1 35 59%													
Oct 13	at Min	L	1/0	0	0	0.0	0	0	0	0	13	18%	
Oct 20	at Dal												
Oct 27	at Buf												
Nov 3	Chi												
Nov 17	NE												
Nov 24	Sea												
Dec 1	at Mia												
Dec 9	NYG												
Dec 15	at Was												
Dec 22	Dal												
Dec 29	at NYG												
Totals			2/0	5	3	2.0	0	0	2	1	48	12%	

	2	018	GAM	E-BY	-GAN	AE SI	ATI	STIC	: \$ (I	(C)		
Date	Opp)	GP/S	Tot	Solo	Sk	Int	PD	FF	FR	Snaps	Pct
Sep 9	at LAC	W	1/0	1	1	0.0	0	1	0	0	68	83%
Sep 16	at Pit	W	1/1	0	0	0.0	0	0	0	0	73	89%
Sep 23	SF	W	1/0	2	2	0.0	0	1	0	0	42	62%
Oct 1	at Den	W	1/0	5	5	0.0	0	1	0	0	41	68%
Oct 7	Jax	W	1/0	3	3	0.0	1	4	0	0	68	82%
Oct 14	at NE	L	1/1	4	3	0.0	0	0	0	0	48	62%
Oct 21	Cin	W	1/1	6	5	0.0	0	1	0	0	44	77%
Oct 28	Den	W	1/0	1	1	0.0	0	1	0	0	45	62%
Nov 4	at Cle	W	1/1	2	2	0.0	0	0	0	0	48	64%
Nov 11	Ari	W	1/0	3	2	0.0	0	1	0	0	55	75%
Nov 19	at LAR	L	1/1	2	2	0.0	0	1	0	0	80	100%
Dec 2	at Oak	W	1/1	9	8	0.0	0	1	0	0	63	83%
Dec 9	Bal	W	1/1	3	2	0.0	0	1	0	0	46	65%
Dec 13	LAC	L	1/0	3	2	0.0	0	0	1	0	64	87%
Dec 23	at Sea	L	0/0				DID	NOT	PLAY	,		
Dec 30	0ak	W	1/0	0	0	0.0	0	0	0	0	3	5%
Totals			15/7	44	38	0.0	1	13	1	0	788	67%
				ا	PLAY	OFFS						
Jan 12	Ind	W	1/0	0	0	0.0	0	0	0	0		
Jan 20	NE	L	0/0				DID	NOT	PLAY	,		
Totals			1/0	0	0	0.0	0	0	0	0		

SEASON HIGHLIGHTS (Continued)

2010 - DALLAS COWBOYS (16/3)

- Totaled 45 tackles (40 solo), a career-high 2.5 sacks, 1 INT (including 1 TD) and 9 PDs in 16 games (3 starts)
- Intercepted Colts QB Peyton Manning and returned the pick 40 yards for a TD at Ind. (12/5/10)

2009 - DALLAS COWBOYS (16/4, 2/1)

 Logged 46 tackles (43 solo), 1.0 sack, 1 INT, 9 PDs, 2 FFs and 1 FR in 16 games (4 starts)

COLLEGE HIGHLIGHTS

Played collegiately at Boise State, starting 38 of the 39 games in which he played and recording 152 tackles, 3.5 sacks and 5 FFs. Left with a school-record 7 blocked kicks, including the single-season record of 4 in 2007

COLLEGE HIGHLIGHTS (Continued)

■ Started all 13 games as a junior, tallying 50 tackles, 7 PDs, 2 FFs and 2 INTs. As a sophomore, finished the season 4th on the team in tackles (52) and added 2.0 sacks, 6 PDs, 2 FFs and 1 INT. Named a second-team Freshman All-American by Scout.com and honorable mention Freshman All-American by *The Sporting News* after starting 12 of the school's 13 games as a true freshman

TRANSACTIONS

2008	Signed by DAL as undrafted rookie
8/24/11	Re-signed by DAL
12/8/12	Placed on Injured Reserve (broken hand)
12/13/13	Signed by DAL to contract extension
8/30/14	Suspended by NFL
9/17/14	Suspension lifted by NFL
5/22/15	Signed by DAL to contract extension
9/1/15	Placed on Injured Reserve (knee)
9/1/16	Signed by DAL
12/29/17	Placed on Injured Reserve (back)
3/17/18	Released by DAL
3/19/18	Signed by WAS
8/14/18	Released by WAS
8/19/18	Signed by KC
7/28/19	Signed by PHI
8/30/19	Released by PHI
9/27/19	Signed by PHI

RB BOSTON SCOTT 35



5-6 203 ft 1st Year

DOB: April 27, 1995 (Age 24)

Zachary, Louisiana

Zachary High School



Louisiana Tech

D6b-18 (201st overall) by New Orleans Acquired: PS-N0-18 Selected by New Orleans in the 6th round (201st overall) of the 2018 NFL Draft, Boston Scott was originally signed by the Eagles to the 53-man roster in Week 15 of the 2018 season from the Saints practice squad. The Louisiana native played collegiately at Louisiana Tech, where he ran for 1,840 yards and 14 touchdowns and returned kicks on special teams, registering 633 yards on 29 returns.



BIRDSEED

Scott prepped at Zachary (La.) HS as a three-sport athlete, while earning letters in football (3), soccer (4) and track (1). He totaled more than 1,500 multi-purpose yards and 1,000 yards rushing as a running back. Averaged 6.2 yards per carry for the Broncos and scored 17 touchdowns under head coach Neil Weiner. Won the state championship in Powerlifting while at Zachary and served as a member of the Interact Club, Guitar Club and the band.

After beginning his college career as a walk-on, Scott earned a scholarship.

Scott's full name is Boston Nealand Scott. He is the son of Anthony and Shelley Scott, and has one brother, Tony, and one sister, Alana.

COLLEGE HIGHLIGHTS

- Ran for 1,047 yards and 8 TDs, and recorded 20 receptions for 181 yards and 1 TD as a senior in 2017, earning All-Conference USA Honorable Mention honors
- As a junior in 2016, played in all 14 games for the Bulldogs, including one start against UTSA. Recorded 70 carries for 515 yards and 6 TDs, while adding 11 receptions for 125 yards. Enjoyed a career-day in LA Tech's win over Rice with career highs in rushing attempts (15), yards (137) and touchdowns (3). Scored his first career touchdown in the home opener versus SC State. Had 10 kick returns for 199 yards
- Rushed the ball 34 times for 275 yards while returning nine kicks for a total of 251 yards as a sophomore in 2015.
- Ran the ball once for three yards against Western Kentucky as a sophmore in 2014
- Joined the team as a walk-on in 2013

RB BOSTON SCOTT 35



											CAR	EER S	STATI	STIC	S											
				RUSHING RECEIVING OFF SNAPS PUNT R										UNT RI	IT RETURNS				KICKOFF RETURNS							
Year	Team	GP/S	Att	Yds	Avg	Lg	TD	Rec	Yds	Avg	Lg	TD	TYS	No	Pct	Ret	FC	Yds	Avg	Lg	TD	Ret	Yds	Avg	Lg	TD
2018	Phi	2/0	0	0			0	0	0			0	0	0	0%	0	0	0			0	4	96	24.0	35	0
2019	Phi	1/0	4	30	7.5	15	0	0	0			0	30	4	1%	2	0	16	8.0	13	0	0	0			0
Totals		3/0	4	30	7.5	15	0	0	0			0	30			2	0	16	8.0	13	0	4	96	24.0	35	0
												PLA	YOFF	S												
2018	Phi	2/0	0	0	0.0		0	0	0	0.0		0	0	3	3%	0	0	0	0.0		0	3	54	18.0	21	0
Totals		2/0	0	0	0.0		0	0	0	0.0		0	0	3		0	0	0	0.0		0	3	54	18.0	21	0

	CAREER	HIGHS
Rush Attempts	4	10/13/19 at Min.
Rushing Yards	30	10/13/19 at Min.
Rushing Long	15	10/13/19 at Min.
Rushing TDs		
Receptions		
Receiving Yards		
Receiving Long		
Receiving TDs		
Kickoff Returns	4	12/23/18 vs Hou
Kickoff Return Yards	96	12/23/18 vs Hou
Kickoff Return Long	35	12/23/18 vs Hou

TRANSACTIONS

2018 Drafted by NO in 6th round (201st overall)

9/5/18 Waived by NO **9/6/18** Cut by NO

9/7/18 Signed by NO to practice squad

12/11/18 Signed by PHI to 53-man roster from NO PS **8/31/19** Waived by PHI

9/1/19 Signed by PHI to practice squad10/11/19 Signed by PHI to 53-man roster

							2	019	GAN	IE-BY	/-GAI	ME S	TAT	ISTIC	S (P	HILA	DELI	PHIA)								
					RU	ISHIN	G			REC	CEIVIN	IG			SN	APS		Pl	JNT RE	TURN	S		P	(ICKOF	F RET	URNS	5
Date	Орр		GP/S	Att	Yds	Avg	Lg	TD	Rec	Yds	Avg	Lg	TD	TYS	No	Pct	Ret	FC	Yds	Avg	Lg	TD	Ret	Yds	Avg	Lg	TD
Sep 8	Was	W											EAG	LES PR	ACTIC	E SQI	JAD								•		
Sep 15	at Atl	L											EAG	LES PR	ACTIC	E SQI	JAD										
Sep 22	Det	L											EAG	LES PR	ACTIC	E SQL	JAD										
Sep 26	at GB	W											EAG	LES PR	ACTIC	E SQI	JAD										
Oct 6	NYJ	W					EAGLES PRACTICE SQUAD																				
Oct 13	at Min	L	1/0	4	30	7.5	15	0	0	0			0	30	4	6%	2	0	16	8.0	13	0	0	0			0
Oct 20	at Dal																										
Oct 27	at Buf																										
Nov 3	Chi																										
Nov 17	NE																										
Nov 24	Sea																										
Dec 1	at Mia																										
Dec 9	NYG																										
Dec 15	at Was																										
Dec 22	Dal																										
Dec 29	at NYG																										
Totals			1/0	4	30	7.5	15	0	0	0			0	30	4	1%	2	0	16	8.0	13	0	0	0			0

S ANDREW SENDEJO 42



6-1 | 210 # 9th Year

DOB: Sept. 9, 1987 (Age 32)

San Antonio, Texas



Smithson Valley High School



KICE
UDFA ('10) by Dallas
Acquired: FA-Min-19

BIRDSEED

Sendejo prepped at Smithson Valley (TX) High School, where he was a standout in football, track and soccer. He was named honorable mention All-State as a junior and senior and earned county Defensive Player of the Year as a senior.

Sendejo earned his degree in sports management from Rice University.

THREE-STEP DROP

Interesting talent: Has an extensive background in martial arts, and his father was an instructor

Music ability: Plays guitar and piano

Philanthropy: Donated the Andrew V. Sendejo Nutrition Center to the football program at Rice University Andrew Sendejo (pronounced sin-DAY-ho) was signed by Philadelphia during the 2019 offseason after spending the previous eight seasons with Minnesota. Sendejo, who first began his career with the UFL's Sacramento Mountain Lions in 2010, played in 93 games (58 starts) for the Vikings and registered 421 tackles and 6 INTs. In 2014, Sendejo was named the Vikings' Special Teams Player of the Year after recording a career-hightying 13 special teams tackles.

MOST TACKLES

VIKINGS PLAYERS IN 2017

Eric Kendricks	136
Anthony Barr	98
Andrew Sendejo	97
Linval Joseph	93
Harrison Smith	93

MOST INTERCEPTIONS

VIKINGS PLAYERS IN 2017

Harrison Smith	5	
Andrew Sendejo	2	
Xavier Rhodes	2	
Trae Waynes	2	
Several players tied	1	

CAREER HIGHLIGHTS

- Totaled 8 tackles (6 solo) along with 2 PDs and 1 INT during Minnesota's run to the NFC Championship Game during the 2017 playoffs
- Named the Vikings' Special Teams Player of the Year after leading the team with a career-high-tying 13 special teams tackles in 2014

SEASON HIGHLIGHTS

2019 - PHILADELPHIA EAGLES (6/1)

- Logged his first INT as an Eagle when he picked off former Vikings teammate **Kirk** Cousins at Min. (10/13/19)
- Registered a season-high 11 tackles (9 solo) at GB (9/26/19), marking his highest single-game total since 2016

S ANDREW SENDEJO 42



							CARE	ER ST <i>i</i>	ATISTIC	es								
					TACKLES					PASS D	EFENSE				FUMBLE	S	DEF S	NAPS
Year	Team	GP/S	Total	Solo	Asst	TFL	Sacks	Int	Yds	Lg	TD	PD	QPH	FF	FR	Yds	No	Pct
2010	Dallas	2/0	0	0	0	0	0.0	0	0		0	0	0	0	0	0	N/A	N/A
2011	Minnesota	3/0	0	0	0	0	0.0	0	0		0	0	0	0	0	0	N/A	N/A
2012	Minnesota	13/0	0	0	0	0	0.0	0	0		0	0	0	0	0	0	3	1%
2013	Minnesota	16/10	104	67	37	4	0.0	1	1	1	0	4	1	0	0	0	727	62%
2014	Minnesota	16/3	20	14	6	0	0.0	0	0		0	1	1	1	0	0	141	13%
2015	Minnesota	13/13	100	57	43	0	0.5	1	9	9	0	6	1	0	1	28	775	72%
2016	Minnesota	14/14	72	40	32	1	0.5	2	18	16	0	5	1	0	2	5	855	83%
2017	Minnesota	13/13	97	64	33	1	0.0	2	70	36	0	8	0	0	0	0	777	78%
2018	Minnesota	5/5	28	20	8	0	0.0	0	0		0	3	0	0	0	0	324	31%
2019	Philadelphia	6/1	28	21	7	1	1.0	1	15	15	0	4	2	0	0	0	181	45%
Totals	•	101/59	449	283	166	7	2.0	7	113	36	0	31	6	1	3	33		
								PLAYO	FFS									
2012	Minnesota	1/0	0	0	0	0	0.0	0	0		0	0	0	0	0	0	0	0%
2015	Minnesota	1/1	3	3	0	0	0.0	0	0		0	2	0	0	0	0	58	100%
2017	Minnesota	2/2	8	6	2	0	0.0	1	0	0	0	2	0	0	0	0	75	56%
Totals	;	4/3	11	9	2	0	0.0	1	0	0	0	4	0	0	0	0		

ADDITIONAL STATISTICS

Special Teams Tackles: <u>52</u> - 2017 (3), 2016 (6), 2015 (2), 2014 (13), 2013 (13), 2012 (11), 2011 (3), 2010 (1) Postseason: <u>2</u> - 2012 (2)

Rushing: 1 attempt for 48 yards (fake punt) at Chicago on 11/16/14

	CAREER	HIGHS
Tackles	17	11/7/13 vs. Was.
Sacks	1.0	9/15/19 at Atl.
INTs	1	8x, last: 10/13/19 at Min.
PDs	3	12/8/13 at Bal.
FFs	1	12/7/14 vs. NYJ
FRs	1	3x, last: 9/18/16 vs. GB



SEASON HIGHLIGHTS (Continued)

Recorded the first full sack of his NFL career when he brought down Falcons QB Matt Ryan for a 10-yard loss on third-and-9 in the fourth quarter at Atl. (9/15/19)

2018 - MINNESOTA VIKINGS (5/5)

 Totaled 28 tackles and 3 PDs in the first 5 games of the season. Missed the remainder of the year due to a groin injury

2017 - MINNESOTA VIKINGS (13/13, 2/2)

- Ranked 3rd on the Vikings defense in tackles (97), behind Eric Kendricks (136) and Anthony Barr (98). Also tied for 2nd on the team with a career-high-tying 2 INTs, trailing only Harrison Smith (5)
- In the playoffs, posted 8 tackles (6 solo) along with 1 INT and 2 PDs en route to the NFC Championship Game. Made 4 tackles (2 solo), 1 INT and 2 PDs in the Vikings' win vs. NO (1/14/18) in the Divisional Round

2016 - MINNESOTA VIKINGS (14/14)

 Started a career-best 14 games and played a career-high 855 defensive snaps (83%). Finished 5th on the team with 72 tackles and logged a career-high 2 INTs

2015 - MINNESOTA VIKINGS (13/13, 1/1)

Produced 100+ tackles for the second time in his career.
 His 100 tackles ranked 2nd on the Vikings defense, behind
 Eric Kendricks (105)

S ANDREW SENDEJO 42



	2	019	GAMI	E-BY	-GAN	IE ST	ATIS	STIC	S (F	HI)		
Date	Opp)	GP/S	Tot	Solo	Sk	Int	PD	FF	FR	Snaps	Pct
Sep 8	Was	W	1/0	5	3	0.0	0	0	0	0	36	56%
Sep 15	at Atl	L	1/0	3	2	1.0	0	1	0	0	20	30%
Sep 22	Det	L	1/0	4	3	0.0	0	1	0	0	24	38%
Sep 26	at GB	W	1/1	11	9	0.0	0	1	0	0	65	80%
Oct 6	NYJ	W	1/0	1	1	0.0	0	0	0	0	17	29%
Oct 13	at Min	L	1/0	4	3	0.0	1	1	0	0	19	27%
Oct 20	at Dal											
Oct 27	at Buf											
Nov 3	Chi											
Nov 17	NE											
Nov 24	Sea											
Dec 1	at Mia											
Dec 9	NYG											
Dec 15	at Was											
Dec 22	Dal											
Dec 29	at NYG											
Totals			6/1	28	21	1.0	1	4	0	0	181	45%

	20	18	GAME	-BY-	GAM	E ST	ATIS	TIC	S (N	IIN)		
Date	Opp)	GP/S	Tot	Solo	Sk	Int	PD	FF	FR	Snaps	Pct
Sep 9	SF	W	1/1	3	2	0.0	0	2	0	0	66	100%
Sep 16	at GB	Т	1/1	8	7	0.0	0	0	0	0	77	100%
Sep 23	Buf	L	1/1	5	3	0.0	0	1	0	0	67	100%
Sep 27	at LAR	L	1/1	5	3	0.0	0	0	0	0	55	100%
Oct 7	at Phi	W	1/1	7	5	0.0	0	0	0	0	59	100%
Oct 14	Ari	W	0/0				INAC ⁻	ΓΙVΕ (GROI	N)		
Oct 21	at NYJ	W	0/0				INAC ⁻	ΓΙVΕ (GROI	N)		
Oct 28	N0	L	0/0				INAC ⁻	ΓΙVΕ (GROI	N)		
Nov 4	Det	W	0/0				INAC ⁻	ΓΙVΕ (GROI	N)		
Nov 18	at Chi	L	0/0				INAC ⁻	ΓΙVΕ (GROI	N)		
Nov 25	GB	W	0/0				INAC ⁻	ΓΙVΕ (GROI	N)		
Dec 2	at NE	L	0/0			INJU	RED F	RESE	RVE (GROI	N)	
Dec 10	at Sea	L	0/0			INJU	RED F	RESE	RVE (GROI	N)	
Dec 16	Mia	W	0/0			INJU	RED F	RESE	RVE (GROI	N)	
Dec 23	at Det	W	0/0	INJURED RESERVE (GROIN)								
Dec 30	Chi	L	0/0	INJURED RESERVE (GROIN)								
Totals			5/5	28	20	0.0	0	3	0	0	324	31%

SEASON HIGHLIGHTS (Continued)

2014 - MINNESOTA VIKINGS (16/3)

 Named the Vikings' Special Teams Player of the Year after leading the team with a career-high-tying 13 special teams tackles. Had 3 games with multiple special teams stops

2013 - MINNESOTA VIKINGS (16/10)

- Ranked 3rd on the team with a career-high 104 tackles, trailing only Chad Greenway (167) and E.J. Henderson (154)
- Also recorded a career-high 13 special teams tackles

BEFORE THE NFL

 Opened the 2010 season with the Sacramento Mountain Lions of the United Football League. Registered 48 tackles (31 solo), 7 PDs and 2 INTs in 8 games (all starts) before he was signed to the Cowboys practice squad

COLLEGE HIGHLIGHTS

- Ended his collegiate career tied for the 2nd-most career tackles (318) and 7th-most career INTs (9) in Rice history
- Earned honorable mention All-Conference USA accolades following his junior and senior seasons

TRANSACTIONS

11/24/10	Signed by DAL to practice squad
11/29/10	Promoted by DAL from practice squad to active roster
9/3/11	Waived by DAL
9/4/11	Acquired by NYJ from waivers
9/13/11	Waived by NYJ
9/14/11	Signed by NYJ to practice squad
9/27/11	Released by NYJ from practice squad
11/30/11	Signed by MIN
3/21/13	Signed by MIN (exclusive rights)
3/5/16	Re-signed by MIN to 4-year extension
12/31/16	Placed on Injured Reserve (knee)
10/23/17	Suspended by NFL for 1 game
11/27/18	Placed on Injured Reserve (groin)
3/21/19	Signed by PHI to 1-year contract



OL ISAAC SEUMALO 73



6-4 303 # 4th Year

DOB: Oct. 29, 1993 (Age 25)



Corvallis, Oregon

Corvallis High School



Oregon State D3-16 (79th overall) by Philadelphia

BIRDSEED

Seumalo is the son of Karen and Joe Seumalo and has three brothers (Andrew, Levi and Noah) and one sister (Jessi).

Seumalo prepped at Corvallis (OR) High School, where he was named 5A First-Team All-State as an offensive and defensive lineman in both his junior and senior seasons. He was also an Under Armour and ESPN All-American.

THREE-STEP DROP

Favorite sports moment: Hawaii's 2008 Sugar Bowl season

If he could play another sport: Ping pong

First job: Delivering newspapers in his neighborhood. Woke up at 3 a.m. to start his route

Favorite meal: Hawaiian food

Favorite TV show: It's Always Sunny in Philadelphia



CAREER HIGHLIGHTS

- Made a career-high 9 starts (all at LG) in 2018 and also started both of the team's playoff contests
- Proved to be a key reserve on the offensive line as a rookie in 2016, seeing action in 9 games and starting 4 contests at three different positions (2 at RG, 1 at LG, 1 at RT)
- Made the first start of his career when he opened at RG vs. GB (11/28/16)

Seumalo has made starts at three different spots (LG, RG and RT) during his first three NFL seasons.

COLLEGE HIGHLIGHTS

- Made 37 career starts at Oregon State, opening contests at every position on the offensive line except for left guard
- Sat out the 2014 season recovering from a foot injury, but returned to the field as a redshirt junior in 2015 and went on to start all 12 games for the Beavers (9 at RG, 3 at LT). Prior to the season, was named to the Outland Trophy and Rotary Lombardi Award watch lists and finished the year with All-Pac-12 Honorable Mention and Pac-12 All-Academic First Team honors



OL ISAAC SEUMALO 73

3	

		CARE	ER STA	TISTICS	3		
				STARTS		OFF S	SNAPS
Year	Team	GP/S	LG	RG	RT	No	Pct
2016	Philadelphia	9/4	1	2	1	335	30%
2017	Philadelphia	14/2	2	0	0	284	25%
2018	Philadelphia	13/9	9	0	0	548	50%
2019	Philadelphia	6/6	6	0	0	424	99%
Totals		42/21	18	2	1		
			PLAYO	FS			
2017	Philadelphia	3/0	0	0	0	23	11%
2018	Philadelphia	2/2	2	0	0	119	100%
Totals		5/2	2	0			

COLLEGE HIGHLIGHTS (Continued)

- Started 10 games at center and 2 games at RT as a sophomore in 2013, earning Pac-12 All-Conference Second Team honors. Also named to the Capital One Academic All-District team and the Pac-12 All-Academic First Team
- In 2012, became the first freshman starting center for Oregon State since **Roger Levasa** in 1978. Was just one of two true freshmen in the country to start their team's season opener at center. Earned All-Pac-12 honorable mention and was named Freshman All-America by *Phil Steele* and *CBSSports.com*

TRANSACTIONS

2016 Drafted by PHI in 3rd round (79th overall)

Signed 4-year contract

3/4/19 Agreed to terms with PHI on 3-year contract

extension through 2022

FOOTBALL IS FAMILY

Seumalo's father, Joe, played college football at Hawaii and is currently the defensive line coach at San Jose State. Prior to coaching, Joe played professionally in NFL Europe and the Canadian Football League.

Joe Seumalo and Eagles head coach Doug Pederson were teammates in 1995 with the Rhein Fire.

Seumalo's brother, Andrew, is the defensive line coach at Lafayette (PA) College and played DT for OSU from 2009-2012. Isaac and Andrew teamed up for one season when Isaac was a freshman and Andrew was a senior.

Seumalo's sister, Jessi, played volleyball for the Beavers and is a football recruiting assistant at her alma mater.



DT AKEEM SPENCE 66





DOB: Nov. 29, 1991 (Age 27)

Fort Walton Beach, Florida

Fort Walton Beach High School



Illinois D4-13 (100th overall) by Tampa Bay Acquired: FA-19

THREE-STEP DROP

First job: "I worked in concrete for Spence Concrete Inc., my dad's company."

Surprisingly good at:

"Probably snowboarding.
Every time I get out there,
everybody is always like, 'What
are you doing here?' I tell them,
'I'm about to go kill these slopes,
that's what I'm doing here.'"

If he could play another sport: Extreme snowboarding

Bucket list: Skydiving

Favorite meal: "Curry goat. It's my favorite Jamaican dish."

Favorite music artist: Future

Favorite athlete growing up: Kobe Bryant

Moment left starstruck:

"Probably when I saw
Beyonce, but I just didn't
have the courage. Or when
I saw Jay-Z in our weight
room in Tampa."



MOST TACKLES

MIAMI DEFENSIVE LINEMEN IN 2018

Davon Godchaux	48
Akeem Spence	42
Robert Quinn	38
Cameron Wake	36
Vincent Taylor	27

QUARTERBACK HITS

MIAMI DOLPHINS IN 2018

	Cameron Wake	17	
	Robert Quinn	15	
1	Akeem Spence	9	
	Andre Branch	5	
	Charles Harris	5	

SEASON HIGHLIGHTS

2018 - MIAMI DOLPHINS (16/16)

- Started all 16 games and recorded a careerhigh 42 tackles (23 solo) and 2.0 sacks. Also added 1 special teams FR
- Registered a season-high 7 tackles (6 solo) and recovered a punt that was deflected by Dolphins LB **Kiko Alonso** in the third quarter at Ind. (11/25/18)
- Posted his first career multi-sack game in the win vs. NYJ (11/4/18). Sacked Jets QB Sam Darnold twice in the fourth quarter (2nd-and-16 for a loss of 10 yards with 7:38 remaining and 3rd-and-10 for a loss of 5 yards with 3:07 remaining)

2017 - DETROIT LIONS (16/11)

 Played in all 16 games (11 starts) and totaled 39 tackles (19 solo), a career-high-tying 3.0 sacks and 1 FF

Delphins

DT AKEEM SPENCE 66



							CARE	ER STA	TISTI	CS									
					TACKLES	;				PASS D	EFENSE			F	UMBLE	S	DEF SNAPS		
Year	Team	GP/S	Total	Solo	Asst	TFL	Sacks	Int	Yds	Lg	TD	PD	QPH	FF	FR	Yds	No	Pct	
2013	Tampa Bay	16/14	29	19	10	2	1.0	0	0		0	0	8	0	1	0	694	66%	
2014	Tampa Bay	16/5	37	27	10	4	3.0	0	0		0	0	22	0	2	0	492	44%	
2015	Tampa Bay	8/7	11	8	3	1	1.0	0	0		0	0	20	0	0	0	289	26%	
2016	Tampa Bay	16/4	19	10	9	2	0.5	0	0		0	0	7	0	0	0	362	34%	
2017	Detroit	16/11	39	19	20	4	3.0	0	0		0	0	24	1	0	0	662	61%	
2018	Miami	16/16	42	23	19	6	2.0	0	0		0	0	23	0	1	0	665	61%	
2019	2019 Philadelphia 5/0		7	5	2	0	0.0	0	0		0	0	1	0	0	0	156	39%	
Totals		93/57	184	111	73	19	10.5	0	0		0	0	105	1	4	0			

ADDITIONAL STATISTICS

Special Teams Fumble Recovery: 11/25/18 at Indianapolis (punt deflected by Dolphins LB Kiko Alonso)

CAREER HIGHS Tackles 8 12/24/17 at Cin. Sacks 2.0 11/4/18 vs. NYJ INTs PDs FFs 1 10/8/17 vs. Car.												
Tackles	8	12/24/17 at Cin.										
Sacks	2.0	11/4/18 vs. NYJ										
INTs												
PDs												
FFs	1	10/8/17 vs. Car.										
FRs	1	4x, last: 11/25/18 at Ind.										



BIRDSEED

Spence attended Fort Walton Beach (FL) High School, where he totaled 80 tackles and 5.0 sacks as a senior as well as 67 tackles and 2.0 sacks as a junior. He also threw shot put and discus in track. Spence majored in communications at Illinois.



@AkeemSpence



@aspence_97

SEASON HIGHLIGHTS (Continued)

Strip-sacked Panthers QB Cam Newton on third down in the fourth quarter vs. Car. (10/8/17), forcing a loss of 8 yards and a missed FG on the next snap

2016 - TAMPA BAY BUCCANEERS (16/4)

Played in all 16 games (4 starts) and produced 19 tackles (10 solo) and 0.5 sacks

2014 - TAMPA BAY BUCCANEERS (16/5)

- Saw action in 16 contests (5 starts) and amassed 37 tackles (27 solo), a career-high 3.0 sacks and 2 FR
- Posted 3 tackles (2 solo) and 1 FR at Car. (12/14/14)

2013 - TAMPA BAY BUCCANEERS (16/14)

- Notched 29 tackles (19 solo), 1.0 sack and 1 FR in 16 games (14 starts) as a rookie
- Recorded his first career sack, a 6-yard loss of Patriots QB **Tom Brady**. along with 4 tackles (3 solo) at NE (9/22/13)
- Started in his NFL debut at NYJ (9/8/13) and finished with 2 solo tackles and 1 FR

COLLEGE HIGHLIGHTS

- A three-year starter at Illinois (2010-12) who started every contest of his collegiate career (38 consecutive games). Produced 186 tackles (65 solo), 3.5 sack and 2 FFs
- Earned All-Big Ten honorable mention as a junior in 2012 after registering 72 tackles (32 solo), 1.0 sack and 1 FF in 12 games (all starts)
- Started all 13 games as a sophomore in 2011 and posted 69 tackles (18 solo), 1.5 sacks and 1 FF
- Named first-team Freshman All-America in 2010, Tallied 45 tackles (15 solo) and 1.0 sack

TRANSACTIONS

2013 Drafted by TB in 4th round (100th overall)

Signed 4-year contract

9/1/15 Placed on Active/PUP List 9/5/15 Suspended by NFL

DT AKEEM SPENCE 66



	2	019	GAMI	E-BY	-GAN	IE ST	ATIS	STIC	S (F	HI)		
Date	Opp)	GP/S	Tot	Solo	Sk	Int	PD	FF	FR	Snaps	Pct
				NOT	ON NF	L ROS	STER					
Sep 15	at Atl	L	1/0	1	0	0.0	0	0	0	0	21	16%
Sep 22	Det	L	1/0	4	3	0.0	0	0	0	0	37	58%
Sep 26	at GB	W	1/0	0	0	0.0	0	0	0	0	41	51%
Oct 6	NYJ	W	1/0	1	1	0.0	0	0	0	0	20	34%
Oct 13	at Min	L	1/0	1	1	0.0	0	0	0	0	37	52%
Oct 20	at Dal											
Oct 27	at Buf											
Nov 3	Chi											
Nov 17	NE											
Nov 24	Sea											
Dec 1	at Mia											
Dec 9	NYG											
Dec 15	at Was											
Dec 22	Dal											
Dec 29	at NYG											
Totals			5/0	7	5	0.0	0	0	0	0	156	39%

	21	D18	GAME	-BY	GAM	IE ST	ATIS	STIC	S (N	MA)		
Date	Орј)	GP/S	Tot	Solo	Sk	Int	PD	FF	FR	Snaps	Pct
Sep 9	Ten	W	1/1	4	2	0.0	0	0	0	0	36	52%
Sep 16	at NYJ	W	1/1	3	2	0.0	0	0	0	0	40	62%
Sep 23	0ak	W	1/1	1	0	0.0	0	0	0	0	15	20%
Sep 30	at NE	L	1/1	3	1	0.0	0	0	0	0	55	68%
Oct 7	at Cin	L	1/1	0	0	0.0	0	0	0	0	45	75%
Oct 14	Chi	W	1/1	2	0	0.0	0	0	0	0	42	60%
Oct 21	Det	L	1/1	6	3	0.0	0	0	0	0	41	64%
Oct 25	at Hou	L	1/1	3	2	0.0	0	0	0	0	44	72%
Nov 4	at Hou L NYJ W		1/1	3	2	2.0	0	0	0	0	38	58%
Nov 11	at GB	L	1/1	1	1	0.0	0	0	0	0	41	72%
Nov 25	at Ind	L	1/1	7	6	0.0	0	0	0	0	43	62%
Dec 2	Buf	W	1/1	0	0	0.0	0	0	0	0	45	63%
Dec 9	NE	W	1/1	3	2	0.0	0	0	0	0	55	68%
Dec 16	at Min	L	1/1	3	0	0.0	0	0	0	0	42	61%
Dec 23	Jax	L	1/1	3	2	0.0	0	0	0	0	51	76%
Dec 30	at Buf	L	1/1	0	0	0.0	0	0	0	0	32	52%
Totals			16/16	42	23	2.0	0	0	0	0	665	61%



TRANSACTIONS (Continued)

9/14/15 Suspension lifted by NFL

12/26/15 Placed on Injured Reserve (ankle)

3/10/17 Signed by DET

5/2/18 Signed by DET to renegotiated contract5/3/18 Acquired by MIA from DET in exchange for

conditional 2019 7th-round draft choice

8/27/19 Released by MIA **9/11/19** Signed by PHI

	2	017	GAME	-BY	-GAM	IE ST	ATIS	STIC	S (D	ET)		
Date	Opp)	GP/S	Tot	Solo	Sk	Int	PD	FF	FR	Snaps	Pct
Sep 10	Ari	W	1/0	2	1	0.0	0	0	0	0	35	47%
Sep 18	at NYG	W	1/0	1	0	0.0	0	0	0	0	27	48%
Sep 24	Atl	L	1/0	0	0	0.0	0	0	0	0	34	50%
Oct 1	at Min	W	1/0	0	0	0.0	0	0	0	0	28	50%
Oct 8	Car	L	1/0	3	2	1.0	0	0	1	0	37	56%
Oct 15	at NO	L	1/1	6	1	0.0	0	0	0	0	52	73%
Oct 29	Pit	L	1/1	1	1	0.0	0	0	0	0	48	75%
Nov 6	at GB	W	1/1	1	1	0.0	0	0	0	0	33	56%
Nov 12	Cle	W	1/1	2	1	0.0	0	0	0	0	48	59%
Nov 19	at Chi	W	1/1	4	3	0.0	0	0	0	0	52	83%
Nov 23	Min	L	1/1	4	1	0.5	0	0	0	0	49	66%
Dec 3	at Bal	L	1/1	0	0	0.0	0	0	0	0	37	58%
Dec 10	at TB	W	1/1	3	2	0.0	0	0	0	0	46	65%
Dec 16	Chi	W	1/1	2	2	1.0	0	0	0	0	37	54%
Dec 24	at Cin	L	1/1	8	3	0.0	0	0	0	0	62	74%
Dec 31	GB	W	1/1	2	1	0.5	0	0	0	0	37	54%
Totals			16/11	39	19	3.0	0	0	1	0	662	61%



5-6 190 **15th Year**

DOB: June 20, 1983 (Age 36)

Olathe. Kansas

Olathe North High School



Kansas State D4-05 (130th overall) by San Diego Acquired: T-NO-14

THREE-STEP DROP

If he could play another sport, what position/team: Point guard, Chicago Bulls

Talent he'd most like to have: Ability to play drums

If he could be any superhero: Batman

Actor that would play him in a movie: **Omar Epps**

Moment he was left starstruck: Meeting Michael Jordan at NBA **All-Star Weekend in Houston**

Favorite hobby: Golfing

Favorite meal: Grandma's fried chicken

Favorite TV show: The Wire

First job: Working on the assembly line at Culligan Water

Three favorite throwback jerseys: LaDainian Tomlinson, San Diego Chargers; Steve Atwater, Denver Broncos; Marshall Faulk, St. Louis Rams



ALL-PURPOSE YARDS

NFL HISTORY



RICE 23.546



MITCHELL 23,330



PAYTON 21.803



EMMITT **SMITH** 21.564



SPROLES 19.684



BROWN 19.682



MARSHALL FAULK 19.190



STEVE SMITH SR. 19.180

Sproles is the only player in NFL history with ...

30+ receiving TDs 20+ rushing TDs 1+ kickoff return TD 1+ punt return TD



											CARI	EER :	STATI	STIC	S											
				RU	JSHIN	G			RE	CEIVI	NG			OFF S	NAPS		P	UNT RE	TURN	IS		ı	KICKO	F RE	URNS	;
Year	Team	GP/S	Att	Yds	Avg	Lg	TD	Rec	Yds	Avg	Lg	TD	TYS	No	Pct	Ret	FC	Yds	Avg	Lg	TD	Ret	Yds	Avg	Lg	TD
2005	SD	15/0	8	50	6.3	21	0	3	10	3.3	6	0	60	N/A	N/A	18	5	108	6.0	23	0	63	1528	24.3	58	0
2006	SD	0/0								Р	LACE	D ON	INJURE	D RES	ERVE (ANKLE	E) ON	8/31/0	5							
2007	SD	15/0	37	164	4.4	34	2	10	31	3.1	14	0	195	N/A	N/A	24	2	229	9.5	45t	1	37	1008	27.2	89t	1
2008	SD	16/0	61	330	5.4	37	1	29	342	11.8	66t	5	672	N/A	N/A	22	12	249	11.3	43	0	53	1376	26.0	103t	1
2009	SD	16/2	93	343	3.7	21	3	45	497	11.0	81t	4	840	N/A	N/A	26	12	183	7.0	77t	1	54	1300	24.1	66	0
2010	SD	16/3	50	267	5.3	34	0	59	520	8.8	57t	2	787	N/A	N/A	24	11	166	6.9	16	0	51	1257	24.6	45	0
2011	NO	16/4	87	603	6.9	36	2	86	710	8.3	39	7	1313	N/A	N/A	29	19	294	10.1	72t	1	40	1089	27.2	92	0
2012	NO	13/6	48	244	5.1	47	1	75	667	8.9	44	7	911	444	40%	23	14	183	8.0	37	0	18	483	26.8	48	0
2013	NO	15/4	53	220	4.2	38	2	71	604	8.5	48	2	824	357	32%	29	21	194	6.7	28	0	12	225	21.3	32	0
2014	Phi	15/0	57	329	5.8	49t	6	40	387	9.7	57	0	716	337	29%	39	16	506	13.0	82t	2	1	15	15.0	15	0
2015	Phi	16/4	83	317	3.8	27	3	55	388	7.1	35t	1	705	394	34%	38	18	446	11.7	89t	2	1	20	20.0	20	0
2016	Phi	15/5	94	438	4.7	25t	2	52	427	8.2	73t	2	865	511	45%	17	13	224	13.2	66	0	1	19	19.0	19	0
2017	Phi	3/0	15	61	4.1	12	0	7	73	10.4	16	0	134	88	8%	1	5	10	10.0	10	0	0	0			0
2018	Phi	6/2	29	120	4.1	17	1	15	160	10.7	37t	2	280	145	13%	10	9	83	8.3	14	0	1	2	2.0	2	0
2019	Phi	5/1	15	59	3.9	17	0	5	21	4.2	7	0	76	94	22%	9	3	84	9.3	17	0	0	0			0
Totals		182/31	730	3545	4.9	49t	23	552	4827	8.8	81t	32	8382			309	160	2959	9.6	89t	7	332	8352	25.2	103t	2
												PLA	YOFF	S												
2006	SD	0/0								Р	LACEI	D ON	INJURE	D RES	ERVE (ANKLE	E) ON	8/31/0	5							
2007	SD	3/0	4	35	8.8	26	0	3	61	20.3	56t	1	96	N/A	N/A	5	2	28	5.6	13	0	10	223	22.3	30	0
2008	SD	2/1	33	120	3.6	22t	2	10	136	13.6	62t	1	256	N/A	N/A	5	0	76	15.2	28	0	9	270	30.0	63	0
2009	SD	1/0	3	33	11.0	22	0	3	30	10.0	19	0	63	N/A	N/A	2	1	3	1.5	3	0	2	44	22.0	27	0
2011	N0	2/2	13	54	4.2	17t	2	19	152	8.0	44t	1	206	N/A	N/A	5	2	33	6.6	13	0	4	92	23.0	28	0
2013	N0	2/0	7	31	4.4	13	0	9	63	7.0	14	0	94	62	42%	3	2	31	10.3	14	0	6	141	23.5	39	0
2017	Phi	0/0								F	PLACE	D ON	INJUR	ED RES	SERVE (KNEE) ON 9	/25/17								
2018	Phi	2/1	16	25	1.6	10	0	5	35	7.0	14	0	60	65	55%	1	3	-1	-1.0	-1	0	0	0			0
Totals		12/4	76	298	3.9	26	4	49	477	9.7	62t	3	775			21	10	170	8.1	28	0	31	770	24.8	63	0
										AD	DITI	ONA	L STA	TIST	CS											
Fumble	es/Lost	: 21/12 -	2017	[1/1]; 2	2016 (1/0); 2	015 (2	2/0); 20	014 (2/	1); 201	3 (2/2); 201	0 (3/3);	2009 (3/1); 20	08 (3/	2); 200	07 (1/0)	; 2005	(3/2)						



		CAREE	R HIGHS		
Rush Attempts	25	12/16/07 vs. Det.	Scrimmage Yards	178	9/15/14 at Ind.
Rushing Yards	122	12/16/07 vs. Det.	Kickoff Returns	8	10/26/08 at NO
Rushing Long	49t	9/7/14 vs. Jax.	Kickoff Return Yards	201	10/26/08 at NO
Rushing TDs	2	4x, last: 1/7/12 vs. Det. (WC)	Kickoff Return Long	103t	9/14/08 at Den.
Receptions	15	1/14/12 at SF (Div.)	Punt Returns	7	11/15/15 vs. Mia.
Receiving Yards	152	9/15/14 at Ind.	Punt Return Yards	115	12/6/15 at NE
Receiving Long	81t	9/20/09 vs. Bal.	Punt Return Long	89t	9/27/15 at NYJ
Receiving TDs	2	12/4/08 vs. Oak.	All-Purpose Yards	278	9/20/09 vs. Bal.



							2	019	GAN	IE-BY	/-GAI	ME S	TAT	ISTIC	S (P	HILA	DELI	PHIA)								
					RU	SHIN	G			REC	CEIVIN	IG			SN	APS		Pl	JNT RE	TURN	S		ŀ	(ICKOF	F RET	URN:	5
Date	Орр		GP/S	Att	Yds	Avg	Lg	TD	Rec	Yds	Avg	Lg	TD	TYS	No	Pct	Ret	FC	Yds	Avg	Lg	TD	Ret	Yds	Avg	Lg	TD
Sep 8	Was	W	1/1	9	47	5.2	17	0	3	16	5.3	7	0	63	23	31%	4	0	46	11.5	17	0	0	0			0
Sep 15	at Atl	L	1/0	0	0			0	2	5	2.5	3	0	5	28	35%	1	2	8	8.0	8	0	0	0			0
Sep 22	Det	L	1/0	2	4	2.0	3	0	0	0			0	4	27	36%	1	0	2	2.0	2	0	0	0			0
Sep 26	at GB	W	1/0	1	4	4.0	4	0	0	0			0	4	7	11%	0	1	0			0	0	0			0
Oct 6	ИУЛ	W	1/0	3	4	1.3	5	0	0	0			0	4	10	15%	3	0	28	9.3	16	0	0	0			0
Oct 13	at Min	L	0/0			INACTIVE (QUADRICEPS)																					
Oct 20	at Dal																										
Oct 27	at Buf																										
Nov 3	Chi																										
Nov 17	NE																										
Nov 24	Sea																										
Dec 1	at Mia																										
Dec 9	NYG																										
Dec 15	at Was																										
Dec 22	Dal																										
Dec 29	at NYG																										
Totals			5/1	15	59	3.9	17	0	5	21	4.2	7	0	76	94	22%	9	3	84	9.3	17	0	0	0			0



MOTHER KNOWS BEST

Sproles credits his late mother, Annette, for helping him become the person he is today. Annette bravely fought cancer for five years after being diagnosed in 2000. Even though Sproles was recruited by several schools to play football, he chose to attend Kansas State to be close to his mother.

"I wanted to be near her for my family. I wanted it to be easy for her to see my games if she wanted to go. She was a true fighter. I miss her every day."

When Annette passed away in 2004, Sproles honored a promise to his mother to return to school his senior year to complete his degree in criminal justice. "My mom is my hero. She kept me focused on the right things."

SPROLES EMPOWERED YOUTH

The **Sproles Empowered Youth Foundation** is a non-profit organization founded in 2011 that is designed to benefit underserved youth and empower teen boys and girls with life skills that will encourage them to become successful and responsible adults. For more information on Sproles Empowered Youth, please visit SprolesEmpoweredYouth.org.



HIGH SCHOOL STANDOUT

Sproles was a two-time all-state, all-metro and all-league selection at Olathe High School, where he finished his career with 79 TDs and 5,230 rushing yards. As a senior, he was named Kansas Player of the Year by USA Today and earned a spot in the Kansas Hall of Fame after helping lead the school to its fourth state championship in five years.

BIRDSEED

Sproles is the son of Larry and Annette Sproles. He also has a younger brother, Terrance. Sproles and his wife, Michel, have two daughters: Devyn and Rhyan. Sproles' father, Larry, played at MidAmerica Nazarene University. "My dad had the same build as me, same type of player. He was shifty, quick and did a lot of things just like me."



@DarrenSproles



@dsproles43



							2	018	GAN	IE-BY	-GAI	ME S	TAT	ISTIC	S (P	HILA	DELI	PHIA)								
				RUSHING					RECEIVING					SNAPS PUNT RETURNS					KICKOFF RETURNS								
Date	Орр		GP/S	Att	Yds	Avg	Lg	TD	Rec	Yds	Avg	Lg	TD	TYS	No	Pct	Ret	FC	Yds	Avg	Lg	TD	Ret	Yds	Avg	Lg	TD
Sep 6	Atl	W	1/1	5	10	2.0	5	0	4	22	5.5	9	0	32	29	40%	3	1	29	9.7	12	0	0	0			0
Sep 16	at TB	L	0/0											INACT	IVE (H	(HAMSTRING)											
Sep 23	Ind	W	0/0		INACTIVE (HAMSTRING)																						
Sep 30	at Ten	L	0/0											INACT	IVE (H	AMST	RING)										
Oct 7	Min	L	0/0											INACT	IVE (H	AMST	RING)										
Oct 11	at NYG	W	0/0											INACT	IVE (H	AMST	RING)										
Oct 21	Car	L	0/0											INACT	IVE (H	AMST	RING)										
Oct 28	at Jax	W	0/0											INACT	IVE (H	AMST	RING)										
Nov 11	Dal	L	0/0											INACT	IVE (H	AMST	RING)										
Nov 18	at NO	L	0/0											INACT	IVE (H	AMST	RING)										
Nov 25	NYG	W	0/0											INACT	IVE (H	AMST	RING)										
Dec 3	Was	W	1/0	4	22	5.5	14t	1	0	0			0	22	9	12%	3	3	19	6.3	14	0	0	0			0
Dec 9	at Dal	L	1/0	1	2	2.0	2	0	3	34	11.3	25	1	36	22	42%	1	0	9	9.0	9	0	0	0			0
Dec 16	at LAR	W	1/0	3	30	10.0	17	0	3	16	5.3	6	0	46	20	31%	1	2	13	13.0	13	0	1	2	2.0	2	0
Dec 23	Hou	W	1/1	9	32	3.6	16	0	3	76	25.3	37t	1	108	38	46%	1	1	11	11.0	11	0	0	0			0
Dec 30	at Was	W	1/0	7	24	3.4	11	0	2	12	6.0	12	0	36	27	38%	1	2	2	2.0	2	0	0	0			0
Totals	,		6/2	29	120	4.1	17	1	15	160	10.7	37t	2	280	145	13%	10	9	83	8.3	14	0	1	2	2.0	2	0
												PL	AYOI	FFS													
Jan 6	at Chi	W	1/0	13	21	1.6	10	0	2	14	7.0	10	0	35	38	56%	1	1	-1	-1.0	-1	0	0	0			0
Jan 13	at NO	L	1/1	3	4	1.3	3	0	3	21	7.0	14	0	25	27	53%	0	2	0			0	0	0			0
Totals			2/1	16	25	1.6	10	0	5	35	7.0	14	0	60	65	55%	1	3	-1	-1.0	-1	0	0	0			0



	MULTI-TOUCHDOWN GAMES (14)							
Date	Opponent	Rush	Rec	Ret	Total			
12/25/09	at Ten. (W, 42-17) (WC)	2	1	0	3			
9/27/15	at NYJ (W, 24-17)	1	0	1	2			
11/10/14	vs. Car. (W, 45-21)	1	0	1	2			
11/10/13	vs. Dal. (W, 49-17)	1	1	0	2			
9/30/13	vs. Mia. (W, 38-17)	1	1	0	2			
12/9/12	at NYG (L, 27-52)	1	1	0	2			
1/7/12	vs. Det. (WC) (W, 45-28)	2	0	0	2			
10/23/11	vs. Ind. (W, 62-7)	1	1	0	2			
1/3/09	vs. Ind. (WC) (W, 23-17)	2	0	0	2			
12/28/08	vs. Den. (W, 52-21)	1	1	0	2			
12/4/08	/4/08 vs. 0ak. (W, 34-7)		2	0	2			
9/14/08	at Den. (L, 38-39)	0	1	1	2			
12/16/07	vs. Det. (W, 51-14)	2	0	0	2			
11/11/07	vs. Ind. (W, 23-21)	0	0	2	2			

CAREER HIGHLIGHTS

- Earned three straight Pro Bowl nods following the 2014, 2015 and 2016 seasons. Also received second-team All-Pro honors from the Associated Press in 2014
- Is the only player in NFL history with 30+ receiving TDs (32), 20+ rushing TDs (23), 1+ kickoff return TD (2) and 1+ punt return TD (7). Overall, is one of just eight players to post 30+ receiving TDs and 20+ rushing TDs
- Is one of just two players in NFL history to record 500+ receptions, 500+ rush attempts and 500+ kickoff and punt returns, joining Eric Metcalf (1989-2002)
- Is one of just four players in NFL history to record a rushing TD and punt return TD in the same game multiple times, joining Gale Sayers (12/3/67 and 12/12/65), Curly Oden (1926) and Ockie Anderson (1921)

NOTES TO KNOW

- Leads all active NFL players and ranks 5th all-time with 19,684 all-purpose yards, behind Jerry Rice (23,546, 1985-2004), Brian Mitchell (23,330, 1990-2003), Walter Payton (21,803, 1975-87) and Emmitt Smith (21,564, 1990-2004)
- His 9 career return TDs (7 punt returns, 2 kickoff returns) are tied for the 6th-most in NFL history, behind Devin Hester (19, 2006-present), Brian Mitchell (13, 1990-2003), Dante Hall (12, 2000-08), Eric Metcalf (12, 1989-2002) and Josh Cribbs (11, 2005-14)

QB NATE SUDFELD 7



6-6 227 # 4th Year

DOB: Oct. 7, 1993 (Age 26)

Modesto. California

Modesto **Christian High School**



D6-16 (187th overall) by Washington **Acquired: FA-17**

THREE-STEP DROP

Nickname: Suddy

Hobbies: Golf and surfing

Desired talents: Ability to sing, play the piano and be incredible at golf

Surprisingly good at:

Pop-a-shot basketball

Favorite athletes growing up: Terrell Davis, John Elway, Barry Bonds and Michael Jordan

Favorite music: Musicals (Hamilton, The Greatest Showman and Les Miserables

Favorite movie: Miracle

Favorite TV show: The Office

Favorite quote: "You miss 100 percent of the shots you don't take." - Wayne Gretzky and/or Michael Scott

Originally selected by the Redskins in the 6th round (187th overall) of the 2016 NFL Draft, Nate Sudfeld was signed by the Eagles before the 2017 season and served as the back-up QB in Super Bowl LII. Sudfeld finished his collegiate career as Indiana's all-time leader in passing yards (7,879) and passing TDs (61). **HIGHEST COMPLETION %**

FIRST CAREER GAME (NFL HISTORY)

Gardner Minshew (Jax.) (9/8/19)	88.0%
Nate Sudfeld (Phi.) (12/31/17)	82.6%
Sam Wyche (Cin.) (11/3/68)	80.0%
Sam Darnold (NYJ) (9/10/18)	76.2%
John Fourcade (NO) (10/4/87)	76.2%
(min 20 attomate)	

MOST PASSING YARDS

INDIANA ALL-TIME HISTORY

Nate Sudfeld (2012-15)	7,879
Antwaan Randle El (1998-2001)	7,469
Ben Chappell (2007-10)	7,251
Steve Bradley (1983-85)	6,579

MOST PASSING TDS

INDIANA ALL-TIME HISTORY

Nate Sudfeld (2012-15)	61
Kellen Lewis (2006-08)	48
Ben Chappell (2007-10)	45
Antwaan Randle El (1998-2001)	42

CAREER HIGHLIGHTS

- Has been active in each of the Eagles' 5 playoff games since 2017. Served as the back-up QB in **Super Bowl LII**
- At the time (now ranks 2nd), set a record for the highest completion percentage (82.6%) in a NFL debut on 12/31/17 vs. Dallas (min. 20 attempts). Tied for the 4th-highest completion percentage in Eagles single-game history

QB NATE SUDFELD 7



							CAF	EER :	STATI	STIC	S									
				PASSING										RUSHING					OFF SNAPS	
Year	Team	GP/S	Att	Cmp	Pct	Yds	Y/A	TD	Int	Lg	Sk/Yds	Rate	Att	Yds	Avg	Lg	TD	No	Pct	
2016	Washington	0/0	0	0		0		0	0		0/0		0	0			0	0	0%	
2017	Philadelphia	1/0	23	19	82.6	134	5.8	0	0	16	3/24	90.9	1	22	22.0	22	0	40	4%	
2018	Philadelphia	2/0	2	1	50.0	22	11.0	1	0	22t	0/0	129.2	2	-2	-1.0	-1	0	11	1%	
2019	Philadelphia	0/0	0	0		0		0	0		0/0		0	0			0	0	0%	
Totals		3/0	25	20	80.0	156	6.2	1	0	22t	3/24	106.0	3	20	6.7	22	0			
	PLAYOFFS																			
2017	Philadelphia	1/0	0	0		0		0	0		0/0		3	-4	-1.3	-1	0	3	1%	
2018	Philadelphia	0/0	0	0		0		0	0		0/0		0	0			0	0	0%	
Totals	Totals		0	0		0		0	0		0/0		3	-4	-1.3	-1	0			



CAREER HIGHS									
Pass Attempts	23	12/31/17 vs. Dal.							
Completions	19	12/31/17 vs. Dal.							
Passing Yards	134	12/31/17 vs. Dal.							
Yards/Attempt	22.0	12/30/18 at. Was.							
Passing Long	22t	12/30/18 at Was.							
Passing TDs	1	12/30/18 at Was.							
Completion %	100.0	12/30/18 at. Was.							
Passer Rating	158.3	12/30/18 at. Was.							
Rush Attempts	3	1/21/18 vs. Min. (Conf.)							
Rushing Yards	22	12/31/17 vs. Dal.							
Rushing Long	22	12/31/17 vs. Dal.							
Rushing TDs									

BIRDSEED

Sudfeld is the son of Michelle and Ralph Sudfeld. His brothers, Matthew and Zach, also played college football. Matthew was a WR at Brown (2007-11) and Zach was a TE at Nevada (2007-12) who played two seasons in the NFL.

Sudfeld attended Modesto (CA) Christian HS, where he earned Trans Valley League Offensive MVP, secondteam all-state and first-team all-district honors.

Sudfeld, who was a liberal studies major at Indiana, has completed mission trips to Uganda with Assist International, an aid organization started by his grandfather, Bob Pagett.



@NateSudfeld



@natesudfeld

SEASON HIGHLIGHTS

2018 - PHILADELPHIA EAGLES (2/0, 0/0)

Recorded his first career TD pass (22 yards to Nelson **Agholor**) in the 24-0 win at Was. (12/30/18)

2017 - PHILADELPHIA EAGLES (1/0, 1/0)

- Served as the Eagles' back-up QB in Super Bowl LII
- Appeared in his first career playoff game in the NFC Championship vs. Min. (1/21/18), kneeling 3 times to close out the 38-7 victory
- At the time (now ranks 2nd), set the record for highest completion percentage (82.6%, 19-of-23 for 134 yards) in a NFL debut when he relieved Nick Foles in the regular-season finale vs. Dal. (12/31/17) (min. 20 attempts). Tied for the 4th-highest completion percentage in Eagles single-game history

COLLEGE HIGHLIGHTS

Played collegiately at the University of Indiana (2012-15), where he appeared in 37 career games (26 starts). Finished as the Hoosiers' all-time leader in passing yards (7,879) and passing TDs (61). Also ranked 2nd in school history in completions (593) and completion percentage (60.3%) and 3rd in total offense (8,011). Earned All-Big Ten accolades as a senior after leading the conference in passing yards (3,573), TDs (27) and passing efficeincy (151.0)

TRANSACTIONS

2016 Drafted by WAS in 6th round (187th overall)

Signed 4-year contract

9/2/17 Waived by WAS

9/3/17 Signed by PHI to practice squad

Signed by PHI from practice squad to active roster 11/1/17

4/15/19 Signed RFA tender with PHI

QB NATE SUDFELD 7



					:	2019 G	AME-B	Y-GA	ME S	TATIS	TICS	(PHILADI	ELPHIA)						
								PAS	SING						R	USHIN	G		SN	APS
Date	Орр		GP/S	Att	Cmp	Pct	Yds	Y/A	TD	Int	Lg	Sk/Yds	Rat	Att	Yds	Avg	Lg	TD	No	Pct
Sep 8	Was	W	0/0				,				INA	CTIVE (WRI	ST)				,		•	
Sep 15	at Atl	L	0/0		INACTIVE (WRIST)															
\\Sep 22	Det	L	0/0		DID NOT PLAY															
Sep 26	at GB	W	0/0		INACTIVE															
Oct 6	NYJ	W	0/0									INACTIVE								
Oct 13	at Min	L	0/0								D	ID NOT PLA	ΑY							
Oct 20	at Dal																			
Oct 27	at Buf																			
Nov 3	Chi																			
Nov 17	NE																			
Nov 24	Sea																			
Dec 1	at Mia																			
Dec 9	NYG																			
Dec 15	at Was																			
Dec 22	Dal																			
Dec 29	at NYG																			
Totals			0/0	0	0		0		0	0		0/0		0	0			0	0	0%

						2018 G	AME-E	BY-GA	ME S	TATIS	TICS	(PHILAD	ELPHIA)						
								PAS	SING						R	USHIN	G		SN	APS
Date	Орр		GP/S	Att	Cmp	Pct	Yds	Y/A	TD	Int	Lg	Sk/Yds	Rat	Att	Yds	Avg	Lg	TD	No	Pct
Sep 6	Atl	W	0/0								D	ID NOT PLA	ΑΥ							
Sep 16	at TB	L	0/0								D	ID NOT PLA	ΑY							
Sep 23	Ind	W	0/0									INACTIVE								
Sep 30	at Ten	L	0/0									INACTIVE								
Oct 7	Min	L	0/0			INACTIVE														
Oct 11	at NYG	W	0/0								D	ID NOT PLA	λY							
Oct 21	Car	L	0/0								D	ID NOT PLA	ΑY							
Oct 28	at Jax	W	0/0									INACTIVE								
Nov 11	Dal	L	0/0									INACTIVE								
Nov 18	at NO	L	0/0									INACTIVE								
Nov 25	NYG	W	0/0									INACTIVE								
Dec 3	Was	W	0/0									INACTIVE								
Dec 9	at Dal	L	0/0									INACTIVE								
Dec 16	at LAR	W	0/0								D	ID NOT PLA	λY							
Dec 23	Hou	W	1/0	1	0	0%	0	0.0	0	0		0/0	39.6	0	0			0	1	1%
Dec 30	at Was	W	1/0	1	1	100%	22	22.0	1	0	22	0/0	158.3	2	-2	-1.0	-1	0	10	14%
Totals	•		2/0	2	1	50%	22	11.0	1	0	22	0/0	129.2	2	-2	-1.0	-1	0	11	1%
									PLA	YOFF	S									
Jan 6	at Chi	W	0/0								D	ID NOT PLA	ΛY							
Jan 13	at NO	L	0/0								D	ID NOT PLA	ΑY							
Totals	<u> </u>		0/0	0	0		0		0	0		0/0		0	0			0	0	0%

DE JOSH SWEAT 94





DOB: March 29, 1997 (Age 22)

Chesapeake, Virginia

Oscar Smith High School



Florida State D4b-18 (130th overall) by Philadelphia

FUMBLE RECOVERIES

ACC PLAYERS IN 2015

3	Josh Sweat (Florida State)
3	Connor Strachan (BC)
3	Kwontie Moore (Virginia)
3	Justin Simmons (BC)

THREE-STEP DROP

Bucket list: Learn to snowboard

If he could play another sport: Soccer goalie

Players he models his game after: Von Miller and Jadeveon Clowney

Favorite athletes growing up: Jared Allen and Clay Matthews

Favorite movie: Monsters, Inc.

Favorite TV show:

The Amazing World of Gumball

Favorite music: R&B

Favorite throwback jersey: 1929 Green Bay Packers jersey

Favorite quote:

"Just because you're right doesn't mean you are correct."



SACK LEADERS

FLORIDA STATE PLAYERS (2015-17)

DeMarcus Walker	26.5	
Josh Sweat	14.5	
Brian Burns	14.0	
Derrick Nnadi	11.5	

SEASON HIGHLIGHTS

2019 - PHILADELPHIA EAGLES (6/0)

Notched his first career sack in the Eagles' 10.0-sack performance (tied for 2nd-most in franchise history) in the win vs. NYJ (10/6/19). Brought down Jets QB Luke Falk for a 4-yard loss on third-and-13 from the NYJ 9 in the fourth quarter

COLLEGE HIGHLIGHTS

- In 37 career games, compiled 138 tackles (77 solo), 29 TFL, 14.5 sacks, 1 FF and 3 FRs
- As a junior in 2017, was named to the Bronco Nagurski Award watch list and led Florida State with 5.5 sacks. Also notched a career-high 56 tackles (3rd-highest total on the team)
- In 2016, was part of a defense that ranked No. 1 in the nation in sacks per game (3.92) and 2nd in total sacks (51.0). Posted a career-high 7.0 sacks



DE JOSH SWEAT 94



9/15/19 at Atl

10/6/19 vs NYJ

							CARE	ER STA	TISTI	CS								
					TACKLES	;				PASS D	EFENSE			ı	FUMBLE	S	DEF S	NAPS
Year	Team	GP/S	Total	Solo	Asst	TFL	Sacks	Int	Yds	Lg	TD	PD	QPH	FF	FR	Yds	No	Pct
2018	Philadelphia	9/0	4	1	3	0	0.0	0	0		0	0	2	0	0	0	68	7%
2019	Philadelphia	6/0	11	9	2	3	1.0	0	0		0	1	5	0	0	0	112	28%
Totals		15/0	15	10	5	3	1.0	0	0		0	1	7	0	0	0		
								PLAYO	FFS									
2018	Philadelphia	0/0					PLA	CED ON	INJURE	D RESE	RVE (AN	KLE) ON	l 12/11/1	8				
Totals		0/0	0	0	0	0	0.0	0	0		0	0	0	0	0	0		
						_							•					

ADDITIONAL STATISTICS

Special Teams Tackles: 2 - 2019 (2)

COLLEGE HIGHLIGHTS (CONTINUED)

Despite suffering a significant knee injury as a high school senior, played all 13 games as a true freshman in 2015

	Sucks	1.0	10/0/17 13 1113
and earned Freshman All-America Honorable Mention accolades from <i>CampusInsiders.com</i> . Finished his first	INTs		
season with 41 tackles, 2 sacks, an INT and 3 FRs. The 3	PDs	1	9/15/19 at Atl
FRs tied for the most in the ACC	FFs		
The deal of the most in the 700	FRs		
TDANCACTIONS			

Tackles

TRANSACTIONS

2018 Drafted by PHI in 4th

round (130th overall)

Signed 4-year contract

12/11/18 Placed on Injured

Reserve (ankle)



	2	019	GAMI	E-BY	GAN	IE ST	ATIS	STIC	S (F	HI)		
Date	Орј	,	GP/S	Tot	Solo	Sk	Int	PD	FF	FR	Snaps	Pct
Sep 8	Was	W	1/0	0	0	0.0	0	0	0	0	14	22%
Sep 15	at Atl	L	1/0	4	3	0.0	0	1	0	0	18	27%
Sep 22	Det	L	1/0	1	0	0.0	0	0	0	0	16	25%
Sep 26	at GB	W	1/0	2	2	0.0	0	0	0	0	28	35%
Oct 6	NYJ	W	1/0	3	3	1.0	0	0	0	0	19	32%
Oct 13	at Min	L	1/0	1	1	0.0	0	0	0	0	17	24%
Oct 20	at Dal											
Oct 27	at Buf											
Nov 3	Chi											
Nov 17	NE											
Nov 24	Sea											
Dec 1	at Mia											
Dec 9	NYG											
Dec 15	at Was											
Dec 22	Dal											
Dec 29	at NYG											
Totals	•		6/0	11	9	1.0	0	1	0	0	112	28%


CAREER HIGHS

1.0

BIRDSEED

A consensus five-star defensive end prospect out of Oscar Smith High School in Chesapeake, VA, Sweat was named to the 2015 Under Armour All-America Game and was ranked No. 1 in the nation at his position by Scout.com and 247Sports. Additionally, Sweat was named the No. 5 and No. 11 overall prospect in the country by Scout.com and ESPN, respectively.

Sweat played in two games as a senior in high school before a knee injury derailed his final season. As a junior, Sweat compiled 94 tackles, including 31 TFL, and an astounding 22 sacks.





© @sweaty_j

T/G HALAPOULIVAATI VAITAI 72





DOB: June 16, 1993 (Age 26)

Haltom, Texas





TCU

D5b-16 (164th overall) by Philadelphia

THREE-STEP DROP

If he could be a superhero: Batman

If he could play another sport: WWE wrestler

Favorite athlete as a kid: Yao Ming

Favorite athlete to watch now: Jason Peters

Favorite meal: Hamburger and french fries

Strangest thing he likes to eat: Octopus

Favorite movies: Action, comedies, thrillers

Favorite TV shows: Fresh Prince of Bel-Air and Friends

Favorite music: Enjoys all types of music, especially country and island reggae

Favorite quote: "I don't have to do this, I get to do this."

A valuable member of Philadelphia's offensive line, Halapoulivaati Vaitai (pronounced hal-lah-poo-lee-VAH-tee VIE-tie) was originally selected in the 5th round (164th overall) of the 2016 NFL Draft. In Week 8 of 2017, Vaitai took over as the Eagles' starting LT following a season-ending injury to Jason Peters and played a crucial role on Philadelphia's Super Bowl LII-winning offensive line.

CAREER HIGHLIGHTS

Appeared in a career-high 16 regular-season games in 2017, including 10 starts (9 at LT, 1 at RT). In Week 8,

- Appeared in a career-high 16 regularseason games in 2017, including 10 starts (9 at LT, 1 at RT). In Week 8, took over as the starting LT following a season-ending injury to Jason Peters and played a crucial on the Eagles' Super Bowl LII-winning offensive line. Helped the team rank 3rd in the NFL in offensive points (414, tied) and rushing offense (132.2) and 7th in total offense (365.8)
- Filled in at RT for the Eagles as a rookie in 2016, appeared in 7 games (6 starts)
- Started and played in his first career game at Was. (10/16/16)

COLLEGE HIGHLIGHTS

- Competed in 42 games (31 starts) at both tackle positions for TCU (2012-15), where he was a two-time All-Big 12 second-team selection
- As a senior in 2015, was awarded with second-team All-Big 12 accolades after starting in 11 of 12 contests, anchoring an o-line that contributed to a 1,000-yard receiver and a 1,000yard rusher in the same season for just the second time in TCU history
- Earned All-Big 12 second-team honors in 2014 after starting at right tackle for all 13 games. Was part of an offense that ranked second in the nation in scoring (46.5 ppg) and tied for fifth in total offense (533.0 ypg), in addition to setting single-season school records for points (604), passing yards (4,240), total yards (6,929), first downs (331) and plays (1.038)



T/G HALAPOULIVAATI VAITAI 72



BAND OF BROTHERS

Halapoulivaati is the oldest of three Vaitai brothers. Twins Kevin and Will are just 11 months younger than 'Big V' and the three played on the offensive line together at Haltom (TX) HS. After playing TE as a freshman, 'Big V' moved to RT as a sophomore and immediately earned a starting job. That year, he was joined on the o-line by Kevin (LG) and Will (RG). Big V stayed at RT for his final two years at Haltom, while Kevin moved to C and Will moved to LG.

POLYNESIAN ROOTS

Vaitai learned to play the guitar at a young age when his cousin taught him three chords. He plays by ear and does not read music. "Polynesians are very musically talented and they always play by ear. I also know how to play the ukulele, but prefer the guitar because it's bigger." Growing up, Vaitai and his family ate a lot of traditional Polynesian foods. "Roasted pig is a staple and spinach is a main ingredient in every dish."



APPLIED LEARNING

Vaitai majored in criminal justice at TCU with a minor in social work. After his playing career is over, he wants to work for the Department of Homeland Security. In Fall 2015, Vaitai interned with Youth Advocate Programs, Inc., an agency that provides direct service to vulnerable and high-need youth and families. As a part of his internship, Big V was paired with a sixth grader who suffered from severe ADHD. "My job was to mentor him and take him out after school. It was a very eye-opening experience. The hardest part of the job is having to shut down your feelings and emotions. You get exposed to serious and dire living conditions, but our only job is to be a big brother to the kids. We can't try to fix everything."

BIRDSEED

Vaitai is named after his father's cousin. His parents, Talikavili and Shirley Vaitai, are originally from Tonga and moved to the United States in the 1980s. Vaitai and his wife, Caitlin, have one son, Vaati. The family has two dogs: a terrier named Abby and a chihuahua named Coffee.



@TCU74



@philly_72

		CARE	R STATIS	TICS		
			STA	RTS	OFF S	NAPS
Year	Team	GP/S	LT	RT	No	Pct
2016	Philadelphia	7/6	0	6	423	37%
2017	Philadelphia	16/10	9	1	829	73%
2018	Philadelphia	16/1	0	1	334	31%
2019	Philadelphia	6/0	0	0	57	13%
Totals		45/17	9	8		
		F	LAYOFFS			
2017	Philadelphia	3/3	3	0	207	100%
2018	Philadelphia	2/0	0	0	16	13%
Totals		5/3	3	0		



TRANSACTIONS

2016

Drafted by PHI in 5th round (164th overall) Signed 4-year contract

2017



6-5 237 # 4th Year

DOB: Dec. 30, 1992 (Age 26)

Bismarck, **North Dakota**



Century **High School**



North Dakota State

D1-16 (2nd overall) by Philadelphia

Carson Wentz was originally selected by the Eagles with the 2nd-overall pick in the 2016 NFL Draft. Over the last two seasons, Wentz has produced single-season team records in passing TDs (33 in 2017) and completion percentage (69.6% in 2018). He also earned All-Pro honors from the Associated Press and was voted to his first career Pro Bowl following the 2017 season.

MOST PASSING TDS

EAGLES SINGLE-SEASON HISTORY

Carson Wentz (2017)	33	
Sonny Jurgensen (1961)	32	
Donovan McNabb (2004)	31	
Randall Cunningham (1990)	30	
Norm Snead (1967)	29	

HIGHEST COMPLETION %

EAGLES SINGLE-SEASON HISTORY

Carson Wentz (2018)	69.6%	
Sam Bradford (2015)	65.0%	
Mark Sanchez (2014)	64.1%	
Nick Foles (2013)	64.0%	
Donovan McNabb (2004)	64.0%	

(min. 250 attempts)

HIGHEST PASSER RATING

NFL QUARTERBACKS SINCE 2017

(F00	
100.5	Carson Wentz (Phi.)
100.7	Matt Ryan (Att.)
104.1	Deshaun Watson (Hou.)
105.8	Russell Wilson (Sea.)
108.8	Drew Brees (NO)
111.8	Patrick Mahomes (KC)

(min. 500 attempts)

THREE-STEP DROP

Hobbies: Hunting, going to lakes, relaxing with friends and spending time with his golden retrievers

First job: Umpired youth baseball games

If he could play another sport, what position: Baseball, either as a closing pitcher or third baseman

Favorite TV show: Friday Night Lights

Favorite movie: The Dark Knight Rises

Favorite meal: Steak and potatoes

Favorite throwback jerseys: Walter Payton, Chicago Bears; **Brett Favre, Minnesota Vikings;** Roger Maris, New York Yankees

CAREER HIGHLIGHTS

- In 2018, registered the highest completion percentage (69.6%) in Eagles single-season history
- Named second-team All-Pro by the Associated Press and earned his first career Pro Bowl nod following the 2017 season. Also finished 3rd in MVP voting, behind
 - Tom Brady and Todd Gurley II
- Led the Super Bowl LII-winning Eagles to an 11-2 record in games that he started in 2017
- Established an Eagles singleseason record with 33 passing TDs in 2017 (previously 32 by Sonny Jurgensen in 1961)
- Posted an Eagles single-season record and NFL rookie record with 379 completions in 2016





CARSON WENTZ A01 FOUNDATION

During the 2017 offseason, Wentz launched the Carson Wentz Audience of One Foundation, which is a nonprofit whose mission is to "uplift individuals and communities around the world by demonstrating God's love for His people." The foundation's signature event, an annual charity softball game with Eagles players at the home of the Philadelphia Phillies, Citizens Bank Park, has drawn more than 40,000 fans and raised over \$1.3 million for charitable initiatives over the last two years.

A major focus of the foundation is its partnership with Mission of Hope in funding and constructing the Haiti Sports Complex, a multi-purpose sports facility and education center on Mission of Hope's campus. Over 15,000 children per year will have access to education tutoring, will be provided meals and vitamins to support nutrition, and have a safe place with power and internet to study. The Audience of One Foundation has invested nearly \$1 million in funds for the Haiti Sports Complex.

The foundation's food truck program, Thy Kingdom Crumb, was launched in 2018 and has freely distributed quality food to communities in need throughout the Philadelphia area. Another example of Wentz's community outreach is an outdoor program, Camp Conquerors, which serves those with physical challenges, life-threatening illnesses and the underserved by providing various hunting and fishing opportunities.







In May 2017, Wentz befriended a boy named Lukas Kusters, who earned the nickname "Dutch Destroyer" for his fearless spirit on the football field. Lukas, who was diagnosed with a tumor in his abdomen when he was 8 years old, had received an inspirational video message from Wentz and his only wish was to thank his favorite player for the gesture.

The Eagles invited Lukas' family to the NovaCare Complex and what was supposed to be a short visit turned into hours. As part of his thank you, Lukas gave Wentz a wristband that says, "Dutch Destroyer," and Wentz has worn it every day since.



Less than two weeks after his visit, Lukas passed away at 10 years old and was buried in Wentz's jersey. Wentz wears his "Dutch Destroyer" wristband every game because Lukas' dream was to play for the Eagles, and with Wentz he can be on an NFL field every Sunday.

Wentz, who regularly keeps in touch with Lukas' family, helped share Lukas' story with ESPN's Tom Rinaldi, and weeks after the interview aired, the family raised nearly \$200,000 through wristband purchases that went towards charities that aid families fighting childhood cancer.

"It's so much deeper than football is what it comes down to. It's so much more than just a game."

MISSION OF HOPE

During the offseason, Wentz travels to Port-au-Prince, Haiti, with Mission of Hope, a Christian organization that seeks transformative change for the people of Haiti. During each mission trip, Wentz embraces the culture while sharing his faith, playing with kids and helping paint homes in the community.

"It was very eye-opening to see how much need there really is, and how they're lacking so many things materialistically. But emotionally and mentally, it was one of the most joyful communities. I think the biggest thing I learned about myself was life isn't all about stuff. Going there and seeing it gave me an entirely different perspective."





@cj_wentz



@cj_wentz11



							CAR	EER S	STATI	STIC	S								
							PASS	ING						R	USHIN	G		OFF S	NAPS
Year	Team	GP/S	Att	Cmp Pct Yds Y/A TD Int Lg Sk/Yds Rate Att Yds Avg Lg TD No Pct												Pct			
2016	Philadelphia	16/16	607	379	62.4	3,782	6.2	16	14	73t	33/213	79.3	46	150	3.3	17	2	1,127	99%
2017	2017 Philadelphia 13/13 440 265 60.2 3,296 7.5 33 7 72t 28/162 101.9 64 299 4.7 24 0 879 78%													78%					
2018	Philadelphia	11/11	401	279	69.6	3,074	7.7	21	7	58	31/202	102.2	34	93	2.7	13	0	724	66%
2019	Philadelphia	6/6	214	131	61.2	1,458	6.8	12	3	53t	10/53	94.3	21	82	3.9	19	1	411	96%
Totals		46/46	1,662	1,054	63.4	11,610	7.0	82	31	73t	102/630	92.7	165	624	3.8	24	3		
								PLA	YOFF	S									
2017	Philadelphia	0/0					F	PLACE	ON IN	JURED	RESERVE	(KNEE) 0	N 12/1:	2/17					
2018	Philadelphia	0/0	0	0		0		0	0		0/0		0	0			0	0	0%
Totals		0/0	0	0		0		0	0		0/0		0	0			0		
						ı	ADDIT	IONA	L STA	TISTI	CS								

	Fumbles/Lost: 32/12 - 2018 (9/6); 2017 (9/3); 2016 (14/3)	Receptions: 2 (both on own pass) - 4	4 vards on 10/28/18 at lax · 7	vards on 12/4/16 at Cin
--	---	--------------------------------------	--------------------------------	-------------------------

	CAREER HIGHS									
Pass Attempts	60	12/4/16 at Cin.								
Completions	36	12/4/16 at Cin.								
Passing Yards	364	11/6/16 at NYG								
Yards/Attempt	10.7	10/23/17 vs. Was.								
Passing Long	73t	9/25/16 vs. Pit.								
Passing TDs	4	4x, last: 12/10/17 at LAR								
Completion %	81.1	10/21/18 vs. Car.								
Passer Rating	128.3	10/8/17 vs. Ari.								
Rush Attempts	8	10/23/17 vs. Was.								
Rushing Yards	63	10/23/17 vs. Was.								
Rushing Long	24	9/17/17 at KC								
Rushing TDs	1	3x, last: 9/15/19 at Atl.								



NOTES TO KNOW

- Ranks 2nd among NFL QBs in passing TDs per game (2.2) since 2017, behind Patrick Mahomes (2.8)
- Has posted the 6th-best passer rating (100.5) in the NFL since 2017, behind Patrick Mahomes (111.8), Drew Brees (108.8), Russell Wilson (105.8), Deshaun Watson (104.1) and Matt Ryan (100.7) (min. 500 attempts)
- Owns the best career completion percentage (63.4%) in Eagles history and ranks 2nd in career passer rating (92.7), behind Nick Foles (93.2) (min. 1,000 attempts)
- Ranks 5th on the Eagles' all-time list with 11,610 passing yards, behind Donovan McNabb (32,873, 1999-2009), Ron Jaworski (26,963, 1977-86), Randall Cunningham (22,877, 1985-95) and Norm Snead (15,672, 1964-70)
- Has thrown 82 career TDs, which are the 6th-most in franchise history, trailing only **Donovan McNabb** (216, 1999-2009), **Ron Jaworski** (175, 1977-86), **Randall Cunningham** (150, 1985-95), **Norm Snead** (111, 1964-70) and **Tommy Thompson** (90, 1941-50)

SEASON HIGHLIGHTS

2019 - PHILADELPHIA EAGLES (6/6)

- Posted his 15th career game with 300+ passing yards after completing 26-of-40 (65.0%) attempts for 306 yards, 2 TDs, 1 INT and a 94.4 passer rating at Min. (10/13/19).
- Completed 16-of-27 (59.3%) attempts for 160 yards, 3 TDs, 0 INTs and a 113.2 passer rating while orchestrating his 5th career game-winning drive in the win at GB (9/26/19). Marked his 18th career game with a 100+ passer rating and 11th with 3+ passing TDs
- Finished with 313 yards, 3 TDs, 0 INTs and a 121.0 rating on 28-of-39 (71.8%) passing in the win vs. Was. (9/8/19). Became the first Eagles QB to complete 70.0% of his passes while recording 300+ yards, 3 TDs and 0 INTs in a single game since **Nick Foles** on 11/3/13 at Oakland



					:	2019 G	AME-B	Y-GA	ME S	TATIS	TICS	(PHILAD	ELPHIA)						
					PASSING						RUSHING					SNAPS				
Date	Орр		GP/S	Att	Cmp	Pct	Yds	Y/A	TD	Int	Lg	Sk/Yds	Rat	Att	Yds	Avg	Lg	TD	No	Pct
Sep 8	Was	W	1/1	39	28	71.8	313	8.0	3	0	53t	1/0	121.0	4	5	1.3	2	0	74	100%
Sep 15	at Atl	L	1/1	43	25	58.1	231	5.4	1	2	43	3/18	61.3	3	3	1.0	2	1	75	93%
Sep 22	Det	L	1/1	36	19	52.8	259	7.2	2	0	40	3/13	94.6	4	33	8.3	19	0	76	100%
Sep 26	at GB	W	1/1	27	16	59.3	160	5.9	3	0	20t	0/0	113.2	6	13	2.2	6	0	62	100%
Oct 6	NYJ	W	1/1	29	17	58.6	189	6.5	1	0	36	1/8	89.6	2	5	2.5	5	0	63	93%
Oct 13	at Min	L	1/1	40	26	65.0	306	7.7	2	1	45	2/14	94.4	2	23	11.5	16	0	61	94%
Oct 20	at Dal																			
Oct 27	at Buf																			
Nov 3	Chi																			
Nov 17	NE																			
Nov 24	Sea																			
Dec 1	at Mia																			
Dec 9	NYG																			
Dec 15	at Was																			
Dec 22	Dal																			
Dec 29	at NYG																			
Totals			6/6	214	131	61.2	1,458	6.8	12	3	53t	10/53	94.3	21	82	3.9	19	1	411	96%



	100+ RATING GAMES (18)	
Date	Opponent	Rating
10/8/17	vs. Arizona Cardinals (W, 34-7)	128.3
10/23/17	vs. Washington Redskins (W, 34-24)	126.3
9/25/16	vs. Pittsburgh Steelers (W, 34-3)	125.9
10/11/18	at New York Giants (W, 34-13)	122.2
9/8/19	vs. Washington Redskins (W, 32-27)	121.0
12/9/18	at Dallas Cowboys (L, 23-29) (OT)	120.3
10/28/18	at Jacksonville Jaguars (W, 24-18)	119.6
10/21/18	vs. Carolina Panthers (L, 17-20)	119.6
11/5/17	vs. Denver Broncos (W, 51-23)	118.7
10/7/18	vs. Minnesota Vikings (L, 21-23)	115.3
9/26/19	at Green Bay Packers (W, 34-27)	113.2
10/12/17	at Carolina Panthers (W, 28-23)	110.7
11/26/17	vs. Chicago Bears (W, 31-3)	109.4
11/25/18	vs. New York Giants (W, 25-22)	108.6
10/9/16	at Detroit Lions (L, 23-24)	102.8
11/11/18	vs. Dallas Cowboys (L, 20-27)	102.5
9/11/16	vs. Cleveland Browns (W, 29-10)	101.0
12/10/17	at Los Angeles Rams (W, 43-35)	100.8

SEASON HIGHLIGHTS (Continued)

- On third downs vs. Washington, completed 12-of-13 (92.3%) attempts for 197 yards, 3 TDs, 0 INTs and a 158.3 passer rating (4th career game with perfect third-down rating)
- Became just the third QB in Eagles history to throw multiple 50+ yard TDs (51 and 53 yards to **DeSean Jackson**) in a single game, joining **Donovan McNabb** (2, 11/15/04 at Dal.; 11/12/06 vs. Was.) and **Sonny Jurgensen** (2, 12/10/61 vs. NYG; 4, 12/16/62 at StL)

2018 - PHILADELPHIA EAGLES (11/11, 0/0)

- Ranked 3rd in the NFL with a franchise-record 69.6% completion percentage, trailing only **Drew Brees** (74.4%) and **Kirk Cousins** (70.1%) (min. 250 attempts)
- Finished 7th in the NFL with a career-high 102.2 passer rating, behind Drew Brees (115.7), Patrick Mahomes (113.8),
 Russell Wilson (110.9), Matt Ryan (108.1), Philip Rivers (105.5) and Deshaun Watson (103.1) (min. 250 attempts)
- Led consecutive game-tying TD drives on the Eagles' final two possessions to force overtime at Dal. (12/9/18).
 Posted a career-high 139.3 fourth-quarter passer rating (min. 10 attempts)
- Generated his fourth career fourth-quarter comeback in the win vs. NYG (11/25/18). Helped the Eagles erase a 19-3 first-half deficit, resulting in the team's largest come-frombehind victory since 9/7/14 vs. Jacksonville (17 points)
- Joined **Peyton Manning** (9/30/12-10/18/12) as the only QBs in NFL history to record 30+ attempts and a 115.0+ passer rating in 4 straight games (119.6 on 10/28/18 at Jax.; 119.6 on 10/21/18 vs. Car.; 122.2 on 10/11/18 at NYG; 115.3 on 10/7/18 vs. Min.)





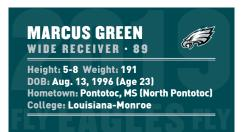
ROBERT DAVIS WIDE RECEIVER · 14 Height: 6-3 Weight: 210 DOB: April 2, 1995 (Age 24) Hometown: Warner Robins, GA (Northside) College: Georgia State

BIRDSEED: Attended Northside H.S. in Warner Robins, Ga., where his contributions as a blocker were key for the Eagles' triple-option attack ... Was also a standout basketball player ... Majored in kinesiology ... Cousin of NFL linebacker Thomas Davis

COLLEGE HIGHLIGHTS: Played collegiately at Georgia State from 2013-16, becoming the second NFL draft pick in program history (Ulrick John, 2014) ... Finished career as Georgia State's career leader in receptions (222) and receiving yards (3,391) in 49 career games, becoming the first three-time all-conference selection in Georgia State annals ... Finished his career second to only T.Y. Hilton in career receiving yards in Sun Belt Conference history

TRANSACTIONS: 2019 - Drafted by WAS in 6th round (209th overall) ... 9/2/17 - Waived by WAS ... 9/3/17 - Signed by WAS to practice squad ... 12/4/17 - Signed by WAS to active roster from the practice squad ... 8/13/18 - Placed on Injured Reserve (knee) ... 9/7/19 - Waived by WAS ... 9/10/19 - Signed by WAS to practice squad 9/13/19 - Promoted by WAS to actice roster ... 10/1/19 - Waived by WAS ... 10/7/19 - Signed by PHI to practice squad





BIRDSEED: Green was a four-year football letterwinner at North Pontotoc High School ... Earned five letters in basketball, as he played with the varsity squad starting in eighth grade ... Enjoys playing video games ... Active in Fellowship of Christian Athletes and is a drummer at church

COLLEGE HIGHLIGHTS: Appeared in 48 games at Louisiana-Monroe ... As a redshirt freshman in 2015, Green hauled in five 30-plus yard catches, including a 48-yarder on his first collegiate catch (vs. Nicholls State) and a 49-yarder in the final game ... Totaled 50 receptions, 855 receiving yards, and 8 TDs his senior year ... Finished his Warhawk career tied for third in school history in receiving touchdowns with 23, third in career receptions with 202, and second in career receiving yards with 2,698

TRANSACTIONS: 2019 - Drafted by ATL in 6th round (203rd overall) ... Signed 4-year contract ... **8/31/19** - Waived by ATL ... **9/1/19** - Signed by PHI to practice squad





BIRDSEED: Ajene (pronounced uh-JAY-nay) made 2013 Prep Star All-West, Cal-Hi Sports All-State second team and All-L.A. City Division I Player of the Year as a senior QB, WR and DB at Crewnshaw (CA) High School ... Also played basketball at Crenshaw ... Ajene received his bachelor's degree in communication at USC

COLLEGE HIGHLIGHTS: Played collegiately at USC (2014-18), where he was a standout defensive back ... Finished his career with 144 tackles (86 solo), 6.5 TFL, 1.0 sack, 6 INTs (including 3 TDs), 16 PDs, 1 FF and 2 FRs in 41 games ... As a senior in 2018, posted a career-high-tying 58 tackles (34 solo) along with 1 INT-TD, 6 PDs and 1 FF in 12 games ... Produced a career-high-tying 58 tackles (35 solo), a career-high 3 INTs (including 1 TD), 6 PDs and 1 FR in 14 games as a junior in 2018

TRANSACTIONS: 2019 - Signed by PHI as undrafted free agent ... **8/30/19** - Waived by PHI ... **9/12/19** - Signed by PHI to practice squad ... **10/1/19** - Released by PHI ... **10/8/19** - Signed by PHI to practice squad





BRUCE HECTOR DEFENSIVE TACKLE · 90 Height: 6-2 Weight: 296 DOB: Oct. 7, 1994 (Age 24) Hometown: Tampa, FL (Robinson) College: South Florida

BIRDSEED: Hector was a versatile two-way lineman at Robinson (FL) High School, where he earned first-team all-state accolades from the *Associated Press* ... Hector, who is the son of Monica Lockett, graduated from USF with a degree in health sciences.

SEASON HIGHLIGHTS: 2018 (PHILADELPHIA EAGLES - 8/0, 0/0) - Registered a half-sack of Panthers QB **Cam Newton** for an 11-yard loss vs. Car. [10/21/18]

COLLEGE HIGHLIGHTS: In 43 career games (24 starts) at South Florida, posted 18.0 career sacks to finish tied for 4th all-time on the Bulls' career sacks list ... Earned All-AAC honors after posting a career-high 7.0 sacks as a senior in 2017. Also totaled 38 tackles (26 solo), including 13 TFL, 1 FF, 1 PD and a blocked kick

TRANSACTIONS: 2018 - Signed by PHI as UDFA ... **10/2/18** - Waived by PHI ... **10/4/18** - Signed by PHI to practice squad ... **10/19/18** - Signed by PHI from practice squad to active roster ... **10/30/18** - Waived by PHI ... **11/2/18** - Signed by PHI to practice squad ... **12/8/18** - Signed by PHI from practice squad to active roster ... **8/22/19** Traded to ARI in exchange for S Rudy Ford ... **8/31/19** - Released by ARI ... **9/1/19** - Signed by PHI to practice squad





BIRDSEED: Was one of eight finalist for South Carolina's 2010 Mr. Football ... Voted as the Class 4A Running Back of the Year by the South Carolina Coaches Association ... Led the state of South Carolina in rushing yards with 2,345 yards on 251 carries and scored 27 TDs ... Graduated with a degree in recreation and sport management

SEASON HIGHLIGHTS: 2018 (NEW YORK JETS - 3/0) - Had two carries for 19 yards ... **2017 (DENVER BRONCOS - 5/0)** - scored his first NFL touchdown against KC (12/31/18)

COLLEGE HIGHLIGHTS: Set the NCAA Division 1 record by scoring at least one touchdown in 35 consecutive games ... Scored 58 TDs over that span ... Is Coastal Carolina's all-time leader in rushing yards (4,635), rushing TDs (58), most 100-yard rushing games (25), all purpose yards (5,556), points scored (386), and touchdowns scored (64) ... 2016 Walter Payton Award National Offensive Player of the Year Finalist

TRANSACTIONS: 2017 - Drafted by DEN in 6th round (203rd overall) ... 5/12/17 - Signed to 4-year contract ... 9/1/18 - Waived by DEN ... 9/3/18 - Signed by NYJ to practice squad ... 10/27/18 - Promoted by NYJ from practice squad to 53-man roster ... 11/2/18 - Waived by NYJ ... 11/7/18 - Signed by NYJ to practice squad ... 12/14/18 - Promoted by NYJ from practice squad to 53-man roster ... 7/23/19 - Released by NYJ ... 7/24/19 - Claimed off waivers by MIN ... 8/31/19 - Waived by MIN ... 10/14/19 - Signed by PHI to practice squad





BIRDSEED: Lauletta (pronounced LAW-let-uh) prepped at Downington East High School before attending the University of Richmond ... Member of the National Honor Society ... Special Olympics volunteer and Co-founder of Pass It On Program, which donated new and gently used sports equipment to the Boys and Girls Club of Philadelphia

SEASON HIGHLIGHTS: 2018 (NEW YORK GIANTS · 2/0) - Made his NFL debut at Was. [12/9] ... Became the first Giants rookie quarterback to throw a regular-season pass since Eli Manning in 2004

COLLEGE HIGHLIGHTS: Lauletta played in 40 games for Richmond from 2013-17 ... Redshirted in 2014 ... Completed 758-of-1,194 passes (63.5%) for 10,465 yards, 73 TDs and 35 INTs ... His 3,737 passing yards in 2017 are the 2nd-highest total in school history ... CAA Offensive Player of the Year and first-team All-CAA in 2017 ... Named the Most Valuable Player at the Reese's Senior Bowl after completing 8-of-12 passes for 198 yards and 3 TDs

TRANSACTIONS: 2018 - Drafted by NYG in 4th round (108th overall) ... Signed 4-year contract ... **8/31/19** - Waived by NYG ... **9/1/19** - Signed by PHI to practice squad





SUA OPETA OFFENSIVE GUARD · 78 Height: 6-4 Weight: 305 DOB: Aug. 15, 1996 (Age 23) Hometown: Stansbury Park, UT (Stansbury) College: Weber State

BIRDSEED: Attended Stansbury Park (UT) High School, where he received all-state and all-region honors ... Is the son of Amerika and Christy Opeta ... Has a twin brother, Isaia, and a sister, Malia ... Graduated from Weber State with a degree in human performance management ... Full name: Iosua Opeta (pronounced YO-sue-a O-pet-a)

career at Weber State, including every contest in his final three seasons ... A two-time All-America and two-time first-team All-Big Sky honoree ... As a senior in 2018, was voted a consensus All-American as well as first-team All-Big Sky after starting all 13 games and serving as a team captain ... Part of a Wildcat team that won 10 games and a conference title and earned the No. 2 seed in the FCS playoffs ... Started all 14 games as a junior in 2017 duirng Weber State's historic season that included a Big Sky title, a school-record 11 wins and two wins in the FCS playoffs ... Earned All-America and All-Big Sky accolades ... As a sophomore in 2016, started all 12 games on the offensive line after moving from the defensive side of the ball in spring practice

TRANSACTIONS: 2019 - Signed by PHI as UDFA ... **8/31/19** - Waived by PHI ... **9/1/19** - Signed by PHI to practice squad





BIRDSEED: Perkins attended Gahr (CA) High School and during his senior year he was a first-team all-area selection after catching 70 passes for 1,072 yards and 11 TDs ... In the top game of his senior year, Perkins caught 12 passes for 170 yards and 2 TDs.

SEASON HIGHLIGHTS: 2018 (PHILADELPHIA EAGLES • 9/1, 0/0) - Posted career highs in receptions (4) and receiving yards (57) at TB (9/16/18), including a career-long 30-yard catch from **Nick Foles** in the fourth quarter ... 2016 (ATLANTA FALCONS • 8/1, 3/0) - Caught his first career TD on a 26-yard pass from **Matt Ryan** to cap Atlanta's opening drive at Car. (12/24/16) Recorded his first career catch in the first quarter vs. SF (12/18/16)

COLLEGE HIGHLIGHTS: Totaled 66 receptions for 911 yards (13.8 avg.) and 9 TDs in 27 career games at Washington

TRANSACTIONS: 2016 - Signed by ATL as UDFA ... **9/2/17** - Waived by ATL ... **9/3/17** - Signed by ATL to practice squad ... **10/11/17** - Released by ATL ... **1/15/18** - Signed by PHI to reserve/future contract ... **11/16/18** - Placed on Injured Reserve (knee) ... **8/31/19** - Waived by PHI ... **9/1/19** - Signed by PHI to practice squad





BIRDSEED: Attended Thousand Oaks (CA) High School and received all-conference and all-county honors ... Also named to the All-CIF Northern Division team and earned Thousand Oaks' Defensive MVP honors ... Is the son of Steve and Kim Singleton and has three siblings ... Majored in criminal justice studies at Montana State

CFL HIGHLIGHTS: Played three seasons with the CFL's Calgary Stampeders, amassing 311 tackles, 4.0 sacks, 1 INT and 6 FFs along with 17 special teams stops in 54 career games ... Posted a career-high-tying 123 tackles in 2017 and 2018

COLLEGE HIGHLIGHTS: A three-year starter at LB who totaled 246 tackles, 31.5 TFLs and 4 INTs over his final two seasons with the Bobcats ... Entered the 2014 season on the CFPA National Watch List as one of the top players in the FCS at his position

TRANSACTIONS: 2015 - Signed by SEA as UDFA ... 8/5/15 - Waived by SEA ... 8/14/15 - Signed by SEA ... 9/5/15 - Waived by SEA ... 9/9/15 - Signed by NE to practice squad ... 9/16/15 - Released by NE from practice squad ... 11/26/15 - Signed by SEA to practice squad ... 12/15/15 - Released by SEA from practice squad ... 12/22/15 - Signed by MIN to practice squad ... 1/11/16 - Signed by MIN to reserve/future contract ... 4/13/16 - Waived by MIN ... 1/8/19 - Signed by PHI to reserve/future contract ... 8/31/19 - Waived by PHI ... 9/1/19 - Signed by PHI to practice squad







BIRDSEED: Led Texas' Class 4A with 4,202 passing yards and 39 TDs against 5 INTs as a senior at John Tyler (TX) High School ... Also added 861 rushing yards and 13 TDs on 170 carries ... As a junior, threw for 3,596 yards and 32 TDs against 5 INTs and rushed 207 times for 1,212 yards and 18 TDs ... Majored in kinesiology at Houston

AAF HIGHLIGHTS: Caught 22 passes for 214 yards and had 1 punt return TD with the AAF's San Antonio Commanders in 2019

SEASON HIGHLIGHTS: 2019-PHILADELPHIA EAGLES (1/0) - Recorded 1 special teams tackle in his NFL debut vs. Det. [9/22/19] ... **2017- (PHILADELPHIA EAGLES · 0/0)** - Spent majority of the season (including playoffs) on the Eagles practice squad during their **Super Bowl LII**-winning campaign

COLLEGE HIGHLIGHTS: Produced the most rushing yards (2,375) by a QB in Houston history and tied for the most rushing TDs (39) **TRANSACTIONS:** 2017 - Signed by PHI as UDFA ... 9/2/17 - Waived by PHI ... 9/3/17 - Signed by PHI to practice squad ... 9/12/17 - Released by PHI from practice squad ... 9/18/17 - Signed by PHI to practice squad ... 2/7/18 - Signed by PHI to reserve/future contract... 9/1/18 - Waived by PHI ... 9/2/18 - Signed by PHI to practice squad ... 9/7/18 - Released by PHI from practice squad ... 4/9/19 - Signed by PHI ... 8/31/19 - Waived by PHI ... 9/1/19 - Signed by PHI to practice squad ... 9/21/19 - Promoted by PHI from practice squad to 53-man roster ... 9/24/19 - Waived by PHI ... 9/26/19 - Signed by PHI to practice squad

PHILADELPHIA 32, WASHINGTON 27

SUNDAY, SEPTEMBER 8, 2019 - LINCOLN FINANCIAL FIELD



POST-GAME NOTES

FIRST IMPRESSIONS: KICKOFF WEEKEND

■ Doug Pederson joined Greasy Neale (6, 1942-47) as the only head coaches in franchise history to win 4 straight season-opening contests. Additionally, Pederson is now tied with Joe Kuharich (4, 1964-67) as the only Eagles head coaches to win their first 4 home openers with the team.

DESEAN JACKSON'S RETURN TO PHILADELPHIA

- DeSean Jackson became just the fourth player in Eagles history to catch multiple 50+ yard TDs (51 and 53 yards) in a single game, joining Timmy Brown (12/16/62 at StL), Ben Hawkins (12/3/67 at Was.) and Tommy McDonald (12/18/60 at Was.; 12/16/62 at StL).
- Jackson has now registered 31 career 50+ yard TDs, which ranks 2nd in NFL history and is only 5 TDs shy of Pro Football Hall of Famer Jerry Rice (36, 1985-2004).
- Jackson (364 career receptions with Philadelphia) surpassed Mike Quick (363, 1982-90) for sole possession of 8th place on the Eagles' all-time receptions list.

CARSON WENTZ POSTS 300+ YARD, 3-TD PERFORMANCE

- Carson Wentz became just the third QB in Eagles history throw multiple 50+ yard TDs in a single game, joining Donovan Mc-Nabb (2, 11/15/04 at Dal.; 2, 11/12/06 vs. Was.) and Sonny Jurgensen (2, 12/10/61 vs. NYG; 4, 12/16/62 at StL).
- Wentz (10,465 career passing yards) moved into 5th place on the Eagles' all-time passing yardage list, surpassing Tommy Thompson (10,240, 1941-50).

GAME-SPECIFIC NOTES

- The Eagles scored 25 unanswered points during the third and fourth quarters. Philadelphia's 25 points were the most second-half points scored by the Eagles since 11/19/17 at Dal. (30 points).
- The Eagle's 436 total net yards tied for the 5th-most by the Eagles under Doug Pederson, trailing only 12/23/18 vs. Hou. (519 yards), 12/10/17 at LAR (455), 10/1/17 at LAC (454) and 11/6/16 at NYG (443).



TEAM STATISTICS									
	WASHINGTON	PHILADELPHIA							
First Downs	15	22							
Net Yards Gained	398	436							
Rushes/Yards	13/28	31/123							
Net Yards Passing	370	313							
Att/Comp/INT	44/30/0	39/28/0							
Sacked/Yards Lost	1/10	1/0							
Punts/Average	5/54.4	3/51.3							
Fumbles/Lost	0/0	0/0							
Penalties/Yards	12/96	6/55							
Time of Possession	25:33	34:27							
3rd-Down Efficiency	5/13	11/17							
Turnover Ratio	EVEN	EVEN							

	SCORING RECAP								
Team	Qtr.	Time	Play Description (Extra Point) (Drive Info)	Redskins	Eagles				
Redskins	1	10:54	V.Davis 48 yd. pass from C.Keenum (D.Hopkins kick) (7-80, 4:06)	7	0				
Redskins	1	2:48	D.Hopkins 41 yd. FG (11-57, 5:55)	10	0				
Redskins	2	9:57	T.McLaurin 69 yd. pass from C.Keenum (D.Hopkins kick) (2-71, 0:52)	17	0				
Eagles	2	4:19	D.Jackson 51 yd. pass from C.Wentz (J.Elliott kick) (5-62, 1:28)	17	7				
Redskins	2	0:00	D.Hopkins 48 yd. FG (9-41, 1:41)	20	7				
Eagles	3	7:50	A.Jeffery 5 yd. pass from C.Wentz (J.Elliott kick) (12-75, 7:10)	20	14				
Eagles	3	5:07	D.Jackson 53 yd. pass from C.Wentz (J.Elliott kick) (3–53, 0:15)	20	21				
Eagles	4	14:55	A.Jeffery 2 yd. run (D.Sproles run) (9-71, 4:42)	20	29				
Eagles	4	3:10	J.Elliott 22 yd. FG (19-74, 8:55)	20	32				
Redskins	4	0:06	T.Quinn 4 yd. pass from C.Keenum (D.Hopkins kick) (15-75, 3:04)	27	32				

EAGLES INDIVIDUAL STATISTICS

RUSHING: D.Sproles 9-47, J.Howard 6-44, M.Sanders 11-25, C.Wentz 4-5, A.Jeffery 1-2-1TD

RECEIVING: D.Jackson 8-154-2TDs, Z.Ertz 5-54, A.Jeffery 5-49-1TD, D.Sproles 3-16, D.Goedert 2-16, N.Agholor 2-11, J.Howard 2-11. M.Sanders 1-2

PASSING: C.Wentz 28-39-313-3TDs-0

INTERCEPTIONS: NONE
SACKS: T.Jernigan 1.0
FIELD GOALS: J.Elliott (22G)

REDSKINS INDIVIDUAL STATISTICS

RUSHING: D.Guice 10-18, C.Thompson 3-10

RECEIVING: C.Thompson 7-68, T.McLaurin 5-125-1TD, V.Davis 4-59-1TD, P.Richardson 4-36, T.Quinn 4-33-1TD, D.Guice 3-20. K.Harmon 2-31. J.Sprinkle 1-8

PASSING: C. Keenum 30-44-380-3TDs-0

INTERCEPTIONS: NONE SACKS: C.McKinzy 1.0

FIELD GOALS: D. Hopkins (41G, 48G)

PHILADELPHIA 20, ATLANTA 24

SUNDAY, SEPTEMBER 15, 2019 - MERCEDES-BENZ STADIUM



POST-GAME NOTES

OFFENSIVE NOTES

- With 4:57 remaining in the third quarter, Carson Wentz finished a 6-play, 27-yard scoring drive with a 4-yard TD pass to Nelson Agholor on fourth-and-goal to cut the Eagles' deficit to 12-17. It was the first passing TD Wentz has hit on fourth down since throwing his franchise-record-breaking 33rd TD of the 2017 season on 12/10/17 at L.A. Rams. Overall, it was Wentz's 4th career passing TD on fourth down.
- Agholor posted a team-high-tying 8 receptions for a team-best 107 yards (13.4 avg.) and 1 TD. Agholor's 8 catches were his most in a single game since 9/16/18 at Tampa Bay (also 8) and his 107 yards marked his 3rd career 100+ yard performance
- Zach Ertz registered 8 catches for 72 yards and now has 450 career receptions, which are the 3rd most in Eagles history, trailing only Harold Carmichael (589, 1971-83) and Pete Retzlaff (452, 1956-66).
- Josh McCown made his Eagles debut when he relieved Wentz for 6 plays during the second quarter. According to ESPN Stats & Info, McCown joined Ryan Fitzpatrick as the only players in NFL history to throw a pass for 8 different teams.
- Philadelphia's defense forced 3 turnovers (all INTs), limited Atlanta's defense to just 3-of-10 (30%) on third downs and held the Falcons to just 57 rushing yards. The Eagles recorded 3+ INTs in a single game for the first time since picking off Cowboys QB Dak Prescott 3 times on 11/19/17 at Dallas (W, 37-19) (4th such performance since 2016).

DEFENSIVE & SPECIAL TEAMS NOTES

- Philadelphia's defense forced 3 turnovers (all INTs), limited Atlanta's defense to just 3-of-10 (30%) on third downs and held the Falcons to just 57 rushing yards. The Eagles recorded 3+ INTs in a single game for the first time since picking off Cowboys QB Dak Prescott 3 times on 11/19/17 at Dallas (W, 37-19).
- Sidney Jones recorded his 1st career INT when he picked off Falcons QB Matt Ryan on second-and-10 with 0:41 remaining in the first half.
- Nathan Gerry picked off Ryan in the end zone on a second-down pass intended for TE Austin Hooper in the third quarter, resulting in a touchback. The interception was the 2nd of Gerry's career.



TEAM STATISTICS									
	PHILADELPHIA	ATLANTA							
First Downs	18	19							
Net Yards Gained	286	367							
Rushes/Yards	21/49	17/57							
Net Yards Passing	237	310							
Att/Comp/INT	48/28/2	43/27/3							
Sacked/Yards Lost	3/18	1/10							
Punts/Average	4/52.3	3/39.3							
Fumbles/Lost	1/1	1/0							
Penalties/Yards	7/60	10/58							
Time of Possession	32:54	27:06							
3rd-Down Efficiency	9/18	3/10							
Turnover Ratio	EVEN	EVEN							

■ Cameron Johnston recorded punts of 54, 57, 46 and 52 yards to post a 52.3 gross average and 49.3 net average. His 52.3 gross average was the 2nd-best single-game mark of his career [56.0 average on 9/16/18 at Tampa Bay] and his 49.3 net average was his 2nd-highest as well [52.3 average on 12/16/18 at L.A. Rams].

	SCORING RECAP							
Team	Qtr.	Time	Play Description (Extra Point) (Drive Info)	Eagles	Falcons			
Falcons	1	9:28	M.Bryant 50 yd. FG (11-43, 5:32)	0	3			
Eagles	2	10:45	J.Elliott 34 yd. FG (9-27, 4:45)	3	3			
Falcons	2	4:56	C.Ridley 34 yd. pass from M.Ryan (M.Bryant kick) (5-65, 2:31)	3	10			
Eagles	2	0:00	J.Elliott 41 yd. FG (8-18, 0:43)	6	10			
Falcons	3	13:23	J.Jones 4 yd. pass from M.Ryan (M.Bryant kick) (3-33, 1:28)	6	17			
Eagles	3	4:57	N.Agholor 4 yd. pass from C.Wentz (run failed) (6-27, 3:08)	12	17			
Eagles	4	3:13	C.Wentz 1 yd. run (C.Wentz-Z.Ertz pass) (13-73, 8:29)	20	17			
Falcons	4	2:10	J.Jones 54 yd. pass from M.Ryan (M.Bryant kick) (6-75, 1:03)	20	24			

EAGLES INDIVIDUAL STATISTICS

RUSHING: M.Sanders 10-28, J.Howard 8-18, C.Wentz 3-3-1TD

RECEIVING: N.Agholor 8-107-1TD, Z.Ertz 8-72, M.Hollins 5-50, M.Sanders 3-9, D.Sproles 2-5, J.Howard 1-8, J.Arcega-White-side 1-4

PASSING: C.Wentz 25-43-231-1TD-2, J.McCown 3-5-24-0TDs-0

INTERCEPTIONS: R.Darby 1-13, S.Jones 1-1, N.Gerry 1-0

SACKS: A.Sendejo 1.0

FIELD GOALS: J.Elliott (34G, 41G)

FALCONS INDIVIDUAL STATISTICS

RUSHING: I.Smith 4-32, D.Freeman 11-22, M.Ryan 2-3

RECEIVING: C.Ridley 8-105-1TD, J.Jones 5-106-2TDs, A.Hooper 4-34, M.Sanu 4-16, D.Freeman 3-42, I.Smith 2-13, L.Stocker 1-4

PASSING: M.Ryan 27-43-320-3TDs-3

INTERCEPTIONS: D.Trufant 2-10

SACKS: V.Beasley 1.0, A.Clayborn 1.0, G.Jarrett 1.0

FIELD GOALS: M.Bryant (50G, 50WL)

PHILADELPHIA 24, DETROIT 27

SUNDAY, SEPTEMBER 22, 2019 - LINCOLN FINANCIAL FIELD



POST-GAME NOTES

ERTZ CLIMBS EAGLES' ALL-TIME RECEPTIONS LIST

- Zach Ertz (454 career receptions) surpassed Pete Retzlaff (452, 1956-66) for sole possession of 2nd place on the Eagles' all-time receptions list, trailing only Harold Carmichael (589, 1971-83).
- Ertz eclipsed 5,000+ career receiving yards (5,017), becoming just the fourth TE in NFL history to accomplish the feat in their first 94 career games, joining Travis Kelce (75 games), Rob Gronkowski (81 games) and Antonio Gates (90 games). Ertz also climbed past Brent Celek (4,998, 2007-17) for the 8th-most receiving yards in franchise history (next: Bobby Walston (1951-62) 5,363).

ERTZ CLIMBS EAGLES' ALL-TIME RECEPTIONS LIST

- Miles Sanders contributed a career-long 40-yard reception on the Eagles' opening drive, marking the longest catch by an Eagles rookie RB since LeSean McCoy posted a 45-yard reception on 11/8/09 vs. Dallas. It is the longest reception by an NFL rookie RB since Saquon Barkley (NYG) on 10/11/18 vs. Philadelphia (55 yards).
- Nelson Agholor posted a season-high-tying 8 catches for 50 yards and 2 TDs. He is the fifth player in Eagles history to log 8+ receptions and 1+ TD in back-to-back games, joining Terrell Owens (9/25/05-10/2/05), Irving Fryar (11/3/96-11/10/96), Mike Quick (11/24/85-12/1/85) and Bud Grant (11/30/52-12/7/52).
- Agholor registered the 2nd multi-TD performance of his career and first since 12/30/18 at Washington. He now has 6 receiving TDs in his last 5 regular-season games.
- With 1:53 remaining in the game and the Eagles trailing, 24-27, Malcolm Jenkins blocked a 46-yard FG attempt by Lions K Matt Prater to keep the deficit at 3 points. Jenkins became the first Eagle to block a FG since Treyvon Hester in the 2018 NFC Wild Card on 1/6/19 at Chicago (Bears K Cody Parkey).
- The Eagles rushed for a season-high 127 yards and averaged 4.2 yards per attempt.



TEAM STATISTICS									
	DETROIT	PHILADELPHIA							
First Downs	16	22							
Net Yards Gained	287	373							
Rushes/Yards	28/86	30/127							
Net Yards Passing	201	246							
Att/Comp/INT	32/18/0	36/19/0							
Sacked/Yards Lost	0/0	3/13							
Punts/Average	5/45.2	3/48.0							
Fumbles/Lost	0/0	3/2							
Penalties/Yards	9/61	4/30							
Time of Possession	27:42	32:18							
3rd-Down Efficiency	6/14	7/13							
Turnover Ratio	+2	-2							

	SCORING RECAP								
Team	Qtr.	Time	Play Description (Extra Point) (Drive Info)	Lions	Eagles				
Eagles	1	11:28	J.Elliott 25 yd. FG (9-69, 3:32)	0	3				
Lions	1	11:14	J.Agnew 100 yd. kickoff return (M.Prater kick) (0-0, 0:14)	7	3				
Eagles	1	6:15	J.Howard 1 yd. run (J.Elliott kick) (9-75, 4:59)	7	10				
Lions	2	14:09	K.Johnson 1 yd. run (M.Prater kick) (13-75, 7:06)	14	10				
Lions	2	3:29	M.Prater 25 yd. FG (5-44, 1:21)	17	10				
Lions	2	0:57	M.Prater 33 yd. FG (4-7, 0:54)	20	10				
Eagles	3	4:15	N.Agholor 20 yd. pass from C.Wentz (J.Elliott kick) (6-47, 2:44)	20	17				
Lions	4	14:53	M.Jones 12 yd. pass from M.Stafford (M.Prater kick) (9-75, 4:22)	27	17				
Eagles	4	6:59	N.Agholor 2 yd. pass from C.Wentz (J.Elliott kick) (10–80, 4:32)	27	24				

EAGLES INDIVIDUAL STATISTICS

RUSHING: M.Sanders 13-53, J.Howard 11-37-1TD, C.Wentz 4-33, D.Sproles 2-4

RECEIVING: N.Agholor 8-50-2TDs, Z.Ertz 4-64, M.Hollins 4-62, M.Sanders 2-73, J.Arcega-Whiteside 1-10

PASSING: C.Wentz 19-36-259-2TDs-0

INTERCEPTIONS: NONE

SACKS: NONE

FIELD GOALS: J.Elliott (25G)

LIONS INDIVIDUAL STATISTICS

RUSHING: J.McKissic 1-44, K.Johnson 20-36-1TD, T.Johnson 4-5, M.Stafford 3-1

RECEIVING: M.Jones 6-101-1TD, D.Amendola 4-37, K.Golladay 2-17, L.Thomas 1-15, J.James 1-13, N.Bawden 1-10, K.Johnson 1-7, T.Hockenson 1-1, T.Johnson 1-0

PASSING: M.Stafford 18-32-201-1TD-0

INTERCEPTIONS: NONE

SACKS: T.Flowers 1.0, D.Harrison 1.0, C.Jones 1.0

FIELD GOALS: M. Prater (25G, 33G, 46B)

PHILADELPHIA 34, GREEN BAY 27

THURSDAY, SEPTEMBER 26, 2019 - LAMBEAU FIELD




POST-GAME NOTES

BIRDS ON PRIMETIME, THURSDAY NIGHT FOOTBALL

- Philadelphia is one of just four NFL teams with an undefeated record (4-0) on Thursday Night Football since 2016, joining L.A. Chargers, Pittsburgh and Seattle. Overall, the Eagles are now 5-0 in Thursday games under Doug Pederson (also won Thursday season opener vs. Atlanta in 2018).
- Philadelphia now owns a 3-0 record in Thursday Night Football road games since 2016

POST-GAME NOTES

- Miles Sanders' career-long 67-yard kickoff return was the longest by an Eagles rookie since Wendell Smallwood's 86-yard kickoff return TD on 10/16/16 at Washington. It was the longest by any Eagle since Josh Huff's 98-yard kickoff return TD on 10/23/16 vs. Minnesota.
- Derek Barnett recorded his 3rd career strip-sack (including playoffs). His previous two such instances occurred in the 2017 NFC Championship Game on 1/21/18 vs. Minnesota (Case Keenum) as well as on 11/19/17 at Dallas (Dak Prescott).
- Jordan Howard matched a career high with 3 offensive TDs (last: 12/4/16 vs. San Francisco with Chicago, all rushing). Howard became the first Eagles RB to record 3+ offensive TDs in a single game since LeSean McCoy on 12/18/11 vs. N.Y. Jets.
- The Eagles sealed the 34-27 victory with a Nigel Bradham INT with :28 remaining in regulation. Bradham picked off a pass intended for Marquez Valdes-Scantling in the endzone and returned it to the Philadelphia 21-yard line. The interception was Aaron Rodgers' first INT of the season, which came after 212 consecutive passes without an INT.
- Carson Wentz registered 3+ passing TDs for the 11th time of his NFL career and first since 12/9/18 at Dallas. Wentz's 11 career games with 3+ passing TDs are the 4th-most by an NFL QB since 2017, behind Patrick Mahomes (13), Russell Wilson (13) and Tom Brady (12).
- According to Elias Sports, Philadelphia delivered Aaron Rodgers (58-1-1) his first career loss at home in a game in which the Packers held a lead of 10+ points (led 10-0 in the first quarter).



TEAM STATISTICS									
	PHILADELPHIA	GREEN BAY							
First Downs	24	31							
Net Yards Gained	336	491							
Rushes/Yards	33/176	20/77							
Net Yards Passing	160	422							
Att/Comp/INT	27/16/0	53/34/1							
Sacked/Yards Lost	0/0	1/8							
Punts/Average	4/41.8	2/41.5							
Fumbles/Lost	0/0	1/1							
Penalties/Yards	9/93	5/50							
Time of Possession	27:39	32:21							
3rd-Down Efficiency	5/9	6/11							
Turnover Ratio	+2	-2							

	SCORING RECAP								
Team	Qtr.	Time	Play Description (Extra Point) (Drive Info)	Eagles	Packers				
Packers	1	10:31	A.Jones 3 yd. run (M.Crosby kick) (5-89, 2:18)	0	7				
Packers	2	14:01	M.Crosby 30 yd. FG (15-78, 8:01)	0	10				
Eagles	2	11:48	A.Jeffery 6 yd. pass from C.Wentz (J.Elliott kick) (5-34, 2:13)	7	10				
Packers	2	8:24	M.Crosby 31 yd. FG (7-63, 3:24)	7	13				
Eagles	2	2:45	D.Goedert 3 yd. pass from C.Wentz (J.Elliott kick) (11-60, 5:39)	14	13				
Eagles	2	0:59	J.Howard 1 yd. run (J.Elliott kick) (4-17, 0:54)	21	13				
Packers	2	0:09	G.Allison 19 yd. pass from A.Rodgers (M.Crosby kick) (7-70, 0:50)	21	20				
Eagles	3	9:12	J.Howard 20 yd. pass from C.Wentz (pass failed) (8-76, 3:43)	27	20				
Packers	3	3:16	J.Graham 14 yd. pass from A.Rodgers (M.Crosby kick) (8-72, 3:34)	27	27				
Eagles	4	14:13	J.Howard 2 yd. run (J.Elliott kick) (8-75, 4:03)	34	27				

EAGLES INDIVIDUAL STATISTICS

RUSHING: J.Howard 15-87-2TDs, M.Sanders 11-72, C.Wentz 6-13, D.Sproles 1-4

RECEIVING: Z.Ertz 7-65, A.Jeffery 3-38-1TD, J.Howard 3-28-1TD, D.Goedert 2-16-1TD, M.Hollins 1-13

PASSING: C.Wentz 16-27-160-3TDs-0

INTERCEPTIONS: N.Bradham 1-22

SACKS: D.Barnett 1.0 **FIELD GOALS:** NONE

PACKERS INDIVIDUAL STATISTICS

RUSHING: A.Rodgers 5-46, A.Jones 13-21-1TD, G.Allison 1-7, D.Vitale 1-3

RECEIVING: D.Adams 10-180, J.Graham 6-61-1TD, A.Jones 6-37, G.Allison 3-52-1TD, M.Valdes-Scantling 3-47, M.Lewis 2-19, D.Vitale 2-15, R.Tonyan 1-11, J.Williams 1-0

PASSING: A.Rodgers 34-53-422-2TDs-1

INTERCEPTIONS: NONE

SACKS: NONE

FIELD GOALS: M.Crosby (30G, 31G)

PHILADELPHIA 31, N.Y. JETS 6

SUNDAY, OCTOBER 6, 2019 - LINCOLN FINANCIAL FIELD



POST-GAME NOTES

DEFENSE SHINES IN EAGLES' 31-6 VICTORYT

- Philadelphia became the first team in NFL history to record 10.0+ sacks, a fumble recovery TD and an INT-TD in the same game. The Eagles recorded a fumble recovery TD and INT-TD in the same game for just the seventh time in team history, joining 11/12/90 vs. Washington, 12/3/89 at N.Y. Giants, 12/12/54 vs. N.Y. Giants, 12/7/52 vs. Dallas, 10/29/50 vs. Washington and 10/31/43 vs. Chicago Cardinals).
- The Eagles' 10.0 sacks against the Jets are tied for the 2ndmost in single-game franchise history (also 9/23/07 vs. Detroit), trailing only an 11.0-sack performance on 9/15/91 at Dallas.
- Brandon Graham led the defense with a career-high 3.0 sacks.
 He is the first Eagles player to register 3.0 sacks in a single game since Fletcher Cox on 12/30/18 at Washington.
- Orlando Scandrick finished the game with a career-high 2.0 sacks (both strip-sacks) and a fumble recovery TD. Scandrick became just the fifth NFL defensive back since 1993 to record 2.0+ sacks and 2.0+ FFs in a single game, joining Brandon Meriweather (10/27/14 at Dallas with Washington), Drew Coleman (12/19/10 at Pittsburgh with N.Y. Jets), Kerry Rhodes (9/24/06 at Buffalo with N.Y. Jets) and John Lynch (12/31/05 at San Diego with Denver).
- Scandrick is just the fifth defensive back in Eagles history to post 2.0 sacks in a single game, joining Brian Dawkins (11/19/00 vs. Arizona), Bobby Taylor (9/15/97 at Dallas), Wes Hopkins (10/6/91 at Tampa Bay) and Ray Ellis (12/8/85 vs. Washington).

SPROLES MOVES INTO NFL'S TOP 5 IN ALL-PURPOSE YARDS

Darren Sproles (19,684) surpassed Tim Brown (19,682, 1988-2004) for the 5th-most all-purpose yards in NFL history, trailing only Jerry Rice (23,546, 1985-2004), Brian Mitchell (23,330, 1990-2003), Walter Payton (21,803, 1975-87) and Emmitt Smith (21,564, 1990-2004).

OFFENSIVE NOTES

■ Jordan Howard tallied a 1-yard rushing TD in the first quarter marking his 5th offensive TD in the last 3 games. He is the first Eagles RB with 5+ offensive TDs in a 3-game span since LeSean McCoy from 12/1/11-12/18/11 (also 5 TDs). He also became the first Eagle to rush for TDs in 3 consecutive games since Ryan Mathews from 12/11/11-12/18/11 (also 3 games).



TEAM STATISTICS							
	PHILADELPHIA						
First Downs	9	17					
Net Yards Gained	128	265					
Rushes/Yards	19/67	29/84					
Net Yards Passing	61	181					
Att/Comp/INT	26/15/2	29/17/0					
Sacked/Yards Lost	10/59	1/8					
Punts/Average	8/50.9	5/46.8					
Fumbles/Lost	2/1	3/1					
Penalties/Yards	9/52	9/76					
Time of Possession	29:08	30:52					
3rd-Down Efficiency	3/14	5/13					
Turnover Ratio	-2	+2					

Miles Sanders registered a 36-yard reception in the first quarter, which marked his third 30+ yard catch this season (also 40 and 33 yards on 9/22/19 vs. Detroit). Sanders' three 30+ yard receptions are the most by an NFL rookie RB through 5 games since at least 1991. Sanders has recorded a 30+ yard play from scrimmage in 3 consecutive games.

	SCORING RECAP									
Team	Qtr.	Time	Play Description (Extra Point) (Drive Info)	Jets	Eagles					
Eagles	1	7:44	J.Howard 1 yd. run (J.Elliott kick) (9-53, 5:11)	0	7					
Eagles	1	5:04	N.Gerry 51 yd. interception return (J.Elliott kick)	0	14					
Eagles	2	0:34	Z.Ertz 11 yd. pass from C.Wentz (J.Elliott kick)	0	21					
Eagles	3	1:26	J.Elliott 28 yd. FG (12-77, 7:08)	0	24					
Jets	4	14:32	V.Smith 19 yd. run (pass failed) (1-19, 0:08)	6	24					
Eagles	4	7:39	Orlando Scandrick 44 yd. fumble return (J.Elliott kick)	6	31					

EAGLES INDIVIDUAL STATISTICS

RUSHING: J.Howard 13-62-1TD, M.Sanders 9-15, C.Wentz 2-5,

D.Sproles 3-4, J.McCown 2--2

RECEIVING: A.Jeffery 6-52, Z.Ertz 5-57-1TD, M.Sanders 4-49,

N.Agholor 1-20, D.Goedert 1-11

PASSING: C.Wentz 17-29-189-1TD-0

INTERCEPTIONS: N.Gerry 1-51-1TD, R.McLeod 1-23

SACKS: B.Graham 3.0, O.Scandrick 2.0, D.Barnett 1.0, V.Curry 1.0,

D.Hall 1.0, H.Ridgeway 1.0, J.Sweat 1.0

FIELD GOALS: J. Elliott (28G)

JETS INDIVIDUAL STATISTICS

RUSHING: L.Bell 15-43, V.Smith 1-19-1TD, B.Powell 1-4, T.Montgomery 2-1

RECEIVING: L.Bell 7-45, D.Thomas 4-47, J.Crowder 2-10, Ro.Anderson 1-16, R.Griffin 1-2

PASSING: L.Falk 15-26-120-0TDs-2

INTERCEPTIONS: NONE

SACKS: S.McLendon 1.0

FIELD GOALS: S.Ficken (55WR)

2019 PHILADELPHIA EAGLES MEDIA GUIDE

PHILADELPHIA 20, MINNESOTA 38

SUNDAY, OCTOBER 13, 2019 - U.S. BANK STADIUM



POST-GAME NOTES

- Miles Sanders helped the Eagles cut the deficit to 10-24 in the second quarter when he caught a 32-yard TD pass from Carson Wentz, capping a 5-play, 75-yard scoring drive. He also registered a 45-yard reception (career long) in the third quarter that set up a 3-yard TD pass to Alshon Jeffery, 17-24.
- Sanders has registered a 30+ yard play from scrimmage in 4 consecutive games. In that span, he has posted a total of six 30+ yard plays (5 receiving, 1 rushing). His five 30+ yard receptions are the most by an NFL rookie RB through 6 games since at least 1991.
- Alshon Jeffery caught a 3-yard TD pass from Carson Wentz on the Eagles' opening drive of the third quarter. Jeffery leads all active NFL players with 8 career receiving TDs vs. Minnesota.
- Jeffery registered 10 catches for 76 yards, marking the first time an Eagle has recorded 10-plus catches in a game since Zach Ertz hauled in 12 receptions vs. Hou. on 12/28/18.
- Jake Elliott connected on a season-long 53-yard FG in the second quarter that made it a 3-10 game. He also nailed a 40yard FG that made it a 4-point game, 20-24, in the third quarter.
- Elliott's 53-yarder marked his 9th career 50+ yard FG and first since 12/16/18 at L.A. Rams (51 yards). It is tied for the 3rd-longest FG of his career (longest: 61 yards on 9/24/17 vs. N.Y. Giants).
- Brandon Graham recorded his team-leading 4th sack of the season when he brought down Vikings QB Kirk Cousins for an 8-yard loss on third-and-4 in the second quarter. Graham has registered a total of 4 sacks over the past two games and now has 46.5 in his career which rank 6th all-time in Eagles history.



TEAM STATISTICS								
PHILADELPHIA MINNESOTA								
First Downs	19	26						
Net Yards Gained	400	447						
Rushes/Yards	22/108	35/122						
Net Yards Passing	292	325						
Att/Comp/INT	41/26/2	29/22/1						
Sacked/Yards Lost	2/14	1/8						
Punts/Average	3/43.7	3/41.0						
Fumbles/Lost	1/1	1/1						
Penalties/Yards	7/49	4/30						
Time of Possession	27:56	32:04						
3rd-Down Efficiency	4/12	2/10						
Turnover Ratio	-1	+1						

	SCORING RECAP								
Team	Qtr.	Time	Play Description (Extra Point) (Drive Info)	Eagles	Vikings				
Vikings	1	7:43	A.Thielen 6 yd. pass from K.Cousins (D.Bailey kick) (13-75, 7:17)	0	7				
Vikings	1	1:54	D.Bailey 39 yd. FG (9-35, 3:36)	0	10				
Eagles	2	12:10	J.Elliott 53 yd. FG (10-40, 4:44)	3	10				
Vikings	2	11:39	S.Diggs 64 yd. pass from K.Cousins (D.Bailey kick) (2-75, 0:31)	3	17				
Vikings	2	9:31	S.Diggs 51 yd. pass from K.Cousins (D.Bailey kick) (1-51, 0:08)	3	24				
Eagles	2	7:02	M.Sanders 32 yd. pass from C.Wentz (J.Elliott kick) (5-75, 2:29)	10	24				
Eagles	3	12:11	A.Jeffery 3 yd. pass from C.Wentz (J.Elliott kick) (6-75, 2:49)	17	24				
Eagles	3	6:19	J.Elliott 40 yd. FG (5-33, 2:44)	20	24				
Vikings	3	1:16	S.Diggs 11 yd. pass from K.Cousins (D.Bailey kick) (9-75, 5:03)	20	31				
Vikings	4	8:17	D.Cook 1 yd. run (D.Bailey kick) (8-88, 4:44)	20	38				

EAGLES INDIVIDUAL STATISTICS

RUSHING: J.Howard 13-49, B.Scott 4-30, C.Wentz 2-23, M.Sanders 3-6

RECEIVING: A.Jeffery 10-76-1TD, D.Goedert 5-48, Z.Ertz 4-54, N.Agholor 4-42, M.Sanders 3-86-1TD,

PASSING: C.Wentz 26-40-306-2TDs-1, J.Elliott 0-1-0-0TDs-1

INTERCEPTIONS: A.Sendejo 1-15

SACKS: B.Graham 1.0

FIELD GOALS: J.Elliott (53G, 40G)

VIKINGS INDIVIDUAL STATISTICS

RUSHING: A.Mattison 14-63, D.Cook 16-41-1TD, S.Diggs 2-18, K.Cousins 2-0, A.Thielen 1-0

RECEIVING: S.Diggs 7-167-3TDs, A.Thielen 6-57-1TD, K.Rudolph 3-36, I.Smith 2-29, D.Cook 2-13, O.Johnson 1-16, L.Treadwell 1-15

PASSING: K.Cousins 22-29-333-4TDs-1

INTERCEPTIONS: E.Griffen 1-17. Mac.Alexander 1-0

SACKS: D.Hunter 1.0, Mac.Alexander 0.5, E.Kendricks 0.5

FIELD GOALS: D.Bailey (39G)

2019 UNOFFICIAL DEPTH CHART



Compiled by the Eagles public relations staff

OFFEN	SE					
WR	17	Alshon Jeffery	19	J.J. Arcega-Whiteside		
LT	71	Jason Peters	77	Andre Dillard		
LG	73	Isaac Seumalo	69	Matt Pryor		
С	62	Jason Kelce	67	Nate Herbig		
RG	79	Brandon Brooks	72	Halapoulivaati Vaitai		
RT	65	Lane Johnson	72	Halapoulivaati Vaitai		
TE	86	Zach Ertz	88	Dallas Goedert		
WR	13	Nelson Agholor				
WR	10	DeSean Jackson	16	Mack Hollins		
RB	24	Jordan Howard	26	Miles Sanders	43	Darren Sproles
					35	Boston Scott
QB	11	Carson Wentz	18	Josh McCown	7	Nate Sudfeld
DEFEN	SE					
DE	96	Derek Barnett	75	Vinny Curry	51	Shareef Miller
DT	93	Tim Jernigan	66	Akeem Spence		
DT	91	Fletcher Cox	98	Hassan Ridgeway		
DE	55	Brandon Graham	94	Josh Sweat	74	Daeshon Hall
OLB	54	Kamu Grugier-Hill				
MLB	53	Nigel Bradham	57	T.J. Edwards		
OLB	47	Nathan Gerry	50	Duke Riley		
СВ	29	Avonte Maddox	22	Sidney Jones	38	Orlando Scandrick
СВ	21	Ronald Darby	32	Rasul Douglas	39	Craig James
S	23	Rodney McLeod	42	Andrew Sendejo		
S	27	Malcolm Jenkins	36	Rudy Ford		
SPECI	AL TE	AMS				
P	1	Cameron Johnston				
K	4	Jake Elliott				
Н	1	Cameron Johnston				
LS	45	Rick Lovato				
PR	43	Darren Sproles	10	DeSean Jackson	35	Boston Scott
KR	26	Miles Sanders				

PRONUNICIATION GUIDE							
Nelson Agholor	AGG-uh-lore	Kamu Grugier-Hill	KAH-moo GREW-jay HILL	Avonte Maddox	uh-VON-tay		
J.J. Arcega-Whiteside	are-THAY-guh WHITESIDE	Daeshon Hall	DAY-shon	Jordan Mailata	my-LOTTA		
Nigel Bradham	BRAD-em	Malik Jackson	muh-LEEK	Rodney McLeod	muh-CLOUD		
Corey Clement	CLEM-int	Alshon Jeffery	AL-shon jeff-ree	Andrew Sendejo	sin-DAY-ho		
Rasul Douglas	RAH-sool	Jason Kelce	KELL-see	Isaac Seumalo	say-uh-MAH-low		
Nathan Gerry	GARY	Cre'Von LeBlanc	CRAY-von luh-BLAHNK	Halapoulivaati Vaitai	hal-lah-P00-lee-VAH-tee VIE-tie		
Dallas Goedert	GOD-ert	Rick Lovato	luh-VAH-toe				

ALPHABETICAL ROSTER



No. Mark POS NT WT BOB ARE EXP DOLLEGE HOMETOWN HOW ACD	NO.	NAME	DOC.	шт	WT	DOD	AOE	EVD	COLLEGE	HOMETOWN	HOW AGO
19											<u> </u>
94 Barnelt, Derek											
79 Brook, Brandon For Cox, Fletcher For Cox, Fle										•	
91 Coc, Fietcher		Bradham, Nigel							Florida State	Crawfordville, FL	FA-Buf-16
75 Curry, Vinny											
21		,									
77 Dillarid, Andre T											
22 Douglas, Rasul CB 6-2 299 8/29/95 24 33 West-Virginia East Orange, NJ 03-17 Edwards, L.J. Lab 6-11 24, 81-12 22 R Wisconsin Labe Villa, ID 03-17 (1014)											
Separate 1.5 Elliot 1.1 Lake K 5-9 167 1/21/95 23 R Wisconsin Lake Wills, IL DDF-19											
86 Ertz, Zach Ford, Rudy Ford Ford, Rudy Ford Ford, Rudy Ford Ford Ford Ford Ford Ford Ford Ford		- ·		6-1							
36											
47 Gerry, Nathan											
88 Goedert, Datlas TE 6-5 256 1/3/95 24 2 South Daketa State Britton, SD D2-18 55 Graham, Brandon D6 6-2 256 1/3/95 25 4 Eastern Illinois Honolulu, HI W-NE-16 56 Grayier-Hill, Kamu LB 6-2 230 5/16/94 25 4 Eastern Illinois Honolulu, HI W-NE-16 57 Herbig, Nate C/9 6-4 334 7/10/90 21 R Stanford Honolulu, HI W-NE-16 57 Herbig, Nate C/9 6-4 334 7/10/90 21 R Stanford Honolulu, HI UFA-19 57 Herbig, Nate C/9 6-4 334 7/10/90 21 R Stanford Honolulu, HI UFA-19 58 Graham, Jordan RB 6-0 22 11/2/94 22 4 4 Lancaster, TX P3-Hou-19 59 James, Craig CB 5-10 175 12/1/86 32 12 California Long Baach, CA T-18-19 50 James, Craig CB 5-10 175 12/1/86 32 12 California Long Baach, CA T-18-19 51 James, Craig CB 5-10 175 12/1/86 32 12 California Long Baach, CA T-18-19 51 Jehnson, Malcolm S 6-0 204 12/20/37 31 11 Long Baach, CA T-18-19 51 Jehnson, Lanceron CB 6-10 191 5/12/94/22 27 6 Florida State Lake City, FL T-8a-17 52 Jehnish, Malcolm S 6-0 204 12/20/37 27 2 6 Florida State Lake City, FL T-8a-17 53 Jehnson, Lanceron CB 6-0 191 5/1/96 23 2 Washington Diamond Bar, CA D2-17 54 Lovato, Rick LS 6-2 205 11/5/87 23 2 Washington Diamond Bar, CA D2-17 54 Madox, Avonte CB 5-9 184 3/31/96 23 2 Washington Diamond Bar, CA D2-17 55 Miller, Shareer DE 6-4 218 3/11/96 23 2 Washington Diamond Bar, CA D2-17 56 Madox, Avonte CB 5-9 184 3/11/96 23 2 Washington Diamond Bar, CA D2-17 57 McLeod, Roder S 5-10 195 6//23/99 23 1 Louislana Tech Dato, Rick D4-19 58 Rick Governor D1 6-4 218 3/11/99 23 2 R Parn State P1/114/91, PA-14-14/91 59 Rick Governor D2 6-4 219 3/11/99 22 2 R Parn State P1/114/91, PA-14-14/91											
15											
74. Halt, Daeshon DE 6-5 265 6/14/98 21 R Stanford Honotuc, HI UPS-149-161 Hollins, Mack WR 6-4 221 9/16/93 21 R Stanford Honotuc, HI UPS-149-161 Hollins, Mack WR 6-4 221 9/16/93 22 R Stanford Honotuc, HI UPS-149-161 Hollins, Mack WR 6-4 221 9/16/93 22 R Stanford Honotuc, HI UPS-149-161 Hollins, Mack WR 6-4 221 19/16/93 22 R Stanford Honotuc, HI UPS-149-161 Hollins, Mack WR 5-10 179 12/186 32 12 California Honotuc, HI UPS-149-161 Hollins, Mack WR 5-10 179 12/186 32 12 California Honotuc, HI UPS-149-161 Hollins, Mack WR 5-10 179 12/186 32 12 California Honotuc, HI UPS-149-161 Hollins, Mack WR 5-10 179 12/186 32 12 California Honotuc, HI UPS-149-161 Honotuc, HI UPS-149-16											
67 Horbig, Nate	54		LB	6-2	230	5/16/94	25		Eastern Illinois	Honolulu, HI	
16 Hollins, Mack		•								-	
24										·	
10											
39 James, Čraig											
17											
27										•	
55											
Description											
22		•								•	
62 Kelce, Jason C 6-3 295 11/5/87 31 9 Cincinnati: Cleveland, OH D6a-11 Cleveland, OH LS 6-2 249 9/9/92 27 3 01 do Dominion Middletown, NJ FA-16 Middler, NJ FA-16 NJ FA-16 Middler, NJ FA-16 NJ FA-16 Middler, NJ FA-16 NJ			-								
45 Lovato, Rick LS 6-2 249 9/9/92 27 3 0 01d Dominion Middletown, NJ FA-16 29 Maddox, Avonte CB 5-9 184 3/31/96 23 2 Pittsburgh Detroit, MI D4-18 18 McCown, Josh OB 6-4 218 7/4/79 40 17 Sam Houston State Jacksonville, TX FA-NYJ-19 23 McLeod, Rodney S 5-10 195 6/23/90 29 8 Virginia Park Middletown, NJ D4-18 25 McLeod, Rodney S 5-10 195 6/23/90 29 8 Virginia Park Middletown, NJ D4-19 26 McLeod, Rodney S 5-10 195 6/23/90 29 8 Virginia Park Middletown, NJ D4-19 27 McLeod, Rodney S 5-10 195 6/23/90 29 8 Virginia Park Middletown, NJ D4-19 28 Midgeway, Hassan T 6-4 254 3/14/97 22 R Penn State Philadelphia, PA D4-19 29 Pryor, Matt G/T 6-7 332 12/16/94 24 2 TCU Lakewood, CA D6-18 29 Ridgeway, Hassan DT 6-3 305 11/2/94 24 2 TCU Lakewood, CA D6-18 29 Ridgeway, Hassan DT 6-3 305 11/2/94 24 2 TCU Lakewood, CA D6-18 29 Ridgeway, Hassan DT 6-3 305 11/2/94 25 3 LSU River Ridge, LA T-Att-19 20 Sanders, Miles RB 5-11 211 5/1/97 22 R Penn State Los Angeles, CA FA-19 21 Scott, Boston RB 5-6 203 4/2/95 24 1 Louisiana Tech Los Angeles, CA FA-19 24 Sendejo, Andrew S 6-12 210 9/9/87 32 9 Rice Sandartonio, TX FA-Min-19 25 Secut, Boston RB 5-6 203 4/2/95 24 0 TCU Louisiana Tech Corvallis, OR D3-16 26 Spence, Akeem DT 6-1 303 11/29/91 27 7 Illinois Fort Watton Beach, FL FA-19 27 Seumalo, Isaac OL 6-4 303 11/29/91 27 7 Illinois Fort Watton Beach, FL FA-19 28 Sprotes, Darren RB 5-6 190 6/20/83 36 15 Kansas State Corvallis, OR D3-16 29 Sprote, Akeem DT 6-1 303 11/29/91 27 7 Illinois Fort Watton Beach, FL FA-19 20 Variati, Halapoulivaati T/G 6-6 320 6/16/93 26 4 North Dakota State Bismarck, ND D1-16 20 Tech State Corvallis, OR D4-18 20 Sprotes, Darren RB 5-6 190 6/20/83 36 15 Kansas State Bismarck, ND D1-16 20 Tech State Corvallis, OR D4-18 20 Green, Marcus WR 5-8 191 8/13/96 23 R Louisiana-Monroe Pontoco, MS FA-19 21 Henderson, De'Angelo, D4-18 21 Davis, Robert WR 5-8 191 8/13/96 23 R Louisiana-Monroe Pontoco, MS FA-19 21 Henderson, De'Angelo, D4-18 21 Davis, Robert WR 5-8 191 8/13/96 23 R Louisiana-Monroe Pontoco, MS FA-19 21 Henderson, De											
18											
23		Maddox, Avonte							Pittsburgh	Detroit, MI	D4a-18
Siller, Shareer										The state of the s	
71 Peters, Jason T 6-4 328 1/22/82 37 16 Arkanas Queen City, TX T-Buf-09 Pryor, Matt 6/T 6-7 322 1/21/6/94 24 2 TCU Lakewond, CA D6-18 Ridgeway, Hassan DT 6-3 305 11/2/94 24 4 Texas Mansfield, TX T-Ind-19 Ridgeway, Hassan DT 6-3 305 11/2/94 25 3 LSU River Ridge, LA T-Atl-19 River Ridge, LA T-Atl									3		
69 Pryor, Matt G/T 6-7 332 12/14/94 24 2 TCU Lakewood, CA D6-18 98 Ridgeway, Hassan DT 6-3 305 11/2/94 24 2 Texas Mansfield, TX T-Ind-19 50 Riley, Duke LB 6-1 218 8/9/94 25 3 LSU River Ridge, LA T-Atl-19 26 Sanders, Miles RB 5-10 196 2/10/87 32 12 Boise State Los Angeles, CA FA-19 38 Scott, Boston RB 5-6 203 4/27/95 24 1 Louisiana Tech 2achary, LA PS-N0-18 45 Seordejo, Andrew 5 6-1 210 9/9/87 32 9 Rice San Annoin, TX FA-19 45 Seuralo, Isaac OL 6-4 303 10/29/93 25 4 Oregon State Corvallis, OR 70-18 43 Sproles, Darren RB 5-6 190 6/20/83 36 15 Kansas State Olat											
98 Ridgeway, Hassan DT 6-3 305 11/2/94 24 4 Texas Mansfield, TX T-Ind-19 0 Riley, Duke LB 6-1 218 8/9/94 25 3 LSU River Ridge, LA T-Att-19 26 Sanders, Miles RB 5-11 211 5/1/97 22 R Penn State Pittsburgh, PA D2a-19 25 Scott, Goston RB 5-6 203 4/27/95 24 1 Louisiana Tech Zachary, LA P5-N0-18 5-6 203 4/27/95 24 1 Louisiana Tech Zachary, LA P5-N0-18 25 Scott, Boston RB 5-6 203 4/27/95 32 9 Rice San Antonio, TX P5-N0-18 25 Scott, Boston RB 5-6 203 4/27/95 24 1 Louisiana Tech Zachary, LA P5-N0-18 25 Scott, Boston RB 5-6 203 10/29/93 25 4 Oregon State Corvallis, OR D3-16 25 Sendejo, Andrew S 6-1 210 9/9/87 32 9 Rice San Antonio, TX P5-N0-18 25 Scott, Boston RB 5-6 190 6/20/83 36 15 Kansas State Clathe, KS T-N0-14 25 Spence, Akeem DT 6-1 303 11/29/91 27 7 Illinois Fort Walton Beach, FL FA-19 25 Sudfeld, Nate QB 6-6 227 10/7/93 26 4 Indiana Modesto, CA FA-17 24 Sweat, Josh DE 6-5 251 3/29/97 22 2 Florida State Chespaeke, VA D4b-18 24 Sweat, Josh DE 6-5 251 3/29/97 22 2 Florida State Bismarck, ND D1-16 -1 -1 -1 -1 -1 -1 -1 -1 -1 -1 -1 -1 -1		•									
26 Sanders, Miles RB 5-11 211 5/1/97 22 R Penn State Pittsburgh, PA D2a-19 38 Scandrick, Orlando CB 5-10 196 2/10/87 32 12 Boise State Los Angeles, CA FA-19 35 Scott, Boston RB 5-6 203 4/27/95 24 1 Louisiana Tech Zachary, LA PS-NO-18 42 Sendejo, Andrew S 6-1 210 9/9/87 32 9 Rice San Antonio, TX FA-Min-19 35 Scott, Boston RB 5-6 203 10/29/93 25 4 Oregon State Corvaltis, OR D3-16 42 Sendejo, Andrew S 6-1 210 9/9/87 32 9 Rice San Antonio, TX FA-Min-19 36 Sendejo, Andrew DT 6-1 303 11/29/91 27 7 Illinois Fort Walton Beach, FL FA-19 43 Sproles, Darren RB 5-6 190 6/20/83 36 15 Kansas State Olathe, KS 20											
38 Scandrick, Orlando CB 5-10 196 2/10/87 32 12 Boise State Los Angeles, CA FA-19 35 Scott, Boston RB 5-6 203 4/27/95 24 1 Louisiana Tech Zachary, LA PS-NO-18 42 Sendejo, Andrew S 6-1 210 9/9/87 32 9 Rice San Antonio, TX FA-Min-19 73 Seumalo, Isaac OL 6-4 303 10/28/93 25 4 Oregon State Corvallis, OR D3-16 65 Spence, Akeem DT 6-1 303 11/28/91 27 7 Illinois Fort Walton Beach, FL FA-19 43 Sproles, Darren RB 5-6 190 6/20/83 36 15 Kansas State Olathe, KS T-NO-14 75 Sudfeld, Nate OB 6-6 227 10/7/93 26 4 Indiana Modesto, CA FA-17 75 Sudfeld, Nate OB 6-6 227 10/7/93 26 4 Indiana Modesto, CA FA-17 75 Valdia, Halapoultivati T/G 6-6 320 6/16/93 26 4 TCU Haltom, TX D5b-16 75 Valtia, Halapoultivati T/G 6-6 320 6/16/93 26 4 TCU Haltom, TX D5b-16 75 Sudfeld, Nate OB 6-5 237 12/30/92 26 4 North Dakota State Bismarck, ND D1-16 75 Sudfeld, Nate OB 6-5 237 12/30/92 26 4 North Dakota State Bismarck, ND D1-16 76 Senen, Marcus WR 5-8 191 8/13/96 23 R Louisiana-Monroe Pontotoc, MS FA-19 77 Hector, Bruce DT 6-2 296 10/7/94 25 2 South Florida Tampa, FL FA-19 78 Hector, Bruce OB 6-6 219 11/2/92 26 2 Coastal Carolina Summerville, SC FA-19 78 Opeta, Sua G 6-4 305 8/15/96 23 R Weber State Stansbury Park, UT UDFA-19 78 Perkins, Joshua TE 6-3 223 8/5/93 26 3 Washington Certics, CA FA-19 78 Opeta, Sua G 6-4 305 8/15/96 23 R Weber State Stansbury Park, UT UDFA-19 78 Perkins, Joshua TE 6-3 223 8/5/93 26 3 Washington Certics, CA FA-18 79 Opeta, Sua G 6-4 305 8/15/96 23 R Weber State Thousand Oaks, CA FA-19 79 Perkins, Joshua TE 6-3 223 8/5/93 25 4 LSU DeSoto, TX D7-a-16 79 Singleton, Alex LB 6-2 240 12/7/93 25 1 Montana State Thousand Oaks, CA FA-19 79 Singleton, Alex LB 6-2 240 12/7/93 25 1 Montana State Thousand Oaks, CA FA-19 79 Jackson, Malik DT 6-5 290 1/11/90 29 8 Tennessee Delmar, DE FA-19 79 Jackson, Malik DT 6-5 290 1/11/90 29 8 Tennessee Delmar, DE FA-19 79 Jackson, Malik DT 6-5 290 1/11/90 29 8 Tennessee Delmar, DE FA-19 79 Jackson, Malik DT 6-8 346 3/31/97 22 2		• .									
Scott, Boston RB 5-6 203 4/27/95 24 1 Louisiana Tech Zachary, LA PS-NO-18											
22 Sendejo, Andrew S 6 6-1 210 9/9/87 32 9 Rice San Antonio, TX FA-Min-19 73 Seumalo, Isaac OL 6-4 303 10/29/93 25 4 Oregon State Corvallis, OR D3-16 66 Spence, Akeem DT 6-1 303 11/29/91 27 7 Illinois Fort Walton Beach, FL FA-19 43 Sproles, Darren RB 5-6 190 6/20/83 36 15 Kansas State Olathe, KS T-NO-14 7 Sudfield, Nate OB 6-6 227 10/7/93 26 4 Indiana Modesto, CA FA-17 7 Sudfield, Nate OB 6-6 227 10/7/93 26 4 Indiana Modesto, CA FA-17 7 Sudfield, Nate OB 6-6 227 10/7/93 26 4 Indiana Modesto, CA FA-17 1											
73 Seumalo, Isaac OL 6-4 303 10/29/93 25 4 Oregon State Corvallis, OR D3-16 66 Spence, Akeem DT 6-1 303 11/29/91 27 7 Illinois Fort Walton Beach, FL FA-19 43 Sproles, Darren RB 5-6 190 6/20/83 36 15 Kansas State Olathe, KS T-NO-14 7 Sudfeld, Nate OB 6-6 227 10/7/93 26 4 Indiana Modesto, CA FA-17 94 Sweat, Josh DE 6-5 251 3/29/97 22 2 Florida State Chesapeake, VA D4b-18 72 Vaitai, Halapoulivaati T/G 6-6 320 6/16/93 26 4 TCU Halton, TX D5b-16 11 Wentz, Carson OB 6-5 237 12/30/92 26 4 North Dakota State Bismarck, ND D1-16											
A3 Sproles, Darren RB 5-6 190 6/20/83 36 15 Kansas State Olathe, KS T-NO-14											
7 Sudfeld, Nate QB 6-6 227 10/7/93 26 4 Indiana Modesto, CA FA-17 9/4 Sweat, Josh DE 6-5 251 3/29/97 22 2 Florida State Chesapeake, VA D4b-18 17/6 6-6 320 6/16/93 26 4 TCU Haltom, TX D5b-16 11 Wentz, Carson QB 6-5 237 12/30/92 26 4 North Dakota State Bismarck, ND D1-16	66	Spence, Akeem	DT	6-1	303		27		Illinois	Fort Walton Beach, FL	FA-19
94 Sweat, Josh DE 6-5 251 3/29/97 22 2 Florida State Chesapeake, VA D46-18 72 Vaitai, Halapoulivaati T/G 6-6 320 6/16/93 26 4 TCU Haltom, TX D56-16 11 Wentz, Carson OB 6-5 237 12/30/92 26 4 North Dakota State Bismarck, ND D1-16		• •								•	
72 Vaitai, Halapoulivaati T/G 6-6 320 6/16/93 26 4 TCU Haltom, TX D5b-16 11 Wentz, Carson QB 6-5 237 12/30/92 26 4 North Dakota State Bismarck, ND D1-16											
11 Wentz, Carson											
PRACTICE SQUAD						-,,					
PRACTICE SQUAD	-									,	
14 Davis, Robert WR 6-3 210 4/2/95 24 2 Georgia State Warner Robins, GA FA-19 89 Green, Marcus WR 5-8 191 8/13/96 23 R Louisiana-Monroe Pontotoc, MS FA-19 33 Harris, Ajene CB 5-10 185 6/1/96 23 R USC Los Angeles, CA UDFA-19 90 Hector, Bruce DT 6-2 296 10/7/94 25 2 South Florida Tampa, FL FA-19 - Henderson, De'Angelo RB 5-7 208 11/24/92 26 2 Coastal Carolina Summerville, SC FA-19 8 Lauletta, Kyle QB 6-2 219 3/17/95 24 2 Richmond Coatesville, PA FA-19 78 Opeta, Sua G 6-4 305 8/15/96 23 R Weber State Stansbury Park, UT UDFA-19 19 Perkins, Joshua <t< td=""><td>-</td><td></td><td></td><td></td><td></td><td></td><td></td><td></td><td></td><td></td><td></td></t<>	-										
14 Davis, Robert WR 6-3 210 4/2/95 24 2 Georgia State Warner Robins, GA FA-19 89 Green, Marcus WR 5-8 191 8/13/96 23 R Louisiana-Monroe Pontotoc, MS FA-19 33 Harris, Ajene CB 5-10 185 6/1/96 23 R USC Los Angeles, CA UDFA-19 90 Hector, Bruce DT 6-2 296 10/7/94 25 2 South Florida Tampa, FL FA-19 - Henderson, De'Angelo RB 5-7 208 11/24/92 26 2 Coastal Carolina Summerville, SC FA-19 8 Lauletta, Kyle QB 6-2 219 3/17/95 24 2 Richmond Coatesville, PA FA-19 78 Opeta, Sua G 6-4 305 8/15/96 23 R Weber State Stansbury Park, UT UDFA-19 19 Perkins, Joshua <t< td=""><td></td><td></td><td></td><td></td><td></td><td></td><td>LOTIO</td><td>001145</td><td></td><td></td><td></td></t<>							LOTIO	001145			
89 Green, Marcus WR 5-8 191 8/13/96 23 R Louisiana-Monroe Pontotoc, MS FA-19 33 Harris, Ajene CB 5-10 185 6/1/96 23 R USC Los Angeles, CA UDFA-19 90 Hector, Bruce DT 6-2 296 10/7/94 25 2 South Florida Tampa, FL FA-19 90 Herderson, De'Angelo RB 5-7 208 11/24/92 26 2 Coastal Carolina Summerville, SC FA-19 8 Lauletta, Kyle QB 6-2 219 3/17/95 24 2 Richmond Coatesville, PA FA-19 78 Opeta, Sua G 6-4 305 8/15/96 23 R Weber State Stansbury Park, UT UDFA-19 81 Perkins, Joshua TE 6-3 223 8/5/93 26 3 Washington Cerritos, CA FA-18 49 Singleton, Alex LB<											
33 Harris, Ajene CB 5-10 185 6/1/96 23 R USC Los Angeles, CA UDFA-19											
90 Hector, Bruce DT 6-2 296 10/7/94 25 2 South Florida Tampa, FL FA-19 - Henderson, De'Angelo RB 5-7 208 11/24/92 26 2 Coastal Carolina Summerville, SC FA-19 8 Lauletta, Kyle QB 6-2 219 3/17/95 24 2 Richmond Coatesville, PA FA-19 78 Opeta, Sua G 6-4 305 8/15/96 23 R Weber State Stansbury Park, UT UDFA-19 81 Perkins, Joshua TE 6-3 223 8/5/93 26 3 Washington Cerritos, CA FA-18 49 Singleton, Alex LB 6-2 240 12/7/93 25 1 Montana State Thousand Oaks, CA FA-19 84 Ward, Greg WR 5-11 190 7/12/95 24 1 Houston Tyler, TX FA-19 85 Ellis, Alex TE 6-4 245 2/10/93 26 3 Tennessee Delmar, DE FA-19 86 Mailata, Jordan T 6-8 346 3/31/97 22 2 Sydney, Australia D7-18 86 Mailata, Jordan T 6-8 346 3/31/97 22 2 Sydney, Australia D7-18											
- Henderson, De'Angelo RB 5-7 208 11/24/92 26 2 Coastal Carolina Summerville, SC FA-19 8 Lauletta, Kyle QB 6-2 219 3/17/95 24 2 Richmond Coatesville, PA FA-19 78 Opeta, Sua G 6-4 305 8/15/96 23 R Weber State Stansbury Park, UT UDFA-19 81 Perkins, Joshua TE 6-3 223 8/5/93 26 3 Washington Cerritos, CA FA-18 49 Singleton, Alex LB 6-2 240 12/7/93 25 1 Montana State Thousand Oaks, CA FA-19 84 Ward, Greg WR 5-11 190 7/12/95 24 1 Houston Tyler, TX FA-19 85 Ellis, Alex TE 6-4 245 2/10/93 26 3 Tennessee Delmar, DE FA-19 86 Mailata, Jordan T 6-8 346 3/31/97 22 2 Sydney, Australia D7-18											
8 Lauletta, Kyle QB 6-2 219 3/17/95 24 2 Richmond Coatesville, PA FA-19 78 Opeta, Sua G 6-4 305 8/15/96 23 R Weber State Stansbury Park, UT UDFA-19 81 Perkins, Joshua TE 6-3 223 8/5/93 26 3 Washington Cerritos, CA FA-18 49 Singleton, Alex LB 6-2 240 12/7/93 25 1 Montana State Thousand Oaks, CA FA-19 84 Ward, Greg WR 5-11 190 7/12/95 24 1 Houston Tyler, TX FA-19 TRESERVE/PHYSICALLY UNABLE TO PERFORM 31 Mills, Jalen CB 6-0 191 4/6/94 25 4 LSU DeSoto, TX D7a-16 TNJURED RESERVE SUBJURED RESERVE 10 DeSoto, TX D7a-16 11 DeFA-17 12 DeFA-17 13 Wisconsin Glassboro, NJ UDFA-17 14 DeFA-19 15 Ellis, Alex TE 6-4 245 2/10/93 26 3 Tennessee Delmar, DE FA-19 16 DeFA-19 17 Jackson, Malik DT 6-5 290 1/11/90 29 8 Tennessee Van Nuys, CA FA-19 18 LeBlanc, Cre'Von CB 5-10 190 7/25/94 25 4 Florida Atlantic Belle Glade, FL W-Det-18 18 Mailata, Jordan T 6-8 346 3/31/97 22 2 Sydney, Australia D7-18											
81 Perkins, Joshua TE 6-3 223 8/5/93 26 3 Washington Cerritos, CA FA-18 49 Singleton, Alex LB 6-2 240 12/7/93 25 1 Montana State Thousand Oaks, CA FA-19 RESERVE/PHYSICALLY UNABLE TO PERFORM 31 Mills, Jalen CB 6-0 191 4/6/94 25 4 LSU DeSoto, TX D7a-16 INJURED RESERVE 30 Clement, Corey RB 5-10 220 11/2/94 24 3 Wisconsin Glassboro, NJ UDFA-17 85 Ellis, Alex TE 6-4 245 2/10/93 26 3 Tennessee Delmar, DE FA-19 97 Jackson, Malik DT 6-5 290 1/11/90 29 8 Tennessee Van Nuys, CA FA-19 34 LeBlanc, Cre'Von CB 5-10 190 7/25/94 25 4 Florida			QB					2		Coatesville, PA	
49 Singleton, Alex LB 6-2 240 12/7/93 25 1 Montana State Thousand Oaks, CA FA-19 84 Ward, Greg WR 5-11 190 7/12/95 24 1 Houston Tyler, TX FA-19 **Thousand Oaks, CA FA-19 Tyler, TX **Thousand Oaks, CA Tyler, TYLer, TX **Thousand Oaks, CA Tyler, T											
### Ward, Greg WR 5-11 190 7/12/95 24 1 Houston Tyler, TX FA-19 ### RESERVE/PHYSICALLY UNABLE TO PERFORM Tyler, TX FA-19									-		
RESERVE/PHYSICALLY UNABLE TO PERFORM											
31 Mills, Jalen CB 6-0 191 4/6/94 25 4 LSU DeSoto, TX D7a-16	04	maiu, viey	AA L	9-11	170	// 12/70	24		110051011	ואַנפו, וא	FA-17
31 Mills, Jalen CB 6-0 191 4/6/94 25 4 LSU DeSoto, TX D7a-16					RE	SERVE/PHYSI	ICALLY U	INABLE T	O PERFORM		
30 Clement, Corey RB 5-10 220 11/2/94 24 3 Wisconsin Glassboro, NJ UDFA-17 85 Ellis, Alex TE 6-4 245 2/10/93 26 3 Tennessee Delmar, DE FA-19 97 Jackson, Malik DT 6-5 290 1/11/90 29 8 Tennessee Van Nuys, CA FA-19 34 LeBlanc, Cre'Von CB 5-10 190 7/25/94 25 4 Florida Atlantic Belle Glade, FL W-Det-18 68 Mailata, Jordan T 6-8 346 3/31/97 22 2 Sydney, Australia D7-18	31	Mills, Jalen	СВ	6-0	191	4/6/94	25	4	LSU	DeSoto, TX	D7a-16
30 Clement, Corey RB 5-10 220 11/2/94 24 3 Wisconsin Glassboro, NJ UDFA-17 85 Ellis, Alex TE 6-4 245 2/10/93 26 3 Tennessee Delmar, DE FA-19 97 Jackson, Malik DT 6-5 290 1/11/90 29 8 Tennessee Van Nuys, CA FA-19 34 LeBlanc, Cre'Von CB 5-10 190 7/25/94 25 4 Florida Atlantic Belle Glade, FL W-Det-18 68 Mailata, Jordan T 6-8 346 3/31/97 22 2 Sydney, Australia D7-18							IIIRFD RI	FSFRVE			
85 Ellis, Alex TE 6-4 245 2/10/93 26 3 Tennessee Delmar, DE FA-19 97 Jackson, Malik DT 6-5 290 1/11/90 29 8 Tennessee Van Nuys, CA FA-19 34 LeBlanc, Cre'Von CB 5-10 190 7/25/94 25 4 Florida Atlantic Belle Glade, FL W-Det-18 68 Mailata, Jordan T 6-8 346 3/31/97 22 2 Sydney, Australia D7-18	30	Clement Corey	DD	5-10	220				Wisconsin	Glasshoro N I	IIDEA-17
97 Jackson, Malik DT 6-5 290 1/11/90 29 8 Tennessee Van Nuys, CA FA-19 34 LeBlanc, Cre'Von CB 5-10 190 7/25/94 25 4 Florida Atlantic Belle Glade, FL W-Det-18 68 Mailata, Jordan T 6-8 346 3/31/97 22 2 Sydney, Australia D7-18											
34 LeBlanc, Cre'Von CB 5-10 190 7/25/94 25 4 Florida Atlantic Belle Glade, FL W-Det-18 68 Mailata, Jordan T 6-8 346 3/31/97 22 2 Sydney, Australia D7-18											
		LeBlanc, Cre'Von	CB	5-10	190	7/25/94	25	4			W-Det-18
- Ustman, Joe DE 6-3 259 7/12/95 24 1 Central Michigan St. Ignace, MI UDFA-18											
	-	Ustman, Joe	DE	6-3	259	7/12/95	24	1	Central Michigan	St. Ignace, MI	UDFA-18

NUMERICAL ROSTER



1	NO	NAME	POS	НТ	WT	DOB	AGE	EXP	COLLEGE	HOMETOWN	HOW ACO
4 Jake Elliett K S -9 167 1/21/95 24 3 Memphis La Grange, IL PS-Cin-17 Nate Sudrisch Meden, CA Davidson Michael Meden, CA Davidso											<u> </u>
7 Nate Sudfeld O BS-San Jackson N S-10 173 12/184 22 12 California O BS-San Jackson N S-10 173 12/184 22 12 California O BS-San Jackson N S-10 173 12/184 22 12 California O BS-San Jackson N S-10 173 12/184 22 12 California O BS-San Jackson N S-10 173 12/184 22 12 California O BS-San Jackson N S-10 173 12/184 22 12 California O BS-San Jackson N S-10 173 12/184 22 13 North Dakota State North Dakota State BS-San Jackson N S-10 173 12/184 22 13 North Dakota State N S-10 173 12/184 22 13 North Dakota State N S-10 173 12/184 22 13 North Dakota State N S-10 173 12/184 22 13 North Dakota State N S-10 173 12/184 23 13 North Dakota State N S-10 173 12/184 23 13 North Dakota State N S-10 173 12/184 23 13 North Dakota State N S-10 173 12/184 23 13 North Dakota State N S-10 183 12/184 23 12 North Dakota State N S-10 183 12/184 23 North Dakota State N S-10 184 12/184 23 North Dakota State N S-10 184 12/184 24 North Dakota State											
11 Carson Wentz		Nate Sudfeld		6-6					•	5 ,	
13 Mack Holling WR 6-4 221 91/16/93 25 5 USC Tampa, FL D1-15 D1-15 Tampa, FL D										,	
16 Mack Hollins WR 6-3 218 9714/73 25 3 North Carolina PROCESMITHEN, PROCESS AND CAROLINA PRO										•	
17 Alshon Jeffery		-				-,,					
18										•	
19											
22 Sidney Jones C8 5-11 193 11/294 25 5 Florida State Doon Hill, MD T-88-17											
23 Rodnéy McLeod S 5-10 195 (22/97) 29 8 Virginia Hyatsville, ND FA-LAR-16 24 Jordan Howard R8 6-0 224 11/2/98 24 4 Indiana Gardendale, AL T-Ch-16 26 Miles Sanders R8 5-11 211 S/1/97 22 R Penn State Pittsburgh, PA D2a-19 27 Materian Hyatsville, ND FA-LAR-16 27 Materian Hyatsville, ND FA-LAR-16 28 Miles Sanders R8 5-11 211 S/1/97 22 R Penn State Pittsburgh, PA D2a-19 28 Miles Sanders R8 5-12 210 S/1/97 24 R Denn State Pittsburgh, PA D2a-19 28 Miles Sanders R8 5-12 20 S/1/97 24 R Denn State Pittsburgh, PA D2a-19 28 Miles Sanders R8 5-12 20 S/1/97 24 R Denn State Pittsburgh, PA D2a-19 28 Miles Sanders R8 5-12 20 S/1/97 24 R Denn State Pittsburgh, PA D2a-19 28 Miles Sanders R8 5-12 20 S/1/97 24 R Denn State Pittsburgh, PA D2a-19 28 Miles Sanders R8 5-12 20 K D2A-19 24 R Denn State Pittsburgh, PA D2a-19 28 Miles Sanders R8 5-12 20 K D2A-19 24 R D2A-19 R D2A-19 24											
24 Miles Sanders R8 5-10 224 11/2/94 24 4 Indiana 6 1 1 1 1 1 1 1 1 1									Washington	Diamond Bar, CA	
12 12 13 14 15 15 15 15 15 15 15		,									
										,	
22 Avonte Maddox CB 5-9 184 3/31/96 23 2 Pitsburgh Detroit, Mi DA-18 23 Rasul Douglas CB 6-2 209 8/29/95 24 3 West Virginia East Grange, N. D.3-17 24 Boston Scott RB 5-6 203 4/27/95 24 1 Louisiana Tech Achary, LA PS-No-18 25 Boston Scott RB 5-6 203 4/27/97 24 1 Louisiana Tech New Mone, AL PS-No-18 26 Columbia Scandrick CB 5-10 199 27/99/96 22 12 Boiles State Los Angeles, CA TA-ri-19 27 Columbia Scandrick CB 5-10 199 27/99/96 22 12 Boiles State Los Angeles, CA TA-ri-19 28 Orlando Scandrick CB 5-10 199 27/99/96 22 12 Boiles State Los Angeles, CA TA-ri-19 29 Davis Scandrick CB 5-10 199 27/99/97 32 9 Rice San Antonic, TX FA-H9 20 Davis Scandrick CB 5-6 190 6/20/83 36 15 Kanasa State Olathe, KS T-NO-14 20 Andrew Scendjo S 6-1 190 6/20/83 36 15 Kanasa State Olathe, KS T-NO-14 21 Revision Mills Carlot C										. .	
22 Rasul Douglas CB 6-2 209 8/29/95 24 3 West Virginia East Orange, N D3-17											
Separation									9	•	
38 Orlando Scandrick CB 5-10 196 2/10/87 32 12 Boise State Los Angeles, CA FA-19		9							-		
23	36	Rudy Ford				11/1/94					T-Ari-19
42 Andrew Sendejo S 6-1 210 9/9/87 32 9 Rice San Antonio, TX FA-Min-19 43 Darren Sproles R8 5-6 190 6/20/83 36 15 Kanasa State Olathe, K5 T-N0-14 45 Rick Lovato L5 6-2 249 9/9/9/2 27 3 0ld Dominion Middletown, NJ FA-16 46 Rick Lovato L5 6-2 249 9/9/9/2 27 3 0ld Dominion Middletown, NJ FA-16 47 Nathan Gerry L8 6-2 230 2/23/9/5 24 3 Nebraska Sioux Falls, 5D D8b-17 48 Duke Ritey L8 6-1 218 8/9/9/ 25 3 L5U River Ridge, LA T-Att-19 47 Shareh Miler L8 6-1 218 8/9/9/ 25 3 L5U River Ridge, LA T-Att-19 48 Nathan Gerry L8 6-2 241 9/16/99 30 8 R Penn State Philadelphia, PA D4-19 48 Nathan Gerry L8 6-2 245 4/3/88 31 6 Reinflows Hallmois											
As Darren Sproles RB 5-6 190 6/20/83 36 15 Kansas State Olathe, KS T-NO-14		•								•	
Kick Lovate										•	
Ashan Gerry										•	
Duke Riley											
Shareef Miller										•	
Second Content Seco	51		DE		254	3/14/97	22	R		J ,	
Second Communication Description Descr										•	
S7 T.J. Edwards										•	
According Acco											
66 Alex Myser		=								•	
66										•	
67 Nate Herbig C/G 6-4 334 7/10/98 21 R Stanford Honolulu, HI UDFA-19 6/7 67 332 12/16/94 24 2 TCU Lakewood, CA D6-18 17 Jason Peters T 6-7 328 12/16/94 24 2 TCU Lakewood, CA D6-18 17 Jason Peters T 6-6 328 1/22/82 37 16 Arkansas Queen City, TX T-Buf-09 27 Halapoulivaati Valtai T/G 6-6 320 6/16/93 26 4 TCU Haltom, TX D5b-16 17 Jason Peters T 6-6 320 6/16/93 26 4 CC Grvallis, OR D3-16 17 Jason Peters T 6-6 320 10/29/93 25 4 Dregon State Corvallis, OR D3-16 17 Jason Peters T 7 6-7 Jason Peters T 7 6-8 303 10/29/93 25 4 Dregon State Corvallis, OR D3-16 17 Jason Peters T 7 6-8 303 10/29/93 25 4 Dregon State Corvallis, OR D3-16 17 Jason Peters T 7 6-8 305 10/29/93 25 4 Dregon State Corvallis, OR D3-16 17 Jason Peters T 7 6-7 Jason Peters T 7 7 6-7 Jason Peters T 7 6-7 Jason Peters T 7 7 6-7 Jason Peters T 7 7 6-7 Jason Peters T 7 7 7 7 7 7 7 7 7 7 7 7 7 7 7 7 7 7										•	
71 Jason Péters T 6 6-4 328 1/22/82 37 16 Arkansas Queen City, TX 1-Buf-09 22 Halapoulivaati Valta T/6 6-6 32 6/14/93 26 4 TCU Haltom, TX D5b-16 17 18 18 18 18 18 18 18 18 18 18 18 18 18			C/G	6-4	334		21		Stanford		UDFA-19
Halapoulivaati Vaitai		-								•	
			-								
74 Daeshon Hall DE 6-5 265 6/14/95 24 3 Texas A&M Lancaster, TX PS-Hou-18 75 Vinny Curry DE 6-3 279 6/30/88 31 8 Marshall Neptune, NJ FA-19 77 Andre Dillard T 6-5 315 10/3/95 24 R Washington State Woodinville, WA D1-19 78 Paradon Brooks G 6-5 335 8/19/89 30 8 Miami Ioh1 Mikwaukee, WI FA-Hou-16 82 Ach Ertz TE 6-5 250 11/10/90 28 7 Stanford Danville, CA D2-13 88 Dallas Goedert TE 6-5 256 1/3/95 24 2 South Dakota State Britton, SD D2-18 91 Fletcher Cox DT 6-4 310 12/13/90 28 8 Missispip State Yazoo City, MS D1-12 93 Tim Jernigan DT 6-2 295 9/24/92 27 6 Florida State Lake City, FL T-Bal-17 94 Josh Sweat DE 6-5 251 3/29/97 22 2 Florida State Chesapeake, VA D4b-18 96 Derek Barnett DE 6-3 259 4/25/96 23 3 Tennessee Brentwood, TN D1-17 98 Hassan Ridgeway DT 6-3 305 11/2/94 24 4 Texas Mansfield, TX T-Ind-19 1-1										•	
75 Vinny Curry DE 6-3 279 6/30/88 31 8 Marshalt Neptune, NJ FA-19 77 Andre Dillard T 6-5 315 10/30/95 24 R Washington State Woodinville, WA D1-19 78 Brandon Brooks G 6-5 335 8/19/89 30 8 Miami (DH) Mitwaukee, WI FA-Hou-16 86 Zach Ertz TE 6-5 250 11/10/90 28 7 Stanford Danville, CA D2-13 88 Dallas Goedert TE 6-5 256 1/3/95 24 2 South Dakota State Britton, SD D2-18 91 Fletcher Cox DT 6-4 310 12/13/90 28 8 Mississippi State Yazoo City, MS D1-12 92 Tim Jernigan DT 6-2 295 9/24/92 27 6 Florida State Lake City, FL T-Bal-17 94 Josh Sweat DE 6-5 251 3/29/97 22 2 Florida State Lake City, FL T-Bal-17 96 Derek Barnett DE 6-3 259 4/25/96 23 3 Tennessee Brentwood, TN D1-17 97 Hassan Ridgeway DT 6-3 305 11/2/94 24 4 Texas Mansfield, TX T-Ind-19 98 Hassan Ridgeway DT 6-3 305 11/2/94 24 4 Texas Mansfield, TX T-Ind-19 98 Hassan Ridgeway DT 6-3 305 11/2/94 24 2 Richmond Coatesville, PA FA-19 99 Hassan Ridgeton LB 6-2 219 3/17/95 24 2 Georgia State Warner Robins, GA FA-19 49 Alex Singleton LB 6-2 240 12/7/93 25 1 Montana State Los Angeles, CA UDFA-19 81 Joshua Perkins TE 6-3 223 8/5/93 26 3 Washington Cerritos, CA FA-19 82 Georg Ward WR 5-11 190 7/12/95 24 1 Houston Tyler, TX FA-19 84 Greg Ward WR 5-11 190 7/12/95 24 1 Houston Tyler, TX FA-19 85 Warder Geward WR 5-11 190 7/12/95 24 1 Houston Tyler, TX FA-19 86 Marcus Green WR 5-8 191 8/13/96 23 R Louisiana-Monroe Pontotoc, MS FA-19 87 De'Angelo Henderson RB 5-7 208 11/2/94 25 2 South Florida Tampa, FL FA-19 88 Dallas Cre York LeBlanc CB 5-10 190 7/25/94 25 4 LSU DeSoto, TX D7a-16 88 Jordan Mailata T 6-8 346 3/31/97 22 2 Sydney, Australia D7-18 89 Malk Jackson DT 6-5 290 1/11/90 29 8 Tennessee Delmar, DE FA-19 89 Malk Jackson DT 6-5 290 1/11/90 29 8 Tennessee Delmar, DE FA-19 89 Malk Jackson DT 6-6 290 1/11/90 29 8 Tennessee Delmar, DE FA-19 89 Malk Jackson DT 6-8 290 1/11/90 29 8 Tennessee Delmar, DE FA-19											
77 André Ditlárd 78 Brandon Brooks 79 Brandon Brooks 79 Brandon Brooks 70 Brandon Brooks 70 Brandon Brooks 70 Brandon Brooks 71 Brandon Brooks 72 Brandon Brooks 73 Brandon Brooks 74 Brandon Brooks 75 Brandon Brooks 76 6-5 335 8/19/89 30 8 Miami (DH) 76 Milwaukee, WI FA-Hou-16 77 Brandon Brooks 76 6-5 250 11/10/90 28 7 Stanford 77 Brandon Brooks 80 Zach Ertz 80 Datlas Goedert 80 TE Retcher Cox 80 DT 6-5 256 1/3/95 24 2 South Bakot Britton, SD D2-18 81 Fletcher Cox 81 DT 6-5 256 1/3/95 24 2 South Bakot Britton, SD D2-18 82 Tim Jernigan 83 DT 6-2 295 9/24/92 27 6 Florida State 84 City, FL 85 Derek Barnett 86 Derek Barnett 87 Derek Barnett 88 Derek Barnett 89 Derek Barnett 89 Derek Barnett 89 Derek Barnett 80 Derek Barnett 80 Derek Barnett 80 Derek Barnett 80 Derek Barnett 81 DE 6-3 259 6/25/96 23 3 Tennessee 81 Brentwood, TN 82 Di-17 83 Ajene Harris 84 Kyle Lauletta 85 Mg 6-3 305 11/2/94 24 4 Texas 86 Mansfield, TX 87 T-Ind-19 87 T-Ind-19 88 Kyle Lauletta 86 Kyle Lauletta 87 Mg 6-3 210 4/2/95 24 2 Georgia State 88 Warner Robins, GA FA-19 89 Marcus Green 89 Marcus Green 80 Mg 6-3 223 8/5/93 25 1 Montana State 80 Marcus Green 80 Mg 6-3 223 8/5/93 26 3 Washington 81 Joshua Perkins 80 Derek Barnet 81 Joshua Perkins 81 Derek Barnet 82 Georgia State 84 Gree Ward 85 Mg 6-3 223 8/5/93 26 3 Washington 85 Cerritos, CA FA-19 89 Marcus Green 80 Mg 5-8 191 8/13/96 23 R Louisiana-Monroe 80 Marcus Green 80 Mg 5-8 191 8/13/96 23 R Louisiana-Monroe 80 Bruce Hector 80 Dr 6-2 296 10/7/94 25 4 LSU 81 DeSoto, TX 82 Dr3-16 84 Gree Ward 85 S-10 220 11/2/94 24 3 Wisconsin 86 Glassboro, NJ UDFA-17 87 Der'Angelo Henderson 87 S-2 208 11/24/92 26 2 Coastal Carolina Summerville, SC 87 Malik Jackson 88 Jordan Mailata 89 Jordan Mailata 89 Jordan Mailata 80 Jordan Mailata 80 Jordan Mailata 80 Jordan Mailata 80 Jordan Mailata 81 George Mg Mg Mg 6-3 34 Jordan Mailata 82 Jordan Mailata 83 Jordan Mailata 84 Gree Ward 85 Jordan Mailata 85 Jordan Mailata 86 Jordan Mailata 87 George Mg Mg Mg 6-3 34 Jordan Mg											
Practice Squap Prac											
Ballas Goedert	79	Brandon Brooks	G	6-5	335	8/19/89	30	8			FA-Hou-16
91 Fletcher Cox DT 6-4 310 12/13/90 28 8 Mississippi State Yazoo Čity, MS D1-12 73 Tim Jernigan DT 6-2 295 9/24/92 27 6 Florida State Lake City, FL T-Bal-17 94 Josh Sweat DE 6-5 251 3/29/97 22 2 Florida State Chesapeake, VA D4b-18 96 Derek Barnett DE 6-3 259 6/25/96 23 3 Tennessee Brentwood, TN D1-17 98 Hassan Ridgeway DT 6-3 305 11/2/94 24 4 Texas Mansfield, TX T-Ind-19										•	
93 Tim Jernigan DT 6-2 295 9/2L/92 27 6 Florida State Lake City, FL T-Bal-17 94 Josh Sweat DE 6-5 251 3/29/97 22 2 Florida State Chesapeake, VA D4b-18 96 Derek Barnett DE 6-3 259 6/25/96 23 3 Tennessee Brentwood, TN D1-17 98 Hassan Ridgeway DT 6-3 305 11/2/94 24 4 Texas Mansfield, TX T-Ind-19											
94 Josh Sweat DE 6-5 251 3/29/97 22 2 Florida State Chesapeake, VA D4b-18 96 Derek Barnett DE 6-3 259 6/25/96 23 3 Tennessee Brentwood, TN D1-17 98 Hassan Ridgeway DT 6-3 305 11/2/94 26 4 Texas Mansfield, TX T-Ind-19											
96 Derek Barnett 98 Hassan Ridgeway DT 6-3 305 11/2/94 24 4 Texas Mansfield, TX T-Ind-19											
98 Hassan Ridgeway DT 6-3 305 11/2/94 24 4 Texas Mansfield, TX T-Ind-19								_			
PRACTICE SQUAD											
## RESERVE / PHYSICALLY UNABLE TO PERFORM Robert Davis CB 5-10 185 6/19/4 24 2 Richmond Coatesville, PA FA-19	-										
8 Kyle Lauletta QB 6-2 219 3/17/95 24 2 Richmond Coatesville, PA FA-19 14 Robert Davis WR 6-3 210 4/2/95 24 2 Georgia State Warner Robins, GA FA-19 33 Ajene Harris CB 5-10 185 6/1/96 23 R USC Los Angeles, CA UDFA-19 49 Alex Singleton LB 6-2 240 12/7/93 25 1 Montana State Thousand Oaks, CA FA-19 78 Sua Opeta G 6-4 305 8/15/96 23 R Weber State Stansbury Park, UT UDFA-19 81 Joshua Perkins TE 6-3 223 8/5/93 26 3 Washington Cerritos, CA FA-18 84 Greg Ward WR 5-11 190 7/12/95 24 1 Houston Tyler, TX FA-19 90 Bruce Hector DT 6-2 <td>-</td> <td></td>	-										
8 Kyle Lauletta QB 6-2 219 3/17/95 24 2 Richmond Coatesville, PA FA-19 14 Robert Davis WR 6-3 210 4/2/95 24 2 Georgia State Warner Robins, GA FA-19 33 Ajene Harris CB 5-10 185 6/1/96 23 R USC Los Angeles, CA UDFA-19 49 Alex Singleton LB 6-2 240 12/7/93 25 1 Montana State Thousand Oaks, CA FA-19 78 Sua Opeta G 6-4 305 8/15/96 23 R Weber State Stansbury Park, UT UDFA-19 81 Joshua Perkins TE 6-3 223 8/5/93 26 3 Washington Cerritos, CA FA-18 84 Greg Ward WR 5-11 190 7/12/95 24 1 Houston Tyler, TX FA-19 90 Bruce Hector DT 6-2 <td></td>											
14 Röbert Davis WR 6-3 210 4/2/95 24 2 Georgia State Warner Robins, GA FA-19 33 Ajene Harris CB 5-10 185 6/1/96 23 R USC Los Angeles, CA UDFA-19 49 Alex Singleton LB 6-2 240 12/7/93 25 1 Montana State Thousand Oaks, CA FA-19 78 Sua Opeta G 6-4 305 8/15/96 23 R Weber State Stansbury Park, UT UDFA-19 81 Joshua Perkins TE 6-3 223 8/5/93 26 3 Washington Cerritos, CA FA-18 84 Greg Ward WR 5-11 190 7/12/95 24 1 Houston Tyter, TX FA-18 89 Marcus Green WR 5-8 191 8/13/96 23 R Louisiana-Monroe Pontotoc, MS FA-19 9 Bruce Hector DT 6-2											
33 Ajene Harris											
49 Alex Singleton LB 6-2 240 12/7/93 25 1 Montana State Thousand Oaks, CA FA-19 78 Sua Opeta G 6-4 305 8/15/96 23 R Weber State Stansbury Park, UT UDFA-19 81 Joshua Perkins TE 6-3 223 8/5/93 26 3 Washington Cerritos, CA FA-18 84 Greg Ward WR 5-11 190 7/12/95 24 1 Houston Tyler, TX FA-19 89 Marcus Green WR 5-8 191 8/13/96 23 R Louisiana-Monroe Pontotoc, MS FA-19 90 Bruce Hector DT 6-2 296 10/7/94 25 2 South Florida Tampa, FL FA-19 - De'Angelo Henderson RB 5-7 208 11/24/92 26 2 Coastal Carolina Summerville, SC FA-19 INJURED RESERVE <										•	
78 Sua Opeta G 6-4 305 8/15/96 23 R Weber State Stansbury Park, UT UDFA-19 81 Joshua Perkins TE 6-3 223 8/5/93 26 3 Washington Cerritos, CA FA-18 84 Greg Ward WR 5-11 190 7/12/95 24 1 Houston Tyler, TX FA-19 89 Marcus Green WR 5-8 191 8/13/96 23 R Louisiana-Monroe Pontotoc, MS FA-19 90 Bruce Hector DT 6-2 296 10/7/94 25 2 South Florida Tampa, FL FA-19 - De'Angelo Henderson RB 5-7 208 11/24/92 26 2 Coastal Carolina Summerville, SC FA-19 RESERVE/PHYSICALLY UNABLE TO PERFORM 31 Jalen Mills CB 6-0 191 4/6/94 25 4 LSU DeSoto, TX D7a-16 <		•									
81 Joshua Perkins TE 6-3 223 8/5/93 26 3 Washington Cerritos, CA FA-18 84 Greg Ward WR 5-11 190 7/12/95 24 1 Houston Tyler, TX FA-19 89 Marcus Green WR 5-8 191 8/13/96 23 R Louisiana-Monroe Pontotoc, MS FA-19 90 Bruce Hector DT 6-2 296 10/7/94 25 2 South Florida Tampa, FL FA-19 RESERVE/PHYSICALLY UNABLE TO PERFORM 31 Jalen Mills CB 6-0 191 4/6/94 25 4 LSU DeSoto, TX D7a-16 INJURED RESERVE 30 Corey Clement RB 5-10 220 11/2/94 25 4 LSU DeSoto, TX D7a-16 INJURED RESERVE 30 Corey Clement RB 5-10 220 11/2/94											
84 Greg Ward WR 5-11 190 7/12/95 24 1 Houston Tyler, TX FA-19 89 Marcus Green WR 5-8 191 8/13/96 23 R Louisiana-Monroe Pontotoc, MS FA-19 90 Bruce Hector DT 6-2 296 10/7/94 25 2 South Florida Tampa, FL FA-19 RESERVE/PHYSICALLY UNABLE TO PERFORM 31 Jalen Mills CB 6-0 191 4/6/94 25 4 LSU DeSoto, TX D7a-16 INJURED RESERVE 30 Corey Clement RB 5-10 220 11/2/94 24 3 Wisconsin Glassboro, NJ UDFA-17 34 Cre'Von LeBlanc CB 5-10 190 7/25/94 25 4 Florida Atlantic Belle Glade, FL W-Det-18 48 Jordan Mailata T 6-8 346 3/31/97 22 2 <											
89 Marcus Green WR 5-8 191 8/13/96 23 R Louisiana-Monroe Pontotoc, MS FA-19 90 Bruce Hector DT 6-2 296 10/7/94 25 2 South Florida Tampa, FL FA-19 - De'Angelo Henderson RB 5-7 208 11/24/92 26 2 Coastal Carolina Summerville, SC FA-19 RESERVE/PHYSICALLY UNABLE TO PERFORM 31 Jalen Mills CB 6-0 191 4/6/94 25 4 LSU DeSoto, TX D7a-16 INJURED RESERVE 30 Corey Clement RB 5-10 220 11/2/94 24 3 Wisconsin Glassboro, NJ UDFA-17 34 Cre'Von LeBlanc CB 5-10 190 7/25/94 25 4 Florida Atlantic Belle Glade, FL W-Det-18 46 Jordan Mailata T 6-8 346 3/31/97 22 2 Sydney, Australia D7-18 85 Alex Ellis TE 6-4 245 2/10/93 26 3 Tennessee Delmar, DE FA-19 97 Malik Jackson DT 6-5 290 1/11/90 29 8 Tennessee Van Nuys, CA FA-19											
90 Bruce Hector		•									
RESERVE/PHYSICALLY UNABLE TO PERFORM 31 Jalen Mills CB 6-0 191 4/6/94 25 4 LSU DeSoto, TX D7a-16	90									Tampa, FL	FA-19
Section Sect	-	De'Angelo Henderson	RB	5-7	208	11/24/92	26	2	Coastal Carolina	Summerville, SC	FA-19
Section Sect											
Section Corey Clement RB 5-10 220 11/2/94 24 3 Wisconsin Glassboro, NJ UDFA-17 34 Cre'Von LeBlanc CB 5-10 190 7/25/94 25 4 Florida Atlantic Belle Glade, FL W-Det-18 4 W-Det-18 W-Det	0.4	Jalan Mill -	0.5	/ ^						DeCete TV	D7- 4/
30 Corey Clement RB 5-10 220 11/2/94 24 3 Wisconsin Glassboro, NJ UDFA-17 34 Cre'Von LeBlanc CB 5-10 190 7/25/94 25 4 Florida Atlantic Belle Glade, FL W-Det-18 68 Jordan Mailata T 6-8 346 3/31/97 22 2 Sydney, Australia D7-18 85 Alex Ellis TE 6-4 245 2/10/93 26 3 Tennessee Delmar, DE FA-19 97 Malik Jackson DT 6-5 290 1/11/90 29 8 Tennessee Van Nuys, CA FA-19	31	Jalen Mills	CR	6-0	191	4/6/94	25	4	L5U	DeSoto, IX	D7a-16
30 Corey Clement RB 5-10 220 11/2/94 24 3 Wisconsin Glassboro, NJ UDFA-17 34 Cre'Von LeBlanc CB 5-10 190 7/25/94 25 4 Florida Atlantic Belle Glade, FL W-Det-18 68 Jordan Mailata T 6-8 346 3/31/97 22 2 Sydney, Australia D7-18 85 Alex Ellis TE 6-4 245 2/10/93 26 3 Tennessee Delmar, DE FA-19 97 Malik Jackson DT 6-5 290 1/11/90 29 8 Tennessee Van Nuys, CA FA-19						IN.	IIIREN RI	SERVE			
34 Cre Von LeBlanc CB 5-10 190 7/25/94 25 4 Florida Atlantic Belle Glade, FL W-Det-18 68 Jordan Mailata T 6-8 346 3/31/97 22 2 Sydney, Australia D7-18 85 Alex Ellis TE 6-4 245 2/10/93 26 3 Tennessee Delmar, DE FA-19 97 Malik Jackson DT 6-5 290 1/11/90 29 8 Tennessee Van Nuys, CA FA-19	30	Corey Clement	RB	5-10	220				Wisconsin	Glassboro. NJ	UDFA-17
68 Jordan Mailata T 6-8 346 3/31/97 22 2 Sydney, Australia D7-18 85 Alex Ellis TE 6-4 245 2/10/93 26 3 Tennessee Delmar, DE FA-19 97 Malik Jackson DT 6-5 290 1/11/90 29 8 Tennessee Van Nuys, CA FA-19										•	
97 Malik Jackson DT 6-5 290 1/11/90 29 8 Tennessee Van Nuys, CA FA-19	68	Jordan Mailata	T	6-8	346	3/31/97	22	2		Sydney, Australia	D7-18
						2/10/93				Delmar, DE	
- Joe Ustman DE 6-3 259 7/12/95 24 1 Central Michigan St. Ignace, MI UDFA-18											
		Joe Ustman	DΕ	6-3	259	7/12/95	24	1	central Michigan	રા. ignace, Mi	UDFA-18

POSITIONAL ROSTER



	NO	NAME	POS	HT	WT	DOB	AGE	EXP	COLLEGE	HOMETOWN	HOW ACQ
	7	Nate Sudfeld	QB	6-6	227	10/7/93	26	4	Indiana	Modesto, CA	FA-17
8	11	Carson Wentz	QB	6-5	237	12/30/92	26	4	North Dakota State	Bismarck, ND	D1-16
	18	Josh McCown	QB	6-4	218	7/4/79	40	17	Sam Houston State	Jacksonville, TX	FA-NYJ-19
	24	Jordan Howard	RB	6-0	224	11/2/94	24	4	Indiana	Gardendale, AL	T-Chi-19
2	26	Miles Sanders	RB	5-11	211	5/1/97	22	R	Penn State	Pittsburgh, PA	D2a-19
~	35	Boston Scott	RB	5-6	203	4/27/95	24	1	Louisiana Tech	Zachary, LA	PS-N0-18
	43	Darren Sproles	RB	5-6	190	6/20/83	36	15	Kansas State	Olathe, KS	T-N0-14
	10	DeSean Jackson	WR	5-10	175	12/1/86	32	12	California	Long Beach, CA	T-TB-19
	13	Nelson Agholor	WR	6-0	198	5/24/93	26	5	USC	Tampa, FL	D1-15
×	16	Mack Hollins	WR	6-4	221	9/16/93	26	3	North Carolina	Rockville, MD	D4a-17
	17	Alshon Jeffery	WR	6-3	218	2/14/90	29	8	South Carolina	St. Matthews, SC	FA-Chi-17
	19	J.J. Arcega-Whiteside	WR	6-2	225	12/31/96	22	R	Stanford	Roebuck, SC	D2b-19
H	86	Zach Ertz	TE	6-5	250	11/10/90	28	7	Stanford	Danville, CA	D2-13
_	88	Dallas Goedert	TE	6-5	256	1/3/95	24	2	South Dakota State	Britton, SD	D2-18
	62	Jason Kelce	С	6-3	295	11/5/87	31	9	Cincinnati	Cleveland, OH	D6a-11
	65	Lane Johnson	T	6-6	317	5/8/90	29	7	Oklahoma	Groveton, TX	D1-13
¥ Z	67	Nate Herbig	C/G	6-4	334	7/10/98	21	R	Stanford	Honolulu, HI	UDFA-19
OFFENSIVE LINE	69	Matt Pryor	G/T	6-7	332	12/16/94	24	2	TCU	Lakewood, CA	D6-18
is l	71	Jason Peters	Т	6-4	328	1/22/82	37	16	Arkansas	Queen City, TX	T-Buf-09
H	72	Halapoulivaati Vaitai	T/G	6-6	320	6/16/93	26	4	TCU	Haltom, TX	D5b-16
5	73	Isaac Seumalo	0L	6-4	303	10/29/93	25	4	Oregon State	Corvallis, OR	D3-16
	77	Andre Dillard	T	6-5	315	10/3/95	24	R	Washington State	Woodinville, WA	D1-19
	79	Brandon Brooks	G	6-5	335	8/19/89	30	8	Miami (OH)	Milwaukee, WI	FA-Hou-16
	51	Shareef Miller	DE	6-4	254	3/14/97	22	R	Penn State	Philadelphia, PA	D4-19
	55	Brandon Graham	DE	6-2	265	4/3/88	31	10	Michigan	Detroit, MI	D1-10
ш	66	Akeem Spence	DT	6-1	303	11/29/91	27	7	Illinois	Fort Walton Beach, FL	FA-19
	74	Daeshon Hall	DE	6-5	265	6/14/95	24	3	Texas A&M	Lancaster, TX	PS-Hou-18
SI	75	Vinny Curry	DE	6-3	279	6/30/88	31	8	Marshall	Neptune, NJ	FA-19
DEFENSIVE LINE	91	Fletcher Cox	DT	6-4	310	12/13/90	28	8	Mississippi State	Yazoo City, MS	D1-12
	93	Tim Jernigan	DT	6-2	295	9/24/92	27	6	Florida State	Lake City, FL	T-Bal-17
	94	Josh Sweat	DE	6-5	251	3/29/97	22	2	Florida State	Chesapeake, VA	D4b-18
	96	Derek Barnett	DE	6-3	259	6/25/96	23	3	Tennessee -	Brentwood, TN	D1-17
	98	Hassan Ridgeway	DT	6-3	305	11/2/94	24	4	Texas	Mansfield, TX	T-Ind-19
	47	Nathan Gerry	LB	6-2	230	2/23/95	24	3	Nebraska	Sioux Falls, SD	D5b-17
	50	Duke Riley	LB	6-1	218	8/9/94	25	3	LSU	Buras, LA	T-Atl-19
9	53 E/	Nigel Bradham	LB	6-2	241	9/4/89	30	8	Florida State	Crawfordville, FL	FA-Buf-16
	54 57	Kamu Grugier-Hill	LB	6-2	230	5/16/94	25	4 D	Eastern Illinois	Honolulu, HI	W-NE-16
	57 21	T.J. Edwards	LB	6-1 5-11	242	8/12/96 1/2/9/	23 25	R	Wisconsin Florida State	Lake Villa, IL Oxon Hill, MD	UDFA-19
	21	Ronald Darby	CB	5-11 6-0	193	1/2/94	25	5		,	T-Buf-17
	22 23	Sidney Jones	CB S	6-U 5-10	181 195	5/21/96	23 29	2	Washington Virginia	Diamond Bar, CA	D2-17 FA-LAR-16
ÇKS	23 27	Rodney McLeod Malcolm Jenkins	S	5-10 6-0	204	6/23/90 12/20/87	29 31	8 11	Virginia Ohio State	Hyattsville, MD Piscataway, NJ	FA-LAK-16 FA-N0-14
DEFENSIVE BACKS	27	Avonte Maddox	CB	6-U 5-9	184	3/31/96	23	2	Pittsburgh	Detroit, MI	D4a-18
) IVE	32	Rasul Douglas	СВ	5-9 6-2	209	3/31/96 8/29/95	23 24	3	West Virginia	East Orange, NJ	D4a-18 D3-17
ENS	36	Rudy Ford	S	6-2 6-0	204	11/1/94	24	3	Auburn	New Hope, AL	D3-17 T-Ari-19
	38	Orlando Scandrick	CB	5-10	196	2/10/87	32	ა 12	Boise State	Los Angeles, CA	FA-19
_	38	Craig James	СВ	5-10 5-10	195	4/29/96	23	12	Southern Illinois	Edwardsville, IL	FA-19 FA-19
	39 42	Andrew Sendejo	S	5-10 6-1	210	4/27/76 9/9/87	23 32	9	Rice	San Antonio, TX	FA-19 FA-Min-19
	1	Cameron Johnston	P	5-11	194	2/24/92	27	2	Ohio State	Geelong, Australia	FA-MIII-17
<u></u>	4	Jake Elliott	K	5-11 5-9	167	1/21/95	24	3	Memphis	La Grange, IL	PS-Cin-17
S	4 45	Rick Lovato	LS	6-2	249	9/9/92	27	3	Old Dominion	Middletown, NJ	FA-16
	40	MICK LUVALU	LJ	0-2	247	1 7 72	21	3	ota politititoti	Muutetowii, NJ	1 M-10

ROSTER BREAKDOWN



	HOW ACQUIRED	
<u>Year</u>	<u>Player</u>	<u>Acq</u>
2009	Jason Peters	T-Buf
2010	Brandon Graham	D1
2011	Jason Kelce	D6a
2012	Fletcher Cox	D1
2013	Lane Johnson	D1
	Zach Ertz	D2
2014	Malcolm Jenkins	FA-NO
	Darren Sproles	T-N0
2015	Nelson Agholor	D1
2016	Carson Wentz	D1
	Isaac Seumalo	D3
	Halapoulivaati Vaitai	D5b
	Jalen Mills (PUP)	D7a
	Nigel Bradham	FA-Buf
	Brandon Brooks	FA-Hou
	Rodney McLeod	FA-LAR
	Rick Lovato	FA
	Kamu Grugier-Hill	W-NE
2017	Derek Barnett	D1
	Sidney Jones	D2
	Rasul Douglas	D3
	Mack Hollins	D4a
	Nathan Gerry	D5b
	Alshon Jeffery	FA-Chi
	Nate Sudfeld	FA
	Corey Clement (IR)	UDFA
	Ronald Darby	T-Buf
	•	
	Tim Jernigan	T-Bal
	Tim Jernigan Jake Elliott	T-Bal PS-Cin
2018	•	
2018	Jake Elliott	PS-Cin
2018	Jake Elliott Dallas Goedert Avonte Maddox	PS-Cin D2 D4a
2018	Jake Elliott Dallas Goedert Avonte Maddox Josh Sweat	PS-Cin D2 D4a D4b
2018	Jake Elliott Dallas Goedert Avonte Maddox Josh Sweat Matt Pryor	PS-Cin D2 D4a D4b D6
2018	Jake Elliott Dallas Goedert Avonte Maddox Josh Sweat Matt Pryor Jordan Mailata (IR)	PS-Cin D2 D4a D4b D6
2018	Jake Elliott Dallas Goedert Avonte Maddox Josh Sweat Matt Pryor Jordan Mailata (IR) Cameron Johnston	PS-Cin D2 D4a D4b D6 D7
2018	Jake Elliott Dallas Goedert Avonte Maddox Josh Sweat Matt Pryor Jordan Mailata (IR) Cameron Johnston Cre'Von LeBlanc (IR)	PS-Cin D2 D4a D4b D6 D7 FA W-Det
2018	Jake Elliott Dallas Goedert Avonte Maddox Josh Sweat Matt Pryor Jordan Mailata (IR) Cameron Johnston Cre'Von LeBlanc (IR) Daeshon Hall	PS-Cin D2 D4a D4b D6 D7 FA W-Det PS-Hou
	Jake Elliott Dallas Goedert Avonte Maddox Josh Sweat Matt Pryor Jordan Mailata (IR) Cameron Johnston Cre'Von LeBlanc (IR) Daeshon Hall Boston Scott	PS-Cin D2 D4a D4b D6 D7 FA W-Det PS-Hou PS-N0
2018	Jake Elliott Dallas Goedert Avonte Maddox Josh Sweat Matt Pryor Jordan Mailata (IR) Cameron Johnston Cre'Von LeBlanc (IR) Daeshon Hall Boston Scott Andre Dillard	PS-Cin D2 D4a D4b D6 D7 FA W-Det PS-Hou PS-N0 D1
	Jake Elliott Dallas Goedert Avonte Maddox Josh Sweat Matt Pryor Jordan Mailata (IR) Cameron Johnston Cre'Von LeBlanc (IR) Daeshon Hall Boston Scott Andre Dillard Miles Sanders	PS-Cin D2 D4a D4b D6 D7 FA W-Det PS-Hou PS-N0 D1 D2a
	Jake Elliott Dallas Goedert Avonte Maddox Josh Sweat Matt Pryor Jordan Mailata (IR) Cameron Johnston Cre'Von LeBlanc (IR) Daeshon Hall Boston Scott Andre Dillard Miles Sanders J.J. Arcega-Whiteside	PS-Cin D2 D4a D4b D6 D7 FA W-Det PS-Hou PS-NO D1 D2a D2b
	Jake Elliott Dallas Goedert Avonte Maddox Josh Sweat Matt Pryor Jordan Mailata (IR) Cameron Johnston Cre'Von LeBlanc (IR) Daeshon Hall Boston Scott Andre Dillard Miles Sanders J.J. Arcega-Whiteside Shareef Miller	PS-Cin D2 D4a D4b D6 D7 FA W-Det PS-Hou PS-NO D1 D2a D2b D4
	Jake Elliott Dallas Goedert Avonte Maddox Josh Sweat Matt Pryor Jordan Mailata (IR) Cameron Johnston Cre'Von LeBlanc (IR) Daeshon Hall Boston Scott Andre Dillard Miles Sanders J.J. Arcega-Whiteside Shareef Miller Alex Ellis (IR)	PS-Cin D2 D4a D4b D6 D7 FA W-Det PS-Hou PS-NO D1 D2a D2b
	Jake Elliott Dallas Goedert Avonte Maddox Josh Sweat Matt Pryor Jordan Mailata (IR) Cameron Johnston Cre'Von LeBlanc (IR) Daeshon Hall Boston Scott Andre Dillard Miles Sanders J.J. Arcega-Whiteside Shareef Miller Alex Ellis (IR) Josh McCown	PS-Cin D2 D4a D4b D6 D7 FA W-Det PS-Hou PS-NO D1 D2a D2b D4 FA-KC FA-NYJ
	Jake Elliott Dallas Goedert Avonte Maddox Josh Sweat Matt Pryor Jordan Mailata (IR) Cameron Johnston Cre'Von LeBlanc (IR) Daeshon Hall Boston Scott Andre Dillard Miles Sanders J.J. Arcega-Whiteside Shareef Miller Alex Ellis (IR) Josh McCown Andrew Sendejo	PS-Cin D2 D4a D4b D6 D7 FA W-Det PS-Hou PS-NO D1 D2a D2b D4 FA-KC
	Jake Elliott Dallas Goedert Avonte Maddox Josh Sweat Matt Pryor Jordan Mailata (IR) Cameron Johnston Cre'Von LeBlanc (IR) Daeshon Hall Boston Scott Andre Dillard Miles Sanders J.J. Arcega-Whiteside Shareef Miller Alex Ellis (IR) Josh McCown Andrew Sendejo Vinny Curry	PS-Cin D2 D4a D4b D6 D7 FA W-Det PS-Hou PS-NO D1 D2a D2b D4 FA-KC FA-NYJ FA-Min
	Jake Elliott Dallas Goedert Avonte Maddox Josh Sweat Matt Pryor Jordan Mailata (IR) Cameron Johnston Cre'Von LeBlanc (IR) Daeshon Hall Boston Scott Andre Dillard Miles Sanders J.J. Arcega-Whiteside Shareef Miller Alex Ellis (IR) Josh McCown Andrew Sendejo Vinny Curry Malik Jackson (IR)	PS-Cin D2 D4a D4b D6 D7 FA W-Det PS-Hou PS-NO D1 D2a D2b D4 FA-KC FA-NYJ FA-Min FA
	Jake Elliott Dallas Goedert Avonte Maddox Josh Sweat Matt Pryor Jordan Mailata (IR) Cameron Johnston Cre'Von LeBlanc (IR) Daeshon Hall Boston Scott Andre Dillard Miles Sanders J.J. Arcega-Whiteside Shareef Miller Alex Ellis (IR) Josh McCown Andrew Sendejo Vinny Curry	PS-Cin D2 D4a D4b D6 D7 FA W-Det PS-Hou PS-NO D1 D2a D2b D4 FA-KC FA-NYJ FA-Min FA FA
	Jake Elliott Dallas Goedert Avonte Maddox Josh Sweat Matt Pryor Jordan Mailata (IR) Cameron Johnston Cre'Von LeBlanc (IR) Daeshon Hall Boston Scott Andre Dillard Miles Sanders J.J. Arcega-Whiteside Shareef Miller Alex Ellis (IR) Josh McCown Andrew Sendejo Vinny Curry Malik Jackson (IR) Craig James Orlando Scandrick	PS-Cin D2 D4a D4b D6 D7 FA W-Det PS-Hou PS-NO D1 D2a D2b D4 FA-KC FA-NYJ FA-Min FA FA
	Jake Elliott Dallas Goedert Avonte Maddox Josh Sweat Matt Pryor Jordan Mailata (IR) Cameron Johnston Cre'Von LeBlanc (IR) Daeshon Hall Boston Scott Andre Dillard Miles Sanders J.J. Arcega-Whiteside Shareef Miller Alex Ellis (IR) Josh McCown Andrew Sendejo Vinny Curry Malik Jackson (IR) Craig James Orlando Scandrick Akeem Spence	PS-Cin D2 D4a D4b D6 D7 FA W-Det PS-Hou PS-NO D1 D2a D2b D4 FA-KC FA-NYJ FA-Min FA FA FA FA
	Jake Elliott Dallas Goedert Avonte Maddox Josh Sweat Matt Pryor Jordan Mailata (IR) Cameron Johnston Cre'Von LeBlanc (IR) Daeshon Hall Boston Scott Andre Dillard Miles Sanders J.J. Arcega-Whiteside Shareef Miller Alex Ellis (IR) Josh McCown Andrew Sendejo Vinny Curry Malik Jackson (IR) Craig James Orlando Scandrick Akeem Spence T.J. Edwards	PS-Cin D2 D4a D4b D6 D7 FA W-Det PS-Hou PS-NO D1 D2a D2b D4 FA-KC FA-NYJ FA-Min FA
	Jake Elliott Dallas Goedert Avonte Maddox Josh Sweat Matt Pryor Jordan Mailata (IR) Cameron Johnston Cre'Von LeBlanc (IR) Daeshon Hall Boston Scott Andre Dillard Miles Sanders J.J. Arcega-Whiteside Shareef Miller Alex Ellis (IR) Josh McCown Andrew Sendejo Vinny Curry Malik Jackson (IR) Craig James Orlando Scandrick Akeem Spence T.J. Edwards Nate Herbig	PS-Cin D2 D4a D4b D6 D7 FA W-Det PS-Hou PS-NO D1 D2a D2b D4 FA-KC FA-NYJ FA-Min FA FA FA FA FA UDFA UDFA
	Jake Elliott Dallas Goedert Avonte Maddox Josh Sweat Matt Pryor Jordan Mailata (IR) Cameron Johnston Cre'Von LeBlanc (IR) Daeshon Hall Boston Scott Andre Dillard Miles Sanders J.J. Arcega-Whiteside Shareef Miller Alex Ellis (IR) Josh McCown Andrew Sendejo Vinny Curry Malik Jackson (IR) Craig James Orlando Scandrick Akeem Spence T.J. Edwards Nate Herbig Rudy Ford	PS-Cin D2 D4a D4b D6 D7 FA W-Det PS-Hou PS-NO D1 D2a D2b D4 FA-KC FA-NYJ FA-Min FA FA FA FA FA UDFA UDFA T-Ari
	Jake Elliott Dallas Goedert Avonte Maddox Josh Sweat Matt Pryor Jordan Mailata (IR) Cameron Johnston Cre'Von LeBlanc (IR) Daeshon Hall Boston Scott Andre Dillard Miles Sanders J.J. Arcega-Whiteside Shareef Miller Alex Ellis (IR) Josh McCown Andrew Sendejo Vinny Curry Malik Jackson (IR) Craig James Orlando Scandrick Akeem Spence T.J. Edwards Nate Herbig Rudy Ford Jordan Howard	PS-Cin D2 D4a D4b D6 D7 FA W-Det PS-Hou PS-NO D1 D2a D2b D4 FA-KC FA-NYJ FA-Min FA FA FA FA UDFA UDFA T-Ari T-Chi
	Jake Elliott Dallas Goedert Avonte Maddox Josh Sweat Matt Pryor Jordan Mailata (IR) Cameron Johnston Cre'Von LeBlanc (IR) Daeshon Hall Boston Scott Andre Dillard Miles Sanders J.J. Arcega-Whiteside Shareef Miller Alex Ellis (IR) Josh McCown Andrew Sendejo Vinny Curry Malik Jackson (IR) Craig James Orlando Scandrick Akeem Spence T.J. Edwards Nate Herbig Rudy Ford Jordan Howard DeSean Jackson	PS-Cin D2 D4a D4b D6 D7 FA W-Det PS-Hou PS-NO D1 D2a D2b D4 FA-KC FA-NYJ FA-Min FA FA FA FA UDFA T-Ari T-Chi T-TB
	Jake Elliott Dallas Goedert Avonte Maddox Josh Sweat Matt Pryor Jordan Mailata (IR) Cameron Johnston Cre'Von LeBlanc (IR) Daeshon Hall Boston Scott Andre Dillard Miles Sanders J.J. Arcega-Whiteside Shareef Miller Alex Ellis (IR) Josh McCown Andrew Sendejo Vinny Curry Malik Jackson (IR) Craig James Orlando Scandrick Akeem Spence T.J. Edwards Nate Herbig Rudy Ford Jordan Howard	PS-Cin D2 D4a D4b D6 D7 FA W-Det PS-Hou PS-NO D1 D2a D2b D4 FA-KC FA-NYJ FA-Min FA FA FA FA UDFA UDFA T-Ari T-Chi

	BY DRAFT ROUN	D	
Rd	Player	Team	Year
1st	Malcolm Jenkins	NO	2009
	Brandon Graham	Phi	2010
	Fletcher Cox	Phi	2012
	Lane Johnson	Phi	2013
	Nelson Agholor	Phi	2015
	Carson Wentz	Phi	2016
	Derek Barnett	Phi	2017
	Andre Dillard	Phi	2019
2nd	DeSean Jackson	Phi	2008
	Vinny Curry	Phi	2012
	Alshon Jeffery	Chi	2012
	Zach Ertz	Phi	2013
	Tim Jernigan	Bal	2014
	Ronald Darby	Buf	2014
	Sidney Jones	Phi	2017
	Dallas Goedert		2017
		Phi	2018
	J.J. Arcega-Whiteside	Phi	,
	Miles Sanders	Phi	2019
3rd	Josh McCown	Ari	2002
	Brandon Brooks	Hou	2012
	Isaac Seumalo	Phi	2016
	Rasul Douglas	Phi	2017
	Daeshon Hall	Car	2017
	Duke Riley	Atl	2017
4th	Darren Sproles	SD	2005
	Nigel Bradham	Buf	2012
	Akeem Spence	TB	2013
	Hassan Ridgeway	Ind	2016
	Mack Hollins	Phi	2017
	Avonte Maddox	Phi	2018
	Josh Sweat	Phi	2018
	Shareef Miller	Phi	2019
5th	Malik Jackson (IR)	Den	2012
	Jordan Howard	Chi	2016
	Halapoulivaati Vaitai	Phi	2016
	Jake Elliott	Cin	2017
	Nathan Gerry	Phi	2017
6th	Jason Kelce	Phi	2011
	Kamu Grugier-Hill	NE	2016
	Nate Sudfeld	Was	2016
	Rudy Ford	Ari	2017
	Matt Pryor	Phi	2018
	Boston Scott	N0	2018
7th	Jalen Mills (PUP)	Phi	2016
	Jordan Mailata (IR)	Phi	2018
FA	Jason Peters	Buf	2004
	Orlando Scandrick	Dal	2008
	Andrew Sendejo	Dal	2010
	Rodney McLeod	StL	2012
	Rick Lovato	Chi	2015
	Alex Ellis (IR)	Ten	2016
	Cre'Von LeBlanc (IR)	NE	2016
	Corey Clement (IR)	Phi	2017
	Cameron Johnston	Phi	
			2017
	Craig James	Min	2018
	T.J. Edwards	Phi	2019
	Nate Herbig	Phi	2019

	(PERIE		
<u>Player</u>	Exp	<u>G/S</u>	w/Phi
Josh McCown	17	102/76	3/0
Jason Peters	16	198/188	133/133
Darren Sproles	15	182/31	60/12
DeSean Jackson	12	154/148	89/88
Orlando Scandrick	12	142/76	2/0
Malcolm Jenkins	11	157/149	86/86
Brandon Graham	10	133/76	
Jason Kelce	9 9	116/116	
Andrew Sendejo	-	101/59	6/1
Nigel Bradham	8 8	109/90	52/52
Brandon Brooks	8	102/96	52/52
Fletcher Cox	8 8	115/109	00/17
Vinny Curry		102/23	90/17
Malik Jackson (IR)	8	111/67	1/1
Alshon Jeffery	•	97/90	34/34
Rodney McLeod Zach Ertz	8 7	103/87	39/39
	-	97/62	
Lane Johnson	7	86/86	F/0
Akeem Spence	7	93/57	5/0
Tim Jernigan	6	63/43	20/19
Nelson Agholor	5	66/58	00/40
Ronald Darby	5 4	49/48 47/10	20/19
Kamu Grugier-Hill	-		
Jordan Howard	4	53/45	6/1 8/4
Cre'Von LeBlanc (IR)	4	39/14	8/4
Jalen Mills (PUP)	4	39/25 40/10	6/4
Hassan Ridgeway Isaac Seumalo	4	40/10	0/4
Nate Sudfeld	4	3/0	
Halapoulivaati Vaitai	4	3/0 45/17	
Carson Wentz	4	46/46	
Derek Barnett	3	27/12	
Corey Clement (IR)	3	31/0	
Rasul Douglas	3	36/16	
Jake Elliott	3	37/0	
Alex Ellis (IR)	3	11/3	3/0
Rudy Ford	3	29/1	6/0
Nathan Gerry	3	29/5	0,0
Daeshon Hall	3	7/0	6/0
Mack Hollins	3	22/2	0,0
Rick Lovato	3	45/0	41/0
Duke Riley	3	34/16	2/0
Dallas Goedert	2	21/10	2,0
Cameron Johnston	2	22/0	
Sidney Jones	2	15/8	
Avonte Maddox	2	17/12	
Jordan Mailata (IR)	2	0/0	
Matt Pryor	2	3/0	
Josh Sweat	2	15/0	
Craig James	1	7/1	4/1
Boston Scott	1	3/0	., .
J.J. Arcega-Whiteside	-	6/1	
Andre Dillard	R	6/0	
T.J. Edwards	R	6/0	
Nate Herbig	R	0/0	
Shareef Miller	R	0/0	
Miles Sanders	R	6/4	

2019 GAME-BY-GAME STARTERS	

	OFFENSE												
	ÓВ	RB	WR	WR	WR	TE	TE	LT	LG	C	RG	RT	
Was	Wentz	Sproles	Jeffery	Jackson	Agholor	Ertz		Peters	Seumalo	Kelce	Brooks	Johnson	
@Atl	Wentz	Sanders	Jeffery	Jackson	Agholor	Ertz		Peters	Seumalo	Kelce	Brooks	Johnson	
Det	Wentz	Sanders	Arcega- Whiteside	Hollins	Agholor	Ertz		Peters	Seumalo	Kelce	Brooks	Johnson	
@GB	Wentz	Sanders	Jeffery	Agholor		Ertz	Goedert	Peters	Seumalo	Kelce	Brooks	Johnson	
NYJ	Wentz	Sanders	Jeffery	Agholor	Hollins	Ertz		Peters	Seumalo	Kelce	Brooks	Johnson	
@Min	Wentz	Howard	Jeffery	Agholor		Ertz	Goedert	Peters	Seumalo	Kelce	Brooks	Johnson	
@Dal													
@Buf													
Chi													
NE													
Sea													
@Mia													
NYG													
@Was													
Dal													
@NYG													

	DEFENSE													
	DE	DT	DT	DE	OLB	MLB	OLB	CB	CB	CB/S	s	s		
Was	Barnett	Cox	Jackson	Graham	Brown	Bradham		Darby	Douglas	Maddox	Jenkins	McLeod		
@Atl	Barnett	Cox	Jernigan	Graham	Brown	Bradham		Darby	Jones	Maddox	Jenkins	McLeod		
Det	Barnett	Cox	Ridgeway	Graham	Brown	Bradham		Darby	Jones	Maddox	Jenkins	McLeod		
@GB	Barnett	Cox	Ridgeway	Graham	Brown	Bradham		Douglas	Jones	Sendejo	Jenkins	McLeod		
NYJ	Barnett	Cox	Ridgeway	Graham	Brown	Bradham	Gerry	Douglas	James		Jenkins	McLeod		
@Min	Barnett	Cox	Ridgeway	Graham	Brown	Bradham	Gerry	Douglas	Jones		Jenkins	McLeod		
@Dal														
@Buf														
Chi														
NE														
Sea														
@Mia														
NYG														
@Was														
Dal														
@NYG														

2019 PARTICIPATION CHART



PLAYER	Was	@Atl	Det	@GB	NYJ	@Min	@Dal	@Buf	Chi	NE	Sea	@Mia	NYG	@Was	Dal	@NYG	G/S	IA	DNP
							GDai	e bui	Oill		oca	Gimia	MIG	e mas	Dui	GMIG			
Agholor, Nelson	WR P	WR P	WR WR	WR P	WR P	WR P											6/6		
Arcega-Whiteside, J.J.																			
Barnett, Derek	DE LB	DE LB	DE LB	DE LB	DE LB	DE LB											6/6		
Bradham, Nigel	RG	RG	RG	RG	RG	RG											6/6		
Brooks, Brandon	LB	LB	LB	LB	LB	LB											6/6		
Brown, Zach	P	Р		Р	Р	IR													
Clement, Corey		DT	IA		_												4/0	1	
Cox, Fletcher	DT P	р Р	DT P	DT	DT P	DT P											6/6		
Curry, Vinny	P	P	P	P P		-											6/0		
Cyprien, Johnathan					X	X											4/0		
Darby, Ronald	СВ	CB P	CB	IA P	IA	IA P											3/3	3	
Dillard, Andre	P		Р		Р	_											6/0		
Douglas, Rasul	СВ	Р	P	CB	CB	CB											6/4		
Edwards, T.J.	P	Р	P	P	P	P											6/0		
Elliott, Jake	Р	Р	Р	Р	P	Р											6/0		
Ellis, Alex	P	PS	P	P	X	IR											3/0		
Ertz, Zach	TE	TE	TE	TE	TE	TE											6/6		
Ford, Rudy	P	Р	P	P	P	P											6/0		
Fort, L.J.	Р	Р	Р	Р	X	X											4/0		
Gerry, Nathan	P	Р	P	P	LB	LB											6/2		
Goedert, Dallas	P	DNP	P	TE	P	TE											5/2		1
Graham, Brandon	DE	DE	DE	DE	DE	DE											6/6		
Grugier-Hill, Kamu	IA	IA	IA	Р	Р	Р											3/0	3	
Hall, Daeshon	IA	IA	DNP	Р	Р	Р											3/0	2	1
Herbig, Nate	IA	IA	IA	IA	IA	IA											0/0	6	
Hollins, Mack	Р	Р	WR	Р	WR	Р											6/2		
Howard, Jordan	Р	Р	Р	Р	Р	RB											6/1		
Jackson, DeSean	WR	WR	IA	IA	IA	IA											2/2	4	
Jackson, Malik	DT	IR	IR	IR	IR	IR											1/1		
James, Craig	PS	Р	PS	Р	CB	Р											4/1		
Jeffery, Alshon	WR	WR	IA	WR	WR	WR											5/5	1	
Jenkins, Malcolm	S	S	S	S	S	S											6/6		
Jernigan, Tim	Р	DT	IA	IA	IA	IA											2/1	4	
Johnson, Lane	RT	RT	RT	RT	RT	RT											6/6		
Johnston, Cameron	Р	Р	Р	Р	Р	Р											6/0		
Jones, Sidney	Р	CB	CB	CB	DNP	CB											5/4		1
Kelce, Jason	С	С	С	С	С	С											6/6		
LeBlanc, Cre'Von	IR	IR	IR	IR	IR	IR											0/0		
Lewis, Ryan	X	Х	Х	Х	Р	Р											2/0		
Lovato, Rick	Р	Р	Р	Р	Р	Р											6/0		
Maddox, Avonte	CB	CB	CB	Р	IA	IA											4/3	2	
Mailata, Jordan	IA	IA	IR	IR	IR	IR											0/0	2	
McCown, Josh	DNP	Р	DNP	DNP	Р	Р											3/0		3
McLeod, Rodney	S	S	S	S	S	S											6/6		
Miller, Shareef	IA	IA	IA	IA	IA	IA											0/0	6	
Mills, Jalen	PUP	PUP	PUP	PUP	PUP	PUP											0/0		
Peters, Jason	LT	LT	LT	LT	LT	LT											6/6		
Pryor, Matt	IA	IA	Р	IA	Р	Р											3/0	3	
Ridgeway, Hassan	Р	Р	DT	DT	DT	DT											6/4		
Riley, Duke	Χ	Х	Х	Х	Р	Р											2/0		
Sanders, Miles	Р	RB	RB	RB	RB	Р											6/4		
Scandrick, Orlando	Χ	Х	Х	Х	Р	Р											2/0		
Scott, Boston	PS	PS	PS	PS	PS	Р											1/0		
Sendejo, Andrew	Р	Р	Р	S	Р	Р											6/1		
Seumalo, Isaac	LG	LG	LG	LG	LG	LG											6/6		
Spence, Akeem	Χ	Р	Р	Р	Р	Р											5/0		
Sproles, Darren	RB	Р	Р	Р	Р	Р											6/1		
Sudfeld, Nate	IA	IA	DNP	IA	IA	DNP											0/0	4	2
Sweat, Josh	Р	Р	Р	Р	Р	Р											6/0		
Vaitai, Halapoulivaati	Р	Р	Р	Р	Р	Р											6/0		
	PS	PS	Р	PS	PS	PS											1/0		
Ward, Greg	FJ																., -		

POSITION - start P - played (did not start) IA - inactive IR - Injured Reserve DNP - dressed but did not play PS - practice squad member PUP - Reserve/Physically Unable to Perform NFI - Reserve/Non-Football Injury SUSP - Reserve/Commissioner Exempt X - not with team EX - roster exemption

2019 SNAP COUNTS



OFFENSE	Was	@Atl	Det	@GB	NYJ	@Min	@Dal	@Buf	Chi	NE	Sea	@Mia	NYG	@Was	Dal	@NYG	Snaps	Pct
TOTAL PLAYS	74	81	76	62	68	65											426	
Carson Wentz	74	75	76	62	63	61											411	96%
Josh McCown	DNP	6	DNP	DNP	5	4											15	4%
Nate Sudfeld	IA	IA	DNP	IA	IA	DNP											0	0%
Miles Sanders	36	35	26	22	29	19											167	39%
Jordan Howard	17	18	25	33	29	41											163	38%
Darren Sproles	22	28	27	7	10	IA											94	22%
Boston Scott	PS	PS	PS	PS	PS	4											4	1%
Corey Clement	3	0	IA	0	0	IR											3	1%
Nelson Agholor	59	78	75	56	61	56											385	90%
Mack Hollins	10	69	75	40	31	39											264	62%
Alshon Jeffery	59	6	IA	50	63	62											240	56%
J.J. Arcega-Whiteside	5	75	55	6	2	5											148	35%
DeSean Jackson	51	11	IA	IA	IA	IA											62	15%
Greg Ward	PS	PS	2	PS	PS	PS											2	1%
Zach Ertz	61	81	76	47	58	52											375	88%
Dallas Goedert	41	DNP	9	43	50	46											189	44%
Alex Ellis	2	PS	1	3	Χ	IR											6	1%
Lane Johnson	74	81	76	62	68	65											426	100%
Jason Kelce	74	81	76	62	68	65											426	100%
Isaac Seumalo	74	81	76	62	66	65											424	99%
Brandon Brooks	54	81	76	62	68	65											406	95%
Jason Peters	74	80	59	62	63	18											356	84%
Andre Dillard	4	1	5	0	6	47											63	15%
Brandon Brooks Jason Peters Andre Dillard Halapoulivaati Vaitai	20	4	21	3	8	1											57	13%
Nate Herbig	IA	IA	IA	IA	IA	IA											0	0%
Jordan Mailata	IA	IA	IR	IR	IR	IR											0	0%
Matt Pryor	IA.	IA	0	IA	0	0											0	0%

	DEFENSE	Was	@Atl	Det	@GB	NYJ	@Min	@Dal	@Buf	Chi	NE	Sea	@Mia	NYG	@Was	Dal	@NYG	Snaps	Pct
	TOTAL PLAYS	64	66	64	81	59	71											405	
	Brandon Graham	46	51	55	60	41	55											308	76%
	Derek Barnett	52	50	43	61	43	57											306	76%
	Fletcher Cox	42	49	46	61	46	52											296	73%
븰	Hassan Ridgeway	23	31	38	48	41	48											229	57%
DEFENSIVE LINE	Akeem Spence	X	21	37	41	20	37											156	39%
SIV	Vinny Curry	22	17	26	27	18	18											128	32%
	Josh Sweat	14	18	16	28	19	17											112	28%
\equiv	Tim Jernigan	24	26	IΑ	IA	IA	IA											50	12%
	Malik Jackson	32	IR	IR	IR	IR	IR											32	8%
	Daeshon Hall	IA	IA	DNP	2	7	3											12	3%
	Shareef Miller	IA	IA	IΑ	IA	IA	IA											0	0%
	Nigel Bradham	64	66	63	81	55	29											358	88%
	Zach Brown	28	50	53	56	31	58											276	68%
	Nathan Gerry	2	20	24	12	22	62											142	35%
8	Kamu Grugier-Hill	IA	IA	IA	13	20	35											68	17%
	T.J. Edwards	0	0	0	0	2	10											12	3%
	L.J. Fort	0	0	0	0	Х	Х											0	0%
	Duke Riley	X	Х	Х	Х	0	0											0	0%
	Malcolm Jenkins	64	66	64	81	59	71											405	100%
	Rodney McLeod	64	66	64	81	58	71											404	99%
	Rasul Douglas	55	39	50	79	58	69											350	86%
	Avonte Maddox	58	43	27	71	IA	IA											199	49%
S	Andrew Sendejo	36	20	24	65	17	19											181	45%
DEFENSIVE BACKS	Sidney Jones	32	32	49	10	DNP	52											175	43%
E B	Ronald Darby	45	59	23	IA	IA	IA											127	31%
SIV	Craig James	PS	1	PS	2	57	5											65	16%
	Orlando Scandrick	Х	Х	Х	Х	35	13											48	12%
	Johnathan Cyprien	1	1	1	12	Х	Х											15	4%
	Rudy Ford	0	0	0	0	0	0											0	0%
	Cre'Von LeBlanc	IR	IR	IR	IR	IR	IR											0	0%
	Ryan Lewis	X	Х	Х	Х	0	0											0	0%
	Jalen Mills	PUP	PUP	PUP	PUP	PUP	PUP											0	0%

2019 SNAP COUNTS



SPECIAL TEAMS	Was	@Atl	Det	@GB	NYJ	@Min	@Dal	@Buf	Chi	NE	Sea	@Mia	NYG	@Was	Dal	@NYG	Snaps	Pct
TOTAL PLAYS	29	24	30	27	28	30											168	
Gerry, Nathan	24	22	26	23	23	25											143	85%
Ford, Rudy	18	17	20	18	23	25											121	72%
Sendejo, Andrew	19	18	21	21	14	22											115	68%
Edwards, T.J.	9	19	20	18	22	18											106	63%
Fort, L.J.	18	17	22	18	X	X											75	45%
Cyprien, Johnathan	19	17	20	18	X	X											74	44%
Sweat, Josh	11	9	11	11	16	15											73	43%
Douglas, Rasul	18	9	15	5	11	10											68	40%
Ellis, Alex	22	PS	24	16	X	IR											62	37%
Clement, Corey	19	10	IA	8	22	IR											59	35%
Elliott, Jake	10	6	9	10	11	10											56	33%
Ridgeway, Hassan	9	7	10	9	6	12											53	32%
Goedert, Dallas	9	DNP	2	10	12	15											48	29%
James, Craig	PS	11	PS	18	10	8											47	28%
Johnston, Cameron	7	6	7	8	10	8											46	27%
Lovato, Rick	7	6	7	8	10	8											46	27%
McLeod, Rodney	8	6	8	6	6	8											42	25%
Lewis, Ryan	X	X	X	Х	22	18											40	24%
Riley, Duke	X	X	X	X	22	18											40	24%
Maddox, Avonte	9	9	14	7	IA	IA											39	23%
Brown, Zach	5	9	7	6	2	7											36	21%
Grugier-Hill, Kamu	IA	IA	IA	4	12	18											34	20%
Jenkins, Malcolm	7	5	6	5	1	7											31	18%
Graham, Brandon	6	5	6	5	1	7											30	18%
Curry, Vinny	5	5	6	5	1	7											29	17%
	6	5	4	5	1	7											28	17%
Barnett, Derek	7	13	7	0	0	0											27	16%
Hollins, Mack	_	-	-	4	5	5											24	
Johnson, Lane	4	2	4															14%
Sanders, Miles	0	2	7	6	5	7 5											24	14%
Seumalo, Isaac	4 X	5	4	4 5	1	7											24	14%
Spence, Akeem		-	6		-												24	14%
Sproles, Darren	7	4	5	2	6	IA											24	14%
Vaitai, Halapoulivaati	4	2	4	4	5	5											24	14%
Brooks, Brandon	3	2	4	4	5	5											23	14%
Dillard, Andre	4	2	2	4	5	5											22	13%
Hall, Daeshon	IA	IA	DNP	0	9	7											16	10%
Arcega-Whiteside, J.J.	5	4	0	2	0	3		-									14	8%
Pryor, Matt	IA	IA	4	IA	5	5											14	8%
Ward, Greg	PS	PS	13	PS	PS	PS		-									13	8%
Jones, Sidney	3	0	5	0	DNP	0											8	5%
Howard, Jordan	0	5	0	0	0	0											5	3%
Jackson, Malik	5	IR	IR	IR	IR	IR											5	3%
Bradham, Nigel	2	1	0	0	0	0											3	2%
Darby, Ronald	3	0	0	IA	IA	IA											3	2%
Ertz, Zach	1	2	0	0	0	0											3	2%
Scott, Boston	PS	PS	PS	PS	PS	3											3	2%
Agholor, Nelson	0	0	0	0	2	0											2	1%
Cox, Fletcher	1	0	0	0	0	0											1	1%
Kelce, Jason	1	0	0	0	0	0											1	1%

2019 PERSONNEL MOVES



- January 7: Signed WR Carlton Agudosi to reserve/future contract
- January 8: Signed LB Alex Singleton to reserve/future contract
- January 9: Signed T Tyreek Burwell and DB Mercy Maston to reserve/ future contracts
- January 14: Signed the following players to reserve/future contracts: LB Asantay Brown, C Anthony Fabiano, G Kaleb Johnson, CB Jeremiah McKinnon, WR Braxton Miller, WR Dorren Miller, DE Joe Ostman, RB Donnel Pumphrey, CB Chandon Sullivan and TE Will Tye
- January 15: Signed WR Marken Michel and WR Johnny Holton to reserve/future contracts
- January 30: Signed LB Paul Worrilow to 1-year contract
- January 31: Agreed to a reworked contract with S Rodney McLeod through 2019
- February 21: Waived CB Elie Bouka
- February 22: Signed K Jake Elliott and LS Rick Lovato to 1-year contracts through 2019 ... Released S Chris Maragos
- February 25: Promoted Phillip Daniels to defensive line coach and Carson Walch to wide receivers coach ... Named Matthew Harper as assistant wide receivers coach and T.J. Paganetti as assistant running backs coach ... Hired Mike Bartrum as assistant tight ends coach, Matt Burke as defensive special assistant, Roy Istvan as assistant offensive line coach, G.J. Kinne as offensive special projects and Joe Pannunzio as director of team development
- February 26: Hired Nathan Ollie as assistant defensive line coach
- March 1: Agreed to terms on 3-year contract extension through 2021 with DE Brandon Graham
- March 2: Agreed to terms on 1-year contract extension through 2021 with C Jason Kelce
- March 4: Agreed to terms on 3-year contract extension through 2022 with OL Isaac Seumalo
- March 11: Signed T Jason Peters to 1-year contract for 2019 season
- March 13: Agreed to terms with DT Malik Jackson on 3-year contract ... Acquired WR DeSean Jackson and 2020 7th-round draft choice from Tampa Bay in exchange for 2019 6th-round draft choice
- March 14: Signed WR DeSean Jackson to 3-year contract through 2021 ... Acquired a 2020 5th-round draft choice from New England in exchange for DE Michael Bennett and a 2020 7th-round draft choice ... Signed LB L.J. Fort to 3-year contract through 2021
- March 15: Agreed to terms with CB Ronald Darby on 1-year contract
- March 18: Agreed to terms with S Andrew Sendejo on 1-year contract
- March 21: Signed DE Vinny Curry to 1-year contract
- March 28: Signed TE Richard Rodgers to 2-year contract ... Acquired RB Jordan Howard from Chicago in exchange for 2020 draft choice
- April 9: Signed the following players to 1-year contracts: WR Charles Johnson, QB Luis Perez and WR Greg Ward
- April 15: QB Nate Sudfeld signed his RFA tender
- April 25: Agreed to terms with DT Tim Jernigan on 1-year contract ...
 Acquired 22nd overall pick from Baltimore in exchange for 25th, 127th (4th round) and 197th (6th round) overall picks ... Selected T Andre Dillard (Washington State) in 1st round (22nd overal)
- April 26: Selected RB Miles Sanders (Penn State) in 2nd round (53rd overall) ... Selected WR J.J. Arcega-Whiteside (Stanford) in 2nd round (57th overall)
- April 27: Selected DE Shareef Miller (Penn State) in 4th round (138th overall) ... Acquired 167th (5th round) and 246th (7th round) overall picks from New England in exchange for 163rd (5th round) overall pick ... Selected QB Clayton Thorson (Northwestern) in 5th round (167th overall) ... Acquired DT Hassan Ridgeway from Indianapolis in exchange for 246th overall pick (7th round)
- **April 29:** Exercised 5th-year option on QB **Carson Wentz**'s contract
- April 30: Claimed S Godwin Igwebuike off waivers

- May 1: Waived LB Asantay Brown, G Kaleb Johnson and CB Chandon Sullivan
- May 3: Signed LB Zach Brown to 1-year contract ... Claimed S Blake Countess off waivers
- May 7: Waived DB Mercy Maston
- May 8: Waived WR Johnny Holton
- May 9: Signed T Andre Dillard, RB Miles Sanders, WR J.J. Arcega-Whiteside, DE Shareef Miller and QB Clayton Thorson to 4-year contracts ... Signed the following 10 UDFAs: LB Joey Alfieri, T Ryan bates, LB T.J. Edwards, RB Nico Evans, G Nate Herbig, G Sua Opeta, C Keegan Render, DT Anthony Rush, WR DeAndre Thompkins and DT Kevin Wilkins
- May 10: Signed CB Jay Liggins
- May 13: Signed G/C Stefen Wisniewski and QB Cody Kessler ... Waived RB Nico Evans and QB Luis Perez
- May 14: Signed G Johnny Gibson ... Waived WR Dorren Miller
- May 22: Signed T Casey Tucker
- May 28: Signed WR Devin Ross ... Waived G Johnny Gibson
- June 5: Signed S Trae Elston ... Waived LB B.J. Bello
- June 6: Agreed to terms with QB Carson Wentz on 4-year contract extension through 2024
- July 16: Waived WR Devin Ross
- July 19: Agreed to terms on 1-year contract with RB Darren Sproles
- July 26: Claimed CB Alex Brown off waivers
- July 27: Signed CB Orlando Scandrick ... Waived DT Anthony Rush
- August 2: Signed S Jonathan Cyprien and TE Alex Ellis ... Waived LB Joey Alfieri and S Godwin Igwebuike
- August 4: Signed LB Asantay Brown ... Waived CB Alex Brown
- August 6: Signed DE Kasim Edebali and CB Ajene Harris ... Placed DE Joe Ostman on Injured Reserve ... Waived/injured T Casey Tucker
- August 9: Acquired DE Eli Harold from Buffalo in exchange for T Ryan
 Bates
- August 11: Signed CB Sojourn Shelton ... Waived/injured WR Shelton Gibson
- August 13: Signed DT Aziz Shittu ... Waived S Blake Countess with an injury settlement
- August 16: Signed T Brett Toth ... Waived CB Jay Liggins
- August 17: Signed QB Josh McCown ... Waived WR Braxton Miller
- August 18: Released LB Paul Worrilow
- August 19: Signed LB Chris Worley
- August 22: Agreed to terms with ARI to acquire S Rudy Ford in exchange for DT Bruce Hector
- August 27: Signed LB Hayes Pullard and S Jason Thompson ... Waived LB Asantay Brown and S Tre Sullivan
- August 28: Signed T Riley Mayfield ... Placed WR Charles Johnson on Injured Reserve
- August 30: Waived the following players: WR Carlson Agudosi, S Trae Elston, C Anthony Fabiano, S Deiondre' Hall, CB Ajene Harris, CB Josh Hawkins, QB Cody Kessler, T Riley Mayfield, CB Jeremiah McKinnon, WR Marken Michel, RB Donnel Pumphrey, G Keegan Render, CB Sojourn Shelton, LB Alex Singleton, WR DeAndre Thompkins, S Jason Thompson, DT Kevin Wilkins and LB Chris Worley ... Released the following players: DE Kasim Edebali, DE Eli Harold, LB Hayes Pullard, CB Orlando Scandrick and TE Will Tye ... Waived/injured DT Aziz Shittu ... Placed TE Richard Rodgers on Injured Reserve
- August 31: Waived the following players: RB Josh Adams, TE Alex Ellis, DT Treyvon Hester, G Sua Opeta, TE Joshua Perkins, RB Boston Scott, RB Wendell Smallwood, QB Clayton Thorson, T Brett Toth and WR Greg Ward ... Released G/C Stefen Wisniewski ... Placed CB Jalen Mills on Reserve/Physically Unable to Perform

2019 PERSONNEL MOVES



- September 1: Agreed to terms with the following practice squad players: TE Alex Ellis, WR Marcus Green, DT Bruce Hector, QB Kyle Lauletta, G Sua Opeta, TE Joshua Perkins, RB Boston Scott, LB Alex Singleton and WR Greg Ward
- September 2: Signed CB Cre'Von LeBlanc to 1-year contract extension ... Placed CB Cre'Von LeBlanc on Injured Reserve ... Signed CB Craig James to practice squad
- September 6: Promoted TE Alex Ellis from practice squad to 53-man roster
- September 7: Agreed to terms with WR Alshon Jeffery on restructured contract
- September 10: Agreed to terms with DT Akeem Spence ... Placed DT Malik Jackson on Injured Reserve (foot) ... Waived TE Alex Ellis
- September 11: Promoted CB Craig James from practice squad to 53man roster ... Signed TE Alex Ellis to practice squad
- September 12: Signed CB Ajene Harris to practice squad
- September 17: Promoted TE Alex Ellis from practice squad to 53man roster ... Waived CB Craig James
- September 18: Signed CB Craig James to practice squad
- September 21: Promoted WR Greg Ward from practice squad to 53man roster ... Placed T Jordan Mailata on Injured Reserve (back)
- September 24: Promoted CB Craig James from practice squad to 53man roster ... Waived WR Greg Ward
- September 26: Signed WR Greg Ward to practice squad
- September 27: Agreed to terms with CB Orlando Scandrick ... Released LB L.J. Fort
- September 30: Acquired LB Duke Riley and 2020 6th-round draft choice from Atlanta in exchange for S Johnathan Cyprien and 2020 7th-round draft choice ... Signed CB D.J. White to practice squad
- October 1: Signed CB Ryan Lewis to practice squad ... Released CB Ajene Harris from practice squad
- October 4: Promoted CB Ryan Lewis from practice squad to active roster ... Waived/injured TE Alex Ellis
- October 5: Waived DT Aziz Shittu from Injured Reserve
- October 7: Signed WR Robert Davis to practice squad
- October 8: Signed CB Ajene Harris to practice squad
- October 11: Promoted RB Boston Scott from practice squad to 53man roster ... Placed RB Corey Clement on Injured Reserve (shoulder)
- October 14: Waived CB Ryan Lewis ... Released LB Zach Brown ...
 Signed RB De'Angelo Henderson to practice squad

2019 REGULAR SEASON STATS



RECORD: 3-3 HEAD COACH: Doug Pederson

9/8		W	32-27	Washington	69,796
9/1	5	L	20-24	at Atlanta	72,443
9/22	2	L	24-27	Detriot	69,796
9/2	6	W	34-27	at Green Bay	77,509
10/	6	W	31-6	N.Y. Jets	69,796
10/	13	L	20-38	at Minnesota	66,837
10/2	20			at Dallas	
10/2	27			at Buffalo	
11/3	3			Chicago	
11/	17			New England	
11/2	24			Seattle	
12/	1			at Miami	
12/9	9			N.Y. Giants	
12/	15			at Washington	
12/2	22			Dallas	
12/2	29			at N.Y. Giants	

TEAM STATS	EAGLES	OPP
Total First Downs	122	116
Rushing	38	23
Passing	71	79
Penalty	13	14
3rd Down: Made/Att	41/82	25/72
3rd Down Pct.	50.0	34.7
4th Down: Made/Att	4/12	4/6
4th Down Pct.	33.3	66.7
Possession Avg.	31:01	28:59
Total Net Yards	2096	2118
Avg. Per Game	349.3	353.0
Total Plays	396	373
Avg. Per Play	5.3	5.7
Net Yards Rushing	667	437
Avg. Per Game	111.2	72.8
Total Rushes	166	132
Net Yards Passing	1429	1681
Avg. Per Game	238.2	280.2
Sacked/Yards Lost	10/53	14/95
Gross Yards	1482	1776
Attempts/Completions	220/134	227/146
Completion Pct.	60.9	64.3
Had Intercepted	4	7
Punts/Average	22/47.2	26/47.3
Net Punting Avg.	44.3	41.6
Penalties/Yards	42/363	49/347
Fumbles/Ball Lost	8/5	5/3
Touchdowns	20	18
Rushing	6	4
Passing	12	13
Returns	2	2

RUSHING	No.	Yds	Avg.	Lg.	TD
J.Howard	66	297	4.5	19	4
M.Sanders	57	199	3.5	30	0
C.Wentz	21	82	3.9	19	1
D.Sproles	15	59	3.9	17	0
B.Scott	4	30	7.5	15	0
A.Jeffery	1	2	2.0	2t	1
J.McCown	2	-2	-1.0	-1	0
Team	166	667	4.0	30	6
Opponents	132	437	3.3	44	4

RECEIVING	No.	Yds	Avg.	Lg.	TD
Z.Ertz	33	366	11.1	26	1
A.Jeffery	24	215	9.0	26	3
N.Agholor	23	230	10.0	43	3
M.Sanders	13	219	16.8	45	1
M.Hollins	10	125	12.5	20	0
D.Goedert	10	91	9.1	13	1
D.Jackson	8	154	19.3	53t	2
J.Howard	6	47	7.8	20t	1
D.Sproles	5	21	4.2	7	0
J.Arcega-Whiteside	2	14	7.0	10	0
Team	134	1482	11.1	53t	12
Opponents	146	1776	12.2	69t	13

INTS.	No.	Yds	Avg.	Lg.	TD
N.Gerry	2	51	25.5	51t	1
R.McLeod	1	23	23.0	23	0
N.Bradham	1	22	22.0	22	0
A.Sendejo	1	15	15.0	15	0
R.Darby	1	13	13.0	13	0
S.Jones	1	1	1.0	1	0
Team	7	125	17.9	51t	1
Opponents	4	27	6.8	17	0

SACKS

B.Graham 4.0, D.Barnett 2.0, O.Scandrick 2.0, V.Curry 1.0, D.Hall 1.0, T.Jernigan 1.0, H.Ridgeway 1.0, A.Sendejo 1.0, J.Sweat 1.0, **Team: 14.0, Opp: 10.0**

FUMBLES

Lost: C.Clement 2, N.Agholor 1, Z.Ertz, M.Sanders 1,	
Total: 5	

Opp. Recoveries: B.Graham 1, K.Grugier-Hill 1, O.Scandrick 1, **Total:** 3

SCORE	Q1	Q2	Ó3	Q4	OT	Pts.
Team	24	51	46	40	0	161
Opponents	37	57	21	34	0	149

SCORING	TD	Ru.	Rec.	Ret.	PAT	FG	2pt.	Saf.	Pts.
J.Elliott	0	0	0	0	16/16	7/7	0		37
J.Howard	5	4	1	0			0		30
A.Jeffery	4	1	3	0			0		24
N.Agholor	3	0	3	0			0		18
D.Jackson	2	0	2	0			0		12
Z.Ertz	1	0	1	0			1		8
0.Scandrick	1	0	0	1			0		6
C.Wentz	1	1	0	0			0		6
N.Gerry	1	0	0	1			0		6
D.Goedert	1	0	1	0			0		6
M.Sanders	1	0	1	0			0		6
D.Sproles	0	0	0	0			1		2
Team	20	6	12	2	16/16	7/7	2		161
Opponents	18	4	13	1	17/17	8/11	0		149

2-Pt. Conversions: Team 2/4, Opponents: 0/1

FIELD GOALS (Game-by-Game)

Elliott: (22G) (34G, 41G) (25G) () (28G) (53G, 40G)

Opps: [416, 486] (506, 50WL) (256, 336, 46B) (306, 31G) (55WR) (39G)

FIELD GOALS	1-19	20-29	30-39	40-49	50+
J.Elliott	0/0	3/3	1/1	2/2	1/1
Team	0/0	3/3	1/1	2/2	1/1
Opponents	0/0	1/1	4/4	2/3	1/3

PUNTING	No.	Yds	Avg.	Net	TB	In20	Lg.	Blk.
C.Johnston	22	1039	47.2	44.3	0	12	60	0
Team	22	1039	47.2	44.3	0	12	60	0
Opponents	26	1229	47.3	41.6	2	8	58	0

PUNT RET.	Ret.	FC	Yds	Avg.	Lg.	TD
D.Sproles	9	3	84	9.3	17	0
B.Scott	2	0	16	8.0	13	0
N.Agholor	2	0	7	3.5	4	0
C.Clement	1	0	0	0.0	0	0
Team	14	3	107	7.6	17	0
Opponents	9	10	65	7.2	24	0

KICK RET.	No.	Yds	Avg.	Lg.	TD
M.Sanders	9	222	24.7	67	0
C.Clement	3	73	24.3	26	0
Team	12	295	24.6	67	0
Opponents	8	237	29.6	100t	1

PASSING	Att.	Cmp.	Yds.	Cmp.%	Yds./Att.	TD	TD%	int.	Int.%	Lg.	Sack	Lost	Rat.
C.Wentz	214	131	1458	61.2	6.8	12	5.6	3	1.4	53t	10	53	94.3
J.McCown	5	3	24	60.0	4.8	0	0.0	0	0.0	13	0	0	72.1
J.Elliott	1	0	0	0.0	0.0	0	0.0	1	100.0	0	0	0	0.0
Team	220	134	1482	60.9	6.7	12	5.5	4	1.8	53t	10	53	91.5
Opponents	227	146	1776	64.3	7.8	13	5.7	7	3.1	69t	14	95	94.5

2019 DEFENSIVE STATS



		DEFE	NSIV	E ST	ATIST	ICS				
Player	<u>Total</u>	<u>Solo</u>	Asst.	TFL	Sacks	QBP&H	<u>INT</u>	<u>PD</u>	<u>FF</u>	FR
Jenkins	42	28	14	2	0.0	3	0	3	2	0
McLeod	39	26	13	1	0.0	2	1	4	0	0
Sendejo	28	21	7	2	1.0	2	1	4	0	0
Maddox	27	22	5	1	0.0	0	0	4	0	0
Bradham	27	21	6	0	0.0	1	1	2	0	0
Brown	27	18	9	4	0.0	0	0	2	0	0
Douglas	24	21	3	3	0.0	0	0	8	0	0
Graham	24	21	3	7	4.0	17	0	1	0	1
Jones	19	17	2	1	0.0	0	1	4	0	0
Barnett	18	14	4	4	2.0	13	0	0	1	0
Darby	17	16	1	0	0.0	0	1	5	0	0
Cox	13	9	4	2	0.0	11	0	1	0	0
Gerry	13	9	4	0	0.0	0	2	0	0	0
Sweat	11	9	2	3	1.0	5	0	1	0	0
Ridgeway	9	6	3	4	1.0	3	0	0	0	0
Curry	8	5	3	1	1.0	8	0	0	0	0
Spence	8	5	3	0	0.0	1	0	0	0	0
James	5	4	1	0	0.0	0	0	2	0	0
Scandrick	5	3	2	2	2.0	1	0	0	2	1
Grugier-Hill	3	1	2	1	0.0	1	0	0	0	1
Cyprien	2	2	0	0	0.0	0	0	0	0	0
Jernigan	2	1	1	1	1.0	3	0	0	0	0
Hall	1	1	0	1	1.0	2	0	0	0	0
Jackson	1	0	1	0	0.0	0	0	0	0	0
Totals	373	280	93	40	14.0	73	7	41	5	3

*Tackle totals	already factor in sac	:ks and TFLs; QBP&H = QB	3 Pressures + Hits

TAKEAWAY LEADERS											
INTERCEPTIONS		FUMBLE RECOVER	FORCED FUMBLE	ST TAKEAWAYS							
Nathan Gerry	2	Brandon Graham	1	Malcolm Jenkins	2	NONE					
Five Players Tied	1	Kamu Grugier-Hill	1	Orlando Scandrick	2						
		Orlando Scandrick	1	Derek Barnett	1						

DEFENSIVE STATISTIC LEADERS													
SACKS		TACKLES FOR LO	<u>ISS</u>	QB PRESSURES &	HITS	PASSES DEFENS	ED						
Brandon Graham	4.0	Brandon Graham	7	Brandon Graham	17	Rasul Douglas	8						
Derek Barnett	2.0	Derek Barnett	4	Derek Barnett	13	Ronald Darby	5						
Orlando Scandrick	2.0	Zach Brown	4	Fletcher Cox	11	Four Players Tied	4						
Six Players Tied	1.0	Hassan Ridgeway	4	Vinny Curry	8								
				Josh Sweat	5								

INDIVIDUAL S	INGLE-GAME BESTS
TACKLES	13 by Maddox at GB (9/26)
TACKLES FOR LOSS	3 by Graham vs. NYJ (10/6)
SACKS	3.0 by Graham vs. NYJ (10/6)
PASSES DEFENSED	Two Players tied with 3
Darby at Atl. (9/15); Do	ouglas vs. Det. (9/22)
INTERCEPTIONS	Six Players tied with 1
	Darby at Atl. (9/15); Gerry at Atl. Jones at Atl. (9/15); McLeod vs. Min. (10/13)
FORCED FUMBLES	2 by Scandrick vs. NYJ (10/6)
FUMBLE RECOVERIES	Three Players tied with 1
Graham at GB (9/26); G Scandrick vs. NYJ (10/	Grugier-Hill at Min. (10/13); 6)
ST TACKLES	Three Players tied with 2
Edwards vs. NYJ (10/6 Was. (9/8)); Ford at Atl. (9/15); Sendejo vs.

SPECIAL TEAMS TACKLES (2	4)
T.J. Edwards	3
Rudy Ford	3
Johnathan Cyprien	2
L.J. Fort	2
Dallas Goedert	2
Andrew Sendejo	2
Josh Sweat	2
Zach Brown	1
Corey Clement	1
Nathan Gerry	1
Craig James	1
Cameron Johnston	1
Rick Lovato	1
Duke Riley	1
Greg Ward	1

2019 REGULAR SEASON STATS



	RED ZONE														
Team Total TD FG MFG Dwn. Fbl. INT Clk. Pnt. TD% Score%															
EAGLES	20	14	5	0	1	0	0	0	114	70.0	95.0				
Opponents	20	11	5	0	1	1	2	0	91	55.0	80.0				
				GO	AL-T	0-G(D								
<u>Team</u>	<u>Total</u>	<u>TD</u>	<u>FG</u>	MFG	<u>Dwn.</u>	Fbl.	<u>INT</u>	Clk.	Pnt.	<u>TD%</u>	Score%				
EAGLES	13	12	1	0	0	0	0	0	88	92.3	100.0				
Opponents	9	6	1	0	1	0	1	0	45	66.7	77.8				

	EAGLE	S WEEK	(LY NFL R	RANKING	S	
		<u>OFFENSE</u>			DEFENSE	
<u>Week</u>	Rush	<u>Pass</u>	<u>Total</u>	Rush	<u>Pass</u>	<u>Total</u>
Week 1	t-11th	11th	8th	2nd	28th	20th
Week 2	t-22nd	12th	14th	3rd	31st	22nd
Week 3	17th	12th	13th	2nd	29th	t-16th
Week 4	13th	20th	16th	4th	32nd	23rd
Week 5	18th	21st	24th	1st	27th	10th
Week 6	15th	16th	20th	2nd	29th	14th

	MOST FIRST DO	WNS EARNED			
Player	<u>Rushing</u>	Receiving	<u>Total</u>		
Jordan Howard	18	1	19		
Alshon Jeffery	1	17	18		
Zach Ertz		17	17		
Miles Sanders	7	7	14		
Nelson Agholor		10	10		
Carson Wentz	9		9		
Mack Hollins		7	7		
DeSean Jackson		6	6		
Dallas Goedert		5	5		
Darren Sproles	2	1	3		
Boston Scott	1		1		

	LONGEST DRIVES												
	EAGLES	<u>OPPONENTS</u>											
MOST PLAYS:	19 vs. Was (9/8) 19-74-8:55 Field Goal	15 (2x) last: at GB (9/26) 15-78-8:01 Field Goal											
MOST YARDS:	80 vs. Det. (9/22) 10-80-4:32 Touchdown	89 at GB (9/26) 5-89-2:18 Touchdown											
MOST TIME:	8:55 vs. Was (9/8) 19-74-8:55 Field Goal	8:01 at GB (9/26) 15-78-8:01 Field Goal											

LONGES	LONGEST TOUCHDOWN DRIVES												
	EAGLES	<u>OPPONENTS</u>											
MOST PLAYS:	13 at Atl. (9/15) 13-73-8:29	15 vs. Was. [9/8] 15-75-3:04											
MOST YARDS:	80 vs. Det. (9/22) 10-80-4:32	89 at GB (9/26) 5-89-2:18											
MOST TIME:	8:29 at Atl. (9/15) 13-73-8:29	7:17 at Min. (10/13) 13-75-7:17											

REPLAY	CHALLENGE	S
	Challenges	<u>Overturned</u>
EAGLES	2	0
OPPONENTS	4	1

2019 GAME-BY-GAME STATS

5	

GAME-BY-GAME TEAM STATS

	121	_	_	_	_		_			Г							1	1		1211	_	_		1.				1			7				_	ſ
s	Яet	0	0	0	0	2	0										2		s	fet		0	1 0													1
TDs	sssq	3	1	2	c	1	2										12		TDs	sseq	3	m	1 2	1 0	4										13	l
	Kush	1	П	1	2	1	0										9	_		Rush	0	0		٠ -							_				4	ŀ
one	94	1	2	1	0	1	0										5		one	94	1	0	2 2	1 0	0										5	l
Red Zone	ατ	2	2	n	4	2	Т										14		Red Zone	αT	1	П	7 6	-	1 M										11	l
~	οN	3	2	4	4	3	1										20			οN	7	7	4 V	` -	4										20	
Fumble	120J	0	П	0	0	П	П										m		Fumble	120J	0	0	0 -	-											Μ	
Ē	οN	0	Т	0	0	m	1										2		_	οN	0	1	0 -	, ,	1										2	l
Penalty	Yards	22	09	30	93	9/	49										363		alty	oN Yards	96	28	61	3 2	30										347	
Pen	οN	9	7	4	6	6	7										45		Pen	οN	12	10	6 1	0	4										49	l
	тэИ	47.7	49.3	40.0	41.8	44.4	41.7										44.3			19N	45.2	36.7	36.8	46.5	35.7										45.4	
Punting	βνΑ	51.3 4	52.3 4	48.0 4	41.8 4	46.8 4													Punting	βνΑ			45.2 3													l
Pur			25				43.7										47.2		Pur																48.1	l
	οN	3	4	Э	4		c										22			οN			2 2	+							_				56	ŀ
	TNI	0	2	0	0		. 2										4			TNI		m	0 -												7	1
	ЪЧ	.718	.583	.528	.593	.586	.634										609.			ЪЧ	.682	.623	.563	577	.759										.643	
	ძლიე	28	28	19	16	17	56										134			Comp	30	27	34	. 1	22										146	1
g.	ĦΑ	39	48	36	27	29	41										220		l bu	ĦΑ	4	43	32	26	29										227	~
Passing	eross	313	255	259	160	189	306										1,482		Passing	eross	380	320	201	120	333										1,776	280.2
-																																				
	Yards	0	18	13	0	8	14										53			Yards	10	10	0 &	1											1 95	l
	Sacks	1	n	n	0	1	2										9 10			Sacks	1	1	0 -												1 14	
	тэИ	313	237	246	160	181	292										1,429			тэИ	370	310	201	19	325										1,681	l
	ρνΑ	4.0	2.3	4.2	5.3	2.9	4.9										4.0			ρνΑ	2.2	3.4	3.1	, c	3.5										3.3	ĺ
Rushing	Yards	123	49	127	176	84	108										299	111.2	Rushing	Yards	28	22	86	67	122										437	72.8
Rus																		==	Rus																	_
	ĦΑ	31		30	33	┢	22										166	4		ijΑ	-		28	+											132	ŀ
Yds	ρνΑ	6.1	4.0	5.4	5.6	4.5	6.2										5.3		Yds	ρνΑ	6.9	0.9	8.4	2.2	6.9										5.7	
Net	Yards	436	286	373	336	265	400										2,096	349.3	Net	Yards	398	367	287	128	447										2,118	353.0
Total Net Yds	c(n)	Ļ	7	6	09	0	65												Total Net Yds	Plays	ω	1	60		, ь											c
Ĺ	Plays	7	7	9	9	2	9										396		Ľ	sveId	28	9	9 1	+											373	
Time	ssoq	34:27	32:54	32:18	27:39	0:52	27:56										31:01		Time	sso4	25:33	27:06	27:42	0.08	32:04										28:59	l
_	,,,,	-				┢											_	4			-			+											6 2	ł
4th Dn.	ĦΑ		m	- 2	0		m										. 12		th Dn	vno HA	7		0 -	1 -												l
7	vnoJ	7 1	0 2	0	0 9	_											4	-			_	0 1	0 0								_				7	ł
own	ЪЧ	.647	.500	.538	.556	.385	.333										.500		3rd Down	łэЧ	.385	.300	.429												.347	l
3rd Down	ĦΑ	17	18	13	6	13	12										82		rd D	11 А	13	10	14	14	10										72	l
က	vnoJ	11	6	7	2	2	4										41		<u>۳</u>	vnoJ	2	m	9 9	۰ ۳	2										25	
SL	Pen	0	2	2	2	m	П										13		SI	Pen	0	П	0 &	-	4										14	l
First Downs	sseq	13	Ξ	11	12	6	15										71		First Downs	sseq	15	12	11	, ,	4										62	l
irst	gnsp	6	2	9	10	2	n										38		irst	Kush	0	m	7 4	۰ ~	, ∞										23	l
Ĺ	Total	22	18	22	24	17	19										122		Ĺ	JetoT	15	19	31	5 0	26										116	l
ш																			ш																	
ENS		Was	at Atl	Det	at GB	LYJ	at Min	at Dal	at Buf	Chi	뵘	Sea	at Mia	NYG	at Was	Dal	Totals		ENSE		Was	at Atl	Det at GB		at Min	at Dal	at Buf	Chi	뵘	Sea	at Mia	NYG	at Was	ual at NYG	Totals	
OFFENSE		8		Δ															DEFENSE																	
		8/6	9/15	9/22	9/26	10/6	10/13	10/20	10/27	11/3	11/17	11/24	12/1	12/9	12/15	12/22	17/29				8/6	9/15	9/22	10/6	10/13	10/20	10/27	11/3	11/17	11/24	12/1	12/9	12/15	12/22		
		٥,	U1	U1	U1	1 "	-	-	-		-	-	-	, ⁻	-		. 1				, J	٠,	٥, ٥	. 1 .		-	-	. ~	, ,		~ 1		~ ·		1	

2019 GAME-BY-GAME STATS



				EAGLES INDIV	IDUAL LEADER	S		
<u>Date</u>	Орр	Pass Yds.	Rushing Yds.	Receptions	Receiving Yds.	<u>Touchdowns</u>	<u>Sacks</u>	<u>Tackles</u>
9/8	vs. Was	C.Wentz - 313	D.Sproles - 47	D.Jackson - 8	D.Jackson - 154	2 Players - 2	T.Jernigan - 1.0	N.Bradham - 9
9/15	at Atl	C.Wentz - 231	M.Sanders - 28	2 Players - 8	N.Agholor - 107	2 Players - 1	A.Sendejo - 1.0	R.McLeod - 8
9/22	vs. Det	C.Wentz - 259	M.Sanders - 53	N.Agholor - 8	M.Sanders - 73	N.Agholor - 2	NONE	M.Jenkins - 8
9/26	at GB	C.Wentz - 160	J.Howard - 87	Z.Ertz - 7	Z.Ertz - 65	J.Howard - 3	D.Barnett - 1.0	A.Maddox - 13
10/6	vs. NYJ	C.Wentz - 189	J.Howard - 62	A.Jeffery - 6	Z.Ertz - 57	4 Players - 1	B.Graham - 3.0	R.McLeod - 7
10/13	at Min.	C.Wentz - 306	J.Howard - 49	A.Jeffery - 10	M.Sanders - 86	2 Players - 1	B.Graham - 1.0	M.Jenkins - 11

	OPPONENT INDIVIDUAL LEADERS														
<u>Date</u>	Орр	Pass Yds.	Rushing Yds.	Receptions	Receiving Yds.	<u>Touchdowns</u>	<u>Sacks</u>	<u>Tackles</u>							
9/8	vs. Was	C.Keenum - 380	D.Guice - 18	C.Thompson - 7	T.McLaurin - 125	3 Players - 1	C.McKinzy - 1.0	Q.Dunbar - 9							
9/15	at Atl	M.Ryan - 320	I.Smith - 32	C.Ridley - 8	J.Jones - 106	J.Jones - 2	3 Players - 1.0	K.Neal - 9							
9/22	vs. Det	M.Stafford - 201	J.McKissic - 44	M.Jones - 6	M.Jones - 101	3 Players - 1	3 Players - 1.0	T.Flowers - 8							
9/26	at GB	A.Rodgers - 422	A.Rodgers - 46	D.Adams - 10	D.Adams - 180	3 Players - 1	D.Barnett - 1.0	B.Martinez - 15							
10/6	vs. NYJ	L.Falk - 120	L.Bell - 43	L.Bell - 7	D.Thomas - 47	V.Smith - 1	S.McLendon - 1.0	N.Hewitt - 10							
10/13	at Min.	K.Cousins - 333	A.Mattison - 63	S.Diggs - 7	S.Diggs - 167	S.Diggs - 3	D.Hunter - 1.0	2 Players - 10							

	EAGLES THIRD-AND														
<u>Date</u>	<u>Opponent</u>	<u>1</u>	<u>2</u>	<u>3</u>	<u>4</u>	<u>5</u>	<u>6</u>	<u>7</u>	<u>8</u>	<u>9</u>	<u>10+</u>	<u>Total</u>			
9/8	vs. Was	3-4	0-0	1-1	1-1	1-2	0-0	1-2	0-0	1-1	3-6	11-17			
9/15	at Atl	3-3	1-1	1-1	1-1	0-1	2-3	0-1	0-2	1-1	0-4	9-18			
9/22	vs. Det	0-0	2-2	1-1	0-0	1-1	1-3	1-2	1-2	0-0	0-2	7-13			
9/26	at GB	2-2	1-1	1-1	0-0	0-1	0-1	0-0	0-0	0-1	1-2	5-9			
10/6	vs. NYJ	2-3	0-0	0-0	1-1	2-3	0-0	0-2	0-0	0-0	0-4	5-13			
10/13	at Min.	2-2	1-4	1-1	0-1	0-1	0-0	0-0	0-0	0-1	0-2	4-12			
Totals	5:	12-14 85.7	5-8 62.5	5-5 100.0	3-4 75.0	4-9 44.4	3-7 42.9	2-7 28.6	1-4 25.0	2-4 50.0	4-20 20.0	41-82 50.0			

	OPPONENTS THIRD-AND														
Date Oppo	nent <u>1</u>	<u>2</u>	<u>3</u>	<u>4</u>	<u>5</u>	<u>6</u>	<u>7</u>	<u>8</u>	<u>9</u>	<u>10+</u>	<u>Total</u>				
9/8 vs. V	/as 0-0	1-1	1-2	1-1	0-0	0-1	1-3	1-1	0-0	0-4	5-13				
9/15 at At	l 0-0	0-0	0-1	0-0	1-1	2-2	0-0	0-0	0-3	0-3	3-10				
9/22 vs. D	et 3-3	0-0	0-0	1-1	0-0	0-0	0-1	0-2	0-0	2-7	6-14				
9/26 at GI	3 0-1	0-1	0-1	0-0	0-0	2-2	2-4	1-1	0-0	1-1	6-11				
10/6 vs. N	YJ 2-3	0-0	1-2	0-1	0-0	0-1	0-1	0-1	0-1	0-4	3-14				
10/13 at M	in. 0-0	1-1	0-0	0-1	0-0	0-1	0-1	0-2	0-0	1-4	2-10				
Totals:	5-7	2-3	2-6	2-4	1-1	4-7	3-10	2-7	0-4	4-23	25-72				
	71.4	66.7	33.3	50.0	100.0	57.1	30.0	28.6	0.0	17.4	34.7				

2019 3RD DOWN/DRIVE EFFICIENCY

EAGLES GAME-BY-GAME DRIVES															
	Drives Ended By												Points	Points	Drive
<u>Date</u>	Opponent	<u>Quarterback</u>	Drives	TD	FG	<u>MFG</u>	<u>Punt</u>	<u>Down</u>	<u>INT</u>	<u>FUM</u>	<u>Safety</u>	Clock	Yielded	Per Drive	Efficiency
9/8	vs. Was	Wentz	10	4	1	0	3	1	0	0	0	1	32	3.20	50.0
9/15	at Atl	Wentz	11	2	1	0	4	1	2	0	0	0	17	1.55	27.3
		McCown	1	0	1	0	0	0	0	0	0	0	3	3.00	100.0
		TOTAL at Atl	12	2	2	0	4	1	2	0	0	0	20	1.67	33.3
9/22	vs. Det	Wentz	12	3	1	0	3	2	0	2	0	1	24	2.00	33.3
9/26	at GB	Wentz	11	5	0	0	4	0	0	0	0	2	34	3.09	45.5
10/6	vs. NYJ	Wentz	9	2	1	0	4	2	0	0	0	0	14	1.56	33.3
		McCown	2	0	0	0	1	0	0	0	0	1	0	0.00	0.00
		TOTAL vs. NYJ	11	2	1	0	5	2	0	0	0	1	14	1.27	27.3
10/13	at Min	Wentz	11	2	2	0	3	1	2	1	0	0	20	1.82	36.4
		McCown	1	0	0	0	0	0	0	0	0	1	0	0.00	0.00
		TOTAL at Min	12	2	2	0	3	1	2	1	0	1	20	1.67	33.3
	SEASON TOTALS														
		Wentz	64	18	6	0	21	7	4	3	0	4	141	2.20	37.5
		McCown	4	0	1	0	1	0	0	0	0	2	3	1.00	25.0
		TEAM	68	18	7	0	22	7	4	3	0	6	144	2.12	36.8

	OPPONENTS GAME-BY-GAME DRIVES														
	Drives Ended By														Drive
<u>Date</u>	<u>Opponent</u>	<u>Quarterback</u>	Drives	<u>TD</u>	<u>FG</u>	<u>MFG</u>	<u>Punt</u>	<u>Down</u>	<u>INT</u>	<u>FUM</u>	<u>Safety</u>	<u>Clock</u>	<u>Yielded</u>	Per Drive	Efficiency
9/8	vs. Was	Keenum	10	3	2	0	5	0	0	0	0	0	27	2.70	50.0
9/15	at Atl	Ryan	12	3	1	1	3	0	3	0	0	1	24	2.00	33.3
9/22	vs. Det	Stafford	11	2	2	1	4	0	0	0	0	1	27	2.46	36.4
9/26	at GB	Rodgers	10	3	2	0	2	1	1	1	0	0	27	2.70	50.0
10/6	vs. NYJ	Falk	13	1	0	1	7	0	2	1	0	1	6	0.46	7.7
		Fales	1	0	0	0	1	0	0	0	0	0	0	0.00	0.0
		TOTAL vs. NYJ	14	1	0	1	8	0	2	1	0	1	6	0.43	7.1
10/13	at Min	Cousins	12	5	1	0	3	0	1	1	0	1	38	3.17	50.0
							SEASON	I TOTAL:	S						
		OPPONENTS	69	17	8	3	25	1	7	3	0	4	149	2.16	36.2

2019 TURNOVER BREAKDOWN



	TAKEAWAYS										
<u>Date</u>	<u>Opponent</u>	<u>Turnover</u>	Starting L.O.S.	Point of Turnover	Resulting L.O.S	<u>Quarter</u>	Result (Points)				
9/8	vs. Was	NONE									
9/15	at Atl	S.Jones INT (M.Ryan)	ATL 25	ATL 42	ATL 41	2	Field Goal (3)				
		R.Darby INT (M.Ryan)	ATL 10	ATL 40	ATL 27	3	Touchdown (6)				
		*(TB) - N.Gerry INT (M.Ryan)	PHI 8	End Zone	PHI 10	3	Punt (0)				
9/22	vs. Det	NONE									
9/26	at GB	B.Graham FR (D.Barnett FF of A.Rodgers)	GB 29	GB 21	GB 17	2	Touchdown (7)				
		*N.Bradham INT (A.Rodgers)	PHI 3	End Zone	PHI 21	4	Clock (0)				
10/6	vs. NYJ	+N.Gerry INT (L.Falk)	PHI 47	PHI 49		1	Touchdown (7)				
		R.McLeod INT (L.Falk)	NYJ 45	PHI 35	NYJ 42	2	Touchdown (7)				
		+0.Scandrick FR (0.Scandrick FF of L.Falk)	PHI 47	NYJ 44		4	Touchdown (7)				
10/13	at Min	A.Sendejo INT (K.Cousins)	MIN 44	PHI 33	PHI 48	2	Interception (0)				
		*K.Grugier-Hill FR (M.Jenkins FF of A.Mattison)	PHI 13	PHI 5	PHI 34	4	Clock (0)				

Totals: 10 takeaways resulting in 37 points

L.O.S. - Line of scrimmage, * - Red zone play, + - Touchdown return, (ST) - Special teams play, (TB) - Touchback, (OFF) - Offensive Recovery

	GIVEAWAYS										
<u>Date</u>	<u>Opponent</u>	<u>Turnover</u>	Starting L.O.S.	Point of Turnover	Resulting L.O.S	<u>Quarter</u>	Result (Points)				
9/8	vs. Was	NONE									
9/15	at Atl	C.Wentz INT (D.Trufant)	ATL 45	ATL 9	ATL 9	1	Punt (0)				
		C.Wentz INT (D.Trufant)	PHI 40	ATL 35	ATL 35	2	Touchdown (7)				
		(ST) - C.Clement FUM (K.Sheffield FF, S.Neasman FR)		PHI 31	PHI 33	3	Touchdown (7)				
9/22	vs. Det	M.Sanders FUM (J.Davis FF, A.Robinson FR)	PHI 45	PHI 49	PHI 49	2	Field Goal (3)				
		N.Agholor FUM (D.Slay FR)	DET 45	DET 40	PHI 22	2	Field Goal (3)				
9/26	at GB	NONE									
10/6	vs. NYJ	(ST) - C.Clement FUM (Muffed Punt, T.Cannon FR)	NYJ 28	PHI 20	PHI 19	4	Touchdown (6)				
10/13	at Min	J.Elliott INT (E.Griffen)	MIN 21	MIN 15	MIN 32	2	Clock (0)				
		Z.Ertz FUM (E.Kendricks FF, A.Barr FR)	50	MIN 30	MIN 49	4	Punt (0)				
		C.Wentz INT (Mac. Alexander)	PHI 8	PHI 31	PHI 31	4	Fumble (0)				

Totals: 9 takeaways resulting in 26 points

L.O.S. - Line of scrimmage, * - Red zone play, + - Touchdown return, (ST) - Special teams play, (TB) - Touchback, (OFF) - Offensive Recovery

2019 GAME-BY-GAME STATS



EAGLES VS. REDSKINS (9/8) -- 20+ YARD PLAYS

EAGLES: 3 pass, 0 rush									
Run	<u>Pass</u>								
	53T								
	51T								
	26								
REDSKINS: 4 pass, 0 rush									
Run	<u>Pass</u>								
	69T								
	48T								
	22								
	21								

EAGLES AT FALCONS (9/15) -- 20+ YARD PLAYS

EAGLES: 1 pass, 0 rush								
Description	<u>Run</u>	<u>Pass</u>						
Carson Wentz to Nelson Agholor		43						
FALCONS: 4 pass, 1 rush								
Description	<u>Run</u>	<u>Pass</u>						
Matt Ryan to Julio Jones		54T						
Matt Ryan to Calvin Ridley		34T						
Matt Ryan to Devonta Freeman		28						
Ito Smith run	28							
Matt Ryan to Julio Jones		27						

EAGLES VS. LIONS (9/22) -- 20+ YARD PLAYS

EAGLES: 6 pass, 0 rush									
Description	<u>Run</u>	<u>Pass</u>							
Carson Wentz to Miles Sanders		40							
Carson Wentz to Miles Sanders		33							
Carson Wentz to Zach Ertz		23							
Carson Wentz to Zach Ertz		23							
Carson Wentz to Mack Hollins		20							
Carson Wentz to Nelson Agholor		20T							
LIONS: 3 pass, 1 rush									
<u>Description</u>	<u>Run</u>	<u>Pass</u>							
J.D. McKissic run	44								
Matthew Stafford to Marvin Jones		27							
Matthew Stafford to Danny Amendola		22							
Matthew Stafford to Marvin Jones		20							

EAGLES AT PACKERS (9/26) -- 20+ YARD PLAYS

EAGLES: 1 pass, 1 rush								
<u>Description</u>	<u>Run</u>	<u>Pass</u>						
Miles Sanders run	30							
Carson Wentz to Jordan Howard		20T						
PACKERS: 4 pass, 0 rush								
<u>Description</u>	<u>Run</u>	<u>Pass</u>						
Aaron Rodgers to Davante Adams		58						
Aaron Rodgers to Davante Adams		40						
Aaron Rodgers to Geronimo Allison		31						
Aaron Rodgers to Marquez Valdes-Scantling		26						

EAGLES VS. JETS (10/6) -- 20+ YARD PLAYS

ENGLED TO. OLIO (1070) ZO.	I AILU I L	AIU							
EAGLES: 3 pass, 0 rush									
<u>Description</u>	<u>Run</u>	<u>Pass</u>							
Carson Wentz to Miles Sanders		36							
Carson Wentz to Zach Ertz		21							
Carson Wentz to Nelson Agholor		20							
JETS: 0 pass, 0 rush									
<u>Description</u>	<u>Run</u>	<u>Pass</u>							
NONE									

EAGLES AT VIKINGS (10/13) -- 20+ YARD PLAYS

LAGELS AT VIKINGS (10/13) 20.	IMIL	LAIJ						
EAGLES: 5 pass, 0 rush								
Description	Run	<u>Pass</u>						
Carson Wentz to Miles Sanders		45						
Carson Wentz to Miles Sanders		32T						
Carson Wentz to Alshon Jeffery		26						
Carson Wentz to Alshon Jeffery		23						
Carson Wentz to Nelson Agholor		23						
VIKINGS: 4 pass, 1 rush								
<u>Description</u>	Run	<u>Pass</u>						
Kirk Cousins to Stefon Diggs		62T						
Kirk Cousins to Stefon Diggs		51T						
Alexander Mattison run	35							
Kirk Cousins to Irv Smith Jr.		29						
Kirk Cousins to Adam Thielen		20						



TEAM

Won in Overtime

Eagles: 11/8/15 - at Dal., 33-27 **Opponent:** 12/9/18 - at Dal., 23-29

Won by Scoring in Last Two Minutes of Regulation

Eagles: 1/6/19 - at Chi., 16-15 (winning TD at 0:56) **Opponent:** 10/21/18 - vs. Car., 17-21 (winning TD at 1:22)

Tied Game by Scoring in the Last Two Minutes

Eagles: 12/9/18 - loss at Dal., 23-29 (tied score at 1:39 to force OT) **Opponent:** 11/8/15 - win at Dal., 33-27 OT (tied game at 0:02)

Won in Prime Time

Eagles: 9/26/19 - at GB, 34-27 **Opponent:** 9/15/19 - at Atl., 20-24

Shutout

Eagles: 12/30/18 - at Was., 24-0 **Opponent:** 12/31/17 - vs. Dal., 0-6

Won by 20-or-more Points

Eagles: 10/6/19 - vs. NYJ, 31-6 **Opponent:** 11/18/18 - at NO, 7-48

Won After Trailing by 20-or-More Points

Eagles: 12/19/10 - at NYG, 38-31 (NYG ahead 31-10 in 4th quarter) **Opponent:** 10/2/11 - vs. SF, 23-24 (PHI ahead 23-3 in 3rd quarter)

Held a 28-or-More Point Lead

Eagles: 1/21/18 - win vs. Min., 38-7 **Opponent:** 11/18/18 - loss at NO, 7-48

Held a 21-or-More Point Lead

Eagles: 10/6/19 - vs. NYJ, 31-6

Opponent: 10/13/19 - loss at Min., 20-38

Held a 17-or-More Point Lead

Eagles: 10/6/19 - vs. NYJ, 31-6

Opponent: 10/13/19 - loss at Min., 20-38

Scored 20-or-More Points in a Quarter

Eagles: 9/26/19 - win at GB, 34-27 (21, 2nd Q) **Opponent:** 10/21/18 - loss vs. Car., 17-21 (21, 4th Q)

Scored 20-or-More Points in a Half

Eagles: 10/6/19 - win vs. NYJ, 31-6 (21, 1st half) **Opponent:** 10/13/19 - loss at Min., 20-38 (24, 1st half)

Held Opponent without a Touchdown

Eagles: 12/30/18 - win at Was., 24-0 **Opponent:** 12/31/17 - loss vs. Dal., 0-6

Touchdowns Scored by Offense and Defense

Eagles: 10/6/19 - win vs. NYJ, 31-6 (2 offense, 2 defense) **Opponent:** 10/7/18 - loss vs. Min., 21-23 (1 offense, 1 defense)

Touchdowns by Offense, Defense and Special Teams

Eagles: 12/6/15 - win at NE, 35-28 (2 offense, 1 defense, 2 ST) **Opponent:** 11/16/14 - loss at GB, 53-20 (4 off., 2 def., 1 ST)

No Turnovers

Eagles: 9/26/19 - win at GB, 34-27 **Opponent:** 9/22/19 - loss vs. Det., 24-27

Touchdown Scored on First Drive

Eagles: 10/6/19 - win vs. NYJ, 31-6 **Opponent:** 10/13/19 - loss at Min., 20-38

Successful Two-Point Conversion

Eagles: 9/15/19 - Z.Ertz pass from C.Wentz at Atl.

Opponent: 10/21/18 - J.Wright pass from C.Newton vs. Car.

Failed Two-Point Conversion Attempt

Eagles: 9/26/19 - C.Wentz pass to A.Jeffery incomplete **Opponent:** 10/6/19 - L.Falk pass to R.Griffin incomplete

TOTAL OFFENSE

500-or-More Total Net Yards of Offense

Eagles: 12/23/18 - vs. Hou. (519; 57 rushing, 471 passing) **Opponent:** 12/9/18 - at Dal. (576; 142 rushing, 434 passing)

400-or-More Total Net Yards of Offense

Eagles: 10/13/19 - at Min. (400; 108 rushing, 292 passing)
Opponent: 10/13/19 - at Min. (447; 122 rushing, 325 passing)

RUSHING

300-or More Net Yards Rushing by Team

Eagles: 9/3/00 - at Dal. (306) **Opponent:** 9/25/60 - vs. Cle. (329)

200-or-More Net Yards Rushing by Team

Eagles: 11/19/17 - at Dal. (215) **Opponent:** 10/16/16 - at Was. (230)

Individual 200-Yard Rushing Game

Eagles: 12/8/13- LeSean McCoy (29-217-2TDs) vs. Det. **Opponent:** 11/22/15 - Doug Martin (27-235-0TDs) vs. TB

Individual 150-Yard Rushing Game

Eagles: 11/27/14 - LeSean McCoy (25-159-1TD) at Dal. **Opponent:** 11/11/18 - Ezekiel Elliott (19-151-1TD) vs. Dal.

Individual 100-Yard Rushing Game

Eagles: 10/1/17 - LeGarrette Blount (16-136) at LAC **Opponent:** 12/9/18 - Ezekiel Elliott (28-113) at Dal.

Two 100-Yard Rushers in the Same Game

Eagles: 12/22/13 - L.McCoy (18-133-2TDs) & B.Brown (9-115-1TD) vs. Det. **Opponent:** 10/30/05 - M.Anderson (21-126-1TD) and T.Bell (14-107-2TDs) at Den.

Consecutive 100-Yard Rushing Games

Eagles: 11/23/14-11/27/14 - L.McCoy (21-130-1TD) vs. Ten. &

(25-159-1TD) at Dal.

Opponent: 11/11/18-11/18/18 - E.Elliott (19-151-1TD) vs. Dal.; M.Ingram (16-103-2TDs) at NO; S.Barkley (13-101-1TD) vs. NYG

Combined 200-Yards Rushing by Two Players

Eagles: 12/22/13 - 248 by L.McCoy (18-133-2TDs) & B.Brown (9-

115-1TD) vs. Det.

Opponent: 11/20/15 - 187 by D.Johnson (29-187-3TDs) &

K.Williams (6-34-0TDs) vs. Ari.



Individual with 30-or-More Carries

Eagles: 9/9/13 - LeSean McCoy (31-184-1TD) at Was. Opponent: 12/14/14 - DeMarco Murray (31-81-2TD) vs. Dal.

Individual with 25-or-More Carries

Eagles: 11/27/14 - LeSean McCoy (25-159-1TD) at Dal. Opponent: 12/9/18 - Ezekiel Elliott (28-113) at Dal.

Rushing Play of 80-or-More Yards

Eagles: 10/1/00 - 85t by Brian Mitchell vs. Atl. Opponent: 12/3/18 - 90t by Adrian Peterson vs. Was.

Rushing Play of 60-or-More Yards

Eagles: 11/19/17 - 71 by Jay Ajayi at Dal.

Opponent: 12/3/18 - 90t by Adrian Peterson vs. Was.

Rushing Play of 40-or-More Yards

Eagles: 11/19/17 - 71 by Jay Ajayi at Dal. **Opponent:** 9/22/19 - 44 by J.D. McKissic vs. Det.

Individual with Three-or-More Rushing Touchdowns

Eagles: 12/18/11 - LeSean McCoy (18-102-3TDs) vs. NYJ Opponent: 12/20/15 - David Johnson (29-187-3TDs) vs. Ari.

Individual with Two-or-More Rushing Touchdowns

Eagles: 9/26/19 - Jordan Howard (15-87-2TDs) at GB **Opponent:** 12/23/18 - Deshaun Watson (8-49-2TDs) vs. Hou.

PASSING

400 Net Yards Passing by Team

Eagles: 12/23/18 - vs. Hou. (462) **Opponent:** 9/26/19 - at GB (414)

300 Net Yards Passing by Team

Eagles: 9/8/19 - vs. Was. (313) **Opponent:** 10/13/19 - at Min. (325)

Individual with 50-or-More Pass Attempts

Eagles: 9/30/18 - Carson Wentz (50-33-348-0-2TDs) at Ten. **Opponent:** 9/26/19 - Aaron Rodgers (53-34-422-1-2TDs) at GB

Individual with 40-or-More Pass Attempts

Eagles: 10/13/19 - Carson Wentz (40-26-306-1-2TDs) at Min. **Opponent:** 9/26/19 - Aaron Rodgers (53-34-422-1-2TDs) at GB

Individual with 30-or-More Pass Completions

Eagles: 12/23/18 - Nick Foles (49-35-471-1-4TDs) vs. Hou. **Opponent:** 9/26/19 - Aaron Rodgers (53-34-422-1-2TDs) at GB

Individual with 25-or-More Pass Completions

Eagles: 10/13/19 - Carson Wentz (40-26-306-1-2TDs) at Min. **Opponent:** 9/26/19 - Aaron Rodgers (53-34-422-1-2TDs) at GB

Individual 300-Yard Passing Game

Eagles: 10/13/19 - Carson Wentz (40-26-306-1-2TDs) at Min. **Opponent:** 10/13/19 - Kirk Cousins (29-22-333-1-4TDs) at Min.

Consecutive 300-Yard Passing Games

Eagles: 1/21/18 - 2/4/18 - Nick Foles (33-26-352-0-3TDs) vs. Min.

& (43-28-373-1-3TDs) at NE

Opponent: 1/6/19 - 9/15/19 - Mitchell Trubisky (43-26-303-0-1TD) at Chi., Drew Brees (38-28-301-1-2TDs) at NO, Case Keenum (44-30-380-0-3TDs) vs. Was., Matt Ryan (43-27-320-3-3TDs) at Atl.

Individual with Four-or-More Touchdown Passes

Eagles: 12/23/18 - Nick Foles (49-35-471-1-4TDs) vs. Hou. **Opponent:** 10/13/19 - Kirk Cousins (29-22-333-1-4TDs) at Min.

Individual with Three-or-More Touchdown Passes

Eagles: 9/26/19 - Carson Wentz (27-16-160-0-3TDs) at GB **Opponent:** 10/13/19 - Kirk Cousins (29-22-333-1-4TDs) at Min.

No Sacks Allowed

Eagles: 9/26/19 - at GB (27 attempts - Carson Wentz) **Opponent:** 9/22/19 - at Det. (32 attempts - Matthew Stafford)

RECEIVING

Individual with 10-or-more Receptions

Eagles: 10/13/19 - Alshon Jeffery (10-76-1TD) at Min. **Opponent:** 9/26/19 - Davante Adams (10-180) at GB

Individual with 150-Yard Receiving Game

Eagles: 9/8/19 - DeSean Jackson (8-154-2TDs) vs. Was. **Opponent:** 10/13/19 - Stefon Diggs (7-167-3TDs) at Min.

Individual with 100-Yard Receiving Game

Eagles: 9/15/19 - Nelson Agholor (8-107-1TD) at Atl. **Opponent:** 10/13/19 - Stefon Diggs (7-167-3TDs) at Min.

Two-or-More 100-Yard Receivers in the Same Game

Eagles: 12/23/18 - Nelson Agholor (5-116-1TD) & Zach Ertz (12-

110-2TDs) vs. Hou.

Opponent: 9/15/19 - Calvin Ridley (8-105-1TD) & Julio Jones (5-106-2TDs) at Atl.

Consecutive 100-Yard Receiving Games

Eagles: 9/30/18-10/7/18 - Zach Ertz (10-112) at Ten. & (10-110-

1TD) vs. Min.

Opponent: 1/6/19-9/26/19 - Allen Robinson II (10-143-1TD) at Chi., Michael Thomas (12-171-1TD) at NO, Terry McLaurin (5-125-1TD) vs. Was., Calvin Ridley (8-105-1TD) & Julio Jones (5-106-2TDs) at Atl., Marvin Jones (6-101-1TD), Davante Adams (10-180)

Individual with Three-or-More TD Receptions

Eagles: 11/3/13 - Riley Cooper (5-139-3TDs) at Oak. **Opponent:** 10/13/19 - Stefon Diggs (7-167-3TDs) at Min.

Individual with Two-or-More TD Receptions

Eagles: 9/22/19 - Nelson Agholor (8-50-2TDs) vs. Det. **Opponent:** 10/13/19 - Stefon Diggs (7-167-3TDs) at Min.

Pass Play of 80-or-More Yards

Eagles: 12/23/18 - 83t, Nick Foles to Nelson Agholor vs. Hou. Opponent: 12/11/16 - 80t, Kirk Cousins to DeSean Jackson vs. Was.

Pass Play of 60-or-More Yards

Eagles: 12/23/18 - 83t, Nick Foles to Nelson Agholor vs. Hou. **Opponent:** 10/13/19 - 62t, Kirk Cousins to Stefon Diggs at Min.

Pass Play of 40-or-More Yards

Eagles: 10/13/19 - 45, Carson Wentz to Miles Sanders at Min. **Opponent:** 10/13/19 - 62t, Kirk Cousins to Stefon Diggs & 51t, Kirk

Cousins to Stefon Diggs at Min.



NOTABLE OFFENSIVE COMBINATIONS

Led Team in Rushing & Receiving Yds. in Same Game

Eagles: 9/22/19 - Miles Sanders (13-53 rush, 2-73 rec.) vs. Det. **Opponent:** 12/16/18 - Todd Gurley (12-48-2TDs rush, 10-76 rec.) at

LAR

100-Yard Rusher & Receiver in the Same Game

Eagles: 11/27/14 - LeSean McCoy (25-159-1TD rush) & Jeremy

Maclin (8-108 rec.) at Dal.

Opponent: 12/9/18 - Ezekiel Elliott (28-113 rush) & Amari Cooper

(10-217-3TDs rec.) at Dal.

100-Yard Rusher, 100-Yard Receiver & 300-Yard Passer in the Same Game

Eagles: 9/23/07 - Brian Westbrook (14-110-2TDs rush & 5-111-1TD rec.), Kevin Curtis (11-221-3TDs rec.) & Donovan McNabb (26-21-381-0-4TDs) vs. Det.

Opponent: 12/9/18 - Ezekiel Elliott (28-113 rush), Amari Cooper (10-217-3TDs rec.) & Dak Prescott (54-42-455-2-3TDs) at Dal.

Individual with at Least One Rushing and Receiving Touchdown in the Same Game

Eagles: 9/26/19 - Jordan Howard (15-87-2TDs rush, 3-28-1TD

rec.) at GB

Opponent: 11/25/18 - Saquon Barkley (13-101-1TD rush, 7-41-1TD

rec.) vs. NYG

Individual with at Least One Rushing Touchdown and One Touchdown Pass in the Same Game

Eagles: 9/15/19 - Carson Wentz (43-25-231-2-1TD passing, 3-3-

1TD rush) at Atl.

Opponent: 12/23/18 - Deshaun Watson (40-29-339-0-2TDs passing,

8-49-2TDs rush) vs. Hou.

Individual with at Least One Passing Touchdown and One Receiving Touchdown in the Same Game

Eagles: 2/4/18 - Nick Foles (43-28-373-1-3TD passes, 1-1-1TD

receiving) at NE

Opponent: 11/20/16 - Russell Wilson (31-18-272-0-1TD pass,

1-15-1TD receiving) at Sea.

DEFENSE

Held Opponent Under 200 Yards Total Offense

Eagles: 10/6/19 - vs. NYJ (128; 67 rushing, 61 passing) **Opponent:** 12/7/14 - vs. Sea. (139; 57 rushing, 82 passing)

Held Opponent Under 300 Yards Total Offense

Eagles: 10/6/19 - vs. NYJ (128; 67 rushing, 61 passing) **Opponent:** 9/15/19 - at Atl. (286; 49 rushing, 237 passing)

Held Opponent Under 50 Yards Rushing

Eagles: 9/8/19 - vs. Was. (28) **Opponent:** 9/15/19 - at Atl. (49)

Held Opponent Under 75 Yards Rushing

Eagles: 10/6/19 - vs. NYJ (67) **Opponent:** 9/15/19 - at Atl. (49)

Held Opponent Under 100 Yards Rushing

Eagles: 10/6/19 - vs. NYJ (67) **Opponent:** 10/6/19 - vs. NYJ (84)

Held Opponent Under 100 Net Yards Passing

Eagles: 10/6/19 - vs. NYJ (61) **Opponent:** 12/7/14 - vs. Sea. (82)

Held Opponent Under 150 Net Yards Passing

Eagles: 10/6/19 - vs. NYJ (61) **Opponent:** 9/6/18 - vs. Atl. (119)

Interception Return for a Touchdown

Eagles: 10/6/19 - N.Gerry, 51 yards (QB L.Falk) vs. NYJ Opponent: 9/10/17 - R.Kerrigan, 24 yards (QB C.Wentz) at Was.

Individual with Three-or-More Interceptions

Eagles: 10/16/11 - K.Coleman (3) at Was. (QB R.Grossman) **Opponent:** 12/2/07 - L.Tatupu (3) vs. Sea. (QB A.J. Feeley)

Individual with Two-or-More Interceptions

Eagles: 1/1/17 - J.Hicks (2) vs. Dal. (QB M.Sanchez) **Opponent:** 9/15/19 - D.Trufant (2) at Atl. (QB C.Wentz)

Fumble Recovered for Touchdown

Eagles: 10/6/19 - 0.Scandrick 44-yard return of L.Flak fumble vs. NYJ **Opponent:** 10/7/18 - L.Joseph 64-yard return of C.Wentz fumble

(forced by S.Weatherly) vs. Min.

Safety Scored

Eagles: 9/11/16 - R.Griffin III aborted snap. Cameron Erving credited with fumble on high snap, ball out of bounds in end zone **Opponent:** 11/23/08 - S.Rocca punt blocked by J.McClain out of bounds in end zone at Bal.

1/11/09 - Intentional grounding penalty enforced on D.McNabb in end zone (NFC-D) at NYG

Seven-or-More Sacks by Team

Eagles: 10/6/19 - vs. NYJ (10) **Opponent:** 11/5/12 - at NO (7)

Six-or-More Sacks by Team

Eagles: 10/6/19 - vs. NYJ (10) Opponent: 9/17/17 - at KC (6)

Five-or-More Sacks by Team

Eagles: 10/6/19 - vs. NYJ (10) **Opponent:** 9/23/18 - vs. Ind. (5)

Individual with Three-or-More Sacks

Eagles: 10/6/19 - B.Graham (3.0 sacks of L.Falk) vs. NYJ Opponent: 9/17/17 - C.Jones (3.0 sacks of C.Wentz) at KC

Individual with Two-or-More Sacks

Eagles: 10/6/19 - B.Graham (3.0 sacks of L.Falk) & O.Scandrick

(2.0 sacks of L.Falk) vs. NYJ

Opponent: 9/23/18 - D.Leonard (2.0 sacks of C.Wentz) vs. Ind.

SPECIAL TEAMS

Kickoff Return for a Touchdown

Eagles: 10/23/16 - Josh Huff, 98 yards vs. Min. **Opponent:** 9/22/19 - Jamal Agnew, 100 yards vs. Det.

Kickoff Return for a Touchdown to Start a Game

Eagles: 11/23/14 - Josh Huff, 107 yards vs. Ten.
Opponent: 10/12/03 - Randal Williams, 37 yards at Dal.



Punt Return for a Touchdown

Eagles: 12/6/15 - Darren Sproles, 83 yards at NE **Opponent:** 9/19/16 - Eddie Royal, 65 yards at Chi.

Blocked Punt Recovered for Touchdown

Eagles: 12/6/15 - N.Goode returned R.Allen's blocked punt

(blocked by C.Maragos) 24 yards at NE

Opponent: 12/10/17 - B.Countess returned D.Jones' blocked punt

(blocked by M.Thomas) 16 yards at LAR

Blocked Punt

Eagles: 12/17/17 - K.Grugier-Hill blocked punt by B.Wing at NYG **Opponent:** 12/10/17 - B.Countess returned D.Jones' blocked punt

(blocked by M.Thomas) 16 yards at LAR

Blocked PAT

Eagles: 12/17/17 - D.Barnett, PAT attempt by A.Rosas at NYG **Opponent:** 12/13/09 - F.Robbins, PAT attempt by D.Akers vs. NYG

Missed (not blocked) PAT

Eagles: 12/23/18 - Jake Elliott vs. Hou.

Opponent: 12/23/18 - Ka'imi Fairbairn vs. Hou.

Blocked Field Goal

Eagles: 9/22/19 - M.Jenkins, 46-yd attempt by M.Prater vs. Det. **Opponent:** 11/6/16 - J.Pierre-Paul, 40-yd attempt by C.Sturgis at NYG

Blocked Field Goal returned for a TD

Eagles: 10/23/05 - Matt Ware, 65-yd. return after Quintin Mikell

blocked a 40-yd. att. by Nate Kaeding vs. SD

Opponent: 12/7/08 - Kevin Dockery, 71-yd. return after Justin Tuck

blocked a 32-yd. att. by D.Akers at NYG

Individual with Five-or More Field Goals

Eagles: 11/23/14 - Cody Parkey (5-6) vs. Ten. **Opponent:** 10/27/13 - Josh Brown (5-5) vs. NYG

Individual with Four-or More Field Goals

Eagles: 10/1/17 - Jake Elliott (4-4) at LAC **Opponent:** 10/28/18 - Josh Lambo (4-4) at Jax.

Successful Onsides Kick

Eagles: 9/17/17 - J.Elliott kick recovered by T.Burton at KC (4th Q) **Opponent:** 12/6/15 - S.Gostkowski kick recovered by R.Melvin at

NE (4th Q)

Failed Onsides Kick Attempt

Eagles: 10/7/18 - J.Elliott kick recovered by A.Thielen vs. Min. (4th Q) **Opponent:** 9/8/19 - D.Hopkins kick recovered by N.Gerry vs. Was.

(4th Q

Touchdown off of Fake Field Goal

Eagles: 12/24/1989 - C.Carter 22-yard pass from R.Ruzek vs. Pho. **Opponent:** 12/20/1998 - Holder E.Bjornson 7-yard run at Dal.

Touchdown off of Fake Punt

Eagles: 9/29/02 - B.Dawkins 57 yard pass from B.Mitchell vs. Hou.

Opponent: N/A

ALL-TIME SERVICE

	3		

	_			_					
MOST SEASONS PLA	VED				WRs/TEs	Pos	Years	Seasons	GP
Name	AIED		Seasons		1. Harold Carmichael	WR	1971-1983	13	180
1. Chuck Bednarik (1949-	1042)		14		2. Brent Celek	TE	2007-2017	11	175
2t. Brian Dawkins (1996-20			13		3. Bobby Walston	K/WR	1951-1962	12	148
		2)			,				
Harold Carmichael (197			13		4. Pete Retzlaff	E	1956-1966	11	132
Frank (Bucko) Kilroy (1	943-19	55)	13		5. Charles Smith	WR	1974-1981	8	118
Vic Sears (1941-1953)			13						
6t. David Akers (1999-2010			12		Running Backs	<u>Pos</u>		<u>Seasons</u>	<u>GP</u>
Jerry Sisemore (1973-1	984)		12		1. Tom Woodeshick	В	1963-1971	9	111
Bobby Walston (1951-19	962)		12		2. Brian Westbrook	RB	2002-2009	8	107
					3. Keith Byars	RB	1986-1992	7	105
MOST CONSECUTIVI	E GAI	MES PLAY			4. Wilbert Montgomery	RB	1977-1984	8	100
<u>Name</u>			<u>Games</u>		5. Duce Staley	RB	1997-2003	7	98
1t. Jon Dorenbos (2006-20			162		,				
Harold Carmichael (197	72-198	3)	162		Defensive Linemen	Pos	Voars	Seasons	<u>GP</u>
3. Randy Logan (1973-198	3)		159		1. Trent Cole	DE/LB	2005-2014	10	155
4. Bobby Walston (1951-19	962)		148		2. Ken Clarke	DL/LB DT	1978-1987	10	148
5. Jon Runyan (2000-2008			144		1	DE DE			
6. Ken Clarke (1977-1987)			139		3. Brandon Graham		2010-2019	10	133
7. Herman Edwards (1977			135		4. Vic Sears	DT	1941-1953	12	131
8. Frank LeMaster (1974-			129		5. Hollis Thomas	DT	1996-2005	10	126
9. Sheldon Brown (2002-2			128						
10. Jerry Sisemore (1974-1			127		<u>Linebackers</u>	<u>Pos</u>	<u>Years</u>	<u>Seasons</u>	<u>GP</u>
To. Jerry Sisemore (1974-1	702]		127		1. Chuck Bednarik	C/LB	1949-1962	14	169
MOST REGULAR SEA	NSON	I GAMES D	IAVED		2. William Thomas	LB	1991-1999	9	140
Name	Pos		Seasons	GP	3. John Bunting	LB	1972-1982	11	132
1. David Akers	<u>. оз</u> К	1999-2010	12	188	4. Frank LeMaster	LB	1974-1982	9	129
Brian Dawkins	FS	1996-2008	13	183	5. Seth Joyner	LB	1986-1993	8	120
3. Harold Carmichael	WR	1971-1983	13	180	,				
				175	Secondary	Pos	Years	Seasons	GP
4. Brent Celek	TE	2007-2017	11		1. Brian Dawkins	FS	1996-2008	13	183
	C/LB	1949-1962	14	169	2. Randy Logan	S	1973-1983	11	159
6. Tra Thomas	T	1998-2008	11	166	3t. Andre Waters	SS	1984-1993	10	137
7. Jon Dorenbos	LS	2006-2016	11	162	1				
8. Randy Logan	S	1973-1983	11	159	Wes Hopkins	FS	1983-1993	10	137
9. Guy Morriss	С	1973-1983	11	158	5. Herman Edwards	DB	1977-1985	9	135
10. Jerry Sisemore	Τ	1973-1984	12	156	6. Nate Ramsey	DB	1963-1972	10	134
11. Trent Cole DE	E/LB	2005-2014	10	155	7. Sheldon Brown	CB	2002-2009	8	128
12t.Donovan McNabb	QB	1999-2009	11	148	8. Quintin Mikell	S	2003-2010	8	123
Ken Clarke	DT	1978-1987	10	148	9. Bobby Taylor	CB	1995-2003	9	119
	/WR	1951-1962	12	148	10t.Troy Vincent	CB	1996-2003	8	118
15. Jon Runyan	Τ	2000-2008	9	144	Brenard Wilson	S	1979-1986	8	118
16. Ron Jaworski	QB	1977-1986	10	142					
17. William Thomas	LB	1991-1999	9	140	Kickers	Pos	Years	<u>Seasons</u>	<u>GP</u>
18t.Andre Waters	SS	1984-1993	10	137	1. David Akers	K	1999-2010	12	188
	FS		10	137	2. Bobby Walston	K/WR	1951-1962	12	148
Wes Hopkins		1983-1993			3. Sam Baker	K	1964-1969	6	82
20. Herman Edwards	DB	1977-1985	9	135	4. Tony Franklin	K	1979-1983	5	73
MOST GAMES PLAY	ED B	V DOCITIOI	M		5. Paul McFadden	K	1984-1987	4	60
Quarterbacks	Pos		<u>Seasons</u>	<u>GP</u>	J. Faut McFauden	r\	1704-1707	4	00
1. Donovan McNabb	QB	1999-2009	11	148			v	-	0.0
			10		Punters	<u>Pos</u>		<u>Seasons</u>	<u>GP</u>
	QB	1977-1986		142	1. Donnie Jones	P	2013-2017	5	80
3. Randall Cunningham	QB	1985-1995	11	122	2. Max Runager		979-83, 1989	6	72
4. Norm Snead	QB	1964-1970	7	85	3. Sean Landeta	P 1	999-02, 2005	5	65
5. Sonny Jurgensen	QB	1957-1963	7	83	4t. Sav Rocca	Р	2007-2010	4	64
Offensive Linemen	<u>Pos</u>		<u>Seasons</u>	<u>GP</u>	Jeff Feagles	Р	1990-1993	4	64
	C/LB	1949-1962	14	169	Tom Hutton	Р	1995-1998	4	64
2. Tra Thomas	Τ	1998-2008	11	166					
3. Guy Morriss	С	1973-1983	11	158					
4. Jerry Sisemore	Τ	1973-1984	12	156					
5. Jon Runyan	T	2000-2008	9	144					
,					I				

ALL-TIME SCORING



ALL-TIME LEADING SCORERS

	<u>Player</u>	Years	<u>Games</u>	<u>TDs</u>	<u>XPM</u>	<u>XPA</u>	FGM	FGA	<u>2pt</u>	<u>Pts</u>
1.	David Akers	1999-2010 (12)	188	0	441	447	294	357	0	1323
2.	Bobby Walston (WR/K)	1951-1962 (12)	148	46	365	383	80	157	0	881
3.	Sam Baker	1964-1969 (6)	82	0	205	213	90	153	0	475
4.	Harold Carmichael (WR)	1971-1983 (13)	180	79	0	0	0	0	0	474
5.	Steve Van Buren (B)	1944-1951 (8)	83	77	2	2	0	0	0	464
6.	Tony Franklin	1979-1983 (5)	73	0	172	182	80	128	0	412
7.	Brian Westbrook (RB)	2002-2009 (8)	107	68	0	0	0	0	1	410
8.	Tommy McDonald (FL)	1957-1963 (7)	88	67	0	0	0	0	0	402
9.	Paul McFadden	1984-1987 (4)	60	0	117	119	91	124	0	390
10.	Roger Ruzek	1989-1993 (5)	58	0	139	151	81	108	0	382
11.	Pete Pihos (E)	1947-1955 (9)	107	63	0	0	0	0	0	378
12.	Timmy Brown (B)	1960-1967 (8)	96	62	0	0	0	0	0	372
13.	Mike Quick (WR)	1982-1990 (9)	101	61	0	0	0	0	0	366
14.	Wilbert Montgomery (RE	3) 1977-1984 (8)	100	58	0	0	0	0	0	348
15.	Alex Henery	2011-2013 (3)	48	0	116	117	74	86	0	338
16.	LeSean McCoy (RB)	2009-2014 (6)	90	54	0	0	0	0	1	326
17t	.Tom Dempsey	1971-1974 (4)	47	0	84	90	66	108	0	282
	Pete Retzlaff (E)	1956-1966 (11)	132	47	0	0	0	0	0	282
19.	Jake Elliott	2017-19 (3)	37	0	88	93	59	69	0	265
20.	DeSean Jackson (WR)	2008-2013, 19 (7)	89	41	0	0	0	0	0	246

MOST POINTS, SEASON

141	OSI I OINIS, SEASO								
	Player	<u>Year</u>	<u>TDs</u>	<u>XPM</u>	<u>XPA</u>	<u>FGM</u>	<u>FGA</u>	2pt	<u>Pts</u>
1.	Cody Parkey	2014	0	54	54	32	36	0	150
2.	David Akers	2008	0	45	45	33	40	0	144
3.	David Akers	2010	0	47	47	32	38	0	143
4.	David Akers	2009	0	43	45	(32)	37	0	139
5.	Caleb Sturgis	2016	0	30	31	35	41	0	135
6.	David Akers	2002	0	43	43	30	34	0	133
7.	David Akers	2004	0	41	42	27	32	0	122
8.	David Akers	2000	0	34	36	29	33	0	121
9.	LeSean McCoy (RB)	2011	20	0	0	0	0	0	120
10.	Alex Henery	2011	0	46	46	24	27	0	118



Led Conference

LONGEST FIELD GOALS PLAYER <u>LG</u> Jake Elliott 9/24/17 vs. Giants 61 1. Tony Franklin 11/12/79 at Cowboys 59 David Akers 57 3. 9/14/03 vs. Patriots 56 4. Jake Elliott 11/11/18 vs. Cowboys 55 Caleb Sturgis 10/30/16 at Cowboys 6t. Cody Parkey 10/26/14 at Cardinals 54 Tom Dempsey 12/12/71 vs. StL Cardinals 54 8t. Jake Elliott 10/13/19 at Vikings 53 Jake Elliott 10/1/17 at LA Chargers 53 Caleb Sturgis 9/19/16 at Bears 53 Caleb Sturgis 11/8/15 at Cowboys 53 9/30/07 at Giants David Akers 53 David Akers 10/24/99 at Dolphins 53 Roger Ruzek 12/9/90 at Dolphins 53

ALL-TIME SCORING TDs by rushing 1,041 TDs by reception . . . 1,647 TDs by INT return . . . 100 TDs by kickoff return . . . 29 TDs by punt return . . . 32 TDs by fumble return . . . 81 TDs by blocked punt . . . 11 FGs made 1,339

MO	ST TOUCHDOWNS, Career
1. 2. 3. 4. 5. 6. 7. 8. 9.	PLAYER TDS Harold Carmichael (WR)
	PLAYER FGM
2. 3. 4. 5t. 7. 8.	David Akers 294 Paul McFadden 91 Sam Baker 90 Roger Ruzek 81 Tony Franklin 80 Bobby Walston (WR/K) 80 Alex Henery 74 Tom Dempsey 66 Jake Elliott 59 Caleb Sturgis 56
MO	ST FGAs, Career
1. 2. 3. 4. 5. 6t.	PLAYERFGADavid Akers357Bobby Walston (WR/K)157Sam Baker153Tony Franklin128Paul McFadden124Roger Ruzek108Tom Dempsey108Alex Henery86Jake Elliott69Caleb Sturgis66
	ST PATs MADE, Career
1. 2. 3. 4. 5. 6. 7. 8. 9.	PLAYER XPM David Akers 441 Bobby Walston (WR/K) 365 Sam Baker 205 Tony Franklin 172 Cliff Patton 160 Roger Ruzek 139 Paul McFadden 117 Alex Henery 116 Roy Zimmerman 89 Jake Elliott 88
	ST PATs ATT., Career
1. 2. 3. 4. 5. 6. 7. 8.	PLAYER XPA David Akers 447 Bobby Walston (WR/K) 383 Sam Baker 213 Tony Franklin 182 Cliff Patton 166 Roger Ruzek 151 Paul McFadden 119 Alex Henery 117 Roy Zimmerman 98 Jake Elliott 93

ALL-TIME SCORING



TOP SINGLE-GAME SCORING PERFORMANCES

T0	TOP SINGLE-GAME SCORING PERFORMANCES			
MO 1. 2t.	ST POINTS, Game PLAYER Bobby Walston (WR/K) Brian Westbrook (RB) Irving Fryar (WR) Wilbert Montgomery (RB) Wilbert Montgomery (RB) Ben Hawkins (FL) Tommy McDonald (FL) Clarence Peaks (B)	GAME 10/17/1954 at Redskins 11/27/2008 vs. Cardinals 10/20/1996 vs. Dolphins 10/7/1979 vs. Redskins 9/10/1978 at Redskins 9/28/1969 vs. Steelers 10/4/1959 vs. Giants 11/16/1958 vs. Chi. Cardinals	PTS 25 24 24 24 24 24 24 24 24	
МО	ST TOUCHDOWNS, Game PLAYER	CAME	TDS	
1t.	Brian Westbrook (RB) Irving Fryar (WR) Wilbert Montgomery (RB) Wilbert Montgomery (RB) Ben Hawkins (FL) Tommy McDonald (FL) Clarence Peaks (B)	11/27/2008 vs. Cardinals 10/20/1996 vs. Dolphins 10/7/1979 vs. Redskins 9/10/1978 at Redskins 9/28/1969 vs. Steelers 10/4/1959 vs. Giants 11/16/1958 vs. Chi. Cardinals	4 4 4 4 4 4 4	
MO	ST FIELD GOALS MADE, Ga		ГОМ	
1.	<u>PLAYER</u> Tom Dempsey	GAME 11/12/1972 at Houston Oilers	FGM 6	
2t.	Cody Parkey	11/23/2014 vs. Titans	5	
	Alex Henery	10/6/2013 at Giants	5	
	David Akers	11/18/2001 at Cowboys	5	
	Gary Anderson Gary Anderson	12/22/1996 vs. Ari. Cardinals 10/1/1995 at Saints	5 5	
МО	ST FIELD GOALS ATTEMPT			
1.	PLAYER Town Down and	<u>GAME</u>	FGA 7	
1t.	Tom Dempsey Sam Baker	11/12/1972 at Houston Oilers 12/5/1965 vs. Cowboys	7	
3t.	Cody Parkey	11/23/2014 vs. Titans	6	
•	David Akers	10/3/2004 at Bears	6	
	Tom Dempsey	10/7/1973 at Bills	6	
M	IOST CONSECUTIVE	FIELD GOALS MADE	FGs	

M	OST CONSECUTIVE FIELD GOALS MADE	
	PLAYER (YEARS)	FGs
1.	Alex Henery (2012)	. 22
2.	Caleb Sturgis (2016)	. 18
3t.	Cody Parkey (2014)	. 17
	Alex Henery (2011-12) (16 in 2011, 1 in 2012)	. 17
	David Akers (2009)	. 17
	David Akers (2001)	. 17
7t.	David Akers (2008)	. 15
	David Akers (2004)	. 15
9t.	Jake Elliott (2018)	. 13
	David Akers (2003)	. 13
	David Akers (1999-2000) (1 in 1999, 12 in 2000)	. 13

1. 2. 3t.	DST TOUCHDOWNS, Season PLAYER (YEAR) TDS LeSean McCoy (2011) 20 Steve Van Buren (1945) 18 Brian Westbrook (2008) 14 Terrell Owens (2004) 14 Wilbert Montgomery (1979) 14 Steve Van Buren (1947) 14	
1. 2. 3t.	DST FGs MADE, Season PLAYER (YEAR) FGM Caleb Sturgis (2016) 35 David Akers (2008) 33 Cody Parkey (2014) 32 David Akers (2010) 32 David Akers (2009) 32	
1. 2t. 4. 5t.	DST FGA, Season PLAYER (YEAR) FGA Caleb Sturgis (2016) 41 David Akers (2008) 40 Tom Dempsey (1973) 40 David Akers (2010) 38 David Akers (2009) 37 Paul McFadden (1984) 37	
1. 2. 3.	DST PATs ATTEMPTED, Season PLAYER (YEAR) XPA Cody Parkey (2014) 54 Cliff Patton (1948) 50 (4 times) last by David Akers (2006) 48	
1. 2. 3t. 5.	Cliff Patton (1948) 50 David Akers (2006) 48 Tony Franklin (1980) 48 David Akers (2010) 47	
1. 2. 3.	OST CONSECUTIVE GAMES WITH A TD PLAYER (YEAR) GAMES LeSean McCoy (2011) 9 Steve Van Buren (1947) 8 (5 times) last by Ricky Watters (1995) 6	

MOST CONSECUTIVE PATS MADE					
	PLAYER (YEARS) XPM				
1.	David Akers (2004-2009)				
2.	David Akers (2001-04)				
3.	Cliff Patton (1947-49)84				

ALL-TIME PASSING



ALL-TIME LEADING PASSERS

QB										INT	
<u>Player</u>	<u>Years</u>	<u>Gm</u>	<u>Att</u>	<u>Cmp</u>	<u>Pct</u>	<u>Yds</u>	TD	<u>INT</u>	<u>Lg</u>	Rat	<u>Pct</u>
 Donovan McNabb 	1999-2009 (11)	148	4,746	2,801	59.0	32,873	216	100	91t	86.5	2.1
2. Ron Jaworski	1977-86 (10)	142	3,918	2,088	53.3	26,963	175	151	99t	74.0	3.9
3. Randall Cunningham	1985-95 (11)	122	3,362	1,874	55.7	22,877	150	105	95t	78.7	3.1
4. Norm Snead	1964-70 (7)	85	2,236	1,154	51.6	15,672	111	124	87t	67.7	5.5
5. Carson Wentz	2016-19 (4)	46	1,662	1,054	63.4	11,610	82	31	73t	92.7	1.9
6. Tommy Thompson	1941-50 (8)	88	1,396	723	51.8	10,240	90	100	75t	67.4	7.2
7. Michael Vick	2009-13 (5)	54	1,300	773	59.5	9,984	57	33	91t	87.7	2.5
8. Sonny Jurgensen	1957-63 (7)	83	1,107	602	54.4	9,639	76	73	84	79.1	6.6
9. Nick Foles	2012-14, 17-18 (5)	40	1,189	748	62.9	8,703	58	23	83t	93.2	1.9
10. Bobby Thomason	1952-57 (6)	68	1,113	556	50.0	8,124	57	80	67t	61.2	7.2
11. Norm Van Brocklin	1958-60 (3)	36	998	542	54.3	7,497	55	51	91t	75.7	5.1
12. Roman Gabriel	1973-77 (5)	53	1,185	661	55.8	7,221	47	37	80t	74.2	3.1
13. Adrian Burk	1951-56 (6)	70	960	457	47.6	6,203	55	77	84t	54.4	8.0
14. Rodney Peete	1995-98 (4)	30	756	434	57.4	4,945	17	27	62	69.8	3.6
15. Ty Detmer	1996-97 (2)	21	645	372	57.7	4,478	22	19	57	78.2	2.9
16. King Hill	1961-68 (8)	71	635	325	51.2	4,308	29	51	92t	54.8	8.0
17. Sam Bradford	2015 (1)	14	532	346	65.0	3,725	19	14	78t	86.4	2.6
18. Roy Zimmerman	1943-46 (4)	41	435	190	43.7	3,219	30	43	75t	52.7	9.9
19. Mark Sanchez	2014-15 (2)	13	400	257	64.3	3,034	18	15	72	86.6	3.8
20. Pete Liske	1971-72 (2)	28	407	214	52.6	2,930	14	22	69t	64.8	5.4

MOST TD PASSES, Career				
	PLAYER TDs			
1.	Donovan McNabb 216			
2.	Ron Jaworski			
3.	Randall Cunningham 150			
4.	Norm Snead			
5.	Tommy Thompson90			
6.	Carson Wentz 82			
7.	Sonny Jurgensen			
8.	Nick Foles			
9t.	Michael Vick57			
	Bobby Thomason 57			
MC	MOST ATTEMPTS Caroon			

MOST ATTEMPTS Career

1.10	JI ATTEMITIS, Career
	PLAYER ATTS
1.	Donovan McNabb4,746
2.	Ron Jaworski
3.	Randall Cunningham3,362
4.	Norm Snead
5.	Carson Wentz
6.	Tommy Thompson
7.	Michael Vick
8.	Nick Foles
9.	Roman Gabriel
10.	Bobby Thomason1,113

MOST COMPLETIONS, Career PLAYER COMPs

1.	Donovan McNabb 2,801
2.	Ron Jaworski
3.	Randall Cunningham 1,874
4.	Norm Snead
5.	Carson Wentz 1,054
6.	Michael Vick773
7.	Nick Foles
8.	Tommy Thompson723
9.	Roman Gabriel661
10.	Sonny Jurgensen602

BEST COMP. PCT., Career

	PLAYER COM	<u>P%</u>
1.	Sam Bradford	55.0
2.	Carson Wentz	3.4
3.	Nick Foles	52.9
4.	Michael Vick	59.5
5.	Donovan McNabb	59.0
6.	Ty Detmer	57.7
7.	Rodney Peete	57.4
8.	Roman Gabriel	55.8
9.	Randall Cunningham	55.7
10.	Sonny Jurgensen	54.4
	(min. 500 attempts)	

BEST QB RATING, Career

		,				
	PLAYER	QB RATING				
1.	Nick Foles	93.2				
2.	Carson Wentz	92.7				
3.	Michael Vick	87.7				
4.	Donovan McNabb	86.5				
5.	Sam Bradford	86.4				
6.	Sonny Jurgensen	79.1				
7.	Randall Cunningham	78.7				
8.	Ty Detmer	78.2				
9.	Norm Van Brocklin	75.7				
10.	Roman Gabriel	74.2				
	(min. 500 attem	npts)				

MOST INTs, Career

	<u>PLAYER</u>	<u>INTs</u>
1.	Ron Jaworski	151
2.	Norm Snead	124
3.	Randall Cunningham	105
4t.	Donovan McNabb	100
	Tommy Thompson	100
6.	Bobby Thomason	80
7.	Adrian Burk	77
8.	Sonny Jurgensen	73
9t.	King Hill	51
	Norm Van Brocklin	51

ALL-TIME PASSING



QB

INT

MOST PASSING YARDS, SEASON

<u>Player</u>	<u>Year</u>	<u>Att</u>	<u>Cmp</u>	<u>Pct</u>	<u>Yds</u>	<u>TD</u>	<u>INT</u>	<u>Lg</u>	<u>Rat</u>	<u>Pct</u>
1. Donovan McNabb	2008	571	345	60.4	3,916	23	11	90t	86.4	1.9
2. Donovan McNabb	2004	469	300	64.0	3,875	31	8	80	104.7	1.7
3. Randall Cunningham	1988	560	301	53.8	3,808	24	16	80t	77.6	2.9
4. Carson Wentz (rookie)	2016	607	379	62.4	3,782	16	14	73t	79.3	2.3
5. Sam Bradford	2015	532	346	65.0	3,725	19	14	78t	86.4	2.6
6. Sonny Jurgensen	1961	416	235	56.5	3,723	32	24	69	88.1	5.8
7. Donovan McNabb	2009	443	267	60.3	3,553	22	10	60t	92.9	2.3
8. Ron Jaworski	1980	451	257	57.0	3,529	27	12	56t	91.0	2.7
9. Randall Cunningham	1990	465	271	58.3	3,466	30	13	95t	91.6	2.8
10. Ron Jaworski	1985	484	255	52.7	3,450	17	20	99t	70.2	4.1



Led Conference

Led Conference	
MOST ATTEMPTS S	DECT OF PATING C
MOST ATTEMPTS, Season	BEST QB RATING, Season
PLAYER (YEAR) ATT	PLAYER (YEAR) QB RATING
1. Carson Wentz (2016)	1. Nick Foles (2013)
2. Donovan McNabb (2008)	2. Donovan McNabb (2004)
3. Donovan McNabb (2000)	3. Carson Wentz (2018)
4. Randall Cunningham (1988)	4. Carson Wentz (2017)
5t. Sam Bradford (2015)	5. Michael Vick (2010)
Randall Cunningham (1989)	6. Donovan McNabb (2006)95.5
MOST COMPLETIONS S	7. Donovan McNabb (2009)92.9
MOST COMPLETIONS, Season	(min. 250 attempts)
PLAYER (YEAR) COMP	·
1. Carson Wentz (2016)	FEWEST INTERCEPTIONS, Season
2. Sam Bradford (2015)	PLAYER (YEAR) INTs
3. Donovan McNabb (2008)	1. Nick Foles (2013, 317)
4. Donovan McNabb (2000)	2t. Nick Foles (2012, 265)
5. Randall Cunningham (1988)	Bubby Brister (1993, 309)
MAGE TO DAGGE G	4t. Michael Vick (2010, 372)
MOST TD PASSES, Season	Donovan McNabb (2002, 361)
PLAYER (YEAR) TDs	Donovan McNabb (2002, 361)
1. Carson Wentz (2017)	(min. 250 attempts)
2. Sonny Jurgensen (1961)32	(min. 250 attempts)
3. Donovan McNabb (2004)31	
4. Randall Cunningham (1990)30	LOWEST INT PERCENTAGE, Season
5. Norm Snead (1967)	PLAYER (YEAR) PCT
	1. Nick Foles (2013, 2-317)
BEST COMPLETION PERCENTAGE, Season	2. Donovan McNabb (2007, 7-473)
PLAYER (YEAR) COMP%	3. Carson Wentz (2017, 7-440) 1.59
1. Carson Wentz (2018)	4. Michael Vick (2010, 6-372) 1.61
2. Sam Bradford (2015)	5. Bubby Brister (1993, 5-309)
3. Mark Sanchez (2014)	6. Donovan McNabb (2002, 6-361)
4. Nick Foles (2013)	(min. 250 attempts)
5. Donovan McNabb (2004)	
6. Michael Vick (2010)	MOST INTERCEPTIONS, Season
(min. 250 attempts)	PLAYER (YEAR) INTs
	1. Sonny Jurgensen (1962)
	2t. Norm Snead (1967)
	Sonny Jurgenson (1961)24
	4t. Norm Snead (1969)23
	Adrian Burk (1951)

ALL-TIME PASSING



TOP SINGLE-GAME PASSING PERFORMANCES

MO:	MOST YARDS, Game					
	<u>PLAYER</u>	GAME	YARDS			
1.	Nick Foles	12/23/18 vs. Texans	471			
2.	Donovan McNabb	12/5/2004 vs. Packers	464			
3.	Donovan McNabb	11/15/2009 at Chargers	450			
4.	Randall Cunningham	9/17/1989 vs. at Redskins	447			
5.	Bobby Thomason	11/8/1953 vs. Giants	437			
6.	Sonny Jurgensen	10/29/1961 at Redskins	436			
7t.	Nick Foles	12/15/2013 at Vikings	428			

9/15/2013 vs. Chargers

10/2/2011 vs. 49ers

12/16/1962 at StL Cardinals 419

428

416

MOST TD PASSES, Game

Michael Vick

9. Sonny Jurgensen10. Michael Vick

	<u>PLAYER</u>	<u>GAME</u>	<u>TDs</u>
1t.	Nick Foles	11/3/2013 at Raiders	*7
	Adrian Burk	10/17/1954 at Redskins	*7
3t.	Donovan McNabb	9/18/2005 vs. 49ers	5
	Donovan McNabb	12/5/2004 vs. Packers	5
	Randall Cunningham	9/17/1989 vs. at Redskins	5
	Norm Snead	9/28/1969 vs. Steelers	5
	Sonny Jurgensen	12/16/1962 at StL Cardinals	5
	Sonny Jurgensen	11/26/1961 vs. Cowboys	5
	Adrian Burk	11/28/1954 vs. Redskins	5

* NFL Record

		4556	_
MOSI	AIIE	MPIS,	Game

	<u>PLAYER</u>	<u>GAME</u>	<u>ATT</u>
1t.	Nick Foles	10/26/2014 at Cardinals	62
	Randall Cunningham	10/2/1989 at Bears	62
3t.	Carson Wentz	12/4/2016 at Bengals	60
	Davey O'Brien	12/1/1940 at Redskins	60
5.	Donovan McNabb	11/16/2008 at Bengals	58
_	Davey O'Brien	12/1/1940 at Redskins	

MOST COMPLETIONS, Game

1410	MOST COMPLETIONS, Game						
	<u>PLAYER</u>	GAME	COMP				
1t.	Sam Bradford	12/26/2015 vs Redskins	37				
	Mark Sanchez	12/20/2014 at Redskins	37				
3t.	Carson Wentz	12/4/2016 at Bengals	36				
	Sam Bradford	9/14/2015 at Falcons	36				
	Nick Foles	10/26/2014 at Cardinals	36				

BEST COMPLETION PERCENTAGE, Game

<u>PLAYER</u>	<u>GAME</u>	COMP-ATT	<u>PCT</u>
Nick Foles	12/30/2018 at Redskins	28-33	84.8
Nick Foles	12/22/2013 vs. Bears	21-25	84.0
Rodney Peete	9/15/1996 vs. Lions	25-30	83.3
Nate Sudfeld	12/31/2017 vs. Cowboys	19-23	82.6
Jeff Garcia	11/26/2006 at Colts	19-23	82.6
Carson Wentz	10/21/2018 vs. Panthers	30-37	81.1
	Nick Foles Nick Foles Rodney Peete Nate Sudfeld Jeff Garcia	Nick Foles 12/30/2018 at Redskins Nick Foles 12/22/2013 vs. Bears Rodney Peete 9/15/1996 vs. Lions Nate Sudfeld 12/31/2017 vs. Cowboys Jeff Garcia 11/26/2006 at Colts	Nick Foles 12/30/2018 at Redskins 28-33 Nick Foles 12/22/2013 vs. Bears 21-25 Rodney Peete 9/15/1996 vs. Lions 25-30 Nate Sudfeld 12/31/2017 vs. Cowboys 19-23 Jeff Garcia 11/26/2006 at Colts 19-23

MOST INTERCEPTIONS, Game

	<u>PLAYER</u>	<u>GAME</u>	<u>INTs</u>
1t.	Pete Liske	9/26/1971 vs. Cowboys	6
	Bobby Thomason	10/21/1956 vs. Chi. Cardinals	6

MOST CONSECUTIVE COMPLETIONS

<u>PLAYER</u>	GAME(S)	<u>COMP</u>
1. Nick Foles	12/30/2018 at Redskins	*25
2. Donovan McNabb	last 10, 11/28/2004 at NYG	24
	& first 14, 12/5/2004 vs. Pa	ckers
3. Donovan McNabb	9/23/2007 vs. Lions	18
4t.Carson Wentz	10/21/2018 vs. Panthers	15
Donovan McNabb	9/21/2008 vs. Steelers	^15

^{*}NFL Record (tied with two others)

[^]Most consecutive pass completions to start a game

ALL-TIME RUSHING



ALL-TIME LEADING RUSHERS

	<u>PLAYER</u>	<u>YEARS</u>	<u>GM</u>	<u>ATT</u>	<u>YARDS</u>	<u>AVG</u>	<u>LG</u>	<u>TDs</u>
1.	LeSean McCoy	2009-2014 (6)	90	1,461	6,792	4.6	66t	44
2.	Wilbert Montgomery	1977-1984 (8)	100	1,465	6,538	4.5	90t	45
3.	Brian Westbrook	2002-2009 (8)	107	1,308	5,995	4.6	71t	37
4.	Steve Van Buren	1944-1951 (8)	83	1,320	5,860	4.4	70t	69
5.	Duce Staley	1997-2003 (7)	98	1,200	4,807	4.0	64t	22
6.	Randall Cunningham (QB)	1985-1995 (11)	122	677	4,482	6.6	52t	32
7.	Ricky Watters	1995-1997 (3)	48	975	3,794	3.9	57	31
8.	Timmy Brown	1960-1967 (8)	96	850	3,703	4.4	61t	29
9.	Tom Woodeshick	1963-1971 (9)	111	831	3,563	4.3	57t	21
10	. Donovan McNabb (QB)	1999-2009 (11)	148	573	3,249	5.7	54	28
11	. Tom Sullivan	1972-1977 (6)	80	871	3,135	3.6	37	17
12	. Clarence Peaks	1957-1963 (7)	83	786	2,927	3.7	57	19
13	. Keith Byars	1986-1992 (7)	105	750	2,672	3.6	52	17
14	. Billy Barnes	1957-1961 (5)	60	689	2,391	3.5	70t	20
15	. Herschel Walker	1992-1994 (3)	48	554	2,344	4.2	91t	14
16	. Anthony Toney (FB)	1986-1990 (5)	67	639	2,294	3.6	44	14
17	. Charlie Garner	1994-1998 (5)	66	495	2,261	4.6	55t	17
18	. Correll Buckhalter	2001-2008 (8)	74	476	2,155	4.5	64t	18
19	. Heath Sherman	1989-1993 (5)	76	537	2,130	4.0	37	10
20	. Michael Vick	2009-2013 (5)	54	298	1,998	6.7	61	15

MOST RUSHING YARDS, SEASON

<u>PLAYER</u>	<u>YEAR</u>	<u>ATT</u>	<u>YARDS</u>	<u>AVG</u>	<u>LG</u>	<u>TDs</u>
1. LeSean McCoy	2013	(314)	1,607	5.1	57t	9
2. Wilbert Montgomery	1979	338	1,512	4.5	62t	9
3. Ricky Watters	1996	353	1,411	4.0	56t	13
4. Wilbert Montgomery	1981	286	1,402	4.9	41	8
5. Brian Westbrook	2007	278	1,333	4.8	36	7
6. LeSean McCoy	2014	312	1,319	4.2	53	5
7. LeSean McCoy	2011	273	1,309	4.8	60	17
8t. Duce Staley	1999	325	1,273	3.9	29	4
Ricky Watters	1995	337	1,273	3.8	57	11
10. Wilbert Montgomery	1978	259	1,220	4.7	47	9
11. Brian Westbrook	2006	240	1,217	5.1	71t	7
12. Steve Van Buren	1949	263	1,146	4.4	41	11
13. Ricky Watters	1997	285	1,110	3.9	28	7
14. LeSean McCoy	2010	207	1,080	5.2	62	7
15. Herschel Walker	1992	267	1,070	4.0	38	8
16. Duce Staley	1998	258	1,065	4.1	64t	5
17. Duce Staley	2002	269	1,029	3.8	57	5
18. Earnest Jackson	1985	282	1,028	3.6	59	5
19. Steve Van Buren	1947	(217)	(1,008)	4.6	45	(13)

(Led NFL)

Led Conference

MC	OST ATTEMPTS, Career
	PLAYER ATT
1.	Wilbert Montgomery 1,465
2.	LeSean McCoy1,461
3.	Steve Van Buren 1,320
4.	Brian Westbrook 1,308
5.	Duce Staley 1,200
6.	Ricky Watters 975
7.	Tom Sullivan 871
8.	Timmy Brown 850
9.	Tom Woodeshick 831
10.	Clarence Peaks 786
MC	OST TOUCHDOWNS, Career
MC	PLAYER TDs
1.	Steve Van Buren
2.	Wilbert Montgomery45
3.	LeSean McCoy44
4.	Brian Westbrook
 5.	Randall Cunningham (QB) 32
6.	Ricky Watters31
7.	Timmy Brown
3.	Donovan McNabb (QB) 28
9.	Duce Staley
10.	Tom Woodeshick 21
DE	ST RUSHING AVG, Career
DE	PLAYER AVG, Career
1.	Randall Cunningham (QB) 6.62
2.	Donovan McNabb (QB) 5.67
3.	LeSean McCoy4.65
4.	Brian Westbrook 4.58
5.	Charlie Garner 4.57
6.	Correll Buckhalter 4.53
7.	Wilbert Montgomery 4.46
8.	Steve Van Buren 4.44
9.	Timmy Brown
10.	Tom Woodeshick 4.29
	(min. 400 attempts)

LO	NGEST RUSHING PLAYS	
	PLAYER (GAME)	<u>YARDS</u>
1.	Herschel Walker (11/27/94 at Falcons)	91t
2.	Wilbert Montgomery (12/19/82 vs. Oilers) 90t
3.	Brian Mitchell (10/1/00 vs. Falcons)	85t
4.	Swede Hanson (9/16/34 at Packers)	81t
5.	Leroy Harris (11/25/79 at Packers)	80
6.	Bosh Pritchard (10/23/49 vs. Redskins)	77t
7.	Herman Hunter (11/24/85 at Cowboys)	74t
8.	Wilbert Montgomery (9/14/80 at Vikings)	72t
9t.	Jay Ajayi (11/19/17 at Cowboys)	71
	Brian Westbrook (9/24/06 at 49ers)	71t
	John Brewer (10/4/52 vs. Giants)	71t

ALL-TIME RUSHING



only)

TOP SINGLE-GAME RUSHING PERFORMANCES

MΩ	ST YARDS, Game		
1-10	PLAYER	GAME	YARDS
1.	LeSean McCoy	12/8/2013 vs. Lions	217
2.	Steve Van Buren	11/27/1949 vs. Steelers	205
3.	Duce Staley	9/3/2000 at Cowboys	201
4.	Wilbert Montgomery	11/4/1979 vs. Browns	197
5.	Steve Van Buren	12/18/1949 at Rams	196
6.	Wilbert Montgomery	1/11/1981 vs. Cowboys	194
7.	Swede Hanson	11/6/1934 vs. Cin. Reds	190
8.	Timmy Brown	11/7/1965 at Browns	186
9.	LeSean McCoy	10/30/2011 vs. Cowboys	185
10.	LeSean McCoy	9/9/2013 at Redskins	184
MΩ	ST ATTEMPTS, Game		
МО	PLAYER	GAME	ATT
1t.	Heath Sherman	10/6/1991 at Buccaneers	35
	Heath Sherman	11/12/1990 vs. Redskins	35
	Steve Van Buren	11/20/1949 vs. NY Bulldogs	35
4.	Earnest Jackson	11/17/1985 at StL Cardinals	34
5t.	Brian Westbrook	12/7/2008 at Giants	33
	Ricky Watters	12/10/1995 vs. Cowboys	33
	Steve Van Buren	10/3/1949 at Lions	33
МО	ST TOUCHDOWNS, Game		
	PLAYER	GAME	<u>TDs</u>
1t.	LeSean McCoy	12/18/2011 vs. Jets	3
	LeSean McCoy	9/19/2010 at Lions	3
	Charlie Garner	10/8/1995 vs. Redskins	3
	Wilbert Montgomery	12/19/1982 vs. Houston Oile	
	Wilbert Montgomery	10/7/1979 vs. Redskins	3
	Wilbert Montgomery	9/10/1978 at Redskins	3
	Tom Sullivan	10/13/1974 vs. Giants	3
	Clarence Peaks	11/16/1958 vs. Chi. Cardinal	
	Steve Van Buren	10/17/1948 at Redskins	3
	Steve Van Buren	12/14/1947 vs. Packers	3

12/9/1945 vs. Boston Yanks

Steve Van Buren

M	OST ATTEMPTS, Season PLAYER (YEAR) ATT
1.	Ricky Watters (1996)
2.	Wilbert Montgomery (1979)
3.	Ricky Watters (1995)
4.	Duce Staley (1999)
5.	LeSean McCoy (2013)
М	OST TOUCHDOWNS, Season
	PLAYER (YEAR) TDs
1.	LeSean McCoy (2011)
2.	Steve Van Buren (1945)
3t.	
οι.	Steve Van Buren (1947)
5.	(three times) last by Ricky Watters (1995) 11
J.	(till ee tilles) tast by flicky watters (1775)
C	INSECUTIVE GAMES WITH RUSHING TD
	PLAYER (YEAR) TDs
1.	Steve Van Buren (1947)
2.	Ricky Watters (1995)
3t.	
٥١.	LeSean McCoy (2011)
_	
5.	(many times) last by Michael Vick (2010) 4
м	OST 100-YARD GAMES, Season
	PLAYER (YEAR) GAMES
1.	Wilbert Montgomery (1981)
2t.	LeSean McCoy (2013)
/.	Wilbert Montgomery (1979)
4t.	
	Brian Westbrook (2007)
	Brian Westbrook (2006)
	Ricky Watters (1996)
	Wilbert Montgomery (1978) 6
	(regular season
C	DNSECUTIVE 100-YARD RUSHING GAMES
	PLAYER (YEAR) GAMES
1.	Steve Van Buren (1948)
2t.	
	Wilbert Montgomery (1981)
	Wilbert Montgomery (1979)
	Wilbert Montgomery (1978)
	withert montgomery [17/8]

ALL-TIME RECEIVING



ALL-TIME LEADING RECEIVERS

ALL THILL LEADING REGENTERS									
		<u>PLAYER</u>	<u>YEARS</u>	<u>GM</u>	REC '	<u>YARDS</u>	<u>AVG</u>	<u>LG</u>	<u>TDs</u>
	1.	Harold Carmichael	1971-1983 (13)	180	589	8,978	15.2	85t	79
	2.	Zach Ertz (TE)	2013-2019 (7)	97	470	5,193	11.0	60	30
	3.	Pete Retzlaff (TE)	1956-1966 (11)	132	452	7,412	16.4	84	47
	4.	Brian Westbrook (RB)	2002-2009 (8)	107	426	3,790	8.9	62	29
	5.	Brent Celek (TE)	2007-2017 (11)	175	398	4,998	12.6	73	31
	6.	Pete Pihos (E)	1947-1955 (9)	107	373	5,619	15.1	66t	61
	7.	Keith Byars (RB)	1986-1992 (7)	105	371	3,532	9.5	60	13
	8.	DeSean Jackson	2008-2013, 19 (7)	89	364	6,271	17.2	91t	34
	9.	Mike Quick	1982-1990 (9)	101	363	6,464	17.8	99t	61
	10.	Jeremy Maclin	2009-2014 (6)	75	343	4,771	13.9	83t	36
	11.	Bobby Walston (WR/K)	1951-1962 (12)	148	311	5,363	17.2	75t	46
	12.	Fred Barnett	1990-1995 (6)	81	308	4,634	15.0	95t	28
	13.	LeSean McCoy (RB)	2009-2014 (6)	90	300	2,282	7.6	70	10
	14.	Jason Avant	2006-2013 (8)	116	297	3,646	12.3	58	12
	15.	Calvin Williams	1990-1996 (7)	93	295	3,840	13.0	80t	34
	16.	Tommy McDonald (FL)	1957-1963 (7)	88	287	5,499	19.2	91t	66
	17.	Duce Staley (RB)	1997-2003 (7)	98	275	2,498	9.1	52t	10
	18.	Wilbert Montgomery (RB)	1977-1984 (8)	100	266	2,447	9.2	53t	12
	19.	Ben Hawkins (FL)	1966-1973 (8)	102	261	4,764	18.3	92t	32
	20.	Jordan Matthews (WR)	2014-16, 2018 (4)	60	245	2,973	12.1	78t	21

M 0	ST RECEIVING YARDS, Caree
	PLAYER YARDS
1.	Harold Carmichael 8,978
2.	Pete Retzlaff (E)7,412
3.	Mike Quick6,464
4.	DeSean Jackson 6,271
5.	Pete Pihos (E) 5,619
6.	Tommy McDonald (FL) 5,499
7.	Bobby Walston (WR/K) 5,363
8.	Zach Ertz 5,193
9.	Brent Celek 4,998
10.	Jeremy Maclin 4,771
11.	Ben Hawkins (FL) 4,764
12.	Fred Barnett 4,634
13.	Calvin Williams 3,840
14.	Brian Westbrook 3,790
15.	Jason Avant 3,646
16.	Keith Byars3,532
17.	Harold Jackson 3,493
18.	Charlie Smith3,349
19.	Timmy Brown 3,346
20.	Irving Fryar
MO	ST TOUCHDOWNS, Career

MOST RECEIVING YARDS, Season PLAYER (YEAR) **YARDS**

1.	Mike Quick (1983) 1,409
2.	DeSean Jackson (2013) 1,332
3.	Jeremy Maclin (2014) 1,318
4.	Irving Fryar (1997)
5.	Ben Hawkins (1967)
6.	Mike Quick (1985)
7.	Terrell Owens (2004) 1,200
8.	Irving Fryar (1996)
9.	Pete Retzlaff (1965)
	Zach Ertz (2018)
11.	DeSean Jackson (2009) 1,156
	Tommy McDonald (1962) 1,146
13.	Tommy McDonald (1961) 1,144
	Fred Barnett (1994) 1,127
15t	. Harold Carmichael (1973) 1,116
	Harold Jackson (1969) 1,116
	Kevin Curtis (2007) 1,110
	Fred Barnett (1992)
	Harold Carmichael (1978) 1,072
	DeSean Jackson (2010) 1,056
	Mike Quick (1984) 1,052
	Pete Pihos (1953) 1,049
	Harold Jackson (1972) 1,048
24.	Harold Carmichael (1981) 1,028

1.16	731 100011D011113, 0a1 C	- 1
	PLAYER	<u>TDs</u>
1.	Harold Carmichael	79
2.	Tommy McDonald (FL)	66
3t.	Mike Quick	61
	Pete Pihos (E)	61
5.	. 0.00.2 (2)	
6.	Bobby Walston (WR/K)	46
7.	Jeremy Maclin	36
8t.	DeSean Jackson	34
	Calvin Williams	34
10.	Ben Hawkins (FL)	32

MOST RECEPTIONS, SEASON

<u> </u>	PLAYER	YEAR	REC	<u>YDS</u>	<u>AVG</u>	<u>LG</u>	<u>TDs</u>
1.	Zach Ertz (TE)	2018	116	1,163	10.0	34	8
2.	Brian Westbrook (RB)	2007	90	771	8.6	57t	5
3.	Irving Fryar	1996	88	1,195	13.6	42	11
4.	Irving Fryar	1997	86	1,316	15.3	72t	6
5t.	Jordan Matthews	2015	85	997	11.7	78t	8
	Jeremy Maclin	2014	85	1,318	15.5	72	10
7.	DeSean Jackson	2013	82	1,332	16.2	61t	9
8t.	Keith Byars (RB)	1990	81	819	10.1	54	3
	Keith Jackson (TE)	1988	81	869	10.7	41	6
10t.	Zach Ertz (TE)	2016	78	816	10.5	30	4
	LeSean McCoy (RB)	2010	78	592	7.6	40	2
	Fred Barnett	1994	78	1,127	14.4	54	5

(Led NFL)

Led Conference

ALL-TIME RECEIVING



TOP SINGLE-GAME RECEIVING PERFORMANCES

МО	ST YARDS, Game		
	PLAYER	GAME	YARDS
1.	Tommy McDonald (FL)	12/10/1961 vs. Giants	237
2.	Kevin Curtis (WR)	9/23/2007 vs. Lions	221
3.	DeSean Jackson (WR)	12/12/2010 at Cowboys	210
4.	Pete Retzlaff (E)	11/14/1965 vs. Redskins	204
5.	Bud Grant (E)	12/7/1952 vs. Dallas Texans	
6.	Timmy Brown (B)	12/16/1962 at StL Cardinals	
7.	Ben Hawkins (FL)	10/22/1967 at StL Cardinals	
8.	DeSean Jackson (WR)	12/15/2013 at Vikings	195
9.	Harold Jackson (WR)	10/11/1970 at Giants	194
10t	. DeSean Jackson (WR)	9/15/2013 vs. Chargers	193
	Fred Barnett (WR)	9/13/1992 at Pho. Cardinals	193
МО	CT DECEDIONE Como		
МО	ST RECEPTIONS, Game PLAYER	GAME	REC
1.	Zach Ertz (TE)	12/20/2014 at Redskins	15
	Zach Ertz (TE)	11/11/2018 vs. Cowboys	14
24.	Brian Westbrook (RB)	11/4/2007 vs. Cowboys	14
	Don Looney (E)	12/1/1940 at Redskins	14
5t	Zach Ertz (TE)	1/1/17 vs. Cowboys	13
• • •	Zach Ertz (TE)	12/26/2015 vs. Redskins	13
	Jeremy Maclin (WR)	9/18/2011 at Falcons	13
8t.		12/23/2018 vs. Texans	12
•	Jeremy Maclin (WR)	10/26/2014 at Cardinals	12
	LeSean McCoy (RB)	10/3/2010 vs. Redskins	12
	Brian Westbrook (RB)	11/19/2006 vs. Titans	12
	Keith Byars (RB)	9/30/1990 vs. Colts	12
	Keith Jackson (TE)	11/19/1989 vs. Vikings	12
	Keith Jackson (TE)	9/17/1989 at Redkins	12
	John Spagnola (TE)	10/6/1985 at Saints	12
	Harold Carmichael (WR)	10/14/1973 at StL Cardinals	12
MO	ST TOUCHDOWNS, Game		
	<u>PLAYER</u>	GAME	<u>TDS</u>
1t.	Irving Fryar	10/20/1996 vs. Dolphins	4
	Ben Hawkins (FL)	9/28/1969 vs. Steelers	4
3.	(23 times) last by Riley Coo	per on 11/3/2013 at Raiders	3

M	OST TOUCHDOWNS, Season
	PLAYER (YEAR) TDs
1.	Terrell Owens (2004)
2t.	Mike Quick (1983)
	Tommy McDonald (1961)
	Tommy McDonald (1960)
5.	(seven times) last by Irving Fryar (1996)11
CC	NSECUTIVE GAMES WITH REC. TD
	PLAYER (YEAR) GAMES
1t	
1 (.	Pete Pihos (1947-48)
3.	(five times) last by DeSean Jackson (2009) 5
MO	OST 100-YD RECEIVING GAMES, Season
M	OST 100-YD RECEIVING GAMES, Season PLAYER (YEAR) GAMES
M (
	PLAYER (YEAR)GAMESTerrell Owens (2004)
1.	PLAYER (YEAR)GAMESTerrell Owens (2004)
1.	PLAYER (YEAR) GAMES Terrell Owens (2004) .7 Irving Fryar (1997) .6
1. 2t.	PLAYER (YEAR) GAMES Terrell Owens (2004) .7 Irving Fryar (1997) .6 Mike Quick (1983) .6 (10 times) last by Zach Ertz (2018) .5
1. 2t.	PLAYER (YEAR) GAMES Terrell Owens (2004) .7 Irving Fryar (1997) .6 Mike Quick (1983) .6
1. 2t. 4.	PLAYER (YEAR) GAMES Terrell Owens (2004) .7 Irving Fryar (1997) .6 Mike Quick (1983) .6 (10 times) last by Zach Ertz (2018) .5 NSECUTIVE 100-YD RECEIVING GAMES
1. 2t. 4.	PLAYER (YEAR) GAMES Terrell Owens (2004) .7 Irving Fryar (1997) .6 Mike Quick (1983) .6 (10 times) last by Zach Ertz (2018) .5 NSECUTIVE 100-YD RECEIVING GAMES PLAYER (YEAR) GAMES
1. 2t. 4.	PLAYER (YEAR) GAMES Terrell Owens (2004) .7 Irving Fryar (1997) .6 Mike Quick (1983) .6 (10 times) last by Zach Ertz (2018) .5 NSECUTIVE 100-YD RECEIVING GAMES PLAYER (YEAR) GAMES Terrell Owens (2004) .5
1. 2t. 4. CO	PLAYER (YEAR) GAMES Terrell Owens (2004) .7 Irving Fryar (1997) .6 Mike Quick (1983) .6 (10 times) last by Zach Ertz (2018) .5 NSECUTIVE 100-YD RECEIVING GAMES PLAYER (YEAR) GAMES Terrell Owens (2004) .5 Harold Jackson (last 2 in 1971, first 3 in 1972) .5

ALL-TIME SCRIMMAGE YARDS



ALL-TIME LEADERS IN TOTAL YARDS FROM SCRIMMAGE								
	<u>PLAYER</u>	<u>YEARS</u>	<u>GM</u>	TOUCHES	<u>YARDS</u>	<u>AVG</u>	YDS/G	<u>TDs</u>
1.	Brian Westbrook (RB)	2002-2009 (8)	107	1,734	9,785	5.6	91.4	66
2.	LeSean McCoy (RB)	2009-2014 (6)	90	1,761	9,074	5.2	100.8	54
3.	Harold Carmichael (WR)	1971-1983 (13)	180	598	9,042	15.1	50.2	79
4.	Wilbert Montgomery (RB)	1977-1984 (8)	100	1,731	8,985	5.2	89.9	57
5.	Pete Retzlaff (E)	1956-1966 (11)	132	458	7,408	16.2	56.1	47
6.	Duce Staley (RB)	1997-2003 (7)	98	1,475	7,305	5.0	74.5	32
7.	Timmy Brown (RB)	1960-1967 (8)	96	1,081	7,049	6.5	73.4	55
8.	DeSean Jackson (WR) 2	008-2013, 19 (7)	89	421	6,644	15.8	74.7	37
9.	Mike Quick (WR)	1982-1990 (9)	101	364	6,459	17.7	64.0	61
10.	Steve Van Buren (B)	1944-1951 (8)	83	1,365	6,383	4.7	76.9	72
11.	Keith Byars (RB)	1986-1992 (7)	105	1,121	6,204	5.5	59.1	30
12.	Pete Pihos (E)	1947-1955 (9)	107	382	5,615	14.7	52.5	61
13.	Tommy McDonald (FL)	1957-1963 (7)	88	304	5,521	18.2	62.7	66
14.	Bobby Walston (WR/K)	1951-1962 (12)	148	315	5,375	17.1	36.3	46
15.	Zach Ertz (TE)	2013-2019 (7)	97	466	5,193	11.0	53.5	30
16.	Ricky Watters (RB)	1995-1997 (3)	48	1,136	5,112	4.5	106.5	32
17.	Brent Celek (TE)	2007-2017 (11)	175	398	4,998	12.6	28.6	31
18.	Jeremy Maclin (WR)	2009-2014 (6)	75	349	4,801	13.8	64.0	36
19.	Ben Hawkins (FL)	1966-1973 (8)	102	271	4,772	17.6	46.8	32
20.	Tom Woodeshick (B)	1963-1971 (9)	111	956	4,736	5.0	42.7	27

MC	OST TOUCHES, Career
	PLAYER TOUCHES
1.	LeSean McCoy1,761
2.	Brian Westbrook
3.	Wilbert Montgomery 1,731
4.	Dues Chaley 1/75
5.	Duce Staley
	Steve Van Buren
6.	Ricky Watters1,136
7.	Keith Byars
8.	Timmy Brown
9.	Tom Sullivan
10.	Clarence Peaks 961
BE	ST YARDS/TOUCH, Career
	PLAYER AVG
1.	Timmy Brown 6.52
2.	Brian Westbrook 5.64
3.	Keith Byars 5.53
4.	Wilbert Montgomery 5.19
5.	LeSean McCoy5.15
6t.	Tom Woodeshick4.95
	Duce Staley 4.95
8.	Clarence Peaks 4.77
9.	Steve Van Buren 4.68
10.	Billy Barnes 4.53
	(min. 750 touches)
МС	OST TOUCHES, Season
	PLAYER (YEAR) TOUCHES
1.	Ricky Watters (1996) 404
2.	Ricky Watters (1995) 399
3.	Wilbert Montgomery (1979) 379
4.	Brian Westbrook (2007) 368
5t.	LeSean McCoy (2013) 366
	Duce Staley (1999) 366
	, , ,
BE	ST YARDS/TOUCH, Season
	PLAYER (YEAR) AVG
1.	Timmy Brown (1965)7.42
2.	Timmy Brown (1962)7.38
3.	Herschel Walker (1994) 6.31
4.	Steve Van Buren (1945) 6.24
5.	Brian Westbrook (2003) 6.14
6.	Keith Byars (1991)6.07
0.	(min. 150 touches)
	(IIIII. 150 touches)

MOST TOTAL YARDS FROM SCRIMMAGE, SEASON

	<u>PLAYER</u>	YEAR	TOUCHES	YARDS	<u>AVG</u>	YDS/GM T	<u>Ds</u>
1.	LeSean McCoy	2013	366	2,146	5.9	134.1	11
2.	Brian Westbrook	2007	368	2,104	5.7	140.3	12
3.	Wilbert Montgomery	1979	379	2,006	5.3	125.4	14
4.	Wilbert Montgomery	1981	335	1,923	5.7	128.2	10
5.	Brian Westbrook	2006	317	1,916	6.0	127.7	11
6.	Ricky Watters	1996	404	1,855	4.6	115.9	13
7.	Ricky Watters	1995	399	1,707	4.3	106.7	12
8.	LeSean McCoy	2010	285	1,672	5.9	111.5	9
9.	LeSean McCoy	2011	321	1,624	5.1	108.3	20
10.	Duce Staley	2002	320	1,570	4.9	98.1	8

TOP SINGLE-GAME SCRIMMAGE YARD TOTALS

MC	ST YARDS, Game			МО	ST TOUCHES, Game		
	PLAYER	<u>GAME</u>	YARDS		<u>PLAYER</u>	<u>GAME</u>	TOUCHES
1.	Duce Staley	9/3/2000 at Cowboys	262	1t.	Brian Westbrook	12/7/2008 at Giants	39
2.	Timmy Brown	12/16/1962 at Cardinals	249		Ricky Watters	12/10/1995 vs. Cowboys	39
3t.	Wilbert Montgomery	11/4/1979 vs. Browns	237		Heath Sherman	11/12/1990 vs. Redskins	39
	Tommy McDonald	12/10/1961 vs. Giants	237	4.	Heath Sherman	10/6/1991 at Buccaneer	s 37
5.	Duce Staley	11/11/2001 vs. Vikings	231	5.	Ricky Watters	10/8/1995 vs. Redskins	(ot) 36

ALL-TIME INTERCEPTIONS



ALL TIME INTE	DCEDTION I E	ADED	C					IOST INT DETURNING
ALL-TIME INTEI PLAYER	YEARS		YARDS	AV	G LG	TDs	M	IOST INT RETURN YDS, Career
1t. Brian Dawkins	1996-2008 (13)	34	515	15.		2	1.	PLAYER YARDS Bill Bradley
Eric Allen	1988-94 (7)	34	482	14.		5	2.	
Bill Bradley	1969-76 (8)	34	536	15.		1	3.	
4. Herman Edwards	1977-85 (9)	33	98	3.		1	4.	1.1
		30	241	s. 8.		1	5.	Ernie Steele404
5. Wes Hopkins6. Don Burroughs	1983-93 (10) 1960-64 (5)	29	351	0. 12.		0	М	IOST INTs RETURNED FOR TD, Career
ŭ		28	341	12.		1		PLAYER TDs
7. Troy Vincent	1996-2003 (8)	24	402	16.		3	1.	_
8t. Joe Scarpati	1964-69 (6)					•	2.	
Ernie Steele	1942-48 (6)	24	404	16.		0	3t.	Sheldon Brown
10t.Asante Samuel	2008-11 (4)	23	304	13.		2		Lito Sheppard
Roynell Young	1980-88 (9)	23	106	4.	.6 33	0		Joe Scarpati
MOST INTERCEI	PTIONS, SEAS	ON					M	IOST INT RETURN YDS, Season PLAYER (INTs, YEAR) YARDS
PLAYER	YEAR		YARDS	AV	G LG	TDs	1.	
1. Bill Bradley	1971	11	248	22.		0	2.	
2t. Asante Samuel	2009	9	117	13.		0	3.	
Bill Bradley	1972	9	73	8.	.1 21	0	4.	
Don Burroughs	1960	9	124	13.		0	5.	Ed "Bibbles" Bawel (9, 1955)
Ed "Bibbles" Baw		9	168	18.		2	М	IOCT INTO DETUDNED EOD TO Concer
6t. Eric Allen	1989	8	38	4.		0	IAI	IOST INTS RETURNED FOR TD, Season PLAYER (YEAR) TDs
Terry Hoage	1988	8	116	14.		0	1	Eric Allen (1993)
Joe Scarpati	1966	8	182	22.		0		Malcolm Jenkins (2016)
Bob Hudson	1954	8	89	11.		0		Lito Sheppard (2004)
Tom Brookshier	1953	8	41	5.		0		Seth Joyner (1992)
Ed "Bibbles" Baw		8	121	15.		0		Ed Bawel (1955)
24 3.2200 24								* NFL record
TOP SINGLE-GA	ME INT PERF	ORM	ANCES				M	IOST INTS BY A NON-DB, Season
MOST INTERCEPTION	IS. Game						1.	PLAYER (YEAR) INTS William Thomas, LB (1995)
<u>PLAYER</u>	GAME		<u>IN</u>				2t.	. Chuck Weber, LB (1960)6
1. Russ Craft	9/24/1950 at Chi.		als	*4				Chuck Bednarik, LB (1953) 6
2t. Kurt Coleman Joe Scarpati	10/16/2011 at Re 10/23/1966 at Gia			3			4.	Jordan Hicks, LB (2016)
Jim Nettles	12/12/1965 at Ste			0 =		CCT I	NIT	TEROFERION RETURNS
Nate Ramsey	11/28/1965 at Stl		nals	3				TERCEPTION RETURNS
Don Burroughs	12/3/1961 at Stee			3		<u>'ER (G</u>		E) YARDS ntercepted pass 4 yds. deep in the end zone and
Chuck Weber	9/30/1960 at Cow			٥				yds. before lateralling to Troy Vincent, who ran
Joe Sutton Gil Steinke	9/24/1950 at Chi. 11/10/1946 at Gia		als	3				996 at Cowboys - QB Troy Aikman)
Roy Zimmerman	12/9/1945 vs. Bo		nks					(10/8/2006 vs. Cowboys - QB Drew Bledsoe) 102t
Roy Zimmerman	12/10/1944 vs. CI			- 1	3. Lito	Sheppa	ard	(11/15/2004 at Cowboys - QB V. Testaverde) 101t
* NFL record								ins (12/6/2015 at Patriots - QB Tom Brady) 99t
MOST INTERSERTION	L DETURNI VARRE	•						10/5/1957 vs. Giants - QB Charlie Conerly,
MOST INTERCEPTION PLAYER	I RETURN YARDS, GAME	Game	VI	DS .				oal post)99t
1. Frank LeMaster	12/21/1975 at Re	dskins		14				3/1993 at Jets - QB Boomer Esiason)
2. Lito Sheppard	10/8/2006 vs. Cov			00				0/9/1943 vs. Giants - QB Tuffy Leemans)
3. Lito Sheppard	11/15/2004 at Co	wboys		01	o. Jack	THINK	ב נונ	of // 1740 vs. Olalits - QD Tully Leelilalis,
4t. Malcolm Jenkins	12/6/2015 at Pat			99				
Jerry Norton	10/5/1957 vs. Gia	ints		99				
MOST INTERCEPTION	IS RETURNED FOR	R TD, G	ame					
<u>PLAYER</u>	<u>GAME</u>			<u>DS</u>				
 Eric Allen 	12/26/1993 vs. Sa	aints		2				

ALL-TIME SACKS



ALL-TIME LEADERS IN SACKS

	PLAYER	YEARS	SACKS
1.	Reggie White (DE)	1985-92	124.0
2.	Trent Cole (DE/LB)	2005-14	
3.	Clyde Simmons (DE)	1986-93	
4.	Hugh Douglas (DE)	1998-2002, 2	2004 54.5
5.	Greg Brown (DE)	1982-86	50.5
6.	Brandon Graham (DE/LB)	2010-19	46.5
7.	Fletcher Cox (DT)	2012-19	44.5
8.	Andy Harmon (DT)		
9.	Seth Joyner (LB)	1986-93	
10.	Wiliam Fuller (DE)	1994-96	
11.	Dennis Harrison (DE)	1978-84	34.0
12.	William Thomas (LB)	1991-99	
13.	Ken Clarke (DT)	1982-87	
14.	Corey Simon (DT)	2000-04	
15t.	Connor Barwin (DE/LB)	2013-16	
	Juqua Parker (DE)	2005-11	
	Mike Mamula (DE)	1995-2000	
18.	Jerome Brown (DT)	1987-91	29.5
19.	Darwin Walker (DT)	2000-06	27.5
20.	Jason Babin (DE)	2009, 2011-1	2 26.0

Note: only includes figures since 1982 when sacks first became an official NFL statistic

MOST SACKS, SEASON

	PLAYER	YEAR	SACKS
1.	Reggie White (DE)	.1987	21.0
2.	Clyde Simmons (DE)	.1992	19.0
3t.	Jason Babin (DE)	.2011	18.0
	Reggie White (DE)	.1988	18.0
	Reggie White (DE)	.1986	18.0
6.	Greg Brown (DE)	.1984	16.0
7.	Clyde Simmons (DE)	.1989	15.5
8t.	Hugh Douglas (DE)	.2000	15.0
	Reggie White (DE)	.1991	15.0
10.	Connor Barwin (LB)	.2014	14.5

MOST SACKS, GAME

	PLAYER	<u>GAME</u>	SACKS
1t.	Hugh Douglas (DE)	.10/18/1998 at Chargers	5 4.5
	Clyde Simmons (DE)	.9/15/1991 at Cowboys .	4.5
3t.	Reggie White (DE)	.9/25/1988 at Vikings	4.0
	Reggie White (DE)	.11/30/1986 at LA Raide	rs4.0
	Reggie White (DE)	.11/2/1986 at StL Cardin	ials .4.0
	Garry Cobb (LB)	. 10/5/1986 at Falcons	4.0
	Greg Brown (DE)	.12/16/1984 at Falcons .	4.0

MOST CONSECUTIVE GAMES WITH A SACK

	PLATER	<u>YEAR</u>	GAMES
1t.	Reggie White (last 4	games in 1986 an	d first 4 in '87) 8
	Reggie White (last 7	games in 1987 an	d first in '88)8
3t.	William Fuller	1994	7
	Dennis Harrison	1982	7
5.	Clyde Simmons	1992	6

LONGEST FUMBLE RETURN FOR A TD

<u>PLAYER</u> <u>GAME</u>	<u>YARDS</u>
1. Mike Patterson 9/24/2006 at 49ers	98t
2t. Joselio Hanson 12/28/2008 vs. Cowboys	96t
Joe Lavender 9/23/1974 vs. Cowboys	96t
4. Joe Carter 9/25/1938 vs. NY Giants	92t
5. Bob Pylman 9/25/1938 vs. NY Giants	88t
6. Will Wynn 12/1/1974 vs. Packers	87t
7. Walter Thurmond 1/3/2016 at Giants	83t
8. Sheldon Brown 10/9/2005 at Cowboys	80t
9. Chris Clemons 12/28/2008 vs. Cowboys	73t
10. Reggie White 9/13/1987 at Redskins	70t

MOST FUMBLE RETURNS FOR TD, CAREER

<u>PLAYER</u>	YEARS	<u>TDs</u>
 Seth Joyner 	1986-93	3
2t. Fletcher Cox	2012-19	2
Juqua Parker	2005-11	2
Sheldon Brown	2002-09	2
Kevin Curtis	2007-09	2
William Thomas	1991-97	2
Reggie White	1985-92	2
Clyde Simmons	1986-90	2
Greg Brown	1981-84	2
Will Wynn	1973-76	2

MOST BLOCKED PUNTS RETURNED FOR TD

	<u>PLAYER</u>	<u>TDs</u>	
1t.	(11 times) last Najee Goode (12/6/15 at Patriots) (24 yard	s) 1	

MOST BLOCKED FGs RETURNED FOR TD

	<u>PLAYER</u>	<u>TD:</u>	<u>5</u>
t.	(2 times) last Matt Ware	(10/23/05 vs. Chargers) (65 vards)	1

LONGEST RETURN AFTER MISSED FIELD GOAL

	<u>PLAYER</u>	<u>GAME</u>	YARDS
1.	Al Nelson	9/26/1971 vs. Cowboys	101t
2.	Al Nelson	12/11/1966 vs. Browns	100t
3.	Timmy Brown	9/16/1962 vs. StL Cardinals	99

ALL-TIME PUNTING



ALL-TIME LEADING PUNTERS, GROSS AVERAGE (min. 100 punts) MOST PUNTS, Career

	<u>Player</u>	<u>Years</u>	<u>Punts</u>	<u>Yards</u>	<u>Gross</u>	<u>Net</u>	<u>In20</u>	<u>Lg</u>	<u>Blk</u>
1.	Donnie Jones	2013-2017 (5)	374	16,971	45.37	40.5	138	72	4
2.	Joe Muha	1946-1950(5)	179	7,688	42.95	NA	NA	82	2
3.	Sav Rocca	2007-2010 (4)	299	12,817	42.87	37.6	102	65	1
4.	Sean Landeta	1999-2002, 2005 (5)	376	16,092	42.80	35.9	96	64	1
5.	King Hill	1961-1968(8)	254	10,765	42.38	NA	NA	80	0

BEST GROSS PUNTING AVERAGE, SEASON (min. 40 punts)

	<u>Name</u>	<u>Year</u>	<u>Punts</u>	<u>Yards</u>	<u>Gross</u>	Net	<u>In20</u>	<u>Lg</u>	<u>Blk</u>
1.	Cameron Johnston	2018	61	2,937	48.15	42.7	24	68	0
2.	Joe Muha	1948	57	2,694	47.26)	NA	NA	82	0
3.	Donnie Jones	2015	86	4,038	46.95	41.6	29	64	2
4.	Mat McBriar	2012	55	2,560	46.55	36.5	13	66	1
5.	Donnie Jones	2016	63	2,888	45.84	40.7	21	72	0
6.	Donnie Jones	2017	67	3,033	45.27	40.6	21	61	1

ALL-TIME LEADING PUNTERS, NET AVERAGE (min. 100 punts)

	<u>Player</u>	<u>Years</u>	<u>Punts</u>	<u>Yards</u>	<u>Gross</u>	<u>Net</u>	<u>In20</u>	<u>Lg</u>	Blk
1.	Donnie Jones	2013-2017 (5)	374	16,971	45.37	40.5	138	72	4
2.	Sav Rocca	2007-2010 (4)	299	12,817	42.87	37.6	102	65	1
3.	Dirk Johnson	2003-2006(4)	268	11,180	41.72	36.0	79	62	0
4.	Sean Landeta	1999-2002, 2005 (5)	376	16,092	42.80	35.9	96	64	1
5.	Jeff Feagles	1990-1993(3)	324	13,448	41.51	35.4	106	77	3

BEST NET PUNTING AVERAGE, SEASON (min. 40 punts)

	<u>Name</u>	<u>Year</u>	<u>Punts</u>	<u>Yards</u>	<u>Gross</u>	<u>Net</u>	<u>In20</u>	Lg	<u>Blk</u>
1.	Cameron Johnston	2018	61	2,937	48.2	42.7	24	68	0
2.	Donnie Jones	2015	86	4,038	47.0	41.6	29	64	2
3.	Donnie Jones	2016	63	2,888	45.8	40.7	21	72	0
4.	Donnie Jones	2017	67	3,033		40.6	_		
5.	Donnie Jones	2013	82	3,681	44.9	40.5	(33)	70	1
6.	Sav Rocca	2010	73	3,195	43.8	39.0	28	63	0

Note: net average became an official stat in 1976



Led Conference

MOST PUNTS, Career
PLAYERPUNTS1. Adrian Burk.3932. Sean Landeta.3763. Tom Hutton.3494. John Teltschik.3455. Max Runager.332

MOST PUNTS INSIDE 20, Career

	ILATER					
1.	Donnie Jones					
2.	Jeff Feagles					
3.	Sav Rocca					
4.	Sean Landeta96					
5.	Dirk Johnson					
In	Inside-the-20 became official stat in 1976					

MOST PUNTS, Season

	PLATER (TEAR)	PUNIS
1.	John Teltschik (1986)	108
2.	Sean Landeta (1999)	107
3.	Tom Hutton (1998)	104
4.	John Teltschik (1988)	98
5.	Sean Landeta (2001)	97

MOST PUNTS INSIDE 20, Season

	PLAYER (YEAR) IN20
1.	Donnie Jones (2014)
2.	Donnie Jones (2013)
3.	Jeff Feagles (1993)
4t.	Donnie Jones (2015) 29
	Jeff Feagles (1991) 29
In	side-the-20 became official stat in 1976

TOP SINGLE-GAME PUNTING PERFORMANCES

LONGEST PUNT			BEST GROSS PUNTING AVERAGE, Game (min. 4 punts)				
<u>PLAYER</u>	<u>GAME</u>	YARDS	PLAYER GAME	AVG.			
1. Randall Cunningham	12/3/1989 at Giants	91	1. Mat McBriar 10/14/2012 vs. Lions	56.6			
2. Joe Muha	10/10/1948 vs. Giants	82	2. Cameron Johnston 9/16/18 at Buccaneers	56.0			
3t. Randall Cunningham	10/16/1994 at Cowboys	80	3. Chas Henry 9/9/2012 at Browns	55.0			
King Hill	11/11/1962 vs. Packers	80	4. Donnie Jones 10/19/2015 vs. Giants	54.3			
5. Jeff Feagles	9/15/1991 at Cowboys	77	5. Donnie Jones 9/15/2014 at Colts	53.8			
MOST PUNTS, Game		BEST NET PUNTING AVERAGE, Game (min. 4 punts, since 1976)					
<u>PLAYER</u>	<u>GAME</u>	<u>PUNTS</u>	<u>PLAYER</u> <u>GAME</u>	AVG.			
4 II T II I'I	10///1007 . NIV/ 0: .	4 -	4 5				

	ILAILIN	OAM	101113		FLAILN	DAME	AVU.
1.	John Teltschik	12/6/1987 at NY Giants	15	1.	Donnie Jones	11/17/2013 vs. Redskins	50.7
2t	. Adrian Burk	12/12/1954 vs. Giants	12	2.	Cameron Johnston	9/15/2019 at Falcons	49.3
	Adrian Burk	11/2/1952 at Packers	12	3.	Donnie Jones	10/19/2015 vs. Giants	49.0
	Len Barnum	10/4/1942 vs. Redskins	12	4.	Sean Landeta	9/23/2001 at Seahawks	49.0
	Emmett Mortell	10/10/1937 at Redskins	12	5.	Jeff Feagles	10/5/1992 vs. Cowboys	48.8

ALL-TIME PUNT RETURNS



ALL-TIME LEADING PUNT RETURNERS (min. 20 returns)

	<u>Player</u>	<u>Years</u>	<u>PR</u>	FC	<u>Yds</u>	<u>Avg</u>	<u>Lg</u>	<u>TDs</u>
1.	Ernie Steele	1942-48 (6)	44	NA	737	16.75	80t	1
2.	Steve Van Buren	1944-51 (8)	34	NA	473	13.91	55t	2
3.	Pat McHugh	1947-51 (5)	31	NA	402	12.97	69t	1
4.	Brian Westbrook	2002-09 (8)	39	21	498	12.77	84t	2
5.	Darren Sproles	2014-19 (6)	114	64	1,353	11.87	89t	4
6.	Brian Mitchell	2000-02 (3)	117	66	1,369	11.70	76t	2
7.	Frank Reagan	1949-51 (3)	27	NA	304	11.26	42	1
8.	Bosh Pritchard	1942, 1947-51 (6)	91	NA	975	10.71	55t	1
9.	Vai Sikahema	1992-93 (2)	73	30	778	10.66	87t	1
10.	Larry Marshall	1974-77 (4)	104	16	1,086	10.44	48	0

BEST PUNT RETURN AVERAGE, SEASON (min. 15 returns)

	<u>Player</u>	<u>Year</u>	PR	<u>FC</u>	<u>Yds</u>	<u>Avg</u>	Lg	<u>TDs</u>
1.	Steve Van Buren	1944	15	NA	230	(15.33)	55	1
2.	Brian Westbook	2003	20	16	306	15.30	84t	2
3.	DeSean Jackson	2009	29	15	441	15.21	85t	2
4.	Alvin Haymond	1968	15	6	201	13.40	54t	1
5.	Darren Sproles	2016	17	13	224	13.18	66	0
6.	Darren Sproles	2014	39	16	506	12.97	82t	2
7.	Reno Mahe	2005	21	9	269	(12.81)	44	0
8.	Frank Reagan	1949	21	NA	266	12.67	42	1
9.	Kelvin Martin	1995	17	10	214	12.59	38	0
10.	Vai Sikahema	1992	40	10	503	12.58	87t	1
11.	Brian Mitchell	2002	46	11	567	12.32	76t	1



Led Conference

TOP SINGLE-GAME PUNT RETURN PERFORMANCES

MOST PUNT RETURN YARDS, Game

	<u>PLAYER</u>	<u>GAME</u>	<u>YARDS</u>
1.	Alvin Haymond	10/6/1968 at Redskins	140
2.	Darren Sproles	12/6/2015 at Patriots	115
3.	Vai Sikahema	11/22/1992 at NY Giants	111
4.	Kenjon Barner	10/8/2017 vs. Cardinals	110
5.	Reno Mahe	12/5/2005 vs. Seahawks	108

MOST PLINT RETURNS Game

MUST PUNT RETURNS, Gaille			
	<u>PLAYER</u>	GAME	PR
1.	Larry Marshall	9/18/1977 vs. Buccaneers	9
2t.	DeSean Jackson	9/7/2008 vs. Rams	8
	Evan Cooper	10/26/1986 vs. Chargers	8
	Vai Sikahema	12/13/1992 at Seahawks	8
5	(7 times) last by Re	eno Mahe 12/5/2005 vs. Seahawks	7

BEST PUNT RETURN AVERAGE, Game (min. 3 nunt returns)

DL	DEST I ON I KETOKN AVEKAOL, Came (IIIII. 5 pant retarns)				
	<u>PLAYER</u>	GAME	AVG.		
1.	Kenjon Barner	10/8/2017 vs. Cardinals	36.7		
2.	Brian Mitchell	11/25/2002 at 49ers	33.0		
3.	Darren Sproles	9/27/2015 at NY Jets	29.7		
4.	Darren Sproles	9/18/2014 at 49ers	28.7		
5t.	Darren Sproles	11/10/2014 vs. Panthers	28.3		
	Clyde Scott	10/30/1949 at Steelers	28.3		

M	OST PUNT RETURNS, Care	er
	•	RETURNS
1.	Wally Henry	
2.	DeSean Jackson	
3t.	Brian Mitchell	117
	John Sciarra	
5.	Darren Sproles	114
M	OST PUNT RETURN YARDS	S, Careei
	PLAYER	<u>YARDS</u>
1.	Brian Mitchell	1,369
2.	Darren Sproles	1,353
3.	DeSean Jackson	•
4.	Wally Henry	
5.	Larry Marshall	1,086
M	OST PUNT RETURN TDs, C	areer
	PLAYER	TDS
1t.	Darren Sproles	
	DeSean Jackson	
3t.	Brian Westbrook	
	Brian Mitchell	
	Steve Van Buren	2
M	OST PUNT RETURNS. Seas	son
M	OST PUNT RETURNS, Seas	RETURNS
		RETURNS
M(1. 2.	PLAYER (YEAR) Wally Henry (1981)	RETURNS 5453
1.	PLAYER (YEAR) Wally Henry (1981) Rod Harris (1991) DeSean Jackson (2008)	RETURNS 545350
1. 2.	PLAYER (YEAR) Wally Henry (1981) Rod Harris (1991) DeSean Jackson (2008) Brian Mitchell (2002)	54 53 50
1. 2. 3.	PLAYER (YEAR) Wally Henry (1981) Rod Harris (1991) DeSean Jackson (2008)	54 53 50
1. 2. 3. 4t.	PLAYER (YEAR) Wally Henry (1981) Rod Harris (1991) DeSean Jackson (2008) Brian Mitchell (2002) Larry Marshall (1977)	54 53 50 46 46
1. 2. 3. 4t.	PLAYER (YEAR) Wally Henry (1981) Rod Harris (1991) DeSean Jackson (2008) Brian Mitchell (2002) Larry Marshall (1977) DST PUNT RETURN YARDS,	54 53 50 46 46 Season
1. 2. 3. 4t.	PLAYER (YEAR) Wally Henry (1981) Rod Harris (1991) DeSean Jackson (2008) Brian Mitchell (2002) Larry Marshall (1977) DST PUNT RETURN YARDS,	54 53 50 46 46 Season
1. 2. 3. 4t.	PLAYER (YEAR) Wally Henry (1981) Rod Harris (1991) DeSean Jackson (2008) Brian Mitchell (2002) Larry Marshall (1977) DST PUNT RETURN YARDS, PLAYER (YEAR) Brian Mitchell (2002)	54 53 50 46 46 Season YARDS 567
1. 2. 3. 4t. M(PLAYER (YEAR) Wally Henry (1981) Rod Harris (1991) DeSean Jackson (2008) Brian Mitchell (2002) Larry Marshall (1977) DST PUNT RETURN YARDS, PLAYER (YEAR) Brian Mitchell (2002) Darren Sproles (2014) Vai Sikahema (1992)	Season YARDS 567 506 567
1. 2. 3. 4t. M (PLAYER (YEAR) Wally Henry (1981) Rod Harris (1991) DeSean Jackson (2008) Brian Mitchell (2002) Larry Marshall (1977) DST PUNT RETURN YARDS, PLAYER (YEAR) Brian Mitchell (2002) Darren Sproles (2014) Vai Sikahema (1992) Larry Marshall (1977)	Season YARDS 567 567 567 506 503
1. 2. 3. 4t. M (1. 2. 3.	PLAYER (YEAR) Wally Henry (1981) Rod Harris (1991) DeSean Jackson (2008) Brian Mitchell (2002) Larry Marshall (1977) DST PUNT RETURN YARDS, PLAYER (YEAR) Brian Mitchell (2002) Darren Sproles (2014) Vai Sikahema (1992)	Season YARDS 567 567 567 506 503
11. 22. 33. 44t. 11. 22. 33. 44.	PLAYER (YEAR) Wally Henry (1981) Rod Harris (1991) DeSean Jackson (2008) Brian Mitchell (2002) Larry Marshall (1977) DST PUNT RETURN YARDS, PLAYER (YEAR) Brian Mitchell (2002) Darren Sproles (2014) Vai Sikahema (1992) Larry Marshall (1977) Brian Mitchell (2001)	Season YARDS567567508467
11. 22. 33. 44t. 11. 22. 33. 44.	PLAYER (YEAR) Wally Henry (1981) Rod Harris (1991) DeSean Jackson (2008) Brian Mitchell (2002) Larry Marshall (1977) DST PUNT RETURN YARDS, PLAYER (YEAR) Brian Mitchell (2002) Darren Sproles (2014) Vai Sikahema (1992) Larry Marshall (1977) Brian Mitchell (2001) DST PUNT RETURN TDS, S PLAYER (YEAR)	Season YARDS507567506507567506503467 eason TDS
11. 22. 33. 44t. M(11. 22. 33. 44. 55.	PLAYER (YEAR) Wally Henry (1981) Rod Harris (1991) DeSean Jackson (2008) Brian Mitchell (2002) Larry Marshall (1977) DST PUNT RETURN YARDS, PLAYER (YEAR) Brian Mitchell (2002) Darren Sproles (2014) Vai Sikahema (1992) Larry Marshall (1977) Brian Mitchell (2001) DST PUNT RETURN TDs, S PLAYER (YEAR) Darren Sproles (2015)	Season YARDS567503469467 eason TDS2
1. 2. 3. 4t. 1. 2. 3. 4. 5.	PLAYER (YEAR) Wally Henry (1981) Rod Harris (1991) DeSean Jackson (2008) Brian Mitchell (2002) Larry Marshall (1977) DST PUNT RETURN YARDS, PLAYER (YEAR) Brian Mitchell (2002) Darren Sproles (2014) Vai Sikahema (1992) Larry Marshall (1977) Brian Mitchell (2001) DST PUNT RETURN TDs, S PLAYER (YEAR)	Season YARDS567503469467 eason TDS2
1. 2. 3. 4t. 1. 2. 3. 4. 5.	PLAYER (YEAR) Wally Henry (1981) Rod Harris (1991) DeSean Jackson (2008) Brian Mitchell (2002) Larry Marshall (1977) DST PUNT RETURN YARDS, PLAYER (YEAR) Brian Mitchell (2002) Darren Sproles (2014) Vai Sikahema (1992) Larry Marshall (1977) Brian Mitchell (2001) DST PUNT RETURN TDS, S PLAYER (YEAR) Darren Sproles (2015) Darren Sproles (2014) DeSean Jackson (2009)	Season YARDS56750346567567503489467 eason TDS22
1. 2. 3. 4t. 1. 2. 3. 4. 5.	PLAYER (YEAR) Wally Henry (1981) Rod Harris (1991) DeSean Jackson (2008) Brian Mitchell (2002) Larry Marshall (1977) DST PUNT RETURN YARDS, PLAYER (YEAR) Brian Mitchell (2002) Darren Sproles (2014) Vai Sikahema (1992) Larry Marshall (1977) Brian Mitchell (2001) DST PUNT RETURN TDS, S PLAYER (YEAR) Darren Sproles (2015) Darren Sproles (2014)	Season YARDS56750346567567503489467 eason TDS22

LONGEST PUNT RETURNS				
<u>P</u>	PLAYER (GAME) YA	RDS		
1.	Damaris Johnson (12/2/2012 at Cowboys)	. 98t		
2.	Darren Sproles (9/27/2015 at Jets)	. 89t		
3.	Vai Sikahema (11/22/1992 at Giants)	. 87t		
4.	DeSean Jackson (9/13/2009 at Panthers)	. 85t		
5.	Brian Westbrook (10/19/2003 at Giants)	. 84t		
6.	Darren Sproles (12/6/2015 at Patriots)	. 83t		
7.	Darren Sproles (9/28/2014 at 49ers)	. 82t		
8t.	Brian Westbrook (12/21/2003 vs. 49ers)	. 81t		
	Tommy McDonald (10/4/1959 vs. Giants)	. 81t		
10.	Ernie Steele (10/25/1942 at Bears) (lateral	.) 80t		

ALL-TIME KICKOFF RETURNS



ALL-TIME LEADING KICKOFF RETURNERS (min. 25 returns)

	<u>Player</u>	<u>Years</u>	<u>KOR</u>	<u>Yds</u>	<u>Avg</u>	<u>Lg</u>	<u>TDs</u>
1.	Josh Huff	2014-16 (3)	42	1,165	27.74	107t	2
2.	Steve Van Buren	1944-51 (8)	76	2,030	26.71	98t	3
3.	Irv Cross	1961-69 (6)	28	745	26.61	74	0
4.	Timmy Brown	1960-67 (8)	169	4,483	26.53	105t	5
5.	Al Nelson	1965-73 (9)	101	2,625	25.99	78	0
6.	Wilbert Montgomery	1977-84 (8)	32	814	25.44	99t	1
7.	Quintin Demps	2008-09 (2)	58	1,469	25.33	100t	1
8.	Brian Mitchell	2000-02 (3)	131	3,311	25.27	94t	2
9.	Allen Rossum	1998-99 (2)	98	2,427	24.77	89t	1
10	. Billy Walik	1970-72 (3)	67	1,640	24.48	82	0
11	. Alvin Haymond	1968 (1)	28	677	24.18	98t	1

BEST KICKOFF RETURN AVERAGE, SEASON (min. 1.25 ret/gm)

	<u>Player</u>	Years	<u>KOR</u>	<u>Yds</u>	<u>Avg</u>	<u>Lg</u>	<u>TDs</u>
1.	Al Nelson	1972	25	728	29.12	78	0
2.	Steve Van Buren	1945	13	373	28.69	98t	1
3.	Timmy Brown	1963	33	945	28.64	100t	1
4.	Timmy Brown	1966	20	562	28.10	93t	2
5.	Timmy Brown	1961	29	(811)	27.97	(105t)	1
6.	Timmy Brown	1962	30	831	27.70	99t	1
7.	Hershel Walker	1994	21	581	27.67	94t	1
8.	Don Stevens	1952	16	433	27.06	51	0
9.	Brian Mitchell	2002	43	1,162	27.02	57	0
10.	Wilbert Montgomery	1977	23	619	26.91	99t	1



Led Conference

TOP SINGLE-GAME KICKOFF RETURN PERFORMANCES

MOST KICKOFF RETURN YARDS, Game

	PLAYER	<u>GAME</u>	YARDS
1.	Derrick Witherspoon	11/24/1996 at Ari. Cardinals	253
2.	Timmy Brown	11/6/1966 vs. Cowboys	247
3.	Allen Rossum	11/14/1999 vs. Redskins	222
4.	Quintin Demps	11/9/2008 vs. Giants	220
5.	Duce Staley	11/30/1997 vs. Bengals	195

MOST KICKOFF RETURNS, Game

	<u>PLAYER</u>	<u>GAME</u>	<u>KOR</u>
1t.	Quintin Demps	11/9/2008 vs. Giants	8
	Allen Rossum	11/21/1999 vs. Colts	8
	Derrick Witherspoon	11/24/1996 at Ari. Cardinals	8
4t.	(5 times) last by Ellis I	Hobbs 9/20/2009 vs. Saints	7

BEST KICKOFF RETURN AVERAGE, Game (min. 3 kickoff returns)

	<u>PLAYER</u>	GAME	AVG
1.	Timmy Brown	9/22/1963 vs. Cardinals	59.0
2.	Alvin Haymond	9/22/1968 vs. NY Giants	51.0
3.	Timmy Brown	11/6/1966 vs. Cowboys	49.4
4.	Derrick Witherspoon	9/22/1996 at Falcons	48.0
5.	Allen Rossum	11/14/1999 vs. Redskins	44.4

MOST KICKOFF RETURNS FOR A TD, Game

	FLATER	BAME	בעו
1.	Timmy Brown	11/6/1966, 93 & 90 yards vs. Cowboys	2*

* NFL Record

M	OST KICKOFF RETURNS,	
1. 2. 3. 4. 5.	PLAYER Timmy Brown Brian Mitchell Al Nelson Allen Rossum Larry Marshall	131 101 98 88
M	OST KICKOFF RETURN YARI PLAYER	JS, Career <u>YARDS</u>
1. 2. 3. 4. 5.	Timmy Brown Brian Mitchell Al Nelson Allen Rossum Larry Marshall	4,483 3,311 2,625 2,427 2,075
M	OST KICKOFF RETURN TDS	s, Career
1. 2t. 4t.	PLAYER Timmy Brown Derrick Witherspoon Steve Van Buren Josh Huff Brian Mitchell	
1. 2. 3. 4. 5t.	OST KICKOFF RETURNS, PLAYER (YEAR) Allen Rossum (1999) Derrick Witherspoon (1996) Quintin Demps (2008) Herman Hunter (1985) Brian Mitchell (2000) Duce Staley (1997)	RETURNS
M	OST KICKOFF RETURN YARI	
1. 2. 3. 4. 5.	PLAYER (YEAR) Allen Rossum (1999)	1,314 1,271 1,162
M (OST KICKOFF RETURN TDs PLAYER (YEAR) Derrick Witherspoon (1996)	TDS

LONGEST KICKOFF RETURNS PLAYER (GAME) YARDS 1. Josh Huff (11/23/2014 vs. Titans) 107t 2. Timmy Brown (9/17/1961 vs. Browns) 105t 3. Russ Craft (10/7/1950 vs. LA Rams) 103t 4. Chris Polk (9/21/2014 vs. Redskins) 102t 5t. Quintin Demps (11/23/2008 at Ravens) 100t Timmy Brown (9/22/1963 vs. StL. Cardinals) 100t Dave Smukler (11/13/1938 at Brooklyn Dodgers) 100t

STARTING QB RECORDS / NFL RECORDS

STARTING QUARTERBACK RECORDS

Year Quarterbacks (Record as a starter)

- 1956 Bobby Thomason (3-5-1), Adrian Burk (0-3)
- 1957 Thomason (2-5), Sonny Jurgensen (2-3)
- 1958 Norm Van Brocklin (2-9-1)
- 1959 Van Brocklin (7-5)
- 1960 Van Brocklin (10-2)
- 1961 Jurgensen (10-4)
- 1962 Jurgensen (3-9-1), King Hill (0-1)
- 1963 Jurgensen (2-6-1), Hill (0-4-1)
- 1964 Norm Snead (4-6), Hill (1-1), Jack Concannon (1-1)
- 1965 Snead (4-5), Hill (1-4)
- 1966 Snead (5-5), Hill (2-0), Concannon (2-0)
- 1967 Snead (6-7-1)
- 1968 Snead (2-9), Hill (0-2), John Huarte (0-1)
- 1969 Snead (4-8-1), George Mira (0-1)
- 1970 Snead (3-9-1), Rick Arrington (0-1)
- 1971 Pete Liske (5-5), Arrington (1-2-1)
- 1972 John Reaves (0-7), Liske (2-4-1)
- 1973 Roman Gabriel (5-8-1)
- 1974 Gabriel (4-7), Mike Boryla (3-0)
- 1975 Gabriel (2-7), Boryla (2-3)
- 1976 Boryla (3-7), Gabriel (1-3)
- 1977 Ron Jaworski (5-9)
- 1978 Jaworski (9-7)
- 1979 Jaworski (11-5)
- 1980 Jaworski (12-4)
- 1981 Jaworski (10-6)
- 1982 Jaworski (3-6)
- 1983 Jaworski (5-11)
- 1984 Jaworski (5-7-1), Joe Pisarcik (1-2)
- 1985 Jaworski (6-6), Randall Cunningham (1-3)
- 1986 Jaworski (3-6), Cunningham (1-3-1), Matt Cavanaugh (1-1)
- 1987 Cunningham (7-5), Scott Tinsley (0-3)
- 1988 Cunningham (10-6)
- 1989 Cunningham (11-5)
- 1990 Cunningham (10-6)
- 1991 Jim McMahon (8-3), Cunningham (1-0), Jeff Kemp (1-1), Brad Goebel (0-2)
- 1992 Cunningham (10-5), McMahon (1-0)
- 1993 Bubby Brister (4-4), Cunningham (4-0), Ken O'Brien (0-4)
- 1994 Cunningham (7-7), Brister (0-2)
- 1995 Rodney Peete (9-3), Cunningham (1-3)
- 1996 Ty Detmer (7-4), Peete (3-2)
- 1997 T. Detmer (2-5), Bobby Hoying (2-3-1), Peete (2-1)
- 1998 Hoying (1-6), Koy Detmer (1-4), Peete (1-3)
- 1999 Doug Pederson (2-7), Donovan McNabb (2-4), K. Detmer (1-0)
- 2000 McNabb (11-5)
- 2001 McNabb (11-5)
- 2002 McNabb (7-3), A.J. Feeley (4-1), K.Detmer (1-0)
- 2003 McNabb (12-4)
- 2004 McNabb (13-2), K.Detmer (0-1)
- 2005 McNabb (4-5), Mike McMahon (2-5)
- 2006 McNabb (5-5), Jeff Garcia (5-1)
- 2007 McNabb (8-6), Feeley (0-2)
- 2008 McNabb (9-6-1)
- 2009 McNabb (10-4), Kevin Kolb (1-1)
- 2010 Vick (8-3), Kolb (2-3)
- 2011 Vick (7-6), Vince Young (1-2)

- 2012 Vick (3-7), Nick Foles (1-5)
- 2013 Vick (2-4), Foles (8-2)
- 2014 Foles (6-2), Mark Sanchez (4-4)
- 2015 Sam Bradford (7-7), Sanchez (0-2)
- 2016 Carson Wentz (7-9)
- **2017 Wentz (11-2)**, Foles (2-1)
- **2018 Wentz (5-6)**, Foles (4-1)
- 2019 Wentz (3-3)

NFL RECORDS HELD BY AN EAGLE

Most Touchdown Passes, Game

7 Nick Foles (11/3/2013 at Raiders) and Adrian Burk (10/17/1954 at Redskins); tied with Sid Luckman, Bears (1943); George Blanda, Hou. Oilers (1961); Y.A. Tittle, Giants (1962); Joe Kapp, Vikings (1969); Peyton Manning, Broncos (2013) and Drew Brees, Saints (2015)

Consecutive Completions

25 Nick Foles (12/30/2018 at Redskins); tied with Philip Rivers (25 vs. Cardinals, 11/25/2018) and Ryan Tannehill (7 at Titans, 10/18/2015 and 18 vs. Texans, 10/25/2015)

Longest Touchdown Pass

99 Ron Jaworski to Mike Quick, (11/10/1985 vs. Falcons) (OT); tied with many others

Most Interception Returns for TDs, Season

4 Eric Allen, 1993; tied with Jim Kearney, Chiefs (1972) and Ken Houston, Oilers (1971)

Most Interceptions, Game

4 Russ Craft (9/24/1950 at Cardinals); tied with 17 others

Most Kickoff Return TDs, Game

Timmy Brown (11/6/1966 vs. Cowboys), 93 and 90 yards; tied with Travis Williams, Packers (1967); Ron Brown, LA Rams (1985); Tyrone Hughes, Saints (1994); Chad Morton, Jets (2002); Devin Hester, Bears (2006); Andre Davis, Texans (2007); and Josh Cribbs, Browns (2009)

Most 50-Plus-Yard Touchdowns, Season

8 DeSean Jackson (2009); tied with Elroy "Crazy Legs" Hirsch, LA Rams (1951) and Devin Hester, Bears (2007)

ALL-TIME ROOKIE RECORDS



PASSING	
MOST ATTEMPTS, Season	
1. Carson Wentz, 2016	607
2. Nick Foles, 2012	265
3. John Reaves, 1972	224
4. Donovan McNabb, 1999	216
5. Davey O'Brien, 1939	201
6. Mike Boryla, 1974	102
7. Foster Watkins, 1940	85
8. Randall Cunningham, 1985	81
9t. Rick Arrington, 1970	73
Red Kirkman, 1933	73
MOST COMPLETIONS, Season 1. Carson Wentz, 2016	379
2. Nick Foles, 2012	161
3. John Reaves, 1972	108
4. Donovan McNabb, 1999	106
5. Davey O'Brien, 1939	99
6. Mike Boryla, 1974	60
7. Rick Arrington, 1970	37
8. Randall Cunningham, 1985	34
9. Sonny Jurgensen, 1957	33
10t.Matt Barkley, 2013	30
Brad Goebel, 1991	30
·	
MOST YARDS, Season 1. Carson Wentz. 2016	2 702
 Carson Wentz, 2016 Nick Foles, 2012 	3,782 1,699
3. John Reaves, 1972	1,508
4. Davey O'Brien, 1939	1,324
5. Donovan McNabb, 1999	948
6. Mike Boryla,1974	580
7. Foster Watkins, 1940	565
8. Randall Cunningham, 1985	548
9. Sonny Jurgensen, 1957	470
10. Red Kirkman, 1933	354
MOST TD PASSES, Season	
1. Carson Wentz, 2016	16
2. Donovan McNabb, 1999	8
3. John Reaves, 1972	7
4t. Nick Foles, 2012	6
Davey O'Brien, 1939	6
6t. Mike Boryla, 1974	5
Sonny Jurgensen, 1957	5
BEST COMP. PCT., SEASON (min	. 75 atts.)
1. Carson Wentz, 2016	62.4
2. Nick Foles, 2012	60.8
3. Mike Boryla, 1974	58.8
4. Davey O'Brien, 1939	49.3
5. Donovan McNabb, 1999	49.1
BEST QB RATING, SEASON (min.	75 atts.l
1. Carson Wentz, 2016	79.3
2. Nick Foles, 2012	79.1
3. Mike Boryla, 1974	78.9
4. Donovan McNabb, 1999	60.1
5. John Reaves, 1972	58.4

RI	JSHING	
	OST ATTEMPTS, Season	
	Po James (FB), 1972	182
2.	Keith Byars (FB), 1986	177
3.	Lee Bouggess (FB), 1970	159
	LeSean McCoy, 2009	155
5.	Billy Barnes, 1957	143
6.	James Joseph, 1991	135
7.	Correll Buckhalter, 2001	129
8.	Clarence Peaks, 1957	125
9.	Mike Hogan, 1976	123
10	Leroy Keys, 1969	121
М	OST YARDS, Season	
1.	LeSean McCoy, 2009	637
	Correll Buckhalter, 2001	586
	Keith Byars (FB) 1986	577
4.	Po James (FB), 1972	565
		564
6.	Bryce Brown, 2012 Mike Hogan (FB), 1976	561
o. 7.		
7. 8.	Billy Barnes, 1957	529
		511
	Clarence Peaks, 1957	495
10	Steve Van Buren, 1944	444
МС	OST TOUCHDOWNS, Season	
	Steve Van Buren, 1944	5
	Don Johnson, 1953	5
3t.	Corey Clement	4
• • • • • • • • • • • • • • • • • • • •	Bryce Brown, 2012	4
	LeSean McCoy, 2009	4
	Ken Keller, 1956	4
	Mel Bleeker, 1944	4
	Jim Castiglia (FB), 1941	4
OŦ	Josh Adams, 2018	3
71.	•	3
	Ryan Moats, 2005	
	Charlie Garner, 1994	3
DI	Many others	3
	ECEIVING	
мс 1.	OST RECEPTIONS, Season Keith Jackson (TE), 1988	81
1. 2.	Jordan Matthews, 2014	
		67
3.	DeSean Jackson, 2008	62
4.	Don Looney (E), 1940	58
5.	Jeremy Maclin, 2009	56
6.	Charle Young (TE), 1973	55
7.	Lee Bouggess (RB), 1970	50
8.	Reggie Brown, 2005	43
9t.	•	41
M	Junior Tautalasati (RB), 1986	41
мс 1.	OST YARDS, Season DeSean Jackson, 2008	912
2.	Jordan Matthews, 2014	872
2. 3.	Keith Jackson (TE), 1988	869
3. 4.		854
4. 5.	Charle Young (TE), 1973	
	Jeremy Maclin, 2009	773
6.	Fred Barnett, 1990	721
7. °	Don Looney (E), 1940	707

RECEIVING (Cont.)

M0	ST TOUCHDOWNS, Season	
1.	Calvin Williams, 1990	9
2t.	Jordan Matthews, 2014	8
	Fred Barnett, 1990	8
	Bobby Walston (E), 1951	8
5.	Pete Pihos (E), 1947	7
6t.	Keith Jackson (TE), 1988	6
	Charle Young (TE), 1973	6
8.	Hal Giancanelli (B), 1953	5
9t.	Zach Ertz (TE), 2013	4
	Dallas Goedert (TE), 2018	4
	Jeremy Maclin (WR), 2009	4
	Many others	4

Dallas Goedert (TE), 2018	4
Jeremy Maclin (WR), 2009	4
Many others	4
TOTAL OFFENSE	
MOST SCRIMMAGE YARDS, Seaso	n
 DeSean Jackson (WR), 2008 	1,008
2. LeSean McCoy (RB), 2009	945
3. Charle Young (TE), 1973	878
4. Jordan Matthews (WR), 2014	872
5. Keith Jackson (TE), 1988	869
6. Lee Bouggess (RB), 1970	802
7. Jeremy Maclin (WR), 2009	766
8. Billy Barnes (RB), 1957	741
9. Fred Barnett (WR), 1990	734
10. Po James (FB), 1972	721
MOST TOUCHDOWNS, Season	
1. Calvin Williams (WR), 1990	9
2t. Jordan Matthews (WR), 2014	8
Fred Barnett (WR), 1990	8
Bobby Walston (E), 1951	8
Pete Pihos (E), 1947	8
Mel Bleeker (RB), 1944	8
7t. Charle Young (TE), 1973	7
Don Johnson (RB), 1953	7
Steve Van Buren (RB), 1944	7
10t. Corey Clement (RB), 2017	6
Keith Jackson (TE), 1988	6

Hal Giancanelli (B), 1953

602

571

545

8. Calvin Williams, 1990

9. Reggie Brown, 2005

10. Victor Bailey, 1993

ALL-TIME ROOKIE RECORDS



KICKING SACKS (since 1982) BEST PUNT RETURN AVERAGE, Season MOST SACKS, Season MOST FIELD GOALS MADE, Season Pat McHugh, 1947 (10 returns) 15.69 1. Corey Simon (DT), 2000 9.5 1. Cody Parkey, 2014 32 Steve Van Buren, 1944 (15) 15.33 Derrick Burgess (DE), 2001 6.0 2. Paul McFadden, 1984 30 Damaris Johnson, 2012 (22) 11.19 3t. Fletcher Cox (DT), 2012 5.5 3. Jake Elliott, 2017 26 Dexter Wynn, 2004 (18) 10.78 Mike Mamula (DE), 1995 5.5 Alex Henery, 2011 24 10.75 5.0 Don Stevens, 1952 (16) 5t. Derek Barnett (DE), 2017 5. Tony Franklin, 1979 23 6. Jorrick Calvin, 2010 (12) 10.42 Trent Cole (DE), 2005 5.0 7t. Ken Keller, 1956 (15) 9.73 MOST FIELD GOAL ATTEMPTS, Season 7. Jerome Brown (DT), 1987 4.0 Bosh Pritchard, 1942 (11) 9.73 1. Paul McFadden, 1984 8. Mike Patterson (DT), 2005 3.5 36 8.80 2. Cody Parkey, 2014 DeSean Jackson, 2008 (50) 9. Brandon Graham (DE), 2010 3.0 3t. Jake Elliott, 2017 31 10. Allen Rossum, 1998 (22) 8.50 10t. Destiny Vaeao (DT), 2016 2.0 11. Art Powell, 1959 (15) Tony Franklin, 1979 31 8.27 Five others 2.0 5. Alex Henery, 2011 27 minimum 10 returns, since 1941 INTERCEPTIONS (since 1940) BEST FIELD GOAL PERCENTAGE, Season KICKOFF RETURNS MOST INTERCEPTIONS. Season 1t. Cody Parkey, 2014, 32-36 MOST KICKOFF RETURNS, Season 1t. Tom Brookshier (DB), 1953 8 Alex Henery, 2011, 24-27 88.9 1. Quintin Demps, 2008 52 Bibbles Bawel (B), 1952 8 Jake Elliott, 2017, 26-31 83.7 Herman Hunter, 1985 48 3. Herman Edwards (DB), 1977 6 Paul McFadden, 1984, 30-37 81.1 Duce Staley, 1997 47 4t. Eric Allen (DB), 1988 5 5. Tony Franklin, 1979, 23-31 74.2 5 Brandon Boykin, 2012 45 Randy Logan (S), 1973 MOST KICKING POINTS, Season Allen Rossum, 1998 44 Jerry Norton (DB), 1954 5 1. Cody Parkey, 2014 150 6. J.R. Reed, 2004 33 5 Steve Van Buren (B), 1944 2. Alex Henery, 2011 118 7t. Jorrick Calvin, 2010 32 8t. Roynell Young (CB), 1980 4 3. Paul McFadden, 1984 116 Billy Walik, 1970 32 Brenard Wilson (S), 1979 4 4. Jake Elliott, 2017 110 9. Dion Lewis, 2011 31 10. Nate Allen (S), 2010, others with 3 5. Tony Franklin, 1979 105 26 10t.Ted Dean, 1960 **PUNT RETURNS** 26 Al Nelson, 1965 **PUNTING** MOST KICKOFF RETURN YARDS. Season MOST PUNT RETURNS, Season MOST PUNTS, Season 1. DeSean Jackson, 2008 50 Quintin Demps, 2008 1. John Teltschik, 1986 108 Evan Cooper, 1984 40 Duce Staley, 1997 1,139 2. Tom Hutton, 1995 85 34 Allen Rossum, 1998 1,080 Bibbles Bawel, 1952 82 3. Merritt Kersey, 1974 28 Bill Bradley, 1969 Herman Hunter, 1985 1,047 74 4t. Max Runager, 1979 Brandon Boykin, 2012 1,037 5t. Damaris Johnson, 2012 26 74 Bill Bradley, 1969 Tommy McDonald, 1957 26 Billy Walik, 1970 805 761 7. Allen Rossum, 1998 22 J.R. Reed, 2004 MOST PUNTING YARDS, Season Jerry Norton, 1954 21 Jorrick Calvin, 2010 692 4,493 1. John Teltschik, 1986 683 9t. Bobby Morse, 1987 20 Al Nelson, 1965 2. Tom Hutton, 1995 3,682 Billy Walik, 1970 20 10. Dion Lewis, 2011 669 3. Sav Rocca, 2007 3,066 2,959 BEST KICKOFF RETURN AVG, Season 4. Merritt Kersey, 1974 MOST PUNT RETURN YARDS, Season 1. Josh Huff, 2014, 14 returns 29.64 5. Bill Bradley, 1969 2,942 1. DeSean Jackson, 2008 440 Tommy McDonald, 1957, 11 27.64 291 Damaris Johnson, 2012 **BEST GROSS PUNTING AVERAGE. Season** 27.08 Israel Lang, 1964, 13 Bibbles Bawel, 1952 261 1. Tom Hutton, 1995, 85 43.32 Art Powell, 1959, 14 27.07 4. Evan Cooper, 1984 250 2. Chas Henry, 2011, 66 42.88 Don Stevens, 1952, 16 27.06 Steve Van Buren, 1944 230 3. Sav Rocca, 2007, 73 42.00 Wilbert Montgomery, 1977, 23 26.91 Dexter Wynn, 2004 194 4. John Teltschik, 1986, 108 41.60 Al Nelson, 1965, 26 26.27 Allen Rossum, 1998 187

minimum 10 returns, since 1941

Quintin Demps, 2008, 52

Billy Walik, 1970, 32

10. Allen Rossum, 1998, 44

184

181

172

Ernie Steele, 1942

Bill Bradley, 1969

10. Don Stevens, 1952

5. Bill Bradley, 1969, 74

25.27

25.16

24.55

39.76

SUPERLATIVE ROOKIE PERFORMANCES

<i>5</i> 7	

YARDS

COMPLETIONS

381

3

2

VARDS

100-YARD RUSHING PERFORMANCES, ROOKIES

	PLAYER (GAME)	DATE	YDS (ATT-LG-TD)
1.	Bryce Brown vs. Panthers (L)	11/26/2012	178 (19-65t-2)
2.	Bryce Brown at Cowboys (L)	12/2/2012	169 (24-39-2)
3.	Correll Buckhalter vs. Cardinals (L)	10/7/2001	134 (21-37-0)
4.	Steve Van Buren at Bk. Tigers (W)	11/5/1944	129 (12-70t-2)
5.	Keith Byars vs. StL Cardinals (T) OT	12/7/1986	127 (24-32-0)
6.	Charlie Garner vs. Redskins (W)	10/9/1994	122 (28-12-0)
7.	Don Johnson at Giants (L)	11/29/1953	121 (13-63t-1)
8.	Ryan Moats vs. Giants (L) OT	12/11/2005	114 (11-40t-2)
9.	Charlie Garner at 49ers (W)	10/2/1994	111 (16-28t-2)
10.	Toy Ledbetter at Bal. Colts (W)	10/15/1950	107 (23-14-1)
11t	. Mike Hogan vs. Seahawks (W)	12/12/1976	104 (19-18-0)
	Bosh Pritchard at Bk. Dodgers (W)	11/15/1942	104 (14-26-0)
13.	Wilbert Montgomery vs. Jets (W)	12/18/1977	103 (22-27-2)
14t	. Mike Hogan vs. Redskins (L) OT	9/27/1976	100 (22-32-0)
	Don Johnson vs. Bal.Colts (W)	11/15/1953	100 (11-66t-2)

100-YARD RECEIVING PERFORMANCES, ROOKIES

IU	U-TARD RECEIVING PERFUR	(MANCES, RUUP	VIE2
	PLAYER (GAME)	<u>DATE</u> <u>YDS</u>	(REC, TD)
1.	Don Looney at Redskins (L)	12/1/1940	180 (14, 0)
2.	Hank Baskett vs. Falcons (W)	12/31/2006	177 (7, 1)
3.	Jeremy Maclin at Cowboys (L)	1/9/2010 - NFC-WC	146 (7,1)
4t.	Jeremy Maclin vs. Buccaneers (W)	10/11/2009	142 (6,2)
	Keith Jackson at Bears (L)	12/31/1988 - NFC-D	142 (7,0)
6.	Jordan Matthews vs. Panthers (W)	11/10/2014	138 (7, 2)
7.	Don Looney at Cle. Rams (L)	9/22/1940	129 (8, 2)
8.	Clyde Scott at Redskins (W)	11/13/1949	127 (4,1)
9.	Herman Hunter vs. LA Rams (W)	10/13/1985	120 (6,1)
10.	Fred Meyer at Redskins (L)	11/1/1942	119 (4, 0)
11.	Bobby Walston at Giants (L)	10/21/1951	118 (6, 2)
12.	Don Looney at Packers (L)	9/15/1940	115 (8, 1)
13.	Fred Barnett vs. Vikings (W)	10/15/1990	114 (4, 1)
14.	Charle Young (TE) at Cowboys (L)	11/18/1973	113 (4, 1)
	Hank Baskett vs. Cowboys (W)	10/8/2006	112 (3, 1)
	Fred Barnett at Bills (L)	12/2/1990	112 (2, 1)
	Charle Young (TE) at 49ers (L)	12/2/1973	112 (6, 1)
18.	DeSean Jackson at Cowboys (L)	9/15/2008	110 (6, 0)
19t.	Fred Barnett vs. Packers (W)	12/16/1990	108 (5, 0)
	Charle Young (TE) vs. Patriots (W)	11/4/1973	108 (8, 2)
	Pete Pihos vs. Packers (W)	12/14/1947	108 (4, 1)
22.	Jordan Matthews at Packers (L)	11/16/2014	107 (5, 1)
23.	DeSean Jackson vs. Rams (W)	9/7/2008	106 (6, 0)
24.	Jordan Matthews at Giants (W)	12/28/2014	105 (8, 1)
25.	Charle Young (TE) at Redskins (L)	12/16/1973	104 (5, 1)
	Corev Clement vs. Patriots (W)	2/4/2018 - SB LII	100 (4.1)

LONGEST RUSHING TDs, ROOKIES PLAYER (GAME) YARDS 1. Herman Hunter (11/24/1985 at Cowboys). .74t 2. John Brewer (10/4/1952 vs. Giants) .71t 3t. Steve Van Buren (11/5/1944 at Brooklyn Tigers) .70t John Kusko (11/22/1936 vs. Bears) .70t 5t. LeSean McCoy (11/1/2009 vs. Giants) .66t Don Johnson (11/15/1953 vs. Baltimore Colts) .66t 7. Bryce Brown (12/26/2012 vs. Panthers) .65t 8. Don Johnson (11/29/1953 at Giants) .63t 9. Ryan Moats (12/18/2005 at Rams) .59t 10. Ken Keller (10/14/1956 at Steelers) .51t

LONGEST KICKOFF RETURNS, ROOKIES

	PLAYER	DATE	YARDS
1.	Josh Huff vs. Titans (W)	11/23/2014	107t
2.	Quintin Demps at Ravens (L)	11/23/2008	100t
3.	Wilbert Montgomery vs. Giants (W)	12/11/1977	99t
4t.	Steve Van Buren vs. Giants (T)	11/12/1944	97t
	Bosh Pritchard at Redskins (L)	11/1/1942	97t
6.	Art Powell vs. Giants (W)	10/4/1959	95
7.	Andre Waters vs. Redskins (W)	11/18/1984	89t
8.	Wendell Smallwood at Redskins (L)	10/16/2016	86t
9.	Billy Walik at Packers (L)	10/25/1970	82
10.	Jim Castiglia vs. Redskins (L)	10/19/1941	72

LONGEST PUNT RETURNS, ROOKIES

	PLAYER	<u>DATE</u>	YARDS
1.	Damaris Johnson at Cowboys (L)	12/2/2012	98t
2.	Clyde Scott at Steelers (W)	10/30/1949	70t
3.	Pat McHugh at Boston Yanks (L)	11/23/1947	69t
4.	DeSean Jackson vs. Redskins (L)	10/5/2008	68t
5.	Bob Shann vs. Lions (L)	12/19/1965	63t
6.	Ernie Steele at NY Giants (L)	10/11/1942	62
7.	DeSean Jackson vs. Rams (W)	9/7/2008	60
8.	Art Powell vs. Steelers (W)	10/11/1959	58t
9.	Don Stevens vs. Redskins (W)	11/9/1952	56t
10.	Steve Van Buren vs. Boston Yanks (V	V)10/22/1944	55t

TOP PASSING PERFORMANCES, ROOKIES

PLAYER (GAME)

PLAYER (GAME)

1. Nick Foles (12/9/2012 at Buccaneers)

2.	Carson Wentz (11/6/2016 at Giants)	364
3.	Nick Foles (12/23/2012 vs. Redskins)	345
4.	Carson Wentz (12/11/2016 vs. Redskins)	314
5.	Carson Wentz (12/4/2016 at Bengals)	308
6.	Carson Wentz (9/25/2016 vs. Steelers)	301
7.	Davey O'Brien (11/12/1939 vs. Packers)	289
8.	Carson Wentz (9/11/2016 vs. Browns) - first start	278

1.	Carson Wentz (12/4/2016 at Bengals)	36
2t.	Carson Wentz (12/11/2016 vs. Redskins)	32
	Carson Wentz (10/30/2016 at Cowboys)	32
	Nick Foles (12/23/2012 vs. Redskins)	32
	Nick Foles (12/9/2012 at Buccaneers)	32

	Sonny Jurgensen (11/24/1957 vs. Redskins)
3t.	many times

LONGEST RECEIVING TDs, ROOKIES

	I EATER (OAME)	IAILDS
1.	Fred Barnett (12/2/1990 at Bills)	95t
2.	Hank Baskett (12/31/2006 vs. Falcons)	89t
3.	Hank Baskett (10/8/2006 vs. Cowboys)	87t
4.	Kenny Jackson (10/21/1984 vs. NY Giants)	83t
5.	Charle Young (11/18/1973 at Cowboys)	80t
6.	Mel Bleeker (10/22/1944 vs. Boston Yanks)	75t
7.	Glen Young (11/6/1983 vs. Cowboys)	71t
8	Clyde Scott (11/13/19/9 at Redskins)	70+

ALL-TIME 300-YARD PASSING GAMES

<u>Date</u>	Player/Opponent/Result	Att-Cmp-Yd-TD-INT	9/23/07	Donovan McNabb vs. Lions (W)	26-21-381-4-0
	Carson Wentz at Vikings (L)	40-26-306-2-1	12/31/06	A.J. Feeley vs. Falcons (W)	33-22-321-3-0
9/8/19	Carson Wentz vs. Redskins (W)	39-28-313-3-0	12/4/06	Jeff Garcia vs. Panthers (W)	39-21-312-3-0
12/23/18	Nick Foles vs. Texans (W)	49-35-471-4-1	10/22/06	Donovan McNabb at Buccaneers (L)	35-22-302-3-3
12/3/18	Carson Wentz vs. Redskins (W)	39-27-306-2-1	10/8/06	Donovan McNabb vs. Cowboys (W)	33-18-354-2-0
	Carson Wentz vs. Cowboys (L)	44-32-369-2-1	9/17/06	Donovan McNabb vs. Giants (L) OT	45-27-350-2-0
	Carson Wentz vs. Panthers (L)	37-30-310-2-0	9/10/06	Donovan McNabb at Texans (W)	35-24-314-3-1
10/7/18	Carson Wentz vs. Vikings (L)	35-24-311-2-0	11/6/05	Donovan McNabb at Redskins (L)	35-22-304-1-1
9/30/18	Carson Wentz at Titans (L)	50-33-348-2-0	10/2/05	Donovan McNabb at Chiefs (W)	48-33-369-3-1
9/16/18	Nick Foles at Buccaneers (L)	48-35-334-1-0	9/25/05	Donovan McNabb vs. Raiders (W)	52-30-365-2-1
2/4/18	Nick Foles vs. Patriots (W)	43-28-373-3-1 33-26-352-3-0	9/18/05 2/6/05	Donovan McNabb vs. 49ers (W) Donovan McNabb vs. Patriots (L)	29-23-342-5-0 51-30-357-3-3
1/21/18 12/3/17	Nick Foles vs. Vikings (W) Carson Wentz at Seahawks (L)	45-29-348-1-1	12/5/04	Donovan McNabb vs. Patriots (L) Donovan McNabb vs. Packers (W)	43-32-464-5-0
10/8/17	Carson Wentz vs. Cardinals (W)	30-21-304-4-1	11/15/04	Donovan McNabb vs. Fackers (W) Donovan McNabb at Cowboys (W)	27-15-345-4-0
9/17/17	Carson Wentz vs. Cardinats (W)	46-25-333-2-1	10/24/04	Donovan McNabb at Browns (W) OT	43-28-376-4-1
9/10/17	Carson Wentz at Redskins (W)	39-26-307-2-1	9/26/04	Donovan McNabb at Lions (W)	42-29-356-2-0
	Carson Wentz* vs. Redskins (L)	46-32-314-1-1	9/12/04	Donovan McNabb vs. Giants (W)	36-26-330-4-0
12/4/16	Carson Wentz* at Bengals (L)	60-36-308-1-3	11/16/03	Donovan McNabb vs. Giants (W)	30-24-314-2-0
11/6/16	Carson Wentz* at Giants (L)	47-27-364-0-2	11/2/03	Donovan McNabb at Falcons (W)	33-21-312-1-0
9/25/16	Carson Wentz* vs. Steelers (W)	31-23-301-2-0	9/9/01	Donovan McNabb vs. Rams (L)	48-32-312-2-1
1/3/16	Sam Bradford at Giants (W)	38-30-320-2-1	12/10/00	Donovan McNabb at Browns (W)	36-23-390-4-0
12/26/15	Sam Bradford vs. Redskins (L)	56-37-380-1-0	10/1/00	Donovan McNabb vs. Falcons (W)	44-30-311-2-1
12/20/15	Sam Bradford vs. Cardinals (L)	41-28-361-2-2	11/30/97	Bobby Hoying vs. Bengals (W)	42-26-313-4-1
10/11/15	Sam Bradford vs. Saints (W)	45-32-333-2-2	11/24/96	Ty Detmer at Cardinals (L)	38-21-322-0-1
9/14/15	Sam Bradford at Falcons (L)	52-36-336-1-2	11/10/96	Ty Detmer vs. Bills (L)	44-26-315-2-1
12/20/14	Mark Sanchez at Redskins (L)	50-37-374-2-1	10/27/96	Ty Detmer vs. Panthers (W)	38-23-342-1-1
11/23/14	Mark Sanchez vs. Titans (W)	43-30-307-1-2	12/24/94	Bubby Brister at Bengals (L)	37-26-325-1-0
11/16/14	Mark Sanchez at Packers (L)	44-26-346-2-2	12/4/94	R. Cunningham vs. Cowboys (L)	46-29-327-2-1
11/10/14	Mark Sanchez vs. Panthers (W)	37-20-332-2-0	10/24/94	R. Cunningham vs. Oilers (W)	24-13-310-2-1
10/26/14	Nick Foles at Cardinals (L)	62-36-411-2-2	9/12/94	R. Cunningham vs. Bears (W)	36-24-311-3-0
9/21/14	Nick Foles vs. Redskins (W)	41-27-325-3-0	9/4/94	R. Cunningham at Giants (L)	39-20-344-2-0
9/15/14	Nick Foles at Colts (W)	37-21-331-1-1	1/3/94	Bubby Brister at 49ers (W) OT	43-26-350-3-1
9/7/14	Nick Foles vs. Jaguars (W)	45-27-322-2-1	9/19/93	R. Cunningham vs. Redskins (W)	39-25-360-3-2
12/15/13	Nick Foles at Vikings (L)	48-30-428-3-1	12/13/92	R. Cunningham at Seahawks (W) OT	44-27-365-0-1
11/3/13 9/15/13	Nick Foles at Raiders (W) Michael Vick vs. Chargers (L)	28-22-406-7-0 36-23-428-2-0	11/10/91 12/18/89	Jim McMahon at Browns (W) R. Cunningham at Saints (L)	43-26-341-3-1 39-19-306-2-2
12/23/12	Nick Foles* vs. Redskins (L)	48-32-345-1-1	10/2/89	R. Cunningham at Bears (L)	62-32-401-1-4
12/23/12	Nick Foles* at Buccaneers (W)	51-32-381-2-0	9/17/89	R. Cunningham at Redskins (W)	46-34-447-5-1
10/14/12	Michael Vick vs. Lions (L)	46-28-311-2-2	12/31/88	R. Cunningham at Bears (L)	54-27-407-0-3
9/16/12	Michael Vick vs. Ravens (W)	32-23-371-1-2	11/6/88	R. Cunningham vs. Rams (W)	39-22-323-3-0
9/9/12	Michael Vick at Browns (W)	56-29-317-2-4	10/10/88		41-31-369-3-0
1/1/12	Michael Vick vs. Redskins (W)	39-24-335-3-1	11/29/87	R. Cunningham at Patriots (W) OT	31-18-314-2-1
11/27/11	Vince Young vs. Patriots (L)	48-26-400-1-1	10/11/87	Scott Tinsley at Cowboys (L)	34-24-338-3-0
10/9/11	Michael Vick at Bills (L)	40-26-315-2-4	12/15/85	Ron Jaworski at Chargers (L)	48-29-334-1-3
10/2/11	Michael Vick vs. 49ers (L)	46-30-416-2-1	12/1/85	Ron Jaworski vs. Vikings (L)	42-23-320-2-1
12/2/10	Michael Vick vs. Texans (W)	33-22-302-2-1	11/3/85	Ron Jaworski at 49ers (L)	48-24-394-1-3
11/28/10	Michael Vick at Bears (L)	44-29-333-2-1	10/20/85	Ron Jaworski vs. Cowboys (W)	35-22-380-1-0
11/15/10	Michael Vick at Redskins (W)	28-20-333-4-0	12/16/84	Joe Pisarcik at Falcons (L)	46-24-334-1-0
10/17/10	Kevin Kolb vs. Falcons (W)	29-23-326-3-1	10/28/84	Ron Jaworski vs. Cardinals (L)	38-22-340-2-3
12/27/09	Donovan McNabb vs. Broncos (W)		11/27/83	Ron Jaworski at Redskins (L)	36-19-333-3-1
12/20/09	Donovan McNabb vs. 49ers (W)	36-21-306-1-2	9/11/83	Ron Jaworski vs. Redskins (L)	37-24-326-1-2
11/15/09	Donovan McNabb at Chargers (L)	55-35-450-2-1	9/19/82	Ron Jaworski at Browns (W)	41-25-334-2-1
9/27/09	Kevin Kolb vs. Chiefs (W) Kevin Kolb vs. Saints (L)	34-24-327-2-0	9/12/82	Ron Jaworski vs. Redskins (L) OT	38-27-371-2-0
9/20/09 1/18/09	Donovan McNabb at Cardinals (L)	51-31-391-2-3 47-28-375-3-1	10/18/81	Ron Jaworski at Vikings (L) Ron Jaworski at Cowboys (L)	44-29-330-2-2 30-18-331-1-0
1/16/09	Donovan McNabb at Vikings (W)	34-23-300-1-1	11/9/80	Ron Jaworski at Cowboys (L)	32-21-323-3-0
1/4/07	Donovan NcNabb at Bengals (T) 0		12/16/73	Roman Gabriel at Redskins (L)	39-22-302-1-1
11/2/08	Donovan McNabb at Seahawks (W		12/10/73	Roman Gabriel at 49ers (L)	55-28-322-2-1
9/7/08	Donovan McNabb vs. Rams (W)	33-21-361-3-0	10/14/73	Roman Gabriel at Cardinals (W)	45-29-379-3-0
12/30/07	Donovan McNabb vs. Bills (W)	41-29-345-1-1	9/19/71	Pete Liske at Bengals (L)	40-20-301-2-3
11/25/07	A.J. Feeley at Patriots (L)	42-27-345-3-3	9/28/69	Norm Snead vs. Steelers (W)	30-22-335-5-1
10/28/07	Donovan McNabb at Vikings (W)	36-23-333-1-0	11/19/67	Norm Snead vs. Saints (W)	27-19-309-4-2
	3 · · ·			* - denotes rookie	

* - denotes rookie

ALL-TIME 300-YARD PASSING GAMES

<u>Date</u>	Player/Opponent/Result	Att-Cmp-Yd-TD-INT
10/22/67	Norm Snead at Cardinals (L)	32-16-321-2-2
9/17/67	Norm Snead vs. Redskins (W)	27-18-301-2-0
12/5/65	Norm Snead vs. Cowboys (L)	43-20-320-0-1
11/14/65	Norm Snead vs. Redskins (W)	28-21-311-0-1
11/7/65	Norm Snead at Browns (L)	36-18-362-3-2
10/17/65	King Hill at Giants (L)	41-23-321-3-4
12/13/64	Norm Snead at Cardinals (L)	31-15-301-3-2
10/13/63	Sonny Jurgensen at Redskins (W)	29-17-315-4-2
9/15/63	Sonny Jurgensen vs. Steelers (T)	26-16-322-3-2
12/16/62	Sonny Jurgensen at Cardinals (L)	34-15-419-5-3
11/25/62	Sonny Jurgensen vs. Cowboys (W)	21-13-342-1-2
12/17/61	Sonny Jurgensen at Lions (W)	42-27-403-3-2
12/10/61	Sonny Jurgensen vs. Giants (L)	31-16-367-3-2
11/26/61	Sonny Jurgensen vs. Cowboys (W)	23-16-351-5-2
10/29/61	Sonny Jurgensen at Redskins (W)	41-27-436-3-2
10/1/61	Sonny Jurgensen vs. Cardinals (L)	36-24-399-3-2
9/23/62	Sonny Jurgensen vs. Giants (L)57-	33-396-1-3 11/16/58
Norm Van	Brocklin vs. Cardinals(W)	29-19-318-2-1
10/1/55	Bobby Thomason vs. Redskins (L)	37-25-349-4-0
11/28/54	Adrian Burk vs. Redskins (W)	28-17-345-5-1
12/13/53	Bobby Thomason vs. Browns (W)	35-23-331-3-0
11/15/53	Bobby Thomason vs. Colts (W)	37-18-329-3-5
11/8/53	Bobby Thomason vs. Giants (W)	44-22-437-4-1

^{* -} denotes rookie

<u>Underline</u> - denotes playoff game

М	OST 300-YARD PASSING GAMES, Career
1.	Donovan McNabb
2.	Carson Wentz
3.	Randall Cunningham
4t.	· · · · · · · · · · · · · · · · · · ·
	Ron Jaworski
6t.	
	Sonny Jurgensen
	*includes playoff games
м	OST 300-YARD PASSING GAMES, Season
1t.	Carson Wentz (2018)
	Sam Bradford (2015)
	Donovan McNabb (2004)
	Sonny Jurgensen (1961)
5t.	, ,
	Carson Wentz (2016) - rookie
	Mark Sanchez (2014)
	Nick Foles (2014)
	Donovan McNabb (2006 and 2005) 4
	Randall Cunningham (1994)4
	Ron Jaworski (1985) 4
	*regular season only
C	ONSECUTIVE 300-YARD PASSING GAMES
1t.	
	Mark Sanchez (2014)
	Nick Foles (2014)
	Michael Vick (2011-12)
	Donovan McNabb (2005)
М	OST 400-YARD PASSING GAMES, Career
1.	Nick Foles
2t.	Michael Vick 3
	Randall Cunningham
	Sonny Jurgensen 3
5.	Donovan McNabb
	*includes playoff games
M	OST 400-YARD PASSING GAMES, Season
1t.	Nick Foles (2013)
	Randall Cunningham (1989)
	Sonny Jurgensen (1961)
	*regular season only

100-100-300 PERFORMANCES IN SAME GAME

<u>Date</u>	100-yd. Rusher (yards)	100-yd. Receiver (yards)	300-yd. Passer (yards)
9/23/07 vs. Det.	Brian Westbrook (110)	Kevin Curtis (221), Brian Westbrook (111)	Donovan McNabb (381)
10/22/06 at TB	Brian Westbrook (101)	Brian Westbrook (113)	Donovan McNabb (302)
10/1/00 vs. Atl.	Brian Mitchell (105)	Torrance Small (122)	Donovan McNabb (311)
12/13/92 at Sea.	Herschel Walker (111)	Fred Barnett (161)	Randall Cunningham (365)
11/29/87 at NE	Anthony Toney (123)	Mike Quick (121)	Randall Cunningham (314)
11/7/65 at Cle.	Timmy Brown (186)	Pete Retzlaff (151)	Norm Snead (362)
11/25/62 vs. Dal.	Timmy Brown (107)	Pete Retzlaff (113), Tommy McDonald (108)	Sonny Jurgensen (342)
11/15/53 vs. Bal.	Don Johnson (100)	Pete Pihos (118), Bobby Walston (110)	Bobby Thomason (329)

ALL-TIME 100-YARD RUSHING GAMES

Date	Player/Opponent/Result	Att-Yds-LG-TD	 10/28/02	Donovan McNabb vs. Giants (W)	8-107-40t-1
10/1/17	LeGarrette Blount at LA Chargers (W)	16-136-68-0	10/20/02	Duce Staley vs. Buccaneers (W)	24-152-57-0
12/18/16	Ryan Mathews at Ravens (L)	20-128-19-1	10/6/02	Donovan McNabb at Jaguars (L)	12-100-26-1
11/13/16	Ryan Mathews vs. Falcons (W)	19-109-21-2	11/18/01	Duce Staley at Cowboys (W)	26-102-18-0
10/19/15	DeMarco Murray vs. Giants (W)	21-112-21-1	11/11/01	Duce Staley vs. Vikings (W)	17-146-44t-1
9/27/15	Ryan Mathews at Jets (W)	24-108-27-0	10/7/01	Correll Buckhalter* vs. Cardinals (L)	21-134-37-0
11/27/14	LeSean McCoy at Cowboys (W)	25-159-38t-1	11/26/00	Donovan McNabb at Redskins (W)	11-125-54-1
11/23/14	LeSean McCoy vs. Titans (W)	21-130-53-1	10/1/00	Brian Mitchell vs. Falcons (W)	2-105-85t-1
11/2/14	LeSean McCoy at Texans (W)	24-117-26-0	9/3/00	Duce Staley at Cowboys (W)	26-201-60-1
10/12/14	LeSean McCoy vs. Giants (W)	22-149-28-0	11/14/99	Duce Staley vs. Redskins (W)	28-122-20t-1
12/29/13	LeSean McCover Reason (M)	27-131-20-0	11/7/99	Duce Staley at Panthers (L)	17-140-29-1
12/22/13 12/22/13	LeSean McCoy vs. Bears (W)	18-133-19-2	10/17/99 10/10/99	Duce Staley at Bears (W)	23-101-26-0
12/22/13	Bryce Brown vs. Bears (W) LeSean McCoy vs. Lions (W)	9-115-65t-1 29-217-57t-2	9/12/99	Duce Staley vs. Cowboys (W) Duce Staley vs. Cardinals (L)	22-110-19-0 21-111-24t-1
11/10/13	LeSean McCoy at Packers (W)	25-155-30-0	12/13/98	Duce Staley vs. Cardinals (L) OT	30-141-30t-1
10/13/13	LeSean McCoy at Packers (W)	25-116-19-0	11/8/98	Charlie Garner vs. Lions (W)	16-129-40-1
9/19/13	LeSean McCoy vs. Chiefs (L)	20-158-41t-1	12/21/97	Charlie Garner at Redskins (L)	18-115-26-2
9/9/13	LeSean McCoy at Redskins (W)	31-184-34t-1	10/5/97	Ricky Watters vs. Redskins (W)	31-104-13-2
12/2/12	Bryce Brown* at Cowboys (L)	24-169-39-2	9/15/97	Ricky Watters at Cowboys (L)	20-106-20-0
11/26/12	Bryce Brown* vs. Panthers (L) - first start		12/1/96	Ricky Watters vs. Giants (W)	29-104-11-0
11/5/12	LeSean McCoy at Saints (L)	19-119-34-0	11/3/96	Ricky Watters at Cowboys (W)	24-116-17-1
9/30/12	LeSean McCoy vs. Giants (W)	23-123-34-0	10/20/96	Ricky Watters vs. Dolphins (W)	25-173-49t-1
9/9/12	LeSean McCoy at Browns (W)	20-110-22-0	10/13/96	Ricky Watters at Giants (W)	27-110-11-0
12/18/11	LeSean McCoy vs. Jets (W)	18-102-33t-3	9/22/96	Ricky Watters at Falcons (W)	26-121-56t-2
11/20/11	LeSean McCoy at Giants (W)	23-113-60-0	9/15/96	Ricky Watters vs. Lions (W)	27-153-52-1
10/30/11	LeSean McCoy vs. Cowboys (W)	30-185-34-2	12/10/95	Ricky Watters vs. Cowboys (W)	33-112-15-1
10/16/11	LeSean McCoy at Redskins (W)	28-126-21-1	11/26/95	Ricky Watters at Redskins (W)	25-124-25-2
9/25/11	LeSean McCoy vs. Giants (L)	24-128-21-1	10/15/95	Ricky Watters at Giants (W)	30-122-14-1
9/11/11	LeSean McCoy at Rams (W)	15-122-49t-1	10/8/95 10/8/95	Ricky Watters vs. Redskins (W) OT	25-139-24-0
12/19/10 12/12/10	Michael Vick (QB) at Giants (W) LeSean McCoy at Cowboys (W)	10-130-35-1 16-149-56-0	10/8/93	Charlie Garner vs. Redskins (W) OT Charlie Garner* vs. Redskins (W)	9-120-55t-3 28-122-12-0
11/21/10	LeSean McCoy vs. Giants (W)	14-111-50t-1	10/7/74	Charlie Garner* at 49ers (W)	16-111-28t-2
11/15/10	Jerome Harrison at Redskins (W)	11-109-50t-1	1/3/93	Heath Sherman at Saints (W)	21-105-16-1
9/19/10	LeSean McCoy at Lions (W)	16-120-46t-3	12/27/92	Herschel Walker vs. Giants (W)	16-104-38-0
9/12/10	Michael Vick (QB) vs. Packers (L)	11-103-31-0	12/13/92	Herschel Walker at Seahawks (W) OT	23-111-18-1
12/7/08	Brian Westbrook at Giants (W)	33-131-30t-1	12/6/92	Randall Cunningham vs. Vikings (W)	12-121-30-2
11/27/08	Brian Westbrook vs. Cardinals (W)	22-110-17-2	11/22/92	Heath Sherman at Giants (W)	17-109-30t-1
10/26/08	Brian Westbrook vs. Falcons (W)	22-167-39t-2	10/25/92	Herschel Walker vs. Cardinals (W)	20-112-36-0
12/23/07	Brian Westbrook at Saints (W)	17-100-21-0	9/13/92	Herschel Walker at Cardinals (W)	28-115-20-0
12/9/07	Brian Westbrook vs. Giants (L)	20-116-21-0	9/6/92	Herschel Walker vs. Saints (W)	26-112-32-0
11/18/07	Brian Westbrook vs. Dolphins (W)	32-148-36-0	11/12/90	Heath Sherman vs. Redskins (W)	35-124-22-0
11/11/07	Brian Westbrook at Redskins (W)	20-100-13-1	11/4/90	Randall Cunningham vs. Patriots (W)	8-124-52t-1
10/14/07	Brian Westbrook at Jets (W)	20-120-22-0	11/4/90	Heath Sherman vs. Patriots (W)	24-113-17-0
9/30/07 9/23/07	Correll Buckhalter at Giants (L) Brian Westbrook vs. Lions (W)	17-103-17-0	9/23/90 12/27/87	Anthony Toney at Rams (W) Keith Byars vs. Bills (W)	24-103-20-0 23-102-22-0
1/13/07	Brian Westbrook at Saints (L)	14-110-25t-2 13-116-62t-2	11/29/87	Anthony Toney at Patriots (W) OT	24-123-36-1
1/7/07	Brian Westbrook vs. Giants (W)	20-141-49-1	12/7/86	Keith Byars* vs. Cardinals (T) OT	24-127-32-0
12/25/06	Brian Westbrook at Cowboys (W)	26-122-16-0	11/16/86	Randall Cunningham vs. Lions (L)	14-110-20-0
11/26/06	Brian Westbrook at Colts (L)	20-124-21-1	12/22/85	Earnest Jackson at Vikings (W)	25-106-59-2
11/19/06	Brian Westbrook vs. Titans (L)	22-102-27-0	11/17/85	Earnest Jackson at Cardinals (W)	34-162-51t-1
11/12/06	Brian Westbrook vs. Redskins (W)	22-113-21-0	10/13/85	Earnest Jackson vs. Cardinals (W)	27-103-13-0
10/22/06	Brian Westbrook at Buccaneers (L)	13-101-23-0	12/9/84	Wilbert Montgomery vs. Patriots (W)	19-100-14-1
9/24/06	Brian Westbrook at 49ers (W)	8-117-71t-2	12/19/82	Wilbert Montgomery vs. Oilers (W)	17-147-90t-3
12/11/05	Ryan Moats* vs. Giants (L) OT	11-114-40t-2	12/20/81	Wilbert Montgomery vs. Cardinals (W)	13-108-41-1
11/27/05	Brian Westbrook vs. Packers (W)	20-120-27t-1	12/6/81	Wilbert Montgomery at Redskins (L)	27-116-13-0
10/3/04	Brian Westbrook at Bears (W)	22-119-29-0	11/22/81	Wilbert Montgomery vs. Giants (L)	25-102-24-0
9/12/04	Brian Westbrook vs. Giants (W)	17-119-50-0	11/15/81	Wilbert Montgomery vs. Colts (W)	22-115-13-2
1/11/04	Donovan McNabb vs. Packers (W)	11-107-41-0	11/8/81	Wilbert Montgomery at Cardinals (W)	20-118-23-0
12/7/03 10/26/03	Correll Buckhalter vs. Cowboys (W) Correll Buckhalter vs. Jets (W)	13-115-64t-1 15-100-21-2	10/25/81 9/17/81	Wilbert Montgomery vs. Buccaneers (W) Wilbert Montgomery at Bills (W)	22-119-12-1 27-125-15-0
10/26/03	Duce Staley at Seahawks (W)	21-100-21t-1	9/13/81	Wilbert Montgomery vs. Patriots (W)	18-137-41-0
11/17/02	Duce Staley vs. Cardinals (W)	31-135-13-0	1/11/81	Wilbert Montgomery vs. Cowboys (W)	26-194-55-1
10/28/02	Duce Staley vs. Giants (W)	24-126-23-0	9/14/80	Wilbert Montgomery at Vikings (W)	20-169-72t-2
,	,,			* - denotes rookie <u>; Underline</u> - denote:	
					, ,

ALL-TIME 100-YARD RUSHING GAMES

Data	Discour (Occurs on a 1/D a soul)	Au VI- IO TO I
<u>Date</u> 12/2/79	Player/Opponent/Result Wilhort Montgomory vs. Lions (W)	Att-Yds-LG-TD 22-108-20-1
12/2//9	Wilbert Montgomery vs. Lions (W) Leroy Harris at Packers (W)	9-137-80-0
11/23/77	Wilbert Montgomery vs. Cardinals (W)	26-118-52-0
11/12/79	Wilbert Montgomery at Cowboys (W)	25-127-37t-1
11/4/79	Wilbert Montgomery vs. Browns (L)	30-197-62t-1
10/14/79	Wilbert Montgomery at Cardinals (W)	25-117-13-1
10/7/79	Wilbert Montgomery vs. Redskins (W)	22-127-24-3
9/23/79	Wilbert Montgomery at Giants (W)	29-126-12-0
12/17/78	Wilbert Montgomery vs. Giants (W)	25-130-47-2
12/17/78	Mike Hogan vs. Giants (W)	22-100-18-0
12/3/78	Wilbert Montgomery at Vikings (L)	24-115-36-1
10/15/78	Wilbert Montgomery vs. Redskins (W)	25-125-24-1
10/1/78	Wilbert Montgomery at Colts (W)	25-144-14-1
9/24/78	Wilbert Montgomery vs. Dolphins (W)	25-111-12-0
9/17/78	Wilbert Montgomery at Saints (W)	18-104-19-0
12/18/77	Wilbert Montgomery* vs. Jets (W)	22-103-27-2
10/9/77	Herb Lusk at Giants (W)	17-117-70-2
12/12/76	Tom Sullivan vs. Seahawks (W)	23-121-26-2
12/12/76	Mike Hogan* vs. Seahawks (W)	19-104-18-0
9/27/76	Mike Hogan* vs. Redskins (L) OT Tom Sullivan vs. Giants (W)	22-100-32-0
11/25/73 10/7/73	Tom Sullivan vs. Glants (W) Tom Sullivan at Bills (L)	32-156-27-1 26-155-30-0
10/7/73	Norm Bulaich at Bills (L)	13-104-20-0
9/23/73	Tom Sullivan at Giants (T)	18-100-14-1
12/21/69	Cyril Pinder at 49ers (L)	25-128-29-1
12/21/67	Tom Woodeshick vs. Redskins (L)	20-102-21-0
11/16/69	Tom Woodeshick vs. Rams (L)	25-130-21-1
12/8/68	Tom Woodeshick vs. Saints (W)	18-122-30-1
9/22/68	Tom Woodeshick vs. Giants (L)	15-129-54-1
10/29/67	Tom Woodeshick vs. Cowboys (W)	20-101-26-1
10/8/67	Tom Woodeshick at Falcons (W)	20-129-41-1
12/18/66	Tom Woodeshick at Redskins (W)	27-105-21-2
12/4/66	Jack Concannon vs. Steelers (W)	15-129-29-1
10/23/66	Timmy Brown at Giants (W)	21-100-24-0
9/18/66	Izzy Lang vs. Falcons (W)	16-114-39-1
11/28/65	Timmy Brown at Cardinals (W)	18-180-43-1
11/7/65	Timmy Brown at Browns (L)	16-186-54-1
11/22/64	Earl Gros vs. Cardinals (L)	21-103-22-0
11/15/64	Earl Gros at Cowboys (W)	16-118-47-0
10/18/64	Ollie Matson at Giants (W)	19-100-54-2
10/11/64	Timmy Brown at Redskins (L)	14-101-36-2
10/4/64	Timmy Brown vs. Steelers (W)	16-116-33-0 19-129-47-0
10/4/64 11/25/62	Earl Gros vs. Steelers (W) Timmy Brown vs. Cowboys (W)	17-127-47-0
10/23/60	Clarence Peaks at Browns (W)	13-102-57-0
11/1/59	Bill Barnes vs. Redskins (W)	13-162-37-6
10/25/59	Bill Barnes at Cardinals (W)	23-111-22-2
11/29/53	Don Johnson* at Giants (L)	13-121-63-1
11/15/53	Don Johnson* vs. Colts (W)	11-100-66-2
12/2/51	Frank Ziegler at Redskins (W)	20-136-28-0
11/19/50	Frank Ziegler vs. Cardinals (L)	18-113-52-0
11/12/50	Steve Van Buren at Redskins (W)	23-108-23-1
10/15/50	Toy Ledbetter* at Colts (W)	23-107-14-1
10/7/50	Frank Ziegler vs. Rams (W)	17-106-38-1
12/18/49	Steve Van Buren at Rams (W)	31-196-49-0
11/27/49	Steve Van Buren vs. Steelers (W)	27-205-41-0
11/20/49	Steve Van Buren vs. NY Bulldogs (W)	35-174-38-2
10/30/49	Steve Van Buren at Steelers (W)	17-103-31-2
10/23/49	Bosh Pritchard vs. Redskins (W)	11-128-77-1
10/3/49	Steve Van Buren at Lions (W)	33-135-12-2
11/21/48	Steve Van Buren vs. Redskins (W)	29-171-21-1

11/14/48	Steve Van Buren vs. Boston Yanks (W)	16-137-28-0
11/7/48	Steve Van Buren at Giants (W)	25-143-20-2
10/31/48	Steve Van Buren at Steelers (W)	22-109-21-1
11/2/47	Steve Van Buren at Redskins (W)	17-138-37-2
10/19/47	Steve Van Buren at Steelers (L)	21-133-45-0
10/5/47	Steve Van Buren vs. Giants (W)	16-105-28-0
11/24/46	Steve Van Buren vs. Redskins (L)	25-130-58-0
12/9/45	Steve Van Buren vs. Boston Yanks (W)	22-100-29-3
12/2/45	Steve Van Buren at Giants (L)	19-100-32-2
11/18/45	Steve Van Buren vs. Steelers (W)	19-107-24-2
11/11/45	Steve Van Buren vs. Giants (W)	19-129-28-2
11/5/44	Steve Van Buren* at Tigers (W)	12-129-70-2
11/28/43	Jack Hinkle at Redskins (W)	26-117-14-1
11/21/43	Jack Hinkle vs. Lions (W)	13-132-56-1
11/15/42	Bosh Pritchard* at Dodgers (W)	14-104-26-0
9/13/36	Swede Hanson vs. Giants (W)	15-107-NA-0
11/11/34	Swede Hanson vs. Dodgers (L)	17-118-NA-0
11/6/34	Swede Hanson vs. Reds (W)	18-190-NA-2
9/16/34	Swede Hanson at Packers (L)	13-116-NA-1

^{* -} denotes rookie<u>: Underline</u> - denotes playoff game

MOST 100-YARD RUSHING GAMES, Career *includes playoff games MOST 200-YARD RUSHING GAMES, Career 1t. LeSean McCoy, Duce Staley and Steve Van Buren . . 1 MOST 100-YARD RUSHING GAMES, Season 4. LeSean McCoy (2011) 6 Brian Westbrook (2007) 6 Brian Westbrook (2006) 6 Wilbert Montgomery (1978) 6 *regular season only

ALL-TIME 100 YARD RECEIVING GAMES

<u>Date</u>	Player/Opponent/Result	Yds (Rec, TD)	10/17/10	Jeremy Maclin vs. Falcons (W)	159 (7, 2)
9/15/19	Nelson Agholor at Falcons (L)	107 (8, 1)	10/3/10	LeSean McCoy (RB) vs. Redskins (L)	110 (12, 0)
9/8/19	DeSean Jackson vs. Redskins (W)	154 (8, 2)	9/26/10	DeSean Jackson at Jaguars (W)	153 (5, 1)
	Nelson Agholor vs. Texans (W)	116 (5, 1)	9/19/10	DeSean Jackson at Lions (W)	135 (4, 1)
	Zach Ertz vs. Texans (W)	110 (12, 2)	1/9/10	Jeremy Maclin* at Cowboys (L)	146 (7, 1)
	Alshon Jeffery at LA Rams (W) Zach Ertz vs. Cowboys (L)	160 (8, 0) 145 (14, 2)	12/27/09	Brent Celek (TE) vs. Broncos (W) DeSean Jackson vs. 49ers (W)	121 (4, 1) 140 (6, 1)
	Zach Ertz vs. Cowboys (L) Zach Ertz vs. Panthers (L)	138 (9, 0)	l	DeSean Jackson at Giants (W)	178 (6, 1)
10/21/18	Zach Ertz vs. Vikings (L)	110 (10, 1)		DeSean Jackson at Bears (W)	107 (8, 1)
9/30/18	Zach Ertz at Titans (L)	112 (10, 0)	11/15/09	Jason Avant at Chargers (L)	156 (8, 0)
9/30/18	Alshon Jeffery at Titans (L)	105 (8, 1)	10/11/09	Jeremy Maclin* vs. Buccaneers (W)	142 (6, 2)
2/4/18	Corey Clement* vs. Patriots	100 (4, 1)	9/27/09	DeSean Jackson vs. Chiefs (W)	149 (6, 1)
12/10/17	Torrey Smith at LA Rams (W)	100 (6, 0)	9/27/09	Brent Celek (TE) vs. Chiefs (W)	104 (8, 1)
12/3/17	Nelson Agholor at Seahawks (L)	141 (7, 1)	9/20/09	Brent Celek (TE) vs. Saints (L)	104 (8, 0)
11/26/17	Zach Ertz (TE) vs. Bears (W)	103 (10, 1)	9/20/09	DeSean Jackson vs. Saints (L)	101 (4, 1)
1/1/17	Zach Ertz (TE) vs. Cowboys (W)	139 (13, 2)	1/18/09	Kevin Curtis at Cardinals (L)	122 (4, 0)
	Zach Ertz (TE) vs. Redskins (L)	112 (10, 0)	12/15/08	Jason Avant vs. Browns (W)	101 (5, 0)
9/25/16	Darren Sproles (RB) vs. Steelers (W)	128 (6, 1)	11/2/08	Brent Celek (TE) at Seahawks (W)	131 (6, 0)
9/11/16	Jordan Matthews vs. Browns (W)	114 (7, 1)	9/15/08	DeSean Jackson* at Cowboys (L)	110 (6, 0)
1/3/16	Zach Ertz (TE) at Giants (W)	152 (9, 0)	9/7/08	Hank Baskett vs. Rams (W)	102 (2, 1)
	Zach Ertz (TE) vs. Redskins (L)	122 (13, 0)	9/7/08	DeSean Jackson* vs. Rams (W) - first start	
12/26/15	Jordan Matthews vs. Redskins (L)	104 (6, 1)	9/7/08	Greg Lewis vs. Rams (W)	104 (5, 0)
12/20/15 11/15/15	Jordan Matthews vs. Cardinals (L) Brent Celek (TE) vs. Dolphins (L)	159 (8, 1) 134 (4, 0)	12/2/07 10/28/07	Kevin Curtis vs. Seahawks (L) Reggie Brown at Vikings (W)	111 (6, 1) 105 (8, 0)
11/8/15	Jordan Matthews at Cowboys (W)	133 (9, 1)	10/28/07	Kevin Curtis at Jets (W)	121 (5, 1)
9/14/15	Jordan Matthews at Falcons (L)	102 (10, 0)	9/23/07	Kevin Curtis at Sets (W)	221 (11, 3)
12/28/14	Jordan Matthews* at Giants (W)	105 (8, 1)	9/23/07	Brian Westbrook (RB) vs. Lions (W)	111 (5, 1)
	Zach Ertz (TE) at Redskins (L)	115 (15, 0)	,,,,,,,,,,,,,,,,,,,,,,,,,,,,,,,,,,,,,,,	Westbrook also 14-110-2TDs rushing	(0, .,
11/27/14	Jeremy Maclin at Cowboys (W)	108 (8, 0)	1/13/07	Donté Stallworth at Saints (L)	100 (3, 1)
11/16/14	Jordan Matthews* at Packers (L)	107 (5, 1)	12/31/06	Hank Baskett* vs. Falcons (W)	177 (7, 1)
11/10/14	Jordan Matthews* vs. Panthers (W)	138 (7, 2)	12/4/06	Donté Stallworth vs. Panthers (W)	111 (4, 1)
11/10/14	Brent Celek (TE) vs. Panthers (W)	116 (5, 0)	11/12/06	Donté Stalllworth vs. Redskins (W)	139 (6, 1)
11/2/14	Jeremy Maclin at Texans (W)	158 (6, 2)	10/22/06	Brian Westbrook (RB) at Bucs (L)	113 (7, 1)
10/26/14	Jeremy Maclin at Cardinals (L)	187 (12, 2)		Westbrook also 13-101-0TDs rushing	
9/21/14	Jeremy Maclin vs. Redskins (W)	154 (8, 1)	10/15/06	Reggie Brown at Saints (W)	121 (6, 1)
9/15/14	Darren Sproles (RB) at Colts (W)	152 (7, 0)	10/8/06	Hank Baskett* vs. Cowboys (W)	112 (3, 1)
	DeSean Jackson at Vikings (L)	195 (10, 1)	9/24/06 9/17/06	Reggie Brown at 49ers (W)	106 (5, 0)
11/10/13 11/3/13	Riley Cooper at Packers (W) DeSean Jackson at Raiders (W)	102 (3, 2) 150 (5, 1)	9/17/06	L.J. Smith (TE) vs. Giants (L) OT Donté Stallworth at Texans (W)	111 (7, 0) 141 (6, 1)
11/3/13	Riley Cooper at Raiders (W)	139 (5, 3)	10/30/05	Terrell Owens at Broncos (L)	154 (3, 1)
10/13/13	Riley Cooper at Buccaneers (W)	120 (4, 1)	10/2/05	Terrell Owens at Chiefs (W)	171 (11, 1)
10/6/13	DeSean Jackson at Giants (W)	132 (7, 1)	9/25/05	Brian Westbrook (RB) vs. Raiders (W)	140 (6, 1)
9/15/13	DeSean Jackson vs. Chargers (L)	193 (9, 1)	9/18/05	L.J. Smith (TE) vs. 49ers (W)	119 (9, 1)
9/15/13	LeSean McCoy (RB) vs. Chargers (L)	114 (5, 0)	9/18/05	Terrell Owens vs. 49ers (W)	143 (5, 2)
9/9/13	DeSean Jackson at Redskins (W)	104 (7, 1)	9/12/05	Terrell Owens at Falcons (L)	112 (7, 0)
12/23/12	Jeremy Maclin vs. Redskins (L)	116 (8, 1)	2/6/05	Terrell Owens vs. Patriots (L)	122 (9, 0)
12/9/12	Jason Avant at Buccaneers (W)	133 (7, 0)	12/5/04	Terrell Owens vs. Packers (W)	161 (8, 1)
12/9/12	Jeremy Maclin at Buccaneers (W)	104 (9, 1)	12/5/04	Brian Westbrook (RB) vs. Packers (W)	156 (11, 3)
11/5/12	DeSean Jackson at Saints (L)	100 (3, 1)	11/21/04	Todd Pinkston vs. Redskins (W)	106 (5, 0)
10/14/12	Jeremy Maclin vs. Lions (L)	130 (6, 1)	11/15/04	Terrell Owens at Cowboys (W)	134 (6, 3)
9/16/12 9/16/12	Brent Celek (TE) vs. Ravens (W) DeSean Jackson vs. Ravens (W)	157 (8, 0) 114 (7, 0)	10/31/04 10/24/04	Terrell Owens vs. Ravens (W) Terrell Owens at Browns (W) 0T	101 (8, 1) 109 (4, 2)
1/1/12	Jeremy Maclin vs. Redskins (W)	105 (8, 0)	10/24/04	Todd Pinkston at Browns (W) OT	107 (4, 2)
12/18/11	Brent Celek (TE) vs. Jets (W)	156 (5, 1)	10/24/04	Terrell Owens vs. Panthers (W)	123 (4, 0)
11/27/11	Jason Avant vs. Patriots (L)	110 (8, 1)	10/3/04	Terrell Owens at Bears (W)	110 (8, 1)
10/16/11	Jeremy Maclin at Redskins (W)	101 (5, 0)	9/26/04	Terrell Owens at Lions (W)	107 (6, 1)
10/9/11	Jason Avant at Bills (L)	139 (9, 0)	12/21/03	Todd Pinkston vs. 49ers (L) OT	121 (5, 1)
10/2/11	DeSean Jackson vs. 49ers (L)	171 (6, 0)	9/22/02	Antonio Freeman vs. Cowboys (W)	118 (6, 1)
9/18/11	Jeremy Maclin at Falcons (L)	171 (13, 2)	9/16/02	James Thrash at Redskins (W)	107 (6, 1)
9/11/11	DeSean Jackson at Rams (W)	102 (6, 1)	12/30/01	James Thrash vs. Giants (W)	143 (7, 1)
12/12/10	DeSean Jackson at Cowboys (W)	210 (4, 1)	12/22/01	Duce Staley (RB) at 49ers (L)	103 (9, 0)
11/21/10	Jeremy Maclin vs. Giants (W)	120 (9, 0)	9/23/01	James Thrash at Seahawks (W)	165 (10, 2)
11/7/10	DeSean Jackson vs. Colts (W)	109 (7, 1)	12/10/00	Chad Lewis (TE) at Browns (W)	100 (5, 0)
			l	* - denotes rookie <u>; Underline</u> - denotes pl	ayorr game

ALL-TIME 100-YARD RECEIVING GAMES

<u>Date</u>	Player/Opponent/Result	Yds (Rec, TD)	11/3/85	Mike Quick at 49ers (L)	146 (6, 1)
10/1/00	Torrance Small vs. Falcons (W)	122 (4, 1)	10/27/85	Mike Quick vs. Bills (W)	117 (8, 1)
10/31/99	Torrance Small vs. Giants (L) OT	119 (4, 1)	10/20/85	Kenny Jackson vs. Cowboys (W)	134 (6, 1)
11/30/97 11/23/97	Irving Fryar vs. Bengals (W)	122 (7, 0)	10/13/85	Herman Hunter* (RB) vs. Cardinals (W)	120 (6, 1)
11/23/77	Irving Fryar vs. Steelers (W) Irving Fryar vs. 49ers (L)	116 (7, 1) 138 (9, 0)	10/6/85 12/16/84	John Spagnola (TE) at Saints (L) Mike Quick at Falcons (L)	124 (12, 2) 135 (7, 1)
10/12/97	Irving Fryar vs. 47ers (L) Irving Fryar at Jaguars (L)	124 (10, 3)	12/16/64	John Spagnola (TE) vs. Cowboys (L)	133 (7, 1)
9/28/97	Irving Fryar at Jaguars (L)	124 (10, 3)	11/25/84	Mike Quick at Cardinals (L)	107 (8, 1)
9/7/97	Irving Fryar at Vikings (E) Irving Fryar vs. Packers (W)	125 (7, 1)	11/4/84	Mike Quick at Lions (T) OT	110 (5, 1)
8/31/97	Michael Timpson at Giants (L)	125 (9, 0)	10/28/84	Mike Quick vs. Cardinals (L)	170 (6, 1)
11/24/96	Irving Fryar at Cardinals (L)	131 (7, 0)	9/2/84	Mike Quick at Giants (L)	147 (8, 1)
11/17/96	Chris T. Jones vs. Redskins (L)	103 (7, 1)	12/18/83	Harold Carmichael at Cardinals (L)	102 (5, 0)
11/3/96	Irving Fryar at Cowboys (W)	120 (9, 1)	11/27/83	Melvin Hoover at Redskins (L)	128 (4,0)
10/27/96	Irving Fryar vs. Panthers (W)	143 (7, 0)	11/27/83	Mike Quick at Redskins (L)	104 (5, 2)
10/20/96	Irving Fryar vs. Dolphins (W)	116 (8, 4)	11/6/83	Mike Quick vs. Cowboys (L)	120 (7, 1)
9/15/96	Chris T. Jones vs. Lions (W)	121 (9, 1)	10/2/83	Mike Quick at Falcons (W)	122 (4, 1)
12/30/95	Fred Barnett vs. Lions (W)	109 (8, 1)	9/25/83	Mike Quick vs. Cardinals (L)	133 (6, 0)
12/17/95	Calvin Williams vs. Cardinals (W)	105 (7, 1)	9/18/83	Mike Quick at Broncos (W)	152 (6, 1)
11/12/95	Fred Barnett vs. Broncos (W)	105 (7, 0)	9/11/83	Mike Quick vs. Redskins (L)	106 (4, 1)
12/24/94		122 (6, 0)	9/11/83	Harold Carmichael vs. Redskins (L)	108 (9, 0)
11/6/94	Fred Barnett vs. Cardinals (W)	173 (11, 2)	11/28/82	Harold Carmichael at Redskins (L)	109 (6, 1)
10/24/94	Fred Barnett vs. Oilers (W)	187 (5, 1)	9/19/82	Harold Carmichael at Browns (W)	100 (6, 0)
10/2/94	Calvin Williams at 49ers (W)	122 (9, 0)	11/8/81	Harold Carmichael at Cardinals (W)	103 (5, 2)
9/12/94	Fred Barnett vs. Bears (W)	102 (8, 0)	11/1/81	Harold Carmichael vs. Cowboys (L)	151 (5, 1)
1/3/94	James Joseph (RB) at 49ers (W) OT	109 (6, 0)	10/18/81	Harold Carmichael at Vikings (L)	109 (8, 1)
12/19/93	Calvin Williams at Colts (W)	105 (6, 1)	10/18/81	Wilbert Montgomery (RB) at Vikings (L)	143 (10, 1)
12/12/93 11/28/93	Herschel Walker (RB) vs. Bills (L) Herschel Walker (RB) at Redskins (W)	109 (11, 0) 103 (10, 0)	12/14/80 11/9/80	Charles Smith vs. Cardinals (W) Charles Smith at Saints (W)	134 (7, 0) 137 (9, 0)
9/19/93	Calvin Williams vs. Redskins (W)	181 (8, 3)	11/3/80	Charles Smith at Seahawks (W)	109 (5, 1)
1/3/93	Fred Barnett at Saints (W)	102 (4, 2)	9/28/80	Harold Carmichael at Cardinals (L)	108 (5, 0)
12/13/92	Fred Barnett at Sahawks (W) OT	161 (9, 0)	9/7/80	Harold Carmiachel vs. Broncos (W)	135 (3, 1)
9/20/92	Fred Barnett vs. Broncos (W)	102 (5, 1)	12/23/79	Harold Carmichael vs. Bears (W)	111 (6, 2)
9/20/92	Calvin Williams vs. Broncos (W)	108 (5, 2)	9/10/79	Harold Carmichael vs. Falcons (L)	127 (9, 0)
9/13/92	Fred Barnett at Cardinals (W)	193 (8, 2)	12/24/78	Charlie Smith at Falcons (L)	108 (7,0)
11/17/91	Fred Barnett vs. Bengals (W)	108 (6, 0)	12/3/78	Harold Carmichael at Vikings (L)	115 (4, 2)
11/10/91	Fred Barnett at Browns (W)	146 (8, 1)	11/19/78	Harold Carmichael at Giants (W)	105 (5, 0)
9/22/91	Roy Green vs. Steelers (W)	114 (6, 0)	10/29/78	Harold Carmichael vs. Cardinals (L)	126 (7, 1)
9/15/91	Fred Barnett at Cowboys (W)	111 (7, 1)	10/22/78	Keith Krepfle (TE) at Cowboys (L)	100 (4, 1)
9/1/91	Keith Byars (RB) at Packers (W)	111 (8, 1)	10/30/77	Harold Carmichael at Redskins (L)	116 (4, 1)
1/5/91	Keith Jackson (TE) vs. Redskins (L)	116 (5, 0)	11/9/75	Charles Smith vs. Cardinals (L)	102 (7, 0)
	Fred Barnett* vs. Packers (W)	108 (5, 0)	12/8/74	Charle Young (TE) at Giants (W)	103 (9, 1)
12/2/90	Fred Barnett* at Bills (L)	112 (2, 1)	11/17/74	Charle Young (TE) vs. Cardinals (L)	101 (7, 0)
11/25/90	Keith Byars (RB) vs. Giants (W)	128 (8, 0)	12/16/73	Harold Carmichael at Redskins (L)	111 (4, 0)
10/15/90	Fred Barnett* vs. Vikings (W)	114 (4, 1)	12/16/73	Charle Young* (TE) at Redskins (L)	104 (5, 1)
9/30/90 12/18/89	Keith Byars (RB) vs. Colts (L) Keith Byars (RB) at Saints (L)	133 (12, 0) 109 (6, 0)	12/9/73 12/2/73	Harold Carmichael vs. Jets (W) Charle Young* (TE) at 49ers (L)	146 (5, 1) 112 (6, 1)
10/2/89	Cris Carter at Bears (L)	113 (8, 0)	11/18/73	Charle Young* (TE) at 47ers (E) Charle Young* (TE) at Cowboys (L)	113 (4, 1)
9/17/89	Keith Byars (RB) at Redskins (W)	130 (8, 0)	11/11/73	Harold Carmichael vs. Falcons (L)	105 (6, 1)
9/17/89	Keith Jackson (TE) at Redskins (W)	126 (12, 3)	11/4/73	Charle Young* (TE) vs. Patriots (W)	108 (8, 2)
9/10/89	Mike Quick vs. Seahawks (W)	140 (6, 1)	10/14/73	Harold Carmichael at Cardinals (W)	187 (12, 2)
12/31/88	Keith Byars (RB) at Bears (L)	103 (9, 0)	9/30/73	Norm Bulaich vs. Redskins (L)	109 (6, 1)
12/31/88	Keith Jackson* (TE) at Bears (L)	142 (7, 0)	9/23/73	Harold Carmichael at Giants (T)	103 (5, 1)
10/10/88	Cris Carter vs. Giants (W)	162 (5, 1)	12/17/72	Harold Carmichael at Cardinals (L)	100 (5, 1)
9/18/88	Mike Quick at Redskins (L)	105 (4, 1)	11/26/72	Harold Jackson at Giants (L)	152 (5, 1)
12/20/87	Mike Quick at Jets (W)	148 (6, 2)	10/2/72	Harold Jackson vs. Giants (L)	138 (9, 0)
11/29/87	Mike Quick at Patriots (W) OT	121 (5, 2)	9/24/72	Harold Jackson vs. Browns (L)	131 (7, 1)
10/18/87	Otis Grant at Packers (L) OT	135 (7, 0)	9/17/72	Harold Jackson at Cowboys (L)	161 (9, 0)
10/11/87	Kevin Bowman at Cowboys (L)	123 (5, 1)	12/19/71	Harold Jackson at Giants (W)	145 (7, 1)
12/7/86	Mike Quick vs. Cardinals (T) OT	127 (5, 0)	12/12/71	Harold Jackson vs. Cardinals (W)	109 (4, 1)
11/30/86	Mike Quick at Raiders (W) OT	145 (8, 3)	11/28/71	Ben Hawkins vs. Redskins (L)	126 (7, 0)
9/21/86	Kenny Jackson vs. Broncos (L)	127 (5, 1)	11/21/71	Harold Jackson at Cardinals (W)	117 (8, 1)
12/1/85	Mike Quick vs. Vikings (L)	127 (8, 1)	9/19/71	Ben Hawkins at Bengals (L)	118 (7, 2)
11/10/85	Mike Quick vs. Falcons (W)	145 (3, 1)	i 11/1//U	Ben Hawkins at Cowboys (L)	105 (2, 1)
				* - denotes rookie <u>; Underline</u> - denotes	playoff game

ALL-TIME 100-YARD RECEIVING GAMES

Date						
127/169 Ben Hawkins vs. Redskins [L] 112 (4, 0) 101/161 Tommy McDonald vs. Cardinals [L] 127 (1, 0) 11/13/96 Barby Malstons vs. Cardinals [M] 127 (8, 0) 127/18/00 1	<u>Date</u>	Player/Opponent/Result	Yds (Rec, TD)	10/29/61	Tommy McDonald at Redskins (W)	141 (7, 1)
1/150/96 Gary Battman at Saints [L] 19 (4, 1) 10 1/61 18 18 19 17 18 19 17 18 19 19 19 19 19 19 19	10/11/70	Harold Jackson at Giants (L)	194 (7, 2)	10/29/61	Pete Retzlaff at Redskins (W)	125 (7, 2)
11/23/69 Harold Jackson at Cardinals	12/7/69	Ben Hawkins vs. Redskins (L)	112 (4, 0)	10/1/61	Tommy McDonald vs. Cardinals (L)	
11/9/69 Harold Jackson st. Saints (M) 105 (6, 0) 12/18/60 Peter Retzlaff at Redskins (M) 110 (5, 1) 10/18/99 Harold Jackson at Cowboys (L) 107 (3, 1) 12/11/60 Timmy Brown (RB) at Steelers (L) 12 (3, 1) 10/18/99 Harold Jackson at Cowboys (L) 138 (8, 1) 12/18/60 Peter Retzlaff at Cardinals (W) 123 (5, 1) 10/18/99 Gary Baltman vs. Cowboys (L) 138 (8, 0) 11/20/60 Bobby Walston at Giants (W) 123 (5, 1) 11/19/60 Bobby Walston at Giants (W) 123 (5, 1) 11/19/60 Feter Hait (TEI vs. Redskins (L) 108 (7, 0) 12/6/59 Tommy McDonald vs. Steelers (W) 141 (8, 3) 11/19/60 Feter Hait (TEI vs. Redskins (L) 108 (6, 1) 11/15/59 Peter Retzlaff vs. Cardinals (W) 132 (7, 2) 12/6/59 Tommy McDonald vs. Steelers (W) 131 (8, 4) 11/15/59 Peter Retzlaff vs. Cardinals (W) 122 (7, 2) 12/6/59 Tommy McDonald vs. Cardinals (W) 123 (8, 1) 12/18/63 Tommy McDonald vs. Cardinals (W) 123 (8, 1) 12/18/63 Tommy McDonald vs. Cardinals (W) 123 (8, 1) 12/18/63 Tommy McDonald vs. Cardinals (W) 123 (8, 1) 12/18/63 Tommy McDonald vs. Cardinals (W) 123 (8, 1) 12/18/63 Tommy McDonald vs. Cardinals (W) 123 (8, 1) 12/18/63 Tommy McDonald vs. Cardinals (W) 123 (8, 1) 12/18/63 Tommy McDonald vs. Cardinals (W) 123 (8, 1) 12/18/63 Tommy McDonald vs. Cardinals (W) 127 (10, 1) 12/18/65 Peter Retzlaff (TEI vs. Ciants (W) 109 (8, 0) 9/30/56 Bobby Walston at Steelers (W) 183 (8, 1) 12/18/65 Peter Retzlaff (TEI vs. Cardinals (W) 109 (8, 0) 9/30/56 Bobby Walston at Rams (L) 15 (8, 1) 12/18/65 Peter Retzlaff (TEI vs. Covboys (L) 12/18/65 Peter Retzlaff (TEI vs. Covboys (L) 12/18/65 12/18/65 Peter Retzlaff (TEI vs. Covboys (L) 12/18/65 Tommy Brown (RB) vs. Cardinals (W) 12/18/65 Tommy Brown (RB) vs.		Gary Ballman at Saints (L)			Bobby Walston vs. Cardinals (L)	
10/28/69 Harold Jackson at Cowboys (LI 107 is.) 10/13/69 Harold Jackson at Cowboys (LI 107 is.) 10/13/69 Harold Jackson at Cowboys (LI 108 is.) 11/28/60 Pete Retzlaff at Cardinals (WI 123 is.) 11/28/69 Pete Pete Pete Pete Pete (LI 123 is.) 11/28/69 Pete Pete Pete Pete Pete Pete Pete Pe		Harold Jackson at Cardinals (W)			Tommy McDonald at Redskins (W)	
10/17/69 Harrold Jackson at Cotte (L)						
10/13/69 Harold Jackson at Colts (L) 138 (B, 1) 12/4/60 Bobby Walston at Ginst IW 119 (6, 0) 19/28/69 Beh Hawkins vs. Steelers IW 146 (7, 4) 11/6/60 Terrer Hill ITE vs. Cowboys IL 108 (7, 0) 11/6/60 Pete Retzlaff vs. Cardinals IW 132 (7, 2) 10/27/68 Beh Hawkins vs. Steelers IL 108 (7, 0) 12/6/59 Pete Retzlaff vs. Cardinals IW 132 (7, 2) 10/27/68 Beh Hawkins at Redskins IL 108 (7, 0) 12/6/59 Pete Retzlaff vs. Cardinals IW 132 (7, 2) 10/27/68 Beh Hawkins at Redskins IL 105 (6, 1) 11/15/59 Pete Retzlaff vs. Cardinals IW 132 (8, 1) 10/27/67 Beh Hawkins at Redskins II 151 (5, 2) 10/4/59 Tommy McDonald at Cardinals IW 133 (6, 3) 10/27/67 Beh Hawkins vs. Afers IL 150 (6, 1) 11/16/68 Beh Hawkins vs. Afers IL 150 (6, 1) 11/16/68 Beh Hawkins vs. Redskins IW 187 (8, 2) 10/4/59 Beh Hawkins vs. Afers IL 150 (6, 1) 11/16/68 Beh Hawkins vs. Afers IL 150 (6, 1) 11/16/68 Beh Hawkins vs. Redskins IW 187 (8, 2) 10/14/68 Beh Hawkins vs. Redskins IW 187 (8, 2) 10/14/68 Beh Hawkins vs. Redskins IW 187 (8, 2) 10/14/69 Beh Hawkins vs. Redskins IW 187 (8, 2) 10/14/69 Beh Hawkins vs. Redskins IW 187 (8, 2) 10/14/69 Beh Hawkins vs. Redskins IW 100 (5, 4) 11/16/69 Beh Hawkins vs. Redskins IW 100 (5, 4) 11/16/69 Beh Hawkins vs. Redskins IW 100 (5, 4) 11/16/69 Beh Hawkins vs. Redskins IW 100 (5, 4) 10/14/69 Beh Hawkins vs. Redskins IW 100 (5, 4) 10/14/69 Beh Hawkins vs. Redskins IW 100 (5, 4) 10/14/69 Beh Hawkins vs. Redskins IW 100 (5, 4) 10/14/69 Beh Hawkins vs. Redskins IW 100 (5, 4) 10/14/69 Beh Hawkins vs. Redskins IW 100 (5, 4) 10/14/69 Beh Hawkins vs. Redskins IW 100 (5, 4) 10/14/69 Beh Hawkins vs. Redskins IW 100 (5, 4) 10/14/69 Beh Hawkins vs. Redskins IW 100 (6, 1) 10/14/69 Beh Hawkins vs. Redskins IW 100 (6, 1) 10/14/69 Beh Hawkins vs. Redskins IW 100 (6, 1) 10/14/69 Beh Hawkins vs. Redskins IW 100 (6, 1)						
10/5/69 Gary Ballman vs. Cowboys (L) 188 [5, 0] 11/20/60 Bobby Walston at Giants (W) 119 [6, 0] 11/20/60 Free Haukkins vs. Estelers (W) 151 [7, 4] 11/6/60 Free Retzlaff vs. Cardinals (W) 132 [7, 2] 10/6/60 Free Retzlaff vs. Cardinals (W) 132 [7, 2] 10/6/60 Free Retzlaff vs. Cardinals (W) 132 [7, 2] 10/6/60 Free Retzlaff vs. Cardinals (W) 132 [7, 2] 10/6/60 Free Retzlaff vs. Cardinals (W) 133 [6, 3] 10/26/68 Ben Hawkins at Redskins (LI 151 [6, 1] 17/15/59 Free Retzlaff vs. Cardinals (W) 122 [3, 2] 12/36/7 Ben Hawkins at Cardinals (LI 151 [6, 1] 17/15/59 Free Retzlaff vs. Cardinals (W) 123 [3, 2] 10/26/76 Ben Hawkins at Cardinals (LI 150 [6, 1] 17/16/78 Ben Hawkins at Cardinals (LI 150 [6, 1] 17/16/78 Ben Hawkins at Cardinals (LI 150 [6, 1] 17/16/78 Ben Hawkins at Cardinals (LI 150 [6, 1] 17/16/78 Ben Hawkins at Cardinals (LI 150 [6, 1] 17/16/78 Ben Hawkins vs. Steelers (W) 160 [1, 1] 17/16/78 Ben Hawkins vs. Steelers (W) 160 [1, 1] 17/16/78 Ben Hawkins vs. Steelers (W) 160 [1, 2] 17/16/78 Ben Hawkins vs. Redskins (W) 160 [1, 2] 17/16/78 Ben Hawkins vs. Redskins (W) 120 [1, 1] 17/16/78 Ben Hawkins vs. Redskins (W) 120 [1, 1] 17/16/78 Ben Hawkins vs. Redskins (W) 120 [1, 1] 17/16/78 Ben Hawkins vs. Redskins (W) 120 [1, 1] 17/16/78 Ben Hawkins vs. Redskins (W) 120 [1, 1] 17/16/78 Ben Hawkins vs. Redskins (W) 120 [1, 1] 17/16/78 Ben Hawkins vs. Redskins (W) 120 [1, 1] 17/16/78 Ben Hawkins vs. Redskins (W) 120 [1, 1] 17/16/78 Ben Hawkins vs. Redskins (W) 120 [1, 1] 17/16/78 Ben Hawkins vs. Redskins (W) 120 [1, 1] 17/16/78 Ben Hawkins vs. Redskins (W) 120 [1, 1] 17/16/78 Ben Hawkins vs. Redskins (W) 120 [1, 1] 17/16/78 Ben Hawkins vs. Redskins (W) 120 [1, 1] 17/16/78 Ben Hawkins vs. Redskins (W) 120 [1, 1] 17/16/78 Ben Hawkins vs. Redskins (W) 120 [1, 1] 17/16/78 Ben Hawkins vs. Redskins (W) 120 [1,						
9/28/69 Ben Hawkins vs. Steelers [W] 145 [7, 4] 11/6/60 Tommy McDonald vs. Steelers [W] 132 [7, 2] 10/27/68 Ben Hawkins at Steelers [L] 108 [7, 0] 12/6/59 Tommy McDonald at Redskins [W] 133 [8, 3] 19/26/68 Ben Hawkins at Redskins [L] 105 [6, 1] 11/7/59 Pete Retzlaff vs. Cardinals [W] 137 [5, 1] 10/25/69 Ben Hawkins at Redskins [T] 103 [6, 0] 10/25/59 Tommy McDonald at Cardinals [W] 122 [3, 2] 12/3/67 Ben Hawkins at Redskins [T] 151 [5, 2] 10/4/57 Tommy McDonald at Cardinals [W] 122 [3, 2] 10/16/76 Ben Hawkins vs. Agers [L] 150 [6, 1] 11/16/58 Bilt Barmes [RB] vs. Cardinals [W] 10/16/76 Ben Hawkins vs. Steelers [W] 187 [8, 2] 10/16/76 Ben Hawkins vs. Steelers [W] 187 [8, 2] 10/16/76 Ben Hawkins vs. Redskins [W] 105 [4, 2] 10/14/58 Tommy McDonald at Cardinals [W] 107 [7, 0] 10/16/76 Ben Hawkins vs. Steelers [W] 187 [8, 2] 10/14/58 Tommy McDonald at Cardinals [W] 107 [7, 0] 10/16/76 Ben Hawkins vs. Steelers [W] 187 [8, 2] 10/14/58 Tommy McDonald at Cardinals [W] 107 [7, 0] 10/16/76 Ben Hawkins vs. Steelers [W] 10/14/59 Ben Hawkins vs. Bedskins [W] 10/14/59 Ben Browns [W] 10/						
11/10/66 Fred Hill (TEI vs. Redskins [L] 114 (9, 0) 10/9/60 Pete Retzlaff vs. Cardinals [W] 132 (7, 2)		· · · · · · · · · · · · · · · · · · ·				
10/27/68 Ben Hawkins at Steelers [L] 108 [7, 0] 12/6/59 Tommy McDonald at Redskins [W] 133 [8, 3] 19/28/8 Ben Hawkins at Redskins [L] 103 [6, 0] 10/25/59 Tommy McDonald at Cardinals [W] 137 [5, 1] 12/28/57 Ben Hawkins at Redskins [T] 151 [5, 2] 10/4/59 Tommy McDonald at Cardinals [W] 122 [3, 2] 12/3/67 Ben Hawkins at Aradinals [L] 197 [6, 1] 11/4/58 Tommy McDonald at Cardinals [W] 133 [6, 3] 10/15/67 Ben Hawkins at Aradinals [L] 197 [6, 1] 11/4/58 Tommy McDonald at Redskins [L] 148 [4, 0] 10/15/67 Ben Hawkins vs. K9ers [L] 150 [6, 1] 11/16/58 Bit Barmes [RB] vs. Cardinals [W] 109 [7, 0] 10/16/79 10/					·	
10/6/68 Ben Hawkins at Redskins (I.] 105 (6, 1) 11/15/59 Pete Retzlaff (I.S. Cardinals (W) 127 (5, 1)				1		
9/29/68 Ben Hawkins st. Cowboys (L) 103 (6, 0) 10/25/59 Tommy McDonald st. Gradinals (W) 133 (6, 3) 10/22/67 Ben Hawkins at Redskins (T] 151 (5, 2) 10/16/59 Tommy McDonald st. Gradinals (W) 133 (6, 3) 10/22/67 Ben Hawkins st. Redskins (L) 150 (6, 1) 11/16/58 Ben Hawkins st. Steelers (W) 137 (8, 2) 10/16/76 Ben Hawkins vs. Steelers (W) 137 (8, 2) 10/16/76 Ben Hawkins vs. Steelers (W) 105 (4, 2) 10/16/76 Ben Hawkins vs. Steelers (W) 105 (4, 2) 10/16/76 Ben Hawkins vs. Steelers (W) 105 (4, 2) 10/16/76 Ben Hawkins vs. Steelers (W) 105 (4, 2) 10/16/76 Ben Hawkins vs. Steelers (W) 105 (4, 2) 10/16/76 Ben Hawkins vs. Steelers (W) 105 (4, 2) 10/16/76 Ben Hawkins vs. Steelers (W) 105 (4, 2) 10/16/76 Ben Hawkins vs. Steelers (W) 105 (4, 2) 10/16/76 Ben Hawkins vs. Steelers (W) 105 (4, 2) 10/16/76 Ben Hawkins vs. Steelers (W) 105 (4, 2) 10/16/76 Ben Hawkins vs. Steelers (W) 105 (4, 2) 10/16/76 Ben Hawkins vs. Steelers (W) 105 (4, 2) 10/16/76 Ben Hawkins vs. Steelers (W) 120 (5, 1) 12/16/76 Pete Retzlaff (TEI vs. Gowboys (L) 120 (5, 1) 12/16/75 Pete Pihos vs. Bears (L) 10/16/76 Pete Retzlaff (TEI at Gradinals (W) 128 (4, 2) 11/16/76 Pete Retzlaff (TEI at Gradinals (W) 10/17/76 Pete Retzlaff (TEI at Gradinals (W) 10/17/76 Pete Retzlaff (TEI at Gradinals (W) 10/16/76 10/17/76 Pete Retzlaff (TEI at Gradinals (L) 10/16/76 10/17/76 Pete Retzlaff (TEI at Gradinals (L) 10/16/76 10/17/76 Pete Retzlaff (TEI at Gradinals (L) 10/16/76 10/17/76 Pete Retzlaff (TEI at Gradinals (W) 10/16/76 10/17/76 Pete Retz						
12/3/67 Ben Hawkins at Redskins [T] 151 [s. 2] 10/4/59 Tommy McDonald vs. Giants [W] 133 [6, 3] 10/25/67 Ben Hawkins at Cardinals (L] 150 [6, 1] 11/16/58 Bill Barnes (RB) vs. Cardinals (W] 109 (7, 0) 10/16/57 Ben Hawkins vs. Steelers [W] 137 [8, 2] 10/26/58 Pete Retzlaff at Packers (L] 121 [6, 0] 10/14/56 Bolty Walston at Steelers (W] 108 [4, 1] 10/14/56 Bolty Walston at Steelers (W] 108 [4, 1] 10/14/56 Bolty Walston at Steelers (W] 108 [4, 1] 11/16/56 Pete Retzlaff (TEI vs. Giants [W] 102 [5, 1] 12/4/55 Pete Retzlaff (TEI vs. Gowboys (L] 142 [5, 1] 12/4/55 Pete Retzlaff (TEI vs. Gowboys (L] 142 [5, 1] 12/4/55 Pete Retzlaff (TEI vs. Gowboys (L] 142 [5, 1] 12/4/55 Pete Retzlaff (TEI vs. Gowboys (L] 148 [9, 3] 11/13/55 Bill Stribility vs. Prowns (W) 123 [6, 2] 11/14/65 Pete Retzlaff (TEI vs. Gowboys (L] 148 [9, 3] 11/13/55 Bill Stribility vs. Prowns (W) 123 [6, 2] 11/14/65 Pete Retzlaff (TEI at Gardinals (W] 148 [9, 3] 11/13/55 Bill Stribility vs. Prowns (W) 123 [6, 2] Pete Pihos vs. Gardinals (W] 129 [1, 1] 11/28/64 Pete Retzlaff (TEI at Gardinals (W] 133 [6, 1] 11/28/64 Pete Pihos vs. Gardinals (W] 119 [8, 1] 11/27/64 Pete Retzlaff (TEI at Gardinals (W] 129 [7, 1] 10/23/54 Pete Pihos vs. Gardinals (W] 119 [8, 1] 11/27/64 Pete Retzlaff (TEI at Growns (L] 133 [6, 1] 11/28/64 Pete Retzlaff (TEI at Growns (L] 133 [6, 1] 11/28/64 Pete Retzlaff (TEI at Growns (L] 133 [6, 1] 11/28/64 Pete Retzlaff (TEI at Growns (L] 133 [6, 1] 11/28/64 Pete Retzlaff (TEI at Growns (L] 133 [6, 1] 11/28/64 Pete Retzlaff (TEI at Growns (L] 133 [6, 1] 11/28/64 Pete Retzlaff (TEI at Growns (L] 133 [6, 1] 11/28/64 Pete Retzlaff (TEI at Growns (L] 133 [6, 1] 11/28/64 Pete Retzlaff (TEI at Growns (L] 134 [6, 2] 11/28/64 Pete Retzlaff (TEI at Growns (L] 134 [6, 2] 11/28/64 Pete Pihos vs. Cotts (W] 134 [6, 2] 11/28/64 Pete Retzlaff (TEI						
10/22/67 Ben Hawkins at Cardinals [L] 197 (6, 1] 12/14/58 Tommy McDonald at Redskins [L] 148 (4, 0) 10/15/67 Ben Hawkins vs. Agers [L] 150 (6, 1) 11/16/58 Bill Barnes (RB) 11/16/58 Bill Barnes (RB) 11/16/58 Bill Barnes (RB) 11/16/58 Bill Barnes (RB) 10/14/65 Bobby Walston at Steelers [W] 108 (4, 1) 11/16/58 Bobby Walston at Steelers [W] 108 (4, 1) 11/16/58 Bobby Walston at Rams (L] 115 (5, 0) 10/14/65 Bobby Walston at Rams (L] 115 (5, 0) 11/16/55 Bobby Walston at Rams (L] 115 (5, 0) 11/16/55 Bobby Walston at Rams (L] 116 (5, 0) 11/16/55 Bobby Walston at Rams (L] 116 (5, 0) 11/16/55 Bobby Walston at Rams (L] 116 (10, 0) 11/16/55 Bobby Walston at Rams (L] 116 (10, 0) 11/16/55 Bobby Walston at Rams (L] 116 (10, 0) 11/16/55 Bobby Walston at Rams (L] 116 (10, 0) 11/16/55 Bobby Walston at Rams (L] 116 (10, 0) 11/16/55 Bobby Walston at Rams (L] 116 (10, 0) 11/16/55 Bobby Walston at Rams (L] 116 (10, 0) 11/16/55 Bobby Walston at Rams (L] 116 (10, 0) 11/16/55 Bobby Walston at Rams (L] 116 (10, 0) 11/16/55 Bobby Walston at Rams (L] 116 (10, 0) 11/16/55 Bobby Walston at Rams (L] 116 (10, 0) 11/16/55 Bobby Walston at Rams (L] 116 (10, 0) 11/16/55 Bobby Walston at Rams (L] 100 (10, 0) 11/16/55 Bobby Walston at Rams (L] 100 (10, 0) 11/16/55 Bobby Walston at Rams (L] 100 (10, 0) 11/16/55 Bobby Walston at Cardinals (W] 100 (10, 0) 11/16/55 Bobby Walston at Cardinals (W] 100 (10, 0) 11/16/55 Bobby Walston at Cardinals (W] 110 (10, 0) 11/16/55 Bobby Walston at Cardinals (W] 110 (10, 0) 11/16/55 Bobby Walston at Browns (L) 110 (10, 0) 11/16/55 Bobby Walston at Browns (L) 110 (10, 0) 11/16/55 Bobby Walston at Browns (L) 110 (10, 0) 11/16/55 Bobby Walston at Browns (L) 110 (10, 0) 11/16/55 Bobby Walston at Browns (L) 110 (10, 0) 11/16/55 Bobby Walston at Browns (L) 110 (10, 0) 11/16/55 Bobby Walston at Brown						
10/15/67 Ben Hawkins vs. &9ers L 150 6, 1 11/16/58 Bill Barnes RB vs. Cardinals W 109 7, 0 10/14/57 Gary Baltman vs. Redskins W 105 6, 2 10/14/56 Bobby Walston at Steelers W 108 6, 1 10/14/56 Bobby Walston at Steelers W 108 6, 1 11/16/57 Bobby Walston at Steelers W 108 6, 1 11/16/58 Bobby Walston at Steelers W 108 6, 1 11/16/57 Bobby Walston at Steelers W 108 6, 1 11/16/58 Bobby Walston at Steelers W 108 6, 1 11/16/58 Bobby Walston at Steelers W 108 6, 1 11/16/54 Bobby Walston at Steelers W 108 6, 1 11/16/55 Bobby Walston at Steelers W 108 6, 1 11/16/55 Bobby Walston at Steelers W 127 10, 11 11/16/55 Bobby Walston at Steelers W 127 10, 11 11/16/55 Bobby Walston at Steelers W 127 10, 11 11/16/55 Bobby Walston at Steelers W 127 10, 11 11/16/55 Bobby Walston at Steelers W 127 10, 11 11/16/55 Bobby Walston at Steelers W 127 10, 11 11/16/55 Bobby Walston at Steelers W 127 10, 11 11/16/55 Bobby Walston at Steelers W 127 10, 11 11/16/55 Bobby Walston at Steelers W 127 10, 11 11/16/55 Bobby Walston at Steelers W 127 10, 11 11/16/55 Bobby Walston at Steelers W 127 10, 11 11/16/55 Bobby Walston at Steelers W 127 10, 11 11/16/55 Bobby Walston at Steelers W 128 11/16/56 Bobby Walston at Steelers W 119 11/16/56 Bobby Walston at Steelers W 119 11/16/56 Bobby Walston at Steelers W 110 11/16/56 Bobby Walston at Steelers W 111 17/16/56 Bobby Walston at Steelers W 111 17/56						
10/14/67				1		
9/17/67 Sary Ballman vs. Redskins [W] 105 [4, 2] 10/14/56 Bobby Walston at Steelers [W] 108 [4, 1] 9/17/57 Bent Hawkins vs. Redskins [W] 100 [5, 0] 9/30/56 Bobby Walston at Rams [L] 115 [5, 0] 9/25/66 Ray Poage vs. Cowboys [L] 142 [5, 1] 12/11/55 Pete Pihos at Bears [L] 114 [11, 0] 112/565 Pete Retzlaff [TE] vs. Cowboys [L] 118 [6, 0] 11/27/55 Pete Pihos vs. Cardinals [W] 127 [10, 1] 11/28/65 Pete Retzlaff [TE] at Cardinals [W] 118 [6, 0] 11/27/55 Pete Pihos at Redskins [W] 123 [6, 2] 11/14/65 Pete Retzlaff [TE] at Browns [L] 151 [7, 3] 12/12/55 Pete Pihos at Redskins [L] 119 [8, 1] 11/7/65 Pete Retzlaff [TE] at Giants [L] 133 [6, 1] 11/28/55 Pete Pihos at Redskins [L] 119 [8, 1] 11/7/65 Pete Retzlaff [TE] at Growns [L] 133 [6, 1] 11/28/54 Pete Pihos at Redskins [W] 163 [6, 1] 11/29/64 Pete Retzlaff [TE] at Growns [L] 106 [8, 0] 11/7/54 Pete Pihos at Steelers [L] 111 [7, 1] 11/29/64 Pete Retzlaff [TE] at Growns [L] 100 [5, 1] 10/23/54 Pete Pihos at Redskins [W] 132 [9, 3] 11/29/64 Pete Retzlaff [TE] at Browns [L] 100 [5, 1] 10/3/54 Pete Pihos at Redskins [W] 132 [9, 3] 11/29/64 Pete Retzlaff [TE] at Browns [L] 100 [5, 1] 10/3/54 Pete Pihos at Redskins [W] 132 [9, 3] 11/29/64 Pete Retzlaff [TE] at Browns [L] 100 [5, 1] 10/3/54 Pete Pihos at Redskins [W] 132 [9, 3] 11/29/64 Pete Retzlaff [TE] at Browns [L] 100 [5, 1] 10/3/54 Pete Pihos at Redskins [W] 132 [9, 3] 11/29/64 Pete Retzlaff [TE] at Browns [L] 100 [5, 1] 11/27/53 Pete Pihos at Redskins [W] 133 [7, 0] 11/29/64 Pete Retzlaff [TE] at Browns [L] 100 [5, 1] 11/27/53 Pete Pihos at Redskins [W] 110 [2, 2] 11/27/53 Pete Pihos at Redskins [W] 110 [2, 2] 11/27/53 Pete Pihos at Redskins [W] 110 [2, 2] 11/27/53 Pete Pihos at Redskins [W] 110 [2, 2] 11/27/54 Pete Pihos at Redskins [W] 110 [2, 2] 11/27/54 Pete Pihos at Redskins [W] 110 [2, 2] 11/2						
9/17/67 Pete Retzlaff (TE) vs. Giants (W) 100 (5, 0) 9/30/56 Pete Retzlaff (TE) vs. Giants (W) 120 (5, 1) 12/11/55 Pete Pihos at Bears (L) 114 (11, 0) 12/5/56 Pete Retzlaff (TE) vs. Cowboys (L) 118 (6, 0) 11/27/55 Pete Pihos vs. Cardinals (W) 127 (10, 1) 11/28/55 Pete Retzlaff (TE) vs. Cowboys (L) 118 (6, 0) 11/27/55 Pete Pihos vs. Rams (L) 103 (6, 1) 11/28/55 Pete Retzlaff (TE) vs. Redskins (W) 204 (7, 0) 11/6/55 Pete Retzlaff (TE) vs. Redskins (W) 204 (7, 0) 11/6/55 Pete Retzlaff (TE) at Browns (L) 151 (7, 3) 12/12/54 Pete Pihos vs. Giants (W) 119 (8, 1) 11/7/65 Pete Retzlaff (TE) at Browns (L) 151 (7, 3) 12/12/54 Pete Pihos vs. Giants (W) 163 (6, 1) 11/7/65 Pete Retzlaff (TE) at Giants (L) 106 (8, 0) 11/7/54 Pete Pihos vs. Giants (W) 163 (6, 1) 11/28/54 Pete Pihos vs. Giants (W) 163 (6, 1) 11/28/54 Pete Pihos vs. Giants (W) 160 (6, 1) 10/37/54 Pete Pihos vs. Giants (W) 100 (7, 1) 11/28/54 Pete Retzlaff (TE) at Cardinals (L) 106 (6, 1) 10/3/54 Pete Pihos vs. Giants (W) 102 (9, 3) 11/29/64 Pete Retzlaff (TE) at Cardinals (L) 105 (6, 0) 10/3/54 Pete Pihos vs. Giants (W) 132 (9, 3) 11/29/64 Pete Retzlaff (TE) at Cardinals (L) 105 (6, 0) 10/3/54 Pete Pihos vs. Gardinals (W) 110 (5, 1) 10/3/54 Pete Pihos vs. Gardinals (W) 110 (5, 1) 10/3/54 Pete Pihos vs. Gardinals (W) 110 (5, 1) 10/3/54 Pete Pihos vs. Gardinals (W) 110 (5, 1) 10/3/54 Pete Pihos vs. Gardinals (W) 110 (5, 1) 10/3/54 Pete Pihos vs. Gardinals (W) 110 (5, 1) 10/3/54 Pete Pihos vs. Gardinals (W) 110 (5, 1) 10/3/54 Pete Pihos vs. Gardinals (W) 110 (5, 1) 10/3/54 Pete Pihos vs. Gardinals (W) 110 (5, 1) 10/3/54 Pete Pihos vs. Gardinals (W) 110 (5, 1) 10/3/54 Pete Pihos vs. Gardinals (W) 110 (5, 1) 10/3/54 Pete Pihos vs. Gardinals (W) 110 (5, 1) 10/3/54 Pete Pihos vs. Gardinals (W) 110 (5, 1) 10/3/54 Pete Pihos vs. Gardinals (W) 110 (5, 1						
9/25/66						
12/5/65						
12/5/65				1		
11/28/65 Pete Retzlaff (TE) at Cardinals (W) 204 (7, 0) 11/6/55 Pete Petropose (L) 119 (8, 1) 11/7/65 Pete Retzlaff (TE) at Browns (L) 151 (7, 3) 12/12/54 Pete Pihos at Redskins (L) 119 (8, 1) 117/7/65 Pete Retzlaff (TE) at Giants (L) 133 (6, 1) 11/28/64 Pete Retzlaff (TE) at Giants (L) 106 (8, 0) 11/7/54 Pete Pihos at Redskins (W) 163 (6, 1) 11/7/55 Timmy Brown (RB) vs. Giants (L) 106 (8, 0) 11/7/54 Pete Pihos at Steelers (L) 111 (7, 1) 11/23/54 Pete Pihos at Steelers (L) 111 (7, 1) 11/28/64 Pete Retzlaff (TE) at Cardinals (L) 106 (6, 1) 10/3/54 Pete Pihos at Redskins (W) 132 (9, 3) 11/28/64 Pete Retzlaff (TE) at Cardinals (L) 106 (6, 1) 10/3/54 Pete Pihos at Steelers (L) 111 (7, 1) 11/8/64 Pete Retzlaff (TE) at Rams (L) 105 (6, 0) 10/3/54 Bobby Walston at Cardinals (W) 110 (5, 3) 10/25/64 Bill Mack at Steelers (W) 104 (3, 1) 11/21/53 Pete Pihos vs. Cardinals (W) 110 (5, 3) 11/29/64 Pete Retzlaff (TE) at Rams (L) 104 (3, 1) 11/25/34 Pete Pihos vs. Cardinals (W) 110 (7, 0) 11/25/34 Pete Pihos vs. Cardinals (W) 110 (7, 0) 11/25/34 Pete Pihos vs. Cardinals (W) 110 (7, 0) 11/25/34 Pete Pihos vs. Cardinals (W) 110 (7, 0) 11/25/34 Pete Pihos vs. Cardinals (W) 110 (7, 0) 11/25/34 Pete Pihos vs. Cardinals (W) 110 (7, 0) 11/25/34 Pete Pihos vs. Cardinals (W) 110 (7, 0) 11/25/34 Pete Pihos vs. Cardinals (W) 110 (7, 0) 11/25/34 Pete Pihos vs. Cardinals (W) 110 (7, 0) 11/25/34 Pete Pihos vs. Cardinals (W) 110 (7, 0) 11/25/34 Pete Pihos vs. Cardinals (W) 12/25/34 Pete Pihos vs. Cardinals (L) Pete Retzlaff (TE) vs. Cowboys (W) 11/25/34 Pete Pihos vs. Pete Pihos vs. Cardinals (L) Pete Retzlaff (TE) vs. Cowboys (W) 11/25/34 Pete Pihos vs. Pete Pihos vs. Pete Pihos vs. Pe						
11/1/65						
11/7/65						
10/17/65				1		
9/26/65						
12/13/64 Pete Retzlaff (TE) at Cardinals (L) 106 (6, 1) 10/17/54 Pete Pihos at Redskins (W) 132 (9, 3) 11/29/64 Pete Retzlaff (TE) at Browns (L) 100 (5, 1) 10/3/54 Bobby Walston at Cardinals (W) 116 (5, 1) 10/25/64 Bill Mack at Steelers (W) 104 (3, 1) 11/21/53 Pete Pihos vs. Cardinals (W) 113 (7, 0) 10/4/64 Timmy Brown (RB) vs. Steelers (W) 110 (2, 2) 11/15/53 Pete Pihos vs. Colts (W) 118 (7, 1) 11/8/64 Pete Retzlaff (TE) vs. 49ers (L) 121 (8, 1) 11/8/53 Bobby Walston vs. Colts (W) 110 (7, 0) Pete Retzlaff (TE) vs. 49ers (L) 121 (8, 1) 11/8/53 Pete Pihos vs. Colts (W) 176 (8, 2) Pete Retzlaff (TE) vs. 69ers (L) 139 (8, 1) 11/8/53 Pete Pihos vs. Giants (W) 145 (7, 2) 10/13/63 Tommy McDonald at Redskins (W) 139 (8, 1) 11/8/53 Pete Pihos vs. Giants (W) 145 (7, 2) 10/13/63 Tommy McDonald vs. Steelers (T) 179 (7, 2) 12/7/52 Bud Grant vs. Dallas Texans (W) 203 (11, 2) 12/16/62 Tommy McDonald at Cardinals (L) 162 (4, 3) 11/30/52 Bud Grant vs. Dallas Texans (W) 203 (11, 2) 12/2/62 Pete Retzlaff (TE) as. Steelers (L) 122 (7, 2) 12/7/52 Bud Grant vs. Steelers (W) 111 (5, 1) 11/25/62 Tommy McDonald vs. Cowboys (W) 135 (8, 1) 10/22/52 Bud Grant at Steelers (W) 111 (5, 1) 11/25/62 Tommy McDonald vs. Cowboys (W) 113 (4, 0) 10/22/52 Bud Grant at Steelers (W) 115 (5, 1) 11/25/62 Tommy McDonald vs. Cowboys (W) 113 (4, 0) 10/22/50 Jack Ferrante at Steelers (W) 118 (5, 0) 10/28/62 Timmy Brown (RB) at Vikings (L) 131 (7, 0) 11/13/49 Pete Retzlaff (TE) as Redskins (L) 131 (7, 0) 11/13/49 Pete Retzlaff (TE) vs. Cardinals (L) 131 (7, 0) 11/13/49 Pete Retzlaff (TE) vs. Cardinals (L) 131 (7, 0) 11/13/49 Pete Retzlaff (TE) vs. Cardinals (L) 131 (7, 0) 11/13/49 Pete Retzlaff (TE) vs. Cardinals (L) 131 (7, 0) 11/13/49 Pete Retzlaff (TE) vs. Cardinals (L) 131 (7, 0) 11/13/49 Pete Pihos vs. Steelers (W) 132 (7, 2) 11/13/49 Pete						
11/29/64	9/19/65			10/23/54	Pete Pihos at Steelers (L)	
11/8/64 Pete Retzlaff (TE) at Rams (L) 105 (6, 0) 10/3/54 Bobby Walston at Cardinals (W) 110 (5, 3) 10/25/64 Bill Mack at Steelers (W) 104 (3, 1) 11/21/53 Pete Pihos vs. Cardinals (W) 113 (7, 0) 110 (7, 0) 110 (7, 0) 110 (7, 0) 111 (7, 0) 110 (12/13/64	Pete Retzlaff (TE) at Cardinals (L)	106 (6, 1)	10/17/54	Pete Pihos at Redskins (W)	132 (9, 3)
10/25/64 Bill Mack at Steelers (W) 104 (3, 1) 11/21/53 Pete Pihos vs. Cardinals (W) 113 (7, 0) 10/4/64 Timmy Brown (RB) vs. Steelers (W) 110 (2, 2) 11/15/53 Pete Pihos vs. Cotts (W) 118 (7, 1) 11/8/53 Pete Retzlaff (TE) vs. 49ers (L) 121 (8, 1) 11/8/53 Bobby Walston vs. Giants (W) 176 (8, 2) 9/13/64 Pete Retzlaff (TE) vs. Giants (W) 139 (6, 1) 11/8/53 Pete Pihos vs. Giants (W) 145 (7, 2) 10/13/63 Tommy McDonald at Redskins (W) 139 (8, 2) 10/25/53 Pete Pihos vs. Giants (W) 156 (8, 1) 10/6/63 Pete Retzlaff (TE) vs. Cowboys (W) 107 (4, 0) 10/10/53 Bobby Walston at Browns (L) 110 (4, 0) 9/15/63 Tommy McDonald vs. Steelers (T) 179 (7, 2) 12/7/52 Bud Grant vs. Dallas Texans (W) 203 (11, 2) 12/16/62 Timmy Brown (RB) at Cardinals (L) 199 (5, 2) 11/23/52 Bud Grant vs. Steelers (W) 121 (4, 1) 12/2/62 Pete Retzlaff (TE) vs. Steelers (L) 122 (7, 2) 10/12/52 Bud Grant vs. Steelers (W) 111 (5, 1) 11/25/62 Tommy McDonald vs. Cowboys (W) 108 (3, 1) 10/22/50 Pete Retzlaff (TE) vs. Cowboys (W) 113 (4, 0) 10/22/50 Jack Ferrante at Steelers (W) 118 (6, 2) 11/25/62 Timmy Brown (RB) at Vikings (L) 131 (7, 0) 10/14/62 Tommy McDonald at Cowboys (L) 131 (7, 0) 10/14/62 Tommy McDonald at Cowboys (L) 131 (7, 0) 10/15/50 Jack Ferrante at Steelers (W) 103 (6, 0) 10/21/62 Tommy McDonald at Cowboys (L) 131 (7, 0) 11/21/48 Jack Ferrante vs. Rams (W) 101 (4, 2) 10/14/62 Tommy McDonald at Cowboys (L) 131 (7, 0) 11/21/48 Jack Ferrante vs. Lions (W) 127 (4, 1) 11/21/46 Pete Retzlaff (TE) vs. Cardinals (L) 126 (4, 0) 11/14/47 Pete Pihos vs. Steelers (W) 127 (4, 1) 11/21/46 Pete Retzlaff (TE) vs. Cardinals (L) 126 (4, 0) 11/14/47 Pete Pihos vs. Steelers (W) 128 (5, 2) 11/26/61 Tommy McDonald vs. Giants (L) 237 (7, 2) 11/14/47 Pete Pihos vs. Packers (W) 135 (5, 2) 11/26/61 Tommy McDonald vs. Giants (L) 237 (7, 2) 11/14/47 Pete Pihos	11/29/64	Pete Retzlaff (TE) at Browns (L)	100 (5, 1)	10/3/54	Jerry Williams (RB) at Cardinals (W)	166 (5, 1)
10/4/64 Timmy Brown (RB) vs. Steelers (W) 110 (2, 2) 11/15/53 Pete Pihos vs. Colts (W) 118 (7, 1) Provided Pete Retzlaff (TE) vs. 49ers (L) 121 (8, 1) 11/8/53 Bobby Walston vs. Colts (W) 110 (7, 0) 110	11/8/64		105 (6, 0)	10/3/54	Bobby Walston at Cardinals (W)	110 (5, 3)
Brown also 16-116-0TDs rushing 11/15/53 Bobby Walston vs. Colts (W) 110 (7, 0) 9/20/64 Pete Retzlaff (TE) vs. Giants (W) 139 (6, 1) 11/8/53 Bobby Walston vs. Giants (W) 176 (8, 2) 9/13/64 Pete Retzlaff (TE) vs. Giants (W) 139 (8, 1) 11/8/53 Pete Pihos vs. Giants (W) 145 (7, 2) 10/6/63 Pete Retzlaff (TE) vs. Cowboys (W) 107 (4, 0) 10/10/53 Bobby Walston at Browns (L) 110 (4, 0) 9/15/63 Tommy McDonald at Cardinals (L) 179 (7, 2) 12/7/52 Bud Grant vs. Dallas Texans (W) 203 (11, 2) 12/16/62 Timmy Brown (RB) at Cardinals (L) 199 (5, 2) 11/23/52 Bud Grant at Cardinals (L) 186 (8, 1) 12/26/62 Pete Retzlaff (TE) vs. Steelers (L) 122 (7, 2) 10/12/52 Bud Grant vs. Steelers (W) 111 (5, 1) 11/25/62 Pete Retzlaff (TE) at Redskins (W) 135 (8, 1) 10/21/51 Bobby Walston at Browns (W) 111 (5, 1) 11/25/62 Pete Retzlaff (TE) at Redskins (W) 135 (8, 1) 10/21/51 Bobby Walston at Browns (W) 118 (6, 2) 11/25/62 Pete Retzlaff (TE) at Redskins (W) 135 (8, 1) 10/21/51 Bobby Walston at Browns (W) 118 (6, 2) 11/25/62 Pete Retzlaff (TE) at Redskins (W) 133 (8, 1) 10/21/51 Bobby Walston at Browns (W) 118 (6, 2) 11/25/62 Pete Retzlaff (TE) vs. Cowboys (W) 113 (4, 0) 10/22/50 Jack Ferrante at Steelers (W) 118 (6, 2) 11/25/62 Pete Retzlaff (TE) vs. Cowboys (W) 113 (4, 0) 10/21/50 Jack Ferrante at Colts (W) 108 (6, 1) 10/21/62 Howard Cassady vs. Redskins (L) 133 (8, 2) 10/7/50 Jack Ferrante vs. Rams (W) 101 (4, 2) 10/21/62 Tommy McDonald at Cowboys (L) 131 (7, 0) 11/13/49 Clyde Scott* (RB) at Redskins (W) 127 (4, 1) 11/36/62 Pete Retzlaff (TE) vs. Cardinals (L) 126 (4, 0) 11/7/48 Pete Pihos vs. Steelers (W) 112 (7, 1) 11/26/61 Pete Retzlaff (TE) vs. Cardinals (L) 237 (7, 2) 11/11/45 Jack Ferrante vs. Giants (W) 128 (5, 2) 11/26/61 Tommy McDonald vs. Giants (L) 237 (7, 2) 11/11/45 Jack Ferrante vs. Giants (W) 101 (5, 1) 101 (5, 1) 10					Pete Pihos vs. Cardinals (W)	113 (7, 0)
9/20/64 Pete Retzlaff (TE) vs. 49ers (L) 121 (8, 1) 11/8/53 Bobbý Walston vs. Giants (W) 176 (8, 2) 9/13/64 Pete Retzlaff (TE) vs. Giants (W) 139 (6, 1) 11/8/53 Pete Pihos vs. Giants (W) 145 (7, 2) 10/13/63 Tommy McDonald at Redskins (W) 139 (8, 2) 10/25/53 Pete Pihos vs. Giants (W) 156 (8, 1) 10/6/63 Pete Retzlaff (TE) vs. Cowboys (W) 107 (4, 0) 10/10/53 Bobby Walston at Browns (L) 110 (4, 0) 9/15/63 Tommy McDonald vs. Steelers (T) 179 (7, 2) 12/7/52 Bud Grant vs. Dallas Texans (W) 203 (11, 2) 12/16/62 Tommy McDonald at Cardinals (L) 199 (5, 2) 11/23/52 Bud Grant vs. Dallas Texans (W) 121 (4, 1) 12/16/62 Pete Retzlaff (TE) vs. Steelers (L) 199 (5, 2) 11/23/52 Bud Grant vs. Steelers (W) 121 (4, 1) 12/9/62 Pete Retzlaff (TE) vs. Steelers (L) 122 (7, 2) 10/12/52 Bud Grant vs. Steelers (W) 135 (4, 1) 11/25/62 Pete Retzlaff (TE) vs. Cowboys (W) 103 (8, 1) 10/21/52 Bud Grant vs. Steelers (W) 135 (4, 1) 10/28/62 <	10/4/64		110 (2, 2)	1		
9/13/64 Pete Retzlaff (TE) vs. Giants (W) 139 (6, 1) 11/8/53 Pete Pihos vs. Giants (W) 145 (7, 2) 10/13/63 Tommy McDonald at Redskins (W) 139 (8, 2) 10/25/53 Pete Pihos at Cardinals (W) 156 (8, 1) 10/6/63 Pete Retzlaff (TE) vs. Cowboys (W) 107 (4, 0) 10/10/53 Bobby Walston at Browns (L) 110 (4, 0) 9/15/63 Tommy McDonald at Cardinals (L) 162 (4, 3) 11/30/52 Bud Grant vs. Dallas Texans (W) 203 (11, 2) 12/16/62 Timmy Brown (RB) at Cardinals (L) 199 (5, 2) 11/23/52 Bud Grant at Cardinals (L) 186 (8, 1) 12/9/62 Pete Retzlaff (TE) vs. Steelers (L) 122 (7, 2) 10/12/52 Bub Grant at Cardinals (L) 11 (4, 1) 12/9/62 Pete Retzlaff (TE) at Redskins (W) 135 (8, 1) 9/28/52 Bud Grant vs. Steelers (W) 111 (5, 1) 11/25/62 Pete Retzlaff (TE) at Redskins (W) 135 (8, 1) 9/28/52 Bud Grant at Steelers (W) 118 (6, 2) 11/25/62 Pete Retzlaff (TE) vs. Cowboys (W) 113 (4, 0) 10/21/51 Bobby Walston ** at Giants (L) 118 (6, 2) 10/28/62 <	0.100.11.1		101 (0.4)			
10/13/63 Tommy McDonald at Redskins (W) 139 (8, 2) 10/25/53 Pete Pihos at Cardinals (W) 156 (8, 1) 10/6/63 Pete Retzlaff (TE) vs. Cowboys (W) 107 (4, 0) 10/10/53 Bobby Walston at Browns (L) 110 (4, 0) 9/15/63 Tommy McDonald vs. Steelers (T) 179 (7, 2) 12/7/52 Bud Grant vs. Dallas Texans (W) 203 (11, 2) 12/16/62 Tommy McDonald at Cardinals (L) 162 (4, 3) 11/30/52 Bud Grant vs. Dallas Texans (W) 186 (8, 1) 12/16/62 Timmy Brown (RB) at Cardinals (L) 199 (5, 2) 11/23/52 Bobby Walston at Browns (W) 121 (4, 1) 12/9/62 Pete Retzlaff (TE) vs. Steelers (L) 122 (7, 2) 10/12/52 Bud Grant vs. Steelers (W) 111 (5, 1) 12/2/62 Pete Retzlaff (TE) vs. Steelers (L) 122 (7, 2) 10/12/52 Bud Grant vs. Steelers (W) 111 (5, 1) 11/25/62 Pete Retzlaff (TE) at Redskins (W) 135 (8, 1) 9/28/52 Bud Grant vs. Steelers (W) 135 (4, 1) 11/25/62 Pete Retzlaff (TE) vs. Cowboys (W) 108 (3, 1) 10/21/51 Bobby Walston at Browns (W) 135 (4, 1) 11/25/62 Pete Retzlaff (TE) vs. Cowboys (W) 108 (3, 1) 10/21/51						
10/6/63 Pete Retzlaff (TE) vs. Cowboys (W) 107 (4, 0) 10/10/53 Bobby Walston at Browns (L) 110 (4, 0) 9/15/63 Tommy McDonald vs. Steelers (T) 179 (7, 2) 12/7/52 Bud Grant vs. Dallas Texans (W) 203 (11, 2) 12/16/62 Tommy McDonald at Cardinals (L) 162 (4, 3) 11/30/52 Bud Grant at Cardinals (L) 186 (8, 1) 12/16/62 Timmy Brown (RB) at Cardinals (L) 199 (5, 2) 11/23/52 Bobby Walston at Browns (W) 121 (4, 1) 12/9/62 Pete Retzlaff (TE) vs. Steelers (L) 122 (7, 2) 10/12/52 Bud Grant vs. Steelers (W) 111 (5, 1) 12/2/62 Pete Retzlaff (TE) at Redskins (W) 135 (8, 1) 9/28/52 Bud Grant vs. Steelers (W) 111 (5, 1) 11/25/62 Tommy McDonald vs. Cowboys (W) 108 (3, 1) 10/21/51 Bobby Walston at Browns (W) 135 (4, 1) 11/25/62 Pete Retzlaff (TE) vs. Steelers (L) 122 (7, 2) 10/12/52 Bud Grant vs. Steelers (W) 111 (5, 1) 11/25/62 Pete Retzlaff (TE) vs. Cowboys (W) 108 (3, 1) 10/21/51 Bobby Walston at Browns (W) 135 (4, 1) 11/26/62 Timmy Brown (RB) at Vikings (L) 108 (4, 0) 10/21/51						
9/15/63 Tommy McDonald vs. Steelers (T) 179 (7, 2) 12/7/52 Bud Grant vs. Dallas Texans (W) 203 (11, 2) 12/16/62 Tommy McDonald at Cardinals (L) 162 (4, 3) 11/30/52 Bud Grant at Cardinals (L) 186 (8, 1) 12/16/62 Timmy Brown (RB) at Cardinals (L) 199 (5, 2) 11/23/52 Bobby Walston at Browns (W) 121 (4, 1) 12/9/62 Pete Retzlaff (TE) vs. Steelers (L) 122 (7, 2) 10/12/52 Bud Grant vs. Steelers (W) 111 (5, 1) 12/2/62 Pete Retzlaff (TE) at Redskins (W) 135 (8, 1) 9/28/52 Bud Grant at Steelers (W) 135 (4, 1) 11/25/62 Tommy McDonald vs. Cowboys (W) 108 (3, 1) 10/21/51 Bobby Walston* at Giants (L) 118 (6, 2) 11/25/62 Pete Retzlaff (TE) vs. Cowboys (W) 113 (4, 0) 10/21/51 Bobby Walston* at Giants (L) 118 (6, 2) 10/28/62 Timmy Brown (RB) at Vikings (L) 174 (5, 1) 10/21/51 Bobby Walston* at Giants (L) 118 (6, 2) 10/21/62 Howard Cassady vs. Redskins (L) 103 (4, 0) 10/22/50 Jack Ferrante at Colts (W) 103 (6, 0) 10/14/62 Tommy McDonald vs. Browns (W) 140 (6, 1) 11/13/49 Polyde						
12/16/62 Tommy McDonald at Cardinals (L) 162 (4, 3) 11/30/52 Bud Grant at Cardinals (L) 186 (8, 1) 12/16/62 Timmy Brown (RB) at Cardinals (L) 199 (5, 2) 11/23/52 Bobby Walston at Browns (W) 121 (4, 1) 12/9/62 Pete Retzlaff (TE) vs. Steelers (L) 122 (7, 2) 10/12/52 Bud Grant vs. Steelers (W) 111 (5, 1) 12/2/62 Pete Retzlaff (TE) at Redskins (W) 135 (8, 1) 9/28/52 Bud Grant at Steelers (W) 135 (4, 1) 11/25/62 Tommy McDonald vs. Cowboys (W) 108 (3, 1) 10/21/51 Bobby Walston* at Giants (L) 118 (6, 2) 11/25/62 Pete Retzlaff (TE) vs. Cowboys (W) 113 (4, 0) 10/22/50 Jack Ferrante at Steelers (W) 118 (5, 0) 10/28/62 Timmy Brown (RB) at Vikings (L) 174 (5, 1) 10/15/50 Jack Ferrante at Colts (W) 103 (6, 0) 10/21/62 Howard Cassady vs. Redskins (L) 133 (8, 2) 10/7/50 Jack Ferrante vs. Rams (W) 101 (4, 2) 10/14/62 Tommy McDonald at Cowboys (L) 131 (7, 0) 11/13/49 Clyde Scott* (RB) at Redskins (W) 127 (4, 1) 9/23/62 Timmy Brown (RB) vs. Giants (L) 160 (9, 1) 11/28/48 Pete P						
12/16/62 Timmy Brown (RB) at Cardinals (L) 199 (5, 2) 11/23/52 Bobby Walston at Browns (W) 121 (4, 1) 12/9/62 Pete Retzlaff (TE) vs. Steelers (L) 122 (7, 2) 10/12/52 Bud Grant vs. Steelers (W) 111 (5, 1) 12/2/62 Pete Retzlaff (TE) at Redskins (W) 135 (8, 1) 9/28/52 Bud Grant at Steelers (W) 135 (4, 1) 11/25/62 Tommy McDonald vs. Cowboys (W) 108 (3, 1) 10/21/51 Bobby Walston* at Giants (L) 118 (6, 2) 11/25/62 Pete Retzlaff (TE) vs. Cowboys (W) 113 (4, 0) 10/22/50 Jack Ferrante at Steelers (W) 118 (5, 0) 10/28/62 Timmy Brown (RB) at Vikings (L) 174 (5, 1) 10/15/50 Jack Ferrante at Colts (W) 103 (6, 0) 10/21/62 Howard Cassady vs. Redskins (L) 133 (8, 2) 10/7/50 Jack Ferrante vs. Rams (W) 101 (4, 2) 10/14/62 Tommy McDonald at Cowboys (L) 131 (7, 0) 11/13/49 Clyde Scott* (RB) at Redskins (W) 127 (4, 1) 9/23/62 Timmy Brown (RB) vs. Giants (L) 160 (9, 1) 11/28/48 Pete Pihos vs. Steelers (W) 112 (7, 1) 9/16/62 Pete Retzlaff (TE) vs. Cardinals (L) 126 (4, 0) 11/7/48 Pe						
12/9/62 Pete Retzlaff (TE) vs. Steelers (L) 122 (7, 2) 10/12/52 Bud Grant vs. Steelers (W) 111 (5, 1) 12/2/62 Pete Retzlaff (TE) at Redskins (W) 135 (8, 1) 9/28/52 Bud Grant at Steelers (W) 135 (4, 1) 11/25/62 Tommy McDonald vs. Cowboys (W) 108 (3, 1) 10/21/51 Bobby Walston* at Giants (L) 118 (6, 2) 11/25/62 Pete Retzlaff (TE) vs. Cowboys (W) 113 (4, 0) 10/22/50 Jack Ferrante at Steelers (W) 118 (5, 0) 10/28/62 Timmy Brown (RB) at Vikings (L) 174 (5, 1) 10/15/50 Jack Ferrante at Colts (W) 103 (6, 0) 10/21/62 Howard Cassady vs. Redskins (L) 133 (8, 2) 10/7/50 Jack Ferrante vs. Rams (W) 101 (4, 2) 10/14/62 Tommy McDonald at Cowboys (L) 131 (7, 0) 11/13/49 Clyde Scott* (RB) at Redskins (W) 127 (4, 1) 9/23/62 Timmy Brown (RB) vs. Giants (L) 140 (6, 1) 12/12/48 Jack Ferrante vs. Lions (W) 184 (7, 3) 9/16/62 Pete Retzlaff (TE) vs. Cardinals (L) 126 (4, 0) 11/7/48 Pete Pihos vs. Steelers (W) 128 (5, 2) 12/17/61 Pete Retzlaff at Lions (W) 105 (9, 1) 12/14/47 Pete Piho						
12/2/62 Pete Retzlaff (TE) at Redskins (W) 135 (8, 1) 9/28/52 Bud Grant at Steelers (W) 135 (4, 1) 11/25/62 Tommy McDonald vs. Cowboys (W) 108 (3, 1) 10/21/51 Bobby Walston* at Giants (L) 118 (6, 2) 11/25/62 Pete Retzlaff (TE) vs. Cowboys (W) 113 (4, 0) 10/22/50 Jack Ferrante at Steelers (W) 118 (5, 0) 10/28/62 Timmy Brown (RB) at Vikings (L) 174 (5, 1) 10/15/50 Jack Ferrante at Colts (W) 103 (6, 0) 10/21/62 Howard Cassady vs. Redskins (L) 133 (8, 2) 10/7/50 Jack Ferrante vs. Rams (W) 101 (4, 2) 10/14/62 Tommy McDonald at Cowboys (L) 131 (7, 0) 11/13/49 Clyde Scott* (RB) at Redskins (W) 127 (4, 1) 9/30/62 Tommy McDonald vs. Browns (W) 140 (6, 1) 12/12/48 Jack Ferrante vs. Lions (W) 184 (7, 3) 9/23/62 Timmy Brown (RB) vs. Giants (L) 160 (9, 1) 11/28/48 Pete Pihos vs. Steelers (W) 112 (7, 1) 9/16/62 Pete Retzlaff at Lions (W) 105 (9, 1) 12/14/47 Pete Pihos* vs. Packers (W) 108 (4, 1) 12/10/61 Tommy McDonald vs. Giants (L) 237 (7, 2) 11/11/45 Jack Ferrante vs. Br		•				
11/25/62 Tommy McDonald vs. Cowboys (W) 108 (3, 1) 10/21/51 Bobby Walston* at Giants (L) 118 (6, 2) 11/25/62 Pete Retzlaff (TE) vs. Cowboys (W) 113 (4, 0) 10/22/50 Jack Ferrante at Steelers (W) 118 (5, 0) 10/28/62 Timmy Brown (RB) at Vikings (L) 174 (5, 1) 10/15/50 Jack Ferrante at Colts (W) 103 (6, 0) 10/21/62 Howard Cassady vs. Redskins (L) 133 (8, 2) 10/7/50 Jack Ferrante vs. Rams (W) 101 (4, 2) 10/14/62 Tommy McDonald at Cowboys (L) 131 (7, 0) 11/13/49 Clyde Scott* (RB) at Redskins (W) 127 (4, 1) 9/30/62 Tommy McDonald vs. Browns (W) 140 (6, 1) 12/12/48 Jack Ferrante vs. Lions (W) 184 (7, 3) 9/23/62 Timmy Brown (RB) vs. Giants (L) 160 (9, 1) 11/28/48 Pete Pihos vs. Steelers (W) 112 (7, 1) 9/16/62 Pete Retzlaff (TE) vs. Cardinals (L) 126 (4, 0) 11/7/48 Pete Pihos at Giants (W) 128 (5, 2) 12/17/61 Pete Retzlaff at Lions (W) 105 (9, 1) 12/14/47 Pete Pihos* vs. Packers (W) 108 (4, 1) 12/10/61 Tommy McDonald vs. Giants (L) 237 (7, 2) 11/11/45 Jack Ferrante vs.				1		
11/25/62 Pete Retzlaff (TE) vs. Cowboys (W) 113 (4, 0) 10/22/50 Jack Ferrante at Steelers (W) 118 (5, 0) 10/28/62 Timmy Brown (RB) at Vikings (L) 174 (5, 1) 10/15/50 Jack Ferrante at Colts (W) 103 (6, 0) 10/21/62 Howard Cassady vs. Redskins (L) 133 (8, 2) 10/7/50 Jack Ferrante vs. Rams (W) 101 (4, 2) 10/14/62 Tommy McDonald at Cowboys (L) 131 (7, 0) 11/13/49 Clyde Scott* (RB) at Redskins (W) 127 (4, 1) 9/30/62 Tommy McDonald vs. Browns (W) 140 (6, 1) 12/12/48 Jack Ferrante vs. Lions (W) 184 (7, 3) 9/23/62 Timmy Brown (RB) vs. Giants (L) 160 (9, 1) 11/28/48 Pete Pihos vs. Steelers (W) 112 (7, 1) 9/16/62 Pete Retzlaff (TE) vs. Cardinals (L) 126 (4, 0) 11/7/48 Pete Pihos at Giants (W) 128 (5, 2) 12/17/61 Pete Retzlaff at Lions (W) 105 (9, 1) 12/14/47 Pete Pihos* vs. Packers (W) 108 (4, 1) 12/10/61 Tommy McDonald vs. Giants (L) 237 (7, 2) 11/11/45 Jack Ferrante vs. Browns (W) 101 (5, 1)					· · ·	
10/28/62 Timmy Brown (RB) at Vikings (L) 174 (5, 1) 10/15/50 Jack Ferrante at Colts (W) 103 (6, 0) 10/21/62 Howard Cassady vs. Redskins (L) 133 (8, 2) 10/7/50 Jack Ferrante vs. Rams (W) 101 (4, 2) 10/14/62 Tommy McDonald at Cowboys (L) 131 (7, 0) 11/13/49 Clyde Scott* (RB) at Redskins (W) 127 (4, 1) 9/30/62 Tommy McDonald vs. Browns (W) 140 (6, 1) 12/12/48 Jack Ferrante vs. Lions (W) 184 (7, 3) 9/23/62 Timmy Brown (RB) vs. Giants (L) 160 (9, 1) 11/28/48 Pete Pihos vs. Steelers (W) 112 (7, 1) 9/16/62 Pete Retzlaff (TE) vs. Cardinals (L) 126 (4, 0) 11/7/48 Pete Pihos at Giants (W) 128 (5, 2) 12/17/61 Pete Retzlaff at Lions (W) 105 (9, 1) 12/14/47 Pete Pihos* vs. Packers (W) 108 (4, 1) 12/10/61 Tommy McDonald vs. Giants (L) 237 (7, 2) 11/11/45 Jack Ferrante vs. Giants (W) 135 (5, 2) 11/26/61 Tommy McDonald vs. Cowboys (W) 131 (5, 3) 10/28/45 Jack Ferrante vs. Browns (W) 101 (5, 1)					,	
10/21/62 Howard Cassady vs. Redskins (L) 133 (8, 2) 10/7/50 Jack Ferrante vs. Rams (W) 101 (4, 2) 10/14/62 Tommy McDonald at Cowboys (L) 131 (7, 0) 11/13/49 Clyde Scott* (RB) at Redskins (W) 127 (4, 1) 9/30/62 Tommy McDonald vs. Browns (W) 140 (6, 1) 12/12/48 Jack Ferrante vs. Lions (W) 184 (7, 3) 9/23/62 Timmy Brown (RB) vs. Giants (L) 160 (9, 1) 11/28/48 Pete Pihos vs. Steelers (W) 112 (7, 1) 9/16/62 Pete Retzlaff (TE) vs. Cardinals (L) 126 (4, 0) 11/7/48 Pete Pihos at Giants (W) 128 (5, 2) 12/17/61 Pete Retzlaff at Lions (W) 105 (9, 1) 12/14/47 Pete Pihos* vs. Packers (W) 108 (4, 1) 12/10/61 Tommy McDonald vs. Giants (L) 237 (7, 2) 11/11/45 Jack Ferrante vs. Giants (W) 135 (5, 2) 11/26/61 Tommy McDonald vs. Cowboys (W) 131 (5, 3) 10/28/45 Jack Ferrante vs. Browns (W) 101 (5, 1)				1		
10/14/62 Tommy McDonald at Cowboys (L) 131 (7, 0) 11/13/49 Clyde Scott* (RB) at Redskins (W) 127 (4, 1) 9/30/62 Tommy McDonald vs. Browns (W) 140 (6, 1) 12/12/48 Jack Ferrante vs. Lions (W) 184 (7, 3) 9/23/62 Timmy Brown (RB) vs. Giants (L) 160 (9, 1) 11/28/48 Pete Pihos vs. Steelers (W) 112 (7, 1) 9/16/62 Pete Retzlaff (TE) vs. Cardinals (L) 126 (4, 0) 11/7/48 Pete Pihos at Giants (W) 128 (5, 2) 12/17/61 Pete Retzlaff at Lions (W) 105 (9, 1) 12/14/47 Pete Pihos* vs. Packers (W) 108 (4, 1) 12/10/61 Tommy McDonald vs. Giants (L) 237 (7, 2) 11/11/45 Jack Ferrante vs. Giants (W) 135 (5, 2) 11/26/61 Tommy McDonald vs. Cowboys (W) 131 (5, 3) 10/28/45 Jack Ferrante vs. Browns (W) 101 (5, 1)						
9/30/62 Tommy McDonald vs. Browns (W) 140 (6, 1) 12/12/48 Jack Ferrante vs. Lions (W) 184 (7, 3) 9/23/62 Timmy Brown (RB) vs. Giants (L) 160 (9, 1) 11/28/48 Pete Pihos vs. Steelers (W) 112 (7, 1) 9/16/62 Pete Retzlaff (TE) vs. Cardinals (L) 126 (4, 0) 11/7/48 Pete Pihos at Giants (W) 128 (5, 2) 12/17/61 Pete Retzlaff at Lions (W) 105 (9, 1) 12/14/47 Pete Pihos* vs. Packers (W) 108 (4, 1) 12/10/61 Tommy McDonald vs. Giants (L) 237 (7, 2) 11/11/45 Jack Ferrante vs. Giants (W) 135 (5, 2) 11/26/61 Tommy McDonald vs. Cowboys (W) 131 (5, 3) 10/28/45 Jack Ferrante vs. Browns (W) 101 (5, 1)				1		
9/23/62 Timmy Brown (RB) vs. Giants (L) 160 (9, 1) 11/28/48 Pete Pihos vs. Steelers (W) 112 (7, 1) 9/16/62 Pete Retzlaff (TE) vs. Cardinals (L) 126 (4, 0) 11/7/48 Pete Pihos at Giants (W) 128 (5, 2) 12/17/61 Pete Retzlaff at Lions (W) 105 (9, 1) 12/14/47 Pete Pihos* vs. Packers (W) 108 (4, 1) 12/10/61 Tommy McDonald vs. Giants (L) 237 (7, 2) 11/11/45 Jack Ferrante vs. Giants (W) 135 (5, 2) 11/26/61 Tommy McDonald vs. Cowboys (W) 131 (5, 3) 10/28/45 Jack Ferrante vs. Browns (W) 101 (5,1)						
9/16/62 Pete Retzlaff (TE) vs. Cardinals (L) 126 (4, 0) 11/7/48 Pete Pihos at Giants (W) 128 (5, 2) 12/17/61 Pete Retzlaff at Lions (W) 105 (9, 1) 12/14/47 Pete Pihos* vs. Packers (W) 108 (4, 1) 12/10/61 Tommy McDonald vs. Giants (L) 237 (7, 2) 11/11/45 Jack Ferrante vs. Giants (W) 135 (5, 2) 11/26/61 Tommy McDonald vs. Cowboys (W) 131 (5, 3) 10/28/45 Jack Ferrante vs. Browns (W) 101 (5,1)				1		
12/17/61 Pete Retzlaff at Lions (W) 105 (9, 1) 12/14/47 Pete Pihos* vs. Packers (W) 108 (4, 1) 12/10/61 Tommy McDonald vs. Giants (L) 237 (7, 2) 11/11/45 Jack Ferrante vs. Giants (W) 135 (5, 2) 11/26/61 Tommy McDonald vs. Cowboys (W) 131 (5, 3) 10/28/45 Jack Ferrante vs. Browns (W) 101 (5,1)						
12/10/61 Tommy McDonald vs. Giants (L) 237 (7, 2) 11/11/45 Jack Ferrante vs. Giants (W) 135 (5, 2) 11/26/61 Tommy McDonald vs. Cowboys (W) 131 (5, 3) 10/28/45 Jack Ferrante vs. Browns (W) 101 (5,1)						
11/26/61 Tommy McDonald vs. Cowboys (W) 131 (5, 3) 10/28/45 Jack Ferrante vs. Browns (W) 101 (5,1)						
	11/5/61					

ALL-TIME 100-YARD RECEIVING GAMES

<u>Date</u>	Player/Opponent/Result	Yds (Rec, TD)
12/5/43	Tony Bova vs. Packers (L)	106 (3, 2)
11/1/42	Fred Meyer* at Redskins (L)	119 (4, 0)
12/1/40	Don Looney* at Redskins (L)	180 (14, 0)
10/26/40	Lester McDonald vs. Brook. Dodg. (L)	102 (6, 0)
9/22/40	Don Looney* at Rams (L)	129 (8, 2)
9/15/40	Don Looney* at Packers (L)	115 (8, 1)
11/19/39	Herschel Ramsey at Bears (L)	131 (8, 1)
9/11/38	Joe Carter vs. Redskins (L)	116 (6, 2)
11/14/37	Joe Carter at Packers (L)	139 (6, 1)

M	OST 100-YARD RECEIVING GAMES, Care	eer
1.	Tete Retztan	
2t		
	DeSean Jackson	
5.	Mike Quick	
5.	Tommy McDonaldFred Barnett	
7t		
/ (Pete Pihos	
9t		
	Harold Jackson	13
	*includes playoff games	
	OST 150-YARD RECEIVING GAMES, Care	
1. 2t	DeSean Jackson	
21	. Jeremy Maclin	
4t	•	
1	Fred Barnett	
М	OCT 200 VADD DECEIVING CAMEC Com-	
	USI ZUU-TAKU KELEIVING GAMES. Läre	eer
1t	OST 200-YARD RECEIVING GAMES, Card DeSean Jackson	
	· · · · · · · · · · · · · · · · · · ·	. 1
	. DeSean Jackson	. 1 . 1 . 1
	. DeSean Jackson	. 1 . 1 . 1
	. DeSean Jackson	. 1 . 1 . 1
1t	DeSean Jackson Kevin Curtis Pete Retzlaff Tommy McDonald Bud Grant	. 1 . 1 . 1 . 1
1t	. DeSean Jackson	. 1 . 1 . 1 . 1
1t M 1.	. DeSean Jackson	. 1 . 1 . 1 . 1 . 1
1t	DeSean Jackson Kevin Curtis Pete Retzlaff Tommy McDonald Bud Grant OST 100-YARD RECEIVING GAMES, Seas Terrell Owens (2004) Irving Fryar (1997)	. 1 . 1 . 1 . 1 . 5 5 6
1t M 1. 2t	DeSean Jackson Kevin Curtis Pete Retzlaff Tommy McDonald Bud Grant OST 100-YARD RECEIVING GAMES, Seas Terrell Owens (2004) Irving Fryar (1997) Mike Quick (1983)	. 1 . 1 . 1 . 1 . 1 SON . 7 . 6 . 6
1t M 1.	. DeSean Jackson . Kevin Curtis . Pete Retzlaff . Tommy McDonald . Bud Grant OST 100-YARD RECEIVING GAMES, Seas . Terrell Owens (2004) . Irving Fryar (1997) . Mike Quick (1983) . (10 times) last by Zach Ertz (2018)	. 1 . 1 . 1 . 1 . 1 SON . 7 . 6 . 6
1t M 1. 2t	DeSean Jackson Kevin Curtis Pete Retzlaff Tommy McDonald Bud Grant OST 100-YARD RECEIVING GAMES, Seas Terrell Owens (2004) Irving Fryar (1997) Mike Quick (1983)	. 1 . 1 . 1 . 1 . 1 SON . 7 . 6 . 6
1t M 1. 2t 4t	. DeSean Jackson . Kevin Curtis . Pete Retzlaff . Tommy McDonald . Bud Grant OST 100-YARD RECEIVING GAMES, Seas . Terrell Owens (2004) . Irving Fryar (1997) . Mike Quick (1983) . (10 times) last by Zach Ertz (2018)	. 1 . 1 . 1 . 1 . 5 . 7 . 6 . 6 . 5
1t M 1. 2t 4t	. DeSean Jackson . Kevin Curtis . Pete Retzlaff . Tommy McDonald . Bud Grant OST 100-YARD RECEIVING GAMES, Seas . Terrell Owens (2004) . Irving Fryar (1997) Mike Quick (1983) . (10 times) last by Zach Ertz (2018) . *regular season only	. 1 . 1 . 1 . 1 . 7 . 6 . 6
1t M 1. 2t 4t	. DeSean Jackson . Kevin Curtis . Pete Retzlaff . Tommy McDonald . Bud Grant . OST 100-YARD RECEIVING GAMES, Seas . Terrell Owens (2004) . Irving Fryar (1997) Mike Quick (1983) . (10 times) last by Zach Ertz (2018) . *regular season only ONSECUTIVE 100-YD RECEIVING GAMES PLAYER (YEAR) . GAM	. 1 . 1 . 1 . 1 . 7 . 6 . 6
1t M 1. 2t 4t C	. DeSean Jackson . Kevin Curtis . Pete Retzlaff . Tommy McDonald . Bud Grant . OST 100-YARD RECEIVING GAMES, Seas . Terrell Owens (2004) . Irving Fryar (1997) . Mike Quick (1983) . (10 times) last by Zach Ertz (2018) . *regular season only ONSECUTIVE 100-YD RECEIVING GAMES PLAYER (YEAR) . GAM	. 1 . 1 . 1 . 1 . 7 . 6 . 6 . 5
1t M 1. 2t 4t C	. DeSean Jackson . Kevin Curtis . Pete Retzlaff . Tommy McDonald . Bud Grant . OST 100-YARD RECEIVING GAMES, Seas . Terrell Owens (2004) . Irving Fryar (1997) . Mike Quick (1983) . (10 times) last by Zach Ertz (2018) . *regular season only ONSECUTIVE 100-YD RECEIVING GAMES PLAYER (YEAR) . Terrell Owens (2004)	. 1 . 1 . 1 . 1 . 7 . 6 . 6 . 5

ALL-TIME MULTI-SACK GAMES

Date	Player/Opponent/Result	Sacks	9/21/08	Juqua Parker vs. Steelers (W)	2.5
10/6/19	Brandon Graham vs. Jets (W)	3.0	9/21/08	Darren Howard vs. Steelers (W)	2.0
10/6/19	Orlando Scandrick vs. Jets (W)	2.0	9/21/08	Omar Gaither vs. Steelers (W)	1.5
12/30/18	Fletcher Cox at Redskins (W)	3.0	12/9/07	Trent Cole vs. Giants (L)	2.0
12/23/18	Chris Long vs. Texans (W)	2.0	10/28/07	Trent Cole at Vikings (W)	2.0
12/9/18	Michael Bennett at Cowboys (L)	1.5	9/23/07	Trent Cole vs. Lions (W)	3.5
12/9/18	Fletcher Cox at Cowboys (L)	1.5	9/23/07	Brodrick Bunkley vs. Lions (W)	2.0
11/11/18	Michael Bennett vs. Cowboys (L)	2.0	9/23/07	Juqua Parker vs. Lions (W)	2.0
11/11/18	Brandon Graham vs. Cowboys (L)	1.5	9/9/07	Trent Cole at Packers (L)	1.5
10/28/18		2.0	1/13/07	Darwin Walker at Saints (L)	2.0
10/28/18	Jordan Hicks at Jaguars (W)	1.5	12/31/06	Matt McCoy vs. Falcons (W)	2.0
9/23/18	Derek Barnett vs. Colts (W)	1.5	12/31/06	Juqua Parker vs. Falcons (W)	2.0
9/6/18	Fletcher Cox vs. Falcons (W)	1.5	11/19/06	Trent Cole vs. Titans (L)	1.5
9/6/18	Jordan Hicks vs. Falcons (W)	1.5	10/8/06	Darwin Walker vs. Cowboys (W)	3.0
12/3/17		1.5	10/8/06	Darren Howard vs. Cowboys (W)	2.0
	Derek Barnett* at Cowboys (W)	2.0	9/17/06	Jevon Kearse vs. Giants (L)	2.5
9/10/17	Derek Barnett* vs. Redskins (W) Brandon Graham at Redskins (W)	2.0 2.0	9/17/06 9/17/06	Trent Cole vs. Giants (L) Mike Patterson vs. Giants (L)	2.0 1.5
	Fletcher Cox vs. Redskins (L)	1.5	9/10/06	Trent Cole at Texans (W)	2.0
9/25/16	Fletcher Cox vs. Steelers (W)	2.0	11/20/05	Jevon Kearse at Giants (L)	2.5
	Fletcher Cox vs. Redskins (L)	2.0	11/20/05	Trent Cole* at Giants (L)	2.0
12/6/15	Brandon Graham at Patriots (W)	2.0	11/14/05	Trent Cole* vs. Cowboys (L)	2.0
12/6/15	Connor Barwin at Patriots (W)	2.0	9/12/05	Brian Dawkins at Falcons (L)	1.5
	Vinny Curry at Lions (L)	2.0	9/12/05	Darwin Walker at Falcons (L)	1.5
	Brandon Graham at Cobwoys (W)	2.0	1/23/05	Derrick Burgess vs. Falcons (W)	2.0
	Fletcher Cox vs. Saints (W)	3.0	12/5/04	Corey Simon vs. Packers (W)	2.0
	Connor Barwin vs. Titans (W)	2.0	12/5/04	Darwin Walker vs. Packers (W)	2.0
11/23/14	Trent Cole vs. Titans (W)	2.0	11/28/04	Corey Simon at Giants (W)	2.0
11/10/14	Brandon Graham vs. Panthers (W)	1.5	11/7/04	Sam Rayburn at Steelers (L)	2.0
11/10/14	Connor Barwin vs. Panthers (W)	3.5	10/31/04	Jevon Kearse vs. Ravens (W)	2.0
	Vinny Curry vs. Giants (W)	2.0	9/26/04	Jevon Kearse at Lions (W)	3.0
	Connor Barwin vs. Giants (W)	3.0	11/16/03	Darwin Walker vs. Giants (W)	1.5
10/5/14	Connor Barwin vs. Rams (W)	2.0	12/21/02	N.D. Kalu at Cowboys (W)	2.0
	Trent Cole vs. Bears (W)	3.0	12/8/02	Brandon Whiting at Seahawks (W)	2.0
	Mychal Kendricks vs. Bears (W)	2.0	12/1/02	N.D. Kalu vs. Rams (W)	3.0
	Brandon Graham vs. Cardinals (W)	2.0	12/1/02	Hugh Douglas vs. Rams (W)	2.0
12/1/13	Trent Cole vs. Cardinals (W) Trent Cole vs. Redskins (W)	2.0 2.0	11/3/02 10/20/02	Hugh Douglas at Bears (W)	2.0 2.0
		2.0 2.5	12/9/01	Carlos Emmons vs. Buccaneers (W) Derrick Burgess at Chargers (W)	2.0
	Brandon Graham vs. Bengals (L) Fletcher Cox* vs. Bengals (L)	1.5	11/29/01	Corey Simon at Chiefs (W)	2.0
12/13/12	Brandon Graham at Cowboys (L)	1.5	11/25/01	Corey Simon vs. Redskins (L)	2.0
9/23/12	Jason Babin at Cardinals (L)	1.5	11/18/01	Troy Vincent at Cowboys (W)	1.5
12/18/11	Jason Babin vs. Jets (W)	3.0	11/11/01	Hugh Douglas vs. Vikings (W)	2.5
12/11/11	Jason Babin at Dolphins (W)	3.0	11/4/01	Hugh Douglas vs. Cardinals (W)	2.0
12/11/11	Trent Cole at Dolphins (W)	3.0	9/23/01	Brandon Whiting at Seahawks (W)	2.0
12/1/11	Jason Babin at Seahawks (L)	2.0	12/31/00	Hugh Douglas vs. Buccaneers (W)	2.0
10/30/11	Jason Babin vs. Cowboys (W)	2.0	11/19/00	Brian Dawkins vs. Cardinals (W)	2.0
10/2/11	Jason Babin vs. 49ers (L)	3.0	11/19/00	Jeremiah Trotter vs. Cardinals (W)	2.0
9/18/11	Cullen Jenkins at Falcons (L)	2.0	11/19/00	Corey Simon* vs. Cardinals (W)	1.5
9/11/11	Jason Babin at Rams (W)	2.0	11/5/00	Brandon Whiting vs. Cowboys (W)	1.5
11/28/10	Trent Cole at Bears (L)	2.0	10/22/00	Hugh Douglas vs. Bears (W)	1.5
10/17/10	Trent Cole vs. Falcons (W)	2.0	10/8/00	Hugh Douglas vs. Redskins (L)	2.0
9/26/10	Trent Cole at Jaguars (W)	2.0	9/24/00	Corey Simon* at Saints (W)	2.0
9/26/10	Trevor Laws at Jaguars (W)	2.0	9/17/00	Hugh Douglas at Packers (L)	2.5
9/12/10	Juqua Parker vs. Packers (L)	2.0	9/3/00	Hugh Douglas at Cowboys (W)	2.0
12/20/09	Trent Cole vs. 49ers (W)	2.0	1/2/00	Tyrone Williams vs. Rams (W)	2.0
12/13/09	Darren Howard at Giants (W) Trent Cole at Redskins (W)	2.0 2.0	12/19/99	Mike Mamula vs. Patriots (W)	3.0
10/26/09 9/13/09	Darren Howard at Panthers (W)	2.0	10/31/99 11/22/98	Greg Jefferson vs. Giants (L) Bill Johnson at Giants (L)	1.5 1.5
12/28/08	Chris Clemons vs. Cowboys (W)	2.0	11/22/98	Hugh Douglas at Redskins (L)	1.5
11/16/08	Trent Cole at Bengals (T)	2.0	11/8/98	Hugh Douglas at Neuskins (E)	2.5
11/16/08	Darren Howard at Bengals (T)	2.0	10/18/98	Hugh Douglas at Chargers (L)	4.5
11/2/08	Darren Howard at Seahawks (W)		10/11/98	Hollis Thomas vs. Redskins (W)	2.0
,,			, , . 0	* - denotes rookie: <u>Underline</u> - denotes	
				<u>,</u>	1 7-11 5-1113

ALL-TIME MULTI-SACK GAMES

	_57	
10		

Date	Player/Opponent/Result	Sacks	9/15/91	Clyde Simmons at Cowboys (W)	4.5
10/11/98	Hugh Douglas vs. Redskins (W)	1.5	9/15/91	Jerome Brown at Cowboys (W)	2.5
10/11/98	Al Wallace vs. Redskins (W)	1.5	9/15/91	Mike Golic at Cowboys (W)	2.0
12/14/97	Greg Jefferson at Falcons (L)	2.0	9/1/91	Reggie White at Packers (W)	3.0
11/2/97	Hollis Thomas at Cardinals (L)	1.5	12/29/90	Seth Joyner at Phoenix Cardinals (W)	2.0
10/26/97	Rhett Hall vs. Cowboys (W)	3.5	12/16/90	Clyde Simmons vs. Packers (W)	1.5
10/26/97	William Thomas vs. Cowboys (W)	2.0	12/16/90	Reggie White vs. Packers (W)	1.5
9/15/97	Bobby Taylor at Cowboys (L)	2.0	11/18/90	Clyde Simmons at Falcons (W)	2.0
12/22/96	William Fuller vs. Cardinals (W)	3.0	11/12/90	Reggie White vs. Redskins (W)	2.0
12/1/96	William Fuller vs. Giants (W)	2.0	11/4/90	Seth Joyner vs. Patriots (W)	2.0
11/24/96		2.0	10/15/90	Jessie Small vs. Vikings (W)	2.0
10/13/96		2.5	9/30/90	Reggie White vs. Colts (L)	3.0
	William Fuller at Giants (W)	2.0	9/16/90	Mike Pitts vs. Phoenix Cardinals (L)	2.0
	Rhett Hall at Giants (W) William Thomas at Giants (W)	1.5	9/16/90	Reggie White vs. Phoenix Cardinals (L)	2.0
9/22/96	William Fuller at Falcons (W)	1.5 2.0	12/18/89 10/29/89	Jerome Brown at Saints (L) Clyde Simmons at Broncos (W)	2.0 3.5
9/1/96	Mike Mamula at Redskins (W)	2.0	10/27/87	Reggie White at Broncos (W)	1.5
	William Fuller vs. Cardinals (L)	2.0	10/27/87	Seth Joyner vs. Los Angeles Raiders (W)	2.0
	William Fuller vs. Cowboys (W)	1.5	10/15/89	Jerome Brown at Phoenix Cardinals (W)	2.5
12/3/95	William Fuller at Seahawks (L)	2.0	10/8/89	Reggie White vs. Giants (W)	2.0
12/3/95	Kevin Johnson at Seahawks (L)	2.0	9/24/89	Reggie White vs. 49ers (L)	2.5
11/19/95	Mike Mamula vs. Giants (W)	3.0	9/24/89	Mike Pitts vs. 49ers (L)	2.0
11/19/95	Andy Harmon vs. Giants (W)	2.0	9/24/89	Clyde Simmons vs. 49ers (L)	2.0
	William Fuller vs. Rams (W)	2.0	9/17/89	Jerome Brown at Redskins (W)	2.0
10/29/95	Andy Harmon vs. Rams (W)	2.0	9/10/89	Clyde Simmons vs. Seahawks (W)	2.0
10/15/95	Andy Harmon at Giants (W)	2.0	12/18/88	Reggie White at Cowboys (W)	2.0
10/15/95	Kevin Johnson at Giants (W)	2.0	12/10/88	Reggie White at Phoenix Cardinals (W)	2.0
10/8/95	Andy Harmon vs. Redskins (W)	3.0	11/27/88	Clyde Simmons vs. Phoenix Cardinals (W)	2.5
10/1/95	Mike Mamula at Saints (W)	2.0	11/6/88	Reggie White vs. Los Angeles Rams (W)	2.0
12/18/94	Mike Flores vs. Giants (L)	2.0	10/30/88	Reggie White vs. Falcons (L)	2.0
12/4/94	William Fuller at Cowboys (L)	1.5	10/10/88	Reggie White vs. Giants (W)	2.5
11/6/94	Andy Harmon vs. Cardinals (W)	2.0	10/2/88	Clyde Simmons vs. Oilers (W)	2.0
10/24/94		2.0 1.5	9/25/88	Reggie White at Vikings (L)	4.0
9/18/94 9/12/94	Bill Romanowski vs. Packers (W) William Fuller vs. Bears (W)	2.0	12/27/87 12/20/87	Reggie White vs. Bills (W) Reggie White at Jets (W)	2.0 2.0
1/3/94	Andy Harmon vs. 49ers (W)	3.0	12/6/87	Reggie White at Giants (L)	2.0
12/26/93	Clyde Simmons vs. Saints (W)	2.0	11/29/87	Mike Pitts at Patriots (W)	2.0
12/6/93	Andy Harmon at Cowboys (L)	2.5	11/29/87	Reggie White at Patriots (W)	2.0
11/28/93	Mike Flores at Redskins (W)	2.0	11/22/87	Reggie White vs. St. Louis Rams (L)	2.0
10/31/93	Andy Harmon vs. Cowboys (L)	2.0	11/15/87	Reggie White vs. Giants (L)	3.0
9/19/93	Clyde Simmons vs. Redskins (W)	2.0	11/1/87	Jerome Brown at St. Louis Rams (W)	2.0
12/27/92	Clyde Simmons vs. Giants (W)	1.5	11/1/87	Reggie White at St. Louis Rams (W)	2.0
12/13/92	Clyde Simmons at Seahawks (W)	2.0	10/25/87	Reggie White vs. Cowboys (W)	2.5
12/13/92	Reggie White at Seahawks (W)	2.0	10/18/87	Fred Smalls at Packers (L)	2.5
12/6/92	Andy Harmon vs. Vikings (W)	2.5	10/18/87	Ray Phillips at Packers (L)	1.5
11/29/92		2.0	9/20/87	Clyde Simmons vs. Saints (W)	1.5
11/22/92	Reggie White at Giants (W)	3.5	9/20/87	Reggie White vs. Saints (W)	1.5
11/22/92	Clyde Simmons at Giants (W)	3.0	12/14/86	Reggie White at Cowboys (W)	3.0
11/8/92	Clyde Simmons vs. Los Angeles Raiders (W)	1.5	12/7/86	Reggie White vs. St. Louis Rams (T)	2.0
11/8/92 10/11/92	Reggie White vs. Los Angeles Raiders (W) Clyde Simmons at Chiefs (L)	1.5 2.0	11/30/86 11/23/86	Reggie White at Los Angeles Raiders (W) Ken Clarke at Seahawks (L)	4.0 2.0
10/11/72	Reggie White vs. Cowboys (W)	2.0	11/23/86	Greg Brown vs. Giants (L)	2.0
9/20/92	Clyde Simmons vs. Broncos (W)	1.5	11/2/86	Reggie White at St. Louis Rams (L)	4.0
9/13/92	Clyde Simmons at Phoenix Cardinals (W)	3.0	10/5/86	Garry Cobb at Falcons (W)	4.0
12/22/91	Reggie White vs. Redskins (W)	2.0	9/7/86	Ken Clarke at Redskins (L)	2.0
12/8/91	Clyde Simmons at Giants (W)	2.0	12/22/85	Garry Cobb at Vikings (W)	2.0
12/2/91	Seth Joyner at Oilers (W)	2.0	12/22/85	Reggie White at Vikings (W)	2.0
11/17/91	Clyde Simmons vs. Bengals (W)	2.0	12/22/85	Reggie Wilkes at Vikings (W)	2.0
11/17/91	Reggie White vs. Bengals (W)	2.0	12/8/85	Ray Ellis vs. Redskins (L)	2.0
11/4/91	Clyde Simmons vs. Giants (W)	1.5	11/17/85	Reggie White at St. Louis Rams (W)	3.0
11/4/91	Reggie White vs. Giants (W)	1.5	11/10/85	Ken Clarke vs. Falcons (W)	2.0
10/6/91	Wes Hopkins at Buccaneers (L)	2.0	11/10/85	Reggie White vs. Falcons (W)	2.0
9/22/91	Clyde Simmons vs. Steelers (W)	2.0	10/13/85	Greg Brown vs. St. Louis Rams (W)	3.0
				* - denotes rookie <u>; Underline</u> - denotes p	layoff game

ALL-TIME MULTI-SACK GAMES



Date	Player/Opponent/Result	Sacks
10/6/85	Greg Brown at Saints (L)	1.5
10/6/85	Ken Clarke at Saints (L)	1.5
9/29/85	Reggie White vs. Giants (L)	2.5
9/29/85	Ken Clarke vs. Giants (L)	1.5
12/16/84	Greg Brown at Falcons (L)	4.0
12/16/84	Ken Clarke at Falcons (L)	2.0
12/16/84	Byron Darby at Falcons (L)	2.0
12/9/84	Byron Darby vs. Patriots (W)	1.5
12/9/84	Dennis Harrison vs. Patriots (W)	1.5
12/2/84	Greg Brown vs. Cowboys (L)	1.5
11/25/84	Dennis Harrison at St. Louis Rams (L)	1.5
11/4/84	Ken Clarke at Lions (T)	3.0
10/21/84	Dennis Harrison vs. Giants (W)	2.0
10/21/84	Greg Brown vs. Giants (W)	1.5
10/14/84	Ken Clarke vs. Colts (W)	2.0
10/14/84	Dennis Harrison vs. Colts (W)	2.0
9/30/84	Greg Brown at Redskins (L)	2.0
12/18/83	Greg Brown at St. Louis Rams (L)	2.5
11/20/83	Greg Brown vs. Giants (L)	2.0
11/13/83	Dennis Harrison at Bears (L)	3.0
10/9/83	Dennis Harrison at Giants (W)	2.0
10/2/83	Dennis Harrison at Falcons (W)	3.0
9/25/83	Carl Hairston at St. Louis Rams (L)	2.0
9/25/83	Joel Williams at St. Louis Rams (L)	1.5
12/26/82	Greg Brown at Cowboys (W)	2.0
12/26/82	Dennis Harrison at Cowboys (W)	1.5
12/19/82	Carl Hairston vs. Oilers (W)	2.0
12/11/82	Dennis Harrison at Giants (L)	2.0
12/5/82	Dennis Harrison vs. St. Louis Rams (L)	2.0
11/28/82	Dennis Harrison at Redskins (L)	2.0

^{* -} denotes rookie; <u>Underline</u> - denotes playoff game

MOST MULTI-SACK GAMES, Career
1. Reggie White 38 2. Clyde Simmons 22 3. Trent Cole 20 4. Hugh Douglas 13 5. Dennis Harrison 11 *includes playoff games
MOST MULTI-SACK GAMES, Season
1. Reggie White (1987) 9 2. Clyde Simmons (1992) 7 3t. Jason Babin (2011) 6 Reggie White (1988) 6 5t. Hugh Douglas (2000) 5 Clyde Simmons (1991) 5 *regular season only
MOST 3-SACK GAMES, Career
 Reggie White Clyde Simmons Trent Cole Jason Babin Fletcher Cox, five other players tied with *includes playoffs
MOST 3-SACK GAMES, Season
1t. Jason Babin (2011) 3 Reggie White (1986) 3 3t. Connor Barwin (2014) 2 Dennis Harrison (1983) 2 Clyde Simmons (1992) 2 *regular season only
MOST CONSECUTIVE MULTI-SACK GAMES
1. Reggie White (1987)

MULTI-INTERCEPTION GAMES SINCE 1960

<u>Date</u>	Player/Opponent/Result	<u>INTs</u>
1/1/17	Jordan Hicks (LB) vs. Cowboys (W)	2
12/22/16	Malcolm Jenkins vs. Giants (W)	2
9/9/12	Dominique Rodgers-Cromartie at Browns (W)	2
9/9/12	Kurt Coleman at Browns (W)	2
10/16/11	Kurt Coleman at Redskins (W)	3
11/21/10	Asante Samuel vs. Giants (W)	2
11/15/10	Dimitri Patterson at Redskins (W)	2
11/7/10	Asante Samuel vs. Colts (W)	2
11/29/09	Asante Samuel vs. Redskins (W)	2
10/11/09	Asante Samuel vs. Buccaneers (W)	2
9/13/09	Sheldon Brown at Panthers (W)	2
10/8/06	Lito Sheppard vs. Cowboys (W)	2
10/2/05	Sheldon Brown at Chiefs (W)	2
10/17/04	Lito Sheppard vs. Panthers (W)	2
12/8/02	Bobby Taylor at Seahawks (W)	2
1/12/02	<u>Damon Moore vs. Buccaneers (W)</u>	2
12/16/01	Brian Dawkins at Redskins (W)	2
9/24/00	Troy Vincent at Saints (W)	2
12/19/99	Troy Vincent vs. Patriots (W)	2
12/14/96	Michael Zordich at Jets (W)	2
9/22/96	William Thomas at Falcons (W)	2
12/17/95	William Thomas vs. Cardinals (W)	2
10/15/95	William Thomas at Giants (W)	2
12/26/93	Eric Allen vs. Saints (W)	2
10/17/93	Mark McMillian at Giants (L)	2
1/3/93	Eric Allen at Saints (W)	2
11/8/92	Eric Allen vs. Los Angeles Raiders (W)	2
11/17/91	Wes Hopkins vs. Bengals (W)	2
9/15/91	Rich Miano at Cowboys (W)	2
12/23/90	Eric Allen vs. Cowboys (W)	2
12/18/88	Wes Hopkins at Cowboys (W)	2
11/20/88	Terry Hoage at Giants (W)	2
9/4/88	Terry Hoage at Buccaneers (W)	2
9/20/87	Elbert Foules vs. Saints (W)	2
12/21/86	Roynell Young vs. Redskins (L)	2
9/14/86	Andre Waters at Bears (L)	2
10/20/85	Wes Hopkins vs. Cowboys (W)	2
12/2/84	Wes Hopkins vs. Cowboys (L)	2
12/19/82	Roynell Young vs. Oilers (W)	2
12/20/81	Herman Edwards vs. St. Louis Rams (W)	2
9/17/81	Brenard Wilson at Bills (W)	2
1/3/81	Herman Edwards vs. Vikings (W)	2
1/3/81	Roynell Young vs. Vikings (W)	2
9/22/80	Herman Edwards vs. Giants (W)	2
11/4/79	Herman Edwards vs. Browns (L)	2
10/14/79	Randy Logan at St. Louis Rams (W)	2
12/17/78	Herman Edwards vs. Giants (W)	2
9/17/78	Deac Sanders at Saints (W)	2
12/4/77	Randy Logan at Cowboys (L)	2
11/6/77	Deac Sanders vs. Saints (W)	2
10/9/77	Deac Sanders at Giants (W)	2
12/21/75	Frank LeMaster at Redskins (W)	2
12/21/75	Artimus Parker at Redskins (W)	2
11/30/75	Bill Bergey vs. 49ers (W)	2
10/5/75	Bill Bradley vs. Redskins (W)	2
11/5/72	Bill Bradley vs. St. Louis Rams (T)	2
10/8/72	Rill Bradley at Redskins (I.)	2

12/12/71 11/21/71 11/7/71 10/31/71 9/26/71 11/8/70 12/21/69 10/13/69 11/17/68 10/29/67 10/23/66 9/18/66 12/12/65 12/12/65 11/28/65 11/28/65 12/13/64 12/1/63 10/13/63 12/9/62 10/6/62	Leroy Keyes vs. St. Louis Rams (W) Bill Bradley at St. Louis Rams (W) Bill Bradley at Redskins (T) Bill Bradley vs. Broncos (W) Bill Bradley vs. Cowboys (L) Adrian Young vs. Dolphins (W) Joe Scarpati at 49ers (L) Nate Ramsey at Baltimore Colts (L) Al Nelson at Giants (L) Ron Medved vs. Cowboys (W) Joe Scarpati at Giants (W) Joe Scarpati at Giants (W) Joe Scarpati at Steelers (W) Jim Nettles at Steelers (W) Nate Ramsey at St. Louis Rams (W) Al Nelson at St. Louis Rams (W) Nate Ramsey at St. Louis Rams (L) Dave Lloyd at Steelers (T) Don Burroughs at Redskins (W) Ben Scotti vs. Steelers (L) Don Burroughs at Steelers (L)	
l '. '.	• • • • • • • • • • • • • • • • • • • •	2
		2
10/6/62	Don Burroughs at Steelers (L)	2
12/3/61	Don Burroughs at Steelers (W)	
12/3/61	Chuck Bednarik at Steelers (W)	2
11/27/60 10/16/60	Don Burroughs vs. Giants (W) Gene Johnson vs. Lions (W)	2
10/16/60	Don Burroughs vs. St. Louis Rams (W)	2
9/30/60	Chuck Weber at Cowboys (W)	3
	-	

* - denotes rookie; <u>Underline</u> - denotes playoff game

M	OST MULTI-INT GAMES, Career
1.	Bill Bradley
2t.	Don Burroughs
	Herman Edwards 5
4t.	Asante Samuel, Eric Allen 4
	Wes Hopkins, Joe Scarpati 4
	*includes playoff games
М	OST MULTI-INT GAMES, Season
1.	Bill Bradley (1971)
2t.	
	*regular season only
	,
M	OST 3-INT GAMES, Career
1t.	Kurt Coleman
	Don Burroughs
	Jim Nettles
	Nate Ramsey 1
	Joe Scarpati
	Chuck Weber 1
	*includes playoffs
CO	NSECUTIVE MULTI-INT GAMES
1.	Bill Bradley (1971)

ALL-TIME INTERCEPTION RETURNS FOR TDS

9

<u>vate</u>	<u>Player/Upponent/Result</u>	<u>Yarus</u>			Frank LeMaster vs. Glants (W)	9
10/6/19	Nathan Gerry vs. Jets (W)	51	10/	15/78	John Sanders vs. Washington (W)	19
1/21/18	Patrick Robinson vs. Vikings (W)	50	12/	21/75	Frank LeMaster at Redskins (W)	89
10/29/17	Jalen Mills vs. 49ers (W)	37	12/	21/75	Joe Lavender at Redskins (W)	36
	Malcolm Jenkins vs. Giants (W)	34		9/74	Joe Lavender vs. Baltimore Colts (W)	37
	Leodis McKelvin vs. Redskins (L)	29		9/73	John Outlaw vs. Jets (W)	45
		64		19/71		19
	Malcolm Jenkins at Redskins (L)				Al Nelson at Giants (W)	
12/6/15	Malcolm Jenkins at Patriots (W)	99		19/69	Bill Bradley* at Cowboys (L)	56
11/8/15	Jordan Hicks* at Cowboys (W)	67		13/69	Nate Ramsey at Baltimore Colts (L)	26
10/19/15	Nolan Carroll vs. Giants (W)	17		1/69	Joe Scarpati vs. Browns (L)	34
11/10/14	Bradley Fletcher vs. Panthers (W)	34	12/	10/67	Joe Scarpati at Cowboys (L)	67
9/28/14	Malcolm Jenkins at 49ers (L)	53	10/	8/67	Don Hultz at Falcons (W)	16
12/22/13	Brandon Boykin vs. Bears (W)	54	11/	20/66	Jim Nettles at 49ers (W)	34
11/13/11	Asante Samuel vs. Cardinals (L)	20			Jim Nettles* at Steelers (W)	56
11/15/10	Dimitri Patterson at Redskins (W)	40			George Tarasovic at Steelers (W)	40
						33
12/6/09	Sheldon Brown at Falcons (W)	83			Maxie Baughan at Steelers (W)	
10/26/09	Will Witherspoon at Redskins (W)	9		6/64	Joe Scarpati* vs. Cowboys (W)	24
1/4/09	Asante Samuel at Vikings (W)	44			Irv Cross at Steelers (W)	94
12/15/08	Asante Samuel vs. Browns (W)	50	11/	10/63	Lee Roy Caffey* at Giants (L)	87
10/12/08	Juqua Parker at 49ers (W)	55	10/	′13/57	Jimmy Harris* at Browns (L)	65
12/17/06	Trent Cole at Giants (W)	19	10/	'5/57	Jerry Norton vs. Giants (L)	99
12/10/06	Michael Lewis at Redskins (W)	84	10/	14/56	Eddie Bell at Steelers (W)	28
11/12/06	Sheldon Brown vs. Redskins (W)	70			Bibbles Bawel vs. Browns (W)	40
10/8/06	Lito Sheppard vs. Cowboys (W)	102			Bibbles Bawel at Steelers (L)	42
10/2/05	Sheldon Brown at Chiefs (W)	40		12/54	Jerry Norton* vs. Giants (W)	69
11/15/04	Lito Sheppard at Cowboys (W)	101			Chuck Bednarik vs. Baltimore Colts (W)	26
10/17/04	Lito Sheppard vs. Panthers (W)	64			Mike Jarmoluk at Redskins (L)	45
10/5/03	ND Kalu vs. Redskins (W)	15	12/	7/52	Vic Sears vs. Dallas Texans (W)	9
1/11/03	Bobby Taylor vs. Falcons (W)	39	11/	2/52	Russ Craft at Packers (L)	32
12/21/02	Shawn Barber at Cowboys (W)	80	10/	29/50	Joe Muha vs. Redskins (W)	19
12/1/02	Bobby Taylor vs Rams (W)	23		22/50	Norm Willey* at Steelers (W)	41
1/12/02	Damon Moore vs. Buccaneers (W)	59		4/50	Frank Reagan at Chicago Cardinals (W)	46 (lateral)
		50		4/49		
11/18/01	Jeremiah Trotter at Cowboys (W)				Joe Muha at Giants (W)	28
11/18/01	William Hampton at Cowboys (W)	33		20/49	Pat McHugh vs. NY Bulldogs (W)	21
11/19/00	Mike Caldwell vs. Cardinals (W)	26		10/46	Gil Steinke at Giants (L)	52
9/3/00	Jeremiah Trotter at Cowboys (W)	27	12/	3/44	Vic Lindskog* vs. Brooklyn Tigers (W)	65
1/2/00	Mike Mamula vs. Rams (W)	41	11/	26/44	Tom Miller vs. Bears (L)	35
1/2/00	Al Harris vs. Rams (W)	17	11/	19/44	Jack Hinkle at Redskins (W)	50
11/21/99	Brandon Whiting vs. Colts (L)	22		7/43	Larry Cabrelli vs. Redskins (T)	24
10/24/99	Brian Dawkins at Dolphins (L)	67		31/43	Ben Kish vs. Chicago Cardinals (W)	86
10/3/99	Bobby Taylor at Giants (L)	18		6/38	Jay Arnold at Pittsburgh Pirates (W)	22
12/7/97	Brian Dawkins vs. Giants (L)	64		10/37		20
					Maurice Harper* at Redskins (W)	
11/3/96	Troy Vincent at Cowboys (W)	90 (lateral)		6/34	Swede Hanson vs. Cincinnati Reds (W)	N/A
12/30/95	William Thomas vs. Lions (W)	30			Lee Woodruff vs. Cincinnati Reds (W)	55
12/30/95	Barry Wilburn vs. Lions (W)	24			s rookie	
9/10/95	William Thomas at Cardinals (W)	37	<u>Un</u>	<u>derline</u>	- denotes playoff game	
12/24/94	Mike Zordich at Bengals (L)	18				
10/30/94	Greg Jackson at Redskins (W)	55		M0S1	「INT-TDs, Career (includes play	offs)
12/26/93	Eric Allen vs. Saints (W)	33			c Allen	
12/26/93	Eric Allen vs. Saints (W)	25			lcolm Jenkins	
		94			eldon Brown, Asante Samuel, Lito Shepp	
10/3/93	Eric Allen at Jets (W)					
9/19/93	Eric Allen vs. Redskins (W)	29		ray	/lor, Joe Scarpati	3
1/3/93	Eric Allen at Saints (W)	18				
12/6/92	Seth Joyner vs. Vikings (W)	24		M ₀ S ₁	「INT-TDs, Season (regular seas	on only)
11/22/92	Seth Joyner at Giants (W)	43			c Allen (1993)	
12/22/91	Otis Smith vs. Washington (W)	74				
12/23/90	Eric Allen vs. Cowboys (W)	35			lcolm Jenkins (2016), Lito Sheppard (200	
11/25/90	Byron Evans vs. Giants (W)	23		Joy	ner (1992), Bibbles Bawel (1955)	2
11/23/70	William Frizzell vs. Redskins (W)	30				
				MOST	INT-TDs, Game	
12/3/89	Clyde Simmons at Giants (W)	60			c Allen (12/26/93 vs. N0)	2
9/10/89	Eric Everett vs. Seahawks (W)	30		i. Eli	C ALLEH (12/20/73 VS. NU)	∠
10/27/85	Wes Hopkins vs. Bills (W)	24				
9/29/85	Herman Edwards vs. Giants (L)	3		CONS	SECUTIVE GAMES WITH AN INT-	TD
12/19/82	Richard Blackmore vs. Oilers (W)	20			c Allen (1993)	
		ı			,	

ALL-TIME FUMBLE RECOVERIES FOR TDS

- .	DI 10 :/D I:	
<u>Date</u>	Player/Opponent/Result	<u>Yards</u>
10/6/19	Orlando Scandrick vs. Jets (W)	44
12/25/17	Derek Barnett* vs. Raiders (W)	23
	Brandon Graham at LA Rams (W)	16
11/26/17		0
	_	=
11/19/17	Nigel Bradham at Cowboys (W)	37
9/10/17	Fletcher Cox at Redskins (W)	20
1/3/16	Walter Thurmond at Giants (W)	83
10/5/14	Cedric Thornton vs. Rams (W)	0
9/7/14	Fletcher Cox vs. Jaguars (W)	17
10/27/13	Najee Goode vs. Giants (L)	2
12/18/11	Juqua Parker vs. Jets (W)	47
11/7/11	Brian Rolle vs. Bears (L)	22
9/11/11	Juqua Parker at Rams (W)	56
10/10/10	Quintin Mikell at 49ers (W)	52
	Sheldon Brown at Giants (W)	60
12/13/09		
9/13/09	Victor Abiamiri at Panthers (W)	2
12/28/08	Joselio Hanson vs. Cowboys (W)	96
12/28/08	Chris Clemons vs. Cowboys (W)	73
9/15/08	Chris Gocong at Cowboys (L)	0
12/30/07	Kevin Curtis vs. Bills (W)	0
12/23/07	Kevin Curtis at Saints (W)	0
9/24/06	Mike Patterson at 49ers (W)	98
10/9/05	Sheldon Brown at Cowboys (L)	80
1/16/05	Freddie Mitchell vs. Vikings (W)	0
12/15/02	Carlos Emmons vs. Redskins (W)	44
12/13/02	Brian Dawkins vs. Chargers (W)	49
		10
9/30/01	Damon Moore vs. Cowboys (W)	
9/15/97	William Thomas at Cowboys (L)	37
12/22/96	Mike Mamula vs. Cardinals (W)	4
10/13/96	William Thomas at Giants (W)	23
9/30/96	Rhett Hall vs. Cowboys (L)	32
12/24/95	Jerome Henderson at Bears (L)	0
10/29/95	Kevin Johnson vs. St. Louis Rams (W)	37
10/15/95	Mike Zordich at Giants (W)	58
9/24/95	Greg Jackson at Raiders (L)	45
1/3/94	Byron Evans at 49ers (W)	30
9/13/92	Reggie White at Phoenix Cardinals (W)	37
11/24/91	Seth Joyner at Phoenix Cardinals (W)	34
11/24/91	Clyde Simmons at Phoenix Cardinals (W)	0
10/6/91	Seth Joyner at Buccaneers (L)	0
11/12/90	Clyde Simmons vs. Redskins (W)	18
12/3/89	Andre Waters at Giants (W)	
		3
11/20/88	Cris Carter at Giants (W)	0
9/20/87	Seth Joyner vs. Saints (W)	18
9/13/87	Reggie White at Redskins (L)	70
12/15/85	Dave Little at Chargers (L)	0
12/26/82	Greg Brown at Cowboys (W)	0
10/11/81	Frank LeMaster at Saints (W)	47
9/27/81	Greg Brown* vs. Redskins (W)	7
11/16/80	Jerry Robinson at Redskins (W)	59
11/19/78	Herman Edwards at Giants (W)	26
12/1/74	Will Wynn vs. Packers (W)	87
10/6/74	Bill Dunstan at Chargers (W)	46
9/23/74	Joe Lavender vs. Cowboys (W)	96
11/4/73	Will Wynn* vs. Patriots (W)	24
11/21/71	Steve Smith at St. Louis Cardinals (W)	5
11/21/71	Ben Hawkins at St. Louis Cardinals (W)	5
	Steve Preece vs. Falcons (T)	21
11/15/70		
12/18/66	Harold Wells at Redskins (W)	60

<u>ds</u>	10/10/65	George Tarasovic at Cowboys (W)	62
44	11/22/64	Mike Morgan* vs. St. Louis Cardinals (L)	0
23	11/27/60	J.D. Smith vs. Giants (W)	0
16	11/20/60	Jimmy Carr at Giants (W)	38
0	12/13/59	Don Owens vs. Browns (L)	3
37	11/22/59	Jerry Huth vs. Los Angeles Rams (W)	0
20	10/4/59	Chuck Weber vs. Giants (W)	0
83	12/12/54	Norm Willey vs. Giants (W)	0
0	10/25/53		0
17	12/7/52	Ebert Van Buren vs. Dallas Texans (W)	0
2	11/16/52	Pete Pihos vs. Chicago Cardinals (W)	12
47	11/9/52	Mike Jarmoluk vs. Redskins (W)	16
22	11/4/51	Gerry Cowhig at Steelers (W)	25
56	10/29/50	John Green vs. Redskins (W)	2
52	11/6/49	Russ Craft vs. Los Angeles Rams (W)	21
60	10/31/48	Bosh Pritchard at Steelers (W)	18
2	10/5/47	Joe Muha vs. Giants (W)	2
96	10/8/44	Jack Banta vs. Redskins (T)	0
73	10/31/43	Jack Hinkle vs. Chicago Cardinals (W)	0
0	10/24/43	Al Wukits* at Giants (L)	2
0	11/1/42	Rupert Pate at Redskins (L)	53
0	9/20/42	Vic Sears at Cleveland Rams (L)	25
98	9/15/40	Don Looney* at Packers (L)	44
80	10/15/39	Theodore Schmitt at Giants (L)	63
0	9/25/38	Bob Pylman* vs. Giants (W)	88
44	9/25/38	Joe Carter vs. Giants (W)	92
49	9/16/38	Jay Arnold at Pittsburgh Pirates (W)	18
10	10/31/37	Joe Pilconis at Pittsburgh Pirates (L)	22
37			

* - denotes rookie

<u>Underline</u> - denotes playoff game

MOST FR-TDs, Career	
1. Seth Joyner	3
2t. 9 players, last Fletcher Cox	
*includes playoff games	
MOST FR-TDs, Season	
1t. Kevin Curtis (2007)	2
Seth Joyner (1991)	2
Juqua Parker (2011)	2
*regular season only	
CONSECUTIVE GAMES WITH A FR-TD	
1. Kevin Curtis (2007)	2

ALL-TIME KICK RETURNS FOR TDS

PUNT RETURNS FOR TOUCHDOWNS

	I ON I RETORNS FOR TOOCHDOWNS					
<u>Date</u>	Player/Opponent/Result	<u>Yards</u>				
12/2/12	Damaris Johnson* at Cowboys (L)	98				
9/27/15	Darren Sproles at Jets (W)	89				
11/22/92	Vai Sikahema at Giants (W)	87				
9/13/09	DeSean Jackson at Panthers (W)	85				
10/19/03	Brian Westbrook at Giants (W)	84				
12/6/15	Darren Sproles at Patriots (W)	83				
9/28/14	Darren Sproles at 49ers (L)	82				
12/21/03	Brian Westbrook vs. 49ers (L)	81				
10/4/59	Tommy McDonald vs. Giants (W)	81				
10/25/42	Ernie Steele* at Bears (L)	80 (lateral)				
12/21/47	Bosh Pritchard at Steelers (W)	79				
11/25/02	Brian Mitchell at 49ers (W)	76				
11/30/86	Greg Garrity at Los Angeles Raiders (W)	76				
12/13/09	DeSean Jackson at Giants (W)	72				
9/24/00	Brian Mitchell at Saints (W)	72				
10/30/49	Clyde Scott* at Steelers (W)	70				
11/23/47	Pat McHugh* at Boston Yanks (L)	69				
10/5/08	DeSean Jackson* vs. Redskins (L)	68				
11/6/66	Aaron Martin vs. Cowboys (W)	67				
12/3/61	Timmy Brown at Steelers (W)	66				
11/10/14	Darren Sproles vs. Panthers (W)	65				
12/19/10	DeSean Jackson at Giants (W)	65				
12/19/65	Bob Shann* vs. Lions (L)	63				
10/11/59	Art Powell* vs. Steelers (W)	58				
9/3/78	Wally Henry vs. Los Angeles Rams (L)	57				
11/9/52	Don Stevens* vs. Redskins (W)	56				
10/31/48	Bosh Pritchard at Steelers (W)	55				
10/22/44	Steve Van Buren* vs. Boston Yanks (W)	55				
10/6/68	Alvin Haymond at Redskins (L)	54				
10/26/52	Bibbles Bawel* at Giants (W)	52				
12/8/46	Steve Van Buren at Boston Yanks (W)	50				
12/4/49	Frank Reagan at Giants (W)	41				
11/2/47	Pete Pihos* at Redskins (W)	26				
10/18/36	Stumpy Thomason at Boston Redskins (L)	15				
	• •					

I KICKOFF RETURNS FOR TOUCHDOWNS

MICKUFF RETURNS FUR TUUCHDUWNS			
<u>Date</u>	Player/Opponent/Result	<u>Yards</u>	
11/23/14	Josh Huff* vs. Titans (W)	107	
9/17/61	Timmy Brown vs. Browns (W)	105	
10/7/50	Russ Craft vs. Los Angeles Rams (W)	103	
9/21/14	Chris Polk vs. Redskins (W)	102	
11/13/38	Dave Smukler at Brooklyn Dodgers (L)	100	
11/23/08	Quintin Demps* at Ravens (L)	100	
9/22/63	Timmy Brown vs. Cardinals (L)	100	
12/2/62	Timmy Brown at Redskins (W)	99	
12/11/77	Wilbert Montgomery* vs. Giants (W)	99	
10/23/16	Josh Huff vs. Vikings (W)	98	
9/22/68	Alvin Haymond vs. Giants (L)	98	
12/2/45	Steve Van Buren at Giants (L)	98	
11/1/42	Bosh Pritchard* at Redskins (L)	97	
9/22/96	Derrick Witherspoon at Falcons (W)	97	
11/12/44	Steve Van Buren* vs. Giants (T)	97	
9/24/55	Jerry Norton vs. Giants (W)	96	
11/24/96	Derrick Witherspoon at Cardinals (L)	95	
9/28/47	Steve Van Buren vs. Redskins (W)	95	
11/4/01	Brian Mitchell at Cardinals (W)	94	
12/24/94	Herschel Walker at Bengals (L)	94	
11/6/66	Timmy Brown vs. Cowboys (W)	93	
12/2/79	Billy Campfield vs. Lions (W)	92	
11/6/66	Timmy Brown vs. Cowboys (W)	90	
11/14/99	Allen Rossum vs. Redskins (W)	89	
11/18/84	Andre Waters* vs. Redskins (W)	89	
10/1/00	Brian Mitchell vs. Falcons (W)	89	
10/16/16	Wendell Smallwood* at Redskins (L)	86	
12/17/95	Derrick Witherspoon vs. Cardinals (W)	86	
11/2/97	Willie Clark at Cardinals (L)	39	
* - denote	es rookie		

^{* -} denotes rookie

<u>Underline</u> - denotes playoff game

BLOCKED PUNT RETURNS FOR TOUCHDOWNS

DECORED I ON I RETORNS I OR TOUGHDOWNS				
<u>Date</u>	Player/Opponent/Result	<u>Yards</u>		
12/6/15	Najee Goode at Patriots (W)	24		
12/28/14	Trey Burton* at Giants (W)	27		
10/5/14	Chris Maragos vs. Rams (W)	10		
9/28/14	Brad Smith at 49ers (L)	0		
11/22/92	Ken Rose at Giants (W)	3		
9/2/84	Rich Kraynak at Giants (L)	8		
10/31/71	Bill Hobbs vs. Broncos (W)	0		
12/20/70	Mike Dirks vs. Steelers (W)	0		
11/12/67	Jim Nettles at Los Angeles Rams (L)	0		
12/18/49	Leo Skladany* at Los Angeles Rams (W)	2		
11/3/46	Augie Lio vs. Giants (W)	0		

^{* -} denotes rookie

<u>Underline</u> - denotes playoff game

MISSED FIELD GOAL RETURNS FOR TOUCHDOWNS

<u>Date</u>	Player/Opponent/Result	<u>Yards</u>
9/26/71	Al Nelson vs. Cowboys (L)	101
12/11/66	Al Nelson vs. Browns (W)	100
9/16/62	Timmy Brown vs. St. Louis Cardinals (L)	99

BLOCKED FIELD GOAL RETURNS FOR TOUCHDOWNS

Date	Player/Opponent/Result	Yards
10/23/05	Matt Ware vs. Chargers (W)	65
11/20/88	Clyde Simmons at Giants (W)	15

^{* -} denotes rookie

BEST PERFORMANCES VS. EAGLES



SCORING

Most Touchdowns Scored

5 James Stewart, Jaguars (10/12/97 at Jax.) (all rushing)

4 Joseph Addai, Colts (11/26/06 at Ind.); Larry Brown, Redskins (12/16/73 at Was.); Ron Johnson, Giants (10/2/72 at Phi.); MacArthur Lane, Cardinals (10/18/70 at Phi.); John David Crow, Cardinals (12/16/62 at StL); Jim Taylor, Packers (11/11/62 at Phi.); Jim Brown, Browns (11/19/61 at Cle.)

Most Field Goals

5 (7 times) last by Josh Brown, Giants (10/27/13 at Phi., 5 att) and Al Del Greco, Titans (12/3/00 at Phi., 5 att)

Longest Field Goal

62 Brett Maher, Cowboys (12/9/18 at Dal.)

62 Matt Bryant, Buccaneers (10/22/06 at TB)

56 Justin Tucker, Ravens (9/16/12 at Phi.)

56 Mason Crosby, Packers (9/12/10 at Phi.)

56 Morten Andersen, Saints (12/26/93 at Phi.)

RUSHING

Most Rushing Attempts

43 Butch Woolfolk, Giants (11/20/83 at Phi.)

Most Yards Rushing

237 Emmitt Smith, Cowboys (10/31/93 at Phi.) 30 att.

237 Jim Brown, Browns (11/19/61 at Cle.) 34 att.

235 Doug Martin, Buccaneers (11/22/15 vs. TB) 27 att.

223 Jim Brown, Browns (11/3/63 at Phi.) 28 att.

221 Gerald Riggs, Redskins (9/17/89 at Was.) 29 att.

Most Touchdowns Rushing

5 James Stewart, Jaguars (10/12/97 at Jax.)

4 Joseph Addai, Colts (11/26/06 at Ind.); Jim Taylor, Packers (11/11/62 at Phi.); Jim Brown, Browns (11/19/61 at Cle.)

Longest Run From Scrimmage

90t Adrian Peterson, Redskins (12/3/18 at Phi.)

87t John Henry Johnson, Steelers (12/11/60 at Pit.)

85t Reggie Brooks, Redskins (9/19/93 at Phi.)

84t Herschel Walker, Cowboys (12/14/86 at Dal.)

84 Doug Martin, Buccaneers (11/22/15 at Phi.)

PASSING

Most Passes Attempted

63 Eli Manning, Giants (12/22/16 at Phi.)

58 Ryan Fitzpatrick, Jets (9/27/15 at NYJ)

57 Eli Manning, Giants (12/17/17 at NYG))

56 Tom Brady, Patriots (12/6/15 at NE)

56 Fran Tarkenton, Vikings (12/3/78 at Min.)

Most Passes Completed

42 Dak Prescott, Cowboys (12/9/18 at Dal.)

38 Eli Manning, Giants (12/22/16 at Phi.)

37 Eli Manning, Giants (12/17/17 at NYG))

37 Daunte Culpepper, Vikings (9/20/04 at Phi.)

36 Philip Rivers, Chargers (9/15/13 at Phi.)

Most Yards Gained Passing

455 Dak Prescott (12/9/18 at Dal.)

446 Jon Kitna, Lions (9/23/07 at Phi.)

434 Eli Manning, Giants (12/17/17 at NYG)

429 Eli Manning, Giants (9/28/14 at NYG)

428 Joe Montana, 49ers (9/24/89 at Phi.)

Most Touchdown Passes

5 Matthew Stafford, Lions (11/26/15 at Det.); Jameis Winston, Buccaneers (11/22/15 vs. TB); Eli Manning, Giants (12/30/12 at NYG); Joe Montana, 49ers (9/24/89 at Phi.); Craig Morton, Cowboys (10/19/69 at Dal.); Don Meredith, Cowboys (10/9/66 at Dal.); Don Meredith, Cowboys (9/29/68 at Phi.); Sonny Jurgensen, Redskins (10/11/64 at Was.); Sammy Baugh, Redskins (9/28/47 at Phi.); Frank Filchock, Redskins (10/8/44 at Phi.)

Longest Pass Play

96 Bill Kilmer to Walter Roberts, Saints (11/19/67 at Phi.)

93t Neil Lomax to Ernie Jones, Cardinals (12/10/88 at Pho.)

91t Jon Kitna to Roy Williams, Lions (9/23/07 at Phi.)

90t Seneca Wallace to Koren Robinson (11/2/08 at Sea.)

90t Virgil Carter to Speedy Thomas, Bengals (9/19/71 at Cin.)

RECEIVING

Most Passes Caught

13 Wes Welker, Patriots (11/25/07 at NE)

13 Terrell Owens, 49ers (11/25/02 at SF)

12 (8 times) last by Ezekiel Elliott, Cowboys (12/9/18 at Dal.)

Most Yards Gained Receiving

225 Kenny Britt, Titans (10/24/10 at Ten.) 7 rec.

217 Amari Cooper, Cowboys (12/9/18 at Dal.) 10 rec.

213 Tony Hill, Cowboys (11/12/79 at Dal.) 7 rec.

212 Hugh Taylor, Redskins (9/28/47 at Phi.) 8 rec.

204 Roy Williams, Lions (9/23/07 at Phi.) 9 rec.

Most Touchdown Passes Caught

3 (19 times) last by Stefon Diggs, Vikings (10/13/19 at Min.)

INTERCEPTIONS

Most Interceptions

3 (14 times) last by Lofa Tatupu, Seahawks (12/2/07 at Phi.)

Longest Interception Return

107t Ed Reed, Ravens (11/23/08 at Bal.)

100t Mike Gaechter, Cowboys (10/14/62 at Dal.)

99t Patrick Robinson, Saints (11/5/12 at NO)

98 Brandon McDonald (12/15/08 vs. Cle.)

97t Darren Sharper, Saints (9/20/09 at Phi.)

MISCELLANEOUS

Most Punts

14 Sammy Baugh, Redskins (11/5/39 at Was.)

Longest Punt

85 Sammy Baugh, Redskins (12/1/40 at Was.) 80 Parker Hall, Cleveland Rams (12/3/39 at Phi.)

Longest Kickoff Return

105t Trindon Holliday, Broncos (9/29/13 at Den.)

104t Buddy Young, Colts (11/15/53 at Phi.)

103t George Hoey, Cardinals (11/21/71 at StL)

102t Larry Jones, Redskins (11/24/74 at Was.)

101t Wallace Francis, Bills (10/7/73 at Buf.)

101t Amos March, Cowboys (10/14/62 at Dal.)

Longest Punt Return

90t Adam Jones, Titans (11/19/06 at Phi.)

90t Jacquez Green, Redskins (9/16/02 at Was.)

88t Andre Coleman, Chargers (9/17/95 at Phi.)

88t George Grosvenor, Cardinals (11/8/36 at Chi.)

87t Ted Ginn Jr., Dolphins (11/18/07 at Phi.)

86t Johnny Roland, Cardinals (10/2/66 at Phi.)

Longest Fumble Return

93t James Sanders, Cardinals (9/23/12 at Arz.)

74t Bull Karcis, Giants (10/16/38 at NYG)

69t DeMarcus Ware, Cowboys (10/8/06 at Phi.)

65t Willie Teal, Vikings (12/1/85 at Phi.) 64t Linval Joseph, Vikings (10/7/18 at Phi.)

64 Ray Edwards, Falcons (9/18/11 at Atl.)

Longest Return With Intercepted Lateral 93t Dick Poillon, Redskins (11/21/48 at Phi.)

SINGLE-SEASON TEAM RECORDS



SCORING

Most Points Scored

474 (2014, 16 games) 457 (2017, 16 games(

442 (2013, 16 games)

439 (2010, 16 games) 429 (2009, 16 games)

Fewest Scored

51 (1936, 12 games) 60 (1935, 11 games)

77 (1933, 9 games)

Most Allowed

444 (2012, 16 games) 430 (2015, 16 games)

409 (1967, 14 games)

400 (2014, 16 games) 393 (1973, 14 games)

Fewest Allowed

85 (1934, 11 games)

131 (1944, 10 games)

133 (1945, 10 games)

TOUCHDOWNS

Most Scored

54 (2014, 16 games)

53 (2017, 16 games)

53 (2013, 16 games)

50 (1948, 12 games) 49 (3x - 2010, 16 games)

Fewest Scored

6 (1936, 12 games)

Most Allowed

52 (2012, 16 games)

52 (1967, 14 games)

50 (2015, 16 games)

48 (2014, 16 games)

Fewest Allowed

10 (1934, 11 games)

17 (1950, 12 games)

17 (1949, 12 games)

18 (1945, 10 games)

Most by Rushing

25 (1949, 12 games)

25 (1945, 10 games)

23 (2003, 16 games)

Most by Passing

38 (2017, 16 games)

34 (1990, 16 games)

34 (1961, 14 games)

33 (1954, 12 games)

32 (2x - 2013, 16 games)

Most Field Goals Made

35 (2016, 16 games)

33 (2008, 16 games)

32 (2014, 16 games)

32 (2010, 16 games)

32 (2009, 16 games)

Most PATs Made

54 (2014, 16 games)

50 (1948, 12 games)

48 (2006, 16 games)

48 (1980, 16 games)

47 (2x - 2010, 16 games)

RUSHING

Most Attempts

632 (1949, 12 games) 587 (1978, 16 games) 581 (1950, 12 games)

Most Yards Gained

2,607 (1949, 12 games) 2,566 (2013, 16 games) 2,556 (1990, 16 games) 2,509 (1981, 16 games)

2,456 (1978, 16 games)

PASSING

Most Attempts

623 (2015, 16 games) 621 (2014, 16 games)

620 (2005, 16 games)

618 (2012, 16 games) 609 (2016, 16 games)

Most Completions

422 (2018, 16 games)

405 (2015, 16 games)

384 (2014, 16 games)

380 (2016, 16 games) 367 (2012, 16 games)

Most Yards Gained (Gross)

4,581 (2014, 16 games)

4,524 (2018, 16 games)

4,406 (2013, 16 games)

4,380 (2009, 16 games)

4,341 (2015, 16 games)

TOTAL NET YARDS

Most Gained

6,676 (2013, 16 games) 6,386 (2011, 16 games)

6,348 (2014, 16 games)

6,230 (2010, 16 games)

6,103 (2006, 16 games)

FIRST DOWNS

Most First Downs

356 (2014, 16 games)

356 (2011, 16 games)

355 (2013, 16 games)

346 (2018, 16 games)

339 (2015, 16 games)

Most by Rushing

157 (1981, 16 games) 143 (1978, 16 games)

143 (1949, 12 games)

142 (1950, 12 games)

138 (1992, 16 games)

Most by Passing

221 (2018, 16 games) 218 (2014, 16 games)

204 (2008, 16 games)

203 (1997, 16 games)

197 (2013, 16 games)

Most by Penalty

41 (2003, 16 games) 37 (2017, 16 games)

36 (2015, 16 games)

34 (1988, 16 games)

32 (1998, 16 games)

FUMBLES

Most Opponents' Fumbles

27 (1987, 15 games)

22 (1991, 16 games)

22 (2002, 16 games)

INTERCEPTIONS

31 (1963, 14 games)

31 (1953, 12 games)

Most Intercepted

32 (1988, 16 games)

30 (1989, 16 games)

PENALTIES

Most Penalties

138 (1994, 16 games)

134 (2005, 16 games)

129 (2010, 16 games)

120 (1990, 16 games)

1,130 (2005, 16 games)

1,107 (1994, 16 games)

995 (2014, 16 games)

60 (1984, 16 games)

56 (2002, 16 games)

55 (1992, 16 games)

55 (1991, 16 games)

104 (1986, 16 games)

72 (1987, 15 games)

64 (1992, 16 games)

60 (1984, 16 games)

22 (1981, 16 games)

23 (2008, 16 games)

23 (1970, 14 games)

26 (1971, 14 games) 26 (1968, 14 games)

Best Season, win percentage

1949 Won 11, Lost 1 (.917)

Best Season, win total

2017 13 wins, 3 losses

2004 13 wins, 3 losses

Worst Season

1936 Won 1, Lost 11 (.083)

Longest Winning Streak

9 (9/24/17 - 11/26/17)

9 (10/19/03 - 12/15/03)

9 (9/30/60 - 12/4/60)

Longest Home Winning Streak

13 (12/14/47 - 12/11/49)

Longest Home Losing Streak 10 (10/14/12 - 10/27/13)

Longest Road Winning Streak

9 (10/19/03 - 10/24/04)

9 (11/12/00 - 12/16/01)

Longest Road Losing Streak

12 (12/14/97 - 10/3/99) 12 (10/15/39 - 12/1/40)

Longest Losing Streak

14 (9/20/36 - 9/21/37)

Most Consecutive Wins - Start of Season

7 in 2004

Most Consecutive Wins - End of

8 in 1949 (Reg. Season)

Most Consecutive Losses - Start of Season

11 in 1936

11 in 1968

of Season

Most Consecutive Losses - End

Total Shutouts by Eagles

37 last at Was., 12/30/18 Most Shutouts in a Season

4 in 1934 and 1948 Most Consecutive Games Scored

Points

120 (11/18/62 - 10/3/71) Most Consecutive Games Scored

Touchdown

92 (10/2/77 - 10/16/83) Largest Comeback Victory 28-24 vs. Chicago Cardinals at Metropolitan Stadium,

> October 25, 1959 (came back from 24-0 deficit in

3rd atr.) 28-24 vs. Washington Redskins at Griffith Stadium, October 27, 1946 (came back from 24-0 deficit at half-

time) Largest Comeback vs. Eagles

28-23 vs. Minnesota Vikings at Veterans Stadium, December 1, 1985 (came back from 23-0 deficit in 4th qtr.)

Recovered

26 (1989, 16 games)

25 (1971, 14 games)

22 (1954, 12 games)

Most Thrown 36 (1936, 12 games)

34 (1933, 9 games)

31 (1962, 14 games)

33 (1944, 10 games)

31 (1950, 12 games)

30 (1960, 12 games)

124 (2004, 16 games)

Most Yards Penalized

1,101 (2010, 16 games)

983 (2006, 16 games) **QUARTERBACK SACKS**

Most Sacks Made 62 (1989, 16 games)

57 (1987, 15 games)

Most Sacks Allowed

64 (1997, 16 games)

Fewest Sacks Allowed

SINGLE-GAME TEAM RECORDS



SCORING

Most Scored

- 64 vs. Cincinnati Reds, 11/6/34
- 59 at Washington Redskins, 11/15/10
- 56 vs. Detroit Lions, 9/23/07
- 56 at Chicago Cardinals, 10/25/53
- 56 vs. Los Angeles Rams, 10/7/50

Most Allowed

- 62 at Giants, 11/26/72
- 56 at Cowboys, 10/9/66
- 56 at Giants, 10/15/33

Most, Both Teams

- 87 Eagles 59, Redskins 28, (at Was.) 11/15/10
- 87 Eagles 45, Redskins 42, (at Phil.) 9/28/47
- 86 Eagles, 44, Bengals 42, (at Phil.) 11/30/97

Fewest, Both Teams

0 Eagles 0, Brooklyn Dodgers 0, (at Phil.), 10/1/39

Most, Both Teams — One Quarter

47 Eagles 20, Cardinals 27, (at StL), 12/13/64

Most Scored in 1st Quarter

- 28 at Redskins, 11/15/2010
- 27 at Steelers, 12/12/1965
- 26 vs. Cincinnati Reds, 11/6/1934
- 24 at Falcons, 10/8/1967

Most Allowed in 1st Quarter

- 28 at Broncos, 10/4/1998
- 28 at Cowboys, 10/19/1969
- 24 at Bills, 12/2/1990
- 21 (eight times) last at Broncos, 9/29/13

Most Scored Both Teams in 1st Quarter

- 35 at Saints, 12/23/2007, (E-21, NO-14)
- 35 at Cowboys, 10/19/1969, (E-7, C-28)
- 28 (four times) last at Redskins, 11/15/2010 (E-28, R-0)

Most Scored in 2nd Quarter

- 31 vs. Lions, 12/30/1995
- 28 vs. Panthers, 9/13/09
- 28 vs. Packers, 12/5/2004
- 28 at Cowboys, 11/15/2004
- 28 vs. Saints, 11/19/1967

Most Allowed in 2nd Quarter

- 28 vs. Bears, 10/4/1987
- 28 vs. St. Louis Cardinals, 10/18/1970
- 28 vs. Packers, 11/11/1962
- 28 at Bears, 10/17/1943

Most Total Both Teams in 2nd Quarter

- 47 at St. Louis Cardinals, 12/13/1964, (E-20, C-27)
- 42 at Cowboys, 11/15/2004, (E-28, D-14)
- 42 at Redskins, 11/27/1983, (E-21, W-21)
- 38 at St.Louis Cardinals, 12/16/1962, (E-21, C-17)

Most Scored in 1st Half

- 45 at Redskins, 11/15/2010
- 42 vs. Lions, 9/23/2007
- 38 vs. Lions, 12/30/1995
- 35 (three times) last vs. Packers, 12/5/2004

Most Allowed in 1st Half

- 42 at Cowboys, 10/19/1969
- 38 at Giants, 11/26/1972
- 35 (six times) last at Giants, 12/30/2012

Most Scored Both Teams 1st Half

- 63 vs. Lions, 9/23/2007, (E-42, D-21)
- 59 at Redskins, 11/15/2010, (E-45, R-14)
- 59 at St. Louis Cardinals, 12/16/1962, (E-28, C-31)
- 57 at St. Louis Cardinals, 12/13/1964, (E-27, C-30)
- 54 at Cowboys, 9/15/2008, (E-30, D-24)

Most Scored in 3rd Quarter

- 21 vs. Steelers, 9/25/16
- 21 at Raiders, 11/3/13
- 21 at Falcons, 9/18/11
- 21 vs. Redskins, 11/12/1990
- 21 vs. Patriots, 11/4/1973
- 21 at Redskins, 12/3/1967
- 21 vs. Chi. Cardinals (at Minneapolis), 10/25/1959
- 21 vs. NY Giants, 10/4/1959
- 21 vs. Redskins, 11/28/1954
- 21 vs. NY Bulldogs, 11/20/1949

Most Allowed in 3rd Quarter

- 28 vs. Redskins, 10/1/1955
- 23 at Giants, 10/21/1951

Most Scored Both Teams 3rd Quarter

- 42 vs. Redskins, 10/1/1955, (E-14, R-28)
- 35 at Redskins, 12/3/1967, (E-21, R-14)
- 34 at Redskins, 11/1/1942, (E-14, R-20)

Most Scored in 4th Quarter

- 28 at NY Giants, 12/19/2010
- 28 vs. Lions, 12/8/2013
- 26 at Saints, 1/3/1993
- 24 vs. Baltimore Colts, 11/15/1953
- 23 at 49ers, 10/12/2008

Most Allowed in 4th Quarter

- 28 vs. 49ers, 9/24/1989
- 28 vs. Vikings, 12/1/1985
- 28 vs. Chicago Cardinals, 12/7/1947
- 28 vs. Bears, 11/30/1941

Most Scored Both Teams 4th Quarter

- 42 vs. Chicago Cardinals, 12/7/1947, (E-14, C-28)
- 38 vs. 49ers, 9/24/1989, (E-10, S-28)
- 37 vs. NY Giants, 9/27/2017, (E-13, G-24)
- 37 at Arizona Cardinals, 11/24/1996, (E-17, A-20)

Most Scored in 2nd Half

- 35 at NY Giants, 12/19/2010
- 35 at St. Louis Cardinals, 11/8/1981
- 34 vs. Jaguars, 9/7/2014
- 34 vs. Lions, 12/8/2013
- 32 (three times) last vs. Falcons, 10/1/2000

Most Allowed in 2nd Half

- 49 vs. Bears, 11/30/1941
- 42 vs. Chicago Cardinals, 12/7/1947
- 34 at Oakland Raiders, 10/17/1971
- 31 (seven times) last at Broncos 9/29/13

Most Scored Both Teams 2nd Half

- 56 vs. Chicago Cardinals, 12/7/1947, (E-14, C-42)
- 52 at Vikings, 12/15/2013, (E-21, V-31)
- 52 vs. Redskins, 10/1/1955, (E-21, R-31)
- 50 vs. Lions, 12/30/1995, (E-20, D-30) 49 vs. Bears, 11/30/1941, (E-0, B-49)
- 49 vs. Redskins, 9/28/47, (E-21, R-28)

Most Decisive Victory

- 64 Eagles 64, Cincinnati Reds 0, 11/6/34
- 45 (three times) last vs. Boston Yanks (E-45, Y-0), 11/14/48

Most Decisive Loss

- 56 Giants 56, Eagles 0, 10/15/33
- 52 Giants 62, Eagles 10, 11/26/72

TOUCHDOWNS

Most Scored

- 10 vs. Cincinnati Reds, 11/6/34
- 8 at Redskins, 11/15/10
- 8 vs. Lions, 9/23/07

SINGLE-GAME TEAM RECORDS



- 8 at Cardinals, 10/25/53
- 8 vs. Rams, 10/7/50

Most Allowed

8 (three times) last at Giants, 11/26/72

Most Scored by Rushing

- 5 at Cowboys, 10/22/61
- 5 vs. Redskins, 10/23/49
- 5 at Redskins, 10/17/48
- 5 vs. Boston Yanks, 12/9/45

Most Allowed by Rushing

6 Packers, 11/11/62

Most by Passing

- 7 at Raiders, 11/3/13
- 7 at Redskins, 10/17/54

Most Allowed by Passing

5 (12 times) last at Lions, 11/26/15

KICKING

Most Field Goals Made

- 6 at Oilers, 11/12/72
- 5 (five times) last vs. Titans, 11/23/14

Most Field Goals Allowed

5 (seven times) last vs. Giants, 10/27/13

TOTAL YARDS

Most Yards Gained

- 592 at Redskins, 11/15/10 (332 passing, 260 rushing)
- 583 vs. 49ers, 9/18/05 (443 passing, 140 rushing)
- 582 at Browns, 11/7/65 (352 passing, 230 rushing)
- 575 vs. Redskins, 11/21/48 (199 passing, 376 rushing)
- 574 vs. Colts, 11/15/81 (339 passing, 235 rushing)

Fewest Yards Gained

- 23 at Lions, 9/20/35
- 54 vs. Packers, 11/11/62

Most Yards Allowed

652 at Cowboys, 10/9/66 (440 passing, 212 rushing)

Fewest Yards Allowed

29 vs. Brooklyn Dodgers, 12/3/44

FIRST DOWNS

Most, Total

- 34 vs. Saints 10/11/15
- 34 vs. Colts, 11/15/81
- 33 vs. Vikings, 11/11/01
- 32 vs. Cardinals, 11/27/08; at Redskins, 9/17/89; at Chicago Cardinals, 10/25/53; and at Redskins, 12/2/51

Most Allowed, Total

37 vs. Packers, 11/11/62

Fewest Allowed, Total

- 1 at NY Bulldogs, 9/22/49; vs. Brooklyn Dodgers, 10/1/39; at Browns, 12/3/50
- 2 vs. Brooklyn Dodgers, 11/11/34

Most by Rushing

25 at Redskins, 12/2/51

Most Allowed by Rushing

21 vs. Packers, 11/11/62 and vs. Browns, 12/13/59

Fewest Allowed by Rushing

0 (8 times) last vs. Redskins, 9/8/19

Most by Passing

- 24 at Redskins, 9/17/89
- 22 at Redskins, 12/20/14
- 22 at Chargers, 11/15/09
- 22 at Chiefs, 10/2/05

Most Allowed by Passing

23 at Cowboys, 12/9/18

- 22 vs. Chargers, 9/15/13
- 22 at Cardinals, 12/13/64

Fewest Allowed by Passing

0 (8 times) last at Browns, 12/3/50

Most by Penalty

- 8 at Bears, 11/3/02
- 8 vs. Lions, 12/2/79

Most Allowed by Penalty

8 at Packers 9/26/19

RUSHING

Most Attempts

- 64 at Redskins, 12/2/51
- 64 at Baltimore Colts, 10/15/50
- 64 vs. Los Angeles Rams, 11/6/49
- 64 at Redskins, 11/28/43

Most Attempts Allowed

67 at Lions, 9/20/35

Most Yards Gained

376 vs. Redskins, 11/21/48

Fewest Yards Gained

- -36 at Bears, 11/19/39
- -23 vs. Lions. 11/17/40

Most Yards Allowed

370 at Lions, 9/20/35

Fewest Yards Allowed

- -33 vs. Brooklyn Dodgers, 10/2/43
- -26 at Boston Yanks, 12/8/46
- 6 vs. Chicago Bears, 11/26/17
- 10 vs. Boston Yanks, 10/22/44
- 13 vs. Brooklyn Tigers, 12/3/44

PASSING

Most Attempts

- 62 at Cardinals, 10/26/14
- 62 at Bears, 10/2/89
- 61 vs. Titans, 11/19/06
- 60 at Bengals, 12/4/16
- 60 at Redskins, 12/1/40

Fewest Attempts

3 vs. Steelers, 12/1/46

Most Attempts Allowed

- 63 vs. Giants, 12/22/16
- 63 at 49ers, 11/25/02 58 at Jets, 9/27/15
- 57 at Giants, 12/17/17
- 57 at Patriots, 12/6/15

Fewest Attempts Allowed

- 0 at Browns, 12/3/50
- 1 at NY Bulldogs, 9/22/49; at Cardinals, 11/8/36

Most Completions

- 37 vs. Redskins, 12/26/15
- 37 at Redskins, 12/20/14
- 36 at Bengals, 12/4/16
- 36 at Falcons, 9/14/15
- 36 at Cardinals, 10/26/14

Fewest Completions

0 at Redskins, 10/18/36

Most Completions Allowed

- 42 at Cowboys, 12/9/18
- 38 vs. Giants, 12/22/16 37 at Giants, 12/17/17)
- 37 vs. Vikings, 9/20/04
- 36 at 49ers, 11/25/02

SINGLE-GAME TEAM RECORDS



Fewest Completions Allowed

- 0 at Browns, 12/3/50
- 0 vs. NY Bulldogs, 9/22/49
- 0 at Chicago Cardinals, 11/8/36
- 0 vs. Brooklyn Dodgers, 11/29/36
- 0 vs. Cincinnati Reds, 11/6/34

Most Yards Gained (gross)

486 vs. Giants, 11/8/53

471 vs. Texans, 12/23/18

Fewest Yards Gained (gross)

0 at Boston Redskins, 10/18/36

Most Yards Allowed (gross)

455 at Cowboys, 12/9/18

447 at Cowboys, 10/9/66

446 vs. Lions, 9/23/07

Fewest Yards Allowed (gross)

0 at Browns, 12/3/50, at NY Bulldogs, 9/22/49, at Cardinals, 11/8/36, and vs. Cincinnati Reds, 11/6/34

PENALTIES

Most Penalties

- 19 vs. Oilers, 10/2/88
- 16 at Seahawks, 12/13/92
- 16 at Giants, 12/3/89

Fewest Penalties

0 many times; last vs. Cowboys, 11/11/18

Most Penalties by Opponent

22 vs. Bears, 11/26/44

Fewest Penalties by Opponent

0 many times; last at Jets, 10/14/07

Most Yards Penalized

191 at Seahawks, 12/13/92

171 vs. Saints. 11/23/03

Fewest Yards Penalized

0 many times; last vs. Cowboys, 11/11/18

Most Yards Opponent Penalized

170 vs. Bears, 11/26/44

Fewest Yards Opponent Penalized

0 many times; last at Jets, 10/14/07

Most Penalties, Both Teams

- 31 Eagles 19, Houston Oilers 12 (at Phil.), 10/2/88
- 28 Eagles 13, St. Louis Rams 15 (at StL), 12/18/05

Fewest Penalties, Both Teams

- 1 Eagles 1, Brooklyn Dodgers 0 (at Phil.), 10/1/39
- 1 Eagles 1, Chicago Cardinals 0 (at Chi.), 11/10/35
- 1 Eagles 1, Brooklyn Dodgers 0 (at Phil.), 11/11/34

Most Yards Penalized, Both Teams

- 272 Eagles 171, Saints 101 (at Phil.), 11/23/03
- 262 Eagles 157, Chicago Cardinals 105 (at Chi.), 11/30/52

Fewest Yards Penalized, Both Teams

- 5 Eagles 5, Pittsburgh Steelers 0 (at Phil.), 10/24/65
- 5 Eagles 5, Brooklyn Dodgers 0 (at Phil.), 10/1/39
- 5 Eagles 5, Chicago Cardinals 0 (at Chi.), 11/10/35
- 5 Eagles 5, Brooklyn Dodgers 0 (at Phil.), 11/11/34

FUMBLES

Most Committed

10 vs. Giants, 10/9/43

Most Lost

- 6 at Redskins, 11/6/55
- 6 at Boston Yanks, 12/8/46
- 6 vs. Steelers, 10/7/34

Most Committed by Opponent

- 8 Packers (at Phil.), 12/1/74
- 7 (six times) last by Giants (at NY), 12/28/02

Most Fumbles Lost by Opponent

- 6 Giants (at NY), 11/17/68
- 6 NY Bulldogs (at Phil.), 11/20/49
- 5 (six times) last by Oilers (at Hou.), 12/2/91

INTERCEPTIONS

Most Thrown

- 7 vs. Cowboys, 9/26/71
- 7 at Boston Redskins, 11/3/35
- 6 (six times) last vs. Cardinals, 10/21/56

Most Intercepted

- 9 at Steelers, 12/12/65
- 8 at Cardinals, 9/24/50
- 7 at Redskins, 12/21/75

TOTAL TURNOVERS

Most Committed

9 at Bears, 10/12/47

Most Forced by Defense

- 12 at Steelers, 12/12/65 (9 INTs, 3 fumble rec.)
- 12 at Cardinals, 9/24/50 (8 INTs, 4 fumble rec.)

PUNTS

Most Punts

- 15 at Giants, 12/6/87
- 12 vs. Giants, 12/12/54. at Packers, 11/2/52. vs. Redskins, 10/4/42

Fewest Punts

0 (four times) last vs. Colts, 11/15/81

PUNT RETURNS

Most Punt Returns

12 at Browns, 12/3/50

Most Punt Returns by Opponent

9 (five times) last at Cardinals, 12/24/05

Most Yards Punt Returns

148 at Boston Yanks, 12/8/46

Most Yards Punt Returns Allowed

147 vs. Cardinals, 10/2/66

KICKOFF RETURNS

Most Kickoff Returns

- 9 at Giants, 11/26/72
- 9 at Giants, 11/10/46

Most Kickoff Returns Allowed

9 (six times) last vs. Cardinals, 11/27/08

Most Yards Kickoff Returns

- 261 vs. Cowboys, 11/6/66
- 253 at Cardinals, 11/24/96
- 235 vs. Cardinals, 9/19/65

Most Yards Kickoff Returns by Opponent

256 at Browns, 11/7/65

SACKS

Most Sacks Recorded

- 11 at Cowboys, 9/15/91
- 10 vs. Jets, 10/6/19
- 10 vs. Lions. 9/23/07
- 9 vs. Panthers, 11/10/14
- 9 at Dolphins, 12/11/119 vs. Steelers, 9/21/08
- 9 at Falcons, 12/16/84

Most Sacks Allowed

- 12 at Giants, 9/30/07
- 11 vs. Bears, 10/4/87
- 11 at Raiders, 11/30/86
- 11 vs. Lions, 11/16/86
- 11 at Cardinals, 12/18/83

ALL-TIME TEAM HIGHS AND LOWS

	EAGLES HIGHS		CATEGORY		EAGLES LOWS	
64	vs. Cin.	11/6/34	POINTS	0	last vs. Dal.	12/31/17
10	vs. Cin.	11/6/34	TOUCHDOWNS	0	last vs. Dal.	12/31/17
5	(4x) last at Dal.	10/22/61	RUSHING TDS	0	last at Min.	10/13/19
7	(2x) last at Oak.	11/3/13	PASSING TDS	0	last at LAR	12/16/18
7	(2x) last at Hou.	11/12/72	FIELD GOALS ATTEMPTED	0	last at GB	9/26/19
6	at Hou.	11/12/72	FIELD GOALS MADE	0	last at GB	9/26/19
34	(2x) last vs. NO	10/11/15	TOTAL FIRST DOWNS	2	(5x) last vs. Was.	10/24/37
25	at Was.	12/2/51	RUSHING FIRST DOWNS	0	(7x) last at Dal.	10/24/37
24	at Was.	9/17/89	PASSING FIRST DOWNS	0	(2x) last vs. NYG	10/5/57
592	at Was.	11/15/10	TOTAL NET YARDS	23	at Det.	9/20/35
64	(3x) last at Was.	12/2/51	RUSHING ATTEMPTS	9	(4x) last at Dal.	10/9/05
376	vs. Was.	11/21/48	NET YARDS RUSHING	-36	at Chi.	11/19/39
462	vs. was. vs. Hou.	12/23/18	NET YARDS PASSING	-36 -13	vs. NYG	12/11/77
12	at NYG	9/30/07	QB SACKS ALLOWED	-13 0	last at GB	9/26/19
486	vs. NYG	11/8/53	GROSS YARDS PASSING	0	at Boston Redskins	10/18/36
62	(2x) last at Ari.	10/26/14	PASS ATTEMPTS	3	vs. Pit.	12/1/46
37	last vs. Was.	12/26/15	PASS COMPLETIONS	0	at Bos.	10/18/36
7	(2x) last vs. Dal.	9/26/71	INTERCEPTIONS THROWN	0	last vs. NYJ	10/16/38
9	at Chi.	10/12/47	TOTAL TURNOVERS	0	last at GB	9/26/19
10	vs. NYG	10/12/47	FUMBLES BY	0	last at GB	9/26/19
6	(3x) last at Was.	11/6/55	FUMBLES LOST	0	last at GB	9/26/19
15	at NYG	12/6/87	PUNTS	0	last vs. Bal.	11/15/81
60.0	(2x) last at Min.	10/28/62	PUNTING AVERAGE	0.0	last vs. Bal.	11/15/81
19	vs. Hou.	10/2/88	PENALTIES	0.0	(17x) last vs. Dal.	11/11/18
191	at Sea.	12/13/92	YARDS PENALIZED	0	(17x) last vs. Dal.	11/11/18
.,.	at oca.	12/10/12	17111001 211112120	Ŭ	(17%) tast vs. Bat.	11/11/10
/0	OPPONENTS HIGHS	44/07/50	CATEGORY		OPPONENTS LOWS	40/00/40
62	at NYG	11/26/72	POINTS	0	last at Was.	12/30/18
8	at NYG (3x) last at NYG	11/26/72	POINTS TOUCHDOWNS	0	last at Was. last at Was.	12/30/18
8	at NYG (3x) last at NYG vs. GB	11/26/72 11/11/62	POINTS TOUCHDOWNS RUSHING TDS	0	last at Was. last at Was. last at Atl.	12/30/18 9/15/19
8 6 5	at NYG (3x) last at NYG vs. GB (12x) last last at Det.	11/26/72 11/11/62 11/26/15	POINTS TOUCHDOWNS RUSHING TDS PASSING TDS	0 0	last at Was. last at Was. last at Atl. last vs. NYJ	12/30/18 9/15/19 10/6/19
8 6 5 7	at NYG (3x) last at NYG vs. GB (12x) last last at Det. at NO	11/26/72 11/11/62 11/26/15 11/30/69	POINTS TOUCHDOWNS RUSHING TDS PASSING TDS FIELD GOALS ATTEMPTED	0 0 0 0	last at Was. last at Was. last at Atl. last vs. NYJ last at Was.	12/30/18 9/15/19 10/6/19 12/30/18
8 6 5 7 5	at NYG [3x] last at NYG vs. GB [12x] last last at Det. at NO [7x] last vs. NYG	11/26/72 11/11/62 11/26/15 11/30/69 10/27/13	POINTS TOUCHDOWNS RUSHING TDS PASSING TDS FIELD GOALS ATTEMPTED FIELD GOALS MADE	0 0 0 0	last at Was. last at Was. last at Atl. last vs. NYJ last at Was. last vs. NYJ	12/30/18 9/15/19 10/6/19 12/30/18 10/6/19
8 6 5 7 5 37	at NYG [3x] last at NYG vs. GB [12x] last last at Det. at NO [7x] last vs. NYG vs. GB	11/26/72 11/11/62 11/26/15 11/30/69 10/27/13 11/11/62	POINTS TOUCHDOWNS RUSHING TDS PASSING TDS FIELD GOALS ATTEMPTED FIELD GOALS MADE TOTAL FIRST DOWNS	0 0 0 0 0	last at Was. last at Was. last at Atl. last vs. NYJ last at Was. last vs. NYJ (3x) last at Cle.	12/30/18 9/15/19 10/6/19 12/30/18 10/6/19 12/3/50
8 6 5 7 5 37 21	at NYG [3x] last at NYG vs. GB [12x] last last at Det. at NO [7x] last vs. NYG vs. GB [2x] last vs. GB	11/26/72 11/11/62 11/26/15 11/30/69 10/27/13 11/11/62 11/11/62	POINTS TOUCHDOWNS RUSHING TDS PASSING TDS FIELD GOALS ATTEMPTED FIELD GOALS MADE TOTAL FIRST DOWNS RUSHING FIRST DOWNS	0 0 0 0 0 0	last at Was. last at Was. last at Atl. last vs. NYJ last at Was. last vs. NYJ (3x) last at Cle. [7x] last vs. Was.	12/30/18 9/15/19 10/6/19 12/30/18 10/6/19 12/3/50 9/8/19
8 6 5 7 5 37 21 23	at NYG (3x) last at NYG vs. GB (12x) last last at Det. at NO (7x) last vs. NYG vs. GB (2x) last vs. GB at Dal	11/26/72 11/11/62 11/26/15 11/30/69 10/27/13 11/11/62 11/11/62 12/9/18	POINTS TOUCHDOWNS RUSHING TDS PASSING TDS FIELD GOALS ATTEMPTED FIELD GOALS MADE TOTAL FIRST DOWNS RUSHING FIRST DOWNS PASSING FIRST DOWNS	0 0 0 0 0 0	last at Was. last at Was. last at Atl. last vs. NYJ last at Was. last vs. NYJ (3x) last at Cle. (7x) last vs. Was. (8x) last at Cle.	12/30/18 9/15/19 10/6/19 12/30/18 10/6/19 12/3/50 9/8/19 12/3/50
8 6 5 7 5 37 21 23 652	at NYG (3x) last at NYG vs. GB (12x) last last at Det. at NO (7x) last vs. NYG vs. GB (2x) last vs. GB at Dal at Dal.	11/26/72 11/11/62 11/26/15 11/30/69 10/27/13 11/11/62 11/11/62 12/9/18 10/9/66	POINTS TOUCHDOWNS RUSHING TDS PASSING TDS FIELD GOALS ATTEMPTED FIELD GOALS MADE TOTAL FIRST DOWNS RUSHING FIRST DOWNS PASSING FIRST DOWNS TOTAL NET YARDS	0 0 0 0 0 1 0 0 29	last at Was. last at Was. last at Atl. last vs. NYJ last at Was. last vs. NYJ (3x) last at Cle. (7x) last vs. Was. (8x) last at Cle. vs. Brooklyn	12/30/18 9/15/19 10/6/19 12/30/18 10/6/19 12/3/50 9/8/19 12/3/50 12/3/44
8 6 5 7 5 37 21 23 652 67	at NYG (3x) last at NYG vs. GB (12x) last last at Det. at NO (7x) last vs. NYG vs. GB (2x) last vs. GB at Dal at Dal. at Det.	11/26/72 11/11/62 11/26/15 11/30/69 10/27/13 11/11/62 11/11/62 12/9/18 10/9/66 9/20/35	POINTS TOUCHDOWNS RUSHING TDS PASSING TDS FIELD GOALS ATTEMPTED FIELD GOALS MADE TOTAL FIRST DOWNS RUSHING FIRST DOWNS PASSING FIRST DOWNS TOTAL NET YARDS RUSHING ATTEMPTS	0 0 0 0 0 0 1 0 0 29	last at Was. last at Was. last at Atl. last vs. NYJ last at Was. last vs. NYJ (3x) last at Cle. (7x) last vs. Was. (8x) last at Cle. vs. Brooklyn (2x) last vs. Ari.	12/30/18 9/15/19 10/6/19 12/30/18 10/6/19 12/3/50 9/8/19 12/3/50 12/3/44 11/27/08
8 6 5 7 5 37 21 23 652 67 370	at NYG (3x) last at NYG vs. GB (12x) last last at Det. at NO (7x) last vs. NYG vs. GB (2x) last vs. GB at Dal at Dal. at Det. at Det.	11/26/72 11/11/62 11/26/15 11/30/69 10/27/13 11/11/62 11/11/62 12/9/18 10/9/66 9/20/35 9/20/35	POINTS TOUCHDOWNS RUSHING TDS PASSING TDS FIELD GOALS ATTEMPTED FIELD GOALS MADE TOTAL FIRST DOWNS RUSHING FIRST DOWNS PASSING FIRST DOWNS TOTAL NET YARDS RUSHING ATTEMPTS NET YARDS RUSHING	0 0 0 0 0 1 0 0 29	last at Was. last at Was. last at Atl. last vs. NYJ last at Was. last vs. NYJ (3x) last at Cle. (7x) last vs. Was. (8x) last at Cle. vs. Brooklyn (2x) last vs. Ari. vs. Brooklyn	12/30/18 9/15/19 10/6/19 12/30/18 10/6/19 12/3/50 9/8/19 12/3/50 12/3/44
8 6 5 7 5 37 21 23 652 67 370 440	at NYG (3x) last at NYG vs. GB (12x) last last at Det. at NO (7x) last vs. NYG vs. GB (2x) last vs. GB at Dal at Dal. at Det. at Det. at Dal.	11/26/72 11/11/62 11/26/15 11/30/69 10/27/13 11/11/62 11/11/62 12/9/18 10/9/66 9/20/35 9/20/35 10/9/66	POINTS TOUCHDOWNS RUSHING TDS PASSING TDS FIELD GOALS ATTEMPTED FIELD GOALS MADE TOTAL FIRST DOWNS RUSHING FIRST DOWNS PASSING FIRST DOWNS TOTAL NET YARDS RUSHING ATTEMPTS NET YARDS RUSHING NET YARDS PASSING	0 0 0 0 0 1 0 0 29 10 -33	last at Was. last at Was. last at Atl. last vs. NYJ last at Was. last vs. NYJ (3x) last at Cle. (7x) last vs. Was. (8x) last at Cle. vs. Brooklyn (2x) last vs. Ari. vs. Brooklyn	12/30/18 9/15/19 10/6/19 12/30/18 10/6/19 12/3/50 9/8/19 12/3/50 12/3/44 11/27/08 10/2/43
8 6 5 7 5 37 21 23 652 67 370 440	at NYG (3x) last at NYG vs. GB (12x) last last at Det. at NO (7x) last vs. NYG vs. GB (2x) last vs. GB at Dal at Dal. at Det. at Det. at Dal. at Dal.	11/26/72 11/11/62 11/26/15 11/30/69 10/27/13 11/11/62 11/11/62 12/9/18 10/9/66 9/20/35 9/20/35 10/9/66 9/15/91	POINTS TOUCHDOWNS RUSHING TDS PASSING TDS FIELD GOALS ATTEMPTED FIELD GOALS MADE TOTAL FIRST DOWNS RUSHING FIRST DOWNS PASSING FIRST DOWNS TOTAL NET YARDS RUSHING ATTEMPTS NET YARDS RUSHING NET YARDS PASSING QB SACKS ALLOWED	0 0 0 0 0 0 1 0 0 29 10 -33	last at Was. last at Was. last at Atl. last vs. NYJ last at Was. last vs. NYJ (3x) last at Cle. (7x) last vs. Was. (8x) last at Cle. vs. Brooklyn (2x) last vs. Ari. vs. Brooklyn NA last vs. Det.	12/30/18 9/15/19 10/6/19 12/30/18 10/6/19 12/3/50 9/8/19 12/3/50 12/3/44 11/27/08 10/2/43
8 6 5 7 5 37 21 23 652 67 370 440 11	at NYG (3x) last at NYG vs. GB (12x) last last at Det. at NO (7x) last vs. NYG vs. GB (2x) last vs. GB at Dal at Dal. at Det. at Det. at Dal. at Dal. at Dal. at Dal.	11/26/72 11/11/62 11/26/15 11/30/69 10/27/13 11/11/62 11/11/62 12/9/18 10/9/66 9/20/35 9/20/35 10/9/66 9/15/91	POINTS TOUCHDOWNS RUSHING TDS PASSING TDS FIELD GOALS ATTEMPTED FIELD GOALS MADE TOTAL FIRST DOWNS RUSHING FIRST DOWNS PASSING FIRST DOWNS TOTAL NET YARDS RUSHING ATTEMPTS NET YARDS RUSHING NET YARDS PASSING	0 0 0 0 0 1 0 0 29 10 -33	last at Was. last at Was. last at Atl. last vs. NYJ last at Was. last vs. NYJ (3x) last at Cle. (7x) last vs. Was. (8x) last at Cle. vs. Brooklyn (2x) last vs. Ari. vs. Brooklyn	12/30/18 9/15/19 10/6/19 12/30/18 10/6/19 12/3/50 9/8/19 12/3/50 12/3/44 11/27/08 10/2/43 9/22/19 12/3/50
8 6 5 7 5 37 21 23 652 67 370 440	at NYG (3x) last at NYG vs. GB (12x) last last at Det. at NO (7x) last vs. NYG vs. GB (2x) last vs. GB at Dal at Dal. at Det. at Det. at Dal. at Dal.	11/26/72 11/11/62 11/26/15 11/30/69 10/27/13 11/11/62 11/11/62 12/9/18 10/9/66 9/20/35 9/20/35 10/9/66 9/15/91	POINTS TOUCHDOWNS RUSHING TDS PASSING TDS FIELD GOALS ATTEMPTED FIELD GOALS MADE TOTAL FIRST DOWNS RUSHING FIRST DOWNS PASSING FIRST DOWNS TOTAL NET YARDS RUSHING ATTEMPTS NET YARDS RUSHING NET YARDS PASSING QB SACKS ALLOWED GROSS YARDS PASSING	0 0 0 0 0 0 1 0 0 29 10 -33	last at Was. last at Was. last at Atl. last vs. NYJ last at Was. last vs. NYJ (3x) last at Cle. (7x) last vs. Was. (8x) last at Cle. vs. Brooklyn (2x) last vs. Ari. vs. Brooklyn NA last vs. Det. (4x) last at Cle.	12/30/18 9/15/19 10/6/19 12/30/18 10/6/19 12/3/50 9/8/19 12/3/50 12/3/44 11/27/08 10/2/43
8 6 5 7 5 37 21 23 652 67 370 440 11 455 63	at NYG (3x) last at NYG vs. GB (12x) last last at Det. at NO (7x) last vs. NYG vs. GB (2x) last vs. GB at Dal at Dal. at Det. at Det. at Dal. at SF	11/26/72 11/11/62 11/26/15 11/30/69 10/27/13 11/11/62 11/11/62 12/9/18 10/9/66 9/20/35 9/20/35 10/9/66 9/15/91 12/9/18	POINTS TOUCHDOWNS RUSHING TDS PASSING TDS FIELD GOALS ATTEMPTED FIELD GOALS MADE TOTAL FIRST DOWNS RUSHING FIRST DOWNS PASSING FIRST DOWNS TOTAL NET YARDS RUSHING ATTEMPTS NET YARDS RUSHING NET YARDS PASSING QB SACKS ALLOWED GROSS YARDS PASSING PASS ATTEMPTS	0 0 0 0 0 0 1 0 0 29 10 -33	last at Was. last at Was. last at Atl. last vs. NYJ last at Was. last vs. NYJ (3x) last at Cle. (7x) last vs. Was. (8x) last at Cle. vs. Brooklyn (2x) last vs. Ari. vs. Brooklyn NA last vs. Det. (4x) last at Cle. at Cle.	12/30/18 9/15/19 10/6/19 12/30/18 10/6/19 12/3/50 9/8/19 12/3/50 12/3/44 11/27/08 10/2/43 9/22/19 12/3/50 12/3/50
8 6 5 7 5 37 21 23 652 67 370 440 11 455 63	at NYG (3x) last at NYG vs. GB (12x) last last at Det. at NO (7x) last vs. NYG vs. GB (2x) last vs. GB at Dal at Dal. at Det. at Det. at Dal.	11/26/72 11/11/62 11/26/15 11/30/69 10/27/13 11/11/62 11/11/62 12/9/18 10/9/66 9/20/35 9/20/35 10/9/66 9/15/91 12/9/18 11/25/02 12/9/18	POINTS TOUCHDOWNS RUSHING TDS PASSING TDS FIELD GOALS ATTEMPTED FIELD GOALS MADE TOTAL FIRST DOWNS RUSHING FIRST DOWNS PASSING FIRST DOWNS TOTAL NET YARDS RUSHING ATTEMPTS NET YARDS RUSHING NET YARDS PASSING QB SACKS ALLOWED GROSS YARDS PASSING PASS ATTEMPTS PASS COMPLETIONS	0 0 0 0 0 1 0 0 29 10 -33	last at Was. last at Was. last at Was. last vs. NYJ last at Was. last vs. NYJ (3x) last at Cle. (7x) last vs. Was. (8x) last at Cle. vs. Brooklyn (2x) last vs. Ari. vs. Brooklyn NA last vs. Det. (4x) last at Cle. at Cle. (5x) last at Cle.	12/30/18 9/15/19 10/6/19 12/30/18 10/6/19 12/3/50 9/8/19 12/3/50 12/3/44 11/27/08 10/2/43 9/22/19 12/3/50 12/3/50 12/3/50
8 6 5 7 5 37 21 23 652 67 370 440 11 455 63 42 9	at NYG (3x) last at NYG vs. GB (12x) last last at Det. at NO (7x) last vs. NYG vs. GB (2x) last vs. GB at Dal at Dal. at Det. at Det. at Dal.	11/26/72 11/11/62 11/26/15 11/30/69 10/27/13 11/11/62 11/11/62 12/9/18 10/9/66 9/20/35 9/20/35 10/9/66 9/15/91 12/9/18 11/25/02 12/9/18 12/12/65	POINTS TOUCHDOWNS RUSHING TDS PASSING TDS FIELD GOALS ATTEMPTED FIELD GOALS MADE TOTAL FIRST DOWNS RUSHING FIRST DOWNS PASSING FIRST DOWNS TOTAL NET YARDS RUSHING ATTEMPTS NET YARDS RUSHING NET YARDS PASSING QB SACKS ALLOWED GROSS YARDS PASSING PASS ATTEMPTS PASS COMPLETIONS INTERCEPTIONS THROWN	0 0 0 0 0 1 0 0 29 10 -33	last at Was. last at Was. last at Atl. last vs. NYJ last at Was. last vs. NYJ (3x) last at Cle. (7x) last vs. Was. (8x) last at Cle. vs. Brooklyn (2x) last vs. Ari. vs. Brooklyn NA last vs. Det. (4x) last at Cle. at Cle. (5x) last at Cle. last vs. Det.	12/30/18 9/15/19 10/6/19 12/30/18 10/6/19 12/3/50 9/8/19 12/3/50 12/3/44 11/27/08 10/2/43 9/22/19 12/3/50 12/3/50 9/22/19
8 6 5 7 5 37 21 23 652 67 370 440 11 455 63 42 9	at NYG (3x) last at NYG vs. GB (12x) last last at Det. at NO (7x) last vs. NYG vs. GB (2x) last vs. GB at Dal. at Dal. at Det. at Det. at Dal. at Dal. at Dal. at Dal. at Dal. at Dal. at Dial.	11/26/72 11/11/62 11/26/15 11/30/69 10/27/13 11/11/62 11/11/62 12/9/18 10/9/66 9/20/35 9/20/35 10/9/66 9/15/91 12/9/18 11/25/02 12/9/18 12/12/65	POINTS TOUCHDOWNS RUSHING TDS PASSING TDS FIELD GOALS ATTEMPTED FIELD GOALS MADE TOTAL FIRST DOWNS RUSHING FIRST DOWNS PASSING FIRST DOWNS TOTAL NET YARDS RUSHING ATTEMPTS NET YARDS RUSHING NET YARDS PASSING QB SACKS ALLOWED GROSS YARDS PASSING PASS ATTEMPTS PASS COMPLETIONS INTERCEPTIONS THROWN TOTAL TURNOVERS	0 0 0 0 0 1 0 0 29 10 -33	last at Was. last at Was. last at Atl. last vs. NYJ last at Was. last vs. NYJ (3x) last at Cle. (7x) last vs. Was. (8x) last at Cle. vs. Brooklyn (2x) last vs. Ari. vs. Brooklyn NA last vs. Det. (4x) last at Cle. at Cle. (5x) last at Cle. last vs. Det.	12/30/18 9/15/19 10/6/19 12/30/18 10/6/19 12/3/50 9/8/19 12/3/50 12/3/44 11/27/08 10/2/43 9/22/19 12/3/50 12/3/50 12/3/50 9/22/19 9/22/19
8 6 5 7 5 37 21 23 652 67 370 440 11 455 63 42 9	at NYG (3x) last at NYG vs. GB (12x) last last at Det. at NO (7x) last vs. NYG vs. GB (2x) last vs. GB at Dal. at Dal. at Det. at Det. at Dal. at Dal. at Dal. at Dal. at Dal. at Dal. at Dial. at SF at Dial. at Pit. (2x) last at Pit. vs. GB	11/26/72 11/11/62 11/26/15 11/30/69 10/27/13 11/11/62 11/11/62 12/9/18 10/9/66 9/20/35 9/20/35 10/9/66 9/15/91 12/9/18 11/25/02 12/9/18 12/12/65 12/12/65 12/17/4 11/17/68 11/5/39	POINTS TOUCHDOWNS RUSHING TDS PASSING TDS FIELD GOALS ATTEMPTED FIELD GOALS MADE TOTAL FIRST DOWNS RUSHING FIRST DOWNS PASSING FIRST DOWNS TOTAL NET YARDS RUSHING ATTEMPTS NET YARDS RUSHING NET YARDS PASSING QB SACKS ALLOWED GROSS YARDS PASSING PASS ATTEMPTS PASS COMPLETIONS INTERCEPTIONS THROWN TOTAL TURNOVERS FUMBLES BY	0 0 0 0 0 1 0 0 29 10 -33	last at Was. last at Was. last at Atl. last vs. NYJ last at Was. last vs. NYJ (3x) last at Cle. (7x) last vs. Was. (8x) last at Cle. vs. Brooklyn (2x) last vs. Ari. vs. Brooklyn NA last vs. Det. (4x) last at Cle. at Cle. (5x) last at Cle. last vs. Det.	12/30/18 9/15/19 10/6/19 12/30/18 10/6/19 12/3/50 9/8/19 12/3/50 12/3/44 11/27/08 10/2/43 9/22/19 12/3/50 12/3/50 12/3/50 9/22/19 9/22/19 9/22/19
8 6 5 7 5 37 21 23 652 67 370 440 11 455 63 42 9 12 8 6	at NYG (3x) last at NYG vs. GB (12x) last last at Det. at NO (7x) last vs. NYG vs. GB (2x) last vs. GB at Dal. at Dal. at Det. at Det. at Dal. at SF at Dal. at Pit. (2x) last at Pit. vs. GB (2x) last at NYG at Was. at Was.	11/26/72 11/11/62 11/26/15 11/30/69 10/27/13 11/11/62 11/11/62 11/11/62 12/9/18 10/9/66 9/20/35 9/20/35 10/9/66 9/15/91 12/9/18 11/25/02 12/9/18 12/12/65 12/12/65 12/17/4 11/17/68 11/5/39 12/27/03	POINTS TOUCHDOWNS RUSHING TDS PASSING TDS FIELD GOALS ATTEMPTED FIELD GOALS MADE TOTAL FIRST DOWNS RUSHING FIRST DOWNS PASSING FIRST DOWNS TOTAL NET YARDS RUSHING ATTEMPTS NET YARDS RUSHING NET YARDS PASSING QB SACKS ALLOWED GROSS YARDS PASSING PASS ATTEMPTS PASS COMPLETIONS INTERCEPTIONS THROWN TOTAL TURNOVERS FUMBLES BY FUMBLES LOST PUNTS PUNTING AVERAGE	0 0 0 0 0 1 0 0 29 10 -33	last at Was. last at Was. last at Atl. last vs. NYJ last at Was. last vs. NYJ (3x) last at Cle. (7x) last vs. Was. (8x) last at Cle. vs. Brooklyn (2x) last vs. Ari. vs. Brooklyn NA last vs. Det. (4x) last at Cle. at Cle. (5x) last at Cle. last vs. Det.	12/30/18 9/15/19 10/6/19 12/30/18 10/6/19 12/3/50 9/8/19 12/3/50 12/3/44 11/27/08 10/2/43 9/22/19 12/3/50 12/3/50 12/3/50 9/22/19 9/22/19 9/22/19 9/22/19 11/7/04
8 6 5 7 5 37 21 23 652 67 370 440 11 455 63 42 9 12 8 6	at NYG (3x) last at NYG vs. GB (12x) last last at Det. at NO (7x) last vs. NYG vs. GB (2x) last vs. GB at Dal. at Dal. at Det. at Det. at Dal. at SF at Dal. at Pit. (2x) last at Pit. vs. GB (2x) last at NYG at Was.	11/26/72 11/11/62 11/26/15 11/30/69 10/27/13 11/11/62 11/11/62 12/9/18 10/9/66 9/20/35 9/20/35 10/9/66 9/15/91 12/9/18 11/25/02 12/9/18 12/12/65 12/12/65 12/17/4 11/17/68 11/5/39	POINTS TOUCHDOWNS RUSHING TDS PASSING TDS FIELD GOALS ATTEMPTED FIELD GOALS MADE TOTAL FIRST DOWNS RUSHING FIRST DOWNS PASSING FIRST DOWNS TOTAL NET YARDS RUSHING ATTEMPTS NET YARDS RUSHING NET YARDS PASSING QB SACKS ALLOWED GROSS YARDS PASSING PASS ATTEMPTS PASS COMPLETIONS INTERCEPTIONS THROWN TOTAL TURNOVERS FUMBLES BY FUMBLES LOST PUNTS	0 0 0 0 0 1 0 0 29 10 -33	last at Was. last at Was. last at Atl. last vs. NYJ last at Was. last vs. NYJ (3x) last at Cle. (7x) last vs. Was. (8x) last at Cle. vs. Brooklyn (2x) last vs. Ari. vs. Brooklyn NA last vs. Det. (4x) last at Cle. at Cle. (5x) last at Cle. last vs. Det.	12/30/18 9/15/19 10/6/19 12/30/18 10/6/19 12/3/50 9/8/19 12/3/50 12/3/44 11/27/08 10/2/43 9/22/19 12/3/50 12/3/50 12/3/50 9/22/19 9/22/19 9/22/19

ALL-TIME PLAYOFF RESULTS

5	

DatePlayoffOpponentResultSiteAttendanceHead CoachSun., Dec. 28, 1947NFL DivisionalPittsburgh SteelersW 21-0Pittsburgh35,729Greasy NealeSun., Dec. 19, 1948NFL ChampionshipChicago CardinalsL 21-28Chicago30,759Greasy NealeSun., Dec. 18, 1949NFL ChampionshipLos Angeles RamsW 7-0Philadelphia36,309Greasy NealeMon., Dec. 26, 1960NFL ChampionshipGreen Bay PackersW 17-13Philadelphia67,325Buck ShawSun., Dec. 24, 1978NFC Wild CardAtlanta FalconsL 13-14Atlanta49,447Dick VermeilSun., Dec. 23, 1979NFC Wild CardChicago BearsW 27-17Philadelphia69,397Dick VermeilSat., Dec. 29, 1979NFC DivisionalTampa Bay BuccaneersL 17-24Tampa Bay71,402Dick VermeilSat., Jan. 3, 1981NFC DivisionalMinnesota VikingsW 31-16Philadelphia70,694Dick VermeilSun., Jan. 11, 1981NFC ChampionshipDalkas CowboysW 20-7Philadelphia70,694Dick VermeilSun., Dec. 27, 1981NFC Wild CardNew York GiantsL 21-27Philadelphia71,611Dick VermeilSun., Dec. 31, 1989NFC Wild CardNew York GiantsL 21-27Philadelphia77,869Buddy RyanSat., Dec. 31, 1989NFC Wild CardWashington RedskinsL 6-20Philadelphia65,287Buddy RyanSun., Jan. 10, 1993NFC W
Sun., Dec. 28, 1947NFL ChampionshipChicago CardinalsL21-28Chicago30,759Greasy NealeSun., Dec. 19, 1948NFL ChampionshipChicago CardinalsW7-0Philadelphia36,309Greasy NealeSun., Dec. 18, 1949NFL ChampionshipLos Angeles RamsW14-0Los Angeles27,980Greasy NealeMon., Dec. 26, 1960NFL ChampionshipGreen Bay PackersW17-13Philadelphia67,325Buck ShawSun., Dec. 24, 1978NFC Wild CardAtlanta FalconsL13-14Atlanta49,447Dick VermeilSun., Dec. 23, 1979NFC Wild CardChicago BearsW27-17Philadelphia69,397Dick VermeilSat., Dec. 29, 1979NFC DivisionalMinnesota VikingsW31-16Philadelphia69,397Dick VermeilSat., Jan. 3, 1981NFC DivisionalMinnesota VikingsW31-16Philadelphia69,397Dick VermeilSun., Jan. 11, 1981NFC ChampionshipDallas CowboysW20-7Philadelphia70,696Dick VermeilSun., Dec. 27, 1981NFC Wild CardNew York GiantsL10-27New Orleans75,500Dick VermeilSun., Dec. 31, 1988NFC Wild CardLos Angeles RamsL21-27Philadelphia71,611Dick VermeilSun., Jan. 5, 1991NFC Wild CardWashington RedskinsL6-20Philadelphia65,287Buddy RyanSun., Jan. 10, 1993NFC Wild CardNew Or
Sun., Dec. 19, 1948NFL Championship NFL ChampionshipChicago Cardinals Los Angeles RamsW7-0Philadelphia Los Angeles36,309 27,980Greasy NealeMon., Dec. 26, 1960NFL ChampionshipGreen Bay PackersW14-0Los Angeles27,980Greasy NealeSun., Dec. 24, 1978NFC Wild CardAtlanta FalconsL13-14Atlanta49,447Dick VermeilSun., Dec. 23, 1979NFC Wild CardChicago BearsW27-17Philadelphia69,397Dick VermeilSat., Dec. 29, 1979NFC DivisionalTampa Bay BuccaneersL17-24Tampa Bay71,402Dick VermeilSat., Jan. 3, 1981NFC DivisionalMinnesota VikingsW31-16Philadelphia68,434Dick VermeilSun., Jan. 11, 1981NFC ChampionshipDallas CowboysW20-7Philadelphia70,696Dick VermeilSun., Dec. 27, 1981Super Bowl 15Oakland RaidersL10-27New Orleans75,500Dick VermeilSat., Dec. 31, 1988NFC Wild CardNew York GiantsL21-27Philadelphia71,611Dick VermeilSat., Dec. 31, 1989NFC Wild CardLos Angeles RamsL7-21Philadelphia57,869Buddy RyanSat., Jan. 5, 1991NFC Wild CardWashington RedskinsL6-20Philadelphia65,287Buddy RyanSun., Jan. 10, 1993NFC Wild CardNew Orleans SaintsW36-20New Orleans63,721Rich Kotite
Sun., Dec. 18, 1949NFL Championship NFL ChampionshipLos Angeles Rams Green Bay PackersW14-0Los Angeles Philadelphia27,980Greasy NealeSun., Dec. 26, 1960NFL ChampionshipGreen Bay PackersW17-13Philadelphia67,325Buck ShawSun., Dec. 24, 1978NFC Wild CardAtlanta FalconsL13-14Atlanta49,447Dick VermeilSun., Dec. 29, 1979NFC Wild CardChicago BearsW27-17Philadelphia69,397Dick VermeilSat., Jan. 3, 1981NFC DivisionalMinnesota VikingsW31-16Philadelphia68,434Dick VermeilSun., Jan. 11, 1981NFC ChampionshipDallas CowboysW20-7Philadelphia70,696Dick VermeilSun., Jan. 25, 1981Super Bowl 15Oakland RaidersL10-27New Orleans75,500Dick VermeilSat., Dec. 31, 1988NFC DivisionalChicago BearsL11-27Philadelphia71,611Dick VermeilSat., Dec. 31, 1989NFC Wild CardLos Angeles RamsL7-21Philadelphia57,869Buddy RyanSat., Jan. 5, 1991NFC Wild CardWashington RedskinsL6-20Philadelphia65,287Buddy RyanSun., Jan. 10, 1993NFC Wild CardNew Orleans SaintsW36-20New Orleans68,893Rich KotiteSat., Dec. 30, 1995NFC Wild CardDetroit LionsW58-37Philadelphia66,099Ray RhodesSun., Jan
Mon., Dec. 20, 1960NFL ChampionshipGreen Bay PackersW17-13Philadelphia67,325Buck ShawSun., Dec. 24, 1978NFC Wild CardAtlanta FalconsL13-14Atlanta49,447Dick VermeilSun., Dec. 23, 1979NFC Wild CardChicago BearsW27-17Philadelphia69,397Dick VermeilSat., Dec. 29, 1979NFC DivisionalTampa Bay BuccaneersL17-24Tampa Bay71,402Dick VermeilSat., Jan. 3, 1981NFC DivisionalMinnesota VikingsW31-16Philadelphia68,434Dick VermeilSun., Jan. 11, 1981NFC ChampionshipDallas CowboysW20-7Philadelphia70,696Dick VermeilSun., Jan. 25, 1981Super Bowl 15Oakland RaidersL10-27New Orleans75,500Dick VermeilSun., Dec. 27, 1981NFC Wild CardNew York GiantsL21-27Philadelphia71,611Dick VermeilSat., Dec. 31, 1988NFC DivisionalChicago BearsL12-20Chicago65,534Buddy RyanSun., Dec. 31, 1989NFC Wild CardWashington RedskinsL6-20Philadelphia57,867Buddy RyanSun., Jan. 3, 1993NFC Wild CardNew Orleans SaintsW36-20New Orleans68,893Rich KotiteSat., Dec. 30, 1995NFC Wild CardDetroit LionsW58-37Philadelphia66,099Ray RhodesSun., Dec. 29, 1996NFC Wild CardSan Francisco 49ers
Sun., Dec. 24, 1978 NFC Wild Card Chicago Bears W 27-17 Philadelphia 69,397 Dick Vermeil Sat., Dec. 29, 1979 NFC Divisional Tampa Bay Buccaneers L 17-24 Tampa Bay 71,402 Dick Vermeil Sat., Jan. 3, 1981 NFC Divisional Minnesota Vikings W 31-16 Philadelphia 68,434 Dick Vermeil Sun., Jan. 11, 1981 NFC Championship Dallas Cowboys W 20-7 Philadelphia 70,696 Dick Vermeil Sun., Jan. 25, 1981 Super Bowl 15 Oakland Raiders L 10-27 New Orleans 75,500 Dick Vermeil Sat., Dec. 27, 1981 NFC Wild Card New York Giants L 21-27 Philadelphia 71,611 Dick Vermeil Sat., Dec. 31, 1988 NFC Divisional Chicago Bears L 12-20 Chicago 65,534 Buddy Ryan Sun., Dec. 31, 1989 NFC Wild Card Washington Redskins L 6-20 Philadelphia 57,869 Buddy Ryan Sat., Jan. 5, 1991 NFC Wild Card New Orleans Saints W 36-20 New Orleans 68,893 Rich Kotite Sat., Dec. 30, 1995 NFC Divisional Dallas Cowboys L 10-34 Dallas 63,721 Rich Kotite Sat., Dec. 30, 1995 NFC Wild Card Detroit Lions W 58-37 Philadelphia 66,099 Ray Rhodes Sun., Jan. 7, 1996 NFC Divisional Dallas Cowboys L 11-30 Dallas 64,371 Ray Rhodes Sun., Dec. 29, 1996 NFC Wild Card Tampa Bay Buccaneers W 21-3 Philadelphia 65,813 Andy Reid Sat., Jan. 12, 2002 NFC Wild Card Tampa Bay Buccaneers W 31-9 Philadelphia 65,847 Andy Reid Sat., Jan. 19, 2002 NFC Divisional Chicago Bears W 33-19 Chicago 66,944 Andy Reid
Sun., Dec. 23, 1979NFC Wild CardChicago BearsW27-17Philadelphia69,397Dick VermeilSat., Dec. 29, 1979NFC DivisionalTampa Bay BuccaneersL17-24Tampa Bay71,402Dick VermeilSat., Jan. 3, 1981NFC DivisionalMinnesota VikingsW31-16Philadelphia68,434Dick VermeilSun., Jan. 11, 1981NFC ChampionshipDallas CowboysW20-7Philadelphia70,696Dick VermeilSun., Jan. 25, 1981Super Bowl 15Oakland RaidersL10-27New Orleans75,500Dick VermeilSun., Dec. 27, 1981NFC Wild CardNew York GiantsL21-27Philadelphia71,611Dick VermeilSat., Dec. 31, 1988NFC DivisionalChicago BearsL12-20Chicago65,534Buddy RyanSun., Dec. 31, 1989NFC Wild CardLos Angeles RamsL7-21Philadelphia57,869Buddy RyanSat., Jan. 5, 1991NFC Wild CardWashington RedskinsL6-20Philadelphia65,287Buddy RyanSun., Jan. 3, 1993NFC Wild CardNew Orleans SaintsW36-20New Orleans68,893Rich KotiteSun., Jan. 10, 1993NFC Wild CardDallas CowboysL10-34Dallas63,721Rich KotiteSat., Dec. 30, 1995NFC Wild CardDetroit LionsW58-37Philadelphia66,099Ray RhodesSun., Dec. 29, 1996NFC Wild CardSan Francisco 49ersL </td
Sat., Dec. 29, 1979NFC DivisionalTampa Bay BuccaneersL17-24Tampa Bay71,402Dick VermeilSat., Jan. 3, 1981NFC DivisionalMinnesota VikingsW31-16Philadelphia68,434Dick VermeilSun., Jan. 11, 1981NFC ChampionshipDallas CowboysW20-7Philadelphia70,696Dick VermeilSun., Jan. 25, 1981Super Bowl 15Oakland RaidersL10-27New Orleans75,500Dick VermeilSun., Dec. 27, 1981NFC Wild CardNew York GiantsL21-27Philadelphia71,611Dick VermeilSat., Dec. 31, 1988NFC DivisionalChicago BearsL12-20Chicago65,534Buddy RyanSun., Dec. 31, 1989NFC Wild CardLos Angeles RamsL7-21Philadelphia57,869Buddy RyanSat., Jan. 5, 1991NFC Wild CardWashington RedskinsL6-20Philadelphia65,287Buddy RyanSun., Jan. 3, 1993NFC Wild CardNew Orleans SaintsW36-20New Orleans68,893Rich KotiteSun., Jan. 10, 1993NFC DivisionalDallas CowboysL10-34Dallas63,721Rich KotiteSun., Jan. 7, 1996NFC Wild CardDetroit LionsW58-37Philadelphia66,099Ray RhodesSun., Dec. 29, 1996NFC Wild CardSan Francisco 49ersL0-14San Francisco56,460Ray RhodesSun., Dec. 31, 2000NFC Wild CardTampa Bay Buccaneers <t< td=""></t<>
Sat., Jan. 3, 1981 NFC Divisional Minnesota Vikings W 31-16 Philadelphia 68,434 Dick Vermeil Sun., Jan. 11, 1981 NFC Championship Dallas Cowboys W 20-7 Philadelphia 70,696 Dick Vermeil Sun., Jan. 25, 1981 Super Bowl 15 Oakland Raiders L 10-27 New Orleans 75,500 Dick Vermeil Sun., Dec. 27, 1981 NFC Wild Card New York Giants L 21-27 Philadelphia 71,611 Dick Vermeil Sat., Dec. 31, 1988 NFC Divisional Chicago Bears L 12-20 Chicago 65,534 Buddy Ryan Sun., Dec. 31, 1989 NFC Wild Card Los Angeles Rams L 7-21 Philadelphia 57,869 Buddy Ryan Sat., Jan. 5, 1991 NFC Wild Card Washington Redskins L 6-20 Philadelphia 65,287 Buddy Ryan Sun., Jan. 3, 1993 NFC Wild Card New Orleans Saints W 36-20 New Orleans 68,893 Rich Kotite Sun., Jan. 10, 1993 NFC Wild Card Dallas Cowboys L 10-34 Dallas 63,721 Rich Kotite Sun., Jan. 7, 1996 NFC Divisional Dallas Cowboys L 11-30 Dallas 64,371 Ray Rhodes Sun., Dec. 29, 1996 NFC Divisional Dallas Cowboys L 11-30 Dallas 64,371 Ray Rhodes Sun., Dec. 29, 1996 NFC Wild Card Tampa Bay Buccaneers W 21-3 Philadelphia 65,813 Andy Reid Sat., Jan. 12, 2002 NFC Wild Card Tampa Bay Buccaneers W 31-9 Philadelphia 65,847 Andy Reid Sat., Jan. 12, 2002 NFC Divisional Chicago Bears W 33-19 Chicago 66,944 Andy Reid
Sun., Jan. 11, 1981NFC ChampionshipDallas CowboysW20-7Philadelphia70,696Dick VermeilSun., Jan. 25, 1981Super Bowl 15Oakland RaidersL10-27New Orleans75,500Dick VermeilSun., Dec. 27, 1981NFC Wild CardNew York GiantsL21-27Philadelphia71,611Dick VermeilSat., Dec. 31, 1988NFC DivisionalChicago BearsL12-20Chicago65,534Buddy RyanSun., Dec. 31, 1989NFC Wild CardLos Angeles RamsL7-21Philadelphia57,869Buddy RyanSat., Jan. 5, 1991NFC Wild CardWashington RedskinsL6-20Philadelphia65,287Buddy RyanSun., Jan. 3, 1993NFC Wild CardNew Orleans SaintsW36-20New Orleans68,893Rich KotiteSun., Jan. 10, 1993NFC DivisionalDallas CowboysL10-34Dallas63,721Rich KotiteSat., Dec. 30, 1995NFC Wild CardDetroit LionsW58-37Philadelphia66,099Ray RhodesSun., Jan. 7, 1996NFC DivisionalDallas CowboysL11-30Dallas64,371Ray RhodesSun., Dec. 29, 1996NFC Wild CardSan Francisco 49ersL0-14San Francisco56,460Ray RhodesSun., Dec. 31, 2000NFC Wild CardTampa Bay BuccaneersW21-3Philadelphia65,813Andy ReidSat., Jan. 12, 2002NFC Wild CardTampa Bay BuccaneersW
Sun., Jan. 25, 1981 Super Bowl 15 Oakland Raiders L 10-27 New Orleans 75,500 Dick Vermeil Sun., Dec. 27, 1981 NFC Wild Card New York Giants L 21-27 Philadelphia 71,611 Dick Vermeil Sat., Dec. 31, 1988 NFC Divisional Chicago Bears L 12-20 Chicago 65,534 Buddy Ryan Sun., Dec. 31, 1989 NFC Wild Card Los Angeles Rams L 7-21 Philadelphia 57,869 Buddy Ryan Sat., Jan. 5, 1991 NFC Wild Card Washington Redskins L 6-20 Philadelphia 65,287 Buddy Ryan Sun., Jan. 3, 1993 NFC Wild Card New Orleans Saints W 36-20 New Orleans 68,893 Rich Kotite Sun., Jan. 10, 1993 NFC Divisional Dallas Cowboys L 10-34 Dallas 63,721 Rich Kotite Sat., Dec. 30, 1995 NFC Wild Card Detroit Lions W 58-37 Philadelphia 66,099 Ray Rhodes Sun., Jan. 7, 1996 NFC Divisional Dallas Cowboys L 11-30 Dallas 64,371 Ray Rhodes Sun., Dec. 29, 1996 NFC Wild Card San Francisco 49ers L 0-14 San Francisco 56,460 Ray Rhodes Sun., Dec. 31, 2000 NFC Wild Card Tampa Bay Buccaneers W 21-3 Philadelphia 65,813 Andy Reid Sat., Jan. 7, 2001 NFC Divisional New York Giants L 10-20 New York 78,765 Andy Reid Sat., Jan. 12, 2002 NFC Wild Card Tampa Bay Buccaneers W 31-9 Philadelphia 65,847 Andy Reid Sat., Jan. 19, 2002 NFC Divisional Chicago Bears W 33-19 Chicago 66,944 Andy Reid
Sun., Dec. 27, 1981 NFC Wild Card New York Giants L 21-27 Philadelphia 71,611 Dick Vermeil Sat., Dec. 31, 1988 NFC Divisional Chicago Bears L 12-20 Chicago 65,534 Buddy Ryan Sun., Dec. 31, 1989 NFC Wild Card Los Angeles Rams L 7-21 Philadelphia 57,869 Buddy Ryan Sat., Jan. 5, 1991 NFC Wild Card Washington Redskins L 6-20 Philadelphia 65,287 Buddy Ryan Sun., Jan. 3, 1993 NFC Wild Card New Orleans Saints W 36-20 New Orleans 68,893 Rich Kotite Sun., Jan. 10, 1993 NFC Divisional Dallas Cowboys L 10-34 Dallas 63,721 Rich Kotite Sat., Dec. 30, 1995 NFC Wild Card Detroit Lions W 58-37 Philadelphia 66,099 Ray Rhodes Sun., Jan. 7, 1996 NFC Divisional Dallas Cowboys L 11-30 Dallas 64,371 Ray Rhodes Sun., Dec. 29, 1996 NFC Wild Card San Francisco 49ers L 0-14 San Francisco 56,460 Ray Rhodes Sun., Dec. 31, 2000 NFC Wild Card Tampa Bay Buccaneers W 21-3 Philadelphia 65,813 Andy Reid Sat., Jan. 7, 2001 NFC Divisional New York Giants L 10-20 New York 78,765 Andy Reid Sat., Jan. 12, 2002 NFC Divisional Chicago Bears W 31-9 Philadelphia 65,847 Andy Reid Sat., Jan. 19, 2002 NFC Divisional Chicago Bears W 33-19 Chicago 66,944 Andy Reid
Sat., Dec. 31, 1988 NFC Divisional Chicago Bears L 12-20 Chicago 65,534 Buddy Ryan Sun., Dec. 31, 1989 NFC Wild Card Los Angeles Rams L 7-21 Philadelphia 57,869 Buddy Ryan Sat., Jan. 5, 1991 NFC Wild Card Washington Redskins L 6-20 Philadelphia 65,287 Buddy Ryan Sun., Jan. 3, 1993 NFC Wild Card New Orleans Saints W 36-20 New Orleans 68,893 Rich Kotite Sun., Jan. 10, 1993 NFC Divisional Dallas Cowboys L 10-34 Dallas 63,721 Rich Kotite Sat., Dec. 30, 1995 NFC Wild Card Detroit Lions W 58-37 Philadelphia 66,099 Ray Rhodes Sun., Jan. 7, 1996 NFC Divisional Dallas Cowboys L 11-30 Dallas 64,371 Ray Rhodes Sun., Dec. 29, 1996 NFC Wild Card San Francisco 49ers L 0-14 San Francisco 56,460 Ray Rhodes Sun., Dec. 31, 2000 NFC Wild Card Tampa Bay Buccaneers W 21-3 Philadelphia 65,813 Andy Reid Sat., Jan. 7, 2001 NFC Divisional New York Giants L 10-20 New York 78,765 Andy Reid Sat., Jan. 12, 2002 NFC Wild Card Tampa Bay Buccaneers W 31-9 Philadelphia 65,847 Andy Reid Sat., Jan. 19, 2002 NFC Divisional Chicago Bears W 33-19 Chicago 66,944 Andy Reid
Sun., Dec. 31, 1989 NFC Wild Card Washington Redskins L 6-20 Philadelphia 65,287 Buddy Ryan Sat., Jan. 5, 1991 NFC Wild Card Washington Redskins L 6-20 Philadelphia 65,287 Buddy Ryan Sun., Jan. 3, 1993 NFC Wild Card New Orleans Saints W 36-20 New Orleans 68,893 Rich Kotite Sun., Jan. 10, 1993 NFC Divisional Dallas Cowboys L 10-34 Dallas 63,721 Rich Kotite Sat., Dec. 30, 1995 NFC Wild Card Detroit Lions W 58-37 Philadelphia 66,099 Ray Rhodes Sun., Jan. 7, 1996 NFC Divisional Dallas Cowboys L 11-30 Dallas 64,371 Ray Rhodes Sun., Dec. 29, 1996 NFC Wild Card San Francisco 49ers L 0-14 San Francisco 56,460 Ray Rhodes Sun., Dec. 31, 2000 NFC Wild Card Tampa Bay Buccaneers W 21-3 Philadelphia 65,813 Andy Reid Sat., Jan. 7, 2001 NFC Divisional New York Giants L 10-20 New York 78,765 Andy Reid Sat., Jan. 12, 2002 NFC Wild Card Tampa Bay Buccaneers W 31-9 Philadelphia 65,847 Andy Reid Sat., Jan. 19, 2002 NFC Divisional Chicago Bears W 33-19 Chicago 66,944 Andy Reid
Sat., Jan. 5, 1991 NFC Wild Card Washington Redskins L 6-20 Philadelphia 65,287 Buddy Ryan Sun., Jan. 3, 1993 NFC Wild Card New Orleans Saints W 36-20 New Orleans 68,893 Rich Kotite Sun., Jan. 10, 1993 NFC Divisional Dallas Cowboys L 10-34 Dallas 63,721 Rich Kotite Sat., Dec. 30, 1995 NFC Wild Card Detroit Lions W 58-37 Philadelphia 66,099 Ray Rhodes Sun., Jan. 7, 1996 NFC Divisional Dallas Cowboys L 11-30 Dallas 64,371 Ray Rhodes Sun., Dec. 29, 1996 NFC Wild Card San Francisco 49ers L 0-14 San Francisco 56,460 Ray Rhodes Sun., Dec. 31, 2000 NFC Wild Card Tampa Bay Buccaneers W 21-3 Philadelphia 65,813 Andy Reid Sun., Jan. 7, 2001 NFC Divisional New York Giants L 10-20 New York 78,765 Andy Reid Sat., Jan. 12, 2002 NFC Wild Card Tampa Bay Buccaneers W 31-9 Philadelphia 65,847 Andy Reid Sat., Jan. 19, 2002 NFC Divisional Chicago Bears W 33-19 Chicago 66,944 Andy Reid
Sun., Jan. 3, 1993 NFC Wild Card New Orleans Saints W 36-20 New Orleans 68,893 Rich Kotite Sun., Jan. 10, 1993 NFC Divisional Dallas Cowboys L 10-34 Dallas 63,721 Rich Kotite Sat., Dec. 30, 1995 NFC Wild Card Detroit Lions W 58-37 Philadelphia 66,099 Ray Rhodes Sun., Jan. 7, 1996 NFC Divisional Dallas Cowboys L 11-30 Dallas 64,371 Ray Rhodes Sun., Dec. 29, 1996 NFC Wild Card San Francisco 49ers L 0-14 San Francisco 56,460 Ray Rhodes Sun., Dec. 31, 2000 NFC Wild Card Tampa Bay Buccaneers W 21-3 Philadelphia 65,813 Andy Reid Sun., Jan. 7, 2001 NFC Divisional New York Giants L 10-20 New York 78,765 Andy Reid Sat., Jan. 12, 2002 NFC Wild Card Tampa Bay Buccaneers W 31-9 Philadelphia 65,847 Andy Reid Sat., Jan. 19, 2002 NFC Divisional Chicago Bears W 33-19 Chicago 66,944 Andy Reid
Sun., Jan. 10, 1993 NFC Divisional Dallas Cowboys L 10-34 Dallas 63,721 Rich Kotite Sat., Dec. 30, 1995 NFC Wild Card Detroit Lions W 58-37 Philadelphia 66,099 Ray Rhodes Sun., Jan. 7, 1996 NFC Divisional Dallas Cowboys L 11-30 Dallas 64,371 Ray Rhodes Sun., Dec. 29, 1996 NFC Wild Card San Francisco 49ers L 0-14 San Francisco 56,460 Ray Rhodes Sun., Dec. 31, 2000 NFC Wild Card Tampa Bay Buccaneers W 21-3 Philadelphia 65,813 Andy Reid Sat., Jan. 7, 2001 NFC Divisional New York Giants L 10-20 New York 78,765 Andy Reid Sat., Jan. 12, 2002 NFC Wild Card Tampa Bay Buccaneers W 31-9 Philadelphia 65,847 Andy Reid Sat., Jan. 19, 2002 NFC Divisional Chicago Bears W 33-19 Chicago 66,944 Andy Reid
Sat., Dec. 30, 1995 NFC Wild Card Detroit Lions W 58-37 Philadelphia 66,099 Ray Rhodes Sun., Jan. 7, 1996 NFC Divisional Dallas Cowboys L 11-30 Dallas 64,371 Ray Rhodes Sun., Dec. 29, 1996 NFC Wild Card San Francisco 49ers L 0-14 San Francisco 56,460 Ray Rhodes Sun., Dec. 31, 2000 NFC Wild Card Tampa Bay Buccaneers W 21-3 Philadelphia 65,813 Andy Reid Sun., Jan. 7, 2001 NFC Divisional New York Giants L 10-20 New York 78,765 Andy Reid Sat., Jan. 12, 2002 NFC Wild Card Tampa Bay Buccaneers W 31-9 Philadelphia 65,847 Andy Reid Sat., Jan. 19, 2002 NFC Divisional Chicago Bears W 33-19 Chicago 66,944 Andy Reid
Sun., Jan. 7, 1996 NFC Divisional Dallas Cowboys L 11-30 Dallas 64,371 Ray Rhodes Sun., Dec. 29, 1996 NFC Wild Card San Francisco 49ers L 0-14 San Francisco 56,460 Ray Rhodes Sun., Dec. 31, 2000 NFC Wild Card Tampa Bay Buccaneers W 21-3 Philadelphia 65,813 Andy Reid Sun., Jan. 7, 2001 NFC Divisional New York Giants L 10-20 New York 78,765 Andy Reid Sat., Jan. 12, 2002 NFC Wild Card Tampa Bay Buccaneers W 31-9 Philadelphia 65,847 Andy Reid Sat., Jan. 19, 2002 NFC Divisional Chicago Bears W 33-19 Chicago 66,944 Andy Reid
Sun., Dec. 29, 1996 NFC Wild Card San Francisco 49ers L 0-14 San Francisco 56,460 Ray Rhodes Sun., Dec. 31, 2000 NFC Wild Card Tampa Bay Buccaneers W 21-3 Philadelphia 65,813 Andy Reid Sun., Jan. 7, 2001 NFC Divisional New York Giants L 10-20 New York 78,765 Andy Reid Sat., Jan. 12, 2002 NFC Wild Card Tampa Bay Buccaneers W 31-9 Philadelphia 65,847 Andy Reid Sat., Jan. 19, 2002 NFC Divisional Chicago Bears W 33-19 Chicago 66,944 Andy Reid
Sun., Dec. 31, 2000 NFC Wild Card Tampa Bay Buccaneers W 21-3 Philadelphia 65,813 Andy Reid Sun., Jan. 7, 2001 NFC Divisional New York Giants L 10-20 New York 78,765 Andy Reid Sat., Jan. 12, 2002 NFC Wild Card Tampa Bay Buccaneers W 31-9 Philadelphia 65,847 Andy Reid Sat., Jan. 19, 2002 NFC Divisional Chicago Bears W 33-19 Chicago 66,944 Andy Reid
Sun., Jan. 7, 2001 NFC Divisional New York Giants L 10-20 New York 78,765 Andy Reid Sat., Jan. 12, 2002 NFC Wild Card Tampa Bay Buccaneers W 31-9 Philadelphia 65,847 Andy Reid Sat., Jan. 19, 2002 NFC Divisional Chicago Bears W 33-19 Chicago 66,944 Andy Reid
Sat., Jan. 12, 2002 NFC Wild Card Tampa Bay Buccaneers W 31-9 Philadelphia 65,847 Andy Reid Sat., Jan. 19, 2002 NFC Divisional Chicago Bears W 33-19 Chicago 66,944 Andy Reid
Sat., Jan. 19, 2002 NFC Divisional Chicago Bears W 33-19 Chicago 66,944 Andy Reid
Sat., Jan. 11, 2003 NFC Divisional Atlanta Falcons W 20-6 Philadelphia 66,452 Andy Reid
Sun., Jan. 19, 2003 NFC Championship Tampa Bay Buccaneers L 10-27 Philadelphia 66, 713 Andy Reid
Sun., Jan. 11, 2004 NFC Divisional Green Bay Packers W 20-17 ot Philadelphia 67,707 Andy Reid
Sun., Jan. 18, 2004 NFC Championship Carolina Panthers L 3-14 Philadelphia 67,862 Andy Reid
Sun., Jan. 16, 2005 NFC Divisional Minnesota Vikings W 27-14 Philadelphia 67,722 Andy Reid
Sun., Jan. 23, 2005 NFC Championship Atlanta Falcons W 27-10 Philadelphia 67,717 Andy Reid
Sun., Feb. 6, 2005 Super Bowl 39 New England Patriots L 21-24 Jacksonville 78,125 Andy Reid
Sun., Jan. 7, 2007 NFC Wild Card New York Giants W 23-20 Philadelphia 69,094 Andy Reid
Sat., Jan. 13, 2007 NFC Divisional New Orleans Saints L 24-27 New Orleans 70,001 Andy Reid
Sun., Jan. 4, 2009 NFC Wild Card Minnesota Vikings W 26-14 Minneapolis 61,746 Andy Reid
Sun., Jan. 11, 2009 NFC Divisional New York Giants W 23-11 New York 79,193 Andy Reid
Sun., Jan. 18, 2009 NFC Championship Arizona Cardinals L 25-32 Glendale 70,650 Andy Reid
Sat., Jan. 9, 2010 NFC Wild Card Dallas Cowboys L 14-34 Dallas 92,951 Andy Reid
Sun., Jan. 9, 2011 NFC Wild Card Green Bay Packers L 16-21 Philadelphia 69,144 Andy Reid
Sat., Jan. 4, 2014 NFC Wild Card New Orleans Saints L 24-26 Philadelphia 69,144 Chip Kelly
Sat., Jan. 13, 2018 NFC Divisional Atlanta Falcons W 15-10 Philadelphia 69,596 Doug Pederson
Sun., Jan. 21, 2018 NFC Championship Minnesota Vikings W 38-7 Philadelphia 69,596 Doug Pederson
Sun., Feb. 4, 2018 Super Bowl New England Patriots W 41-33 Minneapolis 67,612 Doug Pederson
Sun., Jan. 6, 2019 NFC Wild Card Chicago Bears W 16-15 Chicago 62,462 Doug Pederson
Sun., Jan. 13, 2019 NFC Divisional New Orleans Saints L 14-20 New Orleans 73, 027 Doug Pederson

PLAYOFF GAME BREAKDOWN

Overall Record 23-22
Home15-7
Road
Super Bowl1-2
NFL Championship 3-1
NFC Championship 3-4
NFC Divisional 8-7
NFC Wild Card 8-8
Overtime1-0
Points Scored-Allowed 905-831

ALL-TIME INDIVIDUAL PLAYOFF RECORDS



SERVICE

Mos	t Games Played (Starts), Career
1.	David Akers
2.	Brian Dawkins
3t.	Jon Runyan17 (17)
	Tra Thomas
5.	Donovan McNabb
6t.	Koy Detmer13 (0)
	Sheldon Brown
8t.	Quintin Mikell
	Mike Bartrum12 (0)
	Todd Pinkston
	Corey Simon
	Bobby Taylor
	Darwin Walker
14t.	Jeremiah Trotter
	Brian Westbrook
	Chad Lewis
	Jermane Mayberry11 (10)
18t.	Correll Buckhalter
	Hugh Douglas10 (7)
	Hank Fraley
	Freddie Mitchell

SCORING

Most Points, Career

- 134 David Akers (19 games)
- 36 Brian Westbrook (11 games)
- 36 Harold Carmichael (7 games)
- 36 Tony Franklin (6 games)
- 36 Wilbert Montgomery (7 games)

Most Points, Game

- 16 Gary Anderson (12/30/95 vs. Lions) NFC-WC
- 15 David Akers (1/19/02 at Bears) NFC-D
- 14 David Akers (1/4/09 at Vikings) NFC-WC
- 12 (11 times) last by Alshon Jeffery (1/21/18 vs. Vikings) NFC-C

Most Touchdowns, Career

- 6 Brian Westbrook (11 games)
- 6 Harold Carmichael (7 games)
- 6 Wilbert Montgomery (7 games)
- 5 Duce Staley (7 games)
- 4 Donovan McNabb (16 games)
- 3 Alshon Jeffery (5 games), LeGarrette Blount (3 games), Steve Van Buren (4 games), Fred Barnett (5 games), Brent Celek (9 games), Chad Lewis (11 games)

Most Touchdowns, Game

2 (10 times) last by Alshon Jeffery (1/21/18 vs. Vikings) NFC-C

Most Points After Touchdown, Career

- 41 David Akers (19 games)
- 15 Tony Franklin (6 games)

Most Points After Touchdown, Game

- 7 Gary Anderson (12/30/95 vs. Lions) NFC-WC
- 5 Jake Elliott (1/21/18 vs. Vikings) NFC-C
- 4 (3 times) last by David Akers (1/12/02 vs. Bucs) NFC-WC

Most Field Goals, Career

- 31 David Akers (19 games)
- 8 Jake Elliott (5 games)
- 7 Tony Franklin (6 games)
- 5 Roger Ruzek (4 games)

Most Field Goals, Game

- 4 David Akers (1/4/09 at Vikings) NFC-WC
- 4 David Akers (1/19/02 at Bears) NFC-D
- 4 Luis Zendejas (12/31/88 at Bears) NFC-D
- 3 Jake Elliott (2/4/18 vs. Patriots) SB52
- 3 Jake Elliott (1/13/18 vs. Falcons) NFC-D
- 3 David Akers (1/11/09 at Giants) NFC-D
- 3 David Akers (1/7/07 vs. Giants) NFC-WC
- 3 Gary Anderson (12/30/95 vs. Lions) NFC-WC

Longest Field Goals

- 53 Jake Elliott (1/13/18 vs. Falcons) NFC-D
- 51 David Akers (1/4/09 at Vikings) NFC-WC
- 48 David Akers (1/7/07 vs. Giants) NFC-WC
- 46 Jake Elliott (2/4/18 vs. Patriots) SB52
- 46 David Akers (1/27/02 at Rams) NFC-C
- 46 David Akers (1/19/02 at Bears) NFC-D
- 45 David Akers (1/18/09 at Cardinals) NFC-C
- 45 David Akers (1/4/09 at Vikings) NFC-WC

PASSING

Most Passes Attempted, Career

- 577 Donovan McNabb (16 games)
- 226 Ron Jaworski (7 games)
- 214 Randall Cunningham (7 games)
- 210 Nick Foles (6 games)

Most Passes Attempted, Game

- 54 Randall Cunningham (12/31/88 at Bears) NFC-D
- 51 Donovan McNabb (2/6/05 vs. Patriots) SB39
- 49 Donovan McNabb (1/19/03 vs. Buccaneers) NFC-C
- 47 Donovan McNabb (1/18/09 at Cardinals) NFC-C

Most Passes Completed, Career

- 341 Donovan McNabb (16 games)
- 143 Nick Foles (6 games)
- 113 Randall Cunningham (7 games)
- 103 Ron Jaworski (7 games)

Most Passes Completed, Game

- 30 Donovan McNabb (2/6/05 vs. Patriots) SB39
- 28 Nick Foles (2/4/18 vs. Patriots) SB52
- 28 Donovan McNabb (1/18/09 at Cardinals) NFC-CG
- 27 Randall Cunningham (12/31/88 at Bears) NFC-D
- 27 Tommy Thompson (12/28/47 at Chicago Cardinals) NFL-CG

Most Yards Gained, Career

- 3,752 Donovan McNabb (16 games)
- 1,633 Nick Foles (6 games)
- 1,390 Randall Cunningham (7 games)
- 1,319 Ron Jaworski (7 games)

Most Yards Gained, Game

- 407 Randall Cunningham (12/31/88 at Bears) NFC-D
- 375 Donovan McNabb (1/18/09 at Cardinals) NFC-CG
- 373 Nick Foles (2/4/18 vs. Patriots) SB52
- 357 Donovan McNabb (2/6/05 vs. Patriots) SB39
- 352 Nick Foles (1/21/18 vs. Vikings) NFC-CG

Most Touchdown Passes, Career

- 24 Donovan McNabb (16 games)
- 11 Nick Foles (6 games)
- 9 Ron Jaworski (7 games)
- 4 Tommy Thompson (4 games)

ALL-TIME INDIVIDUAL PLAYOFF RECORDS



Most Touchdown Passes, Game

- 3 Nick Foles (2/4/18 vs. Patriots) SB52
- 3 Nick Foles (1/21/18 vs. Vikings) NFC-CG
- 3 Donovan McNabb (1/18/09 at Cardinals) NFC-CG
- 3 Donovan McNabb (2/6/05 vs. Patriots) SB39
- 3 Rodney Peete (12/30/95 vs. Lions) NFC-WC
- 3 Ron Jaworski (12/23/79 vs. Bears) NFC-WC

Longest Pass Play

- 76t Michael Vick to Jeremy Maclin (1/9/10 at Cowboys) NFC-WC
- 75t Jeff Garcia to Donté Stallworth (1/13/07 at Saints) NFC-D
- 71t Donovan McNabb to Brian Westbrook (1/4/09 at Vikings) NFC-WC
- 66 Randall Cunningham to Keith Jackson (1/5/91 vs. Redskins) NFC-WC
- 65 Randall Cunningham to Keith Jackson (12/31/88 at Bears) NFC-D

RUSHING

Most Attempts, Career

- 141 Wilbert Montgomery (7 games)
- 129 Brian Westbrook (11 games)
- 93 Duce Staley (7 games)
- 93 Steve Van Buren (4 games)
- 72 Donovan McNabb (16 games)

Most Attempts, Game

- 31 Steve Van Buren (12/18/49 at LA Rams) NFL-CG
- 26 (4 times) last by Montgomery (1/11/81 vs. Cowboys) NFC-CG
- 22 Chris Warren (12/31/00 vs. Buccaneers) NFC-WC

Longest Run From Scrimmage

- 62t Brian Westbrook (1/13/07 at Saints) NFC-D
- 55 Wilbert Montgomery (1/11/81 vs. Cowboys) NFC-CG
- 49t Brian Westbrook (1/7/07 vs. Giants) NFC-WC
- 49 Steve Van Buren (12/18/49 at LA Rams) NFL-CG
- 42 Wilbert Montgomery (1/11/81 vs. Cowboys) NFC-CG

Most Yards Gained, Career

- 591 Brian Westbrook (11 games)
- 518 Wilbert Montgomery (7 games)
- 422 Donovan McNabb (16 games)
- 384 Duce Staley (7 games)
- 365 Steve Van Buren (4 games)

Most Yards Gained, Game (includes all 100-yard performances)

- 196 Steve Van Buren (12/18/49 at LA Rams) NFL-CG
- 194 Wilbert Montgomery (1/11/81 vs. Cowboys) NFC-CG
- 141 Brian Westbrook (1/7/07 vs. Giants) NFC-WC
- 116 Brian Westbrook (1/13/07 at Saints) NFC-D
- 107 Donovan McNabb (1/11/04 vs. Packers) NFC-D
- 105 Heath Sherman (1/3/93 at Saints) NFC-WC

Most Touchdowns Rushing, Career

- 6 Wilbert Montgomery (7 games)
- 4 Donovan McNabb (16 games)
- 3 LeGarrette Blount (3 games)
- 3 Brian Westbrook (11 games)
- 2 Steve Van Buren (4 games)
- 2 Duce Staley (7 games)

Most Touchdowns, Game

- 2 Brian Westbrook (1/13/07 at Saints) NFC-D
- 2 Wilbert Montgomery (12/27/81 vs. Giants) NFC WC
- 2 Wilbert Montgomery (1/3/81 vs. Vikings) NFC-D

RECEIVING

Most Receptions, Career

- 38 Chad Lewis (11 games)
- 35 Duce Staley (7 games)
- 33 Brian Westbrook (11 games)
- 32 Todd Pinkston (12 games)
- 31 Zach Ertz (6 games)

Most Receptions, Game

- 10 Brent Celek (1/18/09 at Cardinals) NFC-CG
- 9 Nelson Agholor (2/4/18 vs. Patriots) SB52
- 9 Terrell Owens (2/6/05 vs. Patriots) SB39
- 9 Keith Byars (12/31/89 vs. LA Rams) NFC-WC and (12/31/88 at Bears) NFC-D
- 8 Zach Ertz (1/21/18 vs. Vikings) NFC-CG
- 8 Duce Staley (1/27/02 at Rams) NFC-CG
- 8 Fred Barnett (12/30/95 vs. Lions) NFC-WC
- 8 Jack Ferrante (12/28/47 at Chicago Cardinals) NFL-CG

Most Yards Gained, Career

- 465 Harold Carmichael (7 games)
- 433 Todd Pinkston (12 games)
- 409 Chad Lewis (11 games)
- 364 Alshon Jeffery (5 games)
- 334 Brian Westbrook (11 games)

Most Yards Gained, Game (includes all 100-yard performances)

- 146 Jeremy Maclin (1/9/10 at Cowboys) NFC WC
- 142 Keith Jackson (12/31/88 at Bears) NFC-D
- 122 Kevin Curtis (1/18/09 at Cardinals) NFC-C
- 122 Terrell Owens (2/6/05 vs. Patriots) SB39
- 116 Keith Jackson (1/5/91 vs. Redskins) NFC-WC
- 111 Harold Carmichael (12/23/79 vs. Bears) NFC-WC
- 100 Corey Clement (2/4/18 vs. Patriots) SB52

Most Touchdowns, Career

- 6 Harold Carmichael (7 games)
- 3 Alshon Jeffery (5 games)
- 3 Brent Celek (9 games)
- 3 Brian Westbrook (11 games)
- 3 Fred Barnett (5 games)
- 3 Chad Lewis (11 games)
- 3 Duce Staley (7 games)

Most Touchdowns, Game

- 2 Alshon Jeffery (1/21/18 vs. Vikings) NFC-CG
- 2 Brent Celek (1/18/09 at Cardinals) NFC-CG
- 2 Chad Lewis (1/23/05 vs. Falcons) NFC-C
- 2 Fred Barnett (1/3/93 at Saints) NFC-WC
- 2 Harold Carmichael (12/23/79 vs. Bears) NFC-WC

ALL-TIME INDIVIDUAL PLAYOFF RECORDS



INTERCEPTIONS

Most Interceptions, Career

- 5 Herman Edwards (7 games)
- 4 Brian Dawkins (18 games)
- 3 Damon Moore (5 games), Eric Allen (5 games), Seth Joyner (5 games), Roynell Young (5 games)

Most Interceptions, Game

- 2 Damon Moore (1/12/02 vs. Buccaneers) NFC-WC
- 2 Eric Allen (1/3/93 at Saints) NFC-WC
- 2 Herman Edwards (1/3/81 vs. Vikings) NFC-D
- 2 Roynell Young (1/3/81 vs. Vikings) NFC-D

Longest Interception Return

- 59t Damon Moore (1/12/02 vs. Buccaneers) NFC-WC
- 50t Patrick Robinson (1/21/18 vs. Vikings) NFC-CG
- 44t Asante Samuel (1/4/09 at Vikings) NFC-WC
- 39t Bobby Taylor (1/11/03 vs. Falcons) NFC-D
- 37 Jerry Robinson (12/29/79 at Buccaneers) NFC-D

Most Interception Return Yards, Career

- 77 Damon Moore (5 games)
- 75 Brian Dawkins (18 games)
- 69 Asante Samuel (5 games)

Most Interception Return Yards, Game

- 59 Damon Moore (1/12/02 vs. Buccaneers) NFC-WC
- 50 Patrick Robinson (1/21/18 vs. Vikings) NFC-CG
- 44 Asante Samuel (1/4/09 at Vikings) NFC-WC
- 39 Bobby Taylor (1/11/03 vs. Falcons) NFC-D

SACKS

Most Sacks, Career

- 4.0 Derrick Burgess (6 games)
- 4.0 Hugh Douglas (10 games)
- 4.0 Reggie White (5 games)
- 3.5 Brandon Graham (6 games)

Most Sacks, Game

- 2.0 Darwin Walker (1/13/07 at Saints) NFC-D
- 2.0 Derrick Burgess (1/23/05 vs. Falcons) NFC-C
- 2.0 Hugh Douglas (12/31/00 vs. Buccaneers) NFC-WC

NFC-WC: NFC Wild Card, NFC-D: NFC Divisional Playoff, NFL-D: NFL Divisional Playoff, NFL-CG: NFL Championship, NFC-CG: NFC Championship, SB: Super Bowl,

* denotes NFL playoff record

denotes ties NFL playoff record

PUNT RETURNS

Most Punt Returns, Career

- 16 Brian Mitchell (7 games)
- 13 John Sciarra (7 games)

Most Punt Returns, Game

- 6 John Sciarra (1/11/81 vs. Cowboys) NFC-CG
- 5 DeSean Jackson (1/4/09 at Vikings) NFC-WC
- 4 (7 times) last by Reno Mahe (1/11/04 vs. Packers) NFC-D

Most Yards on Punt Returns, Career

- 174 DeSean Jackson (6 games)
- 135 Brian Mitchell (7 games)
- 130 John Sciarra (7 games)

Most Yards on Punt Returns, Game

- 109 DeSean Jackson (1/4/09 at Vikings) NFC-WC
- 101 Bosh Pritchard (12/21/47 at Steelers) NFL-D
- 69 John Sciarra (1/11/81 vs. Cowboys) NFC-CG

Longest Punt Return

- 79t Bosh Pritchard (12/21/47 at Steelers) NFL-D
- 62 DeSean Jackson (1/4/09 at Vikings) NFC-WC
- 34 Wally Henry (12/23/79 vs. Bears) NFC-WC

KICKOFF RETURNS

Most Kickoff Returns, Career

- 22 Brian Mitchell (7 games)
- 11 Billy Campfield (7 games)

Most Kickoff Returns, Game

- 6 Brian Mitchell (1/27/02 at StL Rams) NFC-CG
- 5 (seven times) last by Brad Smith (1/4/14 vs. Saints) NFC-WC

Most Yards, Career

- 522 Brian Mitchell (7 games)
- 201 Billy Campfield (7 games)

Most Yards, Game

- 128 Brian Mitchell (1/27/02 at StL Rams) NFC-CG
- 125 (three times) last by James Thrash (1/11/04 vs. Packers) NFC-D

Longest Kickoff Return

- 70 Brian Mitchell (1/19/03 vs. Buccaneers) NFC-CG
- 58 Ted Dean (12/26/60 vs. Packers) NFL-CG

ALL-TIME TEAM PLAYOFF RECORDS



SCORING

Most Points, Game

- 58 vs. Lions (12/30/95) NFC-WC
- 41 vs. Patriots (2/4/18) SB52
- 38 vs. Vikings (1/21/18) NFC-CG
- 36 at Saints (1/3/93) NFC-WC

Most Points, Both Teams, Game

- 95 vs. Lions (12/30/95) NFC-WC; Eagles 58, Lions 37
- 74 vs. Patriots (2/4/18) SB52; Eagles 41, Patriots 33
- 57 at Cardinals (1/18/09) NFC-CG; Eagles 25, Cardinals 32
- 56 at Saints (1/3/93) NFC-WC; Eagles 36, Saints 20

Fewest Points, Both Teams, Game

- 7 vs. Chicago Cardinals (12/19/48) NFL-CG; Eagles 7, Cardinals 0
- 14 at 49ers (12/29/96) NFC-WC; 49ers 14, Eagles 0
- 14 at LA Rams (12/18/49) NFL-CG; Eagles 14, Rams 0

Largest Margin of Victory, Game

- 31 vs. Vikings (1/21/18) NFC-CG; Eagles 38, Vikings 7
- 22 vs. Buccaneers (1/12/02) NFC-WC; Eagles 31, Buccaneers 9
- 21 (twice) vs. Lions (12/30/95) NFC-WC; Eagles 58, Lions 37 & at Steelers (12/21/47) NFL-D; Eagles 21, Steelers 0

TOUCHDOWNS

Most Touchdowns, Game

- 7 vs. Lions (12/30/95) NFC-WC
- 5 vs. Patriots (2/4/18) SB52
- 5 vs. Vikings (1/21/18) NFC-CG
- 4 (three times) last vs. Bucs (1/12/02) NFC-WC

Most Touchdowns, Both Teams, Game

- 12 vs. Lions (12/30/95) NFC-WC; Eagles 7, Lions 5
- 9 vs. Patriots (2/4/18) SB52; Eagles 5, Patriots 4
- 7 (three times) last at Cardinals (1/18/09) NFC-C; Cardinals 4, Eagles 3

Fewest Touchdowns, Both Teams, Game

- 1 vs. Chicago Cardinals (12/19/48) NFL-CG; Eagles 1, Cardinals 0
- 2 (8 times) last vs. Falcons (1/13/18) NFC-D; Eagles 1, Falcons 1

FIELD GOALS

Most Field Goals, Game

- 4 at Vikings (1/4/09) NFC-WC
- 4 at Bears (1/19/02) NFC-D
- 4 at Bears (12/31/88) NFC-D

Most Field Goals, Both Teams, Game

- 6 at Giants (1/11/09) NFC-D
- 6 at Bears (12/31/88) NFC-D; Eagles 4, Bears 2
- 5 vs. Patriots (2/4/18) SB52; Eagles 3, Patriots 2
- 5 vs. Saints (1/4/14) NFC-WC; Eagles 1, Saints 4
- 5 vs. Giants (1/7/07) NFC-WC; Eagles 3, Giants 2
- 5 at Bears (1/19/02) NFC-D; Eagles 4, Bears 1

Most Field Goals Attempted, Game

- 5 at Bears (12/31/88) NFC-D
- 4 at Vikings (1/4/09) NFC-WC
- 4 at Bears (1/19/02) NFC-D
- 4 vs. Lions (12/30/95) NFC-WC

Most FGs Attempted, Both Teams, Game

- 9 at Bears (12/31/88) NFC-D; Eagles 5, Bears 4
- 8 at Giants (1/11/09) NFC-D; Eagles 3, Giants 5
- 6 vs. Patriots (2/4/18) SB52; Eagles 3, Patriots 3
- 6 vs. Saints (1/4/14) NFC-WC; Eagles 2, Saints 4
- 6 vs. Falcons (1/11/03) NFC-D; Eagles 3, Falcons 3

FIRST DOWNS

Most First Downs, Game

- 27 vs. Vikings (1/21/18) NFC-CG
- 25 vs. Patriots (2/4/18) SB52
- 24 vs. Patriots (2/6/05) SB39
- 24 vs. Vikings (1/3/81) NFL-D
- 23 vs. Vikings (1/16/05) NFC-D

Fewest First Downs, Game

- 11 at Giants (1/7/01) NFC-D
- 12 at Cowboys (1/10/93) NFC-D

Most First Downs, Both Teams, Game

- 54 vs. Patriots (2/4/18) SB52; Patriots 29, Eagles 25
- 49 vs. Vikings (1/21/18) NFC-CG; Eagles 27, Vikings 22
- 48 vs. Lions (12/30/95) NFC-WC; Lions 26, Eagles 22
- 45 vs. Patriots (2/6/05) SB39; Eagles 24, Patriots 21

Fewest First Downs, Both Teams, Game

24 (three times) last at LA Rams (12/18/49) NFL-CG; Eagles 17. Rams 7

Most First Downs, Rushing, Game

- 16 vs. Chicago Cardinals (12/19/48) NFL-CG
- 13 vs. Cowboys (1/11/81) NFC-CG

Fewest First Downs, Rushing, Game

- 0 at Cowboys (1/9/10) NFC-WC
- 1 at Bears (12/31/88) NFC-D
- 2 (three times) last at Saints (1/13/19) NFC-D

Most First Downs, Passing, Game

- 21 at Bears (12/31/88) NFC-D
- 19 vs. Patriots (2/4/18) SB52
- 19 vs. Vikings (1/21/18) NFC-CG
- 18 vs. Patriots (2/6/05) SB39

Fewest First Downs, Passing, Game

- 0 vs. Chicgao Cardinals (12/19/48) NFL-CG
- 4 at LA Rams (12/18/49) NFL-CG

TOTAL NET YARDS

Most Yards Gained, Game

- 538 vs. Patriots (2/4/18) SB52
- 456 vs. Vikings (1/21/18) NFC-CG
- 454 at Cardinals (1/18/09) NFC-CG
- 452 vs. Lions (12/30/95) NFC-WC
- 430 at Bears (12/31/88) NFC-D

Fewest Yards Gained, Game

- 178 at Cowboys (1/10/93) NFC-D
- 186 at Giants (1/7/01) NFC-D

RUSHING

Most Attempts, Game

- 61 at LA Rams (12/18/49) NFL-CG
- 57 vs. Chicago Cardinals (12/19/48) NFL-CG
- 52 at Steelers (12/21/47) NFL-D

Fewest Attempts, Game

- 13 at Cowboys (1/9/10) NFC-WC
- 14 at Giants (1/7/01) NFC-D
- 16 at Bears (12/31/88) NFC-D
- 16 at Saints (1/13/19) NFC-D

Most Yards Gained, Game

- 274 at LA Rams (12/18/49) NFL-CG
- 263 vs. Cowboys (1/11/81) NFC-CG
- 225 vs. Chicago Cardinals (12/19/48) NFL-CG

Fewest Yards Gained, Game

- 42 at Bears (1/6/19) NFC-WC
- 45 vs. Patriots (2/6/05) SB39

Most Touchdowns, Game

- 3 vs. Vikings (1/3/81) NFC-D
- 2 (six times) last at Saints (1/13/07) NFC-D

ALL-TIME TEAM PLAYOFF RECORDS



PASSING

Most Attempts, Game

- 55 at Bears (12/31/88) NFC-D
- 51 vs. Patriots (2/6/05) SB39

Fewest Attempts, Game

- 9 at LA Rams (12/18/49) NFL-CG
- 12 vs. Chicago Cardinals (12/19/48) NFL-CG

Most Completions, Game

- 30 vs. Patriots (2/6/05) SB39
- 29 vs. Patriots (2/4/18) SB52
- 28 at Cardinals (1/18/09) NFC-CG
- 27 at Bears (12/31/88) NFC-CG
- 27 at Chicago Cardinals (12/28/47) NFL-CG

Fewest Completions, Game

- 2 vs. Chicago Cardinals (12/19/48) NFL-CG
- 5 at LA Rams (12/18/49) NFL-CG

Most Yards Gained, Game

- 378 at Bears (12/31/88) NFC-D
- 374 vs. Patriots (2/4/18) SB52
- 357 at Cardinals (1/18/09) NFC-CG

Fewest Yards Gained, Game

- 7 vs. Chicago Cardinals (12/19/48) NFL-CG
- 68 at LA Rams (12/18/49) NFL-CG

Most Times Sacked, Game

- 8 vs. Packers (1/11/04) NFC-D
- 6 at Giants (1/7/01) NFC-D

Most Touchdowns, Game

- 4 vs. Patriots (2/4/18) SB52
- 3 vs. Vikings (1/21/18) NFC-CG
- 3 at Cardinals (1/18/09) NFC-CG
- 3 vs. Patriots (2/6/05) SB39
- 3 vs. Lions (12/30/95) NFC-WC
- 3 vs. Bears (12/23/79) NFC-WC

INTERCEPTIONS

Most Interceptions By, Game

- 6 vs. Lions (12/30/95) NFC-WC
- 5 vs. Vikings (1/3/81) NFC-D
- 4 vs. Buccaneers (1/12/02) NFC-WC

PUNTING

Most Punts. Game

- 9 vs. LA Rams (12/31/89) NFC-WC
- 9 at Falcons (12/24/78) NFC-WC

Fewest Punts, Game

- 1 vs. Patriots (2/4/18) SB52
- 1 at Cardinals (1/18/09) NFC-CG
- 3 (three times) last vs. Falcons (1/23/05) NFC-C

High\est Average, Punting, Game

- 58.0 at Cardinals (1/18/09) NFC-CG
- 51.2 at Saints (1/3/93) NFC-WC
- 50.6 at Cowboys (1/9/10) NFC-WC
- 48.8 vs. Saints (1/4/14) NFC-WC
- 48.2 at Saints (1/13/19) NFC-D

Lowest Average, Punting, Game

32.5 at Bears (12/31/88) NFC-D

PENALTIES

Most Penalties, Game

- 9 at Cowboys (1/9/10) NFC-WC
- 8 at Giants (1/11/09) NFC-D
- 8 vs. Lions (12/30/95) NFC-WC
- 8 at Buccaneers (12/29/79) NFC-D

Fewest Penalties, Game

- 0 vs. Packers (12/26/60) NFL-CG
- 2 at StL Rams (1/27/02) NFC-CG
- 2 vs. Buccaneers (12/31/00) NFC-WC

Most Yards Penalized, Game

- 116 at Cowboys (1/9/10) NFC-WC
- 80 vs. Lions (12/30/95) NFC-WC
- 77 vs. Giants (1/7/07) NFC-WC
- 76 at Cowboys (1/10/93) NFC-D

Fewest Yards Penalized, Game

- 0 vs. Packers (12/26/60) NFL-CG
- 15 at StL Rams (1/27/02) NFC-CG

FUMBLES

Most Fumbles, Game

- 6 vs. LA Rams (12/31/89) NFC-WC
- 5 vs. Giants (12/27/81) NFC-WC

Most Fumbles Lost, Game

- 3 at Cowboys (1/9/10) NFC-WC
- 2 (12 times) last vs. Falcons (1/13/18) NFC-D

Most Fumbles Committed by Opponent, Game

- 5 vs. Cowboys (1/11/81) NFC-CG
- 4 vs. Packers (1/9/11) NFC-WC
- 3 (five times) last at Giants (1/7/01) NFC-D

Most Fumbles Lost by Opponent

3 (four times) last at Giants (1/7/01) NFC-D

TURNOVERS

Most Turnovers, Game

4 (four times) last at Dallas (1/9/10) NFC-WC

Fewest Turnovers, Game

- 0 vs. Saints (1/4/14) NFC-WC
- 0 at Saints (1/13/07) NFC-D
- 0 vs. Giants (1/7/07) NFC-WC
- 0 vs. Falcons (1/23/05) NFC-C
- 0 vs. Falcons (1/11/03) NFC-D

NFC-WC: NFC Wild Card, NFC-D: NFC Divisional Playoff,

NFL-D: NFL Divisional Playoff, NFL-CG: NFL Championship,

NFC-CG: NFC Championship, SB: Super Bowl,

* denotes NFL playoff record

WEEK 6 / THROUGH MONDAY, OCTOBER 14, 2019

OFFENSE GAMES (Won-Lost) FIRST DOWNS Rushing Passing Penalty YDS GAINED (tot) Avg per Game RUSHING (net) Avg per Game Rushes Yards per Rush PASSING (net) Avg per Game Passes Att. Completed Pct Completed Yards Gained Sacked Yards Lost Had intercepted Yards Opp Ret	K.C. 4-2 142 36 84 22 2532 422.0 496 82.7 123 4.0 2036 339.3 231 147 63.6 2104 8 68 1 0	Denv. 2-4 110 31 70 9 2017 336.2 696 116.0 163 4.3 1321 220.2 196 130 66.3 1435 15 114 5 64	Ariz. 2-3-1 127 38 78 11 2261 376.8 736 122.7 146 5.0 1525 254.2 238 153 64.3 1664 21 139 4 52	NY-G 2-4 115 35 68 12 2037 339.5 632 105.3 129 4.9 1405 234.2 229 141 61.6 1477 12 72 8 41	Hou. 4-2 143 49 81 13 2381 396.8 839 139.8 169 5.0 1542 257.0 202 140 69.3 1644 18 102 4 37	Ind. 3-2 119 47 53 19 1720 344.0 710 142.0 159 4.5 1010 202.0 167 108 64.7 1062 6 52 3 60	Jax 2-4 110 30 70 10 2189 364.8 765 127.5 150 5.1 1424 237.3 202 129 63.9 1517 14 93 2 5	Cin. 0-6 108 20 76 12 1846 307.7 339 56.5 108 3.1 1507 251.2 243 150 61.7 1647 22 140 5 15
Opp TDs on Int PUNTS Avg Yards PUNT RETURNS Avg Return Returned for TD KICKOFF RETURNS Avg Return	0 16 43.8 12 5.1 0 16 21.9	0 29 46.5 14 8.4 0 4 32.3	1 27 48.4 10 6.6 0 13 21.5	0 26 44.1 11 10.9 0 9 26.3	0 21 45.3 9 9.9 0 3	1 16 44.9 8 10.3 0 8	0 29 46.4 12 3.5 0 3	0 28 42.8 8 6.4 0 15 28.9
Returned for TD PENALTIES Yards Penalized FUMBLES BY Fumbles Lost Opp Fumbles Opp Fum Lost POSS. TIME (avg) TOUCHDOWNS Rushing Passing Returns EXTRA-PT KICKS 2-PT CONVERSIONS FIELD GOALS/FGA POINTS SCORED	0 48 455 10 6 7 4	0 44 373 9 3 3 1 29:20 10 4 6 0 8/9 1/1 12/14 106	21.3 0 49 354 1 0 12 3 27:30 12 5 7 0 10/10 2/2 16/19 134	20.3 0 36 299 12 7 5 2 27:38 14 5 7 2 13/13 1/1 4/5 111	10.0 0 47 421 11 4 10 6 31:21 21 8 12 1 16/20 1/1 6/9 162	0 27 199 4 2 6 3 31:17 13 3 10 0 9/12 1/1 8/11	19.3 0 46 374 8 5 8 1 30:20 11 1 0 0 9/9 0/2 14/14 117	23.9 1 41 311 10 6 6 4 27:41 10 2 7 1 10/10 0/0 9/11 97
DEFENSE POINTS ALLOWED OPP FIRST DOWNS Rushing Passing Penalty OPP YARDS GAINED Avg per Game OPP RUSHING(net) Avg per Game Rushes Yards per Rush OPP PASSING(net) Avg per Game Passes Att. Completed Patt Completed Sacked Yards Lost INTERCEPTED BY Yards Returned Returned for TD OPP PUNT RETURNS Avg return OPP KICKOFF RET Avg return OPP TOUCHDOWNS Rushing Passing Returns	K.C. 144 155 55 83 17 2437 406.2 971 161.8 188 5.2	Denv. 106 109 33 61 15 1847 307.8 671 111.8 155 4.3 1176 196.0 197 126 64.0 12 69 5 57 0 9 12.1 60 30.3 10 5 4 1	Ariz. 171 143 40 89 14 2484 414.0 797 132.8 171 4.7 1687 281.2 210 149 71.0 14 89 0 0 16 4.1 14 23.6 19 2 16 1	NY-G 160 128 34 84 10 2474 412.3 764 127.3 181 4.2 1710 285.0 195 135 69.2 16 112 6 124 1 10 4.6 6 17.8 19 7 10 2	Hou. 134 124 27 86 11 2136 356.0 528 88.0 119 4.4 1608 268.0 237 161 67.9 16 128 3 81 1 0 2.8 15 19.7 14 3 11 0	Ind. 115 107 37 61 9 1776 355.2 566 113.2 111 5.1 1210 242.0 166 116 69.9 13 91 2 26 0 8 5.1 7 7 24.1 14 3 10 1	Jax 131 121 38 74 9 2236 372.7 787 131.2 151 5.2 1449 241.5 208 127 61.1 19 116 1 31 0 8	Cin. 159 136 59 68 9 2556 426.0 1107 184.5 209 5.3 1449 241.5 178 123 69.1 7 50 2 46 0 8 5.0 5 21.8 17 9 8 0

WEEK 6 / THROUGH MONDAY, OCTOBER 14, 2019

OFFENSE	LA-R	Atl.	Miami	Buff.	Minn.	Det.	Oak.	G.B.
GAMES (Won-Lost)	3-3	1-5	0-5	4-1	4-2	2-2-1	3-2	5-1
FIRST DOWNS	132	148	74	113	119	100	101	126
Rushing	36 85	31 99	16 47	38 61	45 55	27 67	39 58	34 71
Passing Penalty	11	18	11	14	19	6	4	21
YDS GAINED (tot)	2225	2348	1171	1862	2234	1849	1741	2133
Avg per Game	370.8	391.3	234.2	372.4	372.3	369.8	348.2	355.5
RUSHING (net) Avg per Game	590 98.3	441 73.5	291 58.2	698 139.6	954 159.0	538 107.6	672 134.4	635 105.8
Rushes	137	116	90	144	188	143	134.4	156
Yards per Rush	4.3	3.8	3.2	4.8	5.1	3.8	4.9	4.1
PASSING (net)	1635	1907	880	1164	1280	1311	1069	1498
Avg per Game Passes Att.	272.5 246	317.8 258	176.0 179	232.8 179	213.3 155	262.2 173	213.8 161	249.7 219
Completed	153	186	97	111	108	106	118	137
Pct Completed	62.2	72.1	54.2	62.0	69.7	61.3	73.3	62.6
Yards Gained	1727	2011	1002	1249	1374	1387	1117	1590
Sacked Yards Lost	12 92	14 104	23 122	14 85	12 94	10 76	8 48	11 92
Had intercepted	7	7	9	8	3	2	3	2
Yards Opp Ret	56	93	142	103	20	0	23	77
Opp TDs on Int	0	1	2	1	0	0	0	0
PUNTS Avg Yards	19 46.6	19 41.9	27 46.4	27 41.0	22 46.4	24 43.0	22 47.2	32 48.6
PUNT RETURNS	9	12	9	14	13	11	8	5
Avg Return	9.4	7.3	5.3	5.0	6.1	3.5	4.5	-1.6
Returned for TD	0	0	0	0	0	0	0	0
KICKOFF RETURNS	4 24.0	13	11 22.8	4	4 20.0	8	6	9
Avg Return Returned for TD	24.0	21.4	0	28.0	20.0	29.0 1	36.0 0	18.2
PENALTIES	47	57	28	42	48	42	40	43
Yards Penalized	367	449	219	329	456	289	347	335
FUMBLES BY	7	5 2	9	7	15	6	7	6
Fumbles Lost Opp Fumbles	5 6	11	2	3 7	6 5	4 10	3 5	5 9
Opp Fum Lost	4	2	1	3	4	8	2	4
POSS. TIME (avg)		29:44	25:30	32:17	29:25	30:19	31:24	31:57
TOUCHDOWNS	17 9	17 2	4 1	11 6	18 9	12 2	13 6	16 8
Rushing	9	_		O	9	_	O	0
Passing	7	1.5	3	5	9	9	6	8
Passing Returns	7 1	15 0	3	5 0	9 0	9 1	6 1	8
Returns EXTRA-PT KICKS	1 15/15	0 13/14	0 3/3	0 10/10	0 16/17	1 11/12	1 13/13	0 16/16
Returns EXTRA-PT KICKS 2-PT CONVERSIONS	1 15/15 0/2	0 13/14 1/3	0 3/3 0/1	0 10/10 1/1	0 16/17 0/1	1 11/12 0/0	1 13/13 0/0	0 16/16 0/0
Returns EXTRA-PT KICKS	1 15/15 0/2 12/15	0 13/14 1/3 6/8	0 3/3 0/1 5/8	0 10/10	0 16/17 0/1 8/9	1 11/12 0/0 12/14	1 13/13 0/0 4/5	0 16/16
Returns EXTRA-PT KICKS 2-PT CONVERSIONS FIELD GOALS/FGA POINTS SCORED	1 15/15 0/2 12/15 153	0 13/14 1/3 6/8 135	0 3/3 0/1 5/8 42	0 10/10 1/1 4/6 90	0 16/17 0/1 8/9 150	1 11/12 0/0 12/14 119	1 13/13 0/0 4/5 103	0 16/16 0/0 10/11 142
Returns EXTRA-PT KICKS 2-PT CONVERSIONS FIELD GOALS/FGA POINTS SCORED DEFENSE	1 15/15 0/2 12/15 153	0 13/14 1/3 6/8 135	0 3/3 0/1 5/8 42 Miami	0 10/10 1/1 4/6 90 Buff .	0 16/17 0/1 8/9 150	1 11/12 0/0 12/14 119	1 13/13 0/0 4/5 103	0 16/16 0/0 10/11 142 G.B.
Returns EXTRA-PT KICKS 2-PT CONVERSIONS FIELD GOALS/FGA POINTS SCORED	1 15/15 0/2 12/15 153	0 13/14 1/3 6/8 135	0 3/3 0/1 5/8 42	0 10/10 1/1 4/6 90	0 16/17 0/1 8/9 150	1 11/12 0/0 12/14 119	1 13/13 0/0 4/5 103	0 16/16 0/0 10/11 142
Returns EXTRA-PT KICKS 2-PT CONVERSIONS FIELD GOALS/FGA POINTS SCORED DEFENSE POINTS ALLOWED	1 15/15 0/2 12/15 153 LA-R 154	0 13/14 1/3 6/8 135 Atl. 186	0 3/3 0/1 5/8 42 Miami 180	0 10/10 1/1 4/6 90 Buff. 70	0 16/17 0/1 8/9 150 Minn. 93	1 11/12 0/0 12/14 119 Det.	1 13/13 0/0 4/5 103 Oak. 123	0 16/16 0/0 10/11 142 G.B. 115
Returns EXTRA-PT KICKS 2-PT CONVERSIONS FIELD GOALS/FGA POINTS SCORED DEFENSE POINTS ALLOWED OPP FIRST DOWNS Rushing Passing	1 15/15 0/2 12/15 153 LA-R 154 128 35 83	0 13/14 1/3 6/8 135 Atl. 186 142 47	0 3/3 0/1 5/8 42 Miami 180 123 47 65	0 10/10 1/1 4/6 90 Buff. 70 80 24 48	0 16/17 0/1 8/9 150 Minn. 93 118 27	1 11/12 0/0 12/14 119 Det. 118 115 27 69	1 13/13 0/0 4/5 103 Oak. 123 102 21 63	0 16/16 0/0 10/11 142 G.B. 115 120 41 69
Returns EXTRA-PT KICKS 2-PT CONVERSIONS FIELD GOALS/FGA POINTS SCORED DEFENSE POINTS ALLOWED OPP FIRST DOWNS Rushing Passing Penalty	1 15/15 0/2 12/15 153 LA-R 154 128 35 83 10	0 13/14 1/3 6/8 135 Atl. 186 142 47 74 21	0 3/3 0/1 5/8 42 Miami 180 123 47 65 11	0 10/10 1/1 4/6 90 Buff. 70 80 24 48	0 16/17 0/1 8/9 150 Minn. 93 118 27 76	1 11/12 0/0 12/14 119 Det. 118 115 27 69	1 13/13 0/0 4/5 103 Oak. 123 102 21 63 18	0 16/16 0/0 10/11 142 G.B. 115 120 41 69
Returns EXTRA-PT KICKS 2-PT CONVERSIONS FIELD GOALS/FGA POINTS SCORED DEFENSE POINTS ALLOWED OPP FIRST DOWNS Rushing Passing	1 15/15 0/2 12/15 153 LA-R 154 128 35 83	0 13/14 1/3 6/8 135 Atl. 186 142 47	0 3/3 0/1 5/8 42 Miami 180 123 47 65	0 10/10 1/1 4/6 90 Buff. 70 80 24 48	0 16/17 0/1 8/9 150 Minn. 93 118 27	1 11/12 0/0 12/14 119 Det. 118 115 27 69	1 13/13 0/0 4/5 103 Oak. 123 102 21 63	0 16/16 0/0 10/11 142 G.B. 115 120 41 69
Returns EXTRA-PT KICKS 2-PT CONVERSIONS FIELD GOALS/FGA POINTS SCORED DEFENSE POINTS ALLOWED OPP FIRST DOWNS Rushing Passing Penalty OPP YARDS GAINED Avg per Game OPP RUSHING(net)	1 15/15 0/2 12/15 153 LA-R 154 128 35 83 10 2081 346.8 633	0 13/14 1/3 6/8 135 Atl. 186 142 47 74 21 2333 388.8 706	0 3/3 0/1 5/8 42 Miami 180 123 47 65 11 2199 439.8	0 10/10 1/1 4/6 90 Buff. 70 80 24 48 8 1375 275.0	0 16/17 0/1 8/9 150 Minn. 93 118 27 76 15 1862 310.3 549	1 11/12 0/0 12/14 119 Det. 118 115 27 69 19 2069 413.8 669	1 13/13 0/0 4/5 103 Oak. 123 102 21 63 18 1778 355.6 460	0 16/16 0/0 10/11 142 G.B. 115 120 41 69 10 2183 363.8 747
Returns EXTRA-PT KICKS 2-PT CONVERSIONS FIELD GOALS/FGA POINTS SCORED DEFENSE POINTS ALLOWED OPP FIRST DOWNS Rushing Passing Penalty OPP YARDS GAINED Avg per Game OPP RUSHING(net) Avg per Game	1 15/15 0/2 12/15 153 LA-R 154 128 35 83 10 2081 346.8 633 105.5	0 13/14 1/3 6/8 135 Atl. 186 142 47 74 21 2333 388.8 706 117.7	0 3/3 0/1 5/8 42 Miami 180 123 47 65 11 2199 439.8 848 169.6	0 10/10 1/1 4/6 90 Buff . 70 80 24 48 8 1375 275.0 439 87.8	0 16/17 0/1 8/9 150 Minn. 93 118 27 76 15 1862 310.3 549 91.5	1 11/12 0/0 12/14 119 Det. 118 115 27 69 19 2069 413.8 669 133.8	1 13/13 0/0 4/5 103 Oak. 123 102 21 63 18 1778 355.6 460 92.0	0 16/16 0/0 10/11 142 G.B. 115 120 41 69 10 2183 363.8 747 124.5
Returns EXTRA-PT KICKS 2-PT CONVERSIONS FIELD GOALS/FGA POINTS SCORED DEFENSE POINTS ALLOWED OPP FIRST DOWNS Rushing Passing Penalty OPP YARDS GAINED Avg per Game OPP RUSHING(net) Avg per Game Rushes	1 15/15 0/2 12/15 153 LA-R 154 128 35 83 10 2081 346.8 633 105.5	0 13/14 1/3 6/8 135 Atl. 186 142 47 74 21 2333 388.8 706 117.7 180	0 3/3 0/1 5/8 42 Miami 180 123 47 65 11 2199 439.8 848 169.6 181	0 10/10 1/1 4/6 90 Buff. 70 80 24 48 8 1375 275.0 439 87.8	0 16/17 0/1 8/9 150 Minn. 93 118 27 76 15 1862 310.3 549 91.5	1 11/12 0/0 12/14 119 Det. 118 115 27 69 19 2069 413.8 669 133.8	1 13/13 0/0 4/5 103 Oak. 123 102 21 63 18 1778 355.6 460 92.0	0 16/16 0/0 10/11 142 G.B. 115 120 41 69 10 2183 363.8 747 124.5
Returns EXTRA-PT KICKS 2-PT CONVERSIONS FIELD GOALS/FGA POINTS SCORED DEFENSE POINTS ALLOWED OPP FIRST DOWNS Rushing Passing Penalty OPP YARDS GAINED Avg per Game OPP RUSHING(net) Avg per Game	1 15/15 0/2 12/15 153 LA-R 154 128 35 83 10 2081 346.8 633 105.5	0 13/14 1/3 6/8 135 Atl. 186 142 47 74 21 2333 388.8 706 117.7	0 3/3 0/1 5/8 42 Miami 180 123 47 65 11 2199 439.8 848 169.6	0 10/10 1/1 4/6 90 Buff . 70 80 24 48 8 1375 275.0 439 87.8	0 16/17 0/1 8/9 150 Minn. 93 118 27 76 15 1862 310.3 549 91.5	1 11/12 0/0 12/14 119 Det. 118 115 27 69 19 2069 413.8 669 133.8	1 13/13 0/0 4/5 103 Oak. 123 102 21 63 18 1778 355.6 460 92.0	0 16/16 0/0 10/11 142 G.B. 115 120 41 69 10 2183 363.8 747 124.5
Returns EXTRA-PT KICKS 2-PT CONVERSIONS FIELD GOALS/FGA POINTS SCORED DEFENSE POINTS ALLOWED OPP FIRST DOWNS Rushing Passing Penalty OPP YARDS GAINED Avg per Game OPP RUSHING(net) Avg per Game Rushes Yards per Rush OPP PASSING(net) Avg per Game	1 15/15 0/2 12/15 153 LA-R 154 128 35 83 10 2081 346.8 633 105.5 181 3.5	0 13/14 1/3 6/8 135 Atl. 186 142 47 74 21 2333 388.8 706 117.7 180 3.9 1627 271.2	0 3/3 0/1 5/8 42 Miami 180 123 47 65 11 2199 439.8 848 169.6 181 4.7 1351 270.2	0 10/10 1/1 4/6 90 Buff. 70 80 24 48 8 1375 275.0 439 87.8 110 4.0 936 187.2	0 16/17 0/1 8/9 150 Minn. 93 118 27 76 15 1862 310.3 549 91.5 145 3.8 1313 218.8	1 11/12 0/0 12/14 119 Det. 118 115 27 69 19 2069 413.8 669 133.8 132 5.1 1400 280.0	1 13/13 0/0 4/5 103 Oak. 123 102 21 63 18 1778 355.6 460 92.0 123 3.7 1318 263.6	0 16/16 0/0 10/11 142 G.B. 115 120 41 69 10 2183 363.8 747 124.5 154 4.9 1436 239.3
Returns EXTRA-PT KICKS 2-PT CONVERSIONS FIELD GOALS/FGA POINTS SCORED DEFENSE POINTS ALLOWED OPP FIRST DOWNS Rushing Passing Penalty OPP YARDS GAINED Avg per Game OPP RUSHING(net) Avg per Game Rushes Yards per Rush OPP PASSING(net) Avg per Game Passes Att.	1 15/15 0/2 12/15 153 LA-R 154 128 35 83 10 2081 346.8 633 105.5 181 3.5 1448 241.3 206	0 13/14 1/3 6/8 135 Atl. 186 142 47 74 21 2333 388.8 706 117.7 180 3.9 1627 271.2	0 3/3 0/1 5/8 42 Miami 180 123 47 65 11 2199 439.8 848 169.6 181 4.7 1351 270.2	0 10/10 1/1 4/6 90 Buff. 70 80 24 48 8 1375 275.0 439 87.8 110 936 187.2	0 16/17 0/1 8/9 150 Minn. 93 118 27 76 15 1862 310.3 549 91.5 145 3.8 1313 218.8 226	1 11/12 0/0 12/14 119 Det. 118 115 27 69 19 2069 413.8 669 133.8 132 5.1 1400 280.0	1 13/13 0/0 4/5 103 Oak. 123 102 21 63 18 1778 355.6 460 92.0 123 3.7 1318 263.6 172	0 16/16 0/0 10/11 142 G.B. 115 120 41 69 10 2183 363.8 747 124.5 154 4.9 1436 239.3
Returns EXTRA-PT KICKS 2-PT CONVERSIONS FIELD GOALS/FGA POINTS SCORED DEFENSE POINTS ALLOWED OPP FIRST DOWNS Rushing Passing Penalty OPP YARDS GAINED Avg per Game OPP RUSHING(net) Avg per Game Rushes Yards per Rush OPP PASSING(net) Avg per Game Passes Att. Completed	1 15/15 0/2 12/15 153 LA-R 154 128 35 83 10 2081 346.8 633 105.5 181 3.5 1448 241.3 206 132	0 13/14 1/3 6/8 135 Atl. 186 142 47 74 21 2333 388.8 706 117.7 180 3.9 1627 271.2 192 137	0 3/3 0/1 5/8 42 Miami 180 123 47 65 11 2199 439.8 848 169.6 181 4.7 1351 270.2 142 100	0 10/10 1/1 4/6 90 Buff. 70 80 24 48 8 1375 275.0 439 87.8 110 4.0 936 187.2 183 105	0 16/17 0/1 8/9 150 Minn. 93 118 27 76 15 1862 310.3 549 91.5 145 3.8 1313 218.8 226 153	1 11/12 0/0 12/14 119 Det. 118 115 27 69 19 2069 413.8 669 133.8 132 5.1 1400 280.0 207 117	1 13/13 0/0 4/5 103 Oak. 123 102 21 63 18 1778 355.6 460 92.0 123 3.7 1318 263.6 172 112	0 16/16 0/0 10/11 142 G.B. 115 120 41 69 10 2183 363.8 747 124.5 154 4.9 1436 239.3 209 121
Returns EXTRA-PT KICKS 2-PT CONVERSIONS FIELD GOALS/FGA POINTS SCORED DEFENSE POINTS ALLOWED OPP FIRST DOWNS Rushing Passing Penalty OPP YARDS GAINED Avg per Game OPP RUSHING(net) Avg per Game Rushes Yards per Rush OPP PASSING(net) Avg per Game Passes Att.	1 15/15 0/2 12/15 153 LA-R 154 128 35 83 10 2081 346.8 633 105.5 181 3.5 1448 241.3 206	0 13/14 1/3 6/8 135 Atl. 186 142 47 74 21 2333 388.8 706 117.7 180 3.9 1627 271.2	0 3/3 0/1 5/8 42 Miami 180 123 47 65 11 2199 439.8 848 169.6 181 4.7 1351 270.2	0 10/10 1/1 4/6 90 Buff. 70 80 24 48 8 1375 275.0 439 87.8 110 936 187.2	0 16/17 0/1 8/9 150 Minn. 93 118 27 76 15 1862 310.3 549 91.5 145 3.8 1313 218.8 226	1 11/12 0/0 12/14 119 Det. 118 115 27 69 19 2069 413.8 669 133.8 132 5.1 1400 280.0	1 13/13 0/0 4/5 103 Oak. 123 102 21 63 18 1778 355.6 460 92.0 123 3.7 1318 263.6 172	0 16/16 0/0 10/11 142 G.B. 115 120 41 69 10 2183 363.8 747 124.5 154 4.9 1436 239.3
Returns EXTRA-PT KICKS 2-PT CONVERSIONS FIELD GOALS/FGA POINTS SCORED DEFENSE POINTS ALLOWED OPP FIRST DOWNS Rushing Passing Penalty OPP YARDS GAINED Avg per Game OPP RUSHING(net) Avg per Game Rushes Yards per Rush OPP PASSING(net) Avg per Game Passes Att. Completed Pct Completed Sacked Yards Lost	1 15/15 0/2 12/15 153 LA-R 154 128 35 83 10 2081 346.8 633 105.5 181 3.5 1448 241.3 206 132 64.1 13	0 13/14 1/3 6/8 135 Atl. 186 142 47 74 21 2333 388.8 706 117.7 180 3.9 1627 271.2 192 137 71.4 5	0 3/3 0/1 5/8 42 Miami 180 123 47 65 11 2199 439.8 848 169.6 181 4.7 1351 270.2 142 100 70.4 5 21	0 10/10 1/1 4/6 90 Buff . 70 80 24 48 8 1375 275.0 439 87.8 110 4.0 936 187.2 183 105 57.4 12 72	0 16/17 0/1 8/9 150 Minn. 93 118 27 76 15 1862 310.3 549 91.5 145 3.8 1313 218.8 226 153 67.7 17	1 11/12 0/0 12/14 119 Det. 118 115 27 69 19 2069 413.8 669 133.8 132 5.1 1400 280.0 207 117 56.5	1 13/13 0/0 4/5 103 Oak. 123 102 21 63 18 1778 355.6 460 92.0 123 3.7 1318 263.6 172 112 65.1 9 63	0 16/16 0/0 10/11 142 G.B. 115 120 41 69 10 2183 363.8 747 124.5 154 4.9 1436 239.3 209 121 57.9 18
Returns EXTRA-PT KICKS 2-PT CONVERSIONS FIELD GOALS/FGA POINTS SCORED DEFENSE POINTS ALLOWED OPP FIRST DOWNS Rushing Passing Penalty OPP YARDS GAINED Avg per Game OPP RUSHING(net) Avg per Game Rushes Yards per Rush OPP PASSING(net) Avg per Game Passes Att. Completed Pct Completed Sacked Yards Lost INTERCEPTED BY	1 15/15 0/2 12/15 153 LA-R 154 128 35 83 10 2081 346.8 633 105.5 181 3.5 1448 241.3 206 132 64.1 13 85	0 13/14 1/3 6/8 135 Atl. 186 142 47 74 21 2333 388.8 706 117.7 180 3.9 1627 271.2 192 137 71.4 5 29 2	0 3/3 0/1 5/8 42 Miami 180 123 47 65 11 2199 439.8 848 169.6 181 4.7 1351 270.2 142 100 70.4 5 21 1	0 10/10 1/1 4/6 90 Buff. 70 80 24 48 8 1375 275.0 439 87.8 110 4.0 936 187.2 183 105 57.4 12 72	0 16/17 0/1 8/9 150 Minn. 93 118 27 76 15 1862 310.3 549 91.5 145 3.8 1313 218.8 226 153 67.7 17 134 6	1 11/12 0/0 12/14 119 Det. 118 115 27 69 19 2069 413.8 669 133.8 132 5.1 1400 280.0 207 117 56.5 10 58	1 13/13 0/0 4/5 103 Oak. 123 102 21 63 18 1778 355.6 460 92.0 123 3.7 1318 263.6 172 112 65.1 9 63 3	0 16/16 0/0 10/11 142 G.B. 115 120 41 69 10 2183 363.8 747 124.5 154 4.9 1436 239.3 209 121 57.9 18
Returns EXTRA-PT KICKS 2-PT CONVERSIONS FIELD GOALS/FGA POINTS SCORED DEFENSE POINTS ALLOWED OPP FIRST DOWNS Rushing Passing Penalty OPP YARDS GAINED Avg per Game OPP RUSHING (net) Avg per Game Rushes Yards per Rush OPP PASSING (net) Avg per Game Passes Att. Completed Pct Completed Sacked Yards Lost INTERCEPTED BY Yards Returned	1 15/15 0/2 12/15 153 LA-R 154 128 35 83 10 2081 346.8 633 105.5 181 3.5 1448 241.3 206 132 64.1 13 85 5	0 13/14 1/3 6/8 135 Atl. 186 142 47 74 21 2333 388.8 706 117.7 180 3.9 1627 271.2 192 137 71.4 5 29 2	0 3/3 0/1 5/8 42 Miami 180 123 47 65 11 2199 439.8 848 169.6 181 4.7 1351 270.2 142 100 70.4 5 21 1 21	0 10/10 1/1 4/6 90 Buff. 70 80 24 48 8 1375 275.0 439 87.8 110 4.0 936 187.2 183 105 57.4 122 5	0 16/17 0/1 8/9 150 Minn. 93 118 27 76 15 1862 310.3 549 91.5 145 3.8 1313 218.8 226 153 67.7 17 134 6 32	1 11/12 0/0 12/14 119 Det. 118 115 27 69 19 2069 413.8 669 133.8 132 5.1 1400 280.0 207 117 56.5 10 58	1 13/13 0/0 4/5 103 Oak. 123 102 21 63 18 1778 355.6 460 92.0 123 3.7 1318 263.6 172 112 65.1 9 63 3 44	0 16/16 0/0 10/11 142 G.B. 115 120 41 69 10 2183 363.8 747 124.5 154 4.9 1436 239.3 209 121 57.9 18
Returns EXTRA-PT KICKS 2-PT CONVERSIONS FIELD GOALS/FGA POINTS SCORED DEFENSE POINTS ALLOWED OPP FIRST DOWNS Rushing Passing Penalty OPP YARDS GAINED Avg per Game OPP RUSHING(net) Avg per Game Rushes Yards per Rush OPP PASSING(net) Avg per Game Passes Att. Completed Pct Completed Sacked Yards Lost INTERCEPTED BY	1 15/15 0/2 12/15 153 LA-R 154 128 35 83 10 2081 346.8 633 105.5 181 3.5 1448 241.3 206 132 64.1 13 85	0 13/14 1/3 6/8 135 Atl. 186 142 47 74 21 2333 388.8 706 117.7 180 3.9 1627 271.2 192 137 71.4 5 29 2	0 3/3 0/1 5/8 42 Miami 180 123 47 65 11 2199 439.8 848 169.6 181 4.7 1351 270.2 142 100 70.4 5 21 1	0 10/10 1/1 4/6 90 Buff. 70 80 24 48 8 1375 275.0 439 87.8 110 4.0 936 187.2 183 105 57.4 12 72	0 16/17 0/1 8/9 150 Minn. 93 118 27 76 15 1862 310.3 549 91.5 145 3.8 1313 218.8 226 153 67.7 17 134 6	1 11/12 0/0 12/14 119 Det. 118 115 27 69 19 2069 413.8 669 133.8 132 5.1 1400 280.0 207 117 56.5 10 58	1 13/13 0/0 4/5 103 Oak. 123 102 21 63 18 1778 355.6 460 92.0 123 3.7 1318 263.6 172 112 65.1 9 63 3	0 16/16 0/0 10/11 142 G.B. 115 120 41 69 10 2183 363.8 747 124.5 154 4.9 1436 239.3 209 121 57.9 18
Returns EXTRA-PT KICKS 2-PT CONVERSIONS FIELD GOALS/FGA POINTS SCORED DEFENSE POINTS ALLOWED OPP FIRST DOWNS Rushing Passing Penalty OPP YARDS GAINED Avg per Game OPP RUSHING(net) Avg per Game Rushes Yards per Rush OPP PASSING(net) Avg per Game Passes Att. Completed Pct Completed Sacked Yards Lost INTERCEPTED BY Yards Returned Returned for TD OPP PUNT RETURNS Avg return	1 15/15 0/2 12/15 153 LA-R 154 128 35 83 10 2081 346.8 633 105.5 181 3.5 1448 241.3 206 132 64.1 13 85 5 5 5 83	0 13/14 1/3 6/8 135 Atl. 186 142 47 74 21 2333 388.8 706 117.7 180 3.9 1627 271.2 192 137 71.4 5 29 2 10 0 7 5.0	0 3/3 0/1 5/8 42 Miami 180 123 47 65 11 2199 439.8 848 169.6 181 4.7 1351 270.2 142 100 70.4 5 21 1 21 0 9 7.3	0 10/10 1/1 4/6 90 Buff. 70 80 24 48 8 1375 275.0 439 87.8 110 4.0 936 187.2 183 105 57.4 12 72 5 1 0 7 12.1	0 16/17 0/1 8/9 150 Minn. 93 118 27 76 15 1862 310.3 549 91.5 145 3.8 1313 218.8 226 153 67.7 17 134 6 32 0 12 7.9	1 11/12 0/0 12/14 119 Det. 118 115 27 69 19 2069 413.8 669 133.8 132 5.1 1400 280.0 207 117 56.5 10 58 3 55 0 8 1.8	1 13/13 0/0 4/5 103 Oak. 123 102 21 63 18 1778 355.6 460 92.0 123 3.7 1318 263.6 172 112 65.1 9 63 3 44 1 14 12.6	0 16/16 0/0 10/11 142 G.B. 115 120 41 69 10 2183 363.8 747 124.5 154 4.9 1436 239.3 209 121 57.9 18 123 7 64 0 12 6.8
Returns EXTRA-PT KICKS 2-PT CONVERSIONS FIELD GOALS/FGA POINTS SCORED DEFENSE POINTS ALLOWED OPP FIRST DOWNS Rushing Passing Penalty OPP YARDS GAINED Avg per Game OPP RUSHING(net) Avg per Game Rushes Yards per Rush OPP PASSING(net) Avg per Game Passes Att. Completed Pct Completed Sacked Yards Lost INTERCEPTED BY Yards Returned Returned for TD OPP PUNT RETURNS Avg return OPP KICKOFF RET	1 15/15 0/2 12/15 153 LA-R 154 128 35 83 10 2081 346.8 633 105.5 181 206 132 64.1 13 85 5 5 88 10 2081 3.5	0 13/14 1/3 6/8 135 Atl. 186 142 47 74 21 2333 388.8 706 117.7 180 3.9 1627 271.2 192 137 71.4 5 29 2 10 0 7 5.0 10	0 3/3 0/1 5/8 42 Miami 180 123 47 65 11 2199 439.8 848 169.6 181 4.7 1351 270.2 142 100 70.4 5 21 1 21 0 9 7.3 3	0 10/10 1/1 4/6 90 Buff . 70 80 24 48 8 1375 275.0 439 87.8 110 4.0 936 187.2 183 105 57.4 12 72 5 1 0 7 12.1	0 16/17 0/1 8/9 150 Minn. 93 118 27 76 15 1862 310.3 549 91.5 145 3.8 1313 218.8 226 153 67.7 17 134 6 32 0 12 7.9 5	1 11/12 0/0 12/14 119 Det. 118 115 27 69 19 2069 413.8 669 133.8 132 5.1 1400 280.0 207 117 56.5 10 58 3 55 0 8 1.8 21	1 13/13 0/0 4/5 103 Oak. 123 102 21 63 18 1778 355.6 460 92.0 123 3.7 1318 263.6 172 112 65.1 9 63 3 44 1 14 12.6 7	0 16/16 0/0 10/11 142 G.B. 115 120 41 69 10 2183 363.8 747 124.5 154 4.9 1436 239.3 209 121 57.9 18 123 7 64 0 12 6.8 8
Returns EXTRA-PT KICKS 2-PT CONVERSIONS FIELD GOALS/FGA POINTS SCORED DEFENSE POINTS ALLOWED OPP FIRST DOWNS Rushing Passing Penalty OPP YARDS GAINED Avg per Game OPP RUSHING(net) Avg per Game Rushes Yards per Rush OPP PASSING(net) Avg per Game Passes Att. Completed Pct Completed Sacked Yards Lost INTERCEPTED BY Yards Returned Returned for TD OPP PUNT RETURNS Avg return OPP KICKOFF RET Avg return	1 15/15 0/2 12/15 153 LA-R 154 128 35 83 10 2081 346.8 633 105.5 181 3.5 1448 241.3 206 132 64.1 13 85 5 88 11.3	0 13/14 1/3 6/8 135 Atl. 186 142 47 74 21 2333 388.8 706 117.7 180 3.9 1627 271.2 192 137 71.4 5 29 2 10 0 7 5.0 10 25.4	0 3/3 0/1 5/8 42 Miami 180 123 47 65 11 2199 439.8 848 169.6 181 4.7 1351 270.2 142 100 70.4 5 21 1 21 0 9 7.3 3 14.0	0 10/10 1/1 4/6 90 Buff . 70 80 24 48 8 1375 275.0 439 87.8 110 4.0 936 187.2 183 105 57.4 12 72 5 1 0 7 12.1 7 18.6	0 16/17 0/1 8/9 150 Minn. 93 118 27 76 15 1862 310.3 549 91.5 145 3.8 1313 218.8 226 153 67.7 17 134 6 32 0 12 7.9 5 27.0	1 11/12 0/0 12/14 119 Det. 118 115 27 69 19 2069 413.8 669 133.8 132 5.1 1400 280.0 207 117 56.5 10 58 3 55 0 8 1.8 21 20.2	1 13/13 0/0 4/5 103 Oak. 123 102 21 63 18 1778 355.6 460 92.0 123 3.7 1318 263.6 172 112 65.1 9 63 3 44 1 14 12.6 7 24.7	0 16/16 0/0 10/11 142 G.B. 115 120 41 69 10 2183 363.8 747 124.5 154 4.9 1436 239.3 209 121 57.9 18 123 7 64 0 12 68 8 33.1
Returns EXTRA-PT KICKS 2-PT CONVERSIONS FIELD GOALS/FGA POINTS SCORED DEFENSE POINTS ALLOWED OPP FIRST DOWNS Rushing Passing Penalty OPP YARDS GAINED Avg per Game OPP RUSHING(net) Avg per Game Rushes Yards per Rush OPP PASSING(net) Avg per Game Passes Att. Completed Pct Completed Sacked Yards Lost INTERCEPTED BY Yards Returned Returned for TD OPP PUNT RETURNS Avg return OPP KICKOFF RET	1 15/15 0/2 12/15 153 LA-R 154 128 35 83 10 2081 346.8 633 105.5 181 206 132 64.1 13 85 5 5 88 10 2081 3.5	0 13/14 1/3 6/8 135 Atl. 186 142 47 74 21 2333 388.8 706 117.7 180 3.9 1627 271.2 192 137 71.4 5 29 2 10 0 7 5.0 10	0 3/3 0/1 5/8 42 Miami 180 123 47 65 11 2199 439.8 848 169.6 181 4.7 1351 270.2 142 100 70.4 5 21 1 21 0 9 7.3 3	0 10/10 1/1 4/6 90 Buff . 70 80 24 48 8 1375 275.0 439 87.8 110 4.0 936 187.2 183 105 57.4 12 72 5 1 0 7 12.1	0 16/17 0/1 8/9 150 Minn. 93 118 27 76 15 1862 310.3 549 91.5 145 3.8 1313 218.8 226 153 67.7 17 134 6 32 0 12 7.9 5	1 11/12 0/0 12/14 119 Det. 118 115 27 69 19 2069 413.8 669 133.8 132 5.1 1400 280.0 207 117 56.5 10 58 3 55 0 8 1.8 21	1 13/13 0/0 4/5 103 Oak. 123 102 21 63 18 1778 355.6 460 92.0 123 3.7 1318 263.6 172 112 65.1 9 63 3 44 1 14 12.6 7	0 16/16 0/0 10/11 142 G.B. 115 120 41 69 10 2183 363.8 747 124.5 154 4.9 1436 239.3 209 121 57.9 18 123 7 64 0 12 6.8 8
Returns EXTRA-PT KICKS 2-PT CONVERSIONS FIELD GOALS/FGA POINTS SCORED DEFENSE POINTS ALLOWED OPP FIRST DOWNS Rushing Passing Penalty OPP YARDS GAINED Avg per Game OPP RUSHING(net) Avg per Game Rushes Yards per Rush OPP PASSING(net) Avg per Game Passes Att. Completed Pact Completed Sacked Yards Lost INTERCEPTED BY Yards Returned Returned for TD OPP PUNT RETURNS Avg return OPP KICKOFF RET Avg return OPP TOUCHDOWNS	1 15/15 0/2 12/15 153 LA-R 154 128 35 83 10 2081 346.8 633 105.5 181 3.5 1448 241.3 206 132 64.1 13 85 5 5 83	0 13/14 1/3 6/8 135 Atl. 186 142 47 74 21 2333 388.8 706 117.7 180 3.9 1627 271.2 192 137 71.4 5 29 2 10 0 7 5.0 10 25.4 23	0 3/3 0/1 5/8 42 Miami 180 123 47 65 11 2199 439.8 848 169.6 181 4.7 1351 270.2 142 100 70.4 5 21 1 21 0 9 7.3 3 14.0 23	0 10/10 1/1 4/6 90 Buff . 70 80 24 48 8 1375 275.0 439 87.8 110 4.0 936 187.2 183 105 57.4 12 72 7 12.1 7 18.6	0 16/17 0/1 8/9 150 Minn. 93 118 27 76 15 1862 310.3 549 91.5 145 3.8 1313 218.8 226 153 67.7 17 134 6 32 0 12 7.9 5 27.0 11	1 11/12 0/0 12/14 119 Det. 118 115 27 69 19 2069 413.8 669 133.8 132 5.1 1400 280.0 207 117 56.5 10 58 3 55 0 8 1.8 21 20.2 12	1 13/13 0/0 4/5 103 Oak. 123 102 21 63 18 1778 355.6 460 92.0 123 3.7 1318 263.6 172 112 65.1 9 63 3 44 1 14 12.6 7 24.7 15	0 16/16 0/0 10/11 142 G.B. 115 120 41 69 10 2183 363.8 747 124.5 154 4.9 1436 239.3 209 121 57.9 18 123 7 64 0 12 68 8 8 33.1

WEEK 6 / THROUGH MONDAY, OCTOBER 14, 2019

OFFENSE	S.F.	Wash.	LA-C	Tenn.	Balt.	Sea.	N.O.	Chi.
GAMES (Won-Lost)	5-0	1-5	2-4	2-4	4-2	5-1	5-1	3-2
FIRST DOWNS Rushing	114 46	91 18	134 26	108 33	158 71	138 44	116 33	87 17
Passing	60	65	92	55	78	78	33 75	55
Penalty	8	8	16	20	9	16	8	15
YDS GAINED (tot)	2040	1719	2209	1743	2704	2394	2068	1330
Avg per Game RUSHING (net)	408.0 899	286.5 489	368.2 481	290.5 617	450.7 1230	399.0 783	344.7 626	266.0 403
Avg per Game	179.8	81.5	80.2	102.8	205.0	130.5	104.3	80.6
Rushes	195	121	127	160	223	192	148	118
Yards per Rush PASSING (net)	4.6 1141	4.0 1230	3.8 1728	3.9 1126	5.5 1474	4.1 1611	4.2 1442	3.4 927
Avg per Game	228.2	205.0	288.0	187.7	245.7	268.5	240.3	185.4
Passes Att.	147	204	239	175	201	189	207	166
Completed Pct Completed	103 70.1	132 64.7	160 66.9	107 61.1	133 66.2	137 72.5	146 70.5	113 68.1
Yards Gained	1179	1365	1792	1323	1562	1704	1528	1014
Sacked	6	15	12	29	16	16	11	13
Yards Lost	38	135	64	197	88	93	86	87
Had intercepted Yards Opp Ret	5 55	8 161	6 75	3 40	5 11	0	4 16	4 16
Opp TDs on Int	1	2	0	0	0	0	0	0
PUNTS	15	33	18	40	15	28	26	26
Avg Yards PUNT RETURNS	43.4 11	50.1 8	47.4 8	47.2 9	47.2 8	45.1 8	45.9 15	47.0 9
Avg Return	11.5	8.0	9.5	5.4	12.3	2.4	10.0	14.9
Returned for TD	0	0	1	0	0	0	1	0
KICKOFF RETURNS	5	10	12	6	11	8	7	5
Avg Return Returned for TD	16.6 0	22.6	23.9	19.5	22.6	20.8	20.9	29.0
PENALTIES	33	51	41	39	45	47	47	43
Yards Penalized	297	387	365	407	350	376	360	356
FUMBLES BY Fumbles Lost	7 5	7 3	7 5	10 1	6 2	9 6	5 1	0
Opp Fumbles	11	6	10	4	7	8	5	9
Opp Fum Lost	5	2	2	2	2	6	4	6
POSS. TIME (avg) TOUCHDOWNS	35:03 17	26:39 11	31:13 13	30:10 12	36:02 21	32:19 22	31:50 13	29:40
Rushing	8	2	3	4	9	7	2	2
Passing	7	9	9	7	12	14	9	6
Returns	2 16/16	0	1 1 2 / 1 2	1 1 2 / 1 2	0 17/17	1 0 / 1 0	2	1 0/0
Returns EXTRA-PT KICKS 2-PT CONVERSIONS	2 16/16 1/1	0 9/9 0/2	1 12/12 0/0	1 12/12 0/0	0 17/17 1/4	1 18/19 0/2	2 11/12 0/1	1 9/9 0/0
EXTRA-PT KICKS 2-PT CONVERSIONS FIELD GOALS/FGA	16/16 1/1 9/15	9/9 0/2 5/7	12/12 0/0 10/14	12/12 0/0 4/9	17/17 1/4 13/13	18/19 0/2 5/7	11/12 0/1 13/14	9/9 0/0 8/9
EXTRA-PT KICKS 2-PT CONVERSIONS	16/16 1/1	9/9 0/2	12/12 0/0	12/12 0/0	17/17 1/4	18/19 0/2	11/12 0/1	9/9 0/0
EXTRA-PT KICKS 2-PT CONVERSIONS FIELD GOALS/FGA POINTS SCORED DEFENSE	16/16 1/1 9/15 147 S.F.	9/9 0/2 5/7 90 Wash .	12/12 0/0 10/14 120	12/12 0/0 4/9 98	17/17 1/4 13/13 184 Balt.	18/19 0/2 5/7 165 Sea.	11/12 0/1 13/14 128 N.O.	9/9 0/0 8/9 87
EXTRA-PT KICKS 2-PT CONVERSIONS FIELD GOALS/FGA POINTS SCORED DEFENSE POINTS ALLOWED	16/16 1/1 9/15 147 S.F. 64	9/9 0/2 5/7 90 Wash. 167	12/12 0/0 10/14 120 LA-C 118	12/12 0/0 4/9 98 Tenn. 92	17/17 1/4 13/13 184 Balt. 140	18/19 0/2 5/7 165 Sea. 146	11/12 0/1 13/14 128 N.O. 122	9/9 0/0 8/9 87 Chi. 69
EXTRA-PT KICKS 2-PT CONVERSIONS FIELD GOALS/FGA POINTS SCORED DEFENSE	16/16 1/1 9/15 147 S.F.	9/9 0/2 5/7 90 Wash .	12/12 0/0 10/14 120	12/12 0/0 4/9 98	17/17 1/4 13/13 184 Balt.	18/19 0/2 5/7 165 Sea.	11/12 0/1 13/14 128 N.O.	9/9 0/0 8/9 87
EXTRA-PT KICKS 2-PT CONVERSIONS FIELD GOALS/FGA POINTS SCORED DEFENSE POINTS ALLOWED OPP FIRST DOWNS Rushing Passing	16/16 1/1 9/15 147 S.F. 64 65 26 33	9/9 0/2 5/7 90 Wash. 167 136 42	12/12 0/0 10/14 120 LA-C 118 107 42 57	12/12 0/0 4/9 98 Tenn. 92 105 31 65	17/17 1/4 13/13 184 Balt. 140 112 25 71	18/19 0/2 5/7 165 Sea. 146 119 28 79	11/12 0/1 13/14 128 N.O. 122 113 30 70	9/9 0/0 8/9 87 Chi. 69 105 24
EXTRA-PT KICKS 2-PT CONVERSIONS FIELD GOALS/FGA POINTS SCORED DEFENSE POINTS ALLOWED OPP FIRST DOWNS Rushing Passing Penalty	16/16 1/1 9/15 147 S.F. 64 65 26 33 6	9/9 0/2 5/7 90 Wash. 167 136 42 79	12/12 0/0 10/14 120 LA-C 118 107 42 57 8	12/12 0/0 4/9 98 Tenn. 92 105 31 65 9	17/17 1/4 13/13 184 Balt. 140 112 25 71 16	18/19 0/2 5/7 165 Sea. 146 119 28 79	11/12 0/1 13/14 128 N.O. 122 113 30 70 13	9/9 0/0 8/9 87 Chi. 69 105 24 68 13
EXTRA-PT KICKS 2-PT CONVERSIONS FIELD GOALS/FGA POINTS SCORED DEFENSE POINTS ALLOWED OPP FIRST DOWNS Rushing Passing	16/16 1/1 9/15 147 S.F. 64 65 26 33	9/9 0/2 5/7 90 Wash. 167 136 42	12/12 0/0 10/14 120 LA-C 118 107 42 57	12/12 0/0 4/9 98 Tenn. 92 105 31 65	17/17 1/4 13/13 184 Balt. 140 112 25 71	18/19 0/2 5/7 165 Sea. 146 119 28 79	11/12 0/1 13/14 128 N.O. 122 113 30 70	9/9 0/0 8/9 87 Chi. 69 105 24
EXTRA-PT KICKS 2-PT CONVERSIONS FIELD GOALS/FGA POINTS SCORED DEFENSE POINTS ALLOWED OPP FIRST DOWNS Rushing Passing Penalty OPP YARDS GAINED Avg per Game OPP RUSHING(net)	16/16 1/1 9/15 147 S.F. 64 65 26 33 6 1187 237.4	9/9 0/2 5/7 90 Wash. 167 136 42 79 15 2310 385.0 804	12/12 0/0 10/14 120 LA-C 118 107 42 57 8 1930 321.7	12/12 0/0 4/9 98 Tenn. 92 105 31 65 9 1931 321.8 627	17/17 1/4 13/13 184 Balt. 140 112 25 71 16 2101 350.2 484	18/19 0/2 5/7 165 Sea. 146 119 28 79 12 2159 359.8 557	11/12 0/1 13/14 128 N.O. 122 113 30 70 13 2043 340.5 617	9/9 0/0 8/9 87 Chi. 69 105 24 68 13 1561 312.2 415
EXTRA-PT KICKS 2-PT CONVERSIONS FIELD GOALS/FGA POINTS SCORED DEFENSE POINTS ALLOWED OPP FIRST DOWNS Rushing Passing Penalty OPP YARDS GAINED Avg per Game OPP RUSHING(net) Avg per Game	16/16 1/1 9/15 147 S.F. 64 65 26 33 6 1187 237.4 436 87.2	9/9 0/2 5/7 90 Wash. 167 136 42 79 15 2310 385.0 804 134.0	12/12 0/0 10/14 120 LA-C 118 107 42 57 8 1930 321.7 723 120.5	12/12 0/0 4/9 98 Tenn. 92 105 31 65 9 1931 321.8 627 104.5	17/17 1/4 13/13 184 Balt. 140 112 25 71 16 2101 350.2 484 80.7	18/19 0/2 5/7 165 Sea. 146 119 28 79 12 2159 359.8 557 92.8	11/12 0/1 13/14 128 N.O. 122 113 30 70 13 2043 340.5 617 102.8	9/9 0/0 8/9 87 Chi. 69 105 24 68 13 1561 312.2 415 83.0
EXTRA-PT KICKS 2-PT CONVERSIONS FIELD GOALS/FGA POINTS SCORED DEFENSE POINTS ALLOWED OPP FIRST DOWNS Rushing Passing Penalty OPP YARDS GAINED Avg per Game OPP RUSHING(net) Avg per Game Rushes	16/16 1/1 9/15 147 S.F. 64 65 26 33 6 1187 237.4	9/9 0/2 5/7 90 Wash. 167 136 42 79 15 2310 385.0 804 134.0 174	12/12 0/0 10/14 120 LA-C 118 107 42 57 8 1930 321.7	12/12 0/0 4/9 98 Tenn. 92 105 31 65 9 1931 321.8 627	17/17 1/4 13/13 184 Balt. 140 112 25 71 16 2101 350.2 484	18/19 0/2 5/7 165 Sea. 146 119 28 79 12 2159 359.8 557	11/12 0/1 13/14 128 N.O. 122 113 30 70 13 2043 340.5 617	9/9 0/0 8/9 87 Chi. 69 105 24 68 13 1561 312.2 415 83.0
EXTRA-PT KICKS 2-PT CONVERSIONS FIELD GOALS/FGA POINTS SCORED DEFENSE POINTS ALLOWED OPP FIRST DOWNS Rushing Passing Penalty OPP YARDS GAINED Avg per Game OPP RUSHING(net) Avg per Game Rushes Yards per Rush OPP PASSING(net)	16/16 1/1 9/15 147 S.F. 64 65 26 33 6 1187 237.4 436 87.2 107 4.1	9/9 0/2 5/7 90 Wash. 167 136 42 79 15 2310 385.0 804 134.0 174 4.6	12/12 0/0 10/14 120 LA-C 118 107 42 57 8 1930 321.7 723 120.5 166 4.4 1207	12/12 0/0 4/9 98 Tenn. 92 105 31 65 9 1931 321.8 627 104.5 148 4.2	17/17 1/4 13/13 184 Balt. 140 112 25 71 16 2101 350.2 484 80.7 110 4.4	18/19 0/2 5/7 165 Sea. 146 119 28 79 12 2159 359.8 557 92.8 118 4.7	11/12 0/1 13/14 128 N.O. 122 113 30 70 13 2043 340.5 617 102.8 145 4.3 1426	9/9 0/0 8/9 87 Chi. 69 105 24 68 13 1561 312.2 415 83.0 122 3.4
EXTRA-PT KICKS 2-PT CONVERSIONS FIELD GOALS/FGA POINTS SCORED DEFENSE POINTS ALLOWED OPP FIRST DOWNS Rushing Passing Penalty OPP YARDS GAINED Avg per Game OPP RUSHING(net) Avg per Game Rushes Yards per Rush OPP PASSING(net) Avg per Game	16/16 1/1 9/15 147 S.F. 64 65 26 33 6 1187 237.4 436 87.2 107 4.1 751 150.2	9/9 0/2 5/7 90 Wash. 167 136 42 79 15 2310 385.0 804 134.0 174 4.6 1506 251.0	12/12 0/0 10/14 120 LA-C 118 107 42 57 8 1930 321.7 723 120.5 166 4.4 1207 201.2	12/12 0/0 4/9 98 Tenn. 92 105 31 65 9 1931 321.8 627 104.5 148 4.2 1304 217.3	17/17 1/4 13/13 184 Balt. 140 112 25 71 16 2101 350.2 484 80.7 110 4.4 1617 269.5	18/19 0/2 5/7 165 Sea. 146 119 28 79 12 2159 359.8 557 92.8 118 4.7 1602 267.0	11/12 0/1 13/14 128 N.O. 122 113 30 70 13 2043 340.5 617 102.8 145 4.3 1426 237.7	9/9 0/0 8/9 87 Chi. 69 105 24 68 13 1561 312.2 415 83.0 122 3.4
EXTRA-PT KICKS 2-PT CONVERSIONS FIELD GOALS/FGA POINTS SCORED DEFENSE POINTS ALLOWED OPP FIRST DOWNS RUSHING PASSING Penalty OPP YARDS GAINED AVG per Game OPP RUSHING (net) Avg per Game Rushes Yards per Rush OPP PASSING (net) Avg per Game Passes Att.	16/16 1/1 9/15 147 S.F. 64 65 26 33 6 1187 237.4 436 87.2 107 4.1 751 150.2	9/9 0/2 5/7 90 Wash. 167 136 42 79 15 2310 385.0 804 134.0 174 4.6 1506 251.0 217	12/12 0/0 10/14 120 LA-C 118 107 42 57 8 1930 321.7 723 120.5 166 4.4 1207 201.2	12/12 0/0 4/9 98 Tenn. 92 105 31 65 9 1931 321.8 627 104.5 148 4.2 1304 217.3	17/17 1/4 13/13 184 Balt. 140 112 25 71 16 2101 350.2 484 80.7 110 4.4 1617 269.5 210	18/19 0/2 5/7 165 Sea. 146 119 28 79 12 2159 359.8 557 92.8 118 4.7 1602 267.0 230	11/12 0/1 13/14 128 N.O. 122 113 30 70 13 2043 340.5 617 102.8 145 4.3 1426 237.7 197	9/9 0/0 8/9 87 Chi. 69 105 24 68 13 1561 312.2 415 83.0 122 2 3.4
EXTRA-PT KICKS 2-PT CONVERSIONS FIELD GOALS/FGA POINTS SCORED DEFENSE POINTS ALLOWED OPP FIRST DOWNS Rushing Passing Penalty OPP YARDS GAINED Avg per Game OPP RUSHING(net) Avg per Game Rushes Yards per Rush OPP PASSING(net) Avg per Game	16/16 1/1 9/15 147 S.F. 64 65 26 33 6 1187 237.4 436 87.2 107 4.1 751 150.2	9/9 0/2 5/7 90 Wash. 167 136 42 79 15 2310 385.0 804 134.0 174 4.6 1506 251.0	12/12 0/0 10/14 120 LA-C 118 107 42 57 8 1930 321.7 723 120.5 166 4.4 1207 201.2	12/12 0/0 4/9 98 Tenn. 92 105 31 65 9 1931 321.8 627 104.5 148 4.2 1304 217.3	17/17 1/4 13/13 184 Balt. 140 112 25 71 16 2101 350.2 484 80.7 110 4.4 1617 269.5	18/19 0/2 5/7 165 Sea. 146 119 28 79 12 2159 359.8 557 92.8 118 4.7 1602 267.0	11/12 0/1 13/14 128 N.O. 122 113 30 70 13 2043 340.5 617 102.8 145 4.3 1426 237.7	9/9 0/0 8/9 87 Chi. 69 105 24 68 13 1561 312.2 415 83.0 122 3.4
EXTRA-PT KICKS 2-PT CONVERSIONS FIELD GOALS/FGA POINTS SCORED DEFENSE POINTS ALLOWED OPP FIRST DOWNS Rushing Passing Penalty OPP YARDS GAINED Avg per Game OPP RUSHING(net) Avg per Game Rushes Yards per Rush OPP PASSING(net) Avg per Game Passes Att. Completed Pct Completed Sacked	16/16 1/1 9/15 147 S.F. 64 65 26 33 6 1187 237.4 436 87.2 107 4.1 751 150.2 153 82 53.6	9/9 0/2 5/7 90 Wash. 167 136 42 79 15 2310 385.0 804 134.0 174 4.6 1506 251.0 217 157 72.4	12/12 0/0 10/14 120 LA-C 118 107 42 57 8 1930 321.7 723 120.5 166 4.4 1207 201.2 155 114 73.5	12/12 0/0 4/9 98 Tenn. 92 105 31 65 9 1931 321.8 627 104.5 148 4.2 1304 217.3 209 138 66.0 18	17/17 1/4 13/13 184 Balt. 140 112 25 71 16 2101 350.2 484 80.7 110 4.4 1617 269.5 210 129 61.4	18/19 0/2 5/7 165 Sea. 146 119 28 79 12 2159 359.8 557 92.8 118 4.7 1602 267.0 230 147 63.9	11/12 0/1 13/14 128 N.O. 122 113 30 70 13 2043 340.5 617 102.8 145 4.3 1426 237.7 197 122 61.9 18	9/9 0/0 8/9 87 Chi. 69 105 24 68 13 1561 312.2 415 83.0 122 3.4 1146 229.2 191 135 70.7
EXTRA-PT KICKS 2-PT CONVERSIONS FIELD GOALS/FGA POINTS SCORED DEFENSE POINTS ALLOWED OPP FIRST DOWNS Rushing Passing Penalty OPP YARDS GAINED Avg per Game OPP RUSHING(net) Avg per Game Rushes Yards per Rush OPP PASSING(net) Avg per Game Passes Att. Completed Pct Completed Sacked Yards Lost	16/16 1/1 9/15 147 S.F. 64 65 26 33 6 1187 237.4 436 87.2 107 4.1 751 150.2 153 82 53.6 17	9/9 0/2 5/7 90 Wash. 167 136 42 79 15 2310 385.0 804 134.0 174 4.6 1506 251.0 217 157 72.4 14 97	12/12 0/0 10/14 120 LA-C 118 107 42 57 8 1930 321.7 723 120.5 166 4.4 1207 201.2 155 114 73.5 12 73	12/12 0/0 4/9 98 Tenn. 92 105 31 65 9 1931 321.8 627 104.5 148 4.2 1304 217.3 209 138 66.0 18	17/17 1/4 13/13 184 Balt. 140 112 25 71 16 2101 350.2 484 80.7 110 4.4 1617 269.5 210 129 61.4 11 76	18/19 0/2 5/7 165 Sea. 146 119 28 79 12 2159 359.8 557 92.8 118 4.7 1602 267.0 230 147 63.9 10 65	11/12 0/1 13/14 128 N.O. 122 113 30 70 13 2043 340.5 617 102.8 145 4.3 1426 237.7 197 122 61.9 18	9/9 0/0 8/9 87 Chi. 69 105 24 68 13 1561 312.2 415 83.0 122 3.4 1146 229.2 191 135 70.7 17
EXTRA-PT KICKS 2-PT CONVERSIONS FIELD GOALS/FGA POINTS SCORED DEFENSE POINTS ALLOWED OPP FIRST DOWNS Rushing Passing Penalty OPP YARDS GAINED Avg per Game OPP RUSHING(net) Avg per Game Rushes Yards per Rush OPP PASSING(net) Avg per Game Passes Att. Completed Pct Completed Sacked	16/16 1/1 9/15 147 S.F. 64 65 26 33 6 1187 237.4 436 87.2 107 4.1 751 150.2 153 82 53.6	9/9 0/2 5/7 90 Wash. 167 136 42 79 15 2310 385.0 804 134.0 174 4.6 1506 251.0 217 157 72.4	12/12 0/0 10/14 120 LA-C 118 107 42 57 8 1930 321.7 723 120.5 166 4.4 1207 201.2 155 114 73.5	12/12 0/0 4/9 98 Tenn. 92 105 31 65 9 1931 321.8 627 104.5 148 4.2 1304 217.3 209 138 66.0 18	17/17 1/4 13/13 184 Balt. 140 112 25 71 16 2101 350.2 484 80.7 110 4.4 1617 269.5 210 129 61.4	18/19 0/2 5/7 165 Sea. 146 119 28 79 12 2159 359.8 557 92.8 118 4.7 1602 267.0 230 147 63.9	11/12 0/1 13/14 128 N.O. 122 113 30 70 13 2043 340.5 617 102.8 145 4.3 1426 237.7 197 122 61.9 18	9/9 0/0 8/9 87 Chi. 69 105 24 68 13 1561 312.2 415 83.0 122 3.4 1146 229.2 191 135 70.7
EXTRA-PT KICKS 2-PT CONVERSIONS FIELD GOALS/FGA POINTS SCORED DEFENSE POINTS ALLOWED OPP FIRST DOWNS Rushing Passing Penalty OPP YARDS GAINED Avg per Game OPP RUSHING(net) Avg per Game Rushes Yards per Rush OPP PASSING(net) Avg per Game Passes Att. Completed Pct Completed Sacked Yards Lost INTERCEPTED BY Yards Returned Returned for TD	16/16 1/1 9/15 147 S.F. 64 65 26 33 6 1187 237.4 436 87.2 107 4.1 751 150.2 153 82 53.6 17 126 7	9/9 0/2 5/7 90 Wash. 167 136 42 79 15 2310 385.0 804 134.0 174 4.6 1506 251.0 217 72.4 14 97 7	12/12 0/0 10/14 120 LA-C 118 107 42 57 8 1930 321.7 723 120.5 166 4.4 1207 201.2 155 114 73.5 12 73 5 8	12/12 0/0 4/9 98 Tenn. 92 105 31 65 9 1931 321.8 627 104.5 148 4.2 1304 217.3 209 138 66.0 18 124 696 1	17/17 1/4 13/13 184 Balt. 140 112 25 71 16 2101 350.2 484 80.7 110 4.4 1617 269.5 210 129 61.4 11 76 5	18/19 0/2 5/7 165 Sea. 146 119 28 79 12 2159 359.8 557 92.8 118 4.7 1602 267.0 230 147 63.9 10 65 6	11/12 0/1 13/14 128 N.O. 122 113 30 70 13 2043 340.5 617 102.8 145 4.3 1426 237.7 197 122 61.9 18 121 3	9/9 0/0 8/9 87 Chi. 69 105 24 68 13 1561 312.2 415 83.0 122 3.4 1146 229.2 191 135 70.7 17 143 4 104
EXTRA-PT KICKS 2-PT CONVERSIONS FIELD GOALS/FGA POINTS SCORED DEFENSE POINTS ALLOWED OPP FIRST DOWNS Rushing Passing Penalty OPP YARDS GAINED Avg per Game OPP RUSHING(net) Avg per Game Rushes Yards per Rush OPP PASSING(net) Avg per Game Passes Att. Completed Pct Completed Sacked Yards Lost INTERCEPTED BY Yards Returned Returned for TD OPP PUNT RETURNS	16/16 1/1 9/15 147 S.F. 64 65 26 33 6 1187 237.4 436 87.2 107 4.1 751 150.2 153 82 53.6 17 126 7	9/9 0/2 5/7 90 Wash. 167 136 42 79 15 2310 385.0 804 134.0 174 4.6 1506 251.0 217 157 72.4 14 97 7 31 0 18	12/12 0/0 10/14 120 LA-C 118 107 42 57 8 1930 321.7 723 120.5 166 4.4 1207 201.2 155 114 73.5 12 73 5 8 0 13	12/12 0/0 4/9 98 Tenn. 92 105 31 65 9 1931 321.8 627 104.5 148 4.2 1304 217.3 209 138 66.0 18 124 696 113	17/17 1/4 13/13 184 Balt. 140 112 25 71 16 2101 350.2 484 80.7 110 4.4 1617 269.5 210 129 61.4 11 76 5 32 0 4	18/19 0/2 5/7 165 Sea. 146 119 28 79 12 2159 359.8 557 92.8 118 4.7 1602 267.0 230 147 63.9 10 65 645 13	11/12 0/1 13/14 128 N.O. 122 113 30 70 13 2043 340.5 617 102.8 145 4.3 1426 237.7 197 122 61.9 18 121 3 1	9/9 0/0 8/9 87 Chi. 69 105 24 68 13 1561 312.2 415 83.0 122 3.4 1146 229.2 191 135 70.7 17 143 4 104 1
EXTRA-PT KICKS 2-PT CONVERSIONS FIELD GOALS/FGA POINTS SCORED DEFENSE POINTS ALLOWED OPP FIRST DOWNS Rushing Passing Penalty OPP YARDS GAINED Avg per Game OPP RUSHING(net) Avg per Game Rushes Yards per Rush OPP PASSING(net) Avg per Game Passes Att. Completed Pct Completed Sacked Yards Lost INTERCEPTED BY Yards Returned Returned for TD	16/16 1/1 9/15 147 S.F. 64 65 26 33 6 1187 237.4 436 87.2 107 4.1 751 150.2 153 82 53.6 17 126 7	9/9 0/2 5/7 90 Wash. 167 136 42 79 15 2310 385.0 804 134.0 174 4.6 1506 251.0 217 72.4 14 97 7	12/12 0/0 10/14 120 LA-C 118 107 42 57 8 1930 321.7 723 120.5 166 4.4 1207 201.2 155 114 73.5 12 73 5 8	12/12 0/0 4/9 98 Tenn. 92 105 31 65 9 1931 321.8 627 104.5 148 4.2 1304 217.3 209 138 66.0 18 124 696 1	17/17 1/4 13/13 184 Balt. 140 112 25 71 16 2101 350.2 484 80.7 110 4.4 1617 269.5 210 129 61.4 11 76 5	18/19 0/2 5/7 165 Sea. 146 119 28 79 12 2159 359.8 557 92.8 118 4.7 1602 267.0 230 147 63.9 10 65 6 45	11/12 0/1 13/14 128 N.O. 122 113 30 70 13 2043 340.5 617 102.8 145 4.3 1426 237.7 197 122 61.9 18 121 3	9/9 0/0 8/9 87 Chi. 69 105 24 68 13 1561 312.2 415 83.0 122 3.4 1146 229.2 191 135 70.7 17 143 4 104
EXTRA-PT KICKS 2-PT CONVERSIONS FIELD GOALS/FGA POINTS SCORED DEFENSE POINTS ALLOWED OPP FIRST DOWNS Rushing Passing Penalty OPP YARDS GAINED Avg per Game OPP RUSHING(net) Avg per Game Rushes Yards per Rush OPP PASSING(net) Avg per Game Passes Att. Completed Pct Completed Sacked Yards Lost INTERCEPTED BY Yards Returned Returned for TD OPP PUNT RETURNS Avg return OPP KICKOFF RET Avg return	16/16 1/1 9/15 147 S.F. 64 65 26 33 6 1187 237.4 436 87.2 107 4.1 751 150.2 153 82 53.6 17 126 7 123 2 4 0.5 16 22.1	9/9 0/2 5/7 90 Wash. 167 136 42 79 15 2310 385.0 804 134.0 174 4.6 1506 251.0 217 157 72.4 14 97 7 31 0 18 8.4 4 19.5	12/12 0/0 10/14 120 LA-C 118 107 42 57 8 1930 321.7 723 120.5 166 4.4 1207 201.2 155 114 73.5 12 73 5 8 0 13 7.1 8 20.6	12/12 0/0 4/9 98 Tenn. 92 105 31 65 9 1931 321.8 627 104.5 148 4.2 1304 217.3 209 138 66.0 18 124 6 96 1 13 95 96 123 96 133 96 134 135 136 136 137 137 137 138 139 139 139 139 139 139 139 139	17/17 1/4 13/13 184 Balt. 140 112 25 71 16 2101 350.2 484 80.7 110 4.4 1617 269.5 210 129 61.4 11 76 5 32 0 4 5.5 16 21.6	18/19 0/2 5/7 165 Sea. 146 119 28 79 12 2159 359.8 557 92.8 118 4.7 1602 267.0 230 147 63.9 10 65 6 45 1 13 9.3 5 32.4	11/12 0/1 13/14 128 N.O. 122 113 30 70 13 2043 340.5 617 102.8 145 4.3 1426 237.7 197 122 61.9 18 121 3 1 0 8 8.5 5 19.4	9/9 0/0 8/9 87 Chi. 69 105 24 68 13 1561 312.2 415 83.0 122 3.4 1146 229.2 191 135 70.7 17 143 4 104 1 12 6.3 4 38.5
EXTRA-PT KICKS 2-PT CONVERSIONS FIELD GOALS/FGA POINTS SCORED DEFENSE POINTS ALLOWED OPP FIRST DOWNS Rushing Passing Penalty OPP YARDS GAINED Avg per Game OPP RUSHING (net) Avg per Game Rushes Yards per Rush OPP PASSING (net) Avg per Game Passes Att. Completed Pact Completed Sacked Yards Lost INTERCEPTED BY Yards Returned Returned for TD OPP PUNT RETURNS Avg return OPP KICKOFF RET Avg return OPP TOUCHDOWNS	16/16 1/1 9/15 147 S.F. 64 65 26 33 6 1187 237.4 436 87.2 107 4.1 751 150.2 153 82 53.6 17 126 7 123 2 4 0.5 16 22.1	9/9 0/2 5/7 90 Wash. 167 136 42 79 15 2310 385.0 804 134.0 174 4.6 1506 251.0 217 157 72.4 14 97 7 31 0 18 8.4 4 19.5	12/12 0/0 10/14 120 LA-C 118 107 42 57 8 1930 321.7 723 120.5 166 4.4 1207 201.2 155 114 73.5 12 73 5 8 0 13 7.1 8 20.6 15	12/12 0/0 4/9 98 Tenn. 92 105 31 65 9 1931 321.8 627 104.5 148 4.2 1304 217.3 209 138 66.0 18 124 6 96 1 13 9.5 9.5 9.5 13 13 13 13 13 13 13 13 13 13	17/17 1/4 13/13 184 Balt. 140 112 25 71 16 2101 350.2 484 80.7 110 4.4 1617 269.5 210 129 61.4 11 76 5 32 0 4 5.5 16 21.6 15	18/19 0/2 5/7 165 Sea. 146 119 28 79 12 2159 359.8 557 92.8 118 4.7 1602 267.0 230 147 63.9 10 65 6 45 1 13 9.3 5 5 18	11/12 0/1 13/14 128 N.O. 122 113 30 70 13 2043 340.5 617 102.8 145 4.3 1426 237.7 197 122 61.9 18 121 3 1 0 8 8.5 5 19.4 15	9/9 0/0 8/9 87 Chi. 69 105 24 68 13 1561 312.2 415 83.0 122 3.4 1146 229.2 191 135 70.7 17 143 4 104 1 12 6.3 4 38.5
EXTRA-PT KICKS 2-PT CONVERSIONS FIELD GOALS/FGA POINTS SCORED DEFENSE POINTS ALLOWED OPP FIRST DOWNS Rushing Passing Penalty OPP YARDS GAINED Avg per Game OPP RUSHING(net) Avg per Game Rushes Yards per Rush OPP PASSING(net) Avg per Game Passes Att. Completed Pct Completed Sacked Yards Lost INTERCEPTED BY Yards Returned Returned for TD OPP PUNT RETURNS Avg return OPP KICKOFF RET Avg return	16/16 1/1 9/15 147 S.F. 64 65 26 33 6 1187 237.4 436 87.2 107 4.1 751 150.2 153 82 53.6 17 126 7 123 2 4 0.5 16 22.1	9/9 0/2 5/7 90 Wash. 167 136 42 79 15 2310 385.0 804 134.0 174 4.6 1506 251.0 217 157 72.4 14 97 7 31 0 18 8.4 4 19.5	12/12 0/0 10/14 120 LA-C 118 107 42 57 8 1930 321.7 723 120.5 166 4.4 1207 201.2 155 114 73.5 12 73 5 8 0 13 7.1 8 20.6	12/12 0/0 4/9 98 Tenn. 92 105 31 65 9 1931 321.8 627 104.5 148 4.2 1304 217.3 209 138 66.0 18 124 6 96 1 13 95 96 123 96 133 96 134 135 136 136 137 137 137 138 139 139 139 139 139 139 139 139	17/17 1/4 13/13 184 Balt. 140 112 25 71 16 2101 350.2 484 80.7 110 4.4 1617 269.5 210 129 61.4 11 76 5 32 0 4 5.5 16 21.6	18/19 0/2 5/7 165 Sea. 146 119 28 79 12 2159 359.8 557 92.8 118 4.7 1602 267.0 230 147 63.9 10 65 6 45 1 13 9.3 5 32.4	11/12 0/1 13/14 128 N.O. 122 113 30 70 13 2043 340.5 617 102.8 145 4.3 1426 237.7 197 122 61.9 18 121 3 1 0 8 8.5 5 19.4	9/9 0/0 8/9 87 Chi. 69 105 24 68 13 1561 312.2 415 83.0 122 3.4 1146 229.2 191 135 70.7 17 143 4 104 1 12 6.3 4 38.5
EXTRA-PT KICKS 2-PT CONVERSIONS FIELD GOALS/FGA POINTS SCORED DEFENSE POINTS ALLOWED OPP FIRST DOWNS Rushing Passing Penalty OPP YARDS GAINED Avg per Game OPP RUSHING(net) Avg per Game Rushes Yards per Rush OPP PASSING(net) Avg per Game Passes Att. Completed Pct Completed Sacked Yards Lost INTERCEPTED BY Yards Returned Returned for TD OPP PUNT RETURNS Avg return OPP KICKOFF RET Avg return OPP TOUCHDOWNS Rushing	16/16 1/1 9/15 147 S.F. 64 65 26 33 6 1187 237.4 436 87.2 107 4.1 751 150.2 153 82 53.6 17 126 7 123 2 4 0.5 16 22.1 7	9/9 0/2 5/7 90 Wash. 167 136 42 79 15 2310 385.0 804 134.0 174 4.6 1506 251.0 217 157 72.4 14 97 7 31 0 18 8.4 4 19.5 21 5	12/12 0/0 10/14 120 LA-C 118 107 42 57 8 1930 321.7 723 120.5 166 4.4 1207 201.2 155 114 73.5 12 73 5 8 0 13 7.1 8 20.6 15 4	12/12 0/0 4/9 98 Tenn. 92 105 31 65 9 1931 321.8 627 104.5 148 4.2 1304 217.3 209 138 66.0 18 124 6 96 1 13 9.5 9.5 9.5 13 13 13 13 13 13 13 13 13 13	17/17 1/4 13/13 184 Balt. 140 112 25 71 16 2101 350.2 484 80.7 110 4.4 1617 269.5 210 129 61.4 11 76 5 32 0 4 5.5 166 21.6 15 8	18/19 0/2 5/7 165 Sea. 146 119 28 79 12 2159 359.8 557 92.8 118 4.7 1602 267.0 230 147 63.9 10 65 6 45 1 13 9.3 532.4 18 8	11/12 0/1 13/14 128 N.O. 122 113 30 70 13 2043 340.5 617 102.8 145 4.3 1426 237.7 197 122 61.9 18 121 0 8 8.5 5 19.4 15 7	9/9 0/0 8/9 87 Chi. 69 105 24 68 13 1561 312.2 415 83.0 122 3.4 1146 229.2 191 135 70.7 143 4 104 1 12 6.3 4 38.5 8

WEEK 6 / THROUGH MONDAY, OCTOBER 14, 2019

OFFENSE	Phil.	Dal.	N.E.	NY-J	Clev.	Pitt.	Car.	Т.В.
GAMES (Won-Lost) FIRST DOWNS	3-3 122	3-3 149	6-0 133	1-4 65	2-4 105	2-4 99	4-2 120	2-4 130
Rushing	38	50	40	14	29	28	29	30
Passing	71	84	83	40	64	54	80	88
Penalty	13	15	10	11	12	17	11	12
YDS GAINED (tot) Avg per Game	2096 349.3	2662 443.7	2318 386.3	1100 220.0	2107 351.2	1659 276.5	2118 353.0	2206 367.7
RUSHING (net)	667	833	609	320	719	459	777	589
Avg per Game Rushes	111.2 166	138.8 173	101.5 175	64.0 104	119.8 136	76.5 131	129.5 157	98.2 155
Yards per Rush	4.0	4.8	3.5	3.1	5.3	3.5	4.9	3.8
PASSING (net) Avg per Game	1429 238.2	1829 304.8	1709 284.8	780 156.0	1388 231.3	1200 200.0	1341 223.5	1617 269.5
Passes Att.	220	211	233	152	201	190	212	220
Completed	134	147	152	101	113	124	130	132
Pct Completed	60.9	69.7	65.2	66.4	56.2	65.3	61.3	60.0
Yards Gained Sacked	1482 10	1883 7	1789 11	932 25	1516 16	1232 5	1473 16	1771 25
Yards Lost	53	54	80	152	128	32	132	154
Had intercepted	4	6	4	4	11	5	1	10
Yards Opp Ret	27	104	123	118	162	13	26	160
Opp TDs on Int PUNTS	0 22	0 19	1 31	1 36	1 29	0 26	0 28	3 26
Avg Yards	47.2	43.0	45.8	46.8	44.4	47.1	47.8	43.6
PUNT RETURNS	14	10	17	5	7	6	10	15
Avg Return	7.6	5.7	8.6	7.8	9.3	6.5	8.2	2.8
Returned for TD KICKOFF RETURNS	0 12	0 5	0 5	0 9	0 14	0 8	0 9	0 7
Avg Return	24.6	16.8	21.2	19.9	24.8	17.0	21.7	18.9
Returned for TD	0	0	0	0	0	0	0	0
PENALTIES	42	48	38	42	57	38	31	49
Yards Penalized FUMBLES BY	363 8	470 3	312 5	380 5	506 5	332 9	266 12	382 9
Fumbles Lost	5	2	3	3	3	3	8	3
Opp Fumbles	5	6	8	6	6	10	10	10
Opp Fum Lost	3	3	2	4	4	7	6	6
POSS. TIME (avg) TOUCHDOWNS	31:01	29:19 19	33:51 24	28:50 8	28:29 14	27:08 13	28:25 18	30:50
Rushing	6	8	9	2	9	4	10	6
								0
Passing	12	11	10	3	5	8	7	12
Returns	2	0	10 5	3 3	5 0	8 1	7 1	12 2
Returns EXTRA-PT KICKS	2 16/16	0 18/18	10 5 19/24	3 3 5/6	5 0 10/12	8 1 12/12	7 1 17/18	12 2 16/18
Returns	2	0	10 5	3 3	5 0	8 1	7 1	12 2
Returns EXTRA-PT KICKS 2-PT CONVERSIONS	2 16/16 2/4	0 18/18 0/1	10 5 19/24 0/0	3 3 5/6 1/2	5 0 10/12 1/2	8 1 12/12 0/1	7 1 17/18 0/0	12 2 16/18 2/2
Returns EXTRA-PT KICKS 2-PT CONVERSIONS FIELD GOALS/FGA POINTS SCORED DEFENSE	2 16/16 2/4 7/7 161 Phil.	0 18/18 0/1 7/11 153 Dal.	10 5 19/24 0/0 9/11 190	3 5/6 1/2 2/4 63	5 0 10/12 1/2 8/8 120	8 1 12/12 0/1 11/11 123 Pitt.	7 1 17/18 0/0 13/18 166	12 2 16/18 2/2 11/13 173
Returns EXTRA-PT KICKS 2-PT CONVERSIONS FIELD GOALS/FGA POINTS SCORED DEFENSE POINTS ALLOWED	2 16/16 2/4 7/7 161 Phil. 149	0 18/18 0/1 7/11 153 Dal. 114	10 5 19/24 0/0 9/11 190 N.E. 48	3 3 5/6 1/2 2/4 63 NY-J 123	5 0 10/12 1/2 8/8 120 Clev. 154	8 1 12/12 0/1 11/11 123 Pitt. 131	7 1 17/18 0/0 13/18 166 Car. 133	12 2 16/18 2/2 11/13 173 T.B. 185
Returns EXTRA-PT KICKS 2-PT CONVERSIONS FIELD GOALS/FGA POINTS SCORED DEFENSE POINTS ALLOWED OPP FIRST DOWNS	2 16/16 2/4 7/7 161 Phil. 149 116	0 18/18 0/1 7/11 153 Dal. 114 123	10 5 19/24 0/0 9/11 190 N.E. 48 76	3 3 5/6 1/2 2/4 63 NY-J 123 103	5 0 10/12 1/2 8/8 120 Clev. 154 129	8 1 12/12 0/1 11/11 123 Pitt. 131 136	7 1 17/18 0/0 13/18 166 Car. 133 128	12 2 16/18 2/2 11/13 173 T.B. 185 132
Returns EXTRA-PT KICKS 2-PT CONVERSIONS FIELD GOALS/FGA POINTS SCORED DEFENSE POINTS ALLOWED	2 16/16 2/4 7/7 161 Phil. 149	0 18/18 0/1 7/11 153 Dal. 114	10 5 19/24 0/0 9/11 190 N.E. 48	3 3 5/6 1/2 2/4 63 NY-J 123	5 0 10/12 1/2 8/8 120 Clev. 154	8 1 12/12 0/1 11/11 123 Pitt. 131	7 1 17/18 0/0 13/18 166 Car. 133	12 2 16/18 2/2 11/13 173 T.B. 185
Returns EXTRA-PT KICKS 2-PT CONVERSIONS FIELD GOALS/FGA POINTS SCORED DEFENSE POINTS ALLOWED OPP FIRST DOWNS Rushing Passing Penalty	2 16/16 2/4 7/7 161 Phil. 149 116 23 79 14	0 18/18 0/1 7/11 153 Dal. 114 123 39 68 16	10 5 19/24 0/0 9/11 190 N.E. 48 76 18 46 12	3 3 5/6 1/2 2/4 63 NY-J 123 103 25 62 16	5 0 10/12 1/2 8/8 120 Clev. 154 129 42 71 16	8 1 12/12 0/1 11/11 123 Pitt. 131 136 43 79 14	7 1 17/18 0/0 13/18 166 Car. 133 128 44 74	12 2 16/18 2/2 11/13 173 T.B. 185 132 24 91 17
Returns EXTRA-PT KICKS 2-PT CONVERSIONS FIELD GOALS/FGA POINTS SCORED DEFENSE POINTS ALLOWED OPP FIRST DOWNS Rushing Passing Penalty OPP YARDS GAINED	2 16/16 2/4 7/7 161 Phil. 149 116 23 79 14 2118	0 18/18 0/1 7/11 153 Dal. 114 123 39 68 16 1991	10 5 19/24 0/0 9/11 190 N.E. 48 76 18 46 12 1408	3 3 5/6 1/2 2/4 63 NY-J 123 103 25 62 16 1789	5 0 10/12 1/2 8/8 120 Clev. 154 129 42 71 16 2240	8 1 12/12 0/1 11/11 123 Pitt. 131 136 43 79 14 2126	7 1 17/18 0/0 13/18 166 Car. 133 128 44 74 10 2064	12 2 16/18 2/2 11/13 173 T.B. 185 132 24 91 17 2235
Returns EXTRA-PT KICKS 2-PT CONVERSIONS FIELD GOALS/FGA POINTS SCORED DEFENSE POINTS ALLOWED OPP FIRST DOWNS Rushing Passing Penalty	2 16/16 2/4 7/7 161 Phil. 149 116 23 79 14	0 18/18 0/1 7/11 153 Dal. 114 123 39 68 16	10 5 19/24 0/0 9/11 190 N.E. 48 76 18 46 12	3 3 5/6 1/2 2/4 63 NY-J 123 103 25 62 16	5 0 10/12 1/2 8/8 120 Clev. 154 129 42 71 16	8 1 12/12 0/1 11/11 123 Pitt. 131 136 43 79 14	7 1 17/18 0/0 13/18 166 Car. 133 128 44 74	12 2 16/18 2/2 11/13 173 T.B. 185 132 24 91 17
Returns EXTRA-PT KICKS 2-PT CONVERSIONS FIELD GOALS/FGA POINTS SCORED DEFENSE POINTS ALLOWED OPP FIRST DOWNS Rushing Passing Penalty OPP YARDS GAINED Avg per Game OPP RUSHING (net) Avg per Game	2 16/16 2/4 7/7 161 Phil. 149 116 23 79 14 2118 353.0 437 72.8	0 18/18 0/1 7/11 153 Dal. 114 123 39 68 16 1991 331.8 563 93.8	10 5 19/24 0/0 9/11 190 N.E. 48 76 18 46 12 1408 234.7 442 73.7	3 3 5/6 1/2 2/4 63 NY-J 123 103 25 62 16 1789 357.8 479 95.8	5 0 10/12 1/2 8/8 120 Clev. 154 129 42 71 16 2240 373.3 924 154.0	8 1 12/12 0/1 11/11 123 Pitt. 131 136 43 79 14 2126 354.3 661 110.2	7 1 17/18 0/0 13/18 166 Car. 133 128 44 74 10 2064 344.0 714 119.0	12 2 16/18 2/2 11/13 173 T.B. 185 132 24 91 17 2235 372.5 408 68.0
Returns EXTRA-PT KICKS 2-PT CONVERSIONS FIELD GOALS/FGA POINTS SCORED DEFENSE POINTS ALLOWED OPP FIRST DOWNS Rushing Passing Penalty OPP YARDS GAINED Avg per Game OPP RUSHING (net) Avg per Game Rushes	2 16/16 2/4 7/7 161 Phil . 149 116 23 79 14 2118 353.0 437 72.8 132	0 18/18 0/1 7/11 153 Dal. 114 123 39 68 16 1991 331.8 563 93.8 134	10 5 19/24 0/0 9/11 190 N.E. 48 76 18 46 12 1408 234.7 442 73.7	3 3 5/6 1/2 2/4 63 NY-J 123 103 25 62 16 1789 357.8 479 95.8 136	5 0 10/12 1/2 8/8 120 Clev. 154 129 42 71 16 2240 373.3 924 154.0 183	8 1 12/12 0/1 11/11 123 Pitt. 131 136 43 79 14 2126 354.3 661 110.2 175	7 1 17/18 0/0 13/18 166 Car. 133 128 44 74 10 2064 344.0 714 119.0 152	12 2 16/18 2/2 11/13 173 T.B. 185 132 24 91 17 2235 372.5 408 68.0 141
Returns EXTRA-PT KICKS 2-PT CONVERSIONS FIELD GOALS/FGA POINTS SCORED DEFENSE POINTS ALLOWED OPP FIRST DOWNS Rushing Passing Penalty OPP YARDS GAINED Avg per Game OPP RUSHING (net) Avg per Game Rushes Yards per Rush	2 16/16 2/4 7/7 161 Phil. 149 116 23 79 14 2118 353.0 437 72.8 132 3.3	0 18/18 0/1 7/11 153 Dal. 114 123 39 68 16 1991 331.8 563 93.8 134 4.2	10 5 19/24 0/0 9/11 190 N.E. 48 76 18 46 12 1408 234.7 442 73.7 106 4.2	3 3 5/6 1/2 2/4 63 NY-J 123 103 25 62 16 1789 357.8 479 95.8 136 3.5	5 0 10/12 1/2 8/8 120 Clev. 154 129 42 71 16 2240 373.3 924 154.0 183 5.0	8 1 12/12 0/1 11/11 123 Pitt. 131 136 43 79 14 2126 354.3 661 110.2 175 3.8	7 1 17/18 0/0 13/18 166 Car. 133 128 44 74 10 2064 344.0 714 119.0 152 4.7	12 2 16/18 2/2 11/13 173 T.B. 185 132 24 91 17 2235 372.5 408 68.0 141 2.9
Returns EXTRA-PT KICKS 2-PT CONVERSIONS FIELD GOALS/FGA POINTS SCORED DEFENSE POINTS ALLOWED OPP FIRST DOWNS Rushing Passing Penalty OPP YARDS GAINED Avg per Game OPP RUSHING (net) Avg per Game Rushes	2 16/16 2/4 7/7 161 Phil . 149 116 23 79 14 2118 353.0 437 72.8 132	0 18/18 0/1 7/11 153 Dal. 114 123 39 68 16 1991 331.8 563 93.8 134	10 5 19/24 0/0 9/11 190 N.E. 48 76 18 46 12 1408 234.7 442 73.7	3 3 5/6 1/2 2/4 63 NY-J 123 103 25 62 16 1789 357.8 479 95.8 136	5 0 10/12 1/2 8/8 120 Clev. 154 129 42 71 16 2240 373.3 924 154.0 183	8 1 12/12 0/1 11/11 123 Pitt. 131 136 43 79 14 2126 354.3 661 110.2 175	7 1 17/18 0/0 13/18 166 Car. 133 128 44 74 10 2064 344.0 714 119.0 152	12 2 16/18 2/2 11/13 173 T.B. 185 132 24 91 17 2235 372.5 408 68.0 141
Returns EXTRA-PT KICKS 2-PT CONVERSIONS FIELD GOALS/FGA POINTS SCORED DEFENSE POINTS ALLOWED OPP FIRST DOWNS Rushing Passing Penalty OPP YARDS GAINED Avg per Game OPP RUSHING (net) Avg per Game Rushes Yards per Rush OPP PASSING (net) Avg per Game Passes Att.	2 16/16 2/4 7/7 161 Phil. 149 116 23 79 14 2118 353.0 437 72.8 132 3.3 1681 280.2 227	0 18/18 0/1 7/11 153 Dal. 114 123 39 68 16 1991 331.8 563 93.8 134 4.2 1428 238.0 222	10 5 19/24 0/0 9/11 190 N.E. 48 76 18 46 12 1408 234.7 442 73.7 106 4.2 966 161.0 210	3 3 5/6 1/2 2/4 63 NY-J 123 103 25 62 16 1789 357.8 479 95.8 136 3.5 1310 262.0 186	5 0 10/12 1/2 8/8 120 Clev. 154 129 42 71 16 2240 373.3 924 154.0 183 5.0 1316 219.3 189	8 1 12/12 0/1 11/11 123 Pitt. 131 136 43 79 14 2126 354.3 661 110.2 175 3.8 1465 244.2 213	7 1 17/18 0/0 13/18 166 Car. 133 128 44 74 10 2064 344.0 714 119.0 152 4.7 1350 225.0 239	12 2 16/18 2/2 11/13 173 T.B. 185 132 24 91 17 2235 372.5 408 68.0 141 2.9 1827 304.5 250
Returns EXTRA-PT KICKS 2-PT CONVERSIONS FIELD GOALS/FGA POINTS SCORED DEFENSE POINTS ALLOWED OPP FIRST DOWNS Rushing Passing Penalty OPP YARDS GAINED Avg per Game OPP RUSHING (net) Avg per Game Rushes Yards per Rush OPP PASSING (net) Avg per Game Passes Att. Completed	2 16/16 2/4 7/7 161 Phil. 149 116 23 79 14 2118 353.0 437 72.8 132 3.3 1681 280.2 227 146	0 18/18 0/1 7/11 153 Dal. 114 123 39 68 16 1991 331.8 563 93.8 134 4.2 1428 238.0 222 147	10 5 19/24 0/0 9/11 190 N.E. 48 76 18 46 12 1408 234.7 442 73.7 106 4.2 966 161.0 210	3 3 5/6 1/2 2/4 63 NY-J 123 103 25 62 16 1789 357.8 479 95.8 136 3.5 1310 262.0 186 118	5 0 10/12 1/2 8/8 120 Clev. 154 129 42 71 16 2240 373.3 924 154.0 183 5.0 1316 219.3 189 128	8 1 12/12 0/1 11/11 123 Pitt. 131 136 43 79 14 2126 354.3 661 110.2 175 3.8 1465 244.2 213 143	7 1 17/18 0/0 13/18 166 Car. 133 128 44 74 10 2064 344.0 714 119.0 152 4.7 1350 225.0 239 146	12 2 16/18 2/2 11/13 173 T.B. 185 132 24 91 17 2235 372.5 408 68.0 141 2.9 1827 304.5 250 159
Returns EXTRA-PT KICKS 2-PT CONVERSIONS FIELD GOALS/FGA POINTS SCORED DEFENSE POINTS ALLOWED OPP FIRST DOWNS Rushing Passing Penalty OPP YARDS GAINED Avg per Game OPP RUSHING (net) Avg per Game Rushes Yards per Rush OPP PASSING (net) Avg per Game Passes Att. Completed Pct Completed	2 16/16 2/4 7/7 161 Phil. 149 116 23 79 14 2118 353.0 437 72.8 132 3.3 1681 280.2 227	0 18/18 0/1 7/11 153 Dal. 114 123 39 68 16 1991 331.8 563 93.8 134 4.2 1428 238.0 222	10 5 19/24 0/0 9/11 190 N.E. 48 76 18 46 12 1408 234.7 442 73.7 106 4.2 966 161.0 210 112 53.3	3 3 5/6 1/2 2/4 63 NY-J 123 103 25 62 16 1789 357.8 479 95.8 136 3.5 1310 262.0 186	5 0 10/12 1/2 8/8 120 Clev. 154 129 42 71 16 2240 373.3 924 154.0 183 5.0 1316 219.3 189 128 67.7	8 1 12/12 0/1 11/11 123 Pitt. 131 136 43 79 14 2126 354.3 661 110.2 175 3.8 1465 244.2 213 143 67.1	7 1 17/18 0/0 13/18 166 Car. 133 128 44 74 10 2064 344.0 714 119.0 152 4.7 1350 225.0 239 146 61.1	12 2 16/18 2/2 11/13 173 T.B. 185 132 24 91 17 2235 372.5 408 68.0 141 2.9 1827 304.5 250 159 63.6
Returns EXTRA-PT KICKS 2-PT CONVERSIONS FIELD GOALS/FGA POINTS SCORED DEFENSE POINTS ALLOWED OPP FIRST DOWNS Rushing Passing Penalty OPP YARDS GAINED Avg per Game OPP RUSHING (net) Avg per Game Rushes Yards per Rush OPP PASSING (net) Avg per Game Passes Att. Completed	2 16/16 2/4 7/7 161 Phil. 149 116 23 79 14 2118 353.0 437 72.8 132 3.3 1681 280.2 227 146 64.3	0 18/18 0/1 7/11 153 Dal. 114 123 39 68 16 1991 331.8 563 93.8 134 4.2 1428 238.0 222 147 66.2	10 5 19/24 0/0 9/11 190 N.E. 48 76 18 46 12 1408 234.7 442 73.7 106 4.2 966 161.0 210	3 3 5/6 1/2 2/4 63 NY-J 123 103 25 62 16 1789 357.8 479 95.8 136 3.5 1310 262.0 186 118 63.4	5 0 10/12 1/2 8/8 120 Clev. 154 129 42 71 16 2240 373.3 924 154.0 183 5.0 1316 219.3 189 128	8 1 12/12 0/1 11/11 123 Pitt. 131 136 43 79 14 2126 354.3 661 110.2 175 3.8 1465 244.2 213 143	7 1 17/18 0/0 13/18 166 Car. 133 128 44 74 10 2064 344.0 714 119.0 152 4.7 1350 225.0 239 146	12 2 16/18 2/2 11/13 173 T.B. 185 132 24 91 17 2235 372.5 408 68.0 141 2.9 1827 304.5 250 159
Returns EXTRA-PT KICKS 2-PT CONVERSIONS FIELD GOALS/FGA POINTS SCORED DEFENSE POINTS ALLOWED OPP FIRST DOWNS Rushing Passing Penalty OPP YARDS GAINED Avg per Game OPP RUSHING (net) Avg per Game Rushes Yards per Rush OPP PASSING (net) Avg per Game Passes Att. Completed Pct Completed Sacked Yards Lost INTERCEPTED BY	2 16/16 2/4 7/7 161 Phil. 149 116 23 79 14 2118 353.0 437 72.8 132 3.3 1681 280.2 227 146 64.3 14 95 7	0 18/18 0/1 7/11 153 Dal. 114 123 39 68 16 1991 331.8 563 93.8 134 4.2 1428 238.0 222 147 66.2 14	10 5 19/24 0/0 9/11 190 N.E. 48 76 18 46 12 1408 234.7 442 73.7 106 4.2 966 161.0 210 112 53.3 25 157	3 3 5/6 1/2 2/4 63 NY-J 123 103 25 62 16 1789 357.8 479 95.8 136 3.5 1310 262.0 186 118 63.4 7 55 4	5 0 10/12 1/2 8/8 120 Clev. 154 129 42 71 16 2240 373.3 924 154.0 183 5.0 1316 219.3 189 128 67.7 19	8 1 12/12 0/1 11/11 123 Pitt. 131 136 43 79 14 2126 354.3 661 110.2 175 3.8 1465 244.2 213 143 67.1 20 137 8	7 1 17/18 0/0 13/18 166 Car. 133 128 44 74 10 2064 344.0 714 119.0 152 4.7 1350 225.0 239 146 61.1 27 151 9	12
Returns EXTRA-PT KICKS 2-PT CONVERSIONS FIELD GOALS/FGA POINTS SCORED DEFENSE POINTS ALLOWED OPP FIRST DOWNS Rushing Passing Penalty OPP YARDS GAINED Avg per Game OPP RUSHING (net) Avg per Game Rushes Yards per Rush OPP PASSING (net) Avg per Game Passes Att. Completed Pct Completed Sacked Yards Lost INTERCEPTED BY Yards Returned	2 16/16 2/4 7/7 161 Phil. 149 116 23 79 14 2118 353.0 437 72.8 132 3.3 1681 280.2 227 146 64.3 14 95 7	0 18/18 0/1 7/11 153 Dal. 114 123 39 68 16 1991 331.8 563 93.8 134 4.2 1428 238.0 222 147 66.2 14 114 2	10 5 19/24 0/0 9/11 190 N.E. 48 76 18 46 12 1408 234.7 442 73.7 106 4.2 966 161.0 210 112 53.3 25 157 14 251	3 3 5/6 1/2 2/4 63 NY-J 123 103 25 62 16 1789 357.8 479 95.8 136 3.5 1310 262.0 186 118 63.4 7 55 4	5 0 10/12 1/2 8/8 120 Clev. 154 129 42 71 16 2240 373.3 924 154.0 183 5.0 1316 219.3 189 128 67.7 19	8 1 12/12 0/1 11/11 123 Pitt. 131 136 43 79 14 2126 354.3 661 110.2 175 3.8 1465 244.2 213 143 67.1 20 137 8 64	7 1 17/18 0/0 13/18 166 Car. 133 128 44 74 10 2064 344.0 714 119.0 152 4.7 1350 225.0 239 146 61.1 27 151 9 120	12
Returns EXTRA-PT KICKS 2-PT CONVERSIONS FIELD GOALS/FGA POINTS SCORED DEFENSE POINTS ALLOWED OPP FIRST DOWNS Rushing Passing Penalty OPP YARDS GAINED Avg per Game OPP RUSHING (net) Avg per Game Rushes Yards per Rush OPP PASSING (net) Avg per Game Passes Att. Completed Pct Completed Sacked Yards Lost INTERCEPTED BY	2 16/16 2/4 7/7 161 Phil. 149 116 23 79 14 2118 353.0 437 72.8 132 3.3 1681 280.2 227 146 64.3 14 95 7	0 18/18 0/1 7/11 153 Dal. 114 123 39 68 16 1991 331.8 563 93.8 134 4.2 1428 238.0 222 147 66.2 14	10 5 19/24 0/0 9/11 190 N.E. 48 76 18 46 12 1408 234.7 442 73.7 106 4.2 966 161.0 210 112 53.3 25 157	3 3 5/6 1/2 2/4 63 NY-J 123 103 25 62 16 1789 357.8 479 95.8 136 3.5 1310 262.0 186 118 63.4 7 55 4	5 0 10/12 1/2 8/8 120 Clev. 154 129 42 71 16 2240 373.3 924 154.0 183 5.0 1316 219.3 189 128 67.7 19	8 1 12/12 0/1 11/11 123 Pitt. 131 136 43 79 14 2126 354.3 661 110.2 175 3.8 1465 244.2 213 143 67.1 20 137 8	7 1 17/18 0/0 13/18 166 Car. 133 128 44 74 10 2064 344.0 714 119.0 152 4.7 1350 225.0 239 146 61.1 27 151 9	12
Returns EXTRA-PT KICKS 2-PT CONVERSIONS FIELD GOALS/FGA POINTS SCORED DEFENSE POINTS ALLOWED OPP FIRST DOWNS Rushing Passing Penalty OPP YARDS GAINED Avg per Game OPP RUSHING (net) Avg per Game Rushes Yards per Rush OPP PASSING (net) Avg per Game Passes Att. Completed Pct Completed Sacked Yards Lost INTERCEPTED BY Yards Returned Returned for TD	2 16/16 2/4 7/7 161 Phil. 149 116 23 79 14 2118 353.0 437 72.8 132 3.3 1681 280.2 227 146 64.3 14 95 7 125 1 9	0 18/18 0/1 7/11 153 Dal. 114 123 39 68 16 1991 331.8 563 93.8 134 4.2 1428 238.0 222 147 66.2 14 114 20 0 8 7.8	10 5 19/24 0/0 9/11 190 N.E. 48 76 18 46 12 1408 234.7 442 73.7 106 4.2 966 161.0 210 112 53.3 25 157 14 251 2 9 6.9	3 3 5/6 1/2 2/4 63 NY-J 123 103 25 62 16 1789 95.8 136 3.5 1310 262.0 186 118 63.4 7 55 4 95 2 21 6.9	5 0 10/12 1/2 8/8 120 Clev. 154 129 42 71 16 2240 373.3 924 154.0 183 5.0 1316 219.3 189 128 67.7 19 124 4 15 10 10 10 10 10 10 10 10 10 10 10 10 10	8 1 12/12 0/1 11/11 123 Pitt. 131 136 43 79 14 2126 354.3 661 110.2 175 3.8 1465 244.2 213 143 67.1 20 137 8 64 0 11 9.7	7 1 17/18 0/0 13/18 166 Car. 133 128 44 74 10 2064 344.0 714 119.0 152 4.7 1350 225.0 239 146 61.1 27 151 9 120 0 17 6.3	12
Returns EXTRA-PT KICKS 2-PT CONVERSIONS FIELD GOALS/FGA POINTS SCORED DEFENSE POINTS ALLOWED OPP FIRST DOWNS Rushing Passing Penalty OPP YARDS GAINED Avg per Game OPP RUSHING (net) Avg per Game Rushes Yards per Rush OPP PASSING (net) Avg per Game Passes Att. Completed Pct Completed Sacked Yards Lost INTERCEPTED BY Yards Returned Returned for TD OPP PUNT RETURNS Avg return OPP KICKOFF RET	2 16/16 2/4 7/7 161 Phil. 149 116 23 79 14 2118 353.0 437 72.8 132 3.3 1681 280.2 227 146 64.3 14 95 7 125 1 9	0 18/18 0/1 7/11 153 Dal. 114 123 39 68 16 1991 331.8 563 93.8 134 4.2 1428 238.0 222 147 66.2 14 114 2 0 0 8 7.8	10 5 19/24 0/0 9/11 190 N.E. 48 76 18 46 12 1408 234.7 442 73.7 106 4.2 966 161.0 210 112 53.3 25 157 14 251 2	3 3 5/6 1/2 2/4 63 NY-J 123 103 25 62 16 1789 357.8 479 95.8 136 3.5 1310 262.0 186 118 63.4 7 55 4 95 2 2 2 1 6.9	5 0 10/12 1/2 8/8 120 Clev. 154 129 42 71 16 2240 373.3 924 154.0 183 5.0 1316 219.3 189 128 67.7 19 124 4 15 10 10 10 10 10 10 10 10 10 10 10 10 10	8 1 12/12 0/1 11/11 123 Pitt. 131 136 43 79 14 2126 354.3 661 110.2 175 3.8 1465 244.2 213 143 67.1 20 137 8 64 0 11 9.7 13	7 1 17/18 0/0 13/18 166 Car. 133 128 44 74 10 2064 344.0 714 119.0 152 4.7 1350 225.0 239 146 61.1 27 151 9 120 0 17 6.3	12
Returns EXTRA-PT KICKS 2-PT CONVERSIONS FIELD GOALS/FGA POINTS SCORED DEFENSE POINTS ALLOWED OPP FIRST DOWNS Rushing Passing Penalty OPP YARDS GAINED Avg per Game OPP RUSHING (net) Avg per Game Rushes Yards per Rush OPP PASSING (net) Avg per Game Passes Att. Completed Pct Completed Sacked Yards Lost INTERCEPTED BY Yards Returned Returned for TD OPP PUNT RETURNS Avg return OPP KICKOFF RET Avg return	2 16/16 2/4 7/7 161 Phil. 149 116 23 79 14 2118 353.0 437 72.8 132 3.3 1681 280.2 227 146 64.3 14 95 7 125 1 9 7.2 8	0 18/18 0/1 7/11 153 Dal. 114 123 39 68 16 1991 331.8 563 93.8 134 4.2 1428 238.0 222 147 66.2 14 114 2 20 0 8 7.8 9 24.1	10 5 19/24 0/0 9/11 190 N.E. 48 76 18 46 12 1408 234.7 442 73.7 106 4.2 966 161.0 210 112 53.3 25 157 14 251 2 9 6.9 7 29.4	3 3 5/6 1/2 2/4 63 NY-J 123 103 25 62 16 1789 357.8 479 95.8 136 3.5 1310 262.0 186 118 63.4 7 55 4 95 2 21 6.9 22 23.5	5 0 10/12 1/2 8/8 120 Clev. 154 129 42 71 16 2240 373.3 924 154.0 183 5.0 1316 219.3 189 128 67.7 19 124 4 15 15 10 10 10 10 10 10 10 10 10 10 10 10 10	8 1 12/12 0/1 11/11 123 Pitt. 131 136 43 79 14 2126 354.3 661 110.2 175 3.8 1465 244.2 213 143 67.1 20 137 8 64 0 11 9.7 13 22.5	7 1 17/18 0/0 13/18 166 Car. 133 128 44 74 10 2064 344.0 714 119.0 152 4.7 1350 225.0 239 146 61.1 27 151 9 120 0 17 6.3 1 19.0	12
Returns EXTRA-PT KICKS 2-PT CONVERSIONS FIELD GOALS/FGA POINTS SCORED DEFENSE POINTS ALLOWED OPP FIRST DOWNS Rushing Passing Penalty OPP YARDS GAINED Avg per Game OPP RUSHING (net) Avg per Game Rushes Yards per Rush OPP PASSING (net) Avg per Game Passes Att. Completed Pct Completed Sacked Yards Lost INTERCEPTED BY Yards Returned Returned for TD OPP PUNT RETURNS Avg return OPP KICKOFF RET	2 16/16 2/4 7/7 161 Phil. 149 116 23 79 14 2118 353.0 437 72.8 132 3.3 1681 280.2 227 146 64.3 14 95 7 125 1 9	0 18/18 0/1 7/11 153 Dal. 114 123 39 68 16 1991 331.8 563 93.8 134 4.2 1428 238.0 222 147 66.2 14 114 2 0 0 8 7.8	10 5 19/24 0/0 9/11 190 N.E. 48 76 18 46 12 1408 234.7 442 73.7 106 4.2 966 161.0 210 112 53.3 25 157 14 251 2	3 3 5/6 1/2 2/4 63 NY-J 123 103 25 62 16 1789 357.8 479 95.8 136 3.5 1310 262.0 186 118 63.4 7 55 4 95 2 2 2 1 6.9	5 0 10/12 1/2 8/8 120 Clev. 154 129 42 71 16 2240 373.3 924 154.0 183 5.0 1316 219.3 189 128 67.7 19 124 4 15 10 10 10 10 10 10 10 10 10 10 10 10 10	8 1 12/12 0/1 11/11 123 Pitt. 131 136 43 79 14 2126 354.3 661 110.2 175 3.8 1465 244.2 213 143 67.1 20 137 8 64 0 11 9.7 13	7 1 17/18 0/0 13/18 166 Car. 133 128 44 74 10 2064 344.0 714 119.0 152 4.7 1350 225.0 239 146 61.1 27 151 9 120 0 17 6.3	12
Returns EXTRA-PT KICKS 2-PT CONVERSIONS FIELD GOALS/FGA POINTS SCORED DEFENSE POINTS ALLOWED OPP FIRST DOWNS Rushing Passing Penalty OPP YARDS GAINED Avg per Game OPP RUSHING (net) Avg per Game Rushes Yards per Rush OPP PASSING (net) Avg per Game Passes Att. Completed Pat Completed Sacked Yards Lost INTERCEPTED BY Yards Returned Returned for TD OPP PUNT RETURNS Avg return OPP KICKOFF RET Avg return OPP TOUCHDOWNS	2 16/16 2/4 7/7 161 Phil. 149 116 23 79 14 2118 353.0 437 72.8 132 3.3 1681 280.2 227 146 64.3 14 95 7 125 1 9 7.2 8	0 18/18 0/1 7/11 153 Dal. 114 123 39 68 16 1991 331.8 563 93.8 134 4.2 1428 238.0 222 147 666.2 14 114 2 20 0 8 8 7.8 9 24.1 12	10 5 19/24 0/0 9/11 190 N.E. 48 76 18 46 12 1408 234.7 442 73.7 106 4.2 966 161.0 210 112 53.3 25 157 14 251 2 9 6.9 7 29.4 6	3 3 5/6 1/2 2/4 63 NY-J 123 103 25 62 16 1789 357.8 479 95.8 136 3.5 1310 262.0 186 118 63.4 7 55 4 95 2 2 21 6.9 2 23.5	5 0 10/12 1/2 8/8 120 Clev. 154 129 42 71 16 2240 373.3 924 154.0 183 5.0 1316 219.3 189 128 67.7 19 124 4 15 15 10 10 10 10 10 10 10 10 10 10 10 10 10	8 1 12/12 0/1 11/11 123 Pitt. 131 136 43 79 14 2126 354.3 661 110.2 175 3.8 1465 244.2 213 143 67.1 20 137 8 64 0 11 9.7 13 22.5 14	7 1 17/18 0/0 13/18 166 Car. 133 128 44 74 10 2064 344.0 714 119.0 152 4.7 1350 225.0 239 146 61.1 27 151 9 120 0 17 6.3 1 19.0 14	12

WEEK 6 / THROUGH	MONDAI, OC
OFFENCE	NITT /3
OFFENSE	NFL/Avg
GAMES (Won-Lost)	
FIRST DOWNS	117.4
Rushing	34.3
Passing	70.2
Penalty	12.9
YDS GAINED (tot)	2031.8
Avg per Game	353.4
RUSHING (net)	641.7
Avg per Game	111.6
Rushes	148.1
Yards per Rush	4.3
PASSING (net)	1390.2
Avg per Game	241.8
Passes Att.	201.4
Completed	130.6
	64.8
Pct Completed	
Yards Gained	1486.0
Sacked	14.2
Yards Lost	95.8
Had intercepted	4.8
Yards Opp Ret	59.2
Opp TDs on Int	0.5
PUNTS	25.1
Avg Yards	45.9
PUNT RETURNS	10.2
Avg Return	7.3
Returned for TD	0.1
KICKOFF RETURNS	8.2
Avg Return	23.0
Returned for TD	0.1
PENALTIES	43.0
Yards Penalized	358.9
FUMBLES BY	7.3
Fumbles Lost	3.6
Opp Fumbles	7.3
Opp Fum Lost	3.6
POSS. TIME (avg)	30:00
TOUCHDOWNS	14.8
	5.2
Rushing	
Passing	8.6
Returns	0.9
EXTRA POINTS(tot)	94%
Kicks Made/2Pt	42%
FIELD GOALS/FGA	9/11
POINTS SCORED	128.6
TOTIVID DOORED	120.0
DEFENSE	NET /Arra
	NFL/Avg
POINTS ALLOWED	128.6
OPP FIRST DOWNS	117.4
Rushing	34.3
Passing	70.2
Penalty	12.9
OPP YARDS GAINED	2031.8
Avg per Game	353.4
OPP RUSHING (net)	641.7
Avg per Game	111.6
Rushes	148.1
Yards per Rush	4.3
OPP PASSING(net)	1390.2
Avg per Game	241.8
Passes Att.	201.4
Completed	130.6
	64.8
Pct Completed	
Sacked	14.2
Yards Lost	95.8
INTERCEPTED BY	4.8
Yards Returned	59.2
Returned for TD	0.5
OPP PUNT RETURNS	10.2
Avg return	7.3
OPP KICKOFF RET	8.2
Avg return	23.0
=	43.0
OPP TOUCHDOWNS	14.8
Rushing	5.2
Passing	8.6
Returns	0.9

WEEK 6 / THROUGH MONDAY, OCTOBER 14, 2019
TEAM RANKINGS

National Football			_							
	Of:	fense		De:	fense					
7	r otal	Rush	Pass	Total	Rush	Pass				
Ariz.	9	12	11	30	26	30				
Atl.	7	29	2	26	20	27				
Balt.	*1	*1	14	13	4	25				
Buff.	10	6	19	3	7	3				
Car.	18	10	22	11	21	9				
Chi.	30	26	30	6	5	10				
Cin.	26	32	12	31	32	15T				
Cleve.	19	13	20	24	29	8				
Dallas	2	7	3	9	12	12				
Denver	25	14	23	4	18	4				
Det.	13	16	9	29	27	28				
G.B.	17	17	13	21	23	13				
Hou.	6	5	10	18	8	24				
Ind.	23	4	27	16	19	17				
Jax	16	11	17	23	25	15T				
K.C.	3	24	*1	27	30	19				
L.AC	14	27	4	7	22	5				
Rams	12	22	6	12	16	14				
Miami	31	31	31	32	31	26				
Minn.	11	3	25	5	9	7				
N.E.	8	21	5	*1	3	2				
N.O.	22	19	15	10	14	11				
Giants	24	18	18	28	24	31				
Jets	32	30	32	19	13	21				
Oak.	21	8	24	17	10	22				
Phil.	20	15	16	14	2	29				
Pitt.	29	28	28	15	17	18				
S.F.	4	2	21	2	6	*1				
Sea.	5	9	8	20	11	23				
T.B.	15	23	7	22	*1	32				
Tenn.	27	20	29	8	15	6				
Wash.	28	25	26	25	28	20				
T			-							
*										

NFL / TEAM/OFFENSE RANK

 $\text{Tm} \quad \text{(A)} \quad \text{(B)} \quad \text{(C)} \quad \text{(D)} \quad \text{(E)} \quad \text{(F)} \quad \text{(G)} \quad \text{(H)} \quad \text{(I)} \quad \text{(J)} \quad \text{(K)} \quad \text{(L)} \quad \text{(M)} \quad \text{(N)} \quad \text{(O)} \quad \text{(P)} \quad \text{(Q)}$ BAL 23t BUF 10 19t 26 2.2 2.6t. CIN 26 28 32 2.7 28 25t 14 24 20 2.7 15t CLE 19 23t 27 21 10 21t 1t DEN 25 2.3 19 23t 25 26 10t 5t. 12 5t HOU 6 1t 5 IND 23 2.7 2.5 2.2 2.2 15 21 JAC 16 23t 26 12 28 1t 13t 25 5 12t KC 10 10 LAC 14 19t 8 21t 23t MIA 31 13t 24 15t 28t 11 NE NYJ 32 32 30 21t 31 32 27 15 24 12 13 31 31 4 27 OAK 21 9 17 17t. PIT 29 21t 21t 25t 19 TEN 27 8 32 25t 29 28t 23 2.0 2.8 ARI 9 16 12 26 14 12 1t 18 ATL 11 17 18t 23 25t 13 CAR 18 1.0 CHI 30 22 28 21t 13t 1 3t 11 8t 27 28t 22 31 29 10t 28 DAL 2 DET 13 18t 20 10 29 3t 28 10t GB 17 18 17 11 15 28t 32 10 13 LAR 12 15 22 8 12 28t 9 10t 17t MIN 11 7t 21 8t NO 22 14 19 13t 6 8t 18 NYG 24 17t. PHI 20 24 15 23 16 6 5 11 6 1t SF 1t SEA 5 13t 31 2.2 2.1 2.3t. TB 15 20 23 7 13 30 29 13 19 13t 30 12t WAS 28 27 26 28 28 7t 14 14 30 23t

Team/Offense Rank

- (A) Total Yards per Game
- (B) Yards per Play
- (C) Rushing Yards per Game
- (D) Rushing Yards per Attempt
- (E) Passing Net Yards per Game
- (F) Passing Net Yards per Play
- (G) Passing, Percent Had Intercepted
- (H) Sacks per Pass Play
- (I) First Downs per Game
- (J) Third Down Efficiency
- (K) Fourth Down Efficiency
- (L) Punt Return Average
- (M) Kickoff Return Average
- (N) Gross Punting Average
- (O) Net Punting Average
- (P) Points per Game
- (Q) Field Goal Percentage

NFL / OPPONENT/DEFENSE RANK

BAL 13 25 27 23t 11 29t BUF 3 16t. 31 2.7 CIN 31 15t 29 25t 25 16t 8t 15 26 13 CLE 24 8 12 10t 28 24t 5 2.2 7 20t. 18 DEN 4 10t 30 2.6 HOU 18 24 13 26t 31 15 20t 7t 17 21 IND 16 26 19 2.6 12 22 26t 16t 10 2.3 16 20t 20 21 JAC 23 15t 15 5t 12t 14t 23 KC 27 21 30 19 14 19 28 2 16 LAC 7 5 25 6t 13 23t 17 MIA 32 23t 19 7 15 NE 3t 1 NYJ 19 12 13 21 22 30 16 1t 16 21t 26 30 24 14 21t 8t 24 OAK 17 22 10 22 26 2.8 32 32 PIT 15 25t 20t 27 12t 19 9t 4 5 20t 14t 23 TEN 8 8 15 4 2.6 2.3 ARI 30 28 26 29 29t 26 24 2.8 32 16 30 1t 5 ATL 26 20t 8t 25 29t 28 CAR 11 19t 19 23t 12 10t 6 CHI 6 8 18 29 13 17t 11 20 15 8 27 DAL 9 11 12 14 20 DET 29 5t 2 10t 17 GB 21 18 23 9t 12 10t 14 8t 9 16 19 19t 20 9 16 24t 12 19 LAR 12 10t 29 MIN 5 14 10 11 15 22 6 20t 3 NO 10 14 8t 24 29t 14t 14 14t 27 NYG 28 19t 16 16t. 2.7 21 9 23t 18 28 24 23 7 13 PHI 14 15 2 SF 17t SEA 20 25 11 2.5 2.0 2.8 20t 25 2.2 2.0 3t. 12 TB 22 13 32 23 21 25 24 13 8t 21 30 16 22 WAS 25 16 28 21 6t 18 25t 31 23t 23 28 25 31

Opponent/Defense Rank

- (A) Total Yards per Game
- (B) Yards per Play
- (C) Rushing Yards per Game
- (D) Rushing Yards per Attempt
- (E) Passing Net Yards per Game
- (F) Passing Net Yards per Play
- (G) Passing, Percent Had Intercepted
- (H) Sacks per Pass Play
- (I) First Downs per Game
- (J) Third Down Efficiency
- (K) Fourth Down Efficiency
- (L) Punt Return Average
- (M) Kickoff Return Average
- (N) Gross Punting Average
- (O) Net Punting Average
- (P) Points per Game
- (Q) Field Goal Percentage
- Combined Offense/Defense Rank
- (R) Points per Game Differential
- (S) Net Yards per Game Differential

NFL / TOTAL OFFENSE

	Team		Rushing	_		Rushing	_
1)	Baltimore	2704	1230	1474	450.7	205.0	245.7
2)	Dallas	2662	833	1829	443.7		304.8
3)	Kansas City	2532	496	2036	422.0	82.7	339.3
4)	San Francisco	2040	899	1141	408.0	179.8	228.2
5)	Seattle	2394	783	1611	399.0	130.5	268.5
6)	Houston	2381	839	1542	396.8	139.8	257.0
7)	Atlanta	2348	441	1907	391.3	73.5	317.8
8)	New England	2318	609	1709	386.3	101.5	284.8
9)	Arizona	2261	736	1525	376.8	122.7	254.2
10)	Buffalo	1862	698	1164	372.4	139.6	232.8
11)	Minnesota	2234	954	1280	372.3	159.0	213.3
12)	Los Angeles Rams	2225	590	1635	370.8	98.3	272.5
13)	Detroit	1849	538	1311	369.8	107.6	262.2
14)	Los Angeles Chargers	2209	481	1728	368.2	80.2	288.0
15)	Tampa Bay	2206	589	1617	367.7	98.2	269.5
16)	Jacksonville	2189	765	1424	364.8	127.5	237.3
17)	Green Bay	2133	635	1498	355.5	105.8	249.7
18)	Carolina	2118	777	1341	353.0	129.5	223.5
19)	Cleveland	2107	719	1388	351.2	119.8	231.3
20)	Philadelphia	2096	667	1429	349.3	111.2	238.2
21)	Oakland	1741	672	1069	348.2	134.4	213.8
22)	New Orleans	2068	626	1442	344.7	104.3	240.3
23)	Indianapolis	1720	710	1010	344.0	142.0	202.0
24)	New York Giants	2037	632	1405	339.5	105.3	234.2
25)	Denver	2017	696	1321	336.2	116.0	220.2
26)	Cincinnati	1846	339	1507	307.7	56.5	251.2
27)	Tennessee	1743	617	1126	290.5	102.8	187.7
28)	Washington	1719	489	1230	286.5	81.5	205.0
29)	Pittsburgh	1659	459	1200	276.5	76.5	200.0
30)	Chicago	1330	403	927	266.0	80.6	185.4
31)	Miami	1171	291	880	234.2	58.2	176.0
32)	New York Jets	1100	320	780	220.0	64.0	156.0
•							
NFL	/ TOTAL DEFENSE						

NFL / TOTAL DEFENSE

	_		- 1 ·	-		- 1 ·	
	Team		_	Passing		Rushing	_
1)	New England	1408	442	966	234.7	73.7	
2)	San Francisco	1187	436	751	237.4	87.2	150.2
3)	Buffalo	1375	439	936	275.0	87.8	187.2
4)	Denver	1847	671	1176	307.8	111.8	196.0
5)	Minnesota	1862	549	1313	310.3	91.5	218.8
6)	Chicago	1561	415	1146	312.2	83.0	229.2
7)	Los Angeles Chargers		723	1207	321.7	120.5	201.2
8)	Tennessee	1931	627	1304	321.8	104.5	217.3
9)	Dallas	1991	563	1428	331.8	93.8	238.0
10)	New Orleans	2043	617	1426	340.5	102.8	237.7
11)	Carolina	2064	714	1350	344.0	119.0	225.0
12)	Los Angeles Rams	2081	633	1448	346.8	105.5	241.3
13)	Baltimore	2101	484	1617	350.2	80.7	269.5
14)	Philadelphia	2118	437	1681	353.0	72.8	280.2
15)	Pittsburgh	2126	661	1465	354.3	110.2	244.2
16)	Indianapolis	1776	566	1210	355.2	113.2	242.0
17)	Oakland	1778	460	1318	355.6	92.0	263.6
18)	Houston	2136	528	1608	356.0	88.0	268.0
19)	New York Jets	1789	479	1310	357.8	95.8	262.0
20)	Seattle	2159	557	1602	359.8	92.8	267.0
21)	Green Bay	2183	747	1436	363.8	124.5	239.3
22)	Tampa Bay	2235	408	1827	372.5	68.0	304.5
23)	Jacksonville	2236	787	1449	372.7	131.2	241.5
24)	Cleveland	2240	924	1316	373.3	154.0	219.3
25)	Washington	2310	804	1506	385.0	134.0	251.0
26)	Atlanta	2333	706	1627	388.8	117.7	271.2
27)	Kansas City	2437	971	1466	406.2	161.8	244.3
28)	New York Giants	2474	764	1710	412.3	127.3	285.0
29)	Detroit	2069	669	1400	413.8	133.8	280.0
30)	Arizona	2484	797	1687	414.0	132.8	281.2
31)	Cincinnati	2556	1107	1449	426.0	184.5	241.5
32)	Miami	2199	848	1351	439.8	169.6	270.2
02,			0.10	1001	100.0	-00.0	2.0.2

NFL / TAKEAWAYS, GIVEAWAYS

1111	, indiminio, givinini	TAKEAWAYS			G:	Net			
Rank	Team	Int 1	-um	Total	Int	Fum	Total	D	iff
1)	New England	14	2	16	4	3	7	-	+9
2)	Pittsburgh	8	7	15	5	3	8	=	+7
3t)	Carolina	9	6	15	1	8	9	=	+6
3t)	Chicago	4	6	10	4	0	4	=	+6
3t)	Seattle	6	6	12	0	6	6	=	+6
6)	Detroit	3	8	11	2	4	6	=	+5
7t)	Tennessee	6	2	8	3	1	4	=	+4
7t)	Green Bay	7	4	11	2	5	7	=	+4
9)	Kansas City	6	4	10	1	6	7	=	+3
10t)	New Orleans	3	4	7	4	1	5	=	+2
	San Francisco	7	5	12	5	5	10	=	+2
12t)	Houston	3	6	9	4	4	8	=	+1
12t)	New York Jets	4	4	8	4	3	7	=	+1
12t)	Minnesota	6	4	10	3	6	9	=	+1
12t)	Philadelphia	7	3	10	4	5	9	=	+1
16t)		5	2	7	5	2	7	=	0
16t)	Indianapolis	2	3	5	3	2	5	-	0
18t)	Oakland	3	2	5	3	3	6	=	-1
18t)	Arizona	0	3	3	4	0	4	=	-1
20t)	Denver	5	1	6	5	3	8	=	-2
20t)	Tampa Bay	5	6	11	10	3	13	=	-2
20t)	Washington	7	2	9	8	3	11	=	-2
23t)	Buffalo	5	3	8	8	3	11	-	-3
23t)	Dallas	2	3	5	6	2	8	=	-3
23t)	Los Angeles Rams	5	4	9	7	5	12	=	-3
26)	Los Angeles Charger	s 5	2	7	6	5	11	=	-4
27t)	Cincinnati	2	4	6	5	6	11	=	-5
27t)	Jacksonville	1	1	2	2	5	7	=	-5
27t)	Atlanta	2	2	4	7	2	9	=	-5
30)	Cleveland	4	4	8	11	3	14	=	-6
31)	New York Giants	6	2	8	8	7	15	=	-7
32)	Miami	1	1	2	9	2	11	=	-9
	Totals	153	116	269	153	116	269	=	0

NFL / TEAM/OFFENSE INSIDE THE 20

Rank	Team	Poss	Pts	TD	TD%	FG	Score	Score%
1t)	Buffalo	14	74	10	71.4	1	11	78.6
1t)	Houston	21	114	15	71.4	3	18	85.7
3)	Seattle	24	130	17	70.8	5	22	91.7
4)	Philadelphia	20	114	14	70.0	5	19	95.0
5)	New York Jets	6	28	4	66.7	0	4	66.7
6t)	Atlanta	20	102	13	65.0	4	17	85.0
6t)	Dallas	20	105	13	65.0	5	18	90.0
8)	Minnesota	19	95	12	63.2	4	16	84.2
9t)	Baltimore	24	124	15	62.5	7	22	91.7
9t)	Los Angeles Rams	24	125	15	62.5	7	22	91.7
11)	Green Bay	23	113	14	60.9	5	19	82.6
12)	Carolina	20	99	12	60.0	5	17	85.0
13)	Oakland	17	82	10	58.8	4	14	82.4
14)	Chicago	12	58	7	58.3	3	10	83.3
15)	Indianapolis	19	93	11	57.9	6	17	89.5
16)	Cleveland	20	92	11	55.0	5	16	80.0
17)	Tampa Bay	22	103	12	54.5	6	18	81.8
18t)	New York Giants	15	68	8	53.3	4	12	80.0
18t)	Tennessee	15	59	8	53.3	1	9	60.0
20)	Kansas City	23	108	12	52.2	8	20	87.0
21t)	Detroit	16	74	8	50.0	6	14	87.5
21t)	Los Angeles Chargers	3 20	81	10	50.0	4	14	70.0
21t)	New England	26	111	13	50.0	8	21	80.8
21t)	Washington	12	52	6	50.0	4	10	83.3
25)	Denver	17	77	8	47.1	7	15	88.2
26)	San Francisco	22	88	10	45.5	6	16	72.7
27)	New Orleans	18	79	8	44.4	8	16	88.9
28)	Pittsburgh	15	65	6	40.0	8	14	93.3
29)	Jacksonville	18	77	7	38.9	10	17	94.4
30t)	Arizona	24	104	9	37.5	13	22	91.7
30t)	Miami	8	29	3	37.5	3	6	75.0
32)	Cincinnati	16	56	5	31.3	7	12	75.0

NFL / OPPONENTS/DEFENSE INSIDE THE 20

Rank	Team	Poss	Pts	TD	TD%	FG	Score	Score%
1t)	New England	4	10	1	25.0	1	2	50.0
1t)	San Francisco	12	33	3	25.0	4	7	58.3
3)	Denver	19	74	8	42.1	6	14	73.7
4)	Pittsburgh	21	87	9	42.9	8	17	81.0
5)	Detroit	20	85	9	45.0	7	16	80.0
6)	Jacksonville	19	81	9	47.4	6	15	78.9
7)	Cincinnati	21	95	10	47.6	8	18	85.7
8t)	Chicago	16	63	8	50.0	3	11	68.8
8t)	Dallas	22	101	11	50.0	8	19	86.4
8t)	Green Bay	16	70	8	50.0	5	13	81.3
8t)	Kansas City	28	121	14	50.0	9	23	82.1
8t)	Minnesota	14	60	7	50.0	4	11	78.6
13)	New York Giants	23	101	12	52.2	6	18	78.3
14)	Arizona	24	117	13	54.2	9	22	91.7
15t)	Seattle	22	100	12	54.5	6	18	81.8
15t)	Tampa Bay	22	108	12	54.5	8	20	90.9
17t)	Baltimore	20	105	11	55.0	9	20	100.0
17t)	Philadelphia	20	91	11	55.0	5	16	80.0
19)	Los Angeles Chargers		55	7	58.3	2	9	75.0
20)	Buffalo	10	45	6	60.0	1	7	70.0
21)	Los Angeles Rams	23	118	14	60.9	7	21	91.3
22t)	Houston	18	95	11	61.1	6	17	94.4
22t)	New Orleans	18	91	11	61.1	5	16	88.9
24)	Oakland	16	85	10	62.5	5	15	93.8
25)	Carolina	19	101	12	63.2	5	17	89.5
26)	Washington	22	112	14	63.6	5	19	86.4
27)	New York Jets	14	73	9	64.3	4	13	92.9
28)	Cleveland	20	102	13	65.0	4	17	85.0
29t)	Atlanta	24	127	16	66.7	5	21	87.5
29t)	Indianapolis	15	81	10	66.7	4	14	93.3
29t)	Tennessee	15	73	10	66.7	2	12	80.0
32)	Miami	21	119	15	71.4	5	20	95.2

NFL / OFFENSE/TEAMS: FIRST DOWNS, THIRD DOWNS, FOURTH DOWNS

		FIRST DOWNS			TH	IRD DO	WNS	FOU	FOURTH DOWNS			
Rank	Team	Total	Rush	Pass	Pen	Made	Att	Pct	Made	Att	Pct	
1)	Baltimore	158	71	78	9	38	78	48.7	7	10	70.0	
2)	Dallas	149	50	84	15	34	67	50.7	0	2	0.0	
3)	Atlanta	148	31	99	18	33	69	47.8	5	8	62.5	
4)	Houston	143	49	81	13	38	74	51.4	4	5	80.0	
5)	Indianapolis	119	47	53	19	30	65	46.2	7	7	100.0	
6)	Kansas City	142	36	84	22	30	62	48.4	2	4	50.0	
7)	Seattle	138	44	78	16	27	72	37.5	3	6	50.0	
8)	San Francisco	114	46	60	8	30	66	45.5	2	2	100.0	
9)	Buffalo	113	38	61	14	21	62	33.9	2	5	40.0	
10)	Los Angeles Chargers	134	26	92	16	37	77	48.1	2	5	40.0	
11)	New England	133	40	83	10	35	86	40.7	0	3	0.0	
12)	Los Angeles Rams	132	36	85	11	27	75	36.0	0	5	0.0	
13)	Tampa Bay	130	30	88	12	27	76	35.5	3	6	50.0	
14)	Arizona	127	38	78	11	36	85	42.4	4	4	100.0	
15)	Green Bay	126	34	71	21	22	71	31.0	0	2	0.0	
16)	Philadelphia	122	38	71	13	41	82	50.0	4	12	33.3	
17)	Oakland	101	39	58	4	30	63	47.6	5	6	83.3	
18t)	Carolina	120	29	80	11	26	76	34.2	1	5	20.0	
18t)	Detroit	100	27	67	6	24	68	35.3	2	3	66.7	
20)	Minnesota	119	45	55	19	26	66	39.4	3	4	75.0	
21)	New Orleans	116	33	75	8	33	77	42.9	2	4	50.0	
22)	New York Giants	115	35	68	12	29	75	38.7	4	11	36.4	
23t)	Denver	110	31	70	9	26	78	33.3	4	5	80.0	
23t)	Jacksonville	110	30	70	10	24	75	32.0	3	5	60.0	
25t)	Cincinnati	108	20	76	12	32	81	39.5	2	7	28.6	
25t)	Tennessee	108	33	55	20	23	78	29.5	0	5	0.0	
27)	Cleveland	105	29	64	12	21	71	29.6	3	8	37.5	
28)	Chicago	87	17	55	15	23	66	34.8	3	6	50.0	
29)	Pittsburgh	99	28	54	17	23	66	34.8	1	5	20.0	
30)	Washington	91	18	65	8	15	64	23.4	6	8	75.0	
31)	Miami	74	16	47	11	16	64	25.0	5	10	50.0	
32)	New York Jets	65	14	40	11	14	67	20.9	1	6	16.7	
	Totals	3756	1098	2245	413	891	2302	38.7	90	184	48.9	

NFL / DEFENSE/OPPONENTS: FIRST DOWNS, THIRD DOWNS, FOURTH DOWNS

		FIRST DOWNS			TH	IRD DO	WNS	FOURTH DOWNS			
Rank	Team	Total	Rush	Pass	Pen	Made	Att	Pct	Made	Att	Pct
1)	New England	76	18	46	12	10	73	13.7	4	11	36.4
2)	San Francisco	65	26	33	6	18	61	29.5	1	9	11.1
3)	Buffalo	80	24	48	8	22	72	30.6	2	4	50.0
4)	Tennessee	105	31	65	9	21	76	27.6	3	10	30.0
5)	Los Angeles Chargers		42	57	8	33	67	49.3	2	3	66.7
6)	Denver	109	33	61	15	25	75	33.3	2	5	40.0
7)	Baltimore	112	25	71	16	24	63	38.1	2	3	66.7
8)	New Orleans	113	30	70	13	28	76	36.8	3	8	37.5
9)	Philadelphia	116	23	79	14	25	72	34.7	4	6	66.7
10)	Minnesota	118	27	76	15	27	78	34.6	7	15	46.7
11)	Seattle	119	28	79	12	21	65	32.3	3	5	60.0
12)	Green Bay	120	41	69	10	25	73	34.2	2	5	40.0
13)	Jacksonville	121	38	74	9	32	78	41.0	1	3	33.3
14)	Oakland	102	21	63	18	29	63	46.0	3	3	100.0
15)	Dallas	123	39	68	16	18	71	25.4	4	9	44.4
16)	New York Jets	103	25	62	16	30	68	44.1	0	4	0.0
17)	Houston	124	27	86	11	35	77	45.5	5	6	83.3
18)	Chicago	105	24	68	13	19	60	31.7	7	9	77.8
19t)	Carolina	128	44	74	10	35	85	41.2	2	3	66.7
19t)	Los Angeles Rams	128	35	83	10	34	80	42.5	2	5	40.0
19t)	New York Giants	128	34	84	10	28	72	38.9	2	4	50.0
22)	Indianapolis	107	37	61	9	25	55	45.5	2	4	50.0
23)	Cleveland	129	42	71	16	26	77	33.8	2	5	40.0
24)	Tampa Bay	132	24	91	17	29	81	35.8	3	8	37.5
25t)	Cincinnati	136	59	68	9	32	71	45.1	1	2	50.0
25t)	Pittsburgh	136	43	79	14	35	79	44.3	3	5	60.0
25t)	Washington	136	42	79	15	42	83	50.6	4	6	66.7
28)	Detroit	115	27	69	19	30	69	43.5	1	3	33.3
29)	Atlanta	142	47	74	21	42	75	56.0	3	5	60.0
30)	Arizona	143	40	89	14	32	75	42.7	0	3	0.0
31)	Miami	123	47	65	11	28	56	50.0	2	3	66.7
32)	Kansas City	155	55	83	17	31	76	40.8	8	10	80.0
	Totals	3756	1098	2245	413	891	2302	38.7	90	184	48.9

NFL / FIRST-DOWN PLAYS BY TEAMS

Rank	Team	Yds/Play	Plays	Yards
1)	Kansas City	7.42	177	1314
2)	Jacksonville	6.68	164	1095
3)	Atlanta	6.40	187	1197
4)	New York Giants	6.18	164	1014
5)	Buffalo	6.13	161	987
6)	Detroit	6.04	146	882
7)	Oakland	6.00	137	822
8)	Minnesota	5.96	167	996
9)	New Orleans	5.96	161	960
10)	Cleveland	5.93	160	949
11)	Carolina	5.89	177	1042
12)	Houston	5.87	178	1044
13)	San Francisco	5.84	159	929
14)	Denver	5.79	164	949
15)	Dallas	5.67	187	1060
16)	Baltimore	5.59	201	1123
17)	Los Angeles Chargers	5.53	171	945
18)	Arizona	5.42	179	971
19)	Tampa Bay	5.41	185	1001
20)	Los Angeles Rams	5.41	184	995
21)	Tennessee	5.39	163	879
22)	Indianapolis	5.39	148	798
23)	Seattle	5.31	185	983
24)	New England	5.23	189	989
25)	Green Bay	5.22	176	919
26)	Cincinnati	4.96	160	794
27)	New York Jets	4.96	116	575
28)	Chicago	4.95	124	614
29)	Philadelphia	4.78	170	813
30)	Pittsburgh	4.75	146	693
31)	Miami	3.74	121	452
32)	Washington	3.63	147	534
	TOTAL	5.58	5254	29318

NFL / FIRST-DOWN PLAYS BY OPPONENTS

Rank	Team	Yds/Play	Plays	Yards
1)	Los Angeles Rams	4.21	177	746
2)	Washington	4.26	176	750
3)	San Francisco	4.29	115	493
4)	Houston	4.32	168	726
5)	New England	4.32	148	640
6)	New York Jets	4.54	145	658
7)	Philadelphia	5.04	165	831
8)	Buffalo	5.05	130	656
9)	Chicago	5.05	151	762
10)	New Orleans	5.08	158	803
11)	Pittsburgh	5.10	189	964
12)	Los Angeles Chargers		150	785
13)	Denver	5.29	161	851
,	Carolina	5.34	191	1020
15)	Minnesota	5.60	166	930
16)	Detroit	5.63	158	890
17)	Miami	5.79	155	897
18)	Oakland	5.82	134	780
19)	Tennessee	5.89	165	972
20)	Cincinnati	5.98	185	1106
21)	Seattle	6.02	166	999
22)	Kansas City	6.03	192	1157
23)	Green Bay	6.05	176	1064
24)	New York Giants	6.06	181	1097
25)	Tampa Bay	6.22	186	1156
26)	Indianapolis	6.27	137	859
27)	Baltimore	6.38	154	982
28)	Atlanta	6.38	171	1091
29)	Dallas	6.39	169	1080
30)	Jacksonville	6.52	169	1102
31)	Cleveland	6.60	180	1188
32)	Arizona	6.90	186	1283
	TOTAL	5.58	5254	29318

NFL / KICKOFFS (Receiving Team)

Rank	Team	TotKO	AdjKO	TB	ТВ%	EZ	EZ%	ОВ	120	Avg.Start
1)	Oakland	26	26	20	76.9	24	92.3	0	1	28.3
2)	Detroit	26	25	18	72.0	22	84.6	0	2	27.6
3)	Cincinnati	34	33	19	57.6	26	76.5	0	3	26.7
4)	Philadelphia	31	29	17	58.6	21	67.7	1	2	26.4
5)	Buffalo	16	16	12	75.0	14	87.5	0	0	26.1
6)	Minnesota	23	22	18	81.8	20	87.0	0	0	26.0
7)	Denver	26	25	21	84.0	23	88.5	0	0	26.0
8)	Carolina	32	32	22	68.8	26	81.3	1	2	26.0
9)	Houston	31	30	25	83.3	26	83.9	2	2	25.4
10)	Tennessee	24	24	18	75.0	18	75.0	0	1	25.2
11)	Baltimore	33	31	20	64.5	22	66.7	1	3	25.2
12)	Tampa Bay	39	39	31	79.5	34	87.2	1	2	25.0
13)	Cleveland	33	33	19	57.6	24	72.7	0	6	24.9
14)	Washington	33	32	22	68.8	24	72.7	0	3	24.9
15)	Indianapolis	24	23	15	65.2	18	75.0	0	1	24.7
16)	Green Bay	28	28	17	60.7	20	71.4	2	2	24.7
17)	New Orleans	26	24	17	70.8	19	73.1	1	1	24.6
18)	Seattle	32	32	24	75.0	25	78.1	0	2	24.5
19)	Chicago	17	16	11	68.8	16	94.1	1	0	24.5
20)	New York Jets	27	26	17	65.4	21	77.8	0	5	24.4
21)	Jacksonville	29	29	26	89.7	27	93.1	0	1	24.4
22)	Arizona	39	39	26	66.7	33	84.6	0	3	24.2
23)	Los Angeles Rams	33	32	28	87.5	30	90.9	0	2	24.2
24)	New York Giants	33	33	24	72.7	32	97.0	0	4	24.2
25)	Atlanta	37	36	23	63.9	29	78.4	1	6	24.1
26)	New England	14	13	8	61.5	11	78.6	0	1	23.9
27)	Miami	35	35	24	68.6	34	97.1	0	5	23.5
28)	San Francisco	17	17	12	70.6	14	82.4	0	3	23.5
29)	Dallas	27	27	22	81.5	25	92.6	0	4	23.4
30)	Los Angeles Char	27	27	15	55.6	21	77.8	0	5	23.3
31)	Pittsburgh	30	29	21	72.4	22	73.3	0	4	23.3
32)	Kansas City	34	30	15	50.0	20	58.8	0	4	22.8
	Totals	916	893	627	70.2	741	83.0	11	80	24.8

Note: Average opponent drive start DOES NOT include onside kicks or kickoffs at the end of a half unless either kickoff is returned for a touchdown. All other kickoffs (returned kickoffs, fair catches, touchback and kickoffs out of bounds) are included. Kickoffs resulting in the kicking team retaining possession are not included.

ADJ KO: Adjusted kickoffs are used to compute the Avg. Team Drive Start. I20: The number of drives that start inside (not including) the 20 yd line.

NFL / KICKOFFS (Kicking Team)

Rank	Team	TotKO	AdjKO	ТB	TB%	ΕZ	EZ%	ОВ	120	Avg.Start
1)	Houston	32	32	17	53.1	23	71.9	0	9	22.3
2)	Cleveland	27	27	14	51.9	16	59.3	0	6	22.3
3)	Miami	14	13	10	76.9	11	78.6	0	2	22.5
4)	San Francisco	31	30	15	50.0	22	71.0	0	5	22.7
5)	Detroit	30	29	8	27.6	14	46.7	1	5	23.0
6)	Washington	20	19	15	78.9	17	85.0	0	2	23.4
7)	Dallas	31	30	21	70.0	30	96.8	0	4	23.6
8)	Los Angeles Char	27	25	17	68.0	23	85.2	0	3	23.7
9)	Tennessee	22	22	13	59.1	17	77.3	0	3	23.8
10)	Baltimore	39	38	22	57.9	30	76.9	0	9	23.9
11)	Arizona	32	31	17	54.8	24	75.0	1	5	24.4
12)	Jacksonville	30	27	18	66.7	20	66.7	0	0	24.5
13)	New York Jets	15	14	12	85.7	13	86.7	0	1	24.6
14)	Oakland	22	22	15	68.2	19	86.4	0	0	24.6
15)	Minnesota	32	31	26	83.9	31	96.9	1	3	24.6
16)	New York Giants	24	24	18	75.0	21	87.5	0	3	24.7
17)	Buffalo	21	21	14	66.7	18	85.7	0	2	24.7
18)	Carolina	35	34	33	97.1	34	97.1	0	0	24.9
19)	Kansas City	37	34	26	76.5	29	78.4	0	0	24.9
20)	New Orleans	30	30	25	83.3	25	83.3	0	1	25.1
20t)	Pittsburgh	30	30	17	56.7	20	66.7	0	3	25.1
22)	Tampa Bay	37	36	33	91.7	34	91.9	1	1	25.1
23)	Indianapolis	27	27	20	74.1	23	85.2	0	2	25.3
24)	Cincinnati	25	24	18	75.0	19	76.0	1	1	25.3
25)	Los Angeles Rams	35	34	26	76.5	28	80.0	2	3	25.5
26)	New England	39	39	32	82.1	36	92.3	0	0	25.6
27)	Denver	28	28	22	78.6	26	92.9	0	3	25.7
28)	Seattle	32	32	26	81.3	27	84.4	0	0	26.9
29)	Green Bay	31	31	22	71.0	29	93.5	1	2	27.1
30)	Philadelphia	32	32	24	75.0	27	84.4	0	1	27.3
31)	Atlanta	29	27	16	59.3	20	69.0	2	1	27.3
32)	Chicago	20	20	15	75.0	15	75.0	1	0	29.4
	Totals	916	893	627	70.2	741	83.0	11	80	24.8

Note: Average team drive start DOES NOT include onside kicks or kickoffs at the end of a half unless either kickoff is returned for a touchdown. All other kickoffs (returned kickoffs, fair catches, touchback and kickoffs out of bounds) are included. Kickoffs resulting in the kicking team retaining possession are not included.

ADJ KO: Adjusted kickoffs are used to compute the Avg. Team Drive Start. I20: The number of drives that start inside (not including) the 20 yd line.

NFL / SINGLE-GAME HIGHS / PLAYERS

```
Most Points-- 24, A. Jones, G.B. at Dal., 10/6, (4 td, 0 fg, 0 xp, 0 2pt)
Passing Yards-- 517, Goff, LA-R vs. T.B., 9/29, (45-68, 517, 2 td, 3 int)
Longest Pass-- 92, Darnold, NY-J vs. Dal., 10/13, (to Anderson, Robby, td)
Passing Touchdowns-- 5, L. Jackson, Balt. at Miami, 9/8, (17-20, 324, 5 td, 0 int)
Passing Touchdowns-- 5, Watson, Hou. vs. Atl., 10/6, (28-33, 426, 5 td, 0 int)
Rushing Yards-- 225, Fournette, Jax at Denv., 9/29, (29-225, 0 td)
Rushing Attempts-- 29, Fournette, Jax at Denv., 9/29, (29-225, 0 td)
Rushing Attempts-- 29, Mack, Ind. at K.C., 10/6, (29-132, 0 td)
Longest Rush-- 88, Chubb, Clev. at Balt., 9/29, td
Receptions-- 15, Ekeler, LA-C vs. Denv., 10/6, (15-86, 0 td)
Receiving Yards-- 226, Cooper, Dal. vs. G.B., 10/6, (11-226, 1 td)
Kickoff Return Yards-- 142, Wilson, Cin. at Balt., 10/13, (3-142, 1 td)
Kickoff Returns-- 5, Grant, Miami vs. LA-C, 9/29, (5-112, 0 td)
Kickoff Returns-- 5, Shepherd, G.B. vs. Det., 10/14, (5-87, 0 td)
Longest Kickoff Return-- 100, Agnew, Det. at Phil., 9/22, td
Punt Return Yards-- 75, T. Jones, NY-G vs. Buff., 9/15, (3-75, 0 fc, 0 td)
Punt Returns-- 8, Olszewski, N.E. vs. NY-J, 9/22, (8-44, 1 fc, 0 td)
Longest Punt Return-- 71, Cohen, Chi. at Oak., 10/6
Interceptions-- 2, (10 times in Non-Overtime Games)
Longest Interception Return-- 79, Gipson, Hou. vs. Atl., 10/6, td
Sacks-- 4.0, Barrett, T.B. vs. NY-G, 9/22
Scrimmage Yards-- 245, Fournette, Jax at Denv., 9/29, (Rush 29-225, Rec 2-20)
Longest Punt-- 75, O'Donnell, Chi. at Denv., 9/15
Punts-- 10, Edwards, NY-J at N.E., 9/22, (10-464,
Punts-- 10, Way, Wash. vs. N.E., 10/6, (10-500, 50.0)
Field Goals Made-- 5, Prater, Det. at G.B., 10/14, (5-5, 54 lg)
Longest Field Goal-- 62, Maher, Dal. at NY-J, 10/13
```

300-Yard Passing Games

```
517, Goff, LAR vs. TB 09/29 (45-68, 2 TD)
463, Prescott, DAL vs. GB 10/06 (27-44, 2 TD)
443, Mahomes, KC at OAK 09/15 (30-44, 4 TD)
426, Watson, HOU vs. ATL 10/06 (28-33, 5 TD)
422, Rodgers, GB vs. PHI 09/26 (34-53, 2 TD)
418, Dalton, CIN at SEA 09/08 (35-51, 2 TD)
406, Wilson, SEA vs. NO 09/22 (32-50, 2 TD)
405, Prescott, DAL vs. NYG 09/08 (25-32, 4 TD)
400, Winston, TB vs. CAR 10/13 (30-54, 1 TD)
397, Ryan, ATL vs. TEN 09/29 (35-53, 0 TD)
395, Goff, LAR at SEA 10/03 (29-49, 1 TD)
385, Stafford, DET at ARI 09/08 (ot) (27-45, 3 TD)
385, Winston, TB at LAR 09/29 (28-41, 4 TD)
380, Keenum, WAS at PHI 09/08 (30-44, 3 TD)
380, Winston, TB vs. NYG 09/22 (23-37, 3 TD)
378, Mahomes, KC at JAX 09/08 (25-33, 3 TD)
374, Minshew, JAX at CAR 10/06 (26-44, 2 TD)
374, Mahomes, KC vs. BAL 09/22 (27-37, 3 TD)
370, Brees, NO vs. HOU 09/09 (32-43, 2 TD)
356, Ryan, ATL at ARI 10/13 (30-36, 4 TD)
351, Watson, HOU at LAC 09/22 (25-34, 3 TD)
349, K. Murray, ARI at BAL 09/15 (25-40, 0 TD)
348, Brady, NE at WAS 10/06 (28-42, 3 TD)
342, Mayfield, CLE at BAL 09/29 (20-30, 1 TD)
341, Brady, NE vs. PIT 09/08 (24-36, 3 TD)
340, K. Murray, ARI vs. ATL 10/13 (27-37, 3 TD)
338, Darnold, NYJ vs. DAL 10/13 (23-32, 2 TD)
336, D. Jones, NYG at TB 09/22 (23-36, 2 TD)
334, Brady, NE vs. NYG 10/10 (31-41, 0 TD)
333, Cousins, MIN vs. PHI 10/13 (22-29, 4 TD)
333, Rivers, LAC vs. IND 09/08 (ot) (25-34, 3 TD)
333, Newton, CAR vs. TB 09/12 (25-51, 0 TD)
332, Keenum, WAS vs. CHI 09/23 (30-43, 2 TD)
330, Ryan, ATL at HOU 10/06 (32-46, 3 TD)
325, Mayfield, CLE at NYJ 09/16 (19-35, 1 TD)
324, L. Jackson, BAL at MIA 09/08 (17-20, 5 TD)
321, Mahomes, KC vs. IND 10/06 (22-39, 1 TD)
320, Ryan, ATL vs. PHI 09/15 (27-43, 3 TD)
320, Rivers, LAC vs. PIT 10/13 (26-44, 2 TD)
318, Rivers, LAC vs. HOU 09/22 (31-46, 2 TD)
315, Mahomes, KC at DET 09/29 (24-42, 0 TD)
314, Bridgewater, NO vs. TB 10/06 (26-34, 4 TD)
313, Wentz, PHI vs. WAS 09/08 (28-39, 3 TD)
311, Dalton, CIN vs. SF 09/15 (26-42, 2 TD)
310, Rivers, LAC at MIA 09/29 (24-30, 2 TD)
310, Brissett, IND vs. ATL 09/22 (28-37, 2 TD)
308, K. Murray, ARI vs. DET 09/08 (ot) (29-54, 2 TD) 306, Manning, NYG at DAL 09/08 (30-44, 1 TD)
306, Wentz, PHI at MIN 10/13 (26-40, 2 TD)
306, Cousins, MIN at NYG 10/06 (22-27, 2 TD)
306, Brady, NE vs. NYJ 09/22 (28-42, 2 TD)
304, Ryan, ATL at MIN 09/08 (33-46, 2 TD)
304, Mariota, TEN at JAX 09/19 (23-40, 0 TD)
304, Ryan, ATL at IND 09/22 (29-34, 3 TD)
303, Flacco, DEN vs. JAX 09/29 (22-38, 3 TD)
```

300, Wilson, SEA at PIT 09/15 (29-35, 3 TD)

```
100-Yard Receiving Games
226, Cooper, DAL vs. GB 10/06 (11 rec., 1 TD)
217, Fuller, HOU vs. ATL 10/06 (14 rec., 3 TD)
198, Watkins, KC at JAX 09/08 (9 rec., 3 TD)
190, M. Evans, TB vs. NYG 09/22 (8 rec., 3 TD)
183, K. Allen, LAC vs. HOU 09/22 (13 rec., 2 TD)
182, Thomas, NO vs. TB 10/06 (11 rec., 2 TD)
180, D. Adams, GB vs. PHI 09/26 (10 rec., 0 TD)
172, Godwin, TB at LAR 09/29 (12 rec., 2 TD)
172, Robinson, KC at OAK 09/15 (6 rec., 2 TD)
167, Landry, CLE at BAL 09/29 (8 rec., 0 TD)
167, Diggs, MIN vs. PHI 10/13 (7 rec., 3 TD)
164, Woods, LAR vs. TB 09/29 (13 rec., 0 TD)
164, Chark, JAX at CAR 10/06 (8 rec., 2 TD)
161, Beckham, CLE at NYJ 09/16 (6 rec., 1 TD)
158, Gallup, DAL vs. NYG 09/08 (7 rec., 0 TD)
158, Ross, CIN at SEA 09/08 (7 rec., 2 TD)
154, D. Jackson, PHI vs. WAS 09/08 (8 rec., 2 TD)
154, Lockett, SEA vs. NO 09/22 (11 rec., 1 TD)
151, Godwin, TB vs. CAR 10/13 (10 rec., 0 TD)
147, M. Brown, BAL at MIA 09/08 (4 rec., 2 TD)
146, Chark, JAX vs. KC 09/08 (4 rec., 1 TD)
136, Everett, LAR at SEA 10/03 (7 rec., 0 TD)
134, Waller, OAK at MIN 09/22 (13 rec., 0 TD)
131, Hockenson, DET at ARI 09/08 (ot) (6 rec., 1 TD)
130, Thielen, MIN at NYG 10/06 (7 rec., 2 TD)
130, Hooper, ATL vs. TEN 09/29 (9 rec., 0 TD)
128, J. Jones, ATL at IND 09/22 (8 rec., 1 TD)
125, R. Anderson, NYJ vs. DAL 10/13 (5 rec., 1 TD)
125, Godwin, TB at NO 10/06 (7 rec., 2 TD)
125, McLaurin, WAS at PHI 09/08 (5 rec., 1 TD)
123, K. Allen, LAC vs. IND 09/08 (ot) (8 rec., 1 TD)
123, Brown, BUF at NYJ 09/08 (7 rec., 1 TD)
123, Thomas, NO vs. HOU 09/09 (10 rec., 0 TD)
123, T. Boyd, CIN vs. ARI 10/06 (10 rec., 1 TD)
122, T. Boyd, CIN vs. SF 09/15 (10 rec., 0 TD)
121, Golladay, DET at GB 10/14 (5 rec., 0 TD)
121, C. Kupp, LAR vs. TB 09/29 (9 rec., 1 TD)
121, Godwin, TB at CAR 09/12 (8 rec., 1 TD)
120, Sutton, DEN at OAK 09/09 (7 rec., 0 TD)
120, C. Kupp, LAR vs. NO 09/15 (5 rec., 0 TD)
117, Hooper, ATL at ARI 10/13 (8 rec., 1 TD)
117, C. Kupp, LAR at SEA 10/03 (9 rec., 1 TD)
117, Golladay, DET vs. LAC 09/15 (8 rec., 1 TD)
116, Engram, NYG at DAL 09/08 (11 rec., 1 TD)
114, Kirk, ARI at BAL 09/15 (6 rec., 0 TD)
113, Gallup, DAL vs. GB 10/06 (7 rec., 1 TD)
113, Engram, NYG at TB 09/22 (6 rec., 1 TD)
113, Fitzgerald, ARI vs. DET 09/08 (ot) (8 rec., 1 TD)
113, Edelman, NE vs. NYG 10/10 (9 rec., 0 TD)
112, Ross, CIN vs. SF 09/15 (4 rec., 1 TD)
112, Andrews, BAL vs. ARI 09/15 (8 rec., 1 TD)
112, Cooks, LAR at CLE 09/22 (8 rec., 0 TD)
111, Hopkins, HOU at NO 09/09 (8 rec., 2 TD)
110, Edelman, NE at WAS 10/06 (8 rec., 1 TD)
110, Olsen, CAR vs. TB 09/12 (6 rec., 0 TD)
108, J. Jones, ATL at ARI 10/13 (8 rec., 0 TD)
108, Diggs, MIN at CHI 09/29 (7 rec., 0 TD)
108, Andrews, BAL at MIA 09/08 (8 rec., 1 TD)
    Kelce, KC at OAK 09/15 (7 rec., 1 TD)
107, Agholor, PHI at ATL 09/15 (8 rec., 1 TD)
106, D. Adams, GB vs. MIN 09/15 (7 rec., 0 TD)
106, Cooper, DAL vs. NYG 09/08 (6 rec., 1 TD)
106, J. Jones, ATL vs. PHI 09/15 (5 rec., 2 TD)
105, Ridley, ATL vs. PHI 09/15 (8 rec., 1 TD)
105, Williams, OAK vs. DEN 09/09 (6 rec., 1 TD)
104, Amendola, DET at ARI 09/08 (ot) (7 rec., 1
104, Sanders, DEN vs. JAX 09/29 (5 rec., 0 TD)
104, Fitzgerald, ARI at BAL 09/15 (5 rec., 0 TD)
103, Pringle, KC vs. IND 10/06 (6 rec., 1 TD)
103, Kittle, SF at LAR 10/13 (8 rec., 0 TD)
102, Tate, NYG at NE 10/10 (6 rec., 1 TD)
102, Robinson, CHI vs. GB 09/05 (7 rec., 0 TD)
101, Beckham, CLE vs. SEA 10/13 (6 rec., 0 TD)
101, M. Jones, DET at PHI 09/22 (6 rec., 1 TD)
101, Ginn, NO vs. HOU 09/09 (7 rec., 0 TD)
101, C. Kupp, LAR at CLE 09/22 (11 rec., 2 TD)
100, S. Shepard, NYG at TB 09/22 (7 rec., 1 TD)
100, McLaurin, WAS at MIA 10/13 (4 rec., 2 TD)
100, A. Brown, TEN at CLE 09/08 (3 rec., 0 TD)
100, Henry, LAC vs. PIT 10/13 (8 rec., 2 TD)
```

100-Yard Rushing Games

225, Fournette, JAX at DEN 09/29 (29 att., 0 TD) 176, McCaffrey, CAR vs. JAX 10/06 (19 att., 2 TD) 174, Mack, IND at LAC 09/08 (ot) (25 att., 1 TD) 165, Chubb, CLE at BAL 09/29 (20 att., 3 TD) 154, Cook, MIN at GB 09/15 (20 att., 1 TD) 153, McCaffrey, CAR at ARI 09/22 (24 att., 1 TD) 152, L. Jackson, BAL vs. CIN 10/13 (19 att., 1 TD) 132, Mack, IND at KC 10/06 (29 att., 0 TD) 132, Cook, MIN at NYG 10/06 (21 att., 0 TD) 128, McCaffrey, CAR vs. LAR 09/08 (19 att., 2 TD) 125, Elliott, DAL vs. MIA 09/22 (19 att., 0 TD) 125, K. Johnson, DET vs. KC 09/29 (26 att., 0 TD) 124, Carson, SEA at CLE 10/13 (24 att., 1 TD) 123, Jacobs, OAK vs. CHI 10/06 (26 att., 2 TD) 122, Chubb, CLE vs. SEA 10/13 (20 att., 2 TD) 121, Breida, SF at CIN 09/15 (12 att., 0 TD) 120, L. Jackson, BAL vs. ARI 09/15 (16 att., 0 TD) 120, Barkley, NYG at DAL 09/08 (11 att., 0 TD) 118, Carson, SEA vs. LAR 10/03 (27 att., 0 TD) 118, Peterson, WAS at MIA 10/13 (23 att., 0 TD) 116, A. Jones, GB vs. MIN 09/15 (23 att., 1 TD) 116, Hyde, HOU at KC 10/13 (26 att., 1 TD) 114, Breida, SF vs. CLE 10/07 (11 att., 1 TD) 114, Lindsay, DEN at LAC 10/06 (15 att., 1 TD) 111, Cook, MIN vs. ATL 09/08 (21 att., 2 TD) 111, Elliott, DAL at WAS 09/15 (23 att., 1 TD) 110, Cook, MIN vs. OAK 09/22 (16 att., 1 TD) 109, Gore, BUF vs. NE 09/29 (17 att., 0 TD) 108, Fournette, JAX at CAR 10/06 (23 att., 1 TD) 107, Ingram, BAL at MIA 09/08 (14 att., 2 TD) 107, A. Jones, GB at DAL 10/06 (19 att., 4 TD) 107, Barkley, NYG vs. BUF 09/15 (18 att., 1 TD) 105, Elliott, DAL at NYJ 10/13 (28 att., 1 TD) 104, J. Williams, GB vs. DET 10/14 (14 att., 0 TD) 104, Carson, SEA at ARI 09/29 (22 att., 0 TD) 103, Pollard, DAL vs. MIA 09/22 (13 att., 1 TD)

103, Ingram, BAL at KC 09/22 (16 att., 3 TD) 100, Henry, TEN at ATL 09/29 (27 att., 0 TD) $^{\circ}$

WEEK 6 / THROUGH MONDAY	, OCTO	SER 14	<u>, 2019</u>			
NFL / LEADING PASSERS						
<u> </u>			Pct	Avg	Pct	Pct Rating
Player, Team		Comp	-	Gain TD	TD Long Int	Int Points
Wilson, Sea.	189		72.5 1704	9.02 14	7.4 54 0	0.0 124.7
Mahomes, K.C.	230		63.9 2104		6.1 83t 1	0.4 111.9
Cousins, Min.	155		69.7 1374	8.86 9	5.8 62t 3	1.9 108.4
Watson, Hou.	201		69.7 1644	8.18 12	6.0 54 3	1.5 107.9
Allen, Car.	122		65.6 901	7.39 7	5.7 52t 0	0.0 106.6
Prescott, Dal.	211		69.7 1883	8.92 11	5.2 62 6	2.8 102.9
Ryan, Atl.	258		72.1 2011	7.79 15	5.8 54t 7	2.7 102.7
Rudolph, Pit.	94		67.0 646	6.87 7	7.4 76t 2	2.1 102.5
Stafford, Det.	173		61.3 1387	8.02 9	5.2 66 2	1.2 99.1
Bridgewater, N.O.	157		69.4 1089	6.94 7	4.5 42 2	1.3 98.4
Darnold, NY-J	73		69.9 513	7.03 3	4.1 92t 1	1.4 97.6
Brady, N.E.	228		65.4 1743	7.64 10	4.4 58t 3	1.3 97.5
*Minshew, Jac.	194		63.9 1442	7.43 9	4.6 69 2	1.0 97.5
Carr, Oak.	161		73.3 1117	6.94 6	3.7 43 3	1.9 96.7
L. Jackson, Bal.	195		65.1 1507	7.73 11	5.6 83t 5	2.6 96.7
Garoppolo, S.F.	146		69.9 1163	7.97 7	4.8 45 5	3.4 95.2
Brissett, Ind.	167		64.7 1062		6.0 48t 3	1.8 94.9
Keenum, Was.	160		65.6 1136		5.6 69t 4	2.5 94.7
Wentz, Phi.	214	131	61.2 1458	6.81 12	5.6 53t 3	1.4 94.3
Rodgers, G.B.	219		62.6 1590		3.7 58 2	0.9 92.8
Mariota, Ten.	159		59.1 1179	7.42 7	4.4 75t 2	1.3 91.7
Rivers, LA-C	238		66.8 1785	7.50 9	3.8 55t 6	2.5 91.1
*K. Murray, Ariz	238		64.3 1664	6.99 7	2.9 58 4	1.7 87.6
Flacco, Den.	196	130	66.3 1435	7.32 6	3.1 70t 5	2.6 87.4
Winston, T.B.	220	132	60.0 1771	8.05 12	5.5 67t 10	4.5 84.9
Dalton, Cin.	243	150	61.7 1647	6.78 7	2.9 66t 5	2.1 82.8
Trubisky, Chi.	106	69	65.1 588	5.55 3	2.8 36t 2	1.9 81.0
Goff, LA-R	246	153	62.2 1727	7.02 7	2.8 66 7	2.8 80.8
Manning, NY-G	89	56	62.9 556	6.25 2	2.2 43 2	2.2 78.7
Allen, Buf.	163	102	62.6 1122	6.88 5	3.1 51 7	4.3 75.2
*D. Jones, NY-G	140	85	60.7 921	6.58 5	3.6 75t 6	4.3 74.1
Newton, Car.	89	50	56.2 572	6.43 0	0.0 44 1	1.1 71.0
Mayfield, Cle.	198	112	56.6 1496	7.56 5	2.5 89t 11	5.6 66.0
Falk, NY-J	73	47	64.4 416	5.70 0	0.0 36 3	4.1 62.4
R. Fitzpatrick, Mia.	70	39	55.7 435	6.21 2	2.9 49 4	5.7 60.1
Rosen, Mia.	109	58	53.2 567	5.20 1	0.9 40 5	4.6 52.0
MET / TEXPINO DICCEDO	DANTEC					
NFL / LEADING PASSERS,	RANKS		Pct	Avg	Pct	Pct Rating
NFL / LEADING PASSERS, Player, Team		Comp		Avg Gain TD	Pct TD Long Int	Pct Rating Int Points
		Comp		_		_
Player, Team	Att	_	Comp Yds	Gain TD	TD Long Int	Int Points
Player, Team Wilson, Sea.	Att 17	10t	Comp Yds 2 8	Gain TD 2 2t	TD Long Int 2 1t	Int Points 1t 1
Player, Team Wilson, Sea. Mahomes, K.C. Cousins, Min.	Att 17 6	10t 7t	Comp Yds 2 8 22 1	Gain TD 2 2t 1 2t	TD Long Int 2 1t 3 3t 7 14t	Int Points 1t 1 3 2
Player, Team Wilson, Sea. Mahomes, K.C.	Att 17 6 25	10t 7t 20t	Comp Yds 2 8 22 1 6 19	Gain TD 2 2t 1 2t 4 11t	TD Long Int 2 1t 3 3t 7 14t 5 14t	Int Points 1t 1 3 2 18 3 13 4
Player, Team Wilson, Sea. Mahomes, K.C. Cousins, Min. Watson, Hou. Allen, Car.	Att 17 6 25 12	10t 7t 20t 9	Comp Yds 2 8 22 1 6 19 8 11	Gain TD 2 2t 1 2t 4 11t 5 4t	TD Long Int 2 1t 3 3t 7 14t 5 14t	Int Points 1t 1 3 2 18 3 13 4
Player, Team Wilson, Sea. Mahomes, K.C. Cousins, Min. Watson, Hou. Allen, Car. Prescott, Dal.	Att 17 6 25 12 28	10t 7t 20t 9 28	Comp Yds 2 8 22 1 6 19 8 11 14 28	Gain TD 2 2t 1 2t 4 11t 5 4t 16 17t	TD Long Int 2 1t 3 3t 7 14t 5 14t 8 1t	Int Points 1t 1 3 2 18 3 13 4 1t 5
Player, Team Wilson, Sea. Mahomes, K.C. Cousins, Min. Watson, Hou. Allen, Car.	Att 17 6 25 12 28 11	10t 7t 20t 9 28 7t	Comp Yds 2 8 22 1 6 19 8 11 14 28 7 3	Gain TD 2 2t 1 2t 4 11t 5 4t 16 17t 3 7t	TD Long Int 2 1t 3 3t 7 14t 5 14t 8 1t 13 29t	Int Points 1t
Player, Team Wilson, Sea. Mahomes, K.C. Cousins, Min. Watson, Hou. Allen, Car. Prescott, Dal. Ryan, Atl. Rudolph, Pit.	Att 17 6 25 12 28 11	10t 7t 20t 9 28 7t 1	Comp Yds 2 8 22 1 6 19 8 11 14 28 7 3 3 2	Gain TD 2 2t 1 2t 4 11t 5 4t 16 17t 3 7t 9 1 26 17t	TD Long Int 2 1t 3 3t 7 14t 5 14t 8 1t 13 29t 6 32t	Int Points 1t
Player, Team Wilson, Sea. Mahomes, K.C. Cousins, Min. Watson, Hou. Allen, Car. Prescott, Dal. Ryan, Atl. Rudolph, Pit. Stafford, Det.	Att 17 6 25 12 28 11 1	10t 7t 20t 9 28 7t 1	Comp Yds 2 8 22 1 6 19 8 11 14 28 7 3 3 2 10 29	Gain TD 2 2t 1 2t 4 11t 5 4t 16 17t 3 7t 9 1 26 17t 7 11t	TD Long Int 2 1t 3 3t 7 14t 5 14t 8 1t 13 29t 6 32t 1 6t	Int Points 1t 1 3 2 18 3 13 4 1t 5 27 6 26 7 20 8 7 9
Player, Team Wilson, Sea. Mahomes, K.C. Cousins, Min. Watson, Hou. Allen, Car. Prescott, Dal. Ryan, Atl. Rudolph, Pit. Stafford, Det. Bridgewater, N.O.	Att 17 6 25 12 28 11 1 31	10t 7t 20t 9 28 7t 1 30 22	Comp Yds 2 8 22 1 6 19 8 11 14 28 7 3 3 2 10 29 28 18	Gain TD 2 2t 1 2t 4 11t 5 4t 16 17t 3 7t 9 1 26 17t	TD Long Int 2 1t 3 3t 7 14t 5 14t 8 1t 13 29t 6 32t 1 6t 14 6t	Int Points 1t 1 3 2 18 3 13 4 1t 5 27 6 26 7 20 8 7 9
Player, Team Wilson, Sea. Mahomes, K.C. Cousins, Min. Watson, Hou. Allen, Car. Prescott, Dal. Ryan, Atl. Rudolph, Pit. Stafford, Det. Bridgewater, N.O. Darnold, NY-J	Att 17 6 25 12 28 11 1 31 18 24	10t 7t 20t 9 28 7t 1 30 22	Comp Yds 2 8 22 1 6 19 8 11 14 28 7 3 3 2 10 29 28 18 9 25	Gain TD 2 2t 1 2t 4 11t 5 4t 16 17t 3 7t 9 1 26 17t 7 11t 24 17t	TD Long Int 2 1t 3 3t 7 14t 5 14t 8 1t 13 29t 6 32t 1 6t 14 6t 17 6t	Int Points 1t 1 3 2 18 3 13 4 1t 5 27 6 26 7 20 8 7 9 9 10
Player, Team Wilson, Sea. Mahomes, K.C. Cousins, Min. Watson, Hou. Allen, Car. Prescott, Dal. Ryan, Atl. Rudolph, Pit. Stafford, Det. Bridgewater, N.O. Darnold, NY-J Brady, N.E.	Att 17 6 25 12 28 11 1 31 18 24 34t	10t 7t 20t 9 28 7t 1 30 22 19	Comp Yds 2 8 22 1 6 19 8 11 14 28 7 3 3 2 10 29 28 18 9 25 4t 34	Gain TD 2 2t 1 2t 4 11t 5 4t 16 17t 3 7t 9 1 26 17t 7 11t 24 17t 20 30t 11 9t	TD Long Int 2 1t 3 3t 7 14t 5 14t 8 1t 13 29t 6 32t 1 6t 14 6t 17 6t 20 3t	Int Points 1t 1 3 2 18 3 13 4 1t 5 27 6 26 7 20 8 7 9 9 10 11 11 10 12
Player, Team Wilson, Sea. Mahomes, K.C. Cousins, Min. Watson, Hou. Allen, Car. Prescott, Dal. Ryan, Atl. Rudolph, Pit. Stafford, Det. Bridgewater, N.O. Darnold, NY-J Brady, N.E. *Minshew, Jac.	Att 17 6 25 12 28 11 1 31 18 24 34t 7	10t 7t 20t 9 28 7t 1 30 22 19 33 6	Comp Yds 2 8 22 1 6 19 8 11 14 28 7 3 3 2 10 29 28 18 9 25 4t 34 15 6	Gain TD 2 2t 1 2t 4 11t 5 4t 16 17t 3 7t 9 1 26 17t 7 11t 24 17t 20 30t	TD Long Int 2 1t 3 3t 7 14t 5 14t 8 1t 13 29t 6 32t 1 6t 14 6t 17 6t 20 3t 19 14t	Int Points 1t 1 3 2 18 3 13 4 1t 5 27 6 26 7 20 8 7 9 9 10 11 11 10 12
Player, Team Wilson, Sea. Mahomes, K.C. Cousins, Min. Watson, Hou. Allen, Car. Prescott, Dal. Ryan, Atl. Rudolph, Pit. Stafford, Det. Bridgewater, N.O. Darnold, NY-J Brady, N.E. *Minshew, Jac. Carr, Oak.	Att 17 6 25 12 28 11 1 31 18 24 34t 7	10t 7t 20t 9 28 7t 1 30 22 19 33 6	Comp Yds 2 8 22 1 6 19 8 11 14 28 7 3 3 2 10 29 28 18 9 25 4t 34 15 6 21 16 1 24	Gain TD 2 2t 1 2t 4 11t 5 4t 16 17t 3 7t 9 1 26 17t 7 11t 24 17t 20 30t 11 9t 14 11t 23 25t	TD Long Int 2 1t 3 3t 7 14t 5 14t 8 1t 13 29t 6 32t 1 6t 14 6t 17 6t 20 3t 19 14t 16 6t 22 14t	Int Points 1t 1 3 2 18 3 13 4 1t 5 27 6 26 7 20 8 7 9 9 10 11 11 10 12 5 13 16 14
Player, Team Wilson, Sea. Mahomes, K.C. Cousins, Min. Watson, Hou. Allen, Car. Prescott, Dal. Ryan, Atl. Rudolph, Pit. Stafford, Det. Bridgewater, N.O. Darnold, NY-J Brady, N.E. *Minshew, Jac. Carr, Oak. L. Jackson, Bal.	Att 17 6 25 12 28 11 1 31 18 24 7 7 16 21 15	10t 7t 20t 9 28 7t 1 30 22 19 33 6 16 17	Comp Yds 2 8 22 1 6 19 8 11 14 28 7 3 3 2 10 29 28 18 9 25 4t 34 15 6 21 16 1 24 16 13	Gain TD 2 2t 1 2t 4 11t 5 4t 16 17t 3 7t 9 1 26 17t 7 11t 24 17t 20 30t 11 9t 14 11t 23 25t 10 7t	TD Long Int 2 1t 3 3t 7 14t 5 14t 8 1t 13 29t 6 32t 1 6t 14 6t 17 6t 20 3t 19 14t 16 6t 22 14t 9 24t	Int Points 1t
Player, Team Wilson, Sea. Mahomes, K.C. Cousins, Min. Watson, Hou. Allen, Car. Prescott, Dal. Ryan, Atl. Rudolph, Pit. Stafford, Det. Bridgewater, N.O. Darnold, NY-J Brady, N.E. *Minshew, Jac. Carr, Oak. L. Jackson, Bal. Garoppolo, S.F.	Att 17 6 25 12 28 11 1 31 18 24 34t 7 16 21 15 26	10t 7t 20t 9 28 7t 1 30 22 19 33 6 16 17 15 24t	Comp Yds 2 8 22 1 6 19 8 11 14 28 7 3 3 2 10 29 28 18 9 25 4t 34 15 6 21 16 1 24 16 13 4t 21	Gain TD 2 2t 1 2t 4 11t 5 4t 16 17t 3 7t 9 1 26 17t 7 11t 24 17t 20 30t 11 9t 14 11t 23 25t 10 7t 8 17t	TD Long Int 2 1t 3 3t 7 14t 5 14t 8 1t 13 29t 6 32t 1 6t 14 6t 17 6t 20 3t 19 14t 16 6t 22 14t 9 24t 15 24t	Int Points 1t 1 3 2 18 3 13 4 1t 5 27 6 26 7 20 8 7 9 9 10 11 11 10 12 5 13 16 14 25 15 29 16
Player, Team Wilson, Sea. Mahomes, K.C. Cousins, Min. Watson, Hou. Allen, Car. Prescott, Dal. Ryan, Atl. Rudolph, Pit. Stafford, Det. Bridgewater, N.O. Darnold, NY-J Brady, N.E. *Minshew, Jac. Carr, Oak. L. Jackson, Bal. Garoppolo, S.F. Brissett, Ind.	Att 17 6 25 12 28 11 1 31 18 24 34t 7 16 21 15 26 19	10t 7t 20t 9 28 7t 1 30 22 19 33 6 16 17 15 24t 20t	Comp Yds 2 8 22 1 6 19 8 11 14 28 7 3 3 2 10 29 28 18 9 25 4t 34 15 6 21 16 1 24 16 13 4t 21 18 26	Gain TD 2 2t 1 2t 4 11t 5 4t 16 17t 3 7t 9 1 26 17t 7 11t 24 17t 20 30t 11 9t 14 11t 23 25t 10 7t 8 17t 31 9t	TD Long Int 2	Int Points 1t 1 3 2 18 3 13 4 1t 5 27 6 26 7 20 8 7 9 9 10 11 11 10 12 5 13 16 14 25 15 29 16 15 17
Player, Team Wilson, Sea. Mahomes, K.C. Cousins, Min. Watson, Hou. Allen, Car. Prescott, Dal. Ryan, Atl. Rudolph, Pit. Stafford, Det. Bridgewater, N.O. Darnold, NY-J Brady, N.E. *Minshew, Jac. Carr, Oak. L. Jackson, Bal. Garoppolo, S.F. Brissett, Ind. Keenum, Was.	Att 17 6 25 12 28 11 1 31 18 24 34t 7 16 21 15 26 19 22	10t 7t 20t 9 28 7t 1 30 22 19 33 6 16 17 15 24t 20t 23	Comp Yds 2 8 22 1 6 19 8 11 14 28 7 3 3 2 10 29 28 18 9 25 4t 34 15 6 21 16 1 24 16 13 4t 21 18 26 13 22	Gain TD 2 2t 1 2t 4 11t 5 4t 16 17t 3 7t 9 1 26 17t 7 11t 24 17t 20 30t 11 9t 14 11t 23 25t 10 7t 8 17t 31 9t 19 11t	TD Long Int 2 1t 3 3t 7 14t 5 14t 8 1t 13 29t 6 32t 1 6t 14 6t 17 6t 20 3t 19 14t 16 6t 22 14t 9 24t 15 24t 4 14t 10 21t	Int Points 1t 1 3 2 18 3 13 4 1t 5 27 6 26 7 20 8 7 9 9 10 11 11 10 12 5 13 16 14 25 15 29 16 15 17 22 18
Player, Team Wilson, Sea. Mahomes, K.C. Cousins, Min. Watson, Hou. Allen, Car. Prescott, Dal. Ryan, Atl. Rudolph, Pit. Stafford, Det. Bridgewater, N.O. Darnold, NY-J Brady, N.E. *Minshew, Jac. Carr, Oak. L. Jackson, Bal. Garoppolo, S.F. Brissett, Ind. Keenum, Was. Wentz, Phi.	Att 17 6 25 12 28 11 1 31 18 24 34t 7 16 21 15 26 19 22 10	10t 7t 20t 9 28 7t 1 30 22 19 33 6 16 17 15 24t 20t 23	Comp Yds 2 8 22 1 6 19 8 11 14 28 7 3 3 2 10 29 28 18 9 25 4t 34 15 6 21 16 1 24 16 13 4t 21 18 26 13 22 29 15	Gain TD 2 2t 1 2t 4 11t 5 4t 16 17t 3 7t 9 1 26 17t 7 11t 24 17t 20 30t 11 9t 14 11t 23 25t 10 7t 8 17t 31 9t 19 11t 27 4t	TD Long Int 2	Int Points 1t 1 3 2 18 3 13 4 1t 5 27 6 26 7 20 8 7 9 9 10 11 11 10 12 5 13 16 14 25 15 29 16 15 17 22 18 12 19
Player, Team Wilson, Sea. Mahomes, K.C. Cousins, Min. Watson, Hou. Allen, Car. Prescott, Dal. Ryan, Atl. Rudolph, Pit. Stafford, Det. Bridgewater, N.O. Darnold, NY-J Brady, N.E. *Minshew, Jac. Carr, Oak. L. Jackson, Bal. Garoppolo, S.F. Brissett, Ind. Keenum, Was. Wentz, Phi. Rodgers, G.B.	Att 17 6 25 12 28 11 1 31 18 24 34t 7 16 21 15 26 19 22 10 9	10t 7t 20t 9 28 7t 1 30 22 19 33 6 16 17 15 24t 20t 23 13	Comp Yds 2 8 22 1 6 19 8 11 14 28 7 3 2 10 29 28 18 9 25 4t 34 15 6 21 16 1 24 16 13 4t 21 18 26 13 22 29 15 25 12	Gain TD 2 2t 1 2t 4 11t 5 4t 16 17t 3 7t 9 1 26 17t 7 11t 24 17t 20 30t 11 9t 14 11t 23 25t 10 7t 8 17t 31 9t 19 11t 27 4t 18 16	TD Long Int 2	Int Points 1t 1 3 2 18 3 13 4 1t 5 27 6 26 7 20 8 7 9 9 10 11 11 10 12 5 13 16 14 25 15 29 16 15 17 22 18 12 19 4 20
Player, Team Wilson, Sea. Mahomes, K.C. Cousins, Min. Watson, Hou. Allen, Car. Prescott, Dal. Ryan, Atl. Rudolph, Pit. Stafford, Det. Bridgewater, N.O. Darnold, NY-J Brady, N.E. *Minshew, Jac. Carr, Oak. L. Jackson, Bal. Garoppolo, S.F. Brissett, Ind. Keenum, Was. Wentz, Phi. Rodgers, G.B. Mariota, Ten.	Att 17 6 25 12 28 11 1 31 18 24 34t 7 16 21 15 26 19 22 10 9 23	10t 7t 20t 9 28 7t 1 30 22 19 33 6 16 17 15 24t 20t 23 13	Comp Yds 2 8 22 1 6 19 8 11 14 28 7 3 3 2 10 29 28 18 9 25 4t 34 15 6 21 16 1 24 16 13 4t 21 18 26 13 22 29 15 25 12 32 20	Gain TD 2 2t 1 2t 4 11t 5 4t 16 17t 3 7t 9 1 26 17t 7 11t 24 17t 20 30t 11 9t 14 11t 23 25t 10 7t 8 17t 31 9t 19 11t 27 4t 18 16 15 17t	TD Long Int 2	Int Points 1t 1 3 2 18 3 13 4 1t 5 27 6 26 7 20 8 7 9 9 10 11 11 10 12 5 13 16 14 25 15 29 16 15 17 22 18 12 19 4 20 8 21
Player, Team Wilson, Sea. Mahomes, K.C. Cousins, Min. Watson, Hou. Allen, Car. Prescott, Dal. Ryan, Atl. Rudolph, Pit. Stafford, Det. Bridgewater, N.O. Darnold, NY-J Brady, N.E. *Minshew, Jac. Carr, Oak. L. Jackson, Bal. Garoppolo, S.F. Brissett, Ind. Keenum, Was. Wentz, Phi. Rodgers, G.B. Mariota, Ten. Rivers, LA-C	Att 17 6 25 12 28 11 1 31 18 24 7 7 16 21 15 26 19 22 10 9 23 4t	10t 7t 20t 9 28 7t 1 30 22 19 33 6 16 17 15 24t 20t 23 13 10t 26 2	Comp Yds 2 8 22 1 6 19 8 11 14 28 7 3 3 2 10 29 28 18 9 25 4t 34 15 6 21 16 1 24 16 13 4t 21 18 26 13 22 29 15 25 12 32 20 11 4	Gain TD 2 2t 1 2t 4 11t 5 4t 16 17t 3 7t 9 1 26 17t 7 11t 24 17t 20 30t 11 9t 14 11t 23 25t 10 7t 8 17t 31 9t 19 11t 27 4t 18 16 15 17t 13 11t	TD Long Int 2	Int Points 1t
Player, Team Wilson, Sea. Mahomes, K.C. Cousins, Min. Watson, Hou. Allen, Car. Prescott, Dal. Ryan, Atl. Rudolph, Pit. Stafford, Det. Bridgewater, N.O. Darnold, NY-J Brady, N.E. *Minshew, Jac. Carr, Oak. L. Jackson, Bal. Garoppolo, S.F. Brissett, Ind. Keenum, Was. Wentz, Phi. Rodgers, G.B. Mariota, Ten. Rivers, LA-C *K. Murray, Ariz	Att 17 6 25 12 28 11 1 31 18 24 34t 7 7 16 21 15 26 19 22 10 9 23 4t 4t	10t 7t 20t 9 28 7t 1 30 22 19 33 6 16 17 15 24t 20t 23 13	Comp Yds 2 8 22 1 6 19 8 11 14 28 7 3 3 2 10 29 28 18 9 25 4t 34 15 6 21 16 1 24 16 13 4t 21 18 26 13 22 29 15 25 12 32 20 11 4 20 9	Gain TD 2 2t 1 2t 4 11t 5 4t 16 17t 3 7t 9 1 26 17t 7 11t 24 17t 20 30t 11 9t 14 11t 23 25t 10 7t 8 17t 31 9t 19 11t 27 4t 18 16 15 17t 13 11t 22 17t	TD Long Int 2	Int Points 1t
Player, Team Wilson, Sea. Mahomes, K.C. Cousins, Min. Watson, Hou. Allen, Car. Prescott, Dal. Ryan, Atl. Rudolph, Pit. Stafford, Det. Bridgewater, N.O. Darnold, NY-J Brady, N.E. *Minshew, Jac. Carr, Oak. L. Jackson, Bal. Garoppolo, S.F. Brissett, Ind. Keenum, Was. Wentz, Phi. Rodgers, G.B. Mariota, Ten. Rivers, LA-C *K. Murray, Ariz Flacco, Den.	Att 17 6 25 12 28 11 1 131 18 24 34t 7 16 21 15 26 19 22 10 9 23 4t 4t 14	10t 7t 20t 9 28 7t 1 30 22 19 33 6 16 17 15 24t 20t 23 13 10t 26 2 3t	Comp Yds 2 8 22 1 6 19 8 11 14 28 7 3 3 2 10 29 28 18 9 25 4t 34 15 6 21 16 1 24 16 13 4t 21 18 26 13 22 29 15 25 12 32 20 11 4 20 9 12 17	Gain TD 2 2t 1 2t 4 11t 5 4t 16 17t 3 7t 9 1 26 17t 7 11t 24 17t 20 30t 11 9t 14 11t 23 25t 10 7t 8 17t 31 9t 19 11t 27 4t 18 16 15 17t 13 11t 22 17t 17 25t	TD Long Int 2	Int Points 1t
Player, Team Wilson, Sea. Mahomes, K.C. Cousins, Min. Watson, Hou. Allen, Car. Prescott, Dal. Ryan, Atl. Rudolph, Pit. Stafford, Det. Bridgewater, N.O. Darnold, NY-J Brady, N.E. *Minshew, Jac. Carr, Oak. L. Jackson, Bal. Garoppolo, S.F. Brissett, Ind. Keenum, Was. Wentz, Phi. Rodgers, G.B. Mariota, Ten. Rivers, LA-C *K. Murray, Ariz Flacco, Den. Winston, T.B.	Att 17 6 25 12 28 11 1 31 18 24 34t 7 16 21 15 26 19 22 10 9 23 4t 4t 14 8	10t 7t 20t 9 28 7t 1 30 22 19 33 6 16 17 15 24t 20t 23 10t 26 31 10t 26 31 41 41 41 41 41 41 41 41 41 41 41 41 41	Comp Yds 2 8 22 1 6 19 8 11 14 28 7 3 3 2 10 29 28 18 9 25 4t 34 15 6 21 16 1 24 16 13 4t 21 18 26 13 22 29 15 25 12 32 20 11 4 20 9 12 17 31 5	Gain TD 2 2t 1 2t 4 11t 5 4t 16 17t 3 7t 9 1 26 17t 7 11t 24 17t 20 30t 11 9t 14 11t 23 25t 10 7t 8 17t 31 9t 19 11t 27 4t 18 16 15 17t 13 11t 22 17t 17 25t 6 4t	TD Long Int 2	Int Points 1t 1 3 2 18 3 13 4 1t 5 27 6 26 7 20 8 7 9 9 10 11 11 10 12 5 13 16 14 25 15 29 16 15 17 22 18 12 19 4 20 8 21 23 22 14 23 24 24 33 25
Player, Team Wilson, Sea. Mahomes, K.C. Cousins, Min. Watson, Hou. Allen, Car. Prescott, Dal. Ryan, Atl. Rudolph, Pit. Stafford, Det. Bridgewater, N.O. Darnold, NY-J Brady, N.E. *Minshew, Jac. Carr, Oak. L. Jackson, Bal. Garoppolo, S.F. Brissett, Ind. Keenum, Was. Wentz, Phi. Rodgers, G.B. Mariota, Ten. Rivers, LA-C *K. Murray, Ariz Flacco, Den. Winston, T.B. Dalton, Cin.	Att 17 6 25 12 28 11 1 31 18 24 34t 7 16 15 26 19 22 10 9 23 4t 4t 14 8 3	10t 7t 20t 9 28 7t 1 30 22 19 33 6 16 17 15 24t 20t 23 13 10t 26 2 3t 14 12 5	Comp Yds 2 8 22 1 6 19 8 11 14 28 7 3 3 2 10 29 28 18 9 25 4t 34 15 6 21 16 1 24 16 13 4t 21 18 26 13 22 29 15 25 12 32 20 11 4 20 9 12 17 31 5 27 10	Gain TD 2 2t 1 2t 4 11t 5 4t 16 17t 3 7t 9 1 26 17t 7 11t 24 17t 20 30t 11 9t 14 11t 23 25t 10 7t 8 17t 31 9t 19 11t 27 4t 18 16 15 17t 13 11t 22 17t 17 25t 6 4t 28 17t	TD Long Int 2	Int Points 1t 1 3 2 18 3 13 4 1t 5 27 6 26 7 20 8 7 9 9 10 11 11 10 12 5 13 16 14 25 15 29 16 15 17 22 18 12 19 4 20 8 21 23 22 14 23 24 24 33 25 19 26
Player, Team Wilson, Sea. Mahomes, K.C. Cousins, Min. Watson, Hou. Allen, Car. Prescott, Dal. Ryan, Atl. Rudolph, Pit. Stafford, Det. Bridgewater, N.O. Darnold, NY-J Brady, N.E. *Minshew, Jac. Carr, Oak. L. Jackson, Bal. Garoppolo, S.F. Brissett, Ind. Keenum, Was. Wentz, Phi. Rodgers, G.B. Mariota, Ten. Rivers, LA-C *K. Murray, Ariz Flacco, Den. Winston, T.B. Dalton, Cin. Trubisky, Chi.	Att 17 6 25 12 28 11 1 31 18 24 34t 7 16 15 26 19 22 10 9 23 4t 4t 14 8 3 30	10t 7t 20t 9 28 7t 1 30 22 19 33 6 16 17 15 24t 20t 23 13 10t 26 2 3t 14 12 5	Comp Yds 2 8 22 1 6 19 8 11 14 28 7 3 3 2 10 29 28 18 9 25 4t 34 15 6 21 16 1 24 16 13 4t 21 18 26 13 22 29 15 25 12 32 20 11 4 20 9 12 17 31 5 27 10 17 30	Gain TD 2 2t 1 2t 4 11t 5 4t 16 17t 3 7t 9 1 26 17t 7 11t 24 17t 20 30t 11 9t 14 11t 23 25t 10 7t 8 17t 31 9t 19 11t 27 4t 18 16 15 17t 13 11t 22 17t 17 25t 6 4t 28 17t 35 30t	TD Long Int 2	Int Points 1t 1 3 2 18 3 13 4 1t 5 27 6 26 7 20 8 7 9 9 10 11 11 10 12 5 13 16 14 25 15 29 16 15 17 22 18 12 19 4 20 8 21 23 22 14 23 24 24 33 25 19 26 17 27
Player, Team Wilson, Sea. Mahomes, K.C. Cousins, Min. Watson, Hou. Allen, Car. Prescott, Dal. Ryan, Atl. Rudolph, Pit. Stafford, Det. Bridgewater, N.O. Darnold, NY-J Brady, N.E. *Minshew, Jac. Carr, Oak. L. Jackson, Bal. Garoppolo, S.F. Brissett, Ind. Keenum, Was. Wentz, Phi. Rodgers, G.B. Mariota, Ten. Rivers, LA-C *K. Murray, Ariz Flacco, Den. Winston, T.B. Dalton, Cin. Trubisky, Chi. Goff, LA-R	Att 17 6 25 12 28 11 1 31 18 24 34t 7 16 21 15 26 19 22 10 9 23 4t 4t 14 8 3 30 2	10t 7t 20t 9 28 7t 1 30 22 19 33 6 16 17 15 24t 20t 23 10t 26 2 3t 14 12 5 29 3t	Comp Yds 2 8 22 1 6 19 8 11 14 28 7 3 3 2 10 29 28 18 9 25 4t 34 15 6 21 16 1 24 16 13 4t 21 18 26 13 22 29 15 25 12 32 20 11 4 20 9 12 17 31 5 27 10 17 30 26 7	Gain TD 2 2t 1 2t 4 11t 5 4t 16 17t 3 7t 9 1 26 17t 7 11t 24 17t 20 30t 11 9t 14 11t 23 25t 10 7t 8 17t 31 9t 19 11t 27 4t 18 16 15 17t 13 11t 22 17t 17 25t 6 4t 28 17t 35 30t 21 17t	TD Long Int 2	Int Points 1t 1 3 2 18 3 13 4 1t 5 27 6 26 7 20 8 7 9 9 10 11 11 10 12 5 13 16 14 25 15 29 16 15 17 22 18 12 19 4 20 8 21 23 22 14 23 24 24 33 25 19 26 17 27 28 28
Player, Team Wilson, Sea. Mahomes, K.C. Cousins, Min. Watson, Hou. Allen, Car. Prescott, Dal. Ryan, Atl. Rudolph, Pit. Stafford, Det. Bridgewater, N.O. Darnold, NY-J Brady, N.E. *Minshew, Jac. Carr, Oak. L. Jackson, Bal. Garoppolo, S.F. Brissett, Ind. Keenum, Was. Wentz, Phi. Rodgers, G.B. Mariota, Ten. Rivers, LA-C *K. Murray, Ariz Flacco, Den. Winston, T.B. Dalton, Cin. Trubisky, Chi. Goff, LA-R Manning, NY-G	Att 17 6 25 12 28 11 1 31 18 24 7 7 16 21 15 26 19 23 4t 4t 14 8 3 30 2 32t	10t 7t 20t 9 28 7t 1 30 22 19 33 6 16 17 15 24t 20t 23 10t 26 2 3t 14 12 5 29 31	Comp Yds 2 8 22 1 6 19 8 11 14 28 7 3 3 2 10 29 28 18 9 25 4t 34 15 6 21 16 1 24 16 13 4t 21 18 26 13 22 29 15 25 12 32 20 11 4 20 9 12 17 31 5 27 10 17 30 26 7 23 33	Gain TD 2 2t 1 2t 4 11t 5 4t 16 17t 3 7t 9 1 26 17t 7 11t 24 17t 20 30t 11 9t 14 11t 23 25t 10 7t 8 17t 31 9t 19 11t 27 4t 18 16 15 17t 13 11t 22 17t 17 25t 6 4t 28 17t 35 30t 21 17t 32 33t	TD Long Int 2	Int Points 1t 1 3 2 18 3 13 4 1t 5 27 6 26 7 20 8 7 9 9 10 11 11 10 12 5 13 16 14 25 15 29 16 15 17 22 18 12 19 4 20 8 21 23 22 14 23 24 24 33 25 19 26 17 27 28 28 21 29
Player, Team Wilson, Sea. Mahomes, K.C. Cousins, Min. Watson, Hou. Allen, Car. Prescott, Dal. Ryan, Atl. Rudolph, Pit. Stafford, Det. Bridgewater, N.O. Darnold, NY-J Brady, N.E. *Minshew, Jac. Carr, Oak. L. Jackson, Bal. Garoppolo, S.F. Brissett, Ind. Keenum, Was. Wentz, Phi. Rodgers, G.B. Mariota, Ten. Rivers, LA-C *K. Murray, Ariz Flacco, Den. Winston, T.B. Dalton, Cin. Trubisky, Chi. Goff, LA-R Manning, NY-G Allen, Buf.	Att 17 6 25 12 28 11 1 31 18 24 7 7 16 21 15 26 19 22 10 9 23 4t 4t 14 8 3 30 2 32t 20	10t 7t 20t 9 28 7t 1 30 22 19 33 6 16 17 15 24t 20t 23 13 10t 26 2 3t 14 12 5 29 31 24 24 24 24 24 25 24 26 26 26 27 27 28 28 28 28 28 28 28 28 28 28 28 28 28	Comp Yds 2 8 22 1 6 19 8 11 14 28 7 3 3 2 10 29 28 18 9 25 4t 34 15 6 21 16 1 24 16 13 4t 21 18 26 13 22 29 15 25 12 32 20 11 4 20 9 12 17 31 5 27 10 17 30 26 7 23 33 24 23	Gain TD 2 2t 1 2t 4 11t 5 4t 16 17t 3 7t 9 1 26 17t 7 11t 24 17t 20 30t 11 9t 14 11t 23 25t 10 7t 8 17t 31 9t 19 11t 27 4t 18 16 15 17t 13 11t 22 17t 17 25t 6 4t 28 17t 35 30t 21 17t 32 33t 25 27t	TD Long Int 2	Int Points 1t 1 3 2 18 3 13 4 1t 5 27 6 26 7 20 8 7 9 9 10 11 11 10 12 5 13 16 14 25 15 29 16 15 17 22 18 12 19 4 20 8 21 23 22 14 23 24 24 33 25 19 26 17 27 28 28 21 29 32 30
Player, Team Wilson, Sea. Mahomes, K.C. Cousins, Min. Watson, Hou. Allen, Car. Prescott, Dal. Ryan, Atl. Rudolph, Pit. Stafford, Det. Bridgewater, N.O. Darnold, NY-J Brady, N.E. *Minshew, Jac. Carr, Oak. L. Jackson, Bal. Garoppolo, S.F. Brissett, Ind. Keenum, Was. Wentz, Phi. Rodgers, G.B. Mariota, Ten. Rivers, LA-C *K. Murray, Ariz Flacco, Den. Winston, T.B. Dalton, Cin. Trubisky, Chi. Goff, LA-R Manning, NY-G Allen, Buf. *D. Jones, NY-G	Att 17 6 25 12 28 11 1 31 18 24 34t 7 16 21 15 26 19 22 10 9 9 23 4t 4t 14 8 3 3 30 0 2 32t 20 27	10t 7t 20t 9 28 7t 1 30 22 19 33 6 16 17 15 24t 20t 23 10t 26 2 3t 14 12 5 29 31 32 24t 27	Comp Yds 2 8 22 1 6 19 8 11 14 28 7 3 3 2 10 29 28 18 9 25 4t 34 15 6 21 16 1 24 16 13 4t 21 18 26 13 22 29 15 25 12 32 20 11 4 20 9 12 17 31 5 27 10 17 30 26 7 23 33 24 23 30 27	Gain TD 2 2t 1 2t 4 11t 5 4t 16 17t 3 7t 9 1 26 17t 7 11t 24 17t 20 30t 11 9t 14 11t 23 25t 10 7t 8 17t 31 9t 19 11t 24 17t 25 4t 18 16 15 17t 13 11t 22 17t 17 25t 6 4t 28 17t 35 30t 21 17t 32 33t 25 27t 29 27t	TD Long Int 2	Int Points 1t 1 3 2 18 3 13 4 1t 5 27 6 26 7 20 8 7 9 9 10 11 11 10 12 5 13 16 14 25 15 29 16 15 17 22 18 12 19 4 20 8 21 23 22 14 23 24 24 33 25 19 26 17 27 28 28 21 29 32 30 31 31
Player, Team Wilson, Sea. Mahomes, K.C. Cousins, Min. Watson, Hou. Allen, Car. Prescott, Dal. Ryan, Atl. Rudolph, Pit. Stafford, Det. Bridgewater, N.O. Darnold, NY-J Brady, N.E. *Minshew, Jac. Carr, Oak. L. Jackson, Bal. Garoppolo, S.F. Brissett, Ind. Keenum, Was. Wentz, Phi. Rodgers, G.B. Mariota, Ten. Rivers, LA-C *K. Murray, Ariz Flacco, Den. Winston, T.B. Dalton, Cin. Trubisky, Chi. Goff, LA-R Manning, NY-G Allen, Buf. *D. Jones, NY-G Newton, Car.	Att 17 6 25 12 28 11 1 31 18 24 34t 7 16 21 15 26 19 22 10 9 23 4t 4t 14 8 3 30 2 2 32t 20 27 32t	10t 7t 20t 9 28 7t 1 30 22 19 33 6 16 17 15 24t 20t 23 10t 26 2 3t 14 12 5 29 3t 3t 20 22 3t 20 21 21 21 21 21 21 21 21 21 21 21 21 21	Comp Yds 2 8 22 1 6 19 8 11 14 28 7 3 3 2 10 29 28 18 9 25 4t 34 15 6 21 16 1 24 16 13 4t 21 18 26 13 22 29 15 25 12 32 20 11 4 20 9 12 17 31 5 27 10 17 30 26 7 23 33 24 23 30 27 34 31	Gain TD 2 2t 1 2t 4 11t 5 4t 16 17t 3 7t 9 1 26 17t 7 11t 24 17t 20 30t 11 9t 14 11t 23 25t 10 7t 8 17t 31 9t 19 11t 27 4t 18 16 15 17t 13 11t 22 17t 17 25t 6 4t 28 17t 35 30t 21 17t 32 33t 25 27t 29 27t 30 40t	TD Long Int 2	Int Points 1t 1 3 2 18 3 13 4 1t 5 27 6 26 7 20 8 7 9 9 10 11 11 10 12 5 13 16 14 25 15 29 16 15 17 22 18 12 19 4 20 8 21 23 22 14 23 24 24 33 25 19 26 17 27 28 28 21 29 32 30 31 31 6 32
Player, Team Wilson, Sea. Mahomes, K.C. Cousins, Min. Watson, Hou. Allen, Car. Prescott, Dal. Ryan, Atl. Rudolph, Pit. Stafford, Det. Bridgewater, N.O. Darnold, NY-J Brady, N.E. *Minshew, Jac. Carr, Oak. L. Jackson, Bal. Garoppolo, S.F. Brissett, Ind. Keenum, Was. Wentz, Phi. Rodgers, G.B. Mariota, Ten. Rivers, LA-C *K. Murray, Ariz Flacco, Den. Winston, T.B. Dalton, Cin. Trubisky, Chi. Goff, LA-R Manning, NY-G Allen, Buf. *D. Jones, NY-G Newton, Car. Mayfield, Cle.	Att 17 6 25 12 28 11 1 31 18 24 34t 7 16 21 15 26 19 22 10 9 23 4t 4t 14 8 3 30 2 2 32t 20 27 32t 13	10t 7t 20t 9 28 7t 1 30 22 19 33 6 16 17 15 24t 20t 23 10t 26 2 3t 14 12 5 29 3t 3t 14 12 5 29 3t 14 12 5 29 3t 14 15 20 3t 15 20 3t 16 20 3t 16 20 3t 16 20 3t 16 20 3t 16 20 3t 16 20 3t 16 16 16 16 16 16 16 16 16 16 16 16 16	Comp Yds 2 8 22 1 6 19 8 11 14 28 7 3 3 2 10 29 28 18 9 25 4t 34 15 6 21 16 1 24 16 13 4t 21 18 26 13 22 29 15 25 12 32 20 11 4 20 9 12 17 31 5 27 10 17 30 26 7 23 33 24 23 30 27 34 31 33 14	Gain TD 2 2t 1 2t 4 11t 5 4t 16 17t 3 7t 9 1 26 17t 7 11t 24 17t 20 30t 11 9t 14 11t 23 25t 10 7t 8 17t 31 9t 19 11t 27 4t 18 16 15 17t 13 11t 22 17t 17 25t 6 4t 28 17t 32 33t 25 27t 29 27t 30 40t 12 27t	TD Long Int 2	Int Points 1t 1 3 2 18 3 13 4 1t 5 27 6 26 7 20 8 7 9 9 10 11 11 10 12 5 13 16 14 25 15 29 16 15 17 22 18 12 19 4 20 8 21 23 22 14 23 24 24 33 25 19 26 17 27 28 28 21 29 32 30 31 31 6 32 35 33
Player, Team Wilson, Sea. Mahomes, K.C. Cousins, Min. Watson, Hou. Allen, Car. Prescott, Dal. Ryan, Atl. Rudolph, Pit. Stafford, Det. Bridgewater, N.O. Darnold, NY-J Brady, N.E. *Minshew, Jac. Carr, Oak. L. Jackson, Bal. Garoppolo, S.F. Brissett, Ind. Keenum, Was. Wentz, Phi. Rodgers, G.B. Mariota, Ten. Rivers, LA-C *K. Murray, Ariz Flacco, Den. Winston, T.B. Dalton, Cin. Trubisky, Chi. Goff, LA-R Manning, NY-G Allen, Buf. *D. Jones, NY-G Newton, Car. Mayfield, Cle. Falk, NY-J	Att 17 6 25 12 28 11 1 31 18 24 34t 7 16 15 26 19 22 10 9 23 4t 4t 14 8 3 30 2 32t 20 27 32t 13 34t	10t 7t 20t 9 28 7t 1 30 22 19 33 6 16 17 15 24t 20t 23 10t 26 2 3t 14 12 5 29 3t 32 24t 27 34 35	Comp Yds 2 8 22 1 6 19 8 11 14 28 7 3 3 2 10 29 28 18 9 25 4t 34 15 6 21 16 1 24 16 13 4t 21 18 26 13 22 29 15 25 12 32 20 11 4 20 9 12 17 31 5 27 10 17 30 26 7 23 33 24 23 30 27 34 31 33 14 19 37	Gain TD 2 2t 1 2t 4 11t 5 4t 16 17t 3 7t 9 1 26 17t 7 11t 24 17t 20 30t 11 9t 14 11t 23 25t 10 7t 8 17t 31 9t 19 11t 27 4t 18 16 15 17t 13 11t 22 17t 17 25t 6 4t 28 17t 35 30t 21 17t 32 33t 25 27t 29 27t 30 40t 12 27t 34 40t	TD Long Int 2	Int Points 1t 1 3 2 18 3 13 4 1t 5 27 6 26 7 20 8 7 9 9 10 11 11 10 12 5 13 16 14 25 15 29 16 15 17 22 18 12 19 4 20 8 21 23 22 14 23 24 24 33 25 19 26 17 27 28 28 21 29 32 30 31 31 6 32 35 33 30 34
Player, Team Wilson, Sea. Mahomes, K.C. Cousins, Min. Watson, Hou. Allen, Car. Prescott, Dal. Ryan, Atl. Rudolph, Pit. Stafford, Det. Bridgewater, N.O. Darnold, NY-J Brady, N.E. *Minshew, Jac. Carr, Oak. L. Jackson, Bal. Garoppolo, S.F. Brissett, Ind. Keenum, Was. Wentz, Phi. Rodgers, G.B. Mariota, Ten. Rivers, LA-C *K. Murray, Ariz Flacco, Den. Winston, T.B. Dalton, Cin. Trubisky, Chi. Goff, LA-R Manning, NY-G Allen, Buf. *D. Jones, NY-G Newton, Car. Mayfield, Cle. Falk, NY-J R. Fitzpatrick, Mia.	Att 17 6 25 12 28 11 1 31 18 24 34t 7 16 15 26 19 22 10 9 23 4t 4t 14 8 3 30 2 32t 20 27 32t 13 34t 36	10t 7t 20t 9 28 7t 1 30 22 19 33 6 16 17 15 24t 20t 23 13 10t 26 2 3t 14 12 5 29 31 32 24t 27 32 31 31 31 31 32 31 31 31 31 31 31 31 31 31 31 31 31 31	Comp Yds 2 8 22 1 6 19 8 11 14 28 7 3 3 2 10 29 28 18 9 25 4t 34 15 6 21 16 1 24 16 13 4t 21 18 26 13 22 29 15 25 12 32 20 11 4 20 9 12 17 31 5 27 10 17 30 26 7 23 33 24 23 30 27 34 31 33 14 19 37 35 35	Gain TD 2 2t 1 2t 4 11t 5 4t 16 17t 3 7t 9 1 26 17t 7 11t 24 17t 20 30t 11 9t 14 11t 23 25t 10 7t 8 17t 31 9t 19 11t 27 4t 18 16 15 17t 13 11t 22 17t 17 25t 6 4t 28 17t 35 30t 21 17t 32 33t 25 27t 29 27t 30 40t 12 27t 34 40t 33 33t	TD Long Int 2	Int Points 1t 1 3 2 18 3 13 4 1t 5 27 6 26 7 20 8 7 9 9 10 11 11 10 12 5 13 16 14 25 15 29 16 15 17 22 18 12 19 4 20 8 21 23 22 14 23 24 24 33 25 19 26 17 27 28 28 21 29 32 30 31 31 6 32 35 33 30 34 36 35
Player, Team Wilson, Sea. Mahomes, K.C. Cousins, Min. Watson, Hou. Allen, Car. Prescott, Dal. Ryan, Atl. Rudolph, Pit. Stafford, Det. Bridgewater, N.O. Darnold, NY-J Brady, N.E. *Minshew, Jac. Carr, Oak. L. Jackson, Bal. Garoppolo, S.F. Brissett, Ind. Keenum, Was. Wentz, Phi. Rodgers, G.B. Mariota, Ten. Rivers, LA-C *K. Murray, Ariz Flacco, Den. Winston, T.B. Dalton, Cin. Trubisky, Chi. Goff, LA-R Manning, NY-G Allen, Buf. *D. Jones, NY-G Newton, Car. Mayfield, Cle. Falk, NY-J	Att 17 6 25 12 28 11 1 31 18 24 34t 7 16 15 26 19 22 10 9 23 4t 4t 14 8 3 30 2 32t 20 27 32t 13 34t	10t 7t 20t 9 28 7t 1 30 22 19 33 6 16 17 15 24t 20t 23 10t 26 2 3t 14 12 5 29 3t 32 24t 27 34 35	Comp Yds 2 8 22 1 6 19 8 11 14 28 7 3 3 2 10 29 28 18 9 25 4t 34 15 6 21 16 1 24 16 13 4t 21 18 26 13 22 29 15 25 12 32 20 11 4 20 9 12 17 31 5 27 10 17 30 26 7 23 33 24 23 30 27 34 31 33 14 19 37	Gain TD 2 2t 1 2t 4 11t 5 4t 16 17t 3 7t 9 1 26 17t 7 11t 24 17t 20 30t 11 9t 14 11t 23 25t 10 7t 8 17t 31 9t 19 11t 27 4t 18 16 15 17t 13 11t 22 17t 17 25t 6 4t 28 17t 35 30t 21 17t 32 33t 25 27t 29 27t 30 40t 12 27t 34 40t	TD Long Int 2	Int Points 1t 1 3 2 18 3 13 4 1t 5 27 6 26 7 20 8 7 9 9 10 11 11 10 12 5 13 16 14 25 15 29 16 15 17 22 18 12 19 4 20 8 21 23 22 14 23 24 24 33 25 19 26 17 27 28 28 21 29 32 30 31 31 6 32 35 33 30 34

WEEK 6 / THROUGH MONDAY, OCTOBER 14, 2019

NFL	/ FOURTH-QUARTER PASSIN	IG LEZ	ADERS							
	Player, Team			Comp%	Yards	YPA	TD	TD%	Int	Int% Rating
1)	Watson, Hou.	42	33	78.6	447	10.64	4	9.5	0	0.0 142.8
2)	Ryan, Atl.	80	65	81.3	694	8.68	8	10.0	1	1.3 130.9
3)	Allen, Buf.	25	16	64.0	245			8.0	0	0.0 122.9
4)	Rudolph, Pit.	17	11		111	6.53		17.6	0	0.0 122.8
5)	Wilson, Sea.	55	37	67.3	443	8.05		7.3	0	0.0 115.9
6)	Stafford, Det.	40	23	57.5	270	6.75	4	10.0	0	0.0 111.5
7) 8)	Carr, Oak.	39 41	32 26	82.1 63.4	308 299	7.90 7.29	1 4	2.6 9.8	0 1	0.0 108.1 2.4 107.7
9)	Brissett, Ind. Brady, N.E.	31	19	61.3	234	7.55	2	6.5		0.0 106.1
10)	Mariota, Ten.	35	23	65.7	247	7.06	2	5.7	0	0.0 105.3
11)	Bridgewater, N.O.	39	27	69.2	244	6.26	2	5.1		0.0 102.9
12)	Keenum, Was.	54	36	66.7	340	6.30		5.6	0	0.0 102.4
13)	Flacco, Den.	58	39	67.2	429	7.40		5.2	1	1.7 99.0
14)	*K. Murray, Ariz	58	38	65.5	440	7.59	3	5.2	1	1.7 98.3
15)	Garoppolo, S.F.	19	13	68.4	94	4.95	1	5.3	0	0.0 97.3
16)	Allen, Car.	27	16	59.3	129	4.78	2	7.4	0	0.0 96.1
17)	Falk, NY-J	25	19	76.0	164	6.56	0	0.0	0	0.0 92.8
18)	Dalton, Cin.	86	55	64.0	618	7.19	4	4.7	2	2.3 91.1
19)	*Minshew, Jac.	70	41	58.6	458	6.54	3	4.3		1.4 86.5
20) 21)	Mahomes, K.C.	42 27	23 18	54.8 66.7	282 181	6.71 6.70	1 1	2.4	0 1	0.0 83.6 3.7 82.5
22)	Manning, NY-G L. Jackson, Bal.	60	36	60.0	424	7.07	2	3.3	2	3.7 62.3
23)	Cousins, Min.	31	22	71.0	228	7.35	0	0.0		3.2 78.4
24)	Rodgers, G.B.	56	36	64.3	399	7.13	1	1.8	2	3.6 76.4
25)	Goff, LA-R	74	42	56.8	520	7.03	3	4.1	3	4.1 75.3
26)	Prescott, Dal.	49	31	63.3	352	7.18	1	2.0	2	4.1 74.5
27)	Wentz, Phi.	54	31		322			1.9		1.9 73.2
28)	Winston, T.B.	71	40	56.3	578	8.14	4	5.6	5	7.0 72.4
29) 30)	Rivers, LA-C	80 20	47 12	58.8 60.0	544 89	6.80 4.45	2	2.5	3 0	3.8 72.1 0.0 70.6
31)	Darnold, NY-J R. Fitzpatrick, Mia.	26	18	69.2	181	6.96	1	3.8	2	7.7 69.6
32)	Barkley, Buf.	16	9	56.3	127	7.94	0	0.0	1	6.3 56.0
33)	*D. Jones, NY-G	40	21	52.5	191	4.78	0	0.0	1	2.5 55.3
34)	Roethlisberger, Pit.	20	12	60.0	115	5.75	0	0.0	1	5.0 55.2
35)	Trubisky, Chi.	34	18	52.9	148	4.35	0	0.0	1	2.9 52.1
36)	Daniel, Chi.	16	10	62.5	86	5.38	0	0.0	1	6.3 50.5
37)	Newton, Car.	30	14		129			0.0	1	3.3 45.0
38)	Mayfield, Cle.	35	18	51.4	178	5.09	0	0.0	6	17.1 26.5
39)	Rosen, Mia.	41	17	41.5	151	3.68	0	0.0	3	7.3 21.5
NFL	/ THIRD-DOWN PASSING LE	EADERS	3							
	Player, Team		_	Comp%		YPA			Int	Int% Rating
1)	Mahomes, K.C.	47	27	57.4		10.28	5	10.6	0	0.0 128.2
2)	Carr, Oak.	44	33		381			6.8		0.0 123.4
3) 4)	Wilson, Sea. Ryan, Atl.	47 55	32 36	68.1 65.5	404 477	8.60 8.67	4 5	8.5 9.1	0 1	0.0 123.0 1.8 115.5
5)	L. Jackson, Bal.	45	30	66.7	404	8.98	3	6.7		2.2 108.0
6)	Watson, Hou.	51	39	76.5	469	9.20	3	5.9	2	3.9 107.4
7)	Wentz, Phi.	60	37	61.7	469	7.82		8.3	1	1.7 106.9
8)	Stafford, Det.	50	27	54.0	312	6.24		6.0	0	0.0 93.1
9)	*K. Murray, Ariz	67	42	62.7	461	6.88		4.5	1	1.5 91.7
10)	Allen, Car.	37	19	51.4	255	6.89		5.4	0	0.0 91.6
11)	Brady, N.E.	62	35	56.5	455	7.34	4	6.5	2	3.2 87.8
12)	*D. Jones, NY-G	40	24	60.0	260	6.50	1	2.5	0	0.0 87.5
13) 14)	Prescott, Dal. *Minshew, Jac.	46 54	27 30	58.7	400 332	8.70 6.15	1	2.2	1 1	2.2 85.4 1.9 84.8
15)	Brissett, Ind.	43	25	55.6 58.1	292	6.79	2	5.6 4.7	1	1.9 84.8 2.3 84.6
16)	Cousins, Min.	42	26	61.9	331	7.88	2	4.8	2	4.8 82.5
17)	Trubisky, Chi.	30	20	66.7	194	6.47		3.3	1	3.3 81.8
18)	Rivers, LA-C	59	34	57.6	403	6.83		5.1	2	3.4 81.4
19)	Allen, Buf.	36	22	61.1	282	7.83	2	5.6	2	5.6 81.0
20)	Rodgers, G.B.	54	31	57.4	411	7.61	1	1.9	1	1.9 80.1
21)	Garoppolo, S.F.	39	26	66.7	225	5.77	1	2.6	1	2.6 79.5
22)	Mariota, Ten.	48	27	56.3	255	5.31	1	2.1	1	2.1 69.4
23)	Goff, LA-R	58 67	31	53.4	451	7.78	3	5.2	4	6.9 67.5
24) 25)	Dalton, Cin. Bridgewater, N.O.	67 44	37 25	55.2 56.8	400 286	5.97 6.50	0 1	0.0	1 2	1.5 66.8 4.5 65.2
26)	Winston, T.B.	57	32	56.1	346	6.07	2	3.5	3	5.3 63.9
27)	Mayfield, Cle.	53	28	52.8	355	6.70	2	3.8	3	5.7 63.0
28)	Flacco, Den.	55	32		327	5.95	0	0.0	2	3.6 60.2
,		41	22	53.7	230	5.61	1	2.4	2	4.9 58.0

WEEK 6 / THROUGH MONDAY, OCTOBER 14, 2019

NFL ,	/ LEADING RUSHERS						
	Player, Team		Att	Yards	Avg	Long	TD
1)	McCaffrey, Car.		127	618	_	_	7
2)	Chubb, Cle.		114	607	5.3	88t	6
3)	Fournette, Jac.		115	584	5.1	81	1
4)	Cook, Min.		108	583		75t	6
5)	Carson, Sea.		118	504	4.3	25	2
6)	Elliott, Dal.		113	491		27	5
7)	Mack, Ind.		101	470		63t	2
8)	L. Jackson, Bal.	(OB)	69	460		36	2
9)	*Jacobs, Oak.	.~ ,	88	430	4.9	51	4
10)	Hyde, Hou.		99	426		26	3
11)	Ingram, Bal.		87	424		49	7
12)	Henry, Ten.		113	416		24	4
13)	Lindsay, Den.		84	397		32	4
14)	Breida, S.F.		65	376		83t	1
15)	Kamara, N.O.		86	373			1
16)	A. Jones, G.B.		89	349		18t	8
17)	Michel, N.E.		100	348		26	3
18)			75	333		41	2
	D. Johnson, Ariz		76		3.9		2
	Howard, Phi.		66	297			
	K. Johnson, Det.		87	285			2
22)	Freeman, Den.		66	284			0
23)	Jones, T.B.		63	279		25	2
	Freeman, Atl.		77	275		28	0
	Gurley, LA-R		64		4.2		5
	McCoy, K.C.		48	258		39	2
27)			85	256		13	1
,	*Mattison, Min.		48	252		35	1
	Mixon, Cin.		74	252			0
	Mostert, S.F.		45	249		20	0
	Barber, T.B.		69	242		16t	3
	Ekeler, LA-C		64	241		19	3
33)	D. Johnson, Hou.		37	239		40	0
34)	*K. Murray, Ariz	(OB)	39	238		24	2
35)	Barkley, NY-G	(QD)	37		6.4	59	1
,	Conner, Pit.		74	235		21	3
	Peterson, Was.		63	226		25	1
38)	*Montgomery, Chi.		69	225			2
,	Edwards, Bal.		44		4.5	25	0
	*Sanders, Phi.		57	199			0
41)	•		40	191		45	0
42)	*Pollard, Dal.		37	181		28	1
43)	T. Coleman, S.F.		40	165			2
	Watson, Hou. (QB)		32	164		30	5
	Edmonds, Ariz		24	161		30 37t	1
45) 46)	Allen, Buf. (QB)		41	158		15	3
	M. Brown, LA-R		37	158		17	2
	Drake, Mia.		41	154		10	0
	·						
49)	Wilson, Sea. (QB)		36	151			3
50)	Jackson, LA-C		18	142	7.9	40	0

WEEK 6 / THROUGH MONDAY, OCTOBER 14, 2019

	_			
NIET.	/	THITDD-AND-ONE	DITCHTMC	TEADEDC

NEL ,	/ ILIKD-WND-ONE KOSLING	TEADERS	
Rank	Player, Team	Att	FD Pct
1t)	Wentz, Phi.	5	5 100.0
1t)	Ekeler, LA-C	4	4 100.0
1t)	Gurley, LA-R	4	4 100.0
1t)	Mixon, Cin.	4	4 100.0
1t)	Brissett, Ind.	3	3 100.0
1t)	Freeman, Atl.	3	3 100.0
1t)	Garoppolo, S.F.	3	3 100.0
1t)	Henry, Ten.	3	3 100.0
1t)	*K. Murray, Ariz	3	3 100.0
1t)	Breida, S.F.	2	2 100.0
1t)	Cook, Min.	2	2 100.0
1t)	Cousins, Min.	2	2 100.0
1t)	Drake, Mia.	2	2 100.0
1t)	Howard, Phi.	2	2 100.0
1t)	Ingram, Bal.	2	2 100.0
1t)	L. Jackson, Bal.	2	2 100.0
1t)	D. Johnson, Hou.	2	2 100.0
1t)	*D. Jones, NY-G	2	2 100.0
1t)	Kamara, N.O.	2	2 100.0
	Mariota, Ten.	2	2 100.0
1t)	Dam. Williams, K.C.	2	2 100.0
22t)	Elliott, Dal.	6	5 83.3
22t)	Hyde, Hou.	6	5 83.3
24)	*Jacobs, Oak.	5	4 80.0
25t)	Mack, Ind.	4	3 75.0
25t)	McCoy, K.C.	4	3 75.0
27t)	K. Johnson, Det.	6	4 66.7
27t)	Edwards, Bal.	3	2 66.7
27t)	*Snell, Pit.	3	2 66.7
27t)	Watt, LA-C	3	2 66.7
31t)	Carson, Sea.	5	3 60.0
31t)	D. Johnson, Ariz	5	3 60.0
33t)	Fournette, Jac.	4	2 50.0
33t)	Michel, N.E.	4	2 50.0

WEEK 6 / THROUGH MONDAY, OCTOBER 14, 2019

NFL	/ LEADERS IN RECEPTIONS					
	Player, Team	Rec	Yards	Avq	Long	TD
1)	Thomas, N.O.	53		11.9	42	3
2)	C. Kupp, LA-R	45	522	11.6	66	4
3)	Godwin, T.B.	43	662	15.4	30	6
4t)	Hooper, Atl. (TE)	42	480	11.4	30	3
	Ekeler, LA-C (RB)	42	370	8.8	55t	3
6t)	K. Allen, LA-C	40	503	12.6	34	3
6t)	T. Boyd, Cin.	40	416	10.4	47	1
	Hopkins, Hou.	40	402	10.1	38	2
9)	Edelman, N.E.	38	449	11.8	36	2
10)	Waller, Oak. (TE)	37	359	9.7	30	0
11t)	Lockett, Sea.	35	454	13.0	44t	3
11t)	Fitzgerald, Ariz	35	427	12.2	54	2
11t)	McCaffrey, Car. (RB)	35	305	8.7	25t	2
	J. Jones, Atl.	34	467	13.7	54t	4
14t)	Andrews, Bal. (TE)	34	410	12.1	39	3
	Cooper, Dal.	33	515	15.6	53t	5
16t)	Fuller, Hou.	33	444	13.5	54	3
16t)	Moore, Car.	33		12.9	52t	1
	Engram, NY-G (TE)	33		11.3		
	Ertz, Phi. (TE)	33	366	11.1	26	
	Kamara, N.O. (RB)	33	276			
	Kelce, K.C. (TE)	32		15.5	42	1
	Sanu, Atl.	32	310		28	1
	Robinson, Chi.	31		12.2	32	2
	Woods, LA-R	31		11.5	37	
	Kittle, S.F. (TE)	31		10.9	45	1
	White, N.E. (RB)	31		7.2	32	1
	Chark, Jac.	30		17.6	69	
	Sutton, Den.	30		15.9	70t	3
	D. Johnson, Ariz (RB)	30		10.5	31	3
	Beckham, Cle.	29		15.0		
	Brown, Buf.	28		13.9	38t	1
	Crowder, NY-J Bell, NY-J (RB)	28 28		9.7	30 17	1
	M. Evans, T.B.	27		17.2	17 67t	4
	Thompson, Was. (RB)	27		10.2	39	0
	Beasley, Buf.	27		9.9	51	0
	Thielen, Min.	26		14.1	44	5
	Westbrook, Jac.	26		10.8	32	1
	Conner, Pit. (RB)	26		8.9	26t	
	Fournette, Jac. (RB)	26		7.3	20	0
	Landry, Cle.	25		17.6	65	0
	D. Adams, G.B.	25		15.1	58	0
	Ridley, Atl.	25		13.7	34t	
	Smith-Schuster, Pit.	25		13.6	76t	
	Sanders, Den.	25		12.3	53	2
	S. Shepard, NY-G	25		10.7	36	1
	Freeman, Atl. (RB)	25		8.1	28	3
	Gallup, Dal.	24		16.1		1
	Golladay, Det.	24		15.2		4
	Kirk, Ariz	24		10.1	34	0
	Hilton, Ind.	24	232			4
	Jeffery, Phi.	24	215			3

WEEK 6 / THROUGH MONDAY, OCTOBER 14, 2019

1)	Player, Team	Yards	Rec	Ava	Long	TD
	Godwin, T.B.	662		15.4		6
/)	Thomas, N.O.	632		11.9		3
3)	Chark, Jac.	528		17.6		5
4)	C. Kupp, LA-R	522		11.6		4
5)	Cooper, Dal.	515		15.6		5
6)	K. Allen, LA-C	503				3
7)	Kelce, K.C. (TE)	497		15.5		1
8)	Hooper, Atl. (TE)	480		11.4		3
9)	Sutton, Den.	477		15.9		3
10)	J. Jones, Atl.	467		13.7		
11)	M. Evans, T.B.	464		17.2	67t	4
	Lockett, Sea.	454		13.0		
	Edelman, N.E.	449		11.8		2
	Fuller, Hou.	444		13.5		3
,	Landry, Cle.	439		17.6		
16)	Beckham, Cle.	436		15.0		1
	Fitzgerald, Ariz	427		12.2		2
	Moore, Car.	425		12.9		
	Diggs, Min.	420		18.3		
	T. Boyd, Cin.	416		10.4		1
	Andrews, Bal. (TE)	410		12.1	39	3
22)	*McLaurin, Was.	408		17.7		5
,	Hopkins, Hou.			10.1	38	2
	Brown, Buf.	390		13.9		1
	Gallup, Dal.	387		16.1		1
,	D. Adams, G.B.	378		15.1	58	0
27)	Robinson, Chi.	377		12.2	32	2
	Engram, NY-G (TE)	377		11.3		2
	Ekeler, LA-C (RB)	373		8.8		
	Ertz, Phi. (TE)	366		11.1		
-	Thielen, Min.	366		14.1		5
32)		365		15.9		
33)	Golladay, Det.	364		15.2	66	4
,	Waller, Oak. (TE)	359		9.7	30	0
	Woods, LA-R	355		11.5		0
	Cooks, LA-R	343		14.9		1
	Ridley, Atl.	343		13.7	34t	
38)	Smith-Schuster, Pit.	340		13.6		2
,	Kittle, S.F. (TE)	338		10.9		1
10)	*Metcalf, Sea.	336		21.0		2
41)	Ross, Cin.	328		20.5	66t	3
42)	*M. Brown, Bal.	326		15.5		
	D. Johnson, Ariz (RB)	315		10.5	31	3
	Sanu, Atl.	310		9.7	28	1
43)		2 1 0	52			
43) 44)		307	25	12 2		
43) 44) 45)	Sanders, Den.	307 305		12.3	53 25+	
43) 44) 45) 46)	Sanders, Den. McCaffrey, Car. (RB)	305	35	8.7	25t	2
43) 44) 45) 46) 47)	Sanders, Den. McCaffrey, Car. (RB) M. Williams, LA-C	305 303	35 19	8.7 15.9	25t 47	2
43) 44) 45) 46) 47) 48)	Sanders, Den. McCaffrey, Car. (RB) M. Williams, LA-C Samuel, Car.	305 303 297	35 19 23	8.7 15.9 12.9	25t 47 44	2 0 2
43) 44) 45) 46) 47) 48)	Sanders, Den. McCaffrey, Car. (RB) M. Williams, LA-C	305 303	35 19 23 20	8.7 15.9	25t 47 44 33	2 0 2 1

WEEK 6 / THROUGH MONDAY, OCTOBER 14, 2019

NFL .	/ THIRD-DOWN RECEIVING L	EADERS				
	Player, Team		Yards	Avg L	ona 1	'D
1)	White, N.E. (RB)	17	147	_	26	1
2)	Andrews, Bal. (TE)	16	151	9.4	28	1
3)	C. Kupp, LA-R	14	214		66	3
4)	Hopkins, Hou.	13	116	8.9	34	1
5)	Kittle, S.F. (TE)	12	105	8.8	11	0
	Godwin, T.B.	11	150		28	1
	Moore, Car.	11	148	13.5	52	0
	Sutton, Den.	10	158		52	0
	Thomas, N.O.	10	155	15.5	20	0
,	K. Allen, LA-C	10	151	15.1	31	2
	Thielen, Min.	10	139	13.9	30	1
	Bell, NY-J (RB)	10	60	6.0	13	1
	Brown, Buf.	9	172	19.1	38t	1
	J. Jones, Atl.	9	134		27	0
	Fuller, Hou.	9	132	14.7	44t	1
	Cook, N.O. (TE)	9	115	12.8	31	1
	T. Boyd, Cin.	9	102	11.3	26	0
	Eifert, Cin. (TE)	9	71	7.9	14	0
	D. Johnson, Ariz (RB)	9	65	7.2	14t	1
	Williams, Oak.	8	145	18.1	43	3
	Sanu, Atl.	8	107	13.4	28	0
	Crowder, NY-J	8	106	13.3	30	0
	Robinson, Chi.	8	100	12.5	32	0
	Fitzgerald, Ariz	8	99	12.4	41	1
	Ertz, Phi. (TE)	8	98	12.3	21	0
	S. Shepard, NY-G	8	98	12.3		1
	Agholor, Phi.	8	86	10.8	20t	2
	Golladay, Det.	8	83	10.4	22	1
	Ekeler, LA-C (RB)	8	32	4.0	11	0
	D. Adams, G.B.	7	109	15.6	40	0
	Kelce, K.C. (TE)	7	99	14.1	34	0
	Hooper, Atl. (TE)	7	97	13.9	19	1
	Conner, Pit. (RB)	7	89	12.7	26t	2
	Waller, Oak. (TE)	7	73	10.4	30	0
30t)	*D. Johnson, Pit.	7	67	9.6	17	0
	De. Walker, Ten. (TE)	7	65	9.3	18	0
	Lindsay, Den. (RB)	7	64	9.1	19	0
	Jeffery, Phi.	7	62		16	1
	Cook, Min. (RB)	7	61	8.7	18	0
	Humphries, Ten.	7	59	8.4	13	0
	Engram, NY-G (TE)	7	51	7.3	13	0
	Thompson, Was. (RB)	7	45	6.4	11	0
	Fournette, Jac. (RB)	7	33	4.7	9	0
	D. Lewis, Ten. (RB)	7	23	3.3	11	0
	D. Jackson, Phi.	6	146			2
	•			20.8		0
	Landry, Cle.	6	125			_
45t)	Landry, Cle. Conley, Jac.	6	125 117	19.5	31	0
45t)	Conley, Jac.	6	117	19.5		_
45t) 45t)	Conley, Jac. Chark, Jac.	6 6	117 115	19.5 19.2	35t	3
45t) 45t) 45t)	Conley, Jac. Chark, Jac. Cooks, LA-R	6 6 6	117 115 113	19.5 19.2 18.8	35t 57	3
45t) 45t) 45t) 45t)	Conley, Jac. Chark, Jac. Cooks, LA-R Ridley, Atl.	6 6	117 115	19.5 19.2 18.8 15.7	35t	3
45t) 45t) 45t) 45t) 45t)	Conley, Jac. Chark, Jac. Cooks, LA-R	6 6 6	117 115 113 94	19.5 19.2 18.8 15.7	35t 57 34t	3 0 2
45t) 45t) 45t) 45t) 45t) 45t)	Conley, Jac. Chark, Jac. Cooks, LA-R Ridley, Atl. M. Williams, LA-C Valdes-Scantling, G.B.	6 6 6 6	117 115 113 94 83	19.5 19.2 18.8 15.7 13.8 13.5	35t 57 34t 18	3 0 2 0 0
45t) 45t) 45t) 45t) 45t) 45t) 45t)	Conley, Jac. Chark, Jac. Cooks, LA-R Ridley, Atl. M. Williams, LA-C Valdes-Scantling, G.B. Woods, LA-R	6 6 6 6 6	117 115 113 94 83	19.5 19.2 18.8 15.7 13.8 13.5 12.3	35t 57 34t 18 28 22	3 0 2 0 0
45t) 45t) 45t) 45t) 45t) 45t) 45t) 45t)	Conley, Jac. Chark, Jac. Cooks, LA-R Ridley, Atl. M. Williams, LA-C Valdes-Scantling, G.B. Woods, LA-R Hilton, Ind.	6 6 6 6 6 6 6 6	117 115 113 94 83 81 74	19.5 19.2 18.8 15.7 13.8 13.5 12.3	35t 57 34t 18 28 22 19	3 0 2 0 0 0
45t) 45t) 45t) 45t) 45t) 45t) 45t) 45t)	Conley, Jac. Chark, Jac. Cooks, LA-R Ridley, Atl. M. Williams, LA-C Valdes-Scantling, G.B. Woods, LA-R Hilton, Ind. McCaffrey, Car. (RB)	6 6 6 6 6 6	117 115 113 94 83 81 74 71	19.5 19.2 18.8 15.7 13.8 13.5 12.3 11.8 11.5	35t 57 34t 18 28 22 19 21	3 0 2 0 0 0 1
45t) 45t) 45t) 45t) 45t) 45t) 45t) 45t)	Conley, Jac. Chark, Jac. Cooks, LA-R Ridley, Atl. M. Williams, LA-C Valdes-Scantling, G.B. Woods, LA-R Hilton, Ind. McCaffrey, Car. (RB) Lockett, Sea.	6 6 6 6 6 6 6	117 115 113 94 83 81 74 71 69	19.5 19.2 18.8 15.7 13.8 13.5 12.3	35t 57 34t 18 28 22 19 21 32	3 0 2 0 0 0 1 0
45t) 45t) 45t) 45t) 45t) 45t) 45t) 45t)	Conley, Jac. Chark, Jac. Cooks, LA-R Ridley, Atl. M. Williams, LA-C Valdes-Scantling, G.B. Woods, LA-R Hilton, Ind. McCaffrey, Car. (RB) Lockett, Sea. Edelman, N.E.	6 6 6 6 6 6 6 6	117 115 113 94 83 81 74 71 69 65	19.5 19.2 18.8 15.7 13.8 13.5 12.3 11.8 11.5 10.8	35t 57 34t 18 28 22 19 21 32 16	3 0 2 0 0 0 1 0 0
45t) 45t) 45t) 45t) 45t) 45t) 45t) 45t)	Conley, Jac. Chark, Jac. Cooks, LA-R Ridley, Atl. M. Williams, LA-C Valdes-Scantling, G.B. Woods, LA-R Hilton, Ind. McCaffrey, Car. (RB) Lockett, Sea. Edelman, N.E. Kamara, N.O. (RB)	6 6 6 6 6 6 6	117 115 113 94 83 81 74 71 69 65 60 53	19.5 19.2 18.8 15.7 13.8 13.5 12.3 11.8 11.5 10.8	35t 57 34t 18 28 22 19 21 32 16 15	3 0 2 0 0 0 1 0 0
45t) 45t) 45t) 45t) 45t) 45t) 45t) 45t)	Conley, Jac. Chark, Jac. Cooks, LA-R Ridley, Atl. M. Williams, LA-C Valdes-Scantling, G.B. Woods, LA-R Hilton, Ind. McCaffrey, Car. (RB) Lockett, Sea. Edelman, N.E.	6 6 6 6 6 6 6 6 6 6	117 115 113 94 83 81 74 71 69 65	19.5 19.2 18.8 15.7 13.8 13.5 12.3 11.8 11.5 10.8	35t 57 34t 18 28 22 19 21 32 16	3 0 2 0 0 0 1 0 0

WEEK 6 / THROUGH MONDAY, OCTOBER 14, 2019

NFL	/ LEADING SCORERS, NONKICK	ERS					
Rank	Player, Team	TD	Rush	Rec	Ret	X2	Pts
1)	McCaffrey, Car. (RB)	9	7	2	0	0	54
2)	A. Jones, G.B. (RB)	8	8	0	0	0	48
3)	Ingram, Bal. (RB)	7	7	0	0	1	44
4t)	Chubb, Cle. (RB)	6	6	0	0	0	36
4t)	Cook, Min. (RB)	6	6	0	0	0	36
4t)	Ekeler, LA-C (RB)	6	3	3	0	0	36
4t)	Godwin, T.B. (WR)	6	0	6	0	0	36
4t)	Thielen, Min. (WR)	6	1	5	0	0	36
9t)	Chark, Jac. (WR)	5	0	5	0	0	30
9t)	Conner, Pit. (RB)	5	3	2	0	0	30
9t)	Cooper, Dal. (WR)	5	0	5	0	0	30
9t)	Elliott, Dal. (RB)	5	5	0	0	0	30
9t)	Gurley, LA-R (RB)	5	5	0	0	0	30
	Henry, Ten. (RB)	5	4	1	0	0	30
9t)	Howard, Phi. (RB)	5	4 2	1	0	0	30
9t)	D. Johnson, Ariz (RB)	5	0	<i>5</i>	0	0	30
9t)	*McLaurin, Was. (WR)	5	5	0	0	0	30
9t)	Watson, Hou. (QB)	4	0	4	0	1	
19)	M. Evans, T.B. (WR)	4	2				26
	Carson, Sea. (RB)	4		2	0	0	24
	Diggs, Min. (WR)	4	0	4	0	0	24 24
	Dissly, Sea. (TE)	4	0	4	0	0	24
	Golladay, Det. (WR)	4	0	4	0	0	24
	Hilton, Ind. (WR) *Jacobs, Oak. (RB)	4	4	0	0	0	24
	Jeffery, Phi. (WR)	4	1	3	0	0	24
	J. Jones, Atl. (WR)	4	0	4	0	0	24
	C. Kupp, LA-R (WR)	4	0	4	0	0	24
	Lindsay, Den. (RB)	4	4	0	0	0	24
	Ridley, Atl. (WR)	4	0	4	0	0	24
	Williams, Oak. (WR)	4	0	4	0	0	24
	Wilson, S.F. (RB)	4	4	0	0	0	24
33)	Hooper, Atl. (TE)	3	0	3	0	1	20
34t)	Agholor, Phi. (WR)	3	0	3	0	0	18
	Allen, Buf. (QB)	3	3	0	0	0	18
	K. Allen, LA-C (WR)	3	0	3	0	0	18
34t)	Andrews, Bal. (TE)	3	0	3	0	0	18
34t)	Barber, T.B. (RB)	3	3	0	0	0	18
34t)	Bolden, N.E. (RB)	3	2	1	0	0	18
34t)	Brady, N.E. (QB)	3	3	0	0	0	18
34t)	*M. Brown, Bal. (WR)	3	0	3	0	0	18
34t)	Dorsett, N.E. (WR)	3	0	3	0	0	18
34t)	Fells, Hou. (TE)	3	0	3	0	0	18
34t)	Freeman, Atl. (RB)	3	0	3	0	0	18
34t)	Fuller, Hou. (WR)	3	0	3	0	0	18
34t)	Gabriel, Chi. (WR)	3	0	3	0	0	18
34t)	Gallman, NY-G (RB)	3	2	1	0	0	18
	Hyde, Hou. (RB)	3	3	0	0	0	18
	K. Johnson, Det. (RB)	3	2	1	0	0	18
	Lockett, Sea. (WR)	3	0	3	0	0	18
	McCoy, K.C. (RB)	3	2	1	0	0	18
	Michel, N.E. (RB)	3	3	0	0	0	18
	Robinson, K.C. (WR)	3	0	3	0	0	18
	Ross, Cin. (WR)	3	0	3	0	0	18
34t)	Samuel, Car. (WR)	3	1	2	0	0	18
,	Sutton, Den. (WR)	3	0	3	0	0	18
34t)		3	0	3	0	0	18
	Watkins, K.C. (WR)	3	0	3	0	0	18
34t)	Wilson, Sea. (QB)	3	3	0	0	0	18

	6 / THROUGH MONDAY, OCTOBER	R 14, 2	019			
	/ LEADING SCORERS, KICKERS					
	Player, Team	PAT		Pct	-	Pts
	Gonzalez, Ariz		16/19			58
2t) 2t)	*Slye, Car. Tucker, Bal.	17/17	13/18 13/13	.722	55 51	56 56
4)	Butker, K.C.	19/20	11/13	. 846	46	52
5t)	Lambo, Jac.	9/ 9	14/14	1.000	48	51
5t)		15/15	14/14 12/15 13/14	.800	58	51
7)	Lutz, N.O.	11/12	13/14	.929	58	50
8)	*Gay, T.B.	T0/T9	TT/ T2	.846	28	49
9)	Prater, Det.	11/12	12/14 10/11	.857	55	47
	Crosby, G.B.	16/16	10/11 11/11	.909	48	46
	Boswell, Pit. McManus, Den.	8/9	12/14	857	49 53	45 44
	Gould, S.F.	16/16	9/15	.600	47	43
	Bailey, Min.	16/17	8/9	.889	50	
15)	Maher, Dal.	18/18	7/11	.636	62	39
	Bullock, Cin.		9/11			37
	Elliott, Phi.	16/16		1.000		37
	Fairbairn, Hou.	16/20 10/12		.667 1.000		
	*Seibert, Cle. Myers, Sea.	18/19		.714		34 33
	Pineiro, Chi.	9/ 9	8/9	.889	53	33
	Vinatieri, Ind.	9/12				33
	Gostkowski, N.E.	11/15	7/8	.875		32
24)	Bryant, Atl.	13/14	6/8	.750	50	31
	Long, LA-C	9/9	7/9	.778	51	
	Carlson, Oak.	13/13	4/5	.800	41	
	Rosas, NY-G	13/13	4/5	.800	36	
	Hopkins, Was. Santos, Ten.	12/12	5/ 7 4/ 9	111	48 53	24 24
30)		10/10	4/6	. 667	46	
	Sanders, Mia.	3/3	4/ 6 5/ 8	.625	54	
	Nugent, N.E.	8/9	2/ 3	.667	37	
	*McLaughlin, MinLA-C	3/ 3	2/ 3 3/ 5	.600	37 45	
	Ficken, NY-J	5/ 5	2/ 3	.667	46	
35)	Vedvik, NY-J	0/ 1	0/ 1	.000		0
NET.	/ TOUCHBACKS ON KICKOFFS					
	Player, Team	TB				
	Pinion, T.B.	33				
	*Slye, Car.	33				
	Bailey, Min.	26				
	Butker, K.C.	26				
	Myers, Sea.	26				
3t) 7)	Zuerlein, LA-R Lutz, N.O.	26 25				
8)	Elliott, Phi.	24				
9t)	Crosby, G.B.	22				
9t)	McManus, Den.	22				
9t)	Tucker, Bal.	22				
	Gostkowski, N.E.	21				
	Maher, Dal.	21				
14)	Sanchez, Ind.	20 18				
	Bullock, Cin. Lambo, Jac.	18				
	Rosas, NY-G	18				
	Boswell, Pit.	17				
	Fairbairn, Hou.	17				
18t)	Gonzalez, Ariz	17				
	Carlson, Oak.	15				
	Hopkins, Was.	15				
	*Wishnowsky, S.F.	15				
	Hauschka, Buf. *Seibert, Cle.	14 14				
	Long, LA-C	12				
	Santos, Ten.	12				
28)	*Bailey, N.E.	11				
	O'Donnell, Chi.	10				
	Sanders, Mia.	10				
31)	Ficken, NY-J	9				
32)	Martin, Det.	8				
33)		7				
	*McLaughlin, MinLA-C Pineiro, Chi.	5 5				
	Redfern, Atl.	5				
37)	Bosher, Atl.	4				
38)	Vedvik, NY-J	3				
39)	Parkey, Ten.	1				

WEEK 6 / THROUGH MONDAY, OCTOBER 14, 2019

NFL / MOST YARDS FROM SCRIMMAGE

NFL	/ MOST YARDS FROM SCRIMMAGE		Total		Rus	shino	7	Rece	eiving	
Rank	Player, Team	Yards	Att+Rec	Ava	Yards		_	Yards		vq
1)	McCaffrey, Car. (RB)	923	162	-		127	_	305		.7
2)	Cook, Min. (RB)	796	131	6.1		108				.3
3)	Fournette, Jac. (RB)	773	141	5.5		115		189		.3
4)	Chubb, Cle. (RB)	735	134	5.5		114	5.3	128		. 4
5)	Godwin, T.B. (WR)	662		15.4	0	0		662		
6)	Kamara, N.O. (RB)	649	119	5.5	373	86	4.3	276		. 4
7)	Carson, Sea. (RB)	644				118	4.3	140		. 4
8)	Thomas, N.O. (WR)	632		11.9	0	0		632	53 11	
9)	Elliott, Dal. (RB)	630	131	4.8		113	4.3	139		.7
10)	D. Johnson, Ariz (RB)	613		5.8	298	76	3.9	315	30 10	
11)	Ekeler, LA-C (RB)	611	106	5.8	241	64	3.8	370		.8
12)	Lindsay, Den. (RB)	544	103	5.3	397	84	4.7	147		.7
13)	Chark, Jac. (WR)	528		17.6	0	0		528	30 17	
14)	C. Kupp, LA-R (WR)	526		11.2	4	2	2.0	522	45 11	
15)	Henry, Ten. (RB)	518		4.4	_	113	3.7	102	6 17	
16)	Cooper, Dal. (WR)	515		15.6	0	0		515	33 15	
17)	Ingram, Bal. (RB)	513	98	5.2	424	87	4.9	89		.1
,	A. Jones, G.B. (RB)	512	112	4.6	349	89	3.9	163		.1
	Mack, Ind. (RB)	512	108			101	4.7	42		.0
20)	*Jacobs, Oak. (RB)	507	94		430	88	4.9	77	6 12	
21)	K. Allen, LA-C (WR)	506		12.3	3	1	3.0		40 12	
22)	Kelce, K.C. (TE)	497		15.5	0	0		497	32 15	
23)	Hooper, Atl. (TE)	480		11.4	0	0		480	42 11	
24)	Freeman, Atl. (RB)	478	102		275	77	3.6	203		.1
25)	Sutton, Den. (WR)	477		15.9	0	0		477	30 15	
26)	J. Jones, Atl. (WR)	468		13.4	1	1	1.0	467	34 13	
27)	Conner, Pit. (RB)	466	100	4.7	235	74	3.2	231		.9
28)	M. Evans, T.B. (WR)	464		17.2	0	0		464	27 17	
29)	L. Jackson, Bal. (QB)	460	69	6.7	460	69	6.7	0		
30)	Edelman, N.E. (WR)	458		11.5	9	2	4.5	449	38 11	. 8
31)	Beckham, Cle. (WR)	451		14.5	15	2	7.5	436	29 15	
32)	Moore, Car. (WR)	450		12.9	25		12.5	425	33 12	
,	Breida, S.F. (RB)	449	75	6.0	376	65	5.8	73	10 7	
	Landry, Cle. (WR)	449		17.3	10		10.0	439	25 17	
	Lockett, Sea. (WR)	449		12.1	- 5		-2.5	454	35 13	
36)	Hyde, Hou. (RB)	448	105	4.3	426	99	4.3			. 7
37)	Fuller, Hou. (WR)	444		13.5	0	0		444	33 13	
38)	Diggs, Min. (WR)	438		17.5	18	2	9.0	420	23 18	. 3
39)	Freeman, Den. (RB)	429	87	4.9	284	66	4.3	145		. 9
40)	Fitzgerald, Ariz (WR)	427		12.2	0	0		427	35 12	
41)	Bell, NY-J (RB)	425	113	3.8	256	85	3.0	169		.0
42)	T. Boyd, Cin. (WR)	419		10.2	3	1	3.0	416	40 10	
43)	*Sanders, Phi. (RB)	418	70		199	57				
44)	Woods, LA-R (WR)	414		10.9	59	7		355	31 11	
45)	K. Johnson, Det. (RB)	411	96	4.3	285	87	3.3	126	9 14	
46)	Andrews, Bal. (TE)	410		12.1	0	0		410	34 12	
47)	*McLaurin, Was. (WR)	408		17.7	0	0		408	23 17	
48)	Michel, N.E. (RB)	407	105	3.9		100	3.5	59	5 11	
49)	Hopkins, Hou. (WR)	402		10.1	0	0		402	40 10	
,	Brown, Buf. (WR)	394		13.6	4	1	4.0	390	28 13	
,	Cooks, LA-R (WR)	394		14.1	51		10.2	343	23 14	
/	()					-				

WEEK 6 / THROUGH MONDAY, OCTOBER 14, 2019

NFL ,	/ LEADERS IN FIRST DOWNS			
Rank	Player, Team	Rush	Rec	Tot
1)	McCaffrey, Car. (RB)	22	18	40
2)	Godwin, T.B. (WR)	0	38	38
	Carson, Sea. (RB)	31	6	37
4t)	Elliott, Dal. (RB)	29	7	36
4t)	Fournette, Jac. (RB)	24	12	36
6t)	Cook, Min. (RB)	24	10	34
	Ekeler, LA-C (RB)	17	17	34
	Ingram, Bal. (RB)	27	6	33
8t)	D. Johnson, Ariz (RB)	19	14	33
	Mack, Ind. (RB)	31	0	31
	Kamara, N.O. (RB)	18	12	30
11t)	Thomas, N.O. (WR)	0	30	30
	Hyde, Hou. (RB)	28	1	29
	A. Jones, G.B. (RB)	21	8	29
	K. Allen, LA-C (WR)	0	26	26
	Chubb, Cle. (RB)	20	6	26
	Conner, Pit. (RB)	14	12	26
	*Jacobs, Oak. (RB)	23	3	26
	J. Jones, Atl. (WR)	0	26	26
	Lindsay, Den. (RB)	18	8	26
	Henry, Ten. (RB)	24	1	25
	Hopkins, Hou. (WR)	0	25	25
	Kelce, K.C. (TE)	0	25	25
	Moore, Car. (WR)	2	23	25
	Freeman, Atl. (RB)	16	8	24
	L. Jackson, Bal. (QB)	24	0	24
	Michel, N.E. (RB)	20	4	24
	Brown, Buf. (WR)	0	23	23
	Hooper, Atl. (TE)	0	23	23
	K. Johnson, Det. (RB)	16	7	23
	C. Kupp, LA-R (WR)	0	23	23
	Sutton, Den. (WR)	0	23	23
	Lockett, Sea. (WR)	0	22	22
	Robinson, Chi. (WR)	0	22	22
	Andrews, Bal. (TE)	0	21	21
	Chark, Jac. (WR)	0	21	21
	Cooper, Dal. (WR)	0	21	21
	Edelman, N.E. (WR)	1	20	21
	Golladay, Det. (WR)	0	21	21
	Woods, LA-R (WR)	3	18	21
	D. Adams, G.B. (WR)	0	20	20
	Bell, NY-J (RB)	11	9	20
	T. Boyd, Cin. (WR)	0	20	20
	Cooks, LA-R (WR)	3	17	20
	M. Evans, T.B. (WR)	0	20	20
	*McLaurin, Was. (WR)	0	20	20
	White, N.E. (RB)	4	16	20
	Breida, S.F. (RB)	14	5	19
48t)	Howard, Phi. (RB)	18	1	19
48t)	Ridley, Atl. (WR)	0	19	19

NFL / LEADING PUNTERS

										Opp	Ret	In	Net
Rank	Player, Team		Yards		_			Dwn					
1)	Way, Was.	33			50.1	1		1	3				44.8
2)	Hekker, LA-R	18			49.2	0	1	2	3	9	102		41.2
3)	Lee, Ariz	19			49.0	1	0	3	1	12	60		44.8
4)	Scott, G.B.	32			48.6	2	0	4	3	12	82		44.8
5)	Palardy, Car.	28			47.8	1	0	2	2	17	107		43.2
6)	Long, LA-C	18			47.4	0	0	0	0	13	92		42.3
7)	Johnston, Phi.	22			47.2	0	0	1	2	9			44.3
8)	Koch, Bal.	15			47.2	3	0	1	0	4	22		41.7
9)	*Cole, Oak.	22			47.2	2	0	1	1		176		37.4
10)	Kern, Ten.	40		70	47.2	2	0	4	12	13	123	23	43.1
11)	Berry, Pit.	26	1225	62	47.1	2	0	4	0	11	107	9	41.5
12)	O'Donnell, Chi.	26	1222	75	47.0	1	0	4	2	12	76	8	43.3
13)	Edwards, NY-J	36	1685	57	46.8	0	0	6	4	21	145	12	42.8
14)	Wadman, Den.	29	1349	64	46.5	4	0	2	6	9	109	12	40.0
15)	Cooke, Jac.	29	1346	61	46.4	0	0	4	6	8	30		45.4
16)	Colquitt, Min.	22	1021	59	46.4	0	0	2	1	12	95	8	42.1
17)	Haack, Mia.	27	1252	62	46.4	0	0	5	2	9	66	9	43.9
18)	*Gillan, Cle.	28	1289	71	46.0	1	1	8	4	5	51	16	42.0
19)	Morstead, N.O.	26	1194	64	45.9	0	0	3	2	8	68	17	43.3
20)	Dixon, NY-G	25	1147	58	45.9	1	1	4	5	10	46	12	41.6
21)	*Bailey, N.E.	31	1420	63	45.8	1	0	2	8	9	62	13	43.2
22)	M. Dickson, Sea.	28	1263	60	45.1	2	0	2	4	13	121	11	39.4
23)	Sanchez, Ind.	16	718	60	44.9	1	0	1	3	8	41	4	41.1
24)	Colquitt, K.C.	16	700	68	43.8	2	0	3	1	4	19	6	40.1
25)	Pinion, T.B.	26	1134	63	43.6	2	0	7	0	9	70	7	39.4
26)	*Wishnowsky, S.F.	15	651	60	43.4	1	0	5	2	4	2	5	41.9
27)	Martin, Det.	24	1033	55	43.0	2	0	5	4	8	14	10	40.8
28)	C. Jones, Dal.	19	817	58	43.0	1	0	1	2	8	62	8	38.7
29)	Huber, Cin.	28	1199	63	42.8	2	0	3	1	8	40	9	40.0
30)	Bojorquez, Buf.	26	1108	64	42.6	5	1	3	5	7	85	12	34.2

NFL / LEADING PUNTERS, NET AVERAGE

NF.T	/ LEADING PUNTERS, NET	L AVER	AGE										
											Ret		
	Player, Team		Yards	_	_								_
1)	Cooke, Jac.	29			46.4	0	0	4	6	8			45.4
2)	Way, Was.	33	1652	66	50.1	1	0	1	3	18			44.8
3)	Scott, G.B.	32	1556	66	48.6	2	0	4	3	12	82		44.8
4)	Lee, Ariz	19	931	59	49.0	1	0	3	1	12	60	8	44.8
5)	Johnston, Phi.	22	1039	60	47.2	0	0	1	2	9	65	12	44.3
6)	Haack, Mia.	27	1252	62	46.4	0	0	5	2	9	66		43.9
7t)	Morstead, N.O.	26	1194	64	45.9	0	0	3	2	8	68	17	43.3
7t)	O'Donnell, Chi.	26	1222	75	47.0	1	0	4	2	12	76	8	43.3
9)	Palardy, Car.	28	1337	58	47.8	1	0	2	2	17	107	12	43.2
10)	*Bailey, N.E.	31	1420	63	45.8	1	0	2	8	9	62	13	43.2
11)	Kern, Ten.	40	1886	70	47.2	2	0	4	12	13	123	23	43.1
12)	Edwards, NY-J	36	1685	57	46.8	0	0	6	4	21	145	12	42.8
13)	Long, LA-C	18	853	60	47.4	0	0	0	0	13	92	8	42.3
14)	Colquitt, Min.	22	1021	59	46.4	0	0	2	1	12	95	8	42.1
15)	*Gillan, Cle.	28	1289	71	46.0	1	1	8	4	5	51	16	42.0
16)	*Wishnowsky, S.F.	15	651	60	43.4	1	0	5	2	4	2	5	41.9
17)	Koch, Bal.	15	708	57	47.2	3	0	1	0	4	22	9	41.7
18)	Dixon, NY-G	25	1147	58	45.9	1	1	4	5	10	46	12	41.6
19)	Berry, Pit.	26	1225	62	47.1	2	0	4	0	11	107	9	41.5
20)	Hekker, LA-R	18	885	71	49.2	0	1	2	3	9	102	4	41.2
21)	Sanchez, Ind.	16	718	60	44.9	1	0	1	3	8	41	4	41.1
22)	Martin, Det.	24	1033	55	43.0	2	0	5	4	8	14	10	40.8
23)	Colquitt, K.C.	16	700	68	43.8	2	0	3	1	4	19	6	40.1
24)	Wadman, Den.	29	1349	64	46.5	4	0	2	6	9	109	12	40.0
25)	Huber, Cin.	28	1199	63	42.8	2	0	3	1	8	40	9	40.0
26)	Pinion, T.B.	26	1134	63	43.6	2	0	7	0	9	70	7	39.4
27)	M. Dickson, Sea.	28	1263	60	45.1	2	0	2	4	13	121	11	39.4
28)	C. Jones, Dal.	19	817	58	43.0	1	0	1	2	8	62	8	38.7
29)	*Cole, Oak.	22	1038	60	47.2	2	0	1	1	14	176	9	37.4
30)	Bojorquez, Buf.	26	1108	64	42.6	5	1	3	5	7	85	12	34.2

NET	/	DITATE	решири	LEADERS
NEL	/	PUNT	RETURN	LEADERS

Rank	Player, Team	Ret	FC	Yards	Avg	Long	TD	
1)	Cohen, Chi.	9	10	134	14.9	71	0	
2)	C. Jones, Bal.	8	10	98	12.3	25	0	
3)	T. Jones, NY-G	8	2	96	12.0	60	0	
4)	James, S.F.	11	5	127	11.5	32	0	
5)	Rogers, Ind.	8	7	82	10.3	19	0	
6)	*Harris, N.O.	15	6	150	10.0	53t	1	
7)	Carter, Hou.	9	6	89	9.9	23	0	
8)	King, LA-C	8	5	76	9.5	68t	1	
9)	Natson, LA-R	9	6	85	9.4	32	0	
10)	Sproles, Phi.	9	3	84	9.3	17	0	
11)	Spencer, Den.	13	12	118	9.1	42	0	
12)	*Olszewski, N.E.	17	14	147	8.6	20	0	
13)	McCloud, Car.	10	7	82	8.2	39	0	
14)	Quinn, Was.	8	8	64	8.0	15	0	
15)	Barner, Atl.	11	0	85	7.7	18	0	
16)	Roberts, Buf.	11	3	54	4.9	13	0	
17)	m1 ** 0	1 0	- 1	4.1	4 1	1.0	0	
	Thomas, K.C.	10	1	41	4.1	10	U	
	Thomas, K.C. Westbrook, Jac.		12				0	
18)	· ·			36	3.6	15		
18) 19)	Westbrook, Jac.	10	12 1	36 27	3.6 3.0	15 24	0	

NFL / KICKOFF RETURN LEADERS

Rank	Player, Team	Ret	Yards	Avg	Long	TD
1)	Agnew, Det.	7	217	31.0	100t	1
2)	Hilliard, Cle.	8	246	30.8	74	0
3)	*Ballentine, NY-G	9	237	26.3	52	0
4)	*Sanders, Phi.	9	222	24.7	67	0
5)	Grant, Mia.	10	236	23.6	39	0
6)	*Hill, Bal.	8	182	22.8	46	0
7)	*S. Sims, Was.	10	226	22.6	45	0
8)	McCloud, Car.	8	174	21.8	31	0

WEEK 6 / THROUGH MONDAY, OCTOBER 14, 2019

	/ LEADERS IN INTERCEPTIONS					
	Player, Team		Yards	_	_	
1)	D. McCourty, N.E.	4		10.8		0
,	Collins, N.E.	3		28.3		1
	Ja. Jenkins, NY-G	3			62	0
2t)	Byard, Ten.	3		19.3		0
2t)	Dunbar, Was.	3	6	2.0	6	0
2t)	Bradberry, Car.	3	0	0.0	0	0
7t)	Clinton-Dix, Chi.	2	96	48.0	59	1
7t)	Gipson, Hou.	2	79	39.5	79t	1
7t)	Cockrell, Car.	2	70	35.0	37	0
7t)	Gilmore, N.E.	2	54	27.0	54t	1
7t)	K. Williams, S.F.	2	53	26.5	49	0
7t)	Gerry, Phi.	2	51	25.5	51t	1
7t)	Sherman, S.F.	2	44	22.0	31t	
7t)	Peters, LA-R	2	32	16.0	32t	1
7t)	D. Jackson, Car.	2	25	12.5	25	0
7t)	Nicholson, Was.	2	23	11.5	23	0
7t)	Simmons, Den.	2	22	11.0	17	0
7t)	Jackson, N.E.	2	20	10.0	19	0
7t)	*Connelly, NY-G	2	18	9.0	13	0
7t)	Thompson, Sea.	2	18	9.0	18	0
7t)	King, G.B.	2	15	7.5	15	0
7t)	Humphrey, Bal.	2	14	7.0	14	0
7t)	Trufant, Atl.	2	10	5.0	10	0
7t)	C. Ward, K.C.	2	10	5.0	10	0
7t)	Fuller, Chi.	2	8	4.0	8	0
7t)	Jenkins, LA-C	2	8	4.0	8	0
7t)	*Bush, Pit.	2	6	3.0	6	0
7t)	White, Buf.	2	1	0.5	1	0
7t)	M. Williams, N.O.	2	1			0
7t)	Harris, Min.	2	0	0.0	0	0
,	Johnson, LA-R	2	0	0.0	0	0
7t)	Ryan, Ten.	2	0	0.0	0	0

NFL /	LEADERS IN SACKS	
Rank	Player, Team	Sacks
1t)	Barrett, T.B. (LB)	9.0
1t)	Garrett, Cle. (DE)	9.0
3)	Garrett, Cle. (DE) P. Smith, G.B. (LB)	7.0
4)	Addison, Car. (LB) Hunter, Min. (DE)	6.5
5t)	Hunter, Min. (DE)	6.0
5t)	Matthews, LA-R (LB) Z. Smith, G.B. (LB)	6.0
5t)	Z. Smith, G.B. (LB)	6.0
8t)	M. Golden, NY-G (LB)	5.0
8t)	M. Golden, NY-G (LB) Jordan, N.O. (DE)	5.0
8t)	Mercilus, Hou. (LB)	5.0
8t)	Quinn, Dal. (DE)	5.0
	*Burns, Car. (LB)	4.5
	Collins, N.E. (LB)	4.5
	Cha. Jones, Ariz (LB)	4.5
	Mack, Chi. (LB)	4.5
	Mayowa, Oak. (DE)	4.5
	*Allen, Jac. (DE)	4.0
	B. Graham, Phi. (DE)	4.0
17t)	Judon, Bal. (LB)	4.0
17t)	Landry, Ten. (LB)	4.0
17t)	J. Phillips, Buf. (DT)	4.0
	Suggs, Ariz (LB)	4.0
	Watt, Hou. (DE)	4.0
	Watt, Pit. (LB)	4.0
17t)	N. Williams, Chi. (DT)	4.0
17t.)	N. Williams, Chi. (DT) *Winovich, N.E. (DE)	4.0
	Ford, S.F. (DE)	3.5
27t)	Heyward, Pit. (DE)	3.5
27t)	Tuitt, Pit. (DE)	3.5
27t)	Van Noy, N.E. (LB)	3.5
	Allen, Was. (DE)	3.0
31t.)	Bosa, LA-C (DE)	3.0
31t)	*Bosa, S.F. (DE)	3.0
31t)	Buckner, S.F. (DT)	3.0
31t)	Butler, Car. (DT)	3.0
31t)		3.0
	Davenport, N.O. (DE)	3.0
31t)	Donald, LA-R (DT)	3.0
31t)	Dupree, Pit. (LB)	3.0
	Griffen, Min. (DE)	3.0
	Hendrickson, N.O. (DE)	3.0
31t)	Hubbard, Cin. (DE)	3.0
31t)	Kennard, Det. (LB)	3.0
21 - 1	M-D1 D-1 (TD)	3.0
31t)	Ogunjobi, Cle. (DT) Smoot, Jac. (DE) Walker, Den. (DE)	3.0
31t)	Smoot, Jac. (DE)	3.0
31t)	Walker, Den. (DE)	3.0
48t)	Armstead, S.F. (DE)	2.5
48t)	Autry, Ind. (DT)	2.5
48t)	Bennett, N.E. (DE)	2.5
48t)	Butler, N.E. (DT)	2.5
48t)	Ioannidis, Was. (DE)	2.5
48t)	King, LA-C (DB)	2.5
48t)	Lawrence, Dal. (DE)	2.5
48t)	McCoy, Car. (DT)	2.5
48t)	Miller, Den. (LB)	2.5
	Ogbah, K.C. (DE)	2.5
	Reader, Hou. (DE)	2.5
48t)	Robertson-Harris, Chi. (DE)	2.5
	Ryan, Ten. (DB)	2.5
	Wake, Ten. (LB)	2.5

WEEK 6 / THROUGH MONDAY, OCTOBER 14, 2019

	•	,					
NFL	/ FUMBLE RECOVERIES						
	Player, Team		TotE	Rec Of:	fRec I	DefRed	2
1t)	*Bush, Pit.			4	0	4	1
1t)	Watson, Hou.			4	4	()
3t)	Bell, N.O.			3	0	3	3
3t)	Jensen, T.B.			3	3	()
3t)	T. Jones, NY-G			3	3	()
6t)	Boehm, Mia.			2	2	()
6t)	Breeland, K.C.			2	0	2	2
	Cousins, Min.			2	2	()
6t)	Flacco, Den.			2	2	()
6t)	Cha. Jones, Ariz			2	0	2	2
	Lawrence, Dal.			2	0	2	2
	Littleton, LA-R			2	0	2	2
	Mariota, Ten.			2	2	()
	McKinney, Hou.			2	0	2	2
	Mostert, S.F.			2	1	1	L
	Reid, Car.			2	0	2	
	Richard, Oak.			2	2	(
	Robinson, Det.			2	0	2	
,	Suh, T.B.			2	0	2	
,	Watt, Hou.			2	0	2	
6t)	Watt, Pit.			2	0	2	
6t)	B. Wilson, T.B.			2	2	(
00)	2. W1180H, 1.2.			-	-		
NFL ,	/ OFFENSIVE FUMBLE	RECOVERIE	s				
Rank	Player, Team]	Ret	Yards	Avg	Long	TD
1)	Watson, Hou.		4	0	0.0	0	0
2t)	Jensen, T.B.		3	0	0.0	0	0
2t)	T. Jones, NY-G		3	0	0.0	0	0
4t)	Boehm, Mia.		2	0	0.0	0	0
4t)	Cousins, Min.		2	0	0.0	0	0
4t)	Flacco, Den.		2	0	0.0	0	0
	Mariota, Ten.		2	0	0.0	0	0
4t)	Richard, Oak.		2	0	0.0	0	0
	B. Wilson, T.B.		2	0	0.0	0	0
MET	/ DEFENSIVE FUMBLE	DECOMEDIE					
	Player, Team		_	Yards	Ava	Long	תיד
1)	*Bush, Pit.		4	20	5.0	11	1
2)	Bell, N.O.		3		11.0	33t	1
2) 3t)	Breeland, K.C.		2			100t	1
3t)	Suh, T.B.		2		18.5	37t	1
,			2	13			
	Littleton, LA-R					10	
	Robinson, Det.		2	3	1.5	3	0
	McKinney, Hou.		2	1		1	
	Cha. Jones, Ariz		2	0		0	
	Lawrence, Dal.		2	0		0	0
	Reid, Car.		2	0		0	0
3t)	Watt, Hou.		2	0		0	0
3t)	Watt, Pit.		2	0	0.0	0	0

Team/Offense Rank (Within League)

WAS	8	27	25	19	26	28	8	17	30	31	7t	14	14	\vdash	7	30	23t		Ø 4.	25	16	28	21	20	17	et	8	25t	31	23t	23	7	8	29	8 1	22
<u>e</u>						13																													30	
_						m																													20	
<u>F</u>						2													<u>.</u>																N 1	ш
出	0	14	2	1	9.	20	1.	9	9.	3	m	9.	<u>(г)</u>	9	2	o O	11		H	4	2	2	2	0	4.	00		<u>ග</u>	2	3t	∞.	8	4	4.	23	/
r h						26 2											1.)																		27 2	
						12 2													2																11 2	
						4													2																9 0	
AR M						17													<u>Σ</u>																24t	
ы						5 1					ч								α F																000	
DET G	\vdash	\vdash	\vdash	\vdash	\vdash	6 1		\vdash	\vdash	N	7	M	N			\vdash			ن ا	()	\vdash	N	N	\leftarrow	\vdash			-	\vdash	\vdash	\vdash	m		\vdash	18	
						7													ا بر																ω ι	
CHI D						30													<u> </u>																	
CAR C						24 30												gue)	2																14 3	
F.																		League																	31 1/	
ZI A						3 7												(Within																		
*						rg 23												(Wit	4																3 29	
			_																	'n	- :-		-	•										~		
	ryds	ryds	RYds	RshA	PsYd	PasA	%HdIr	Sac/I	1D/G	3D Ef	4D Ef	PR AV	KR A	3Pnt2	NPnt	Pts/0	₩ ₽	Rank		ryd	ryds	RYds	RshA	PsYd	PasA	%HdI	Sac/	1D/9	3D Ef	4D Ef	PR A	KR A	3Pn t	NPnt	Pts/C	% Б
TEN						29 PasA					28t 4D Eff							nse Rank	N			15 RYds/G													5 Pts/Gm	
PIT TEN	27	29	20	22	29		ω	32	25t	29	28t	23	25	O	12	78	32			∞	œ	15	15	9	∞	10	94	4	Μ	4	26	18	25	23	<u>.</u> کا	20£
OAK PIT TEN	29 27	26 29	28 20	27 22	28 29	21 29	21t 8	1 32	29 25t	21t 29	25t 28t	19 23	30 25	10 9	20 12	20 28	. 1t 32			15 8	10 8	17 15	7 15	18 6	10 8	4 10	5 9t	25t 4	24 3	20t 4	27 26	19 18	17 25	8 23	: 12t 5	19 20t
OAK PIT	21 29 27	13 26 29	8 28 20	9 27 22	24 28 29	18 21 29	12 21t 8	9 1 32	17 29 25t	8 21t 29	4 25t 28t	27 19 23	1 30 25	8 10 9	31 20 12	19 20 28	17t 1t 32		TTG X40	17 15 8	22 10 8	10 17 15	6 7 15	22 18 6	26 10 8	22 4 10	24 5 9t	14 25t 4	28 24 3	.32 20t 4	32 27 26	24 19 18	6 17 25	16 8 23	<u>.</u> کا	8t 19 20t
OAK PIT	32 21 29 27	32 13 26 29	30 8 28 20	32 9 27 22	32 24 28 29	31 18 21 29	21t 12 21t 8	31 9 1 32	32 17 29 25t	32 8 21t 29	27 4 25t 28t	15 27 19 23	24 1 30 25	12 8 10 9	13 31 20 12	31 19 20 28	31 17t 1t 32	Opponent/Defense Rank	TTG X40	19 17 15 8	12 22 10 8	13 10 17 15	5 6 7 15	21 22 18 6	22 26 10 8	18 22 4 10	30 24 5 9t	16 14 25t 4	23 28 24 3	1t 32 20t 4	16 32 27 26	20 24 19 18	4 6 17 25	5 16 8 23	. 21t 12t 5	E 26 8t 19 20t
A NE NYJ OAK PIT	8 32 21 29 27	17 32 13 26 29	21 30 8 28 20	28 32 9 27 22	5 32 24 28 29	9 31 18 21 29	9 21t 12 21t 8	7 31 9 1 32	11 32 17 29 25t	13 32 8 21t 29	28t 27 4 25t 28t	11 15 27 19 23	20 24 1 30 25	19 12 8 10 9	11 13 31 20 12	1 31 19 20 28	15t 31 17t 1t 32		FTG NACT IN THE	1 19 17 15 8	1 12 22 10 8	3 13 10 17 15	12 5 6 7 15	2 21 22 18 6	1 22 26 10 8	1 18 22 4 10	1 30 24 5 9t	1 16 14 25t 4	1 23 28 24 3	: 7 1t 32 20t 4	15 16 32 27 26	27 20 24 19 18	1 4 6 17 25	2 5 16 8 23	1 21t 21t 12t 5	3t 26 8t 19 20t
MIA NE NYJ OAK PIT	31 8 32 21 29 27	31 17 32 13 26 29	31 21 30 8 28 20	30 28 32 9 27 22	31 5 32 24 28 29	31 18 21 29	31 9 21t 12 21t 8	30 7 31 9 1 32	31 11 32 17 29 25t	30 13 32 8 21t 29	13t 28t 27 4 25t 28t	24 11 15 27 19 23	12 20 24 1 30 25	17 19 12 8 10 9	7 11 13 31 20 12	32 1 31 19 20 28	29 15t 31 17t 1t 32		THE WALL CAN STREET	32 1 19 17 15 8	32 1 12 22 10 8	31 3 13 10 17 15	23 12 5 6 7 15	26 2 21 22 18 6	32 1 22 26 10 8	30 1 18 22 4 10	31 1 30 24 5 9t	31 1 16 14 25t 4	30 1 23 28 24 3	23t 7 1t 32 20t 4	19 15 16 32 27 26	1 27 20 24 19 18	20 1 4 6 17 25	20 2 5 16 8 23	21t 21t 12t 5	6 3t 26 8t 19 2Ut
LAC MIA NE NYJ OAK PIT	14 31 8 32 21 29 27	11 31 17 32 13 26 29	27 31 21 30 8 28 20	25 30 28 32 9 27 22	4 31 5 32 24 28 29	10 32 9 31 18 21 29	19 31 9 21t 12 21t 8	10 30 7 31 9 1 32	10 31 11 32 17 29 25t	6 30 13 32 8 21t 29	19t 13t 28t 27 4 25t 28t	8 24 11 15 27 19 23	11 12 20 24 1 30 25	5 17 19 12 8 10 9	14 7 11 13 31 20 12	21t 32 1 31 19 20 28	23t 29 15t 31 17t 1t 32		THE WAS I'M AN ATM DATE	7 32 1 19 17 15 8	20 32 1 12 22 10 8	22 31 3 13 10 17 15	18 23 12 5 6 7 15	5 26 2 21 22 18 6	25 32 1 22 26 10 8	6t 30 1 18 22 4 10	13 31 1 30 24 5 9t	5 31 1 16 14 25t 4	29 30 1 23 28 24 3	23t 23t 7 1t 32 20t 4	17 19 15 16 32 27 26	10 1 27 20 24 19 18	9 20 1 4 6 17 25	7 20 2 5 16 8 23	10 32 1 21t 21t 12t 5	2 6 3t 26 8t 19 2Ut
KC LAC MIA NE NYJ OAK PIT	3 14 31 8 32 21 29 27	1 11 31 17 32 13 26 29	24 27 31 21 30 8 28 20	20 25 30 28 32 9 27 22	1 4 31 5 32 24 28 29	1 10 32 9 31 18 21 29	2 19 31 9 21t 12 21t 8	3 10 30 7 31 9 1 32	6 10 31 11 32 17 29 25t	5 6 30 13 32 8 21t 29	13t 19t 13t 28t 27 4 25t 28t	25 8 24 11 15 27 19 23	16 11 12 20 24 1 30 25	25 5 17 19 12 8 10 9	25 14 7 11 13 31 20 12	5 21t 32 1 31 19 20 28	12t 23t 29 15t 31 17t 1t 32		HIG MEO L'AN AN EIM DET DA	27 7 32 1 19 17 15 8	21 20 32 1 12 22 10 8	30 22 31 3 13 10 17 15	30 18 23 12 5 6 7 15	19 5 26 2 21 22 18 6	14 25 32 1 22 26 10 8	11 6t 30 1 18 22 4 10	26 13 31 1 30 24 5 9t	32 5 31 1 16 14 25t 4	17 29 30 1 23 28 24 3	30 23t 23t 7 1t 32 20t 4	7 17 19 15 16 32 27 26	12 10 1 27 20 24 19 18	11 9 20 1 4 6 17 25	9 7 20 2 5 16 8 23	19 10 32 1 21t 21t 12t 5	28 2 6 3t 26 8t 19 20t
JAX KC LAC MIA NE NYJ OAK PIT	16 3 14 31 8 32 21 29 27	8 1 11 31 17 32 13 26 29	11 24 27 31 21 30 8 28 20	3 20 25 30 28 32 9 27 22	17 1 4 31 5 32 24 28 29	14 1 10 32 9 31 18 21 29	5 2 19 31 9 21t 12 21t 8	16 3 10 30 7 31 9 1 32	23t 6 10 31 11 32 17 29 25t	26 5 6 30 13 32 8 21t 29	12 13t 19t 13t 28t 27 4 25t 28t	28 25 8 24 11 15 27 19 23	26 16 11 12 20 24 1 30 25	15 25 5 17 19 12 8 10 9	1 25 14 7 11 13 31 20 12	23 5 21t 32 1 31 19 20 28	1t 12t 23t 29 15t 31 17t 1t 32		HIG MEC I'VN HW SIM DEI DW XET	23 27 7 32 1 19 17 15 8	23 21 20 32 1 12 22 10 8	25 30 22 31 3 13 10 17 15	31 30 18 23 12 5 6 7 15	15t 19 5 26 2 21 22 18 6	15 14 25 32 1 22 26 10 8	31 11 6t 30 1 18 22 4 10	7 26 13 31 1 30 24 5 9t	13 32 5 31 1 16 14 25t 4	18 17 29 30 1 23 28 24 3	5t 30 23t 23t 7 1t 32 20t 4	4 7 17 19 15 16 32 27 26	16 12 10 1 27 20 24 19 18	12 11 9 20 1 4 6 17 25	17 9 7 20 2 5 16 8 23	12t 19 10 32 1 21t 21t 12t 5	14t 28 2 6 3t 26 8t 19 20t
IND JAX KC LAC MIA NE NYJ OAK PIT	23 16 3 14 31 8 32 21 29 27	25 8 1 11 31 17 32 13 26 29	4 11 24 27 31 21 30 8 28 20	13 3 20 25 30 28 32 9 27 22	27 17 1 4 31 5 32 24 28 29	25 14 1 10 32 9 31 18 21 29	10 5 2 19 31 9 21t 12 21t 8	4 16 3 10 30 7 31 9 1 32	5 23t 6 10 31 11 32 17 29 25t	9 26 5 6 30 13 32 8 21t 29	1t 12 13t 19t 13t 28t 27 4 25t 28t	5 28 25 8 24 11 15 27 19 23	15 26 16 11 12 20 24 1 30 25	22 15 25 5 17 19 12 8 10 9	22 1 25 14 7 11 13 31 20 12	15 23 5 21t 32 1 31 19 20 28	21 1t 12t 23t 29 15t 31 17t 1t 32		THE WAS IN A WAR AND THE TAX STATE OF THE	16 23 27 7 32 1 19 17 15 8	26 23 21 20 32 1 12 22 10 8	19 25 30 22 31 3 13 10 17 15	29 31 30 18 23 12 5 6 7 15	17 15t 19 5 26 2 21 22 18 6	21 15 14 25 32 1 22 26 10 8	26 31 11 6t 30 1 18 22 4 10	12 7 26 13 31 1 30 24 5 9t	22 13 32 5 31 1 16 14 25t 4	26t 18 17 29 30 1 23 28 24 3	16t 5t 30 23t 23t 7 1t 32 20t 4	10 4 7 17 19 15 16 32 27 26	23 16 12 10 1 27 20 24 19 18	19 12 11 9 20 1 4 6 17 25	15 17 9 7 20 2 5 16 8 23	16 12t 19 10 32 1 21t 21t 12t 5	20t 14t 28 2 6 3t 26 8t 19 20t
HOU IND JAX KC LAC MIA NE NYJ OAK PIT	6 23 16 3 14 31 8 32 21 29 27	5 25 8 1 11 31 17 32 13 26 29	5 4 11 24 27 31 21 30 8 28 20	6 13 3 20 25 30 28 32 9 27 22	10 27 17 1 4 31 5 32 24 28 29	8 25 14 1 10 32 9 31 18 21 29	15 10 5 2 19 31 9 21t 12 21t 8	27 4 16 3 10 30 7 31 9 1 32	4 5 23t 6 10 31 11 32 17 29 25t	1 9 26 5 6 30 13 32 8 21t 29	5t 1t 12 13t 19t 13t 28t 27 4 25t 28t	7 5 28 25 8 24 11 15 27 19 23	29 15 26 16 11 12 20 24 1 30 25	20 22 15 25 5 17 19 12 8 10 9	6 22 1 25 14 7 11 13 31 20 12	8 15 23 5 21t 32 1 31 19 20 28	26t 21 1t 12t 23t 29 15t 31 17t 1t 32		HIGH MEN IN THE NET OF THE HIGH THE	18 16 23 27 7 32 1 19 17 15 8	19 26 23 21 20 32 1 12 22 10 8	8 19 25 30 22 31 3 13 10 17 15	20 29 31 30 18 23 12 5 6 7 15	24 17 15t 19 5 26 2 21 22 18 6	13 21 15 14 25 32 1 22 26 10 8	25 26 31 11 6t 30 1 18 22 4 10	15 12 7 26 13 31 1 30 24 5 9t	17 22 13 32 5 31 1 16 14 25t 4	26t 26t 18 17 29 30 1 23 28 24 3	31 16t 5t 30 23t 23t 7 1t 32 20t 4	3 10 4 7 17 19 15 16 32 27 26	8 23 16 12 10 1 27 20 24 19 18	27 19 12 11 9 20 1 4 6 17 25	25 15 17 9 7 20 2 5 16 8 23	15 16 12t 19 10 32 1 21t 21t 12t 5	20t 20t 14t 28 2 6 3t 26 8t 19 20t
DEN HOU IND JAX KC LAC MIA NE NYJ OAK PIT	25 6 23 16 3 14 31 8 32 21 29 27	23 5 25 8 1 11 31 17 32 13 26 29	14 5 4 11 24 27 31 21 30 8 28 20	15 6 13 3 20 25 30 28 32 9 27 22	23 10 27 17 1 4 31 5 32 24 28 29	19 8 25 14 1 10 32 9 31 18 21 29	20 15 10 5 2 19 31 9 21t 12 21t 8	19 27 4 16 3 10 30 7 31 9 1 32	23t 4 5 23t 6 10 31 11 32 17 29 25t	25 1 9 26 5 6 30 13 32 8 21t 29	5t 5t 1t 12 13t 19t 13t 28t 27 4 25t 28t	12 7 5 28 25 8 24 11 15 27 19 23	2 29 15 26 16 11 12 20 24 1 30 25	14 20 22 15 25 5 17 19 12 8 10 9	26 6 22 1 25 14 7 11 13 31 20 12	26 8 15 23 5 21t 32 1 31 19 20 28	10t 26t 21 1t 12t 23t 29 15t 31 17t 1t 32		THE MEDITY NOT THE MET NOT THE MET THE MEDITAL CONTINUENCE OF THE MET	4 18 16 23 27 7 32 1 19 17 15 8	7 19 26 23 21 20 32 1 12 22 10 8	18 8 19 25 30 22 31 3 13 10 17 15	17 20 29 31 30 18 23 12 5 6 7 15	4 24 17 15t 19 5 26 2 21 22 18 6	7 13 21 15 14 25 32 1 22 26 10 8	15 25 26 31 11 6t 30 1 18 22 4 10	22 15 12 7 26 13 31 1 30 24 5 9t	6 17 22 13 32 5 31 1 16 14 25t 4	8 26t 26t 18 17 29 30 1 23 28 24 3	10t 31 16t 5t 30 23t 23t 7 1t 32 20t 4	30 3 10 4 7 17 19 15 16 32 27 26	29 8 23 16 12 10 1 27 20 24 19 18	31 27 19 12 11 9 20 1 4 6 17 25	26 25 15 17 9 7 20 2 5 16 8 23	7 15 16 12t 19 10 32 1 21t 21t 12t 5	20t 20t 20t 14t 28 2 6 3t 26 8t 19 20t
CLE DEN HOU IND JAX KC LAC MIA NE NYJ OAK PIT	19 25 6 23 16 3 14 31 8 32 21 29 27	9 23 5 25 8 1 11 31 17 32 13 26 29	13 14 5 4 11 24 27 31 21 30 8 28 20	2 15 6 13 3 20 25 30 28 32 9 27 22	20 23 10 27 17 1 4 31 5 32 24 28 29	16 19 8 25 14 1 10 32 9 31 18 21 29	32 20 15 10 5 2 19 31 9 21t 12 21t 8	23t 19 27 4 16 3 10 30 7 31 9 1 32	27 23t 4 5 23t 6 10 31 11 32 17 29 25t	28 25 1 9 26 5 6 30 13 32 8 21t 29	21 5t 5t 1t 12 13t 19t 13t 28t 27 4 25t 28t	10 12 7 5 28 25 8 24 11 15 27 19 23	8 2 29 15 26 16 11 12 20 24 1 30 25	23 14 20 22 15 25 5 17 19 12 8 10 9	16 26 6 22 1 25 14 7 11 13 31 20 12	21t 26 8 15 23 5 21t 32 1 31 19 20 28	1t 10t 26t 21 1t 12t 23t 29 15t 31 17t 1t 32		THE DEN HOTT TAY KET TAY NE NY. TOWN THE	24 4 18 16 23 27 7 32 1 19 17 15 8	17 7 19 26 23 21 20 32 1 12 22 10 8	29 18 8 19 25 30 22 31 3 13 10 17 15	27 17 20 29 31 30 18 23 12 5 6 7 15	8 4 24 17 15t 19 5 26 2 21 22 18 6	12 7 13 21 15 14 25 32 1 22 26 10 8	19 15 25 26 31 11 6t 30 1 18 22 4 10	4 22 15 12 7 26 13 31 1 30 24 5 9t	23 6 17 22 13 32 5 31 1 16 14 25t 4	9 8 26t 26t 18 17 29 30 1 23 28 24 3	10t 10t 31 16t 5t 30 23t 23t 7 1t 32 20t 4	28 30 3 10 4 7 17 19 15 16 32 27 26	2 29 8 23 16 12 10 1 27 20 24 19 18	7 31 27 19 12 11 9 20 1 4 6 17 25	11 26 25 15 17 9 7 20 2 5 16 8 23	24t 7 15 16 12t 19 10 32 1 21t 21t 12t 5	5 20t 20t 20t 14t 28 2 6 3t 26 8t 19 20t
CIN CLE DEN HOU IND JAX KC LAC MIA NE NYJ OAK PIT	26 19 25 6 23 16 3 14 31 8 32 21 29 27	28 9 23 5 25 8 1 11 31 17 32 13 26 29	32 13 14 5 4 11 24 27 31 21 30 8 28 20	31 2 15 6 13 3 20 25 30 28 32 9 27 22	12 20 23 10 27 17 1 4 31 5 32 24 28 29	19 8 25 14 1 10 32 9 31 18 21 29	16 32 20 15 10 5 2 19 31 9 21t 12 21t 8	28 23t 19 27 4 16 3 10 30 7 31 9 1 32	25t 27 23t 4 5 23t 6 10 31 11 32 17 29 25t	14 28 25 1 9 26 5 6 30 13 32 8 21t 29	24 21 5t 5t 1t 12 13t 19t 13t 28t 27 4 25t 28t	20 10 12 7 5 28 25 8 24 11 15 27 19 23	5 8 2 29 15 26 16 11 12 20 24 1 30 25	30 23 14 20 22 15 25 5 17 19 12 8 10 9	27 16 26 6 22 1 25 14 7 11 13 31 20 12	29 21t 26 8 15 23 5 21t 32 1 31 19 20 28	15t 1t 10t 26t 21 1t 12t 23t 29 15t 31 17t 1t 32		TIN CIE DEN HOTT IND TAX KC TAC MIA NE NY.I CAK DIT	31 24 4 18 16 23 27 7 32 1 19 17 15 8	31 17 7 19 26 23 21 20 32 1 12 22 10 8	32 29 18 8 19 25 30 22 31 3 13 10 17 15	32 27 17 20 29 31 30 18 23 12 5 6 7 15	15t 8 4 24 17 15t 19 5 26 2 21 22 18 6	29 12 7 13 21 15 14 25 32 1 22 26 10 8	27 19 15 25 26 31 11 6t 30 1 18 22 4 10	29 4 22 15 12 7 26 13 31 1 30 24 5 9t	25t 23 6 17 22 13 32 5 31 1 16 14 25t 4	25 9 8 26t 26t 18 17 29 30 1 23 28 24 3	: 16t 10t 10t 31 16t 5t 30 23t 23t 7 1t 32 20t 4	8t 28 30 3 10 4 7 17 19 15 16 32 27 26	15 2 29 8 23 16 12 10 1 27 20 24 19 18	5 7 31 27 19 12 11 9 20 1 4 6 17 25	3 11 26 25 15 17 9 7 20 2 5 16 8 23	7 15 16 12t 19 10 32 1 21t 21t 12t 5	13 5 20t 20t 20t 14t 28 2 6 3t 26 8t 19 20t

EAGLES CARE COMMUNITY MONDAY





NFL PLAY 60 PEP RALLY & EYEGLASS DISTRIBUTION MONDAY, OCTOBER 14, 2019

Samuel Gompers School (Philadelphia, PA) Location:

Eagles Participation: WR Mack Hollins, RB Boston Scott, SWOOP, Eagles Cheerleaders

According to research, one in four school-age children has an Samuel Gompers School with free prescription glasses. Children undetected vision problem. Students whose eye issues have gone undiagnosed, due to a lack of insurance or the inability to receive by a vision care specialist during a routine eye exam. comprehensive vision care, face major barriers in the classroom Once the glasses were distributed, an NFL Play 60 pep rally was that limit their academic and personal development. If a child can't held in the school gymnasium for participating students. see, they can't read. If they can't read, they can't learn.

As part of an ongoing effort to make vision care accessible to every child in the School District of Philadelphia, the Eagles and Vision To Learn (VTL) teamed up on Monday to provide students at

who received them on Monday were originally prescribed glasses

VTL is a nationwide leader in pediatric eye care that assists children in low-income communities in more than 325 cities. Since 2012, VTL has provided vision screenings to more than one million kids. For more information, visit www.VisionToLearn.org.









During the NFL season, Mondays and Tuesdays are typically non-practice days for the team. Many Eagles players use this opportunity to enhance the quality of life for residents in the Delaware Valley through the Eagles Care Community Monday initiative.

EAGLES AUTISM CHALLENGE



\$6,063,233 raised in first two years





25,301

total donors

3,645

total participants

\$3,512,010

raised in 2019

www.EaglesAutismChallenge.org

The Centers for Disease Control and Prevention estimates that one in 59 people under the age of 21 living in the United States are on the autism spectrum. Autism has become one of the fastest-growing developmental disorders in the country, yet it has historically been underfunded, misunderstood and underresearched.

Championed by Eagles Chairman and CEO Jeffrey Lurie, the Eagles Autism Challenge sets out to drive scientific breakthroughs and establish Philadelphia as a major center for autism research and care. One hundred percent of the participant-raised funds from the team's signature cycling and 5K run/walk event is directed to the groundbreaking research being conducted at leading Philadelphia institutions.

By providing critical resources, supporting scientific discoveries and helping to position Philadelphia as a base for autism research and care, the Eagles Autism Challenge is creating a major shift from awareness to action.

Led by Jeffrey Lurie, head coach Doug Pederson, players, coaches, alumni, Eagles fans and autism supporters, the second annual Eagles Autism Challenge raised more than \$3.5 million. A total of 3,645 participants came out to bike, run and walk on Saturday, May 19 at Lincoln Financial Field, while a remarkable 25,301 donors supported their fundraising efforts.

In partnership with the founding beneficiaries - Children's Hospital of Philadelphia, Drexel University, and Thomas Jefferson University and Jefferson Health - along with Philadelphia institutions specializing in autism research, the Eagles are bringing fresh ways of thinking to the field. Thanks to the \$2.5 million raised in 2018, a total of eight research projects have received grant funding for exploratory work in the field of autism. What we learn will be shared both nationally and globally so that we can continue to transform lives and advance autism research.







EAGLES IN THE COMMUNITY



As proud Philadelphians who take their responsibility to the community seriously, the Eagles believe there is no offseason to good citizenship.

Since Jeffrey Lurie became Chairman/CEO in 1994, the Eagles have generously contributed more than \$25 million in charitable giving to organizations and neighborhoods throughout the Greater Philadelphia region. Under Lurie's direct leadership and guidance, the Eagles continue to strengthen and support these organizations through joint effort partnerships, all based on the belief that strong non-profits build strong communities.

The Eagles host a variety of events and campaigns that aim to inspire, motivate and educate. As a professional football team, the Eagles have a unique platform to reach the community and have long-lasting effects.

The team takes great pride in serving the fans, local non-profits and the region at large, because to the Eagles, making the Delaware Valley proud is just as important off the field as it is on it.



SOARING TO NEW HEIGHTS IN THE DELAWARE VALLEY

Eagles Care









2017 Eagles Care Partners





2016 Eagles Care Partners











The Eagles annually cultivate and maintain season-long, strategic partnerships with local non-profits as a way to help strengthen their core work and increase their positive impact

2019 Eagles Care Partners





WOMEN

2015 Eagles Care Partners









2014 Eagles Care Partners









2013 Eagles Care Partners









Community Mondays



Eagles players use their day off during the season to positively impact the region by visiting local children's hospitals, elementary schools, retirement and environmental centers, food pantries and more.



Eagles Social Justice Fund



The Eagles Social Justice Fund provides grants to organizations that work to reduce barriers to equal opportunity, with a specific focus on education, community and police relations, improving the criminal justice system, and other key societal initiatives.

Youth Football



The Eagles work with community groups to ensure that the game of football is being taught properly and that it continues to grow at the youth level. These partnerships outfit football programs with new equipment, create experiences and inspire young athletes.

Eagles Care Summit



Strong non-profits build strong communities. The annual Eagles Care Summit brings together representatives from nearly 100 charitable organizations across the Greater Philadelphia region for a day of networking and capacity building.

Playground Build



The entire Eagles organization teams up with a local elementary school and helps revitalize its playground. What was once a barren school yard transforms into a beautiful new space for play and recreation through this initiative

NFL PLAY 60



Through the NFL PLAY 60 program, the Eagles work to inspire and encourage our next generation of children to adopt a healthy lifestyle by getting the recommended 60 minutes of daily exercise at home and in the classroom.

FAN EXPERIENCES



"You are a huge part of our Eagles family!"

-- Chairman and CEO Jeffrey Lurie to the millions of Eagles fans at the Parade of Champions on February 8, 2018.

The connection between the team and Eagles fans around the world has always been a special bond. As a result of the relentless passion and fan support that is on full display throughout the year, the Eagles make it a priority to offer unique experiences that engage the fanbase and create lifelong memories.

Annual events like Junior Pro Day, Junior Cheer Clinic, Football Festival for Women, Training Camp open practices and the Fantasy Draft Party, among others, have allowed fans to connect with their favorite team, players and franchise legends. Many of these programs have even developed into family traditions for some, bringing together loved ones from all over the country.

There is an Eagles experience for everyone, from the most veteran fan to the youngest.












GO GREEN PROGRAM











The Eagles believe the path to sustainability is a journey, not a destination. With the opening of Lincoln Financial Field in 2003, the team's road to becoming an eco-friendly operation began.

What started with a blue recycling bin under each employee's desk has grown into a company-wide sustainability program that is reducing the organization's overall impact on the environment in a financially-responsible manner.

With the help of partners and fans, the Eagles have been able to develop a multi-year curriculum and action plan that incorporates green energy production, recycling, composting, energy efficiency and reforestation, among other ventures.

The Eagles, who wear the color "green" with pride, are committed to serving as environmental stewards for a community that gives so much to them throughout the year.

"SUSTAINABLE" SUCCESS



In December 2018, Lincoln Financial Field was awarded LEED Gold certification by the U.S. Green Building Council (USGBC) for implementing practical and measurable strategies and solutions aimed at achieving high performance

in sustainable site development, water savings, energy effciency, materials selection and indoor environmental quality.

The Eagles are the first professional sports team in the world to have received the prestigious ISO 20121 Event Sustainability Management System certification.

ISO 20121 is an international standard designed to help organizations involved in the events and hospitality industries integrate sustainability into management practices and processes.

GO GREEN PARTNERS







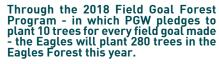




DID YOU KNOW?



The Eagles became the first team in the famed South Philadelphia sports complex to switch from plastic straws to an eco-friendly alternative made from 100% renewable resources.



SUSTAINABILITY & ENVIRONMENTAL BIRDSEED

- 10,456 solar panels have positioned Lincoln Financial Field as one of the greenest major sports facilities in the world
- Through the team's energy-from-waste program, the Eagles divert more than 99% of their waste from landfills
- The installation of water filtration fountains at the team's facilities has saved more than 174,000 water bottles since 2015
- With the help of The Conservation Fund, the Eagles offset 100% of all team travel through the "Go Zero" program
- The team supports reforestation efforts by planting trees in various cities, including the "Eagles Forest" in Bensalem, PA
- Bike Share program equips team employees with bicycles for convenient transportation from the practice facility to the stadium
- Cups and flatware are created from bio-plastics which biodegrade in just 45 days
- To conserve energy, lower-wattage light bulbs and automatic sensors/timers have been installed in team facilities
- Two onsite bio-digesters help decompose pre-consumer food waste to eliminate the need for landfill disposal

LINCOLN FINANCIAL FIELD





Broke Ground

Home to the Super Bowl LII Champion Philadelphia Eagles, Lincoln Financial Field is a prime destination for world-class entertainment that offers a high-quality experience to fans in a safe, clean and friendly environment.

In addition to 10 Eagles home games each season, Lincoln Financial Field has become famous for showcasing high-profile sporting events and unique experiences throughout the year.

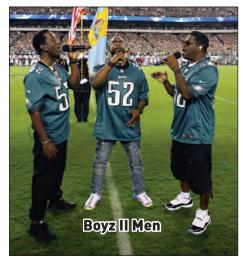
Since opening in August 2003, Lincoln Financial Field has hosted 34 star-studded concerts, in addition to welcoming some of the world's most distinguished soccer clubs and serving as the home to Temple University football and the historic Army-Navy game. The stadium has also hosted multiple NCAA Lacrosse Championships and many other marquee events.

A state-of-the-art facility located in the heart of Philadelphia, Lincoln Financial Field has become one of the world's most admired stadiums for sports and entertainment due to its commitment to the fan experience.

BY THE NUMBERS

Mav 7. 2001

Di one di cana	114, 7, 2001
Opened	August 3, 2003
Revitalized	Feb. '12 - Aug. '14
Capacity	69,796
Executive Suites	174
Concessions	62
HD Televisions	1,185
Wi-Fi Connections	45,000
North End Zone HD Video Board	5,184 square feet
South End Zone HD Video Board	4,320 square feet
Concerts	34
Soccer Matches	26
Home Record (Regular Season + Playoffs)	82-55 (.599)
Twitter	@LFFStadium







LINCOLN FINANCIAL FIELD



HOME TO THE SUPER BOWL LII CHAMPION PHILADELPHIA EAGLES







WORLD TOURS & CONCERTS

• July 23, 2019: Th
• September 27, 2018: Ed
• July 30, 2018: Ta
• July 14, 2018: Ta
• July 13, 2018: Ta
• June 9, 2018: Ke
• June 18, 2017: May 12, 2017: May 12, 2016: Gu
• August 6, 2016: Gu
• July 14, 2016: Gu
• June 25, 2016: Ke
• June 25, 2016: Ke
• June 5, 2016: Ke
• June 5, 2016: Ke
• June 13, 2015: Ke
• July 11, 2015: Ke
• June 13, 2015: Ta
• August 15, 2014: Lu
• August 15, 2014: On
• August 15, 2014: On
• August 13, 2014: On
• August 13, 2014: On
• August 13, 2014: On
• July 20, 2013: Ta
• July 19, 2013: Ke
• June 16, 2012: Ke
• August 6, 2011: Ta
• July 14, 2011: V2
• August 6, 2011: Ke
• August 15, 2001: Ke
• August 17, 2009: Ke
• June 23, 2007: Ke
• August 11, 2003: Br
• August 11, 2003: Br

August 9, 2003: August 8, 2003:

The Rolling Stones Ed Sheeran Jay-Z & Beyoncé Taylor Swift
Taylor Swift
Kenny Chesney U2 Metallica Beyoncé Coldplay Guns N' Roses Kenny Chesney Beyoncé One Direction **Kevin Hart** Kenny Chesney Taylor Swift Taylor Swift Luke Bryan One Direction **One Direction Taylor Swift** Taylor Swift Kenny Chesney Kenny Chesney Taylor Swift U2 **Kenny Chesney Kenny Chesney** Kenny Chesney Kenny Chesney Bruce Springsteen **Bruce Springsteen**


Bruce Springsteen



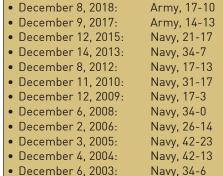




THE ARMY-NAVY GAME



ARMY-NAVY HISTORY (LFF)






LINCOLN FINANCIAL FIELD



NATIONAL & INTERNATIONAL SOCCER MATCHES





August 29, 2019:June 30, 2019:

July 25, 2018:July 19, 2017:

June 14, 2016:June 11, 2016:

June 9, 2016:July 26, 2015:

August 2, 2014:

August 11, 2012:August 10, 2011:

• July 23, 2011:

May 29, 2010:May 15, 2010:

• April 10, 2010:

• July 18, 2009:

• September 13, 2008:

November 6, 2004:August 2, 2004:

August 2, 2004:
 July 28, 2004:

• September 25, 2003:

September 20, 2003:August 3, 2003:

Gold Cup: USA vs. El Salvador (men)
Gold Cup: Costa Rica vs. Panama
Copa America: Chile vs. Panama
Copa America: USA vs. Paraguay (men)
Copa America: Uruguay vs. Venezuela
CONCACAF Gold Cup Final:
Mexico vs. Jamaica
A.S. Roma vs. Inter Milan

Victory Tour: USA vs. Portugal (women)

Gold Cup: USA vs. Curacao (men) Gold Cup: Jamaica vs. Panama

Bayern Munich vs. Juventus

Mexico vs. Jamaica A.S. Roma vs. Inter Milan Real Madrid vs. Celtic USA vs. Mexico (men)

Philadelphia Union vs. Real Madrid

USA vs. Turkey (men)

Philadelphia Union vs. FC Dallas Philadelphia Union vs. DC United Gold Cup: USA vs. Panama (men) Gold Cup: Canada vs. Honduras USA vs. Ireland (women)

USA vs. Iretand (women) USA vs. Denmark (women) A.C. Milan vs. Chelsea

Manchester United vs. Glasgow Celtic

Women's World Cup Women's World Cup

Manchester United vs. FC Barcelona





STADIUM ENTERTAINMENT & FAN ENGAGEMENT









PAVING THE ROAD TO VICTORY!

In May 2016, the "Eagles FanWalk" was constructed outside of the Northeast entrance gate at Lincoln Financial Field. This honorary walkway, which showcases the passion that fans have for the Eagles and their families, features more than 3,800 personally engraved pavers that line the way for guests entering the stadium. The "Eagles FanWalk" ensures that each member engraved across the pathway will have a special place in Eagles history.

