

#### CHANGLAND PATRICTS: :: CHANGLAND PATRICTS: ::



## REGULAR SEASON WEEK 3 NEW ENGLAND PATRIOTS VS. NEW YORK JETS







## **TABLE OF CONTENTS**

## **TEAM INFORMATION**

Game Summary	3
Broadcast Information	3
Media Schedule	3
2019 Patriots Schedule	3
2019 AFC East Standings	3
2019 Regular-Season Statistics	4
2019 Player Participation	6
2019 Game-By-Game Starters	7
Rosters & Depth Chart	8
Matchup Notes	14
What to Look for This Week	17
Week 2 Recap	19
Projected Contributors	

## **INDIVIDUAL AND TEAM NOTES**

Robert Kraft	24
What to Watch for in 2019	
Patriots Team Notes	27
Inside the Numbers	31
Bill Belichick	32
Tom Brady	35
Tom Brady Playoff Notes	44
Patriots Offensive Notes	
Patriots Defensive Notes	52
Patriots Special Teams Notes	54
Patriots Reference Notes	57
Patriots Playoff Notes	59
Patriots Football Network	62







## **MEDIA SCHEDULE**

#### ALL TIMES APPROXIMATE

#### WEDNESDAY, SEPTEMBER 18

10:45 a.m.	Media workroom opens
11:45 a.m.	Patriots head coach Bill Belichick
	press availability
12:30 p.m.	Media availability at practice
4 p.m.	Approximate time for player availability (Patriots locker room)

#### **THURSDAY, SEPTEMBER 19**

11:30 a.m.	Media workroom opens
12:30 p.m.	Media availability at practice
3:45 p.m.	Approximate time for player
	availability (Patriots locker room)

#### **FRIDAY, SEPTEMBER 20**

10 a.m.	Media workroom opens
11 a.m.	Patriots head coach Bill Belichick
	press availability
11:45 a.m.	Media availability at practice
1:30 p.m.	Approximate time for player
-	availability (Patriots locker room)

#### SATURDAY, SEPTEMBER 21

Team walkthrough - no media availability

#### **SUNDAY, SEPTEMBER 22**

1:00 p.m. New England Patriots vs. N.Y. Jets

## **2019 PATRIOTS SCHEDULE**

#### **REGULAR SEASON (2-0)**

Sun., Sept. 8	Pittsburgh	33-3	w
Sun, Sept. 15	at Miami	43-0	w
Sun., Sept. 22	N.Y. Jets	1:00 p.m.	CBS
Sun., Sept. 29	at Buffalo	1:00 p.m.	CBS
Sun., Oct. 6	at Washington	1:00 p.m.	CBS*
Thu., Oct. 10	N.Y. Giants	8:20 p.m.	FOX
Mon., Oct. 21	at N.Y. Jets	8:15 p.m.	ESPN
Sun., Oct. 27	Cleveland	4:25 p.m.	CBS*
Sun., Nov. 3	at Baltimore	8:20 p.m.	NBC*
Sun., Nov. 10	BYE WEEK		
Sun., Nov. 17	at Philadelphia	4:25 p.m.	CBS*
Sun., Nov. 24	Dallas	4:25 p.m.	FOX*
Sun., Dec. 1	at Houston	8:20 p.m.	NBC*
Sun., Dec. 8	Kansas City	4:25 p.m.	CBS*
Sun., Dec. 15	at Cincinnati	1:00 p.m.	CBS*
Dec. 21 or 22	Buffalo	TBD	CBS*
Sun., Dec. 29	Miami	1:00 p.m.	CBS*

## 2019 AFC EAST STANDINGS

TEAM	W	L	T	PCT.	PF	PA
NEW ENGLAND	2	0	0	1.000	76	3
Buffalo Bills	2	0	0	1.000	45	30
Miami Dolphins	0	2	0	.000	10	102
New York Jets	0	2	0	.000	19	40

#### **GAME SUMMARY**

#### NEW ENGLAND PATRIOTS (2-0) VS. NEW YORK JETS (0-2) Sunday, Sept. 22, 2019 • Gillette Stadium (66,878) • 1:00 p.m. ET

The New England Patriots are off to a 2-0 start after a 33-3 win vs. Pittsburgh and a 43-0 win at Miami. New England's 76 points through their first two games ties the 2007 team for most total points through the first two contests of the season in franchise history. Additionally, the Patriots became the fourth team in the Super Bowl era to allow three points or fewer through their first two games, joining the 1970 Detroit Lions, 1976 Houston Oilers and the 1981 Buffalo Bills.

The Patriots continue AFC East play for the next two weeks when they host the New York Jets this Sunday and travel to play the Buffalo Bills on Sept. 29.

### **BROADCAST INFORMATION**

**TELEVISION:** This week's game will be broadcast by **CBS** and can be seen locally on **WBZ-TV Channel 4. Kevin Harlan** will handle play-by-play duties with **Rich Gannon** as the color analyst. **Dana Jacobson** will work from the sidelines. The game will be produced by **Jonathan Segal** and directed by **Chris Svendsen**.

**NATIONAL RADIO:** Sunday's game will be broadcast to a national audience on **ESPN Radio. Adam Amin** will call the game with **Tom Ramsey** in the booth and **Dan Graziano** will provide sideline analysis.

**LOCAL RADIO:** 98.5 The Sports Hub is the flagship station for the Patriots Radio Network. A complete listing of the network's 38 stations can be found in this press release. Play-by-play broadcaster **Bob Socci** will call the action along with former Patriots quarterback **Scott Zolak**, who will provide color analysis. The games are produced by **Marc Cappello**.

#### TY LAW TO BE HONORED AT HALFTIME

Former Patriots CB Ty Law was selected for enshrinement in the Pro Football Hall of Fame the night before Super Bowl LIII and joined the Hall of Fame Class of 2019 at an induction ceremony in Canton, Ohio, this past summer.

Law will receive his Pro Football Hall of Fame ring at halftime of this Sunday's game against the Jets.

Law, who played 10 of his 15 seasons with the Patriots, is the fifth Patriots Hall of Famer to earn induction to the Pro Football Hall of Fame. Guard John Hannah, who spent his entire 13-year career with New England from 1973-85, was elected to the Hall of Fame in 1991. Linebacker Andre Tippett, who spent his entire 12-year career with New England from 1982-93, was elected to the Pro Football Hall of Fame in 2008. Cornerback Mike Haynes (1997) and linebacker Nick Buoniconti (2001) are the other Hall of Famers to have worn a Patriots uniform. Haynes and Buoniconti each spent the first seven seasons of their 14-year careers with the club.

## WEEK 3 HIGHLIGHTS

- PAGE 12: New England Patriots vs. New York Jets matchup notes
- PAGE 17: What to look for in this week's game
- **PAGE 38:** QB Tom Brady can move into sole possession of second place on the NFL's all-time regular-season touchdown passes list.

PAGE 63: Patriots & Pro Football Hall of Famer Ty Law feature story

### **MEDIA CONTACTS**

Stacey James, Vice President of Media Relations, staceyj@patriots.com, 508-326-6868 Aaron Salkin, Director of Media Relations, aarons@patriots.com, 508-326-6870 Michael Jurovaty, Asst. Director of Media Relations, mjurovaty@patriots.com, 508-326-6187 Anne Noland, Communications Strategist, annen@patriots.com, 508-431-7773 Mark Robbins, Media Relations Coordinator, markr@patriots.com, 508-431-7175



## **2019 REGULAR SEASON OFFENSIVE STATISTICS**

<mark>won 2, lost 0</mark>					
09/08 W 33- 3	Pitt	sburg	h		65,
09/15 W 43- 0	at M	liami		65	65,
09/22	N.Y.	Jets			
09/29		uffal			
10/06	at W	ashir	gton		
10/10		Giar			
10/21	at N	.Y. J	ets		
10/27	Clev	eland	l		
11/03	at B	altim	lore		
11/17	at P	hilad	lelphi	a	
11/24	Dall	as			
12/01	at H	ousto	n		
12/08	Kans	as Ci	ty		
12/15	at C	incir	nati		
12/22	Buff	alo			
12/29	Miam	i			
		N.E.		Opp.	Opp.
TOTAL FIRST DOWNS	3		51		26
Rushing			19		4
Passing			28	18	18
Penalty			4		4
3rd Down: Made,	At.t.	13	/25		5/27
3rd Down Pct.			52.0		18.
4th Down: Made,	/ <u> </u>		0/0		3/7
4th Down Pct.	1100		0.0		42.
POSSESSION AVG.		34	:32		25:29
TOTAL NET YARDS		51	846		492
Avg. Per Game			423.0		246.
Total Plays			132		122
Avg. Per Play			6.4		4.
NET YARDS RUSHING	~		225		74
Avg. Per Game	3				37.
			112.5 64		28
Total Rushes	~				
NET YARDS PASSING	ż		621		418
Avg. Per Game		~	310.5		209.
Sacked/Yards Lo	DST	3	/16		8/44
Gross Yards			637		462
Att./Completion		65	/45		86/45
Completion Pct			69.2		52.
Had Intercepted	d		0		5
PUNTS/AVERAGE			/44.5		12/43.
NET PUNTING AVG.			/43.7		12/40.
PENALTIES/YARDS		12/	109	10/76	10/76
FUMBLES/BALL LOS	Ľ'		1/1	2/0	2/0
TOUCHDOWNS	Ľ		9	2/0 0	2/0 0
TOUCHDOWNS Rushing	Ľ		9 2	2/0 0 0	2/0 0 0
TOUCHDOWNS Rushing Passing	Ľ		9 2 5	2/0 0 0	2/0 0 0
TOUCHDOWNS Rushing Passing Returns			9 2 5 2	2/0 0 0 0 0	2/0 0 0 0
TOUCHDOWNS Rushing Passing Returns <b>* SCORE BY PERIO</b>		<u>Q1</u>	9 2 5 2 <b>Q2 Q</b>	2/0 0 0 0 0 2 <mark>3 Q4 01</mark>	2/0 0 0 0 0 0 <b>Q4 OT</b>
TOUCHDOWNS Rushing Passing Returns <b>* SCORE BY PERIO</b> TEAM		14	9 2 5 2 <b>Q2 Q</b> 19 2	2/0 0 0 0 23 0 23 0 23 0	2/0 0 0 0 0 24 0T 23 0
TOUCHDOWNS Rushing Passing Returns * SCORE BY PERIOD TEAM OPPONENTS	DS	14 0	9 2 5 2 <b>Q2 Q</b> 19 2 0	2/0 0 0 0 23 Q4 OT 0 23 0 3 0 0	2/0 0 0 0 2 23 0 0
TOUCHDOWNS Rushing Passing Returns * SCORE BY PERIO TEAM OPPONENTS * SCORING T	DS D-Ru-	14 0 • <b>Pa-Rt</b>	9 2 5 2 <b>Q2 Q</b> 19 2 0 <b>K-PA</b>	2/0 0 0 23 Q4 OT 0 23 0 3 0 0 <b>T FG S</b>	2/0 0 0 0 2 2 3 0 0 5 5 5
TOUCHDOWNS Rushing Passing Returns * SCORE BY PERIOD TEAM OPPONENTS * SCORING TI Gostkowski	DS D-Ru- D 0	14 0 • <b>Pa-Rt</b> 0 0	9 2 5 2 <b>Q2 Q</b> 19 2 0 <b>K-PA</b> 7/	2/0 0 0 23 Q4 OT 0 23 0 3 0 0 XT FG S 9 5/ 6 0	2/0 0 0 0 23 0 0 <b>23</b> 0 0 <b>5</b> 5/6 0
TOUCHDOWNS Rushing Passing Returns * SCORE BY PERION TEAM OPPONENTS * SCORING TI Gostkowski O	DS D-Ru- D 0 2 0	14 0 • <b>Pa-Rt</b> 0 C 2 C	9 2 5 2 <b>Q2 Q</b> 19 2 0 <b>K-PA</b> 7/	2/0 0 23 Q4 OT 0 23 0 3 0 0 3 0 0 5/ 6 0 0 0	2/0 0 0 23 0 <b>23</b> 0 5/ 6 0 0
TOUCHDOWNS Rushing Passing Returns * SCORE BY PERION TEAM OPPONENTS * SCORING TI Gostkowski O Dorsett 2 Brady	D-Ru- D 0 2 0 1 1	14 0 Pa-Rt 0 0 2 0 0 0	9 2 5 2 <b>Q2 Q</b> 19 2 0 <b>K-P</b>	2/0 0 23 Q4 OT 0 23 0 0 23 0 3 0 0 3 0 0 5/ 6 0 0 0 0 0	2/0 0 0 23 0 5/60 0 5/60 0 0
TOUCHDOWNS Rushing Passing Returns * SCORE BY PERION TEAM OPPONENTS * SCORING TH Gostkowski Dorsett Brady Brown	DS D-Ru- D 0 2 0 1 1 1 1 0	14 0 Pa-Rt 0 C 2 C 0 C 1 C	9 2 5 2 19 2 0 <b>× - P</b>	2/0 0 0 0 23 04 07 0 23 0 3 0 0 17 FG 2 9 5/ 6 0 0 0 0 0 0	2/0 0 0 23 0 <b>23</b> 0 <b>5</b> /6 0 0 0 0 0 0 0 0 0 0 0 0 0 0 0 0 0 0 0
TOUCHDOWNS Rushing Passing Returns * SCORE BY PERION TEAM OPPONENTS * SCORING TH Gostkowski ( Dorsett Brady Brady Collins	D-Ru- D 0 2 0 1 1	14 0 Pa-Rt 0 0 2 0 0 0	9 2 5 2 <b>Q2 Q</b> 19 2 0 <b>K-PA</b> 7/	2/0 0 0 23 Q4 OT 0 23 0 3 0 0 1T FG S 9 5/6 0 0 0 0 0 0 0 0 0 0 0 0 0 0 0 0 0 0 0	2/0 0 0 23 0 5/60 0 5/60 0 0

* RUSHING			No.	Yds	Avg	Long	1
Michel			36	99	2.8	12	
Burkhead			13	65	5.0	12	
White			7	36	5.1	9	
Edelman			2	9	4.5	8	
Bolden			1	7	7.0	7	
Brown			1	5	5.0	5	
Develin			2	3	1.5	2	
Brady			2	1	0.5	1t	
TEAM			64	225	3.5	12	
OPPONENTS			28	74	2.6	9	
* RECEIVING			<u>.</u> .	Yds	Avg	-	1
Edelman			10	134	13.4	24	_
White		-	8	75	9.4	32	
			7	134			
Dorsett			7		19.1	58t	
Burkhead				88	12.6	32	
Gordon			5	92	18.4	44	
Brown			4	56	14.0	20t	
LaCosse			2	33	16.5	23	
Meyers			1	22	22.0	22	
Izzo			1	3	3.0	3	
TEAM			15	637	14.2	58t	
OPPONENTS		4	15	462	10.3	45	
* INTERCEPTIONS			_	Yds	Avg	Long	
Collins			2	74	37.0	69t	
D. McCourty			2	0	0.0	0	
Gilmore		-	1	54	54.0	54t	
TEAM				128	25.6	69t	
OPPONENTS		(	)	0			
* PUNTING	No.	Yds			Net TB	In Lo	_
Bailey	6	267			3.7 0	4 53	3
TEAM	6	267	44	.5 43	3.7 0	4 53	3
OPPONENTS	12	526	43	.8 4	0.2 0	4 58	3
* PUNT RETURNS		Ret	FC	Yd Yd	s Avg	Long	
Olszewski		5	6	4	4 8.8	8 20	
TEAM		5	6	4	4 8.8	8 20	
OPPONENTS		2	2		5 2.	55	
* KICKOFF RETURN	IS	N	о.	Yds	Avg	Long	1
Bolden		2	2	35	17.5	20	
TEAM		2	2	35	17.5	20	
OPPONENTS			3	82	27.3	39	
* FIELD GOALS	1-1		-29	-			0
Gostkowski		0 2			2 1/	2 0/	
TEAM	- ,	0 2			2 1/	2 0/	
		U Z1		<u> </u>	∠ ⊥/	~ U/	

OPP: (19G)()

* SCORE BY	PERIODS		Q1	ç	22	Q3	Q4	OT	PTS
TEAM			14	1	9	20	23	0	76
OPPONENTS			0		0	3	0	0	3
* SCORING	TD-	Ru-	-Pa-	Rt	K-P	AT	F	G S	PTS
Gostkowski	0	0	0	0	7/	9	5/	60	22
Dorsett	2	0	2	0				0	12
Brady	1	1	0	0				0	6
Brown	1	0	1	0				0	6
Collins	1	0	0	1				0	6
Gilmore	1	0	0	1				0	6
Gordon	1	0	1	0				0	6
Michel	1	1	0	0				0	6
White	1	0	1	0				0	6
TEAM	9	2	5	2	7/	9	5/	6 0	76
OPPONENTS	0	0	0	0	0/	0	1/	1 0	3
2-Pt Conv:	тм 0-0,	OE	P 0	-0					

2-Pt Conv: TM 0-0, OPP 0-0 SACKS: Butler 2, Winovich 1.5, Bennett 1,Shelton 1, Simon 1, Wise 1, Collins 0.5, TM 8, OPP 3 FUM/LOST: Michel 1/1

* PASSING	Att	Cmp	Yds	Cmp %	Yds/Att	TD	TD%	Int	Int%	Long	Sack/	Lost	Rating
Brady	64	44	605	68.8	9.45	5	7.8	0	0.0	58t	3/	16	124.8
Edelman	1	1	32	100.0	32.00	0	0.0	0	0.0	32	0/	0	118.8
TEAM	65	45	637	69.2	9.80	5	7.7	0	0.0	58t	3/	16	126.3
OPPONENTS	86	45	462	52.3	5.37	0	0.0	5	5.8	45	8/	44	43.8

4



## **2019 REGULAR SEASON DEFENSIVE STATISTICS**

PLAYER	T	ACKLE	S		SACKS		IN	TERCE	PTIO	NS		FUM	BLES			SP	. TEA	MS	
Name	Π	UT	Α	S	Yds	QH	Int	Yds	TD	PD	FF	FR	Yds	TD	π	UT	Α	FF	FR
Jason McCourty	11	9	2	0.0	0.0	0	0	0	0	3	0	0	0	0	0	0	0	0	0
Jamie Collins Sr.	11	9	2	0.5	3.5	2	2	74	1	2	0	0	0	0	0	0	0	0	0
Dont'a Hightower	9	7	2	0.0	0.0	0	0	0	0	0	0	0	0	0	0	0	0	0	0
Patrick Chung	9	7	2	0.0	0.0	0	0	0	0	1	0	0	0	0	0	0	0	0	0
Devin McCourty	8	6	2	0.0	0.0	0	2	0	0	3	0	0	0	0	0	0	0	0	0
Stephon Gilmore	8	4	4	0.0	0.0	0	1	54	1	3	0	0	0	0	0	0	0	0	0
Jonathan Jones	7	4	3	0.0	0.0	0	0	0	0	3	0	0	0	0	0	0	0	0	0
Ja'Whaun Bentley	5	4	1	0.0	0.0	0	0	0	0	0	0	0	0	0	0	0	0	0	0
Lawrence Guy	5	1	4	0.0	0.0	0	0	0	0	0	0	0	0	0	0	0	0	0	0
Elandon Roberts	5	3	2	0.0	0.0	0	0	0	0	0	0	0	0	0	0	0	0	0	0
John Simon	3	1	2	1.0	0.0	1	0	0	0	2	0	0	0	0	0	0	0	0	0
Duron Harmon	3	2	1	0.0	0.0	1	0	0	0	0	0	0	0	0	0	0	0	0	0
J.C. Jackson	3	2	1	0.0	0.0	0	0	0	0	1	0	0	0	0	0	0	0	0	0
Chase Winovich	3	2	1	1.5	11.5	2	0	0	0	0	0	0	0	0	0	0	0	0	0
Shilique Calhoun	3	1	2	0.0	0.0	2	0	0	0	0	0	0	0	0	0	0	0	0	0
Adam Butler	3	3	0	2.0	9.0	2	0	0	0	1	0	0	0	0	0	0	0	0	0
Danny Shelton	2	2	0	1.0	7.0	2	0	0	0	0	0	0	0	0	0	0	0	0	0
Deatrich Wise Jr.	1	1	0	1.0	0.0	1	0	0	0	0	1	0	0	0	0	0	0	0	0
Byron Cowert	1	0	1	0.0	0.0	0	0	0	0	0	0	0	0	0	0	0	0	0	0
Terrence Brooks	1	1	0	0.0	0.0	0	0	0	0	0	0	0	0	0	0	0	0	0	0
Michael Bennett	1	1	0	1.0	13.0	2	0	0	0	0	0	0	0	0	0	0	0	0	0
Kyle Van Noy	0	0	0	0.0	0.0	0	0	0	0	1	0	0	0	0	0	0	0	0	0
Matthew Slater	0	0	0	0.0	0.0	0	0	0	0	0	0	0	0	0	2	2	0	0	0
Brandon Bolden	0	0	0	0.0	0.0	0	0	0	0	0	0	0	0	0	1	1	0	0	0
Stephen Gostkowski	0	0	0	0.0	0.0	0	0	0	0	0	0	0	0	0	2	2	0	0	0
	102	70	32	8.0	44.0	15	5	128	2	20	1	0	0	0	5	5	0	0	0

FUMBLES - LOST (1-1)								
		Own						
	No.	Lost	Rec	<b>O.B.</b>				
Sony Michel	1	1	0	0				
	1	1	0	0				

TT-Total Tackles
TT-Total Tackles UT-Unassisted Tackles A-Assisted Tackles
A-Assisted Tackles

### KEY

Int/Yds-Interceptions/Yards Returned PD-Passes Defensed FF-Forced Fumbles

MISC. OFFENSIVE STATS											
	Tkl	Ast	FF	FR							
James Develin	1	0	0	0							
	1	0	0	0							

BLOCKED KICKS									
	ХР	FG	Р						
Totals	0	0	0						



### NEW ENGLAND PATRIOTS 2019 STATS PACK PATRIOTS PARTICIPATION Regular Season

V	Re	gulaı	Sea	son																
Player	GP	GS	DNP	INA	PIT	at MIA	ĹΥΝ	at BUF	at WAS	NYG	at NYJ	CLE	at BAL	at PHI	DAL	at HOU	КС	at CIN	BUF	MIA
Bailey, Jake	2	0	0	0	sub	sub		10	10		10		10	10		10		10		
Bennett, Michael	2	1	0	0	DT	sub														
Bentley, Ja'Whaun	2	0	0	0	sub	sub														
Bolden, Brandon	1	0	0	1	sub	Х														
Brady, Tom	2	2	0	0	QB	QB														
Brooks, Terrence	2	0	0	0	sub	sub														
Brown, Antonio	1	0	0	0	Jub	sub														
Burkhead, Rex	2	0	0	0	sub	sub														
Butler, Adam	2	1	0	0	sub	LE														-
Calhoun, Shilique	2	1	0	0	LE	sub														
Cannon, Marcus	1	1	0	1	RT	X														
Cardona, Joe	2	0	0	0		sub														
Chung, Patrick	2	1	0	0	sub S															<u> </u>
	2	2	0	0		sub														<u> </u>
Collins Sr., Jamie	2		-	-	LB	LB														├───
Cowart, Byron		0	0	1	Х	sub														┣───
Cunningham, Korey	1	0	0	1	Х	sub														<u> </u>
Develin, James	2	2	0	0	FB	FB														<u> </u>
Dorsett II, Phillip	2	0	0	0	sub	sub														L
Ebner, Nate	2	0	0	0	sub	sub														
Edelman, Julian	2	2	0	0	WR	WR														
Eluemunor, Jermaine	1	0	0	1	sub	Х														
Ferentz, James	2	0	0	0	sub	sub														
Gilmore, Stephon	2	2	0	0	RCB	RCB														
Gordon, Josh	2	2	0	0	WR	WR														
Gostkowski, Stephen	2	0	0	0	sub	sub														
Guy, Lawrence	2	2	0	0	DT	DT														
Harmon, Duron	2	0	0	0	sub	sub														
Harris, Damien	0	0	0	2	Х	Х														
Hightower, Donta	2	2	0	0	LB	LB														
Izzo, Ryan	2	1	0	0	TE	sub														
Jackson, J.C.	2	0	0	0	sub	sub														
Jones, Jonathan	2	2	0	0	DB	S														
Karras, Ted	2	2	0	0	C	C														
LaCosse, Matt	1	1	1	0	dnp	TE														
Mason, Shaq	2	2	0	0	RG	RG														
McCourty, Devin	2	2	0	0	S	S														
McCourty, Jason	2	2	0	0		LCB														<u> </u>
Melifonwu, Obi	0	2	0	1		LCB														<u> </u>
Meyers, Jakobi	-	-	0		X	V														├
	1	0	0	1	sub	Х														├
Michel, Sony	2	2	-	0	RB	RB														┝───
Newhouse, Marshall	1	1	0	0		RT														
Olszewsi, Gunner	2	0	0	0	sub	sub														<u> </u>
Roberts, Elandon	2	1	0	0	sub	LB														<u> </u>
Shelton, Danny	2	1	0	0	sub	DT														L
Simon, John	2	1	0	0	RE	sub														
Slater, Matthew	2	0	0	0	sub	sub														
Stidham, Jarrett	0	0	2	0	dnp	dnp														L
Thomas, Demaryius	0	0	0	1	Х															
Thuney, Joe	2	2	0	0	LG	LG						L								
Van Noy, Kyle	1	1	0	1	Х	LB						L								
White, James	2	0	0	0	sub	sub														
Williams, Joejuan	0	0	0	2	Х	Х														
Winovich, Chase	2	0	0	0	sub	sub														
Wise Jr., Deatrich	1	0	0	1	sub	X						<u> </u>								
Wynn, Isaiah	2	2	0	0	LT	LT						<u> </u>								
Totals	89	44	3	14	1 - ·		I	I	I	I	I	1	I	I	I	I	I	I	I	
X - inactive / CAPS - star					dnn	did r	oot pl	ov / [		ractic	o Cai	bcu								

X - inactive / CAPS - starters / sub - played / dnp - did not play / PS - Practice Squad **KEY:** 

Not on active roster



#### NEW ENGLAND PATRIOTS 2019 STATS PACK GAME-BY-GAME STARTERS

					2019 OFF	ENSIVE START	ERS BY GAME					
	Opponent	WR	LT	LG	С	RG	RT	TE	WR	QB	RB	TE
09/08	Pittsburgh	J. Gordon	I. Wynn	J. Thuney	T. Karras	S. Mason	M. Cannon	R. Izzo	J. Edelman	T. Brady	S. Michel	J. Develin (FB)
09/15		J. Gordon	I. Wynn	J. Thuney	T. Karras	S. Mason	M. Newhouse	M. LaCosse	J. Edelman	T. Brady	S. Michel	J. Develin (FB)
09/22												
09/29												
10/06												
10/10												
10/21												
10/27	Cleveland											
11/03												
11/17												
11/24	Dallas											
12/01												
12/08	Kansas City											
12/15												
	Buffalo											
12/29	Miami											
						ENSIVE START						
	Opponent	LE	DT	DT	RE	LB	LB	LB	LCB	RCB	S	S
09/08	Dittala											
00/15	Pittsburgh	S. Calhoun	L. Guy	M. Bennett	J. Simon	D. Hightower	J. Collins Sr.	J. Jones (DB)	J. McCourty	S. Gilmore	P. Chung	D. McCourty
09/15	at Miami	S. Calhoun K. Van Noy (LB)	L. Guy L. Guy	M. Bennett D. Shelton	J. Simon A. Butler	D. Hightower D. Hightower	J. Collins Sr. J. Collins Sr.	J. Jones (DB) E. Roberts	J. McCourty J. McCourty	S. Gilmore S. Gilmore	P. Chung J. Jones	D. McCourty D. McCourty
09/22	at Miami N.Y. Jets											
09/22 09/29	at Miami N.Y. Jets at Buffalo											
09/22 09/29 10/06	at Miami N.Y. Jets at Buffalo at Washington											
09/22 09/29 10/06 10/10	at Miami N.Y. Jets at Buffalo at Washington N.Y. Giants											
09/22 09/29 10/06 10/10 10/21	at Miami N.Y. Jets at Buffalo at Washington N.Y. Giants at N.Y. Jets											
09/22 09/29 10/06 10/10 10/21 10/27	at Miami N.Y. Jets at Buffalo at Washington N.Y. Giants at N.Y. Jets Cleveland											
09/22 09/29 10/06 10/10 10/21 10/27 11/03	at Miami N.Y. Jets at Buffalo at Washington N.Y. Giants at N.Y. Jets Cleveland at Baltimore	K. Van Noy (LB)										
09/22 09/29 10/06 10/10 10/21 10/27 11/03 11/17	at Miami N.Y. Jets at Buffalo at Washington N.Y. Giants at N.Y. Jets Cleveland at Baltimore at Philadelphia	K. Van Noy (LB)										
09/22 09/29 10/06 10/10 10/21 10/27 11/03 11/17 11/24	at Miami N.Y. Jets at Buffalo at Washington N.Y. Giants at N.Y. Jets Cleveland at Baltimore at Philadelphia Dallas	K. Van Noy (LB)										
09/22 09/29 10/06 10/10 10/21 10/27 11/03 11/17 11/24 12/01	at Miami N.Y. Jets at Buffalo at Washington N.Y. Giants at N.Y. Jets Cleveland at Baltimore at Philadelphia Dallas at Houston	K. Van Noy (LB)										
09/22 09/29 10/06 10/10 10/21 10/27 11/03 11/17 11/24 12/01 12/08	at Miami N.Y. Jets at Buffalo at Washington N.Y. Giants at N.Y. Jets Cleveland at Baltimore at Philadelphia Dallas at Houston Kansas City	K. Van Noy (LB)										
09/22 09/29 10/06 10/10 10/21 10/27 11/03 11/17 11/24 12/01	at Miami N.Y. Jets at Buffalo at Washington N.Y. Giants at N.Y. Jets Cleveland at Baltimore at Philadelphia Dallas at Houston Kansas City	K. Van Noy (LB)										

## **2019 NEW ENGLAND PATRIOTS ROSTER** AS OF SEPTEMBER 17, 2019

				ALPH	ABETICAL					NUMERICAL ROST	ER
#	NAME	POS	HT	WТ	BORN	YR	COLLEGE	H.S. HOMETOWN	#		l l
7	Bailey, Jake	P	6-2	205	6/18/1997	R	Stanford	Solana Beach, Calif.	3	Stephen Gostkowski	
77	Bennett, Michael	DL	6-4	275	11/13/1985	11	Texas A&M	Houston, Texas	4	Jarrett Stidham	
51	Bentley, Ja'Whaun	LB	6-2	255	8/24/1996	2	Purdue	Glenarden, Md.	7	Jake Bailey	
38	Bolden, Brandon	RB	5-11	220	1/26/1990	8	Mississippi	Baton Rouge, La	10		
12	Brady, Tom	QB	6-4	225	8/3/1977	20	Michigan	San Mateo, Calif.	11		
25	Brooks, Terrence	DB	5-11	205	3/2/1992	6	Florida State	Dunnellon, Fla.	12		
17	Brown, Antonio	WR	5-10	181	7/10/1988	10	Central Michigan	Miami, Fla.	13		1
34	Burkhead, Rex	RB	5-10	215	7/2/1990	7	Nebraska	Plano, Texas	16		
70	Butler, Adam	DL	6-5	300	4/12/1994	3	Vanderbilt	Duncanville, Texas	17		1
90	Calhoun, Shilique	LB	6-4	260	3/20/1992	4	Michigan State	Middletown, N.J.	18		
61	Cannon, Marcus	OL	6-6	335	5/6/1988	9	Texas Christian	Odessa, Texas	21		1
49	Cardona, Joe	LS	6-3	245	4/16/1992	5	Navy	El Cajon, Calif.	23		
23	Chung, Patrick	S	5-11	215	8/19/1987	11	Oregon	Rancho Cucamonga, Calif.	24		
58	Collins Sr., Jamie	LB	6-3	255	10/20/1989	7	Southern Mississippi	McCall Creek, Miss.	25		
99	Cowart, Byron	DL	6-3	300	5/20/1996	R	Maryland	Tampa, Fla.	26		
74	Cunningham, Korey	OL	6-6	311	5/17/1995	2	Cincinnati	Montevallo, Ala.	27		
46	Develin, James	FB	6-3	255	7/23/1988	7	Brown	Gilbertsville, Pa.	28		
13	Dorsett II, Phillip	WR	5-10	192	1/5/1993	5	Miami (Fla.)	Ft. Lauderdale, Fla.	30	,	
43	Ebner, Nate	DB	6-0	215	12/14/1988	8	Ohio State	Dublin, Ohio	31		
11	Edelman, Julian	WR	5-10	198	5/22/1986	11	Kent State	Redwood City, Calif.	32		
65	Eluemunor, Jermaine	OL	6-4	335	12/13/1994	3	Texas A&M	Rockaway, N.J.	33		
66	Ferentz, James	OL	6-2	300	6/5/1989	4	lowa	Iowa City, Iowa	34		
24	Gilmore, Stephon	CB	6-1	202	9/19/1990	8	South Carolina	Rock Hill, S.C.	37		
10	Gordon, Josh	WR	6-3	225	4/13/1991	4	Baylor	Houston, Texas	38		
3	Gostkowski, Stephen	K DL	6-1 6-4	215	1/28/1984	14	Memphis	Madison, Miss.	43		
93	Guy, Lawrence	DB		315	3/17/1990	9	Arizona State	Las Vegas, Nev.	40		
21	Harmon, Duron		6-1 5-11	205	1/24/1991	7	Rutgers	Magnolia, Del.			
37 54	Harris, Damien	RB LB	6-3	213 260	2/11/1997	R 8	Alabama Alabama	Richmond, Ky.	50 51		
54 85	Hightower, Dont'a Izzo, Ryan	TE	6-5	255	3/12/1990 12/21/1995	2	Florida State	Lewisburg, Tenn. Sparta, N.J.	51		
27	Jackson, J.C.	DB	6-1	198	11/17/1995	2	Maryland	Immokalee, Fla.	53		
31	Jones, Jonathan	DB	5-10	190	9/20/1993	4	Auburn	Carrollton, Ga.	54	, ,	
75	Karras, Ted	OL	6-4	305	3/15/1993	4	Illinois	Indianapolis, Ind.	55	5	
83	LaCosse, Matt	TE	6-6	255	9/21/1992	4	Illinois	Naperville, III.	58		
69	Mason, Shaq	OL	6-1	310	8/28/1993	5	Georgia Tech	Columbia, Tenn.	61		
32	McCourty, Devin	DB	5-10	195	8/13/1987	10	Rutgers	Nyack, N.Y.	62		
30	McCourty, Jason	CB	5-11	195	8/13/1987	11	Rutgers	Nyack, N.Y.	65		
16	Meyers, Jakobi	WR	6-2	200	11/9/1996	R	North Carolina State	Lithonia, Ga.	66		
26	Michel, Sony	RB	5-11	215	2/17/1995	2	Georgia	Plantation, Fla.	69		
72	Newhouse, Marshall	OL	6-4	330	9/29/1988	10	Texas Christian	Dallas, Texas	70		
80	Olszewski, Gunner	WR	6-0	190	11/26/1996	R	Bemidji State	Alvin, Texas	71		
52	Roberts, Elandon	LB	6-0	238	4/22/1994	4	Houston	Port Arthur, Texas	72	,	
71	Shelton, Danny	DL	6-2	345	8/20/1993	5	Washington	Auburn, Wash.	74		
55	Simon, John	DE	6-2	260	10/14/1990	7	Ohio State	Youngstown, Ohio	75		
18	Slater, Matthew	WR	6-0	205	9/9/1985	12	UCLA	Anaheim, Calif.	76		
4	Stidham, Jarrett	QB	6-3	215	8/8/1996	R	Auburn	Stephenville, Texas	77		
62	Thuney, Joe	OL	6-5	308	11/18/1992	4	North Carolina State	Centerville, Ohio	80		
53	Van Noy, Kyle	LB	6-3	250	3/26/1991	6	Brigham Young	Reno, Nev.	83		
84	Watson, Ben	TE	6-3	255	12/18/1980	16	Georgia	Rock Hill, S.C.	84		
28	White, James	RB	5-10	205	2/3/1992	6	Wisconsin	Ft. Lauderdale, Fla.	85		
33	Williams, Joejuan	CB	6-3	212	12/6/1997	R	Vanderbilt	Nashville, Tenn.	90		
50	Winovich, Chase	DL	6-3	250	4/19/1995	R	Michigan	Jefferson Hills, Pa.	91		
91	Wise Jr., Deatrich	DL	6-5	275	7/26/1994	3	Arkansas	Carrollton, Texas	93		
76	Wynn, Isaiah	OL	6-2	310	12/9/1995	2	Georgia	St. Petersburg, Fla.	99		
DACT							-			DRACTICE SOULAD	
#	TICE SQUAD	POS	нт	wт	BORN	YR	COLLEGE		#	PRACTICE SQUAD # NAME	-
# 29	NAME Brooks, Nate	CB	6-0	192	9/5/1996	R	North Texas	H.S. HOMETOWN Whitehouse, Texas	#		
29 96	Green Gerri	DE	6-0 6-4	252	9/14/1995	R	Mississippi State	Greenville, Miss.	22		
96 59	Hall. Terez	LB	6-4	232	9/14/1995	R	Mississippi State	Lithonia, Ga.	47		
33	nall, ICICZ	LD	0-2	200	1110/1990	r.	maauun	Liuionia, Ga.	4/	Jakob JorilliSUII	

#	NAME	POS	HT	WT	BORN	YR	COLLEGE	H.S. HOMETOWN	#	NAME	POS
29	Brooks, Nate	CB	6-0	192	9/5/1996	R	North Texas	Whitehouse, Texas	22	Obi Melifonwu	CB
96	Green Gerri	DE	6-4	252	9/14/1995	R	Mississippi State	Greenville, Miss.	29	Nate Brooks	CB
59	Hall, Terez	LB	6-2	235	11/18/1996	R	Missouri	Lithonia, Ga.	47	Jakob Johnson	FB
47	Johnson, Jakob	FB	6-3	255	12/15/1994	1	Tennessee	Stuttgart, Germany	48	Calvin Munson	LB
94	Kamalu, Ufomba	DL	6-6	295	11/2/1992	3	Miami (Fla.)	Fayetteville, Fla.	59	Terez Hall	LB
22	Melifonwu, Obi	DB	6-4	224	4/5/1994	3	Connecticut	Grafton, Mass.	67	Dan Skipper	OL
48	Munson, Calvin	LB	6-0	243	12/27/1994	2	San Diego State	St. Charles, Mo.	68	Najee Toran	OL
67	Skipper, Dan	OL	6-9	325	9/20/1994	1	Arkansas	Avada, Colo.	92	Nick Thurman	DL
92	Thurman, Nick	DL	6-4	305	6/12/1995	1	Houston	Dallas, Texas	94	Ufomba Kamalu	DL
68	Toran, Najee	OL	6-2	305	11/15/1995	1	UCLA	Houston, Texas	96	Gerri Green	DE

RESE	RVE/INJURED									RESERVE/INJURED
#	NAME	POS	HT	WT	BORN	YR	COLLEGE	H.S. HOMETOWN	#	NAME
60	Andrews, David	С	6-3	300	7/10/1992	5	Georgia	Johns Creek, Ga.	15	N'Keal Harry
58	Davis, Keionta	DL	6-4	280	3/1/1994	3	Tennessee-Chattanooga	Chattanooga, Tenn.	36	Brandon King
64	Froholdt, Hjalte	OL	6-5	310	8/20/1996	R	Arkansas	Bradenton, Fla.	41	D'Angelo Ross
42	Gant, Malik	DB	6-2	203	5/29/1997	R	Marshall	Washington, D.C.	42	Malik Gant
15	Harry, N'Keal	WR	6-4	225	12/17/1997	R	Arizona State	Chandler, Ariz.	58	Keionta Davis
36	King, Brandon	LB	6-2	220	6/8/1993	5	Auburn	Alabaster, Ala.	60	David Andrews
95	Rivers, Derek	DE	6-5	250	5/9/1994	3	Youngstown State	Kinston, N.C.	64	Hjalte Froholdt
41	Ross, D'Angelo	DB	5-9	190	10/29/1996	R	New Mexico	La Puente, Calif.	95	Derek Rivers

RESER	VE/NON-FOOTBALL INJUR	۲Y							RES	RVE/NON-FOOTBALL	INJURY
#	NAME	POS	нт	wт	BORN	YR	COLLEGE	H.S. HOMETOWN	#	NAME	POS
63	Cajuste, Yodny	OL	6-5	310	2/21/1996	R	West Virginia	Miami, Fla.	63	Yodny Cajuste	OL
RESER	VE/PHYSICALLY UNABLE		RESE	RVE/PUP							
#	NAME	POS	HT	wт	BORN	YR	COLLEGE	H.S. HOMETOWN	#	NAME	POS
19	Meredith, Cameron	WR	6-3	207	9/21/1992	5	Illinois State	Westchester, III.	19	Cameron Meredith	WR

#### HEAD COACH: BILL BELICHICK

ASSISTANTS: Cam Achord, Assistant Special Teams; Steve Belichick, Secondary, Safeties; Bret Bielema, Defenisve Line; Moses Cabrera, Head Strength and Conditioning; Nick Caley, Tight Ends; DeMarcus Covington, Outside Linebackers; Ivan Fears, Running Backs; Joe Judge, Special Teams Coordinator/Wide Receivers; Mick Lombardi, Assistant Quarterbacks; Deron Mayo, Assistant Strength and Conditioning; Jerod Mayo, Inside Linebackers; Josh McDaniels, Offensive Coordinator/Quarterback; Mike Pellegrino, Cornerbacks; Cole Popovich, Assistant Running Backs; Dante Scarnecchia, Offensive Line.

POS

Κ QB P

WR WR QB ŴR WR WR WR DB S

CB

DB RB DB RB CB

DB

DB

CB RB RB RB

DB FB LS DL

LB

LB LB LB

DE

LB

OL OL

OL OL OL DL DL OL

OL

OL OL DL

WR ΤE TE TE LB

DL DL וח

POS WF

LB DB DB

DL

С OL DE

## 2019 NUMERICAL ROSTER

	V			Sep	otember 1	7, 2019		
#	NAME	POS	HT	wт	AGE	YR	COLLEGE	HOW ACQ.
3	Stephen Gostkowski	К	6-1	215	35	14	Memphis	D4b-06
4	Jarrett Stidham	QB	6-3	215	23	R	Auburn	D4b-19
7	Jake Bailey	Р	6-2	205	22	R	Stanford	D5b-19
10	Josh Gordon	WR	6-3	225	28	4	Baylor	TR (CLE)-18
11	Julian Edelman	WR	5-10	198	33	11	Kent State	D7a-09
12	Tom Brady	QB	6-4	225	42	20	Michigan	D6b-00
13	Phillip Dorsett II	ŴR	5-10	192	26	5	Miami (Fla.)	TR (IND)-17
16	Jakobi Meyers	WR	6-2	200	22	R	North Carolina State	FA-19
17	Antonio Brown	WR	5-10	181	31	10	Central Michigan	FA-19
18	Matthew Slater	WR	6-0	205	34	12	UCLA	D5-08
21	Duron Harmon	DB	6-1	205	28	7	Rutgers	D3b-13
23	Patrick Chung	S	5-11	215	32	11	Oregon	FA-14
24	Stephon Gilmore	CB	6-1	202	28	8	South Carolina	UFA (BUF)-17
25	Terrence Brooks	DB	5-11	205	27	6	Florida State	UFA (NYJ)-19
26	Sony Michel	RB	5-11	215	24	2	Georgia	D1b-18
20	J.C. Jackson	DB	6-1	198	24	2	Maryland	FA-18
27	James White	RB	5-10	205	23	6	Wisconsin	D4b-14
30	Jason McCourty	СВ	5-10	195	32	11	Rutgers	TR (CLE)-18
30 31	Jonathan Jones	DB	5-11	195	32 25	4	Auburn	FA-16
31	Devin McCourty	DB	5-10	190	25 32	4 10	Rutgers	D1-10
32		CB	6-3	212	21	R	Vanderbilt	D1-10 D2-19
33 34	Joejuan Williams	RB	6-3 5-10	212	21	к 7	Nebraska	
34 37	Rex Burkhead	RB		215	29	7 R		UFA (CIN)-17
-	Damien Harris		5-11				Alabama	D3b-19
38	Brandon Bolden	RB	5-11	220	29	8	Mississippi	UFA (MIA)-19
43	Nate Ebner	DB	6-0	215	30	8	Ohio State	D6-12
46	James Develin	FB	6-3	255	31	7	Brown	FA-12
49	Joe Cardona	LS	6-3	245	27	5	Navy	D5-15
50	Chase Winovich	DL	6-3	250	24	R	Michigan	D3a-19
51	Ja'Whaun Bentley	LB	6-2	255	23	2	Purdue	D5-18
52	Elandon Roberts	LB	6-0	238	25	4	Houston	D6b-16
53	Kyle Van Noy	LB	6-3	250	28	6	Brigham Young	TR (DET)-16
54	Dont'a Hightower	LB	6-3	260	29	8	Alabama	D1b-12
55	John Simon	DE	6-2	260	28	7	Ohio State	FA-18
58	Jamie Collins Sr.	LB	6-3	255	29	7	Southern Mississippi	FA-19
61	Marcus Cannon	OL	6-6	335	31	9	Texas Christian	D5a-11
62	Joe Thuney	OL	6-5	308	26	4	North Carolina State	D3a-16
65	Jermaine Eluemunor	OL	6-4	335	24	3	Texas A&M	TR (BAL)-19
66	James Ferentz	OL	6-2	300	30	4	Iowa	FA-17
69	Shaq Mason	OL	6-1	310	26	5	Georgia Tech	D4c-15
70	Adam Butler	DL	6-5	300	25	3	Vanderbilt	FA-17
71	Danny Shelton	DL	6-2	345	26	5	Washington	FA-19
72	Marshall Newhouse	OL	6-4	330	30	10	Texas Christian	FA-19
74	Korey Cunningham	OL	6-6	311	24	2	Cincinnati	TR (ARI)-19
75	Ted Karras	OL	6-4	305	26	4	Illinois	D6c-16
76	Isaiah Wynn	OL	6-2	310	23	2	Georgia	D1a-18
77	Michael Bennett	DL	6-4	275	33	11	Texas A&M	TR (PHI)-19
80	Gunner Olszewski	WR	6-0	190	22	R	Bemidji State	FA-19
83	Matt LaCosse	TE	6-6	255	26	4	Illinois	FA-19
84	Ben Watson	TE	6-3	255	38	16	Gorgia	FA-19
85	Ryan Izzo	TE	6-5	255	23	2	Florida State	D7c-18
90	Shilique Calhoun	LB	6-4	260	27	4	Michigan State	FA-19
91	Deatrich Wise Jr.	DL	6-5	275	25	3	Arkansas	D4-17
93	Lawrence Guy	DL	6-4	315	29	9	Arizona State	UFA (BAL)-17
99	Byron Cowart	DL	6-3	300	23	R	Maryland	D5a-19
	=	25		550		IX.		000 17

	PRACTICE SQUAD							
#	NAME	POS	HT	WT	AGE	YR	COLLEGE	HOW ACQ.
22	Obi Melifonwu	DB	6-4	224	25	3	Connecticut	FA-18
29	Nate Brooks	CB	6-0	192	23	R	North Texas	FA-19
47	Jakob Johnson	FB	6-3	255	24	1	Tennessee	FA-19
48	Calvin Munson	LB	6-0	243	24	2	San Diego State	FA-18
59	Terez Hall	LB	6-2	235	22	R	Missouri	FA-19
67	Dan Skipper	OL	6-9	325	24	1	Arkansas	FA-18
68	Najee Toran	OL	6-2	305	23	1	UCLA	FA-19
92	Nick Thurman	DL	6-4	305	24	1	Houston	FA-19
94	Ufomba Kamalu	DL	6-6	295	26	3	Miami (Fla.)	FA-18
96	Gerri Green	DE	6-4	252	24	R	Mississippi State	FA-19

	RESERVE/INJURED							
#	NAME	POS	HT	WТ	AGE	YR	COLLEGE	DATE
15	N'Keal Harry	WR	6-4	225	21	R	Arizona State	(9/2/2019)
36	Brandon King	LB	6-2	220	26	5	Auburn	(8/25/2019)
41	D'Angelo Ross	DB	5-9	190	22	R	New Mexico	(8/13/2019)
42	Malik Gant	DB	6-2	203	22	R	Marshall	(8/31/2019)
58	Keionta Davis	DL	6-4	280	25	3	Tennessee-Chattanooga	(8/26/2019)
60	David Andrews	С	6-3	300	27	5	Georgia	(8/31/2019)
64	Hjalte Froholdt	OL	6-5	310	23	R	Arkansas	(8/31/2019)
95	Derek Rivers	DE	6-5	250	25	3	Youngstown State	(8/31/2019)

	RESERVE/NON-FOOTBALL INJURY										
#	NAME	POS	HT	WТ	AGE	YR	COLLEGE	DATE			
63	Yodny Cajuste	OL	6-5	310	23	R	West Virginia	(8/31/2019)			

	RESERVE/PHYSICALLY UNABLE TO PERFORM									
#	NAME	POS	нт	wт	AGE	YR	COLLEGE	DATE		
19	Cameron Meredith	WR	6-3	207	26	5	Illinois State	(8/31/2019)		



## **2019 POSITIONAL ROSTER**

	V				September 17,	2010		
					DEFENSE (2			
#	NAME	POS	нт	wт	BORN	YR	COLLEGE	H.S. HOMETOWN
	ISIVE LINE (8)							
77	Bennett, Michael	DL	6-4	275	11/13/1985	11	Texas A&M	Houston, Texas
70	Butler, Adam	DL	6-5	300	4/12/1994	3	Vanderbilt	Duncanville, Texas
99	Cowart, Byron	DL	6-3	300	5/20/1996	R	Maryland	Tampa, Fla.
93	Guy, Lawrence	DL	6-4	315	3/17/1990	9	Arizona State	Las Vegas, Nev.
71	Shelton, Danny	DL	6-2	345	8/20/1993	5	Washington	Auburn, Wash.
55	Simon, John	DE	6-2	260	10/14/1990	7	Ohio State	Youngstown, Ohio
50	Winovich, Chase	DL	6-3	250	4/19/1995	R	Michigan	Jefferson Hills, Pa.
91	Wise Jr., Deatrich	DL	6-5	275	7/26/1994	3	Arkansas	Carrollton, Texas
	ACKER (6)	I B	6.2	255	9/24/1006	2	Durduo	Clanardan Md
51 90	Bentley, Ja'Whaun	LB LB	6-2 6-4	255	8/24/1996	2 4	Purdue	Glenarden, Md.
58	Calhoun, Shilique Collins Sr., Jamie	LB	6-3	260 255	3/20/1992 10/20/1989	7	Michigan State Southern Mississippi	Middletown, N.J. McCall Creek, Miss.
54	Hightower, Dont'a	LB	6-3	260	3/12/1990	8	Alabama	Lewisburg, Tenn.
52	Roberts, Elandon	LB	6-0	238	4/22/1994	4	Houston	Port Arthur, Texas
53	Van Noy, Kyle	LB	6-3	250	3/26/1991	6	Brigham Young	Reno, Nev.
	ISIVE BACK (10)				-, -,		5 5	
25	Brooks, Terrence	DB	5-11	205	3/2/1992	6	Florida State	Dunnellon, Fla.
23	Chung, Patrick	S	5-11	215	8/19/1987	11	Oregon	Rancho Cucamonga, Calif.
43	Ebner, Nate	DB	6-0	215	12/14/1988	8	Ohio State	Dublin, Ohio
24	Gilmore, Stephon	CB	6-1	202	9/19/1990	8	South Carolina	Rock Hill, S.C.
21	Harmon, Duron	DB	6-1	205	1/24/1991	7	Rutgers	Magnolia, Del.
27	Jackson, J.C.	DB	6-1	198	11/17/1995	2	Maryland	Immokalee, Fla.
31	Jones, Jonathan	DB	5-10	190	9/20/1993	4	Auburn	Carrollton, Ga.
32	McCourty, Devin	DB	5-10	195	8/13/1987	10	Rutgers	Nyack, N.Y.
30	McCourty, Jason	CB	5-11	195	8/13/1987	11	Rutgers	Nyack, N.Y.
33	Williams, Joejuan	CB	6-3	212	12/6/1997	R	Vanderbilt	Nashville, Tenn.
#	NAME	POS	нт	wт	OFFENSE (2 BORN	27) YR	COLLEGE	H.S. HOMETOWN
	ISIVE LINE (9)	PUS	п	VV I	BORN	IR	COLLEGE	H.S. HOMETOWN
61	Cannon, Marcus	OL	6-6	335	5/6/1988	9	Texas Christian	Odessa, Texas
74	Cunningham, Korey	OL	6-6	311	5/17/1995	2	Cincinnati	Montavallo, Ala.
65	Eluemunor, Jermaine	OL	6-4	335	12/13/1994	3	Texas A&M	Rockaway, N.J.
66	Ferentz, James	OL	6-2	300	6/5/1989	4	Iowa	lowa City, Iowa
75	Karras, Ted	OL	6-4	305	3/15/1993	4	Illinois	Indianapolis, Ind.
69	Mason, Shaq	OL	6-1	310	8/28/1993	5	Georgia Tech	Columbia, Tenn.
72	Newhouse, Marshall	OL	6-4	330	9/29/1988	10	Texas Christian	Dallas, Texas
62	Thuney, Joe	OL	6-5	308	11/18/1992	4	North Carolina State	Centerville, Ohio
76	Wynn, Isaiah	OL	6-2	310	12/9/1995	2	Georgia	St. Petersburg, Fla.
	TERBACK (2)							
12	Brady, Tom	QB	6-4	225	8/3/1977	20	Michigan	San Mateo, Calif.
4	Stidham, Jarrett	QB	6-3	215	8/8/1996	R	Auburn	Stephenville, Texas
	RECEIVER (7)	W/D	5-10	101	7/10/1099	10	Control Michigan	Miami Ela
17 13	Brown, Antonio Dorsett II, Phillip	WR WR	5-10	181 192	7/10/1988 1/5/1993	10 5	Central Michigan Miami (Fla.)	Miami, Fla. Ft. Lauderdale, Fla.
11	Edelman, Julian	WR	5-10	192	5/22/1986	11	Kent State	Redwood City, Calif.
10	Gordon, Josh	WR	6-3	225	4/13/1991	4	Baylor	Houston
16	Meyers, Jakobi	WR	6-2	200	11/9/1996	R	North Carolina State	Lithonia, Ga.
80	Olszewski, Gunner	WR	6-0	190	11/26/1996	R	Bemidji State	Alvin, Texas
18	Slater, Matthew	WR	6-0	205	9/9/1985	12	UCLA	Anaheim, Calif.
RUNN	ING BACK (6)							
38	Bolden, Brandon	RB	5-11	220	1/26/1990	8	Mississippi	Baton Rouge, La.
34	Burkhead, Rex	RB	5-10	215	7/2/1990	7	Nebraska	Plano, Texas
46	Develin, James	FB	6-3	255	7/23/1988	7	Brown	Gilbertsville, Pa.
37	Harris, Damien	RB	5-11	213	2/11/1997	R	Alabama	Richmond, Ky.
26	Michel, Sony	RB	5-11	215	2/17/1995	2	Georgia	Plantation, Fla,
28	White, James	RB	5-10	205	2/3/1992	6	Wisconsin	Ft. Lauderdale, Fla.
<b>TIGHT</b> 85	• END (3) Izzo, Ryan	TE	6-5	255	12/21/1005	2	Florida State	Sparta N 1
85 83	Izzo, Ryan LaCosse, Matt	TE	6-5 6-6	255 255	12/21/1995 9/21/1992	2	Florida State Illinois	Sparta, N.J. Naperville, Illi.
84	Watson, Ben	TE	6-3	255	9/21/1992 12/18/1980	4 16	Georgia	Rock Hill, S.C.
0.4			3-5	200	SPECIALISTS			
#	NAME	POS	нт	wт	BORN	YR	COLLEGE	H.S. HOMETOWN
	ALISTS (3)							
7	Bailey, Jake	Р	6-2	205	6/18/1997	R	Stanford	Solana Beach, Calif.
49	Cardona, Joe	LS	6-3	245	4/16/1992	5	Navy	El Cajon, Calif.
3	Gostkowski, Stephen	К	6-1	215	1/28/1984	14	Memphis	Madison, Miss.
					RESERVE/INJU			
#	NAME	POS	НТ	WT	BORN	YR	COLLEGE	H.S. HOMETOWN
	VE/INJURED (8)	-				_		
60	Andrews, David	C	6-3	300	7/10/1992	5	Georgia	Johns Creek, Ga.
58	Davis, Keionta	DL	6-4	280	3/1/1994	3	Tennessee-Chattanooga	Chattanooga, Tenn.
64	Froholdt, Hjalte	OL	6-5	310	8/20/1996	R	Arkansas	Bradenton, Fla.
42	Gant, Malik	DB	6-2	203	5/29/1997	R	Marshall Arizona State	Washington, D.C.
15 36	Harry, N'Keal King, Brandon	WR LB	6-4 6-2	225 220	12/17/1997 6/8/1993	R 5	Arizona State	Chandler, Ariz.
36 95	King, Brandon Rivers, Derek	DE	6-2 6-5	220	6/8/1993 5/9/1994	3	Auburn Youngstown State	Alabaster, Ala. Kinston, N.C.
41	Ross, D'Angelo	DE	6-5 5-9	190	10/29/1994	R	New Mexico	LaPuente, Calif.
11					/NON-FOOTBA			
#	NAME	POS	нт	WT	BORN	YR	COLLEGE	H.S. HOMETOWN
	VE/NFI (1)							
63	Cajuste, Yodny	OL	6-5	310	2/21/1996	R	West Virginia	Miami, Fla.
					RESERVE/PU	P (1)		
#	NAME	POS	нт	WT	BORN	YR	COLLEGE	H.S. HOMETOWN
	VE/PUP (1)							
19	Meredith, Cameron	WR	6-3	207	9/21/1992	5	Illinois State	Westchester, Ill.

10



## How THE PATRIOTS WERE BUILT

UPDATED: September 17, 2019

			WAIVERS (0) /	<b>ROOKIE AND FIRST-YEAR</b>
<u>YEAR</u> 2000	DRAFTEES (26) Tom Brady (6b)	VETERAN FREE AGENTS (14)	TRADES (8)	FREE AGENTS (6)
2006	Stephen Gostkowski (4b)			
2008	Matthew Slater (5)			
2009	Julian Edelman (7a)			
2010	Devin McCourty (1)			
2011	Marcus Cannon (5a)			
2012	Dont'a Hightower (1b) Nate Ebner (6)			James Develin (fa) (CIN)
2013	Duron Harmon (3b)			
2014	James White (4b)	Patrick Chung (2) (NE)		
2015	Shaq Mason (4c) Joe Cardona (5)			
2016	Joe Thuney (3a) Elandon Roberts (6b) Ted Karras (6c)		Kyle Van Noy (2) (tr-DET)	Jonathan Jones (fa)
2017	Deatrich Wise Jr. (4)	Rex Burkhead (6) (CIN) Stephon Gilmore (1) (BUF) Lawrence Guy (7) (GB)	Phillip Dorsett II (1) (tr-IND)	Adam Butler (fa)
2018	Isaiah Wynn (1a) Sony Michel (1b) Ja'Whaun Bentley (5) Ryan Izzo (7c)	James Ferentz (fa) (HOU) John Simon (4) (BAL)	Josh Gordon (Sup-2) (tr-CLE) Jason McCourty (6) (tr-CLE) Danny Shelton (1) (tr-CLE)	J.C. Jackson (fa)
2019	Joejuan Williams (2) Chase Winovich (3a) Damien Harris (3b) Jarrett Stidham (4b) Byron Cowart (5a) Jake Bailey (5b)	Brandon Bolden (fa) (NE) Terrence Brooks (3) (BAL) Antonio Brown (6) (PIT) Shilique Calhoun (3) (OAK) Jamie Collins Sr. (2) (NE) Matt LaCosse (fa) (NYG) Marshall Newhouse (5) (GB) Ben Watson (1) (NE)	Michael Bennett (fa) (tr-PHI) Korey Cunningham (7) (tr-ARI) Jermaine Eluemunor (fa) (tr-BAL)	Jakobi Meyers (fa) Gunner Olszewski (fa)
#) – indic	am in parenthesis is the play ates round drafted ates non-drafted free agents		RESERVE/NFI LIST Yodny Cajuste (3c) RESERVE/PUP LIST Cameron Meredith (fa) (CHI)	RESERVE/INJURED LIST David Andrews (fa) Keionta Davis (fa) Hjalte Froholdt (4a) Malik Gant (fa) N'Keal Harry (1) Brandon King (fa) Derek Rivers (3a) D'Angelo Ross (fa)

## **UNOFFICIAL DEPTH CHART**

	Unofficial depth cha	rt compiled by Patriots medi		
		OFFE	NSE	
WR:	13 Phillip Dorsett II	17 Antonio Brown	80 Gunner Olszewski 18 Matthew Slater	
LT:	76 Isaiah Wynn	74 Korey Cunningham	72 Marshall Newhouse	
LG:	62 Joe Thuney	65 Jermaine Eluemunor		
C:	75 Ted Karras	66 James Ferentz		
RG:	69 Shaq Mason	65 Jermaine Eluemunor	66 James Ferentz	
RT:	61 Marcus Cannon	74 Korey Cunningham	72 Marshall Newhouse	
TE:	83 Matt LaCosse	85 Ryan Izzo	84 Ben Watson	
WR:	11 Julian Edelman	10 Josh Gordon	<u>16</u> Jakobi Meyers	
QB:	12 Tom Brady	4 Jarrett Stidham		
RB:	26 Sony Michel	46 James Develin (FB)	37 Damien Harris	
RB:	28 James White	34 Rex Burkhead	38 Brandon Bolden	
15.	04 De strick Wise du	DEFE	NSE	
LE:	91 Deatrich Wise Jr.	50 Chase Winovich		
DT:	93 Lawrence Guy	99 Byron Cowart		
DT:	71 Danny Shelton	70 Adam Butler		
RE:	77 Michael Bennett	55 John Simon		
LB:	54 Dont'a Hightower	58 Jamie Collins Sr.		
LB:	52 Elandon Roberts	51 Ja'Whaun Bentley		
LB:	53 Kyle Van Noy	90 Shilique Calhoun		
	24 Stephon Gilmore	31 Jonathan Jones	<u>33</u> Joejuan Williams	
LCB:	30 Jason McCourty	27 J.C. Jackson		
S:	23 Patrick Chung	21 Duron Harmon	25 Terrence Brooks	
S:	32 Devin McCourty	43 Nate Ebner	TENNO	
K:	3 Stephen Gostkowski	SPECIAL	. TEAMS	
P:	<u>7</u> Jake Bailey			
H:	<u>7</u> Jake Bailey			
PR:	11 Julian Edelman	80 Gunner Olszewski		
KR:	18 Matthew Slater	<u></u> <u></u>		
LS:	49 Joe Cardona			
		PRONUNICAT	TION GUIDE	
	naun Bentley	ja-WHAN	Ted Karras	CARE-us
	ue Calhoun	sha-LEEK cal-HOON	Matt Lacosse	la-COSS
	Cardona n Cowart	car-DOAN-a COW-ert	Sony Michel Gunner Olszewski	SO-nee mih-SHELL O-sheh-ski
•	Dorsett II	door-SET	Elandon Roberts	EE-lan-don
•	aine Eluemunor	eh-LOO-muh-nor	Jarrett Stidham	STID-um
	s Ferentz	FAIR-ins	Joe Thuney	TOO-nee
	ion Gilmore	steph-AHN	Joejuan Williams	joe-WAHN
•	en Gostkowski	gost-COW-ski	Chase Winovich	WIN-o-vich
	en Harris	day-MEE-en	Deatrich Wise Jr.	DEE-tritch
Dont's	a Hightower	don-TAY	Isaiah Wynn	eve-ZAY-ah WIN

Isaiah Wynn

Dont'a Hightower

don-TAY

eye-ZAY-ah WIN



## **2019 TRANSACTIONS**

#### UPDATED: September 17, 2019

#### FEBRUARY 2019

FEBRUARY 20		
2/5/2019 2/5/2019	Croston, Cole Eldrenkamp, Jake	Signed to a future contract Signed to a future contract
2/5/2019	Etling, Danny	Signed to a future contract
2/5/2019	Harris, Trent	Signed to a future contract
2/5/2019 2/5/2019	Herron, Frank Howard, A.J.	Signed to a future contract Signed to a future contract
2/5/2019	Mathews, Ryker	Signed to a future contract
2/5/2019	Munson, Calvin	Signed to a future contract
2/5/2019 2/5/2019	Parry, David Patterson, Damoun	Signed to a future contract Signed to a future contract
2/5/2019	Skipper, Dan	Signed to a future contract
MARCH 2019		
3/4/2019	Allen, Dwayne	Released
3/4/2019 3/14/2019	Andrews, Darren Bennett, Michael	Released Acquired Via Trade (Philadelphia)
3/14/2019	Bolden, Brandon	Signed Re-signed
3/14/2019 3/15/2019	McCourty, Jason Brooks, Terrence	Re-signed
3/15/2019 3/15/2019	Ellington, Bruce	Signed
3/15/2019	Harris, Maurice LaCosse, Matt	Signed
3/15/2019 3/15/2019	Pennel Jr., Mike Simon, John	Signed Re-signed
3/15/2019	Clayborn, Adrian	Released
3/19/2019 3/22/2019	Dorsett, Phillip Allen, Ryan	Re-signed Re-signed
3/24/2019	Gronkowski, Rob	Announced his retirement
APRIL 2019		
4/1/2019 4/8/2019	Lang, Cedrick Johnson, Jakob	Signed Signed
4/10/2019	Gostkowski, Stephen	Re-signed
4/10/2019 4/16/2019	Seferian-Jenkins, Austin Jones, Jonathan	Signed Re-signed
4/16/2019	Thomas, Demaryius	Signed
4/25/2019 4/26/2019	Harry, N'Keal Williams, Joejuan	Drafted Drafted
4/26/2019 4/26/2019	Williams, Joejuan Winovich, Chase Harris, Damien	Drafted Drafted
4/26/2019	Cajuste, Yodny	Drafted
4/27/2019 4/27/2019	Frohodt, Hjalte Stidham, Jarrett	Drafted Drafted
4/27/2019	Cowart, Byron	Drafted
4/27/2019 4/27/2019	Bailey, Jake Webster, Ken	Drafted Drafted
4/29/2019	Hollister, Jacob	Traded to Seattle
MAY 2019 5/2/2019	Anderson Calvin	Signed
5/2/2019	Anderson, Calvin Beck, Andrew	Signed
5/2/2019 5/2/2019	Brossette, Nick Calhoun, Shilique	Signed
5/2/2019	Davis, Ryan	Signed
5/2/2019 5/2/2019	Gant, Malik Gauthier, Tyler	Signed
5/2/2019 5/2/2019	Hall, Terez Meyers, Jakobi	Signed Signed
5/2/2019	Ross, D'Angelo	Signed
5/2/2019 5/2/2019	St. Louis, Tyree Thurman, Nick	Signed
5/2/2019	Mathews, Ryker	Released
5/6/2019 5/8/2019	Ubosi, Xavier	Signed
5/10/2019	Ellington, Bruce Watson, Ben	Released Signed
5/10/2019 5/10/2019	Bailey, Jake Cajuste, Yodny	Signed/Draft Choice Signed/Draft Choice
5/10/2019	Cowart, Byron	Signed/Draft Choice
5/10/2019	Froholdt, Hjalte	Signed/Draft Choice
5/10/2019 5/10/2019	Stidham, Jarrett Webster, Ken	Signed/Draft Choice Signed/Draft Choice
5/10/2019	Williams, Joejuan	Signed/Draft Choice
5/13/2019	Inman, Dontrelle	Signed
5/13/2019 5/13/2019	Veldheer, Jared Anderson, Calvin	Signed Released
5/13/2019	Ubosi, Xavier	Released
5/15/2019 5/16/2019	Harry, N'Keal Collins Sr., Jamie	Signed/Draft Choice Signed
5/16/2019	Herron, Frank	Released
5/20/2019	Shelton, Danny	Signed
5/20/2019 5/21/2019	Eldrenkamp, Jake Veldheer, Jared	Released Reserve/Retired
5/23/2019	Olszewski, Gunner	Signed
JUNE 2019		
6/4/2019 6/4/2019	Seterian-Jenkins, Austin Winovich, Chase	Released Signed/Draft Choice
6/5/2019	Harris, Damien	Signed/Draft Choice

JULY 2019		
7/24/2019	Kendricks, Lance	Signed
7/24/2019 7/26/2019	Schwenke, Brian Dielman, J.J.	Reserve, Signed
7/29/2019	Dielman, J.J.	Reserve
7/30/2019	Ivey, Martez	Signed
7/30/2019	Croston, Cole	Released
AUGUST 20	19	
8/2/2019	Meredith, Cameron	Signed
8/12/2019 8/12/2019	Croston, Cole Ross, D'Angelo	Signed Released
8/13/2019	Saubert, Eric	Acquirec
8/13/2019	Etling, Danny Ross, D'Angelo	Released
8/13/2019	Ross, D'Angelo	Placed o
8/18/2019 8/20/2019	Inman, Dontrelle Allen, Ryan	Released
8/25/2019	Allen, Ryan Davis, Keionta	Released
8/25/2019	Harris, Maurice	Released
8/25/2019 8/25/2019	King, Brandon Martin, Pobert	Placed o Signed
8/25/2019	Martin, Robert Wright, Scooby	Signed
8/26/2019	Wright, Scooby Pennel Jr., Mike	Released
8/26/2019 8/26/2019	Martin, Robert Davis, Keionta	Released Placed o
8/29/2019	Cunningham, Korey	Acquirec
8/29/2019	Eluemunor, Jermaine	Acquirec
8/31/2019	Bodine, Russell	Acquirec
8/31/2019 8/31/2019	Dawson Jr., Duke Andrews, David	Traded t Placed o
8/31/2019	Froholdt, Hjalte	Placed o
8/31/2019	Gant, Malik Rivers, Derek	Placed o
8/31/2019 8/31/2019	Cajuste, Yodny	Placed o Placed o
8/31/2019	Meredith, Cameron Anderson, Stephen	Placed o
8/31/2019 8/31/2019	Anderson, Stephen Beck, Andrew	Released Released
8/31/2019	Berrios, Braxton	Released
8/31/2019	Croston, Cole	Released
8/31/2019 8/31/2019	Davis, Ryan Ferentz James	Released Released
8/31/2019 8/31/2019 8/31/2019	Ferentz, James Gauthier, Tyler	Released
8/31/2019	nall, Terez	Released
8/31/2019 8/31/2019	Harris, Trent Howard, A.J.	Released Released
8/31/2019	Hoyer, Brian Ivey, Martez	Released
8/31/2019 8/31/2019	Ivey, Martez	Released Released
8/31/2019	Johnson, Jakob Kamalu, Ufomba	Released
8/31/2019	Lang, Cedrick	Released
8/31/2019 8/31/2019	Munson, Calvin Parry, David	Released
8/31/2019 8/31/2019	Patterson, Damoun	Released
8/31/2019	Sam, Christian	Released
8/31/2019 8/31/2019	Saubert, Eric Skipper, Dan	Released Released
8/31/2019	St. Louis, Tyree Thomas, Demaryius	Released
8/31/2019 8/31/2019	Thomas, Demarylus	Released Released
8/31/2019	Thurman, Nick Webster, Ken	Released
8/31/2019	Wright, Scooby	Released
SEPTEMBER		Tradad t
9/1/2019 9/1/2019	Crossem Keion Anderson, Stephen	Traded t Signed t
9/1/2019	Hall, Terez	Signed t
9/1/2019	Johnson, Jakob Kamalu, Ufomba	Signed t Signed t
9/1/2019 9/1/2019	Munson, Calvin	Signed t
9/1/2019	St. Louis, Tyree	Signed t
9/1/2019	Skipper, Dan	Signed t
9/1/2019	Thurman, Nick	Signed t
9/2/2019	Thomas, Demaryius	Signed
9/2/2019	Harry, N'Keal	Placed o
9/2/2019 9/2/2019	Gossett, Colby Green, Gerri	Signed t Signed t
9/2/2019	Toran, Najee	Signed t
9/2/2019	St. Louis, Tyree	Released
9/6/2019	Ferentz, James	Signed
9/6/2019	Bodine, Russell	Released
9/9/2019 9/9/2019	Brown, Antonio Melifonwu, Obi	Signed Released
9/9/2019 9/9/2019	Kendricks, Lance	Released
9/9/2019	Anderson, Stephen Thomas, Demaryius	Released
9/11/2019		Traded t
9/11/2019 9/11/2019	Newhouse, Marshall Brooks, Nate	Signed Signed t
9/11/2019	Melifonwu, Obi	Signed t
9/11/2019	Gossett, Colby	Released

Signed Reserve/Retired Signed Reserve/Retired Signed Released

ed ed Via Trade (Atlanta) on Reserve/Injured ed ed d on Reserve/Injured ed ed ed on Reserve/Injured ed Via Trade (Arizona) ed Via Trade (Baltimore) ed Via Trade (Buffalo) 1 to Denver on Reserve/Injured on Reserve/Injured on Reserve/Injured on Reserve/Injured on Reserve/Injured on Non-Football Injury List on Reserve/PUP List ed to Houston to the practice squad on Reserve/Injured to the practice squad to the practice squad to the practice squad ed from the practice squad ed ed ed ed from the practice squad to N.Y. Jets to the practice squad to the practice squad ed from the practice squad

## **RIOTS** VS. NEW YOR JETS

#### **SERIES HISTORY**

The New England Patriots and New York Jets will meet for the first of two matchups in 2019 this week at Gillette Stadium. The Patriots will travel to face the Jets on Monday Night Football on Oct. 21.

Last season, the Patriots earned their 19th series sweep over the Jets, their third straight and their 10th series sweep since Bill Belichick became head coach, and the 12th since Robert Kraft purchased the team.

New England leads the series, 65-54-1 overall. The Patriots are 35-25-1 all-time against the Jets at home, including 1-1 at home in the postseason and 14-3 at Gillette Stadium in the regular season.

The teams have played in the postseason three times - a 1985 Wild Card game, a 2006 Wild Card game and an AFC Divisional game in 2010. New England beat the Jets, 26-14, in 1985 at the Meadowlands en route to Super Bowl XX. In 2006, the Patriots defeated the Jets, 37-16, at Gillette Stadium and the Jets beat the Patriots, 28-21, in the 2010 Divisional playoff game in Foxborough.

New England is 36-16 against the Jets since Robert Kraft purchased the team in 1994.

New England's 65 overall victories over the Jets (including two playoff wins) are the second most over any single opponent, trailing only the 74 all-time wins over Buffalo.

#### **NEW ENGLAND 65, NEW YORK 54, 1 TIE** (INCLUDING NEW ENGLAND 2, NEW YORK 1 IN PLAYOFFS) 35-25-1 (incl. 1-1 in playoffs) Homo Docord

Home Record	
Record in Foxborough31-19	
Gillette Stadium15-4 (incl. 1-1 playoffs)	
Foxboro Stadium16-15	
Record in Boston4-5-1	
Record in Birmingham, Ala0-1	
Road Record 30-29 (incl. 1-0 in playoffs)	
MetLife Stadium6-3	
Giants Stadium17-10 (incl. 1-0 playoffs)	
Shea Stadium	
Polo Grounds2-2	
Seasonal Sweeps Patriots 19 (most recent '18), Jets 14 ('00),	
Bill Belichick vs. N.Y. Jets	

#### **BELICHICK AGAINST THE AFC EAST**

Bill Belichick has a 89-30 (.748) all-time regular-season record against the AFC East as head coach of the Patriots in the regular season, including a 28-10 record against the Jets.

#### **BRADY AGAINST THE JETS**

Tom Brady has 27 regular-season wins against the New York Jets as a starter, joining Brett Favre as the only other quarterback with at least 23 wins against two divisional opponents.

#### MOST WINS BY A STARTING QUARTERBACK AGAINST **AN OPPONENT**

Player	Wins
Tom Brady	30 wins against Buffalo
Tom Brady	27 wins against N.Y. Jets
Brett Favre	26 wins against Detroit
Tom Brady	23 wins against Miami
Brett Favre	23 wins against Chicago
Ben Roethlisberger	23 wins against Cincinnati

							NCE		
TO	M BR/	ADY V	/S. N.	Y. JET	rs (2	27-6	AS A S	TART	ER)
DATE	ATT		YDS	PCT	TD	INT	RT		SCORE
09/23/01	10	5	46	.500	0	0	62.9		Not Start
12/02/01	28	20	213	.714	0	0	93.3	W	17-16
09/15/02	35	25	269	.714	2	1	100.8	W	44-7
12/22/02	37	19	133	.514	1	1	57.6	L	17-30
09/21/03	25	15	181	.600	0	0	82.3	W	23-16
12/20/03	25	15	138	.600	2	0	101.8	W	21-16
10/24/04	29	20	230	690	1	0	104.1	W	13-7
12/26/04	32	21	264	.656	2	0	112.0	W	23-7
12/04/05	37	27	271	.730	0	0	93.4	W	16-3
12/26/05	29	18	185	.621	2	1	89.0	W	31-21
09/17/06	29	15	220	.517	1	1	73.9	W	24-17
11/12/06	36	24	253	.667	1	1	84.6	L	14-17
09/09/07	28	22	297	.786	3	0	146.6	W	38-14
12/16/07	27	14	140	.519	0	1	51.5	W	20-10
09/20/09	47	23	216	.489	0	1	53.1	L	9-16
11/22/09	41	28	310	.683	1	0	98.6	W	31-14
09/19/10	36	20	248	.556	2	2	72.5	L	14-28
12/06/10	29	21	326	.724	4	0	148.9	W	45-3
10/09/11	33	24	321	.727	1	1	100.7	W	30-21
11/13/11	39	26	329	.667	3	0	119.4	W	37-16
10/21/12	42	26	259	.635	2	0	95.2	W 2	9-26 (ot)
11/22/12	27	18	323	.667	3	0	144.5	W	49-19
09/12/13	39	19	185	.487	1	0	71.0	W	13-10
10/20/13	46	22	228	.478	0	1	53.5	L 2	7-30 (ot)
10/16/14	37	20	261	.541	3	0	103.5	W	27-25
12/21/14	35	23	182	.657	1	1	76.1	W	17-16
10/25/15	54	34	355	.630	2	0	94.3	W	30-23
12/27/15	31	22	231	.710	1	1	89.6	L 2	0-26 (ot)
11/27/16	50	30	286	.600	2	0	89.3	W	22-17
12/24/16	27	17	214	.630	3	0	124.6	W	41-3
10/15/17	38	20	257	.526	2	1	80.7	W	24-17
12/31/17	37	18	190	.486	2	0	82.0	W	26-6
11/25/18	31	20	283	.645	2	0	115.4	Ŵ	27-13
12/30/18	33	24	250	.727	4	0	113.8	Ŵ	38-3
Totals	1,159	715	8.094		54	14	93.1		27-6
	,								

#### TOM BRADY VS. N.Y. JETS IN THE PLAYOFFS (1-1)

#### ATT CMP YDS PCT TD INT W/L SCORE DATE RT 01/07/07 34 22 212 .647 2 0 101.6 37-16 W 01/16/11 45 29 299 .644 2 89.0 21-28 1 TOTALS 79 1-1 51 511 .646 4 1 94.4

TALE OF THE TAPE									
2019 Regular Season	New England	N.Y. Jets							
Record	2-0	0-2							
Divisional Standings	1stT	2ndT							
Total Yards Gained	3846	485							
Total Offense (Rank)	423.0 (5)	242.5 (31)							
Rush Offense	112.5 (13)	80.5 (25)							
Pass Offense	310.5 (5)	162.0 (29)							
Points Per Game	38.0 (2)	9.5 (30t)							
Total Yards Allowed	3492	745							
Total Defense (Rank)	246.0 (1)	372.5 (20)							
Rush Defense	37.0 (2)	99.0 (11t)							
Pass Defense	209.0 (8t)	273.5 (23)							
Points Allowed/Game	1.5 (1)	20.0 (14t)							
Possession Avg.	34:32	31:10							
Sacks Allowed/Yards Lost	3/16	8/52							
Sacks Made/Yards	8/44	4/32							
Total Touchdowns Scored	9	2							
Penalties Against/Yards	12/109	20/156							
Punts/Avg.	6/44.5	14/45.2							
Turnover Differential	+4 (2)	+3 (3t)							

F

# **PATRIOTS** VS. NEW YOR JETS

#### LAST REGULAR-SEASON MEETING: PATRIOTS 38, JETS 3

#### DECEMBER 30, 2018 · GILLETTE STADIUM

	1	2	3	4	Final
New York Jets	3	0	0	0	3
New England Patriots	7	14	7	10	38

#### SCORING SUMMARY

#### First Quarter:

NE: J.White 17 yd. pass from T.Brady (S.Gostkowski kick) (9-59, 5:00) NYJ: J.Myers 40 yd. Field Goal (10-56, 4:22)

#### Second Quarter:

NE: R.Burkhead 18 yd. pass from T.Brady (S.Gostkowski kick) (7-75, 3:01) NE: P.Dorsett 9 yd. pass from T.Brady (S.Gostkowski kick) (5-8, 1:40)

#### Third Quarter:

NE: K.Van Noy 46 yd. fumble return (S.Gostkowski kick)

#### Fourth Quarter:

NE: S.Gostkowski 38 yd. Field Goal (6-45, 2:53) NE: J.Edelman 5 yd. pass from T.Brady (S.Gostkowski kick) (10-64, 5:06)

TEAM STATISTICS	l	NE
First Downs	12	24
Rushes-Yds	23-104	30-101
Passing Yds (Net)	167 (135)	250 (244)
Passes Comp-Att-Int	28-16-0	33-24-0
Total Offense Plays-Yds	75-421	45-412
Punt Returns-Yards	1-0	4-28
Kickoff Returns-Yards	4-70	0-0
Interception Returns-Yards	0-0	0-0
Punts (Number-Avg)	5-47.4	4-39.8
Fumbles-Lost	3-3	0-0
Penalties-Yards	4-30	4-30
Possession Time	27:47	32:13
Third-Down Conversions	4-13	5-11
Fourth-Down Conversions	0-2	0-1
Red-Zone Scores-Chances	0-2	4-5
Sacks By: Number-Yards	1-6	4-32
Attendance: 65,878		

**RUSHING: NE -** S.Michel 14-50, J.White 4-30, J.Edelman 2-24, P.Dorsett 2-16, R.Burkhead 5-14, B.Hoyer 3- -3. **NYJ** - E.McGuire 18-41, S.Darnold 1-28, D.Henderson 2-19, T.Cannon 2-16.

**PASSING: NE** - T.Brady 33-24-250 4 TD/0 INT. **NYJ** - S.Darnold 28-16-167 0TD/0 INT.

**RECEIVING: NE** - C.Hogan 6-64, J.Edelman 5-69, P.Dorsett 5-34, J.White 4-39, R.Gronkowski 2-24, R.Burkhead 1-18, J.Develin 1-2. **NYJ** - D.Burnett 5-73, A.Roberts 3-28, R.Anderson 3-24, E.McGuire 2-24, C.Herndon 1-8, J.Leggett 1-7, J.Jones 1-3.

#### CONNECTIONS

#### **NEW ENGLAND TIES**

- Jets DL Folorunso Fatukasi played collegiately at the University of Connecticut from 2013-17.
- Jets **TE Ryan Griffin** also played at the University of Connecticut, spanning from 2009-12.
- Jets tight ends coach Josh Dunn was the offensive coordinator at the University of Connecticut in 2018.

#### **NEW YORK/NEW JERSEY TIES**

- Patriots Chairman and CEO Robert Kraft graduated from Columbia University in 1963 with a degree in history and economics and was inducted into the school's Athletics Hall of Fame in 2012.
- Patriots safeties coach Steve Belichick attended Rutgers, where he walked on to the football team as a long snapper in order to prepare for his coaching career.
- Patriots DB Devin McCourty and DB Jason McCourty attended Saint Joseph's HS in Montvale, N.J., where the twins won several all-state honors. Devin McCourty went on to play college football at Rutgers, where he started 39-of-52 games at cornerback and was an Academic All-Big East selection in 2006 and 2007. Jason McCourty also played at Rutgers, starting 33-of-43 games from 2006-08.
- Patriots DB Duron Harmon earned Big-East First Team honors as a junior and senior at Rutgers, where he started 27-of-50 games.
- Patriots LB Shilique Calhoun hails from Middletown, N.J.
- Patriots **OL Jermaine Eluemunor** originally grew up in London, England, but moved to Rockaway, N.J. when he was 14 years old.
- Patriots TE Ryan Izzo grew up in Sparta, N.J.

#### FORMER PATRIOTS

- Jets WR Demaryius Thomas spent training camp and the first week of the 2019 regular season with the Patriots before being traded to the Jets for draft considerations.
- Jets WR Braxton Berrios spent the 2018 season on the Patriots practice squad and stayed with the Patriots through the 2019 preseason.
- Jets LB Albert McClellan spent time on the New England roster throughout the 2018 season.
- Jets CB Darryl Roberts was drafted by the Patriots in the seventh round of the 2015 NFL Draft and spent his rookie season on injured reserve.
- New York assistant head coach/offense Shawn Jefferson played for the Patriots from 1996-99 and started 61-of-63 games played at New England.
- Jets assistant defensive line coach Andre Carter played for the Patriots in 2011 and 2013.

#### FORMER JETS

- Patriots head coach Bill Belichick was the assistant head coach/ secondary for the Jets from 1997-99. During his tenure at New York, Belichick was responsible for calling the team's defensive plays and helped propel the Jets to their first division title in 1998 and advance to the AFC Championship Game that year.
- Patriots DB Terrence Brooks played for the Jets during the 2017 and 2018 seasons, mostly providing contributions on special teams.

# **PATRIOTS** VS. NEW YOR JETS

#### **CONNECTIONS (CONT.)**

#### FORMER NFL TEAMMATES

- Patriots RB Brandon Bolden played for Jets head coach Adam Gase last season when he was head coach of the Miami Dolphins.
- Gase was Denver's wide receivers coach from 2009-10 when Patriots offensive coordinator/quarterbacks coach Josh McDaniels was head coach of the Broncos.
- Patriots WR Antonio Brown and Jets RB Le'Veon Bell spent their entire careers together in Pittsburgh prior to the 2019 season. Jets T Kelvin Beachum was also in Pittsburgh with the duo from 2012-15.
- Jets offensive assistant Hines Ward played wide receiver for Pittsburgh in 2010 and 2011, Brown's first two seasons in the NFL.
- Patriots WR Phillip Dorsett played with Jets OL Jonotthan Harrison and DL Henry Anderson at Indianapolis. Jets special teams coordinator Brant Boyer was the assistant special teams coach for the Colts at the same time and also coached Patriots DL Lawrence Guy during his tenure at Indianapolis.
- Patriots TE Matt LaCosse and Jets WR Demaryius Thomas teamed up in Denver together in 2017 and part of the 2018 season. Jets QB Trevor Siemian also played in Denver at the time. Thomas was also drafted by Denver in 2010 when Patriots offensive coordinator/quarteback coach Josh McDaniels was coaching the Broncos.
- Patriots LB Shilique Calhoun and Jets G Kelechi Osemele played together in Oakland from 2016-18. Patriots OL Marshall Newhouse also played in Oakland in 2017.
- Jets running backs coach Jim Bob Cooter was the quarterbacks coach in Detroit when Patriots LB Kyle Van Noy played for the Lions from 2014-16.
- Jets defensive coordinator Gregg Williams has crossed paths with Patriots DB Jason McCourty twice. The two first teamed up in Tennessee during the 2013 season when Williams served as a senior defensive assistant, and then again in 2017 when Williams was the defensive coordinator in Cleveland. Patriots LB Jamie Collins Sr. and WR Josh Gordon were also in Cleveland with Williams during the 2017 season.

#### **CONNECTIONS (CONT.)**

- Jets defensive assistants Eric Sanders and Blake Williams also coached in Cleveland at the time. Sanders served as a defensive quality control coach, while Williams was the Browns' linebackers coach.
- Jets assistant defensive backs coach Steve Jackson was an assistant secondary coach at Tennessee in 2016 when Patriots DB Jason McCourty played for the Titans.
- Jets offensive coordinator Dowell Loggains was also in Tennessee with McCourty, serving as the Titans quarterbacks coach and then offensive coordinator from 2006-2013.
- **Loggains** also served as the Cleveland Browns quarterbacks coach in Cleveland during the 2014 season, where he met Patriots **WR Josh Gordon**.

#### FORMER COLLEGE TEAMMATES

- New England offensive coordinator Josh McDaniels and Jets head coach Adam Gase were graduate assistants and roomed together at Michigan State in 1999.
- Patriots LB Dont'a Hightower played on the Alabama defense with Jets LB C.J. Mosley from 2010-11. The duo won the National Championship together in 2011. Patriots special teams coordinator/wide receivers coach Joe Judge was also at Alabama then as football analyst and special teams assistant coach.
- Patriots rookie **RB Damien Harris** and Jets rookie **DL Quinnen** Williams also teamed up at Alabama prior to their 2019 rookie seasons, winning the National Championship together in 2017.
- Jets LB Jordan Jenkins played with RB Sony Michel and OL Isaiah Wynn on the Georgia Bulldogs from 2014-15.
- Jets **RB Le'Veon Bell** and Patriots **LB Shilique Calhoun** played together at Michigan State in 2012.
- Patriots DB Devin McCourty and DB Jason McCourty played at Rutgers when Jets assistant strength and conditioning coach Joe Giacobbe was a center and nose tackle on the team.

## **PATRIOTS** WHAT TO LOOK FOR THIS WEEK

#### TEAM

#### IF THE PATRIOTS WIN...

- The Patriots will improve to 3-0 for the 11th time in team history and the seventh time under Bill Belichick. The franchise has previously started 3-0 in 1964, 1974, 1997, 1999, 2002, 2004, 2007, 2013, 2015 and 2016.
- The Patriots will set a new NFL record for the most regular-season wins in a decade (2010-present). They are currently tied with Indianapolis (2000-09) with 115 regular-season wins. The Patriots already hold the record for the most total wins in a decade with 131 (2010-present).
- The Patriots own an NFL-best record of 87-24 (.784) in regular-season divisional games since 2001 and can improve that mark with a win against the Jets.

#### **NFL'S TOP DIVISIONAL RECORDS SINCE 2001**

Team	W	L	Τ	Pct.
New England	87	24	0	.784
Pittsburgh	79	32	1	.710
Indianapolis	77	34	0	.694
Green Bay	74	36	2	.670

#### **AFC EAST DIVISIONAL RECORDS SINCE 2001**

Team	W	L	T	Pct.	Div. Titles	Years
New England	87	24	0	.784	16	2001, 03-07, 09-18
N.Y. Jets	48	63	0	.432	1	2002
Miami	47	64	0	.423	1	2008
Buffalo	41	70	0	.369	0	

 The Patriots will improve to 45-7 (.865) against divisional opponents at home since Gillette Stadium opened.

#### HOME RECORD VS. DIVISIONAL OPPONENTS SINCE 2002

Team	W	L	T	Pct.
New England	44	7	0	.863
Indianapolis	41	10	0	.804
Pittsburgh	39	13	0	.750
Green Bay	36	14	2	.712
Seattle	36	15	0	.706

The Patriots will improve to 15-straight regular-season wins at Gillette Stadium, the franchise's fourth-longest home win streak in Patriots history.

#### LONGEST HOME WINNING STREAK IN TEAM HISTORY (REGULAR SEASON ONLY)

Streak	First Win	Last Win
20	Dec. 21, 2008	Oct. 16, 2011
18	Dec. 29, 2002	Sept. 8, 2005
16	Dec. 30, 2012	Dec. 28, 2014
14	Oct. 22, 2017	Present
12	Nov. 26, 2006	Sept. 7, 2008
10	Sept. 18, 1976	Oct. 30. 1977

- The Patriots will earn their 179th home victory since 1994 (including postseason), extending their league record during that time.
- ... and hold the advantage at the half, the Patriots will improve to 96-1 all-time at Gillette Stadium when leading at halftime.
- ... and a player eclipses 100 yards rushing, the team will improve to 52-1 in the regular season since 2000 when a player crosses that threshold.

#### TEAM

#### WHAT TO LOOK FOR...

- If the Patriots prevent the Jets from scoring a touchdown, they will become the first team in the modern era of the NFL to start the season with three straight games without allowing a touchdown.
- If the Patriots hold the Jets to nine or fewer points, they will set a new NFL record for fewest points allowed through the first three games of a season in the Super Bowl era. The current record of 13 points allowed is held by the 2001 Packers and 2004 Seahawks.
- If the Patriots prevent the Jets from scoring, the Patriots will record back-to-back shutouts for just the second time in team history. They last achieved the feat in 1982 with a 3-0 blanking of the Dolphins at home followed by a 16-0 shutout of the Seahawks on the road.
- The Patriots have scored 76 points through two games. The NFL record for most points scored through three games is 132 points by the Dallas Cowboys in 1968, and the franchise record is 119 points in 2015. The Patriots would need to score 44 or more points against the Jets to break the team record.
- Through two games, the Patriots are averaging 38.0 points per game. They set the franchise mark in 2007 with 589 total points, an average of 36.8 points per game.
- Through two games, the Patriots defense has scored four times as many points (12) as they've allowed (3).
- If the Patriots score 30 or more points, it will mark the fourth time since 2000 that the team has opened the season with threestraight 30-plus point games. They previously did it in 2002, 2007 and 2011.
- The Patriots defense has delivered four consecutive first half shutouts, dating back to the 2018 AFC Championship Game vs. Kansas City. That is a new franchise record, which the team will look to extend against the Jets.
- Since the beginning of the 2017 season, the Patriots have limited opponents to eight or fewer fourth-quarter points in 30-of-34 games.
- Since 2001, the Patriots are 93-13 (.877) when they don't turn the ball over and 87-2 (.978) with a positive turnover margin.

#### **HEAD COACH BILL BELICHICK**

#### IF THE PATRIOTS WIN...

- Belichick will improve his all-time regular-season record against the AFC East as head coach of the Patriots to 90-30 (.750) and raise his mark against the Jets to 29-10 (.744).
- ... and score 40 or more points, Belichick will improve to 41-0 since 2000 when leading the Patriots to a 40-point outing.
- Belichick will earn his 264th regular-season win, behind Don Shula (328) and George Halas (318). It will also mark his 295th all-time win (regular and postseason), which is third behind Shula (347) and Halas (324).
- Belichick will edge closer to Don Shula's record for most wins against division opponents amongst all head coaches since 1970.

#### **DIVISION OPPONENTS SINCE 1970**

Head Coach	Team(s)	Wins vs. Div. Opponents
Don Shula	Miami	132
Bill Belichick	CLE/NE	104
Tom Landry	Dallas	101

#### WHAT TO LOOK FOR ...

 If the Patriots do not allow a touchdown, it will be the first time a Belichick-coached defense plays four consecutive games (Super Bowl LIII, Weeks 1-3) without allowing a touchdown. He has twice led his teams to a three-game streak without allowing a touchdown.

## **PATRIOTS** WHAT TO LOOK FOR THIS WEEK

#### **QB TOM BRADY**

#### IF THE PATRIOTS WIN...

• Brady will claim his 210th regular season victory, passing George Blanda for the second-most in NFL history.

#### MOST REGULAR-SEASON WINS IN NFL HISTORY

Player	Wins
Adam Vinatieri	216
Tom Brady	209
George Blanda	209
Gary Anderson	201
Jerry Rice	194

- Brady will earn his 83rd career regular-season victory against the AFC East, improving his mark as a starter in division play to 83-20 (.806). By contrast, of the 31 other quarterbacks that started in Week 1, 26 of them have yet to win 83 regular-season games in their careers.
- Brady will earn his 28th regular-season victory against the Jets, improving his record as a starter to 28-6 (.824). He is the only quarterback in NFL history to have more than 20 wins against three different teams.

#### MOST WINS BY A STARTING QUARTERBACK AGAINST AN OPPONENT

Player	Wins	Opponent
Tom Brady	30	Buffalo
Tom Brady	27	N.Y. Jets
Brett Favre	26	Detroit
Tom Brady	23	Miami
Brett Favre	23	Chicago
Ben Roethlisberger	23	Cincinnati

 Brady will earn his 240th career victory (including postseason, extending his NFL record. Peyton Manning is second with 200 career wins.

#### WHAT TO LOOK FOR...

- With one touchdown pass, Brady will register his sixth touchdown pass of 2019 and tie George Blanda for the most touchdown passes for a quarterback after his 42nd birthday.
- Entering Week 3, Brady is tied with Drew Brees for second-most regular-season touchdown passes in NFL history with 522. Peyton Manning is first with 539 touchdowns.
- Brady will look to improve his NFL record of 58 career games with three touchdown passes and no interceptions.
- The Patriots are currently 40-0 at home against AFC teams when Tom Brady and Julian Edelman are in the lineup together.

#### WR ANTONIO BROWN

#### WHAT TO LOOK FOR....

 With one reception, Brown will extend his streak to 131 consecutive games with at least one reception. It is the second-longest active streak in the NFL to the 228 straight games by Larry Fitzgerald of the Arizona Cardinals.

#### **RB REX BURKHEAD**

#### WHAT TO LOOK FOR ...

 Burkhead tallied 41 receiving yards in Week 1 and 47 receiving yards in Week 2. If he tops 40 receiving yards in Week 3, he will match his career high for games with 40 or more receiving yards in a season, which he set in 2017.

#### **DL ADAM BUTLER**

#### WHAT TO LOOK FOR ...

• With one sack, Butler will match his career high for sacks from 2018 with three.

#### **LB JAMIE COLLINS**

#### WHAT TO LOOK FOR...

• With one interception, Collins will set a new career high for interceptions in a season with three. He has recorded two interceptions in a season three times in his career, all with the Patriots: 2014, 2016 and 2019.

#### WR PHILLIP DORSETT

#### WHAT TO LOOK FOR ...

 Since the start of the 2018 season, Dorsett has garnered a 79.6 reception percentage when targeted in the regular season, including a streak dating back to Week 5 of 2018 in which he has caught 23 straight passes when targeted.

#### WR JULIAN EDELMAN

#### WHAT TO LOOK FOR ....

- With one touchdown reception, Edelman (30) will tie Troy Brown (31) for ninth place in club annals for most receiving touchdowns.
  - Edelman (1,986) needs 14 punt return yards to become the third Patriots player with 2,000 career punt return yards.

#### **CB STEPHON GILMORE**

#### WHAT TO LOOK FOR ...

 If Gilmore records an interception against the Jets, it will mark the third time in his career and first time as a Patriot to record interceptions in back-to-back weeks. He did it in 2013 and 2016 with the Bills.

#### **DB DEVIN MCCOURTY**

#### WHAT TO LOOK FOR...

 If McCourty records an interception against the Jets, it will be his third in as many games, marking the second time in his career he's maintained a three-game interception streak. McCourty last achieved the feat in his rookie year in 2010 against the Colts, Lions and Jets.

#### **RB JAMES WHITE**

#### WHAT TO LOOK FOR ....

- With three receptions, White (256) will tie Randy Moss (259) for 14th place on the franchise's career receptions list.
- White has 256 career receptions, third in Patriots history among running backs, behind the 431 by Kevin Faulk and 261 by Tony Collins. With six receptions, he will most past Collins into second place.

#### **DL CHASE WINOVICH**

#### WHAT TO LOOK FOR ...

• Winovich leads all rookies in the NFL with 1½ sacks through two games and will look to add to that lead against the Jets.

# LAST GAME PATRIOTS AT DOLPHINS

#### PATRIOTS 43, DOLPHINS 0

#### SEPTEMBER 15, 2019 · HARD ROCK STADIUM

	1	2	3	4	Final
New England Patriots	7	6	10	20	43
Miami Dolphins	0	0	0	0	0

## **TEAM NOTES**

- · Patriots tie Indianapolis for most regular-season wins in a decade
- · Patriots stop two-game losing streak at Miami
- Patriots off to 2-0 record for 15th time in team history and 10th time under Belichick
- Patriots have not allowed a first half TD in four straight games (incl. 2018 postseason)
- Patriots earn 27th shutout and fifth against Miami
- Patriots score two defensive touchdowns for first time since 2013
- Patriots return two interceptions for touchdowns in same game for first time since 2012
- James White becomes 16th RB to reach 20 career touchdown receptions since 1970
- White is the third running back to reach 20 touchdown receptions in first six seasons

#### PATS MATCH WIN MARK

The Patriots picked up their second win of the season and their 115th regular-season win of this decade (2010-present), tying the Indianapolis Colts (2000-09) for the most regular-season wins in a single decade. The Patriots hold the mark for most total wins in a decade with 131 (2010-present).

#### 27TH SHUTOUT IN FRANCHISE HISTORY

The Patriots earned their 27th shutout in franchise history, 10th under Bill Belichick and their first since 2016, when they shut out Houston, 27-0, on Sept. 22, 2016. It marked their fifth shutout of Miami and first since a 28-0 victory in 2012.

#### **HOT START**

The Patriots own 2-0 record for 15th time in team history and 10th time under Bill Belichick (1964, 74, 86, 97, 99, 2002, 04, 06, 07, 08, 11, 13, 15, 16).

#### **TWO PICK SIXES**

The Patriots returned two interceptions for touchdowns in the fourth quarter against Miami – a 54-yard interception return by CB Stephon Gilmore and a 69-yard interception return by LB Jamie Collins. It marked the 10th time that the Patriots have returned two picks for scores in the same game and the first time they have done so since returning two picks for scores vs. Indianapolis on Nov. 18, 2012.

#### **MULTIPLE DEFENSIVE SCORES**

The two interceptions returned for touchdowns marked the first time the Patriots have scored two defensive touchdowns in the same game since a win at Baltimore on Dec. 22, 2013, when DL Chandler Jones scored on a fumble return and DB Tavon Wilson returned an interception for a score.

#### **TOP DIVISIONAL RECORD**

The Patriots improved to an 87-24 (.784) record in regular-season AFC East games since 2001, the best intra-divisional record in the NFL.

#### NFL'S TOP DIVISIONAL RECORDS SINCE 2001

Team	W	L	Τ	Pct.
New England	87	24	0	.784
Pittsburgh	79	32	1	.710
Indianapolis	77	34	0	.693
Green Bay	74	36	2	.670

#### **DEFENSE LOCKS DOWN END ZONE AGAIN**

The Patriots have not allowed a touchdown in three straight games, dating back to Super Bowl LIII. It is the first time in team history that the team has gone three straight games without allowing a touchdown. The Patriots beat the L.A. Rams in Super Bowl LIII, 13-3, and defeated Pittsburgh in the season opener, 33-3.

#### **12 STRAIGHT QUARTERS WITHOUT A TD**

The Patriots have not allow a touchdown 12 straight quarters, dating back to Super Bowl LIII, the most in team history. The last time the Patriots had gone 10 straight quarters without allowing a touchdown was in 2016.

#### **ZERO FIRST-HALF POINTS IN FOURTH STRAIGHT GAME**

The Patriots have not allowed a first-half point in four straight games, after holding Miami to zero points in the first half. The Patriots took a 14-0 first half lead in the AFC Championship Game vs. Kansas City (1/20/19), a 3-0 lead in Super Bowl LIII vs. the L.A. Rams (2/3/19) and a 20-0 lead vs. Pittsburgh (9/8/19) in the season opener. It is the first time that has happened in team history. The Patriots had a three-game stretch with no first half points allowed in 1977.

#### HISTORIC START FOR THE DEFENSE

New England became the fourth team in the Super Bowl era to allow three points or fewer through their first two games, joining the 1970 Detroit Lions, the 1976 Houston Oilers and the 1981 Buffalo Bills.

#### **PATRIOTS HANG 40 ON DOLPHINS**

The Patriots scored 43 points in the win over Miami. It was the seventh time in team history that the team has scored 40 or more points against Miami. It was the club's third-highest scoring total against the Dolphins, behind the 49 points on Oct. 21, 2007, and 48 points on Nov. 23, 2008.

#### **TEAM SCORING RECORD**

The Patriots have now opened the 2019 season with 30 or more points in the first two games of the year. It marks the seventh time in team history, fourth time under Bill Belichick and first time since 2011 that the Patriots have opened the season by scoring at least 30 points in each of the first two games of the season. The Patriots scored 33 points vs. Pittsburgh and 43 points vs. Miami for 76 points, which is tied for the most in the first two games of the season. The 2007 team also scored 76 points in the first two games of the season (38 points in each game).

#### **SEVEN SACKS**

The Patriots seven sacks were the most the team has had in a game since recording seven vs. Miami on Nov. 26, 2017.



#### **RECORD-TYING STRETCH FOR BELICHICK**

Bill Belichick has led the Patriots to three straight games without allowing a touchdown, dating back to Super Bowl LIII and the first two games of the 2019 season. It marks the second time he has accomplished the feat as a head coach. In 1992 while head coach of Cleveland, he led a three-game stretch when the Browns did not allow a touchdown.

# LAST GAME PATRIOTS AT DOLPHINS

#### FIRST PICK-SIX FOR GILMORE

CB Stephen Gilmore picked off Miami QB Ryan Fitzpatrick in the fourth quarter and returned the interception 54 yards for his first career touchdown. It was the Patriots first pick-six since DB Devin McCourty returned a pick 84 yards for a touchdown at Buffalo on Oct. 29, 2018.

#### **COLLINS SPLASHES ON DEFENSE**

LB Jamie Collins returned a pick 69 yards for a touchdown in the fourth quarter. It was his second career touchdown but first career interception return for a score. He returned a fumble 14 yards for a touchdown at the Jets on Dec. 27, 2015. It was also his first career game with two interceptions.

#### 72ND CAREER END ZONE TARGET

Tom Brady connected with WR Antonio Brown on a 20-yard touchdown pass against Miami. Brady has now thrown a touchdown pass to 72 different players in the regular season, extending his record for most touchdown targets by an NFL quarterback.

#### MOST TOUCHDOWN TARGETS BY AN NFL QUARTERBACK

Quarterback	Team(s)	<b>TD Targets</b>
Tom Brady	New England	72
Vinny Testaverde	TB/CLE/BAL/DAL/CAR	70
Steve DeBerg	SF/DEN/TB/KC/ATL	62
Brett Favre	GB/NYJ/MIN	61

#### 23RD WIN AGAINST MIAMI

Brady earned his 23rd regular-season victory against the Dolphins, improving his career record as a starter to 23-11 (.676) vs. Miami. He is the only quarterback in NFL history to have more than 20 wins against three different teams.

#### MOST WINS BY A STARTING QUARTERBACK AGAINST AN OPPONENT (REGULAR SEASON ONLY)

Tom Brady	
Tom Brady	
Brett Favre	
Tom Brady	
Brett Favre	
Ben Roethlisberger	

#### **TOP-FIVE IN ALL-PURPOSE YARDS**

WR Julian Edelman's 8-yard reception from Tom Brady in the first quarter moved him past Irving Fryar for fifth all-time on the New England all-purpose yards list.

#### MOST ALL-PURPOSE YARDS IN PATRIOTS HISTORY

 Player
 All-Purpose Yards

 Kevin Faulk
 12,339

 Stanley Morgan
 11,468

 Troy Brown
 11,106

 Wes Welker
 9,070

 Julian Edelman
 8,512

 Irving Fryar
 8,464

#### JAMES WHITE CATCHES TOUCHDOWNS

White became the 16th NFL running back to reach 20 career touchdown receptions since the 1970 merger after his 10-yard touchdown in Miami.

#### **RB TD RECEPTIONS IN PATRIOTS HISTORY**

Player	Seasons	<b>Receiving TDs</b>
Larry Garron		
	2014-present	
Kevin Faulk		

#### **20 TD RECEPTIONS IN FIRST SIX SEASONS**

White became the third NFL running back to reach 20 touchdown receptions in his first six seasons, joining Chuck Foreman of Minnesota and Brian Westbrook of Philadelphia.

#### MOST RECEIVING TDS BY A RB IN FIRST SIX SEASONS

Player	Team	Receiving TDs
Chuck Foreman	Minnesota	
Brain Westbrook	Philadelphia	
James White	New England	

#### LACOSSE CATCHES FIRST PASS

TE Matt LaCosse caught his first pass of the season and his first as a member of the Patriots on a 10-yard reception from Tom Brady late in the second quarter.

#### **MCCOURTY PASSES SAMUEL**

DB Devin McCourty had an interception in his second straight game and moved out of a tie with Asante Samuel for sole possession of 10th place on the franchise's all-time interception list with 23 career interceptions. It was the first time he has had back-to-back games with an interception since 2012.

#### **BROWN EXTENDS RECEPTIONS STREAK**

WR Antonio Brown extended his streak to 130 consecutive games with at least one reception with his first catch as a Patriot, an 18-yard reception from Tom Brady in the first quarter. It is the second-longest active streak in the NFL to the 228 by Larry Fitzgerald of the Arizona Cardinals.

#### **BURKHEAD GOES LONG**

RB Rex Burkhead had a 32-yard reception from Tom Brady in the fourth quarter, the longest pass reception of his career. His previous best was a 27-yard reception vs. Kansas City on Oct. 4, 2015, when he played for Cincinnati.

#### WINOVICH NETS FIST SACK

Rookie DL Chase Winovich combined with LB Jamie Collins on a 7-yard sack of Miami QB Ryan Fitzpatrick in the third quarter and recorded his first solo sack when he dropped QB Josh Rosen for an 8-yard loss in the fourth quarter.

#### **BUTLER'S FIRST TWO-SACK GAME**

DL Adam Butler had his first career two-sack game with a first quarter sack and a second sack in the third quarter.

## **LINEUP NOTES**

#### FOUR VETERANS DEBUT

WR Antinio Brown, OL Korey Cunningham, TE Matt LaCosse and OL Marshall Newhouse made their Patriots debuts. Newhouse was in the starting lineup at right tackle in place of the injured Marcus Cannon, while LaCosse started at tight end. He was active but did not play against the Steelers.

#### **COWART SEES FIRST NFL ACTION**

2019 fifth-round draft pick DL Byron Cowert made his NFL debut in a reserve role after being inactive for the season opener.

#### VAN NOY RETURNS

LB Kyle Van Noy returned to the starting lineup after missing the season opener vs. Pittsburgh.

#### **GOAL-LINE SLATER**

WR Matthew Slater was utilized on offense for some goal-line plays.



## **PATRIOTS** PROJECTED CONTRIBUTORS: OFFENSE

## **QB** 12 RB 26

28





RB





C

G















## TOM BRADY | 6-4 | 225 | MICHIGAN

- Only player in NFL history with six Super Bowl championships. 20th season with the Patriots, joining Jason Hanson, Darrell Green
- and Jackie Slater as only players to spend 20+ seasons with one team.
- Brady's 239 combined regular-season and playoff wins are most all-time.

## SONY MICHEL | 5-11 | 215 | GEORGIA

- Set a rookie record for playoff rushing touchdowns with six in 2018. His 931 rushing yards in 2018 were the most rushing yards by a Pa-
- triots rookie running back since 1995. His 336 playoff rushing yards were highest mark in Patriots history.
- Was the only player to reach the end zone in Super Bowl LIII.

## JAMES WHITE | 5-10 | 205 | WISCONSIN

- Since entering the league in 2014, leads all NFL running backs with 20 touchdown receptions.
- Holds three SB records for receptions (14), points (20) and TDs (three).
- In 2018, set a Patriots record for a running back with 751 receiving yards. His seven touchdown receptions tied the team mark for a season
- JULIAN EDELMAN | 5-10 | 198 | KENT STATE Second wide receiver in Patriots history to win Super Bowl MVP (Super
- Bowl LIII), becoming seventh receiver to win the award. Ranks second all-time in postseason receptions (115) and receiving
- yards (1,412) to Jerry Rice. 70.8 rec. yds/gm in 2018 was highest in his career (min. 10 games played).

## PHILLIP DORSETT II | 5-10 | 198 | MIAMI

- Former first-round draft pick for Indianapolis in 2015 (29th overall).
- High school teammates with James White at St. Thomas Aquinas (Fla.).
- Ran 60-meter dash at Miami, career-best 6.80 second finish.
- Caught his first two postseason touchdowns in the 2018 playoffs.

## MATT LACOSSE | 6-6 | 255 | ILLINOIS

- Has played in 23 NFL games and recorded 29 receptions for 305 vards and one touchdown.
- In 2018 with Denver, appeared in 15 games with five starts and finished with 24 receptions for 250 yards and one touchdown.

## ISAIAH WYNN | 6-2 | 310 | GEORGIA

- Was named to the 2017 Associated Press All-America Second Team and American Football Coaches Association All-America Second Team.
  - Wynn and fellow 2018 first-round draft pick RB Sony Michel were roommates for two years and co-captains at Georgia

## JOE THUNEY | 6-5 | 308 | N.C. STATE

- First offensive lineman in NFL history to start in three Super Bowls in first three seasons.
- USA Today First-Team All-American while at N.C. State.
- Earned his degree from N.C. State prior to his junior campaign in 2014. TED KARRAS | 6-4 | 305 | ILLINOIS
- Fourth-year interior lineman has played in 47 regular-season games with seven starts.
- Grand-nephew of long-time NFL head player and actor Alex Karras. Pursuing an MBA from Indiana via an NFLPA program.


## SHAQ MASON | 6-1 | 310 | GEORGIA TECH

- Full name is Shaquille Olajuwon Mason after Shaquille O'Neal and Hakeem Olajuwon.
- Has started 57-of-62 regular-season games since joining the team, mostly at right guard.

## <u> MARCUS CANNON | 6-6 | 335 | TCU</u>

- A three-time Super Bowl Champion and named to the 2016 AP All-Pro Second Team.
- Battled and defeated non-Hodgkin's lymphoma in 2011. Recipient of the Patriots 2011 Ed Block Courage Award as a role mode of inspiration, sportsmanship and courage to his teammates.

## **REX BURKHEAD | 5-10 | 215**



- Ran for a touchdown late in the fourth quarter and the game-wintouchdown ning in overtime of the ΔFC Championship victory at Kansas City (1/20). Part of the board of
- directors for "Team Jack Foundation" to help fight pediatric brain cancer, helping raise over \$4 million for the cause.

### JAMES DEVELIN | 6-3 | 255


46

## FB

Plaved at Brown



as a defensive end before converting to offense while in the Arena Football League Spent time in the Arena



roster in 2012. In 2017, he became the first Patriots fullback since Sam Cunningham in 1978 to earn Pro Bowl honors.

#### JOSH GORDON | 6-3 | 225



Fourth-year out of Baylor in his second season with the Patriots.



- Joined New England for 11 games in 2018 and finished with 40 receptions for 720 yards and three touchdowns. Totaled a Browns
  - franchise record 1.646 receiving yards in 2013.

61







**DE 77** 

DE

LB

LB

 $\mathbf{I}\mathbf{R}$ 

CR

S

93

91

51

53

24

23

32

## **PATRIOTS** projected contributors: Defense

## MICHAEL BENNETT | 6-4 | 275 | TEXAS A&M

- Member of the Super Bowl XLVIII Champion and 2014 NFC Champion Seattle Seahawks.
- Brother of former Patriot Martellus Bennett, who spent the 2016 and part of the 2017 seasons with New England, winning Super Bowl LI against Atlanta.

### LAWRENCE GUY | 6-4 | 315 | ARIZONA STATE

- In year nine of NFL career. Stints with the Colts, Chargers and Ravens. .
- · Has overcome challenges with dyslexia and dyscalculia, which went
- undiagnosed until he arrived on campus at Arizona State.
- Three-time honorable mention All-Pac-10 selection at Arizona State.

### DANNY SHELTON | 6-2 | 345 | WASHINGTON

- Joined New England in 2018 after spending the first three seasons of his career with Cleveland.
- Has started 47-of-61 regular-season games over the course of four-year career.
- Totaled 151 tackles in his career.

## DEATRICH WISE JR. | 6-5 | 275 | ARKANSAS

- Recorded five tackles vs. L.A. Rams in Super Bowl LIII victory.
- First Patriot since Chandler Jones to record a sack in his first two NFL games.
- Father was drafted in the ninth round of the 1988 NFL Draft (Seattle). Has two younger brothers - Daniel is on the Cowboys practice squad and
- Solomon plays college football at the University of Texas San Antonio.

## DONT'A HIGHTOWER | 6-3 | 260 | ALABAMA

- One of two players in NFL history with multiple national titles and Super Bowl titles along with Russell Maryland.
- Nicknamed "Mr. February" by Bill Belichick for his consistently high level of play in Super Bowls.

## JA'WHAUN BENTLEY | 6-2 | 255 | PURDUE

- Three-time team captain at Purdue.
- Started two games as a rookie and recorded 14 tackles, an interception, one pass defensed and a tackle for loss prior to being placed on injured reserve on 9/26/18.

## KYLE VAN NOY | 6-3 | 250 | BYU

- Started all 16 regular-season games and three postseason contests in 2018.
- Spent three seasons in Detroit before being traded to New England in 2016.
- Recorded a team-high 10 tackles and two sacks in the AFC Championship
- Game at Kansas City (1/20).
- STEPHON GILMORE | 6-1 | 202 | SOUTH CAROLINA
- Named AP first-team All-Pro for the first time in 2018. • Intercepted a pass with under five minutes remaining in Super Bowl LIII.
- Voted the top corner in the NFL by his peers on the 2019 NFL Top 100.

### JASON MCCOURTY | 5-11 | 195 | RUTGERS

- Played in the postseason for the first time in his career in 2018, winning the Super Bowl alongside his twin brother Devin.
- Recorded two passes defensed and five tackles in Super Bowl LIII. Third-quarter breakup in the end zone forced L.A. Rams to settle for a field goal.

## **PATRICK CHUNG | 5-11 | 215 | OREGON**

- Played for New England for ten of 11 NFL seasons. Spent 2013 with Philadelphia.
- Is one of seven NFL players to start at least five Super Bowls.

## DEVIN MCCOURTY | 5-10 | 195 | RUTGERS

- Won the Super Bowl playing alongside his twin brother Jason for the first time since college.
- Returned an interception 84-yards for a touchdown at Buffalo (10/29/18), the first pick-six of his career.

#### JAMIE COLLINS SR. | 6-3 | 255

#### .В 58

- Originally selected by the Patriots in the second round (52nd overall) of the 2013 NFL Draft
- Spent four years in New England before being traded to Cleveland in 2016.
- Has started 73-of-82 career games.

#### **JONATHAN JONES | 5-10 | 190**





- serve in 2017, notching a career-high eight passes defensed.
- Plays a key role on defense and as a special teams contributor.
- Played in all 50 regular-season games during his three-plus year career.

 $\mathbf{S}$ 

### DURON HARMON | 6-1 | 205



- Ten of his 18 career interceptions have taken place in the fourth quarter with six taking place in the final two minutes (including postseason). Has five interceptions
- in six career regular-season games vs. Steelers.
- Recorded а career-high seven passes defensed in 2017.




















Since Robert Kraft purchased the team in 1994, the Patriots have experienced one of the most dramatic turnarounds in the history of sports. In his 25 seasons of ownership, he has transformed one of the league's least successful clubs into what observers view as a model NFL franchise. In the five seasons immediately preceding his purchase (1989-93), the Patriots were a moribund team, winning just 19 of 80 games (.238 pct.), logging the worst record in the NFL over that span. When he bought the franchise on Jan. 21, 1994, Kraft announced his intention to bring a championship to New England, a tall order considering the team's previous success



rate. But under Kraft's leadership, the Patriots have won more division titles (18), conference crowns (10) and Super Bowl championships (6) than any other NFL team. Additionally, the Patriots have achieved the most winning seasons (22) and have the fewest losing seasons (2) since Kraft assumed ownership beginning in 1994. Super Bowl LIII was the 10th Super Bowl appearance since Kraft purchased the team, a period during which no other team has appeared in more than four Super Bowls. In Kraft's 25 seasons, the Patriots have qualified for the playoffs 20 times, more than doubling the franchise's accomplishments during its first 34 seasons. In 2018, Kraft earned his 22nd winning season in 25 years of owning the franchise.

	Pre-Kraft 1960-93	Pre-Kraft 1989-93	Kraft Era 1994-18
Overall Record	225-276-9	19-61	314-135
Winning Pct.	.450	.238	.699
Super Bowl Titles	0	0	6
Conference Titles	1	0	10
Division Titles	3	0	18
Playoff Seasons	6	0	20
Playoff Record	4-6		33-14
Home Playoff Games	1	0	26
Home Playoff Record	0-1		23-3

#### WHAT TO WATCH FOR IN 2019

- Kraft enters 2019 with 33 postseason victories, third-most in NFL history for any ownership group. He sits one playoff win behind the Green Bay Packers (34) and three behind Pittsburgh's Rooney family (36) for most postseason wins by an ownership group. The Rooney Family founded the Steelers in 1933, while the Packers were founded in 1919.
- The Patriots have won six Super Bowls under Kraft's ownership, tied with the Pittsburgh Steelers for most Super Bowl championships in NFL history. The Patriots seek an NFL-record seventh Super Bowl under Kraft's guidance in 2019.

#### DYNASTY VS. DYNASTY

Of all of the great teams throughout the Super Bowl era, the New England Patriots and the San Francisco 49ers have set a standard of extended excellence above all of the others. The 49ers run of success spanned two decades, while New England's streak is still in progress.

49ERS (1981-98)	PATE	RIOTS (2001-PRESENT)
5	Super Bowl Appearances.	9
5	Super Bowl Titles	6
10 in 18 years	Conference Title Games	13 in 18 years
22-11 (.667)	Playoff Record	
13	Division Titles	
16	Playoff Seasons	
207-72-1 (.741)	Regular Season Record	
108	Pro Bowl Selections	
21 in 18 years	Home Playoff Games	23 in 18 years
13 in 18 years	First-Round Byes	
4 in 18 years	Playoff One-and-Dones	
122 (1990-99)	Most Wins in a Decade	131 (2010-present)

#### SINCE ROBERT KRAFT PURCHASED THE TEAM IN 1994

TOTAL VICTORIES SINCE 1994 (REGULAR SEASON)	)
New England Patriots	281
Pittsburgh Steelers	

Green Bay Packers	
Indianapolis	
-	

#### TOTAL VICTORIES SINCE 1994 (INCL. POSTSEASON)

New England Patriots	314
Pittsburgh Steelers	
Green Bay Packers	
Indianapolis	251

#### MOST HOME VICTORIES SINCE 1994 (INCL. POSTSEASON)

New England Patriots	
Green Bay Packers	
Pittsburgh Steelers	155
Denver Broncos	146

#### WINNING PERCENTAGE SINCE 1994 (INCL. POSTSEASON)

TEAM	W	L	Τ	Pct.
New England Patriots	314	135	0	.699
Pittsburgh Steelers	274	160	2	.631
Green Bay Packers	271	165	2	.621
Indianapolis Colts	251	182	0	.580

#### PLAYOFF WINNING PERCENTAGE SINCE 1994

TEAM	W	L	Τ	Pct.
New England Patriots	33	14	0	.702
Baltimore Ravens	15	9	0	.625
Denver Broncos	14	9	0	.609
Pittsburgh Steelers	20	14	0	.588
New York Giants	10	7	0	.588

#### **SUPER BOWL CHAMPIONSHIPS SINCE 1994**

New England Patriots	6
Denver Broncos	
Baltimore Ravens	2
Green Bay Packers	2
Pittsburgh Steelers	
N.Y. Giants	

#### CONFERENCE CHAMPIONSHIPS SINCE 1994

New England Patriots	10
Pittsburgh Steelers	
Denver Broncos	4
Los Angeles Rams	3
Green Bay Packers	3
N.Y. Giants	
Seattle Seahawks	3

#### **DIVISION CHAMPIONSHIPS SINCE 1994**

New England Patriots	18
Pittsburgh Steelers	
Green Bay Packers	
Indianapolis Colts	

#### **PLAYOFF VICTORIES SINCE 1994**

New England Patriots	
Pittsburgh Steelers	
Green Bay Packers	
BAL/IND/PHI	

#### **PLAYOFF VICTORIES ALL TIME**

Rooney Family, Pittsburgh (1933-present)	36
Green Bay Packers (1919-present)	34
Robert Kraft, New England Patriots (1994-present)	

#### PLAYOFF GAMES PLAYED SINCE 1994

New England Patriots	47
Green Bay Packers	
Pittsburgh Steelers	
Indianapolis Colts	

#### PLAYOFF SEASONS SINCE 1994

New England Patriots	
Green Bay Packers	
Indianapolis Colts	
Pittsburgh Steelers	

**ROBERT KRAFT** CHAIRMAN & CEO **TEN CONFERENCE TITLES** 

The 2018 AFC Championship marked the 10th conference championship for Robert Kraft as Patriots owner. His 10 crowns are more than any other owner in NFL history in the Super Bowl Era (since 1966).

#### MOST CONFERENCE CHAMPIONSHIPS BY AN OWNER IN SUPER BOWL ERA

<b>Owner</b> Robert Kraft	<b>TEAM</b> New England	<i>#</i> 10	<b>SEASONS</b> 1996, 2001, 2003, 2004, 2007	SUPER BOWL APPEARANCES XXXI, XXXVI, XXXVIII, XXXIX,
			2011, 2014, 2016, 2017, 2018	XLII, XLVI, XLIX, LI, LII, LIII
Pat Bowlen	Denver	7	1986, 1987, 1989, 1997, 1998, 2013, 2015	XXI, XXII, XXIV, XXXII, XXXIII, XLVIII, 50
Jack Kent Cooke	Washington	5	1972, 1982, 1983, 1987, 1991	VII, XVII, XVIII, XXII, XXVI
Al Davis	Oakland/L.A. Raiders	5	1967, 1976, 1980, 1983, 2002	II, XI, XV, XVIII, XXXVII
Eddie DeBartolo	San Francisco	5	1981, 1984, 1988, 1989, 1994	XVI, XIX, XXIII, XXIV, XXIX
Clint Murchison	Dallas	5	1970, 1971, 1975, 1977, 1978	V, VI, X, XII, XIII
Packers Stockholders	Green Bay	5	1966, 1967, 1996, 1997, 2010	I, II, XXXI, XXXII, XLV
Joe Robbie	Miami	5	1971, 1972, 1973, 1982, 1984	VI, VII, VIII, XVII, XIX

#### A WINNING TRADITION

Robert Kraft won his 300th game overall as owner of the New England Patriots against Miami on Sept. 30, 2018. Mr. Kraft reached the milestone in his 25th NFL season and in his 432nd game, the fastest an owner has reached the milestone. Al Davis of Oakland accomplished the feat in 495 games (31 seasons) while Pat Bowlen of Denver reached 300 career wins in 501 games (30 seasons).

#### A WINNING TRADITION

Kraft's winning percentage with the Patriots (.699) since taking over the team in 1994 is the highest among all owners/ownership groups with at least 200 wins (regular and postseason) with one team. He is one of just four owners with at least 200 wins and a winning percentage over .600.

Owner	Team	Years	Winning Pct.
Robert Kraft	Patriots	1994-present	.699
Eddie DeBartolo, Jr.	49ers	1977-1999	.636
Clint Murchison, Jr.	Cowboys	1960-1983	.634
Joe Robbie	Dolphins	1966-1989	.609
Pat Bowlen	Broncos	1984-2018	.596

#### **ALL-TIME POSTSEASON WINS**

Robert Kraft has 33 career postseason wins, which are the thirdmost in NFL history.

OWNERSHIP	YEARS	WINS
The Rooney Family, Pittsburgh (1933-present)		
Green Bay Packers (1919-present)	100	34
Robert Kraft, New England (1994-present)	25	33
The Mara Family, N.Y. Giants (1925-present)	94	24
Eddie DeBartolo, Jr., San Francisco (1977-1999)	23	
Al Davis, Oakland/Los Angeles (1972-2011)	40	
Pat Bowlen, Denver (1984-present)	35	

#### **KRAFT PASSES OTHER OWNERS**

The Patriots have 314 wins overall under Robert Kraft. He has produced more victories than every other Patriots owner combined. Under Kraft, the Patriots are 314-135 overall since he purchased the team in 1994. Kraft's predecessors in the owner's office went 225-276-9 in the 34 years prior to his purchase of the team.

#### **CONTINUITY BREEDS SUCCESS**

New England is the first team in NFL history to win six Super Bowls with the same owner (Robert Kraft), head coach (Bill Belichick) and guarterback (Tom Brady).

#### **PATRIOTS IN THE PLAYOFFS**

The Patriots have qualified for the playoffs 26 times in their 59-year history. Twenty of those playoff berths have come in the 25 seasons since Robert Kraft purchased the team in 1994, a dramatic contrast to the six total playoff berths the team earned in its first 34 years of existence. The Patriots have won 21 division crowns, including 16 in the last 18 seasons and 18 of which have come since Robert Kraft's purchase in 1994.

#### **PATRIOTS PLAYOFF SEASONS (26)**

Year	How Qualified	Seed	Rec.	Result
2018	<b>Division Champions</b>	2	3-0	Super Bowl Champions
2017	<b>Division Champions</b>	1	2-1	AFC Champions
2016	<b>Division Champions</b>	1	3-0	Super Bowl Champions
2015	<b>Division Champions</b>	2	1-1	AFC Championship Game
2014	<b>Division Champions</b>	1	3-0	Super Bowl Champions
2013	<b>Division Champions</b>	2	1-1	AFC Championship Game
2012	<b>Division Champions</b>	2	1-1	AFC Championship Game
2011	<b>Division Champions</b>	1	2-1	AFC Champions
2010	<b>Division Champions</b>	1	0-1	AFC Divisional Round
2009	<b>Division Champions</b>	3	0-1	Wild Card Round
2007	<b>Division Champions</b>	1	2-1	AFC Champions
2006	<b>Division Champions</b>	4	2-1	AFC Championship Game
2005	<b>Division Champions</b>	4	1-1	AFC Divisional Round
2004	<b>Division Champions</b>	2	3-0	Super Bowl Champions
2003	<b>Division Champions</b>	1	3-0	Super Bowl Champions
2001	Division Champions	2	3-0	Super Bowl Champions
1998	Wild Card	6	0-1	Wild Card Round
1997	<b>Division Champions</b>	3	1-1	AFC Divisional Round
1996	Division Champions	2	2-1	AFC Champions
1994	Wild Card	5	0-1	Wild Card Round
1986	Division Champions	3	0-1	AFC Divisional Round
1985	Wild Card	5	3-1	AFC Champions
1982*	16-Team Format	7	0-1	First Round
1978	Division Champions	2	0-1	AFC Divisional Round
1976	Wild Card	4	0-1	AFC Divisional Round
1963	Division Champions		1-1	AFL Championship Game
*-Strike `	Year   Bold indicates Kraft (	era	37-20	Record

## A MODEL OF CONSISTENCY

Since Kraft took ownership of the team in 1994, the Patriots have had just three head coaches - Bill Parcells (1994-96), Pete Carroll (1997-99) and current head coach Bill Belichick (2000-present). The only team with fewer head coaches since 1994 is the Pittsburgh Steelers, who have had two: Bill Cowher (1992-2006) and Mike Tomlin (2007-present).

#### FEWEST HEAD COACHES SINCE 1994

WEST HEAD COACHES SINCE 1994 AFC EAST HEAD COACHES SINCE 199	
Pittsburgh2	New England3
New England3	N.Y. Jets9
Baltimore Ravens*3	Buffalo10
NFL average6.9	Miami12

\*Since 1996



#### **TEAM - WHAT TO WATCH FOR**

- The Patriots set an NFL record by reaching eight straight conference title games (2011-18). If they qualify for the playoffs in 2019, they will add to that record.
- The Patriots enter the 2019 season tied with San Francisco with 15 conference championship game appearances, one behind the 16 by Pittsburgh.
- New England enters the 2019 season with 37 postseason victories, the most in NFL history. If the team qualifies for the postseason in 2019, they will look to add to that number. Pittsburgh is second with 36 playoff wins all-time.
- The Patriots have qualified for the playoffs for 10 straight seasons (2009-18), the most in NFL history. Dallas and Indianapolis are tied for second with nine consecutive seasons with a playoff berth.
- The Patriots extended their NFL record with 10 straight division titles (2009-18) and look to add to that number in 2019.
- The Patriots set an NFL record for most consecutive seasons with at least one playoff win (2011-18 – 16 wins) with eight straight. If they qualify for the postseason in 2019, the team will look to add to the NFL record.
- The 2018 New England Patriots advanced in the postseason for the eighth straight season (2011-18), an NFL record, and will look to add to that number in 2019 if they qualify for the postseason.
- The New England Patriots have earned seven No. 1 seeds and need one more to tie San Francisco (8) and Denver (8) for the most since playoff seeding began in 1975.
- The Patriots have earned a first-round playoff bye an NFL-best 14 times since the current playoff format was instituted in 1990. Pittsburgh is second with nine byes since 1990. The Patriots are the only team in NFL history with nine straight first-round byes (2010-18).
- The Patriots have won 16 postseason games this decade (2010-present), the most postseason wins in a decade and look to add to that number in 2019.
- The Patriots enter the 2019 season with nine straight home playoff wins, third in NFL history to the 11 by New England (1996-08) and the 13 by Green Bay (1939-2001).
- The Patriots have played in 57 postseason games and need to play in three more postseason games in 2019 to become the third NFL team to play in 60 postseason games, joining Dallas (63) and Pittsburgh (61).
- The Patriots enter the 2019 season tied with Dallas with 33 winning seasons, second all-time behind the 36 winning seasons by Pittsburgh.

#### **TEAM - WHAT TO WATCH FOR (CONT.)**

- The Patriots have achieved 18 straight seasons with a record of .500 or better, second all-time behind the 21 seasons by Dallas (1965-85).
- The Patriots have posted a winning record for 18 straight seasons (2001-18), the most since the 1970 merger and the second-most alltime, behind Dallas with 20 straight winning seasons (1966-85), and look to add to that number in 2019.
- The Patriots have won at least 10 games for 16 consecutive seasons (2003-18), tying San Francisco (1983-98) for the most consecutive seasons with at least 10 victories and need one more in 2019 to set a new NFL mark.
- The Patriots (2010-18) enter 2019 with an NFL record nine consecutive seasons with at least 11 wins. Indianapolis is second with seven (2003-09).
- The Patriots are tied with Dallas with 12 12-win seasons since 1970 and need one more to tie San Francisco for the most with 13 12-win seasons.
- New England has won 13 games in a single season seven times in franchise history. Only San Francisco has more 13-win seasons with nine.
- The Patriots have won 14 or more games in a season five times, most in NFL history. San Francisco is second with four 14-win seasons.
- New England has 25 undefeated months since 2000, most in the NFL over that span. Indianapolis is second with 15 undefeated months during that time.
- The Patriots have 131 wins in this decade (regular season and playoffs combined), the most wins in a decade in NFL history, and look to add to that number.
- The Patriots have 115 regular-season wins this decade (2010-present) and need one regular-season win in 2019 to move out of a tie with Indianapolis (2000-09) for the most regular-season wins in a decade.
- New England has 14 straight home regular-season wins, the fourth longest home streak in team history to the 20 (2008-11), 18 (2002-05) and 16 (2012-14) game streaks.
- The Patriots finished the 2018 season with 436 points and have now reached 400 or more points in 12 straight seasons (2007-18), extending their NFL record. The San Diego Chargers previously held the record by scoring at least 400 points in eight straight seasons from 2004-11. The New Orleans Saints have the second-longest active streak after scoring 400 points for the eighth straight season in 2018.



#### **PATRIOTS 2019 CAPTAINS**

The New England Patriots 2019 team captains were elected by their teammates:



#### OFFENSE

• C David Andrews, QB Tom Brady & RB James White

#### DEFENSE

• LB Dont'a Hightower, DB Devin McCourty & LB Elandon Roberts

#### SPECIAL TEAMS

Matthew Slater

Brady was chosen as a captain for the 18th consecutive season. McCourty and Slater are captains for the ninth time, while Andrews was elected for the third straight year. White is a captain for the second straight season and Roberts is a first-time captain. Hightower is a third-time team captain.

#### **DECADE-PLUS OF DOMINANCE**

The Patriots record of 238-73 (.765) since 2002 is the best in the NFL over that span. Only three NFL teams have posted a winning percentage of .600 or better. The Patriots are the only team over .700.

#### BEST RECORDS SINCE 2002 (INCLUDING POSTSEASON)

W	L	Τ	Pct.
238	73	0	.765
189	106	2	.640
188	111	0	.629
176	118	2	.598
171	122	1	.583
171	126	1	.575
166	126	0	.568
163	125	0	.566
162	126	0	.562
	<b>238</b> 189 188 176 171 171 166 163	238         73           189         106           188         111           176         118           171         122           171         126           166         126           163         125	238         73         0           189         106         2           188         111         0           176         118         2           171         122         1           171         126         1           166         126         0           163         125         0

#### **DECADES OF DOMINANCE**

The Patriots now have 115 regular-season wins and 16 postseason wins so far in this decade (2010-present) for 131 total wins, the most ever in a single decade.

#### **TEAMS OF THE DECADES**

Team	Years	Reg. Season	Postseason	<b>Tota</b> l
New England	2010-present	115-31 (.788)	16-6 (.727)	131-37 (.780)
New England	2000-09	112-48 (.700)	14-4 (.778)	126-52 (.708)
Indianapolis	2000-09	115-45 (.719)	9-8 (.529)	124-53 (.701)
San Francisco	1990-99	113-47 (.706)	9-7 (.563)	122-54 (.693)

#### **REGULAR-SEASON SUCCESS**

The Indianapolis Colts set the NFL mark for most regular-season wins in a decade with 115 from 2000-09. The Patriots have 115 regular-season wins so far this decade (2010-present) and need one more win to pass the Colts.

#### AFC EAST SUPREMACY

The New England Patriots own an 87-24 (.784) record in regular-season AFC East games since the beginning of the 2001 season, compiling the best intra-division record of any team in the NFL.

### NFL'S TOP DIVISIONAL RECORDS SINCE 2001

Team	W	L	Τ	Pct.	
New England	87	24	0	.784	
Pittsburgh	79	32	1	.710	
Indianapolis	77	34	0	.693	
Green Bay	74	36	2	.670	

#### AFC EAST DIVISIONAL RECORDS SINCE 2001

Team	W	L	T	Pct.	Div. Titles	s Years
New England	87	24	0	.784	16	2001, 03-07, 09-18
N.Y. Jets	48	63	0	.432	1	2002
Miami	47	64	0	.423	1	2008
Buffalo	41	70	0	.369	0	

The New England Patriots have won 15 division titles and have 15 playoff berths since realignment in 2002, most in the NFL.

#### **MOST DIVISION TITLES SINCE 2002 REALIGNMENT**

Team	Division Titles	Playoff Berths
New England		
Green Bay		
Indianapolis		
Pittsburgh		
Seattle	8	
Philadelphia	7	10

**MOST DIVISION TITLES IN A DECADE** 

The New England Patriots have won nine division titles this decade, the most ever by a team in a single decade. The Patriots have also won 10 straight division crowns overall, a mark currently leading the league.

#### MOST DIVISION TITLES IN A DECADE

Team	Decade	<b>Division Titles</b>
New England	2010-present	9
Minnesota		8
New England		7
San Francisco		7
Dallas		7
L.A. Rams		7
Pittsburgh		7
Cleveland		7

#### **CURRENT CONSECUTIVE DIVISION TITLES**

Team	Division	Consec. Titles
New England	AFC East	10
Kansas City	AFC West	3
L.A. Rams	NFC West	2
New Orleans	NFC South	2
Baltimore	AFC North	1
Chicago	NFC North	1
Dallas	NFC East	1
Houston	AFC South	1



#### **ALL-TIME WINNING SEASONS**

The Patriots have 33 seasons in which the team has finished above .500 since the 1970 merger, second only to the Pittsburgh Steelers (36). New England also leads the NFL with 18 consecutive winning seasons since 2001.

#### MOST WINNING SEASONS SINCE THE 1970 MERGER

Team	Seasons
Pittsburgh	
New England	
Dallas	
Miami	
Minnesota	
Denver	

#### MOST SEASONS OF 9+ WINS SINCE 2001

Team	Seasons
New England	
Pittsburgh	14
Indianapolis	
Seattle	
Green Bay	
Philadelphia	

#### MOST CONSECUTIVE WINNING SEASONS (ACTIVE)

Team	Seasons
New England	18
Seattle	
Kansas City	6
Pittsburgh	

#### **NINE STRAIGHT 11-WIN SEASONS**

The Patriots have won 11 games 20 times in team history, including a current streak and NFL-record nine consecutive years dating back to 2010. The Patriots have had 11 or more wins 16 times in Robert Kraft's 25 seasons of ownership after having only four 11-win seasons prior to Kraft purchasing the team (1976, 78, 85 & 86).

#### MOST 11-WIN SEASONS SINCE 1970 MERGER

Team	11+ Win Seasons
New England.	
Dallas	
Pittsburgh	17
San Francisco	

#### MOST CONSECUTIVE 11-WIN SEASONS

		Consec. Seasons w/11+ Wins
New England	2010-18	
		7
Dallas	1976-81	6
San Francisco	1994-98	5

#### **BETTER THAN AVERAGE**

The Patriots are the only NFL team to finish with a record of .500 or better in each of the last 18 years (2001-18). Each of the other 31 NFL teams has had at least one losing season since 2001. The Patriots have the second-longest streak at .500 or better, behind the Dallas Cowboys' (1965-85) streak of 21 straight years.

#### MOST CONSECUTIVE SEASONS WITH A .500 OR BETTER RECORD

Team	Seasons	Consecutive Seasons
Dallas		
New England	2001-present	

#### **FLOATING ABOVE .500**

Since 2001, the New England Patriots have held a record below .500 for only 12 weeks, fewest in the NFL over that span.

#### FEWEST WEEKS UNDER .500 SINCE 2001

Team	Weeks Under .500
New England	12
Pittsburgh	
Denver	59
Baltimore	
Green Bay	

#### **ROAD WARRIORS I**

The Patriots ran a 14-game road win streak that started with a victory in the 2016 season opener at Arizona and ended with a loss at Miami on Dec. 11, 2017. The 14-game road win streak is a team record, breaking the old mark of 12 straight road wins from 2006-08. The 14-game streak is second in NFL history to the 18-game road win streak by the San Francisco 49ers (1988-90).

#### **ROAD WARRIORS II**

Since the start of the 1994 season when Robert Kraft purchased the team, the Patriots have the best regular-season road record in the NFL. New England finished undefeated on the road twice (2007 and 2016).

#### **BEST ROAD RECORDS SINCE 1994**

<b>Team</b> New England	<b>W</b> 125	L 76	<b>T</b>	<b>Pct</b> .622
			U	
Pittsburgh	112	88	1	.559
Indianapolis	104	98	0	.515
Philadelphia	101	98	2	.508
Green Bay	101	100	0	.503

#### WINNING THE CLOSE ONES

Since 2001, the New England Patriots own the NFL's best record (including postseason) in games decided by three points or fewer. The Patriots are the only team with a winning percentage at .700 in those games. New England is 7-2 in those close games in the playoffs. The only defeats are a 17-14 loss to the N.Y. Giants in Super Bowl XLII and a 20-18 loss in the 2015 AFC Championship Game at Denver.

#### BEST RECORD IN GAMES DECIDED BY 3 POINTS OR FEWER (SINCE 2001; INCLUDING PLAYOFFS)

Team	W	L	Τ	Win Pct
New England	42	18	0	.700
Indianapolis	47	24	0	.662
Denver	40	30	0	.571
Seattle	43	33	1	.565
Atlanta	40	32	1	.555
Oakland	36	30	0	.545

#### **GREAT WHEN IT'S LATE**

Since Robert Kraft purchased the franchise in 1994, the New England Patriots own the NFL's best record from December through the end of the regular season. The Patriots are 34-4 in the month of December at Gillette Stadium.

#### MOST WINS FROM DECEMBER ON SINCE 1994 (REGULAR SEASON ONLY)

(RECOLAR CERCON ONE)				
Team	W	L	Τ	Pct.
New England	86	28	0	.754
Green Bay	82	33	0	.713
Pittsburgh	77	38	0	.670

#### **1ST AFL TEAM TO REACH 500**

The Patriots have the most overall wins among the original eight AFL teams. They are the only original AFL team with 500 victories.

#### OVERALL VICTORY TOTAL OF ORIGINAL AFL TEAMS (INCLUDING PLAYOFFS)

Team	W	L	Τ
New England	539	411	9
Denver	499	435	10
Oakland	492	443	11
Kansas City	481	438	12
SD/L.A. Chargers	460	461	11
Tennessee	447	484	6
Buffalo Bills	431	493	8
N.Y. Jets	413	506	8



#### **TOP 3 IN WINS SINCE 1960**

Since the Patriots entered the NFL in 1960, they have the third-best record in the NFL.

#### BEST RECORD IN THE NFL SINCE 1960 (INCLUDING POSTSEASON)

<b>Team</b> Dallas Cowboys	<b>W</b> 549	<b>L</b> 408	<b>7</b> 6
Pittsburgh Steelers	549 548	408	10
New England Patriots	539	411	9
Green Bay Packers	528	408	15

**500TH REGULAR-SEASON VICTORY** 

The 2018 regular-season finale victory over the Jets marked New England's 500th regular-season win since it began play in 1960, the most wins by an AFL franchise. Of the 12 other NFL teams that have 500 or more regular-season wins, New England trails only San Francisco (534 - founded 1950), the Colts (517 - founded 1953) and the Cowboys (514 - founded 1960) for most regular-season wins by clubs that were founded in 1950 or later.

#### NFL'S BEST AT HOME

Since Gillette Stadium opened in 2002, the Patriots own the NFL's best overall record at home. The Patriots hold an overall record of 116-21 (.847) at home in regular-season games and a 135-24 (.849) record including playoffs. The Patriots are an NFL-best 179-48 at home since 1994, when Robert Kraft purchased the team.

#### BEST HOME RECORDS SINCE 2002 (INCLUDING PLAYOFFS)

Team	W	L	τ	Pct
New England	135	24	0	.849
Seattle	106	42	0	.716
Pittsburgh	104	43	1	.706
Indianapolis	103	44	0	.700
Baltimore	102	40	0	.718
Green Bay	100	45	2	.687
Minnesota	91	50	0	.645
Denver	94	52	0	.644
Philadelphia	91	57	0	.615

#### **UNBLEMISHED RECORD AT HOME**

The Patriots finished with a perfect 8-0 regular-season record at Gillette Stadium for the seventh time in team history in 2018 (2003-04, 07, 09-10, 13 and 18). The Patriots were the only team in 2018 that finished perfect at home and now have the most unbeaten and untied seasons since 1970. Minnesota is second with six.

#### **INTER-CONFERENCE RECORD**

The New England Patriots own a 54-14 (.794) record vs. NFC teams since realignment in 2002, the best inter-conference record in the NFL during that time.

#### NFL'S BEST INTER-CONFERENCE RECORD SINCE 2002

<b>Team</b> New England	<b>W</b> 54	<u></u> 14	<b>7</b> 0	<b>Pct.</b> .794
Pittsburgh	46	22	1	.674
Indianapolis	43	25	0	.632
Philadelphia	40	27	1	.596

#### **BOUNCE BACK PATS**

Since 2003, the Patriots are 48-8 (.857) in regular-season games following a loss. They have dropped back-to-back regular-season games in 2006, 09, 11-12, 15 (twice) and 2018 (twice). As a starter in his career, Tom Brady is 48-12 in games following a loss.

#### UNDEFEATED MONTHS

The Patriots have 25 undefeated months since 2000. It is the most undefeated months in the NFL over that span. Indianapolis is second with 15 undefeated months during that time.

#### PATRIOTS UNDEFEATED MONTHS SINCE THE 2000 SEASON (EXCLUDING JANUARY)

2001	December
2003	October, November, December
2004	September, November
2005	December
2006	October
2007	September, October, November, December
2008	December
2010	October, December
	December
2012	November
2013	September
2014	October
2015	September, October
2016	September, December
2017	November
2018	October

#### MODEL OF CONSISTENCY

The New England Patriots have had only one head coach and one general manager since 2000, showing a level of stability unparalleled in the AFC East.

#### **GENERAL MANAGERS & HEAD COACHES IN AFC EAST SINCE 2000**

Team	Gen. Managers	Head Coaches
New England	1	1
N.Y. Jets		6
Buffalo		10
Miami		10

#### **BOOMERANG PATRIOTS**

RB Brandon Bolden, TE Ben Watson, LB Jamie Collins, and S Patrick Chung have all toured several different NFL franchises before linking back up in Foxborough for the 2019 campaign.

Player	First NFL Team	Other NFL Teams
Brandon Bolden	New England Patriots	Miami (2018)
	(2012 Rookie Free Agent)	
Ben Watson	New England Patriots	Cleveland (2010-12)
	(2004, Drafted No. 32)	New Orleans (2013-15, 2018)
		Baltimore (2015-16)
Jamie Collins Sr.	New England Patriots	Cleveland (2016-18)
	(2013, Drafted No. 52)	
Patrick Chung	New England Patriots	Philadelphia (2013)
	(2009, Drafted No. 34)	



#### TAKING CARE OF BALL PAYS OFF

Since 2001, the Patriots are an NFL-best 136-23 when not throwing an interception.

ZERO INT GAMES			
Team	<b>Games with No Ints</b>	W-L-T	Win Pct.
New England		136-23-0	
Kansas City		92-46-0	
Green Bay		109-25-2	
Seattle		98-36-1	
Jacksonville			
San Francisco		85-40-1	675
Philadelphia		. 87-37-0	
Minnesota		82-40-1	671
Indianapolis		96-27-0	
LA Chargers		90-32-0	
New Orleans		. 94-27-0 .	

#### **PROTECTING THE BALL**

Since 2008, the Patriots lead the NFL with 74 regular-season games without turning the ball over. The Patriots are 65-9 in those games.

#### ZERO TURNOVER GAMES (SINCE 2008)

New England	74
Green Bay	63
Kansas City	61
Seattle	54
San Francisco	52

#### **400-POINT SEASONS**

The Patriots extended their NFL record to 12 straight seasons with at least 400 total points (2007-18) after finishing fourth in the NFL in 2018 with 436 total points. The Chargers previously held the record by scoring at least 400 points in eight consecutive seasons from 2004-11. New Orleans has a current streak of eight straight seasons with 400 points.

#### **RUSH TO VICTORY**

Since 2000, New England is 51-1 in the regular season when a Patriot eclipses 100 yards rushing. The only loss during the Bill Belichick era came at Miami on Dec. 20, 2004, when Corey Dillon rushed for 121 yards on 26 carries and the Patriots fell 29-28 to the Dolphins. Since then, New England is 38-0 with a 100-yard rusher. In 2018, RB Sony Michel had four 100-yard games and New England was 4-0 in those contests.

## DEFENSE

#### **DEFENSE DOMINATES AGAIN**

The 2017 Patriots finished fifth in the NFL by allowing 18.5 points per game. It was the 12th time since 2001 that the Patriots finished a season allowing 20 points or fewer per game, the most in the NFL during that span. The 2018 Patriots just missed that mark, allowing 20.3 points per game, seventh-best in the NFL.

#### SEASONS ALLOWING 20 POINTS PER GAME OR FEWER SINCE 2001

Team		Years
New England	12	
Baltimore		
Pittsburgh		
Miami	8	
Seattle	8	
Jacksonville	8	

#### FORCING THE ISSUE

The Patriots lead the NFL with a plus-205 turnover margin since 1994.

#### **NFL TURNOVER MARGIN SINCE 1994**

New England	.+205
Kansas City	+150
Green Bay	+100

#### **MOST SAFETIES SINCE 2015**

New England	6
LA Rams	
Arizona	4
Detroit	4
Pittsburgh	4



#### **MOST BLOCKED KICKS SINCE 2014**

Philadelphia	
	15
	14 (8 FGs, 2 XPs & 4 Punts)
Baltimore	
Denver	



#### TEAM

## 2

The Patriots scored on two special teams plays at Chicago (10/21/18), the fifth time that has occurred for New England since 1970.

The Patriots returned two interceptions for touchdowns in the win at Miami (9/15/19), the 10th time they have done that in a game.

#### 5

DB Duron Harmon has five interceptions in the end zone during the regular season in his career.

#### 10

New England is the only team that has made the playoffs in each of the last 10 seasons (2009-18).

#### 12

Since 2001, the Patriots have the fewest weeks with a losing record in the NFL with 12 weeks. Pittsburgh is next with 58 weeks.

#### 14

The Patriots have won 14 straight regular-season games at home.

#### 16

The Patriots have had a rookie free agent make the 53-man opening-day roster for 16 straight seasons, the third-longest streak behind the Chargers (23) and Colts (21).

#### 16

Tom Brady has thrown at least 10 touchdown passes to 16 different players, second to the 18 different players by Brett Favre.

#### 18

The Patriots have gone 18 straight seasons without being swept in a series by a division opponent after beating each of the AFC East teams in 2018, extending the longest such streak since the 1970 NFL merger.

#### 20

RB James White has 20 touchdown receptions since 2015, the most among all running backs during that span and only the 16th running back to reach 20 touchdown receptions.

#### 40-0

The Patriots are 40-0 at home against AFC teams when Tom Brady and Julian Edelman are in the lineup together.

#### 62

Stephen Gostkowski kicked a Patriots record 62-yard field goal in Mexico City against Oakland on Nov. 19, 2017. His previous long was from 58 yards earlier that season vs. Carolina (10/01/17).

#### 76

The Patriots tied a team record with the 2007 team with 76 points scored in the first two games

#### 95-1

The Patriots are 95-1 all-time at Gillette Stadium when leading at halftime in the regular season.

### **ROBERT KRAFT**

**6** The number of Super Bowl championships the Patriots have won since Robert Kraft purchased the team in 1994. That mark is highest in the NFL over that span.

#### 10

The number of conference championships the Patriots have won since Robert Kraft purchased the team in 1994, the NFL record for most conference championships as an owner.

#### 18

The number of division championships won by the Patriots since Kraft purchased the team in 1994.

#### 20

The number of playoff seasons earned by the Patriots in the 25 seasons since Robert Kraft purchased the team.

#### **ROBERT KRAFT**

#### 47

The number of playoff games the Patriots have appeared in since 1994, the most in the NFL. Green Bay has the second most with 36.

#### 277

The number of consecutive home games that have been sold out, including all playoff and preseason games, dating back to the 1994 season opener.

#### 314

The number of games the Patriots have won since Robert Kraft purchased the franchise in 1994. Prior to Kraft's ownership, the team had won 225 total games in its entire 34-year history from 1960-93.

#### TOM BRADY

#### 6

Brady is the only QB with six Super Bowl wins, surpassing Hall of Fame DL Charles Haley (5) as the only other NFL player with six Super Bowl wins.

#### 6

Brady joins Herb Adderly (GB/DAL), Fuzzy Thurston (Green Bay) and Forrest Gregg (GB/DAL) as the only NFL players with six titles.

#### 9

Brady won his ninth conference title in 2018, an NFL record. He passed DL Mike Lodish for the most Super Bowls played with his seventh in Super Bowl LI. Lodish played in six (four with Buffalo and two with Denver).

#### 13

Brady played in his 13th conference championship game in 2018, the most in NFL history. Gene Upshaw and George Blanda with 10 are tied for second-most conference championship game appearances.

#### 16

Brady set a Super Bowl record with 16 straight pass completions in Super Bowl XLVI vs. the New York Giants.

#### 19

The longest streak of consecutive pass completions by Brady in a regular-season game (Sept. 10, 2015 vs. Pittsburgh), a team record.

#### 90.0

The percent of quarterback keepers converted by Brady (117-of-130) for first downs (89-of-98 on third-and-2 or less and 28-of-32 on fourth-and-2 or less).

#### 239

Brady has the most overall wins of any NFL player with 239.

#### 505

Brady set a Super Bowl record with 505 passing yards in Super Bowl LII, breaking the record of 466 yards he set the previous year in Super Bowl LI.

#### 4,577

Brady led the NFL in 2017 with 4,577 yards passing at age 40 to become the oldest player to lead the NFL. The previous oldest player to lead the league in passing yards was Fran Tarkenton with 3,468 yards in 1978 at age 38 with Minnesota.

#### **BILL BELICHICK**

**3** Bill Belichick (293 wins) is in third place on the NFL wins list.

## Bill Belichick is the first coach to lead his team to four 500-point seasons (2007, 10-12).

The number of 14-win seasons by Bill Belichick, the most among all NFL coaches.

#### 6

Bill Belichick has won six Super Bowls as a head coach, the most Super Bowl wins by a head coach in NFL history.

#### 12

Super Bowl LIII was Belichick's 12th Super Bowl overall, including nine as a head coach and three as an assistant coach.



Bill Belichick is the only head coach in NFL history to win six Super Bowl titles. He won more regular-season games (123) and more games overall (136) during a 10-year stretch (2002-11) than any other coach in NFL history. In 2007, Belichick led the Patriots to the fourth undefeated and untied regular season in NFL history and the first since the NFL established a 16-game schedule in 1978. His 45 consecutive years as an NFL coach are tied for first in NFL history with the 45 by Dick LeBeau. The only other NFL coach with at least 40 consecutive NFL coaching seasons is Tom Moore with 41.



#### **25TH SEASON AS HEAD COACH 45TH NFL SEASON**

Overall Record: 294-134 (.687) Regular Season: 263-123 (.681) Postseason: 31-11 (.738) With Patriots overall (2000-19): 257-89 (.743) Super Bowl Titles: 8 (86, 90, 01, 03, 04, 14, 16, 18) Conf. Titles: 12 (86, 90, 96, 01, 03, 04, 07, 11, 14, 16, 17, 18) Division Titles: 23 (75, 78, 86, 89, 90, 96, 98, 01, 03, 04, 05, 06, 07, 09, 10, 11, 12, 13, 14, 15, 16, 17, 18)

### WHAT TO WATCH FOR IN 2019

- Bill Belichick has an NFL-best six Super Bowl championships as a head coach and joined George Halas and Curly Lambeau as the only NFL coaches with six championships since the league began postseason play in 1933.
- Belichick seeks back-to-back championships for a second time in his career (2003-04) - a feat so rare it has been achieved by only two other coaches in history. Chuck Noll did it with the Pittsburgh Steelers in the 1970s (1974-75, 1978-79), and Vince Lombardi did it with the Green Bay Packers in the 1960s (1961-62, 1966-67).
- Belichick is third all-time with 263 career regular-season wins, behind Don Shula (328) and George Halas (318).
- Belichick has led New England to three straight Super Bowl berths, tied with Don Shula (1971-73) for the second most in NFL history. Marv Levy led Buffalo to four straight Super Bowl appearances (1990-93). Since postseason play began in 1933, George Halas led Chicago to four straight championship berths (1940-43) and Paul Brown led Cleveland to six straight championship appearances (1950-55).
- Belichick has 294 total victories (regular season and playoffs combined), third all-time behind Don Shula (347) and George Halas (324). Belichick needs six more wins to become the third NFL coach with 300 career wins.
- Belichick's 16 division titles are the most in NFL history. Don Shula and Tom Landry are second with 13 division crowns.
- Belichick can extend his NFL record with an 11th consecutive division title. Four other coaches are tied for second with six straight division titles.
- Belichick enters 2019 with 18 straight winning seasons, second most behind Tom Landry with 20 (1966-85).
- Belichick has 16 consecutive 10-win seasons, an NFL record. George Seifert is second with eight (1989-96).
- Belichick owns the NFL record with 16 11-win seasons. Don Shula is second with 13.

#### WHAT TO WATCH FOR IN 2019 (CONT.)

- Belichick holds the NFL record with 12 12-win seasons. Don Shula is second with eight.
- Belichick is the only head coach in NFL history with seven seasons of 13-plus wins. George Seifert is second with four 13-win seasons.
- Belichick has five 14-win seasons. George Seifert is second with three 14-win seasons
- Belichick has led his teams to 17 postseason berths as a head coach, third all-time, behind the 19 by Don Shula and the 18 by Tom Landry. Belichick can tie Landry for second with a postseason berth in 2019.

#### THE HIGHEST WINNING PCT.

Bill Belichick has recorded 294 career wins as a head coach, which is third in NFL history. Belichick owns a career winning percentage of .687, first in NFL history.

## TOP WINNING PERCENTAGE AMONG HEAD COACHES

WITH AT	LEAST 160	WINS (INCL. P	OST	SEA	SO	N)
Head Coach	Team(s)	Years	W	L	T	Pct.
Bill Belichick	CLE/NE	1991-95, 2000-19	294	134	0	.687
George Halas	Chicago	1920-29, 33-41, 46-55, 58-67	324	151	31	.682
Don Shula	BLT/MIA	1963-95	347	173	6	.666
Curly Lambeau	GB/CHI/WAS	1921-53	229	134	22	.630

NOTE: Winning percentage calculated using current NFL rules, counting a tie as a half-win, half-loss

#### MOVING ON UP

Bill Belichick ranks third all-time in NFL history with 294 career wins.

MOST WINS BY NFL COACHES					
Head Coach	Team(s)	Years	W	L	T
Don Shula	BLT/MIA	1963-95	347	173	6
George Halas	Chicago	1920-29, 33-41,	324	151	31
		46-55, 58-67			
Bill Belichick	CLE/NE	1991-95, 2000-19	294	134	0
Tom Landry	Dallas	1960-88	270	178	6
Curly Lambeau	GB/CHI/WAS	1921-53	229	134	22

#### SUPER SUCCESS

Bill Belichick has won six Super Bowls, the most by a head coach.

#### MOST SUPER BOWL VICTORIES 'eam

Head Coach	Team
Bill Belichick	New Englan
Chuck Noll Joe Gibbs Bill Walsh	Pittsburgh Washington San Francisc

Titles Seasons 2001, 03-04, 14, 16, 18 lew England 6 4 1982, 87, 91 3 San Francisco 3

1974-75, 78-79 1981 84 88

NOTE: Sorted by most recent championship. Super Bowls have determined NFL champion since 1966.





## NINE CONFERENCE TITLES ARE THE MOST IN SUPER BOWL ERA

The 2018 AFC Championship was Bill Belichick's ninth conference championship, the most in NFL history during the Super Bowl era (since 1966).

#### MOST CONFERENCE CHAMPIONSHIPS BY A HEAD COACH IN SUPER BOWL ERA

HEAD COACH Bill Belichick	<b>TEAM</b> New England	# 9	<i>SEASONS</i> 2001, 2003, 2004, 2007, 2011, 2014, 2016, 2017, 2018	<b>SUPER BOWL APPEARANCES</b> XXXVI, XXXVIII, XXXIX, XLII, XLVI, XLIX, LI, LII, LIII
Don Shula	Baltimore/Miami	6	1968, 1971, 1972, 1973, 1982, 1984	III, VI, VII, VIII, XVII, XIX
Tom Landry	Dallas	5	1970, 1971, 1975, 1977, 1978	V, VI, X, XII, XIII
Joe Gibbs	Washington	4	1982, 1983, 1987, 1991	XVII, XVIII, XXII, XXVI
Bud Grant	Minnesota	4	1969, 1973, 1974, 1976	IV, VII, IX, XI
Marv Levy	Buffalo	4	1990, 1991, 1992, 1993	XXV, XXVI, XXVII, XXVIII
Chuck Noll	Pittsburgh	4	1974, 1975, 1978, 1979	IX, X, XIII, XIV
Dan Reeves	Denver/Atlanta	4	1986, 1987, 1989, 1998	XXI, XXII, XXIV, XXIII

### **12 SUPER BOWL APPEARANCES**

Super Bowl LIII was Bill Belichick's 12th career Super Bowl appearance, the most appearances by a coach in NFL history.

#### MOST SUPER BOWL APPEARANCES AS A HEAD COACH OR ASSISTANT

Bill Belichick	
Dan Reeves	
Don Shula	
Tom Landry	
Chuck Noll	
Marv Levy	

#### **ELITE COMPANY**

Bill Belichick joined George Halas and Curly Lambeau as the only coaches with six titles.

#### HEAD COACHES WITH FOUR OR MORE NFL TITLES

Coach	NFL Titles	Championship Teams
Bill Belichick	6	New England (SB XXXVI, XXXVIII,
		XXXIX, XLIX, LI and LIII)
George Halas	6	Chicago (1921, 33, 40, 41, 46 & 63)
Curly Lambeau	6	Green Bay (1929, 30, 31, 36, 39 & 44)
Vince Lombardi	5	Green Bay (1961, 62, 65, SB I & II)

#### **POSTSEASON COACHING MARK**

Belichick coached in his NFL-record 37th postseason game in the 2017 AFC Divisional Playoff against Tennessee, moving past Tom Landry and Don Shula. He has now coached in 42 postseason games.

#### MOST POSTSEASON GAMES AS A HEAD COACH

Head Coach Team(s)		Games
Bill Belichick	Cleveland/New England	
Tom Landry	Dallas	
Don Shula	Baltimore/Miami	
Andy Reid	Philadelphia/Kansas City	
Chuck Noll	Pittsburgh	
Mike Holmgren	Green Bay/Seattle	
Joe Gibbs	Washington	

#### **13 CONFERENCE CHAMPIONSHIP GAME APPEARANCES**

Belichick reached his 13th conference championship game as a head coach in 2018 to extend his record for the most since the 1970 merger.

#### MOST CONFERENCE CHAMPIONSHIP GAMES AS A HEAD COACH

Head Coach	Conference Championship Games
Bill Belichick	
Tom Landry	
Don Shula	7
Chuck Noll	7
John Madden	
Bill Cowher	6

#### **MOST POSTSEASON WINS**

Belichick earned his NFL-record 21st postseason victory after the Patriots defeated the Indianapolis Colts in the AFC Championship Game on Jan. 18, 2015. He now has 31 postseason victories.

#### MOST PLAYOFF WINS BY AN NFL HEAD COACH

COACH	TEAM(s)	WINS
Bill Belichick	CLE/NE	31
Tom Landry	Dallas	20
Don Shula	BLT/MIA	19
Joe Gibbs	Washington	17
Chuck Noll	Pittsburgh	16

#### BEST POSTSEASON RECORDS IN NFL HISTORY (MINIMUM 10 GAMES)

HEAD COACH	TEAM	W	L	PCT.		
Vince Lombardi	GB/WAS	9	1	.900		
Bill Belichick	CLE/NE	31	11	.738		
Tom Flores	Oakland	8	3	.727		
Bill Walsh	San Francisco	10	4	.714		
Joe Gibbs	Washington	17	7	.708		
Jimmy Johnson	DAL/MIA	9	4	.692		

#### **POSTSEASON BERTHS**

Bill Belichick has led his teams to 17 postseason berths, which is third all-time among NFL head coaches.

#### NFL HEAD COACHES WITH THE MOST POSTSEASON BERTHS

Head Coach	Postseason Appearances
Don Shula	
Tom Landry	
Bill Belichick	

# BILL BELICHICK NEWS 8 NOTES

#### **DIVISION TITLES RECORD**

Belichick again guided the Patriots to the AFC East title in 2018. His 16 division titles are the most by a head coach in NFL history. Don Shula and Tom Landry are second with 13 titles.

#### **MOST CONSECUTIVE DIVISION TITLES**

Belichick is the first NFL coach to lead his team to 10 consecutive division titles after claiming another AFC East crown in 2018. Paul Brown (1950-55), Tom Landry (1966-71), Bud Grant (1973-78) and Chuck Noll (1974-79) led their teams to six straight titles.

## NFL COACHES WITH THE MOST CONSECUTIVE

	<i>Team</i> New England	<b>Consec. Div. Titles</b> 10 (2009-18)	
Tom Landry	Dallas		
Bud Grant	Minnesota	6 (1973-78)	
Chuck Noll	Pittsburgh		

#### SUPER COMEBACK

Belichick coached the Patriots back from a 25-point deficit to win Super Bowl LI. A comeback of that magnitude is extremely rare. There had been 2,656 games in which a team led by 25 points or more in NFL history, including the postseason. Teams leading by 25 had recorded 2,647 wins, 7 losses and 2 ties, a winning percentage of .997.

#### PATRIOTS RENAISSANCE

Once head coach Bill Belichick implemented his coaching design on the Patriots, his approach has given him the best record of any NFL head coach who has coached over 40 games since 2001 (including the postseason).

#### **NFL COACHES RECORDS SINCE 2001**

Coach	Team(s)	W	L	Τ	Pct.
Bill Belichick	New England	252	78	0	.764
Tony Dungy	TB/IND	101	41	0	.711
Jim Harbaugh	San Francisco	49	22	1	.688
Bill Cowher	Pittsburgh	70	35	1	.665
Mike Tomlin	Pittsburgh	133	75	1	.639

#### **3X COACH OF THE YEAR**

The Associated Press named Bill Belichick the NFL's Coach of the Year in 2010, the third time that Belichick earned the honor. He was also named Coach of the Year following the 2003 and 2007 seasons, joining Don Shula (4-time winner) and Chuck Knox as the only three-time winners.

#### **ABOVE THE CENTURY MARK**

Bill Belichick has an overall record of 294-134, 160 games above the .500 mark. He joins Don Shula and George Halas as the only coaches with 100 more wins than losses.

#### **COACHES WITH 100 OR MORE WINS THAN LOSSES**

Head Coach	Team(s)	W	L	Τ	Wins above .500
Don Shula	BLT/MIA	347	173	6	174
George Halas	Chicago	324	151	31	173
Bill Belichick	CLE/NE	294	134	0	160

#### 500+ FOR 3 STRAIGHT YEARS

Belichick became the first head coach in NFL history to lead a team to three straight 500-point seasons (2010-12) and four overall (2007-589, 2010-518, 2011-513 and 2012-557). St. Louis was the only other team to have done it three times (1999-526, 2000-540, 2001-503).

#### TWO DECADES WITH THE PATRIOTS

Bill Belichick is now in his 20th year as head coach of the New England Patriots and is one of seven to coach one team for at least 20 years.

### 20 YEAR HEAD COACHES WITH ONE TEAM

Head Coach	Years with Team
George Halas	
Curly Lambeau	
Tom Landry	
Don Shula	
Chuck Noll	
Steve Owen	
Bill Belichick	20 years with New England
	George Halas Curly Lambeau Tom Landry Don Shula Chuck Noll Steve Owen

#### **CLIMBING THE WINS LADDER**

Belichick now has 227 career regular-season wins with the Patriots, the fourth-most regular-season wins with one team among head coaches.

#### NFL HEAD COACHES WITH THE MOST WINS WITH ONE TEAM

Team	W	L	Τ	
Chicago	318	148	31	
Miami	257	133	2	
Dallas	250	162	6	
New England	227	79	0	
Green Bay	209	104	21	
	Chicago Miami Dallas <b>New England</b>	Chicago         318           Miami         257           Dallas         250           New England         227	Chicago         318         148           Miami         257         133           Dallas         250         162           New England         227         79	

#### **BETTER THAN AVERAGE**

Belichick has led the Patriots to 18 straight seasons with a winning record (2001-18), second all-time behind Tom Landry, whose Dallas Cowboys accomplished the feat 20 straight years from 1966-85.

#### MOST CONSECUTIVE SEASONS WITH A WINNING RECORD

Team	Years
Dallas	20 – 1966-85
New England	18 – 2001-18
Green Bay	14 – 1934-47
Green Bay	12 – 1921-32
Chicago	10 – 1933-42
Oakland	10 – 1969-78
	Dallas <b>New England</b> Green Bay Green Bay Chicago

#### **DOUBLE-DIGIT WINS**

Belichick has led New England to 16 consecutive seasons with at least 10 wins, tying San Francisco for the NFL record.

#### **MOST CONSECUTIVE 10-WIN SEASONS**

Team	Years	Consec. Seasons w/10+ Wins
New England	2003-18	
Indianapolis	2002-10	9
		7

#### **CAREER MILESTONE**

Belichick is just the fourth NFL head coach to reach 250 career regular-season victories. His 263 regular-season wins are the third-most regular season wins all-time.

#### MOST REGULAR-SEASON WINS, NFL HEAD COACHES

Head Coach	Team(s)	W	L	T
Don Shula	BLT/MIA	328	156	6
George Halas	Chicago	318	148	6
Bill Belichick	CLE/NE	263	123	0
Tom Landry	Dallas	250	162	6
Curly Lambeau	GB/CHI/WAS	226	132	22

#### **DIVISIONAL SUCCESS**

HEAD COACHES WITH THE HIGHEST WINNING
PERCENTAGE AGAINST DIVISION OPPONENTS
(SINCE 1970 - MINIMUM 60 GAMES)

Head Coach	Team(s)	W	L	T	Win Pct.
Mike Tomlin	Pittsburgh	50	20	1	.711
George Allen	LAR/WAS	42	18	2	.700
Bill Belichick	CLE/NE	104	47	0	.689
Bud Grant	Minnesota	69	31	1	.688
Tom Landry	Dallas	101	46	0	.687
Mike McCarthy	Green Bay	51	23	2	.684
Marty Schottenheimer	CLE/KC/SD/WAS	95	51	0	.651

#### HEAD COACHES WITH THE MOST WINS AGAINST DIVISION OPPONENTS SINCE 1970

Head Coach	Team(s)	Wins vs. Div. Opponents
Don Shula	Miami	132
Bill Belichick	CLE/NE	104
Tom Landry	Dallas	101
Dan Reeves	DEN/NYG/	ATL 95
Marty Schottenheimer	CLE/KC/SE	D/WAS 95

# TOM BRADY NEWS 8 NOTES

#### **CAREER NOTES**

Tom Brady has quarterbacked the Patriots to victories in 209 of his 269 career regular-season starts, compiling a .777 winning percentage and giving him the best record of any quarterback in the Super Bowl era (since 1966). Brady's 155 career wins in his first 200 starts are the most in NFL history. Peyton Manning is second with 136 wins in his first 200 career starts.



#### WHAT TO WATCH FOR IN 2019

- Tom Brady is tied for second all-time with Drew Brees with 522 career touchdown passes, behind Peyton Manning (539).
- If Brady throws 30 or more touchdowns passes in 2019, he will become just the fourth player in NFL history with 30 or more touchdown passes in at least eight seasons, joining Brett Favre (9), Peyton Manning (9) and Drew Brees (10).
- Brady is tied with Peyton Manning, Drew Brees and Aaron Rodgers with four seasons with 35 or more touchdowns and needs to reach 35 touchdowns in 2019 for his fifth season with 35 or more touchdowns, for the most in NFL history.
- Brady has passed for 4,000 yards 10 times in his career and if he reaches 4,000 yards in 2019, he will be the third player to reach 11 seasons with 4,000 yards, joining Peyton Manning (14) and Drew Brees (12).
- Brady led the NFL with 36 touchdowns passes in 2015, the fourth time he led the NFL in touchdown passes. He tied Drew Brees, Len Dawson, Brett Favre, Peyton Manning, Johnny Unitas and Steve Young for most seasons leading the NFL in touchdown passes.
- Brady has 239 career victories (regular season and playoffs combined), the most wins all-time by an NFL player.
- Brady has 71,119 career passing yards, fourth in NFL history. He needs 719 passing yards to move past Brett Favre into third place for all-time NFL passing yards.
- Brady has 88 300-yard passing games and needs two more to become the third NFL player with 90 300-yard games, joining Drew Brees (116) and Peyton Manning (93).
- Brady is tied with eight other NFL players with two games with six or more touchdowns and needs one more game with six or more touchdowns to tie Peyton Manning, who had three games with six or more touchdowns.
- Brady (five in 2019) needs one touchdown pass to tie George Blanda (1970) for most touchdown passes for a QB past his 42nd birthday with six.
- Tom Brady owns the NFL record with 30 Player of the Week awards and 10 Player of the Month honors.
- Brady has the NFL record with 58 career games with three touchdown passes and no interceptions.
- Brady has played in 271 NFL games, which is third all-time among NFL quarterbacks, behind George Blanda (340) and Brett Favre (302).
- Brady has started every game in 15 seasons, third all-time for a quarterback, behind the 16 seasons by Peyton Manning and 17 seasons by Brett Favre.

### WHAT TO WATCH FOR IN 2019 (CONT.)

- Brady is in his 20th season with the Patriots in 2019. He joins Darrell Green (20 - Washington), Jackie Slater (20 – L.A. Rams) and Jason Hanson (21 - Detroit) as the only players with at least 20 NFL seasons played with one team.
- At age 42, Brady became the oldest quarterback to start on opening day. Warren Moon had held the record after starting opening day for Seattle in 1998 at age 41. The most touchdown passes by an NFL quarterback past his 42nd birthday is six by George Blanda in 1970.
- Brady (14) needs one more Pro Bowl berth to move past Tony Gonzalez (14), Peyton Manning (14), Bruce Matthews (14) and Merlin Olsen (14) for the most Pro Bowl berths.

#### TOM'S TITLES

Brady is one of four players in the 100-year history of the NFL to win six titles.

#### NFL PLAYERS WITH SIX CHAMPIONSHIPS

<b>Player</b> Tom Brady	Titles 6	New England (SB XXXVI, XXXVIII, XXXIX
Herb Adderly Forrest Gregg Fuzzy Thurston	6 6 6	XLIX, LI & LIII) Green Bay & Dallas (1961, 62, 65, SB I, II & VI) Green Bay & Dallas (1961, 62, 65, SB I, II & VI) Green Bay (1958, 61, 62, 65, SB I & II)

#### **RECORDING SUCCESS**

TOP WINNING PERCENTAGE IN SUPER BOWL ERA

(SINCE 1966, MINIMUM 50 STARTS, REGULAR SEASON ONLY)						
Player	Team(s)	Years	W	L	T	Pct.
1. Tom Brady	New England	2000-19	209	60	0	.777
2. Roger Staubach	Dallas	1969-79	85	29	0	.746
3. Joe Montana	SF/KC	1979-94	117	47	0	.713

#### ACTIVE QUARTERBACKS WINNING PERCENTAGE (MINIMUM 32 STARTS, REGULAR SEASON ONLY)

(MINIMUM 32 STARTS, REGULAR SLASON ONLY					
Quarterback	Team(s)	W	L	Τ	Pct.
1. Tom Brady	New England	209	60	0	.777
2t. Russell Wilson	Seattle	77	36	1	.680
2t. Dak Prescott	Dallas	34	16	0	.680
<ol><li>Ben Roethlisberger</li></ol>	Pittsburgh	144	71	1	.669
5. Jared Goff	L.A. Rams	26	14	0	.650
6. Aaron Rodgers	Green Bay	102	57	1	.641
7. Drew Brees	SD/NO	156	109	0	.589
8. Matt Ryan	Atlanta	103	73	0	.585
9. Joe Flacco	BAL/DEN	96	69	0	.582

#### **13 AFC CHAMPIONSHIP GAME APPEARANCES**

The Patriots have reached 13 conference championship games in the Tom Brady/Bill Belichick era (since 2001 with Brady starting at QB; not including 2000, when he played one game as a substitute and 2008, when he only started one game).





#### **ALL-TIME WINS LEADER**

#### MOST CAREER WINS BY A STARTING NFL QUARTERBACK (INCLUDING PLAYOFFS)

<b>Quarterback</b> Tom Brady	<b>Team(s)</b> New England	Wins 239 (209reg. season/30 postseason)
Peyton Manning	IND/DEN	200 (186 reg. season/14 postseason)
Brett Favre	ATL/GB/NYJ/MIN	199 (186 reg. season/13 postseason)
Drew Brees	SD/NO	164 (156 reg. season/8 postseason)

#### MOST GAMES OVER .500 (INCLUDING PLAYOFFS)

Quarterback	Games Over .500	W	L	T
Tom Brady	169	239	70	0
Peyton Manning	108	200	92	0

#### **MOST OVERALL WINS**

Brady's 239 overall career wins are for the most wins all-time.

#### MOST WINS BY AN NFL PLAYER INCLUDING PLAYOFFS REGULAR SEASON

<b>Player</b> Tom Brady		<b>Player</b> Adam Vinatieri	
Adam Vinatieri		Tom Brady	
George Blanda	218	George Blanda	
Jerry Rice	211	Gary Anderson	
Gary Anderson	210	Jerry Rice	194
Peyton Manning			

#### **PILING UP THE WINS**

#### MOST REGULAR-SEASON WINS BY A QB IN NFL HISTORY (REGULAR SEASON ONLY)

W	L	Τ	Pct.
209	60	0	.777
186	112	0	.624
186	79	0	.702
156	109	0	.589
148	82	1	.643
147	93	0	613
144	71	1	.669
124	109	6	.531
119	91	0	.567
118	63	4	.649
117	47	0	.713
	<b>W</b> 209 186 156 148 147 144 124 119 118	W         L           209         60           186         112           186         79           156         109           148         82           147         93           144         71           124         109           119         91           118         63	209         60         0           186         112         0           186         79         0           156         109         0           148         82         1           147         93         0           144         71         1           124         109         6           119         91         0           118         63         4

#### **NFL FRANCHISE WINS LEADER**

Brady has 209 career regular-season wins with the Patriots, the most by a starting quarterback with one team. Brady set the record with his 161st win in his 208th game, breaking Brett Favre's record of 160 wins with the Packers (253 starts).

#### MOST WINS AS A STARTING QB FOR ONE TEAM

Player	Team	
Tom Brady	New England	209
	Green Bay	
John Elway	Denver	148
Dan Marino	Miami	147
Ben Roethlisberger	Pittsburgh	144
Peyton Manning	Indianapolis	141

#### **MVP AWARDS**

Brady was named the NFL's Most Valuable Player in 2017 for the third time in his career. He is one of five players in NFL history to win the honor at least three times.

#### MOST NFL MVP AWARDS

Player	<b>MVP</b> Awards	Years
Peyton Manning		2003-04, 08-09, 13
Tom Brady		
Jim Brown		
Brett Favre		

#### **BRADY'S COMEBACKS**

Brady has engineered 58 career game-winning performances to lead his team back from a fourth quarter deficit or tie.

DATE         OPP.         SCORE         IN REG.ATT CMP         YDS TJ INT         FINAL           02/03/19         LAR**         3-3         15:00         5         4         67         0         0         13-3           01/20/19         at KC#         17-21         7:45         20         11         147         0         0         (ot) 37-3           11/04/18         GB         17-17         15:00         6         6         104         1         0         31-40           10/14/18         KC         40-40         3:03         2         2         55         0         0         43-40           01/21/18         JAX#         10-20         14:52         14         9         138         2         0         24-20           12/17/17         at PIT         16-24         15:00         8         4         75         0         0         27-24	3 1 7 0 1 3 3 7
01/20/19         at         KC#         17-21         7:45         20         11         147         0         0 (ot) 37-3           11/04/18         GB         17-17         15:00         6         6         104         1         0         31-17           10/14/18         KC         40-40         3:03         2         2         55         0         0         43-40           01/21/18         JAX#         10-20         14:52         14         9         138         2         0         24-20	1 7 0 1 3 3 7
11/04/18         GB         17-17         15:00         6         6         104         1         0         31-17           10/14/18         KC         40-40         3:03         2         2         55         0         0         43-40           01/21/18         JAX#         10-20         14:52         14         9         138         2         0         24-20	7 0 1 3 3 7
10/14/18         KC         40-40         3:03         2         2         55         0         0         43-40           01/21/18         JAX#         10-20         14:52         14         9         138         2         0         24-20	) 1 3 3 7
01/21/18 JAX# 10-20 14:52 14 9 138 2 0 24-20	) 4 3 3 7
	4 3 3 7
12/17/17 at PIT 16-24 15:00 8 4 75 0 0 27-24	3 3 7
	3 7
09/24/17 HOU 28-33 2:24 7 5 93 1 0 36-33	7
02/05/17 ATL** 9-28 15:00 27 21 246 1 0 (ot) 34-28	
11/27/16 at NYJ 13-17 10:17 15 10 132 1 0 22-17	5
11/15/15 at NYG 17-23 15:00 18 11 193 1 1 27-26	
10/25/15 NYJ 16-17 15:00 17 14 150 2 0 30-23	
02/01/15 SEA** 14-24 15:00 15 13 124 2 0 28-24	
01/10/15 BAL* 28-28 15:00 8 9 72 1 0 35-3	
12/21/14 at NYJ 10-13 15:00 6 3 26 0 1 17-13 12/07/14 at SD 13-14 15:00 8 7 112 1 0 23-14	-
12/07/14 at SD 13-14 15:00 8 7 112 1 0 23-14 12/08/13 CLE 3-19 15:00 20 16 142 2 0 27-26	
12/08/13 CLE 3-19 15:00 20 16 142 2 0 27-26 12/01/13 at HOU 21-24 15:00 12 8 87 0 0 34-3	
11/24/13 DEN 21-24 15:00 12 8 87 0 0 54-3 11/24/13 DEN 21-24 15:00 19 12 100 1 0 (ot) 34-3	
10/13/13 NO 23-27 1:13 5 7 70 1 0 30-27	
09/08/13 at BUF 20-21 4:31 7 7 36 0 0 23-27	
10/21/12 NYJ 23-26 1:37 9 13 95 0 0 (ot) 29-26	
09/30/12 at BUF 21-21 15:00 7 4 78 2 0 52-28	
01/22/12 BAL# 16-20 15:00 6 3 20 0 1 23-20	
12/24/11 MIA 17-17 15:00 11 8 120 0 0 27-24	
10/16/11 DAL 13-16 5:13 9 11 87 1 0 20-16	-
12/19/10 GB 21-27 13:49 6 5 82 1 0 31-27	
11/25/10 at DET 24-24 15:00 5 5 86 2 0 45-24	
10/17/10 BAL 10-20 14:53 24 16 156 1 1 (ot) 23-20	)
09/14/09 BUF 13-24 5:32 13 11 112 2 0 25-24	
12/29/07 at NYG 23-28 15:00 12 8 130 1 0 38-35	ō
12/03/07 at BAL 17-24 14:25 17 7 113 1 0 27-24	1
11/25/07 PHI 24-28 15:00 16 11 109 0 0 31-28	3
11/04/07 at IND 10-20 9:42 10 8 144 2 0 24-20	)
01/14/07 at SD* 13-21 8:35 14 9 122 1 1 24-2	1
12/03/06 DET 13-21 13:07 15 14 101 0 0 28-2	1
11/26/06 CHI 10-10 14:46 7 6 98 1 0 17-13	
09/10/06 BUF 14-17 15:00 6 3 58 0 1 19-17	
11/13/05 at MIA 15-16 2:53 2 2 76 1 0 23-16	
10/30/05 BUF 7-16 10:07 4 4 69 0 0 21-16	
10/09/05 at ATL 28-28 3:52 2 2 17 0 0 31-28	
09/25/05 at PIT 10-13 14:19 12 12 167 0 0 23-20	
02/06/05 PHI** 14-14 15:00 4 2 33 0 0 24-2	
10/03/04 at BUF 17-17 15:00 4 2 8 1 0 31-17	
02/01/04 CAR** 29-29 1:08 5 4 47 0 0 32-29	-
01/10/04 TEN* 14-14 15:00 11 6 27 0 0 17-14	
11/30/03 at IND 31-31 10:21 6 3 31 1 0 38-34 11/23/03 at HOU 13-20 3:11 14 10 133 1 0 (ot) 23-20	
	~
11/03/03 at DEN 23-26 2:51 4 5 58 1 0 30-26 10/19/03 at MIA 13-13 15:00 10 7 147 1 0 (ot) 19-13	
10/05/03 TEN 24-27 4:40 1 1 15 0 0 38-30	
12/29/02 MIA 13-24 4:59 13 8 69 1 0 (ot) 27-24	
11/10/02 at CHI 19-30 5:16 14 9 116 2 0 33-30	
09/22/02 KC 38-38 0:00 5 4 46 0 0 (ot) 41-38	
02/03/02 STL** 17-17 1:21 8 5 53 0 0 20-17	
01/19/02 OAK* 3-13 15:00 27 20 138 0 0 (ot) 16-13	
12/16/01 at BUF 6-9 5:57 13 9 116 0 0 (ot) 12-5	
12/02/01 at NYJ 14-16 15:00 7 6 56 0 0 17-16	
10/14/01 SD 16-26 8:48 18 13 130 1 0 (ot) 29-26	

^-Statistics are from the time noted until the end of the game

\* Divisional Playoffs \*\* Super Bowl #AFC Championship



# **DIVISION TITLE MARK**

Brady extended his NFL record by leading the Patriots to their 10th straight division title in 2018.

#### MOST CONSECUTIVE DIVISION TITLES **BY A STARTING QB**

<i>Player</i> Tom Brady	Team	<b>Consec. Divisio</b>	• •
Terry Bradshaw			• • •
Fran Tarkenton	Minnesota		

#### NFL RECORD FOR MOST DIVISION TITLES

Tom Brady	16
Peyton Manning	12
Joe Montana	g
Brett Favre	8
Terry Bradshaw	7
John Elway	7

# **43 GAME-WINNING DRIVES**

Brady has 43 game-winning drives in the fourth quarter or overtime in the regular season.

# MOST GAME WINNING DRIVES IN THE FOURTH QUARTER OR OVERTIME (REGULAR SEASON SINCE 1970)

Player	Team(s)	4th Qtr Game-Winning Drives
Peyton Manning	IND/DEN	
Dan Marino	Miami	
Drew Brees	SD/NO	
Tom Brady	New Engla	nd43
Brett Favre	GB/NYJ/MI	N43

# **COMEBACK KID**

#### **MOST WINS BY A QB AFTER TRAILING BY 10+ POINTS** SINCE 2000 (INCLUDING PLAYOFFS)

Player	Wins
Tom Brady	32
Peyton Manning	
Drew Brees	
Eli Manning	20
Ben Roethlisberger	19

#### A WINNING COMPARISON

Tom Brady has won 30 postseason games in his career. Only four NFL franchises have won more playoff games in their history than Brady has in his career: New England (37), Pittsburgh (36), Dallas (35) and Green Bay (34).

# **RECORD AS A STARTER**

	Reg. Season	Playoffs	Total
Overall	209-60	30-10	239-70
Home:	116-18	20-3	136-21
Road:	93-42	10-7*	103-49
By Total Yardage			
Less than 200:	38-17	4-1	42-18
200-299:	98-28	14-5	112-33
300 or more:	73-15	12-4	85-19
Other Records			
On Artificial Turf:	133-20	18-6	151-26
Temp Below 40:	41-6	16-2	57-8
Thanksgiving or later:	78-20	30-10	108-30
Leading at Halftime:	164-18	21-4	185-22
Leading after 3 Qtrs:	176-10	19-3	195-13
Overtime:	9-4	3-0	12-4
Passer rating >100.0:	120-9	15-1	135-10
*-Includes nine Super Bow	ls at noutral sites		

Includes nine Super Bowls at neutral sites

#### LATE-GAME WINNER

Brady now has eight career games in which he threw a game-winning touchdown pass in the final minute of the game to turn a Patriots deficit into a Patriots win.

11/10/02 at Chicago\* w 33-30 The Patriots trailed 30-25 when Brady threw a 20-vard touchdown to David Patten with 21 seconds left to give the Patriots a 33-30 win. \*Champaign, III.

at Denver 11/3/03 W 30-26 The Patriots trailed 26-23 when Brady threw an 18-yard touchdown to David Givens with 30 seconds left to give the Patriots a 30-26 win.

**12/3/07** at Baltimore W 27-24 The Patriots trailed 24-20 when Brady threw an 8-yard touchdown to 27-24 Jabar Gaffney with 44 seconds left to give the Patriots a 27-24 win.

9/14/09 vs. Buffalo W 25-24 The Patriots trailed 24-19 when Brady threw a 16-yard touchdown to Ben Watson with 50 seconds left to give the Patriots a 25-24 win.

10/16/11 vs. Dallas w 20.16 The Patriots trailed 16-13 when Brady threw an 8-yard touchdown pass to Aaron Hernandez with 22 seconds left to give the Patriots a 20-16 win.

10/13/13 vs. New Orleans 30-27 W The Patriots trailed 27-23 when Brady threw a 17-yard touchdown pass to Kenbrell Thompkins with five seconds left to give the Patriots a 30-27 win.

12/08/13 vs. Cleveland W 27-26 The Patriots trailed 26-21 when Brady threw a 1-yard touchdown pass to Danny Amendola with 31 seconds left to give the Patriots a 27-26 win.

09/24/17 vs. Houston W 36-33 The Patriots trailed 33-28 and started a drive with 2:24 to play when Brady threw a 25-yard touchdown pass to WR Brandin Cooks with 23 seconds to play to give the Patriots the lead and then added a two-point play to Cooks for a 36-33 victory.

# **STERLING CAREER RECORD**

Tom Brady's career record is impressive no matter which division or conference foe he is facing:

Record vs. AFC East	82-20
Record vs. rest of AFC	75-25
Record vs. NFC	52-15

# WINNINGEST COACH/QB TANDEM

Bill Belichick and Tom Brady have the best winning percentage and most wins for a head coach/QB tandem since the 1970 merger.

#### WINNINGEST COACH/QB TANDEMS SINCE 1970 (REGULAR SEASON ONLY - BY WINNING PERCENTAGE) Q

Quarterback/Head Coach Tom Brady/Bill Belichick	<b>Team</b> NE	<b>W</b> 209	<b>L</b> 60	<b>T</b> 0	<b>Pct.</b> .777
Peyton Manning/Tony Dungy	IND	85	27	0	.759
Ken Stabler/John Madden	OAK	60	19	1	.756

# WINNINGEST COACH/QB TANDEMS SINCE 1970

(REGULAR SEASON ONLY – BY VICTORIES)					
Quarterback/Head Coach	Team	W	L	Τ	Pct.
Tom Brady/Bill Belichick	NE	209	60	0	.777
Drew Brees/Sean Payton	NO	119	72	0	.623
Dan Marino/Don Shula	MIA	116	68	0	.630
Ben Roethlisberger/Mike Tomlin	PIT	115	60	1	.656
Terry Bradshaw/Chuck Noll	PIT	107	51	0	.677

#### **MOST WINS BY A STARTING QB THROUGH 200 STARTS**

Brady had 155 career regular-season wins in his first 200 regular-season starts (.775 win pct.). Peyton Manning is second with 136 victories in his first 200 starts.

Tom Brady	155
Peyton Manning	
Ben Roethlisberger	
Dan Marino	125



# **NO PLACE LIKE HOME**

Brady made his 100th career home start against Chicago on Oct. 26, 2014. The win over the Bears gave Brady an 87-13 home record in his first 100 home starts, the best in NFL history since the merger for a quarterback with at least 50 starts.

# BEST HOME REGULAR-SEASON STARTING RECORDS

		IU SIA	кі э/		
Player	Team	W	L	Τ	PCT.
Tom Brady	New England	116	18	0	.866
Terry Bradshaw	Pittsburgh	67	12	0	.848
Roger Staubach	Dallas	49	10	0	.831
John Elway	Denver	95	23	0	.805
Russell Wilson	Seattle	45	12	0	.789

#### BEST HOME STARTING RECORDS (INCLUDING PLAYOFFS)

Player	Team	W	L	PCT.		
Tom Brady	New England	136	21	.866		
Terry Bradshaw	Pittsburgh	75	14	.843		
John Elway	Denver	104	25	.806		
Roger Staubach	Dallas	54	13	.806		
Russell Wilson	Seattle	50	12	.806		

# BEST HOME REGULAR-SEASON RECORD

IN FIRST 100 STARTS					
Player	L	<b>PCT.</b> .870			
Tom Brady	New England	87	13	.870	
Brett Favre	Green Bay	82	18	.820	
John Elway	Denver	77	23	.770	

#### HOME FIELD ADVANTAGE I

Brady won his 100th regular-season game at Gillette Stadium on Dec. 24, 2017, when the Patriots beat Buffalo, 37-16. He is the only NFL quarterback with 100 wins in a stadium. He now has 109 wins at Gillette Stadium. John Elway is second with 95 wins at Mile High Stadium.

#### HOME FIELD ADVANTAGE II

Brady is 79-8 overall at home in the regular season since 2007. That is equal to or more than the win total that five teams have (home and away) combined during that span.

Team	Wins Since 2007
Tampa Bay	
Los Angeles Rams	72
Oakland	
Jacksonville	
Cleveland	

#### HOME COOKIN'

Tom Brady is second behind Drew Brees for most career touchdown passes in a single stadium in NFL history.

Player	Team	Stadium TD Pa	isses
Drew Brees	New Orleans	Mercedes-Benz Superdome	254
Tom Brady	New England	Gillette Stadium	249
Brett Favre	GB/MIN	Lambeau Field	214

## ROAD WINNER

The win over Denver on Nov. 12, 2017 was Brady's 86th road victory, passing Peyton Manning for the most in NFL history. Brady now has 93 career road wins.

# TOM TERRIFIC IN DECEMBER

Brady is 60-13 (.822) in December, the second-highest winning percentage in December among quarterbacks in the Super Bowl era with at least 20 starts. Roger Staubach is first (17-3, .850). Brady's 60 December wins are the most in NFL history, followed by the 52 by Brett Favre and the 49 by Peyton Manning. Additionally, Brady is 32-4 all-time in December at Gillette stadium.

# **UNDEFEATED AGAINST 5**

Brady is undefeated against five teams – Atlanta (5-0), Chicago (5-0), Minnesota (5-0), Dallas (4-0) and Tampa Bay (4-0). Brady is most successful against Buffalo, with a 30-3 career record and the non-divisional team he has beaten the most is Indianapolis (11-3).

# **BRADY BEATS BUFFALO**

Brady's 30 wins against Buffalo are most ever by a quarterback against a single team.

#### MOST WINS BY A STARTING QUARTERBACK AGAINST AN OPPONENT (REGULAR SEASON ONLY)

Tom Brady	30 wins against Buffalo
Tom Brady	27 wins against N.Y. Jets
Brett Favre	
Tom Brady	23 wins against Miami
Brett Favre	23 wins against Chicago
Ben Roethlisberger	. 23 wins against Cincinnati

# **MOST INTER-CONFERENCE WINS**

Tom Brady has the most wins in inter-conference games since 1970.

#### **MOST WINS IN INTER-CONFERENCE GAMES SINCE 1970**

Tom Brady	
Peyton Manning	
Brett Favre	
Ben Roethlisberger	
Dan Marino	

# **ALL-TIME LEADER IN TOTAL TDS**

Brady set the NFL record for all-time touchdown passes (including playoffs) with his three-touchdown performance at Miami (12/09/18). He is one of four quarterbacks with 500 career regular-season touchdown passes and has the most touchdown passes with one team.

### ALL-TIME TOUCHDOWN PASS LEADERS (INCLUDING PLAYOFFS)

			Ισται	regular	
Player	Years	Team(s)	TD	Season	Playoffs
Tom Brady	2000-Present	New England	595	522	73
Peyton Manning	1998-2015	IND/DEN	579	539	40
Drew Brees	2001-present	SD/NO	555	522	33
Brett Favre	1991-2010	ATL/GB/NYJ/MIN	552	508	44

#### MOST TOUCHDOWN PASSES WITH ONE TEAM (INCLUDING PLAYOFFS)

			Total	Regular	
Player	Years	Team(s)	TD	Season	Playoffs
Tom Brady	2000-present	New England	595	522	73
Brett Favre	1992-2007	Green Bay	481	442	39
Drew Brees	2006-present	New Orleans	473	442	31
Dan Marino	1983-99	Miami	452	420	32
Peyton Manning	1998-2010	Indianapolis	428	399	29

#### MOST CAREER TOUCHDOWN PASSES (REGULAR SEASON ONLY)

Peyton Manning	
Tom Brady	
Drew Brees	
Brett Favre	508
Dan Marino	420

# 70,000 YARDS

Tom Brady became the fourth quarterback to reach 70,000 regular-season passing yards against Pittsburgh (12/16/18).

	Player	Team(s)	Passing Yards
	1. Drew Brees	SD/NO	74,845
	2. Peyton Manning	IND/DEN	71,940
100	3. Brett Favre	GB/NYJ/MIN	71,838
V FR 3	4. Tom Brady	New England	
	5. Dan Marino	Miami	61,361
	6. Ben Roethlisberger	Pittsburgh	56,545
8 /	7. Eli Manning	N.Y. Giants	
	8. Philip Rivers	SD/LAC	55,282
	9. John Elway	Denver	51,475
March 1	10. Warren Moon	HOU/MIN/SEA/	KC49,325



# **FIRST IN PASSING YARDS**

Brady became the all-time NFL leader in total passing yards (regular season and playoffs) in the victory at the New York Jets on Nov. 25, 2018.

#### NFL ALL-TIME LEADERS FOR PASSING YARDS (INCLUDING PLAYOFFS)

Tom Brady	
Drew Brees	
Peyton Manning	,
Brett Favre	

# **FIRST IN TOTAL YARDS**

Brady sits first all-time in NFL history in the category of combined passing, rushing and receiving yards in the regular season and playoffs.

# NFL ALL-TIME LEADERS FOR TOTAL YARDS

(INCLUDING PLATOFFS)		
Tom Brady		
Drew Brees		
Peyton Manning		
Brett Favre		
Dan Marino	65,953	

# **THIRD-HIGHEST QB RATING**

Brady owns the third-highest QB rating in NFL history.

## **HIGHEST QB RATING IN NFL HISTORY**

Player	Team(s)	Years	Rating
Aaron Rodgers	Green Bay	2005-19	103.1
Russell Wilson	Seattle	2012-19	100.6
Tom Brady	New England	2000-19	97.8
Drew Brees	SD/NO	2001-19	97.7
Tony Romo	Dallas	2004-16	97.1
Steve Young	TB/SF	1985-99	96.8
Peyton Manning	IND/DEN	1998-2015	96.5
Philip Rivers	SD/LAC	2004-19	95.7

# **BRADY 300-YARD GAMES**

Brady has 88 NFL games with 300 or more yards passing and the Patriots are 73-15 in those games. He is one of three players with at least 80 300-yard games.

#### NFL QUARTERBACK 300-YARD PASSING GAMES

Drew Brees	116
Peyton Manning	93
Tom Brady	88
Philip Rivers	63
Dan Marino	63
Brett Favre	62

Brady had a career-best 11 300-yard games in 2011, tied for thirdmost in NFL history behind Drew Brees (13 in 2011) and Peyton Manning (12 in 2013).

# 6,000 COMPLETIONS

Brady became the fourth NFL player to reach 6,000 completions in the 2018 regular-season finale vs. N.Y. Jets on Dec. 30, 2018.

# MOST PASS COMPLETIONS IN NFL HISTORY

Drew Brees	6,621	
Brett Favre	6,300	
Peyton Manning	6,125	
Tom Brady	6,048	
Dan Marino	4,967	

# FOUR 35-TD SEASONS

Brady, who led the NFL with 36 touchdowns in 2015, is one of four NFL quarterbacks with at least 35 touchdowns passes in four different seasons.

# MOST 35+ TOUCHDOWNS SEASONS IN NFL HISTORY

Tom Brady	4 (2007-50, 2010-36, 2011-39, 2015-36)
Peyton Manning	
Drew Brees	
Aaron Rodgers	
Brett Favre	

# **SEVEN 30-TD SEASONS**

Brady has logged seven 30-touchdown seasons. The only other Patriots quarterback to have a 30-touchdown season is Vito "Babe" Parilli in 1964 when he led the AFL with 31. Brady is one of four quarterbacks in NFL history to have 30 or more touchdown passes in at least seven seasons and one of six quarterbacks in NFL history with three or more straight seasons with 30 or more touchdowns.

MOST SEASO TOUCHDO	NS WITH 30+ VN PASSES
Player	30-TD Seasons
Drew Brees	10
Brett Favre	9
Peyton Manning.	9
Tom Brady	7
Aaron Rodgers	6
Philip Rivers	6
Dan Marino	4
Tony Romo	4

#### CONSECUTIVE 30 TOUCHDOWN SEASONS

<b>Player Consec</b>	. 30-TD Seasons
Drew Brees	9 (2008-16)
Brett Favre	
Peyton Manning	5 (2009-10, 12-14)
Tom Brady	3 (2010-12)
Dan Marina	2 (1004 00)
Dall Maillo	3 (1984-86)

# **ECLIPSING 3K**

Brady reached 3,000 passing yards for the 16th time in 2018.

#### **MOST 3,000-YARD SEASONS**

18
16
16
16
14
13
13
13

# 4,000-YARD SEASONS

Brady reached 4,000 yards passing for the 10th time in 2018.

#### **ALL-TIME 4,000-YARD PASSING SEASONS**

Peyton Manning	
Drew Brees	
Tom Brady	10
Philip Rivers	
Matt Ryan	8

## PATRIOTS TOP PASSING YARD SEASONS

Player	Year	Yards
Tom Brady	2011	5,235
Tom Brady	2012	4,827
Tom Brady	2007	4,806
Tom Brady	2015	4,770
Tom Brady	2017	4,577
Drew Bledsoe		
Tom Brady	2009	4,398
Tom Brady	2018	4,355
Tom Brady	2013	4,343
Tom Brady	2005	4,110
Tom Brady	2014	4,109
Drew Bledsoe		



# A GOOD RATIO

Brady ranks first in touchdown-to-interception ratio among quarterbacks with 400 career touchdown passes. He ranks third in TD-to-INT ratio overall, behind only Aaron Rodgers (4.326) and Russell Wilson (3.19).

#### BRADY TOPS 400 CLUB IN TD/INT RATIO (NFL ALL-TIME RANK IN PARENTHESES)

Player	Touchdowns	Interceptions	Ratio
Tom Brady	522 (2t)	171 (46)	3.05 (3)
Peyton Manning	539 (1)	251 (9)	2.15 (8)
Drew Brees	522 (2t)	234 (15t)	2.20 (7)
Dan Marino	420 (5)	252 (8)	1.67 (25)
Brett Favre	508 (4)	336 (1)	1.51 (38)

# **ELITE COMPANY**

Brady (269 regular-season starts and 40 playoff starts) and Pro Football Hall of Famer Jerry Rice (284 regular-season starts and 29 playoff starts) are the only NFL players with at least 200 regular-season starts and at least 25 playoff starts.

# **MOST STARTS UNDER ONE HC**

Brady made his 185th career start at Carolina on Nov. 18, 2013, all under Bill Belichick. It is the most starts by a quarterback under one head coach in NFL history. Brady passed Dan Marino, who had 184 career starts under head coach Don Shula. Brady now has 269 career starts under Belichick.

# FRANCHISE ALL-TIME LEADING PASSER

		ATT	СОМР	YDS
Tom Brady	2000-19	9,439	6,048	71,119
Drew Bledsoe	1993-01	4,518	2,544	29,657
Steve Grogan	1975-90	3,593	1,879	26,886

# **MOST GAMES & STARTS IN PATRIOTS HISTORY**

Brady passed Bruce Armstrong at Dallas (10/11/15) with his 213th game played in a Patriot uniform. Brady (270) also became the second New England Patriot to start in at least 200 games. Armstrong started in 212 games during his career.

Player	Games
Tom Brady	271
Bruce Armstrong	
Julius Adams	206

### **SECOND-MOST STARTS AT QB**

Brady passed Peyton Manning in 2018 for the second-most starts among all NFL quarterbacks.

#### MOST STARTS BY AN NFL QUARTERBACK

Player	Team(s)	Starts
Brett Favre	GB/NYJ/MIN	298
Tom Brady	New England	
Drew Brees	SD/NO	
Peyton Manning	IND/DEN	
Dan Marino	Miami	240
Fran Tarkenton	MIN/NYG	239
Eli Manning	N.Y. Giants	232
John Elway	Denver	231
	Pittsburgh	
Vinny Testaverde	TB/CLE/BAL/DAL/CAR	214
Philip Rivers	LA Chargers	210
Warren Moon	HOU/MIN/SEA/KC	203

# **300 CLUB**

Brady played in his 300th game overall vs. Tennessee (11/11/18), joining Brett Favre (326) as the only other quarterback to appear in 300 career games.

# MOST GAMES PLAYED BY AN NFL QUARTERBACK

(INCLUDING PLAYOFFS)			
Player	Team(s)	Games	
Brett Favre	GB/NYJ/MIN		
Tom Brady	New England		
Peyton Manning	IND/DEN		

# **PLAYER OF THE WEEK HONORS**

Brady has earned an NFL-record 30 Player of the Week honors after winning the award in Weeks 2, 3 and 10 of the 2017 season. Brady has earned at least three POW awards in one season five times (2007, 09, 11, 12 and 17). Brady was also named Offensive Player of the Month for November in 2017. It was his 10th Player of the Month award, also the most in NFL history. Peyton Manning is second with eight.

#### CAREER PLAYER OF THE WEEK AWARDS

Player	Years	Team(s)	<b>POW Awards</b>
Tom Brady	2000-18	New England	30
Peyton Manning	1998-2015	IND/DEN	27
Dan Marino	1983-1999	Miami	18
Brett Favre	1991-2010	GB/NYJ/MIN	16
John Elway	1983-1998	Denver	15

# **6 TD PERFORMANCES**

Brady has thrown six touchdown passes in a game twice and is one of nine NFL players to have done so. Brady threw six touchdowns at Miami (10/21/07) and vs. Tennessee (10/18/09).

#### NFL PLAYERS WITH AT LEAST TWO 6+TD GAMES

Player	Team(s)	6+ TD Games
Peyton Manning	IND/DEN	3 (one 7-TD and two 6-TD games)
George Blanda	Houston	two 7-TD games
Y.A. Tittle	N.Y. Giants	2 (one 7-TD and one 6-TD game)
Drew Brees	New Orleans	2 (one 7-TD and one 6-TD game)
Tom Brady	New England	2
Charley Johnson	St. Louis Cardinals	2
Ben Roethlisberger	Pittsburgh	2
Aaron Rodgers	Green Bay	2
Patrick Mahomes	Kansas City	2

# **MOST 5 TD PERFORMANCES**

#### MOST CAREER GAMES WITH FIVE TOUCHDOWN PASSES

Player	Team(s)	5-TD Games
Drew Brees	SD/NO	10
Peyton Manning	IND/DEN	9
Tom Brady	New England	l6
Dan Marino	Miami	6
Ben Roethlisberger	Pittsburgh	6



# **29 CAREER 4-TD GAMES**

Brady has thrown four or more touchdowns 29 times - 23 four-touchdown games, four five-touchdown games and two six-touchdown games. The Patriots are 28-1 when Brady throws four or more touchdown passes.

#### MOST GAMES WITH 4+ TOUCHDOWN PASSES

Player	Team(s)	4+ TD Games
Peyton Manning	IND/DEN	
	SD/NO	
Tom Brady	New England	
	GB/NYJ/MIN	

#### MOST GAMES WITH 4+ TDS AND NO INTERCEPTIONS

Player	Team(s)	Games
Tom Brady	New England	
Drew Brees	SD/NO	23
Peyton Manning	IND/DEN	18

# 300 YARDS, 4 TDS & 0 INTS

Brady had his 15th NFL game with 300 yards, four touchdowns and no interceptions vs. Houston (09/24/17), second in NFL history to the 20 such games by Drew Brees.

# 3 TD & 0 INTS

Brady has 58 games with at least three touchdowns and no interceptions. The Patriots are 55-3 (.948) in such games.

# MOST GAMES WITH THREE TDS & ZERO INTS

Player		Games with 3+ TD/0 INT		
Tom Brady	New England.			
Peyton Manning	IND/DEN			

# **AIRING IT OUT**

#### BEST NFL RECORDS FOR A QB WITH 50 OR MORE PASS ATTEMPTS (INCLUDING PLAYOFFS)

Player	Team(s)	Record	
Tom Brady	New England	<b>19-9 (6-2</b> in postseason)	
Dan Marino	Miami		
Drew Brees	SD/NO		
Pevton Manning	IND/DEN		

# SECOND FOR ATTEMPTS BETWEEN INTS

Brady attempted 358 consecutive regular-season passes without an interception, a streak spanning from Oct. 17, 2010-Sept. 1, 2011. Brady eclipsed Bernie Kosar's record on Dec. 26, 2010, at Buffalo. The record was broken by Aaron Rodgers in 2018.

#### MOST CONSECUTIVE PASS ATTEMPTS WITHOUT AN INTERCEPTION

Player	Team	Season(s)	Att
Aaron Rodgers	Green Bay	2018	402
Tom Brady	New England	2010-11	358
Alex Smith	Kansas Čity	2015	312
Bernie Kosar	Cleveland	1990-91	308
Drew Brees	New Orleans	2015-16	305

#### **TOWERING TD PASSES**

Brady has thrown 44 touchdown passes of 50-plus yards, tied for fourth-most in NFL history.

# MOST TD PASSES OF 50-PLUS YARDS

Team(s)	50+ Yard TD Passes
. Baltimore	51
. IND/DEN	
. MIN/NYĞ	
. SD/NO	
. GB/NYJ/MIN	
	. Baltimore . SD/LAR/GB/HOU . IND/DEN . New England 

# **72 DIFFERENT TARGETS**

Brady moved past Vinny Testaverde for the most TD targets by a quarterback in NFL history with 72 different targets

# MOST TOUCHDOWN TARGETS BY

	Team(s)	<b>TD Targets</b>	
Tom Brady	New England		
	TB/CLE/BAL/̈́DAL/CAR		
Steve DeBerg	SF/DEN/TB/KC/ATL	62	

# **40 YEAR-OLD QBS IN REGULAR SEASON**

Brady is one of 14 other quarterbacks since the 1970 merger to start an NFL game past the age of 40. The oldest player to attempt a pass in a game was George Blanda at age 48 as a member of the Oakland Raiders in the final game of his career on Dec. 21, 1975. Blanda finished with one completion on three attempts for 11 yards. Brady is the fourth Patriots player to play at 40 or older, joining Doug Flutie (43 in 2005), Vinny Testaverde (43 in 2006) and Junior Seau (40 in 2009).

#### 40 YEAR OLDS TO START AT QB SINCE 1970

Player/Team	Age at Last Start	Date of Last Start
Steve DeBerg/ATL	44 years, 9 mos.	10/25/1998 at NYJ
Warren Moon/KC	44 years, 0 mos.	11/26/2000 at SD
Vinny Testaverde/CAR	44 years, 0 mos.	12/9/2007 at JAX
Doug Flutie/SD	42 years, 2 mos.	01/02/2005 vs. KC
Tom Brady/NE	42 years, 1 mos.	09/15/2019 at MIA
Earl Morrall/MIA	41 years, 6 mos.	12/01/1975 vs. NE
Brett Favre/MIN	41 years, 2 mos.	12/20/2010 vs. CHI
Drew Brees/NO	40 years, 7 mos.	09/15/2019 at LAR
Len Dawson/KC	40 years, 5 mos.	12/07/1975 vs. SD
Vince Evans/OAK	40 years, 5 mos.	12/03/1995 vs. KC
Johnny Unitas/SD	40 years, 5 mos.	10/07/1973 at PIT
Matt Hasselbeck/IND	40 years, 3 mos.	12/27/2015 at MIA
Sonny Jurgensen/WAS	40 years, 3 mos.	12/15/1974 vs. CHI
Brad Johnson/DAL	40 years, 1 mos.	11/02/2008 at NYG
*In NFL history, 13 other QBs	aged 40+ have started	at least one game.

# STARTING QUARTERBACKS AT AGE 40-OR-OLDER

	<b>NFL HISTO</b>	RY	
Player	W-L	TD-INT	Rating
Tom Brady	26-8	66-19	101.5
Brett Favre	13-12	36-25	90.2
Warren Moon	11-14	37-25	80.4
Vinny Testaverde	8-17	24-32	72.3
Matt Hasselbeck	5-3	9-5	84.0
Doug Flutie	3-3	10-4	80.4
Sonny Jurgensen	3-1	11-5	94.5
Charlie Conerly	2-1	7-6	61.8
Earl Morrall	2-0	6-6	74.2
Len Dawson	1-4	5-4	90.0
Vince Evans	1-2	6-8	71.5
Brad Johnson	1-2	2-5	50.5
Johnny Unitas	1-3	3-7	40.0
Steve DeBerg	0-1	3-1	80.4
Drew Brees	1-1	2-2	94.8

Brady led the Patriots to their ninth win of the season in the victory over Miami on Nov. 26, 2017, the most ever by a 40-year-old quarterback in the Super Bowl era. Brady has the most TDs in a season by a 40-year-old QB with 32 in 2017 and 29 in 2018.

Brady led the NFL with 4,577 yards passing in 2017 to become the oldest quarterback to lead the NFL in passing.

#### **MOST PASSING YARDS BY A PLAYER AT AGE 40**

<b>Player</b> Tom Brady		<b>Yards</b> 4.577
Tom Brady		
Warren Moon		
Vinny Testaverde	2004	
Brett Favre		

#### STATS BY AGE

In 20's: 96 GP, 70-24, 61.9 comp %, 21,564 yards, 147 TDs, 78 INT, 1.88 TD/INT ratio In 30's: 141 GP, 113-28, 64.9 comp %, 40,018 yards, 309 TDs, 74 INT, 4.18 TD/INT ratio In 40's: 34 GP, 26-8, 66.2 comp %, 9,537 yards, 66 TDs, 19 INT, 3.47 TD/INT ratio



# **MISTAKE-FREE FOOTBALL**

Brady set an NFL record from 2010-11 with 11 consecutive starts without throwing an interception. He went 358 consecutive pass attempts without throwing a pick.

#### BRADY'S MOST CONSECUTIVE STARTS WITHOUT AN INT.

Player	Consec. Starts Without an INT	Dates
Tom Brady	11*	10/24/10-01/02/11
Tom Brady	6	12/18/16-10/05/17
*NFL Record		

#### **BRADY'S CONSECUTIVE PASSES WITHOUT AN INTERCEPTION**

Player	Consec. Passes Without an INT	Dates
Tom Brady	358	10/17/10-09/12/11
Tom Brady	264	12/12/16-10/05/17
Tom Brady	201	10/14/12-12/02/12
Tom Brady	196	12/21/14-10/18/15
Tom Brady	190	09/16/12-10/14/12

# ANOTHER MILESTONE FOR BRADY

Brady reached 1,000 yards rushing in his 265th game vs. Minnesota on Dec. 2, 2018, the most games in NFL history that it has taken a player to reach the milestone. Before Brady, Y.A. Tittle held the record with 1,000 yards rushing in his 161st NFL game. Tittle finished his NFL career with 999 yards rushing.

#### PATRIOTS QB LEADING RUSHERS

Steve Grogan	2,176
Tom Brady	.1,004
Babe Parilli	949

## THE BRADY SIX

Brady was the seventh guarterback selected in the 2000 NFL Draft.

#### **QUARTERBACKS TAKEN IN THE 2000 NFL DRAFT**

Rd	Pick	Player	Taken By
1	18	Chad Pennington	N.Y. Jets
3	65	Giovanni Carmazzi	San Francisco
3	75	Chris Redman	Baltimore
5	163	Tee Martin	Pittsburgh
6	168	Marc Bulger	New Orleans
6	183	Spergon Wynn	Cleveland
6	199	Tom Brady	New England

# **BRADY SINGLE-SEASON NOTES**

#### BRADY HAD LOW INT PCT.

Brady threw just two interceptions in 432 pass attempts in 2016 for an interception rate of 0.46, fifth-best in a single season. QB Brian Hover set the NFL record in 2016 with Chicago by attempting 200 passes without an interception.

#### NFL INTERCEPTION PERCENTAGE (MINIMUM 150 ATTEMPTS)

Player	Team	Year	ATT-INT	Int. Pct.
Brian Hoyer	Chicago	2016	200-0	0.00
Aaron Rodgers	Green Bay	2018	597-2	0.30
Damon Huard	Kansas City	2006	244-1	0.41
Josh McCown	Chicago	2013	224-1	0.45
Tom Brady	New England	2016	432-2	0.46
David Garrard	Jacksonville	2005	168-1	0.60
Nick Foles	Philadelphia	2013	317-2	0.63
Joe Ferguson	Buffalo	1976	151-1	0.66
Sam Bradford	Minnesota	2016	519-4	0.77
Tom Brady	New England	2010	492-4	0.81
Dak Prescott	Dallas	2016	459-4	0.87
Steve DeBerg	Kansas City	1990	444-4	0.90
Sam Bradford	Minnesota	2016	552-5	0.90

#### **50 TD PASSES**

Brady threw a then NFL-record 50 touchdown passes in 2007.

#### **QUARTERBACKS WITH 45 OR MORE TOUCHDOWN** PASSES IN A SEASON

Player	Team	Year	TD Passes
Peyton Manning	Denver	2013	55
Patrick Mahomes	Kansas City	2018	50
Tom Brady	New England	2007	50
Peyton Manning	Indianapolis	2004	49
Dan Marino	Miami	1984	48
Drew Brees	New Orleans	2011	46
Aaron Rodgers	Green Bay	2011	45

#### SINGLE SEASON PASSING LEADERS

Brady owns 10 of the 12 4,000-yard passing seasons in Patriots historv.

## PATRIOTS TOP PASSING YARDS/SEASON

Player	Year	Yards
Tom Brady		5,235
Tom Brady		4,827
Tom Brady	2007	
Tom Brady		4,770
Tom Brady		4,577
Drew Bledsoe	1994	
⊺om Brady	2009	
Tom Brady		
Drew Bledsoe		

#### **PASSING YARD PACE**

Brady owns one of the 11 5,000-yard passing seasons in NFL history.

## MOST PASSING YARDS IN A SEASON

Player	Team	Year	Yards
Peyton Manning	Denver	2013	5,477
Drew Brees	New Orleans	2011	5,476
Tom Brady	New England	2011	5,235
Drew Brees	New Orleans	2016	5,208
Drew Brees	New Orleans	2012	5,177
Drew Brees	New Orleans	2013	5,162
Ben Roethlisberger	Pittsburgh	2018	5,129
Patrick Mahomes	Kansas City	2018	5,097
Dan Marino	Miami	1984	5,084
Drew Brees	New Orleans	2008	5,069
Matthew Stafford	Detroit	2011	5,038

#### **CAREER HIGH COMPLETIONS**

Brady threw for a career-high 402 completions in 2015. His previous best was 401 completions in 2011 and 2012. Brady (3) joined Drew Brees (9), Matt Ryan (5) and Peyton Manning (3) for the most seasons with 400 completions.

#### **BEST TD/INT RATIO IN NFL HISTORY**

Brady threw 28 touchdown passes and just two interceptions in 2016 for an NFL-best single-season TD/INT ratio of 14.0.

#### **BEST SINGLE-SEASON TD/INT RATIO IN NFL HISTORY** (MINIMUM OF 20 TD PASSES)

Player	Team	Year	TD/INT	Ratio
Tom Brady	New England	2016	28/2	14.00
Nick Foles	Philadelphia	2013	27/2	13.50
Aaron Rodgers	Green Bay	2018	25/2	12.50
Tom Brady	New England	2010	36/4	9.00
Aaron Rodgers	Green Bay	2014	38/5	7.60
Aaron Rodgers	Green Bay	2011	45/6	7.50
Tom Brady	New England	2007	50/8	6.25



# **BRADY SINGLE GAME NOTES**

#### 300 IN A HALF

Brady had his fifth 300-yard half and his second 300-yard first half after throwing for 302 yards in the first half at New Orleans (09/17/17).

Yards	Game	Half
367	vs. San Francisco (12-16-12)	2nd half
345	vs. Tennessee (10-18-09)	1st half
323	vs. Cleveland (12-08-13)	2nd half
306	at Miami (9-12-11)	2nd half
302	at New Orleans (9-17-17)	1st half

#### SINGLE-GAME RECORDS

Tom Brady owns the top-five single-game passing yardage performances in New England Patriots history.

#### MOST PASSING YARDS IN A GAME IN PATRIOTS HISTORY

Player	Date	Орр	Att	Cmp	Yds	TD	Int
Tom Brady	09/12/11	MIA	48	32	517	4	1
Tom Brady	09/20/15	BUF	59	38	466	3	0
Tom Brady	09/17/17	NO	39	30	447	3	0
Tom Brady	12/16/12	SF	65	36	443	1	2
Tom Brady	11/03/13	PIT	33	23	432	4	0
Drew Bledsoe	11/13/94	MIN	70	45	426	3	0
Drew Bledsoe	11/23/98	MIA	54	28	423	2	2
Tom Brady	09/18/11	SD	40	31	423	3	0

#### SPREADING THE WEALTH

Brady has completed passes to 10 different receivers 10 times in his career, most recently in a win at Buffalo (10/12/14).

#### **BRADY HANGS 50**

Brady and the Patriots knocked off Jacksonville, 51-17, on Sept. 27, 2015, the eighth time New England has scored at least 50 points in a game started by Brady, the most by a quarterback in NFL history. Pro Football Hall of Famer Len Dawson (6) is second. Brady's eight 50-point games are more than 20 current teams have in their entire history.

Date	Opponent	Score
10/28/07	vs. Washington	52-7
11/18/07	at Buffalo	56-10
10/18/09	vs. Tennessee	
09/30/12	at Buffalo	52-28
11/18/12	vs. Indianapolis	59-24
11/03/13	vs. Pittsburgh	55-31
10/26/14	vs. Chicago	51-23
09/27/15	vs. Jacksonville	51-17

## **BRADY THE PASS CATCHER**

Brady caught a 6-yard pass from WR Julian Edelman vs. Tennessee (11/11/18), joining WR Jerry Rice as the only 41-year olds in NFL history with a reception.

# **50-YARD DOUBLE DOWN**

Brady has thrown at least two 50-yard passes in the same game 12 times in his career. His career best came in 2009 with three 50-yard strikes in one game.

### BRADY'S GAMES WITH AT LEAST TWO 50-YARD PASSES

#### 10/9/05 @ ATLANTA

55t (3Q) Bethel Johnson 51 (1Q) Deion Branch

#### 1/14/06 @ DENVER \*AFC DIVISIONAL PLAYOFF ROUND

73 (4Q) Deion Branch 51 (2Q) Andre' Davis

#### 12/31/06 @ TENNESSEE

62t (3Q) Reche Caldwell 52 (1Q) Corey Dillon

#### 12/9/07 VS. PITTSBURGH

63t (2Q) Randy Moss 56t (3Q) Jabar Gaffney >Flea-flicker w/R. Moss

#### 11/15/09 @ INDIANAPOLIS

63t (2Q) Randy Moss 55 (1Q) Randy Moss

#### 12/06/09 @ MIAMI

58t (1Q) Randy Moss 58 (2Q) Wes Welker 81t (3Q) Sam Aiken

## 11/22/12 @ NY JETS

83t (2Q) Shane Vereen 56t (2Q) Julian Edelman

#### 11/03/13 VS. PITTSBURGH

57 (2Q) Danny Amendola 81t (4Q) Aaron Dobson

#### 11/15/15 @ NEW YORK GIANTS

76t (4Q) Rob Gronkowski 54 (4Q) Brandon LaFell

#### 10/30/16 @ BUFFALO

53t (1Q) Chris Hogan 53t (2Q) Rob Gronkowski

**12/04/16 VS. BALTIMORE** 61 (2Q) James White

79t (4Q) Chris Hogan

#### 11/19/17 @ OAKLAND 52 (2Q) Brandin Cooks

64t (3Q) Brandin Cooks

# TOM BRADY PLAYOFF NOTES

# **TOPS IN POSTSEASON STATS LISTS**

Tom Brady owns many NFL postseason records, including touchdowns passes (73), passing yards (11,179), completions (1,005), wins (30) and 300-yard games (16).

#### NFL ALL-TIME LEADERS: POSTSEASON TOUCHDOWN PASSES

Player	Team(s)	TDs
Tom Brady	New England	73
Joe Montana	SF/KC	45
Brett Favre	GB/MIN	44
Peyton Manning	IND/DEN	
Aaron Rodgers	Green Bay	
Drew Brees	SD/NO	
Dan Marino	Miami	32

#### NFL ALL-TIME LEADERS: POSTSEASON TD PASSES, SINGLE GAME

Player	Team	Game	TDs
Tom Brady	. NE	AFC-D: NE vs. DEN (01/14/12)	6
Daryle Lamonica.	OAK	AFC-D: OAK vs. HOU (12/21/69).	6
Steve Young	SF	SB: SF vs. SD (01/30/95)	6

#### NFL ALL-TIME LEADERS: POSTSEASON COMP. PCT., SINGLE GAME

Player	Team	Game	Comp PCT.
Tom Brady	NE	AFC-D: NE vs. JAX (01/12/08)	92.9 (26-28)
Phil Simms	NYG	SB: NYG vs. DEN, (01/26/87)	88.0 (22-25)
Kurt Warner	ARZ	NFC-WC: ARI vs. (02/01/09)	87.9 (29-33)

#### **NFL ALL-TIME LEADERS: POSTSEASON PASSING YARDS**

Player	Team(s)	YDs
Tom Brady		
Peyton Manning	IND/DEN	
Brett Favre	GB/MIN	5,855
Joe Montana	SF/KC	5,772
Ben Roethlisberger	Pittsburah	5.256

#### **NFL ALL-TIME LEADERS: POSTSEASON COMPLETIONS**

Player	Team(s)	Completions
Tom Brady	New England.	1,005
Peyton Manning	IND/DEN	
Brett Favre	GB/MIN	
Joe Montana	SF/KC	

#### **MOST 300-YARD PASSING GAMES, POSTSEASON HISTORY**

	• •	300-Yd Games
Tom Brady	New England	16
Peyton Manning	IND/DEN	9
Drew Brees	SD/NO	8
Aaron Rodgers	Green Bay	6
Joe Montana	SF/KC	6
Kurt Warner	STL/ARZ	6
Dan Fouts	San Diego	5
Ben Roethlisberger	r Pittsburgh	5

#### NFL ALL-TIME LEADERS: POSTSEASON TD PASSES, CONSECUTIVE GAMES

Player	Team(s)	Games
Brett Favre	GB/MIN	20 (1995-2009)
Tom Brady	New England .	
Drew Brees	SD/NO	15 (2005-present)

#### **QBS WITH MORE THAN THREE SUPER BOWL VICTORIES**

Player	Team	Wins
Tom Brady	New England	6
Terry Bradshaw	Pittsburgh	4
Joe Montana	San Francisco	4

#### PLAYERS WITH MULTIPLE SUPER BOWL MVP AWARDS

Player	Team	<b>MVP</b> s
Tom Brady	New England	4
	San Francisco	
Terry Bradshaw	Pittsburgh	2
Bart Starr	Green Bay	2
Eli Manning	N.Y. Giants	2

# **BRADY HAS MOST PLAYOFF WINS**

Tom Brady is the winningest quarterback in NFL playoff history among signal callers who have made at least 10 starts. For perspective, Pittsburgh (36), Dallas (35), Green Bay (34) and San Fransisco (31), are the only other NFL teams that have more playoff wins than Brady in their franchises' histories.

MOST PLAYOFF WINS BY STARTING QB IN NFL HISTORY			
Player	Team(s)	Playoff Wins	
Tom Brady	New England		
Joe Montana	SF/KC		
Terry Bradshaw	Pittsburgh		
John Elway	Denver		
Peyton Manning	IND/DEN		

#### HIGHEST PLAYOFF WIN PCT. BY STARTING QB IN NFL HISTORY (MINIMUM 10 STARTS)

Player	Team(s)	W	L	PCT.
Bart Starr	Green Bay	9	1	.900
Jim Plunkett	OAK/L.A. Raiders	8	2	.800
Tom Brady	New England	30	10	.750
Terry Bradshaw	Pittsburgh	14	5	.737
Troy Aikman	Dallas	11	4	.733
Joe Montana	SF/KC	16	7	.696
Kurt Warner	STL/ARZ	9	4	.692

#### **MOST PLAYOFF STARTS BY A QUARTERBACK IN NFL HISTORY**

Player	Team(s)	Starts
Tom Brady	New England	40
	IND/DEN	
Brett Favre	GB/MIN	24
Joe Montana	SF/KC	
John Elway	Denver	
	Pittsburgh	

# **BRADY IN THE SUPER BOWL**

Brady is the all-time leader in Super Bowl passing yards (2,576), completions (256), pass attempts (392) and touchdowns (18). Brady's start in Super Bowl LIII was his NFL-record ninth Super Bowl start, the most among all NFL players.

#### SUPER BOWL PASSING YARDS

Player	ATT	СМР	Yards
Tom Brady	392	256	2,838
Kurt Warner	132	83	1,156
Joe Montana	122	83	1,142
John Elway	152	76	1,128
Peyton Manning	155	103	1,001
Terry Bradshaw	84	49	932

#### **SUPER BOWL PASSING TOUCHDOWNS**

Player	Appearances	TDs
Tom Brady	9	18
Joe Montana		11
Terry Bradshaw		9
Roger Staubach		8
Kurt Warner		6

#### **SUPER BOWL STARTS BY A QUARTERBACK**

<b>Starting QB</b> Tom Brady	<b>Team(s)</b> NE	<b>Starts</b> 9	<i>Appearances</i> XXXVI, XXXVIII, XXXIX, XLII, XLVI, XLIX, LI, LII, LIII
John Elway Terry Bradshaw	DEN PIT	5 4	XXI, XXII, XXIV, XXXII, XXXIII IX, X, XIII, XIV
Jim Kelly	BUF	4	XXV, XXVI, XXVII, XXVIII
Peyton Manning Joe Montana	IND/DEN SF	4 4	XLI, XLIV, XLVIII, 50 XVI, XIX, XXIII, XXIV
Roger Staubach	DAL	4	VI, X, XII, XIII

# **BRADY SETS MARK FOR MOST SB WINS BY A PLAYER**

Brady has now won six Super Bowls, breaking a tie with Hall of Fame DL Charles Haley (5) as the only NFL player to play on six Super Bowl winning teams. Haley won two with San Francisco and three with Dallas. Bart Starr is the only other NFL quarterback with five NFL championships and two Super Bowls).



# TOM BRADY PLAYOFF NOTES

# **CONFERENCE KING**

The 2018 AFC Championship was Tom Brady's ninth conference title, the most conference titles for a quarterback in NFL history during the Super Bowl Era (since 1966). In Super Bowl LIII, Brady started in his ninth Super Bowl, while no other team has ever played in more than eight.

# MOST CONFERENCE CHAMPIONSHIPS BY A STARTING QUARTERBACK IN SUPER BOWL ERA

<b>STARTING QB</b> Tom Brady	<b>TEAM(S)</b> New England	# 9	<b>SEASONS</b> 2001, 03-04, 07, 11, 14, 16-18	<b>SUPER BOWL APPEARANCES</b> XXXVI, XXXVIII, XXXIX, XLII, XLVI, XLIX, LI, LII, LIII
John Elway	Denver	5	1986, 87, 89, 97-98	XXI, XXII, XXIV, XXXII, XXXIII
Terry Bradshaw	Pittsburgh	4	1974-75, 78-79	IX, X, XIII, XIV
Jim Kelly	Buffalo	4	1990-93	XXV, XXVI, XXVII, XXVII
Joe Montana	San Francisco	4	1981, 84, 88-89	XVI, XIX, XXIII, XXIV
Roger Staubach	Dallas	4	1971, 75, 77-78	VI, X, XII, XIII
Peyton Manning	IND/DEN	4	2006, 09, 13, 15	XLI, XLIV, XLVIII, 50
Troy Aikman	Dallas	3	1992-93, 95	XXXVII, XXXVIII, XXX
Bob Griese	Miami	3	1971-73	VI, VII, VIII
Ben Roethlisberger	Pittsburgh	3	2005, 08, 10	XL, XLIII, XLV
Fran Tarkenton	Minnesota	3	1973-74, 76	VII, IX, XI
Kurt Warner	STL/ARZ	3	1999, 2001, 08	XXXIV, XXXVI, XLIII

# **SUPER COMBINATION**

New England head coach Bill Belichick and quarterback Tom Brady won their ninth conference championship together in 2018. Three other coach/quarterback duos have qualified for four Super Bowls - Dallas' Tom Landry and Roger Staubach; Buffalo's Marv Levy and Jim Kelly; and Pittsburgh's Chuck Noll and Terry Bradshaw.

#### MOST CONFERENCE CHAMPIONSHIPS BY A HEAD COACH-QUARTERBACK TANDEM

Quarterback	Head Coach	Team (	Conf. Titles	SB Wins
Tom Brady	Bill Belichick	New England	9	6
Terry Bradshaw	Chuck Noll	Pittsburgh	4	4
Roger Staubach	Tom Landry	Dallas	4	2
Jim Kelly	Marv Levy	Buffalo	4	0

# **DIVISION TITLES**

Tom Brady added to his NFL record with his 16th division championship in 2018. Peyton Manning has the second-most with 12 division titles.

Quarterback	<b>Division Titles</b>
Tom Brady	16
Peyton Manning	12
Joe Montana	9
Brett Favre	8
Terry Bradshaw	7
John Elway	

# **MOST CONSECUTIVE DIVISION TITLES**

Tom Brady extended an NFL record by leading the Patriots to their 10th straight division title in 2018.

# MOST CONSECUTIVE DIVISION TITLES

Player	Team	Consec. Division Titles
Tom Brady	New England	10 (2009-18)
Terry Bradshaw	Pittsburgh	6 (1974-79)
Fran Tarkenton	Minnesota	

# **CONSECUTIVE COMPLETIONS IN SB HISTORY**

In Super Bowl XLVI, Brady completed a record 16 straight passes to set a new Super Bowl record. The previous record was held by Joe Montana, who had 13 straight completions in Super Bowl XXIV.

# **RECORD 13TH CONFERENCE CHAMPIONSHIP APPEARANCE**

Tom Brady extended his NFL-record to 13 conference championship game appearances in 2018. Gene Upshaw and George Blanda are second after playing in 10 conference championship games. Since 1970, there are only four other quarterbacks who have started at least six conference championship games: Joe Montana (7), John Elway (6), Roger Staubach (6) and Terry Bradshaw (6).

# **POSTSEASON GAMES RECORD**

Tom Brady has competed in 40 postseason games, most in NFL history. Brady has won 30 of those playoff games. He has more postseason wins than the next NFL quarterback has postseason appearances.

#### MOST POSTSEASON GAMES IN NFL HISTORY

Player	Team(s)	Postseason Games
Tom Brady	. New England	
Adam Vinatieri	NE/IND	
Jerry Rice	SF/OAK/SEA.	
Stephen Gostkowski.	New England	
D.D. Lewis	Dallas	
Peyton Manning	IND/DEN	

# **GOOD THINGS COME IN THREES**

Tom Brady has 11 career playoff games with three or more touchdowns, the most in the Super Bowl era. New England is 10-1 in those games.

# MOST 3-TOUCHDOWN PASS PLAYOFF GAMES

Tom Brady	11
Joe Montana	
Aaron Rodgers	7
Peyton Manning	6
Brett Favre	6



# WR ANTONIO BROWN

## LEAGUE LEADER

Since entering the NFL in 2010, Antonio Brown has recorded seven 1,000-yard receiving seasons, including an NFL-record six consecutive seasons from 2013-18 with at least 100-receptions and 1,200 yards. Brown leads the NFL in both yards and receptions since embarking upon his career, and is second with 74 touchdown receptions.

## **RECEIVING YARDS LEADERS SINCE 2010**

Player	<b>Receiving Yards</b>
Antonio Brow	111,263
Julio Jones	
Larry Fitzgerald	19,429
Demaryius Tho	mas9,329
A.J. Green	

### **RECEPTIONS LEADERS SINCE 2010**

Player	Receptions
Antonio Brown	841
Larry Fitzgerald	
Julio Jones	
Demaryius Thomas.	
Brandon Marshall	

## **MULTI-TD RECEPTION GAMES SINCE 2010**

Player	Receptions
Antonio Brown	
Rob Gronkowski	16
Dez Bryant	15
Jimmy Graham	15
Calvin Johnson	15
Jordy Nelson	15

#### **100-YARD RECEIVING GAMES SINCE 2010**

Receptions
50
42
37
36
33
33
33

# MOST DOUBLE-DIGIT RECEPTION GAMES SINCE 2010

Player	Receptions
Andre Johnson	
Antonio Brown	

#### **RECEPTIONS STREAK**

Antonio Brown has a streak of 129 games with at least one reception, second among all active players to the 229 game streak by Larry Fitzgerald of the Arizona Cardinals.

### TRIPLE-DIGIT RECEPTIONS

Brown is one of two NFL players with six seasons of 100 receptions, but the first to do so in six consecutive seasons. Brandon Marshall also had six 100-reception seasons. Brown has caught 100 pass in each season since 2013.

# **FB JAMES DEVELIN**

#### **DEVELIN FOUND THE END ZONE IN 2018**

FB James Develin notched the first two-touchdown game of his career vs. Minnesota on Dec. 2, 2018. He had a streak of three straight rushing attempts that resulted in touchdowns beginning with a 1-yard touchdown run at Tennessee on Nov. 11. Develin had one rushing touchdown in his first 74 games and finished with four in 2018 alone.

# WR JULIAN EDELMAN

### WHAT TO WATCH FOR IN 2019

• WR Julian Edelman enters 2019 second in NFL history with 115 postseason receptions, behind only Jerry Rice (151).

•Edelman is one of 15 NFL players with at least 1,000 career postseason receiving yards and his 1,412 postseason receiving yards are second all-time, behind the 2,245 postseason receiving yards by Jerry Rice.

•Edelman enters the 2019 season with six postseason 100-yard receiving

games, the most in New England history and tied with Michael Irvin for second all-time, behind the eight 100-yard games by Jerry Rice.

- Edelman enters the 2019 season tied for first with Troy Brown with eight punt returns in Super Bowl history.
- Edelman enters the 2019 season third all-time with 69 punt return yards in Super Bowl history, trailing only the 95 yards by John Taylor and 90 yards by Desmond Howard.
- Edelman enters the 2019 season with 1,986 punt return yards, third in team history to the 2,625 by Troy Brown and 2,055 by Irving Fryar.
   Edelman needs 14 punt return yards to become the third Patriots player with 2,000 punt return yards.

#### **2019 ACCOMPLISHMENTS**

- Edelman (509) became the fifth Patriots player to reach 500 career receptions with his 9-yard completion from QB Tom Brady in the season-opening win over Pittsburgh on Sept. 8. He entered the game with 499 career receptions and finished with six catches in the game.
- Edelman (5,524) moved past Ben Coates (5,471) into sixth place on the Patriots all-time receiving chart vs. Pittsburgh and now has 5,473 receiving yards He needs 254 yards to move into the top five in Patriots history.
- Edelman has moved him past Irving Fryar for fifth all-time on the New England all-purpose yards list.

MOST ALL-PURPOSE YAI	RDS IN PATRIOTS HISTORY
Player	All-Purpose Yards
Kevin Faulk	12,339
Stanley Morgan	11,468
Troy Brown	
Wes Welker	
Julian Edelman	
Irving Fryar	

## VERY RECEPTIVE

Julian Edelman has averaged 6.4 receptions per game since 2013, fifth-highest average in the NFL over that span.

Player	Team(s)	<b>Receptions Per Game</b>
Antonio Brown	.Pittsburgh/New Eng	gland7.5
Julio Jones	Atlanta	
Michael Thomas	New Orleans .	6.8
Odell Beckham Jr.	N.Y. Giants/Clevela	and 6.6
Julian Edelman	New England	6.4
Keenan Allen	L.A. Chargers.	6.0
Jarvis Landry	Miami/Cleveland	d6.0

# **PATRIOTS** OFFENSIVE NOTES

#### **CHIPPING IN WITH VERSATILITY**

Edelman had 37 yards passing, 28 yards rushing and 71 yards receiving in the Week 9 victory over Green Bay on Nov. 4, 2018. He did it for the second time vs. Pittsburgh on Sept. 8, 2019 with 32 yards passing, 8 yards rushing ad 83 yards receiving. The last Patriot to accomplish the feat was David Patten at Indianapolis on Oct. 21, 2001, with 60 yards passing, 29 yards rushing and 117 yards receiving.

#### **RECORD RETURNER**

Edelman set a franchise record with his fourth career punt return for a touchdown when he returned a punt 84 yards for a touchdown vs. Denver on Nov. 2, 2014. He also set a franchise record with a 94-yard punt returned for a touchdown vs. Miami (01/02/11). The previous longest punt return was an 89-yard touchdown return by Mike Haynes vs. Buffalo (11/07/76). Edelman also returned punts for touchdowns vs. Kansas City (11/21/11 - 72 yards) and vs. Indianapolis (11/18/12 - 68 yards).

# MOST PUNT RETURN TOUCHDOWNS/PATRIOTS CAREER

Player Punt Return Tl	
Julian Edelm	an4
Troy Brown	3
Irving Fryar	3
Mike Havnes	2

#### **MOST PUNT RETURN TOUCHDOWNS IN THE NFL SINCE 2010**

Player	Team(s)	Punt Return TDs
Devin Hester	CHI/ATL/BAL	7
Marcus Sherels	Minnesota	5
Darren Sproles	SD/NO/PHI	5
Julian Edelman	New England	4
Travis Benjamin	CLE/SD/LAC	4
	Pittsburgh/New England	
	Arizona	
Tyreek Hill	Kansas City	4
Dwayne Harris	DAL/NYG/OÁK	4

#### **NOT YOUR AVERAGE RETURNER**

Edelman has returned 177 punts for 1,986 yards during his career and is third in team history and tied for 17th in NFL history with an 11.2-yard average.

#### HIGHEST PUNT RETURN AVERAGE, PATRIOTS CAREER (MINIMUM 20 RETURNS)

Player	Years	Returns	Yards	<b>Average</b>	
Mack Herron	1973-75	74	888	12.0	
Carl Garrett	1969-72	43	487	11.3	
Julian Edelman	2009-present	177	1,986	11.2	
Wes Welker	2007-12	114	1,185	10.4	

#### **EDELMAN'S BIG RETURNS**

Edelman owns 13 career punt returns of 30 yards or more.

#### MOST 30-YARD PUNT RETURNS IN PATRIOTS HISTORY

Troy Brown	14
Julian Edelman	13
Irving Fryar	13
Mike Haynes	13

#### **BEST PUNT RETURN AVERAGE IN A SEASON**

Edelman has the two best punt return averages in a single season in New England history. In 2010, Edelman led the AFC and finished second in the NFL with a 15.3 punt return average. In 2015, he set a career-high with a 15.5 average.

#### PATRIOTS BEST PUNT RETURN AVERAGE/SEASON (MINIMUM 15 RETURNS)

Player	Year	PR Avg.
Julian Edelman	2012	
Julian Edelman	2010	15.3
Mack Herron		14.8
Troy Brown		

#### **RETURNS PILING UP**

Edelman is third in team history with 177 punt returns and 1,986 return yards.

## MOST PUNT RETURNS IN PATRIOTS HISTORY

Troy Brown	252
Irving Fryar	206
Julian Edelman	177
David Meggett	142
Wes Welker	114
Mike Haynes	111
MOST PUNT RETURN YARD	S IN F

NT DETLIDNI VA	DDC IN DAT	<b>RIOTS HISTORY</b>
NI REIURN IA	ARDS IN PAT	RICISHISICRI
Troy Brown	2,625	
Irving Fryar	2,055	
Julian Edelman	1,986	
David Meggett	1,438	
Wes Welker		

#### **TWO 1,000-YARD SEASONS**

Edelman had his second career 1,000-yard receiving season in 2016 after setting a single-season best with 1,106 yards. He joined Wes Welker (5), Rob Gronkowski (3), Randy Moss (3), Stanley Morgan (3) and Terry Glenn (2) as the only Patriots with at least two 1,000-yard seasons.

#### MOST 1,000 YARD SEASON/PATRIOTS HISTORY

Wes Welker	5
Rob Gronkowski	4
Stanley Morgan	3
Randy Moss	3
Julian Edelman	2
Terry Glenn	

#### **EDELMAN ECLIPSES 1,000 YARDS**

Edelman finished 2016 with 1,106 receiving yards. He became the 10th Patriots player to register a 1,000-yard season in 2013.

#### 1,000-YARD RECEIVING SEASONS IN PATRIOTS HISTORY

Player	Season	Yards
Wes Welker	2011	1,569
Randy Moss	2007	1,493
Stanley Morgan	1985	1,491
Wes Welker		
Wes Welker	2009	1,348
Rob Gronkowski		
Randy Moss		1.264
Troy Brown		
Rob Gronkowski		
Wes Welker		
Ben Coates	1994	1,174
Wes Welker	2008	1,165
Terry Glenn	1999	1,147
Terry Glenn	1996	1,132
Rob Gronkowski	2014	1,124
Julian Edelman		
Rob Gronkowski	2017	1,084
Brandin Cooks	2017	1,082
Julian Edelman	2013	1,056
Stanley Morgan	1981	1,029
Irving Fryar	1991	1,014
Harold Jackson		
Randy Moss	2008	1,008
Stanley Morgan	1979	1,002

#### **EDELMAN IN A RUSH**

Edelman has 50 rushing attempts for 373 yards, the most rushing attempts and rushing yards by a Patriots wide receiver in team history.

#### MOST RUSHING ATTEMPTS & RUSHING YARDS BY A PATRIOTS WIDE RECEIVER

Player	Rushes	Player Rus	hing Yards
Julian Edelman	50	Julian Edelman	
Cordarrelle Patterson.		Darryl Stingley	244
Irving Fryar	35	Cordarrelle Patterso	n 228
Troy Brown	29	Irving Fryar	188
Darryl Stingley		Troy Brown	178



#### ANOTHER TEAM RECORD

Edelman had a 47-yard run vs. Indianapolis (11/18/12). It is the longest run by a Patriots receiver, topping Troy Brown's 35-yard run vs. Tampa Bay on (09/03/00) and Terry Glenn's 35-yarder vs. Kansas City (12/04/00).

#### FROM STANDOUT QB TO WR

Edelman began his college football career with a year at the College of San Mateo (Calif.) before transferring to Kent State, where as a senior, he completed 56 percent of his passes (153-of-275 for 1,820 yards) with 13 touchdowns. He was also the leading rusher, gaining 1,551 yards on 215 attempts (an average of 7.5 yards per carry) and scoring 13 touchdowns. His offensive numbers broke Kent State's single-season record for total offense set by Joshua Cribbs in 2003.

Said head coach Bill Belichick on the versatility of Edelman: "He played the quarterback position in college at Kent State and all the positions really that he's played in the NFL – covering kicks, returning kicks, slot receiver, outside receiver, slot defender – he didn't do any of those things in college. I think that really speaks to his versatility and how much he's grown as a player and how many things he's learned how to do that he really didn't have much experience with in college. I'd say that's pretty unusual, especially to be as competent in them as he is."

#### **FATHERLY ADVICE**

If there is one thing Julian Edelman has never lacked, it's athletic ability. A dual-threat quarterback at Kent State and former baseball standout in high school, Edelman once wowed Toronto Blue Jays players with his impressive footwork while fielding ground balls in an appearance at batting practice in 2011.

This natural ability may have been overlooked by NFL scouts, who let him fall to the Patriots in the seventh round of the 2009 NFL Draft. Edelman remains focused on the lessons his father, Frank Edelman, taught him at a young age. "I'm still constantly trying to learn," Edelman told The Boston Herald. "My dad always put it in my head, when you're green, you're growing, when you're ripe, you're lost. When you're done learning, you're done."

# **EDELMAN PLAYOFF NOTES**

#### **SUPER BOWL MVP**

Edelman was named Super Bowl MVP after finishing with 10 receptions for 141 yards in Super Bowl LIII vs. L.A. Rams. He became the seventh wide receiver to win Super Bowl MVP honors and the second Patriots wide receiver to win the award. Deion Branch was named MVP for his performance in Super Bowl XXXIX.

#### **INCHING CLOSER TO THE TOP**

Edelman ranks second all-time in NFL postseason history with 115 receptions. He ranks second all-time in postseason receiving yards and is one of 15 players with at least 1,000 postseason receiving yards. He is the Patriots all-time playoff leader with 115 receptions and 1,412 receiving yards.

#### MOST POSTSEASON RECEPTIONS IN NFL HISTORY

Jerry Rice	151
Julian Edelman	115
Reggie Wayne	
Hines Ward	
Wes Welker	

## MOST POSTSEASON RECEIVING YARDS IN NFL HISTORY

Jerry Rice	2,245
Julian Edelman	1,412
Michael Irvin	1,315
Cliff Branch	
Reggie Wayne	1,254

#### MOST POSTSEASON RECEPTIONS & RECEIVING YARDS IN PATRIOTS HISTORY

Player	Rec.
Julian Edelman	115
Rob Gronkowski	81
Wes Welker	69
Troy Brown	58
Danny Amendola	57

<b>Player</b>	<b>Rec. Yds.</b>
Julian Edelman	1.412
Rob Gronkowski Deion Branch Danny Amendola Troy Brown	1,163 852 709

#### **CAREER PERFORMANCES**

WR Julian Edelman now has six 100-yard playoff receiving games, including two in the Super Bowl. He is now tied with Michael Irvin with six 100-yard postseason games, behind only the eight by Jerry Rice.

#### MOST 100-YARD RECEIVING GAMES IN PLAYOFF HISTORY

8 Jerry Rice – 29 postseason games played 6 Julian Edelman – 18 postseason games played

- 6 Michael Irvin 16 postseason games played 5 John Stallworth – 18 postseason games played
- 5 Andre Reed 21 postseason games played 5 Hines Ward – 18 postseason games played
- 5 Larry Fitzgerald 9 postseason games played
- 5 Antonio Brown 10 postseason games played

#### MOST 100-YARD RECEIVING GAMES IN PATRIOTS PLAYOFF HISTORY

Player 100-Yd Gai	
Julian Edelman.	6
Rob Gronkowski	4
Deion Branch	4
Wes Welker	

#### **MANY PLAYOFF RETURNS**

Edelman is the NFL's all-time postseason leader with 443 career punt return yards in the playoffs. He is also first with 39 punt returns. Additionally, Edelman is tied with Troy Brown for most punt returns in Super Bowl history with eight and ranks third with 69 punt return yards.

#### **MOST PLAYOFF PUNT RETURNS & YARDS IN NFL HISTORY**

<b>Player</b> Julian Edelma	<b>Punt Returns</b> n39
Brian Mitchell .	
Troy Brown	

	Punt Return	
Trov Brown		315

#### MOST SUPER BOWL PUNT RETURNS & YARDS IN NFL HISTORY

Player	Punt Returns
Julian Edelman	8
Troy Brown	

Player	Punt Retu	ırn Yds.
John Taylor		94
Desmond H	loward	90
Julian Edel	man	69

# **PATRIOTS** OFFENSIVE NOTES

# **G TED KARRAS**

#### SCHOOL'S NOT OUT

Although he already owns a bachelor's degree in communications and a master's degree in recreation, sport and tourism from his time at the University of Illinois, Ted Karras hasn't completely given up his notebook for an NFL playbook. Along with teammate Joe Thuney, Karras is pursuing his MBA from Indiana University thanks to an NFLPA program that provides tuition assistance for players while navigating a busy NFL schedule.

"It just seems to be that everyone keeps wanting to pay for my school, so I'm not going to turn it down," Karras told the Boston Globe.

Karras and Thuney began their MBA pursuit two weeks after the Patriots Super Bowl LI victory by taking online classes and Skyping with professors from Indiana University's Kelley School of Business up until training camp. They continued their classes in the 2018 offseason.

# **OL SHAQ MASON**

#### A FAMOUS NAMESAKE

A noted sports fan and basketball enthusiast, Shaq's mother, Alicia McGuire, named him Shaquille Olajuwon Mason in 1993 after her two favorite NBA stars at the time, Shaquille O'Neal and Hakeem Olajuwon. The Tennessee native had the opportunity to meet one of his namesakes at a Memphis Grizzlies game while O'Neal was a member of the Miami Heat, receiving a special meet-and-greet and having his jersey signed.

# **RB SONY MICHEL**

#### WHAT TO WATCH FOR IN 2019

Sony Michel looks to become the first Patriots drafted running back to rush for 1,000 yards since Stevan Ridley in 2012.

#### **ROOKIE RUSHING SURGE**

RB Sony Michel finished his rookie season with 931 yards rushing. It is the most by a rookie running back under Bill Belichick, surpassing the 745 rushing yards by Lawrence Maroney as a rookie in 2006.

#### PATRIOTS ROOKIE IN A RUSH

Michel had four 100-yard rushing games in 2018, including a season-high of 133 at the NY Jets on Nov. 25, 2018.

#### MOST 100-YD RUSH GAMES BY A PATRIOTS ROOKIE

Season	100-Yard Games
1995	9 (Weeks 1, 8, 10-11, 13-17)
1988	5 (Weeks 8-10, 14, 16)
2018	4 (Weeks 4, 6, 12, 16)
1998	4 (Weeks 6-7, 15-16)
	1995 1988 <b>2018</b>

#### SONY SETS ROOKIE PLAYOFF TD MARK

Michel set the NFL postseason record for most rushing touchdowns by a rookie in a single postseason with six. He finished second behind Terrell Davis (8) for most rushing touchdowns in a single postseason.

MOST POSTSEASON RUSH TDS BY A ROOKIE			
Player	Team	Season	Rush TDs
Sony Michel	New England	2018	6
Leonard Fournette	Jacksonville	2017	4
Jamal Lewis	Baltimore	2000	4
William Floyd	San Francisco	1994	4
Tony Dorsett	Dallas	1977	4
Norm Standlee	Chicago	1977	4

#### MOST RUSH TDS IN A SINGLE POSTSEASON Te Rush TDs

IDS IN A SINGLE POSTS		
Team	Season	
Denver	1997	
New England	2018	
Miami	1973	
Pittsburgh	1974	
Washington	1983	
Washington	1991	
Dallas	1995	
San Francisco	1993	

#### 8 6 6 6 6 6 6 1993 6





PATRIOTS

# WHAT TO WATCH FOR IN 2019

 With a Pro Bowl invitation in 2019, Matthew Slater will pass Steve Tasker for most special teams Pro Bowl honors with 8

#### LIKE FATHER LIKE SON

Slater is one of 10 sons of Hall of Fame members to be drafted in NFL history.

#### HALL OF FAME FATHERS WITH SONS DRAFTED IN THE NFL

Jackie Slater (class of 2001) – son, Matthew Slater (NE) Bobby Bell (class of 1983) - son, Bobby Bell (NYJ) Tony Dorsett (class of 1994) - son, Anthony Dorsett (HOU) Bob Griese (class of 1990) - son, Brian Griese (DEN) Russ Grimm (class of 2010) – son, Cody Grimm (TB) Howie Long (class of 2000) - sons Chris Long (STL) and Kyle Long (CHI) Bruce Matthews (class of 2007) - son, Jake Matthews (ATL) Don Shula (class of 1997) - son, Mike Shula (TB) Kellen Winslow (class of 1995) - son, Kellen Winslow (CLE)

# PRO BOWL RECORD



Slater has earned seven Pro Bowl invitations (2011-17) as a special teams player to match Steve Tasker (1987, 1990-95) for the most special teams Pro Bowl honors in NFL history. Slater is the only special teams player to earn seven consecutive Pro Bowls

# PRO BOWL

## LL-STAR COMBINATION

Slater was voted to the Pro Bowl for seven straight seasons, matching the seven that his father was voted to with the L.A. Rams. The Slater family's 14 combined Pro Bowls are the second-most among father-son contingents to have been voted to at least one Pro Bowl each.

#### MOST FATHER AND SON PRO BOWL SELECTIONS Pro Bowls Players

Archie (2), Peyton (14) and Eli Manning (4)	20
Jackie (7) and Matthew Slater (7)	14

#### **ELECTED TEAM LEADER**

Patriots wide receiver Matthew Slater was named to seven straight Pro Bowls (2011-17) for his special teams work, but perhaps more revealing of his value to New England is the fact that he was elected a captain by his teammates for the ninth straight season in 2019.

The special teams ace shared what it means to be a captain with high school football players in a story published by The Boston Globe. "I think first and foremost, you have to be able to put others before yourself. Being a captain and leadership is about serving, and to me, that means a great deal of sacrifice - putting aside personal agendas for the greater common goal. Leadership is equated with sacrifice. I think you have to be willing to do whatever it takes for the unit to succeed. I think you need to lead by example. A lot of times, it's about what you do, not what you say."



#### SLATER'S EMERGENCE WAS SPECIAL

Bill Belichick acknowledged Matthew Slater's role as a gunner on special teams: "Matt is one of the best in the league," Belichick said. "Any time the punt return team has to double somebody, that makes it one less guy they can use somewhere else in the return. He almost always draws two guys out there unless they're in an eight man rush. Most of the time, there's two guys out there — fourth-and-short, where they're trying to protect the box — but he draws a lot of double teams, and deservedly so. He does an outstanding job of covering punts."

# **OL JOE THUNEY**

#### SUPER BOWL RECORD SETTER

OL Joe Thuney became the first player in NFL history to start in the Super Bowl in each of his first three seasons in the NFL.

#### **BACK TO SCHOOL**

Along with teammate Ted Karras, Joe Thuney has taken advantage of an NFLPA program that assists its players in earning college degrees. After earning his degree in accounting while also studying international studies at N.C. State, Thuney is now pursuing his MBA through Indiana University's Kelley School of Business.

# **RB JAMES WHITE**

#### WHAT TO WATCH FOR IN 2019

- James White has 20 career touchdown receptions, second in Patriots all-time history among running backs behind the 26 by Larry Garron.
- White has 256 career receptions, third in Patriots history among running backs, behind the 431 by Kevin Faulk and the 261 by Tony Collins. White needs 9 receptions to move past Collins into second place.
- White is fourth among all Patriots running backs with 2,239 career receiving yards, behind Kevin Faulk (3,701), Larry Garron (2,502) and Tony Collins (2,356). He needs 264 yards to move into second place on the Patriots all-time list.

#### **2019 ACCOMPLISHMENTS**

• White became the third running back in NFL history to reach 20 touchdown receptions in his first six seasons with after a 10-yard TD catch at Miami (9/22/19), joining Chuck Foreman (23) and Brian Westbrook (23).

#### MOST RECEIVING TDS BY A RB IN FIRST SIX SEASONS

Player	Team	<b>Receiving TDs</b>
Chuck Foreman	Minnesota	
Brain Westbrook	Philadelphia	
James White	New England	

#### WHITE ADDS UP TD CATCHES

RB James White has the most touchdown receptions by a running back in the NFL since 2015.

#### **RB WITH THE MOST RECEIVING TD SINCE 2015**

Player	Team	TDs
James White	New England	
David Johnson	Arizona	
Tevin Coleman	Atlanta/San Francisco	11
Christian McCaffrey	Carolina	11

#### **PROLIFIC SCORING PACE**

RB James White caught a touchdown pass in the 2018 regular-season finale vs. NY Jets (12/30/18) for his seventh touchdown reception of the season, tying RB Larry Garron (7 in 1964) for the most touchdown receptions by a Patriots running back in a single season.

#### SINGLE-SEASON RB TD RECEPTIONS IN PATRIOTS HISTORY

Player	Year	Receiving TDs
James White	2018	7
Larry Garron	1964	7
Billy Lott	1961	6

#### SWEET FEET SCORING OFTEN

White has 20 receiving touchdowns in his career, second all-time among Patriots running backs. His 256 receptions rank third and receiving yards rank fourth in team history at his position.

#### **RB TD RECEPTIONS IN PATRIOTS HISTORY**

Player	Seasons	<b>Receiving TDs</b>
Larry Garron	1960-68	
James White	2014-present	

#### **RB RECEPTIONS IN PATRIOTS HISTORY**

Player	Seasons	Receptions
Kevin Faulk		
Tony Collins		
James White	2014-present	
Sam Cunningham	•	

#### **RB RECEIVING YARDS IN PATRIOTS HISTORY**

Player	Seasons	<b>Receiving Yards</b>
Kevin Faulk		
Larry Garron	1960-68	
Tony Collins		
James White	2014-present	2,239

#### **COPIOUS CATCHES**

White ranks first in the NFL for receptions and receiving yards by a running back since 2015.

#### **RB RECEPTIONS SINCE 2015**

Player	Team	Receptions
James White	New England	251
Theo Riddick	Detroit/Denver	
Duke Johnson Jr	Cleveland/Houston	239
Le'Veon Bell	Pittsburgh/N.Y. Jets	
Christian McCaffrey	Carolina	

#### **OFF AND RUNNING**

White has the most receiving yards by a running back since 2015.

<b>RB RECEIVING YARDS SINCE 2015</b>				
Player	Team	<b>Receiving Yds</b>		
James White	New England			
Duke Johnson Jr	Cleveland/Houston			
David Johnson	Arizona			



#### **RECORD-SETTING SEASON**

White had 87 receptions in 2018, the team record for a running back in a single season. He finished third in the NFL among running backs for receptions and second in receiving yards.

# MOST RECEPTIONS IN A SEASON BY A PATRIOTS RB

Player	Year	Receptions
James White	2018	
Tony Collins	1986	77
Leroy Thompson	1994	65
James White	2016	60
Kevin Faulk	2008	
James White	2017	

#### **RECEIVING YARDS RECORD**

White had a career-best 751 receiving yards in 2018, the team record for a single season by a running back.

#### MOST RECEIVING YARDS IN A SEASON BY A PATRIOTS RB

Player	Year	Receiving	Yards
James White	2018.		751
Tony Collins	. 1986		684
James White	2016.		551

#### WHITE JOINS EXCLUSIVE GROUP

RB James White is the fourth running back in the Super Bowl era with 750 receiving yards and seven receiving touchdowns in a season, joining Gary Anderson (1986), Larry Centers (1996) and Marshall Faulk (2000 and 2001). White finished with 751 yards receiving and seven touchdown receptions in 2018.

#### WHITE HAS CAREER DAY

White set career regular-season highs with 10 receptions and 115 receiving yards vs. Philadelphia (12/06/15). He is the only Patriots running back with four games with 10 or more receptions.

#### MOST RECEIVING YARDS IN A GAME BY A RUNNING BACK IN PATRIOTS HISTORY

Player	Date	Opponent	Yds
Shane Vereen	12/08/13	Cleveland	153
Dick Christy	11/04/60	Oakland	124
Joe Johnson	11/25/60	Houston	123
James White	12/06/15	Philadelphia	115
Larry Garron	12/11/66	Houston	113

#### MOST RECEPTIONS IN A GAME BY A RUNNING BACK IN PATRIOTS HISTORY

Player	Date	Opponent	Rec
Shane Vereen	12/08/13	Cleveland	12
Tony Collins	11/29/87	Philadelphia	11
Kevin Faulk	09/03/20	Tampa Bay	11
Leroy Thompson	11/13/94	Minnesota	11
James White	10/29/18	Buffalo	10
James White	10/04/18	Indianapolis	10
James White	10/01/17	Carolina	10
James White	12/06/15	Philadelphia	10
Tony Collins	11/16/86	L.A. Raiders	10

# **WHITE PLAYOFF NOTES**

#### SUPER BOWL RECORD SETTER

White set a Super Bowl record with 14 receptions for 110 yards in Super Bowl Ll.

MOST RECEPTIONS IN A SUPER BOWL				
Player Team SB Opponent Rec				
James White	New England	LI	Atlanta	14
Demaryius Thomas	Denver	XLVII	Seattle	13
Dan Ross	Cincinnati	XVI	San Fransisco	11
Jerry Rice	San Francisco	XXIX	San Diego	11
Wes Welker	New England	XLII	N.Y. Giants	11
Shane Vereen	New England	XLIX	Seattle	11

White also set a Super Bowl record by scoring 20 points with two rushing touchdowns, one touchdown reception and one two-point conversion.

#### MOST POINTS SCORED IN A SUPER BOWL

Player	Team	SB	Opponent	Points
James White	New England	LI	Atlanta	20
Roger Craig	San Francisco	XIX	Miami	18
Jerry Rice	San Francisco	XXIV	Denver	18
<b>Ricky Watters</b>	San Francisco	XXIX	San Diego	18
Terrell Davis	Denver	XXXII	Green Bay	18

#### MOST TOUCHDOWNS IN A SUPER BOWL

Player	Team	SB	Opponent	TDs
James White	New England	LI	Atlanta	3 (2 rush, 1 rec.)
Roger Craig	San Francisco	XIX	Miami	3 (2 rec., 1 rush)
Jerry Rice	San Francisco	XXIV	Denver	3 (3 rec.)
<b>Ricky Watters</b>	San Francisco	XXIX	San Diego	3 (2 rec., 1 rush)
Terrell Davis	Denver	XXXII	Green Bay	3 (3 rush)

#### WHITE TIES RECEPTIONS RECORD

White's 15 receptions in the 2018 Divisional Playoff win against L.A. Chargers tied Darren Sproles for most catches in a single playoff contest.

#### MOST RECEPTIONS IN A PLAYOFF GAME

Player	Team	Rd/Yr	Opponent	Receptions
James White	New England	Div/18	L.A. Chargers	15
Darren Sproles	New Orleans	Div/11	San Francisco	15
James White	New England	SB/16	Atlanta	14
T.Y. Hilton	Indianapolis	WC/13	Kansas City	13
Chad Morton	New Orleans	Div/00	Minnesota	13
Shannon Sharpe	Denver	WC/93	L.A. Raiders	13
Thurman Thomas	Buffalo	Div/89	Cleveland	13
Kellen Winslow	San Diego	Div/81	Miami	13

# **PATRIOTS** DEFENSIVE NOTES

# **DL ADAM BUTLER**

#### **CAREER-DEFINING CONTEST**

Adam Butler arrived at Vanderbilt as an accomplished high school offensive lineman and spent his freshman season redshirting as a backup at center and guard. During his first offseason, Butler entered a rib eating contest, which judges ruled his team had lost. Butler disagreed and began arguing with the judges. Then Commodore defensive coordinator Bob Shoop was in attendance and witnessed Butler's demeanor and was impressed with his competitive attitude. Shoop convinced then head coach James Franklin to ask Butler to transition to defense.

"Coach Franklin brought me into his office and he asked me what I wanted, and I wanted whatever was best for the team," Butler told The Tennessean. "Because we were so short on defensive linemen at that time, that's how it happened."

# **DB NATE EBNER**

# SPECIAL TEAMS TACKLING MACHINE

DB Nate Ebner led the Patriots in 2018 with 13 special teams tackles. Ebner has now tallied at least 10 special teams tackles every season in his seven-year career, with the exception of 2017 when he was limited to nine games due to injury and finished with eight special teams tackles. He posted a career-high 19 special teams tackles in 2016.

2018 NFL SPECIAL TEAMS TACKLE LEADERS			
Player	Team	Sp. Tms. Tackles	
Adrian Phillips	L.A. Chargers	17	
Zeke Turner	Arizona		
Dwayne Harris	Oakland		
Justin Bethel	Atlanta	14	
Jayron Kearse	Minnesota	14	
Nate Ebner			
Clayton Fejedelem	Cincinnati		

# **CB STEPHON GILMORE**

#### **LOCK-DOWN DEFENDER**

CB Stephon Gilmore finished second in the NFL with 20 passes defensed in 2018, establishing a single-season career-high. His previous best was 18 passes defensed in 2015 with Buffalo. He also became the sixth defensive back in team history to post 20 passes defensed in a single season.

## 2018 PASSES DEFENSED LEADERS

Player	Team	Passes Defensed
Kyle Fuller	Chicago	
Stephon Gilmore		
Kareem Jackson	Houston	17
Darius Slay	Detroit	

#### MOST PASSES DEFENSED IN A SINGLE SEASON IN PATRIOTS HISTORY

Player	Passes Defensed
Ty Law (1998)	
Asante Samuel(2006	
Maurice Hurst (1994)	
Ty Law (2003)	
Tyrone Poole (2003)	21
Stephen Gilmore (20	

#### **GILMORE LEARNS FROM PATRIOTS PREDECESSORS**

Stephon Gilmore may be one of the best cover corners in football, and recognizes the importance of the history of his position. "I'm a big history person. I like to know my history. I've watched the players who have played the game. I wouldn't be in the position I'm in now without those guys," Gilmore told the *Boston Herald*. As a player who appreciates the history of the game, Gilmore has placed emphasis on building relationships with former Patriots defensive backs and Pro Football Hall of Famers Ty Law and Mike Haynes.

# **DB DURON HARMON**

#### FOURTH-QUARTER PICKS

Throughout his six NFL seasons, Duron Harmon has shown a knack for notching late-game interceptions. Of his 18 career picks, 12 have come in the fourth quarter, with six of those occurring during the final two minutes of the game. Harmon leads the NFL in fourth-quarter interceptions since 2013.

## FOURTH-QUARTER INTERCEPTIONS

Date	Opponent	Result
10/27/13	vs. Miami	W, 27-17
11/03/13	vs. Pittsburgh	W, 55-31
01/10/15*	vs. Baltimore	W, 35-31
09/10/15	vs. Pittsburgh	W, 28-21
10/29/15	vs. Miami	W, 36-7
09/18/16	vs. Miami	W, 31-24
01/14/17*	vs. Houston	W, 34-16
09/24/17	vs. Houston	W, 36-33
11/26/17	vs. Miami	W, 35-17
12/17/17	at Pittsburgh	W, 27-24
12/02/18	vs. Minnesota	W, 24-10
12/16/18	at Pittsburgh	L. 10-17

### INTERCEPTIONS IN THE FINAL TWO MINUTES OF A GAME

Date	Opponent	Time Remaining
10/27/13	vs. Miami	0:55
01/10/15*	vs. Baltimore	1:46
09/18/16	vs. Miami	0:09
09/24/17	vs. Houston	0:03
11/26/17	vs. Miami	1:54
12/17/17	at Pittsburgh	0:09
* Playoff Game		

# MOST FOURTH-QUARTER INTERCEPTIONS SINCE 2013 (INCLUDING PLAYOFFS)

Player	Interceptions
Duron Harmon	
<b>Richard Sherma</b>	ın11
Harrison Smith	10

#### HARMON INTERCEPTION NOTES:

- Ten of 15 occurred in the fourth quarter. (12-of-18 including postseason)
- Five of 15 occurred in the final two minutes of the game (6-of-18 including postseason).
- Five of 15 occurred in the end zone (6-of-18 including postseason).
- Eight of 15 occurred inside the Patriots red zone (11-of-18 including postseason).
- Twelve of 15 occurred inside the Patriots 35yard line (15-of-18 including postseason).
- Five of 15 have occurred against Miami (4-of-5 against Ryan Tannehill).
- Ten of 15 have occurred against either Miami or Pittsburgh.
- Ten of 15 have occurred at Gillette Stadium (12-of-18 including postseason).





#### HARMON PICKS ON PITTSBURGH

DB Duron Harmon intercepted two passes against Pittsburgh (12/16/18). Harmon now has five interceptions in six regular-season games against the Steelers, tied for the most interceptions against a single opponent since 2013. He also has five interceptions against Miami since 2013.

#### MOST INTERCEPTIONS AGAINST A SINGLE OPPONENT (SINCE 2013)

(SINCE 2015)				
Player	Opponent	Interceptions		
Duron Harmon	Pittsburgh			
Duron Harmon				
Reggie Nelson	Pittsburgh	5		
*15 tied at 4				

# LB DONT'A HIGHTOWER

#### WEARING BRUSCHI'S JERSEY #54



As a first round draft pick, Dont'a Hightower is used to high expectations. Hightower went to training camp with jersey #45 but was switched to jersey #54 prior to the start of his rookie year in 2012. Former LB Tedy Bruschi wore #54 for 13 seasons.

Hightower understands the importance of the number and hopes to live up to its legacy. "I definitely feel honored to be able to wear this number," Hightower said. "I've read that Tedy didn't want it to be retired and he hoped another linebacker would come in and be able to wear this number and be able to play as well. I feel honored. Tedy was a great player, and he means a lot to this organization. I'm definitely proud to be able to wear this number."

#### WINNER ON MULTIPLE LEVELS

Dont'a Hightower (three Super Bowl championships and two national titles at Alabama) and Russell Maryland (two national championships at Miami and three Super Bowl Championships with Dallas) are the only two players in NFL history with at least two national championships and two Super Bowl wins.

# **DB DEVIN McCOURTY**

#### WHAT TO WATCH FOR IN 2019

• Devin and Jason McCourty and Shaquem and Shaquil Griffin, both sets of twins, are the only NFL teams that feature teammate brothers this season.

#### **2019 ACCOMPLISHMENTS**


• McCourty intercepted had interceptions int he first two games of the 2019 season to move past Asante Samuel for sole possession of 10th all-time on the franchise interception list with 23.

#### McCOUR-TD

DB Devin McCourty's 84-yard interception return for a touchdown in the win at Buffalo on Oct. 29, 2018 was his first career interception returned for a touchdown and the ninth-longest in team history. The picksix was McCourty's second career score. His first touchdown came on a 104-yard kickoff return vs. the New York Jets on Oct. 21, 2012.

#### **DOUBLE TROUBLE**

After being selected by the Patriots in the first round of the 2010 NFL Draft, CB Devin McCourty became part of a select group in league history. McCourty's identical twin brother, Jason, joined the Patriots in the 2018 offseason. The two became the 12th set of twins to play in the NFL. In the season opener, Devin and Jason became the first set of twins to play together on the same NFL team since 1926 when Gene and Tom Golsen suited up together for the Louisville Colonels. Shaquill and Shaquem Griffin of the Seattle Seahawks also accomplished this unique occurrence on Kickoff Weekend. New England also had twins on the team in 2017, with TE Jacob Hollister on the roster and WR Cody Hollister on the practice squad. Jacob was on the roster again in 2018 and Cody was on the non-football/ injury list.



Devin and Jason were cornerbacks in the Rutgers secondary from 2005-08. Devin redshirted for the 2005 season and was a year behind his brother in eligibility. Devin became the second twin to suit up for the Patriots, after CB Kato Serwanga was a member of the team from 1998-2000. His twin brother, Jason, played for San Francisco and Minnesota from 1999-2001. According to McCourty's mother, the two can only be told apart by tiny scars on their faces left by chickenpox.

#### **McCOURTY GOES LONG**

McCourty had a 104-yard kickoff return for a touchdown vs. N.Y. Jets (10/21/12), the second longest kickoff return in team history. Ellis Hobbs has the longest in team history with a 108-yard return for a touchdown at N.Y. Jets on Sept. 9, 2007. McCourty was named AFC Special Teams Player of the Week for his performance.

#### **IN GOOD COMPANY**

McCourty earned Associated Press All-Pro Second Team honors at safety in 2013 and 2016. He also earned Second Team All-Pro Honors as a rookie in 2010 when he played cornerback. McCourty joined Pro Football Hall of Famers Rod Woodson and Ronnie Lott as the only NFL players to earn All-Pro honors at both safety and cornerback.

#### **BROTHERS IN ARMS**

Devin and twin brother Jason McCourty have seen first-hand the effects of sickle cell disease. Both their aunt and uncle lived with the disease while their father carried the trait. Devin and Jason partnered with Embrace Kids Foundation to form their own "Tackle Sickle Cell" campaign aiming to educate the public, increase blood donations and raise money and awareness for the fight against sickle cell disease. Devin's work with the local Boston Children's Hospital has helped advance research of the disease with doctors now as close as they've ever been to a cure.

# **LB KYLE VAN NOY**

#### VAN NOY SCORES TWICE IN 2018

LB Kyle Van Noy recovered a fumble and returned it 46 yards for a touchdown in the regular-season finale win over N.Y. Jets (12/30/18). It marked his second touchdown of the season. He returned a blocked punt 29-yards for a touchdown at Chicago (10/21/18), becoming the first Patriots player with two non-offensive touchdowns in a season since DB Kyle Arrington scored two touchdowns in 2014.

# **PATRIOTS** SPECIAL TEAMS NOTES

# **K STEPHEN GOSTKOWSKI**

#### WHAT TO WATCH FOR IN 2019

 If Stephen Gostkowski leads the NFL in scoring in 2019, he will set the NFL mark for most seasons leading the NFL in scoring with six, moving past Don Hutson (five) and Gino Cappelletti (five in the AFL). Gostkowski has led the NFL in scoring in 2008, 2012-14 and 2015.



- In 2015, Gostkowski became the first NFL player with four seasons of 150 or more points. He added his fifth season of 150 or more points in 2017 and can add to that number in 2019.
- Gostkowski (5) needs one more 30-field goal season in 2019 to tie Justin Tucker (6) for the most seasons with 30 or more field goals.
- Gostkowski has led the NFL in field goals three times (2008 and 13-14) and if he leads the NFL in field goals in 2019, he will join Lou Groza (five), Jack Manders (four), Ward Cuff (four) and Mark Moseley (four) as the only NFL players to lead the NFL in field goals in at least four seasons.
- Gostkowski (1,765) enters the 2019 season 12th on the NFL's all-time scoring list.
- Gostkowski (205) is second all-time in postseason points, behind Adam Vinatieri (238) and will look to add to those numbers in 2019.
- Gostkowski is tied for second with David Akers on the NFL's all-time postseason list with 39 field goals behind Adam Vinatieri (56).
- Gostkowski (372) is 15th on the NFL's all-time field goal list.
- Gostkowski is tied with Mike Lodish for second all-time with six Super Bowls played, behind the nine Super Bowls by Tom Brady.
- Gostkowski is third all-time with 33 points in the Super Bowl, behind the 48 by Jerry Rice and the 34 by Adam Vinatieri.
- Gostkowski has played in 28 career postseason games, fourth alltime behind Tom Brady (40), Adam Vinatieri (32) and Jerry Rice (29).
- Gostkowski is tied with Adam Vinatieri for the most field goals in Super Bowl history with seven.

#### FRANCHISE SCORING LEADER

Gostkowski became the Patriots all-time leader in points vs. Miami on Dec. 14, 2014, passing Adam Vinatieri.

PATRIOTS ALL-TIME LEADING SCORERS		
Player	Points	
Stephen Gostkowski	1,765	
Adam Vinatieri		
Gino Cappelletti		

#### **SCORING LEADER I**

Gostkowski is the only NFL player with five 150-point seasons.

PATRIOTS REC	CORD FOR MOST POINTS	<b>IN A SEASON</b>
Diavor	Vogr	Points

Player	Year	Points
Stephen Gostkowski		
Stephen Gostkowski		
Stephen Gostkowski	2014	
Gino Cappelletti		
Stephen Gostkowski		
Stephen Gostkowski		
Stephen Gostkowski		
Gino Cappelletti		

### SCORING LEADER II

#### NFL RECORD FOR MOST POINTS BY A KICKER IN A SINGLE SEASON

Player	Team	Year	Points		
David Akers	San Francisco	2011	166		
Gary Anderson	Minnesota	1998	164		
Jeff Wilkins	St. Louis	2003	163		
Mark Moseley	Washington	1983	161		
Stephen Gostkowski	New England	2013	158		
Matt Bryant	Atlanta	2016	158		
Greg Zuerlein	L.A Rams	2017	158		
Mike Vanderjagt	Indianapolis	2003	157		
Stephen Gostkowski	New England	2017	156		
Stephen Gostkowski	New England	2014	156		
Stephen Gostkowski	New England	2012	153		
Stephen Gostkowski	New England	2015	151		

#### **NFL ALL-TIME SCORING LEADERS**

Gostkowski ranks 12th in points scored in NFL history.

Player 1. Adam Vinatieri 2. Morten Andersen 3. Gary Anderson 4. Jason Hanson 5. John Carney	Team(s) NE/IND NO/ATL/NYG/KC/ATL PIT/PHI/SF/MIN/TEN Detroit TB/SD/NO/NYG	Years 1996-present 1982-2007 1982-2004 1992-2012 1988-2010	Points 2,605 2,544 2,434 2,150 2,062
6. Matt Stover	CLE/BAL/IND	1991-2010	2,004
7. George Blanda	CHI/BLT/HOU/OAK	1949-75	2,002
8. Jason Elam 9 John Kasay	DEN/ATL SEA/CAR/NO	1993-2009 1991-2011	1,983 1,970
10. Sebastian Janikowski	OAK/SEA	2000-2018	1,913
11. Phil Dawson	CLE/SF/ARZ	1999-2018	1,847
12. Stephen Gostkowski	New England	2006-present	1,765
13. Norm Johnson	SEA/ATL/PIT/PHI	1982-99	1,736
14. Matt Bryant	NYG/TB/ATL	2002-present	1,723
15. David Åkers	WAS/PHI/SF/DET	1998-2013	1,721
16. Nick Lowery	NE/KC/NYJ	1978-96	1,711
17. Jan Stenerud	KC/GB/MIN	1967-85	1,699
18. Ryan Longwell	GB/MIN	1997-2011	1,687
19. Eddie Murray	DET/KC/TB/DAL/ PHI/WAS/MIN	1980-2000	1,594
20. Al Del Greco	GB/STL/PHO/HOU/TEN	1984-2000	1,584

#### **GOSTKOWSKI GOES LONG**

Gostkowski kicked a franchise record 62-yard field goal against Oakland in Mexico City (11/19/17). It was the 19th field goal of 60 or more yards in NFL history.

# LONGEST FIELD GOALS IN NFL HISTORY

Player	Team	Opponent	Date Di	stance
Matt Prater	DEN	vs. TEN	12/08/13	64
Tom Dempsey	NO	vs. DET	11/08/70	63
Jason Elam	DEN	vs. JAX	10/25/98	63
Graham Gano	CAR	vs. NYG	10/07/18	63
Sebastian Janikowski	OAK	at DEN	09/12/11	63
David Akers	SF	vs. GB	09/09/12	63
Stephen Gostkowski	NE	at OAK	11/19/17	62
Matt Bryant	ТВ	vs. PHI	10/22/06	62

LONGEST FIELD GOALS IN PATRIOTS HISTORY				
Player	Opponent	Date	Distance	
Stephen Gostkowski	at OAK	11/19/17	62	
Stephen Gostkowski	vs. CAR	10/01/17	58	
Stephen Gostkowski	at DAL	10/11/15	57	
Adam Vinatieri	at CHI	11/10/02	57	
Adam Vinatieri	at STL	12/13/98	55	
Matt Bahr	at MIA	11/12/95	55	

#### **MOST FIELD GOALS IN PATRIOTS HISTORY**

Gostkowski moved past Adam Vinatieri (263) in 2015 to become the Patriots all-time leader with 372 career field goals.

#### ALL-TIME PATRIOTS FIELD GOAL LEADERS

Stephen Gostkowski	372
Adam Vinatieri	
Gino Cappelletti	
John Smith	



#### **CONSECUTIVE EXTRA POINTS**

Gostkowski owns the NFL record for most consecutive extra points made in the regular season.

#### MOST CONSECUTIVE (KICKING) PATS

Player	Team(s)	Years	Consec. XPs
Stephen Gostkowski	New England	2006-16	478
Matt Stover	BAL/IND	1996-2009	422
Jason Elam	Denver	1993-2002	371
Jeff Wilkins	St. Louis	1999-2007	371
Jay Feely	ATL/NYG/MIA/	2002-14	360
	NYJ/ARZ/CHI		

#### **EVEN STEPHEN**

Gostkowski has connected on 87.3 percent of his regular-season field-goal attempts in his career, the best percentage in Patriots history. Additionally, Gostkowski's 87.3 field goal percentage is third among NFL kickers all-time.

#### PATRIOTS ALL-TIME LEADERS / FIELD GOAL PCT. (MINIMUM 50 ATTEMPTS)

<b>Player</b>	<b>Years</b>	<b>FGM</b>	<b>FGA</b>	<b>Pct</b> .
Stephen Gostkowski	2006-19	372	426	87.3
Adam Vinatieri	1996-05	263	321	81.9
Matt Bahr	1993-95	55	72	76.4

#### NFL ALL-TIME LEADERS / FIELD GOAL PCT. (MINIMUM 50 ATTEMPTS)

Player	Team(s)	Years	FGM	FGA	Pct.
Justin Tucker	Baltimore	2012-present	241	267	90.3
Robbie Gould	CHI/NYG/SF	2005-present	363	415	87.5
Stephen Gostkowski	New England	2006-present	372	426	87.3
Wil Lutz	New Orleans	2016-present	93	107	86.9
Steven Hauschka	BAL/SEA/BUF	2008-present	243	281	86.5
Mike Vanderjagt	IND/DAL	1998-2006	230	266	86.5
Dan Bailey	DAL/MIN	2011-present	208	241	86.3
Josh Lambo	LAC/JAX	2015-present	94	109	86.2
Nate Kaeding	SD/MIA	2004-12	181	210	86.2
Matt Bryant	NYG/MIA/IND/TB/ATL	2002-present	389	452	86.1
Kai Forbath	WAS/NO/MIN	2012-17	120	140	85.7
Rob Bironas	Tennessee	2005-13	239	279	85.7

#### **GOSTKOWSKI OWNS TEAM MARK**

Gostkowski scored at least one point in 142 straight games, a franchise record. He set the new record in a win vs. Denver on Nov. 24, 2013. The record ended in the shutout loss vs. Buffalo on Oct. 2, 2016.

#### PATRIOTS RECORD FOR MOST CONSECUTIVE GAMES SCORED

Player	Dates	Consec. Games Scored
Stephen Gostkowski	12/17/06 to 10/02/16	5 142
Adam Vinatieri	11/24/96 to 12/29/02	101
John Smith	09/28/75 to 10/02/80	D 101

#### 1,000-POINT BENCHMARK

Gostkowski (1,765) reached the 1,000 point mark in only his 119th career game in 2013. He is the only kicker in NFL history to reach 1,000 career points in fewer than 120 career games played.

#### **KICKERS TO REACH 1,000 POINTS IN FEWEST GAMES**

Player	Team	Games to 1,000 Points
Stephen Gostkowski	New England	
Mike Vanderjagt		
Jason Elam		
Ryan Longwell	Green Bay	
Jan Stenerud		

#### **PROLIFIC SCORING AVERAGE**

Gostkowski is ranked first in NFL history with an 8.7 points per game average.

#### NFL RECORD FOR AVERAGE POINTS PER GAME

Player Stephen Gostkowski	Team(s)	
Stephen Gostkowski	New England	8.7
Justin Tucker	Baltimore	
Mike Vanderjagt	IND/DAL	7.9
Nate Kaeding	SD/MIA	7.8
Mason Crosby	Green Bay	7.6
Dan Bailey		

#### **FIVE-TIME LEAGUE LEADER**

Gostkowski led the NFL in scoring for the fourth straight season in 2015 with 151 points. He also led the NFL with 156 points in 2014, 158 points in 2013, 153 points in 2012 and 148 points in 2008. He joined Don Hutson and Gino Cappelletti as the only players to lead the NFL in scoring five times.

#### NFL RECORD FOR MOST SEASONS LEADING THE LEAGUE IN SCORING

Player	Team	Years	Seasons
Stephen Gostkowski	New England	5	2008, 12-15
Gino Cappelletti	New England	5	1961, 63-66
Don Hutson	Green Bay	5	1940-44
Earl Clark	POR/DET	3	1932, 35-36
Pat Harder	Chicago Cardinals	3	1947-49
Paul Hornung	Green Bay	3	1959-61

#### **GOSTKOWSKI GAME WINNERS**

Gostkowski has eight career regular-season game-winning kicks and one in the playoffs.

#### **GOSTKOWSKI'S CAREER GAME-WINNING FIELD GOALS**

Time Left	Distance	Final Score	OPP	Date
0:03 4th	28	43-40	KC	10/14/18
3:44 4th	32	23-21	@ ARI	09/11/16
0:01 4th	54	27-16	@ NYG	11/15/15
3:12 4th	53	34-31	@ HOU	12/01/13
1:56, OT	31	34-31	DEN	11/24/13
0:05, 4th	35	23-21	@ BUF	09/08/13
1:56, OT	35	23-20	BAL	10/17/10
11:02 OT	48	29-26	NYJ	10/21/12
1:10, 4th	31	24-21	@ SD	01/14/07*
*Postseason				

#### **GOSTKOWSKI DRILLS 350TH FG**

Gostkowski's 39-yard field goal vs. Kansas City (10/14/18) was the 350th of his career. He is one of 20 NFL players to reach 350 career field goals.

MOST FIELD GOALS AMONG ACTIVE NFL KICKERS				
Player	Team(s)	Field Goals		
Adam Vinatieri	NE/IND	583		
Matt Bryant	NYG/IND/MIA/TB/ATL			
Stephen Gostkowski	New England			
Robbie Gould	CHI/NYG/SF			

#### **GOSTKOWSKI BREAKS HIS OWN TEAM RECORD**

Gostkowski set a Patriots franchise record with 38 field goals in 2013 and now owns the top six field goal seasons in team history.

#### MOST FIELD GOALS MADE IN A PATRIOTS SEASON

Player	Year	Field Goals
Stephen Gostkowski	2013	
Stephen Gostkowski	2017	
Stephen Gostkowski	2008	
Stephen Gostkowski	2014	35
Stephen Gostkowski	2015	33
Tony Franklin	1986	32
Adam Vinatieri	2004	
Adam Vinatieri	1998	



#### **ON THE MARK**

Gostkowski made 92.5 percent (37-of-40) of his field goals in 2017. He is now tied with Adam Vinatieri for the most seasons in NFL history with a 90 percent conversion rate with five.

#### PATRIOTS BEST FIELD GOAL PCT./SEASON (MINIMUM 30 ATTEMPTS)

Player	Year	FGM	FGA	Pct.
Stephen Gostkowski	2014	35	37	94.6
Adam Vinatieri	2004	31	33	93.9
Stephen Gostkowski	2013	38	41	92.7
Stephen Gostkowski	2017	37	40	92.5
Stephen Gostkowski	2015	33	36	91.7
Stephen Gostkowski	2008	36	40	90.0
Adam Vinatieri	2002	27	30	90.0

#### **MOST 50-YARD FIELD GOALS IN TEAM HISTORY**

Gostkowski has the most 50-yard field goals in New England history.

#### PATRIOTS RECORD FOR MOST 50-YARD FIELD GOALS

Player	Years	FGM	FGA	Pct.
Stephen Gostkowski	2006-18	25	35	71.4
Adam Vinatieri	1996-2005	8	17	47.1
Tony Franklin	1984-87	3	6	50.0

#### **30-PLUS FIELD GOAL SEASONS**

Gostkowski is one of five players in NFL history to make 30 or more field goals in five seasons after reaching 37 field goals in 2017.

#### MOST 30 FIELD GOAL SEASONS

Player	Team(s)	30-FG Season	s Years
Justin Tucker	Baltimore	6	2012-13, 15-17-18
Stephen Gostkowski	New England	5	2008, 13-15, 17
Robbie Gould	CHI/SF	5	2006-07, 15, 17-18
David Akers	SF/PHI	5	2002, 08-11
John Carney	NYG/NO/SD	5 199	3-94, 99, 2002, 08
Adam Vinatieri	NE/IND	4	1998, 2004, 13-14
Jay Feely	ATL/NYG/NYJ/A	ARZ 4	2002, 05, 09, 13
Matt Stover	Baltimore	4	2000-01, 03, 05

#### FOURTH-MOST FGS IN A SEASON MOST FIELD GOALS MADE IN A SEASON IN NFL HISTORY

Player	Team	Year	<b>Field Goals</b>	
David Akers	San Francisco	2011	44	
Neil Rackers	Arizona	2005	40	
Olindo Mare	Miami	1999	39	
Robbie Gould	San Francisco	2017	39	
Jeff Wilkins	St. Louis	2003	39	
Stephen Gostkowski	New England	2013	38	
Harrison Butker	Kansas City	2017	38	
Greg Zuerlein	L.A. Rams	2017	38	
Justin Tucker	Baltimore	2016	38	
Justin Tucker	Baltimore	2013	38	

#### **KICKING A CAREER HIGH**

Gostkowski made five field goals vs. Cincinnati (10/05/14), setting a new single-game career high. Gostkowski's five field goals tied the second-highest single-game total in Patriots history, trailing only Gino Cappelletti's six successful field goals on Oct. 4, 1964. He matched that total with five field goals in the win vs. Kansas City (10/14/18).

#### **TWO FROM 50-PLUS**

Gostkowski drilled a team-record 62-yard field goal and a 51-yarder in Mexico City against Oakland on Nov. 19, 2017. It was the third time that he made two field goals of 50-plus yards in a single game. He drilled a 51-yard field goal and a 53-yarder vs. Arizona (09/16/12) and connected on two 53-yard field goals at Houston (12/01/13). He is the only Patriot to have two 50-yard field goals in the same game.

# **GOSTKOWSKI PLAYOFF NOTES**

#### **GOSTKOWSKI PILING ON**

Gostkowski is the Patriots all-time leading scorer in the postseason and ranks second for the most postseason points all-time.

MOST KICKING POINTS IN NFL POSTSEASON HISTORY				
Player	Team(s)	Points		
Adam Vinatieri	NE/IND			
Stephen Gostkowski	New England	205		
David Akers	PHI/ŠF			
Gary Anderson	PIT/PHI/SF/MIN/TEN			
Mason Crosby	Green Bay			
	CHI/HOU/OAK			
	CLE/BAL/IND			
	PIT/CLE/NYG/NE			

#### MOST FIELD GOALS IN NEL POSTSEASON HISTORY

Team(s)	
NE/IND	
New England	
PHI/ŠF	
/PHI/SF/MIN/TEN.	
Green Bay	
	Team(s) NE/IND New England PHI/SF /PHI/SF/MIN/TEN.

#### 

Stephen Gostkowski	New England	205
	PHI/ŠF	
	PIT/PHI/SF/MIN/TEN	
Mason Crosby	Green Bay	
	SF/OAK	
Emmitt Smith	DAL	126
Thurman Thomas	Buffalo	126
George Blanda	CHI/HOU/OAK	115
	CLE/BAL/IND	

#### **PLAYOFF SCORING STREAK**

Gostkowski has now kicked at least one point in 28 straight postseason games, second all-time in NFL postseason history.

#### MOST CONSECUTIVE GAMES SCORING/POSTSEASON

Player	Team(s) Consec. Gn	ns Scoring
Adam Vinatieri	NE/IND	32
Stephen Gostkowski	New England	28
David Akers	PHI/SF	24

#### **GOSTKOWSKI TIES SUPER RECORD**

Gostkowski kicked two field goals in Super Bowl LIII and now is tied with Adam Vinatieri for the most field goals in Super Bowl history with seven.

#### **GOSTKOWSKI PILING ON**

Gostkowski has now played in 28 playoff games. Only Tom Brady (40), Adam Vinatieri (32) and Jerry Rice (29), have appeared in more postseason games.

#### MOST GAMES PLAYED IN NFL POSTSEASON HISTORY

Player	Team(s)	<b>Games Played</b>
Tom Brady	New England	
Adam Vinatieri		
Jerry Rice	SF/OAK/SEA	
Stephen Gostkowski		
D.D. Lewis		
Peyton Manning	IND/DEN	27
Larry Cole		
Bill Ŕomanowski		

#### **GOSTKOWSKI PLAYED IN SIXTH SUPER BOWL**

By appearing in Super Bowl LIII, Gostkowski played in his sixth Super Bowl. He tied Mike Lodish (four with Buffalo and two with Denver) for the second-most Super Bowls played, behind the nine by Tom Brady.

#### **GOSTKOWSKI THIRD IN SUPER BOWL POINTS**

Gostkowski scored nine points to push his total to 33 Super Bowl points, the third-most in Super Bowl history.

#### SUPER BOWL ALL-TIME LEADING SCORERS

Player	Points
Jerry Rice	
Adam Vinatieri	
Stephen Gostkowski	
Emmitt Smith	
James White	26



## **NINE STRAIGHT 11-WIN SEASONS**

The Patriots have won 11 games 20 times in team history, including a current streak of and NFL-record nine consecutive years dating back to 2010. The Patriots have had 11 or more wins 16 times in Robert Kraft's 25 seasons of ownership after having only four 11-win seasons prior to Kraft purchasing the team (1976, 78, 85-86).

#### MOST 11-WIN SEASONS SINCE 1970 MERGER

Team	11+ Win Seasons
New England	
Dallas	17
Pittsburgh	17
Denver	15
San Francisco.	15

#### **MOST CONSECUTIVE 11-WIN SEASONS**

Team	Years	Consec. Seasons w/11+ Wins
New England	2010-18	9
Indianapolis	2003-09	7
Dallas	1976-81	6
San Francisco	1994-98	5

#### **DIVISIONAL DOMINANCE**

The Patriots have the highest winning percentage vs. division opponents from November until the end of the season since 2002.

### TOP LATE-SEASON WINNING PERCENTAGE VS. DIVISION OPPONENTS SINCE 2002

DIVISION OPPONENTS SINCE 2002					
Team	W	L	T	Pct.	
New England	45	13	0	.776	
Indianapolis	45	16	0	.738	
Pittsburgh	47	18	0	.723	
Green Bay	41	22	1	.648	
Seattle	38	21	0	.644	

### **TOP-10 OFFENSE**

Since the 1970 merger, the Patriots offense has finished in the top 10 a total of 23 times, including 13 times under Bill Belichick. The 2018 Patriots finished 5th in the NFL with 393.4 yards per game.

#### **TOP-10 OFFENSE UNDER BILL BELICHICK**

		Yards per Game
2017		
2016		
2015	6	
2013	7	
2012		
2010	8	
2009		
2007		411.3
2005	7	
2004	7	411.3

# **TOP OFFENSE**

The Patriots had finished in the top 10 in offense for seven straight seasons (2007-13), second only to the 11 straight by New Orleans (2006-16). The NFL record for the most consecutive seasons finishing with a top-10 offense since the merger in 1970 is the San Francisco 49ers with 15 (1982-96).

# **FORCING THE ISSUE**

The Patriots lead the NFL with a plus-208 turnover margin since the 1994 season.

#### NFL TURNOVER MARGIN SINCE 1994 New England......+208

New Eligiditu	
Kansas City+150	
Green Bay+100	

### **STRONG IN THE SECOND HALF**

Since 2001, the Patriots have done a remarkable job of finishing the season strong, compiling an NFL-best 112-31 (.783) record in games on or after Thanksgiving.

#### PATRIOTS BEFORE AND AFTER THANKSGIVING SINCE 2001

	SINCE 2001				
Season	<b>Pre-Thanksgiving</b>	Post-Thanksgiving	<b>Overall</b>		
2001	5-5 (.500)	9-0 (1.000)	14-5*		
2002	6-5 (.545)	3-2 (.600)^	9-7		
2003	9-2 (.818)	8-0 (1.000)	17-2*		
2004	9-1 (.900)	8-1 (.889)	17-2*		
2005	6-4 (.600)	5-3 (.625)	11-7*		
2006	7-3 (.700)	7-2 (.777)	14-5*		
2007	10-0 (1.000)	8-1 (.889)	18-1*		
2008	7-4 (.636)	4-1 (.800)	11-5		
2009	7-3 (.700)	3-4 (.429)	10-7*		
2010	8-2 (.800)	6-1 (.857)^	14-3*		
2011	7-3 (.700)	8-1 (.889)	15-4*		
2012	7-3 (.700)	6-2 (.750)^	13-5*		
2013	8-3 (.727)	5-2 (.833)	13-5*		
2014	9-2 (.818)	6-2 (.750)	15-4*		
2015	10-0 (1.000)	3-5 (.375)	13-5*		
2016	8-2 (.800)	9-0 (1.000)	17-2*		
2017	8-2 (.800)	7-2 (.777)	15-4*		
2018	7-3 (.700)	7-2 (.778)	14-5*		
Totals	138-47 (.746)	112-31 (.783)	250-78		

\*-Includes playoffs

^Includes games played on Thanksgiving

#### BEST RECORDS ON OR AFTER THANKSGIVING SINCE 2001 (INCLUDING PLAYOFFS)

Team	w	L	<b>T</b>	Pct.
New England	112	31	0	.783
Pittsburgh	87	42	0	.674
Green Bay	78	50	0	.609
Indianapolis	76	49	0	.608
Seattle	77	51	0	.602

# Gíllette STADIUM

# **SHARP AT GILLETTE**

The Patriots concluded a 20-game home winning streak with a 20-16 win over Dallas on Oct. 16, 2011. It was the longest home win streak in team history. The Patriots own an overall record of 116-21 (.847) at Gillette Stadium in regular season games. The NFL record for most consecutive home victories is 27, achieved by Miami from 1971-74.

#### HIGHEST HOME WINNING PERCENTAGE SINCE 1970 (MINIMUM 25 GAMES)

Team	Stadium	W-L-T	Win Pct.		
New England	Gillette Stadium	116-21-0	.847		
Miami	Orange Bowl	101-22-1	.819		
Minnesota	Metropolitan Stadium	64-23-1	.733		
Pittsburgh	Heinz Field	104-40-1	.721		
Pittsburgh	Three Rivers Stadium	169-67-0	.716		
Seattle	Century Link	96-41-0	.701		

#### LONGEST HOME WINNING STREAK/PATRIOTS HISTORY (REGULAR SEASON ONLY)

Streak	First Win	Last Win	
20	Dec. 21, 2008	Oct. 16, 2011	
18	Dec. 29, 2002	Sept. 8, 2005	
16	Dec. 30, 2012	Dec. 28, 2014	
14	Oct. 22, 2017	Present	
12	Nov. 26, 2006	Sept. 7, 2008	
10		Oct. 30, 1977	





# **TEAM RANKINGS**

During the past 18 seasons, the Patriots defense has consistently ranked higher in points allowed than in yards allowed. The only exceptions came in 2004 and 2015.

PATRIOTS DEFENSIVE RANKINGS SINCE 2000				
Year	Avg. Points Allowed	-		
2017				
2016				
2015	19.7 (10)			
2014				
2013				
2012				
2011				
2009				
2004				

# IN A RUSH FOR THE END ZONE

Since 2003, the Patriots are the only team to average at least one rushing touchdown per game. The Patriots have 280 rushing touchdowns in 258 games.

#### RUSHING TOUCHDOWNS SINCE 2003 (REGULAR SEASON ONLY)

Team	Rush TDs since 2003	
New England		
Kansas Čity		
New Orleans		
Carolina		
Minnesota		

# **HISTORIC SCORING CLIP**

The Patriots had a historic scoring output over a three-game span in October and November 2014. New England tied a team record by scoring 40 or more points in three consecutive games from Oct. 26 to Nov. 16. The Patriots also scored 40 or more in three straight games in 2007. The Patriots have scored 40 or more points 62 times in team history, including 35 times since Bill Belichick became head coach in 2000, and 19 times since 2010.

#### MOST CONSECUTIVE GAMES WITH 40+ POINTS IN PATRIOTS HISTORY

IN PATRIOTS HISTORY					
Gm	Year	Game 1	Game 2	Game 3	
3	2014	10/26/14 (51-23 v. CHI)	11/02/14 (43-21 v. DEN)	11/16/14 (42-20 @ IND)	
3	2007	10/14/07 (48-27 @ DAL)	10/21/07 (49-28 @ MIA)	10/28/07 (52-7 v. WAS)	
2	1962	09/21/62 (41-16 v. DEN)	10/06/62 (43-14 @ NYT)		
2	2002	09/15/02 (44-7 @ NYJ)	09/22/02 (41-38 v. KC)		
2	2008	12/14/08 (49-26 @ OAK)	12/21/08 (47-7 v. ARZ)		
2	2010	11/25/10 (45-24 @ DET)	12/06/10 (45-3 v. NYJ)		
2	2012	11/18/12 (59-24 v. IND)	11/22/12 (49-19 @ NYJ)		
2	2015	09/20/15 (40-32 @ BUF)	09/27/15 (51-17 vs. JACK)		

# **SCORING FLURRY**

The Patriots scored three touchdowns in a 57-second span during the final two minutes of the first half against Chicago on Oct. 26, 2014, turning a 17-7 lead into a 38-7 cushion. It was the fastest three-touchdown flurry in the NFL since the Patriots had three touchdowns in 52 seconds against the New York Jets on Nov. 22, 2012. The Patriots are one of three teams to score three touchdowns in under a minute since the 1970 merger, and are the only team to have achieved the feat twice.

#### NFL TEAMS TO SCORE THREE TDS IN LESS THAN ONE MINUTE

Team	Opponent	Date
New England	Chicago	10/26/14
New England	N.Y. Jets	11/22/12
Seattle	Minnesota	
Atlanta	Carolina	

#### HOW THE PATRIOTS SCORED THREE TOUCHDOWNS IN 57 SECONDS:

- Rob Gronkowski caught a 2-yard touchdown pass from Tom Brady with 1:57 left in the first half to make the score 24-7 and cap off a 10-play, 80-yard drive.
- After the Patriots defense forced a three-and-out, a 42-yard Julian Edelman punt return gave New England possession at the Chicago 9-yard line, and Brady found Brandon LaFell for a 9-yard touchdown on the next play to give the Patriots a 31-7 lead with 1:07 left in the first half.
- On the Bears first play following the LaFell touchdown, Zach Moore forced a Jay Cutler fumble that was recovered by Rob Ninkovich and returned for a 15-yard touchdown that gave the Patriots a 38-7 Patriots lead with 55 seconds left in the first half.

# A COMEBACK FOR THE AGES

The Patriots came back from a 24-point deficit to defeat the Broncos, 34-31, in overtime in a Sunday Night Football matchup on Nov. 24, 2013, marking the largest regular-season comeback win in team history, after trailing 24-0 at halftime.

New England's previous best comeback win was from a 23-0 deficit to win, 38-23, vs. Seattle (09/16/84). The Patriots also came back from 22 points down to win at the New York Giants, 23-22 (12/21/96). The Patriots have come from 21 points down to win four times, most recently vs. Buffalo (01/01/12).



# **ALL-TIME PLAYOFF RESULTS**

The Patriots have compiled a 37-20 record in their 57 playoff games and their .649 playoff winning percentage is the best in NFL history among teams that have played at least 15 playoff games.

# PATRIOTS PLAYOFF RECORD BY ROUND

Round	Record
First Round*	0-1
Wild Card Round	4-3
Divisional Round	16-6
AFC Championship	11-4
AFL Championship	0-1
Super Bowl	6-5
Total	37-20

\*1982 Strike Season

#### ALL-TIME BEST NFL PLAYOFF RECORDS (MINIMUM 15 POSTSEASON GAMES)

·····	(				
Team	Wins	Losses	Win Pct.		
New England	37	20	.649		
Baltimore	15	9	.625		
Green Bay	34	22	.607		
San Francisco	30	20	.600		
Pittsburgh	36	25	.590		
OAK/L.A. Raiders	25	19	.568		
Dallas	35	28	.556		

#### 

Pittsburgh Steelers	.36
Dallas Cowboys	.35
Green Bay Packers	
San Francisco 49ers	.30
Oakland Raiders	.25

# PATRIOTS IN THE PLAYOFFS

The Patriots have qualified for the playoffs 26 times in their 59-year history. Twenty of those playoff berths have come in the 25 seasons since Robert Kraft purchased the team in 1994, a dramatic contrast to the six total playoff berths the team earned in its first 34 years of existence. The Patriots have won 21 division crowns, including 16 in the last 18 seasons, and 18 of which have come since Robert Kraft's purchase in 1994.

## **PATRIOTS PLAYOFF SEASONS (26)**

Year	How Qualified	Seed	Rec.	Result
2018	Division Champions	2	3-0	Super Bowl Champions
2017	Division Champions	1	2-1	AFC Champions
2016	Division Champions	1	3-0	Super Bowl Champions
2015	Division Champions	2	1-1	AFC Championship Game
2014	Division Champions	1	3-0	Super Bowl Champions
2013	Division Champions	2	1-1	AFC Championship Game
2012	Division Champions	2	1-1	AFC Championship Game
2011	<b>Division Champions</b>	1	2-1	AFC Champions
2010	Division Champions	1	0-1	AFC Divisional Round
2009	Division Champions	3	0-1	Wild Card Round
2007	<b>Division Champions</b>	1	2-1	AFC Champions
2006	Division Champions	4	2-1	AFC Championship Game
2005	Division Champions	4	1-1	AFC Divisional Round
2004	<b>Division Champions</b>	2	3-0	Super Bowl Champions
2003	Division Champions	1	3-0	Super Bowl Champions
2001	<b>Division Champions</b>	2	3-0	Super Bowl Champions
1998	Wild Card	6	0-1	Wild Card Round
1997	Division Champions	3	1-1	AFC Divisional Round
1996	Division Champions	2	2-1	AFC Champions
1994	Wild Card	5	0-1	Wild Card Round
1986	Division Champions	3	0-1	AFC Divisional Round
1985	Wild Card	5	3-1	AFC Champions
1982*	16-Team Format	7	0-1	First Round
1978	Division Champions	2	0-1	AFC Divisional Round
1976	Wild Card	4	0-1	AFC Divisional Round
1963	Division Champions		1-1	AFL Championship Game

#### \*-Strike Year | Bold indicates Kraft era

37-20 Record

## PLAYOFF BERTHS UNDER KRAFT

New England has qualified for the playoffs 26 times in its 59-year history. The Patriots have earned 20 of those playoff berths in the 25 seasons since Robert Kraft purchased the team in 1994. New England has won 21 division crowns overall (20 AFC East crowns) and has qualified as a Wild Card team on four occasions (1998, 1994, 1985 and 1976).



The Patriots also qualified for the playoffs in 1982 as part of a 16team tournament following a players' strike.

# **ANNUAL ACHIEVEMENT**

The Patriots won more than half of their games for the 18th straight year in 2018. They are the first team to win more than half of their games in 18 straight seasons since free agency began in 1993.

The Patriots are also the first team to win more than half of their games in 18 straight seasons since the 1970 AFL-NFL merger, moving past the 49ers (16 straight from 1983-98) and the Cowboys (16 straight from 1970-85).

The Patriots have now won nine or more games in 22 of the 25 seasons Robert Kraft has owned the team.

#### MOST CONSECUTIVE WINNING SEASONS (SINCE 1970 NFL MERGER)

Team	Years	Winning Seasons
New England		
San Francisco	1983-98	16
Dallas	1970-85	16
Oakland	1970-80	11

#### MOST CONSECUTIVE WINNING SEASONS ALL-TIME

Team	Years	Winning Seasons
Dallas		
New England	2001-18	
San Francisco		
Oakland	1965-80	
Chicago	1930-44	
Green Bay	1934-47	14
Cleveland	1957-69	

#### **CONTINUED ADVANCEMENT**

#### TEAMS TO WIN AT LEAST ONE PLAYOFF GAME IN CONSECUTIVE SEASONS

Team	Years	Consec. Seasons	Wins
New England	2011-18	8	16
Dallas	1991-96	6	12
Seattle	2012-16	5	8
New England	2003-07	5	11
Baltimore	2008-12	5	9
Philadelphia	2000-04	5	7
Green Bay	1993-97	5	9
Oakland	1973-77	5	7

#### **2018 AFC EAST CHAMPIONS**

The New England Patriots claimed the AFC East Division title for the 10th consecutive season and for the 18th time under Robert Kraft in 2018. New England joined the Atlanta Braves as the only franchises from the NFL, NBA, MLB or NHL to win at least 10 straight division titles. Atlanta won 14 consecutive division championships from 1991-2005.

#### DIVISION CHAMPIONSHIPS SINCE 1994

New England	18
Pittsburgh	13
Green Bay	
Indianapolis	10

# **PATRIOTS** PLAYOFF NOTES

# **PLAYOFF TRENDS SINCE 1970**

PATRIOTS PLAYOFF TRENDS (SINCE 1970 NF All-Time (36-19)	L MERGER)
vs. AFC	
vs. NFC	6-5
Home	
Away	
Leading at Halftime	
Trailing at Halftime	6-13
Tied at Halftime	3-2
Leading After 3 Quarters	
Tied After 3 Quarters	4-0
Trailing After 3 Quarters	6-15
Decided by 7 Points or Fewer	
Decided by 3 Points or Fewer	7-4
When Scoring First	27-7
When Not Scoring First	
Positive Turnover Ratio	
Even Turnover Ratio	6-5
Negative Turnover Ratio	
Winning or Even Penalty Ratio	27-4
Losing Penalty Ratio	9-15
With a 100-Yard Rusher	11-0
Without a 100-Yard Rusher	24-19
With a 100-Yard Receiver	19-8
Without a 100-Yard Receiver	17-11
When Allowing a 100-Yard Rusher	4-5
When Not Allowing a 100-Yard Rusher	
When Allowing a 100-Yard Receiver	
When Not Allowing a 100-Yard Receiver	
With a 300-Yard Passer	
Without a 300-Yard Passer	
Allowing a 300-Yard Passer	
Not Allowing a 300-Yard Passer	28-16

# **MOST PLAYOFF WINS IN A DECADE**

The Patriots have won 16 playoff games so far this decade to set a new record for the most playoff victories by any NFL team in a decade.

MOST PLAYOFF VICTORIES IN A DECADE					
Team	Decade	Playoff Wins	Championships		
New England	2010-presen	t 16	2014, 16, 18		
New England	2000s	14	2001, 03, 04		
Dallas	1970s	14	1971, 77		
Pittsburgh	1970s	14	1974-75, 1978-79		
San Francisco	1980s	13	1981, 84, 1988-89		
Dallas	1990s	12	1992-93, 95		
Washington	1980s	11	1982, 87		
Buffalo	1990s	10			
Philadelphia	2000s	10	-		
Pittsburgh	2000s	10	2005, 08		

#### SUSTAINED PLAYOFF SUCCESS

The Patriots won 12 playoff games from 2014-present, the NFL's highest playoff victory total over a five-season span.

Team	5-Year Span	Playoff Wins	SB Wins
New England	2014-present	12	3
New England	2003-07	11	2
Dallas	1991-95	11	3
Dallas	1992-96	11	3
New England	2013-17	10	2
New England	2001-05	10	3
Pittsburgh	1974-78	10	3
Pittsburgh	1975-79	10	3

# PATS REACH 50 PLAYOFF GAMES

The Patriots are one of five NFL teams with 50 postseason games.

#### MOST POSTSEASON GAMES PLAYED

Team	Games Played
Dallas	63
Pittsburgh	61
New England	57
Green Bay	
San Francisco	

# PATRIOTS AT HOME IN THE PLAYOFFS

The Patriots are 23-4 (.852) at home in the playoffs in their history. Twenty-six of the franchise's 27 home playoff games have taken place since Robert Kraft purchased the team 25 years ago. After Kraft bought the team, the Patriots won 11 consecutive home playoff games before experiencing a home loss.

#### PATRIOTS AT HOME IN THE PLAYOFFS (23-4)

Date	Round	Opponent	W/L	Score
01/13/19	AFC Divisional	L.A. Chargers	W	41-28
01/21/18	AFC Championship	Jacksonville	W	24-20
01/13/18	AFC Divisional	Tennessee	W	35-14
01/22/17	AFC Championship	Pittsburgh	W	36-17
01/14/17	AFC Divisional	Houston	W	34-16
01/16/16	AFC Divisional	Kansas City	W	27-20
01/18/15	AFC Championship	Indianapolis	W	45-7
01/10/15	AFC Divisional	Baltimore	W	35-31
01/11/14	AFC Divisional	Indianapolis	W	43-22
01/20/13	AFC Championship	Baltimore	L	13-28
01/13/13	AFC Divisional	Houston	W	41-28
01/22/12	AFC Championship	Baltimore	W	23-20
01/14/12	AFC Divisional	Denver	W	45-10
01/16/11	AFC Divisional	N.Y. Jets	L	21-28
01/10/10	AFC Wild Card	Baltimore	L	14-33
01/20/08	AFC Championship	San Diego	W	21-12
01/12/08	AFC Divisional	Jacksonville	W	31-20
01/07/07	AFC Wild Card	N.Y. Jets	W	37-16
01/07/06	AFC Wild Card	Jacksonville	W	28-3
01/16/05	AFC Divisional	Indianapolis	W	20-3
01/18/04	AFC Championship	Indianapolis	W	24-14
01/10/04	AFC Divisional	Tennessee	W	17-14
01/19/02	AFC Divisional	Oakland	W	16-13 (OT)
12/28/97	AFC Wild Card	Miami	W	17-3
01/12/97	AFC Championship	Jacksonville	W	20-6
01/05/97	AFC Divisional	Pittsburgh	W	28-3
12/31/78	AFC Divisional	Houston	L	14-31
	HOME DO	MINANCE		

#### HOME DOMINANCE

The Patriots have a 23-4 (.852) all-time record in home playoff games. The Patriots .852 winning percentage at home in the post-season is first among teams with at least 15 home playoff games and their 23 wins are the most. The Patriots are one of four teams with at least 20 wins at home. Pittsburgh and Dallas have 21 home wins in the postseason, followed by San Francisco (20).

BEST HOME PLAYOFF RECORDS				
Team	Record	Win Pct.		
New England	23-4			
Oakland				
Green Bay				
Denver		773		
Washington				
Dallas	21-9			
San Francisco				



# **CONSECUTIVE PLAYOFF SEASONS**

The Patriots have now made the playoffs for 10 straight seasons (2009-18), setting an NFL record for most consecutive seasons reaching the postseason.

#### MOST CONSECUTIVE PLAYOFF SEASONS IN NFL HISTORY

Team	Consec. Playoff Seasons (Years)
New England	
Dallas	
Indianapolis	
Green Bay	
Pittsburgh	
L.A. Rams	
Dallas	

## EIGHT STRAIGHT AFC CHAMP. GAMES

The Patriots advanced to the AFC Championship for the eighth straight season in 2018, the most consecutive conference title appearances by an NFL team in history.

#### MOST CONSECUTIVE CONFERENCE CHAMPIONSHIP GAME APPEARANCES SINCE 1970 MERGER

Team	Years	Results
New England	(8) 2011-18	. (5-3) W, L, L, W, L, W, W, W
Oakland	(5) 1973-77	(1-4) L, L, L, W, L
Philadelphia	(4) 2001-04.	(1-3) L, L, L, W
Buffalo Bills	(4) 1990-93 .	(4-0) W, W, W, W
Dallas	(4) 1970-73	(2-2) W, W, L, L
Dallas	(4) 1992-95 .	(3-1) W, W, L, W
San Francisco	(3) 2011-13	(1-2) L, W, L
Dallas	(3) 1980-82 .	(0-3) L, L, L
Green Bay	(3) 1995-97 .	(2-1) L, W, W
Miami	(3) 1971-73	(3-0) W, W, W
Pittsburgh	(3) 1974-76	(2-1) W, W, L
San Francisco	(3) 1992-94 .	(1-2) L, L, W
San Francisco	(3) 1988-90.	(2-1) W, W, L
St. Louis	(3) 1974-76	(0-3) L, L, L

## PATRIOTS EARN ANOTHER BYE

The Patriots secured a first round playoff bye in 2018 for the 13th time since 2001 - a feat unmatched by any team in the NFL in the last 18 years.

MOST PLAYOFF E Team	
New England	
Denver	5
Pittsburgh	5
Atlanta	4
Chicago	4
Philadelphia	4

# **MOST BYES SINCE 1990**

The Patriots earned a first-round bye in the 2018 NFL playoffs and lead the NFL with 14 first-round byes since the current NFL playoff format was instituted in 1990. The Patriots earned a first-round bye for the ninth consecutive season, becoming the first team in NFL history to do so. Dallas and San Francisco earned four straight byes from 1992-95 and Denver had four straight from 2012-15.

#### MOST BYES SINCE 1990

Team	<b>Playoff Byes</b>
New England	14
Pittsburgh	9
Denver	8
San Francisco	8

## **TITLE TOWN**

The Patriots extended their mark to 10 straight division titles in 2018. They join the Atlanta Braves (14) as the only franchises from the NFL, NBA, MLB or NHL to win at least 10 straight division titles. The New York Yankees (1998-06), Colorado Avalanche (1995-03), LA Lakers (1982-90) and Boston Celtics (1957-65) are the teams from the other major four sports that have streaks of nine straight titles.

MOST	CONSECUTIVE DIVIS	SION TIT	LES
Team	Division	Titles	Years
New England	AFC East	10	2009-18
L.A. Rams	NFC West	7	1973-79
Pittsburgh	AFC Central	6	1974-79
Minnesota	NFC Central	6	1973-78
Dallas	NFL Capitol/NFC East	6	1966-71
Cleveland	American/Eastern Conf.	6	1950-55
New England	AFC East	5	2003-07
Denver	AFC West	5	2011-15
Indianapolis	AFC South	5	2003-07
Dallas	NFC East	5	1992-96
San Francisco	NFC West	5	1986-90
Chicago	NFC Central	5	1984-88
Oakland	AFC West	5	1972-76

The Patriots have won the AFC East for 10 straight seasons, besting the five straight the team won from 2003-07 for the longest streak in AFC East division history. The Patriots have won 16 of the last 18 division crowns. The Patriots have won 18 division titles in the 25 seasons since Robert Kraft bought the team in 1994.

MOST CONSECUTIVE AFC EAST TITLES			
Team	Streak	Years	
New England	10	2009-18	
New England		2003-07	
Buffalo			
Miami		1981, 83-85*	
Miami			
Baltimore Colts			
Buffalo Bills			

\*Due to 1982 strike, the NFL played just a nine-game season and the standings were not divided into divisions that season. @AFL

#### **ALL-TIME SUPER BOWL BERTHS**

The Patriots advanced to their 11th Super Bowl with a win over Kansas City in the 2018 AFC Championship Game, a total that is the most in NFL history.

#### MOST SUPER BOWL APPEARANCES

Team	Super Bowls
New England	11
Dallas	8
Denver	8
Pittsburgh Steelers	8
San Francisco 49ers	6
GB, NYG, OAK, WAS, M	IIA5

## WINNING TANDEM

Bill Belichick and Tom Brady are the winningest coach and quarterback tandem in the postseason and continued to build on their success in 2018.

### MOST POSTSEASON APPEARANCES

QB/HC	Playoff Wins
Bill Belichick/Tom Brady	
Chuck Noll/Terry Bradshaw	14
Tom Landry/Roger Staubac	h11

# **PATRIOTS** FOOTBALL NETWORK

The Patriots Football Network (PFN) is the full portfolio of media offerings from the six-time Super Bowl Champion New England Patriots. PFN provides Patriots content produced both in-house and with media partners spanning print, television, radio and the Internet.

# PATRIOTS ALL ACCESS

The Emmy Award-winning "Patriots All-Access" airs weekly throughout the season on WBZ-TV Channel 4 in Boston and regional affiliates in Hartford, Providence, Springfield, Burlington, Portland and Bangor. "Patriots All-Access" features exclusive behind-the-scenes access and in-depth weekly features on Patriots players and personnel. Hosted by WBZ's Steve Burton, the show features weekly sitdowns with Bill Belichick including the popular "Belestrator" segment where the coach breaks down upcoming opponents with Scott Zolak.

"Patriots All-Access" airs Fridays from 7-8 p.m. on **WBZ-TV** and Sunday from 9-10 a.m. on **myTV38** in Boston. **Check local listings for airtime.** 

## **PATRIOTS THIS WEEK**

Insider information. Passionate debate. Timely analysis. That's what "Patriots This Week" delivers. The show, hosted by Bob Socci with former Patriots Scott Zolak and Matt Chatham, is a fast-paced, half-hour of football talk. From breaking down the previous contest to game planning the next opponent, there's no better way to get ready for football than "Patriots This Week" — every Friday night at 10:30 p.m. on NBC Sports Boston.

## PATRIOTS.COM

#### NEWS

Patriots.com features daily updates and exclusive content from the writers of Patriots Football Weekly, offering everything from breaking news to player features and the popular "Unfiltered Q&A" postings.

#### VIDEO

The Patriots offer video ready for any device with a screen. Live video includes every Coach Belichick and Tom Brady press conferences, the Dunkin Donuts pregame and postgame shows and other events such as special episodes of Patriots All-Access and the Patriots Hall of Fame induction ceremony. On demand video ranges from daily news updates, special features, player interviews, game highlights and Patriots Cheerleaders. Video offerings also include exclusive content such as postgame locker room celebrations and "Belichick Breakdowns" where coach gives his unique insight into opponents and plays.

#### AUDIO

Live, original radio shows and on demand podcasts produced from the studios at Gillette Stadium are available on Patriots.com, the Patriots app, Tuneln Radio, iTunes and other podcast platforms. The line-up includes "Patriots Unfiltered," the team's flagship show featuring the writers from Patriots.com and "Patriots Playbook" with John Rooke. New for 2019 - "Patriots Off Topic" is a weekly podcast hosted by Lifestyle editor Angelique Fiske and Patriots social media editor Mackenzie Knoop, covering all things Patriots off the field, in the community and on social media.

Additional audio content includes every press conference and conference call, player interviews, Training Camp-cast, Patriots Roster Report, Patriots Prospect Reports and special live NFL Draft shows. Wherever there's a speaker, there's Patriots audio, anytime, anywhere. Check Patriots.com for in-season and out-of-season schedules.

#### PHOTOS

The Patriots in-house photographers produce the largest selection of Patriots game action and behind-the-scenes photos in the world. Hundreds of player and cheerleader galleries will keep you clicking!

#### PATRIOTS SOCIAL MEDIA

The Patriots social media channels bring the fans closer to the team with unmatched behind-the-scenes access. From press releases and roster transactions to action photos and exclusive videos, the Patriots social media accounts are a must follow for all Patriots fans. The Patriots are active on multiple platforms, providing on-field statistics and milestones, off-the-field lifestyle content as well as information, news and updates. Follow the team's official accounts: Facebook (NewEnglandPatriots), Twitter (@patriots), Instagram (@ patriots), Snapchat ('patriots'), YouTube (patriots), Google+ (+patriots).

# PATRIOTS MONDAY ON WEEL

WEEI Sports Radio broadcasts Patriots Monday each week, offering fans unique insight and analysis from Coach Belichick and Tom Brady in addition to other Patriots players. WEEI will broadcast Patriots Monday each week, kicking off with The Greg Hill Show at 6 a.m.

# **PATRIOTS FRIDAY ON WEEI**

WEEI also broadcasts Patriots Friday each week, offering fans a look ahead at the weekend's game, match ups and rivalries. Various Patriots players will be featured on air. WEEI will broadcast Patriots Fridays each week throughout the season with Greg Hill from the Hill-Man Morning Radio Show.

# 98.5 THE SPORTS HUB PATRIOTS RADIO NETWORK





FLAGSHIP STATION OF THE NEW ENGLAND PATRIOTS

98.5 The Sports Hub is the Patriots flagship station, broadcasting every Patriots game across its radio network and featuring broadcasting duo Bob Socci and Scott Zolak. Three hours prior to kickoff, during halftime and after the game, Marc Bertrand and Chris Gasper will be serving up all the timely news and notes, while Jim Murray will join Bertrand for the postgame news, including live sound from the postgame press conferences.

# FLAGSHIP STATION

WBZ-FM	Boston	98.5 FM		
MASSACHUSETTS				
WBZ-FM	Boston	98.5 FM		
WAQY	Springfield	102.1 FM		
WBEC	Pittsfield	1420 AM		
WPKZ	Fitchburg	1280 AM		
WNAW	North Adams	1230 AM		
WBSM	New Bedford	1420 AM		
WPVQ	Greenfield	95.3 FM		
WSAR	Fall River	1480 AM		
WWFX	Worcester	100.1 FM		
WXTK	Hyannis	95.1 FM		
WMRC	Milford 103.1 F	M/1490 AM		
WBOQ	Gloucester	104.9 FM		

#### MAINE

WBLM	Portland	102.9 FM
WEBB	Augusta	98.5 FM
WEZQ	Bangor	92.9 FM
WOZI	Presque Isle	1390 AM

#### CONNECTICUT

WTIC	Hartford	1080 AM
WINY	Putnam	1350 AM
WMOS	New London	102.3 FM
WGCH	Greenwich	1490 AM
WINE	Brookfield	940 AM

#### **NEW HAMPSHIRE**

WFNQ	Nashua		106.3	FM
WPKQ	North Co	nway	103.7	FM
WSAK	Hampton		102.1	FM
WSHK	Portsmout	h/Dover	105.3	FM
WNNH	Concord		99.1	FM
WLNH	Laconia		98.3	FM
WEMJ	Laconia	107.3 F	M/1490	AM
WINQ	Keene		98.7	FM
WXXK	Lebanon		100.5	FM

#### VERMONT

WCPV	Burlington	101.3 FM
WDVT	Rutland	94.5 FM
WIKE	Newport	1490 AM
WKVT	Brattleboro	92.7 FM
WRFK	Barre/Montpelier	107.1 FM
WSTJ	St. Johnsbury	1340 AM

#### **RHODE ISLAND**

WPRO	Providence	630 AM
WEAN	Providence	99.7 FM

#### **NEW YORK**

WHTK	Rochester	1280 AM

# LAWFUL ENTRY

ONE OF THE MOST DOMINANT AND DYNAMIC DEFENSIVE BACKS EVER TO PLAY THE GAME, PATRIOTS GREAT TY LAW EARNS HIS RIGHTFUL PLACE IN THE PRO FOOTBALL HALL OF FAME

# BY ERIC J. ADLER







Ty Law's pick six in Super Bowl XXXVI not only got the Patriots on the board but provided a boost of confidence that helped the team upset the Rams and capture their first NFL championship.

ans and pundits have long debated the provenance of the Patriots dynasty – a remarkable run that includes 16 division titles, nine conference crowns, six Super Bowl championships and more regular and post season wins than any other NFL team over the past 18 years.

Some say it was Jan. 28, 2000, when the Patriots traded away a first-round draft pick to the rival N.Y. Jets to acquire head coach Bill Belichick. Others believe it occurred a few months later, on April 16, when the team found the ultimate hidden gem in the sixth round of the NFL Draft and selected quarterback Tom Brady.

But perhaps the moment – or at the least the actual play – that sparked the franchise's unprecedented streak of success came on an early February evening in 2001 with 8:49 left in the second quarter of Super Bowl XXXVI.

The Patriots, coming off a 5-11 record the year before, were a prohibitive 14-point underdogs to the St. Louis Rams, the 1999 Super Bowl champs. Led by future Pro Football Hall of Famers, QB Kurt Warner and RB Marshall Faulk, the Rams high-octane offense led the NFL in scoring from 1999-2001 with an average of 32.7 points per game, earning them the nickname "The Greatest Show on Turf."

After jumping out to a 3-0 lead on the Patriots, the Rams were poised for more in the second quarter when Kurt Warner dropped

back to pass from his own 39-yard line. But the NFL MVP faced a jailbreak blitz from linebacker Mike Vrabel, forcing him to throw early and off his back foot. The errant pass, intended for Isaac Bruce, was intercepted by cornerback Ty Law, who returned it 47 yards for a touchdown to get the Patriots on the board.

New England forced two more turnovers and converted them into points to build a two-touchdown lead, but the Rams rallied with two fourth-quarter scores to tie the game. Then, with just 1:21 to go, Brady led a nine-play drive that culminated with Adam Vinatieri's 48yard game-winning field goal as the clock hit triple zeros, securing a world-shocking 20-17 win and putting a Boston-sized exclamation point on the Patriots' first Super Bowl title.

As confetti fell from the roof of the Louisiana Superdome, the Patriots were showered with just as much praise. Brady, Belichick and Vinatieri were all feted, as was Patriots owner and Brookline native Robert Kraft, who had delivered on his pledge to bring a title to his hometown team. There was also adulation for the team as a whole, as the Patriots broke long-standing tradition during pregame when they elected to be introduced as a team instead as individuals.

But Law's pick six was the proverbial punch in the gut that let everyone know – most of all the almighty and powerful Rams – that the Patriots were for real; they came to play.

2019 SEASON





Ty Law's three-interception against Peyton Manning and Colts in the 2003 AFC Championship propelled the Patriots to their second trip to the Super Bowl in three years

"Let's man up and get in their faces," said Law of the game plan to be physical with the Rams receivers. "We just can't let them run all over and do what they've been doing. I stood up and said, 'I got Isaac Bruce.' Otis Smith stood up and said, 'I got Torry Holt.' Terrell Buckley and Tebucky Jones stood up and said, 'I got him,' and 'I got him.' It changed everything."

The pick six in the Super Bowl became Law's signature play, the one he'll always be remembered for. But he had many other highlights during his productive 15-year pro career, the first 10 of which he spent in New England.

A three-time Super Bowl champion, five-time Pro Bowler and two-time first-team All-Pro, Law recorded 53 interceptions, 169 pass deflections and five TDs. He twice led the NFL with the most interceptions in a season, including nine in 1998 to become the first Patriots player to lead the league in that category.

Law finished with 36 interceptions as a Patriot, tying the career mark originally set by fellow Patriots Hall of Famer Raymond Clayborn. Entering the 2019 season, he ranks first in interception return yards (583) and interceptions returned for a touchdown (6).

"He was aggressive, but he was calculated. When he pulled the trigger, he could pull it and make a lot of big plays," said Bill Belichick, who served as Law's head coach for five seasons and secondary coach in 1996 when the Patriots reached their second Super Bowl. "He had excellent ball skills and anticipation, but was also a physical, tough player at that position, which you don't always see."

Law's tenaciousness originated in Western Pennsylvania, where he helped lead Aliquippa High School to the 1991 PIAA AA state championship. A year later, he became a freshman starter at the University of Michigan and helped lead the team to a 9-0-3 record and a Rose Bowl win.

Following his productive three-year collegiate career, Law was selected by the Patriots in the first round (23rd overall) of the 1995 NFL Draft and quickly became a governing force in the secondary. He took over as a starter in Week 12 during his rookie season and made an interception in three consecutive games.

Law's coming out party occurred the following year against Dallas (winners of three of the previous four Super Bowls) when he picked off two Troy Aikman passes and held Cowboys star WR Michael Irvin to a pedestrian six catches for 76 yards.

"That's what Ty Law always wanted every single week – he wanted to line up face-to-face, with the best guy on the other team," said Bryan Morry, former Patriots Football Weekly editor and team's Executive Director of the Patriots Hall of Fame.

Law, who established himself as the team's top cornerback, continued to raise his level of play, even and especially after the 2001 Super Bowl win. In 2003, he was part of a record-breaking Patriots defense that led the NFL in five key categories: opponents points per game (14.9), interceptions (29), fewest touchdown receptions allowed (11), opponent's passer rating (56.2) and pass deflections (121), as the team captured its second Super Bowl title in a win over the Carolina Panthers.

Yet some of Law's best plays were ones that fans never saw. That's because he shut down the opponent's best receivers. Consequently, the ball and the TV camera never came their way.

"Ty Law was one of the greatest players in franchise history and one of the premier corners in the NFL," Patriots owner Robert Kraft said.

The NFL agreed with that this year, electing Law to the Pro Football Hall of Fame. Along with John Hannah and Andre Tippett,



Law finished with 36 interceptions as a Patriot, tying the career mark originally set by fellow Patriots Hall of Famer Raymond Clayborn. He ranks first in team history in interception return yards (583) and interceptions returned for a touchdown (6).



he is one of just three former Patriots to play a decade with the team and also earn the NFL's highest honor.

Law was a finalist for the Hall of Fame the previous two years but passed over. This February, the night before the Patriots played the Rams in Super Bowl LIII – ironically almost 17 years to the day of Law's famous pick six against the Rams – he got the call he was headed for Canton.

Sitting in his hotel room in Atlanta, Law heard a knock at the door and grumbled aloud, "This better not be no damn room service." It wasn't. The knock came from Pro Football Hall of Fame President David Baker, who personally delivered the good news.

"Everything just left my body," said Law. "I tried to tell myself, 'You ain't going to cry on TV.' But I lost that bet."

Though Law received a groundswell of support for his HOF candidacy, one thing that might have swayed the selection committee to vote for him this year was a recommendation letter from Brady – the only player in NFL history to win six Super Bowls.

"I can remember how upset I would get when I would make a mistake in practice and Ty would capitalize on it. Looking back, I realize how lucky I was then to be challenged every day by one of the greatest cornerbacks to ever play the game," Brady wrote. "It helped me work harder to become successful in this league and ultimately prepared me to become the player I am today.

"There have been a lot of great cover corners in the NFL during my career. While Ty would certainly qualify as one of them, what made him unique was his physical style of play," continued Brady. "He was a tenacious tackler and one of the game's greatest bump-and-run defenders. He always wanted to defend the opponent's best receiver and typically took them out of the game. He was great at knocking a receiver off his route, baiting quarterbacks into bad reads and capitalizing on ill-fated throws."

That was never more apparent than in the 2003 AFC Championship Game. Law hounded Marvin Harrison and other Colts receivers and picked off future Hall of Fame quarterback Peyton Manning three times in a 24-14 win that sent the Patriots to the Super Bowl for the second time in three years.

"This was probably the most simple game plan that we had," said Law, who intercepted seven passes by Manning in 10 games against him. "Just go out there and stick them and beat them up at the line of scrimmage."

Law's physical play, coupled with petulant complaints from the Colts, prompted the NFL to more strictly enforce the five-yard illegal contact rule on defensive backs. Following the 2003 season, the competition committee redefined illegal contact and cracked down on pass interference penalties. In that way, Law changed the game of football.

"I mean when they start, I won't say changing the rules, but changing the rules because of the way he plays then there's probably something to be said for that," said Belichick. "I mean they didn't change them-change them, but we all know what happened."

Law only played in seven games in 2004 due to a foot injury, but helped the team cap a then-NFL record 21-game winning streak en route to the team's third Super Bowl win.

Released by New England following the 2004 season, Law brought his ball-hawking style to the N.Y. Jets, where he posted a career-high 10 interceptions in 2005, including his lone interception of Brady, which he returned for a touchdown. He then played two seasons for Kansas City (2006-07), another with Jets (08) and a final one with Denver (09), but always considered New England his home.

"I left and played on some different teams but my heart was always with the Patriots," said Law, who left quite a legacy in Foxborough.



Law, defending Jets WR Keyshawn Johnson, routinely matched up against the opposing team's best wide receiver and came away triumphant.

His No. 24 jersey number isn't retired, but purposefully passed onto the team's top cornerback from year to year; Darrelle Revis wore it in 2014 and helped the Patriots win Super Bowl XLIX, and it's currently adorned by Stephon Gilmore, who's interception late in the fourth quarter of Super Bowl LIII helped the Patriots secure a 13-3 win over the L.A. Rams.

Law also holds several prestigious Patriots honors. He was named to the Patriots all-1990s and all-2000s decade teams, in addition to the Patriots 50th Anniversary Team (he was also named a member of the NFL's all-decade team for the 2000s). In 2014, Law was inducted into the Patriots Hall of Fame – and celebrated the honor by dancing on stage with Kraft, just as the duo famously did during the Patriots first championship parade.

Law, who's launched several trampoline parks post NFL retirement, had another bounce in his step this past August when he joined fellow Aliquippa natives Mike Ditka and Tony Dorsett into the Pro Football Hall of Fame during a ceremony in Canton, Ohio. The honorary gold jacket fit him perfectly.

"He's the best cornerback I ever played with, the best defensive back," raved former Patriots linebacker Tedy Bruschi, adding Law was the heart and soul of the team's Super Bowl-winning defense.

"His skill, his ability, it's a little bit underrated in terms of what we did in our championship years because in order for everything to work, it has to start with cornerback – and Ty Law was that for us," said Bruschi. "He's a guy who led the secondary with a tone of 'I don't care how fast you are or how many points you've scored, I'm going to be in your face, hitting you in the mouth and you're not going to get the job done."

That best sums up Law. Strong-willed, strong-minded, and above all else, determined to see his team succeed, he routinely ruled on the football field.

Many fought the law and the Law won.

# TY LAW – Cornerback

PATRIOTS SEASONS (10): (1995-2004), FIVE PRO BOWLS (1998, 2001-2003, 2005) TWO-TIME ALL-PRO (1998, 2003), PATRIOTS HALL OF FAME 2014, NFL ALL-DECADE TEAM

Is a member of the NFL's all-decade team for the 2000s as well as the Patriots' all-1990s and all-2000s decade teams. He was also selected to the Patriots' 50th Anniversary Team.

Was a three-time Super Bowl Champion (XXXVI, XXXVIII, XXXIX), a four-time Pro Bowl player (1998, 2001, 2002, 2003) and a two-time All-Pro (1998, 2003) during his tenure with the Patriots.

Helped lead the Patriots to their first Super Bowl title in 2001 when he intercepted a Kurt Warner pass against the Rams and returned it 47 yards for a touchdown to get the Patriots on the board in a 20-17 upset victory.

Spent 10 seasons with the Patriots (1995-2004) after joining the team as a first round (23rd overall) draft pick out of Michigan in 1995.

"When they start changing the rules because of the way he plays, there's probably something to be said for that."

- Bill Belichick Patriots Head Coach



INTERCEPTIONS INTERCEPTIONS No Yds Avg LG G LG TD G No Yds Avg Years Years 1995 Patriots 14 3 47 15.7 38 0 2003 Patriots 15 6 112 18.7 65t 1996 Patriots 13 3 45 15.0 38t 2004 Patriots 7 0 0.0 0 1997 Patriots 70 23.3 40 0 2005 Jets 10 195 19.5 74t 16 3 16 9 133 2006 Chiefs 1998 Patriots 16 14.8 59t 1 16 4 11 2.8 16 20 10.0 1999 Patriots 13 2 27t 1 2007 Chiefs 16 2 2 1.0 2 0 2000 Patriots 15 32 16.0 32 0 2008 Chiefs 7 0 0.0 0 2001 Patriots 7 37.0 91 30.3 2009 Broncos 37 37 16 46t 2 3 53 828 2002 Patriots 16 4 33 83 29 Totals 203 15.7 74t

Tied Raymond Clayborn's career franchise-record with 36 interceptions and finished with the most interception-return yards in team history with 583.

His six interceptions returned for touchdowns are also a franchise best. He had nine interceptions in 1998 to become the first Patriots player to lead the NFL in that category.

> In the 2003 AFC Championship Game, Law intercepted three Peyton Manning passes while leading the Patriots to a 24-14 victory over the Indianapolis Colts.

Was part of a record-breaking Patriots defense in 2003 that led the NFL in five key categories: opponents points per game (14.9), interceptions (29), fewest touchdown receptions allowed (11), opponent's passer rating (56.2) and pass deflections (121) as the team captured its second Super Bowl title in a win over the Carolina Panthers.

- 2× NFL ALUMNI DEFENSIVE BACK OF THE YEAR (1998, 2003)
  - 2× NFL INTERCEPTIONS LEADER (1998, 2005)
- AFC INTERCEPTION YARDS LEADER (2005)
- PRO BOWL CO-MVP (1998)
- NFL 2000S ALL-DECADE TEAM
- NEW ENGLAND PATRIOTS ALL-1990S TEAM
- NEW ENGLAND PATRIOTS ALL-2000S TEAM

TD

0

т

0

0

0

0

- NEW ENGLAND PATRIOTS
   50TH ANNIVERSARY TEAM
- NEW ENGLAND PATRIOTS HALL OF FAME



WINNINGEST PRO SPORTS TEAMS SINCE 1994

#### PATRIOTS ARE WINNINGEST PRO SPORTS FRANCHISE SINCE 1994

Since the 1994 season, the Patriots have won 69.9 percent of their regular season games (281-121), which is the highest winning percentage in major American professional sports over that period. Since 1994, there have been 145 franchises that have fielded teams in the five major American sports leagues (NFL, MLB, NBA, NHL and MLS) and completed more than two full seasons of competition.

## HIGHEST WINNING PERCENTAGE IN MAJOR AMERICAN PROFESSIONAL SPORTS, 1994-PRESENT

(Regular Season – Includes National Football League, Major League Baseball, National Basketball Association, National Hockey League and Major League Soccer)

#### Records updated through games of September 16, 2019

Rk.	Records since 1994	Lg.	w	L	T/OTL	РСТ.
1	New England Patriots	NFL	281	121	0	0.699
2	San Antonio Spurs	NBA	1370	633	0	0.684
3	Pittsburgh Steelers	NFL	254	146	2	0.634
4	Detroit Red Wings	NHL	1058	573	269	0.628
5	Green Bay Packers	NFL	251	149	2	0.627
6	New York Yankees	MLB	2430	1700	0	0.588
7	Indianapolis Colts	NFL	236	166	Õ	0.587
8	Denver Broncos	NFL	235	167	0	0.585
9	Dallas Stars	NHL	982	666	252	0.583
10	Seattle Sounders FC	MLS	169	110	83	0.581
11	New Jersey Devils	NHL	975	668	257	0.581
12	Utah Jazz	NBA	1162	840	0	0.580
13	Philadelphia Flyers	NHL	946	654	287	0.577
14	St. Louis Blues	NHL	967	678	256	0.576
15	Houston Rockets	NBA	1152	850	0	0.575
16	Oklahoma City/Seattle Thunder	NBA	1151	851	õ	0.575
17	Pittsburgh Penguins	NHL	977	694	228	0.575
18	Boston Bruins	NHL	951	669	280	0.574
19	Washington Capitals	NHL	960	692	243	0.571
20	Los Angeles Lakers	NBA	1142	860	0	0.570
21	San Jose Sharks	NHL	959	692	253	0.570
22	Colorado Avalanche/Quebec Nordiques	NHL	956	708	235	0.570
23	New York City FC	MLS	72	51	42	0.564
24	Miami Heat	NBA	1121	871	0	0.563
25	Nashville Predators	NHL	786	597	213	0.559
26	Philadelphia Eagles	NFL	222	176	1	0.558
27	Atlanta Braves	MLB	2295	1837	0	0.555
28	Indiana Pacers	NBA	1111	890	0	0.555
29	Los Angeles Galaxy	MLS	342	259	159	0.555
30	Boston Red Sox	MLB	2276	1857	0	0.555
31	Anaheim Ducks	NHL	911	725	264	0.549
32	Baltimore Ravens	NFL	202	167	1	0.547
33	Dallas Cowboys	NFL	202	182	0	0.547
34	Dallas Mavericks	NBA	1095	907	0	0.547
35	Minnesota Wild	NHL	689	556	0 197	0.546
36	Seattle Seahawks	NFL	219	182	1	0.546
37	Portland Trail Blazers	NBA	1093	909	0	0.546
38	Los Angeles Dodgers	MLB	2246	1889	0	0.543
30 39	Chicago Blackhawks	NHL	2240 890	731	0 265	0.545
39 40	5	MLB	2239	1892	205	0.542
40 41	St. Louis Cardinals	NFL	2239	1892	0 14	
	Minnesota Vikings			740		0.541
42 43	Vancouver Canucks	NHL	895		258	0.541
	Ottawa Senators	NHL	899	747	254	0.540
44 45	Montreal Canadiens	NHL	897	748	255	0.539
45	New York Rangers	NHL	904	760	236	0.538
46	Kansas City Chiefs	NFL	216	186	0	0.537
47	Cleveland Indians	MLB	2202	1927	0	0.533
48	Toronto Maple Leafs	NHL	885	768	247	0.531
49	Calgary Flames	NHL	868	781	251	0.523
50	Portland Timbers	MLS	115	102	84	0.522

**NOTES:** This analysis uses NFL rules when calculating winning percentage, counting ties as a half-win and a half-loss. For NHL teams, overtime losses (OTL) and ties from 2001-2004 (the NHL abolished ties in 2005-2006 and instituted a shootout system) are counted as ties when calculating winning percentage. *\*The Miami Fusion were contracted following the 2001 MLS season.* 

#### HIGHEST WINNING PERCENTAGE AMONG BOSTON-AREA MAJOR PROFESSIONAL SPORTS TEAMS, 1994-PRESENT

(Rankings listed below are each team's overall ranking among the 145 major American pro sports teams that have completed more than two full seasons of competition)

## Records updated through games of September 16, 2019

Rank	Team	Lg.	w	L	T/OTL	Pct.
1	New England Patriots	NFL	281	121	0	0.698
18	Boston Bruins	NHL	951	669	280	0.574
30	Boston Red Sox	MLB	2276	1857	0	0.551
62	Boston Celtics	NBA	1024	977	0	0.512
104	New England Revolution	MLS	283	319	159	0.476