

GAME 16







DECEMBER 31, 2023

ASCENSION SAINT THOMAS SPORTS PARK | 460 Great Circle Road | Nashville, TN 37228 | 615-565-4100 | TennesseeTitans.com | @Titans

ROBBIE BOHREN Vice President of Football Communications | DWIGHT SPRADLIN Director of Football Communications JARED PUFFER Associate Director of Football Communications | KAYLEE CONNORS Coordinator of Football Communications

FOR IMMEDIATE RELEASE

DECEMBER 26, 2023



TITANS TRAVEL TO FACE TEXANS ON NEW YEAR'S EVE

Tennessee Titans (5-10) vs. Houston Texans (8-7)

Sunday, Dec. 31, 2023 • Noon CST • NRG Stadium • Houston, Texas • TV: FOX

NASHVILLE — The Tennessee Titans (5-10) embark on their final road trip of the season this week, traveling to Houston for a New Year's Eve showdown with the AFC South rival Texans (8-7). Kickoff at NRG Stadium (capacity 71,995) is scheduled for noon CST on Dec. 31.

The two teams will square off for the second time in a three-week span. On Dec. 17, the Texans delivered the Titans a 19-16 overtime defeat at Nissan Stadium. Houston's **Ka'imi Fairbairn** provided the game-winning points with a 54-yard field goal as time expired in the extra period.

THE BROADCAST

The contest will be regionally televised on FOX, including Nashville affiliate WZTV FOX 17. The broadcast team includes play-by-play announcer **Chris Myers**, analyst **Robert Smith** and reporter **Jen Hale**.

Fans in Nashville can stream live Titans games on mobile devices with NFL+, which offers access to local games and all primetime games on phones and tablets. Out of market, fans can watch every Sunday afternoon game with Sunday Ticket. More information on ways to watch NFL games can be found here.

The Titans Radio Network and Nashville flagship 104.5 The Zone carry all Titans games across the Mid-South with the "Voice of the Titans" **Mike Keith**, analyst **Dave McGinnis**, sideline reporter **Ramon Foster** and gameday host **Rhett Bryan**. Streaming is available at the <u>Titans Mobile App</u> for listeners in the Nashville market and available everywhere for desktop users.

TITANS CONCLUDE SEASON WITH TWO DIVISION GAMES

The Titans have two games remaining on their schedule, and both will take place against AFC South opponents in a narrow division race. Following this week's game, the Titans will close out the regular season at home in Week 18 against the Jacksonville Jaguars. The finale will be played on either Jan. 6 or Jan. 7 (day and time TBA).

Last week the Titans hosted the Seattle Seahawks and fell by a final score of 20-17. They took a 17-13 lead inside the final four minutes of the fourth quarter, but the Seahawks scored the game-winning touchdown with 57 seconds remaining on a five-yard pass from **Geno Smith** to tight end **Colby Parkinson**.

With rookie quarterback **Will Levis** inactive due to an ankle injury, veteran **Ryan Tannehill** recorded his first start since Oct. 15. Tannehill completed 18 of 26 passes for 152 yards.

Running back **Derrick Henry** provided the Titans' only touchdown pass of the game—a 12-yarder to tight end **Chig Okonkwo**. Henry now has four career touchdown passes in the regular season and one in the postseason. Against the Seahawks, he also rushed for 88 yards, including a two-yard touchdown run. With 972 rushing yards and 11 touchdowns in 2023, he needs 28 more rushing yards to become the 10th player in NFL history to register five or more seasons with 1,000 rushing yards and 10 rushing touchdowns.

THE TEXANS

The Texans hosted the Cleveland Browns last week and suffered a 36-22 setback. With rookie **C.J. Stroud** inactive with a concussion, **Case Keenum** started at quarterback for the second consecutive week. **Davis Mills** also saw action at quarterback for the Texans in the fourth quarter.

Despite the loss, the Texans did not lose ground in the AFC South standings due to losses by every other club in the division. The Jaguars, Colts and Texans are tied with 8-7 records, but the Jaguars currently hold the division tiebreaker due to their 4-1 division record. Jacksonville can clinch the division title this week with a win against Carolina and losses by both the Texans and Colts (vs. Las Vegas).

The Texans are in their first year under the leadership of head coach **DeMeco Ryans**. The former Texans linebacker spent the previous six years on the coaching staff of the San Francisco 49ers, including two campaigns as the defensive coordinator.

2023 TITANS SCHEDULE

REGULAR SEASON

			Result/	
Day	Date	Opponent	Kickoff	Score/TV
Sun	9/10	at New Orleans	L	15-16
Sun	9/17	L.A. CHARGERS	W (OT)	27-24
Sun	9/24	at Cleveland	L	3-27
Sun	10/1	CINCINNATI	W	27-3
Sun	10/8	at Indianapolis	L	16-23
Sun	10/15	BALTIMORE (London)	L	16-24
Sun	10/22	BYE		
Sun	10/29	ATLANTA	W	28-23
Thu	11/2	at Pittsburgh	L	16-20
Sun	11/12	at Tampa Bay	L	6-20
Sun	11/19	at Jacksonville	L	14-34
Sun	11/26	CAROLINA	W	17-10
Sun	12/3	INDIANAPOLIS	L (OT)	28-31
Mon	12/11	at Miami	W	28-27
Sun	12/17	HOUSTON	L (OT)	16-19
Sun	12/24	SEATTLE	L	17-20
Sun	12/31	at Houston	Noon	FOX
Sat/Sun	1/6-7	JACKSONVILLE	TBD	TBD

All kickoff times Central

* Time, TV subject to change

AFC SOUTH STANDINGS

TEAM	W	L	Т	PCT	CONF	DIV	
Jacksonville Jaguars	8	7	0	.533	6-5-0	4-1-0	
Indianapolis Colts	8	7	0	.533	6-4-0	3-2-0	
Houston Texans	8	7	0	.533	5-5-0	2-2-0	
Tennessee Titans	5	10	0	.333	3-7-0	0-4-0	

<u>LAST WEEK:</u> IND 10 at ATL 29, CLE 36 at HOU 22, SEA 20 at TEN 17, JAX 12 at TB 30

THIS WEEK (CT): TEN at HOU (Sun 12:00), LV at IND (Sun 12:00), CAR at JAX (Sun 12:00)

NEXT WEEK (CT): JAX at TEN (TBD), HOU at IND (TBD)

GAME INFORMATION

Date of Game Sunday, Dec. 31, 2023

 Kickoff Time
 Noon CST

 Venue
 NRG Stadium

 Location
 Houston, Texas

Visiting Team.....Tennessee Titans (5-10)

Website.....www.TennesseeTitans.com

 Media Guide
 www.TennesseeTitans.com/Media

 Franchise since
 1960 (1960-96 Houston Oilers; 1997-98

Tennessee Oilers)

Ownership Amy Adams Strunk (Controlling Owner/

Co-Chairman, Board of Directors); Kenneth S. Adams, IV (Board of Directors Co-Chair); Barclay Adams;

Susan Lewis

President/CEO Burke Nihill

 Head Coach
 Mike Vrabel (since 2018)

 General Manager
 Ran Carthon (since 2023)

Defensive Coordinator Shane Bowen **Offensive Coordinator** Tim Kelly

2023 NFL Offensive Rank 27 (Total), 17 (Rush), 26 (Pass) **2023 NFL Defensive Rank** 17 (Total), 14 (Rush), 18 (Pass)

Home Team Houston Texans (8-7)

Website..... www.houstontexans.com

Franchise since 2002

Co-Founder & Senior Chair . . . Janice McNair **Chairman & CEO** D. Cal McNair

General ManagerNick Caserio (since 2021)Head CoachDeMeco Ryans (since 2023)

Defensive Coordinator Matt Burke **Offensive Coordinator** . . . Bobby Slowik **Special Teams Coordinator** . . . Frank Ross

2023 NFL Offensive Rank 11 (Total), 23 (Rush), 7 (Pass) **2023 NFL Defensive Rank** 19 (Total), 6 (Rush), 26 (Pass)

Referee.....Scott Novak

Television.....FOX

In Nashville WZTV FOX 17

* Live local and primetime games only. Subscription required.

Play-by-PlayChris MyersAnalystRobert SmithReporterJen Hale

Radio Titans Radio Network

Flagship WGFX 104.5 FM-The Zone

Satellite Radio Sirius 83, XM 382, SXM 382,

siriusxm.us/TitansSXM, Internet 830

 Play-by-Play
 Mike Keith

 Analyst
 Dave McGinnis

 Gameday Host
 Rhett Bryan

 Reporter
 Ramon Foster



Page 2

SERIES AT A GLANCE

- Overall series (regular & postseason): Titans lead 23-20
- Regular season series: Titans lead 23-20
- Postseason series: None
- > Total points: Titans 907, Texans 1,012
- Current streak: Two wins by Texans
- Titans at home vs. Texans: 12-10
- Titans on the road vs. Texans: 11-10
 Longest winning streak by Titans: 7 (2005-08)
- > Longest losing streak by Titans: 5 (2014-16)
- > Titans vs. Texans at Nissan Stadium: 12-10
- Last time at Nissan Stadium: TEXANS 19 at Titans 16 in OT (12-17-23)
- Titans vs. Texans at NRG Stadium: 11-10
- > Last Time at NRG Stadium: TITANS 17 at Texans 10 (10-30-22)
- > First time: Texans 10 at TITANS 17 (11-10-02)
- Mike Vrabel's record vs. Texans: 6-5
- DeMeco Ryans' record vs. Titans: 1-0
- Mike Vrabel's record vs. DeMeco Ryans: 0-1

A TITANS VICTORY WOULD ...

- Give the Titans two consecutive road victories.
- > Give the Titans five consecutive victories at Houston.
- > Improve the Titans' all-time record against the Texans to 24-20.
- Improve Mike Vrabel's career record to 56-47 as a head coach, including regular season and playoffs.
- Improve rookie QB Will Levis' starting record to 4-5, or improve Ryan Tannehill's starting record in the regular season and playoffs to 83-73, including a 41-27 record with the Titans.



QUICK CLICKS

From Last Week's Game

Game Center

Gamebook (PDF)

Watch Highlights

Postgame Press Conference Video: Mike Vrabel

Jim Wyatt: Six Things That Stood Out

Game Photos

Titans Information

New Stadium Information

Titans 2023 Media Guide

Titans Tickets

Titans in the Community

Nissan Stadium Information

Titans Podcasts

SERIES HISTORY

The Titans-Texans rivalry is in its 22nd year since the expansion Texans began play and the AFC South was formed in 2002. In 43 games, the Titans are 23-20 against the Texans, including a 12-10 mark at Nissan Stadium and an 11-10 record at NRG Stadium.

The Texans defeated the Titans in the most recent matchup at Nissan Stadium on Dec. 17, 2023. Case Keenum started at guarterback for the Texans in place of injured rookie **C.J. Stroud** and led his team to a 19-16 overtime victory. Ka'imi Fairbairn won the game with a 54-yard field goal as time expired in the extra period

The last time the Titans and Texans met at NRG Stadium was Oct. 30, 2022. Titans quarterback Malik Willis recorded his first career start due to an injury to Ryan Tannehill. The Titans leaned on Derrick Henry, who rushed for 219 yards and a pair of touchdowns, and the team's 314 rushing yards ranked second in franchise history. The defense allowed only 161 yards in the Titans' 17-10 victory.

Several recent late-season battles with the Texans have had playoff implications for the Titans. On Jan. 9, 2022, they won 28-25 at Houston to clinch the top seed in the AFC playoff field.

In the 2020 season finale (Jan. 3, 2021), the Titans traveled to Houston needing a win to secure their first AFC South title since 2008. They got it when Sam Sloman's 37-yard field goal provided the margin in a 41-38 win, capping an historic afternoon during which Henry established a franchise record with 250 rushing yards and concluded the season with a franchiserecord 2,027 rushing yards.

In the 2019 finale, the two eventual playoff teams met at NRG Stadium. The Texans had already clinched the AFC South, while the Titans went into the day potentially needing a win to secure the wild card berth. The Texans had defended their home turf a series-record seven consecutive times against the Titans, but the Titans came away with a 35-14 win.

The Titans franchise has a rich and storied history with the city of Houston. Under late owner K.S. "Bud" Adams Jr., the Titans existed as the Houston Oilers from 1960-96. In Houston, the Oilers won the first two American Football League Championships and made a total of 15 playoff appearances. The team moved to Tennessee in 1997 and in 1999 adopted the "Titans" moniker.

Ten players who spent a significant portion of their careers in a Houston Oilers uniform are enshrined in the Pro Football Hall of Fame, including former quarterback Warren Moon, outside linebacker Robert Brazile, defensive tackle Curley Culp and offensive lineman Bruce Matthews.

Current Titans Controlling Owner and Chairman Amy Adams Strunk is a graduate of the University of Texas and resides in Waller, Texas.

MOST RECENT MATCHUPS

2021 Week 18 • Jan. 9, 2022 • TITANS 28 at Texans 25

With their win in the regular season finale, the Titans clinch the first seed in the AFC playoffs ... They build a 21-0 lead in the second guarter before the Texans score 18 consecutive points in the second half ... With the score 21-18 in the fourth quarter, Ryan Tannehill escapes a near sack to complete a 36-yard pass to Nick Westbrook-Ikhine, leading to the decisive threeyard touchdown catch by Julio Jones ... Tannehill passes for 287 yards and touchdowns to four different receivers, out-dueling Texans rookie Davis Mills (301 yards, three touchdowns) ... The Titans offense totals 405 yards and converts 61.5 percent on third down (8-13).

2022 Week 8 • Oct. 30, 2022 • TITANS 17 at Texans 10

Derrick Henry rushes for 219 yards and two touchdowns on 32 carries, and the team's 314 rushing yards make up the second-best total in franchise history ... Henry records his fourth consecutive game against Houston with 200 rushing yards and multiple touchdowns ... Henry scores his 75th career touchdown to break Eddie George's franchise record (74) ... Rookie quarterback Malik Willis records his first NFL start with Ryan Tannehill inactive ... The Titans defense limits the Texans to 161 total yards, the fewest by a Titans opponent since 2010 ... Texans quarterback Davis Mills is sacked three times and throws one interception (Kristian Fulton).

2022 Week 16 • Dec. 24, 2022 • TEXANS 19 at Titans 14

The Texans earn their second win of the season ... The temperature at kickoff is 20 degrees, making it the coldest home game in Titans/Oilers history ... Kickoff is delayed one hour due to Nashville area power issues caused by the cold ... Malik Willis starts for an injured Ryan Tannehill at quarterback ... The Texans force three turnovers and sack Willis four times ... Derrick Henry rushes for 126 yards, including a 48-yard score ... The Texans score the go-ahead touchdown on a six-yard pass from Davis Mills to Brandin Cooks with 2:52 remaining in the fourth guarter.

2023 Week 15 • Dec. 17, 2023 • TEXANS 19 at TITANS 16 (OT)

Ka'imi Fairbairn makes a game-winning 54-yard field goal as time expires in overtime ... Texans quarterback Case Keenum, starting for an injured C.J. Stroud, passes for 229 yards and a touchdown ... Devin Singletary leads the Texans with 121 rushing yards and adds 49 receiving yards, including a 41-yard grab to set up the game-winning field goal ... The Texans defense limits Derrick Henry to nine total yards on 16 rushing attempts ... The Titans jump out to a 13-0 lead after defensive back Elijah Molden returns an interception 44 yards for a touchdown ... Houston outscores the Titans 19-3 to finish the game.

ALL-TIME SERIES RESULTS

TITANS vs. TEXANS Titans lead 23-20

Date	Site	W/L	Score	Date	Site	W/I	L Score
11-10-02	Ten	W	17-10	9-15-13	Hou	L	24-30 OT
12-29-02	Hou	W	13-3	12-29-13	Ten	W	16-10
10-12-03	Ten	W	38-17	10-26-14	Ten	L	16-30
12-21-03	Hou	W	27-24	11-30-14	Hou	L	21-45
10-17-04	Ten	L	10-20	11-1-15	Hou	L	6-20
11-28-04	Hou	L	21-31	12-27-15	Ten	L	6-34
10-9-05	Hou	W	34-20	10-2-16	Hou	L	20-27
12-11-05	Ten	W	13-10	1-1-17	Ten	W	24-17
10-29-06	Ten	W	28-22	10-1-17	Hou	L	14-57
12-10-06	Hou	W	26-20 OT	12-3-17	Ten	W	24-13
10-21-07	Hou	W	38-36	9-16-18	Ten	W	20-17
12-2-07	Ten	W	28-20	11-26-18	Hou	L	17-34
9-21-08	Ten	W	31-12	12-15-19	Ten	L	21-24
12-14-08	Hou	L	12-13	12-29-19	Hou	W	35-14
9-20-09	Ten	L	31-34	10-18-20	Ten	W	42-36 OT
11-23-09	Hou	W	20-17	1-3-21	Hou	W	41-38
11-28-10	Hou	L	0-20	11-21-21	Ten	L	13-22
12-19-10	Ten	W	31-17	1-9-22	Hou	W	28-25
10-23-11	Ten	L	7-41	10-30-22	Hou	W	17-10
1-1-12	Hou	W	23-22	12-24-22	Ten	L	14-19
9-30-12	Hou	L	14-38	12-17-23	Ten	L	16-19 OT
12-2-12	Ten	L	10-24				

WHAT TO LOOK FOR THIS WEEK

LB AZEEZ AL-SHAAIR

Needs five tackles (145 entering the game) to reach 150 tackles on the season.

DL DENICO AUTRY

- Enters the game with a career-high 11.5 sacks in 2023. With an additional half sack, he would own the organization's 10th individual season with 12 or more sacks since individual sacks became an official statistic in 1982. He would register the franchise's sixth such individual season in its "Titans era" (1999–present), joining Jevon Kearse (14.5 in 1999), Jason Babin (12.5 in 2010), Kyle Vanden Bosch (12.5 in 2005; 12 in 2007) and Harold Landry III (12 in 2021).
- With 1.5 sacks, which would give him 13 sacks in 2023, he would rank second only to **Jevon Kearse** (14.5 in 1999) for the most single-season sacks for the franchise in its "Titans era" (1999–present).

K NICK FOLK

- Enters the game with an all-time NFL-record streak of 78 consecutive field goals made on attempts from less than 40 yards.
- With 28 field goals in 2023, he needs two more field goals to register his sixth career season with at least 30 field goals. He would join Justin Tucker (eight seasons through 2022) as the only players in NFL history to achieve the feat.

RB DERRICK HENRY

- Needs 28 rushing yards (972 entering the game) to record his fifth career 1,000-yard rushing season.
- A 28-yard rushing effort would also make him the 10th player in NFL history to record at least five seasons with 1,000 rushing yards and 10 rushing touchdowns.
- Can record his 41st total 100-yard rushing game, including regular season (38) and playoffs (three). He would surpass Earl Campbell (40) for the most such games in franchise history. His 38th such regular-season game would be only one game behind only Campbell (39) for the franchise record.
- With six career 200-yard rushing games, he needs one more to surpass Adrian Peterson (six) and O.J. Simpson (six) for the most such games all-time.
- Enters the game with 89 career rushing touchdowns, which ranks 15th in NFL history. He needs one more to tie Eric Dickerson (90) and Curtis Martin (90) for 13th place all-time. With two rushing touchdowns, he would tie Jerome Bettis (91) and Franco Harris (91) for 11th place all-time.
- Needs one rushing touchdown to give him 12 for the fifth time in his career. He would join LaDainian Tomlinson, Emmitt Smith, Adrian Peterson, Shaun Alexander and Jim Brown as the only players in NFL history with five such seasons.
- Can register his seventh game of 2023 with 100 or more scrimmage yards and his 49th career game (regular season) with 100-plus scrimmage yards. In franchise history, only **Eddie George** (54) has more.
- Will become the second player in Titans/Oilers history (Eddie George) and the 42nd player in NFL history to reach 2,000 career rushing attempts on his next carry (1,999 entering the game).

WR Deandre Hopkins

- Can extend his active streak to 161 consecutive games with a reception every game he has played since he entered the NFL. He owns the third-longest such streak to begin a career in NFL history behind only Marvin Harrison (190 consecutive games) and Keyshawn Johnson (167).
- Can register his 43rd career 100-yard receiving game and his fourth 100-yard game as a member of the Titans.
- With 61 receiving yards (939 entering the game), he will register his seventh career 1,000-yard receiving season.

OLB ARDEN KEY

Needs one sack to reach seven sacks in 2023, which would be a new career high (6.5 in 2021).

OLB HAROLD LANDRY III

- > Has 8.5 sacks in his last 10 games.
- Entering the contest with 9.5 sacks in 2023, he needs a half sack to reach 10 sacks for the second time in his career (12 in 2021). He would become the team's first player since Kyle Vanden Bosch (2005 and 2007) with 10 or more sacks in multiple seasons.

QB WILL LEVIS

Can become the third rookie quarterback in franchise history to start at least nine games, joining Vince Young (13 starts in 2006) and Marcus Mariota (12 starts in 2015).

TE CHIG OKONKWO

Can register his sixth consecutive game with at least three receptions. He would be the team's only tight end other than **Delanie Walker** to do so since the beginning of the 2013 season. Walker, who had multiple such streaks, last accomplished the feat in 23 straight games from 2016 to 2019.

NOTABLE PERFORMANCES VS. THE TEXANS

Page 4

LB AZEEZ AL-SHAAIR

On 12/17/23 against Houston, Al-Shaair totaled 13 tackles and two tackles for loss. It was his seventh double-digit tackle performance of the 2023 season.

DL DENICO AUTRY

- In 12 career games against the Texans, Autry has tallied 8.5 sacks.
- On 9/30/18 against Houston, Autry posted a career-best nine tackles and two sacks while with the Indianapolis Colts.
- On 12/9/18 at Houston, Autry tallied four tackles and two sacks during his time with the Colts.
- On 12/20/20 against Houston, Autry recorded four sacks and 1.5 sacks as a member of the Colts.
- On 12/24/22 against Houston, Autry tallied a season-high seven tackles and one sack with one forced fumble.
- On 12/17/23 against Houston, Autry had four tackles and two sacks. It was his 12th career game with two or more sacks. It was the 10th and 11th sacks of his season to set a new career high.

K NICK FOLK

On 10/10/21 at Houston, Folk made all four field goal attempts and one of two extra point attempts. Made a 21-yard field goal with 17 seconds left in the game to give the Patriots a 25-22 lead and win. It was the 11th gamewinning field goal of his career.

LB JACK GIBBENS

On 12/24/22 against Houston, Gibbens recorded seven tackles and his first career interception.

RB DERRICK HENRY

- In 13 career games against the division-rival Texans, Henry has logged 241 carries for 1,389 yards and 12 touchdowns, including rushing scores of 52, 53, 75 and 94 yards, and added 12 receptions for 84 yards. He has earned AFC Offensive Player of the Week honors four times after performances against Houston as he rushed for over 200 yards each time.
- On 12/29/19 at Houston, Henry rushed for a season-best 211 yards and three touchdowns.
- On 10/18/20 against Houston, Henry rushed for 212 yards and two touchdowns. Sealed the 42-36 overtime victory with a game-winning fiveyard touchdown run out of the Wildcat formation. Added two receptions for 53 yards
- On 1/3/21 at Houston, Henry carried the ball 34 times for a franchise-record 250 rushing yards with two touchdowns in the Titans' division-clinching victory, and in the process, became the eighth player in NFL history to eclipse 2,000 rushing yards in a season.
- On 10/30/22 at Houston, Henry rushed for 219 yards and two touchdowns on 32 carries. He recorded his sixth career 200-yard rushing performance to tie O.J. Simpson and Adrian Peterson for the most in NFL history.

DB ELIJAH MOLDEN

On 12/17/23 against Houston, Molden recorded three tackles, two passes defensed and an interception returned 44 yards for a touchdown. It was his second career interception—both of which went for touchdowns.

CB SEAN MURPHY-BUNTING

On 12/21/19 against Houston, Murphy-Bunting tallied four tackles, one sack and one forced fumble as a member of the Tampa Bay Buccaneers. It was the first and only sack of his career thus far and his first career forced fumble.

QB RYAN TANNEHILL

- On 10/25/15 against Houston, Tannehill completed 18 of 19 passes for 282 yards and four touchdowns for a perfect 158.3 passer rating while with the Miami Dolphins. He was named AFC Offensive Player of the Week.
- On 10/18/20 against Houston, Tannehill completed 30 of 41 passes for 366 yards and four touchdowns with one interception for a passer rating of 122.6. His yardage total was the fifth-highest number of his career and his second-highest figure in a Titans uniform. Registered his 20th career game-winning drive, his seventh as a Titan, and his fourth in 2020.
- On 1/3/21 at Houston, Tannehill completed 18 of 27 passes for 216 yards and one touchdown with no interceptions for a 103.3 passer rating. Added seven carries for 38 yards and a career-high-tying two touchdowns in the team's division-clinching victory.
- On 1/9/22 at Houston, Tannehill was named AFC Offensive Player of the Week after completing 23 of 32 passes for 287 yards with a career-hightying four touchdowns for a season-best 138.9 passer rating.

TITANS-TEXANS: THE LAST MEETING



TennesseeTitans.com/Media

2023 Week 15: Titans 16, Texans 19 Sunday, Dec. 17, 2023 • 12:00 p.m. CST • Nissan Stadium



In Week 15 of the 2023 season, the Titans hosted division rival Houston Texans and lost in overtime by a score of 19-16

After forcing a three-and-out on defense on the opening possession, the Titans took over at their own 17-yard line and strung together an 11-play, 83-yard drive capped off by a one-yard touchdown run by QB Will Levis. The drive featured RB **Derrick Henry** converting a fourth-and-one as well as long completions of 37 yards to WR Treylon Burks and 33 yards to WR Nick Westbrook-Ikhine to give Tennessee

Early in the second quarter, DB Elijah Molden intercepted QB Case Keenum and returned it 44 yards for a touchdown. The pick-six made it 13-0 with 13:56 left in the

The Texans finally got on the board at the end of the half with a 13-play, 52-yard drive that culminated in a 23-yard K Ka'imi Fairbairn field goal to make it 13-3 as time expired in the first half. RB Devin Singletary rushed eight times for 58 yards on the drive including three yards on a fourth-and-one conversion.

Levis was intercepted by CB Steven Nelson on the Titans' opening possession of the second half and the Texans took over at their own 40-yard line. Houston was able to drive down to the Tennessee eight-yard line, but was forced to settle for another short field goal by Fairbairn, which made it 13-6 with 6:27 left in the third quarter.

After a three-and-out by the Titans, a third field goal by Fairbairn, this one from 53 yards, made it 13-9 with 2:42 left in the third.

Later in the fourth quarter, K Nick Folk extended the Titans lead with a 45-yard field goal with 7:28 left

But the Texans drove 79 yards on 10 plays to score their first touchdown of the day and tie the score at 16 with 3:03 left in the game. The drive included three receptions by TE Dalton Schultz for 42 yards, a 20-yard pass interference call on Tennessee and a three-yard touchdown catch by WR Noah Brown.

Neither team were able to score again in regulation and the game headed to over-

Both teams were forced to punt after the quarterbacks were sacked multiple times on their first possessions of overtime.

Tennessee started driving with 4:15 left but a sack on Levis once again halted the drive and the Titans were forced to punt it back to the Texans.

Houston took over at their own 20-yard line and Keenum found Singletary for a 41-yard completion. Two more runs by Singletary put the Texans at the Titans 36-yard line. Fairbairn made the 54-yard field goal as time expired in overtime to win the game. The loss dropped the Titans to 5-9 and officially eliminated them from playoff conten-


SCORING	i									
	1	2	3	4	ОТ	Final				
Texans	0	3	6	7	3	19				
Tennesse	16									
TEAM	SCORING PLA	TIME								
Titans	W.Levis 1 yd. r	1-7:09								
Titans	E.Molden 44 ye	2-13:56								
Texans	K.Fairbairn 23	yd. Field	Goal			2-0:00				
Texans	K.Fairbairn 27	3-6:27								
Texans	K.Fairbairn 53	3-2:42								
Titans	N.Folk 45 yd. F	4-7:28								
Texans	N.Brown 3 yd.	4-3:03								
Texans	K.Fairbairn 54	yd. Field	Goal	•		5-0:00				

Missed FGs: None Attendance: 66.219 Time of Game: 3:23

Weather: 48°, Cloudy, Humidity 77%, Wind NW 9 mph

Referee: Clete Blakeman

CLICK TO WATCH HIGHLIGHTS



TEAM STATISTICS

	Texans	<u>Titans</u>
TOTAL FIRST DOWNS	21	14
THIRD DOWN EFFICIENCY	4-15-26.7% 5	-15-33.3%
FOURTH DOWN EFFICIENCY	1-1-100.0% 1	-1-100.0%
TOTAL NET YARDS	340	204
Plays - Avg.	72-4.7	63-3.2
NET YARDS RUSHING	148	66
Rushes - Avg.	32-4.6	30-2.2
NET YARDS PASSING	192	138
Sacks - Yards Lost	4-37	7-61
PASS ATT-COMP-INT	36-23-1	26-17-1
PUNTS - Avg.	6-46.7	8-45.3
Net Punting Average	43.8	38.6
PUNT RETURNS - Yards	2-33	4-17
KICKOFF RETURNS - Yards	3-71	1-19
INTERCEPTIONS - Yards	1-0	1-44
PENALTIES Number and Yards	8-67	5-50
FUMBLES Number and Lost	1-0	1-0
TOUCHDOWNS	1	2
EXTRA POINTS Made-Attempts	1-1	1-2
RED ZONE EFFICIENCY	1-3-33.3%	1-2-50.0%
GOAL TO GO EFFICIENCY	1-1-100.0% 1	-1-100.0%
SAFETIES	0	0
GIVEAWAYS	1	1
TAKEAWAYS	1	1
TIME OF POSSESSION	36:32	33:28

	TEXANS STARTERS					<u>TITA</u>	NS S	STARTERS					
OFFENSE			E	DEFE	NSE		(OFF	ENS	E	DEFE	NSE	
	WR	85	N.Brown	DE	52	J.Greenard	,	WR	10	D.Hopkins	OLB	58	H.Landry
	TE	9	B.Jordan	DT	96	M.Collins		TE	85	C.Okonkwo	DE	69	T.McLendon
	LT	78	L.Tunsil	DT	98	S.Rankins		LT	79	J.Duncan	DL	97	Q.Bohanna
	LG	70	J.Scruggs	DE	95	D.Barnett		LG	77	P.Skoronski	DT	94	J.Johnson
	С	63	M.Delter	LB	48	C.Harris		С	55	A.Brewer	DL	96	D.Autry
	RG	69	S.Mason	LB	6	D.Perryman		RG	60	D.Brunskill	ILB	2	A.Al-Shaair
	RT	67	C.Heck	CB	24	D.Stingley		RT	75	D.Radunz	ILB	50	J.Gibbens
	WR	2	R.Woods	CB	21	S.Nelson	,	WR	15	N.Westbrook-likhine	CB	0	S.Murphy-Bunting
	QB	18	C.Keenum	CB	25	D.King	,	WR	16	T.Burks	CB	21	R.McCreary
	FB	47	A.Beck	S	1	J.Ward	(QB	8	W.Levis	S	35	K.Wallace
	RB	26	D.Singletary	S	5	J.Pitre		RB	22	D.Henry	S	37	A.Hooker
	TEXANS INDIVIDUAL STATISTICS							Т	ITANS INDIVID	DUAL	STAT	ISTICS	

IIIDIVI	DUAL	וטואוטו	100	TEXANO INDIVIDUAL STATISTICS									
Att	Yds	Avg	Lg	TD									
26	121	4.7	19	0									
1	17	17.0	17	0									
1	5	5.0	5	0									
1	3	3.0	3	0									
2	1	0.5	1	0									
1	1	1.0	1	0									
32	148	4.6	19	0									
	26 1 1 1 2 1	Att Yds 26 121 1 17 1 5 1 3 2 1 1 1	Att Yds Avg 26 121 4.7 1 17 17.0 1 5 5.0 1 3 3.0 2 1 0.5 1 1 1.0	26 121 4.7 19 1 17 17.0 17 1 5 5.0 5 1 3 3.0 3 2 1 0.5 1 1 1 1.0 1									

Passing	Att	Стр	Yds	TD	La	IN	Rt
C.Keenum	36	23	229	1	41	1	79.5
Total	36	23	229	1	41	1	79.5
Receiving		No	Yds	Avg		Lg	TD
N.Brown		8	82	10.3		22	1
D.Schultz		4	58	14.5		19	0
D.Singletary		4	49	12.3		41	0
R.Woods		3	30	10.0		15	0
B.Jordan		1	14	14.0		14	0
J.Metchie		1	1	1.0		1	0
S.Sims		1	0	0.0		0	0
A.Beck		1	-5	-5.0		-5	0
Total		23	229	10.0		41	1
Interceptions		No	Yds	Avg		Lg	TD
S.Nelson		1	0	0.0		0	0

Leading Tacklers (Press Box Totals)

D.King 11-6-5; D.Perryman 10-7-3; C.Harris 8-7-1

Sacks: J.Greenard 2.5; M.Collins 1.5; D.Barnett 1;

K.Davis 1; D.King 1 FF: J Greenard 1 FR: None

TITANS	INDIVIDUAL	. STATISTICS

Rushing		Att	Yds	Avg		Lq	TD
T.Spears		9	30	3.3		9	0
W.Levis		4	25	6.3		11	1
D.Henry		16	9	0.6		6	0
T.Burks		1	2	2.0		2	0
Total		30	66	2.2		11	1
Passing	Att	Cmp	Yds	TD	Lg	IN	Rt
W.Levis	26	17	7 199	0	37	1	72.4
Total	26	17	7 199	0	37	1	72.4
Receiving		No	Yds	Avg		Lg	TD
D.Henry		4	1	0.3		3	0
T.Burks		3	62	20.7		37	0
C.Moore		3	39	13.0		23	0
C.Okonkwo		3	36	12.0		22	0
D.Hopkins		2	21	10.5		17	0
N.Westbrook-Ikl	hine	1	33	33.0		33	0
T.Spears		1	7	7.0		7	0
Total		17	199	11.7		37	0
Interceptions		No	Yds	Avg		Lg	TD
E.Molden		1	44	44.0		44	1

Leading Tacklers (Press Box Totals)

A.Al-Shaair 13-7-6; A.Hooker 8-8-0; J.Gibbens 8-3-5

Sacks: D.Autry 2; M.Davidson 1; T.Edmunds 1 FF: None

FR: None

2023 TALE C)FTHI	ETAP	Œ
OFFENSE	Tenn.		NFL/Avg
GAMES (Won-Lost)	5-10	8-7	
FIRST DOWNS Rushing	268 92	293 72	290.4 95.4
Passing	141	193	167.6
Penalty	35	28	27.4
YDS GAINED (tot) Avg per Game	4399 293.3	5202 346.8	4975.2 331.7
RUSHING (net)	1618	1476	1676.8
Avg per Game	107.9	98.4	111.8
Rushes	397	388	401.1
Yards per Rush PASSING (net)	4.1 2781	3.8 3726	4.2 3298.3
Avg per Game	185.4	248.4	219.9
Passes Att.	441	534	510.4
Completed Pct Completed	269 61.0	328 61.4	328.1 64.3
Yards Gained	3160	4101	3561.2
Sacked	56	44	39.3
Yards Lost	379	375	262.9
Had intercepted Yards Opp Ret	10 72	8 139	11.8 153.3
Opp TDs on Int	1	1	1.3
PUNTS	72	71	62.8
Avg Yards PUNT RETURNS	50.2 40	46.2 25	47.2 27.3
Avg Return	7.7	8.8	9.3
Returned for TD	0	0	0.2
KICKOFF RETURNS	18	21	16.1
Avg Return Returned for TD	20.7 0	26.8 2	22.7 0.1
PENALTIES	102	102	89.1
Yards Penalized	838	862	738.8
FUMBLES BY	17	16	18.2
Fumbles Lost Opp Fumbles	8 18	6 17	8.5 18.2
Opp Fum Lost	8	8	8.5
POSS. TIME (avg)	29:29	29:14	30:00
TOUCHDOWNS Rushing	27 14	35 9	36.2
Passing	12	24	13.2 20.8
Returns	1	2	2.2
EXTRA-PT KICKS	24/26	27/28	96%
2-PT CONVERSIONS FIELD GOALS/FGA	1/1 28/29	2/7 29/33	55% 25/29
POINTS SCORED	274	328	328.7
DEFENSE POINTS ALLOWED	Tenn.	ACT AND DESCRIPTION OF THE PARTY OF	NFL/Avg 328.7
OPP FIRST DOWNS	321 294	331 300	290.4
Rushing	91	96	95.4
Passing	165	172	167.6
Penalty OPP YARDS GAINED	38 5023	32 5075	27.4 4975.2
Avg per Game	334.9	338.3	331.7
OPP RUSHING(net)	1638	1363	1676.8
Avg per Game Rushes	109.2	90.9	111.8
Yards per Rush	429 3.8	410 3.3	401.1 4.2
OPP PASSING(net)	3385	3712	3298.3
Avg per Game	225.7	247.5	219.9
Passes Att. Completed	496 334	515 351	510.4 328.1
Pct Completed	67.3	68.2	64.3
Sacked	44	39	39.3
Yards Lost	303	297	262.9
INTERCEPTED BY Yards Returned	4 82	14 63	11.8 153.3
Returned for TD	1	00	1.3
OPP PUNT RETURNS	25	24	27.3
Avg return	11.2 30	6.0	9.3 16.1
OPP KICKOFF RET Avg return	23.2	24 22.5	16. 1 22.7
OPP TOUCHDOWNS	29	36	36.2
Rushing	10	18	13.2
Passing Returns	17 2	17 1	20.8 2.2
1.641115			

2023 SCHEDULE & RESULTS

TENNESSEE

HOUSTON	
TEXAN:	5

Page 6

Rtg 85.3 73.6

98.8 6/60 61.1

REGULAR SEASON										
Date	Opponent	W/L	Score							
09/10	at New Orleans	L	15-16							
09/17	L.A. Chargers	W (OT)	27-24							
09/24	at Cleveland	L	3-27							
10/01	Cincinnati	W	27-3							
10/08	at Indianapolis	L	16-23							
10/15	Baltimore (London)	L	16-24							
10/29	Atlanta	W	28-23							
11/02	at Pittsburgh	L	16-20							
11/12	at Tampa Bay	L	6-20							
11/19	at Jacksonville	L	14-34							
11/26	Carolina	W	17-10							
12/03	Indianapolis	L (OT)	28-31							
12/11	at Miami	W	28-27							
12/17	Houston	L (OT)	16-19							
12/24	Seattle	L	17-20							

REGULAR SEASON										
Date	Opponent	W/L	Score							
09/10	at Baltimore	L	9-25							
09/17	Indianapolis	L	20-31							
09/24	at Jacksonville	W	37-17							
10/01	Pittsburgh	W	30-6							
10/08	at Atlanta	L	19-21							
10/15	New Orleans	W	20-13							
10/29	at Carolina	L	13-15							
11/05	Tampa Bay	W	39-37							
11/12	at Cincinnati	W	30-27							
11/19	Arizona	W	21-16							
11/26	Jacksonville	L	21-24							
12/03	Denver	W	22-17							
12/10	at N.Y. Jets	L	6-30							
12/17	at Tennessee	W (OT)	19-16							
12/24	Cleveland	L	22-36							
12/31	Tennessee									
01/07	at Indianapolis									

12/31	at Houston	_			12/3	Tennes					
TBD	Jacksonville				01/0	7 a	at India	anapo	olis		
2	023 REGU	ΙΙΔΙ	P SE	450	NI IN	ועום	עום	ΔΙΙ	FΔ	DERS	
	OZO KŁOC										
Passing Titans	W. Levis	Att 249	<u>Cmp</u> 147	Yds 1,792	59.0	Y/Att 7.2	<u>TD</u> 8	<u>Int</u> 4	61t	Sack/Lost 27/175	
iitaiis	R. Tannehill	184	116	1,280	63.0	7.0	2	6	70	25/174	
Texans	C. Stroud	441	275	,	62.4	8.2	20	5	75t	35/301	
	C. Keenum	53	34	291	64.2	5.5	1	3	41	6/60	
Rushing		No.	Yds	Δνα	Long	TD					
Titans	D. Henry	249	972	3.9	63	11					
mans	T. Spears	91	428	4.7	23	1					
Texans	D. Singletary	176	755	4.3	22	3					
	D. Pierce	137	400	2.9	22	2					
Receiving		No.	Yds		Long	TD					
Titans	D. Hopkins	61	939	15.4	61t	6					
	C. Okonkwo	49	458	9.3	39	1					
	T. SpearsN. Westbrook-Ikhir	45	315 370	7.0 13.2	48 33t	0 3					
	D. Henry	28	214	7.6	46	0					
Texans	N. Collins	64	1,022	16.0	59	7					
TOXULIO	D. Schultz	52	574	11.0	31	5					
	T. Dell	47	709	15.1	68t	7					
	R. Woods	36	368	10.2	26	1					
Intercepti	ons	No.	Yds	Ανα	Long	TD					
Titans	(four tied)	1		7119	Long						
Texans	D. Stingley	5	17	3.4	14	0					
Texans	` '	5									
Texans <u>Punting</u>	D. Stingley	5 No.	Yds	Avg	Net	ТВ	<u>In</u>	Lg	В		
Texans	D. Stingley R. Stonehouse	5 No. 53	Yds 2,812	Avg 53.1	Net 43.9	TB	28	74	1		
Texans Punting Titans	D. Stingley R. Stonehouse T. Zentner	5 No. 53 16	Yds 2,812 723	Avg 53.1 45.2	Net 43.9 40.6	TB 10 2	28 5	74 58	1		
Texans <u>Punting</u>	D. Stingley R. Stonehouse	5 No. 53	Yds 2,812	Avg 53.1	Net 43.9	TB	28	74	1		
Texans Punting Titans	D. Stingley R. Stonehouse T. Zentner C. Johnston	5 No. 53 16	Yds 2,812 723	Avg 53.1 45.2	Net 43.9 40.6 43.8	TB 10 2	28 5	74 58	1		
Punting Titans Texans	D. Stingley R. Stonehouse T. Zentner C. Johnston	5 No. 53 16 57	Yds 2,812 723 2,692	53.1 45.2 47.2	Net 43.9 40.6	TB 10 2 3	28 5 25	74 58	1		
Punting Titans Texans Punt Retu	D. Stingley R. Stonehouse T. Zentner C. Johnston	5 No. 53 16 57 No.	Yds 2,812 723 2,692 FC	Avg 53.1 45.2 47.2 Yds	Net 43.9 40.6 43.8 Avg	TB 10 2 3	28 5 25 TD	74 58	1		
Punting Titans Texans Punt Retu Titans Texans Texans	D. Stingley R. Stonehouse T. Zentner C. Johnston Irns E. Garror T. Dell	5 No. 53 16 57 No. 21 11	Yds 2,812 723 2,692 FC 5 6	Avg 53.1 45.2 47.2 Yds 159 100	Net 43.9 40.6 43.8 Avg 7.6 9.1	TB 10 2 3 Lg 15 20	28 5 25 TD 0	74 58	1		
Punting Titans Texans Punt Retu Titans Texans Texans Kickoff Re	D. Stingley R. Stonehouse T. Zentner C. Johnston urns E. Garror T. Dell eturns	5 No. 53 16 57 No. 21 11	Yds 2,812 723 2,692 FC	Avg 53.1 45.2 47.2 Yds 159 100 Avg	Net 43.9 40.6 43.8 Avg 7.6 9.1	TB 10 2 3 Lg 15	28 5 25 TD 0	74 58	1		
Punting Titans Texans Punt Retu Titans Texans Texans	D. Stingley R. Stonehouse T. Zentner C. Johnston Irns E. Garror T. Dell	5 No. 53 16 57 No. 21 11	Yds 2,812 723 2,692 FC 5 6	Avg 53.1 45.2 47.2 Yds 159 100	Net 43.9 40.6 43.8 Avg 7.6 9.1	TB 10 2 3 Lg 15 20 TD	28 5 25 TD 0	74 58	1		
Punting Titans Texans Punt Retu Titans Texans Kickoff Retu Titans Texans	D. Stingley R. Stonehouse T. Zentner C. Johnston Irns E. Garror T. Dell eturns T. Spears D. Pierce	5 No. 53 16 57 No. 21 11 No. 13 5	Yds 2,812 723 2,692 FC 5 6 Yds 270 174	Avg 53.1 45.2 47.2 Yds 159 100 Avg 20.8 34.8	Net 43.9 40.6 43.8 Avg 7.6 9.1 Lg 33	TB 10 2 3 Lg 15 20 TD	28 5 25 TD 0	74 58	1		
Punting Titans Texans Punt Retu Titans Texans Kickoff Re Titans Texans Scoring/M	D. Stingley R. Stonehouse T. Zentner C. Johnston ITNS E. Garror T. Dell eturns T. Spears D. Pierce (ickers	5 No. 53 16 57 No. 21 11 No. 13 5	Yds 2,812 723 2,692 FC 5 6 Yds 270 174 FG	Avg 53.1 45.2 47.2 Yds 159 100 Avg 20.8 34.8	Net 43.9 40.6 43.8 Avg 7.6 9.1 Lg 33	TB 10 2 3 Lg 15 20 TD	28 5 25 TD 0	74 58	1		
Punting Titans Texans Punt Retu Titans Texans Kickoff Retu Titans Texans	D. Stingley R. Stonehouse T. Zentner C. Johnston Irns E. Garror T. Dell eturns T. Spears D. Pierce Kickers N. Folk 22	5 No. 53 16 57 No. 21 11 No. 13 5	Yds 2,812 723 2,692 FC 5 6 Yds 270 174	Avg 53.1 45.2 47.2 Yds 159 100 Avg 20.8 34.8	Net 43.9 40.6 43.8 Avg 7.6 9.1 Lg 33	TB 10 2 3 Lg 15 20 TD	28 5 25 TD 0	74 58	1		
Punting Titans Texans Punt Retu Titans Texans Kickoff R Titans Texans Scoring/R Titans Texans	D. Stingley R. Stonehouse T. Zentner C. Johnston Irns E. Garror T. Dell eturns T. Spears D. Pierce Kickers N. Folk 22	5 No. 53 16 57 No. 21 11 No. 13 5 PAT 24/26 7/17	Yds 2,812 723 2,692 FC 5 6 Yds 270 174 FG 28/29	Avg 53.1 45.2 47.2 Yds 159 100 Avg 20.8 34.8 Pts 108	Net 43.9 40.6 43.8 Avg 7.6 9.1 Lg 33	TB 10 2 3 Lg 15 20 TD	28 5 25 TD 0	74 58	1		
Punting Titans Texans Punt Retu Titans Texans Kickoff R Titans Texans Scoring/R Titans Texans Scoring/R Titans Texans	D. Stingley R. Stonehouse T. Zentner C. Johnston Irns E. Garror T. Dell eturns T. Spears D. Pierce Kickers N. Folk 22 K. Fairbairn 1	5 No. 53 16 57 No. 21 11 No. 13 5 PAT 4/26 7/17	Yds 2,812 723 2,692 FC 5 6 Yds 270 174 FG 28/29	Avg 53.1 45.2 47.2 Yds 159 100 Avg 20.8 34.8 Pts 108	Net 43.9 40.6 43.8 Avg 7.6 9.1 Lg 33	TB 10 2 3 Lg 15 20 TD	28 5 25 TD 0	74 58	1		
Punting Titans Texans Punt Rett Titans Texans Kickoff R Titans Texans Scoring/K Titans Texans Scoring/K Titans Texans Sacks Titans	D. Stingley R. Stonehouse T. Zentner C. Johnston Irns E. Garror T. Dell eturns T. Spears D. Pierce Kickers N. Folk 22 K. Fairbairn 1	5 No. 53 16 57 No. 21 11 No. 13 5 PAT 4/26 7/17 Tot 11.5	Yds 2,812 723 2,692 FC 5 6 Yds 270 174 FG 28/29	Avg 53.1 45.2 47.2 Yds 159 100 Avg 20.8 34.8 Pts 108	Net 43.9 40.6 43.8 Avg 7.6 9.1 Lg 33	TB 10 2 3 Lg 15 20 TD	28 5 25 TD 0	74 58	1		
Punting Titans Texans Punt Retu Titans Texans Kickoff R Titans Texans Scoring/R Titans Texans Scoring/R Titans Texans	D. Stingley R. Stonehouse T. Zentner C. Johnston Irns E. Garror T. Dell eturns T. Spears D. Pierce Kickers N. Folk 22 K. Fairbairn 1	5 No. 53 16 57 No. 21 11 No. 13 5 PAT 4/26 7/17	Yds 2,812 723 2,692 FC 5 6 Yds 270 174 FG 28/29	Avg 53.1 45.2 47.2 Yds 159 100 Avg 20.8 34.8 Pts 108	Net 43.9 40.6 43.8 Avg 7.6 9.1 Lg 33	TB 10 2 3 Lg 15 20 TD	28 5 25 TD 0	74 58	1		
Punting Titans Texans Punt Rett Titans Texans Kickoff R Titans Texans Scoring/K Titans Texans Scoring/K Titans Texans Sacks Titans	D. Stingley R. Stonehouse T. Zentner C. Johnston Irns E. Garror T. Dell eturns T. Spears D. Pierce Kickers N. Folk 22 K. Fairbairn 1	5 No. 53 16 57 No. 21 11 No. 13 5 PAT 4/26 7/17 Tot 11.5	Yds 2,812 723 2,692 FC 5 6 Yds 270 174 FG 28/29	Avg 53.1 45.2 47.2 Yds 159 100 Avg 20.8 34.8 Pts 108	Net 43.9 40.6 43.8 Avg 7.6 9.1 Lg 33	TB 10 2 3 Lg 15 20 TD	28 5 25 TD 0	74 58	1		
Punting Titans Texans Punt Retu Titans Texans Kickoff Re Titans Texans Scoring/Re Titans Texans Scoring/Re Titans Texans Texans Texans	D. Stingley R. Stonehouse T. Zentner C. Johnston Irns E. Garror T. Dell eturns T. Spears D. Pierce Kickers N. Folk 22 K. Fairbairn 1	5 No. 53 16 57 No. 21 11 No. 13 5 PAT 24/26 7/17 Tot 11.5 12.5	Yds 2,812 723 2,692 FC 5 6 Yds 270 174 FG 28/29 22/23	Avg 53.1 45.2 47.2 Yds 159 100 Avg 20.8 34.8 Pts 108 83	Net 43.9 40.6 43.8 Avg 7.6 9.1 Lg 33	TB 10 2 3 Lg 15 20 TD	28 5 25 TD 0	74 58	1		

35

Texans

B. Cashman

OLB 49

ILB

CB

CB

CB

S

41

33

21

23

24

2023 INDIVIDUAL NFL RANKINGS

(qualifiers only, where applicable)

Category	Team	Player	Stat	NFL Rank
Passer Rating	Titans	Will Levis	85.3	20
	Texans	C.J. Stroud	98.7	5
Passing Yards	Titans	Will Levis	1,792	29
	Texans	C.J. Stroud	3,631	10
Passing TDs	Titans	Will Levis	8	28t
	Texans	C.J. Stroud	20	11t
Rushing Yards	Titans	Derrick Henry	972	6
	Texans	Devin Singletary	755	23
Rushing Average	Titans	Derrick Henry	3.9	29
	Texans	Devin Singletary	4.3	16
Rushing TDs	Titans	Derrick Henry	11	6t
	Texans	D. Singletary, C. Stro	ud 3	44t
Receptions	Titans	DeAndre Hopkins	61	43t
	Texans	Nico Collins	64	35t
Receiving Yards	Titans	DeAndre Hopkins	939	26
	Texans	Nico Collins	1,022	16
Receiving TDs	Titans	DeAndre Hopkins	6	23t
	Texans	N. Collins, T. Dell	7	11t
Sacks	Titans	Denico Autry	11.5	12t
	Texans	Jonathan Greenard	12.5	9t
Interceptions	Titans	(four tied)	1	92t
	Texans	Derek Stingley Jr.	5	4

2023 SITUATIONAL RECORDS

TENNESSE	E TITANS	HOUSTON TEXANS					
Total	5 - 10	Total	8 - 7				
Home	4 - 4	Home	5 - 3				
Away	1 - 6	Away	3 - 4				
Grass	1 - 4	Grass	1 - 1				
Turf	4 - 6	Turf	7 - 6				
AFC	3 - 7	AFC	5 - 5				
NFC	2 - 3	NFC	3 - 2				
In Division	0 - 4	In Division	2 - 2				
Out Division	5 - 6	Out Division	6 - 5				
Indoor	0 - 1	Indoor	5 - 3				
Outdoor	5 - 9	Outdoor	3 - 4				
September	1 - 2	September	1 - 2				
October	2 - 2	October	2 - 2				
November	1 - 3	November	3 - 1				
December	1 - 3	December	2 - 2				
Sunday	4 - 9	Sunday	8 - 7				
Monday	1 - 0	-					
Thursday	0 - 1						

THE TITANS' .559
DIVISIONAL WINNING
PERCENTAGE (19-15)
SINCE 2018 IS THE BEST
IN THE AFC SOUTH

THIS WEEK'S NFL SCHEDULE

All Times Central

Thursday, Dec. 28					
New York Jets	at Cleveland	7:15 Prime Video			
Saturday, Dec. 30					
Detroit	at Dallas	7:15	ESPN/ABC		
Sunday, Dec. 31					
Miami	at Baltimore	12:00	CBS		
New England	at Buffalo	12:00	CBS		
Atlanta	at Chicago	12:00	CBS		
Tennessee	at Houston	12:00	FOX		
Las Vegas	at Indianapolis	12:00	CBS		
Carolina	at Jacksonville	12:00	CBS		
Los Angeles Rams	at New York Giants	12:00	FOX		
Arizona	at Philadelphia	12:00	FOX		
New Orleans	at Tampa Bay	12:00	FOX		
San Francisco	at Washington	12:00	FOX		
Pittsburgh	at Seattle	3:05	FOX		
Los Angeles Chargers	at Denver	3:25	CBS		
Cincinnati	at Kansas City	3:25	CBS		
Green Bay	at Minnesota	7:20	NBC		

LAST WEEK'S STARTERS

Titans vs. Seahawks | Texans vs. Browns

		Titans vs. Seahawks	Texa	ns v	s. Browns			
	TI	TANS OFFENSE	TEXANS DEFENSE					
OL	61	John Ojukwu	DE	Derek Barnett				
LT	79	Jaelyn Duncan	DT	96	Maliek Collins			
LG	77	Peter Skoronski	DT	98	Sheldon Rankins			
С	55	Aaron Brewer	DE	52	Jonathan Greenard			
RG	60	Daniel Brunskill	LB	48	Christian Harris			
RT	76	Andrew Rupcich	LB	LB 6 Denzel Perry				
TE	85	Chig Okonkwo	CB	CB 25 Desmond Kir				
WR	10	DeAndre Hopkins	CB	24	Derek Stingley			
WR	16	Treylon Burks	CB	21	Steven Nelson			
QB	17	Ryan Tannehill	S	1	Jimmie Ward			
RB	22	Derrick Henry	S	5	Jalen Pitre			
	TI	TANS DEFENSE		TE	XANS OFFENSE			
DE	96	Denico Autry	WR	12	Nico Collins			
DT	92	Marlon Davidson	FB	47	Andrew Beck			
DT	94	Jaleel Johnson	LT 78 Laremy Tunsil					

IANS DEFENSE	TEXANS OFFENSE							
Denico Autry	WR	12	Nico Collins					
Marlon Davidson	FB	47	Andrew Beck					
Jaleel Johnson	LT	78	Laremy Tunsil					
Arden Key	LG	70	Juice Scruggs					
Azeez Al-Shaair	С	63	Michael Deiter					
Otis Reese IV	RG	69	Shaquille Mason					
Eric Garror	RT	67	Charlie Heck					
Roger McCreary	TE	9	Brevin Jordan					
Tre Avery	WR	85	Noah Brown					
Elijah Molden	QB	18	Case Keenum					
Mike Brown	RB	26	Devin Singletary					



WHERE THE TEAMS RANK IN 2023

2022 OFFENSIV	E STATISTICS AND N	FL RANKING	2022 <u>DEFENSIVE</u> STATISTICS AND NFL RANKING					
	TITANS	TEXANS		TITANS	TEXANS			
OFFENSIVE CATEGORY	STAT (RANK)	STAT (RANK)	DEFENSIVE CATEGORY	STAT (RANK)	STAT (RANK)			
Yards / Game	293.3 (27)	346.8 (11)	Yards / Game	334.9 (17)	338.3 (19)			
Yards / Play	4.92 (26)	5.39 (12)	Yards / Play	5.18 (15)	5.26 (18)			
Rushing Yards / Game	107.9 (17)	98.4 (23)	Rushing Yards / Game	109.2 (14)	90.9 (6)			
Rushing Yards / Play	4.08 (20)	3.80 (28)	Rushing Yards / Play	3.82 (7)	3.32 (2)			
Passing Yards / Game	185.4 (26)	248.4 (7)	Passing Yards / Game	225.7 (18)	247.5 (26)			
Passing Yards / Play	6.31 (20)	6.98 (7)	Passing Yards / Play	6.82 (22)	7.21 (29)			
Interception Rate	2.27% (18)	1.50% (3)	Interception Rate	0.81% (32)	2.72% (12)			
Sacks / Pass Attempt	12.70% (31)	8.24% (25)	Sacks / Pass Attempt	8.87% (8)	7.57% (19)			
First Downs / Game	17.9 (26t)	19.5 (14)	First Downs / Game	19.6 (18)	20.0 (21)			
Punt Return Avg	7.7 (25)	8.8 (17)	Punt Return Avg	11.2 (24)	6.0 (2)			
Kickoff Return Avg	20.7 (24)	26.8 (2)	Kickoff Return Avg	23.2 (18)	22.5 (15)			
Field Goals Made	96.55% (3)	87.88% (15)	3rd Down Pct	37.86% (14)	38.73% (19)			
3rd Down Pct	33.86% (28)	38.46% (18)	4th Down Pct	66.67% (30t)	58.33% (25t)			
4th Down Pct	60.00% (8)	40.00% (30)	Red Zone Pct	38.18% (2)	56.00% (19)			
Red Zone Pct	45.45% (31)	54.17% (18)	Goal to Go%	46.15% (1)	75.86% (21t)			
Goal to Go%	63.16% (26t)	73.08% (15)	Points / Game	21.4 (15)	22.1 (17t)			
Avg Time of Possession	29:29 (19)	29:14 (20t)	Point Differential / Game	-3.1 (25)	-0.2 (16)			
Points / Game	18.3 (26t)	21.9 (15)	Yard Differential / Game	-41.6 (24)	8.5 (14)			
Turnover Ratio	-6 (24t)	+8 (4t)						

TEXANS HEAD COACH DEMECO RYANS

DeMECO RYANS AT A GLANCE

- Regular season record: 8-7
- Overall record: 8-7
- vs. Titans: 1-0
- on the road vs. Titans: 1-0
- at home vs. Titans: 0-0
- vs. Mike Vrabel: 1-0
- Year as Texans head coach: 1
- Year as NFL head coach: 1



DeMeco Ryans' Assistant Coaching Staff:

Stephen AdegokeSafetiesSean BakerAssistant Special TeamsDanny BarrettRunning BacksBen BollingDefensive AssistantMatt BurkeDefensive CoordinatorJacques CesaireDefensive Line

Jacques Cesaire Derensive Line
Shane Day Senior Offensive Assistant
Jarrod James Offensive Assistant
Jerrod Johnson Quarterbacks
Chris Kiffin Linebackers

Bill Lazor Senior Offensive Assistant

Ben McDaniels Wide Receivers/Pass Game Coordinator

DeNarius McGhee Offensive Assistant
Ryan Milus Defensive Assistant
Jake Moreland Tight Ends

Jake OlsonAssistant to the CoachesCole PopovichAssistant Offensive LineFrank RossSpecial Teams CoordinatorBobby SlowikOffensive CoordinatorChris StrausserOffensive Line

Cory Undlin Defensive Passing Game Coordinator

Dino Vasso Cornerbacks

Leander Wallace Offensive Quality Control Rod Wright Assistant Offensive Line

DeMeco Ryans was named the sixth head coach in Texans history on Jan. 31, 2023. Ryans arrived in Houston after six seasons with the 49ers, most recently as the team's defensive coordinator for two seasons (2021-22).

Page 8

Ryans was named the 2022 PFWA Assistant Coach of the Year after helping lead San Francisco to the NFC Championship. The 49ers ranked first in total defense (300.6 yards per game), total points allowed (277) and points allowed (16.3 per game). Under his leadership, 49ers defensive lineman **Nick Bosa** garnered AP Defensive Player of the Year honors in 2022, linebacker **Fred Warner** earned two first-team All-Pro honors (2020, 2022) and defensive back **Talanoa Hufanga** earned first-team All-Pro and Pro Bowl honors in 2022.

In his first season as defensive coordinator, Ryans helped the 49ers allow the third-fewest yards per game in the NFL (310.0) and surrender the sixth-fewest passing yards per game (206.5). Prior to his time as coordinator, Ryans served as the 49ers' inside linebackers coach from 2018 to 2020 and the team's defensive quality control coach in 2017, his first NFL coaching job.

As a player, Ryans was originally drafted by the Texas in the second round (33rd overall) of the 2006 NFL Draft. He was named first-team All-Pro in 2007, was selected to the Pro Bowl in 2007 and 2009, and currently sits as the second-leading tackler in franchise history (636).

A native of Bessemer, Ala., Ryans played collegiately at the University of Alabama from 2002 to 2005. As a senior, he was a unanimous All-American selection, Southeastern Conference Defensive Player of the Year and earned first team All-SEC honors.

DeMECO RYANS' COACHING BACKGROUND

2023-present: Houston Texans - Head Coach

2021-22: San Francisco 49ers - Defensive Coordinator
 2018-20: San Francisco 49ers - Inside Linebackers
 2017: San Francisco 49ers - Defensive Quality Control

(2015-19)

(2020-22)

TITANS-TEXANS CONNECTIONS

2023 Regular Season Week 17: Titans at Texans

FORMER TITANS

> Texans wide receiver Robert Woods played for the Titans in 2022. In 17 games, Woods recorded 53 receptions for 527 yards and two touchdowns.

TEAM AND LOCAL CONNECTIONS

- Texans cornerback **Desmond King II** played for the Titans in 2020. The Titans traded for King from the Chargers prior to the 2020 trade deadline. King saw action in nine games with five starts and totaled 21 tackles, one sack, and two passes defensed.
- Texans defensive coordinator Matt Burke spent four seasons with the Titans as an administrative assistant from 2004-05 and a defensive assistant/quality control coach from 2006-08.
- Texans defensive lineman Teair Tart played for the Titans from 2020-23. He played in 45 games with 36 starts and collected 76 tackles, 2.5 sacks, 16 tackles for loss, one fumble recovery, seven passes defensed and one interception.

FORMER TEXANS

- Titans wide receiver DeAndre Hopkins played for the Texans from 2013-19 after the Texans drafted him in the first round (27th overall) of the 2013 NFL Draft. He recorded 632 receptions for 8,602 yards and 54 touchdowns in 110 games with the Texans.
- Titans head coach Mike Vrabel was with the Texans for three seasons, coaching linebackers from 2014-16 and serving as defensive coordinator in 2017.
- Titans offensive coordinator Tim Kelly coached for the Texans from 2014-21. He was an offensive quality control coach (2014-16), assistant offensive line (2016), tight ends coach (2017-18), offensive coordinator (2019-21) and quarterbacks coach (2020).
- Titans defensive coordinator Shane Bowen was a defensive assistant for the Texans from 2016-17.
- Titans assistant director of sports performance Brian Bell served as strength and conditioning assistant for the Texans from 2015-17.
- Titans inside linebacker coach Bobby King coached for the Texans from 2017-22, leading the linebackers from 2017-20, and coaching the defensive line from 2021-22.
- > Titans punter Ty Zentner began the 2023 season with the Texans. He played in four games and punted 14 times, averaging 42.1 yards per
- Titans linebacker Garret Wallow played for the Texans from 2021-23. Houston drafted him in the fifth round (170th overall) of the 2021 NFL Draft, and he played in 32 games for the team with five starts, recording 30 tackles, three tackles for loss, one pass defensed and one sack.

TEXANS WITH NASHVILLE/TENNESSEE AREA CONNECTIONS

- Texans offensive lineman Shaq Mason is a native of Columbia, Tenn., and attended Columbia Central High School where he played offensive line and defensive tackle and was named all-state and all-district in 2009 and 2010
- Texans defensive lineman Derek Barnett is a Nashville native and attended Brentwood Academy, where he earned all-state honors as a defensive end. He played collegiately at the University of Tennessee (2014-16), where he broke the all-time career record for the school with 33 sacks.

TITANS WITH HOUSTON/TEXAS AREA CONNECTIONS

- Titans running backs coach and run game coordinator Justin Outten served as assistant head coach, offensive coordinator, and offensive line coach at Westfield High School in Houston.
- Titans offensive lineman Aaron Brewer was born in Dallas and attended Skyline (Texas) High School, where he earned All-District 9-6A first-team honors at guard and was rated a two-stat recruit by Rivals. He then played collegiately at Texas State from 2016-19, where he appeared in 48 games with 47 consecutive starts along all five offensive line positions.
- Titans quarterback Ryan Tannehill was born in Lubbock, Texas, and grew up in nearby Big Spring, Texas. He attended Big Spring (Texas) High School where he received first-team All-CIF honors before playing collegiately at Texas A&M where he was a four-year letterman (2008-11) and two-year starter as a quarterback. He also played wide receiver for the Aggies up until his senior year.
- Titans linebacker Jack Gibbens was born in Bulverde, Texas, and attended Smithson Valley (Texas) High School where he was named first-team all-district as a senior. Gibbens initially attended Abilene

- Christian University for four seasons (2017-2020) before graduating and transferring to the University of Minnesota.
- > Titans outside linebacker Trevis Gipson was born in Cedar Hill, Texas, and spent his senior season at Cedar Hill High School after transferring from Berkner High School (Richardson). His mother, Cassundra, ran track at North Texas and his father, Thomas, played basketball at the University of Texas.
- > Titans defensive line coach Terrell Williams served in the same role at Texas A&M from 2010-11.
- Titans director of football administration John Streicher served as director of football operations at Texas State from 2016-17.
- Titans inside linebackers assistant Zak Kuhr coached running backs and was co-offensive coordinator at Texas State from 2017-18. He then served as an offensive analyst at the University of Texas in 2019.
- Titans linebackers coach Bobby King attended and played at the University of Texas-El Paso from 1998-2000 before becoming a student assistant on the staff for the Miners from 2002-03. He then coached defensive line at West Texas A&M in 2005 and returned to serve in the same role from 2008-09.
 - Titans linebacker Garret Wallow attended Texas Christian University from 2017-20, where he appeared in 49 games and totaled 295 tackles, 32.5 tackles for loss, nine sacks, five passes defensed, three forced fumbles and an interception.

FORMER COLLEGE TEAMMATES

DL Khalil Davis









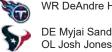
LB Azeez Al-Shaair (2015-18)



RB Devin Singletary (2016-18)

FORMER NFL TEAMMATES





(2020-22)WR DeAndre Hopkins DE Myjai Sanders (2022)





OL Daniel Brunskill (2018-22)



TE Eric Saubert (2017-18)





OLB Trevis Gipson (2020-22)TE Trevon Wesco (2022)

DB DeAndre Houston-Carson (2016-22)





DB Mike Brown (2022)QB Case Keenum (2020-21)**DB** Tavierre Thomas (2018-20)





LB Luke Gifford (IR)	(2019-22)
DL Maliek Collins	(2016-19)

WR Noah Brown (2017-22)TE Dalton Schultz (2018-22)

Totals

TITANS-TEXANS CONNECTIONS

FORMER NFL TEAMMATES Justin Outten (coach) (2022)TE Eric Saubert (2021-22)FB Andrew Beck (2019-22)Justin Outten (coach) (2019-21)DB Ka'dar Hollman (2019-20)**OLB Arden Key** (2020)DB Desmond King II (2016-19)DL Jaleel Johnson (2017-20)DB Mike Boone (2018-20)QB Case Keenum (2017) QB Ryan Tannehill (2012-18)Terrell Williams (coach) (2015-17)LB Neville Hewitt (2015-17)**OL Laremy Tunsil** (2016-18)K Nick Folk

OL Shaq Mason



CAREER GAME-BY-GAME STATS VS. THE TEXANS: TITANS OFFENSE

(2019-22)

(2015-21)

QUARTERBACKS

Ryan Tann	ehill (Pass	ing)														
Date	Opp	W-L	G/S	Att	Cmp	Pct	Yds	Yd/A	TD	TD%	Int	Int%	Lg	Sk	Lst	Rate
9/9/12	@Hou	L	QB	36	20	55.6	219	6.1	0	0.0	3	8.3	34	2	20	39.0
10/25/15	Hou	W	QB	19	18	94.7	282	14.8	4	21.1	0	0.0	54t	4	41	158.3
12/15/19	Hou	L	QB	36	22	61.1	279	7.8	2	5.6	1	2.8	60	2	10	92.2
12/29/19	@Hou	W	QB	20	13	65.0	198	9.9	2	10.0	0	0.0	51t	0	0	130.8
10/18/20	Hou	W	QB	41	30	73.2	366	8.9	4	9.8	1	2.4	53	2	22	122.6
1/3/21	@Hou	W	QB	27	18	66.7	216	8.0	1	3.7	0	0.0	52	2	12	103.3
11/21/21	Hou	L	QB	52	35	67.3	323	6.2	1	1.9	4	7.7	46	2	6	58.4
1/9/22	@Hou	W	QB	32	23	71.9	287	9.0	4	12.5	0	0.0	36	1	6	138.9
Totals		5-3	8/8	263	179	68.1	2,170	8.3	18	6.8	9	3.4	60	15	117	101.7
Ryan Tann	ehill (Rush	ina)														
Date	Opp	W-L	G/S	Att	Yds	Avg	Lg	TD								
9/9/12	@Hou	L	QB	3	-4	-1.3	0	0								
10/25/15	Hou	W	QB	1	3	3.0	3	0								
12/15/19	Hou	L	QB	3	10	3.3	10	1								
12/29/19	@Hou	W	QB	5	20	4.0	19	0								
10/18/20	Hou	W	QB	0	0	-	-	0								
1/3/21	@Hou	W	QB	7	38	5.4	11	2								
11/21/21	Hou	L	QB	2	3	1.5	3	0								
1/9/22	@Hou	W	QB	2	-2	-1.0	-1	0								
Totals		5-3	8/8	23	68	3.0	19	3								
Will Levis ((Passing)															
Date	Орр	W-L	G/S	Att	Cmp	Pct	Yds	Yd/A	TD	TD%	Int	Int%	Lg	Sk	Lst	Rate
12/17/23	Hou	L	QB	26	17	65.4	199	7.65	0	0.0	1	3.8	37	7	61	72.4
Totals		0-1	1/1	26	17	65.4	199	7.65	0	0.0	1	3.8	37	7	61	72.4
Will Levis ((Rushina)															
Date	Орр	W-L	G/S	Att	Yds	Avg	Lg	TD								
12/17/23	Hou	L	QB	4	25	6.3	11	1								

6.3

11

TD

TD

0

0

TD 0

0 **0**

Lg

Lg 22

23

23

Lg

TennesseeTitans.com/Media CAREER GAME-BY

. . ..

CAREER GAME-BY-GAME STATS VS. THE TEXANS: TITANS OFFENSE Malik Willis (Passing) W-L Cmp Date G/S Att Pct Yds Yd/A TD TD% Int Int% Sk Lst Rate Opp 10/30/22 @Hou W QB 10 6 60.0 55 5.5 0 0.0 1 10.0 16 3 15 35.4 34.5 12/24/22 QB 23 14 60.9 99 4.3 0 0.0 2 8.7 15 4 11 Hou L 60.6 154 3 7 Totals 1-1 2/2 33 20 4.67 0 0.0 9.1 16 26 34.2 Malik Willis (Rushing) Date Opp G/S Att Yds TD Avg Lg 10/30/22 W QB 5 12 0 @Hou 2.4 6 7 12/24/22 Hou L QB 43 6.1 14 1 55 **Totals** 1-1 2/2 12 4.6 14 1

RUNNING BACKS

Derrick Hen	ry		Rushing					Receiving					
Date	Opp	W-L	G/S	Att	Yds	Avg	Lg	TD	Rec	Yds	Avg	Lg	TD
10/2/16	@Hou	L		3	9	3.0	6	0	0	0	-	-	0
1/1/17	Hou	W		15	65	4.3	14	1	1	3	3.0	3	0
10/1/17	@Hou	L		6	7	1.2	3	0	0	0	-	-	0
12/3/17	Hou	W		11	109	9.9	75t	1	0	0	-	-	0
9/16/18	Hou	W	RB	18	56	3.1	9	0	0	0	-	-	0
11/26/18	@Hou	L		8	30	3.8	8	0	2	19	9.5	11	0
12/15/19	Hou	L	RB	21	86	4.1	23	0	0	0	-	-	0
12/29/19	@Hou	W	RB	32	211	6.6	53t	3	0	0	-	-	0
10/18/20	Hou	W	RB	22	212	9.6	94t	2	2	52	26.0	53	0
1/3/21	@Hou	W	RB	34	250	7.4	52t	2	0	0	-	-	0
10/30/22	@Hou	W	RB	32	219	6.8	41	2	1	9	9.0	9	0
12/24/22	Hou	L	RB	23	126	5.5	48	1	2	0	0.0	5	0
12/17/23	Hou	L	RB	16	9	0.6	6	0	4	1	0.3	3	0
Totals		7-6	13/8	241	1389	5.8	94	12	12	84	7.0	53	0
Tyjae Spear	s			R	ushing		Receiving						
Date	Opp	W-L	G/S	Att	Yds	Avg	Lg	TD	Rec	Yds	Avg	Lg	TD
12/17/23	Hou	L		9	30	3.3	9	0	1	7	7.0	7	0
Totals		0-1	1/0	9	30	3.3	9	0	1	7	7.0	7	0
Jonathan W	ard ard			R	ushing				Re	eceiving	I		
Date	Opp	W-L	G/S	Att	Yds	Avg	Lg	TD	Rec	Yds	Avg	Lg	TD
10/24/21	Hou	W		1	7	7.0	7	0	0	0	-	-	0
12/24/22	Hou	L		0	0	_	_	0	0	0	_	-	0
12/17/23	Hou	L		0	0	-	_	0	0	0	_	-	0
Totals		0-2	3/0	1	7	7.0	7	0	0	0	-	-	0

WIDE RECEIVERS

Treylon Bu	rks								Mason Kin	sey					
Date	Орр	W-L	G/S	Rec	Yds	Avg	Lg	TD	Date	Орр	W-L	G/S	Rec	Yds	Avg
12/24/22	Hou	L		0	0	-	-	0	12/17/23	Hou	L		0	0	-
12/17/23	Hou	L	WR	3	62	20.7	37	0	Totals		0-1	1/0	0	0	-
Totals		0-2	2/1	3	62	20.7	37	0							
									Chris Moo	re					
Colton Dov	vell								Date	Орр	W-L	G/S	Rec	Yds	Avg
Date	Орр	W-L	G/S	Rec	Yds	Avg	Lg	TD	11/27/17	Hou	W	WR	3	37	12.3
12/17/23	Hou	L		0	0	-	-	0	12/17/23	Hou	L		3	39	13.0
Totals		0-1	1/0	0	0	-	-	0	Totals		1-1	2/1	6	76	12.7
DeAndre H	opkins								Kyle Philip	s					
Date	Орр	W-L	G/S	Rec	Yds	Avg	Lg	TD	Date	Орр	W-L	G/S	Rec	Yds	Avg
10/24/21	Hou	W	WR	7	53	7.6	15	1	None						
12/17/23	Hou	L	WR	2	21	10.5	17	0	Totals		0-0	0/0	0	0	-
Totals		1-1	2/2	9	74	8.2	17	1							

TIGHT ENDS

Chig Okon	kwo								Kevin Rad	er							
Date	Орр	W-L	G/S	Rec	Yds	Avg	Lg	TD	Date	Орр	W-L	G/S	Rec	Yds	Avg	Lg	TD
10/30/22	@Hou	W		1	3	3.0	3	0	10/30/22	@Hou	W		0	0	-	-	0
12/24/22	Hou	L		1	10	10.0	10	0	12/24/22	Hou	L		0	0	-	-	0
12/17/23	Hou	L	TE	3	36	12.0	22	0	12/17/23	Hou	L		0	0	-	-	0
Totals		1-2	3/1	5	49	9.8	22	0	Totals		1-2	3/0	0	0	-	-	0

Page 12

TennesseeTitans.com/Media

	CAREER GAME-BY-GAME STATS VS. THE TEXANS: TITANS OFFENSE																
Trevon We	sco								Josh Why	/le							
Date	Opp	W-L	G/S	Rec	Yds	Avg	Lg	TD	Date	Орр	W-L	G/S	Rec	Yds	Avg	Lg	TD
11/28/21	@Hou	W		0	0	-	-	0	None								
9/25/22	Hou	W		0	0	-	-	0	Totals		0-0	0/0	0	0	-	-	0
12/17/23	Hou	L		0	0	-	_	0									
Totals		2-1	3/0	0	0	-	-	0									

CAREER GAME-BY-GAME STATS VS. THE TEXANS: TITANS SPECIALISTS

RETURNERS

Eric Garro	r												
Date	Орр	W-L	PR	FC	Yds	Avg	Lg	TD	KR	Yds	Avg	Lg	TD
12/17/23	Hou	L	0	0	0	-	-	0	0	0	-	-	0
Totals		0-1	0	0	0	-	-	0	0	0	-	-	0
Mason Kin	-												
Date	Орр	W-L	PR	FC	Yds	Avg	Lg	TD	KR	Yds	Avg	Lg	TD
12/17/23	Hou	L	4	1	17	4.3	6	0	0	0	-	-	0
Totals		0-1	4	1	17	4.3	6	0	0	0	-	-	0
Chris Moo	re												
Date	Орр	W-L	PR	FC	Yds	Avg	Lg	TD	KR	Yds	Avg	Lg	TD
11/27/17	Hou	W	0	0	0	-	-	0	0	0	-	-	0
12/17/23	Hou	L	0	0	0	-	-	0	1	19	19.0	19	0
Totals		1-0	0	0	0	-	-	0	1	19	19.0	19	0
Kyle Philip	e												
Date	Орр	W-L	PR	FC	Yds	Avg	Lg	TD	KR	Yds	Avg	Lg	TD
None													
Totals		0-0	0	0	0	-	-	0	0	0	-	-	0
Tyjae Spea	rs												
Date	Орр	W-L	PR	FC	Yds	Avg	Lg	TD	KR	Yds	Avg	Lg	TD
12/17/23	Hou	L	0	0	0	-	-	0	0	0	-	-	0
Totals		0-1	0	0	0	-	-	0	0	0	-	-	0

KICKERS

Nick Folk															
Date	Орр	W-L	FGM	FGA	Pct	XPM	XPA	1-19	20-29	30-39	40-49	50+	Lg	KO	TB
11/21/10	Hou	W	3	4	75.0	3	3	0-0	0-0	3-3	0-0	0-1	37	7	0
10/8/12	Hou	L	1	1	100.0	2	2	0-0	1-1	0-0	0-0	0-0	21	3	0
11/22/20	@Hou	L	2	2	100.0	2	2	0-0	0-0	1-1	1-1	0-0	45	0	0
10/10/21	@Hou	W	4	4	100.0	1	2	0-0	1-1	1-1	0-0	2-2	52	0	0
12/17/23	Hou	L	1	1	100.0	1	2	0-0	0-0	0-0	1-1	0-0	45	4	1
Totals		2-3	11	12	91.7	9	11	0-0	2-2	5-5	2-2	2-3	52	14	1

PUNTERS

Ty Zentner										
Date	Орр	W-L	Num	Blk	Yds	Avg	Lg	TB	In20	NetAvg
12/17/23	Hou	L	8	0	362	45.3	58	1	1	38.6
Totals		0-1	8	0	362	45.3	58	1	1	38.6

		CARE	ER (JAME	-BY-	GAM	E ST	ATS	VS. THE	TEXAN	S: TI	TAN	S DEF	ENSE			
Azeez Al-Si	haair (LB)								1/9/22	@Hou	W		3	0.0	0	0	0
Date	Opp	W-L	G/S	Tackle	Sack	Int	FF	FR	10/30/22	@Hou	W		0	0.0	0	0	0
12/17/23	Hou	L	LB	13	0.0	0	0	0	12/24/22	Hou	L	DT	7	1.0	0	1	0
Totals		0-1	1/1	13	0.0	0	0	0	12/17/23	Hou	L	DT	4	2.0	0	0	0
		• .	., .		0.0	•	•	•	Totals		7-5	12/9	39	8.5	0	1	0
Denico Aut	m (DL)								Playoffs								
	, ,		0.10						1/7/17	@Hou	L		4	0.0	0	0	0
Date	Орр	W-L	G/S	Tackle	Sack	Int	FF	FR	1/5/19	@Hou	W	UT	0	0.0	0	0	0
11/21/16	Hou	W		2	0.0	0	0	0	Totals	•	1-1	2/1	4	0.0	0	0	0
9/30/18	Hou	L	UT	9	2.0	0	0	0									
12/9/18	@Hou	W	UT	4	2.0	0	0	0	Tre Avery (CB)							
10/20/19	Hou	W	UT	1	0.0	0	0	0	Date	Орр	W-L	G/S	Tackle	Sack	Int	FF	FR
11/21/19	@Hou	L	UT	3	0.0	0	0	0	10/30/22	@Hou	W		0	0.0	0	0	0
12/6/20	@Hou	W	DT	1	0.0	0	0	0	12/24/22	Hou	ï	CB	2	0.0	0	0	0
12/20/20	Hou	W	DE	4	1.5	0	0	0	12/17/23	Hou	ī	OD	4	0.0	0	0	0
11/21/21	Hou	L	DE	1	0.0	0	0	0	Totals	riou	1-2	3/1	6	0.0	0	0	0

CAREER GAME-BY-GAME STATS VS. THE TEXANS: TITANS DEFENSE Quinton Bohanna (DL) W-L G/S FF FR Date Opp Tackle Sack Int 12/11/22 W 0.0 0 0 0 Hou 1 12/17/23 Hou L DT 2 0.0 0 0 0 3 0.0 **Totals** 1-1 2/1 0 0 0 Mike Brown (S) Date W-L G/S Tackle Sack FF FR Int Opp 12/4/22 @Hou W 0 0.0 0 0 0 0.0 1/0 0 0 **Totals** 1-0 0 0 Keondre Coburn (DL) W-L G/S Tackle Sack FR Date Int Opp 12/17/23 L 1 0.0 0 0 0 0.0 0 0 **Totals** 1/0 1 0 0-1 Marlon Davidson (DT) Date W-L G/S **Tackle** Sack FF FR Opp Int 12/17/23 2 1.0 0 0 0 1/0 2 0 0 **Totals** 0-1 1.0 0 JoJo Domann (LB) Date W-L G/S Tackle Sack FF FR Int Opp 09/11/2022 @Hou Т 0 0.0 0 0 0 01/08/2023 Hou 0 0.0 0 0 L 0 12/17/2023 L 0 0.0 0 0 0 Hou 0.0 3/0 0 0 0 **Totals** 0-2-1 0 Terrell Edmunds (S) G/S Date W-L Tackle FF FR Opp Sack Int 9/27/20 W SS 0.0 0 0 0 Hou 12/17/23 Hou L 1 1.0 0 0 0 5 0 0 **Totals** 1-1 2/1 1.0 0 Eric Garror (DB) Opp W-L Date G/S **Tackle** Sack Int FF FR 12/17/23 Hou L 3 0.0 0 0 0 0-1 1/0 3 0.0 0 0 **Totals** Trevis Gipson (OLB) W-L G/S Tackle FR Date Opp Sack 12/13/20 Hou W 0 0.0 0 0 0 W 0 0.0 0 0 9/25/22 Hou 0 **Totals** 2-0 2/0 0 0.0 0 0 0 Jaleel Johnson (DT) W-L G/S Tackle FF FR Date Opp Sack Int 10/4/20 @Hou W DT 2 0.0 0 0 0 12/17/23 Hou L DT 4 0.0 0 0 0 **Totals** 1-1 2/2 6 0.0 0 0 0 Anthony Kendall (CB) W-L Date G/S Tackle Sack Int FF FR Opp 12/17/23 L 0 0.0 0 0 0 0 **Totals** 1/0 0 0.0 0 0-1 0 Arden Key (OLB) W-L G/S Tackle Sack FF FR Date Opp Int 10/27/19 @Hou L 2 1.0 0 0 0 W 1/2/22 0 0 Hou 1 1.0 0 10/9/22 Hou L 0 0.0 0 2 1/1/23 @Hou W LB 0.0 0 0 0 0 0 0 12/17/23 Hou L 0.0 0 **Totals** 2-3 5/1 5 2.0 0 0 0

🗑 TennesseeTitans.com/Media

Harold Land	ry III (OLB))						
Date	Орр	W-L	G/S	Tackle	Sack	Int	FF	FR
9/16/18	Hou	W		0	0.0	0	0	0
11/26/18	@Hou	L		7	0.5	0	0	0
12/15/19	Hou	L	OLB	3	0.0	0	0	0
12/29/19	@Hou	W	OLB	2	0.0	0	0	0
10/18/20	Hou	W	OLB	6	0.5	0	0	0
1/3/21	@Hou	W	OLB	4	1.0	0	0	0
11/21/21	Hou	L	OLB	5	0.0	0	0	0
1/9/22	@Hou	W	OLB	4	0.0	0	0	0
12/17/23	Hou	Ĺ	OLB	6	0.0	0	0	0
Totals		5-4	9/7	37	2.0	0	0	0
Roger McCr	earv (CB)							
Date	Opp	W-L	G/S	Tackle	Sack	Int	FF	FR
10/30/22	@Hou	W	СВ	6	0.0	0	0	0
12/24/22	Hou	L	СВ	5	0.0	0	0	0
12/23/17	Hou	Ĺ	СВ	7	0.0	0	0	0
Totals	Tiou	1-2	3/3	18	0.0	0	0	0
TK McLendo	on .lr (DF)							
Date	Opp	W-L	G/S	Tackle	Sack	Int	FF	FR
12/17/23	Hou	L	DE	1	0.0	0	0	0
Totals	Tiou	0-1	1/1	1	0.0	0	0	0
iotais		0-1	1/1	'	0.0	U	U	U
Elijah Molde	n (CB)							
Date	Орр	W-L	G/S	Tackle	Sack	Int	FF	FR
11/21/21	Hou	L		6	0.0	0	0	0
1/9/22	@Hou	W		6	0.0	0	0	0
12/17/23	Hou	L		3	0.0	1	0	0
Totals		1-2	3/0	15	0.0	1	0	0
	()							
Caleb Murpl			- 10					
					Sack	ln4		FR
Date	Орр	W-L	G/S	Tackle	Sack	Int	FF	
None	Орр							
	Орр	0-0	0/0	0	0.0	0	0	0
None		0-0						
None Totals	y-Bunting (0-0	0/0	0	0.0			0
None Totals Sean Murph Date		0-0 (CB)			0.0 Sack	0	0	
None Totals Sean Murph Date 12/21/19	y-Bunting (Opp	0-0 (CB) W-L	0/0 G/S CB	0 Tackle	0.0 Sack 1.0	0 Int	0 FF 1	O FR 0
None Totals Sean Murph Date	y-Bunting (Opp Hou	0-0 (CB) W-L	0/0 G/S	0 Tackle	0.0 Sack	0 Int 0	0 FF	0 FR
None Totals Sean Murph Date 12/21/19 12/17/23 Totals	y-Bunting (Opp Hou Hou	0-0 (CB) W-L L	0/0 G/S CB CB	0 Tackle 4 1	0.0 Sack 1.0 0.0	0 Int 0 0	0 FF 1 0	FR 0 0
None Totals Sean Murph Date 12/21/19 12/17/23 Totals Otis Reese I	y-Bunting (Opp Hou Hou V (LB)	0-0 (CB) W-L L L 0-2	0/0 G/S CB CB 2/2	Tackle 4 1 5	0.0 Sack 1.0 0.0 1.0	0 Int 0 0	0 FF 1 0 1	FR 0 0 0
None Totals Sean Murph Date 12/21/19 12/17/23 Totals Otis Reese I Date	y-Bunting (Opp Hou Hou V (LB)	0-0 (CB) W-L L L 0-2	0/0 G/S CB CB	Tackle 4 1 5	0.0 Sack 1.0 0.0 1.0 Sack	0 Int 0 0 0 Int	0 FF 1 0 1	0 FR 0 0 0
None Totals Sean Murph Date 12/21/19 12/17/23 Totals Otis Reese I Date 12/17/23	y-Bunting (Opp Hou Hou V (LB)	0-0 (CB) W-L L 0-2 W-L L	0/0 G/S CB CB 2/2	7 Tackle 4 1 5 5 Tackle 0	0.0 Sack 1.0 0.0 1.0 Sack 0.0	0 Int 0 0 0 Int 0	0 FF 1 0 1 FF	0 FR 0 0 0 FR
None Totals Sean Murph Date 12/21/19 12/17/23 Totals Otis Reese I Date	y-Bunting (Opp Hou Hou V (LB)	0-0 (CB) W-L L L 0-2	0/0 G/S CB CB 2/2	Tackle 4 1 5	0.0 Sack 1.0 0.0 1.0 Sack	0 Int 0 0 0 Int	0 FF 1 0 1	0 FR 0 0 0
None Totals Sean Murph Date 12/21/19 12/17/23 Totals Otis Reese I Date 12/17/23	y-Bunting (Opp Hou Hou V (LB) Opp Hou	0-0 (CB) W-L L 0-2 W-L L	0/0 G/S CB CB 2/2	7 Tackle 4 1 5 5 Tackle 0	0.0 Sack 1.0 0.0 1.0 Sack 0.0	0 Int 0 0 0 Int 0	0 FF 1 0 1 FF	0 FR 0 0 0 FR
None Totals Sean Murph Date 12/21/19 12/17/23 Totals Otis Reese I Date 12/17/23 Totals	y-Bunting (Opp Hou Hou V (LB) Opp Hou	0-0 (CB) W-L L 0-2 W-L L	0/0 G/S CB CB 2/2 G/S	7ackie 4 1 5 5 7ackie 0 0	0.0 Sack 1.0 0.0 1.0 Sack 0.0	0 Int 0 0 0 Int 0	0 FF 1 0 1 FF	0 FR 0 0 0 FR
None Totals Sean Murph Date 12/21/19 12/17/23 Totals Otis Reese I Date 12/17/23 Totals K'Von Walla Date	y-Bunting (Opp Hou Hou V (LB) Opp Hou ce (S)	0-0 (CB) W-L L 0-2 W-L L 0-1	0/0 G/S CB CB 2/2 G/S 1/0	Tackle 4 1 5 Tackle 0 0	0.0 Sack 1.0 0.0 1.0 Sack 0.0 0.0 Sack	0 Int 0 0 Int 0 0 Int 0 0 Int Int 1 Int Int	0 FF 1 0 1 FF 0 0	FR 0 0 0 FR 0 0 FR
None Totals Sean Murph Date 12/21/19 12/17/23 Totals Otis Reese I Date 12/17/23 Totals K'Von Walla Date 11/3/22	y-Bunting (Opp Hou Hou V (LB) Opp Hou	0-0 (CB) W-L L 0-2 W-L L 0-1	0/0 G/S CB CB 2/2 G/S 1/0	7ackie 4 1 5 5 7ackie 0 0	0.0 Sack 1.0 0.0 1.0 Sack 0.0 0.0 Sack 0.0 0.0	Int 0 0 Int Int 0 Int Int 0 Int	0	FR 0 0 0 FR 0 0 FR 0 0
None Totals Sean Murph Date 12/21/19 12/17/23 Totals Otis Reese I Date 12/17/23 Totals K'Von Walla Date	y-Bunting (Opp Hou Hou V (LB) Opp Hou ce (S) Opp	0-0 (CB) W-L L 0-2 W-L L 0-1	0/0 G/S CB CB 2/2 G/S 1/0	7 Tackle 4 1 5 5 Tackle 0 0 Tackle 3	0.0 Sack 1.0 0.0 1.0 Sack 0.0 0.0 Sack	0 Int 0 0 Int 0 0 Int 0 0 Int Int 1 Int Int	0 FF 1 0 1 FF 0 0	FR 0 0 0 FR 0 0 FR
None Totals Sean Murph Date 12/21/19 12/17/23 Totals Otis Reese I Date 12/17/23 Totals K'Von Walla Date 11/3/22 12/17/23 Totals	y-Bunting (Opp Hou Hou V (LB) Opp Hou ce (S) Opp @Hou Hou	0-0 (CB) W-L L 0-2 W-L 0-1 W-L V L	0/0 G/S CB CB 2/2 G/S 1/0 G/S	Tackle 4 1 5 Tackle 0 Tackle 3 4	0.0 Sack 1.0 0.0 1.0 Sack 0.0 0.0 Sack 0.0 0.0	Int 0 0 Int 0 0 Int 0 0 Int 0 Int 0 Int Int Int 0 Int Int	0 FF 1 0 1 1 FF 0 0	FR 0 0 0 FR 0 0 0 0 0 0 0 0 0 0 0 0 0 0
None Totals Sean Murph Date 12/21/19 12/17/23 Totals Otis Reese I Date 12/17/23 Totals K'Von Walla Date 11/3/22 12/17/23 Totals Garret Walla	y-Bunting (Opp Hou Hou V (LB) Opp Hou ce (S) Opp @Hou Hou ww (LB)	0-0 (CB) W-L L 0-2 W-L 0-1 W-L 1-1	G/S CB CB 2/2 G/S 1/0 G/S S 2/1	7 Tackle 1 1 5 0 0 0 Tackle 3 4 7	0.0 Sack 1.0 0.0 1.0 Sack 0.0 0.0 Sack 0.0 0.0	Int 0 0 Int 0 0 Int 0 0 0 Int 0 0 0 0 0 0 0 Int 0 0 0 0 Int 0 0 0 Int 0 0 0 Int 0 0 0 Int In	FF 0 0 0 0 0 0 0 0 0 0 0 0 0 0 0 0 0 0	FR 0 0 0 FR 0 0 0 0 0 0 0 0 0 0 0 0 0 0
None Totals Sean Murph Date 12/21/19 12/17/23 Totals Otis Reese I Date 12/17/23 Totals K'Von Walla Date 11/3/22 12/17/23 Totals Garret Wallo Date	y-Bunting (Opp Hou Hou V (LB) Opp Hou ce (S) Opp @Hou Hou	0-0 (CB) W-L L 0-2 W-L 0-1 W-L V L	0/0 G/S CB CB 2/2 G/S 1/0 G/S	Tackle 4 1 5 Tackle 0 Tackle 3 4	0.0 Sack 1.0 0.0 1.0 Sack 0.0 0.0 Sack 0.0 0.0	Int 0 0 Int 0 0 Int 0 0 Int 0 Int 0 Int Int Int 0 Int Int	0 FF 1 0 1 1 FF 0 0	FR 0 0 0 FR 0 0 0 0 0 0 0 0 0 0 0 0 0 0
None Totals Sean Murph Date 12/21/19 12/17/23 Totals Otis Reese I Date 12/17/23 Totals K'Von Walla Date 11/3/22 12/17/23 Totals Garret Walla	y-Bunting (Opp Hou Hou V (LB) Opp Hou ce (S) Opp @Hou Hou ww (LB)	0-0 (CB) W-L L 0-2 W-L 0-1 W-L 1-1	G/S CB CB 2/2 G/S 1/0 G/S S 2/1	7 Tackle 1 1 5 0 0 0 Tackle 3 4 7	0.0 Sack 1.0 0.0 1.0 Sack 0.0 0.0 Sack 0.0 0.0	Int 0 0 Int 0 0 Int 0 0 0 Int 0 0 0 0 0 0 0 Int 0 0 0 0 Int 0 0 0 Int 0 0 0 Int 0 0 0 Int In	FF 0 0 0 0 0 0 0 0 0 0 0 0 0 0 0 0 0 0	FR 0 0 0 FR 0 0 0 0 0 0 0 0 0 0 0 0 0 0
None Totals Sean Murph Date 12/21/19 12/17/23 Totals Otis Reese I Date 12/17/23 Totals K'Von Walla Date 11/3/22 12/17/23 Totals Garret Walla Date None Totals	y-Bunting (Opp Hou Hou V (LB) Opp Hou ce (S) Opp @Hou Hou ww (LB) Opp	0-0 (CB) W-L L 0-2 W-L U 0-1 W-L W-L W-L U U 1-1	G/S CB CB 2/2 G/S 1/0 G/S S 2/1	Tackle 4 1 5 Tackle 0 0 Tackle 7 Tackle	0.0 Sack 1.0 0.0 1.0 Sack 0.0 0.0 Sack 0.0 0.0 Sack Sack	Int 0 0 Int 0 0 Int 0 0 Int 0 0 Int Int 1 Int 1 Int 1 Int 1 Int 1 Int 1 Int In	0 FF 1 0 1 FF 0 0 FF 0 0 FF	FR 0 0 0 FR 0 0 0 FR FR FR
None Totals Sean Murph Date 12/21/19 12/17/23 Totals Otis Reese I Date 12/17/23 Totals K'Von Walla Date 11/3/22 12/17/23 Totals Garret Walla Date None Totals Rashad Wes	y-Bunting (Opp Hou Hou V (LB) Opp Hou ce (S) Opp @Hou Hou ow (LB) Opp	0-0 (CB) W-L L 0-2 W-L 0-1 W-L W-L 1-1 W-L	G/S CB CB 2/2 G/S 1/0 G/S S 2/1 G/S	Tackle 4 1 5 Tackle 0 0 Tackle 3 4 7 Tackle	0.0 Sack 1.0 0.0 1.0 Sack 0.0 0.0 Sack 0.0 0.0 Sack 0.0 0.0 Sack 0.0	Int 0 0 Int 0 0 Int 0 0 Int 0 0 Int 0	0 FF 1 0 1 1 FF 0 0 0 FF	FR 0 0 0 0
None Totals Sean Murph Date 12/21/19 12/17/23 Totals Otis Reese I Date 12/17/23 Totals K'Von Walla Date 11/3/22 12/17/23 Totals Garret Walla Date None Totals Rashad Wea Date	y-Bunting (Opp Hou Hou V (LB) Opp Hou ce (S) Opp @Hou Hou w (LB) Opp	0-0 (CB) W-L L 0-2 W-L 0-1 W-L V L 1-1 W-L 0-0	G/S CB CB 2/2 G/S 1/0 G/S S 2/1	Tackie 4 1 5 Tackie 0 0 Tackie 3 4 7 Tackie	0.0 Sack 1.0 0.0 1.0 Sack 0.0 0.0 Sack 0.0 0.0 Sack 0.0 Sack 0.0 Sack	Int 0 0 Int 0 0 Int 0 0 Int 0 Int 0 Int 0 Int 0 Int 0 Int 0 Int 0 Int 0 Int Int 0 Int In	0 FF 1 0 1 FF 0 0 FF 0 FF 0 FF	FR 0 0 0 FR 0 0 FR 0 FR 0 FR
None Totals Sean Murph Date 12/21/19 12/17/23 Totals Otis Reese I Date 12/17/23 Totals K'Von Walla Date 11/3/22 12/17/23 Totals Garret Walla Date None Totals Rashad Wea Date 12/24/22	y-Bunting (Opp Hou Hou V (LB) Opp Hou ce (S) Opp @Hou Hou w (LB) Opp aver (OLB) Opp Hou	0-0 (CB) W-L L 0-2 W-L L 0-1 W-L V L 1-1 W-L 0-0	G/S CB CB 2/2 G/S 1/0 G/S S 2/1 G/S	Tackle 4 1 5 Tackle 0 0 Tackle 3 4 7 Tackle 0	0.0 Sack 1.0 0.0 1.0 Sack 0.0 0.0 Sack 0.0 0.0 Sack 0.0 Sack 0.0 Sack 0.0	Int 0 0 Int 0 0 Int Int 0 Int 0 Int Int 0 Int In	FF	FR 0 0 0 FR 0 FR 0 0 FR 0 0 FR 0
None Totals Sean Murph Date 12/21/19 12/17/23 Totals Otis Reese I Date 12/17/23 Totals K'Von Walla Date 11/3/22 12/17/23 Totals Garret Walla Date None Totals Rashad Wea Date 12/24/22 12/17/23	y-Bunting (Opp Hou Hou V (LB) Opp Hou ce (S) Opp @Hou Hou w (LB) Opp	0-0 (CB) W-L L 0-2 W-L L 0-1 W-L 1-1 W-L 1-1 U-L L	G/S CB CB 2/2 G/S 1/0 G/S S 2/1 G/S 0/0 G/S	Tackle 4 1 5 Tackle 0 0 Tackle 3 4 7 Tackle 0 Tackle 3 3 3	Sack 1.0 0.0 1.0 Sack 0.0 0.0 Sack 0.0 Sack 0.0 Sack 0.0 Sack 0.0 Sack 0.0 Sack 0.0 Sack 0.0 Sack 0.0	Int 0 0 Int 0 0 Int 0 Int 0 Int 0 0 Int 0 0 Int 0 Int 0 Int 0 Int Int 0 Int In	FF 0 0 FF 0 0 0 0 0 0 0 0 0 0 0 0 0 0 0	FR 0 0 0 FR 0 0 FR 0 0 0 FR 0 0 0 0 0 0
None Totals Sean Murph Date 12/21/19 12/17/23 Totals Otis Reese I Date 12/17/23 Totals K'Von Walla Date 11/3/22 12/17/23 Totals Garret Walla Date None Totals Rashad Wea Date 12/24/22	y-Bunting (Opp Hou Hou V (LB) Opp Hou ce (S) Opp @Hou Hou w (LB) Opp aver (OLB) Opp Hou	0-0 (CB) W-L L 0-2 W-L L 0-1 W-L V L 1-1 W-L 0-0	G/S CB CB 2/2 G/S 1/0 G/S S 2/1 G/S	Tackle 4 1 5 Tackle 0 0 Tackle 3 4 7 Tackle 0	0.0 Sack 1.0 0.0 1.0 Sack 0.0 0.0 Sack 0.0 0.0 Sack 0.0 Sack 0.0 Sack 0.0	Int 0 0 Int 0 0 Int Int 0 Int 0 Int Int 0 Int In	FF	FR 0 0 0 FR 0 FR 0 0 FR 0 0 FR 0

REGULAR TITANS LINEUP

OFFENSIVE STARTERS

16-Treylon Burks (6-2, 225, 2nd Year/2nd with Titans, Arkansas) - The 18th overall pick in 2022 tied for third on the team in receiving yards (444) and tied for third in receptions (33) as a rookie. In three years at Arkansas (2019-21), he became the sixth all-time leading receiver in school history (146 receptions for 2,399 yards) and tied for the fifth-most touchdown catches in school annals (18).

	G	GS	Rec	Yds	Avg	Lg	TD
2023	9	8	14	210	15.0	70	0
Career	20	14	47	654	13.9	70	1

88-Trevon Wesco (6-3, 267, 5th year/1st with Titans, West Virginia) - A fourth-round pick in 2019, Wesco began his career with three years at the New York Jets (2019-21) and one season with the Bears (2022) before joining the Titans as an unrestricted free agent in 2023.

	G	GS	Rec	Yds	Avg	Lg	TD
2023	14	10	1	21	21.0	21	0
Career	68	23	9	134	14.9	32	0

79-Jaelyn Duncan (6-6, 306, Rookie, Maryland) - The sixth-round pick (186th overall) played five seasons at Maryland, where he appeared in 42 games with 39 starts at left tackle

2023 & Career G/GS: 9/5

TennesseeTitans.com/Media

77-Peter Skoronski (6-4, 313, Rookie, Northwestern) - The 11th overall pick did not miss a game or a start in his three seasons at Northwestern, appearing in 33 contests at left tackle. In his third year, he became the first unanimous first-team All-American in Northwestern history. 2023 & Career G/GS: 12/12

55-Aaron Brewer (6-1, 295, 4th Year/4th with Titans, Texas State) - The former undrafted free agent emerged as a full-time starter in 2022 at left guard before shifting to center for 2023. He started 23 games from 2020-22. 2023 G/GS: 15/15, Career G/GS: 56/38

60-Daniel Brunskill (6-5, 300, 5th Year/1st with Titans, San Diego St.) -After entering the NFL as a rookie free agent in 2017, he spent two years with Atlanta before joining the 49ers in 2019. He started 42 total games at four different positions before arriving in Tennessee. 2023 G/GS: 13/13, Career G/GS: 74/55

75-Dillon Radunz (6-6, 301, 3rd Year/3rd with Titans, North Dakota State) - The 2021 second-round draft pick appeared in 23 games with five starts in his first two seasons, including four starts in 2022. He started 32 career games at left tackle in college.

2023 G/GS: 14/9, Career G/GS: 37/14

85-Chig Okonkwo (6-3, 238, 2nd Year/2nd with Titans, Maryland) - The 2022 fourth-rounder set the franchise rookie tight end record with 450 receiving yards and tied for the third-best reception total (32) among Titans/ Oilers rookie tight ends. At Maryland (2018-21), he had 77 catches for 717 vards and eight touchdowns.

	G	GS	Rec	Yds	Avg	Lg	TD
2023	15	10	49	458	9.3	39	1
Career	32	18	81	908	11.2	48	4

10-DeAndre Hopkins (6-1, 212, 11th Year/1st with Titans, Clemson) - A first-round pick in 2013, the five-time Pro Bowler played in Houston from 2013-19 and in Arizona from 2020-22. During his first 10 seasons, he led the NFL in receptions (853) and was second in receiving yards (11,298).

	G	GS	Rec	rus	Avg	Lg	עו
2023	15	15	61	939	15.4	61t	6
Career	160	160	914 1	2,237	13.4	76t	77

8-Will Levis (6-4, 229, Rookie, Kentucky) - The second-round pick (33rd overall) spent two years at Kentucky after beginning his collegiate career at Penn State. He was 17-7 as a starter at Kentucky, passing for 5,233 yards and 43 touchdowns with 11 additional rushing touchdowns.

	G	GS	Att	Cmp	Pct	Yds	TD	Int	Lg	Sk	Rate
'23/Career	8	8	249	147	59.0	1,792	8	4	61t	27	85.3

22-Derrick Henry (6-3, 247, 8th Year/8th with Titans, Alabama) - The former Heisman winner, 2016 second-round pick and two-time NFL rushing champion (2019-20) finished second in the NFL in rushing in 2022 (1,538 yards). No NFL player had more rushing yards (8,335) or rushing touchdowns (78) from 2016 to 2022.

	G	GS	Att	Yds	Avg	Lg	TD	Rec	Yds	Avg	Lg	TD
2023	15	15	249	972	3.9	63	11	28	214	7.6	46	0
Career	117	86	1,999	9,307	4.7	99t	89	155	1,458	9.4	75t	3

OFFENSIVE RESERVES

Page 14

71-Andre Dillard (6-5, 315, 5th Year/1st with Titans, Washington State) -The 22nd overall pick in 2019 spent four years in Philadelphia before signing with the Titans in 2023. He appeared in 43 games with nine starts for the Eagles.

2023 G/GS: 14/8, Career G/GS: 57/17

WR 14-Colton Dowell (6-3, 312, Rookie, Tennessee-Martin) - The seventhround pick and native of Lebanon, Tenn., appeared in 47 collegiate games and totaled 177 receptions for 2,796 yards and 19 touchdowns.

G GS Rec Yds Avg 2023/Career 0 3 3.0

62-Corey Levin (6-4, 307, 5th Year/5th with Titans, Chattanooga) - A sixthround pick in 2017, Levin re-joined the Titans in 2021 after being claimed off waivers from the N.Y. Jets. He also spent time with the Broncos, Bears and Patriots. His 17 games played and three starts in 2022 were career highs. 2023 G/GS: 14/0, Career G/GS: 59/4

11-Chris Moore (6-1, 200, 8th Year/1st with Titans, Cincinnati) - A fourth-WR round pick in 2016, Moore spent five seasons with the Ravens before playing with the Texans from 2021-22. He had a career-best 48 receptions and 548 vards in 2022.

	G	GS	Rec	ras	Avg	Lg	עו
2023	15	4	18	362	20.1	49	0
Career	104	17	134	1,648	12.3	67t	8

18-Kyle Philips (5-11, 189, 2nd Year/2nd with Titans, UCLA) - The fifthround receiver was limited to four games as a rookie due to injuries. At UCLA, he totaled 163 receptions for 1,821 yards and 17 touchdowns, and he added 25 punt returns for 496 yards (19.8 avg.) and two scores.

	G	GS	Rec	Yds	Avg	Lg	טו
2023	8	0	13	166	12.8	29	0
Career	12	0	21	244	11.6	29	0

32-Tviae Spears (5-11, 195, Rookie, Tulane) - The third-round pick appeared in 33 games with 20 starts at Tulane, totaling 2,910 yards and 31 touchdowns on 427 carries and adding 48 receptions for 564 yards and three scores. He ended his career as the school's all-time leader in yards per carry (6.8).

 Att
 Yds
 Avg
 Lg
 TD
 Rec
 Yds
 Avg
 Lg
 TD

 91
 428
 4.7
 23
 1
 45
 315
 7.0
 48
 0
 G GS '23/Career 15

QB 17-Ryan Tannehill (6-4, 217, 12th Year/5th with Titans, Texas A&M) -Acquired via trade from Miami in 2019, he led the Titans to three consecutive playoff appearances and two division titles in his first three seasons. From the time he took over as the Titans' starter in 2019 through 2022, his 100.7 passer rating ranked fourth in the NFL.

Att Cmp Pct Yds TD Int Lg Sk Rate 2023 8 184 116 63.0 1,280 2 6 70 25 73.6 153 150 4,718 3,030 64.2 34,545 214 114 91t 408 91.2 Career

81-Josh Whyle (6-7, 248, Rookie, Cincinnati) - The fifth-round pick appeared in 52 games with 20 starts over five seasons at Cincinnati, catching 88 passes for 1,062 yards. His 15 career touchdown grabs set the Bearcats' school record for a tight end.

G GS Rec Yds Avg 2023/Career 94 10.4

7-Malik Willis (6-1, 219, 2nd Year/2nd with Titans, Liberty) - The 2022 thirdrounder appeared in eight games with three starts as a rookie. In college, he spent three years at Liberty after transferring from Auburn, and during two seasons as Liberty's starter (2020-21), he led the FBS with 74 total passing (47) and rushing (27) touchdowns.

	G	GS	Att	Cmp	Pct	Yds	TD	Int	Lg	Sk Rate
2023	3	0	5	4	80.0	74	0	0	48	4 118.8
Career	11	3	66	35	53.0	350	0	3	48	14 49.4

SPECIALISTS

46-Morgan Cox (6-4, 233, 14th Year/3rd with Titans, Tennessee) - Cox LS earned his fifth Pro Bowl berth in 2022. He was signed as an unrestricted free agent in 2021 after playing his first 11 seasons in Baltimore, where he was selected to four Pro Bowls.

2023 G/GS: 15/0, Career G/GS: 214/0

Κ 6-Nick Folk (6-1, 225, 16th Year/1st with Titans, Arizona) - Folk spent 15 previous seasons with Dallas (2007-09), New York Jets (2010-2016), Tampa Bay (2017) and New England (2019-22) before a 2023 trade sent him from the Patriots to the Titans. He holds the NFL record for consecutive field goals made (64) under 50 yards.

	Ġ	FGM	FGA	Pct	Lg	XPM	XPA	Pts
2023	15	28	29	96.6	53	24	26	108
Career	226	381	455	83.7	56	482	499	1 625

REGULAR TITANS LINEUP

13-Ty Zentner (6-2, 199, Rookie, Kansas State) - The undrafted rookie was added to the roster with five games remaining following Ryan Stonehouse's season-ending injury. He was originally signed by the Eagles and then spent four games with the Texans in 2023, averaging 42.1 yards on 14 punts.

TennesseeTitans.com/Media

 G
 Punt
 Yds
 Avg
 TB
 In20
 Lg
 Blk
 NetAvg

 2023/Career 7
 30
 1313
 43.8
 4
 7
 58
 0
 39.7

DEFENSIVE STARTERS

DE 96-<u>Denico Autry</u> (6-5, 285, 10th Year/3rd with Titans, Mississippi State) - Originally a rookie free agent with the Raiders in 2014, he played for the Raiders (2014-17) and Colts (2018-20) before joining the Titans in 2021. His 17 sacks from 2021-22 led the Titans, as did his eight sacks in 2022.

	GP	GS	Tackle	Sack	QBP	TFL	Int	PD	FF	FR
2023	15	13	48	11.5	55	12	0	4	2	0
Career	140	88	323	59.0	197	80	0	33	7	3

NT 94-Jaleel Johnson (6-3, 316, 7th Year/1st with Titans, Iowa) - The former fourth-round spent time with the Vikings (2017-20), Texans (2021-22) and Falcons (2022) before joining the Titans in 2023. He appeared in 74 games with 21 starts before arriving in Tennessee.

	GP	GS	Tackle	Sack	QBP	TFL	Int	PD	FF	FR	
2023	10	2	20	1.0	2	0	0	0	1	0	
Career	84	23	145	7.5	17	11	0	0	2	2	

92-Marlon Davidson (6-3, 303, 4th Year/1st with Titans, Auburn) - The former second-round draft pick joined the Titans as a free agent on Oct. 25 after spending most of his career with Atlanta, where he played in 19 games. He also spent time in 2023 with the 49ers.

	GP	GS	Tackle	Sack	QBP	TFL	Int	PD	FF	FR
2023	3	1	5	1.0	4	2	0	0	0	0
Career	22	2	34	2.0	11	3	1	2	0	1

OLB 49-Arden Key (6-5, 240, 6th Year/1st with Titans, Louisiana State) The former third-round pick signed in Tennessee in 2023 following stops in Oakland/Las Vegas (2018-20), San Francisco (2021) and Jacksonville (2022). He totaled 14 sacks in 71 career games before arriving in Tennessee.

	GP	GS	таскіе	Sack	QBP	IFL	Int	PD	FF	FK
2023	15	7	26	6.0	55	4	0	1	2	0
Career	86	20	124	20.0	173	22	0	6	2	1

LB 2-Azeez Al-Shaair (6-2, 228, 5th Year/1st with Titans, Florida Atlantic) -The former undrafted free agent signed with the Titans in 2023 after appearing in 56 games with 31 starts in four seasons with the 49ers (2019-22).

	GP	GS	Tackle	Sack	QBP	TFL	Int	PD	FF	<u>FR</u>
2023	15	15	145	2.0	11	8	0	4	0	1
Career	71	46	336	4.0	20	19	2	11	2	4

LB 41-<u>Otis Reese IV</u> (6-3, 214, Rookie, Mississippi) - The undrafted rookie appeared in 29 games with 27 starts at Mississippi after transferring from Georgia. He had three sacks and one interception as a graduate in 2022.

```
        GP
        GS
        Tackle
        Sack
        QBP
        TFL
        Int
        PD
        FF
        FR

        2023/Career
        5
        1
        3
        0.0
        0
        0
        0
        0
        0
        0
        0
```

OLB 58-Harold Landry III (6-2, 252, 6th Year/6th with Titans, Boston College)

- The 41st overall draft pick in 2018 totaled a team-high 31 sacks from 201821. He started every game for the third consecutive season in 2021 and led the defense with a career-high 12 sacks, earning his first Pro Bowl berth. He missed the entire 2022 campaign while on injured reserve.

	GP	GS	Tackle	Sack	QBP	TFL	Int	PD	FF	FR
2023	15	9	64	9.5	43	11	0	0	0	0
Career	79	61	335	40.5	170	41	2	8	3	2

CB 0-Sean Murphy-Bunting (6-0, 195, 5th Year/1st with Titans, Central Michigan) - The 2019 second-rounder spent his first four seasons in Tampa Bay before signing with the Titans in 2023. In 53 career games with the Bucs, he notched 36 starts and six interceptions.

	GP	GS	Tackle	Sack	QBP	TFL	Int	PD	FF	FR
2023	12	12	48	0.0	3	2	1	6	2	1
Career	65	48	226	1.0	10	8	7	27	6	2

CB 21-Roger McCreary (5-11, 190, 2nd Year/2nd with Titans, Auburn) - The 2022 second-rounder started all 17 games as a rookie and ranked third on the team with 85 tackles. He was a two-year starter at Auburn, where he compiled six interceptions and 35 passes defensed in 42 games (23 starts).

	GP	GS	Tackle	Sack	QBP	TFL	Int	PD	FF	FR
2023	13	9	70	2.0	4	5	1	5	1	0
Career	30	26	154	2.0	5	7	2	13	1	Ω

DB 24-Elijah Molden (5-10, 192, 3rd Year/3rd with Titans, Washington) - The third-round draft pick (100th overall) appeared in 16 games as a rookie in 2021, including seven starts in sub-packages. He was limited to two games and one start in 2022 due to two separate stints on injured reserve.

	GP	GS	Tackle	Sack	QBP	TFL	Int	PD	FF	FR
2023	13	6	59	0.0	4	1	1	3	0	1
Career	31	14	124	0.0	11	5	2	7	1	2

35-K'Von Wallace (5-11, 205, 4h Year/1st with Titans, Clemson) - Originally a fourth-round pick by Philadelphia in 2020, he was claimed by the Titans off waivers from Arizona on Oct. 2, 2023. He appeared in 52 games with 12 starts prior to arriving in Tennessee.

	GP	GS	Tackle	Sack	QBP	TFL	Int	PD	FF	FR
2023	15	10	70	0.0	1	1	1	6	0	0
Career	60	17	122	0.0	2	2	1	8	0	1

B 23-Tre Avery (5-11, 181, 2nd Year/2nd with Titans, Rutgers) - As an undrafted rookie in 2022, he appeared in 14 games with three starts and led the team with nine passes defensed. At Rutgers, he played 35 games with 22 starts and totaled four career interceptions.

	GP	GS	Tackle	Sack	QBP	TFL	Int	PD	FF	FR
2023	14	2	31	0.0	0	2	0	2	0	0
Career	28	5	54	0.0	0	3	0	11	0	0

DEFENSIVE RESERVES

97-Quinton Bohanna (6-4, 360, 3rd Year/1st with Titans, Kentucky) - The former sixth-round draft pick was signed by the Titans off Detroit's practice squad. He totaled 27 games and 10 starts with Dallas from 2021-22 and then appeared in three games with two starts for Detroit in 2023.

	GP	GS	Tackle	Sack	QBP	TFL	Int	PD	FF	FR
2023	5	3	9	0.0	1	2	0	0	0	0
Career	32	13	38	0.0	11	3	0	0	0	0

S 44-Mike Brown (6-1, 215, 1st Year, Miami (Ohio)) - After entering the NFL as a rookie free agent, he spent time in 2022 with Minnesota, Green Bay and Cleveland before joining the Titans. He totaled four interceptions in college.

	GP	GS	Tackle	Sack	QBP	TFL	Int	PD	FF	FR	
2023	7	1	6	0.0	1	0	0	1	0	0	
Career	10	1	6	0.0	1	0	0	1	0	0	

DL 91-Keondre Coburn (6-2, 322, Rookie, Texas) - Drafted by Kansas City in the sixth round, he appeared in one game before the Titans signed him off the Chiefs' practice squad. He also had a stint with Denver in 2023. He appeared in 51 games with 45 starts at Texas.

G	Р	GS	Tackle	Sack	QBP	TFL	Int	PD	FF	FR
2023/Career	3	0	3	0.0	2	1	0	0	0	0

S 38-Terrell Edmunds (6-1, 217, 6th Year/1st with Titans, Virginia Tech) The 28th overall draft pick in 2018 spent five seasons with the Steelers before
signing with the Eagles in 2023. He was acquired by the Titans in a trade on
Oct. 23, 2023.

	GP	GS	Tackle	Sack	QBP	TFL	Int	PD	FF	FR
2023	14	4	37	2.5	5	2	0	1	1	0
Caroor	0.3	70	112	7.5	24	17	5	27	1	1

DB 33-<u>Eric Garror</u> (5-8, 174, Rookie, Louisiana-Lafayette) - The undrafted rookie appeared in 62 games in college and totaled nine interceptions. He also returned 93 punts for a 8.4-yard average and three touchdowns.

GP	GS	Tackle	Sack	QBP	TFL	Int	PD	FF	FR
2023/Career 10	2	18	0.0	2	1	0	2	0	0

OLB 51-<u>Trevis Gipson</u> (6-4, 263, 4th Year/1st with Titans, Tulsa) - Gipson was signed as a free agent prior to the 2023 season after spending the first three seasons of his career in Chicago, where he totaled 10 sacks in 40 games.

	GP	GS	Tackle	Sack	QBP	TFL	Int	PD	FF	FR
2023	8	0	6	1.0	6	0	0	0	1	0
Career	48	19	78	11.0	59	11	0	5	6	1

DL 69-TK McLendon Jr. (6-4, 275, Rookie, Eastern Kentucky) - The undrafted rookie played two seasons at Eastern Kentucky (2021-22) after transferring from Louisiana State, where he played tight end. He began his collegiate career as a tight end at Copiah-Lincoln Community College.

GP	GS	Tackle	Sack	QBP	TFL	Int	PD	FF	FR	
2023/Career 6	2	6	0.0	0	0	0	0	0	1	

OLB 99-Rashad Weaver (6-4, 259, 3rd Year/3rd with Titans, Pittsburgh) - The fourth-round pick recovered from a season-ending injury in 2021 to appear in 16 games in 2022, when his 5.5 sacks ranked fourth on the team.

	GP	GS	Tackle	Sack	QBP	TFL	Int	PD	FF	FR	
2023	13	0	15	0.0	6	4	0	1	0	0	
Carpor	31	1	11	5.5	15	11	Λ	7	2	1	

LB 54-Garret Wallow (6-2, 230, 3rd Year/1st with Titans, TCU) - The former fifth-round pick was signed by the Titans off Houston's practice squad. He played in 32 games with five starts for the Texans, totaling 30 tackles and one sack along with six special teams tackles.

	GP	GS	Tackle	Sack	QBP	TFL	Int	PD	FF	FR	
2023	3	0	1	0.0	0	0	0	0	0	0	
Career	33	5	31	1.0	1	3	0	1	0	0	

LAST WEEK VS. THE SEAHAWKS



Week 16: Titans 17, Seahawks 20 Sunday, Dec. 24, 2023 • 12:00 p.m. CST • Nissan Stadium



In Week 16 of the 2023 season, the Titans hosted the Seattle Seahawks for a Christmas Eve matchup and lost by a score of 17-20.

After a scoreless first quarter, the Titans took the 7-0 lead early in the second quarter on a 12-yard touchdown pass from RB Derrick Henry to TE Chig Okonkwo. The score capped off a six-play, 57-yard drive that featured a 13-yard completion from QB Ryan Tannehill to WR DeAndre Hopkins to put the Titans at the Seattle 12-yard line.

The Seahawks cut the lead to 7-3 with a 28-yard field by K Jason Myers. The drive featured a 24-yard run by RB Kenneth Walker III and a 26-yard completion from QB Geno Smith to WR DK Metcalf.

The Titans answered on their next possession with a 33-yard field goal from K Nick Folk to finish off a 12-play, 60-yard drive that saw Tannehill scramble for a 23-yard gain on third-and-11. Neither team scored again before halftime and the Titans went into the

The Seahawks opened the third quarter with a 10-play, 46-yard drive that culminated in a 27-yard field goal from Myers to make it 10-6 with 9:53 left in the quarter. Seattle drove down to the Tennessee nine-yard line but S Terrell Edmunds broke up a Smith pass intended for Metcalf on third down to force the field goal.

Seattle took its first lead of the day on an 11-yard touchdown pass from Smith to Metcalf to make it 13-10 with 12:10 left in the fourth quarter.

The Titans answered on the following possession with a Henry two-yard touchdown, which capped off a 15-play, 75-yard drive that took almost nine minutes off the

But the Seahawks got the ball back and scored on a five-yard touchdown pass from Smith to TE Colby Parkinson to make it 20-17 with 57 seconds left in the game. The drive included a third-and-14 conversion when Smith found WR Jackson Smith-Njibga for 18 yards and a pass interference penalty on the Titans that put the Seahawks at the Titans five-yard line.

Tennessee was unable to answer as Tannehill was sacked twice on the final drive

as the Titans fell to 5-10 on the season.

SCORING

	1		3	4	Finai
Seattle	0	3	3	14	20
Tennessee	0	10	0	7	17

TEAM	SCORING PLAY	TIME
Titans	C.Okonkwo 12 yd. pass from D.Henry (N.Folk kick)	2-14:14
Seahawks	J.Myers 28 yd. Field Goal	2-10:48
Titans	N.Folk 33 yd. Field Goal	2-3:18
Seahawks	J.Myers 27 yd. Field Goal	3-9:53
Seahawks	D.Metcalf 11 yd. pass from G.Smith (J.Myers kick)	4-12:10
Titans	D.Henry 2 yd. run (N.Folk kick)	4-3:21
Seahawks	C.Parkinson 5 yd. pass from G.Smith (J.Myers kick)	4-0:57

Missed FGs: None Attendance: 60,181 Time of Game: 2:59

Weather: 64°, Cloudy, Humidity 70%,

Wind SSE 13 mph Referee: Shawn Smith **CLICK TO WATCH HIGHLIGHTS**



TEAM STATISTICS

	Seahawks	Titans
TOTAL FIRST DOWNS	21	23
THIRD DOWN EFFICIENCY	7-13-53.8% 6	5-12-50.0%
FOURTH DOWN EFFICIENCY	0-0-0.0%	I-1-100.0%
TOTAL NET YARDS	273	287
Plays - Avg.	59-4.6	64-4.5
NET YARDS RUSHING	58	162
Rushes - Avg.	20-2.9	31-5.2
NET YARDS PASSING	215	125
Sacks - Yards Lost	3-12	6-39
PASS ATT-COMP-INT	36-25-0	27-19-0
PUNTS - Avg.	3-44.7	3-39.0
Net Punting Average	41.0	39.0
PUNT RETURNS - Yards	0-0	1-11
KICKOFF RETURNS - Yards	3-74	1-26
INTERCEPTIONS - Yards	0-0	0-0
PENALTIES Number and Yards	6-47	10-97
FUMBLES Number and Lost	1-0	1-0
TOUCHDOWNS	2	2
EXTRA POINTS Made-Attempts	2-2	2-2
RED ZONE EFFICIENCY	2-4-50%	2-3-67%
GOAL TO GO EFFICIENCY	1-1-100%	1-1-100%
SAFETIES	0	0
GIVEAWAYS	0	0
TAKEAWAYS	0	0
TIME OF POSSESSION	26:09	33:51

SEA	SEAHAWKS STARTERS					TITANS STARTERS					
OFFENSE		DEFENSE		OFF	OFFENSE			DEFENSE			
WR	14	D.Metcalf	DE	99	L.Williams	OL	61	J.Ojukwu	DT	92	M.Davidson
TE	87	N.Fant	NT	90	Ja.Reed	LT	79	J.Duncan	DT	94	J.Johnson
LT	67	C.Cross	DE	55	D.Jones	LG	77	P.Skoronski	DL	96	D.Autry
LG	68	D.Lewis	OLB	53	B.Mafe	С	55	A.Brewer	OLB	49	A.Key
С	63	E.Brown	ILB	54	B.Wagner	RG	76	A.Rupcich	LB	2	A.Al-Shaair
RG	75	A.Bradford	ILB	56	J.Brooks	RT	75	D.Radunz	LB	41	O.Reese
RT	72	A.Lucas	LB	0	D.Bush	TE	85	C.Okonkwo	CB	21	R.McCreary
TE	89	W.Dissly	CB	30	M.Jackson	WR	16	T.Burks	CB	23	T.Avery
WR	16	T.Lockett	CB	27	T.Woolen	WR	10	D.Hopkins	DB	24	E.Molden
QB	7	G.Smith	S	6	Q.Diggs	QB	17	R.Tannehill	DB	33	E.Garror
RB	9	K.Walker	S	20	J.Love	RB	22	D.Henry	S	44	M.Brown

SEAHAWKS INDIVIDUAL STATISTICS

Rushing	Att	Yds	Avq	Lq	TD
K.Walker	16	54	3.4	24	0
D.Dallas	1	2	2.0	2	0
G.Smith	1	2	2.0	2	0
Z.Charbonnet	2	0	0.0	3	0
Total	20	58	20	24	0

Passing	Att	Cmp	Yds	TD	Lg	IN	R
G.Smith	36	25	227	2	26	0	104.7
Total	36	25	227	2	26	0	104.7

Receiving	No	Yds	Avg	Lg	TD
T.Lockett	8	81	10.1	21	0
J.Smith-Njigba	6	61	10.2	20	0
D.Metcalf	4	56	14.0	26	1
C.Parkinson	3	17	5.7	7	1
J.Bobo	1	8	8.0	8	0
W.Dissly	1	6	6.0	6	0
K.Walker	1	2	2.0	2	0
Z.Charbonnet	1	-4	-4.0	-4	0
Total	25	227	9.1	26	2

Yds Avg

Lg TD

Interceptions

Leading Tacklers (Press Box Totals)

No

B.Wagner 11-8-3; A.Burns 8-6-2

Sacks: B.Mafe 2; D.Jones 1; M.Edwards 1; Ja.Reed 1; B.Wagner 1

FF: Ja Reed 1 FR: None

TITANS INDIVIDUAL STATISTICS

Rushing	Att	Yds	Avg	Lg	TD
D.Henry	19	88	4.6	12	1
T.Spears	9	40	4.4	11	0
R.Tannehill	2	37	18.5	23	0
T.Burks	1	-3	-3.0	-3	0
Total	31	162	5.2	23	1

Att	Cmp	Yds	TD	Lg	IN	Rt
26	18	152	0	17	0	84.1
1	1	12	1	12	0	156.2
27	19	164	1	17	0	98.4
	26 1	26 18 1 1	26 18 152 1 1 12	26 18 152 0 1 1 12 1	26 18 152 0 17 1 1 12 1 12	1 1 12 1 12 0

Receiving	No	Yds	Avg	Lg	TD
C.Okonkwo	6	63	10.5	17	1
T.Spears	5	27	5.4	13	0
T.Burks	2	25	12.5	13	0
D.Hopkins	2	20	10.0	13	0
D.Henry	1	11	11.0	11	0
C.Moore	1	9	9.0	9	0
M.Kinsey	1	6	6.0	6	0
C.Dowell	1	3	3.0	3	0
Total	19	164	8.6	17	1

Yds

Avg

Lg_TD

Interceptions None

Leading Tacklers (Press Box Totals)

No

A.Al-Shaair 8-4-4; R.McCreary 7-5-2

Sacks: A.Key 1; H.Landry 1; D.Autry 0.5; T.Edmunds 0.5 FF: A.Key FR: None

NOTES FROM LAST WEEK'S GAME

TEAM NOTES

- The Titans played their 200th regular season game at Nissan Stadium (114-86).
- The Titans played their sixth game of the season that was decided by three points or less, which at the conclusion of their game was tied for the most in the NFL (seven other teams). It was their fourth consecutive game that was decided by no more than three points.
- The Titans played their 11th game of the season that was decided by eight points or less, which at the conclusion of their game ranked second only to the Minnesota Vikings (14). It was their fifth consecutive game that was decided by no more than eight points.
- The Titans tied their season high with 11 rookies participating in the game against the Seahawks. They previously did so on Dec. 17 against the Houston Texans.
- A season-high five rookies started in the game: left guard Peter Skoronski, left tackle Jaelyn Duncan, offensive lineman John Ojukwu (jumbo tight end), linebacker Otis Reese IV and defensive back Eric Garror.
- Three members of the team saw action with the Titans for the first time: defensive back **Tay Gowan**, offensive lineman **John Ojukwu** and linebacker **Garret Wallow**.
- The Titans had five different players record their first start in a Titans uniform: right guard Andrew Rupcich, offensive lineman John Ojukwu (jumbo tight end), defensive tackle Marlon Davidson, linebacker Otis Reese IV and safety Mike Brown.

<u>TEAM NOTES – OFFENSE</u>

- > The Titans offense's 23 first downs tied for their second-best total of the season and tied for their best total in a non-overtime game.
- The Titans converted six of their 12 attempts on third down. Their rate of 50 percent was their second-best performance of the season behind only their 61.5-percent percentage against Cincinnati on Oct. 1 (eight of 13).
- The Titans controlled the time of possession, holding the ball for 33 minutes and 51 seconds, compared to 26 minutes and 9 seconds by the Seahawks

TEAM NOTES - DEFENSE

- The Titans defense allowed only 58 rushing yards on 20 attempts by the Seahawks (2.9 avg.). It was the second-lowest total by a Titans opponent in 2023 behind only the 55 rushing yards by the Indianapolis Colts on Dec. 3. The total was also the second-lowest by the Seahawks in 2023 (28 at Baltimore on Nov. 5).
- ➤ The Titans defense recorded three sacks, marking the 11th time in 2023 the unit produced at least three sacks in a game. At the conclusion of their game, the 11 such performances by the defense were the most in the NFL in 2023.
- For the fifth time in 2023, the Titans allowed an opponent to score a season-low three points in the first half. At the time, the five such games tied for the second-best total in the NFL behind the Baltimore Ravens (seven).
- The 93 total yards allowed by the Titans in the first half were the second-fewest allowed by the Titans in the first half of a game in 2023 behind only the 89 yards by Atlanta on Oct. 29.
- The Titans allowed 14 total yards in the first quarter—the fewest given up in the first quarter by the Titans defense since Dec. 12, 2021 against the Jacksonville Jaguars, when they gave up seven yards in the first quarter. The 14 yards were the fewest allowed by the Titans in any quarter since Dec. 3, 2023 against the Indianapolis Colts, when they gave up five yards in the fourth quarter.

ILB AZEEZ AL-SHAAIR

- Led the team with eight tackles and tied for the team lead with two tackles for loss.
- Notched his seventh game of the season in which he led the team in tackles.

DL DENICO AUTRY

- Totaled four tackles and a half sack.
- Teamed with Terrell Edmunds on a sack of Geno Smith for no gain in the first quarter. The sack was on third down to help force a punt. He improved his career-best total to 11.5 sacks in 2023 and increased his career total to 59.5 sacks.
- His 11.5 sacks in 2023 are tied for the sixth-best single-season total by a player in the team's "Titans era," which began in 1999.
- Tallied 5.5 sacks over a five-game span.

S MIKE BROWN

Registered his first NFL start at safety and totaled a career-high four tackles

WR TREYLON BURKS

Totaled two receptions for 25 yards.

DT MARLON DAVIDSON

- Registered his first start in a Titans uniform.
- Posted two tackles, including a tackle for loss.

S TERRELL EDMUNDS

- ➤ Teamed with **Denico Autry** on a sack of **Geno Smith** for no gain in the first quarter. The sack was on third down to help force a punt. He improved his 2023 total to a career-best 2.5 sacks and also increased his career total to 7.5 sacks.
- Added a pass defensed.

K NICK FOLK

- Made his only field goal attempt and both of his extra point attempts.
- Connected on a 33-yard field goal in the second quarter to extend his all-time NFL-record streak to 78 consecutive field goals made on attempts from less than 40 yards.

RB DERRICK HENRY

- Led the team with 88 rushing yards on 19 attempts with one touchdown. He also threw a touchdown pass and caught one pass for 11 yards.
- Completed a 12-yard touchdown pass to tight end Chig Okonkwo in the second quarter. It was his second touchdown pass of the season. He improved his career passing totals to seven completions, 37 yards and four touchdowns on nine attempts. He additionally has a postseason touchdown pass. The 12-yarder against Seattle was his longest career completion.
- Scored his 11th rushing touchdown of the season on a two-yard plunge in the fourth quarter. His 89 career rushing touchdowns rank first in franchise history and 15th in NFL annals. With one more, he will tie **Eric Dickerson** (90) and **Curtis Martin** (90) for 13th place all-time.
- Registered his third career game with a passing touchdown and a rushing touchdown. He became the fourth running back in the Super Bowl era (since 1966) to rush for at least one touchdown and pass for at least one touchdown three or more times during his career. He previously accomplished the feat at Green Bay on Nov. 17, 2022 and against Cincinnati on Oct. 1, 2023. He joined LaDainian Tomlinson (five games), Chuck Muncie (three) and Walter Payton (three) as the NFL's only running backs in the Super Bowl era to do so.
- Joined Walter Payton, LaDainian Tomlinson and Marcus Allen as the only players in NFL history to score at least 90 touchdowns and pass for at least four touchdowns.
- Surpassed 10,000 combined career rushing yards (10,039) in the regular season (9,307) and postseason (732).

WR Deandre Hopkins

- > Totaled two receptions for 20 yards.
- With a 13-yard catch in the second quarter, he extended his active

NOTES FROM LAST WEEK'S GAME

streak to 160 consecutive games with a reception—every game he has played since he entered the NFL. He owns the third-longest such streak to begin a career in NFL history behind only **Marvin Harrison** (190 consecutive games) and **Keyshawn Johnson** (167).

Drew a pass interference penalty on Seattle's defense to help set up a Titans touchdown in the fourth quarter.

OLB ARDEN KEY

- Totaled four tackles, one sack and one forced fumble.
- Dropped Geno Smith for a six-yard sack in the first quarter. It was his sixth sack of the season, which also was the 20th sack of his career. He was credited with his second forced fumble of the season—also the second of his career—but the ball was recovered by Seattle.

WR MASON KINSEY

- Recorded a career-long six-yard reception in the first quarter, notching his first reception since Oct. 23, 2022.
- Added an 11-yard punt return.

OLB HAROLD LANDRY III

- Tied for the team lead with one sack and two tackles for loss. He totaled four tackles.
- Dropped Geno Smith for a six-yard sack in the fourth quarter. He improved his season total to 9.5 sacks and increased his career total to 40.5 sacks
- His 40.5 sacks rank 11th in franchise history (seventh since individual sacks became an official statistic in 1982). He is the 11th player in franchise history with at least 40 career sacks.
- Recorded 8.5 sacks over a 10-game span.
- With two games remaining in 2023, he needs a half sack to become the team's first player since **Kyle Vanden Bosch** (2005 and 2007) with 10 or more sacks in multiple seasons.
- Ranks second in the NFL in 2023 with 7.5 sacks in the fourth quarter. Only Cincinnati's Trey Hendrickson (8.0) has more (through early afternoon games of Dec. 24).

CB ROGER McCREARY

Ranked second on the defense with seven tackles.

T JOHN OJUKWU

Made his NFL debut and started as a jumbo tight end.

TE CHIG OKONKWO

- Led the team and tied his career high with six receptions. He also led the squad with 63 receiving yards, giving him his second-best career total.
- Caught a 12-yard touchdown pass from **Derrick Henry** in the second quarter. It was his first touchdown catch of the season and the fourth of his career.
- Logged his fifth consecutive game with at least three receptions to tie **Austin Hooper** (five in 2022) for the longest such streak by a Titans tight end since the beginning of the 2018 campaign.
- Improved his season totals to 49 receptions and 458 receiving yards, which surpassed his 2022 rookie totals of 32 catches and 450 receiving yards.

LB OTIS REESE IV

- Recorded his first career start and posted three tackles.
- Added one tackle on special teams.

OL ANDREW RUPCICH

Registered his first career start at right guard.

RB TYJAE SPEARS

- Rushed for 40 yards on nine attempts.
- Finished second on the team with five receptions and 27 receiving yards.

QB RYAN TANNEHILL

- Started for the first time since Oct. 15 against Baltimore. He completed 18 of 26 passes for 152 yards (84.1 passer rating).
- Rushed for 37 yards on two attempts, including a 23-yard run in the second quarter to convert a third-and-11, leading to a Titans field goal.

P TY ZENTNER

- Punted three times for a 39.0-yard gross average and a 39.0-yard net average with two punts placed inside the 20 and two punts placed inside the 10.
- Helped pin the Seahawks on their six-yard line with a 36-yard punt in the first quarter.
- ➤ Helped pin the Seahawks on their four-yard line with a 33-yard punt in the third quarter.
- Handled kickoff duties for the first time in his NFL career. He kicked off four times with two reaching the end zone and one resulting in a touchback.

SELECT TITANS POSTGAME QUOTES

SUNDAY, DEC. 24, 2023

HEAD COACH MIKE VRABEL

I know it's disappointing anytime you lose, but when it happens in a one-score game as it has a couple of times this year, is it more frustrating?

No. It's always frustrating when you lose. It comes down to a handful of plays just like we saw today whether it's us making one, us not making one, them making one, a penalty here. That's what it comes down to, and we've seen that. There'll be a lot of good plays in there, and unfortunately, there's just some plays there that ended up getting (you) beat in a close game.

What did you talk to them about in the locker room?

Just being appreciative of the people that they're going to go home to and talk to here in the next day or two, because they're really the ones that have supported us and allow us to do what we do and, win or lose, support us. I think that's important. As difficult as it may be after losing a football game, is trying to appreciate the people that have helped us get here and have supported us.

Was Ryan Tannehill just trying to extend those plays he got sacked on?

I don't know, you'd have to ask Ryan (Tannehill). I don't know. Certainly, would not—those sacks are tough to overcome in two-minute. We talk to our defense about the sacks really make it difficult, especially when you have to use your timeouts. So, we got to make sure that we try to get rid of it, and we try to get open quicker, and we try to protect a little bit longer.

How do you feel your line played overall?

There's some good things and some things and plays we'd like to have back. But all-in-all, I thought we were battling, we were competing. Sometimes that's just not enough.

As many people as you brought in that hadn't even been with team, how much of a victory is it (in that regard)?

Zero. There are no moral victories in life. There are no moral victories in professional football. I thank the staff. I thank the players. But again, we strive for much more than that. That's plain and simple. That's the mindset that we must have to get back out of this thing and find a way to win next week.

Getting the run game going today, especially early. How much did that help your offense?

Well, I mean—tried to open up. We weren't able to hit any play-passes, which was unfortunate. But it was good to get the run game going. That was something

SELECT TITANS POSTGAME QUOTES

that we focused on and talked about. I thought guys did a nice job. Could have been better, could always be better. But it was good to see. We just need to have—to be able to complement that run game and didn't have that today.

What happened on the delay of game that came after the timeout?

Operation, I guess, just coming out of the huddle or getting guys lined up. Had some moving parts throughout the game. Guys go down, guys get evaluated. They don't let me call two in a row, so.

What'd you think of Ryan Tannehill's game after being out for a long time? Like everybody else's not good enough to win today, including me and everybody else. We have to prepare as a starter every week. Every player that's here has to prepare as a starter at every position, more now than ever. So, we'll see how that goes.

Will he (Ryan Tannehill) continue to be the starter moving forward? I'm not ready to answer that.

On DK Metcalf's touchdown, did the officials ever make a call?

No. They just stood around and looked at each other, and then eventually blew the whistle, and then decided that it was incomplete, forcing Pete (Carroll) to challenge.

QUARTERBACK RYAN TANNEHILL

How was it losing another close game like that today?

It's brutal. You battle, you keep yourself in the game, find a way to take a lead late. They got the lead, and we didn't do enough to score. So, yes, you're going to have guys out there battling, guys fought through a lot of injuries, guys that didn't practice all week out putting their body on the line battling through the game. Guys stepped up for us that hadn't played much of a role for us throughout the year and stepped up today and played a lot of quality snaps for us. Proud of the guys and the way we battled, but we just came up a few plays short and got to find a way to make those tough plays.

The two sacks on the last series, are you just trying to hang in as absolutely long as you can to find something downfield or what's the thought process there?

Yeah. I mean we've got to cover some ground there, right? So, you can't throw the ball to checkdowns and expect to get the 40 yards we needed to be able to take a swing at it. So yeah, we had long developing routes. We were trying to push the ball downfield and didn't have time to get it off.

How does it feel, after not having played since October, as far as the flow of the game and being on the same page as the guys?

Yeah, definitely had to get back into the flow a little bit. It'd obviously been a while, but it felt good to be back out there. Yeah, I felt like once we settled in a little bit, it felt good.

You mentioned on those two sacks Ryan (Tannehill), is it a narrow line between holding the ball and looking for the receivers down field as opposed to just getting rid of it and throwing it away?

Yeah, it's a super fine line, right? Because a lot of times you're able to hit those downfield throws at the last second. Get the ball off at the last second, right? You get the backer to hold, or the safety to run, whatever the case may be and get the ball off at the last second. Those are going to be tight windows downfield, and they know the ball is going downfield. It's a tough situation but it takes a little time for those things to develop.

You guys were able to reestablish Derrick (Henry) in the run game today, how disappointing is it to not be able to take advantage of that? Yeah, it's tough. We did a lot of good things. The run game was great. The guys battled up front. Derrick (Henry) got it going, had a lot of quality runs for us. Tyjae (Spears) made some huge plays for us as well. So, did some good things there but didn't score enough points.

You had a couple of big runs and rolled out a decent amount. How did you feel mobility wise?

Oh, I felt great. It makes all the difference in the world when you're not on a blown ankle and trying to make it work. I felt good physically.

Ryan (Tannehill) after the last touchdown, you shared a moment with Derrick (Henry). What was that like and have you started to have any nostalgia at all in the last few weeks?

No, not yet. We've had a lot of cool moments together but that wasn't a

nostalgic moment so to say. But enjoy obviously every time I get to share the field with Derrick (Henry). We have a lot of fun together. Made a lot of plays and won a lot of games. He's a fun player to watch, he's a fun player to call a teammate, and he makes a lot of plays for us.

Is that what you told him in that moment? You kind of grabbed him and talked to him for a second.

No, I was just talking about, I thought he may have had a knee down right as he dove into the end zone. So, it wasn't a nostalgic moment at all. I said, 'Hey just be ready we may be on the one-inch line. I wasn't sure if your knee was down.' As I turned back, it looked like he kind of dived, and it was close as the knee hit. But once, obviously they reviewed it, and it was good.

(Are you) impressed by his (Derrick Henry's) throw? He seems to have a pretty good percentage.

Yeah. He's got a good thing going with that. Obviously great execution, got the great run so everyone bit off, was able to execute the throw.

LINEBACKER AZEEZ AL-SHAAIR

In every game that we've lost, it's pretty much the same. It's like this, we get the ball, we can't stop them. Maybe they have the ball, and we can stop them and make plays to win, or we get the ball on offense and same thing. The last couple of losses here its heart wrenching for everybody. We put in all the effort we got, it's not about a lack of effort. It's just executing a little bit more, doing a little bit more. Top all the way to the bottom, myself included.

There's a lot of guys in here you met this week. Coach said there's no moral victories, but I don't know if a lot of people expected it to be a one possession game, with the situation you guys were in.

Yeah, I say the same thing literally every week. This is literally the best of the best. There's no level higher than NFL. Everybody who's playing in it, is a part of that group, an elite group. Anybody who's played in it, knows how hard it is. At the end of the day, like this is the best of the best. Every week anything can happen. So, there's no such thing as right. This isn't college, Alabama or whoever. This is the National Football League.

What was his (Mike Vrabel) message to you guys after this?

I mean, pretty much the same things. No moral victories. We already expect to play hard. It's not something that you're like, 'oh I'm proud.' Like obviously, it just sucks. It sucks because you—playing hard is not our issue. Just executing on those crucial, crucial moments of the game. We've got to do a little bit more. Obviously, just talk about making sure you spend time with the families. We appreciate them. Don't take none of your issues home because everybody we go home to have a big smile on their face, excited to see us. So just try to have some gratitude for that and appreciate the people who are support us regardless of whether you win or lose.

What's it say about the character of this team, though? Because a lot of people say, 'Well, they got nothing to play for.' You guys were fighting your butts off for four quarters trying to get a win.

Yeah, we're professionals. So, end of the day, this is my job. If you're having a crappy day at work, nobody really cares. You got to show up and still put that camera in somebody's face. We do the same exact thing. So, I wouldn't expect anything different. I've never been in a place where it was anything different. That's just the standard.

You mentioned the critical plays and what it takes to make those plays in those moments that you guys haven't made the last couple of games. What's the difference between having success and executing on those plays versus not?

Some of it is just different guys. Experience might not see certain plays until it happens in the game and so it's just like whenever that might come up, it's literally been anything you think of top to bottom, just so many different situations in the game that come up. And I just think that it's not trying to be a little bit more dialed in and just kind of like cover everything throughout the week. And I talked to the guys about, you know, Robert Saleh when I was a rookie told me, 'It's one thing being ready, but it's another thing about being prepared.' And so, my message to the guys, just make sure you're prepared. Leave no stone unturned. So, we get here on Sunday, and you can put your best effort forward. And obviously the effort was there, but execution wasn't enough.

SELECT TITANS POSTGAME QUOTES

RUNNING BACK DERRICK HENRY

What were some things that helped at least in the running game today? Things were a little easier to come by than in recent weeks. What went better in that regard?

The line did great job being physical. Guys blocked. I just make my reads, get north and south and try to make something out of it. They did a great iob todav.

What's been the difference in one score games this year? You guys have always had success and this year it feels a little different? We're not winning. It is what it is. Not doing enough.

How draining is it? You have had so many of these games where they kind of ended just like this. How do you keep getting up off the matt? I'm frustrated. We have two games left, try to do our best to win those. Tough one today.

In a day where you ran the ball as effectively as you guys did today is 17 points just an unacceptable number?

17 just wasn't enough to win. We got to be better.

TennesseeTitans.com/Media

You talk about not doing enough, but sometimes you guy also say you don't want to try to do too much. How do you find the balance there, doing more but not trying to do too much?

Go back to work this week, try to figure it out and be better next Sunday.

How much does this kind of stay with you? Coach told you guys to go home and be grateful for the family and all that with the holiday. Is it kind of easy to shake it and get in that mode or does it stick with you? If you care, it won't be easy to shake it. So, that's all I can say about it.

OUTSIDE LINEBACKER ARDEN KEY

You had the Harold Landry III sack, then you knocked them for a loss on the goal line. You gave yourself a couple real chances to win that

Yeah, I mean, we did. But those penalties kill those.

How frustrating is it? All these close losses, double-digit loss season. How much is that wear on you as you go through?

It don't wear on me no more. It's been like that all season. You just try to find ways to stop it. We up and down. Sometimes, we'll close out two-minute. Sometimes we won't. The frustrating part is pretty much over with because we've been doing it all year. Now it's just trying to find a way to make a play. All it is is making the play.

What's the difference between making those plays at critical times and not? Because those are the plays that cost you games.

Yeah, just got to be the best situational football. We've got to win those situations. Football is about situations. We're going to be good all throughout the game and in that one situation that come up, it's going to cost us. So, we just got to be a better situational football team.

On the defensive communication with many starters out

I think our main starters who communicate well have been out there, so the communication has picked up, actually, from the guys that haven't been playing. Communication has picked up, but they just make some young mistakes.

TIGHT END CHIG OKONKWO

A lot of guys got some time on the field who maybe wouldn't normally get there and they kind of held their own. Is the sentiment in the locker room proud of the guys who stepped up today?

That's like our M.O. That's our thing here. When it's your time to step up, you've got to step up and know what to do and do it properly. So that's what we expect out of everybody who's stepping up. It's just a Titan thing.

On your touchdown catch, from Derrick (Henry), did it seem like forever, for the ball to come down?

Yeah, it did. It was up there for a while. I knew I was so wide open. I was like, 'Golly, that thing is hanging up there.' But it was a good play call, a good scheme play, and we went out and executed it.

Your first touchdown catch of the year, how good did that feel?

It felt good, man. I didn't think it would take this long, but at least it happened.

What do you feel like you've been able to stock upon one another over the last few weeks? You've been getting more involved in the offense and today, you got in the endzone.

Probably just confidence. Really just playing with my head up. My confidence in myself, and my abilities. Just remember who I am, and just giving the play back.

With two more games left, how do you approach these last couple of weeks?

Same as the first 15. Go out there, you're a professional athlete. Go out there and hold you own.

OFFENSIVE LINEMAN ANDREW RUPCICH

It seemed like collectively the offensive line did hold its own. I mean you guys were able to run the ball, which you weren't able to do a week ago. How proud are you of what you guys were able to do up

Yeah, it's a big emphasis every week. This team is going to run through the O-line. So, we need to get going, and to get everybody else going. It was an up week, but we still didn't do enough to win.

As far as what you guys were able to do offensively though, were you proud of some of the drives that you were able to put together. Like the nice scoring drive, right there in the fourth quarter?

Yeah, like I said, they're always nice, really nice to get those really long drives. But the goal is to win in this game. We just need to do more throughout the rest of the game, in all four quarters to win.

How tough is this loss? I mean you guys fought for four quarters and came up short.

I mean, it's always tough. Everybody puts a lot of work in every week, and we want to see each other succeed and come out victorious at the end. But sometimes you just don't roll that way. So, I mean, it's hard. We'll get back to work on Monday, Tuesday, Wednesday, or whenever we get back in, and just keep going from there.

What does it say about the character of this team, with nothing left to play for, you guys were fighting and clawing for four quarters?

Yeah, there's no doubt. Everybody on this team has high character. They're all going to play for themselves, their team, the name on their back. They're going to do it every single week, day in, day out, no matter what it is. And we're all going to fight to the end. We're going to scratch and claw and try to win games.

You're one of the handful of guys whose name was called today and expected to contribute. I mean, that's kind of the M.O. around here, right? When guys get their numbers called, they are expected to produce?

Yes, it's just taking advantage of opportunities. I've been on practice squad all year. I got called up this week. I got called up earlier in the year. I just try to take advantage of every opportunity I get out on the field because it might be my last, and I want to take advantage of it every time.

TITANS ROSTER BREAKDOWN

The following is a breakdown of the 53-man roster as of Dec. 25, 2023:

Voore in NEL (including	2022).	First-Round Draft Picks:
Years in NFL (including 16th	2023). 1	OL Peter Skoronski (2023)
14th	1	WR Treylon Burks (2022)
12th	1	CB Caleb Farley (2021)**
11th	1	T Andre Dillard (2019)
10th	1	DT Jeffery Simmons (2019)*
8th	2	S Terrell Edmunds (2018)
7th	1	WR DeAndre Hopkins (2013)
6th	3	QB Ryan Tannehill (2012)
5th	6	
4th	5	Pro Bowl Seasons:
3rd	7	LS Morgan Cox (2015-16,
2nd	7	2019-20, 2022)
1st	3	K Nick Folk (2007)
Rookie	14	RB Derrick Henry (2019-20,
		2022)
By Age:		DeAndre Hopkins (2015, 2017-
20-24	22	20)
25-28	21	DT Jeffery Simmons (2021-22)*
29-32	6	QB Ryan Tannehill (2019)
33+	4	
		Drafted by the Titans: 16
By Position:		
OL	10	New players in 2023: 32
WR	6	
DL	6	Oldest player:
СВ	5	K Nick Folk (11/5/84)
S	4	
OLB	5	Youngest player:
ILB	4	OL Peter Skoronski (7/31/01)
TE	4	, , ,
Specialists	3	Tallest player:
QВ	3	TE Josh Whyle (6-7)
RB	3	, , ,
		Shortest player:
By Draft Round:		DB Eric Garror (5-8)
First Round	6	,
Second Round	7	* Injured Reserve
Third Round	4	** PUP
Fourth Round	6	
Fifth Round	4	
Sixth Round	5	
Seventh Round	1	
Undrafted	20	
Gildianou	20	

States that produced the most current Titans (high school location):

Georgia - 7 (Arden Key, Mason Kinsey, Corey Levin, TK McLendon, Jr., Chiq Okonkwo, Otis Reese IV, Malik Willis)

Florida - 5 (Azeez Al-Shaair, Derrick Henry, Anthony Kendall, Chris Moore, Rashad Weaver)

Texas - 4 (Aaron Brewer, Keondre Coburn, Trevis Gipson, Ryan Tannehill)

Universities that produced the most current Titans:

Auburn - 2 (Marlon Davidson, Roger McCreary)

Central Michigan - 2 (Sean Murphy-Bunting, Jonathan Ward)

Cincinnati - 2 (Chris Moore, Josh Whyle) Clemson - 2 (DeAndre Hopkins, K'Von Wallace)

Kentucky - 2 (Quinton Bohanna, Will Levis)

Maryland - 2 (Jaelyn Duncan, Chig Okonkwo)

NEW FACES IN 2023

The following lists include executives, coaches and players who joined the Titans after the 2022 season ended. Players listed include only players on the 53-man roster.

Defensive Quality Central Assistant Coach

General Manager and Assistant General Managers

Ran Carthon General Manager

Chad Brinker Assistant General Manager, Strategy
Anthony Robinson Assistant General Manager, Personnel

Coaching Staff

Justin Hamilton	Defensive Quality Control Assistant Coach
Chris Harris	Defensive Passing Game Coordinator
Matt Jones	Offensive Line Assistant Coach
Anthony Levine	Special Teams Assistant Coach
Lo Locust	Defensive Quality Control Assistant Coach
Charles London	Offensive Passing Game Coordinator
Justin Outten	Run Game Coordinator
Tom Quinn	Special Teams
Haley Roberts	Sports Performance Assistant

Luke Stocker Offensive Assistant

Veteran Players with Two or More Years of Experi
--

Azeez Al-Shaair	LB	Chris Hubbard (IR)	OL
Quinton Bohanna	DL	Jaleel Johnson	DT
Daniel Brunskill	OL	Arden Key	OLB
Marlon Davidson	DT	Chris Moore	WR
Andre Dillard	T	Sean Murphy-Bunting	CB
JoJo Domann	LB	Kyle Peko	DT
Terrell Edmunds	S	Calvin Throckmorton	OL
Nick Folk	K	K'Von Wallace	S
Trevis Gipson	OLB	Garret Wallow	LB
DeAndre Hopkins	WR	Trevon Wesco	TE

Draft Picks (Round)

Peter Skoronski (1)	OL	Josh Whyle (5)	TE
Will Levis (2)	QB	Jaelyn Duncan (6)	OL
Tyjae Spears (3)	RB	Colton Dowell (7)	WR

Undrafted Rookies (R) and First-Year Free Agents (1)

Keondre Coburn (R)	DL	Caleb Murphy (R)	OLB
Eric Garror (R)	DB	John Ojukwu (R)	OL
Anthony Kendall (R)	CB	Otis Reese IV (R)	LB
TK McLendon Jr. (R)	DE	Ty Zentner (R)	Р

As of Dec. 25, 2023



The 2023 Titans draft class: (top row, left to right) OL Peter Skoronski, TE Josh Whyle, OL Jaelyn Duncan, (bottom row, left to right) WR Colton Dowell, QB Will Levis, RB Tyjae Spears



GENERAL MANAGER RAN CARTHON

Ran Carthon, Assistant GMs Brinker and Robinson open 2023 Training Camp

The OTP: Exlusive Interview with Ran Carthon

Video: Ran Carthon 1-on-1 with Mike Keith

Video: Ran Carthon Introduced as Titans GM



Ran Carthon was named the 14th general manager in franchise history on Jan. 18, 2023. He joined the Titans after spending six seasons with the San Francisco 49ers, including the last two as the team's director of player personnel.

"We are excited to add Ran to our organization as our new general manager," Titans controlling owner Amy Adams Strunk said upon announcing the hire. "He brings a variety of valuable experiences to our team – as a former player and a successful personnel executive for multiple teams. I was impressed with his natural leadership qualities and his ability to connect with people. With talent evaluation being critical to this role, the roster they have built in San Francisco stands out. He played an important role there constructing one of our league's best teams.'

Carthon arrived bringing a range of experience from multiple teams to Tennessee. While in San Francisco, he was the 49ers director of propersonnel for four seasons (2017-20) and then promoted to director of player personnel in 2021, serving in that capacity until joining the Titans. In his role as director of player personnel, Carthon was responsible for evaluating the top college prospects and assisting in the construction of the pro free agent board and evaluations. He joined the 49ers when head coach Kyle Shanahan and general manager John Lynch took over in 2017 and played a part in the team's three playoff appearances, two division titles and an NFC championship in 2019. Additionally, the 49ers had nine players account for 13 total Pro Bowl selections from 2021 (seven selections) to 2022 (six selections)-evidence of the talented roster the personnel staff

In his first offseason with the Titans, Carthon re-worked the roster adding wide receiver DeAndre Hopkins, tackle Andre Dillard, outside linebacker Arden Key, linebacker Azeez Al-Shaair, cornerback Sean Murphy-Bunting, tight end Trevon Wesco and linebacker Luke Gifford in free agency. In his first draft, offensive lineman Peter Skoronski and quarterback Will Levis were selected in the first two rounds.

Before joining San Francisco, Carthon spent five seasons (2012-16) with the St. Louis/Los Angeles Rams as their director of pro personnel. He entered the NFL scouting world as a pro scout with the Atlanta Falcons for four years (2008-11).

As a player, Carthon spent three seasons in the NFL (2004-06) primarily with the Indianapolis Colts, after entering the league as an undrafted college free agent. At the University of Florida, he tallied 1,353 career rushing yards over four seasons and was part of the Gators 2000 SEC Championship team.

Carthon was raised in an NFL family with his dad, Maurice, having a distinguished playing and coaching career. His father played for the New York Giants and Indianapolis Colts, and he coached for New England, New York Jets, Detroit, Dallas, Cleveland, Arizona and Kansas City.

Following his playing career, Carthon received his bachelor's degree in sociology from the University of Florida in 2008. As a member of the Rams (2013) and 49ers (2018) he was selected to participate in the NFL Career Development Symposium at the Wharton School of Business. And in 2022, he took part in the inaugural NFL coach and front office accelerator program.

Born Arandic Kornell Carthon in February of 1981, in Osceola, Ark., he attended Key West High School in Key West, Florida.

RAN CARTHON'S BACKGROUND:

Tennessee Titans - General Manager

2021-22: San Francisco 49ers - Director of Player Personnel 2017-20: San Francisco 49ers - Director of Pro Personnel 2012-16: St. Louis/Los Angeles Rams - Director of Pro Personnel

2008-11: Atlanta Falcons - Pro Scout 2004-06: Indianapolis Colts* - Running Back 1999-03: University of Florida - Running Back

* Also spent time with the Green Bay Packers, Seattle Seahawks and Detroit Lions

TITANS PLAYER PERSONNEL STAFF

Ran Carthon General Manager

Chad Brinker Assistant General Manager, Football

Strategy

Anthony Robinson.. Assistant General Manager, Personnel Vin Marino Vice President, Football Administration

Sarah Bailey..... Director, Football Research &

Development

Brian Gardner Director, Pro Scouting

Jon Salge Director, College Scouting

Kevin Turks Assistant Director, Pro Scouting

Bryce Wasserman . Manager, Football Strategy

Mike Boni National Scout Dale Thompson.... National Scout

Brandon Taylor Pro Scout Casey Callahan . . . Area Scout Patrick Callaway .. Area Scout

TJ Earley..... Area Scout Matt Miller College Scout Tom Roth..... Area Scout

Wes Slay Area Scout

Max Curtis Coordinator, Player Personnel Rob Riederer Coordinator, Pro Scouting Patrick Woo Coordinator, College Scouting

Corey Cooper..... Assistant, Scouting Mical Johnson Assistant, Scouting Aaron Sanders..... Assistant, Scouting

Adam Bondi Lead Developer, Football Technology Matt Iammarino ... Assistant Developer, Analytical Football

FRANCHISE GENERAL MANAGER HISTORY

Ran Carthon became the 14th general manager in franchise history when he was hired in 2023. In the "Titans era," which began in 1999, he is the team's fifth general manager.

Franchise general managers (records include postseason):

General Manager	Seasons	W	L	Т	Pct	
Ran Carthon	2023	5	10	0	.333	
Jon Robinson	2016-2022	69	47	0	.595	
Ruston Webster	2012-2015	18	46	0	.281	
Mike Reinfeldt	2007-2011	46	36	0	.561	
Floyd Reese	1994-2006	111	106	0	.512	
Mike Holovak	1989-1993	52	34	0	.605	
Ladd Herzeg	1981-1988	44	80	0	.355	
O.A. "Bum" Phillips	1975-1980	59	38	0	.608	
Sid Gillman	1973-1974	8	20	0	.286	
John Breen	1971-1972	5	22	1	.196	
Don Klosterman	1966-1969	25	30	3	.457	
Carroll Martin	1964-1965	8	20	0	.286	
Pop Ivy	1963	6	8	0	.429	
Don Suman	1961-1962	22	7	1	.750	

Note: No general manager title was held in 1960 or 1970.

RECENT TITANS FREE AGENCY

2023

Free Agents Signed **Former Team** LB Azeez Al-Shaair San Francisco **OL Daniel Brunskill** San Francisco OL Andre Dillard Philadelphia LB Luke Gifford Dallas WR DeAndre Hopkins Arizona DT Jaleel Johnson Atlanta Jacksonville **OLB Arden Key** WR Chris Moore Houston CB Sean Murphy-Bunting Tampa Bay LB Ben Niemann Arizona TE Trevon Wesco Chicago

Free Agents Lost **New Team OLB Tarell Basham** Cincinnati T Le'Raven Clark Pittsburgh LB Dylan Cole Chicago WR Chris Conley San Francisco T Dennis Daley Arizona G Nate Davis Chicago QB Joshua Dobbs Cleveland Seattle DE Mario Edwards Jr. TE Austin Hooper Las Vegas DB Lonnie Johnson Jr. **New Orleans** LB David Long Jr. Miami DT Kevin Strong Arizona DE DeMarcus Walker Chicago

2022

Free Agents Signed **Former Team RB Trenton Cannon** San Francisco TE Austin Hooper Cleveland OL Jamarco Jones Seattle LB Justin Lawler L.A. Rams WR Josh Malone Green Bay Houston DB A.J. Moore **DL DeMarcus Walker** Houston

Free Agents Lost **New Team** WR Cameron Batson Atlanta FB Khari Blasingame Chicago LB Jayon Brown Las Vegas S Dane Cruikshank Chicago LB Rashaan Evans Atlanta TE Anthony Firkser Atlanta RB D'Onta Foreman Carolina WR Marcus Johnson San Francisco RB Jeremy McNichols Atlanta DT Kyle Peko Las Vegas OL David Quessenberry Buffalo

2021

Free Agents Signed Former Team OLB Ola Adeniyi Pittsburgh DL Denico Autry Indianapolis LB B.J. Bello L.A. Chargers WR Fred Brown Denver **DT Trevon Coley** N.Y. Jets LS Morgan Cox **Baltimore** T Christian DiLauro Pittsburgh **OLB Bud Dupree** Pittsburgh S Matthias Farley N.Y. Jets DT Woodrow Hamilton IV Carolina **DT Bruce Hector** Carolina **RB** Brian Hill Atlanta CB Jackrabbit Jenkins **New Orleans** CB Kevin Johnson Cleveland DT Abry Jones Jacksonville **CB Chris Jones** Minnesota T Kendall Lamm Cleveland WR Kalija Lipscomb Green Bay CB Greg Mabin Jacksonville

LB Justin March-Lillard Dallas CB Kevin Peterson Arizona WR Josh Reynolds L.A. Rams

Free Agents Lost New Team OLB Jadeveon Clowney Cleveland WR Corey Davis N.Y. Jets DE Matt Dickerson Las Vegas G/C Jamil Douglas Buffalo DT DaQuan Jones Carolina DB Joshua Kalu N.Y. Giants **CB** Desmond King Houston CB Chris Milton N.Y. Giants TE MyCole Pruitt San Francisco WR Kalif Raymond Detroit TE Jonnu Smith New England CB Tye Smith Minnesota

2020

Free Agents Signed Former Team OLB Vic Beasley Jr. Atlanta DB Ibraheim Campbell Green Bay DL Jack Crawford Atlanta LB Nick Dzubnar L.A. Chargers Houston CB Johnathan Joseph **RB** Senorise Perry Buffalo T Ty Sambrailo Atlanta

Free Agents Lost New Team T Jack Conklin Cleveland WR Darius Jennings L.A. Chargers DL Austin Johnson N.Y. Giants QB Marcus Mariota Las Vegas CB Logan Ryan **New York Giants** WR Tajaé Sharpe Minnesota CB LeShaun Sims Cincinnati

2019

Former Team Free Agents Signed DL Frank Herron New England TE Ryan Hewitt Indianapolis WR Cody Hollister New England WR Adam Humphries Tampa Bay G Rodger Saffold L.A. Rams DL Brent Urban Baltimore **OLB Cameron Wake** Miami

New Team **Free Agents Lost** TE Luke Stocker Atlanta G Quinton Spain Buffalo

2018

Free Agents Signed Former Team CB Malcolm Butler New England WR Michael Campanaro Baltimore LB Will Compton Washington **QB** Blaine Gabbert Arizona **RB Dion Lewis** New England S Kendrick Lewis Baltimore DL Bennie Logan Kansas City G Kevin Pamphile Tampa Bay OL Xavier Su'a-Filo Houston S Kenny Vaccaro **New Orleans** WR Nick Williams Atlanta **Free Agents Lost New Team**

DB Curtis Riley N.Y. Giants QB Brandon Weeden Houston LB Avery Williamson N.Y. Jets G/C Brian Schwenke New England WR Eric Decker New England

TITANS DRAFTS SINCE 2018

2023					
Rd.	Pick	Player	Pos.	College	
1	11	Peter Skoronski	OL	Northwestern	
2a	33	Will Levis	QB	Kentucky	
2b	41	(Traded to Arizona)			
3a	72	(Traded to Arizona)			
3b	81	Tyjae Spears	RB	Tulane	
4	110	(Traded to Atlanta)			
5	147	Josh Whyle	TE	Cincinnati	
6a	186	Jaelyn Duncan	OL	Maryland	
6b	189	(Traded to L.A. Rams)			
7	228	Colton Dowell	WR	Tennessee-Martin	

Draft Notes

General Manager: Ran Carthon

- 2a, 3b Picks acquired from Arizona for 2b, 3a and a third-round pick in
- 4 Pick traded to Atlanta in 2021 (see 2022, 2b)
- 6a Pick acquired from Atlanta in 2021 (see 2022, 2b)
- 6b Pick traded to L.A. Rams in 2022 for WR Robert Woods

2022

Draft Notes

General Manager: Jon Robinson

- 4b, 6b Awarded as a compensatory selections
- 1a, 3d Picks acquired from Philadelphia for WR A.J. Brown
- 2b Pick traded with a fourth-round pick in 2023 to Atlanta for WR Julio Jones and a sixth-round pick in 2023
- 2a, 3a, 5a Picks acquired from N.Y. Jets for 1b, 3d
- 3b Pick acquired from Las Vegas for 3c and 5b
- 7 Pick traded with T Isaiah Wilson to Miami in 2021 (see 2021 7a)

2021

Rd.	Pick	Player	Pos.	College
1	22	Caleb Farley	CB	Virginia Tech
2	53	Dillon Radunz	OL	North Dakota State
3a	85	(Traded to Green Bay)		
3b	92	Monty Rice	LB	Georgia
3c	100	Elijah Molden	CB	Washington
4a	109	Dez Fitzpatrick	WR	Louisville
4b	126	(Traded to Carolina)		
4c	135	Rashad Weaver	OLB	Pittsburgh
5	166	(Traded to Carolina)		
6a	185	(Traded to L.A. Chargers)		
6b	205	Racey McMath	WR	Louisiana State
6c	215	Brady Breeze	S	Oregon
7a	232	(Traded to Carolina)		
7b	249	(Traded to L.A. Rams)		

Draft Notes

General Manager: Jon Robinson

- 3b, 4c Picks acquired from Green Bay for 3a
- 3c Awarded as a compensatory selection
- 4a Pick acquired from Carolina for 4b, 5 and 7a
- 6a Pick acquired from Jacksonville in 2020 for OLB Kamalei Correa and 7b; traded to L.A. Chargers in 2020 for CB Desmond King II

- 6c Pick acquired from Kansas City in 2020 (see 2020, 7b)
- 7a Pick originally from Atlanta acquired from Miami for T Isaiah Wilson and a seventh-round choice in 2022; traded to Carolina with 4b and 5 for
- 7b Pick and OLB Kamalei Correa traded to Jacksonville in 2020 for 6a

2020

Rd.	Pick	Player	Pos.	College
1	29	Isaiah Wilson	Т	Georgia
2	61	Kristian Fulton	CB	Louisiana State
3	93	Darrynton Evans	RB	Appalachian State
4	135	(Traded to Miami)		
5	174	Larrell Murchison	DL	North Carolina State
6	208	(Traded to Green Bay)		
7a	224	Cole McDonald	QB	Hawaii
7b	237	(Traded to Kansas City)		
7c	243	Chris Jackson	DB	Marshall

Draft Notes

General Manager: Jon Robinson

- 4 Pick traded to Miami in 2019 (see 2019, 6a)
- 6 Pick traded to Green Bay in 2019 for OLB Reggie Gilbert
- 7a Pick acquired in a 2019 trade with Cleveland for WR Taywan Taylor
- 7b Pick acquired in a trade with Denver for DT Jurrell Casey and then traded to Kansas City for a sixth-round choice in 2021

2019

Rd.	Pick	Player	Pos.	College
1	19	Jeffery Simmons	DT	Mississippi State
2	51	A.J. Brown	WR	Mississippi
3	82	Nate Davis	OL	Charlotte
4a	116	Amani Hooker	DB	lowa
4b	121	(Traded to N.Y. Jets)		
5a	157	(Traded to N.Y. Jets)		
5b	168	D'Andre Walker	OLB	Georgia
6a	188	David Long	LB	West Virginia
6b	191	(Traded to Baltimore)		
7	233	(Traded to Miami)		

Draft Notes

General Manager: Jon Robinson

- 4a, 5b Picks acquired in a trade with N.Y. Jets for 4b and 5a
- 6a Pick and QB Ryan Tannehill acquired in a trade with Miami for a seventh-round pick (233 overall) and a fourth-round pick in 2020
- 6b Pick acquired in a trade with Baltimore for LB Kamalei Correa

2018

Rd.	Pick	Player	Pos.	College
1a	22	Rashaan Evans	LB	Alabama
1b	25	(traded to Baltimore)		
2a	41	Harold Landry III	OLB	Boston College
2b	57	(traded to Oakland)		
3	89	(traded to Oakland)		
4	125	(traded to Baltimore)		
5a	152	Dane Cruikshank	DB	Arizona
5b	162	(traded to Baltimore)		
6a	199	Luke Falk	QB	Washington State
6b	215	(acquired from Baltimore	and trad	ed back to Baltimore)
7	243	(traded to Kansas City)		

Draft Notes

General Manager: Jon Robinson

- 1a, 6b Picks acquired in a trade with Baltimore for 1b and 4 (6b later traded back to Baltimore)
- 2a Pick acquired in a trade with Oakland for 2b and 3
- 5a Pick acquired in a trade with Baltimore for 5b and 6b (6b originally traded from Baltimore to Tennessee before being traded back to Balti-
- 7 Pick traded to Kansas City in 2017 for defensive lineman David King

RECENT TITANS TRADE HISTORY

2023 TRADES

Trade Date/Teams	Compensation		Overal	I Player Selected	Note
1. April 28, 2023 (Draft D	ay Trade)			-	
Tennessee Receives:	Draft Choice: Draft Choice:	Round 2, 2023 Round 3, 2023	#33 #81	QB Will Levis RB Tyjae Spears	Pick originally from Houston Pick originally from Detroit
Arizona Receives:	Draft Choice: Draft Choice: Draft Choice:	Round 2, 2023 Round 3, 2023 Round 3, 2024	#41 #72	OLB B.J. Ojulari DB Garrett Williams	
2. Aug. 29, 2023					
Tennessee Receives:	Player:	K Nick Folk			
New England Receives:	Draft Choice:	Round 7, 2025			
3. Oct. 23, 2023					
Tennessee Receives:	Player: Draft Choice: Draft Choice:	S Terrell Edmund Round 5, 2024 Round 6, 2024	ls		
Philadelphia Receives:	Player:	S Kevin Byard			

2022 TRADES

Trade Date/Teams	Compensation		Overall	Player Selected	Note
1. March 23, 2022					
Tennessee Receives:	Player:	WR Robert Wood	ds		
L.A. Rams Receive:	Draft Choice:	Round 6, 2023	#189	OLB Ochaun Mathis	
2. April 28, 2022 (Draft [Day Trade)				
Tennessee Receives:	Draft Choice: Draft Choice:	Round 1, 2022 Round 3, 2022	#18 #101	WR Treylon Burks (TE Jeremy Ruckert)	Pick originally from New Orleans Pick originally a New Orleans compensatory selection; traded to NY Jets
Philadelphia Receives:	Player:	WR A.J. Brown			
3. April 28, 2022 (Draft D	Day Trade)				
Tennessee Receives:	Draft Choice: Draft Choice: Draft Choice:	Round 2, 2022 Round 3, 2022 Round 5, 2022	#35 #69 #163	CB Roger McCreary OL Nicholas Petit-Frere WR Kyle Philips	Pick originally from Pittsburgh
N.Y. Jets Receive:	Draft Choice: Draft Choice:	Round 1, 2022 Round 3, 2022	#26 #101	OLB Jermaine Johnson TE Jeremy Ruckert	Pick originally a New Orleans compensatory selection
4. April 29, 2022 (Draft D	Day Trade)				
Tennessee Receives:	Draft Choice:	Round 3, 2022	#86	QB Malik Willis	
_as Vegas Receives:	Draft Choice: Draft Choice:	Round 3, 2022 Round 5, 2022	#90 #169	G Dylan Parham (RB Ty Chandler)	Pick traded to Minnesota
5. Aug. 17, 2022					
Tennessee Receives:	Player:	S Tyree Gillespie			
Las Vegas Receives:	Draft Choice:	Round 7, 2024			Conditional draft choice
6. Aug. 24, 2022					
Tennessee Receives:	Player: Draft Choice:	DB Ugo Amadi Round 7, 2024			
Philadelphia Receives:	Draft Choice:	Round 6, 2024			
7. Aug. 29, 2022					
Tennessee Receives:	Player: Draft Choice:	OL Dennis Daley Round 7, 2024			
Carolina Receives:	Draft Choice:	Round 5, 2024			

2021 TRADES

Trade Date/Teams	Compensation		Overal	I Player Selected	Note
1. March 17, 2021	•			-	
Tennessee Receives:	Draft Choice:	Round 7, 2021	#232	(DT Phil Hoskins)	Pick originally from Atlanta; traded to Carolina
Miami Receives: 2. April 30, 2021 (Draft I	Player: Draft Choice: Dav Trade)	T Isaiah Wilson Round 7, 2022	#247	QB Skylar Thompson	
Tennessee Receives:	Draft Choice: Draft Choice:	Round 3, 2021 Round 4, 2021	#92 #135	ILB Monty Rice OLB Rashad Weaver	
Green Bay Receives:	Draft Choice:	Round 3, 2021	#85	WR Amari Rodgers	

4. August 31, 2019

Tennessee Receives:

Cleveland Receives:

Draft Choice:

Player:

		RECENT	ΠΤΑΝ	IS TRADE HISTO	RY
3. May 1, 2021 (Draft Day	v Trade)				
Tennessee Receives:	Draft Choice:	Round 4, 2021	#109	WR Dez Fitzpatrick	Pick originally from Houston
Carolina Receives:	Draft Choice:	Round 4, 2021	#126	RB Chuba Hubbard	3 ,
	Draft Choice:	Round 5, 2021	#166	DB Keith Taylor	
	Draft Choice:	Round 7, 2021	#232	DT Phil Hoskins	Pick originally from Atlanta through Miami
4. June 6, 2021					
Tennessee Receives:	Player:	WR Julio Jones			
	Draft Choice:	Round 6, 2023	#186		
Atlanta Receives:	Draft Choice:	Round 2, 2022	#58	LB Troy Andersen	
	Draft Choice:	Round 4, 2023	#110		Conditional draft choice
			<u>2020</u>	TRADES	
Trade Date/Teams	Compensation		Overa	II Player Selected	Note
1. March 19, 2020					
Tennessee Receives:	Draft Choice:	Round 7, 2020	#237	(CB Thakarius Keyes)	Pick originally from New England; traded to Kansas C
Denver Receives:	Player:	DT Jurrell Casey	•		
2. April 25, 2020 (Draft D	ay Trade)				
Tennessee Receives:	Draft Choice:	Round 6, 2021	#215	S Brady Breeze	
Kansas City Receives:	Draft Choice:	Round 7, 2020	#237	CB Thakarius Keyes	Pick originally from New England through Denve
3. Oct. 14, 2020					
Tennessee Receives:	Draft Choice:	Round 6, 2021	#185	(LB Nick Niemann)	Pick traded to L.A. Chargers
Jacksonville Receives:	Draft Choice: Player:	Round 7, 2021 OLB Kamalei Co	#249	(WR Ben Skowronek)	Pick traded to L.A. Rams
	i layer.	OLD Namalei Co	iica		
4. Nov. 2, 2020					
Tennessee Receives:	Player:	CB Desmond Kir	ng II		
L.A. Chargers Receive:	Draft Choice:	Round 6, 2021	#185	LB Nick Niemann	Pick originally from Jacksonville
			<u>2019</u>	TRADES	
Trade Date/Teams	Compensation		Overa	II Player Selected	Note
1. March 15, 2019				-	
Tennessee Receives:	Player:	QB Ryan Tanneh	nill		
	Draft Choice:	Round 6, 2019	#188	LB David Long Jr.	
Miami Receives:	Draft Choice:	Round 7, 2019	#233	RB Chandler Cox	
	Draft Choice:	Round 4, 2020	#135	(G Kevin Dotson)	Pick traded to Pittsburgh
2. April 27, 2019 (Draft D	ay Trade)				
Tennessee Receives:	Draft Choice: Draft Choice:	Round 4, 2019 Round 5, 2019	#116 #168	DB Amani Hooker OLB D'Andre Walker	Pick originally from Miami through New Orleans Pick originally from New Orleans
N.Y. Jets Receive:	Draft Choice:	Round 4, 2019	#121	TE Trevon Wesco	Silginally item tem enough
	Draft Choice:	Round 5, 2019	#157	LB Blake Cashman	
3. August 29, 2019					
Tennessee Receives:	Player:	OLB Reggie Gilb	ert		
Green Bay Receives:	Draft Choice:	Round 6, 2020	#208	C Jake Hanson	

#224

Round 7, 2020

WR Taywan Taylor

QB Cole McDonald

HEAD COACH MIKE VRABEL

Click For Complete Online Bio

TennesseeTitans.com/Media

The OTP: Exclusive Interview with Mike Vrabel

Video: Watch "The Mike Vrabel Show"

Video: Watch Mike Vrabel's latest press conference

Video: Introducing Mike Vrabel's Second and Seven Foundation

Mike Vrabel Named AP 2021 NFL Coach of the Year

Video: Igniting the Fire - Who is Mike Vrabel?

Mike Vrabel was named head coach of the Titans on Jan. 20, 2018, becoming the 19th head coach in franchise history.

Vrabel, who enters 2023 as the NFL's ninth-longest tenured head coach with his current team, is the organization's fourth head coach to serve for at least five complete seasons, joining Wally Lemm (1966–1970), Bum Phillips (1975-1980) and Jeff Fisher (1994-2010). Measured against each member of the group in years one through five of their respective terms, Vrabel's 50 wins from 2018 to 2022 set a new benchmark, and his .575 winning percentage (50-37) ranked second behind only Phillips, who was 48-32 (.600) in his initial five years with the Oilers.

Vrabel finished the 2022 campaign ranked third in Titans/Oilers history in total career wins among head coaches. His 50 wins trailed only franchise Ring of Honor members Fisher (147) and Phillips (59).

With three playoff appearances in his first five years (2019, 2020 and 2021), Vrabel is the sixth head coach in Oilers/Titans history to coach at least three playoff teams. The others are Fisher (six), Jack Pardee (four), Phillips (three), Jerry Glanville (three) and Lemm (three). The Titans won back-to-back AFC South titles in 2020 and 2021, marking the first time the organization accomplished the feat since the Oilers won the first three AFL Eastern division titles from 1960 to 1962.

In each of Vrabel's first five seasons, the Titans had a minimum of a win-and-in scenario to reach the postseason entering the final week of the regular season. The two non-playoff seasons under his leadership came down to such circumstances in 2018 and 2022.

Situationally, Vrabel's teams have fared among the NFL leaders in several categories. From 2018 to 2022, the Titans had a .640 winning percentage in three-point games (16-9), which ranked second in the league

MIKE VRABEL AT A GLANCE

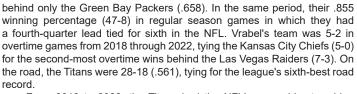
- Year as Titans head coach: 6
- Year as NFL head coach: 6
- Regular season record: 53-44
- Postseason record: 2-3
- Overall record: 55-47
- Regular season home record: 29-20
- Regular season road record: 24-24
- vs. Texans: 6-5
- At home vs. Texans: 2-4
- On the road vs. Texans: 4-1
- vs. DeMeco Ryans: 0-1

Mike Vrabel's Career Coaching Ledger:

Years	Team	Position
2018-23	Tennessee Titans	Head Coach
2017	Houston Texans	Defensive Coordinator
2014-16	Houston Texans	Linebackers Coach
2012-13	Ohio State University	Defensive Line Coach
2011	Ohio State University	Linebackers Coach

Mike Vrabel's Career Playing Ledger:

Years	Team	Position	
2009-10	Kansas City Chiefs	Linebacker	
2001-08	New England Patriots	Linebacker	
1997-00	Pittsburgh Steelers	Linebacker	



From 2018 to 2022, the Titans had the NFL's second-best rushing offense, averaging 139.9 yards per game on the ground. Only the Baltimore Ravens were better (170.8). The offense ranked first in the NFL in the red zone, scoring touchdowns on 66.8 percent of drives inside the opponent's 20-yard line (173 of 259), and the Titans also had the NFL's ninth-best team passer rating at 95.8.

On the other side of the ball, the Titans ranked fourth in rushing defense from 2018 to 2022, allowing 100.2 rushing yards per contest. Also Also in that five-year stretch, the Titans were seventh in scoring defense (21.8 opponent points per game).

During the 2022 season, the Titans led the NFL in total number players used for the second consecutive season. A total of 86 players took the field for at least one game, partly as a result of 31 players being placed on injured reserve from the time the roster was cut to 53 players through the end of the campaign. The Titans relied heavily upon their youth, as rookies combined for 145 games played (tied for third in the NFL) and 56 starts (sixth).

The 2022 Titans led the NFL in rushing defense for the first time as a team since 2003. They allowed only 1,307 total rushing yards for a leaguebest average of 76.9 yards per contest—the second-best finish in franchise history (73.4 in 1960). The Titans also ranked third in third-down defense in 2022, allowing a conversion rate of 34.2 percent (77 of 225).

Vrabel Honored as NFL's Top Coach in 2021

Vrabel was named the Associated Press NFL Coach of the Year in 2021 after directing the Titans to a 12-5 record during the regular season. The Titans won the AFC South, and they claimed the top seed in the AFC playoff field for the first time since 2008. They did so despite needing to use 91 total players during the season—the most in NFL history in a non-strike year. After the final preseason roster cuts through the end of the season, the team placed 26 different players on injured reserve and 21 different players on the reserve/COVID-19 list, plus additional practice squad players that received those designations.

The 2021 Titans ranked second in rushing defense (84.6 yards allowed per game), 12th in total defense (329.8), sixth on third down (36.7 percent), sixth in scoring defense (20.8 points per game) and ninth in sacks (43). Offensively, the Titans finished fifth in rushing (141.4 yards per game) despite missing Derrick Henry for nine games due to injury. The offense also ranked eighth on third down (43.6 percent), fifth in the red zone (63.9 percent) and first in goal-to-go efficiency (87.5 percent).

In 2021, Vrabel joined Pardee and Glanville as the only head coaches in team annals to preside over at least three playoff squads in their initial four seasons as head coach, and he tied Pardee (43-26) for the most total wins by a head coach in his first four seasons with the organization.

Titans Take the AFC South in Year 3 Under Vrabel

The Titans won the 2020 AFC South title with an 11-5 record in the regular season, claiming their best record and first division title since going 13-3 in 2008. They finished with a 5-1 record within the division and a 6-2 mark in road games, all while navigating the challenges of the COVID-19 pandemic.

The Titans led the NFL in 2020 with a plus-11 turnover differential. Their 23 takeaways ranked seventh in the NFL, while their 12 turnovers were the second-fewest in the league in 2020 and tied for the ninth-lowest number since the NFL went to a 16-game schedule in 1978.

In 2020, the Titans tied for second place in total offense (396.4 yards per game) and ranked fourth in scoring offense (30.7 points per game). They became the first team in NFL history to generate at least 2,500 rushing yards (2,690) and 3,500 net passing yards (3,653) while surrendering 25 or fewer sacks (25). Their 6,343 total yards and 381 first downs established franchise records, while their 491 points amounted to the organization's second-best total.

The 2020 Titans joined the 1997 Detroit Lions as the only teams in NFL history to feature a 2,000-yard rusher, a 3,000-yard passer and a 1,000-yard receiver. Henry led the NFL in rushing for the second consecutive season, and his 2,027 rushing yards gave him the fifth-best total in league history. Meanwhile, Ryan Tannehill passed for 3,819 yards, and his 106.5 passer rating was the fifth-best number in the NFL. A.J. Brown was named to the

TITANS 2023 COACHING STAFF

TennesseeTitans.com/Media

Mike Vrabel Head Coach Brian Bell Assistant Director of Sports Performance Scott Booker Safeties Shane Bowen...... Defensive Coordinator Kylan Butler Offensive Assistant Ryan Crow Outside Linebackers Tony Dews Tight Ends Justin Hamilton Defensive Quality Control Chris Harris Defensive Pass Game Coordinator/ Cornerbacks Jason Houghtaling... Offensive Line Matt Jones Offensive Line Assistant Tim Kelly..... Offensive Coordinator Bobby King..... Inside Linebackers Zak Kuhr Inside Linebackers Assistant Anthony Levine Special Teams Assistant Lori Locust Defensive Quality Control Charles London..... Pass Game Coordinator/Quarterbacks Clinton McMillan.... Defensive Line Assistant Rob Moore..... Wide Receivers Pat O'Hara Passing Game Analyst Justin Outten..... Run Game Coordinator/Running Backs Frank Piraino Director of Sports Performance Tom Quinn..... Special Teams Haley Roberts Sports Performance Assistant Tyler Rouse Sports Performance Assistant Luke Stocker Offensive Assistant John Streicher..... Director of Football Administration Mike Sullivan Assistant Offensive Line

Pro Bowl after recording his second consecutive 1,000-yard season (1,075) and tying for fifth place in the NFL with 11 touchdown catches.

Defensive Line

Titans to AFC Championship Game in Vrabel's Second Season

Terrell Williams..... Assistant Head Coach-Defense/

In 2019, Vrabel became the first head coach in the organization's history to win multiple playoff games within his first two seasons. The Titans won a pair of road games—at New England in the wild card round and at Baltimore in the divisional round-to advance to the 2019 AFC championship game, falling at Kansas City to the eventual Super Bowl champion Chiefs.

The Titans began the 2019 campaign with two wins in their first six games but rallied to win seven of their final 10 games in the regular season. From the time the NFL went to its current playoff format in 1990 through 2019, 345 teams went 2-4 or worse in their first six games of a season. From that group, the Titans became only the third team to advance to a conference championship game, joining the 2002 Titans (2-4) and the 1996 Jacksonville Jaguars (2-4).

The 2019 Titans ranked in the NFL's top 10 in scoring margin (eighth, +71), turnover margin (sixth, +6), offensive yards per play (fourth, 6.12), rushing offense (third, 138.9 yards per game), red zone efficiency (first, 75.6 percent), total touchdowns (tied for third, 54) and third-down defense

In his first season as head coach, Vrabel directed the Titans to a 9-7 record. His nine wins tied for the fourth-highest total in franchise history by a first-year head coach.

With only 82 penalties enforced against the Titans in 2018, Vrabel's team led the NFL and set a franchise record (16-game season) for fewest penalties in a season. The 2018 Titans also placed third in points allowed (18.9 per game), eighth in total defense (333.4 yards per game), sixth in passing defense (216.9), second in red zone defense (44.7 percent touchdown rate) and seventh in rushing offense (126.4) in the league rankings.

Background as a Player and Coach

Vrabel arrived in Tennessee with 18 years of NFL experience, including four seasons as a coach and 14 seasons as a player. His distinguished playing career included three Super Bowl wins (2001, 2003 and 2004), one Pro Bowl selection (2007) and an All-Pro honor (2007). Vrabel played in 206 NFL games and totaled 57 sacks, 496 tackles, 11 interceptions, 20 forced fumbles, nine fumble recoveries and 10 touchdown receptions. Additionally, his teams advanced to the playoffs eight times (20 postseason games), with Vrabel recording eight postseason sacks and two postseason touchdown receptions.

Vrabel joined the Titans after four seasons with the Houston Texans, spending the first three seasons (2014-16) coaching linebackers and one year (2017) as the team's defensive coordinator. During his time in Houston, the Texans built one of the best defenses in the NFL and experienced tremendous success as a team - earning two division titles (2015, 2016).

Between 2014-16, the Texans defense ranked third in the NFL in yards allowed per game (319.9) and net passing yards (218.4). Houston also ranked first in third-down defense (33.6), fourth in opponent completion percentage (59.5) and sixth in points allowed per game (19.8). The 2016 defense ranked number one in the NFL, for the first time in franchise history, in yards allowed (301.3).

In 2017, his first year as a defensive coordinator, the Texans finished the campaign with 19 players on injured reserve. Despite the injuries, Vrabel led the defense to the fifth-best third-down percentage in the NFL and a franchise-record 3.97 yards per carry by opponents. Houston also had 18 different players record at least half a sack and 26 players tally at least one tackle for loss.

Vrabel spent his career playing and coaching with accomplished leaders, including Bill Belichick, Bill Cowher, Romeo Crennel, Urban Meyer, Bill O'Brien and Todd Haley.

As the Texans linebackers coach from 2014-16, Vrabel developed several players into top-notch performers, including Jadeveon Clowney (Pro Bowl, 2016), Whitney Mercilus, Benardrick McKinney (secondteam All-Pro, 2016) and Brian Cushing. The 2015 Texans defense had the top third-down defense in the NFL (28.5 percent), which was the lowest percentage in franchise history and the lowest by any NFL team since the 2003 Titans (27.7 percent). The 2015 defense also set a franchise mark for sacks in a season with 45 - 22.5 coming from Vrabel's linebacking corps.

Prior to joining the NFL coaching ranks, Vrabel transitioned immediately from an NFL player to college coach. He started as the linebacker coach at Ohio State in 2011 and coached the defensive line from 2012-2013. The 2012 Buckeyes finished the season undefeated at 12-0. He also was named Big Ten Recruiter of the Year by ESPN.com in 2012.

Vrabel was selected by the Pittsburgh Steelers in the third round (91st overall) of the 1997 NFL Draft, after his playing career at Ohio State, where he earned All-America honors and Big Ten Conference Defensive Lineman of the Year in both 1995 and 1996.

A native of Akron, Ohio, Vrabel attended Walsh Jesuit High School. He and his wife, Jennifer, have two sons: Tyler and Carter.

MOST WINS IN FRANCHISE HISTORY

In 2022, Mike Vrabel passed Jack Pardee for the third-highest win total in franchise history among head coaches. He trails only Jeff Fisher (147) and Bum Phillips (59).

Vrabel is also the sixth head coach in Oilers/Titans history to coach at least three playoff teams. The others are Fisher (six), Pardee (four), Phillips (three), Jerry Glanville (three) and Wally Lemm (three).

Franchise leaders in career wins among head coaches (including playoffs):

							Playoff
Head Coach		Years	Won	Lost	Tied	Pct.	Seasons
1.	Jeff Fisher	1994-2010	147	126	0	.538	6
2.	O.A. "Bum" Phillips	1975-80	59	38	0	.608	3
3.	Mike Vrabel	2018-23	55	47	0	.539	3
4.	Jack Pardee	1990-94	44	35	0	.556	4
5.	Wally Lemm	1961, 1966-70	38	40	4	.487	3
6.	Jerry Glanville	1985-89	35	35	0	.500	3
7.	Mike Munchak	2011-13	22	26	0	.458	0
8.	Mike Mularkey	2015-17	21	22	0	.488	1
9.	Frank "Pop" Ivy	1962-63	17	12	0	.586	1
10.	Lou Rymkus	1960-61	12	7	1	.625	1

Records include postseason

HEAD COACH CLASS OF 2018

When **Mike Vrabel** was hired in 2018, he joined six other head coaches who were hired (or rejoined) their respective clubs in the same offseason: **Jon Gruden** (Oakland/Las Vegas Raiders), **Matt Nagy** (Chicago Bears), **Matt Patricia** (Detroit Lions), **Frank Reich** (Indianapolis Colts), **Pat Shurmur** (New York Giants) and **Steve Wilks** (Arizona Cardinals). Of those seven coaches, Vrabel was the only one still with his team at the conclusion of 2022 and had the most wins of the group. Vrabel's three playoff appearances also was the highest number among the coaches.

Most total wins from 2018 to 2022 by head coaches hired during the 2018 offseason (through 2022):

							Piayon
Coa	nch	Team	Wins	Losses	Ties	Pct.	Appearances
1.	Mike Vrabel	Tennessee	50	37	0	.575	3
2.	Frank Reich	Indianapolis	38	30	0	.559	2
3.	Matt Nagy	Chicago	34	33	0	.507	2
4.	Jon Gruden	Las Vegas	22	31	0	.415	0
5.	Matt Patricia	Detroit	13	29	1	.314	0
6.	Pat Shurmur	N.Y. Giants	9	23	0	.281	0
7.	Steve Wilks	Arizona	3	13	0	.188	0

MOST WINS IN FIRST FIVE SEASONS

Mike Vrabel won 50 games in his first five seasons after joining the Titans as head coach in 2018. In doing so, he surpassed **Bum Phillips** for the most total wins by a head coach in his first five seasons with the organization. In Phillips' first five seasons as head coach from 1975 through 1979, the Oilers were 48-32, including playoffs.

Most total wins in Titans/Oilers history in a head coach's <u>first five</u> seasons, including playoffs*:

		Playoff Berths
	Seasons	Season 1-5
/rabel	2018-2022	3

CUa	CII	Jeasons	Season 1-5				1 61
1.	Mike Vrabel	2018-2022	3	50	37	0	.575
2.	O.A. "Bum" Phillips	1975-1979	2	48	32	0	.600
3.	Jeff Fisher	1995-1999*	1	47	37	0	.560
4.	Jack Pardee	1990-1994*	4	44	35	0	.557
5.	Jerry Glanville	1986-1989*	3	35	33	0	.515
6.	Wally Lemm	1966-1970*	2	28	40	4	.417
7.	Mike Munchak	2011-2013	0	22	26	0	.458
8.	Mike Mularkey	2016-2017*	1	19	15	0	.559
9.	Frank "Pop" Ivy	1962-1963	1	17	12	0	.586
10.	Lou Rymkus	1960-1961	1	12	7	1	.625

^{*} Does not include interim seasons

Coach

Note: Glanville, Munchak, Mularkey, Ivy and Rymkus coached fewer than five seasons

TITANS/OILERS HEAD COACH HISTORY

Head Coach	Years	Won	Lost	Tied	Pct.
Mike Vrabel	2018-23	55	47	0	.539
Mike Mularkey	2015-17	21	22	0	.488
Ken Whisenhunt	2014-15	3	20	0	.130
Mike Munchak	2011-13	22	26	0	.458
Jeff Fisher	1994-2010	147	126	0	.538
Jack Pardee	1990-94	44	35	0	.556
Jerry Glanville	1985-89	35	35	0	.500
Hugh Campbell	1984-85	8	22	0	.266
Chuck Studley	1983	2	8	0	.200
Ed Biles	1981-83	8	23	0	.258
O.A. "Bum" Phillips	1975-80	59	38	0	.608
Sid Gillman	1973-74	8	15	0	.347
Bill Peterson	1972-73	1	18	0	.052
Ed Hughes	1971	4	9	1	.321
Wally Lemm	1961, 1966-70	38	40	4	.487
Hugh "Bones" Taylor	1965	4	10	0	.285
Sammy Baugh	1964	4	10	0	.285
Frank "Pop" Ivy	1962-63	17	12	0	.586
Lou Rymkus	1960-61	12	7	1	.625

VRABEL'S RECORD VS. THE NFL

Mike Vrabel's record by opponent since becoming Titans head coach in 2018:

	Regular Season			Playoffs		
Opponent	W	L	Т	W	L	
Arizona	0	1	0			
Atlanta	2	0	0			
Baltimore	1	2	0	1	1	
Buffalo	2	3	0			
Carolina	1	1	0			
Chicago	1	0	0			
Cincinnati	1	2	0	0	1	
Cleveland	1	2	0			
Dallas	1	1	0			
Denver	2	1	0			
Detroit	1	0	0			
Green Bay	1	1	0			
Houston	6	5	0			
Indianapolis	6	6	0			
Jacksonville	7	4	0			
Kansas City	2	1	0	0	1	
L.A. Chargers	2	2	0			
L.A. Rams	1	0	0			
Las Vegas	2	0	0			
Miami	2	1	0			
Minnesota	1	0	0			
N.Y. Giants	1	1	0			
N.Y. Jets	1	1	0			
New England	11	1	0	1	0	
New Orleans	1	2	0			
Philadelphia	1	1	0			
Pittsburgh	0	3	0			
San Francisco	1	0	0			
Seattle	1	1	0			
Tampa Bay	1	1	0			
Washington	2	0	0			

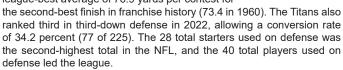


SHANE BOWEN DEFENSIVE COORDINATOR

🕡 TennesseeTitans.com/Media

Click For Complete Online Bio

- Bowen was promoted to defensive coordinator in 2021 after spending his first three seasons with the Titans as outside linebackers coach.
- In 2022, the Titans led the NFL in rushing defense for the first time since 2003, surrendering a league-best average of 76.9 yards per contest for



- In 2021, the Titans ranked second in rushing defense (84.6), 12th in total defense (329.8 per game), sixth on third down (36.7 percent) and sixth in scoring defense (20.8 points per game). They tied for ninth in sacks (43), while outside linebacker Harold Landry III (12 sacks) and defensive linemen Denico Autry (nine sacks) and Jeffery Simmons (8.5) made the Titans the only NFL team in 2021 to have three players with at least eight sacks. Landry, Simmons and safety Kevin Byard were all named to the Pro Bowl, with Byard adding first-team All-Pro honors.
- In 2020, he added defensive play-caller to his responsibilities as outside linebackers coach. The Titans defense ranked seventh in the NFL with 23 takeaways, which tied for the most by a Titans defense since 2013 (25). The Titans also tallied 15 interceptions, which ranked seventh in the NFL and the most by the Titans since 2012 (19).
- ➤ Bowen joined the Titans in 2018 after spending two seasons (2016-17) as a defensive assistant for the Houston Texans. He arrived with nine years of coaching experience.
- In 2016, Bowen was part of a Texans staff that produced the NFL's number one defense (yards allowed) for the first time in franchise history. In 2017, the defense ranked fifth in third-down defense and set a franchise record for yards per carry by opponents (3.97).
- > He also served at Kennesaw State as linebackers coach (2013-15). at Ohio State as a defensive graduate assistant (2012). He began his coaching career as an assistant at Georgia Tech (2009-11).
- A native of Pickerington, Ohio, Bowen was a three-year letter winner at Georgia Tech as an outside linebacker.

TIM KELLY OFFENSIVE COORDINATOR

Click For Complete Online Bio

> Kelly was promoted to offensive coordinator in 2023 after initially joining the Titans in 2022 as passing game coordinator. Prior to joining the Titans, he spent three seasons as the offensive coordinator for the Houston Texans.



- Kelly arrived in Tennessee with eight years of NFL experience, all with the Texans. He initially joined the Texans as an offensive quality control coach in 2014 and then was named offensive quality control/assistant offensive line coach in 2016. He was promoted to tight ends coach in 2017 and then elevated to offensive coordinator in 2019.
- In 2021, he guided quarterback Davis Mills to the second-best passer rating (88.8) among all rookie quarterbacks.
- ▶ In 2020, he directed an offense that ranked fourth in passing yards and 13th overall. Quarterback Deshaun Watson led the NFL with a careerbest 4,823 passing yards, while also setting career marks in passing touchdowns (33), passer rating (112.7) and lowest interception total
- In 2019, his first season as offensive coordinator, Kelly's offense featured a 3,500-yard passer (Watson), a 1,000-yard receiver (DeAndre Hopkins) and a 1,000-yard rusher (Carlos Hyde).
- ➤ Kelly also has six years of college coaching experience with stops at Penn State (2012-13), Ball State (2011), Minnesota State-Moorhead (2010) and Illinois Wesleyan (2008-09).
- > As a college player, Kelly played 48 games at defensive tackle and served as a team captain for Eastern Illinois.

BRIAN BELL ASSISTANT DIRECTOR OF SPORTS PERFORMANCE

Click For Complete Online Bio

Bell joined the Titans in 2018 after spending three seasons with the Houston Texans as assistant strength and conditioning coach. He was a member of back-to-back AFC South Division Championships in his first two campaigns in Houston.

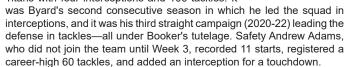


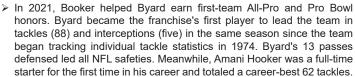
- > Bell was an assistant strength and conditioning coach at Penn State from 2012-13 and the head football strength and conditioning coach at his high school alma mater, DeMatha Catholic, in Hyattsville, Md., from 2011-12.
- > Bell was a tight end and fullback at Kent State from 2002-06. In 2007, Bell signed with the Washington Commanders as an undrafted free agent and served on the team's practice squad.

SCOTT BOOKER **SAFETIES**

Click For Complete Online Bio

> Booker joined the Titans in 2018 after spending 15 seasons in the college coaching ranks. After two seasons as a defensive assistant, he was promoted to safeties coach in 2020.





- In 2020, the Titans defense ranked seventh in the NFL with 15 interceptions, which was most by the Titans since 2012. Byard led the defense and set a career high with 111 tackles.
- > He spent the 2017 season as the safeties coach/special teams coordinator at Nebraska.
- > Previously, Booker spent seven years (2010-16) at Notre Dame, as a tight ends/special teams coordinator (2012-16) and offensive intern (2010-11). He coached the secondary at Western Kentucky for one season (2009).
- Booker began his coaching career at his alma mater Kent State as a graduate assistant (2003-04) and secondary coach (2005-08).
- The Pittsburgh, Pa., native played collegiately at Kent State.

KYLAN BUTLER OFFENSIVE ASSISTANT

- > Butler joined the Titans for 2021 as part of the The NFL Bill Walsh Diversity Coaching Fellowship after seven years coaching at the collegiate level.
- > Before arriving in Tennessee, he spent two seasons coaching wide receivers at Morehead State University. He also served as co-special
 - teams coordinator in 2019 and was promoted to associate head coach for 2020-21. After the fall 2020 season was postponed due to the COVID-19 pandemic, Butler helped coach the team in its games during the spring of 2021.
- > He spent two years at Glenville (W.Va.) State College, first as running backs coach in 2017 and then as offensive coordinator/wide receivers
- > Butler began his coaching career in 2014 at his alma mater, the University of Arizona, and spent three total seasons as an offensive graduate assistant.





TITANS 2023 ASSISTANT COACHES

A native of Antioch, Calif., he appeared in 35 career games as a running back and on special teams for the Arizona Wildcats.

RYAN CROW OUTSIDE LINEBACKERS

Click For Complete Online Bio

- Crow was promoted to outside linebackers coach in 2021 after initially joining the Titans in 2018. He arrived with seven previous seasons of coaching experience in the college ranks.
- In 2022, Crow worked with versatile defender Denico Autry, who led the defense with eight sacks and a career-high 45 quarterback pressures despite being limited to 12 games. Autry, Rashad Weaver (5.5) and Bud Dupree (four) combined for 17.5 of the defense's 39 sacks.
- In 2021, Titans outside linebackers accounted for 19 total sacks, including 12 sacks by Harold Landry III, who led the team, set a career high and ranked 10th in the NFL. Landry was named to his first career Pro Bowl.
- After serving as a defensive assistant for his first two seasons with the Titans, his title was changed to assistant special teams coach in 2020.
- Crow served as a graduate assistant at Ohio State (2017) and worked primarily with linebackers.
- > Crow spent three seasons at Baldwin Wallace University as offensive coordinator/offensive line coach (2015-16) and offensive line coach (2014). He also spent three seasons at Purdue as a graduate assistant working with the offensive line (2012-13) and one season as assistant strength coach (2011).
- > A native of Findlay, Ohio, Crow played linebacker at Bowling Green and earned a scholarship after initially walking on.

TONY DEWS TIGHT ENDS

Click For Complete Online Bio

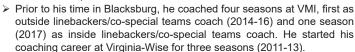
- > Dews joined the Titans in 2018 with 20 previous years of coaching in the college ranks. He spent his first five years with the club as running backs coach before moving to tight ends coach in 2023.
- With Dews as his position coach from 2018 to 2022, Derrick Henry led the NFL with 7,101 rushing yards and 55 rushing touchdowns. During that time, Henry led the NFL in rushing two times (2019 and 2020) and was selected to three
- In 2022, Henry was named to the Pro Bowl after finishing the season with 1,538 yards and 13 touchdowns. He finished second in the NFL in rushing yards behind Las Vegas Raiders tailback Josh Jacobs (1,653). With a career-high 398 receiving yards, Henry's 1,936 scrimmage yards ranked fifth in franchise history and was the second-best number of his career (2,141 in 2020).
- ➤ In 2021, the Titans were fifth in rushing offense, averaging 141.4 rushing yards per game. Henry ranked ninth in the NFL with 937 rushing yards despite missing nine games. With Henry out, D'Onta Foreman (566 rushing yards) and Dontrell Hilliard (350) each set career highs in rushing yards.
- In 2020, the Titans had the NFL's second-ranked rushing offense (168.1 yards per game). Henry led the NFL in rushing for the second consecutive season and produced the eighth 2,000-yard rushing season in league history. Henry's 2,027 rushing yards ranked fifth in NFL history.
- ▶ In 2019, the Titans finished third in the NFL in rushing offense with Henry leading the league with 1,540 rushing yards.
- In 2018, the Titans finished with the NFL's seventh-ranked rushing offense, as Henry ranked second in the AFC with 1,059 rushing yards.
- > Prior to his arrival in Tennessee, Dews coached running backs at West Virginia in 2017.
- Dews had stints coaching wide receivers at Arizona (2012-16), tight ends at Pittsburgh (2011), wide receivers at Michigan (2008-10), wide receivers at West Virginia (2007), linebackers at UNLV (2006), special teams (2005) and tackles/tight ends (2004) at Central Michigan, defensive line at Holy Cross (2002), offensive line at California (Pa.) and defensive line at Millersville (1998). He was a graduate assistant at West Virginia from 1999-2001.



DEFENSIVE QUALITY CONTROL

Click For Complete Online Bio

- > Hamilton ioined the Titans in 2023 after 11 seasons coaching in the college ranks.
- > He was the defensive coordinator at Virginia Tech from 2020 to 2021. He initially joined the Hokies in 2018 as director of player development-defense and was then promoted to safeties coach in 2019.



> A native of Clifton, Va., Dews played tight end at Liberty University, where

he was the team's leading receiver in both of his final two seasons.

- > Hamilton played 12 games in the NFL with Cleveland (10 games in 2006) and Washington (two games in 2008), after being a seventh-round selection by the Browns in the 2006 NFL Draft.
- > As a college player at Virginia Tech (2002-05), Hamilton played in 52 career games as a defensive back, running back and wide receiver.

CHRIS HARRIS DEFENSIVE PASS GAME COORDINATOR/ CORNERBACKS

- > Harris was hired in 2023 as defensive pass game coordinator/cornerbacks coach.
- > He arrived in Tennessee with nine previous seasons in the NFL as a coach in addition to eight NFL seasons as a player.
- From 2020 to 2022, he was the defensive backs coach for the Washington Commanders.
- From 2020-22, the Commanders defense ranked eighth in the NFL in passing yards allowed (213.1 yards per game) and fourth in total yards allowed (323.4 yards per game).
- The Commanders ended the 2022 season in the top 10 in a number of categories, including total defense (third), passing yards allowed (fourth), points allowed (seventh), third-down defense (first) and redzone defense (eighth).
- > Prior to his time in Washington, Harris spent four seasons (2016-19) with the Los Angeles Chargers as assistant defensive backs coach.
- > He began his coaching career as a defensive quality control coach for the Chicago Bears from 2013 to 2014.
- ➤ Harris played eight seasons at safety with Chicago (2005-06, 2010-11), Carolina (2007-08), Detroit (2011) and Jacksonville (2012). He earned Associated Press second-team All-Pro honors in 2010 with the Bears. His career totals included 16 interceptions in 101 games (88 starts).
- Harris was selected by the Bears in the sixth round of the 2005 NFL Draft following his collegiate playing career at Louisiana-Monroe.





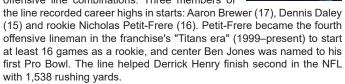


JASON HOUGHTALING OFFENSIVE LINE

Click For Complete Online Bio

🕡 TennesseeTitans.com/Media

- > Houghtaling (pronounced "HO-tail-ing") was promoted to offensive line coach in 2023. He initially joined the Titans in 2021 as offensive line assistant.
- In 2022, the Titans used six different starting offensive line combinations. Three members of



- ➤ In 2021, injuries forced the Titans to use seven different starting offensive line combinations, including five different starters at left tackle. However, the offense managed to finish fifth in rushing, averaging 141.4 rushing yards per game. Left guard Rodger Saffold III was named to his first career Pro Bowl.
- ➤ Prior to arriving in Tennessee, he spent 2020 as the offensive line coach at Colgate.
- ➤ Houghtaling spent 12 total seasons over three stints at Wagner College (2006-09, 2011-12, 2014-19), including serving as head coach for the Seahawks from 2015 to 2019.
- ➤ He also served as head coach at Hudson Valley Community College in 2010 and as the offensive coordinator at Cornell in 2013.
- A native of Windsor, N.Y., he attended Lafayette College and played defensive line before injuries ended his career. He graduated from the University of Binghamton.

MATT JONES OFFENSIVE LINE ASSISTANT

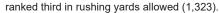
Click For Complete Online Bio

- Jones joined the Titans in 2023 after spending four seasons (2019-22) at the University of Tennessee-Martin, as the team's run game coordinator and tight end/offensive tackle coach.
- > He helped the UT-Martin Skyhawks to back-toback Ohio Valley Conference titles in 2021 and 2022.
- Prior to joining UT-Martin, Jones had stops as an offensive line coach at Texas Southern (2017-18), Jackson State (2016), Tulane (2014-15), Villanova (tight ends, 2013), Avila University (2011-12) and the University of Saint Francis (Illinois) (2009-10).
- A native of Chicago, Ill., Jones attended Eastern Illinois University.

BOBBY KING INSIDE LINEBACKERS

Click For Complete Online Bio

- > King joined the Titans in 2022 after spending the previous five seasons with the Houston Texans.
- In 2022, five different players started multiple games at inside linebacker. Zach Cunningham, David Long Jr., Dylan Cole, Monty Rice and Jack Gibbens. Long set career highs with 12 starts
 - and 86 tackles, while Cole established career bests with eight starts and 51 tackles. The unit helped the Titans finish first in the NFL in rushing defense (76.9 opponent rushing yards per game).
- King arrived in Tennessee with 12 years of NFL coaching experience. including eight total seasons with the Houston Texans (2017-21, 2011-13). He coached the defensive line in 2021 after leading the inside linebackers from 2017 to 2020.
- In 2020, linebacker Zach Cunningham led the NFL with a career-high 163 tackles on the season.
- ➤ In 2018, linebacker Benardrick McKinney earned Pro Bowl honors after posting 105 stops, seven passes defensed, five tackles for loss, 1.5 sacks, a forced fumble and an interception. The Texans 2018 defense led the league in opponent average rushing yards per carry (3.44) and



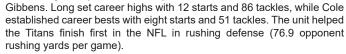
- > Before returning to the Texans in 2017, King spent three seasons (2014-16) with the San Diego Chargers as assistant linebackers coach. His first stint in Houston was as assistant linebackers coach (2012-13) and defensive assistant (2011). He entered the NFL as defensive quality control/assistant linebackers coach for Dallas in 2010.
- King spent seven seasons in the college game with stops at West Texas A&M (2008-09, 2005), Baylor (2006-07) and his alma mater, Texas-El Paso (2002-03), where he previously was a two-year starter on the defensive line.

ZAK KUHR

INSIDE LINEBACKERS ASSISTANT

Click For Complete Online Bio

- Kuhr joined the Titans in 2020 after a season as offensive analyst at the University of Texas in
- In 2022, five different players started multiple games at inside linebacker. Zach Cunningham, David Long Jr., Dylan Cole, Monty Rice and Jack



- In 2021, the rotation at inside linebacker included Rashaan Evans, Jayon Brown, David Long Jr. and Zach Cunningham. The quartet accounted for 212 total tackles and five interceptions, including Long's career highs of 75 tackles and two interceptions.
- > He spent two seasons at Texas State. In addition to coaching running backs for the Bobcats from 2017-18, he was the co-offensive coordinator in 2017 and the offensive coordinator/assistant head coach in 2018.
- He coached running backs at Rutgers in 2016.
- > Following the 2013 season as a graduate assistant at Old Dominion, he spent two years at James Madison, where he coached running backs in 2014 and added co-offensive coordinator to his title in 2015.
- He interned under Urban Meyer at Ohio State from 2011 to 2012 after a two-year stint as a special teams coordinator at Edward Waters College.
- A native of Jacksonville, Fla., he attended the University of Florida.

ANTHONY LEVINE SPECIAL TEAMS ASSISTANT

- > Levine joined the Titans in 2023 after spending the 2022 campaign working in coaching and scouting for the Baltimore Ravens.
- > He spent 10 years playing for the Ravens (2012-21), gaining notoriety as one of the league's top performers on special teams.
- > He originally entered the NFL in 2010 as an undrafted rookie with the Green Bay Packers and spent two campaigns on Green Bay's practice
- > During his playing career, he appeared in 146 games and recorded 62 special teams stops, one forced fumble and one fumble recovery. As a defensive back/linebacker, he additionally tallied five starts, 149 tackles and two interceptions.
- > In Baltimore, he earned the nickname "Co-Cap" for his status as special teams captain
- A native of Abbeville, La., Levine was a defensive back for four seasons at Tennessee State University (2006-09).

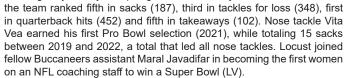




LORI LOCUST DEFENSIVE QUALITY CONTROL

Click For Complete Online Bio

- Locust joined the Titans in 2023 after four seasons (2019-22) as the assistant defensive line coach for the Tampa Bay Buccaneers.
- During her four-year tenure in Tampa Bay, the Buccaneers led the NFL in rushing defense, allowing only 92.3 yards per game. Additionally,



- Prior to joining Tampa Bay, Locust served as the assistant defensive line coach for the Birmingham Iron of the Alliance of American Football and served as a coaching intern with the Baltimore Ravens during their 2018 training camp.
- Locust also spent time coaching with the Lehigh Valley Steelhawks (National Arena League), Central Penn Capitals (NAL), the York Capitals (American Indoor Football), the Central Penn Piranha (semiprofessional) and her high school alma mater, Susquehanna Township (Harrisburg, Pa.) High School.
- She attended Temple University and also played football (2004-08) for the Central Penn Vipers in the Independent Women's Football League.

CHARLES LONDON PASS GAME COORDINATOR/ QUARTERBACKS

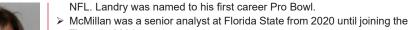
Click For Complete Online Bio

- ➤ London re-joined the Titans in 2023 after spending the 2021 and 2022 seasons with the Atlanta Falcons as quarterbacks coach. He previously served on the Titans staff in 2011.
- In 2022, he worked with Falcons rookie quarterback Desmond Ridder, who started the final four games of the season and posted a quarterback rating of 86.4 with each game seeing a higher rating than the previous game. As an offense, the Falcons ranked 10th on third down and 14th in the red zone.
- ➢ Prior to joining the Falcons, London spent three seasons (2018-20) with the Chicago Bears as running backs coach. During his time with the Bears, he worked with a trio of running backs who reached 1,000 scrimmage yards in at least one season − Jordan Howard (2018), Tarik Cohen (2018) and David Montgomery (2019 and 2020). Cohen and Montgomery posted career-high rushing totals under his tutelage.
- London spent four seasons with the Houston Texans (2014-17) as running backs coach after two seasons at Penn State (2012-13) as running backs coach/recruiting coordinator.
- ➤ He entered the coaching profession as a graduate assistant (2004-05) and then running backs coach (2006) at his alma mater, Duke, followed by a stint as offensive quality control coach in Chicago (2007-09), a season as a pro scout in Philadelphia (2010) and one season with the Titans as offensive assistant/quality control coach (2011).

CLINTON McMILLAN DEFENSIVE LINE ASSISTANT

Click For Complete Online Bio

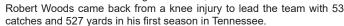
- McMillan initially joined the Titans in 2021 as part of the NFL's Bill Walsh Coaching Fellowship.
- Working with the defensive line in 2022, he helped the Titans finish first in the NFL in rushing defense (76.9 opponent rushing yards per game). Defensive tackle Jeffery Simmons was named to
 - the Pro Bowl after posting 7.5 sacks, while nose tackle Teair Tart recorded a career-high 16 starts. Defensive end DeMarcus Walker established career highs in several categories, including 32 tackles and seven sacks.
- In 2021, McMillan primarily worked with the Titans outside linebackers. The group accounted for 19 total sacks, including 12 sacks by Harold Landry III, who led the team, set a career high and ranked 10th in the



- McMillan was a senior analyst at Florida State from 2020 until joining the Titans in 2021.
 MAMillan was a defensive line asset at the University of Tanascess of
- McMillan was defensive line coach at the University of Tennessee at Martin from 2017-19 and also held the titles of defensive run game coordinator and co-special teams coordinator in his time with the Skyhawks. He coached four all-conference performers during his tenure and in 2019 helped UTM lead the conference with 25 sacks.
- He began his coaching career at Sanford Seminole High School and Winter Park High School before stints at Weber State (2012-14), Marshall (2014-16) and Ohio Dominican (2017).
- McMillan played four years at defensive tackle for the University of Florida, appearing in 48 games and helping the Gators win the 2006 national championship.

ROB MOORE WIDE RECEIVERS

- Moore joined the Titans in 2018 with 16 years of NFL experience as a player and coach.
- In 2022, rookie wide receiver Treylon Burks ranked ninth among NFL rookies with 444 receiving yards on 33 catches. Nick Westbrooklkhine recorded a career-high 13 starts, while



- ➤ In 2021, A.J. Brown posted a team-best 63 receptions, 869 receiving yards and five touchdown catches, becoming the first player in franchise annals to begin his career with at least 50 receptions and five touchdown receptions in three consecutive seasons. Nick Westbrook-Ikhine set career highs with 38 receptions, 476 receiving yards and four touchdown catches, helping to make up for significant time lost in 2021 by the receiving corps due to injuries. Brown, Julio Jones, Marcus Johnson, Cameron Batson and Racey McMath all had at least one stint on injured reserve.
- In 2020, Brown was selected to the Pro Bowl in his second year after posting 70 receptions for 1,075 yards and 11 touchdowns. Corey Davis set career highs with 984 receiving yards and five touchdowns and tied his career high with 65 catches.
- In 2019, Brown led the 2019 NFL rookie class in receiving yards (1,051), tied for the rookie lead in touchdown receptions (eight), ranked fifth among rookies in receptions (52) and ranked second among all NFL players in receiving average (20.2).
- In 2018, Davis, led the offense in his second season with 65 receptions, 891 receiving yards and four touchdowns, seeing dramatic increases from his rookie campaign.
- Moore spent three seasons (2015-17) as the wide receivers coach for the Oakland Raiders and one year (2014) with the Buffalo Bills.
- > During his three years in Oakland, he worked with Amari Cooper and Michael Crabtree, who totaled 435 receptions, 5,556 receiving yards and 43 touchdowns in that time.
- > During his one year in Buffalo, he worked with Sammy Watkins, who set franchise records for a rookie with 65 receptions for 982 yards.
- Moore also spent time coaching at Syracuse (2010-13), Phoenix (Ariz.) Junior College (2009) and Montclair (N.J.) High School (2002-03).
- A native of Hempstead, N.Y., Moore had a 12-year NFL career playing for the New York Jets (1990-94) and Arizona Cardinals (1995-2001).





PAT O'HARA PASSING GAME ANALYST

🗑 TennesseeTitans.com/Media

Click For Complete Online Bio

- > O'Hara became the passing game analyst in 2023 after serving as quarterbacks coach from 2018 through 2022.
- ➤ He arrived in Tennessee in 2018 after spending three seasons (2015-17) with the Houston Texans as an offensive assistant who helped coach quarterbacks. He arrived in Tennessee with 19 previous seasons of coaching experience.



- During his time as Titans quarterbacks coach, O'Hara helped Ryan Tannehill become the franchise career leader in passer rating (100.5 through 2022) and completion percentage (66.9) and rank sixth in passing yards (12,831) and fifth in passing touchdowns (89). From the time of Tannehill's first start in a Titans uniform (Oct. 20, 2019) through the conclusion of 2022, Tannehill's 100.7 passer rating ranked fourth in the NFL behind only Aaron Rodgers (106.0), Patrick Mahomes (103.3) and Jimmy Garoppolo (100.8).
- In 2021, Tannehill placed third on the franchise's single-season passing charts in attempts (531), completions (357) and completion percentage (67.2), and he ranked fourth with 3,734 passing yards.
- In 2020, Tannehill ranked fifth in the NFL with a 106.5 passer rating, which was second in franchise history behind Tannehill's own 2019 record of 117.5. Tannehill produced top-five numbers on several other franchise single-season lists in 2020, including 40 total touchdowns (first), 3,819 passing yards (third), 33 touchdown passes (tied for second), 65.5 completion percentage (fourth) and 7.9 yards per attempt (tied for fifth).
- In 2019, Tannehill led the NFL in passer rating (117.5—fourth in NFL history) and passing average (9.6). Tannehill set franchise records in both categories in addition to the team's completion percentage benchmark (70.3).
- In 2018, guarterback Marcus Mariota set a then-franchise record with a 68.9 completion percentage. He also finished with a career-best average of 7.64 yards per attempt and a career-low eight interceptions.
- > O'Hara spent 10 years coaching in the Arena Football League, including stints as a head coach for the Los Angeles Avengers (2009), Tri-Cities Fever (AF2, 2009), Orlando Predators (2010-11) and New Orleans Voo-Doo (2012-14).
- He was an offensive coordinator for the AFL's Tampa Bay Storm for three seasons (2005, 2007-08).
- A native of Santa Monica, Calif., O'Hara was a 10th round selection for the Tampa Bay Buccaneers in the 1991 NFL Draft.

JUSTIN OUTTEN RUN GAME COORDINATOR/ RUNNING BACKS

Click For Complete Online Bio

- Outten (pronounced "OW-ten") joined the Titans coaching staff in 2023 after one season as the offensive coordinator for the Denver Broncos.
- > Outten arrived in Tennessee with 17 years of coaching experience, including seven seasons in the NFL.
- ➤ In 2022, the Broncos tied for fifth place in the NFL in completions of 25plus vards, trailing only Kansas City (49), Philadelphia (38), Miami (37) and New England (36). Outten, who called plays for the Broncos in the last two games of the season, helped the offense post 471 total yards of offense in Week 18, which was the most by the team in a single game since Jan. 3, 2016.
- Outten coached tight ends with the Green Bay Packers from 2019 through 2021, during which time the unit collectively tallied 60-plus catches and 700-plus receiving yards in each of his three seasons. During his tenure in Green Bay, six different tight ends registered at least one touchdown reception, which tied for the second-most in the NFL during that span.
- In 2020, Outten coached tight end Robert Tonyan, who recorded 52 receptions for 586 yards (11.3 avg.). Tonyan totaled 11 touchdown receptions to set the single-season franchise mark for the position and tie All-Pro Travis Kelce for the league lead among tight ends.
- > Outten joined the Atlanta Falcons in 2016 as an offensive intern and then as an offensive assistant in 2017 and 2018, helping to coach the



- In addition to his time in the NFL, Outten spent eight seasons (2008-15) coaching at Westfield High School in Houston after beginning his coaching career at his alma mater, Syracuse University (2007).
- The Doylestown, Pa., native was a three-year letterwinner at Syracuse, and over his final two seasons as a player (2005-06), he appeared in all 23 games (22 starts) at center and was named team captain as a senior.

FRANK PIRAINO

DIRECTOR OF SPORTS PERFORMANCE

Click For Complete Online Bio

- > Piraino joined the Titans in 2019 after serving as head strength and conditioning coach for football at Boston College, where he spent six total seasons (2013-18).
- > Piraino joined head coach Steve Addazio at Boston College after spending two seasons (2011-12) as his head strength and conditioning coach at Temple and one year as the head strength and conditioning coach for football at Marshall (2010).
- > He served on the strength and conditioning staff at the University of Florida for five years (2005-09), during a stretch when Florida won a pair of national championships (2006 and 2008) under head coach Urban
- ➤ He also spent time at Notre Dame (2004), Michigan State (2003-04) and Walsh Jesuit (Cuyahoga Falls, Ohio) High School (2000-03), as well as an internship with the Cleveland Indians (2000-01).
- > Piraino graduated from the University of Akron and later earned a master's degree from Michigan State.

TOM QUINN SPECIAL TEAMS

Click For Complete Online Bio

- > Quinn joined the Titans in 2023 after one season on the staff at Army.
- ➤ He totaled 16 seasons (2006-21) on the staff at the New York Giants working with special teams. He first arrived in New York in 2006 as assistant special teams coach, and the following year he
 - was elevated to special teams coordinator, a position he held for 11 years (2007-17) before spending his final four seasons with the Giants (2018-21) as assistant special teams coach.
- > During his Giants tenure, he worked under four different head coaches, starting with Tom Coughlin and ending with Joe Judge, and he helped the team capture two Super Bowl titles.
- > Before joining the NFL coaching ranks, he served 15 seasons in college coaching, including four seasons (2002-05) at Stanford coaching special teams. He also had stints at Davidson, James Madison, Boston University, Holy Cross and San Jose State.
- > A native of Pasadena, Calif., he played linebacker at Arizona from 1986 to 1990.

TYLER ROUSE SPORTS PERFORMANCE ASSISTANT

- > Rouse joined the Titans in 2022 as sports performance assistant after five seasons coaching in the collegiate ranks.
- > In 2021, Rouse was on the staff at Colorado State University as assistant strength and conditioning coach. He spent the previous four seasons (2017-
 - 20) with the same title at his alma mater, Boston College.
- > During a four-year playing career as a running back at Boston College, Rouse appeared in 48 games and rushed for 852 yards and 12 touchdowns on 199 attempts. A three-year starter, he added 22 receptions for 284 yards and a score and also returned 24 punts for 313
- The Baldwinsville, N.Y., native received his bachelor's degree from Boston College in 2017 and added a master's in sport administration in 2019.







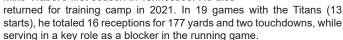


LUKE STOCKER OFFENSIVE ASSISTANT

TennesseeTitans.com/Media

Click For Complete Online Bio

- Stocker joined the coaching staff in 2023 following 11 years in the NFL as a player.
- As a player, Stocker was signed by the Titans as a free agent during the 2017 campaign and stayed with the club through 2018, head coach Mike Vrabel's first season in Tennessee. He also



- ➤ A fourth-round pick by the Tampa Bay Buccaneers in the 2011 NFL Draft, Stocker spent six-plus seasons with the Buccaneers until joining the Titans. He later appeared in games for the Atlanta Falcons (2019-20) and Minnesota Vikings (2021). In 142 career games, he registered 91 starts and 85 receptions for 705 yards and five touchdowns. He also participated in two playoff games with the Titans in 2017.
- The Berea, Ky., native attended the University of Tennessee (2007-10), where he tied a then-school record with 52 career games played, totaling 85 receptions for 956 yards and eight touchdowns.

JOHN STREICHER DIRECTOR OF FOOTBALL ADMINISTRATION

Click For Complete Online Bio

Streicher was promoted to director of football administration in 2023. He served as the coordinator of football development from 2020 to 2022 after beginning his tenure with the team as assistant to head coach Mike Vrabel from 2018 to 2019.

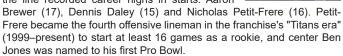


- ➤ Working closely with Vrabel, Streicher helped the Titans finish with four winning records and three postseason appearances in his first five seasons with the organization (2018-22). Vrabel finished the 2022 campaign ranked third in Titans/Oilers history among head coaches with 50 career wins, including postseason.
- Streicher joined the Titans in 2018 following two years (2016-17) as Texas State's director of football operations. There he managed the dayto-day operations of the program and oversaw recruiting under Bobcats head coach Everett Withers.
- From 2014-15, Streicher served on James Madison's football staff. He was promoted to the director of football operations and player personnel in 2015 after originally joining JMU as special assistant to the head coach.
- > A native of Cincinnati, Ohio, Streicher went to James Madison after spending six seasons on the football staff at Ohio State.

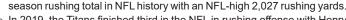
MIKE SULLIVAN ASSISTANT OFFENSIVE LINE

Click For Complete Online Bio

- Sullivan joined the Titans in 2014 and has worked with the offensive line since that time.
- In 2022, Sullivan completed his ninth season with the team. The Titans used six starting offensive line combinations, while three members of the line recorded career highs in starts: Aaron



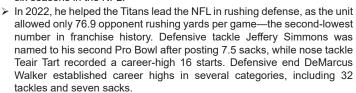
- ➤ In 2021, injuries forced the team to use seven starting offensive line combinations, including five different starters at left tackle. The offense still managed to finish fifth in rushing (141.4 rushing yards per game). Left guard Rodger Saffold III was named to his first career Pro Bowl.
- In 2020, the Titans ranked second in rushing (168.1 yards per game) and sixth in sacks allowed (25). Henry recorded the fifth-highest single-



- In 2019, the Titans finished third in the NFL in rushing offense with Henry leading the league in rushing yards (1,540). Rookie Nate Davis started 15 consecutive games (including playoffs) at right guard.
- He joined the Titans in 2014 after one season as offensive line coach for the Cleveland Browns (2013). He had two other stints with the Browns (2001-04 and 2007-08) and also spent four seasons (2009-12) as offensive line coach for the San Diego Chargers.
- ➢ He has three seasons of college experience, as offensive line coach for Western Michigan (2005-06) and as a graduate assistant for his alma mater, the University of Miami (Fla.) (2000). He began his coaching career in 1997, spending five seasons coaching in Europe.
- A native of Chicago, III., Sullivan played in 48 games for the Tampa Bay Buccaneers from 1992-95.

TERRELL WILLIAMS ASSISTANT HEAD COACH-DEFENSE/ DEFENSIVE LINE

- Williams was promoted to assistant head coachdefense/defensive line in 2023 after spending five seasons as defensive line coach.
- He initially joined the Titans in 2018 with 20 previous years of coaching experience, including six seasons in the NFL.



- ➤ In 2021, the Titans defensive line accounted for 22 total sacks, including nine sacks by Denico Autry, who tied his career high. Simmons was named to his first career Pro Bowl after setting career highs in several categories, including sacks (8.5).
- In 2020, Simmons became the first player in the franchise's "Titans era" (since 1999) to post at least three fumble recoveries, three sacks and five passes defensed in the same season.
- In 2018 and 2019, Williams helped Jurrell Casey earn his fourth and fifth Pro Bowl berths.
- Williams spent three seasons coaching the defensive line with the Miami Dolphins (2015-17). During that time, Cameron Wake tallied 29 sacks, the eighth-highest total by a player, and Ndamukong Suh posted 15.5 sacks, the eighth-highest number of sacks among defensive tackles.
- Williams also spent three seasons coaching the defensive line with the Oakland Raiders (2012-14).
- Williams also spent time at Texas A&M (2010-11), Purdue (2006-09), Akron (2004-05), Youngstown State (2002-03), North Carolina A&T (1999-2001) and Fort Scott Community College (1998).
- ➤ A native of Los Angeles, Calif., Williams played collegiately at East Carolina as a nose tackle.





NISSAN STADIUM

In 2015, the Titans and Nissan North America announced the formation of an exclusive naming-rights partnership that rebranded

NISSAN

Nashville's downtown stadium as Nissan Stadium.

Eight years later, on Nov. 17, 2023, the Titans and Nissan North America announced a new agreement: a 20-year, exclusive naming-rights partnership that brands the new Titans home venue as 'Nissan Stadium.'

Slated for completion in 2027, the new Nissan Stadium will host Titans home games, Tennessee State University football games, concerts, large-scale events and other community events.

"This partnership is a natural extension of our already longstanding friendship with Nissan," said Burke Nihill, Titans President and CEO. "Our mission at the Titans is to Win, Serve, and Entertain. We pride ourselves on collaborating with organizations who love this city and state as much as we do, and for the past 40 years, Nissan has invested more than \$10.5 billion statewide, serving as a great example of an outstanding corporate steward and community advocate. We look forward to the continued positive impact of this relationship for the Titans organization and the City of Nashville."

"Since 2015 our fans and organization have called our home 'Nissan Stadium,' and we are proud to continue that tradition in the new stadium as we deepen and expand our relationship with them," said Titans Chief Revenue Officer Adam Nuse. "The new stadium will host the world's largest events, as well as serve as a community hub for our local neighbors. We're excited to have a partner like Nissan embark on this journey with us as we look towards the future."

The partnership will feature dedicated areas in the new stadium for brand experiences and displays, innovative technology integration, and involvement in Titans broadcast platforms. Nissan also will support a to-be-determined program in the Titans' ONE Community philanthropic platform, which reaches Nashville's most underrepresented and marginalized communities with a focus on three areas – Opportunity, Neighborhoods and Education.

"Nissan Stadium is a centerpiece of the Nashville skyline and has become a household name in Middle Tennessee. It is important for Nissan to keep our name on the new stadium," said Jérémie Papin, chairperson, Nissan Americas. "As more people come to Nashville both to visit and to live in this wonderful city, Nissan Stadium is true showcase for our brand and for the career opportunities we've offered here for more than four decades. This partnership sends a strong message about the bright future for Nissan, the Titans, Nashville and the State of Tennessee."

Nissan's ever-growing footprint in Tennessee includes vehicle and powertrain manufacturing facilities in Smyrna and Decherd respectively, along with its North American headquarters in Franklin. Nissan is home to more than 11,000 employees across all three locations.

"Nissan has been a strong partner to middle Tennessee for four decades, and I'm thrilled that the Titans have united with a partner that invests in our community and its people," said Nashville Mayor Freddie O'Connell. "The familiarity and trust they've established with the Titans in the last eight years will undoubtedly be a great asset as we plan for the stadium's opening in 2027."

The new Nissan stadium will be built on the east side of the current stadium campus, along Nashville's East Bank. Features of the building include: a circular translucent roof; exterior porches with panoramic views of Nashville; improved sightlines for all spectators through a range of diverse



seating experiences; and a 12,000 square foot community space available for use year-round. A waitlist for those interested in purchasing PSLs or suites is now open at NewNissanStadium.com.

Page 36

Titans/Oilers all-time regular-season record by home venue:

Stadium	Seasons	W-L-T	Pct.
Jeppesen Stadium	1960-1964	25-11-0	.694
Rice Stadium	1965-1967	11-10-0	.524
Astrodome	1968-1996	113-103-2	.523
Liberty Bowl	1997	6-2-0	.750
Dudley Field (Vanderbilt Stadium)	1998	3-5-0	.375
Nissan Stadium	1999-2023	114-86-0	.570

NISSAN STADIUM RECORD WHEN...

The Titans at Nissan Stadium (1999-present):

	Games	Record	Pct.	
Regular Season	200	114-86	.570	
Postseason	6	2-4	.333	
Combined	206	116-90	.563	

Record When	Reg. Season	Playoffs
September	23-17	
October	28-21	
November	26-19	
December	34-28	
January	3-1	2-4
Thursday	5-4	
Friday	0-1	
Saturday	2-2	2-2
Sunday	99-76	0-2
Monday	7-3	
Tuesday	1-0	
Against own division	44-36	0-1
Against AFC	82-66	2-4
Against NFC	32-20	
Overtime games	8-8	1-0
In primetime	14-12	
Temperature 80+	8-6	
Temperature <40	10-11	1-2
Titans score 20 points	94-35	2-0
Titans score 30 points	39-6	1-0
Titans allow <20 points	73-15	1-2
Titans allow <10 points	17-0	
Titans net 300 yards	84-51	1-3
Opponents net <300 yar	ds 54-13	1-2
Titans commit 0 turnover	s 39-13	
Titans force 2 turnovers	71-26	

WINNING AT HOME

Since the 2016 season, the Titans have been one of the NFL's most successful teams at home. From 2016 through 2023, their 40-25 record at home is tied for the league's 12th-best mark.

Highest winning percentage in home games (regular season) since 2016:

Tea	m	Wins	Losses	Ties	Win Pct
1.	Kansas City Chiefs	48	17	0	.738
2.	Green Bay Packers	46	17	1	.727
3.	Dallas Cowboys	46	18	0	.719
4.	Baltimore Ravens	44	20	0	.688
5.	Buffalo Bills	44	21	0	.677
6.	Pittsburgh Steelers	44	21	1	.674
7.	Philadelphia Eagles	42	21	1	.664
8.	Miami Dolphins	43	22	0	.662
9.	Seattle Seahawks	41	23	0	.641
10.	Minnesota Vikings	41	23	0	.641
11.	New Orleans Saints	40	24	0	.625
12.	Tennessee Titans	40	25	0	.615
	New England Patriots	40	25	0	.615

TITANS/OILERS ALL-TIME RECORD

TennesseeTitans.com/Media

	W	L	Т
Regular Season:	475	500	6
Home	272	217	2
Road	203	283	4
As Titans (1999-present)	208	193	0
As Oilers (1960-1998)	267	307	6
Postseason:	17	23	0
Home	6	7	0
Road	11	15	0
Super Bowl (XXXIV)	0	1	0
As Titans (1999-present)	8	10	0
As Oilers (1960-1998)	9	13	0

All-time playoff appearances by the Oilers/Titans: 1960, 1961, 1962, 1967, 1969, 1978, 1979, 1980, 1987, 1988, 1989, 1990, 1991, 1992, 1993, 1999, 2000, 2002, 2003, 2007, 2008, 2017, 2019, 2020, 2021

All-time division titles by the Oilers/Titans: 1960, 1961, 1962, 1967, 1991, 1993, 2000, 2002, 2008, 2020, 2021

WINNING IN THE AFC SOUTH

Since **Mike Vrabel** arrived as head coach in 2018, the Titans have built the best division record in the AFC South.

Best division winning percentage in the AFC South, 2018-2023:

Team		Wins	Losses	Ties	Win %
1.	Tennessee Titans	19	15	0	.559
2.	Houston Texans	18	15	1	.544
3.	Indianapolis Colts	18	16	1	.529
4.	Jacksonville Jaguars	13	22	0	.371

SEVEN-POINT COMEBACKS UNDER VRABEL

Mike Vrabel's Titans have won eight times after trailing by at least seven points in the fourth quarter, most recently accomplishing the feat after being 14 points down with three minutes remaining in the fourth quarter at Miami on Dec. 11, 2023. Since Vrabel's tenure began in 2018, only the Green Bay Packers have had more fourth-quarter comebacks of seven or more points than the Titans, who are tied with the Pittsburgh Steelers.

Most victories since 2018 after trailing by seven or more points in the fourth quarter:

Tea	m	Wins
1.	Green Bay Packers	9
2.	Tennessee Titans	8
	Pittsburgh Steelers	8
4.	Minnesota Vikings	7
5.	Kansas City Chiefs	6
	Tampa Bay Buccaneers	6
	New York Jets	6
8.	(seven tied)	5

Titans wins from 2018 to 2023 after trailing by seven or more points in the fourth quarter:

		Largest 4th	
Date	Opponent	Quarter Deficit	Final Score
Sept. 30, 2018	Philadelphia	10-17	26-23 (OT)
Dec. 2, 2018	N.Y. Jets	13-22	26-22
Nov. 10, 2019	Kansas City	20-29	35-32
Oct. 18, 2020	Houston	29-36	42-36 (OT)
Nov. 22, 2020	at Baltimore	13-21	30-24 (OT)
Sept. 19, 2021	at Seattle	16-30	33-30 (OT)
Oct. 18, 2021	Buffalo	24-31	34-31
Dec. 11, 2023	at Miami	13-27	28-27



WINNING CLOSE GAMES

Since the beginning of the 2018 season, when **Mike Vrabel** began his tenure as Titans head coach, no NFL team has more wins than the Titans in games decided by three points or less. From 2018 to 2022, they won 16 games by three points or less and had a .640 winning percentage in such contests (16-9).

Most wins in games decided by three points or less, 2018-2023:

Tea	m	W	L	Т	Win%	
1.	Tennessee Titans	18	13	0	.581	
2.	Cleveland Browns	16	10	1	.611	
	Seattle Seahawks	16	10	0	.615	
4.	Green Bay Packers	15	9	1	.620	
	New Orleans Saints	15	10	0	.600	
	Los Angeles Chargers	15	20	0	.429	
7.	Kansas City Chiefs	14	10	0	.583	
	Baltimore Ravens	14	13	0	.519	
	Houston Texans	14	12	1	.537	
10.	Pittsburgh Steelers	13	10	2	.560	
	Las Vegas Raiders	13	12	0	.520	
	Minnesota Vikings	13	13	1	.500	

TITANS ON LONG REST

Since **Mike Vrabel** became the head coach of the Titans in 2018, the Titans are 6-0 following their bye. That includes a Week 8 win over the Atlanta Falcons following the Titans' bye in 2023.

Additionally, the Titans are 4-2 since 2018 on Sundays following a Thursday game the previous week.

Best winning percentage from 2018 to 2023 with nine or more rest days between games (regular season):

Tea	m	Games	Wins	Losses	Ties	Win Pct
1.	Pittsburgh Steelers	12	11	1	0	.917
2.	Tennessee Titans	12	10	2	0	.833
	Baltimore Ravens	12	10	2	0	.833
4.	Buffalo Bills	12	9	3	0	.750
	Atlanta Falcons	12	9	3	0	.750
6.	Indianapolis Colts	11	8	3	0	.727
	New Orleans Saints	11	8	3	0	.727
8.	Dallas Cowboys	14	10	4	0	.714
9.	Kansas City Chiefs	13	9	4	0	.692
10.	Detroit Lions	14	8	5	1	.607

Note: Does not include season openers; nine-day rest period does not include game days





TOP RUSHING OFFENSES SINCE 2018

Since **Mike Vrabel** was hired as head coach in 2018, the Titans have had one of the NFL's most productive rushing offenses. From 2018 through 2022, their 139.9 rushing yards per game ranked second in the NFL behind only the Baltimore Ravens (170.8).

NFL's top-ranked <u>rushing offenses</u> from 2018 to 2023 (yards per game):

Tea	m	Rush Yards Per Game
1.	Baltimore Ravens	169.1
2.	Tennessee Titans	134.9
3.	Cleveland Browns	133.1
4.	Philadelphia Eagles	131.2
5.	San Francisco 49ers	130.9
6.	Buffalo Bills	126.7
7.	Chicago Bears	125.8
	Seattle Seahawks	125.8
9.	Dallas Cowboys	124.2
10.	Indianapolis Colts	123.2

RED ZONE SUCCESS SINCE 2019

During the last five seasons, the Titans have fielded one of the NFL's most efficient offenses in the red zone. From 2019 to 2022, they had 148 touchdowns in 212 possessions inside their opponent's 20-yard line (69.8 percent).

During the 2019 campaign alone, they scored touchdowns on 75.6 percent (34 of 45) of their drives inside the opponent's 20-yard line to lead the league. That was the third-best figure in the NFL since 1991 and the highest since the 2013 Denver Broncos (76.1 percent).

In 2022, the Titans ranked sixth in the NFL with a red-zone efficiency of 64.3 percent. They scored 27 touchdowns on 42 drives inside the 20.

Top red zone offenses (touchdown percentage) from 2019-2023:

Tea	m	RZ Drives	Touchdowns	TD Pct.
1.	Tennessee Titans	256	168	65.6%
2.	Philadelphia Eagles	276	175	63.4%
3.	Buffalo Bills	302	187	61.9%
4.	Minnesota Vikings	279	172	61.6%
5.	Green Bay Packers	290	178	61.4%
	Detroit Lions	264	162	61.4%
7.	San Francisco 49ers	292	179	61.3%
8.	Tampa Bay Buccanee	rs 278	170	61.2%
9.	Kansas City Chiefs	306	186	60.8%
10.	Cleveland Browns	254	154	60.6%

GOAL-TO-GO SINCE 2019

Page 38

From 2019 through 2022, the Titans were the most efficient NFL team in scoring in goal-to-go situations. Over that time period, they reached the end zone 97 times in 107 total goal-to-go possessions (90.7 percent).

In 2022, they led the NFL in the category for the fourth consecutive season, crossing the goal line 15 times in 16 opportunities for a rate of 93.8 percent.

Since 2000, the Titans own the best two single-season goal-to-go percentages in the NFL. The 2020 squad established the best mark in that period with a 94.1 percentage (32 of 34), followed by their 2022 effort.

Best goal-to-go touchdown efficiency from 2019-2023:

Tea	m	Poss	TD	Pct
1.	Tennessee Titans	126	109	86.5%
2.	Seattle Seahawks	125	97	77.6%
	Green Bay Packers	147	114	77.6%
4.	Philadelphia Eagles	169	130	76.9%
5.	Detroit Lions	148	113	76.4%
6.	Kansas City Chiefs	181	138	76.2%
	New York Giants	101	77	76.2%
8.	Tampa Bay Buccaneers	175	133	76.0%
9.	Buffalo Bills	157	119	75.8%
10.	Cleveland Browns	136	103	75.7%

RUSHING DEFENSE SINCE 2021

Since the beginning of the 2021 season, the Titans have had one of the NFL's stingiest defenses against the run.

In 2022, the Titans led the NFL in rushing defense for the first time since 2003. They allowed only 1,307 total rushing yards in 17 games for a league-best average of 76.9 yards per contest.

In 2021, the Titans placed second in the NFL in rushing defense. Their opponents rushed for an average of 84.6 yards per contest. Only the Baltimore Ravens (84.5) defense allowed fewer yards on the ground.

From 2021 through 2022, the Titans allowed a total of two individual 100-yard rushers—one each season. In 2021, they did not allow a 100-yard individual rushing performance after Jacksonville's **James Robinson** had 149 rushing yards in Week 5 (Oct. 10). In 2022, the New York Giants' **Saquon Barkley** opened the campaign with 164 rushing yards against the Titans, marking the first and only 100-yard game of the season by a Titans opponent.

Top rushing defenses from 2021 to 2023 (yards per game):

Tear	m	Opp Rush Yards	Per Game
1.	Tennessee Titans	4,383	89.4
2.	San Francisco 49ers	4,435	90.5
3.	Baltimore Ravens	4,553	92.9
4.	Miami Dolphins	4,980	101.6
5.	Tampa Bay Buccaneers	5,006	102.2
6.	New England Patriots	5,168	105.5
7.	Los Angeles Rams	5,296	108.1
8.	Buffalo Bills	5,208	108.5
9.	Philadelphia Eagles	5,330	108.8
10.	Cincinnati Bengals	5,357	111.6



GAME PREVIEW

TennesseeTitans.com/Media

THIRD-DOWN DEFENSE SINCE 2021

The Titans have fielded one of the NFL's best third-down defenses since the start of the 2021 season

The Titans placed third in third-down defense in 2022. Opponents converted 77 of 225 attempts for a rate of 34.2 percent. Only the Washington Commanders (31.9) and Denver Broncos (34.1) were better.

They concluded 2021 ranked sixth on third down, allowing opponents to convert on 77 of their 210 chances for a rate of 36.7 percent. Over the final month of the 2021 campaign (Weeks 15-18), the Titans ranked third in the NFL by allowing opponents to convert only 28.6 percent on third down (12 of 42).

Top third-down defenses from 2021 to 2023:

Tea	m	Att	Conv	Pct	
1.	Baltimore Ravens	630	222	35.2%	
2.	Buffalo Bills	617	219	35.5%	
3.	Cleveland Browns	636	229	36.0%	
4.	Tennessee Titans	641	232	36.2%	
5.	Dallas Cowboys	642	236	36.8%	
6.	New York Giants	626	235	37.5%	
7.	Denver Broncos	623	234	37.6%	
8.	New England Patriots	659	250	37.9%	
	New Orleans Saints	680	258	37.9%	
10.	Kansas City Chiefs	610	233	38.2%	

RED-ZONE DEFENSE IN 2023

With opposing offenses in the red zone, the Titans defense has been among the NFL's stingiest units during the 2023 season.

Since the beginning of the season, the Titans defense is allowing opponents to score touchdowns on 38.2 percent of drives inside the 20. That is the second-best defensive rate in the NFL.

Top red-zone defenses (touchdown percentage) in 2023:

Tea	m	Opp. RZ Drives	Opp. Touchdowns	Opp. TD Pct.
1.	Atlanta Falcons	42	16	38.1%
2.	Tennessee Titans	55	21	38.2%
3.	Baltimore Ravens	44	17	38.6%
4.	Tampa Bay Buccaneers	51	22	43.1%
5.	Pittsburgh Steelers	46	21	45.7%
6.	New York Jets	43	21	48.8%
7.	New England Patriots	45	22	48.9%
8.	San Francisco 49ers	39	20	51.3%
9.	Buffalo Bills	46	24	52.2%
10.	New Orleans Saints	44	23	52.3%



KEY NUMBERS

6

Consecutive seasons by Derrick Henry with at least 1,000 scrimmage yards and 10 rushing touchdowns. He joined LaDainian Tomlinson (eight seasons) and Adrian Peterson (seven) as the NFL's only players to record such a streak.

11.5

Sacks by Denico Autry in 2023. He already has a career high and owns the franchise's 11th double-digit sack season in its "Titans era" (1999-present) and the first since Harold Landry III in 2021 (12).

12.19

Average yards per completion by Will Levis in 2023. He ranks third in the NFL among qualifiers.

20.1

Yards per reception by Chris Moore in 2023. He ranks first in the NFL in receiving average among all players with at least 15 catches.

25

Seasons the franchise has played as the Tennessee Titans, including 2023, since changing the team name and opening Nissan Stadium in 1999.

40.5

Career sacks by outside linebacker Harold Landry III, who passed Kyle Vanden Bosch (38.5) for 11th place on the franchise's all-time career sack list.

55

Total wins, including playoffs, by Titans head coach Mike Vrabel, who is in his sixth season with the franchise. He passed Jack Pardee (44-35) for the third-highest win total in franchise history.

78

Consecutive field goals made by Nick Folk on attempts from less than 40 yards. In Week 9, he broke Justin Tucker's mark for the NFL's all-time longest such streak (70).

Career rushing touchdowns by Derrick Henry, who in Week 14 moved into sole possession of 15th place in NFL history.

160

Consecutive games to begin his career with at least one reception by **DeAndre Hopkins**

252

Receiving yards from Week 12 to Week 16 by Chig Okonkwo, who ranked eighth among all NFL tight ends during that span.

743

Scrimmage yards by Tyjae Spears, who ranks fourth in 2023 among rookie running backs.

914

NFL-leading number of receptions by **DeAndre Hopkins** since 2013. Since then he also leads the league in receiving yards (12,237) and receptions for first downs (637), and he is third in receiving touchdowns (77).

9,307

Career rushing yards by Derrick Henry, who in Week 4 moved past Earl Campbell (8,574) and into second place on the franchise's all-time rushing list behind only Eddie George (10,009). Henry ranks 37th in NFL history in career rushing yards.



TennesseeTitans.com/Media

TITANS QUARTERBACKS


No.	Name	Ht	Wt	Exp	College
8	Levis, Will	6-4	229	R	Kentucky
17	Tannehill, Ryan	6-4	217	12	Texas A&M
7	Willis, Malik	6-1	219	2	Liberty

#17 • QB RYAN TANNEHILL

6-4, 207, 12th Year (5th with Titans), Texas A&M Click for complete bio

Quarterback **Ryan Tannehill** is in his 12th NFL season and his fifth campaign with the Titans in 2023

During his first four seasons in Tennessee, Tannehill built a 36-19 record as a starting quarterback and led the team to the postseason three times (2019 to 2021), becoming the franchise's



first starting quarterback since **Warren Moon** (1987 to 1993) to direct his team to the playoffs in at least three consecutive seasons. After appearing in the AFC championship game as a wild card team in 2019, the Titans won consecutive division titles in 2020 and 2021, a first for the franchise since the Oilers took the first three AFL Eastern Division titles from 1960 to 1962.

Tannehill's 36 wins as a starting quarterback at the end of the 2022 season ranked fifth in franchise history and were more than any other player in team annals in his first four years with the club. His win total trailed only that of **Steve McNair** (76), Moon (70), **Dan Pastorini** (53) and **George Blanda** (44).

At the conclusion of 2022, Tannehill ranked among the franchise career leaders in several categories: first in passer rating (100.5), first in completion percentage (66.9), sixth in passing yards (12,831), fifth in passing touchdowns (89), sixth in passing attempts (1,623) and sixth in completions (1,085).

Since the week of Tannehill's first start in a Titans uniform (Oct. 20, 2019) through the conclusion of 2022, Tannehill's 100.7 passer rating ranked fourth in the NFL behind only **Aaron Rodgers** (106.0), **Patrick Mahomes** (103.3) and **Jimmy Garoppolo** (100.8).

Tannehill started every game from Week 7 of the 2019 campaign through the sixth game of 2022. His 49 consecutive starts in the regular season broke McNair's record (2001-03) for the most in franchise history by a starting quarterback.

In 2021, he placed third on the franchise's single-season passing charts in attempts (531), completions (357) and completion percentage (67.2), and he ranked fourth with 3,734 passing yards. He became the only quarterback other than Moon (1989–1991) to record multiple seasons with at least 3,500 passing yards with the franchise. Additionally, he rushed for 270 yards, and his seven rushing touchdowns ranked second among NFL signal callers behind **Jalen Hurts'** 10. Tannehill was the first quarterback in franchise annals with at least seven rushing touchdowns in back-to-back seasons.

After receiving a multi-year contract extension during the 2020 offseason, Tannehill responded with 16 starts for the first time since 2015 and produced one of the best seasons of any quarterback in franchise history. A Titans team captain for the first time, his statistics finished in the top five of several of the organization's single-season record lists, including 40 total touchdowns (first), a 106.5 passer rating (second), 3,819 passing yards (third), 33 touchdown passes (tied for second), 65.5 completion percentage (fourth) and 7.9 yards per attempt (tied for fifth). Tannehill became the fourth player in NFL history with a passer rating of at least 106.0 in consecutive seasons, joining **Drew Brees** (2018-20), **Russell Wilson** (2018-19) and Rodgers (2011-12).

Also in 2020, Tannehill and Buffalo's **Josh Allen** became the fourth and fifth quarterbacks in NFL history with at least 3,800 passing yards, 33 passing touchdowns and seven rushing touchdowns in the same season. Only **Cam Newton** (2015), **Daunte Culpepper** (2000) and **Steve Young** (1994) had done so previously.

In 2019, Tannehill set single-season franchise records and led the NFL with a 117.5 passer rating and a passing average of 9.6 yards per

attempt. His passer rating was the fourth-highest figure in NFL history among qualifiers. Additionally, he set a club record and placed third in the NFL with a 70.3 completion percentage.

Tannehill was named AFC Offensive Player of the Month for December 2019 and was named to his first career Pro Bowl. He also won the Associated Press Comeback Player of the Year Award.

Originally a first-round selection (eighth overall) by the Miami Dolphins in the 2012 NFL Draft, Tannehill was acquired by the Titans in a trade with the Dolphins on March 15, 2019. The Titans sent a 2019 seventh-round pick and a 2020 fourth-round selection to Miami in exchange for Tannehill and a 2019 sixth-rounder.

Over his seven seasons in Miami, he started 88 games, threw for 20,434 yards and 123 touchdowns, and rushed for 1,210 yards and six scores. When he left Miami, he ranked second in franchise history behind **Chad Pennington** in both career completion percentage (62.8) and career passer rating (87.0). He authored 13 game-winning drives for the Dolphins.

From 2012 through 2015, Tannehill's passing yardage total—15,460 yards—was the third highest mark in NFL history for a player's first four seasons, behind only **Peyton Manning** and **Dan Marino**. Tannehill's two 4,000-yard passing seasons (2015 and 2014) were the only ones recorded by a Dolphins quarterback other than Marino (six times). The Dolphins reached the playoffs in 2016, breaking an eight-year postseason drought.

A native of Big Spring, Texas, Tannehill attended Texas A&M, where he earned honorable mention All-America honors as a senior. He played both quarterback and wide receiver, passing for 5,450 yards and 42 touchdowns and adding 112 receptions for 1,596 yards and 10 scores.

2023 Game Notes:

- > At New Orleans (9/10), completed 16 of 34 passes for 198 yards with three interceptions and added three rushing attempts for five yards. In the second quarter, he completed a screen pass to Derrick Henry for a 46-yard gain.
- > Against the Los Angeles Chargers (9/17), completed 20 of 24 passes for 246 yards and one touchdown. He set a new career high and ranked fourth in franchise history in single-game completion percentage (minimum 20 attempts) with a rate of 83.3 percent. In leading an overtime win, he was credited with his 27th career game-winning drive (14th with the Titans), including the regular season and postseason. His 123.3 passer rating against the Chargers gave him 23 career games with a passer rating of 120.0 or better (minimum 20 attempts). He registered the 16th game of his career in which he completed at least one touchdown pass and rushed for at least one touchdown. In the second quarter, he completed a 70yard pass to Treylon Burks for the ninth-longest pass of his career and the team's longest completion since Tannehill and Corey Davis connected for a 75-yard touchdown against Detroit on Dec. 20, 2020. In the third quarter, he rushed for a 12-yard touchdown, his first of the season and the 27th rushing touchdown of his career. He completed a 49-yard pass to Chris Moore in the fourth quarter to help set up his four-yard touchdown pass to Nick Westbrook-Ikhine. During the contest, he surpassed Marcus Mariota (1,110 completions) for fourth place on the franchise's all-time completions list and also eclipsed Mariota (13,207 passing yards) for fifth place on the franchise's all-time passing yards list.



Tannehill	Tannehill's Career Regular Season Statistics (2012-18 with Miami):																			
					F	Passing											R	ushing		
Year	G	S	Att	Cmp	Pct	Yds	Yd/Att	TD	TD%	Int	Int%	Lg	Sack	Lost	Rate	Att	Yds	Avg	Lg	TD
2012	16	16	484	282	58.3	3,294	6.8	12	2.5	13	2.7	80	35	234	76.1	49	211	4.3	31	2
2013	16	16	588	355	60.4	3,913	6.7	24	4.1	17	2.9	67	58	399	81.7	40	238	6.0	48	1
2014	16	16	590	392	66.4	4,045	6.9	27	4.6	12	2.0	50	46	337	92.8	56	311	5.6	40	1
2015	16	16	586	363	61.9	4,208	7.2	24	4.1	12	2.0	54	45	420	88.7	32	141	4.4	28	1
2016	13	13	389	261	67.1	2,995	7.7	19	4.9	12	3.1	74	29	216	93.5	39	164	4.2	18	1
2017	0	0						li	njured F	Reserv	/e									
2018	11	11	274	176	64.2	1,979	7.2	17	6.2	9	3.3	75	35	279	92.7	32	145	4.5	20	0
2019	12	10	286	201	70.3	2,742	9.6	22	7.7	6	2.1	91	31	212	117.5	43	185	4.3	25	4
2020	16	16	481	315	65.5	3,819	7.9	33	6.9	7	1.5	75	24	173	106.5	43	266	6.2	45	7
2021	17	17	531	357	67.2	3,734	7.0	21	4.0	14	2.6	57t	47	327	89.6	55	270	4.9	28	7
2022	12	12	325	212	65.2	2,536	7.8	13	4.0	6	1.8	69	33	238	94.6	34	98	2.9	17	2
2023	8	7	184	116	63.0	1,280	7.0	2	1.1	6	3.3	70	25	174	73.6	14	77	5.5	23	1
Totals	153	150	4,718	3,030	64.2	34,545	7.3	214	4.5	114	2.4	91t	408	3,009	91.2	437	2,106	4.8	48	27

Tannehill's Career Postseason Statistics:

					P	assing										I	R	ushing		
Year	G	S	Att	Cmp	Pct	Yds	Yd/Att	TD	TD%	Int	Int%	Lg	Sack	Lost	Rate	Att	Yds	Avg	Lg	TD
2016	0	0	0	0	-	0	-	0	-	0	-	-	0	0	-	0	0	-	-	0
2019	3	3	60	36	60.0	369	6.2	5	8.3	1	1.7	45	5	40	98.5	13	35	2.7	9	1
2020	1	1	26	18	69.2	165	6.3	1	3.8	1	3.8	35	1	7	83.0	2	6	3.0	4	0
2021	1	1	24	15	62.5	220	9.2	1	4.2	3	12.5	41	1	7	66.7	3	12	4.0	8	0
Totals	5	5	110	69	62.7	754	6.9	7	6.4	5	4.5	45t	7	54	85.2	18	53	2.9	9	1

Tannehill's Regular Season Single-Game Highs:

Attempts - 58 at N.Y. Jets (11/29/15)

Completions - 35 (Twice, last vs. Houston, 11/21/21)

Passing Yards - 431 at Arizona (9/30/12)

Touchdown Passes - 4 (Five times, last at Houston, 1/9/22)

Long Completion - 91t at Oakland (12/8/19)

Completion Percentage - 83.3 vs. L.A. Chargers (9/17/23)

Passer Rating - 155.3 vs. Oakland (9/23/18)

Rushing Attempts - 8 (Twice, last at N.Y. Jets, 9/16/18)

Rushing Yards - 56 (Twice, last vs. Indianapolis, 9/26/21)

Long Rush - 48 at Pittsburgh (12/8/13)

Rushing Touchdowns - 2 (Three times, last at Houston, 1/3/21)

Tannehill's Playoff Single-Game Highs:

Attempts - 31 at Kansas City (1/19/20)

Completions - 21 at Kansas City (1/19/20)

Passing Yards - 220 vs. Cincinnati (1/22/22)

Touchdown Passes - 2 (Twice, last at Kansas City, 1/19/20)

Long Completion - 45t at Baltimore (1/11/20)

Completion Percentage - 69.2 vs. Baltimore (1/10/21)

Passer Rating - 108.1 at Kansas City (1/19/20)

Rushing Attempts - 6 at Baltimore (1/11/20)

Rushing Yards - 13 at Baltimore (1/11/20)

Long Rush - 9 at Baltimore (1/11/20)

Rushing Touchdowns - 1 at Baltimore (1/11/20)

- > At Cleveland (9/24), completed 13 of 25 passes for 104 yards. During a two-minute drive near the end of the first half, he completed a 26-yard pass to DeAndre Hopkins to convert a third down and a 33-yard pass to Chris Moore to convert a fourth down.
- ➤ Against Cincinnati (10/1), completed 18 of 25 passes for 240 yards with one touchdown and one interception for a 98.8 passer rating. He also rushed for 11 yards on six attempts. On three consecutive plays in the second quarter, he completed a 38-yard pass to DeAndre Hopkins to convert a third down, a 24-yard pass to Josh Whyle and a 13-yard touchdown pass to Nick Westbrook-Ikhine. He added a 44-yard pass to Chris Moore in the second quarter. It was the 51st game of his career with a passer rating of at least 98.0 (minimum 20 attempts).
- ➤ At Indianapolis (10/8), appeared in his 150th career game (regular season) and completed 23 of 34 passes for 264 yards. He helped convert a third-and-one with a 21-yard pass to Trevon Wesco in the first quarter. In the third quarter, he completed consecutive passes to DeAndre Hopkins of 16 yards and 36 yards, leading to a Titans touchdown on the next play. He became the seventh active NFL quarterback to reach 3,000 career completions, joining Aaron Rodgers, Matthew Stafford, Russell Wilson, Andy Dalton, Kirk Cousins and Derek Carr.
- ➤ Against Baltimore (10/15), completed eight of 16 passes for 76 yards before exiting in the fourth quarter with an injury. He surpassed Marcus Mariota (1,765) for fifth place on the franchise's all-time passing attempts list, trailing only Warren Moon (4,546), Steve McNair (3,871), George Blanda (2,784) and Dan Pastorini (2,768).
- > Against Atlanta (10/29) and at Pittsburgh (11/2), he was inactive with an ankle injury.
- > At Tampa Bay (11/12), he was the inactive/third quarterback.
- > Against Seattle (12/24), started for the first time since Oct. 15 against Baltimore and completed 18 of 26 passes for 152 yards (84.1 passer rating). He rushed for 37 yards on two attempts, including a 23-yard run in the second quarter to convert a third-and-11, leading to a Titans field goal.

ALL-TIME FRANCHISE PASSING LEADERS

Ryan Tannehill now ranks among the Titans/Oilers career passing leaders in several categories. He owns the franchise's top passer rating and top completion percentage among all qualifiers (minimum 1,500 attempts).

Franchise career passer rating leaders (min. 1,500 attempts):

Play	er	Years	Passer Rating	
1.	Ryan Tannehill	2019-2023	97.8	
2.	Marcus Mariota	2015-2019	89.6	
3.	Steve McNair	1995-2005	83.3	
4.	Warren Moon	1984-1993	80.4	
5.	George Blanda	1960-1966	62.5	
6.	Dan Pastorini	1971–1979	61.0	

Franchise career completion percentage leaders (min. 1,500 attempts):

Pla	yer	Years	Completion %	
1.	Ryan Tannehill	2019-2023	66.5	
2.	Marcus Mariota	2015-2019	62.9	
3.	Steve McNair	1995-2005	59.5	
4.	Warren Moon	1984-1993	57.9	
5.	Dan Pastorini	1971-1979	51.5	
6.	George Blanda	1960-1966	48.4	
	•			





Franchise career passing yardage leaders:

TennesseeTitans.com/Media

Pla	yer	Years	Passing Yards
1.	Warren Moon	1984-1993	33,685
2.	Steve McNair	1995-2005	27,141
3.	George Blanda	1960-1966	19,149
4.	Dan Pastorini	1971-1979	16,846
5.	Ryan Tannehill	2019-2023	14,111
6.	Marcus Mariota	2015-2019	13,207

Franchise career passing touchdown leaders:

Pla	yer	Years	Passing TDs
1.	Warren Moon	1984-1993	196
2.	George Blanda	1960-1966	165
3.	Steve McNair	1995-2005	156
4.	Dan Pastorini	1971-1979	96
5.	Ryan Tannehill	2019-2023	91
6.	Marcus Mariota	2015-2019	76

Franchise career completion leaders:

Player		Years	Completions	
1.	Warren Moon	1984-1993	2,632	
2.	Steve McNair	1995-2005	2,305	
3.	Dan Pastorini	1971–1979	1,426	
4.	Ryan Tannehill	2019-2023	1,201	
5.	Marcus Mariota	2015-2019	1,110	
6.	Vince Young	2006–2010	689	

A NEW START

From the time of Ryan Tannehill's first start with the Titans, which took place Oct. 20, 2019 against the Los Angeles Chargers, through the end of the 2022 campaign, he was one of the NFL's passing leaders in several categories. In that span, his 100.7 passer rating ranked fourth in the NFL behind only Aaron Rodgers (106.0), Patrick Mahomes (103.3) and Jimmy Garoppolo (100.8).

Highest passer rating among active players from Ryan Tannehill's first start with the Titans in Week 7 of 2019 through 2022 (minimum 14 attempts per team game):

Play	yer	Att	Cmp	Pct	Yds	TD	Int	Rating
1.	Aaron Rodgers	1,949	1,304	66.9%	14,521	129	23	106.0
2.	Patrick Mahomes	2,148	1,433	66.7%	16,756	128	35	103.3
3.	Jimmy Garoppolo	1,219	829	68.0%	10,158	63	29	100.8
4.	Ryan Tannehill	1,607	1,072	66.7%	12,687	89	32	100.7
	Kirk Cousins	2,009	1,344	66.9%	15,262	114	37	100.7
6.	Deshaun Watson	1,008	674	66.9%	8,133	54	21	100.6
7.	Joe Burrow	1,530	1,044	68.2%	11,774	82	31	100.4
8.	Dak Prescott	1,597	1,063	66.6%	12,183	88	34	98.8
9.	Matthew Stafford	1,550	1,030	66.5%	12,169	87	38	98.7
10.	Lamar Jackson	1,290	829	64.3%	9,501	84	30	98.3

RYAN TANNEHILL'S STARTING RECORD WHEN ...

Page 42

	Regular Season			Playoff
Record When Tannehill	2023	2019-23	Career	Career
Starts at quarterback	2-5	38-24	80-70	2-3
Starts vs. division opponents	0-1	15-5	28-24	0-0
Passes for 300 or more yards	0-0	6-3	12-13	0-0
Completes 1 or more TD passes	2-0	33-15	70-46	2-3
Completes 2 or more TD passes	0-0	22-7	49-19	1-1
Completes 3 or more TD passes	0-0	9-2	20-5	0-0
Starts and passes for no INTs	1-2	25-9	50-24	1-1
Completes 70.0% of his passes	2-0	21-1	40-6	0-0
Has a passer rating of 80.0+	2-1	35-13	72-33	1-1
Has a passer rating of 90.0+	2-0	33-9	65-17	1-1
Has a passer rating of 100.0+	1-0	25-4	43-8	1-1
Sacked 0 times	0-0	4-0	7-3	0-0
Rushes for 1 or more TDs		12-6	14-10	1-0
Rushes for 2 or more TDs	0-0	3-0	3-0	0-0
Rushes and Passes for 1 TD	1-0	10-4	11-5	1-0

QB WINNING PERCENTAGE SINCE 2019

Since the time he took over as the starting quarterback for the Titans in Week 7 of the 2019 season, Ryan Tannehill built one of the NFL's best records. From 2019 through 2022, his .655 winning percentage ranked eighth in the NFL among all signal callers with at least 25 starts during that

Highest winning percentage by starting quarterbacks from 2019 to 2023 (minimum 35 starts):

Quarterback		Starts	W	L	Т	Win Pct.
1.	Patrick Mahomes	78	60	18	0	.769
2.	Lamar Jackson	69	51	18	0	.739
3.	Aaron Rodgers	66	48	18	0	.727
4.	Josh Allen	80	56	24	0	.700
5.	Jalen Hurts	49	34	15	0	.694
6.	Tom Brady	66	44	22	0	.667
7.	Jimmy Garoppolo	53	35	18	0	.660
8.	Tua Tagovailoa	49	32	17	0	.653
9.	Ryan Tannehill	62	38	24	0	.613
10.	Dak Prescott	64	39	25	0	.609

QB WINS, FIRST FOUR SEASONS

In 2022, Titans quarterback Ryan Tannehill improved to 36-19 as a starter since he was traded from the Dolphins to the Titans in 2019.

Tannehill is off to arguably the best beginning to any quarterback's tenure in franchise history. He has more regular season wins-36-than any other starting signal caller in franchise history over the player's first four years with the club, surpassing George Blanda, who won 34 regular season starts for the Oilers from 1960 to 1963.

Tannehill moved past Vince Young (30 wins) for fifth place on the team's all-time wins list for starting quarterbacks. He trails only Steve McNair (76), Warren Moon (70), Dan Pastorini (53) and Blanda (44).

Most wins by a starting quarterback in his first four regular seasons with the Titans/Oilers franchise:

			V	viiis iii .	••		
rterback	Years 1-4	Year 1	Year 2	Year 3	Year 4	Total	
Ryan Tannehill	2019-2022	7	11	12	6	36	
George Blanda	1960-1963	8	9	11	6	34	
Marcus Mariota	2015-2018	3	8	9	7	27	
Vince Young	2006-2009	8	9	1	8	26	
Steve McNair	1995-1998	2	2	8	8	20	
Warren Moon	1984-1987	3	4	5	7	19	
	Ryan Tannehill George Blanda Marcus Mariota Vince Young Steve McNair	Ryan Tannehill 2019-2022 George Blanda 1960-1963 Marcus Mariota 2015-2018 Vince Young 2006-2009 Steve McNair 1995-1998	Ryan Tannehill 2019-2022 7 George Blanda 1960-1963 8 Marcus Mariota 2015-2018 3 Vince Young 2006-2009 8 Steve McNair 1995-1998 2	Interback Years 1-4 Year 1 Year 2 Ryan Tannehill 2019-2022 7 11 George Blanda 1960-1963 8 9 Marcus Mariota 2015-2018 3 8 Vince Young 2006-2009 8 9 Steve McNair 1995-1998 2 2	Interback Years 1-4 Year 1 Year 2 Year 3 Ryan Tannehill 2019-2022 7 11 12 George Blanda 1960-1963 8 9 11 Marcus Mariota 2015-2018 3 8 9 Vince Young 2006-2009 8 9 1 Steve McNair 1995-1998 2 2 8	Ryan Tannehill 2019-2022 7 11 12 6 George Blanda 1960-1963 8 9 11 6 Marcus Mariota 2015-2018 3 8 9 7 Vince Young 2006-2009 8 9 1 8 Steve McNair 1995-1998 2 2 8 8	Interback Year 1-4 Year 1 Year 2 Year 3 Year 4 Total Ryan Tannehill 2019-2022 7 11 12 6 36 George Blanda 1960-1963 8 9 11 6 34 Marcus Mariota 2015-2018 3 8 9 7 27 Vince Young 2006-2009 8 9 1 8 26 Steve McNair 1995-1998 2 2 8 8 20

TennesseeTitans.com/Media

2020 NFL PASSING LEADERS

Ryan Tannehill finished among the 2020 NFL passing leaders in several categories.

Highest passer rating in 2020 (qualifiers only):

Player		Team	Passer Rating
1.	Aaron Rodgers	Green Bay Packers	121.5
2.	Deshaun Watson	Houston Texans	112.4
3.	Patrick Mahomes	Kansas City Chiefs	108.2
4.	Josh Allen	Buffalo Bills	107.2
5.	Ryan Tannehill	Tennessee Titans	106.5
6.	Drew Brees	New Orleans Saints	106.4
7.	Russell Wilson	Seattle Seahawks	105.1
8.	Kirk Cousins	Minnesota Vikings	105.0
9.	Tom Brady	Tampa Bay Buccane	ers 102.2
10.	Derek Carr	Las Vegas Raiders	101.4

Most touchdown passes in 2020:

Player		Team	TD Passes
1.	Aaron Rodgers	Green Bay Packers	48
2.	Russell Wilson	Seattle Seahawks	40
	Tom Brady	Tampa Bay Buccaneer	rs 40
4.	Patrick Mahomes	Kansas City Chiefs	38
5.	Josh Allen	Buffalo Bills	37
6.	Kirk Cousins	Minnesota Vikings	35
7.	Ryan Tannehill	Tennessee Titans	33
	Deshaun Watson	Houston Texans	33
	Ben Roethlisberger	Pittsburgh Steelers	33
10.	Justin Herbert	Los Angeles Chargers	31

Highest passing average in 2020 (yards per attempt):

Pla	yer	Team	Yards/Att	
1.	Deshaun Watson	Houston Texans	8.9	
2.	Kirk Cousins	Minnesota Vikings	8.3	
3.	Aaron Rodgers	Green Bay Packers	8.2	
4.	Patrick Mahomes	Kansas City Chiefs	8.1	
5.	Josh Allen	Buffalo Bills	7.9	
	Ryan Tannehill	Tennessee Titans	7.9	
	Derek Carr	Las Vegas Raiders	7.9	
8.	Ryan Fitzpatrick	Miami Dolphins	7.8	
9.	Matthew Stafford	Detroit Lions	7.7	
	Philip Rivers	Indianapolis Colts	7.7	

Highest touchdown-to-interception ratio in 2020:

Player		Team	TDs per INT
1.	Aaron Rodgers	Green Bay Packers	9.60
2.	Patrick Mahomes	Kansas City Chiefs	6.33
3.	Ryan Tannehill	Tennessee Titans	4.71
	Deshaun Watson	Houston Texans	4.71
5.	Drew Brees	New Orleans Saints	4.00
6.	Josh Allen	Buffalo Bills	3.70
7.	Tom Brady	Tampa Bay Buccaneer	rs 3.33
8.	Ben Roethlisberger	Pittsburgh Steelers	3.30
9.	Baker Mayfield	Cleveland Browns	3.25
10.	Gardner Minshew	Jacksonville Jaguars	3.20

SINGLE-SEASON FRANCHISE RECORDS

Ryan Tannehill has enjoyed one of the finest three-year statistical runs of any quarterback in Titans/Oilers franchise history. His performances have ranked among the franchise greats in several passing categories, including his 3,734 passing yards in 2021 (fourth in franchise history) and 67.2 completion percentage (third).

In 2019, Tannehill's passer rating of 117.5 ranked first in the NFL and was one of three major single-season passing records he set for the franchise. He also established new benchmarks for completion percentage (70.3) and passing average (9.6).

Single-season <u>passing yardage</u> leaders, franchise history:

Pla	yer	Season	Pass Yards	
1.	Warren Moon	1991	4,690	
2.	Warren Moon	1990	4,689	
3.	Ryan Tannehill	2020	3,819	
4.	Ryan Tannehill	2021	3,734	
5.	Warren Moon	1989	3,631	

Single-season touchdown pass leaders, franchise history:

Player		Season	TD Passes	
1.	George Blanda	1961	36	
2.	Ryan Tannehill	2020	33	
	Warren Moon	1990	33	
4.	George Blanda	1962	27	
5.	Marcus Mariota	2016	26	

Single-season passer rating leaders, franchise history:

Play	er	Season	Rating	
1.	Ryan Tannehill	2019	117.5	
2.	Ryan Tannehill	2020	106.5	
3.	Steve McNair	2003	100.4	
4.	Warren Moon	1990	96.8	
5.	Marcus Mariota	2016	95.6	

Single-season completion percentage leaders, franchise history:

Player		Season	Comp Pct	
1.	Ryan Tannehill	2019	70.3	
2.	Marcus Mariota	2018	68.9	
3.	Ryan Tannehill	2021	67.2	
4.	Cody Carlson	1992	65.6	
5.	Ryan Tannehill	2020	65.5	

Single-season <u>passing average</u> leaders (yards per attempt), franchise history:

Player		Season	Yards/Att	
1.	Ryan Tannehill	2019	9.6	
2.	George Blanda	1961	9.2	
3.	Steve McNair	2003	8.0	
	Warren Moon	1990	8.0	
5.	Ryan Tannehill	2020	7.9	
	Warren Moon	1988	7.9	

Single-season <u>combined passing and rushing touchdown</u> leaders, franchise history:

yer	Season	Pass + Rush TD	
Ryan Tannehill	2020	40	
George Blanda	1961	36	
Warren Moon	1990	35	
Ryan Tannehill	2021	28	
Steve McNair	2003	28	
Marcus Mariota	2016	28	
George Blanda	1960	28	
	Ryan Tannehill George Blanda Warren Moon Ryan Tannehill Steve McNair Marcus Mariota	Ryan Tannehill 2020 George Blanda 1961 Warren Moon 1990 Ryan Tannehill 2021 Steve McNair 2003 Marcus Mariota 2016	Ryan Tannehill 2020 40 George Blanda 1961 36 Warren Moon 1990 35 Ryan Tannehill 2021 28 Steve McNair 2003 28 Marcus Mariota 2016 28

TANNEHILL'S CAREER 300-YARD PASSING GAMES

TennesseeTitans.com/Media

Date	Орр	W/L	Att	Cmp	Pct	Yds	TD	Int	Rtg
9/30/12	at Arizona	L	41	26	63.4	431	1	2	86.5
12/21/14	Minnesota	W	47	35	74.5	396	4	1	118.7
12/8/19	at Oakland	W	27	21	77.8	391	3	1	140.4
12/6/20	Cleveland	L	45	29	64.4	389	3		104.8
9/18/16	at New England	L	45	32	71.1	387	2	2	93.5
10/18/20	Houston	W	41	30	73.2	366	4	1	122.6
9/20/15	at Jacksonville	L	44	30	68.2	359	2	0	108.0
11/29/15	at N.Y. Jets	L	58	33	56.9	351	3		84.8
1/3/16	New England	W	38	25	65.8	350	2	0	112.8
9/19/21	at Seattle	W	40	27	67.5	347	0	0	94.5
12/14/14	at New England	L	47	29	61.7	346	1	2	73.5
11/17/22	at Green Bay	W	27	22	81.5	333	2	- 1	127.3
11/3/19	at Carolina	L	39	27	69.2	331	1	2	82.3
12/1/13	at N.Y. Jets	W	43	28	65.1	331	2	1	94.2
12/27/15	Indianapolis	L	38	26	68.4	329	0	1	84.2
11/21/21	Houston	L	52	35	67.3	323		4	58.4
9/27/20	at Minnesota	W	37	23	62.2	321	0		78.8
9/25/16	Cleveland	W	39	25	64.1	319	3	2	93.9
9/15/13	at Indianapolis	W	34	23	67.6	319		0	107.4
10/20/19	L.A. Chargers	W	29	23	79.3	312	2		120.1
12/15/13	New England	W	37	25	67.6	312	3	0	120.6
11/24/13	Carolina	L	42	28	66.7	310	1	1	86.4
11/8/15	at Buffalo	L	35	26	74.3	307	0	0	100.5
10/6/13	Baltimore	L	40	21	52.5	307	1	0	86.1
10/29/15	at New England	L	44	28	63.6	300	0	2	64.6

TEAM SINGLE-GAME PASSER RATING

On Dec. 20, 2020, **Ryan Tannehill** recorded a 145.8 passer rating against the Detroit Lions. It qualified as the seventh best single-game passer rating in franchise history (minimum 20 attempts) and was Tannehill's second-highest passer rating in a qualifying game (155.3 vs. Oakland on Sept. 23, 2018).

On Sept. 20, 2020, Tannehill posted a 145.7 passer rating against the Jacksonville Jaguars that at the time ranked seventh in team history.

Highest single-game passer ratings in franchise history (min. 20 attempts):

Play	/er	Орр	Date	Att	Cmp	Yds	TD	Int	Rtg
1.	Chris Chandler	at Cin	9/24/95	26	23	352	4	0	158.3
2.	Marcus Mariota	GB	11/13/16	26	19	295	4	0	149.8
3.	Marcus Mariota	Jax	10/27/16	22	18	270	2	0	148.1
4.	Marcus Mariota	at Hou	11/26/18	23	22	303	2	0	147.7
5.	Steve McNair	Hou	10/12/03	27	18	421	3	0	146.8
6.	Warren Moon	at Cle	11/18/90	32	24	322	5	0	146.1
7.	Ryan Tannehill	Det	12/20/20	27	21	273	3	0	145.8
8.	Ryan Tannehill	Jax	9/20/20	24	18	239	4	0	145.7
9.	Warren Moon	Buf	11/26/90	22	16	300	2	0	145.1
10.	Chris Chandler	Den	11/26/95	26	18	280	3	0	143.1



LEADING VETERAN QBS ON NEW TEAMS

In 2019, **Ryan Tannehill** set a new standard for veteran quarterbacks in their first year with a new team. Tannehill, who was acquired in a trade after seven years with the Miami Dolphins, had a passer rating of 117.5. No quarterback has ever finished with a passer rating that high in his first season with a new team after playing at least one year with another team.

Brett Favre held the distinction until 2019. In 2009, Favre's 107.2 passer rating with the Minnesota Vikings became the best figure in league annals by a veteran in his first campaign with a new club.

Highest passer rating in a veteran's first season with a new team (through 2019):

Play	/er	Season	New Team	Former Team	Rating
1.	Ryan Tannehill	2019	Tennessee	Miami	117.5
2.	Brett Favre	2009	Minnesota	N.Y. Jets	107.2
3.	Peyton Manning	2012	Denver	Indianapolis	105.8
4.	Vinny Testaverde	1998	N.Y. Jets	Baltimore	101.6
5.	Kirk Cousins	2018	Minnesota	Washington	99.7
6.	Tyrod Taylor	2015	Buffalo	Baltimore	99.4
7.	Sam Bradford	2016	Minnesota	Philadelphia	99.3
8.	Len Dawson	1962	Dallas Texans	Cleveland	98.3
	Case Keenum	2017	Minnesota	L.A. Rams	98.3
10.	Brian Griese	2004	Tampa Bay	Miami	97.5

SINGLE-SEASON NFL LEADERS

Ryan Tannehill established the fourth-highest single-season passer rating in NFL history in 2019. His 117.5 passer rating is surpassed in league annals by only **Aaron Rodgers**' 122.5 passer rating in 2011, **Peyton Manning's** 121.1 in 2004 and **Nick Foles**' 119.2 in 2013.

Meanwhile, his 9.6-yard passing average tied for eighth in NFL annals.

NFL all-time single-season passer rating leaders (through 2019):

Play	yer	Team	Season	Rating
1.	Aaron Rodgers	Green Bay Packers	2011	122.5
2.	Peyton Manning	Indianapolis Colts	2004	121.1
3.	Nick Foles	Philadelphia Eagles	2013	119.2
4.	Ryan Tannehill	Tennessee Titans	2019	117.5
5.	Tom Brady	New England Patriots	2007	117.2
6.	Matt Ryan	Atlanta Falcons	2016	117.1
7.	Drew Brees	New Orleans Saints	2019	116.3
8.	Drew Brees	New Orleans Saints	2018	115.7
9.	Peyton Manning	Denver Broncos	2013	115.1
10.	Patrick Mahomes	Kansas City Chiefs	2018	113.8

NFL all-time single-season passing average leaders (through 2019):

Player		Team	Season	Yds/Att
1.	Sid Luckman	Chicago Bears	1943	10.9
2.	Otto Graham	Cleveland Browns	1953	10.6
3.	Otto Graham	Cleveland Browns	1947	10.2
4.	Norm Van Brocklin	Los Angeles Rams	1954	10.1
5.	Ed Brown	Chicago Bears	1956	9.9
	Kurt Warner	St. Louis Rams	2000	9.9
7.	Otto Graham	Cleveland Browns	1949	9.8
8.	Chris Chandler	Atlanta Falcons	1998	9.6
	Ryan Fitzpatrick	Tampa Bay Buccaneers	2018	9.6
	Ryan Tannehill	Tennessee Titans	2019	9.6

2019 NFL PASSING LEADERS

Ryan Tannehill led the NFL in 2019 with a 117.5 passer rating and a 9.6-yard passing average. He also placed third in completion percentage (70.3) and second in touchdown percentage (7.7).

Tannehill became the organization's only quarterback other than **Steve McNair** in 2003 to lead the NFL in passer rating. New Orleans' **Drew Brees** finished in second place behind Tannehill with a 116.3 passer rating.

Highest passer rating in 2019 (qualifiers only):

Player		/er	Team	Passer Rating
	1.	Ryan Tannehill	Tennessee Titans	117.5
	2.	Drew Brees	New Orleans Saints	116.3
	3.	Lamar Jackson	Baltimore Ravens	113.3
	4.	Kirk Cousins	Minnesota Vikings	107.4
	5.	Russell Wilson	Seattle Seahawks	106.3
	6.	Matthew Stafford	Detroit Lions	106.0
	7.	Patrick Mahomes	Kansas City Chiefs	105.3
	8.	Jimmy Garoppolo	San Francisco 49ers	102.0
	9.	Derek Carr	Oakland Raiders	100.8
	10.	Dak Prescott	Dallas Cowboys	99.7

Highest completion percentage in 2019 (qualifiers only):

Play	yer	Team	Comp. Pct.
1.	Drew Brees	New Orleans Saints	74.3
2.	Derek Carr	Oakland Raiders	70.4
3.	Ryan Tannehill	Tennessee Titans	70.3
4.	Kirk Cousins	Minnesota Vikings	69.1
	Jimmy Garoppolo	San Francisco 49ers	69.1
6.	Deshaun Watson	Houston Texans	67.3
7.	Matt Ryan	Atlanta Falcons	66.2
8.	Russell Wilson	Seattle Seahawks	66.1
	Lamar Jackson	Baltimore Ravens	66.1
10.	Philip Rivers	Los Angeles Chargers	66.0

Highest passing average in 2019 (yards per attempt; qualifiers only):

Player		Team	Yards/Att.	
1.	Ryan Tannehill	Tennessee Titans	9.6	
2.	Matthew Stafford	Detroit Lions	8.6	
3.	Jimmy Garoppolo	San Francisco 49ers	8.4	
4.	Patrick Mahomes	Kansas City Chiefs	8.3	
5.	Dak Prescott	Dallas Cowboys	8.2	
	Jameis Winston	Tampa Bay Buccaneers	8.2	
7.	Kirk Cousins	Minnesota Vikings	8.1	
8.	Russell Wilson	Seattle Seahawks	8.0	
9.	Derek Carr	Oakland Raiders	7.9	
	Drew Brees	New Orleans Saints	7.9	

Highest touchdown percentage in 2019 (qualifiers only):

Pla	yer	Team	TD Pct.	
1.	Lamar Jackson	Baltimore Ravens	9.0	
2.	Ryan Tannehill	Tennessee Titans	7.7	
3.	Drew Brees	New Orleans Saints	7.1	
4.	Matthew Stafford	Detroit Lions	6.5	
5.	Russell Wilson	Seattle Seahawks	6.0	
6.	Kirk Cousins	Minnesota Vikings	5.9	
7.	Jimmy Garoppolo	San Francisco 49ers	5.7	
8.	Patrick Mahomes	Kansas City Chiefs	5.4	
9.	Jameis Winston	Tampa Bay Buccaneers	5.3	
	Deshaun Watson	Houston Texans	5.3	

GAMES WITH A 130 PASSER RATING

During the 2019 campaign, **Ryan Tannehill** produced a streak of four consecutive games with a passer rating greater than 130. The run included a 133.9 passer rating against the Kansas City Chiefs (Nov. 10), a 155.8 against the Jacksonville Jaguars (Nov. 24), a 131.2 at the Indianapolis Colts (Dec. 1) and a 140.4 at the Oakland Raiders (Dec. 8).

In franchise history, no quarterback prior to Tannehill had ever produced four consecutive starts with a passer rating of 130 or better (minimum 10 attempts per game). **Marcus Mariota** (2016) was the most recent of six Titans/Oilers signal callers to do so for three games before Tannehill.

Most consecutive games in a single season with a 130 passer rating, franchise history (minimum 10 attempts each game):

Play	yer	Dates	Games	
1.	Ryan Tannehill	Nov. 10-Dec. 8, 2019	4	
2.	Marcus Mariota	Nov. 13-Nov. 27, 2016	3	
	Ryan Fitzpatrick	Nov. 10-Nov. 24, 2013	3	
	Steve McNair	Dec. 2-Dec. 16, 2001	3	
	Warren Moon	Oct. 22-Nov. 5, 1989	3	
	Dan Pastorini	Nov. 11-Nov. 22, 1979	3	
	George Blanda	Dec. 3-Dec. 17, 1961	3	

Tannehill joined **Russell Wilson** (2015) and **John Hadl** (1973) as the only players in NFL history to register four consecutive games with a minimum of 10 pass attempts and a passer rating of at least 130.

Most consecutive games in a single season with a 130 passer rating, NFL history (through 2019; minimum 10 attempts each game):

Pla	yer	Team	Dates	Games
1.	Ryan Tannehill	Tennessee	Nov. 10-Dec. 8, 2019	4
	Russell Wilson	Seattle	Nov. 22-Dec. 13, 2015	4
	John Hadl	L.A. Rams	Sept. 16-Oct. 7, 1973	4
4.	(several tied)		•	3

Tannehill registered a total of six single-game passer ratings of 130 or greater in only 10 starts during the 2019 regular season. He tied Wilson with the most such performances in 2019 and also tied for the most by any NFL starting quarterback in any season since 1960. Green Bay's **Aaron Rodgers** (2011) and Dallas' **Tony Romo** (2014) are the only other quarterbacks to accomplish the feat.

In franchise history, former Oilers quarterback **Chris Chandler** previously had the most season games with a 130-plus passer rating, with four in 1995.

Most starts in a season by a quarterback with a passer rating of 130.0 or greater, 1960–2019:

Pla	yer	Season	Team	Games
1.	Ryan Tannehill	2019	Tennessee Titans	6
	Russell Wilson	2019	Seattle Seahawks	6
	Tony Romo	2014	Dallas Cowboys	6
	Aaron Rodgers	2011	Green Bay Packers	6
5.	(seven tied)			5

MOST TD PASSES IN A POSTSEASON

During the 2019 playoffs, **Ryan Tannehill** completed at least one touchdown pass in all three of the team's games and totaled five touchdown passes. Tannehill tied **Warren Moon's** 1991 franchise record for the most touchdown passes in a single postseason.

Most touchdown passes in a single postseason, franchise history:

er	Season	TD Passes	
Ryan Tannehill	2019	5	
Warren Moon	1991	5	
Marcus Mariota	2017	4	
Warren Moon	1992	4	
Dan Pastorini	1978	4	
Steve McNair	2002	3	
George Blanda	1960	3	
	Ryan Tannehill Warren Moon Marcus Mariota Warren Moon Dan Pastorini Steve McNair	Ryan Tannehill 2019 Warren Moon 1991 Marcus Mariota 2017 Warren Moon 1992 Dan Pastorini 1978 Steve McNair 2002	Ryan Tannehill 2019 5 Warren Moon 1991 5 Marcus Mariota 2017 4 Warren Moon 1992 4 Dan Pastorini 1978 4 Steve McNair 2002 3



RYAN TANNEHILL'S GAME-WINNING DRIVES

In his NFL career, quarterback **Ryan Tannehill** has led 27 game-winning drives in the fourth quarter or overtime, including the regular season and postseason. That includes 14 total games with the Titans from 2019 to 2023.

Per the Elias Sports Bureau, a game-winning drive is defined as when a quarterback's team scores on an offensive possession to put the team ahead (whether tied or from behind) for good in the fourth quarter or overtime.

Ryan Tannehill's game-winning drives:

Date/Opp. C	Largest 4th tr Deficit/Tie	Score, Star of Drive	rt Drive Start	Tannehill's Drive Stats (Att-Cmp-Yds, TD, Rushing)	Drive Totals	Drive End	Game-Winning Scoring Play	Final Score
Dolphins Care								
11/25/12 at Sea		21-21	1:32	4-3-51, 0 TD, 1 rush for 15 yds	7-65-1:32	0:00	D. Carpenter 43-yard FG	24-21
9/22/13 vs. Atl	20-23	20-23	4:46	12-9-69, 1 TD, 0 rushes	13-75-4:08	0:38	Tannehill 1-yard pass to D. Sims	27-23
12/8/13 at Pit	24-28	24-28	4:31	3-3-25, 1 TD, 0 rushes	4-80-1:38	2:53	Tannehill 12-yard pass to C. Clay	34-28
12/15/13 vs. NE	17-20	17-20	4:07	8-6-66, 1 TD, 0 rushes	9-60-2:52	1:15	Tannehill 14-yard pass to M. Thigpen	24-20
12/1/14 at NYJ	6-13	13-13	5:42	5-4-43, 0 TD, 0 rushes	9-57-3:45	1:57	C. Sturgis 26-yard FG	16-13
11/15/15 at Phi	13-16	13-16	3:09 (3rd Q)	3-3-62, 1 TD, 0 rushes	7-87-3:14	14:55	Tannehill 4-yard pass to J. Landry	20-19
1/3/16 vs. NE	10-10	10-10	9:50	4-4-77, 1 TD, 0 rushes	6-82-2:52	6:58	Tannehill 2-yard pass to J. Cameron	20-10
9/25/16 vs. Cle	24-24	24-24	9:39 (OT)	1-1-32, 0 TD, 0 rushes	3-44-1:13	8:26	J. Ajayi 11-yard run	30-24
10/23/16 vs. Bu	ıf 14-17	14-17	7:45	1-1-18, 0 TD, 0 rushes	6-64-3:49	3:56	D. Williams 12-yard run	28-25
11/20/16 at LAF	R 0-10	7-10	2:11	5-5-53, 1 TD, 0 rushes	7-75-1:35	0:36	Tannehill 9-yard pass to D. Parker	14-10
9/23/18 vs. Oal	14-17	14-17	8:06	0-0-0, 0 TD, 1 rush for 18 yds	2-70-0:48	7:18	A. Wilson end around 52-yard pass to J. Grant	28-20
12/2/18 vs. Buf	14-17	14-17	12:00	3-3-25, 1 TD, 0 rushes	6-75-3:18	8:42	Tannehill 13-yard pass to K. Stills	21-17
12/9/18 vs. NE	28-33	28-33	0:07	1-1-69, 1 TD, 0 rushes	1-69-0:07	0:00	K. Drake 69-yard pass play by R. Tannehill	34-33
Titans Career:								
10/20/19 vs. LA	C 10-10	10-10	5:20 (3rd Q)	8-6-76, 1 TD, 1 rush for 2 yds	14-85-7:09	13:11	Tannehill 5-yard pass to T. Sharpe	23-20
10/27/19 vs. TE	20-23	20-23	13:49	11-9-85, 1 TD, 0 rushes	12-90-6:54	6:55	Tannehill 8-yard pass to A. Brown	27-23
11/10/19 vs. KC	20-29	27-32	1:21	3-2-43, 1 TD, 1 rush for 18 yds	4-61-0:58	14:37	Tannehill 23-yard pass to A. Humphries	35-32
9/14/20 at Den	13-14	13-14	3:05	7-5-40, 0 TD, 0 rushes	12-83-2:48	0:17	Gostkowski 25-yard FG	16-14
9/20/20 vs. Jax	30-30	30-30	3:29	4-2-10, 0 TD, 0 rushes	8-29-1:53	1:36	Gostkowski 49-yard FG	33-30
9/27/20 at Min	25-30	28-30	3:42	5-4-34, 0 TD, 0 rushes	9-44-1:58	1:44	Gostkowski 55-yard FG	31-30
10/18/20 vs. Ho	ou 29-36	36-36	10:00 (OT)	2-2-55, 0 TD, 0 rushes	6-82-3:30	6:30	Henry 5-yard run	42-36
11/22/20 at Bal	13-21	24-24	7:58 (OT)	3-3-36, 0 TD, 0 rushes	6-73-2:37	5:21	Henry 29-yard run	30-24
1/3/21 at Hou	31-35	38-38	0:18	1-1-52, 0 TD, 0 rushes	3-56-0:18	0:00	Sloman 37-yard FG	41-38
9/19/21 at Sea	16-30	30-30	7:19 (OT)	0-0-0, 0 TD, 0 rushes	5-21-2:34	4:45	Bullock 36-yard FG	33-30
10/18/21 vs. Bu	ıf 24-31	27-31	8:01	5-5-58, 0 TD, 0 rushes	8-70-4:56	3:05	Henry 13-yard run	34-31
10/31/21 at Ind	21-24	31-31	5:48 (OT)	1-2-13, 0 TD, 0 rushes	4-5-1:45	4:03	Bullock 44-yard FG	34-31
12/23/21 vs. SF	17-17	17-17	2:16	2-2-10, 0 TD, 2 rushes for 22 yds	8-49-2:16	0:04	Bullock 44-yard FG	20-17
9/17/23 vs. LAC	27-24	24-24	9:32 (OT)	2-2-20, 0 TD, 0 rushes	8-38-4:30	5:02	Folk 41-yard FG	27-24

GAME-WINNING DRIVES FROM 2019-2023

Since the time **Ryan Tannehill** joined the Titans in 2019, he has directed 14 total game-winning drives. Only Saints quarterback **Derek Carr**, Vikings quarterback **Kirk Cousins**, Broncos quarterback **Russell Wilson** and Bills quarterback **Josh Allen** have more in that time period.

In 2023, Tannehill has been credited with one game-winning drive: against the Los Angeles Chargers (Sept. 17).

Per the Elias Sports Bureau, a game-winning drive is defined as when a quarterback's team scores on an offensive possession to put the team ahead (whether tied or from behind) for good in the fourth quarter or overtime

Quarterbacks with the most game-winning drives from 2019 to 2023 (regular season):

Pla	yer	GW Drives	
1.	Derek Carr	18	
2.	Kirk Cousins	16	
	Russell Wilson	16	
4.	Josh Allen	15	
5.	Ryan Tannehill	14	
	Tom Brady	14	
	Justin Herbert	14	
8.	Patrick Mahomes	12	
9.	Aaron Rodgers	11	
	Ben Roethlisberger	11	
	Matthew Stafford	11	
	Jared Goff	11	

BAUGH, MONTANA & TANNEHILL

During the 2019 season, Titans quarterback **Ryan Tannehill** accomplished a statistical feat only reached previously by a pair of Pro Football Hall of Fame quarterbacks.

Tannehill's season statistics included a 70.3 completion percentage and an average of 9.6 yards per passing attempt.

In the history of the NFL, only two previous qualifying passers have enjoyed a season in which they completed at least 70.0 percent of their passes and averaged at least 9.0 yards per attempt: **Sammy Baugh** and **Joe Montana**.

Montana led the San Francisco 49ers to a Super Bowl XXIV title and won the NFL MVP award following a 1989 season in which he completed 70.2 percent of his passes (271 of 386) and averaged 9.1 yards per attempt (3,521 yards).

Baugh directed the Washington Redskins to the NFL Championship game in 1945, while completing 70.3 percent of his passes (128 of 182) and averaging 9.2 yards per attempt (1,669 yards).

Players in NFL history (through 2019) with a completion rate of at least 70.0 percent and a passing average of at least 9.0 yards per attempt (qualifiers only):

Player	Team	Year	Comp %	Yards/Att	
Ryan Tannehill	Tennessee	2019	70.3	9.6	
Joe Montana	San Francisco	1989	70.2	9.1	
Sammy Baugh	Washington	1945	70.3	9.2	

2023 Regular Season Week 17: Titans at Texans

#8 • QB WILL LEVIS

6-4, 229, Rookie, Kentucky Click for complete bio

TennesseeTitans.com/Media

Quarterback Will Levis was selected by the Titans in the second round (33rd overall) of the 2023 NFL Draft. He was the fourth quarterback chosen in the draft after the Titans traded up in the second round to select him.

Prior to entering the NFL, Levis spent two seasons at the University of Kentucky after

transferring from Penn State. In four combined college seasons, he appeared in 39 games with 26 starts. He completed 479 of his 738 passes (64.9 percent) for 5,876 yards with 46 touchdowns and 25 interceptions. He also rushed for 742 yards and 17 touchdowns.

At Kentucky, Levis went 17-7 as a starter, tying Terry Wilson for the second-most guarterback wins since 1993. The two-time team captain completed 418 of 636 passes for 5,233 yards with 43 passing touchdowns and 11 rushing scores for the Wildcats. His six 300-yard passing games were the fourth-most in school history.

As a senior in 2022, he started 11 games at quarterback and connected on 185 of 283 passes for 2,406 yards with 19 passing scores, while ranking fourth in the SEC in pass efficiency (151.9). He finished fifth in the SEC with 19 passing scores.

As a junior in 2021, he transferred from Penn State to Kentucky and started in all 13 games, helping to lead UK to 10 wins for the fourth time in school history. He totaled 3,203 yards total offense, becoming the seventh player in school history to reach 3,000 yards of total offense in a season. He was 233-of-353 passing for 2,826 yards and 24 touchdowns, and he also registered 107 rushes for 376 yards and a team-high tying nine rushing touchdowns.

He is a native of Madison, Conn.

2023 Game Notes:

> Against Atlanta (10/29), recorded a start in the first game of his NFL career, becoming the 12th rookie starting quarterback in franchise history and the first since Malik Willis at Houston on Oct. 30, 2022. He completed 19 of 29 passes for 238 yards and four touchdowns without throwing an interception. His passer rating of 130.5 was the best in franchise history among qualifying players (minimum 20 attempts) in the first start of a rookie season. He became the fifth player in NFL history with a minimum 20 attempts and a passer rating of 130.0 or better in his first NFL game, joining San Francisco's Nick Mullens (151.9 vs. Oakland on Nov. 1, 2018), Minnesota's Fran Tarkenton (148.6 vs. Chicago on Sept. 17, 1961), Washington's Robert Griffin III (139.9 at New Orleans on Sept. 9, 2012) and St. Louis' Marc Bulger (134.1 vs. Oakland on Oct. 13, 2002). Levis also became the third player to record four touchdown passes in his NFL debut, joining Tarkenton and the Titans' Marcus Mariota. He registered his first NFL touchdown pass in the first quarter on a 47-yard bomb to DeAndre Hopkins. He added touchdown passes to Hopkins of 16 yards in the second quarter and 61 yards in the third quarter. He also tossed a 33-yard touchdown pass to Nick Westbrook-Ikhine in the fourth quarter to join San Francisco's Brock Purdy (Oct. 8 vs. Dallas) and Miami's Tua Tagovailoa (Sept. 24 vs. Denver) as the NFL's only quarterbacks to date



in 2023 to complete a touchdown pass in all four quarters of a game. Levis became the first Titans quarterback to accomplish the feat since at least the beginning of the 2000 season. Levis was the first Titans quarterback with four touchdown passes in a game since Ryan Tannehill at Houston on Jan. 9, 2022. He also rushed for 11 yards on seven attempts, including quarterback sneaks for first downs on each of his first two career rushing attempts. He was named the NFL Rookie of the Week for Week 8.

- > At Pittsburgh (11/2), registered his second career start, becoming the 11th rookie in franchise history with two starts at quarterback. Within the franchise's "Titans era" (1999-present), he joined Vince Young (2006), Zach Mettenberger (2014), Marcus Mariota (2015) and Malik Willis (2022) as the only two-game rookie starters at quarterback. On Thursday Night Football, he completed 22 of 39 passes for 262 yards with one interception and had seven completions of 20-plus yards. During a touchdown drive in the second quarter, he delivered a 23-yard pass to Nick Westbrook-Ikhine. In the final minute of the first half, he recorded completions of 24 and 21 yards to Kyle Philips on consecutive plays to help set up a field goal. In the fourth quarter, he completed a 21-yard pass to Treylon Burks from the team's own eight-yard line and added a 29-yard pass to Chris Moore. Levis directed at least one scoring drive in each of his first seven quarters after entering the starting lineup on Oct. 29 against Atlanta. The streak ended in the fourth quarter at Pittsburgh.
- > At Tampa Bay (11/12), became the eighth rookie quarterback in franchise history to start at least three games. He completed 19 of 39 passes for 199 yards with one interception. In the fourth quarter, he found Kyle Philips for gains of 23 and 29 yards. Among eight rookies in franchise history with at least three starts at quarterback, his 699 passing yards through his first three starts ranked third behind only Marcus Mariota's 833 yards (2015) and Zach Mettenberger's 741 yards (2014).
- > At Jacksonville (11/19), completed 13 of 17 passes for 158 yards with two touchdowns and no interceptions for a passer rating of 143.8. On the final play of the third quarter, he connected with DeAndre Hopkins on a 43-yard touchdown pass. In the fourth guarter, he tossed a two-yard touchdown pass to Jeffery Simmons. It gave him six touchdown passes through four games.
- Against Carolina (11/26), completed 18 of 28 passes for 185 yards without throwing an interception (83.2 passer rating). In the first quarter, he delivered a 25-yard pass to Chig Okonkwo to set up a touchdown. In the fourth quarter, he found Chris Moore for a 22-yard connection. He also completed a pair of 19-yard strikes to DeAndre Hopkins.
- > Against Indianapolis (12/3), completed 16 of 33 passes for 224 yards with one touchdown and no interceptions (80.9 passer rating). He registered his third consecutive game without throwing an interception. In the fourth quarter, he tallied his seventh touchdown pass of the season on a three-yard strike to DeAndre Hopkins. During the first drive of the game, he found Chig Okonkwo for a 39-yard completion to help set up a touchdown. In the second quarter, he tossed a 27-yard pass to Hopkins, leading to a touchdown on the next snap. In the fourth quarter, Levis completed a 28yard pass to Nick Westbrook-Ikhine during a touchdown drive. After losing a fumble to defensive end Samson Ebukam in the first quarter, he recovered a fumble by Ebukam to give the Titans possession and a first down.
- > At Miami (12/11), completed 23 of 38 passes for 327 yards and a touchdown with one interception (86.2 passer rating). He registered the fifth 300-yard passing game by a rookie in franchise history, joining Marcus Mariota (two in 2015), Zach Mettenberger (2014) and Jacky Lee (1960) as the team's only rookies to do so. He became the fourth rookie quarterback in franchise history to start at least seven games, joining Dan Pastorini (eight starts in 1971), Vince Young (13 starts in 2006) and Marcus Mariota (12 starts in 2015). He was the franchise's first rookie starting quarterback to win a primetime game since the 1970 AFL-NFL merger. Tallying seven completions of 20-plus yards, he registered the team's first 300-yard individual passing performance since Ryan Tannehill's 333 passing yards at Green Bay on Nov. 17, 2022. In the second quarter, he led a 14-play, 86yard touchdown drive that included a 22-yard completion to Chris Moore. He also rushed twice for 16 yards on the drive. He tossed a 45-yard pass to DeAndre Hopkins to set up a field goal as time expired in the first half. With less than three minutes remaining in the fourth quarter, he led the team back from a 14-point deficit (27-13), engineering a pair of touchdown drives. He completed a three-yard touchdown pass to DeAndre Hopkins with 2:40 on the clock, immediately followed by a completion to Nick Westbrook-Ikhine for a two-point conversion. On the offense's next drive, he led a 64yard march for a touchdown that included back-to-back passes of 36 yards to Hopkins and 16 yards to Chig Okonkwo. A Derrick Henry touchdown run and subsequent extra point gave Levis the first game-winning drive of his career. Levis became the first NFL rookie quarterback to pass for 300 or more yards on Monday Night Football. Previously, the most passing yards

in a Monday night game by a rookie were 291 by Chicago's Justin Fields at Pittsburgh on Nov. 8, 2021.

- ➤ Against Houston (12/17), completed 17 of 26 passes for 199 yards with one interception and added 25 rushing yards and his first career touchdown on four attempts. On the team's first drive, he completed a 37-yard pass to Treylon Burks and a 33-yarder to Nick Westbrook-Ikhine to help set up his one-yard rushing touchdown. He became the fourth rookie quarterback in franchise history to start at least eight games, joining Dan Pastorini (eight starts in 1971), Vince Young (13 starts in 2006) and Marcus Mariota (12 starts in 2015).
- > Against Seattle (12/24), he was inactive with an ankle injury.

Levis' 2023/Career Regular Season Passing Statistics:

Year	G	GS	Att	Cmp	Pct	Yds	TD	Int	Lg	Sack	Rate
2023	8	8	249	147	59.0 1	,792	8	4	61t	27	85.3

Levis' Regular Season Single-Game Highs:

Attempts - 39 (Twice, last at Tampa Bay, 11/12/23)

Completions - 23 at Miami (12/11/23)

TennesseeTitans.com/Media

Passing Yards - 327 at Miami (12/11/23)

Touchdown Passes - 4 vs. Atlanta (10/29/23) **Long Completion -** 61t vs. Atlanta (10/29/23)

Completion Percentage - 65.5 vs. Atlanta (10/29/23)

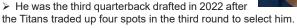
Levis' College Passing Statistics:

Year	Team	G	GS	Att	Cmp	Pct	Yds	Yd/Att	TD	INT	Lg
2019	Penn St	7	1	47	28	59.6	223	4.74	2	2	44t
2020	Penn St	8	1	55	33	60.0	421	7.65	1	0	74
2021	Kentucky	13	13	353	233	66.0	2,826	8.01	24	13	79
2022	Kentucky	11	11	283	185	65.4	2,406	8.50	19	10	70t
Colle	ge Totals	39	26	738	479	64.9	5,876	7.96	46	25	79

MORE TITANS QUARTERBACKS

7 - QB MALIK WILLIS 6-1, 219, 2nd Year, Liberty

- > Malik Willis was selected by the Titans in the third round (86th overall) of the 2022 NFL Draft.
- ➤ In 2022, he appeared in eight games with three starts as a rookie. He completed 31 of 61 passes for 276 yards with three interceptions and also rushed for 123 yards and a touchdown.



- ➤ Willis spent three total years at Liberty, including a 2019 redshirt campaign, after transferring from Auburn. In four total seasons, he registered 38 games played with 23 starts, completing 388 of 618 passes for 5,186 yards and 48 touchdowns with 18 interceptions. He also rushed for 2,131 yards and 29 touchdowns on 366 career rushing attempts.
- > During his two seasons as Liberty's starting signal caller, he directed the Flames to a 17-6 record in 23 starts, including two bowl victories. During those two seasons he led the FBS with 74 total passing (47) and rushing (27) touchdowns.
- ➤ In his final season at Liberty in 2021, Willis led the Flames to an 8-5 record and a bowl win. He completed 207 of 339 passes for 2,857 yards and 27 touchdowns to go along with 197 rushing attempts for 878 yards and 13 touchdowns.
- > Willis was named the 2021 Bobby Bowden Trophy winner. The award is presented annually to "a college football player who epitomizes a student-athlete of faith and conducts himself as an exemplary model in the classroom, on the field, on the campus and in the community."
- ➤ As a junior in 2020, he started all 10 games in which he played in his first season as Liberty's quarterback after sitting out 2019 due to transfer rules. He won each of his first seven career starts and completed 170 of 265 passes for 2,260 yards, 20 touchdowns and six interceptions during the season. He added 141 rushing attempts for 944 yards and 14 touchdowns, leading all FBS quarterbacks in rushing yards and touchdowns.
- > He is a native of Atlanta, Ga.

2023 Game Notes:

- ➤ Against Baltimore (10/15), entered the game with 12:49 on the clock in the fourth quarter and completed four of his five passes for 74 yards, including a 48-yard completion to Tyjae Spears. He added 17 rushing yards on three attempts.
- Against Atlanta (10/29), rushed for four yards on two attempts.



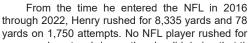
TITANS RUNNING BACKS

No.	Name	Ht	Wt	Exp	College
36	Chestnut, Julius (IR)	5-11	228	2	Sacred Heart
25	Haskins, Hassan (IR)	6-2	228	2	Michigan
22	Henry, Derrick	6-3	247	8	Alabama
32	Spears, Tyjae	5-11	195	R	Tulane
20	Ward, Jonathan	6-0	202	4	Central Michigan

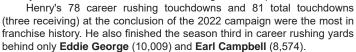
#22 • RB DERRICK HENRY

6-3, 247, 8th Year, Alabama Click for complete bio

Running back **Derrick Henry** is in his eighth NFL season in 2023. He was selected by the Titans with the 45th overall pick in the second round of the 2016 NFL Draft.



more yards or touchdowns than he did during that timespan.



Henry tallied 34 100-yard rushing games from 2016 to 2022 (regular season), which ranks fourth in team annals behind Campbell (39), George (36) and **Chris Johnson** (35). Additionally, Henry has authored three career postseason performances with 100-plus rushing yards. Henry's six career 200-yard rushing games are tied with **O.J. Simpson** and **Adrian Peterson** for the most in NFL history, and his six career games with at least 200 rushing yards and at least two rushing touchdowns are the most.

Henry was named to his third Pro Bowl in 2022 after finishing the season with 1,538 yards and 13 touchdowns on 349 rushing attempts (4.4 avg.). He finished second in the NFL in rushing yards behind Las Vegas Raiders tailback **Josh Jacobs** (1,653). His yardage total was the third-best of his career and ranked sixth in franchise history. With a career-high 398 receiving yards, his 1,936 scrimmage yards ranked fifth in franchise history and was the second-best number of his career (2,141 in 2020). His nine 100-yard rushing games ranked fifth in franchise history.

In 2021, Henry's season was affected by a foot injury that caused him to be placed on injured reserve for the final nine games of the regular season. Prior to the injury, he was leading the NFL with 937 rushing yards and 10 rushing touchdowns, numbers that still ranked ninth and tied for sixth, respectively, at the conclusion of the regular season. He returned to start in the team's divisional playoff contest and rushed for 62 yards and one score

Henry was honored in 2021 with his first career nomination for the NFL's Walter Payton Man of the Year Award.

In 2020, Henry was named the Associated Press NFL Offensive Player of the Year after an historic campaign in which he totaled 378 rushing attempts for 2,027 yards and 17 touchdowns. His rushing yardage total established a new franchise record and led the NFL. As the eighth player in NFL annals to hit the 2,000-yard mark, his 2,027 yards finished fifth on the all-time single-season rushing charts. He was recognized with his second consecutive Pro Bowl, named first-team Associated Press All-Pro, and won the FedEx Ground Player of the Year Award for the second consecutive year.

Henry was a first-time team captain in 2020. He started all 16 regular season games for the first time and became the first player since Tomlinson (2006-07) to lead the NFL in rushing yards in consecutive years. He was the first player in more than 50 years to lead the league in rushing yards, attempts and rushing touchdowns in consecutive seasons and the fifth player ever to do so. The most recent prior to him was Cleveland's **Leroy Kelly** from 1967 to 1968.

Henry's 17 rushing touchdowns in 2020 set a career high and finished

touchdowns in 1979.

as the second-best total in franchise history behind Campbell's 19 rushing

In 2019, Henry was named to his first Pro Bowl and added second-team Associated Press All-Pro honors after leading the NFL in rushing. In 15 games, he totaled 1,540 yards on 303 carries (5.1 avg.), joining **Billy Cannon** (AFL, 1961), Campbell (1978-80) and Johnson (2009) as the only running backs in franchise history to lead their respective leagues in rushing. At the time, Henry's single-season total ranked fourth in franchise annals behind Johnson's 2009 total (2,006) and Campbell's 1979 (1,697) and 1980 (1,934) performances.

With 16 rushing touchdowns in 2019, Henry tied for the NFL lead (**Aaron Jones**). Adding his two receiving touchdowns, his 18 total touchdowns were third in the NFL and tied for second in franchise annals (19 by Campbell in 1979; 18 by **Bill Groman** in 1961).

Henry's performance late in the 2019 season was instrumental in the team's run to the AFC championship game. Over the final six games of the regular season plus three playoff appearances, Henry registered seven 100-yard games. During a three-game stretch (Dec. 29 at Houston, Jan. 4 at New England and Jan. 11 at Baltimore), he became the first player in NFL history to rush for at least 180 yards in three consecutive regular season and/or postseason games.

Henry authored his first career 1,000-yard season in 2018 and the 28th 1,000-yard rushing season in franchise history, totaling 1,059 yards and 12 touchdowns on 215 carries—all then-career highs.

His 2018 rushing yardage ranked second in the AFC to **Joe Mixon's** 1,168 yards, and he finished seventh in the NFL. Henry's 12 rushing touchdowns tied **James Connor** for third place in the NFL behind **Todd Gurley** (17) and **Alvin Kamara** (14).

Henry was named AFC Offensive Player of the Month for December 2018. His 625 rushing yards in the month were the most by any NFL player in any month during the season.

Against the Jacksonville Jaguars on Dec. 6, 2018, Henry recorded one of the greatest single games in franchise history in front of a national primetime television audience. He broke Johnson's single-game franchise record (228) with 238 rushing yards, including a 99-yard touchdown run—one of his four touchdowns in the contest. He joined **Tony Dorsett** as the only two players in NFL history to rush for a 99-yard score.

In 2017, Henry shared time in the Titans backfield with **DeMarco Murray**. Henry led the team with 744 rushing yards on 176 carries, and he added 11 receptions for 136 yards and a touchdown. His five rushing touchdowns tied for second on the club.

As a rookie in 2016, Henry played in 15 games with one start, splitting reps in the backfield with Murray. He carried the ball 110 times for 490 yards and five touchdowns and added 137 yards on 13 receptions. Henry became the third rookie for the franchise in the "Titans era" to score at least five touchdowns in a season, joining **Vince Young** (seven rushing touchdowns in 2006) and Johnson (nine rushing and one receiving in 2008).

The Heisman Trophy winner played three seasons (2013–2015) at the University of Alabama, where he set numerous school and SEC records while helping his team win a National Championship in 2015. He played in 39 games and totaled 602 carries for 3,591 yards and 42 rushing touchdowns and added 285 yards on 17 career receptions with three receiving scores. During Alabama's victory over Clemson in the 2016 College Football Playoff National Championship, he broke **Shaun Alexander's** record for most career rushing yards in Alabama history.

In his final collegiate season, Henry rushed for an Alabama and Southeastern Conference record 2,219 yards, which led the nation and ranked fifth in FBS history. He recorded 100-yard rushing games 10 times and had four 200-yard games during the season. His 28 rushing touchdowns were a national best and an SEC record, snapping **Tim Tebow** and **Tre Mason's** old mark of 23. In addition to the Heisman, he also won



the Doak Walker Award, Walter Camp Award and Maxwell Award, among a multitude of other honors.

Henry is a native of Yulee, Fla.

2023 Game Notes:

- > At New Orleans (9/10), led the team with 119 scrimmage yards, including 63 rushing yards on 15 carries and 56 receiving yards on a pair of catches. He registered his 43rd career game with at least 100 scrimmage yards. His 18-yard run in the first quarter helped set up a Titans field goal. In the second quarter, he took a screen pass 46 yards to record the fifthlongest reception of his career.
- ➤ Against the Los Angeles Chargers (9/17), led the team with 95 scrimmage yards, including a team-high 80 rushing yards on 25 attempts and three receptions for 15 yards. It was the 36th regular-season game of his career with a minimum of 80 rushing yards and a rushing touchdown. He scored his first touchdown of the season and the 79th rushing touchdown of his career on a one-yard plunge in the second quarter.
- > At Cleveland (9/24), rushed for 20 yards on 11 attempts.
- Against Cincinnati (10/1), totaled 122 rushing yards and one touchdown on 22 carries (5.5 avg.) and added one reception for 11 yards. He also completed a two-yard touchdown pass. Early in the third quarter, he moved past Earl Campbell (8,574 rushing yards with the franchise) for second place on the franchise's all-time rushing list behind only Eddie George (10,009). In the second quarter, he rushed for a 29-yard touchdown to give him a franchise-best 80 career rushing touchdowns. He became the seventh NFL player in the Super Bowl era (1966-present) to reach 8,000 rushing yards and 80 rushing touchdowns within his first eight seasons, joining Eric Dickerson, Barry Sanders, Emmitt Smith, Shaun Alexander, LaDainian Tomlinson and Adrian Peterson. Henry took a shotgun snap and completed a two-yard touchdown pass to tight end Josh Whyle with 10 seconds remaining in the first half. It was Henry's third career touchdown pass in the regular season in addition to one in the postseason. He became the sixth running back in NFL history to rush for at least one touchdown and pass for at least one touchdown in multiple games during his career (at Green Bay on Nov. 17, 2022), joining Tomlinson (five games), Chuck Muncie (three), Walter Payton (three), Jerome Bettis (two) and Clinton Portis (two). His 38th career 100-yard rushing game, including regular season (35) and playoffs (three), tied Eddie George (38 total) for the second-most such games in franchise history, trailing only Earl Campbell (40). His 35th 100-yard rushing performance in the regular season tied Chris Johnson's mark for the thirdmost in franchise history, behind only Campbell (39) and George (36).
- ➤ At Indianapolis (10/8), led the offense with 43 rushing yards on 13 carries and added three receptions for 19 yards. In the first half, he moved into second place in franchise history in career scrimmage yards, surpassing Chris Johnson's career total (9,968). Henry finished the game with 10,008 career scrimmage yards, second only to Eddie George (12,153) in franchise annals.
- ➤ Against Baltimore (10/15), led the team with 97 yards on 12 rushing attempts, including a touchdown. He added 16 yards on a pair of receptions to account for 113 scrimmage yards. In the third quarter, he took a shotgun snap and raced 64 yards to set up a field goal. It was his ninth career rushing attempt of 60-plus yards, the highest total in the NFL since 2016. He also scored on a 15-yard run in the third quarter. His 81st career rushing touchdown matched Ottis Anderson and Frank Gore for the 19th-highest total in NFL history.
- > Against Atlanta (10/29), led the team with 101 rushing yards on 22 carries (4.6 avg.) and added four receptions for 21 yards. He registered his 39th total 100-yard rushing game, including regular season (36) and playoffs (three). He surpassed Eddie George (38 total) for the second-most such games in franchise history, trailing only Earl Campbell (40). His 36th such regular-season game eclipsed Chris Johnson's mark (35) and tied George (36) for the second-most in franchise history, behind only Campbell (39). He logged his fourth game of 2023 (46th career game) with at least 100 scrimmage yards.
- ➤ At Pittsburgh (11/2), led the team with 75 rushing yards and one touchdown on 17 carries. He added three receptions for 27 yards to give him 102 total scrimmage yards. In the second quarter, he scored on a two-yard run for his 82nd career rushing touchdown, tying Corey Dillon for the 18th highest total in NFL history. He tallied his third consecutive game with 100 or more scrimmage yards and his 47th career game (regular season) with 100-plus scrimmage yards. In doing so, he surpassed Chris Johnson (46) for the second-most 100-yard scrimmage games in franchise history behind only Eddie George (54). He caught a screen pass for a 23-yard gain in the third quarter.
- > At Tampa Bay (11/12), led the team with 24 rushing yards on 11

> At Jacksonville (11/19), tied for the team lead with 38 rushing yards on 10 attempts. He added one reception for six yards. In the fourth quarter, he helped set up a Titans touchdown with a 16-yard rushing attempt.

TennesseeTitans.com/Media

- > Against Carolina (11/26), led the team with 76 yards and two touchdowns on 18 attempts. He reached the end zone on a one-yard rushing attempt in the first quarter and scored his second touchdown of the game and his sixth rushing touchdown of the season on a 10-yard run in the second quarter. With his 83rd and 84th career rushing touchdowns, he surpassed Corey Dillon (82) and Jim Taylor (83) for the 17th highest total in NFL history. In the first quarter, he moved past the 9,000-yard career rushing mark to become the 38th player in NFL history to reach the plateau. He also became the eighth player in NFL history to reach 9,000 rushing yards and 80 rushing touchdowns before celebrating his 30th birthday, joining Adrian Peterson, Barry Sanders, Emmitt Smith, Jim Brown, LaDainian Tomlinson, Eric Dickerson and Marshall Faulk. It was his 21st career game with at least two rushing touchdowns, equaling Barry Sanders and Marshall Faulk for the 11th-highest total by a player since the 1970 NFL-AFL merger. He joined Marshall Faulk, LaDainian Tomlinson, Eddie George and Ricky Watters as the only NFL players in the Super Bowl era (since 1966) with at least five rushing touchdowns in each of their first eight career seasons.
- Against Indianapolis (12/3), led the team with 102 rushing yards and two touchdowns on 21 attempts (4.9 avg.). He added one reception for 18 yards to give him 120 scrimmage yards in the contest. He exited the game in the fourth quarter with an injury. It was his 40th total 100-yard rushing game, including regular season (37) and playoffs (three), which tied Earl Campbell (40) for the most such games in franchise history. His 37th 100yard rushing performance in the regular season surpassed Eddie George (36) for the second-most in franchise history, behind only Campbell (39). Henry went over the 1,000-yard scrimmage mark for the sixth consecutive season, logging his sixth game of 2023 with 100 or more scrimmage yards and his 48th career game (regular season) with 100-plus scrimmage yards. In franchise history, only Eddie George (54) has more. He scored on a 22yard carry in the first quarter and a five-yard carry in the second quarter, marking the fifth time in his career he rushed for multiple touchdowns in the first half of a game. It was the second consecutive week in which he rushed for two touchdowns. With his 85th and 86th career rushing touchdowns, he moved past Marshawn Lynch (85) and tied Priest Holmes (86) for 15th place the NFL's all-time list for career rushing touchdowns. His 86 career rushing touchdowns put him in a tie with Eric Dickerson (86) and Adrian Peterson (86) for the fifth-most by a player in his first eight career seasons in NFL history, behind only LaDainian Tomlinson (126), Emmitt Smith (112), Jim Brown (89) and Shaun Alexander (100). Henry also became the sixth player in NFL annals with at least eight rushing touchdowns in six consecutive seasons, joining LaDainian Tomlinson (nine seasons), Jim Brown (seven), Emmitt Smith (seven), Adrian Peterson (seven) and Melvin Gordon (six).
- > At Miami (12/11), rushed for 34 yards and two touchdowns on 17 carries and added one reception for 17 yards. In the second quarter, he crossed the goal line on a one-yard run, and later he helped the Titans win the game with a three-yard rushing touchdown with 1:49 remaining in the fourth quarter. The touchdown tied the game, and the extra point provided the winning margin in the 28-27 finish. With his 87th and 88th career rushing touchdowns, he surpassed Priest Holmes (86) for 15th place in NFL history. Eric Dickerson (90) and Curtis Martin (90) are the next two players directly in front of Henry on the all-time list, tied for 13th place. With two rushing touchdowns in three consecutive games, he matched the best streak of his career (Sept. 27-Oct. 18, 2020). Henry, Earl Campbell (1980) and Chris Johnson (2009) are the franchise's only players to do so, and Henry is the only one from the group to accomplish the feat twice. With his ninth and 10th rushing touchdowns of the season, he became the third player in NFL history to record 10 or more rushing touchdowns in six consecutive seasons, joining LaDainian Tomlinson (nine seasons) and Adrian Peterson (seven). He also joined Tomlinson (eight seasons from 2001-08) and Peterson (seven seasons from 2007-13) as the only players in NFL annals with 1,000 scrimmage yards and 10 rushing touchdowns in six consecutive
- ➤ Against Houston (12/17), rushed for nine yards on 16 attempts and also totaled one yard on a team-high four receptions. With 16 rushing attempts, he finished the game with 1,980 career attempts to pass Earl Campbell (1,979) for the second-highest total in franchise history behind Eddie George (2,733).
- ➤ Against Seattle (12/24), led the team with 88 rushing yards on 19 attempts with one touchdown. He also threw a touchdown pass and caught one pass for 11 yards. In the second quarter, he completed a 12-yard touchdown pass to tight end Chig Okonkwo to record his second touchdown pass of the season and his longest career pass. He improved his career passing totals to seven completions, 37 yards and four touchdowns on nine attempts, to go along with one additional postseason touchdown pass. In

the fourth quarter, he scored his 11th rushing touchdown of the season on a two-yard plunge. He registered his third career game with a passing touchdown and a rushing touchdown, becoming the fourth running back in the Super Bowl era (since 1966) to rush for at least one touchdown and pass for at least one touchdown three or more times during his career. He joined LaDainian Tomlinson (five games), Chuck Muncie (three) and Walter Payton (three) as the NFL's only running backs in the Super Bowl era to do so. He joined Walter Payton, LaDainian Tomlinson and Marcus Allen as the only players in NFL history to score at least 90 touchdowns and pass for at least four touchdowns. Also against the Seahawks, Henry surpassed 10,000 combined career rushing yards (10,039) in the regular season (9,307) and postseason (732).

Henry's Career Regular Season Statistics:

Year	GP	GS	Att	Yds	Avg	Lg	TD	Rec	Yds	Avg	Lg	<u>TD</u>
2016	15	2	110	490	4.5	22	5	13	137	10.5	29	0
2017	16	2	176	744	4.2	75t	5	11	136	12.4	66t	1
2018	16	12	215	1,059	4.9	99t	12	15	99	6.6	21	0
2019	15	15	303	1,540	5.1	74t	16	18	206	11.4	75t	2
2020	16	16	378	2,027	5.4	94t	17	19	114	6.0	53	0
2021	8	8	219	937	4.3	76t	10	18	154	8.6	16	0
2022	16	16	349	1,538	4.4	56	13	33	398	12.1	69	0
2023	15	15	249	972	3.9	63	11	28	214	7.6	46	0
Totals	117	86	1,999	9,307	4.7	99t	89	155	1,458	9.4	75t	3

Henry's Career Postseason Statistics:

Year	GP	GS	Att	Yds	Avg	Lg	TD	Rec	Yds	Avg	Lg	TD
2017	2	2	35	184	5.3	35t	1	5	56	11.2	29	0
2019	3	3	83	446	5.4	66	2	5	21	4.2	22	0
2020	1	1	18	40	2.2	8	0	3	11	3.7	7	0
2021	1	1	20	62	3.1	9	1	0	0	-	-	0
Totals	7	7	156	732	4.7	66	4	13	88	6.8	29	0

Henry's Regular Season Single-Game Highs:

Rushing Attempts - 35 at Seattle (9/19/21)

Rushing Yards - 250 at Houston (1/3/21)

Long Rush - 99t vs. Jacksonville (12/6/18)

Rushing Touchdowns - 4 vs. Jacksonville (12/6/18)

Receptions - 6 at Seattle (9/19/21)

Receiving Yards - 79 vs. Cincinnati (11/27/22)

Long Reception - 75t at Cleveland (9/8/19)

Receiving Touchdowns - 1 (Three times, last at Carolina, 11/3/19)

Henry's Playoff Single-Game Highs:

Rushing Attempts - 34 at New England (1/4/20)

Rushing Yards - 195 at Baltimore (1/11/20)

Long Rush - 66 at Baltimore (1/11/20)

Rushing Touchdowns - 1 (Four times, last vs. Cincinnati, 1/22/22)

Receptions - 3 (Twice, last vs. Baltimore, 1/10/21)

Receiving Yards - 35 at Kansas City (1/6/18)

Long Reception - 29 at Kansas City (1/6/18)

Receiving Touchdowns - (none)

FRANCHISE ALL-TIME LEADERS

On Oct. 1, 2023, **Derrick Henry** passed **Earl Campbell** (8,574) for second place on the franchise's all-time rushing list. He trails only **Eddie George** (10,009) in franchise annals. On Dec. 11, 2022, Henry passed **Chris Johnson** (7,965 career rushing yards) for third place on the list.

Franchise all-time rushing leaders:

Play	er	Seasons	Rushing Yards
1.	Eddie George	1996-2003	10,009
2.	Derrick Henry	2016-2023	9,307
3.	Earl Campbell	1978-1984	8,574
4.	Chris Johnson	2008-2013	7,965
5.	Lorenzo White	1988-1994	4,079
6.	Hoyle Granger	1966-1970,1972	3,514
7.	Steve McNair (QB)	1995-2005	3,439
8.	Mike Rozier	1985-1990	3,426
9.	Charles Tolar	1960-1966	3,277
10.	Ronnie Coleman	1974–1981	2,769

On Nov. 6, 2022, Henry moved into first place in franchise history for career rushing touchdowns. With his 74th rushing touchdown, he passed Campbell (73 career rushing touchdowns) for the franchise lead.

Most career rushing touchdowns in franchise history:

Play	er	Seasons	Rushing TDs
1.	Derrick Henry	2016-2023	89
2.	Earl Campbell	1978-1984	73
3.	Eddie George	1996-2003	64
4.	Chris Johnson	2008-2013	50
5.	Steve McNair	1995-2005	36
6.	Lorenzo White	1988–1994	29
7.	Mike Rozier	1985-1990	27
8.	LenDale White	2006-2009	24
9.	(three tied)		21

On Oct. 30, 2022, Henry scored two touchdowns at Houston to establish the franchise's all-time career touchdown record. His 75th career touchdown broke George's mark of 74 (64 rushing, 10 receiving), followed Campbell (73 rushing) with 73.

Most total touchdowns in franchise history:

			Rush	Rec	Ret	Total
Play	yer	Seasons	TDs	TDs	TDs	TDs
1.	Derrick Henry	2016-2023	89	3	0	92
2.	Eddie George	1996-2003	64	10	0	74
3.	Earl Campbell	1978-1984	73	0	0	73
4.	Chris Johnson	2008-2013	50	8	0	58
5.	Charlie Hennigan	1960-1966	0	51	0	51
6.	Ken Burrough	1971–1981	1	47	0	48
	Ernest Givins	1986-1994	1	46	1	48
8.	Drew Hill	1985-1991	0	47	0	47
	Haywood Jeffires	1987-1995	0	47	0	47
10.	Derrick Mason	1997–2004	0	37	3	40

On Oct. 8, 2023, Henry surpassed Johnson (9,968 scrimmage yards) for second place on the franchise's all-time scrimmage yards list. Only George (12,153) has more than Henry.

Most career scrimmage yards in franchise history:

			Rushing	Receiving	Scrimmage
Play	ver er	Seasons	Yards	Yards	Yards
1.	Eddie George	1996-2003	10,009	2,144	12,153
2.	Derrick Henry	2016-2023	9,307	1,458	10,765
3.	Chris Johnson	2008-2013	7,965	2,003	9,968
4.	Earl Campbell	1978-1984	8,574	718	9,292
5.	Ernest Givins	1986-1994	345	7,935	8,280
6.	Drew Hill	1985-1991	1	7,477	7,478
7.	Ken Burrough	1971-1981	59	6,906	6,965
8.	Charlie Hennigan	1960-1966	0	6,823	6,823
9.	Haywood Jeffires	1987-1995	0	6,119	6,119
10.	Derrick Mason	1997–2004	2	6,114	6,116

2023 RUSHING LEADERS

Titans running back **Derrick Henry** once again ranks among the top rushers in the NFL. Prior to 2023, he had five consecutive top-10 finishes on the rushing yardage list (2018–2022), including three top-three finishes (first in 2019 and 2020; second in 2022).

NFL rushing yardage leaders in 2023:

Play	/er	Team	Rushing Yards
1.	Christian McCaffrey	San Francisco 49ers	1,395
2.	Kyren Williams	Los Angeles Rams	1,057
3.	James Cook	Buffalo Bills	1,038
4.	Raheem Mostert	Miami Dolphins	1,012
5.	D'Andre Swift	Philadelphia Eagles	988
6.	Derrick Henry	Tennessee Titans	972
7.	David Montgomery	Detroit Lions	910
8.	Tony Pollard	Dallas Cowboys	886
9.	Saquon Barkley	New York Giants	877
10.	Rachaad White	Tampa Bay Buccane	ers 873
	Bijan Robinson	Atlanta Falcons	873



NFL LEADERS SINCE HENRY'S ROOKIE YEAR

Since he entered the NFL as a second-round draft pick in 2016, **Derrick Henry** leads the NFL in rushing yards. Henry has accomplished the feat despite not being the Titans' regular starter until 2018.

NFL rushing yards leaders since 2016:

Play	yer	Rushing Yards
1.	Derrick Henry	9,307
2.	Ezekiel Elliott	8,811
3.	Nick Chubb	6,511
4.	Joe Mixon	6,236
5.	Dalvin Cook	6,207
6.	Christian McCaffrey	6,121
7.	Melvin Gordon	5,874
8.	Alvin Kamara	5,784
9.	Aaron Jones	5,709
10.	Josh Jacobs	5,545

Henry leads the NFL in rushing touchdowns since entering the league. From 2016 to 2022, his 78 rushing touchdowns were 10 more than the next-closest rusher on the list, **Ezekiel Elliott** (68).

NFL rushing touchdown leaders since 2016:

Play	er	Rushing TDs	
1.	Derrick Henry	89	
2.	Ezekiel Elliott	70	
3.	Todd Gurley	57	
4.	Melvin Gordon	55	
5.	Alvin Kamara	54	
6.	Christian McCaffrey	52	
7.	Josh Allen	51	
	Latavius Murray	51	
9.	James Conner	49	
10.	Nick Chubb	48	
	Joe Mixon	48	

2022 RUSHING LEADERS

Titans running back **Derrick Henry** ranked second in the NFL in rushing in 2022 with 1,538 yards. He trailed only Raiders running back **Josh Jacobs** (1,653).

NFL rushing <u>yardage</u> leaders in 2022:

Play	yer	Team	Rushing Yards
1.	Josh Jacobs	Las Vegas Raiders	1,653
2.	Derrick Henry	Tennessee Titans	1,538
3.	Nick Chubb	Cleveland Browns	1,525
4.	Saquon Barkley	New York Giants	1,312
5.	Miles Sanders	Philadelphia Eagles	1,269
6.	Dalvin Cook	Minnesota Vikings	1,173
7.	Justin Fields	Chicago Bears	1,143
8.	Christian McCaffrey	San Francisco 49ers	1,139
9.	Travis Etienne	Jacksonville Jaguars	1,125
10.	Aaron Jones	Green Bay Packers	1,121

1,000 SCRIMMAGE YARDS/10 RUSHING TDs

TennesseeTitans.com/Media

In 2023, Titans running back Derrick Henry has become the organization's third player to reach the 1,000-yard scrimmage mark in six consecutive seasons, joining Eddie George (eight consecutive seasons) and Chris Johnson (six).

Henry has also secured his sixth consecutive campaign with at least 10 rushing touchdowns. In NFL history, only Henry, LaDainian Tomlinson (nine consecutive seasons) and Adrian Peterson (seven) have done so.

Furthermore, Henry joined Tomlinson (eight) and Peterson (seven) as the NFL's only players to reach both the 1,000-yard scrimmage mark and 10 rushing touchdowns in six consecutive seasons. The only additional player to reach five such consecutive seasons is Shaun Alexander.

Players who have accumulated at least 1,000 scrimmage yards and 10 rushing touchdowns for five consecutive seasons:

Pla	yer	Team	Seasons	Total
1.	LaDainian Tomlinson	San Diego Chargers	2001-2008	8
2.	Adrian Peterson	Minnesota Vikings	2007-2013	7
3.	Derrick Henry	Tennessee Titans	2018-2023	6
4.	Shaun Alexander	Seattle Seahawks	2001-2005	5

1,000 RUSH YARDS/12 TOUCHDOWNS

From 2018 to 2022, Derrick Henry reached the 1,000-yard and 12-touchdown rushing marks in four out of five seasons, including rushing for 1,538 yards and 13 scores in 2022. He became the eighth player in NFL history to tally four or more seasons in which he rushed for at least 1,000 rushing yards and 12 touchdowns. He joined Emmitt Smith (six), LaDainian Tomlinson (six), Shaun Alexander (five), Adrian Peterson (four), Eric Dickerson (four), Earl Campbell (four) and Jim Brown (four).

Most seasons in NFL history with 1,000 rushing yards and 12 rushing touchdowns:

Pla	yer	Seasons	
1.	LaDainian Tomlinson	6	
	Emmitt Smith	6	
3.	Shaun Alexander	5	
4.	Derrick Henry	4	
	Adrian Peterson	4	
	Eric Dickerson	4	
	Earl Campbell	4	
	Jim Brown	4	

From 2018 to 2020, Henry accomplished the feat in three consecutive seasons. He became the first NFL player since Tomlinson (2002-07) and the ninth player in NFL history to record at least three consecutive seasons in which he rushed for at least 1,000 yards and 12 touchdowns. His streak was broken in 2021 with 937 yards and 10 rushing touchdowns when he was placed on injured reserve after eight games.

Players in NFL history with 1,000 rushing yards and 12 rushing touchdowns in three consecutive seasons:

Player	Team	Seasons	Total	
Derrick Henry	Tennessee	2018-2020	3	
LaDainian Tomlinson	San Diego	2002-2007	6	
Rudi Johnson	Cincinnati	2004-2006	3	
Shaun Alexander	Seattle	2001-2005	5	
Terrell Davis	Denver	1996-1998	3	
Emmitt Smith	Dallas	1994-1996	3	
Barry Sanders	Detroit	1989-1991	3	
Eric Dickerson	L.A. Rams	1983-1985	3	
Earl Campbell	Houston	1978-1980	3	

HENRY'S CAREER 100-YARD RUSHING GAMES

Page 52

Date	Орр	W/L	No.	Yds.	Avg.	Lg	TD
1/3/21	at Houston	W	34	250	7.4	52t	2
12/6/18	Jacksonville	W	17	238	14.0	99t	4
10/30/22	at Houston	W	32	219	6.8	41	2
12/13/20	at Jacksonville	W	26	215	8.3	47	2
10/18/20	Houston	W	22	212	9.6	94t	2
12/29/19	at Houston	W	32	211	6.6	53t	3
1/11/20	at Baltimore*	W	30	195	6.5	66	0
11/10/19	Kansas City	W	23	188	8.2	68t	2
9/19/21	at Seattle	W	35	182	5.2	60t	3
1/4/20	at New England	* W	34	182	5.4	29	1
11/29/20	at Indianapolis	W	27	178	6.6	31	3
12/16/18	at N.Y. Giants	W	33	170	5.2	22	2
11/24/19	Jacksonville	W	19	159	8.4	74t	2
10/3/21	at N.Y. Jets	L	33	157	4.8	22	
1/6/18	at Kansas City*	W	23	156	6.8	35t	1
12/1/19	at Indianapolis	W	26	149	5.7	34	1
12/20/20	Detroit	W	24	147	6.1	33	
10/18/21	Buffalo	W	20	143	7.2	76t	3
11/22/20	at Baltimore	W	28	133	4.8	29t	1
10/16/17	Indianapolis	W	19	131	6.9	72t	1
10/10/21	at Jacksonville	W	29	130	4.5	15	3
10/23/22	Indianapolis	W	30	128	4.3	23	0
12/24/22	Houston	L	23	126	5.5	48t	
10/1/23	Cincinnati	W	22	122	5.5	29t	1
12/11/22	Jacksonville	L	17	121	7.1	50	1
9/27/20	at Minnesota	W	26	119	4.6	16	2
9/14/20	at Denver	W	31	116	3.7	13	0
11/6/22	at Kansas City	L	17	115	6.8	56	2
10/2/22	at Indianapolis	W	22	114	5.2	19t	1
9/26/21	Indianapolis	W	28	113	4.0	19	0
11/1/20	at Cincinnati	L	18	112	6.2	21	1
1/7/23	at Jacksonville	L	30	109	3.6	14	0
12/3/17	Houston	W	11	109	9.9	75t	1
12/18/22	at L.A. Chargers	L	21	104	5.0	13	1
11/12/20	Indianapolis	L	19	103	5.4	20	0
12/8/19	at Oakland	W	18	103	5.7	24	2
12/3/23	Indianapolis	L	21	102	4.9	22t	2
10/9/22	at Washington	W	28	102	3.6	15	2
10/29/23	Atlanta	W	22	101	4.6	14	0
9/29/19	at Atlanta	W	27	100	3.7	16	0
* Plavoffs							

RUSHING TDs IN FIRST 7 SEASONS

Derrick Henry's 13 rushing touchdowns in 2022 gave him 78 total rushing touchdowns in the first seven seasons of his career. In NFL history, only six players reached the end zone more times in their first seven seasons than Henry: LaDainian Tomlinson (115), Emmitt Smith (108), Shaun Alexander (96), Adrian Peterson (86), Jim Brown (82) and Eric Dickerson (82).

Most rushing touchdowns in a player's first seven NFL seasons:

			Rushing
Pla	yer	Team(s) T	ouchdowns
1.	LaDainian Tomlinson	San Diego Chargers	115
2.	Emmitt Smith	Dallas Cowboys	108
3.	Shaun Alexander	Seattle Seahawks	96
4.	Adrian Peterson	Minnesota Vikings	86
5.	Jim Brown	Cleveland Browns	82
	Eric Dickerson	Indianapolis Colts/L.A. Rams	82
7.	Derrick Henry	Tennessee Titans	78
8.	Earl Campbell	Houston Oilers/New Orleans Sair	its 73
	Barry Sanders	Detroit Lions	73
	Jim Taylor	Green Bay Packers	73



65+ YARD SCRIMMAGE TOUCHDOWNS

Since the beginning of the 2017 campaign, **Derrick Henry** has scored nine total touchdowns—seven rushing and two receiving—that went for 65 yards or more.

Most scrimmage touchdowns of 65-plus yards, 2017-23:

ver er	Touchdowns	
Derrick Henry	9	
Tyreek Hill	9	
Robbie Chosen	6	
A.J. Brown	5	
Ja'Marr Chase	5	
Jonathan Taylor	4	
Marquez Valdes-Scantling	4	
JuJu Smith-Schuster	4	
Kenyan Drake	4	
Saquon Barkley	4	
Cooper Kupp	4	
Amari Cooper	4	
	Derrick Henry Tyreek Hill Robbie Chosen A.J. Brown Ja'Marr Chase Jonathan Taylor Marquez Valdes-Scantling JuJu Smith-Schuster Kenyan Drake Saquon Barkley Cooper Kupp	Derrick Henry 9 Tyreek Hill 9 Robbie Chosen 6 A.J. Brown 5 Ja'Marr Chase 5 Jonathan Taylor 4 Marquez Valdes-Scantling 4 JuJu Smith-Schuster 4 Kenyan Drake 4 Saquon Barkley 4 Cooper Kupp 4

Derrick Henry's career scrimmage touchdowns of 65-plus yards:

Date	Opponent	Rush/Rec	Yards
Dec. 6, 2018	Jacksonville	Rushing	99
Oct. 18, 2020	Houston	Rushing	94
Oct. 18, 2021	Buffalo	Rushing	76
Sept. 9, 2019	at Cleveland	Receiving	75
Dec. 3, 2017	Houston	Rushing	75
Nov. 24, 2019	Jacksonville	Rushing	74
Oct. 16, 2017	Indianapolis	Rushing	72
Nov. 10, 2019	Kansas City	Rushing	68
Dec. 31, 2017	Jacksonville	Receiving	66

RUSHING TDS OF 50+ YARDS

Since he entered the NFL as a second-round draft pick in 2016, **Derrick Henry** has had a league-high 11 touchdown runs of at least 50 yards.

Chris Johnson (11) and **DeMarco Murray** (two) are the only other Tennessee players in the "Titans era" (1999–present) with more than one total rushing touchdown of at least 50 yards.

Most rushing touchdowns of 50 yards or more from 2016-2023:

Play	/er	Rushing TDs	
1.	Derrick Henry	11	
2.	Saquon Barkley	6	
3.	Nick Chubb	5	
4.	Kenyan Drake	4	
	Christian McCaffrey	4	
	Jonathan Taylor	4	
	Dalvin Cook	4	
8.	Isaiah Crowell	3	
	Justin Fields	3	
	Aaron Jones	3	
	Tony Pollard	3	
	Miles Sanders	3	

RUSHING YARDS SINCE WEEK 14 OF 2018

Since Dec. 6, 2018, when **Derrick Henry** set a then-franchise record with 238 rushing yards in a game against Jacksonville, he has been the NFL's rushing leader. He is more than 1,500 yards ahead of any other player since that time.

NFL rushing yards leaders since Week 14 of 2018:

Player		Rushing Yards	
1.	Derrick Henry	7,599	
2.	Nick Chubb	5,817	
3.	Josh Jacobs	5,545	
4.	Dalvin Cook	5,541	
5.	Ezekiel Elliott	5,048	
6.	Joe Mixon	4,855	
7.	Christian McCaffrey	4,823	
8.	Lamar Jackson	4,819	
9.	Aaron Jones	4,619	
10.	David Montgomery	4,519	

RUSHING IN THE FOURTH QUARTER

Since 2017, running back **Derrick Henry** has accumulated more rushing yards in the fourth quarter than any other NFL running back, including a league-high 523 fourth-quarter rushing yards in 2020.

Most fourth-quarter rushing yards from 2017–2023:

Play	er	Att	Yards	Avg	TD
1.	Derrick Henry	478	2,311	4.8	18
2.	Nick Chubb	303	1,847	6.1	17
3.	Ezekiel Elliott	373	1,529	4.1	14
4.	Kareem Hunt	335	1,466	4.4	16
5.	Joe Mixon	361	1,381	3.8	15
6.	Alvin Kamara	325	1,295	4	13
7.	Dalvin Cook	286	1,242	4.3	11
8.	Melvin Gordon	266	1,192	4.5	9
9.	Kenyan Drake	243	1,159	4.8	11
10.	Christian McCaffrey	276	1,137	4.1	13

ACTIVE RUSHING AVERAGE LEADERS BY RBs

Among active NFL running backs, **Derrick Henry** ranks among the career leaders in rushing average (min. 1,000 career rushing attempts).

Best career rushing average among all active NFL running backs (minimum 1,000 career attempts):

Play	er	Rushing Average	
1.	Nick Chubb	5.3	
2.	Aaron Jones	5.0	
3.	Christian McCaffrey	4.8	
4.	Derrick Henry	4.7	
5.	Dalvin Cook	4.6	
6.	Alvin Kamara	4.4	
7.	Saquon Barkley	4.4	
8.	Ezekiel Elliott	4.3	
	Kareem Hunt	4.3	
	James Conner	4.3	

FRANCHISE SINGLE-SEASON RUSHING

Derrick Henry recorded the top rushing season in franchise history with 2,027 rushing yards in 2020. He now owns three of the top six rushing seasons in franchise annals.

In 2019, Henry led the NFL with 1,540 yards, which is the fifth-best total for a single Titans/Oilers season. His 2022 total of 1,538 yards ranks

Most rushing yards in a season, franchise history:

TennesseeTitans.com/Media

P	Player	Season	Att	Yds	Avg	Long	<u>TD</u>
1	. Derrick Henry	2020	378	2,027	5.4	94t	17
2	2. Chris Johnson	2009	358	2,006	5.6	91	14
3	B. Earl Campbell	1980	373	1,934	5.2	55	13
4	Earl Campbell	1979	368	1,697	4.6	61	19
5	Derrick Henry	2019	303	1,540	5.1	74	16
6	Derrick Henry	2022	349	1,538	4.4	56	13
7	 Eddie George 	2000	403	1,509	3.7	35	14
8	B. Earl Campbell	1978	302	1,450	4.8	81	13
9). Eddie George	1997	357	1,399	3.9	30	6
1	0. Earl Campbell	1981	361	1,376	3.8	43	10

FRANCHISE SINGLE-SEASON RUSHING TDs

Derrick Henry's 17 rushing touchdowns in 2020 gave him the secondhighest single-season total in team history. Only Earl Campbell—with 19 rushing touchdowns in 1979—had more.

Most rushing touchdowns in a season, franchise history:

Play	/er	Season	Rushing TDs
1.	Earl Campbell	1979	19
2.	Derrick Henry	2020	17
3.	Derrick Henry	2019	16
4.	LenDale White	2008	15
5.	Eddie George	2000	14
	Chris Johnson	2009	14
7.	Derrick Henry	2022	13
	Earl Campbell	1978	13
	Earl Campbell	1980	13
10.	Derrick Henry	2018	12
	Earl Campbell	1983	12
	Eddie George	2002	12

SINGLE-SEASON SCRIMMAGE YARDS

Derrick Henry owns three of the top 10 seasons in franchise history in scrimmage yards production. His 2020 campaign in which he totaled 2,141 scrimmage yards ranks second for the franchise behind only Chris Johnson's NFL record-setting 2,509 yards in 2009. Henry's 1,936 scrimmage yards in 2022, including 1,538 rushing and 398 receiving yards, ranks fifth for the organization.

Most scrimmage yards in a season, franchise history:

			Rushing	Receiving	Scrimmage
Pla	yer	Season	Yards	Yards	Yards
1.	Chris Johnson	2009	2,006	503	2,509
2.	Derrick Henry	2020	2,027	114	2,141
3.	Earl Campbell	1980	1,934	47	1,981
4.	Eddie George	2000	1,509	453	1,962
5.	Derrick Henry	2022	1,538	398	1,936
6.	Lorenzo White	1992	1,226	641	1,867
7.	Earl Campbell	1979	1,697	94	1,791
8.	Eddie George	1999	1,304	458	1,762
9.	Derrick Henry	2019	1,540	206	1,746
	Charley Hennigan	1961	0	1,746	1,746



SINGLE-GAME FRANCHISE RUSHING

On Jan. 3, 2021, Derrick Henry rushed for 250 yards to break his own franchise single-game record. He now owns six of the top nine single-game rushing totals in team annals.

Most rushing yards in a game, franchise history:

				Rushing	
Play	yer	Date	Opponent	Yards	
1.	Derrick Henry	1/3/21	at Houston	250	
2.	Derrick Henry	12/6/18	Jacksonville	238	
3.	Chris Johnson	11/1/09	Jacksonville	228	
4.	Derrick Henry	10/30/22	at Houston	219	
5.	Eddie George	8/31/97	Oakland	216	
	Billy Cannon	12/10/61	at New York	216	
7.	Derrick Henry	12/13/20	at Jacksonville	215	
8.	Derrick Henry	10/18/20	Houston	212	
9.	Derrick Henry	12/29/19	at Houston	211	
10.	Earl Campbell	11/16/80	at Chicago	203	
	Earl Campbell	10/19/80	Tampa Bay	203	

2021 NFL RUSHING LEADERS

Despite having not played from Week 9 to Week 18 due to injury, Titans running back Derrick Henry ranked ninth in the NFL in rushing in 2021 after taking the league's rushing crown for the 2019 and 2020 seasons.

Henry also tied for sixth place in the NFL in 2021 with 10 rushing touchdowns.

NFL rushing leaders in 2021:

				Rushing
Play	yer	Team	Games	Yards
1.	Jonathan Taylor	Indianapolis Colts	17	1,811
2.	Nick Chubb	Cleveland Browns	14	1,259
3.	Joe Mixon	Cincinnati Bengals	16	1,205
4.	Najee Harris	Pittsburgh Steelers	17	1,200
5.	Dalvin Cook	Minnesota Vikings	13	1,159
6.	Antonio Gibson	Washington Football Team	16	1,037
7.	Ezekiel Elliott	Dallas Cowboys	17	1,002
8.	Elijah Mitchell	San Francisco 49ers	11	963
9.	Derrick Henry	Tennessee Titans	8	937
10.	Damien Harris	New England Patriots	15	929

GAME PREVIEW



2020 NFL RUSHING LEADERS

Titans running back Derrick Henry won the NFL's 2020 rushing title with 2,027 yards in 2020, outdistancing the next-closest competitor by 470 yards (1,557 by Dalvin Cook).

Henry became the first player to lead the NFL in rushing in consecutive seasons since LaDainian Tomlinson in 2006 and 2007. Since the 1970 AFL-NFL merger, Henry is the eighth different player to lead the league in rushing in back-to-back seasons. The list includes Tomlinson, O.J. Simpson (1972-73, 1975-76), Earl Campbell (1978-80), Eric Dickerson (1983-84), Emmitt Smith (1991-93), Barry Sanders (1996-97) and Edgerrin James (1999-2000).

NFL rushing <u>yardage</u> leaders in 2020:

Play	yer	Team	Rushing Yards
1.	Derrick Henry	Tennessee Titans	2,027
2.	Dalvin Cook	Minnesota Vikings	1,557
3.	Jonathan Taylor	Indianapolis Colts	1,169
4.	Aaron Jones	Green Bay Packers	1,104
5.	James Robinson	Jacksonville Jaguars	1,070
	David Montgomery	Chicago Bears	1,070
7.	Nick Chubb	Cleveland Browns	1,067
8.	Josh Jacobs	Las Vegas Raiders	1,065
9.	Lamar Jackson	Baltimore Ravens	1,005
10.	Melvin Gordon	Denver Broncos	986

Henry also led the NFL with 17 rushing touchdowns in 2020. The total was tied for the second most in the NFL in a 10-year span (2011-20). In that time, only LeGarrette Blount (18 in 2016) had more than Henry, Todd Gurley (17 in 2018) and LeSean McCoy (17 in 2011).

NFL rushing touchdown leaders in 2020:

Play	yer	Team R	ushing TDs
1.	Derrick Henry	Tennessee Titans	17
2.	Alvin Kamara	New Orleans Saints	16
	Dalvin Cook	Minnesota Vikings	16
4.	Josh Jacobs	Las Vegas Raiders	12
	Cam Newton	New England Patriots	12
	Nick Chubb	Cleveland Browns	12
7.	Jonathan Taylor	Indianapolis Colts	11
	Antonio Gibson	Washington Football Tea	am 11
	Kyler Murray	Arizona Cardinals	11
10.	Kenyan Drake	Arizona Cardinals	10

THE 2,000-YARD CLUB

Derrick Henry was the eighth player in NFL history to reach the 2,000yard rushing mark in a season. His 2,027 yards rank fifth all-time.

All-time NFL single-season rushing leaders:

		_	_	Rushing		
Play	yer	Team	Season	Yards		
1.	Eric Dickerson	Los Angeles Rams	1984	2,105		
2.	Adrian Peterson	Minnesota Vikings	2012	2,097		
3.	Jamal Lewis	Baltimore Ravens	2003	2,066		
4.	Barry Sanders	Detroit Lions	1997	2,053		
5.	Derrick Henry	Tennessee Titans	2020	2,027		
6.	Terrell Davis	Denver Broncos	1998	2,008		
7.	Chris Johnson	Tennessee Titans	2009	2,006		
8.	O.J. Simpson	Buffalo Bills	1973	2,003		



DERRICK HENRY IN 2020

- Led the NFL and set a franchise record with 2.027 rushing vards in 2020, becoming the eighth player in league annals to rush for at least 2,000 yards in a season. His 2,027 rushing yards gave him the fifth-highest total in NFL history behind Eric Dickerson's 2,105 (1984), Adrian Peterson's 2,097 (2012), Jamal Lewis' 2,066 (2003) and Barry Sanders' 2,053 (1997). Henry broke Chris Johnson's franchise mark of 2,006 rushing yards in 2009.
- Named the Associated Press NFL Offensive Player of the Year and was named to his second consecutive Pro Bowl. He won his second consecutive FedEx Ground Player of the Year Award and added firstteam AP All-Pro honors. Additionally, he earned first-team All-Pro honors from Pro Football Focus, Pro Football Writers of America and Sporting News and was the 101 Awards AFC Offensive Player of the
- Became the first player since LaDainian Tomlinson (2006-07) to lead the NFL in rushing yards in consecutive seasons. Henry previously led the league in 2019 with 1,540 rushing yards.
- Became the fifth all-time NFL player to lead the NFL in rushing yards, attempts and rushing touchdowns in consecutive seasons. It is a feat that had not been attained since Cleveland's Leroy Kelly did it from 1967 to 1968. The only other players to achieve it are Jim Brown (1958-59), Steve Van Buren (1947-49) and Bill Paschal (1943-44).
- Established a single-game franchise record with 250 rushing yards on Jan. 3 at Houston. He broke his own club record of 238 rushing yards, established against the Jacksonville Jaguars on Dec. 6, 2018. Henry's 250 rushing yards tied for the 13th-best single-game total in the NFL since 1948.
- Became the first player in NFL history with five career games with at least 200 rushing yards and two rushing touchdowns.
- Became the fourth player in NFL history with at least five career 200yard rushing games, joining O.J. Simpson (six), Adrian Peterson (six) and Tiki Barber (five).
- Set a career high with 17 rushing touchdowns in 2020, finishing with the second-best total in franchise history behind Earl Campbell's 19 rushing touchdowns in 1979.
- Finished the 2020 season with 1,221 rushing yards in road games, the most by any NFL running back since 1948. The previous high was held by Eric Dickerson, who had 1,087 rushing yards in road games for the Los Angeles Rams in 1984.
- Dating back to 2019, he had a streak of nine consecutive road games with at least 100 rushing yards, passing Chris Johnson (eight games from 2009-10) for the second-longest such streak in NFL history behind only Barry Sanders' 10-game road streak from 1996-97).
- Became the fifth player in NFL history with three 200-yard rushing games in a season, joining Earl Campbell (four in 1980), O.J. Simpson (1973), Tiki Barber (2005) and Jay Ajayi (2016).
- Became the first NFL player since LaDainian Tomlinson (2002-07) and the ninth player in NFL history to record at least three consecutive seasons in which he rushed for at least 1,000 yards and 12 touchdowns.
- Finished the season with 2,141 scrimmage yards (2,027 rushing and 114 receiving), which ranks second in franchise history behind Chris Johnson's 2,509 scrimmage yards in 2009.
- Registered 10 games in 2020 with at least 100 rushing yards to tie **Earl Campbell** (1980) for the third-most in franchise history. Only Campbell in 1979 (11) and Chris Johnson in 2009 (12) had more 100-yard rushing games in a Titans/Oilers season than Henry. Henry's 10 100-yard games in 2020 were the most in the NFL since Dallas running back DeMarco Murray had 12 in 2014.
- Became the NFL's first player to rush for at least 175 and two touchdowns four times in a season.
- Joined Terrell Davis (1997-98), Shaun Alexander (2004-05) and Larry Johnson (2005-06) as the only players in NFL history to rush for 1,500 yards and 15 touchdowns in two consecutive seasons.
- Established a streak of 20 consecutive games in the regular season and playoffs with at least 18 rushing attempts, the second-longest streak of its kind in the NFL since 1948. The only player with more consecutive 18-carry games in the regular season and postseason



TennesseeTitans.com/Media

was **Emmitt Smith**, whose streak was 23 games with the Dallas Cowboys from 1995 to 1996.

- Became the <u>first player in NFL history to produce more than one overtime touchdown run in a season</u>. He joined **LaDainian Tomlinson** as the NFL's only players with multiple career touchdown runs in overtime. Tomlinson had three during his career.
- Joined Bo Jackson, Ahman Green, Chris Johnson and Lamar Miller as the only NFL players to record two career rushing touchdowns of at least 90 yards. Henry joined Miller (two 97-yard touchdown runs) as the only players to ever record multiple touchdown runs of at least 94 vards.

300 CARRIES/15 TOUCHDOWNS/5.0 AVG

Derrick Henry won the NFL's rushing title with 303 carries for 1,540 yards and 16 touchdowns in 2019. He followed in 2020 with 378 carries for 2,027 yards and 17 touchdowns.

He became the first player in NFL history to produce multiple seasons with a minimum of 300 rushing attempts, a rushing average of at least 5.0 yards per carry and a minimum of 15 rushing touchdowns

The only other players to do so once in their careers are O.J. Simpson (1975), Terrell Davis (1998), Priest Holmes (2002), Ahman Green (2003), Larry Johnson (2005), Shaun Alexander (2005), LaDainian Tomlinson (2016), Ezekiel Elliott (2016) and Dalvin Cook (2020).

Individual seasons in NFL history with a minimum of 300 rushing attempts, 15 rushing touchdowns and a 5.0 rushing average in a single season:

Player	Team	Season	Att	Yards	Avg	TD
Derrick Henry	Tennessee	2020	378	2,027	5.4	17
Dalvin Cook	Minnesota	2020	312	1,557	5.0	16
Derrick Henry	Tennessee	2019	303	1,540	5.1	16
Ezekiel Elliott	Dallas	2016	322	1,631	5.1	15
LaDainian Tomlinson	San Diego	2006	348	1,815	5.2	28
Shaun Alexander	Seattle	2005	370	1,880	5.1	27
Larry Johnson	Kansas City	2005	336	1,750	5.2	20
Ahman Green	Green Bay	2003	355	1,883	5.3	15
Priest Holmes	Kansas City	2002	313	1,615	5.2	21
Terrell Davis	Denver	1998	392	2,008	5.1	21
O.J. Simpson	Buffalo	1975	329	1,817	5.5	16

CONSECUTIVE 100-YARD ROAD GAMES

Titans running back **Derrick Henry** recorded 149 rushing yards at Indianapolis on Dec. 1, 2019. Over the course of the next year, he registered at least 100 rushing yards in eight more consecutive regular season road games, increasing his streak to nine games before it ended with a 98-yard effort at Green Bay on Dec. 27, 2020.

In NFL history, Henry's streak is the second-longest continuous stretch of its kind. Detroit's **Barry Sanders** had 10 road games in a row with 100-plus yards from 1996 to 1997.

Most consecutive road games with at least 100 rushing yards in NFL history:

Play	er	Team	Dates	Games
1.	Barry Sanders	Detroit	11/24/1996-12/14/1997	10
2.	Derrick Henry	Tennessee	12/1/2019-12/13/2020	9
3.	Chris Johnson	Tennessee	10/18/2009-10/18/2010	8
4.	Marcus Allen	L.A. Raiders	11/3/1985–9/14/1986	7
5.	Arian Foster	Houston	12/22/2011-11/22/2012	6
	Gerald Riggs	Atlanta	10/13/1985-12/22/1985	6
	DeMarco Murray	Dallas	9/14/2014—12/4/2014	6

FIVE CONSEC. TEAM GAMES WITH RUSHING TD

Derrick Henry recorded a streak in 2020 of at least one rushing touchdown in five consecutive team games. It was his second such streak in as many seasons and tied for the longest such streak in franchise history. **DeMarco Murray** (2016) and **Earl Campbell** (twice—1979 and 1983) are the only other franchise players with five consecutive team games with a rushing touchdown.

Most consecutive team games with a rushing touchdown, franchise history:

Consec. Team Games

er	Season	with a Rushing TD
Derrick Henry	2020	5
Derrick Henry	2019	5
DeMarco Murray	2016	5
Earl Campbell	1983	5
Earl Campbell	1979	5
(eight tied)		4
	Derrick Henry Derrick Henry DeMarco Murray Earl Campbell Earl Campbell	Derrick Henry 2020 Derrick Henry 2019 DeMarco Murray 2016 Earl Campbell 1983 Earl Campbell 1979

2019 NFL RUSHING LEADERS

Titans running back **Derrick Henry** claimed the NFL's 2019 rushing title with 1,540 yards on 303 carries (5.1 avg.). The next-closest finisher was Cleveland's **Nick Chubb**, who had 1,494 rushing yards.

Henry joined **Billy Cannon** (AFL, 1961), **Earl Campbell** (1978-80) and **Chris Johnson** (2009) as the only running backs in franchise history to lead their respective leagues in rushing.

NFL rushing leaders in 2019:

Play	yer	Team	Rushing Yards
1.	Derrick Henry	Tennessee Titans	1,540
2.	Nick Chubb	Cleveland Browns	1,494
3.	Christian McCaffrey	Carolina Panthers	1,387
4.	Ezekiel Elliott	Dallas Cowboys	1,357
5.	Chris Carson	Seattle Seahawks	1,230
6.	Lamar Jackson	Baltimore Ravens	1,206
7.	Leonard Fournette	Jacksonville Jaguars	1,152
8.	Josh Jacobs	Oakland Raiders	1,150
9.	Joe Mixon	Cincinnati Bengals	1,137
10.	Dalvin Cook	Minnesota Vikings	1,135

2019 TOUCHDOWN LEADERS

Titans running back **Derrick Henry** tied Green Bay's **Aaron Jones** for the NFL lead with 16 rushing touchdowns in 2019.

Additionally, Henry ranked third in the NFL with 18 total touchdowns behind Carolina's **Christian McCaffrey** and Jones, who each scored 19 total touchdowns.

NFL leaders in rushing touchdowns in 2019:

Player		Team	Rushing TDs
1.	Derrick Henry	Tennessee Titans	16
	Aaron Jones	Green Bay Packers	16
3.	Christian McCaffrey	Carolina Panthers	15
4.	Dalvin Cook	Minnesota Vikings	13
5.	Todd Gurley	Los Angeles Rams	12
	Ezekiel Elliott	Dallas Cowboys	12

NFL leaders in total touchdowns in 2019:

Player		Team	Total TDs	
1.	Christian McCaffrey	Carolina Panthers	19	
	Aaron Jones	Green Bay Packers	19	
3.	Derrick Henry	Tennessee Titans	18	
4.	Mark Ingram	Baltimore Ravens	15	
5.	Ezekiel Elliott	Dallas Cowboys	14	
	Todd Gurley	Los Angeles Rams	14	

3 CONSEC. GAMES W/ 200 SCRIMMAGE YDS

From the final week of the 2019 regular season (Dec. 29 at Houston) through the Titans' first two playoff games (Jan. 4 at New England and Jan. 11 at Baltimore), **Derrick Henry** became the **first player in NFL history** to rush for at least 180 yards in three consecutive regular season or postseason games.

He also became only the third player since the 1970 NFL-AFL merger to have 200 scrimmage yards in three consecutive games. The other two players to accomplish the feat were Chicago Bears running back **Walter Payton** (1977) and Pittsburgh Steelers running back **Le'Veon Bell** (2014).

During the 2019 regular season and playoffs, Henry and Carolina Panthers running back **Christian McCaffrey** (two) were the only two players with multiple 200-yard scrimmage games. Together they accounted for five of the 14 such individual performances.

Most consecutive games with at least 200 scrimmage yards in the regular season and/or postseason, 1970–2022:

Pla	yer	Team	Dates	Games
1.	Derrick Henry	Tennessee	Dec. 29, 2019-Jan. 11, 2020	3
	Le'Veon Bell	Pittsburgh	Nov. 17-Dec. 7, 2014	3
	Walter Payton	Chicago	Nov. 13-Nov. 24, 1977	3
4.	(several tied)			2

2018 NFL RUSHING LEADERS

Derrick Henry recorded 215 carries in 2018 for 1,059 yards. He ranked second in the AFC in rushing yardage behind Cincinnati's **Joe Mixon** (1,168) and ranked seventh overall in the NFL.

NFL rushing leaders in 2018 (rushing yards):

Play	ver	Team	Rushing Yards
1.	Ezekiel Elliott	Dallas Cowboys	1,434
2.	Saquon Barkley	New York Giants	1,307
3.	Todd Gurley	Los Angeles Rams	1,251
4.	Joe Mixon	Cincinnati Bengals	1,168
5.	Chris Carson	Seattle Seahawks	1,151
6.	Christian McCaffrey	Carolina Panthers	1,098
7.	Derrick Henry	Tennessee Titans	1,059
8.	Adrian Peterson	Washington Redskins	1,042
9.	Phillip Lindsay	Denver Broncos	1,037
10.	Nick Chubb	Cleveland Browns	996

2018 RUSHING TOUCHDOWN LEADERS

Derrick Henry's scored a career-high 12 rushing touchdowns in 2018. He tied for the third-highest rushing touchdown total in the NFL.

Henry became the first Titans player with 12 rushing touchdowns in a season since **Chris Johnson** had 14 rushing touchdowns in 2009.

Most rushing touchdowns in 2018:

Player		Team	Rushing TDs
1.	Todd Gurley	Los Angeles Rams	17
2.	Alvin Kamara	New Orleans Saints	14
3.	Derrick Henry	Tennessee Titans	12
	James Conner	Pittsburgh Steelers	12
5.	Saquon Barkley	New York Giants	11
6.	Melvin Gordon	Los Angeles Chargers	10
7.	Phillip Lindsay	Denver Broncos	9
	Chris Carson	Seattle Seahawks	9
	Marlon Mack	Indianapolis Colts	9
	Jordan Howard	Chicago Bears	9

DECEMBER TO REMEMBER

In five games in the month of December 2018, **Derrick Henry's** rushing totals included 97 carries for 625 yards and eight touchdowns. His 625 yards were the most by any NFL player in any calendar month in 2018.

Additionally, Henry authored one of only four calendar months for the franchise since 1970 in which a player rushed for at least 600 yards. **Chris Johnson** (800 rushing yards in November 2009) and **Earl Campbell** (633 in October 1980; 662 in November 1980) were the organization's only other players to accomplish the feat in that timespan.

Henry's December rushing totals included 40 yards against the New York Jets (Dec. 2), a franchise-record 238 yards against the Jacksonville Jaguars (Dec. 6), 170 yards at the New York Giants (Dec. 16), 84 yards against the Washington Redskins (Dec. 22) and 93 yards against the Indianapolis Colts (Dec. 30).

For his efforts, Henry was named AFC Offensive Player of the Month.

Titans/Oilers with 500 rushing yards in any calendar month from 1970-2021 (includes playoffs):

Play	/er	Season	Month	Rushing Yards
1.	Chris Johnson	2009	November	800
2.	Earl Campbell	1980	November	662
3.	Earl Campbell	1980	October	633
4.	Derrick Henry	2018	December	625
5.	Derrick Henry	2020	November	594
6.	Derrick Henry	2021	October	584
7.	Earl Campbell	1979	September	569
8.	Derrick Henry	2019	December	549
9.	Eddie George	2000	October	548
10.	Earl Campbell	1979	November	534
11.	Derrick Henry	2020	December	520
12.	DeMarco Murray	2016	October	511
13.	Earl Campbell	1981	October	510

RUSHING YARDS IN A TWO-GAME SPAN

Following a franchise-record 238 rushing yards against the Jackson-ville Jaguars on Dec. 6, 2018, **Derrick Henry** then totaled 170 rushing yards at the New York Giants on Dec. 16 to give him a franchise record of 408 rushing yards in a two-game span.

The previous record of 405 rushing yards in two games was set by **Earl Campbell** in 1980, when Campbell posted 203 yards against Tampa Bay (Oct. 19) and 202 yards against Cincinnati (Oct. 26).

Most total rushing yards in two consecutive games, franchise history:

Player	Game 1	Yds	Game 2	Yds	Total
Derrick Henry	12/6/18 vs. Jax	238	12/16/18 at NYG	170	408
Earl Campbell	10/19/80 vs. TB	203	10/26/80 vs. Cin	202	405



RECORD-SETTING NIGHT

On Dec. 6, 2018, **Derrick Henry** had one of the most memorable rushing performances in NFL history on Thursday Night Football. He rushed for a then-team-record 238 yards and four touchdowns (tied franchise record), including a 99-yard touchdown run.

WATCH: Highlights from Derrick Henry's performance on 12/6/18

Henry's 238 rushing yards set a new franchise record, breaking **Chris Johnson's** mark of 228 yards against the Jaguars on Nov. 1, 2009. It was the highest single-game rushing total in the NFL in 2018 and the league's highest total since **Doug Martin's** 251 rushing yards for the Tampa Bay Buccaneers against the Oakland Raiders on Nov. 4, 2012.

Henry later broke his own record with 250 rushing yard at Houston on Jan. 3, 2021 to take possession of five of the top eight single-game rushing totals in team annals.

Most rushing yards in a game, franchise history:

		•	r	ushing
Play	yer	Date	Opponent	Yards
1.	Derrick Henry	1/3/21	at Houston	250
2.	Derrick Henry	12/6/18	Jacksonville	238
3.	Chris Johnson	11/1/09	Jacksonville	228
4.	Eddie George	8/31/97	Oakland	216
	Billy Cannon	12/10/61	at New York	216
6.	Derrick Henry	12/13/20	at Jacksonville	215
7.	Derrick Henry	10/18/20	Houston	212
8.	Derrick Henry	12/29/19	at Houston	211
9.	Earl Campbell	11/16/80	at Chicago	203
	Earl Campbell	10/19/80	Tampa Bay	203

In the second quarter, Henry took a handoff from **Marcus Mariota** inside his own one-yard line and raced 99 yards for a touchdown. It was the second 99-yard run in NFL history, tying **Tony Dorsett's** record-setting touchdown run for the Dallas Cowboys against the Minnesota Vikings on Jan. 3, 1983. It was also the team record, topping Johnson's 94-yard touchdown run against the New York Jets on Dec. 17, 2012. The only other runs in franchise history of at least 90 yards were Johnson's 91-yard rush against the Houston Texans on Sept. 20, 2009 and a 91-yarder by Sid Blanks against the Jets on Dec. 13, 1964.

Henry's 99-yard touchdown run tied for the longest scrimmage play in NFL history. It was the 15th such play, including his and Dorsett's runs and 13 passing plays. The last 99-yard scrimmage play before Henry's was New York Giants wide receiver **Victor Cruz's** 99-yard reception from **Eli Manning** against the New York Jets on Dec. 24, 2011.

Longest runs from scrimmage in NFL history:

					Rushing
Pla	yer	Team	Date	Opponent	Yards
1.	Derrick Henry	Tennessee	12/6/18	Jacksonville	99t
	Tony Dorsett	Dallas	1/3/83	Minnesota	99t
3.	Ronald Jones	Tampa Bay	11/15/20	Carolina	98t
	Ahman Green	Green Bay	12/28/03	Denver	98t
5.	Lamar Miller	Houston	11/26/18	Tennessee	97t
	Lamar Miller	Miami	12/28/14	N.Y. Jets	97t
	Andy Uram	Green Bay	10/8/39	Chi. Cardinals	97t
	Bob Gage	Pittsburgh	12/4/49	Chi. Bears	97t

Henry scored on a three-yard run in the first quarter, a 99-yard run in the second quarter, a 16-yard run in the third quarter, and finally a 54-yard run in the third quarter. He tied the franchise record and became the third player in franchise history to rush for four touchdowns in a game, joining Earl Campbell (against Miami on Nov. 20, 1978) and Lorenzo White (against Cleveland on Dec. 9, 1990).

The only franchise player with more overall touchdowns in a game than Henry was Oilers running back **Billy Cannon**, who had five total touchdowns (three rushing, two receiving) at the New York Titans on Dec. 10, 1961. Henry became the first NFL player with four rushing touchdowns in a game since New England Patriots running back **Jonas Gray** at Indianapolis on Nov. 16, 2014.

Most rushing touchdowns in a game, franchise history:

Pla	ver	Date	Opponent	Touchdowns	
1.	Derrick Henry	12/6/18	Jacksonville	4	
	Lorenzo White	12/9/90	Cleveland	4	
	Earl Campbell	11/20/78	Miami	4	
4.	(several tied)			3	

Page 58

Additionally, Henry's rushing performance against the Jaguars accomplished the following:

- He became the ninth NFL player since 1975 with at least one 90-yard run and at least one 60-yard reception in his career. The others were Tony Dorsett, Garrison Hearst, Tiki Barber, Chris Johnson, Jamaal Charles, Herschel Walker, Warrick Dunn and Adrian Peterson.
- Henry became the seventh NFL player since the 1970 AFL-NFL merger with at least four rushing touchdowns and at least 200 rushing yards in a game, joining Clinton Portis, Barry Sanders, Doug Martin, Jonas Gray, Mike Anderson and Corey Dillon. Henry became the first to accomplish the feat in fewer than 20 carries (17).
- ➤ He matched former Titans running back Chris Johnson as the only players in NFL history with a rushing touchdown of at least 90 yards and a rushing touchdown of at least 50 yards in the same game. Johnson accomplished the feat against the Houston Texans on Sept. 20, 2009.
- His 24 points tied for the fourth-highest single-game total in franchise history, trailing only Billy Cannon (30 on Dec. 10, 1961), Rob Bironas (26 on Oct. 21, 2007) and George Blanda (26 on Sept. 18, 1960). Earl Campbell (Nov. 20, 1978) and Lorenzo White (Dec. 9, 1990) also had 24 points on four touchdowns in a single game.
- His 238 rushing yards and four rushing touchdowns were each the most in any Thursday Night Football game in history.

RUSHING YARDS IN A SINGLE POSTSEASON

Derrick Henry accumulated 446 rushing yards during the 2019 playoffs. He had 182 yards on 34 carries in the wild card round at New England, followed by 195 yards on 30 attempts in the divisional round at Baltimore. In the AFC championship game, he had 69 yards on 19 rushing attempts.

Henry's average of 148.7 rushing yards per game ranked fourth in NFL history for players with at least two games played. Only a trio of Pro Football Hall of Fame members—Denver Broncos running back **Terrell Davis** (156.0 in 1998), Los Angeles Raiders running back **Marcus Allen** (155.3 in 1983) and Washington Redskins running back **John Riggins** (152.5 in 1982) have averaged more rushing yards in a single postseason than Henry

In Titans/Oilers history, **Eddie George** established the previous record for average rushing yards in a single postseason during the 1999 playoffs. In four games, George carried the ball 108 times for 449 yards, or an average of 112.3 yards per contest.

Most rushing yards per game in a single NFL postseason (minimum two games):

					Rush	Per
Play	/er	Team	Season	Games	Yards	Game
1.	Terrell Davis	Denver	1998	3	468	156.0
2.	Marcus Allen	L.A. Raiders	1983	3	466	155.3
3.	John Riggins	Washington	1982	4	610	152.5
4.	Derrick Henry	Tennessee	2019	3	446	148.7
5.	Eric Dickerson	L.A. Rams	1985	2	294	147.0
6.	Terrell Davis	Denver	1997	4	581	145.3
7.	Arian Foster	Houston	2011	2	285	142.5
8.	Thurman Thomas	Buffalo	1990	3	390	130.0
9.	Brian Westbrook	Philadelphia	2006	2	257	128.5
10.	Fred Taylor	Jacksonville	1998	2	248	124.0

George's 449 yards during the team's run to Super Bowl XXXIV also established the franchise benchmark for most total rushing yards in a single postseason. Henry came within three yards of the mark in one fewer game.

Most rushing yards in a single postseason, franchise history:

Player		Season	Games	Rush Yards	
1.	Eddie George	1999	4	449	
2.	Derrick Henry	2019	3	446	
3.	Earl Campbell	1978	3	264	
4.	Steve McNair	1999	4	209	
5.	Derrick Henry	2017	2	184	

Henry's 2019 playoff rushing yardage total ranked sixth in NFL history. It was the most by any NFL player since George's 1999 postseason.

Most total rushing yards in a single NFL postseason:

					Rush	
Play	/er	Team	Season	Games	Yards	
1.	John Riggins	Washington	1982	4	610	
2.	Terrell Davis	Denver	1997	4	581	
3.	Terrell Davis	Denver	1998	3	468	
4.	Marcus Allen	L.A. Raiders	1983	3	466	
5.	Eddie George	Tennessee	1999	4	449	
6.	Derrick Henry	Tennessee	2019	3	446	
7.	Thurman Thomas	Buffalo	1990	3	390	
8.	Natrone Means	Jacksonville	1996	3	358	
9.	Le'Veon Bell	Pittsburgh	2016	3	357	
10.	Freeman McNeil	N.Y. Jets	1982	3	349	

FRANCHISE PLAYOFF RUSHING LEADERS

In the 2021 postseason, **Derrick Henry** increased his career playoff totals to 732 rushing yards on 156 attempts. He is second on the franchise's all-time postseason rushing list behind only **Eddie George** (776).

Henry is tied with **Earl Campbell** for third place on the franchise's all-time postseason leaderboard with four rushing touchdowns, trailing **Steve McNair** (six) and George (five).

Franchise career postseason rushing leaders:

Player		Games	Att	Yards	Avg	TD	
1.	Eddie George	9	206	776	3.8	5	
2.	Derrick Henry	7	156	732	4.7	4	
3.	Earl Campbell	6	135	420	3.1	4	
4.	Steve McNair	9	54	349	6.5	6	
5.	Lorenzo White	7	76	264	3.5	1	

RUSHING YARDS IN A TITANS PLAYOFF GAME

On Jan. 4, 2020, **Derrick Henry** rushed for 182 yards and one touchdown on 34 attempts in a wild card playoff victory at New England. In doing so, he set a new franchise single-game postseason record for rushing yards in a game, surpassing **Eddie George's** 162 yards at Indianapolis on Jan. 16, 2000.

One week later, on Jan. 11, 2020, Henry broke his own record, going for 195 rushing yards on 30 carries at Baltimore.

Henry now owns two of the top three rushing games in franchise postseason history.

Most single-game rushing yards in franchise postseason history:

Player		Date	Opp	Att	Yds	Avg	TD
1.	Derrick Henry	1/11/20	at Bal	30	195	6.5	0
2.	Derrick Henry	1/4/20	at NE	34	182	5.4	1
3.	Eddie George	1/16/00	at Ind	26	162	6.2	1
4.	Derrick Henry	1/6/18	at KC	23	156	6.8	1
5.	Earl Campbell	12/31/78	at NE	27	118	4.4	1
6.	Eddie George	1/8/00	Buf	29	106	3.7	0
7.	Eddie George	1/30/00	StL (SB)	28	95	3.4	2

SCRIMMAGE YARDS IN A TITANS PLAYOFF GAME

Derrick Henry's 182 rushing yards and 22 receiving yards in the team's wild card playoff victory at New England on Jan. 4, 2020 gave him a franchise-record 204 scrimmage yards.

Henry broke his own record of 191 scrimmage yards in a wild card playoff contest at Kansas City on Jan. 6, 2018 (156 rushing, 35 receiving).

On Jan. 11, 2020, one week after establishing the current record, Henry had 202 scrimmage yards (195 rushing, seven receiving) at Baltimore, giving him the three biggest scrimmage yards totals in franchise postseason history.

Prior to Henry, the organization record stood for 57 years. It was set on Jan. 1, 1961, when **Billy Cannon** had 178 scrimmage yards against the Los Angeles Chargers.

Most single-game scrimmage yards in franchise postseason history:

Player		Date	Орр	Rush Yards	Rec Yards	Scrim Yards
1.	Derrick Henry	1/4/20	at NE	182	22	204
2.	Derrick Henry	1/11/20	at Bal	195	7	202
3.	Derrick Henry	1/6/18	at KC	156	35	191
4.	Billy Cannon	1/1/61	LAC	50	128	178
5.	Eddie George	1/16/00	at Ind	162	14	176
6.	Eddie George	1/7/01	Bal	91	52	143
7.	Ernest Givins	12/31/89	at Pit	0	136	136

#32 • RB TYJAE SPEARS

5-11, 195, Rookie, Tulane Click for complete bio

Running back **Tyjae Spears** was selected by the Titans in the third round (81st overall) of the 2023 NFL Draft.

Spears spent four years at Tulane (2019-22) prior to entering the NFL. He appeared in 33 games with 20 starts at running back for the Green Wave, totaling 2,910 yards and 31 touchdowns



on 427 carries with an additional 48 receptions for 564 yards and three scores. He ended his career as the school's all-time leader in yards per carry (6.8), tied for second in 100-yard rushing games (15), tied for third in rushing touchdowns (31), fourth in rushing yards per game (85.6) and sixth in rushing yards (2,910) and total touchdowns (34). His 6.8 yards per carry from 2019 to 2022 ranked second in the FBS behind only Alabama-Birmingham running back **DeWayne McBride's** 7.3-yard average (minimum 400 attempts).

As a junior in 2022, he started all 14 games for the Green Wave, totaling 1,581 yards and 19 touchdowns on 229 rushing attempts and adding 22 receptions for 256 yards and two touchdowns. He tied for the national lead with 21 total touchdowns and tied for third in the country with 19 rushing touchdowns, a total that ranked second in Tulane single-season history. His 1,581 rushing yards led the conference and made up the Green Wave's all-time second-highest single-season total. His nine 100-yard rushing games included eight consecutive such efforts to finish the season. He was named the American Athletic Conference Offensive Player of the Year and also earned first-team All-AAC honors. His efforts helped Tulane earn a 12-2 record and win an American Athletic Conference title.

He is a native of Ponchatoula, La.

2023 Game Notes:

- > At New Orleans (9/10), rushed for 27 yards on three carries and added a one-vard reception in his NFL debut.
- > Against the Los Angeles Chargers (9/17), totaled 49 rushing yards on eight attempts and added six yards on a pair of receptions. His 14-yard run in overtime helped lead to the game-winning field goal.
- > At Cleveland (9/24), recorded a team-high four receptions for three yards and added four rushing attempts for six yards. He also registered his first career kickoff return for 21 yards.
- > Against Cincinnati (10/1), rushed for 40 yards on five attempts (8.0 avg.) and added 18 yards on three receptions. He also had a 16-yard kickoff return. In the second quarter, he rushed for a 22-yard gain, which led to a Titans touchdown two plays later.
- > At Indianapolis (10/8), totaled 34 yards and a touchdown on seven rushing attempts and added four receptions for 35 yards to give him

- TennesseeTitans.com/Media
- a total of 69 scrimmage yards. In the third quarter, he scored his first NFL touchdown, rushing for a 19-yard score. In the second quarter, he converted a third-and-eight with a 14-yard reception. He added a 12-yard kickoff return
- > Against Baltimore (10/15), took a short pass from Malik Willis in the fourth quarter and raced 48 yards to help set up a field goal. He added four rushing attempts for 15 yards.
- ➤ Against Atlanta (10/29), rushed for 27 yards on three carries and added three receptions for nine yards. He rushed for a 23-yard gain on an attempt in the fourth quarter. It was his longest rushing attempt through seven career games.
- > At Pittsburgh (11/2), totaled 18 yards on five rushing attempts, four receptions for four yards, and two kickoff returns for 46 yards. In the fourth quarter, he recorded a 29-yard kickoff return.
- > At Tampa Bay (11/12), totaled 60 scrimmage yards, which ranked second on the team. He rushed for 18 yards on five attempts and added a team-high four receptions for 42 yards. In the third quarter, he converted a third-and-four with a 15-yard reception and converted a third-and-two with a 13-yard catch.
- > At Jacksonville (11/19), totaled 14 rushing yards on four attempts, two receptions for 12 yards, and four kickoff returns for 81 yards (20.3 avg.).
- ➤ Against Carolina (11/26), returned two kickoffs for 54 yards, including a 33-yarder. He added six yards on two rushing attempts as well as one yard on a reception.
- ➤ Against Indianapolis (12/3), rushed for 75 yards on 16 attempts and added four receptions for 13 yards. His attempts and yardage totals were the most through the first 12 games of his rookie season. On the first play of overtime, he rushed for a 19-yard gain to help set up a field goal. He added 40 total yards on a pair of kickoff returns.
- ➤ At Miami (12/11), caught six passes for 89 yards and added seven rushing attempts for 29 yards. He finished with 118 scrimmage yards—the first game of his career with at least 100 scrimmage yards. His 89 receiving yards ranked second in franchise history by a rookie running back and were the most since Sid Blanks' 131 at San Diego on Sept. 12, 1964. His 89 receiving yards were the most by an NFL rookie running back in 2023 through 14 weeks. In the third quarter, he caught a 30-yard pass from Will Levis to record his second-longest reception through 13 career games. During a touchdown drive in the fourth quarter, he accounted for three receptions for 41 yards, including a 21-yard catch.
- > Against Houston (12/17), recorded a team-high 30 rushing yards on nine carries and added a reception for seven yards.
- > Against Seattle (12/24), rushed for 40 yards on nine attempts. He also finished second on the team with five receptions and 27 receiving yards.

Spears' 2023/Career Regular Season Statistics:

 Year
 GP
 GS
 Att
 Yds
 Avg
 Lg
 TD
 Rec
 Yds
 Avg
 Lg
 TD

 2023
 15
 0
 91
 428
 4.7
 23
 1
 45
 315
 7.0
 48
 0



Spears' Regular Season Single-Game Highs:

Rushing Attempts - 16 vs. Indianapolis (12/3/23)

Rushing Yards - 75 vs. Indianapolis (12/3/23)

Long Rush - 23 vs. Atlanta (10/29/23)

Rushing Touchdowns - 1 at Indianapolis (10/8/23)

Receptions - 6 at Miami (12/11/23)

Receiving Yards - 89 at Miami (12/11/23)

Long Reception - 48 vs. Baltimore (10/15/23)

Receiving Touchdowns - (none)

Spears' College Statistics (Tulane):

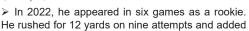
Year	GP	GS	Att	Yds	Avg	Lg	TD	Rec	Yds	Avg	Lg	TD
2019	4	0	32	192	6.0	52t	1	5	133	26.6	88t	1
2020	3	3	37	274	7.4	42	2	2	30	15.0	16	0
2021	12	3	129	863	6.7	69t	9	19	145	7.6	44	0
2022	14	14	229	1,581	6.9	75t	19	22	256	11.6	30	2
Totals	33	20	427	2,910	6.8	75t	31	48	564	11.8	88t	3

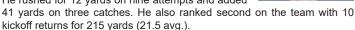
MORE TITANS RUNNING BACKS

36 - RB JULIUS CHESTNUT

5-11, 228, 2nd Year, Sacred Heart

➤ Julius Chestnut was signed by the Titans as an undrafted free agent on May 13, 2022. He spent the first three games of his rookie season on the 53-man roster before being added to the practice squad on Oct. 4, 2022.





- ➤ In four seasons at Sacred Heart (2018-21), he saw action in 32 games and logged 593 carries for 3,467 yards (5.8 avg.) and 29 touchdowns. He added 28 receptions for 412 yards (14.7 avg.) and five scores, plus 10 kickoff returns for 108 yards and two punt returns for 10 yards.
- > As a senior in 2021, played in five games and posted 91 rushes for 542 yards (6.0 avg.) and three touchdowns.
- > As a junior in 2020, appeared in four games and rushed 93 times for 717 yards (7.7 avg.) and eight scores.
- > He is a native of Bowie, Md.

2023 Game Notes:

- > Against the Los Angeles Chargers (9/17), led the team with two special teams tackles.
- At Cleveland (9/24), left the game with an injury during the first quarter.
- ➤ Placed on injured reserve on Sept. 26, 2023.

20 - RB JONATHAN WARD

6-0, 202, 4th NFL Season, Central Michigan

- ➤ Rejoined the Titans as a free agent on Oct. 24, 2023 after being waived-injured at the end of 2023 training camp.
- > Played in three games for the Titans in 2022, totaling five rushes for 25 yards along with two receptions for seven yards.
- Originally signed by the Cardinals as an undrafted free agent in 2020.
- > Played in 41 games at Central Michigan (2016-2019) and rushed for 2,539 yards and 28 touchdowns on 472 carries.
- > Native of Kankakee, III.



Page 60



TITANS TIGHT ENDS

2023 Regular Season Week 17: Titans at Texans

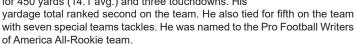
No.	Name	Ht	Wt	Exp	College
85	Okonkwo, Chig	6-3	238	2	Maryland
86	Rader, Kevin	6-4	250	3	Youngstown State
88	Wesco, Trevon	6-3	267	5	West Virginia
81	Whyle, Josh	6-7	248	R	Cincinnati

#85 • TE CHIG OKONKWO

6-3, 238, 2nd Year, Maryland Click for complete bio

Tight end Chig Okonkwo (pronounced "CHIGG oh-KAHN-kwoh") is in his second NFL season in 2023. He was selected by the Titans in the fourth round (143rd overall) of the 2022 NFL Draft.

During his rookie season, he appeared in all 17 games with eight starts and totaled 32 receptions for 450 yards (14.1 avg.) and three touchdowns. His



Okonkwo's 450 receiving yards in 2022 established a new record for franchise rookie tight ends, surpassing Ben Troupe's 329 yards in 2004. Okonkwo tied Chris Dressel (32 receptions in 1983) for the third-best reception total among all Titans/Oilers rookie tight ends, trailing only Bo Scaife (37 in 2005) and Troupe (33 in 2004), and he became the second rookie tight end in franchise history with at least three touchdown catches, joining Dressel (four in 1983).

The Powder Springs, Ga., native appeared in 37 games with 20 starts over four seasons (2018-21) at Maryland and caught 77 passes for 717 yards and eight touchdowns. He added three carries for 72 yards and three touchdowns, including a career-long rush of 54 yards.

As a senior in 2021, he started all 13 games and posted career-high marks with 52 catches for 447 yards and a team-leading five touchdowns. His 52 receptions ranked second in Terrapins history for a single season by a tight end, behind only former Titans tight end Frank Wycheck (58 in 1990). Okonkwo's 447 receiving yards were the most by a Terps tight end in a season since Vernon Davis (871 in 2005).

He sat out the 2020 season with myocarditis due to COVID-19. Prior to then, he saw action in 12 games (four starts) as a freshman and 12 games (three starts) as a sophomore.

2023 Game Notes:

- > Against the Los Angeles Chargers (9/17), tied for the team lead with four receptions for a total of 35 yards. He gained 20 yards on a reception during a third-quarter touchdown drive.
- > At Cleveland (9/24), totaled seven yards on three receptions.
- Against Cincinnati (10/1), caught three passes for 29 yards.
- > At Indianapolis (10/8), caught five passes for 33 yards. His five receptions gave him the second-highest total of his career.
- > Against Baltimore (10/15), totaled 18 yards on a pair of receptions.
- Against Atlanta (10/29), tied for the team lead with four receptions and totaled 23 receiving yards. He took a handoff and rushed for four yards and a first down on third-and-one in the second quarter.
- > At Pittsburgh (11/2), totaled 28 yards on three receptions.
- At Tampa Bay (11/12), totaled three receptions for 27 yards.
- > At Jacksonville (11/19), caught one pass for six yards.
- > Against Carolina (11/26), tied for the team lead with four receptions and ranked second on the team with 45 receiving yards. In the first quarter, he caught a 25-yard pass from Will Levis to move the ball to the one-yard line, and the Titans scored a touchdown two plays later.
- > Against Indianapolis (12/3), finished second on the team with 62 receiving yards and ranked third on the squad with three receptions. His yardage total was the second-best number of his career. He helped set up a touchdown on the game's opening drive with a 39-yard reception. It was the fourth-longest reception of his career.
- > At Miami (12/11), tallied five receptions for 46 yards. In the fourth

- quarter, he helped set up the game-winning score with a 16-yard reception on the last play before the two-minute warning.
- > Against Houston (12/17), totaled 36 yards on three receptions, including a 22-yard catch in the third quarter.
- > Against Seattle (12/24), led the team and tied his career high with six receptions. He also led the squad with 63 receiving yards, giving him his second-best single-game career total. In the second quarter, he caught a 12-yard touchdown pass from Derrick Henry to register his first touchdown catch of the season and the fourth of his career. Okonkwo logged his fifth consecutive game with at least three receptions to tie Austin Hooper (five in 2022) for the longest such streak by a Titans tight end since the beginning of the 2018 campaign.

Okonkwo's Career Regular Season Statistics:

Year	Team	GP	GS	Rec	Yds	Avg	Lg	<u>TD</u>
2022	Ten	17	8	32	450	14.1	48	3
2023	Ten	15	10	49	458	9.3	39	1
Totals		32	18	81	908	11.2	48	4

Okonkwo's Regular Season Single-Game Highs:

Receptions - 6 (Twice, last vs. Seattle, 12/24/23)

Receiving Yards - 68 at Philadelphia (12/4/22)

Long Reception - 48 at Kansas City (11/6/22)

Receiving Touchdowns - 1 (Four times, last vs. Seattle, 12/24/23)

NFL TIGHT ENDS IN 2022, WEEK 9-18

In 2022, Titans rookie Chig Okonkwo was one of the NFL's most productive tight ends during the second half of his rookie season. From Week 9 through the end of the season, his 398 receiving yards ranked fifth in the NFL behind only four veterans: Travis Kelce (785), T.J. Hockenson (519), George Kittle (446) and Evan Engram (436).

Most receiving yards among NFL tight ends in 2022 from Week 9 to Week 18:

Player		Team	Rec	Yards	Avg	Lg	TD
1.	Travis Kelce	Kansas City Chiefs	63	785	12.5	52	5
2.	T.J. Hockenson	Minnesota Vikings	60	519	8.7	21	3
3.	George Kittle	San Francisco 49ers	32	446	13.9	54t	9
4.	Evan Engram	Jacksonville Jaguars	41	436	10.6	36	3
5.	Chig Okonkwo	Tennessee Titans	27	398	14.7	48	2
6.	Cole Kmet	Chicago Bears	36	385	10.7	50t	6
7.	Dalton Schultz	Dallas Cowboys	37	374	10.1	22	5
8.	Pat Freiermuth	Pittsburgh Steelers	31	365	11.8	57	1
9.	Dawson Knox	Buffalo Bills	31	359	11.6	45	4
10.	Mark Andrews	Baltimore Ravens	31	359	11.6	36	0

ROOKIE TIGHT ENDS IN 2022

Chia Okonkwo was selected by the Titans in the fourth round of the 2022 NFL Draft. He was the 143rd overall pick and the 10th tight end selected in the draft. Nevertheless, he led all tight ends in his rookie class with 450 receiving yards. His 32 receptions ranked fourth within the group, while his three touchdown catches tied for the lead (Isaiah Likely and Jelani Woods).

Among rookies at all positions, Okonkwo's 450 receiving yards ranked eighth.

Most receiving yards by rookie tight ends in 2022:

	Draft Round								
Play	ver er	Team	(Overall)	Rec	Yards	Avg	TD		
1.	Chig Okonkwo	Ten	4 (143)	32	450	14.1	3		
2.	Greg Dulcich	Den	3 (80)	33	411	12.5	2		
3.	Cade Otton	TB	4 (106)	42	391	9.3	2		
4.	Isaiah Likely	Bal	4 (139)	36	373	10.4	3		
5.	Jelani Woods	Ind	3 (73)	25	312	12.5	3		
6.	Daniel Bellinger	NYG	4 (112)	30	268	8.9	2		
7.	Trey McBride	Ari	2 (55)	29	265	9.1	1		
8.	Jake Ferguson	Dal	4 (129)	19	174	9.2	2		
9.	Connor Heyward	Pit	6 (208)	12	151	12.6	1		
10.	Teagan Quitoriano	Hou	5 (170)	7	113	16.1	2		
	James Mitchell	Det	5 (177)	11	113	10.3	1		



FRANCHISE ROOKIE TIGHT ENDS

In 2022, **Chig Okonkwo** had one of the most productive seasons in franchise history by a rookie tight end. His 450 receiving yards established a new record for Titans/Oilers rookies at his position, while his 32 receptions tied for the third-best total among the organization's rookies at his position. The fourth-round pick from the University of Maryland also became the second Titans/Oilers rookie tight end with three or more touchdown receptions, joining **Chris Dressel**, who had four touchdown catches after entering the NFL in 1983.

Most receiving yards by a rookie tight end in franchise history:

Pla	yer	Rookie Year	Receiving Yards	
1.	Chig Okonkwo	2022	450	
2.	Ben Troupe	2004	329	
3.	Chris Dressel	1983	316	
4.	Bo Scaife	2005	273	
5.	Willie Frazier	1964	227	

Most receptions by a rookie tight end in franchise history:

Pla	yer	Rookie Year	Receptions	
1.	Bo Scaife	2005	37	
2.	Ben Troupe	2004	33	
3.	Chig Okonkwo	2022	32	
	Chris Dressel	1983	32	
5.	Erron Kinney	2000	19	

Most touchdown receptions by a rookie tight end in franchise history:

Play	yer	Rookie Year	TD Receptions	
1.	Chris Dressel	1983	4	
2.	Chig Okonkwo	2022	3	
3.	Jonnu Smith	2017	2	
	Bo Scaife	2005	2	
	Willie Frazier	1964	2	

MORE TITANS TIGHT ENDS

86 - TE KEVIN RADER

6-4, 250, 2nd Year, Youngstown State

- > Kevin Rader was signed from the practice squad to the 53-man roster on Oct. 4, 2022.
- ➤ Rader initially joined the Titans in 2022, signing to the practice squad on Sept. 1 and then to the 53-man roster on Sept. 22. During the 2022 season, he appeared in 14 games with two starts and ranked fourth on the team with nine special teams tackles.

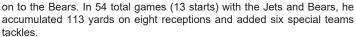


- ➤ Prior to joining the Titans, Rader appeared in seven career NFL games, all with the Pittsburgh Steelers. His totals included two receptions for eight yards and three special teams tackles.
- > In 2021, Rader registered six games played, one start and two receptions for eight yards with the Steelers.
- > After originally entering the NFL as an undrafted free agent with the Green Bay Packers in 2018, Rader spent the majority of 2019 and 2020 on the Steelers practice squad.
- > A native of Pittsburgh, Pa., Rader played 42 games for Youngstown State University, totaling 44 receptions for 601 yards and four touchdowns during his college career.

88 - TE TREVON WESCO

6-3, 267, 5th Year/1st with Titans, West Virginia

- > Trevon Wesco (name pronounced "tray-VON WESK-oh") was signed by the Titans as an unrestricted free agent on March 31, 2023.
- > Joined the Titans after one season with the Chicago Bears.
- > After he was selected by the New York Jets in the fourth round (121st overall) of the 2019 NFL Draft, he spent three seasons with the Jets before moving



- ➤ Prior to the 2022 season, Wesco was acquired by the Bears off waivers from the Jets. He saw action in 14 games with one start for Chicago, catching two passes for 26 yards and adding a special teams stop. He also caught a pass for a two-point conversion.
- ➤ Wesco played three seasons at West Virginia University (2016-18) after transferring from Lackawanna College (2014-15). At West Virginia, he appeared in 35 games, totaling 28 receptions for 373 yards and two touchdowns. He was a first-team All-Big 12 selection as a senior after registering 26 catches for 366 yards and a score.
- He is a native of Martinsburg, W.Va.

2023 Game Notes:

- > At New Orleans (9/10), started in his Titans debut.
- ➤ At Indianapolis (10/8), kept a drive alive with a 21-yard reception to convert a third-and-one during the team's opening possession, leading to a field goal. The catch, which was his first of the season, was his longest reception since a 23-yarder as a member of the Chicago Bears at the New York Giants on Oct. 2, 2022.

81 - TE JOSH WHYLE

6-7, 248, Rookie, Cincinnati

- > Josh Whyle (last name pronounced "WHY-lee") was selected by the Titans in the fifth round (147th overall) of the 2023 NFL Draft.
- ➤ In five seasons at Cincinnati (2018-22), Whyle appeared in 52 games with 20 starts and tallied 88 receptions for 1,062 yards with 15 touchdowns with all but two catches coming in his final three seasons. He set the Cincinnati school record for career



- touchdown receptions by a tight end (15), breaking Brent Celek's mark.
- > As a senior in 2022, he appeared in 12 games with 10 starts and collected All-AAC first-team honors. As a team captain, he hauled in 32 passes for 326 yards with three touchdowns.
- ➤ As a junior in 2021, he played in 14 games with eight starts and earned All-AAC honorable mention accolades. He finished second on the squad with six touchdowns to go along with his 332 receiving yards on 26 catches. He scored five touchdowns in four weeks from Oct. 23 to Nov. 12.
- He is a native of Cincinnati. Ohio.

2023 Game Notes:

- > At New Orleans (9/10), made his NFL debut.
- > Against Cincinnati (10/1), totaled two receptions for 26 yards and a touchdown. In the second quarter, he gained 24 yards on his first career reception on a pass from Ryan Tannehill to set up a Titans touchdown on the ensuing snap. With 10 seconds remaining in the first half, he scored his first career touchdown on a two-yard toss from running back Derrick Henry.
- > At Indianapolis (10/8), logged his first career start and caught one pass for seven yards. He added a special teams tackle.
- > Against Atlanta (10/29), he was inactive with a concussion.
- > Against Indianapolis (12/3), he contributed to a touchdown drive in the third quarter with a 16-yard reception.



TITANS WIDE RECEIVERS

Name	Ht	Wt	Exp	College
Burks, Treylon	6-2	225	2	Arkansas
Dowell, Colton	6-3	212	R	Tennessee-Martin
Hopkins, DeAndre	6-1	212	11	Clemson
Jackson, Kearis (IR)	5-11	196	R	Georgia
Kinsey, Mason	5-11	200	1	Berry College
Moore, Chris	6-1	200	8	Cincinnati
Philips, Kyle	5-11	189	2	UCLA
Westbrook-Ikhine, Nick (IR)	6-2	211	4	Indiana
	Burks, Treylon Dowell, Colton Hopkins, DeAndre Jackson, Kearis (IR) Kinsey, Mason Moore, Chris Philips, Kyle	Burks, Treylon 6-2 Dowell, Colton 6-3 Hopkins, DeAndre 6-1 Jackson, Kearis (IR) 5-11 Kinsey, Mason 5-11 Moore, Chris 6-1 Philips, Kyle 5-11	Burks, Treylon 6-2 225 Dowell, Colton 6-3 212 Hopkins, DeAndre 6-1 212 Jackson, Kearis (IR) 5-11 196 Kinsey, Mason 5-11 200 Moore, Chris 6-1 200 Philips, Kyle 5-11 189	Burks, Treylon 6-2 225 2 Dowell, Colton 6-3 212 R Hopkins, DeAndre 6-1 212 11 Jackson, Kearis (IR) 5-11 196 R Kinsey, Mason 5-11 200 1 Moore, Chris 6-1 200 8 Philips, Kyle 5-11 189 2

#16 • WR TREYLON BURKS

6-2, 225, 2nd Year, Arkansas Click for complete bio

Wide receiver Treylon Burks is in his second NFL season in 2023. He was selected by the Titans in the first round (18th overall) of the 2022 NFL Draft.

As a rookie, Burks appeared in 11 games with six starts, totaling 33 receptions for 444 yards and one touchdown. His reception total tied for third



place on the team, while his yardage total tied for third on the squad. Among NFL rookies in 2022, Burks' 444 receiving yards ranked ninth.

In three seasons (2019-21) at the University of Arkansas, Burks appeared in 32 career games with 30 starts. He totaled 146 receptions for 2,399 yards and 18 touchdowns to go along with 32 rushing attempts for 222 yards and one score. He returned 13 punts for 134 yards (10.3-yard average) and returned 11 kickoff returns for 226 yards (20.5 avg.).

At the conclusion of his collegiate career, he ranked sixth in Razorbacks history in career receptions and receiving yards, and his touchdown reception total tied for fifth all-time. He set an Arkansas record with 10 career 100-yard receiving games, including a school-record six 100yard receiving performances in his final year.

Burks earned All-SEC honors in each of his three seasons: in 2019, second-team All-SEC as a returner and All-Freshman as a receiver; secondteam All-SEC in 2020; and first-team All-SEC in 2021.

The Warren, Ark., native was drafted with the highest pick of any Arkansas player since **Darren McFadden** was taken fourth overall in 2008. and Burks was the first Arkansas wide receiver to be selected in the first round since Matt Jones was taken 21st overall by Jacksonville in 2006.

As a junior in 2021, Burks was named first-team All-SEC after totaling 66 receptions (seventh in the SEC) for 1,104 yards (fourth) and 11 touchdowns (fourth). His 92.0 receiving yards per game ranked third in the SEC behind only Jameson Williams (104.8) and Wan'Dale Robinson (102.6).

As a sophomore in 2020, he was named second-team All-SEC after contributing 51 receptions for 820 yards and seven touchdowns. His 91.1



receiving yards per game ranked third in the SEC behind only Elijah Moore (149.1) and **DeVonta Smith** (142.8).

2023 Game Notes:

2023 Regular Season Week 17: Titans at Texans

- > At New Orleans (9/10), caught two passes for 18 yards and rushed once for nine vards.
- > Against the Los Angeles Chargers (9/17), led the offense with 76 receiving yards on three catches. He registered a career-long 70-yard catch in the second quarter, leading to a touchdown two plays later. It was the team's longest reception since a 75-yard touchdown catch by Corey Davis against Detroit on Dec. 20, 2020.
- At Cleveland (9/24), caught one pass for five yards and forced a 26-yard pass interference penalty in the second quarter.
- Against Cincinnati (10/1), at Indianapolis (10/8) and against Baltimore (10/15), he was inactive with a knee injury.
- > Against Atlanta (10/29), returned to the lineup but did not record a catch.
- > At Pittsburgh (11/2), posted two receptions for 23 yards before leaving the game late in the fourth quarter with an injury. In the fourth quarter, he caught a 21-yard pass from Will Levis from the Titans' eight-yard line.
- > At Tampa Bay (11/12), at Jacksonville (11/19) and against Carolina (11/26), he was inactive with a concussion.
- Against Indianapolis (12/3), he returned after missing three games.
- > At Miami (12/11), started and recorded a one-yard reception and a fiveyard rushing attempt.
- Against Houston (12/17), led the team with 62 receiving yards on three receptions. He hauled in a 37-yard pass in the first quarter during a touchdown drive and added a 20-yard catch later in the first quarter.
- Against Seattle (12/24), totaled two receptions for 25 yards.

Burks' Career Regular Season Statistics:

Year	Team	GP	GS	Rec	Yds	Avg	Lg	TD
2022	Ten	11	6	33	444	13.5	51	1
2023	Ten	9	8	14	210	15.0	70	0
Totals		20	14	47	654	13.9	70	1

Burks' Regular Season Single-Game Highs:

Receptions - 7 at Green Bay (11/17/22)

Receiving Yards - 111 at Green Bay (11/17/22)

Long Reception - 70 vs. Los Angeles Chargers (9/17/23)

Receiving Touchdowns - 1 at Philadelphia (12/4/22)

#10 • WR DeANDRE HOPKINS

6-1, 212, 11th Year/1st with Titans, Clemson Click for complete bio

Wide receiver **DeAndre Hopkins** is in his 11th NFL season and his first campaign with the Titans in 2023. He was signed by the team prior to training

Hopkins entered the league as the 27th overall pick in the 2013 NFL Draft out of Clemson and spent his first seven seasons with the Houston Texans

before being traded to the Arizona Cardinals in 2020.



In his first 10 seasons, Hopkins established himself as one of the premier receivers in NFL history. During that 10-year period, he ranked first in receptions (853), first in first-down receptions (594), second in receiving yards (11,298), fourth in receiving touchdowns (71), and first in receptions of 25-plus yards (102).

From 2013 through 2022, Hopkins surpassed 100 receptions four times, had six seasons reaching 1,000 receiving yards, recorded three seasons with at least 10 touchdowns, and posted 100 or more receiving yards in a game 40 times.

He has been named to five Pro Bowls (2015, 2017-20) and received AP All-Pro honors four times—first-team All-Pro from 2017 to 2019 and second-team All-Pro in 2020.

Through 2022, he had at least one reception in all 145 career games he played during the regular season. That represents the longest active streak in the NFL at the conclusion of 2022 and the fourth-longest streak in the Super Bowl era to begin a career. Hopkins was the only NFL player to have 100-plus receptions every season between 2018-20.

During the 2022 campaign with the Cardinals, Hopkins finished with a team-high 64 receptions for 717 yards (second on the team) and three touchdowns despite being limited to nine contests. His average of 7.1 receptions per game ranked fourth in the NFL among all players. His

three games with 10-plus receptions matched the second most in franchise annals behind **Larry Fitzgerald's** four such performances in 2017.

At the conclusion of his tenure with the Texans (2013-19), Hopkins owned several franchise records, including franchise marks for career receiving average (13.6), receptions in a season (115 in 2018; tied Andre Johnson, 2008), receiving touchdowns in a season (13 in 2017) and receiving first downs in a season (83 in 2015). When he left Houston, he ranked second on the franchise's all-time career charts in receptions (632), receiving yards (8,602) and touchdown catches (54), trailing only **Andre Johnson** in each category.

The Central, S.C., native appeared in 39 games with 32 starts over three seasons (2010-12) at Clemson and totaled 206 receptions for 3,020 yards and 27 touchdowns. He left Clemson ranked first in school history in receiving yards, first in receiving touchdowns, first in 100-yard receiving games (12) and second in receptions. As a junior (2012), he led the team with 82 receptions for 1,405 yards and 18 touchdowns.

2023 Game Notes:

TennesseeTitans.com/Media

- > At New Orleans (9/10), made his Titans debut and led the team with seven receptions for 65 yards, including a 16-yard catch to convert a third-and-10 in the fourth quarter. He was the first Titans player with seven receptions in a contest since Treylon Burks (seven) at Green Bay on Nov. 17, 2022.
- > Against the Los Angeles Chargers (9/17), tied for the team lead with four receptions and ranked third on the squad with 40 receiving yards. In the fourth quarter, he helped set up a go-ahead touchdown with a 14-yard catch to convert a third down. In overtime, he helped set up the game-winning field goal with another 14-yard grab.
- > At Cleveland (9/24), totaled a team-best 48 receiving yards on three receptions. All three of his receptions resulted in first downs, including a 26-yarder in the second quarter.
- ➤ Against Cincinnati (10/1), registered a team-high 63 receiving yards on four receptions. In the second quarter, he caught a 38-yard pass from Ryan Tannehill to convert a third down, leading to a Titans touchdown two plays later.
- > At Indianapolis (10/8), appeared in his 150th career game (regular season) and led the Titans with eight receptions and 140 receiving yards, averaging 17.5 yards per catch. In the third quarter, he recorded catches of 16 yards and 36 yards on consecutive plays, leading to a Titans touchdown on the following play. He hauled in a 20-yard pass later in the third quarter during a drive that ended in a field goal, and he caught a 25-yard pass in the fourth quarter. He registered his 40th career 100-yard receiving game, his first as a member of the Titans, and his first since Oct. 30, 2022 at Minnesota as a member of the Arizona Cardinals. It was the Titans' first individual 100yard receiving effort since Treylon Burks had 111 yards at Green Bay on Nov. 17, 2022, and Hopkins' 140 yards were the most by any Titans player in a game since A.J. Brown's 145 yards against the San Francisco 49ers on Dec. 23, 2021. Hopkins' eight receptions were his most in a game since a nine-catch effort against the San Francisco 49ers on Nov. 21, 2022 as a member of the Arizona Cardinals. It was the Titans' highest single-game total since A.J. Brown's 11 receptions against the 49ers on Dec. 23, 2021. Concluding the game with career totals of 879 receptions for 11,654 yards



and 71 touchdowns, Hopkins recorded the fifth-highest total of receptions in a player's first 150 career games in NFL history. The only players to catch more passes in their first 150 games were Antonio Brown (928 receptions in 146 games), Marvin Harrison (907), Andre Johnson (900) and Julio Jones (890). He became the fourth player in NFL history with at least one catch in each of his first 150 games, joining Marvin Harrison (190 consecutive games), Keyshawn Johnson (167) and Marshall Faulk (158).

- Against Baltimore (10/15), caught one pass for 20 yards.
- > Against Atlanta (10/29), led the team with 128 receiving yards and three touchdowns on four catches (32.0 avg.). It was his first career game with at least 100 receiving yards and three touchdown receptions. He logged his 13th career game with at least two touchdown receptions and his second career game with three touchdown receptions (Oct. 8, 2017 vs. Kansas City). It was his 41st career 100-yard receiving game and his second as a member of the Titans. In the first quarter, he caught his first touchdown as a member of the Titans on a 47-yard pass from Will Levis. It was Levis' first career touchdown pass, and Hopkins became the third player in NFL history to catch the first career touchdown pass of four different players, joining Marvin Harrison and Joey Galloway. He added a 16-yard touchdown reception in the second quarter and a 61-yard touchdown catch in the third quarter. The latter tied for the fourth-longest reception of his career.
- > At Pittsburgh (11/2), tied for the team lead with four receptions for 60 yards. He added a five-yard rushing attempt. In the first quarter, he converted a first-and-23 with a 29-yard reception. His 546 receiving yards ranked third for the franchise in its "Titans era" (1999 to present) for a player in the team's first eight games of a season, trailing only Derrick Mason's 599 yards in 2004 and Mason's 592 yards in 2003.
- > At Tampa Bay (11/12), totaled three receptions for 27 yards, including a 15-yard reception on the first offensive play of the game.
- > At Jacksonville (11/19), led the team with four receptions and 59 receiving yards, including a touchdown. On the final play of the third quarter, he caught a 43-yard touchdown pass from Will Levis. He became the 40th player in NFL history with 75 or more touchdown catches.
- > Against Carolina (11/26), led the team with 49 receiving yards and tied for third on the team with three receptions, including a pair of 19-yard grabs. He had a 19-yard reception on the first offensive play of the game.
- > Against Indianapolis (12/3), led the team with five receptions and 75 yards, including a touchdown. In the second quarter, he gained 27 yards on his 900th career reception, setting up a touchdown on the ensuing play. He became the 25th player in NFL history to reach 900 career receptions. Later in the second quarter, he caught an 18-yard pass from Will Levis to become the 29th player in NFL history to reach the 12,000-yard career receiving mark. In the fourth quarter, he scored on a three-yard reception to secure his eighth career season with at least five touchdown catches. He became the fifth NFL player to record 900 receptions (903), 12,000 receiving yards (12,072) and 75 receiving touchdowns (76) within his first 11 seasons, joining Marvin Harrison, Jerry Rice, Brandon Marshall and Larry Fitzgerald. He became the 17th all-time player and the only active player to hit all three numbers within a career, regardless of number of seasons accumulated. At 31 years and 180 days old, he became the fourth-youngest player in NFL history to reach 12,000 career receiving yards, trailing only Randy Moss (30 years and 306 days), Julio Jones (30 years and 317 days) and Fitzgerald (31 years and 77 days). In his 157th career game, he tied Marshall (157) as the fifth-fastest player in NFL history to reach 900 career receptions. Only Antonio Brown (143), Harrison (149), Andre Johnson (150) and Jones (153) reached the mark in fewer games.
- > At Miami (12/11), led the team with seven receptions and 124 receiving yards, including a touchdown. He produced his 42nd career 100-yard receiving game and his third 100-yard game as a member of the Titans. It was his 20th career performance with at least seven receptions, 100 receiving yards and one touchdown reception. Late in the second quarter, he caught a 45-yard pass from Will Levis, leading to a field goal as time expired in the half. In the final two minutes of the game, he helped set up the game-winning score with a 36-yard reception. With six touchdown catches over a seven-game span, he tied Tampa Bay's Mike Evans for the second-best total in the NFL behind only Dallas' CeeDee Lamb (seven).
- > Against Houston (12/17), tallied a pair of receptions for 21 total yards, including a 17-yard catch that helped lead to a field goal in the fourth quarter. He extended his active streak to 159 consecutive games with a reception—every game he has played since he entered the NFL. He surpassed Marshall Faulk (158) for the third-longest such streak to begin a career in NFL history behind only Marvin Harrison (190 consecutive games) and Keyshawn Johnson (167).
- ➤ Against Seattle (12/24), totaled two receptions for 20 yards. With a 13-yard catch in the second quarter, he extended his active streak to 160 consecutive games with a reception—every game he has played since he

entered the NFL. He owns the third-longest such streak to begin a career in NFL history behind only Marvin Harrison (190 consecutive games) and Keyshawn Johnson (167). In the fourth quarter, he drew a pass interference penalty on Seattle's defense to help set up a Titans touchdown in the fourth quarter.

Hopkins' Career Regular Season Statistics:

Year	Team	GP	GS	Rec	Yds	Avg	Lg	TD
2013	Hou	16	16	52	802	15.4	66	2
2014	Hou	16	16	76	1,210	15.9	76t	6
2015	Hou	16	16	111	1,521	13.7	61t	11
2016	Hou	16	16	78	954	12.2	51	4
2017	Hou	15	15	96	1,378	14.4	72t	13
2018	Hou	16	16	115	1,572	13.7	49t	11
2019	Hou	15	15	104	1,165	11.2	43t	7
2020	Ari	16	16	115	1,407	12.2	60	6
2021	Ari	10	10	42	572	13.6	55	8
2022	Ari	9	9	64	717	11.2	33t	3
2023	Ten	15	15	61	939	15.4	61t	6
Totals		160	160	914	12,237	13.4	76t	77

Hopkins' Career Postseason Statistics:

rear	ream	GP	GS	Kec	Yas	Avg	Lg	עו
2015	Hou	1	1	6	69	11.5	17	0
2016	Hou	2	2	11	132	12.0	38	1
2018	Hou	1	1	5	37	7.4	13	0
2019	Hou	2	2	15	208	13.9	41	0
Playoff	Totals	6	6	37	446	12.1	41	1

Hopkins' Regular Season Single-Game Highs:

Receptions - 14 at San Francisco (9/13/20)

Receiving Yards - 238 vs. Tennessee (11/30/14)

Long Reception - 76t vs. Washington (9/7/14)

Touchdowns - 3 (Twice, last vs. Atlanta, 10/29/23)

Hopkins' Playoff Single-Game Highs:

Receptions - 9 at Kansas City (1/12/20)

Receiving Yards - 118 at Kansas City (1/12/20)

Long Reception - 41 vs. Buffalo (1/4/20)

Touchdowns - 1 vs. Oakland (1/7/17)

NFL LEADERS SINCE 2013

Since entering the NFL as a first-round pick in 2013, Titans wide receiver **DeAndre Hopkins** ranks among the league leaders in several receiving categories.

Most receptions since 2013:

Player		Current/Last Team	Receptions
1.	DeAndre Hopkins	Tennessee Titans	914
2.	Travis Kelce	Kansas City Chiefs	904
	Keenan Allen	Los Angeles Chargers	904
4.	Davante Adams	Las Vegas Raiders	854
5.	Stefon Diggs	Buffalo Bills	799
6.	Antonio Brown	Tampa Bay Buccaneers	777
	Julio Jones	Philadelphia Eagles	777
8.	Mike Evans	Tampa Bay Buccaneers	756
9.	Jarvis Landry	New Orleans Saints	713
10.	Zach Ertz	Arizona Cardinals	709

Most receiving yards since 2013:

Player		Current/Last Team	Receiving Yards
1.	DeAndre Hopkins	Tennessee Titans	12,237
2.	Mike Evans	Tampa Bay Buccaneers	11,588
3.	Julio Jones	Philadelphia Eagles	11,499
4.	Travis Kelce	Kansas City Chiefs	11,312
5.	Davante Adams	Las Vegas Raiders	10,609
6.	Keenan Allen	Los Angeles Chargers	10,530
7.	Antonio Brown	Tampa Bay Buccaneers	10,229
8.	Tyreek Hill	Miami Dolphins	9,981
9.	Stefon Diggs	Buffalo Bills	9,882
10.	Amari Cooper	Cleveland Browns	9.486

Most receiving touchdowns since 2013:

Player		Current/Last Team	Receiving TDs	
1.	Mike Evans	Tampa Bay Buccaneers	94	
2.	Davante Adams	Las Vegas Raiders	92	
3.	DeAndre Hopkins	Tennessee Titans	77	
4.	Antonio Brown	Tampa Bay Buccaneers	76	
5.	Tyreek Hill	Miami Dolphins	75	
6.	Travis Kelce	Kansas City Chiefs	74	
7.	Stefon Diggs	Buffalo Bills	67	
8.	Jimmy Graham	New Orleans Saints	64	
9.	Amari Cooper	Cleveland Browns	60	
10.	Odell Beckham Jr.	Baltimore Ravens	59	
	Keenan Allen	Los Angeles Chargers	59	
	Adam Thielen	Carolina Panthers	59	

Most 100-yard receiving games since 2013:

			100-Yard	
Play	yer	Current/Last Team	Rec Games	
1.	Julio Jones	Philadelphia Eagles	50	
2.	Antonio Brown	Tampa Bay Buccaneers	43	
3.	DeAndre Hopkins	Tennessee Titans	42	
4.	Davante Adams	Las Vegas Raiders	41	
5.	Keenan Allen	Los Angeles Chargers	38	
6.	Travis Kelce	Kansas City Chiefs	37	
7.	Stefon Diggs	Buffalo Bills	36	
	Mike Evans	Tampa Bay Buccaneers	36	
9.	Amari Cooper	Cleveland Browns	35	
10.	Tyreek Hill	Miami Dolphins	33	

CONSECUTIVE GAMES WITH RECEPTION

DeAndre Hopkins has at least one reception in every game he has played during his career. He owns the longest active streak in the NFL, and he is tied for the third-longest streak to begin a career in the Super Bowl era (since 1966).

Most consecutive games with at least one reception, active streak:

Player		Current Team	Games	
1.	DeAndre Hopkins	Tennessee Titans	160	
2.	Travis Kelce	Kansas City Chiefs	157	
3.	Stefon Diggs	Buffalo Bills	134	
4.	Davante Adams	Las Vegas Raiders	129	
5.	Zach Ertz	Arizona Cardinals	123	
6.	George Kittle	San Francisco 49ers	97	
7.	Evan Engram	Jacksonville Jaguars	92	
8.	Keenan Allen	Los Angeles Chargers	71	
9.	Mike Evans	Tampa Bay Buccaneers	70	
10.	Tyreek Hill	Miami Dolphins	68	
	Amari Cooper	Cleveland Browns	68	

Consecutive games with a reception to begin a career, Super Bowl era (1966–present):

Play	ver .	Position	Games	
1.	Marvin Harrison	WR	190	
2.	Keyshawn Johnson	WR	167	
3.	DeAndre Hopkins	WR	160 (active)	
4.	Marshall Faulk	RB	158	
5.	Jeremy Shockey	TE	136	
6.	Calvin Johnson	WR	135	
7.	Stefon Diggs	WR	134 (active)	
8.	Michael Crabtree	WR	120	
9.	Allen Robinson	WR	116	
10.	Randy Moss	WR	101	

* Playoffs

🗑 TennesseeTitans.com/Media

PLAYERS WITH 900/12,000/75

Wide receiver **DeAndre Hopkins** is one of 17 players in NFL history to reach 900 receptions, 112,000 receiving yards and 75 touchdown catches during a career.

Players in NFL history with 900 receptions, 12,000 receiving yards and 75 touchdown catches:

Player	Games	Receptions	Yards	Rec TDs
Jerry Rice HOF	303	1,549	22,895	197
Larry Fitzgerald	263	1,432	17,492	121
Tony Gonzalez HOF	270	1,325	15,127	111
Marvin Harrison HOF	190	1,102	14,580	128
Cris Carter HOF	234	1,101	13,899	130
Tim Brown HOF	255	1,094	14,934	100
Terrell Owens HOF	219	1,078	15,934	153
Anquan Boldin	202	1,076	13,779	82
Reggie Wayne	211	1,070	14,345	82
Steve Smith Sr.	219	1,031	14,731	81
Isaac Bruce HOF	223	1,024	15,208	91
Hines Ward	217	1,000	12,083	85
Randy Moss HOF	218	982	15,292	156
Brandon Marshall	179	970	12,351	83
Andre Reed HOF	234	951	13,198	87
Antonio Brown	146	928	12,291	83
DeAndre Hopkins	160	914	12,237	77

HOF - Member of the Pro Football Hall of Fame

Among the players to accomplish the feat, Hopkins joined Marvin Harrison, Jerry Rice, Brandon Marshall and Larry Fitzgerald as the NFL's only players to reach each of the milestones—900 receptions, 12,000 receiving yards and 75 receiving touchdowns—within his first 11 seasons.

Players in NFL history with 900 receptions, 12,000 receiving yards and 75 receiving touchdowns in their first 11 seasons:

First 11 Rec TDs **Player Seasons** Receptions Yards Marvin Harrison 1996-2006 1,022 13,697 122 Jerry Rice 1985-1995 942 15,123 146 Brandon Marshall 2006-2016 941 12,061 82 DeAndre Hopkins 2013-2023 914 12.237 77 Larry Fitzgerald 2004-2014 909 12,151 89

QUICKEST TO 900

On Dec. 3, 2023 against the Indianapolis Colts, DeAndre Hopkins recorded his 900th career reception in his 157th career game. He tied Brandon Marshall for the fifth-fewest games needed to reach the mark in

Fewest games needed to reach 900 career receptions, NFL history:

Player		Games to Reach 900 Receptions
1.	Antonio Brown	143
2.	Marvin Harrison	149
3.	Andre Johnson	150
4.	Julio Jones	153
5.	DeAndre Hopkin	s 157
	Brandon Marshall	157

HOPKINS' CAREER 100-YARD RECEIVING GAMES

Page 66

Date	Орр	W/L	Rec.	Yds.	Avg.	Lg	TD
11/30/14	Tennessee	W	9	238	26.4	58t	2
10/29/17	at Seattle	L	8	224	28.0	72t	1
12/15/18	at NY Jets	W	10	170	17.0	45t	2
10/8/15	Indianapolis	L	11	169	15.4	34	0
9/30/18	at Indianapolis	W	10	169	16.9	30	1
12/20/20	Philadelphia	W	9	169	18.8	45	1
10/30/22	at Minnesota	L	12	159	13.3	33	1
10/4/15	at Atlanta	L	9	157	17.4	28	0
10/7/18	Dallas	W	9	151	16.8	49	0
9/13/20	at San Francisco	o W	14	151	10.8	33	0
12/10/17	San Francisco	L	11	149	13.5	29t	2
10/18/15	at Jacksonville	W	10	148	14.8	29	2
12/30/18	Jacksonville	W	12	147	12.3	43	0
10/8/23	at Indianapolis	s L	8	140	17.5	36	0
9/27/20	Detroit	L	10	137	13.7	30	0
12/13/20	at NY Giants	W	9	136	15.1	41	0
10/11/20	at NY Jets	W	6	131	21.8	45	1
10/29/23	Atlanta	W	4	128	32.0	61t	3
11/15/20	Buffalo	W	7	127	18.1	43t	
11/27/17	at Baltimore	L	7	125	17.9	39	0
12/11/23	at Miami	W	7	124	17.7	45	1
1/1/17	at Tennessee	L	7	123	17.6	51	0
12/8/19	Denver	L	7	120	17.1	43t	
12/15/19	at Tennessee	W	6	119	19.8	35	0
11/22/15	NY Jets	W	5	118	23.6	61t	2
1/12/20 *	at Kansas City	L	9	118	13.1	38	0
9/15/13	Tennessee	W	7	117	16.7	28	
12/27/15	at Tennessee	W	7	117	16.7	44	1
9/21/14	at NY Giants	L	6	116	19.3	49	0
11/2/14	Philadelphia	L	6	115	19.2	45	
9/18/16	Kansas City	W	7	113	16.1	35	1
11/12/17	at LA Rams	L	7	111	15.9	36	0
9/9/19	at New Orleans	L	8	111	13.9	38	2
9/16/18	at Tennessee	L	6	110	18.3	31	1
10/27/19	Oakland	W	11	109	9.9	21	0
10/20/14	at Pittsburgh	L	6	108	18.0	32	0
10/1/17	Tennessee	W	10	107	10.7	21	1
10/20/19	at Indianapolis	L	9	106	11.8	21	1
11/4/18	at Denver	W	10	105	10.5	16t	1
12/23/18	at Philadelphia	L	9	104	11.6	18	0
10/25/20	Seattle	W	10	103	10.3	35t	1
10/20/22	New Orleans	w	10	103	10.3	18	0
9/27/15	Tampa Bay	W	8	101	12.6	29	1



YOUNGEST TO 12,000

On Dec. 3, 2023, **DeAndre Hopkins** had 75 yards against the Indianapolis Colts to surpass 12,000 receiving yards for his career. At 31 years, 180 days old, he became the fourth-youngest player in NFL history to reach the milestone.

Youngest players in NFL history to reach 12,000 career receiving yards:

Player		Age Reaching 12,000 Yards
1.	Randy Moss	30 years, 306 days
2.	Julio Jones	30 years, 317 days
3.	Larry Fitzgerald	31 years, 77 days
4.	DeAndre Hopkins	31 years, 180 days

RECEPTIONS PER GAME IN 2022

DeAndre Hopkins totaled 64 receptions for 717 yards and three touchdowns in 2022 despite being limited to nine games. His average of 7.1 receptions per game ranked fourth in the NFL among all players.

Most receptions per game in 2022:

					Receptions
Play	/er	Team	Games	Receptions	Per Game
1.	Cooper Kupp	LA Rams	9	75	8.3
2.	Justin Jefferson	Minnesota	17	128	7.5
3.	Ja'Marr Chase	Cincinnati	12	87	7.3
4.	DeAndre Hopkins	Arizona	9	64	7.1
5.	Tyreek Hill	Miami	17	119	7.0
6.	Chris Godwin	Tampa Bay	15	104	6.9
7.	Stefon Diggs	Buffalo	16	108	6.8
8.	Amon-Ra St. Brown	Detroit	16	106	6.6
	Keenan Allen	LA Chargers	s 10	66	6.6
10.	Travis Kelce (TE)	Kansas City	17	110	6.5



#15 • WR NICK WESTBROOK-IKHINE

6-2, 211, 4th Year, Indiana Click for complete bio

Wide receiver **Nick Westbrook-Ikhine** is in his fourth NFL season in 2023. He was originally signed by the Titans as a rookie free agent on May 7, 2020.

From the beginning of 2021, his second year in the NFL, through his third year, Westbrook-Ikhine led the Titans in receiving yards (873) and touchdown catches (seven), and his 63 receptions in that time tied for first place.



In 2022, Westbrook-Ikhine appeared in all 17 games with a career-high 13 starts. He posted 25 catches for 397 yards and three touchdowns.

In 2021, he played in 16 games with seven starts. He ranked second on the team and set career highs with 38 receptions, 476 receiving yards and four touchdown catches, and he added three tackles on special teams. Westbrook-Ikhine was named the team's 2021 recipient of the Ed Block Courage Award.

As a rookie in 2020, he appeared in 14 games with one start and totaled three receptions for 33 yards, two special teams tackles and one reception for a two-point conversion. In one playoff game, he registered two catches for 17 yards and a special teams tackle.

A native of Lake Mary, Fla., he appeared in 52 games with 36 starts at Indiana University, where he totaled 144 receptions for 2,226 yards with 16 touchdowns over four seasons. He ranked sixth in school history in catches, seventh in yardage and touchdowns, and tied for seventh in 100-yard receiving games (six). He became the seventh Hoosier to reach 125 receptions and 2,000 yards. As a senior in 2019, he caught 42 passes for 572 yards and five touchdowns.


2023 Game Notes:

- ➤ At New Orleans (9/10), ranked second on the team with four receptions and 58 receiving yards. He recorded catches of 21 and 24 yards in a span of three plays in the fourth quarter to help set up a field goal.
- ➤ Against the Los Angeles Chargers (9/17), caught three passes for 25 yards, including a four-yard touchdown with 2 minutes and 22 seconds remaining in the fourth quarter. It was his first touchdown reception of the season and his eighth career touchdown reception.
- ➤ Against Cincinnati (10/1), led the team with five receptions and finished second on the squad with 51 receiving yards. In the second quarter, he caught a 13-yard touchdown pass from Ryan Tannehill for his ninth career touchdown catch. Later in the second quarter, he added a 22-yard reception that preceded a Titans touchdown on the following play. During the contest he reached the 1,000-yard career receiving plateau.
- > Against Baltimore (10/15), led the offense with three receptions for 25 yards
- Against Atlanta (10/29), hauled in a 33-yard touchdown pass from Will Levis in the fourth quarter. The play ultimately provided the winning margin in the 28-23 victory. It was his third touchdown reception of 2023 and his 10th career touchdown catch.
- > At Pittsburgh (11/2), hauled in a 23-yard pass from Will Levis in the second quarter during a touchdown drive.
- > Against Carolina (11/26), tied for the team lead with four receptions and tied for third on the team with 41 receiving yards. He helped set up a field goal at the end of the first half with an 18-yard reception.
- > Against Indianapolis (12/3), turned a pass from Will Levis into a 28-yard gain in the fourth quarter during a touchdown drive.
- ➤ At Miami (12/11), totaled 28 yards on a pair of receptions. He helped set up the first of the team's final two touchdowns in the comeback win with a 23-yard grab. He capped the drive by scoring his second career two-point conversion on a pass from Will Levis.
- ➤ Against Houston (12/17), caught a 33-yard pass in the first quarter to help set up a touchdown two plays later.
- ➤ Placed on injured reserve on Dec. 20, 2023.

Westbrook-Ikhine's Career Regular Season Statistics:

Year	Team	GP	GS	Rec	Yds	Avg	Lg	TD
2020	Ten	14	1	3	33	11.0	19	0
2021	Ten	16	7	38	476	12.5	46	4
2022	Ten	17	13	25	397	15.9	63t	3
2023	Ten	14	9	28	370	13.2	33t	3
Totals		61	30	94	1276	13.6	63t	10





Westbrook-Ikhine's Career Postseason Statistics:

TennesseeTitans.com/Media

Year	Team	GP	GS	Rec	Yds	Avg	Lg	TD
2020	Ten	1	0	2	17	8.5	12	0
2021	Ten	1	0	0	0	-	0	0
Totals		2	0	2	17	8.5	12	0

Westbrook-Ikhine's Regular Season Single-Game Highs:

Receptions - 7 vs. Houston (11/21/21) Receiving Yards - 119 vs. Denver (11/13/22) Long Reception - 63t vs. Denver (11/13/22) Receiving Touchdowns - 2 vs. Denver (11/13/22)

Westbrook-Ikhine's Playoff Single-Game Highs:

Receptions - 2 vs. Baltimore (1/10/21) Receiving Yards - 17 vs. Baltimore (1/10/21) Long Reception - 12 vs. Baltimore (1/10/21)

MORE TITANS WIDE RECEIVERS

14 - WR COLTON DOWELL 6-3, 312, Rookie, Tennessee-Martin

- ➤ The Titans selected Colton Dowell with the 228th overall pick in the seventh round of the 2023 NFL Draft.
- During six seasons at Tennessee-Martin, Dowell appeared in 47 games with 34 starts and recorded 177 receptions for 2,796 yards and 19 touchdowns. He established a new UT-Martin record for career receiving yardage and also registered 11 career 100-yard receiving performances.



- > He earned first-team All-OVC honors in 2020 and 2022 and secondteam All-OVC honors in 2019 and 2021.
- As a graduate in 2022, he started all 11 games for the Skyhawks at wide receiver and tallied 67 receptions for 1,036 yards and six touchdowns to lead the team to an OVC Championship. He became the fourth player in program history to eclipse 1,000 receiving yards in a season, averaging 15.5 yards per reception and 94.7 all-purpose yards per game. Within the conference, he finished in the top five in receptions (second), receiving yards (second), receiving yards per game (second) and touchdowns (fourth). Among all FCS players, he ranked ninth in receiving yards per game, 13th in receiving yards and 19th in receptions per game.
- > As a senior in 2021, he started six games for the Skyhawks before suffering a season-ending injury. His totals included 22 receptions for 398 yards and two touchdowns.
- He is a native of Lebanon, Tenn.

2023 Game Notes:

- > Against Cincinnati (10/1), made his NFL debut.
- > Against Carolina (11/26), led the team with two special teams tackles.
- > Against Seattle (12/24), tallied his first NFL reception for a three-yard gain on a pass from Ryan Tannehill.

5 - WR KEARIS JACKSON 5-11, 196, Rookie, Georgia

- Kearis Jackson (first name pronounced "key-AIRiss") was signed by the Titans as a rookie free agent following the 2023 NFL Draft.
- > Jackson appeared in 55 games with 14 starts over five seasons at Georgia (2018-22). His career totals included 78 receptions for 1,107 yards and four touchdowns, and he also returned 35 kickoffs for 805 yards and 42 punts for 338 yards.



- As a graduate in 2022, he played in all 15 games with three starts and finished with 21 receptions for 320 yards. He also returned 18 kickoffs for 391 yards. His efforts helped the Bulldogs to a perfect 15-0 record, an SEC championship and a second consecutive national championship.
- ➤ As a senior in 2021, he played in 15 games with two starts, totaling 16 receptions for 194 yards and one touchdown to go along with 22 punt returns for 189 yards (8.6-yard average) and six kickoff returns for 116 yards. He helped the Bulldogs to an FBS championship.
- He is a native of Fort Valley, Ga.

2023 Game Notes:

- At New Orleans (9/10), returned four punts for 37 yards (9.3 avg.), including a 14-yard return, in his NFL debut.
- > Placed on injured reserve on Sept. 22, 2023.

12 - WR MASON KINSEY 5-10, 198, 1st Year, Berry College

- Mason Kinsey rejoined the Titans during the 2021 offseason after previously signing with the team as a rookie free agent following the 2020 NFL Draft.
- In 2022, he spent the entire season with the Titans on the practice squad. He appeared in two games, totaling one reception for three yards and two punt returns for no yards.



- ➤ In 2021, he spent the entire season on the Titans
- practice squad. He saw action in one contest (Oct. 24 against Kansas City). ➤ He also spent time in 2020 on the New England Patriots' practice squad.
- A native of Demorest, Ga., he appeared in 43 games with 35 starts over four seasons at Berry College (2016-19). Totaled 203 receptions for 3,343 yards and 50 touchdowns, all of which rank first in program history. His career receiving yardage and touchdowns set Southern Athletic Association
- As a senior (2019), he started all 11 games and caught 65 passes for 1,221 yards and 16 touchdowns. Returned 13 kicks for 375 yards and one touchdown and returned 17 punts for 181 yards. Earned All-SAA first team recognition.

2023 Game Notes:

- ➤ Against Cincinnati (10/1), averaged 12.3 yards on three punt returns, including a career-long 21-yard punt return in the second quarter. It was the team's longest punt return since Robert Woods returned a punt 21 yards against Las Vegas on Sept. 25, 2022.
- > Against Houston (12/17), totaled 17 yards on a career-high four punt returns.
- Against Seattle (12/24), recorded a career-long six-yard reception in the first quarter, and he added an 11-yard punt return.

11 - WR CHRIS MOORE

6-1, 200, 4th Year/1st with Titans, Cincinnati

- > Chris Moore was signed by the Titans as an unrestricted free agent on April 19, 2023 after spending five seasons with the Baltimore Ravens (2016-20) and two seasons with the Houston Texans (2021-22).
- ➤ In 2022, he appeared in 16 games with seven starts for the Texans and tallied career highs in receptions (48) and receiving yards (548) to go along with two receiving scores.
- ➤ After being selected by the Ravens in the fourth round (107th overall) of the 2016 NFL Draft, Moore recorded 47 receptions for 511 yards with four touchdowns in five seasons with the team. He also excelled on special teams with the Ravens in returning kicks, as well as in punt coverage where he scored two touchdowns, one on a block return in 2016 and one recovering a loose ball in 2017.
- Moore played four seasons at the University of Cincinnati (2012-15), where he amassed 119 receptions for 2,301 yards and 26 touchdowns in 50

games played (34 starts). He left the school as the Bearcats' all-time leader in touchdown receptions and ranked sixth in receiving yards in program

> He is a native of Tampa, Fla.

2023 Game Notes:

- > At New Orleans (9/10), made his Titans debut.
- > Against the Los Angeles Chargers (9/17), caught a 49-yard pass from Ryan Tannehill in the fourth quarter to help set up a touchdown six plays later. It was the third-longest reception of his career.
- > At Cleveland (9/24), totaled 41 yards on a pair of receptions, including a 33-yard catch on a pass from Ryan Tannehill late in the second quarter to convert a fourth down.
- > Against Cincinnati (10/1), caught a 44-yard pass from Ryan Tannehill in the second quarter. It was his third consecutive games with a reception of at least 33 yards.
- > At Pittsburgh (11/2), caught a 29-yard pass from Will Levis in the fourth
- At Jacksonville (11/19), led the Titans with 87 scrimmage yards, including 38 rushing yards and 49 receiving yards. His scrimmage yardage total was the third-best figure of his career. In the first quarter, he rushed for a 38-yard gain on a reverse, logging the longest rushing attempt of his career. In the fourth quarter, his 49-yard reception helped set up a Titans touchdown. It tied for his longest reception of the season and tied for the third-longest catch of his career. It was also his third reception of the season of 40-plus yards.
- > Against Carolina (11/26), appeared in his 100th NFL game (regular season) and totaled three receptions for 41 yards. He added a 21-yard kickoff return—his first kickoff return as a member of the Titans and his first since 2019 as a member of the Baltimore Ravens. In the fourth quarter, he caught a 22-yard pass from Will Levis in the fourth quarter.
- At Miami (12/11), caught a 22-yard pass from Will Levis in the second quarter. He added a 23-yard kickoff return.
- Against Houston (12/17), totaled 39 yards on three receptions, including a 23-yard catch to convert a third-and-10 in overtime. He added a 19-yard kickoff return.

18 - WR KYLE PHILIPS 5-11, 189, 2nd Year, UCLA

- > The Titans selected Kyle Philips with the 163rd overall pick in the fifth round of the 2022 NFL Draft.
- > As a rookie in 2022, Philips appeared in four games before ending the campaign on injured reserve. He totaled eight receptions for 78 yards and five punt returns for 62 yards (12.4 avg.).
- Started 23 of his 34 games during a four-year career at UCLA, where he totaled 163 receptions for
- 1,821 yards and 17 touchdowns. He added 25 punt returns for 496 yards (19.8 avg.) with two touchdowns.
- > He registered at least one reception in 32 of his 34 college games, including a streak of 29 straight games to end his career.
- > At the end of his UCLA career, he ranked fourth on the school's all-time career receptions list. He was the first Bruin to lead the team in receptions in three straight seasons since Craig Bragg from 2001 to 2004.
- ➤ As a junior in 2021, he led the Bruins in receptions (59), receiving yards (739) and receiving touchdowns (10). He also led the team in punt returns (nine) and punt return average (22.6).
- As a redshirt freshman in 2019, he posted a career-high 60 receptions for 681 yards and five touchdowns.
- > He is a native of San Marcos, Calif.

2023 Game Notes:

- > Placed on injured reserve on Aug. 31, 2023.
- Activated from injured reserve on Oct. 7, 2023.
- > At Indianapolis (10/8), saw his first action of the season after spending the first four games on injured reserve. He gained 12 yards in the first quarter on his only punt return.
- Against Atlanta (10/29), caught three passes for 24 yards.
- > At Pittsburgh (11/2), tied for the team lead with four receptions and led the team with 68 receiving yards. His yardage total established a new career high. In the final minute of the first half, he recorded catches of 24 and 21 yards on consecutive plays to help set up a field goal.
- > At Tampa Bay (11/12), led the team in receiving yards for the second consecutive week, catching three passes for 61 yards. He hauled in passes from Will Levis of 29 and 23 yards in the fourth quarter.
- > At Jacksonville (11/19), caught one pass for 10 yards.



2023 Regular Season Week 17: Titans at Texans

TITANS OFFENSIVE **LINEMEN**

١o.	Name	Ht	Wt	Exp	College
55	Brewer, Aaron	6-1	295	4	Texas State
32	Levin, Corey	6-4	307	5	Chattanooga

GUARDS

No.	Name	Ht	Wt	Exp	College
60	Brunskill, Daniel	6-5	300	5	San Diego State
76	Rupcich, Andrew	6-6	318	1	Culver-Stockton
77	Skoronski, Peter	6-4	313	R	Northwestern
72	Throckmorton, Calvin	6-5	311	3	Oregon

TACKLES

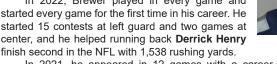
170	IXEEO				
No.	Name	Ht	Wt	Exp	College
71	Dillard, Andre	6-5	315	5	Washington State
79	Duncan, Jaelyn	6-6	306	R	Maryland
66	Hubbard, Chris (IR)	6-4	295	10	Alabama-Birmingham
61	Ojukwu, John	6-5	309	R	Boise State
78	Petit-Frere, Nicholas (IR)	6-5	316	2	Ohio State
75	Radunz, Dillon	6-6	301	3	North Dakota State

#55 • OL AARON BREWER

6-1, 295, 4th Year, Texas State Click for complete bio

Aaron Brewer is in his fourth NFL season in 2023. He was signed by the Titans as an undrafted free agent on May 7, 2020.

In 2022, Brewer played in every game and started every game for the first time in his career. He started 15 contests at left guard and two games at center, and he helped running back Derrick Henry



In 2021, he appeared in 12 games with a career-high five starts, including three starts at right guard and two starts at left guard.

As a rookie in 2020, he appeared in 12 games with one start at left guard (Nov. 22 at Baltimore) before landing on reserve/COVID-19 for the postseason.

The Dallas, Texas, native appeared in 48 games with 47 consecutive starts in four seasons at Texas State. During his college career, he started at least five games at every position on the offensive line. He totaled eight starts at left tackle, seven starts at left guard, 15 starts at center, five starts at right guard and 12 starts at right tackle.

As a senior, he started all 12 contests at right tackle and earned All-Sun Belt second-team recognition. He was the highest-graded offensive lineman in the Sun Belt Conference (82.8) by Pro Football Focus, surrendering just three combined sacks and hits in 496 snaps in pass protection.

Brewer's Career Regular Season Games Played/Games Started:

Year	Team	GP	GS	Starts by Position	
2020	Ten	12	1	LG-1	
2021	Ten	12	5	LG-2, RG-3	
2022	Ten	17	17	LG-15, C-2	
2023	Ten	15	15	C-15	
NFL To	otals	56	38	LG-18, RG-3, C-17	

Brewer's Career Postseason Games Played/Games Started:

Year	Team	GP	GS	Starts by Position
2020	Ten	0	0	-
2021	Ten	1	0	
Playof	f Totals	1	0	



#60 • OL DANIEL BRUNSKILL

6-5, 300, 5th Year/1st with Titans, San Diego State Click for complete bio

Daniel Brunskill is in his fifth NFL season and his first campaign with the Titans in 2023. He was signed as an unrestricted free agent on March 20, 2023.

Brunskill joined the Titans after spending four seasons (2019-22) with the San Francisco 49ers. In San Francisco, he appeared in 61 games and

totaled 42 starts, including starts at every offensive line position: one at left tackle, one at left guard, eight at center, 28 at right guard and four at right tackle. During his four years with San Francisco, the 49ers ranked fifth in the NFL in rushing yards (8,7720) and third in rushing touchdowns (84).

Brunskill also arrived in Tennessee with nine games of postseason experience, including a Super Bowl appearance during the 2019 season.

In 2022, Brunskill played in 14 contests with one start at left guard and one start at right guard. He contributed to an offense that ranked fifth in the league in total yards and sixth in scoring.

In 2021, he recorded a career-high 17 starts, all at right guard.

In 2017, Brunskill entered the NFL as an undrafted college free agent with the Atlanta Falcons. He spent two years on Atlanta's practice squad before signing with San Francisco in 2019.

The Valley Center, Calif., native played four seasons at San Diego State University (2013-16), where he appeared in 54 games with 32 starts. He switched from tight end to offensive line prior to his senior season and finished his college career with 15 receptions for 143 yards and three touchdowns.

Brunskill's Career Regular Season Games Played/Games Started:

Year	Team	GP	GS	Starts by Position
2019	SF	14	7	RT-4, RG-2, LT-1
2020	SF	16	16	RG-8, C-8
2021	SF	17	17	RG-17
2022	SF	14	2	RG-1, LG-1
2023	Ten	13	13	RG-13
NFL To	tals	74	55	RG-41, C-8, RT-4, LG-1, LT-1

Brunskill's Career <u>Postseason</u> Games Played/Games Started:

Year	Team	GP	GS	Starts by Position	
2019	SF	3	0	-	
2021	SF	3	3	RG-3	
2022	SF	3	0		
Playoff	Totals	9	3	RG-3	

#71 • OL ANDRE DILLARD

6-5, 315, 5th Year/1st with Titans, Washington State Click for complete bio

Andre Dillard is in his fifth NFL season and his first campaign with the Titans in 2023. He was signed as an unrestricted free agent on March 20, 2023.

Dillard joined the Titans after spending four seasons (2019-22) with the Philadelphia Eagles. In Philadelphia, he played in 43 games with nine starts,

including eight starts at left tackle and one start at right tackle.

In 2022, he appeared in 12 games and added three games played during the postseason. He was part of a team that won the NFC and advanced to Super Bowl LVII.

In 2021, the Eagles led the NFL in rushing offense (159.7 yards/game). Dillard recorded 15 games played and five starts.

As a rookie in 2019, Dillard played in every game and notched four starts—three at left tackle and one at right tackle.

The Eagles selected Dillard in the first round (22nd overall) of the 2019 NFL Draft following his career at Washington State, where he earned All-America honors as a senior after allowing one sack in 722 pass-blocking snaps. He played 42 games during his college career, including 39 starts at left tackle to end his college career for the Cougars.

He is a native of Woodinville, Wash.



Dillard's Career Regular Season Games Played/Games Started:

Year	Team	GP	GS	Starts by Position	_
2019	Phi	16	4	LT-3, RT-1	
2020	Phi	0	0		
2021	Phi	15	5	LT-5	
2022	Phi	12	0		
2023	Ten	14	8	LT-8	
NEL To	tals	57	17	I T-16 RT-1	

Dillard's Career Postseason Games Played/Games Started:

Year	Team	GP	GS	Starts by Position
2019	Phi	1	0	-
2021	Phi	1	0	
2022	Phi	3	0	
Playoff	Totals	5	0	

#78 • OL NICHOLAS PETIT-FRERE

6-5, 316, 2nd Year, Ohio State Click for complete bio

Nicholas Petit-Frere (pronounced "puh-TEET FRAIR") is in his second NFL season in 2023. He was selected by the Titans with the 69th overall pick in the third round of the 2022 NFL Draft.

As a rookie, Petit-Frere started 16 games at right tackle. He joined **Michael Roos** (2005), **Chance Warmack** (2013) and **Jack Conklin** (2016)

as the only offensive linemen in the franchise's "Titans era" (1999–present) to start at least 16 games as a rookie. Petit-Frere helped running back **Derrick Henry** rush for 1,538 yards, which ranked second in the NFL.

In four seasons at Ohio State, Petit-Frere saw action in 35 career games with 20 starts. He was a member of three consecutive Big Ten Conference championship teams (2018-20) and was a part of two Ohio State teams that qualified for the College Football Playoffs (2019-2020).

As a junior in 2021, he was named first team All-Big Ten by both the coaches and media after starting all 12 games at left tackle, helping Ohio State lead the nation in total offense and scoring offense. He added first-team All-American honors by the Football Writers Association of America and CBS Sports.

As a sophomore in 2020, he received second-team All-Big Ten honors after starting seven games at right tackle for the eighth-ranked rushing attack in the country. He was an Academic All-Big Ten selection.

Petit-Frere is a native of Tampa, Fla.

2023 Notes:

> Placed on injured reserve on Nov. 11, 2023.

Petit-Frere's Career Regular Season Games Played/Games Started:

Year	Team	GP	GS	Starts by Position	
2022	Ten	16	16	RT-16	
2023	Ten	3	2	RT-1, LT-1	
NFL To	otals	19	18	RT-17. LT-1	

#77 • OL PETER SKORONSKI

6-4, 313, Rookie, Northwestern Click for complete bio

Peter Skoronski was selected by the Titans with the 11th overall pick in the first round of the 2023 NFL Draft.

During a three-year career at Northwestern University, Skoronski started all 33 games at left tackle without missing a game. He earned second-

tackle without missing a game. He earned secondteam All-Big Ten honors as a freshman and first-team recognition in each of the next two seasons. He became the first offensive

lineman in program history to earn two All-Big Ten first-team awards.

While he was a three-year starter at left tackle, he possesses the versatility to move inside to guard.

As a junior in 2022, he was named the Rimington-Pace Big Ten Offensive Lineman of the Year—the first ever by a Northwestern lineman—after starting all 12 games at left tackle. He was the first player in school history to become a unanimous first-team All-American and was named first-team All-Big Ten by coaches and media. He finished as a finalist for the







2022 Outland Trophy, recognizing nation's best college interior lineman on both offense and defense.

When the Titans drafted Skoronski, he became Northwestern's highest draft selection since guard **Chris Hinton** went to Denver with the fourth pick in 1983, and he was the 11th player in program history to be picked in the first round.

His grandfather, Bob Skoronski Sr., was a left tackle for the Green Bay Packers, playing nine total seasons with the franchise. He was a permanent offensive captain for the Packers under Vince Lombardi and played on five NFL championship teams. In 1976, he was inducted into the Packers Hall of Fame. Bob Skoronski Jr., Peter's father, was an All-Ivy League football player at Yale.

Peter Skoronski attended Maine South High School in Park Ridge, III.

Skoronski's 2023/Career Regular Season Games Played/Games Started:

Year	Team	GP	GS	Starts by Position	
2023	Ten	12	12	LG-12	

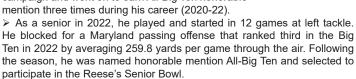
Skoronski's College Games Played/Games Started:

Year	Team	GP	ĠS	Starts by Position	
2020	Northwestern	9	9	LT-9	
2021	Northwestern	12	12	LT-12	
2022	Northwestern	12	12	LT-12	
Playoff Totals		33	33	LT-33	

MORE TITANS OFFENSIVE LINEMEN

79 - OL JAELYN DUNCAN 6-6, 306, Rookie, Maryland

- > Jaelyn Duncan was selected by the Tennessee Titans in the sixth round (186th overall) of the 2023 NFL Draft.
- In five seasons at Maryland (2018-22), Duncan appeared in 42 games with 39 starts. A four-year starter on the offensive line, he won the starting left tackle position one game into his redshirt freshman campaign and went on to earn All-Big Ten honorable mention three times during his career (2020-22).

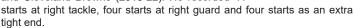


- As a junior in 2021, Duncan appeared in all 13 games with 11 starts at left tackle. He was part of an offense that set a program record for most passing yards in a season with 3,960, protecting quarterback Taulia Tagovailoa, who broke program records in passing yards (3,860), passing touchdowns (26), completions (328), completion percentage (69.2%) and 300-yard passing games (seven). Duncan was named honorable mention All-Big Ten.
- Duncan is a native of New Carrollton, Md.

66 - OL CHRIS HUBBARD

6-4, 295, 10th Year/1st with Titans, Alabama-Birmingham

- Chris Hubbard was signed by the Titans as a free agent on July 28, 2023.
- > Hubbard entered the NFL as an undrafted rookie free agent with the Steelers in 2013. Over the next nine seasons, he played in 85 total games with 49 starts during his time with the Steelers (2013-17) and Cleveland Browns (2018-22). He recorded 41



- In 2022, he played in four games with one start for the Browns.
- In 2019, Hubbard started 13 games at right tackle with the Browns.
- In 2018, he started a career-high 16 games in his first year in Cleveland.
- > During his college career at Alabama-Birmingham, he appeared in 40 games and notched 29 starts.
- > A native of Columbus, Ga., Hubbard's uncle is former NFL player Brentson Buckner, currently the defensive line coach for the Jacksonville
- He is a native of Columbus, Ga.

2023 Notes:

> Placed on injured reserve on Nov. 25, 2023.

62 - C/G COREY LEVIN

6-4, 307, 5th year, Chattanooga

- Corey Levin was claimed by the Titans off waivers from the New York Jets on Sept. 1, 2021, rejoining the team that selected him in the sixth round (217th overall) of the 2017 NFL Draft. After spending the first four games of 2021 on the practice squad, he was signed to the 53-man roster on Oct. 8.
- ➤ In 2022, he appeared in all 17 games, including starts at center in the final three games of the season.
- ➤ In 2021, he appeared in 12 games as a reserve.
- ➤ He played in 16 games during his previous stint with the Titans (2017-18) before spending time with Denver and Chicago in 2019 and New England in 2020. He signed with the Jets during the 2021 offseason and was there through the 2021 preseason.
- ➤ In 2018, he appeared in all 16 games for the Titans with one start (Oct. 21 vs. the Chargers in London).
- As a rookie in 2017, Levin spent the entire season on the 53-man roster but did not see game action. He was inactive 14 times and did not play in two other contests.
- A native of Dacula, Ga., he appeared in 52 career games with 51 starts at Chattanooga, 45 of which were consecutive. He developed versatility over his four-year collegiate career, making starts at left guard, and both tackle spots.

61 - OL JOHN OJUKWU 6-5, 309, Rookie, Boise State

- > John Ojukwu (last name pronounced "oh-JOOkoo") was signed by the Titans as a rookie free agent on May 12, 2023.
- > He spent the beginning of his rookie campaign on the practice squad before being promoted to the 53man roster in Week 16.
- In six seasons at Boise State (2017-22), he played in 56 games with 51 starts. He made 18 starts as a
- right tackle during his first two seasons and then transitioned to left tackle and started in all 33 games he played in his final three seasons. He ended his career with 43 consecutive starts.
- As a graduate in 2022, he was the only Bronco to start all 14 games on offense. He did not allow a sack and did not commit a false start or a holding penalty. He was a team captain and was named to the All-Mountain West first team.
- > As a senior in 2021, he started all 12 games at left tackle and was named to the All-Mountain West first team.
- > He is a native of Boise, Idaho.













75 - OL DILLON RADUNZ 6-6, 301, 3rd Year, North Dakota State

TennesseeTitans.com/Media

- > The Titans selected Dillon Radunz with the 53rd overall pick in the second round of the 2021 NFL Draft
- ➤ In 2022, he appeared in 11 games, including four starts. He started two games at left guard and two games at right guard. His season came to an end on Dec. 21 when he was placed on injured reserve.
- > As a rookie in 2021, he appeared in 12 games with one start at left tackle.
- > A native of Becker, Minn., Radunz declared for the NFL Draft after North Dakota State's lone fall game his senior season, choosing to forego the Bisons' spring football schedule.
- ➤ He started 32 collegiate games at NDSU and was a member of four Missouri Valley Football Conference championship teams and three NCAA Division I football national championships.
- ➤ In 2020, he made his 32nd consecutive and final start at left tackle for the Bison in the Oct. 3 season opener against Central Arkansas and helped the Bison rush for 276 yards in the 39-28 victory.
- > As a junior in 2019, he started all 16 games at left tackle. In 12 regular season games, he played 682 snaps with 63 knockdowns and zero sacks allowed. NDSU rushed for a school-record 4,601 yards.
- He is a native of Becker, Minn.

76 - OL ANDREW RUPCICH 6-6, 318, 1st Year, Culver-Stockton

- > Andrew Rupcich (last name pronounced "RUPP-sitch") was signed by the Titans as a rookie free agent on May 13, 2022.
- ➤ In 2022, he spent all 17 games on the Titans practice squad. He spent most of the 2023 campaign on the practice squad prior to being promoted to the 53-man roster in Week 16.
- > During his college career, Rupcich appeared in 48 games, registering 48 consecutive starts at left tackle. He became the first three-time All-American at the same position in the NAIA.
- > As a fifth-year senior in 2021, he started all 11 games at left tackle and earned first-team All-American honors from the Associated Press, NAIA, and the American Football Coaches Association.
- > He is a native of Wonder Lake, III.

72 - OL CALVIN THROCKMORTON 6-5, 311, 3rd Year, Oregon

- > Claimed off waivers from the Carolina Panthers on Nov. 15, 2023.
- ➤ Prior to joining the Titans, played in 40 total games for the New Orleans Saints (2021-22) and Carolina Panthers (2023).
- > Started seven games for the Panthers in 2023: four at right guard and three at left guard.
- Originally signed by Saints as a free agent rookie
- in 2020. He spent his entire rookie season on New Orleans' practice squad before playing in 31 games with 20 starts from 2021-22.
- > Played collegiately at Oregon, where he made 52 consecutive starts for the Ducks at every offensive line position except left guard.
- Native of Bellevue, Wash.





#96 • DL DENICO AUTRY

6-5, 285, 10th Year, Mississippi State Click for complete bio

Defensive lineman **Denico Autry** is in his 10th NFL season and his third season with the Titans in 2023. He was signed by the Titans as an unrestricted free agent on March 19, 2021.

During his first two seasons in Tennessee, Autry appeared in 29 games and led the Titans with 17 total sacks. It was the highest sack total of Autry's career in any two-year period.



Although injuries limited him to 12 games in 2022 (eight starts), he led the defense with eight sacks and a career-high 45 quarterback pressures. He also tallied 27 tackles, eight tackles for loss, four passes defensed, two forced fumbles and a blocked extra point.

Autry has been one of the NFL's best in blocking opponent kicks and punts. From 2014 to 2022, he recorded a league-high total of 10 blocks, including three field goals, six extra points and one punt. He blocked an extra point in 2022.

In 2021, Autry appeared in all 17 games with 11 starts and finished second on the team with nine sacks. His sack total tied his career high, matching the nine sacks he had in 2018 as a member of the Indianapolis Colts. He added 32 tackles, 44 quarterback pressures, 10 tackles for loss and six passes defensed.

After entering the NFL as a rookie free agent with the Oakland Raiders in 2014, Autry played four seasons with the Raiders (2014-17) and then three seasons with the Indianapolis Colts (2018-20). During that time he appeared in 96 games with 56 starts and amassed 200 tackles, 30.5 sacks, 53 quarterback hits, 17 passes defensed, three forced fumbles and three fumble recoveries.

In 2020, Autry collected 33 tackles, 7.5 sacks, 10 quarterback pressures and nine tackles for loss in 14 games with the Colts. His 13 starts were the second-highest total of his career (14 in 2019).

In 2018, Autry led the Colts with a career-best nine sacks in his first season in Indianapolis. He also posted career highs with 13 tackles for loss and two forced fumbles.

The Albemarle, N.C., native played in 26 games (23 starts) in two seasons at Mississippi State University, totaling 73 tackles, 16 tackles for loss, six sacks and three forced fumbles. He spent his first two collegiate seasons at East Mississippi Community College where he was an NJCAA All-American and national champion.

- > At New Orleans (9/10), totaled 1.5 sacks, five total tackles and six quarterback pressures. He registered his 14th career game with at least 1.5 sacks and his third career game with at least 1.5 sacks and five tackles. He split a seven-yard sack of Derek Carr with Arden Key in the second quarter and added a seven-yard solo sack later in the second quarter.
- ➤ Against the Los Angeles Chargers (9/17), notched five tackles, including a sack, and added two quarterback pressures. He ended the Chargers' first drive with a sack on third down, dropping Justin Herbert for a seven-yard loss. It was the 50th sack of Autry's 10-year NFL career, and



2023 Regular Season Week 17: Titans at Texans

TennesseeTitans.com/Media

it gave him 2.5 sacks in 2023. He became the 33rd NFL player to reach 50 sacks since he entered the NFL in 2014 and the 25th active player to do so.

- > At Cleveland (9/24), totaled two tackles, one sack, three quarterback pressures and a forced fumble. In the second quarter, he was credited with a forced fumble and a 16-yard sack of Deshaun Watson. He notched his sixth career forced fumble (second in 2023). It was his third consecutive game with at least one sack, which tied for the second-longest such streak of his career.
- > Against Cincinnati (10/1), contributed four tackles, a half sack and two quarterback pressures.
- > At Indianapolis (10/8), tied for the team lead with three quarterback pressures and added two tackles.
- > Against Baltimore (10/15), blocked an extra point attempt by Justin Tucker in the second quarter to notch his NFL-leading 11th total blocked kick since entering the NFL in 2014, including seven blocks on extra points, three on field goals and one on a punt. His blocked extra point was the team's first blocked kick since Autry blocked an extra point attempt at Green Bay on Nov. 17, 2022. He added four tackles, including a tackle for loss, and two quarterback pressures.
- > Against Atlanta (10/29), totaled four tackles, one sack, three quarterback pressures and a team-high two passes defensed. In the second quarter, he sacked Desmond Ridder for a 10-yard loss to secure his sixth career season and his fourth consecutive season with at least five sacks.
- > At Pittsburgh (11/2), tallied three tackles, one quarterback pressure and one pass defensed
- > At Tampa Bay (11/12), registered three tackles, including a sack, and led the team with five quarterback pressures. In the second quarter, he dropped Baker Mayfield for a one-yard loss. He secured his sixth career season and his fifth consecutive season with at least six sacks.
- ➤ At Jacksonville (11/19), registered a tackle for loss and tied for the team lead with three quarterback pressures.
- > Against Carolina (11/26), led the team with two sacks and seven quarterback pressures and tied for the team lead with three tackles for loss. He registered his 11th career game with at least two sacks, including four such performances since joining the Titans in 2021. He helped stop Carolina's first drive with an eight-yard tackle for loss on third down against running back Miles Sanders. In the third quarter, he helped end a Carolina drive with a nine-yard sack of Bryce Young on third down. In the fourth quarter, he added an eight-yard sack for his eighth sack of 2023. In doing so, he became the franchise's first player since Jevon Kearse (1999 to 2001) to record eight or more sacks in three consecutive seasons.
- > Against Indianapolis (12/3), totaled four tackles, one sack, five quarterback pressures, one pass defensed and one forced fumble. He recorded his fifth career strip-sack (second of 2023) in the second quarter. With the Colts at Tennessee's five-yard line, he knocked the ball out of the hands of Gardner Minshew II, and Elijah Molden recovered for the Titans. He was credited with his seventh career forced fumble and his second



forced fumble in 2023. With his ninth sack of 2023, he tied his career high, first set in 2018 and later matched in 2021.

- > At Miami (12/11), totaled two tackles, four quarterback pressures and a blocked field goal. In the second quarter, he blocked a field goal attempt by Jason Sanders to register his fourth career blocked field goal and his 12th career block on field goals, punts (one) and extra points (seven). His 12 blocks were the most in the NFL since he entered the league in 2014, and the next-closest total was five blocks by Rasheem Green, Henry Anderson, Margus Hunt and Ra'shede Hageman (tied). He became one of two players in 2023 to have two blocked kicks, along with Chicago's Rasheem Green (extra point and field goal).
- > Against Houston (12/17), registered four tackles, including a team-high two sacks, and tied for the team lead with four quarterback pressures. He produced his 12th career game with two or more sacks, including his fifthsuch performance since joining the Titans in 2021. In the fourth quarter, he ended a Houston drive with a nine-yard sack of Case Keenum on third down. In overtime, he ended another drive with a 10-yard sack of Keenum on third down. He recorded his 10th and 11th sacks of the season to set a career high, eclipsing the nine sacks he recorded in 2018 and 2021. In doing so, he joined Jevon Kearse (14.5 sacks in 1999; 11.5 in 2000), Kyle Vanden Bosch (12.5 in 2005; 12 in 2007), Jason Babin (12.5 in 2010) and Harold Landry III (12 in 2021) as the only members of the team in its "Titans era" (since 1999) to record at least 11 sacks in a season. Autry also registered the team's 11th double-digit sack season in its "Titans era" (1999–present) and the first since Harold Landry III in 2021 (12).
- > Against Seattle (12/24), totaled four tackles, a half sack and a teamhigh five quarterback pressures. He combined with Terrell Edmunds on a sack of Geno Smith for no gain in the first quarter. The sack was on third down to help force a punt. He improved his career-best total to 11.5 sacks in 2023, tied for the sixth-best single-season total by a player in the team's "Titans era," which began in 1999. It also gave him 5.5 sacks over a fivegame span.

Autry's Career Regular Season Statistics:

Team	GP	GS	<u>Tackle</u>	Sack	QBP	TFL	Int	PD	FF	<u>FR</u>
Oak	10	0	13	0.0	1	3	0	0	0	0
Oak	14	8	29	3.0	7	6	0	4	0	0
Oak	16	3	35	5.0	9	9	0	7	0	0
Ind	12	11	37	9.0	11	13	0	1	2	1
Ind	14	14	32	3.5	11	4	0	4	1	0
Ind	14	13	33	7.5	10	9	0	0	0	0
Ten	17	11	32	9.0	44	10	0	6	0	0
Ten	12	8	27	8.0	45	8	0	4	2	0
Ten	15	13	48	11.5	55	12	0	4	2	0
	140	88	323	59.0	197	80	0	33	7	3
	Oak Oak Oak Ind Ind Ind Ten Ten	Oak 10 Oak 14 Oak 16 Ind 12 Ind 14 Ind 14 Ten 17 Ten 12 Ten 15	Oak 10 0 Oak 14 8 Oak 16 3 Ind 12 11 Ind 14 14 Ind 14 13 Ten 17 11 Ten 12 8 Ten 15 13	Oak 10 0 13 Oak 14 8 29 Oak 16 3 35 Ind 12 11 37 Ind 14 14 32 Ind 14 13 33 Ten 17 11 32 Ten 12 8 27 Ten 15 13 48	Oak 10 0 13 0.0 Oak 14 8 29 3.0 Oak 16 3 35 5.0 Ind 12 11 37 9.0 Ind 14 14 32 3.5 Ind 14 13 33 7.5 Ten 17 11 32 9.0 Ten 12 8 27 8.0 Ten 15 13 48 11.5	Oak 10 0 13 0.0 1 Oak 14 8 29 3.0 7 Oak 16 3 35 5.0 9 Ind 12 11 37 9.0 11 Ind 14 14 32 3.5 11 Ind 14 13 33 7.5 10 Ten 17 11 32 9.0 44 Ten 12 8 27 8.0 45 Ten 15 13 48 11.5 55	Oak 10 0 13 0.0 1 3 Oak 14 8 29 3.0 7 6 Oak 16 3 35 5.0 9 9 Ind 12 11 37 9.0 11 13 Ind 14 14 32 3.5 11 4 Ind 14 13 33 7.5 10 9 Ten 17 11 32 9.0 44 10 Ten 12 8 27 8.0 45 8 Ten 15 13 48 11.5 55 12	Oak 10 0 13 0.0 1 3 0 Oak 14 8 29 3.0 7 6 0 Oak 16 3 35 5.0 9 9 0 Ind 12 11 37 9.0 11 13 0 Ind 14 14 32 3.5 11 4 0 Ind 14 13 33 7.5 10 9 0 Ten 17 11 32 9.0 44 10 0 Ten 12 8 27 8.0 45 8 0 Ten 15 13 48 11.5 55 12 0	Oak 10 0 13 0.0 1 3 0 0 Oak 14 8 29 3.0 7 6 0 4 Oak 16 3 35 5.0 9 9 0 7 Ind 12 11 37 9.0 11 13 0 1 Ind 14 14 32 3.5 11 4 0 4 Ind 14 13 33 7.5 10 9 0 0 Ten 17 11 32 9.0 44 10 0 6 Ten 12 8 27 8.0 45 8 0 4 Ten 15 13 48 11.5 55 12 0 4	Oak 10 0 13 0.0 1 3 0 0 0 Oak 14 8 29 3.0 7 6 0 4 0 Oak 16 3 35 5.0 9 9 0 7 0 Ind 12 11 37 9.0 11 13 0 1 2 Ind 14 14 32 3.5 11 4 0 4 1 Ind 14 13 33 7.5 10 9 0 0 0 Ten 17 11 32 9.0 44 10 0 6 0 Ten 12 8 27 8.0 45 8 0 4 2 Ten 15 13 48 11.5 55 12 0 4 2

Autry's Career Postseason Statistics:

Year	Team	GP	GS	Tackle	Sack	QBP	TFL	Int	PD	FF	FR
2016	Oak	1	0	3	0.0	0	2	0	1	0	0
2018	Ind	2	2	4	1.0	3	2	0	0	0	0
2020	Ind	1	1	4	1.5	2	1	0	0	1	0
2021	Ten	1	1	3	1.5	2	0	0	1	0	0
Totals		1	1	3	1.5	2	0	0	1	0	0

Autry's Regular Season Single-Game Highs:

Tackles - 9 vs. Houston (9/30/18)

Sacks - 3 at Jacksonville (12/2/18)

Forced Fumbles - 2 at Jacksonville (12/2/18)

Fumble Recovery - 1 (Three times, last vs. Miami, 11/25/18)

Pass Defensed - 2 (Four times, last vs. Atlanta, 10/29/23)

Tackles for Loss - 4 vs. Houston (9/30/18)

Autry's Playoff Single-Game Highs:

Tackles - 4 (Three times, last at Buffalo, 1/9/21)

Sacks - 1.5 (Twice, last vs. Cincinnati, 1/22/22)

Forced Fumbles - 1 at Buffalo (1/9/21)

Passes Defensed - 1 (Twice, last vs. Cincinnati, 1/22/22)

Tackles for Loss - 2 (Twice, last at Kansas City, 1/12/19)





FRANCHISE SINGLE-SEASON SACKS

With two games remaining in 2023, Denico Autry is in a tie for 15th place in franchise history for single-season sacks. In the franchise's "Titans era" (1999-present), his 2023 total ranks sixth behind only Jevon Kearse's 1999 season (14.5), Kyle Vanden Bosch's 2005 season (12.5), Jason Babin's 2010 season (12.5), Vanden Bosch's 2007 season (12.0) and Harold Landry III's 2021 campaign (12.0).

Franchise single-season sack leaders*:

TennesseeTitans.com/Media

Player	Season	Sacks
Elvin Bethea	1973	17.0
Jesse Baker	1979	15.5
William Fuller	1991	15.0
Elvin Bethea	1976	14.5
Jevon Kearse	1999	14.5
Elvin Bethea	1971	13.0
Ray Childress	1992	13.0
Sean Jones	1993	13.0
Jason Babin	2010	12.5
Sean Jones	1990	12.5
Kyle Vanden Bosch	2005	12.5
12. Harold Landry III	2021	12.0
Kyle Vanden Bosch	2007	12.0
Mike Tilleman	1972	12.0
15. Denico Autry	2023	11.5
Jevon Kearse	2000	11.5
Curley Culp	1975	11.5

* Individual sacks did not become an official NFL statistic until 1982.

MOST TOTAL BLOCKS FROM 2014-2023

Since entering the NFL in 2014, Denico Autry has recorded a total of 12 blocks, getting a hand on seven extra point attempts, four field goals and one punt. Autry leads the NFL in total blocks during that time.

Autry has blocked at least one kick in each of his first three seasons in Tennessee: a blocked field goal against Miami on Jan. 2, 2022; a blocked extra point at Green Bay on Nov. 17, 2022; a blocked extra point against Baltimore on Oct. 15, 2023; and a blocked field goal at Miami on Dec. 11,

Most total blocked field goals, extra points and punts, 2014 to 2023: Blocked ...

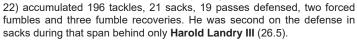
Pla	yer	FG	PAT	Punt	Total	
1.	Denico Autry	4	7	1	12	
2.	Rasheem Green	3	2	0	5	
	Henry Anderson	3	1	1	5	
	Margus Hunt	2	3	0	5	
	Ra'Shede Hageman	1	4	0	5	
6.	William Gholston	2	2	0	4	
	Vincent Taylor	3	1	0	4	
	Shelby Harris	4	0	0	4	
	Cory Littleton	0	0	4	4	
	Derek Barnett	2	2	0	4	
	Miles Killebrew	0	0	4	4	

#98 • DT JEFFERY SIMMONS

6-4, 305, 5th Year, Mississippi State Click for complete bio

Defensive lineman Jeffery Simmons is in his fifth NFL season in 2023. He was selected by the Titans in the first round (19th overall) of the 2019 NFL Draft.

During his first four seasons, Simmons appeared in 56 games with 54 starts and earned two Pro Bowl berths. The two-time team captain (2021-



In 2022, Simmons appeared in 15 games and anchored a unit that ranked first in the NFL in rushing defense (76.9 opponent rushing yards per game). En route to his second consecutive Pro Bowl appearance, he totaled 53 tackles, 7.5 sacks, 43 quarterback pressures, nine tackles for loss, one forced fumble and a career-high seven passes defensed, which tied for the fourth-best mark among all NFL defensive linemen. Simmons and Arizona's J.J. Watt were the NFL's only players in 2022 with at least seven sacks and seven passes defensed.

Before the start of the 2021 season, Simmons was named a team captain for the first time in his career, and he went on to become one of six players on the roster to start all 17 games. He was named to his first career Pro Bowl and added Associated Press second-team All-Pro honors after setting career highs in several categories, including sacks (8.5), tackles (54), quarterback pressures (58), tackles for loss (12) and passes defensed (six). He led the squad in pressures and placed third in sacks. Among all defensive tackles in the NFL, his 8.5 sacks ranked sixth. In the divisional playoffs, he set a franchise postseason record with three sacks.

In 2020, Simmons appeared and started in 15 games. With three defensive fumble recoveries, he tied Chase Young for the most in the NFL in 2020 and was the first Titans defender with three fumble recoveries in a season since 2005, when linebacker Brad Kassell accomplished the feat. Simmons ranked second on the team with 19 quarterback pressures and added 49 tackles, three sacks, three tackles for loss, five passes defensed and one forced fumble. In the franchise's "Titans era" (since 1999), he became the first player to post at least three fumble recoveries, three sacks and five passes defensed in the same season. He also had three tackles and a tackle for loss in one playoff contest.

Simmons began his rookie season on the non-football injury list due to a knee injury he suffered during training in February 2019. He missed the first six games of the season before joining the 53-man roster in Week 7.

His rookie totals included 40 tackles, two sacks, two tackles for loss, 14 quarterback pressures and one pass defensed in nine games (seven starts). He added four tackles, three quarterback pressures and a fumble recovery in three playoff contests.

During a three-year career as a defensive tackle at Mississippi State, Simmons appeared in 38 contests with 28 starts. He finished his career ranked sixth in school history with 32.5 tackles for loss. He also tied for sixth in MSU annals with five forced fumbles and tied for fourth with three blocked kicks. His totals also included 163 tackles, seven sacks, seven passes defensed and two defensive touchdowns.

He was a first-team All-SEC selection as a sophomore and junior and was one of two players in the nation to be named a Bednarik Award Semifinalist in both 2017 and 2018.

As a junior in 2018, Simmons was named second-team All-American after totaling 63 tackles, 17 tackles for loss and two sacks. His 17 tackles for loss led the team, ranked fourth in the SEC and were the third-most in single-season school history.

During his sophomore season (2017), he set a career high with five sacks and added 12 tackles for loss. With three total blocked kicks and punts, he became the first SEC player since 2004 to lead the nation in the category.

Simmons is a native of Macon, Miss,

- > At New Orleans (9/10), totaled five tackles, one sack, two tackles for loss and three quarterback pressures. He recorded his first sack of the season in the second quarter, dropping Derek Carr for a three-yard loss. It was his third consecutive Week 1 game with at least one sack.
- > Against the Los Angeles Chargers (9/17), credited with five tackles, including a sack, and also tied for the team lead with four guarterback pressures. In the third quarter, he ended a Chargers drive with a nine-yard

one sack in Week 1 and Week 2.

sack on third down. It marked the first time in his career he posted at least

- > At Cleveland (9/24), led the team with four quarterback pressures and added a pair of tackles.
- > Against Cincinnati (10/1), totaled two tackles, including a half sack, and led the team with five quarterback pressures. In the second quarter, he helped end a Bengals drive by combining with Denico Autry for an eightyard sack of Joe Burrow. He recorded at least a half sack in three of the team's first four games of the season.
- > At Indianapolis (10/8), tied for the team lead with three quarterback pressures and added three tackles.
- > Against Baltimore (10/15), tallied two tackles and two quarterback pressures.
- ➤ Against Atlanta (10/29), tied for the team high with two sacks, led the team with six quarterback pressures, and added six total tackles and one forced fumble. In the first quarter, he dropped Desmond Ridder for a 10-yard sack. In the second quarter, he forced a turnover on his second career strip-sack. He stripped the ball from Ridder, and Azeez Al-Shaair recovered for the Titans, leading to a Titans touchdown on the ensuing drive. Simmons became the 11th Titans/Oilers player to reach 25 career sacks since individual sacks became an official NFL statistic in 1982.
- > At Pittsburgh (11/2), posted seven tackles, one quarterback pressure and one tackle for loss. He also entered the game on offense and served as a blocker on Derrick Henry's two-yard touchdown run in the second quarter.
- > At Tampa Bay (11/12), tallied four tackles, two quarterback pressures and one pass defensed.
- > At Jacksonville (11/19), tallied two tackles, a tackle for loss and two quarterback pressures on defense. He also lined up on the offensive side of the ball and scored a touchdown on the first reception of his career—a two-yard touchdown reception on a pass from Will Levis in the fourth quarter. He became the Titans' first primarily-defensive player with a touchdown reception since safety Dane Cruikshank's touchdown catch on a fake punt against the Houston Texans on Sept. 16, 2018. Simmons also became the NFL's first defensive lineman with a touchdown reception since Miami's Christian Wilkins against the New York Jets on Dec. 19, 2021. He also served as a lead back on offense for Derrick Henry's fourth-and-one conversion on a five-yard run in the second quarter. Also in the second quarter, he helped stall a Jaguars drive with a one-yard tackle for loss on Travis Etienne on third-and-one.
- ➤ Against Carolina (11/26), accumulated five tackles, one sack, three tackles for loss and one fumble recovery. It was the first game of his career in which he reached all of those numbers, and he became the first NFL player to do so in 2023. The most recent was the New York Giants' Kayvon Thibodeaux at Washington on Dec. 18, 2022. His three tackles for loss tied his career high, matching his output at the Los Angeles Rams on Nov. 7, 2021. In the second quarter, he recorded a takeaway, recovering a fumble by Bryce Young to set up a Titans touchdown on the ensuing drive. It was Simmons' fourth career fumble recovery and his first in 2023. In the third quarter, he sacked Bryce Young for a seven-yard loss to secure



his third consecutive season with at least five sacks. He also notched five quarterback pressures in the contest.

- > Against Indianapolis (12/3), posted two tackles and one quarterback pressure before exiting in the third quarter with an injury.
- > At Miami (12/11) and against Houston (12/17), he was inactive with a knee injury.
- ➤ Placed on injured reserve on Dec. 23, 2023.

Simmons' Career Regular Season Statistics:

Year	GP	GS	Tackle	Sack	QBP	TFL	Int	PD	FF	FR
2019	9	7	40	2.0	14	2	0	1	0	0
2020	15	15	49	3.0	20	3	0	5	1	3
2021	17	17	54	8.5	58	12	0	6	0	0
2022	15	15	53	7.5	43	9	0	7	1	0
2023	12	12	44	5.5	38	11	0	1	1	1
Totals	68	66	240	26.5	173	37	0	20	3	4

Simmons' Career Postseason Statistics:

Year	GP	GS	Tackle	Sack	QBP	TFL	Int	PD	FF	<u>FR</u>
2019	3	0	4	0.0	3	0	0	0	0	1
2020	1	1	3	0.0	0	1	0	0	0	0
2021	1	1	8	3.0	3	3	0	0	0	0
Totals	5	2	15	3.0	6	4	0	0	0	1

Simmons' Regular Season Single-Game Highs:

Tackles - 7 vs. Cleveland (12/6/20)

Sacks - 3 at Los Angeles Rams (11/7/21)

Forced Fumbles - 1 (Twice, last vs. N.Y. Giants, 9/11/22)

Fumble Recoveries - 1 (Four times, last vs. Carolina, 11/26/23)

Simmons' Playoff Single-Game Highs:

Tackles - 8 vs. Cincinnati (1/22/22)

Sacks - 3 vs. Cincinnati (1/22/22)

Forced Fumbles - 1 (Twice, last vs. N.Y. Giants, 9/11/22)

Fumble Recoveries - 1 at Baltimore (1/11/20)

2021-22 TACKLES, SACKS & PASSES DEFENSED

Jeffery Simmons earned his first two Pro Bowl berths in 2021 and 2022. Over those two seasons, he was one of only four NFL players with at least 100 total tackles, 15 sacks and 10 passes defensed. The rest of the group included **Maxx Crosby**, **Cameron Heyward** and **T.J. Watt**. Simmons and Heyward were the only interior defensive linemen in the league to accomplish the feat.

NFL players with a minimum of 100 tackles, 15 sacks and 10 passes defensed from 2021 to 2022:

		Total		Passes	
Player	Team	Tackles	Sacks	Defensed	
Jeffery Simmons	Tennessee	107	16.0	13	
Maxx Crosby	Las Vegas	144	20.5	11	
Cameron Heyward	Pittsburgh	163	20.5	13	
T.J. Watt	Pittsburgh	103	28.0	12	

MORE TITANS DEFENSIVE LINEMEN

97 - DL QUINTON BOHANNA

6-4, 360, 3rd Year, Kentucky

- > Signed to the Titans active roster from the Lions' practice squad on Dec. 13, 2023.
- > Played in three games with two starts with the Lions in 2023, recording six tackles, including two tackles for loss.
- > Spent his first two seasons with the Cowboys (2021-22), playing 27 games with one start (2021). Tallied 29 tackles and one tackle for loss with Dallas.
- > Originally drafted by the Cowboys in the sixth round (192nd overall) of the 2021 NFL Draft.
- ➤ Played in 45 games with 31 starts at the University of Kentucky (2017-20), where he totaled 57 tackles, nine tackles for loss, two sacks, one forced fumble and one pass defensed. Earned second team All-SEC honors as a senior.
- > Native of Memphis, Tenn.



2023 Game Notes:

> Against Houston (12/17), started in his first game with the Titans and totaled two tackles.

91 - DL KEONDRE COBURN

6-2, 332, Rookie, Texas

- Signed to the Titans active roster from the Chiefs' practice squad on Dec. 13, 2023.
- Originally drafted by the Chiefs in the sixth round (193rd overall) of the 2023 NFL Draft.
- Saw action as a reserve in one game with the Chiefs and recorded a tackle for loss.
- Played in 51 career games with 45 starts at the University of Texas and was named second-team

All-Big 12 by the league's coaches and the Associated Press in 2022.

Native of Houston, Texas.

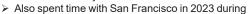
2023 Game Notes:

> Against Houston (12/17), registered one tackle and one quarterback pressure in his Titans debut.

92 - DT MARLON DAVIDSON

6-3, 303, 4th NFL Season, Auburn

- Signed as a free agent on October 25, 2023 and was on the practice squad before being elevated to the 53-man roster on Dec. 22, 2023.
- > Prior to joining the Titans, Davidson played in 19 games with the Falcons and totaled 29 tackles, one sack, one tackle for loss, two passes defensed and one fumble recovery.



the offseason and during the regular season as a member of the practice

- > Originally drafted by the Falcons in the second-round (47th overall) of the 2020 NFL Draft.
- ➤ Played collegiately at Auburn (2016-2019), where he started 51 games and earned second-team All-America honors in his final campaign. He tallied 175 tackles, 29.5 tackles for loss, 17 sacks, nine passes defensed, four forces fumbles, four fumbles recovered and three blocked kicks as a Tiger.
- Native of Greenville, Ala.

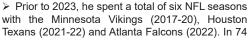
2023 Game Notes:

Against Seattle (12/24), registered his first start in a Titans uniform. He posted two tackles, including a tackle for loss, as well as three quarterback pressures.

94 - DT JALEEL JOHNSON 6-3, 316, 7th Year, Iowa

> Jaleel Johnson was re-signed to the practice

squad on Sept. 20, 2023 after initially spending time with the Titans during the 2023 offseason and training camp. He was promoted to the 53-man roster on Oct. 28, 2023.



career games during that time, he logged 21 starts, 125 tackles, 6.5 sacks, 11 tackles for loss, one forced fumble and two fumble recoveries.

- In 2022, he split the season between Atlanta (six games) and Houston (three games, one start). He totaled 15 tackles, one sack and one fumble recovery.
- In 2020, Johnson started all 16 games for the Vikings and totaled 44 tackles, 1.5 sacks and three tackles for loss.
- The Brooklyn, N.Y., native entered the NFL as a fourth-round selection by the Vikings in the 2017 NFL Draft from the University of Iowa, where he earned first-team All-Big 10 honors as a senior. During his Hawkeye career, he tallied 112 tackles and 13 sacks in 47 games.

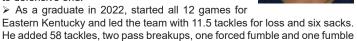
2023 Game Notes:

> At Miami (12/11), forced a turnover in the first quarter to help prevent a Dolphins score, stripping the ball from quarterback Tua Tagovailoa. The ball was recovered by teammate T.K. McLendon at Tennessee's sevenyard line. Johnson was credited with his second career forced fumble (first of 2023) and increased his career total to 7.5 sacks (first of 2023). He totaled two tackles in the contest.



69 - DE TK McLENDON JR. 6-4, 275, Rookie, Eastern Kentucky

- > TK McLendon Jr. was signed by the Titans as a rookie free agent on May 12, 2023.
- In two seasons at Eastern Kentucky (2021-22), he appeared in 21 games with 15 starts. He transferred to Eastern Kentucky from Louisiana State after the 2020 season and switched positions from tight end to defensive end.



- ➤ He appeared in three games over two seasons at Louisiana State (2019-20).
- > Prior to attending Louisiana State, he was a tight end at Copiah-Lincoln Community College (2017-18), where he appeared in 18 games over two years and recorded eight receptions for 106 yards and two touchdowns.
- He is a native of Soperton, Ga.

recovery. He was an All-ASUN selection.

2023 Game Notes:

- ➤ At Tampa Bay (11/12), registered two tackles in his NFL debut.
- > Against Carolina (11/26), registered his first career start and recorded one tackle.
- > At Miami (12/11), recorded his first career takeaway, recovering a fumble by Tua Tagovailoa at Tennessee's seven-yard line in the first quarter.

95 - DT KYLE PEKO

6-1, 305, 5th Year, Oregon State

- > Kyle Peko (last name pronounced "PECK-oh") rejoined the Titans as a free agent on August 14, 2023.
- > Prior to rejoining the Titans in 2023, Peko appeared in 29 career NFL games with three starts, totaling two sacks, 34 tackles and one forced fumble.
- > Most recently, he played in eight games for the Raiders in 2022 after spending time with the Denver

Broncos (2016-18, 2019-20), Buffalo Bills (2018-19), Indianapolis Colts (2019) and Titans (2021).

- In 2022, he notched 11 tackles in eight games for the Raiders.
- In 2021, Peko appeared in eight games for the Titans, making three starts. He finished the year with 10 tackles and two sacks. He also recorded a half sack in the Titans' postseason game.
- ➤ He initially signed with Denver as an undrafted free agent in 2016.
- ➤ In one season at Oregon State, Peko started 12 games and was named Pac-12 All-Conference Honorable Mention. In that season, he was the top tackler among defensive lineman (45), recorded 4.5 tackles for loss, and blocked two kicks.
- A native of La Habra, Calif., he is the cousin of NFL players Domata Peko (Bengals, 2006-20) and Siitupe Peko (Colts, 2001-06).

- > At Tampa Bay (11/12), tied a career high with four tackles.
- > At Miami (12/11), registered two tackles and two quarterback pressures prior to leaving the game in the third quarter with a calf injury.
- Placed on injured reserve on Dec. 13, 2023.





TITANS INSIDE LINEBACKERS

No.	Name	Ht	Wt	Exp	College
2	Al-Shaair, Azeez	6-2	228	5	Florida Atlantic
45	Campbell, Chance (IR)	6-2	232	2	Mississippi
47	Domann, JoJo	6-1	230	2	Nebraska
50	Gibbens, Jack (IR)	6-3	242	1	Minnesota
57	Gifford, Luke (IR)	6-3	243	5	Nebraska
52	Jones, Joe (IR)	6-0	240	7	Northwestern
41	Reese IV, Otis	6-3	214	R	Mississippi
54	Wallow, Garret	6-2	230	3	Texas Christian

#2 • LB AZEEZ AL-SHAAIR

6-2, 228, 5th Year/1st with Titans, Florida Atlantic Click for complete bio

Al-Shaair Linebacker Azeez (name pronounced "uh-ZEEZ al-SHY-er") is in his fifth NFL season and his first campaign with the Titans in 2023. He was signed as an unrestricted free agent on March 20, 2023.



Prior to joining the Titans, Al-Shaair played 56 games with 31 starts in four seasons (2019-22) with

the San Francisco 49ers. He totaled 199 tackles, two sacks, 11 tackles for loss, two interceptions, seven passes defensed, two forced fumbles and three fumble recoveries.

In 2022, he appeared in 12 games with nine starts. San Francisco boasted the league's top-ranked defense, allowing only 300.6 yards and 16.2 points per game, both of which led the NFL.

In 2021, he set career marks with 13 starts, 103 tackles, two fumble recoveries and two sacks. He matched career highs with one interception and one forced fumble.

The Tampa, Fla., native entered the NFL in 2019 as undrafted college free agent from Florida Atlantic. During college, he was a four-year starter and recorded 397 tackles, 32.5 tackles for loss, 7.5 sacks, two forced fumbles and one interception. He earned all-conference honors following his junior season.

2023 Game Notes:

- > At New Orleans (9/10), started and was credited with six tackles in his
- > Against the Los Angeles Chargers (9/17), tied for second place on the defense with eight tackles.
- > At Cleveland (9/24), tied for third on the defense with nine total tackles, including a sack and two tackles for loss. In the first quarter, he recorded his first sack of the season, dropping Deshaun Watson for a two-yard loss. It was his third career sack.
- > Against Cincinnati (10/1), finished second on the defense with nine tackles, including a tackle for loss. He added a team-high two passes defensed and two quarterback pressures.
- > At Indianapolis (10/8), led the defense and tied his career high with 15 tackles. The only previous time he reached the 15-tackle mark was as a member of the San Francisco 49ers at Seattle on Dec. 5, 2021. He became the first Titans defender to record 15 tackles in a game (press box tally) since Jayon Brown registered 15 total stops against the Jacksonville Jaguars on Nov. 24, 2019.
- Against Baltimore (10/15), led the defense and tied his career high with 15 tackles for the second consecutive week. He became the first Titans defender to record 15 tackles in back-to-back games (press box tackle statistics) since at least the beginning of the 2000 season, and he became the NFL's first player in 2023 to accomplish the feat. He added a quarterback pressure against the Ravens.
- Against Atlanta (10/29), led the defense with 11 tackles and added a fumble recovery and a quarterback pressure. He recorded a takeaway in the second quarter, pouncing on the ball after a Desmond Ridder fumble. It was his first fumble recovery of 2023 and his fourth career fumble recovery. The turnover led to a Titans touchdown on the ensuing drive.

- > At Pittsburgh (11/2), led the team in tackles for the fourth consecutive week. He totaled 10 tackles and added a pass defensed.
- > At Tampa Bay (11/12), ranked third on the defense with six tackles.
- At Jacksonville (11/19), totaled five tackles.

2023 Regular Season Week 17: Titans at Texans

- > Against Carolina (11/26), tied for second on the defense with eight tackles to reach the 100-tackle mark on the season (102) for the second time in his career (102 tackles in 2021).
- > Against Indianapolis (12/3), finished second on the team with 12 tackles and tied for the team lead with one sack. He increased his season total to 114 tackles to establish a new career high, eclipsing the 102 tackles he had as a member of the San Francisco 49ers in 2021. He was credited with a sack of Gardner Minshew II when he dropped the quarterback for no gain in the second quarter. He notched his second sack of the season to tie his career high and improve his career total to four sacks.
- > At Miami (12/11), led the team with 10 tackles and added a quarterback pressure. It was his fifth game of the season in which he led the team in tackles, and he logged his sixth double-digit tackle performance of the
- > Against Houston (12/17), led the team with 13 tackles, and his two tackles for loss tied for the team lead. He added a quarterback pressure. It was his sixth game of the season in which he led the team in tackles and his seventh double-digit tackle performance of the season.
- > Against Seattle (12/24), led the team with eight tackles and tied for the team lead with two tackles for loss. It was the seventh game of the season in which he led the team in tackles. He added a guarterback pressure.

Al-Shaair's Career Regular Season Statistics:

Year	Team	GP	GS	Tackle	Sack	QBP	TFL	Int	PD	FF	FR
2019	SF	15	4	11	0.0	0	0	0	0	0	0
2020	SF	16	5	34	0.0	1	1	1	2	1	0
2021	SF	13	13	102	2.0	5	9	1	5	1	2
2022	SF	12	9	44	0.0	3	1	0	0	0	1
2023	Ten	15	15	145	2.0	11	8	0	4	0	1
Totals		71	46	336	4.0	20	19	2	11	2	4

Al-Shaair's Career Postseason Statistics:

Year	Team	GP	GS	Tackle	Sack	QBP	TFL	Int	PD	FF	FR
2021	SF	3	1	13	0.0	2	0	0	0	0	0
2022	SF	3	3	12	0.0	0	0	0	0	0	0
Totals		6	4	25	0.0	2	0	0	0	0	0

Al-Shaair's Regular Season Single-Game Highs:

Tackles - 15 (Three times, last vs. Baltimore, 10/15/23)

Sacks - 1 (Four times, last vs. Indianapolis, 12/3/23)

Tackle For Loss - 3 at Cincinnati (12/12/21)

Interceptions - 1 (Twice, last vs. Minnesota, 11/28/21)

Passes Defensed - 2 (Twice, last vs. Cincinnati, 10/1/23)

Forced Fumbles - 1 (Twice, last at Seattle, 12/5/21)

Fumble Recoveries - 1 (Four times, last vs. Atlanta, 10/29/23)

Al-Shaair's Playoff Single-Game Highs:

Tackles - 7 vs. Dallas (1/22/23)





2023 NFL TACKLE LEADERS

Linebacker Azeez Al-Shaair currently ranks among the top 10 tacklers in the NFL in his first season with the Titans. His total is also a career high.

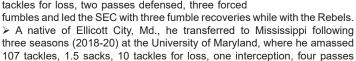
Most total tackles in 2023:

Play	yer	Team	Total	Solo	Asst
1.	Zaire Franklin	Indianapolis Colts	161	97	64
2.	Foye Oluokun	Jacksonville Jaguars	160	105	55
3.	Bobby Wagner	Seattle Seahawks	154	88	66
4.	Roquan Smith	Baltimore Ravens	151	81	70
	Alex Singleton	Denver Broncos	151	93	58
6.	Azeez Al-Shaair	Tennessee Titans	145	75	70
7.	T.J. Edwards	Chicago Bears	141	81	60
8.	C.J. Mosley	New York Jets	137	74	63
9.	Bobby Okereke	New York Giants	132	85	47
	Ernest Jones	Los Angeles Rams	132	67	65

MORE TITANS INSIDE LINEBACKERS

45 - LB CHANCE CAMPBELL 6-2, 232, 2nd Year, Mississippi

- > The Titans selected Chance Campbell in the sixth round (219th overall) of the 2022 NFL Draft.
- In 2022, he spent his entire rookie season on injured reserve.
- In one season at Mississippi (2021), Campbell started all 13 games and led the team with 109 tackles. He added six sacks, 11 quarterback pressures, 12.5 tackles for loss, two passes defensed, three forced



defensed, one forced fumble and one fumble recovery in 25 games.

As a junior in 2020, he saw action in five games and made four starts for the Terrapins, leading the squad with 43 tackles. He earned All-Big Ten honorable mention.

2023 Game Notes:

- > At Cleveland (9/24), made his NFL debut. He totaled two tackles on defense and one tackle on special teams.
- Placed on injured reserve on Nov. 15, 2023.

47 - LB JOJO DOMANN

6-1, 230, 2nd Year/1st with Titans, Nebraska

- Signed to the Titans practice squad on Dec. 6, 2023 and promoted to the 53-man roster on Dec. 23 2023
- Spent his rookie season in 2022 with the Colts, playing exclusively on special teams. Recorded seven tackles on kickoff coverage and one tackle on
- Scored a touchdown after returning a blocked punt against the Minnesota Vikings in Week 15.
- Originally signed with the Colts as a rookie free agent following the 2022
- ➤ Played in 51 games at Nebraska. He tallied 209 tackles, 25.5 tackles for loss, 5.5 sacks, two interceptions, 18 passes defensed, nine forced fumbles and two fumble recoveries.
- A native of Colorado Springs, Colo., he was ranked the No. 1 overall prospect in Colorado by 247 Sports in 2015.

50 - LB JACK GIBBENS 6-3, 242, 2nd Year, Minnesota

- > Jack Gibbens was originally signed by the Titans as an undrafted free agent on May 13, 2022. He rejoined the team on the practice squad on Sept. 12 after being waived in the final roster cutdown.
- > As a rookie in 2022, he appeared in five games with two starts. His totals included 27 tackles, one interception and one special teams tackle.
- > Prior to reaching the NFL, he appeared in 13
- games with 13 starts in one season at Minnesota (2021), totaling 92 tackles, 4.5 tackles for loss, three passes defensed and one forced fumble.
- > Transferred to Minnesota after playing four seasons at Abilene Christian (2017-20) where he saw action in 39 games and recorded 257 tackles, 22 tackles for loss, seven sacks, five interceptions, 11 passes defensed, one forced fumble, three fumble recoveries and one blocked kick.
- Gibbens is a native of Bulverde, Texas.

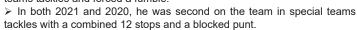
2023 Game Notes:

- > At New Orleans (9/10), started and ranked third on the defense with seven tackles, including a tackle for loss.
- > At Cleveland (9/24), started and posted seven tackles, two quarterback pressures and one special teams tackle.
- Against Cincinnati (10/1), led the team and tied his career high with 10 tackles. He added a pass defensed.
- > At Indianapolis (10/8), finished second on the team and matched his career high with 10 tackles.
- > Against Baltimore (10/15), registered nine tackles and a quarterback
- > Against Atlanta (10/29), totaled five tackles, including a sack. In the second quarter, he registered his first career sack, dropping Desmond Ridder for a nine-yard loss.
- > At Pittsburgh (11/2), posted six tackles.
- Against Indianapolis (12/3), led the team with a career-high 13 tackles and added a pass defensed and a quarterback pressure.
- > Against Houston (12/17), tied for second on the team with eight tackles, including a tackle for loss.
- Placed on injured reserve on Dec. 23, 2023.

57 - LB LUKE GIFFORD

6-3, 243, 5th Year/1st with Titans, Nebraska

- > Luke Gifford was signed by the Titans as an unrestricted free agent on March 20, 2023.
- > Gifford joined the Titans after playing four years (2019-22) with the Dallas Cowboys as a standout special teams player. He totaled 40 tackles on defense and 30 special teams stops in 46 games.
- In 2022, he led the Cowboys with 12 special teams tackles and forced a fumble.



- ➤ He played four seasons at Nebraska (2015-18), appearing in 29 games with 19 starts and totaling 109 tackles, seven sacks, 19 tackles for loss and three interceptions.
- As a senior captain, he tallied 62 tackles, 13 tackles for loss, 5.5 sacks, two interceptions and a forced fumble in 12 games, earning All-Big Ten honorable mention. His 5.5 sacks were the most by a Cornhusker linebacker since 2005.
- > He is a native of Lincoln, Neb.

- > At New Orleans (9/10), saw action on special teams in his Titans debut.
- > At Cleveland (9/24), recorded his first career start, opening the game at outside linebacker. He led the team with two special teams tackles.
- Placed on injured reserve on Dec. 23, 2023.





52 - LB JOE JONES

6-0, 240, 7th Year/3rd with Titans, Northwestern

- > Re-signed with the Titans as a free agent on Oct. 24, 2023.
- > Prior to 2023, played in 73 career games and tallied 47 special teams tackles.
- > Jones spent the 2021 and 2022 seasons with the Titans, where he played in 24 games and led the team in special teams tackles in 2022, good for second-highest in the league.
- ➤ Before joining the Titans, Jones spent four seasons (2017-20) with Denver.
- > Jones originally signed with the Cowboys as a rookie free agent in 2017. He has also spent with the Chargers, Seahawks and Buccaneers.
- > Appeared in 27 games at Northwestern (2013-16), where he totaled 70 tackles, three sacks, two passes defensed and one fumble recovery as a Wildcat.
- A native of Plano, III., Jones' father, Joseph, was a hurdler at Penn State.

2023 Game Notes:

> Placed on injured reserve on Dec. 11, 2023.

41 - LB OTIS REESE IV

6-3, 214, Rookie, Mississippi

- > Otis Reese IV was signed by the Titans as a rookie free agent on May 12, 2023.
- In three seasons at Mississippi (2020-22), he played in 29 games with 27 starts and recorded 198 tackles, 10 tackles for loss, 4.5 sacks, two interceptions, eight passes defensed, one forced fumble and one fumble recovery.



> As a graduate in 2022, he started all 11 games

and finished second on the team with 84 total tackles, including eight tackles for loss. He added three sacks, one interception, one fumble recovery and four passes defensed.

- ➤ He transferred to Mississippi from Georgia following the 2019 season. At Georgia, he saw action in 25 games with one start over two seasons (2018-19) and recorded 16 tackles.
- He is a native of Leesburg, Ga.

2023 Game Notes:

- > At New Orleans (9/10), recorded a special teams tackle in his NFL debut
- Against Seattle (12/24), recorded his first career start and posted three tackles. He added one tackle on special teams.

54 - LB GARRET WALLOW

6-2, 230, 3rd Year/1st with Titans, Texas Christian

- > Garret Wallow was signed by the Titans from the Houston Texans practice squad on Dec. 20, 2023.
- Prior to joining the Titans, Wallow appeared in 32 games with five starts over three seasons with the Texans. He totaled 30 tackles, three tackles for loss,
- one sack and six special teams stops with Houston. He was originally drafted by the Texans in the fifth
- round (170th overall) of the 2021 NFL Draft. ➤ In four seasons at TCU (2017-20), Wallow appeared in 49 total games
- and totaled 295 tackles, 32.5 tackles for loss, 9.5 sacks, five passes defensed, three forced fumbles and one interception. He was a first-team All-Big 12 selection following the 2019 and 2020 seasons.
- He is a native of New Orleans, La.



2023 Regular Season Week 17: Titans at Texans

TITANS OUTSIDE LINEBACKERS

No.	Name	Ht	Wt	Exp	College
51	Gipson, Trevis	6-4	263	4	Tulsa
49	Key, Arden	6-5	240	6	Louisiana State
58	Landry III, Harold	6-2	252	6	Boston College
42	Murphy, Caleb	6-3	254	R	Ferris State
99	Weaver, Rashad	6-4	259	3	Pittsburgh
					-

#49 • OLB ARDEN KEY

6-5, 240, 6th Year/1st with Titans, Louisiana State Click for complete bio

Outside linebacker Arden Key is in his sixth NFL season and his first campaign with the Titans in 2023. He was signed by the Titans as an unrestricted free agent on March 20, 2023.

Key originally entered the NFL as a thirdround pick (87th overall) of the Oakland Raiders in 2018 and spent his first three campaigns with the



organization. He then spent the 2021 campaign with the San Francisco 49ers and the 2022 season with the Jacksonville Jaguars. His statistical totals during his first five NFL seasons included 98 tackles and 14 sacks in 71 games (13 starts).

In 2022, Key played 17 games with three starts for the Jaguars and totaled 27 tackles, 4.5 sacks, 38 quarterback pressures, five tackles for loss and a fumble recovery. His 38 pressures ranked second for the Jaguars, and over the last five weeks of the season, he posted 25 pressures, which ranked second in the league behind Nick Bosa over that time frame. He was a key figure in helping the Jaguars win the AFC South and advance to the divisional round of the playoffs.

In 2021, Key notched a career-best 6.5 sacks to go along with 22 tackles and 25 quarterback pressures in his lone season with the 49ers.

During a three-year career at Louisiana State University, Key totaled 21 sacks and 26.5 tackles for loss. As a sophomore, he earned all-conference honors, while setting the school record for sacks in a season (12.0).

He is a native of Atlanta, Ga.

- > At New Orleans (9/10), made his Titans debut and tied for the team lead with 1.5 sacks. He also led the team with a career-high 11 quarterback pressures, the most by any NFL player in Week 1 through Sunday, Sept. 10. He tied his career high in sacks, equaling his previous high of 1.5 sacks against Dallas as a member of the Jacksonville Jaguars on Dec. 18, 2022. In the second quarter, he tallied his first sack of the season, dropping Derek Carr for a six-yard loss. Later in the second quarter he shared a seven-yard sack with Denico Autry later in the second quarter. His totals also included four total tackles, which tied his career high, and one pass defensed.
- > Against the Los Angeles Chargers (9/17), tied for the team lead with four quarterback pressures.
- > At Cleveland (9/24), tallied three tackles and three guarterback pressures. Against Cincinnati (10/1), sacked Joe Burrow for a 10-yard loss in the
- fourth quarter. He also totaled two quarterback pressures. > At Indianapolis (10/8), posted two tackles and two quarterback
- pressures. > Against Baltimore (10/15), led the defense with four quarterback
- pressures. Against Atlanta (10/29), registered two tackles and four quarterback
- > At Pittsburgh (11/2), registered two tackles and one quarterback
- > At Jacksonville (11/19), posted three tackles and tied for the team lead with three quarterback pressures.
- > Against Carolina (11/26), totaled two tackles, four quarterback pressures, one sack and one forced fumble. In the second quarter, he recorded a strip-sack of Bryce Young to force a turnover. It was his first career forced fumble and his first career strip-sack. The ball was recovered

by defensive tackle Jeffery Simmons to set up a Titans touchdown on the ensuing drive.

- > Against Indianapolis (12/3), teamed with Harold Landry III for a nineyard sack of Gardner Minshew II in the fourth quarter. The sack was on third down to force a Colts field goal. He also contributed five quarterback pressures.
- ➤ At Miami (12/11), posted two tackles, including a sack, and tied for the team lead with six quarterback pressures. In the second quarter, he recorded a five-yard sack of Tua Tagovailoa. He secured his second career season with at least five sacks (6.5 in 2021).
- > Against Houston (12/17), tied for the team lead with four quarterback pressures.
- ➤ Against Seattle (12/24), totaled four tackles, one sack, one forced fumble and two quarterback pressures. In the first quarter, he dropped Geno Smith for a six-yard sack, which was his sixth sack of the season and the 20th sack of his career. On the same play, he was credited with his second forced fumble of the season—also the second of his career—but the ball was recovered by Seattle.

Key's Career Regular Season Statistics:

Year	Team	GP	GS	Tackle	Sack	QBP	TFL	Int	PD	FF	FR
2018	Oak	16	10	30	1.0	13	4	0	0	0	0
2019	Oak	7	0	4	2.0	14	2	0	0	0	0
2020	LV	14	0	15	0.0	28	2	0	2	0	0
2021	SF	17	0	22	6.5	25	5	0	1	0	0
2022	Jax	17	3	27	4.5	38	5	0	2	0	1
2023	Ten	15	7	26	6.0	55	4	0	1	2	0
NFL T	otals	86	20	124	20.0	173	22	0	6	2	1

Key's Career Postseason Statistics:

Year	Team	GP	GS	Tackle	Sack	QBP	TFL	Int	PD	FF	FR
2021	SF	3	0	2	0.0	3	0	0	0	0	0
2022	Jax	2	0	2	0.0	2	0	0	1	0	0
Playof	ff Totals	5	0	4	0.0	5	0	0	1	0	0

Key's Regular Season Single-Game Highs:

Tackles - 4 (Four times, last at New Orleans, 9/10/23)

Sacks - 1.5 (Two times, last at New Orleans, 9/10/23)

Quarterback Pressures - 11 at New Orleans (9/10/23)

Forced Fumbles - 1 vs. Carolina (11/26/23)

Fumble Recovery - 1 at Tennessee 12/11/22)

Passes Defensed - 1 (Six times, last at New Orleans, 9/10/23)

Key's Playoff Single-Game Highs:

Tackles - 1 (Four times, last at Kansas City, 1/21/23)
Passes Defensed - 1 vs. L.A. Chargers (1/14/23)



#58 • OLB HAROLD LANDRY III

6-2, 252, 6th Year, Boston College Click for complete bio

Outside linebacker **Harold Landry III** is in his sixth NFL season in 2023. He was selected by the Titans in the second round (41st overall) of the 2018 NFL Draft after the Titans traded up 16 spots in the second round (57 to 41) in order to take the former Boston College standout.



Landry was placed on injured reserve on Sept. 2, 2022, ending his fifth NFL season before Week 1.

From the start of his rookie campaign through 2021, Landry's 31 total sacks led the Titans. Other than **Jevon Kearse** (37), Landry produced the highest sack total by a Titans/Oilers player in his first four NFL seasons since individual sacks became an official NFL statistic in 1982.

From 2018 to 2021, Landry joined Pittsburgh's **Cameron Heyward** as the NFL's only players to be credited with at least 250 tackles (press box statistics), 30 sacks and two interceptions.

In 2021, Landry was named to his first Pro Bowl after starting all 17 games. He registered his third consecutive season to start every contest, extending his streaks to 64 consecutive games played and 52 consecutive starts. At the conclusion of 2021, his starting streak was the sixth-longest active streak in the NFL among all defensive players.

Landry's 12 sacks in 2021 led the Titans, ranked 10th in the NFL and established a career high. He became the first Titans player to record double-digit sacks in a season since **Brian Orakpo** (10.5) in 2016 and the first Titans player with 12 sacks in a season since **Jason Babin** (12.5) in 2010. Landry tied for second on the squad with 75 tackles, ranked second with a career-high 49 quarterback pressures, led the team with 14 tackles for loss, and added a forced fumble. He joined **Micah Parsons**, **Aaron Donald** and Heyward as the only NFL players in 2021 to post at least 75 tackles and 10 sacks.

Then, in the team's 2021 divisional playoff contest, he recorded 1.5 sacks. He improved his postseason career total to 4.5 sacks, becoming the organization's first player with at least four career postseason sacks since individual sacks became an official statistic in 1982.

In 2020, Landry recorded 16 starts for the second consecutive season. He led the team with 5.5 sacks, a then-career-high 32 quarterback pressures and a then-career-high 10 tackles for loss. He totaled 69 tackles and added one interception and a career-high five passes defensed. In one playoff contest, he led the team with 10 tackles and two sacks.

Landry started all 16 games in 2019 and led the Titans with nine sacks. His 28 quarterback pressures ranked second, and he added 81 tackles, four tackles for loss, one pass defensed, one forced fumble and two fumble recoveries. He also started all three postseason games and registered a sack and a team-high eight quarterback pressures.

As a rookie in 2018, he played in 15 games with three starts. His 4.5 sacks tied for third place on the team, and he also tied for second on the defense with 18 quarterback pressures.

In 46 career games playing defensive end for Boston College, Landry totaled 160 tackles, 26 sacks, 47.5 tackles for loss, seven passes defensed, 10 forced fumbles, one fumble recovery and one interception. His 26 career sacks were exceeded in school history by only **Mathias Kiwanuka** (37.5 from 2002-05).

As a senior in 2017, Landry played and started eight games before a season-ending ankle injury ended his year. He finished second on the team with five sacks and totaled 38 tackles, 8.5 tackles for loss and two passes defensed.

In 2016, Landry set the school's single-season record with 16.5 sacks, which led the nation. He added seven forced fumbles, which also led the country, while his 22 tackles for loss ranked fifth nationally and ranked second all-time for the Eagles. His numerous honors included Walter Camp second-team All-America, AP second-team All-America and second-team All-ACC by the Atlantic Coast Sports Media Association and the league's head coaches.

He is a native of Spring Lake, N.C.

- > At New Orleans (9/10), made his first appearance in the regular season since 2021 and recorded one tackle and four quarterback pressures. He missed the entire 2022 campaign due to injury.
- > Against the Los Angeles Chargers (9/17), posted three tackles, including a sack. In the final minute of the fourth quarter, he dropped Justin

Herbert for an eight-yard sack on third down. It forced the Chargers to attempt a game-tying field goal to extend the game to overtime, when the Titans would win the game. Landry notched his 32nd career sack and his first sack since missing the 2022 campaign due to injury. He added three quarterback pressures against the Chargers.

- At Cleveland (9/24), registered two tackles.
- > Against Cincinnati (10/1), posted two tackles and one quarterback pressure.
- > At Indianapolis (10/8), credited with four tackles.
- > Against Baltimore (10/15), tallied five tackles, including a sack and two tackles for loss. In the third quarter, he ended a Baltimore drive with a twoyard sack of Lamar Jackson on third down.
- > Against Atlanta (10/29), tied for the team lead with two sacks and added five tackles and five quarterback pressures. In the first quarter, he helped stall a Falcons drive with a three-yard sack of Desmond Ridder on third down. In the fourth quarter, he sacked Taylor Heinicke for an eight-yard loss. He matched his career high and registered his fourth career game with two sacks. The last time he accomplished the feat was against Buffalo on Oct. 18, 2021.
- > At Pittsburgh (11/2), led the defense with two quarterback pressures and added a tackle.
- > At Tampa Bay (11/12), led the defense and set a career high with nine tackles, including a sack, and totaled three quarterback pressures. He helped end a Tampa Bay drive in the fourth quarter with a seven-yard sack of Baker Mayfield on third down. The play gave him four sacks in a fourgame span.
- At Jacksonville (11/19), tied for second on the team with six total tackles and tied for the team lead with three guarterback pressures.
- > Against Carolina (11/26), tallied three tackles and one quarterback pressure.
- > Against Indianapolis (12/3), led the defense with eight quarterback pressures and ranked third on the squad with eight tackles. In the fourth quarter, he teamed with Arden Key for a nine-yard sack of Gardner Minshew II. The sack was on third down to force a Colts field goal.
- > At Miami (12/11), named AFC Defensive Player of the Week after leading the team and establishing a new career high with three sacksall coming in the fourth quarter. His previous career high was two sacks, which he accomplished on four prior occasions. He notched the team's first three-sack performance in the regular season since Jeffery Simmons (three) at the Los Angeles Rams on Nov. 7, 2021. In the fourth quarter, he recorded a 10-yard sack of Tua Tagovailoa and added a nine-yard sack on Miami's next possession. Then in the final 30 seconds of the fourth quarter, he was credited with a sack to seal the one-point victory after taking down Tagovailoa for a three-yard loss on fourth-and-two. While increasing his career total to 39.5 sacks, he surpassed Kyle Vanden Bosch (38.5) for 11th



place on the team's all-time sack list. He owns the team's seventh-best total since individual sacks became an official NFL statistic in 1982. three sacks tied Simmons' total from Nov. 7, 2021 for the most sacks by a Titans player in a primetime game during the franchise's "Titans era" (1999 to present). Landry also was the NFL's first player to record three sacks in the fourth guarter of a game since Tampa Bay's Devin White at Atlanta on Dec. 20, 2020. No Titans/Oilers player had previously accomplished the feat since at least 1991. At Miami, he also tied for the team lead with six quarterback pressures.

- > Against Houston (12/17), tied for the team lead with four quarterback pressures and also totaled six tackles. He forced an intentional grounding penalty with his pass rush in the second quarter.
- > Against Seattle (12/24), tied for the team lead with one sack and two tackles for loss. He also totaled four tackles and two quarterback pressures. In the fourth quarter, he dropped Geno Smith for a six-yard sack to improve his season total to 9.5 sacks and increase his career total to 40.5 sacks. He became the 11th player in franchise history with at least 40 career sacks. It also gave him 8.5 sacks over a 10-game span.

Landry's Career Regular Season Statistics:

2023 Regular Season Week 17: Titans at Texans

Year	GP	GS	Tackle	Sack	QBP	TFL	Int	PD	FF	<u>FR</u>
2018	15	3	46	4.5	18	2	0	2	1	0
2019	16	16	81	9.0	28	4	1	1	1	2
2020	16	16	69	5.5	29	10	1	5	0	0
2021	17	17	75	12.0	49	14	0	0	1	0
2022	0	0		li	njured	Reserv	/e			
2023	15	9	64	9.5	43	11	0	0	0	0
Totals	79	61	335	40.5	170	41	2	8	3	2

Landry's Career Postseason Statistics:

Year	GP	GS	Tackle	Sack	QBP	TFL	Int	PD	FF	FR
2019	3	3	8	1.0	8	1	0	1	0	0
2020	1	1	10	2.0	4	1	0	0	0	0
2021	1	1	6	1.5	5	1	0	0	0	0
Totals	5	5	24	4.5	17	3	0	1	0	0

Landry's Regular Season Single-Game Highs:

Tackles - 9 at Tampa Bay (11/12/23)

Sacks - 3 at Miami (12/11/23)

Quarterback Pressures - 9 at N.Y. Giants (12/16/18)

Interceptions - 1 (Twice, last vs. Jacksonville, 9/20/20)

Forced Fumbles - 1 (Three times, last at Indianapolis, 10/31/21) Fumble Recovery - 1 (Twice, last vs. Tampa Bay, 10/27/19)

Landry's Playoff Single-Game Highs:

Tackles - 10 vs. Baltimore (1/10/21)

Sacks - 2 vs. Baltimore (1/10/21)

Quarterback Pressures - 5 vs. Cincinnati (1/22/22)

FRANCHISE SACK LEADERS

In his sixth NFL season, Harold Landry III ranks in the top 11 in franchise history in career sacks. In the franchise's "Titans era" (1999present), his sack total ranks behind only Jevon Kearse (52), Jurrell Casey (51) and Derrick Morgan (44.5).

Franchise career sack leaders*:

Play	yer	Seasons	Sacks
1.	Elvin Bethea	1968–1983	105.0
2.	Ray Childress	1985–1995	75.5
3.	Jesse Baker	1979–1987	66.0
4.	William Fuller	1986–1993	59.0
5.	Sean Jones	1988–1993	57.5
6.	Jevon Kearse	1999–2003, 2008–2009	52.0
7.	Jurrell Casey	2011–2019	51.0
8.	Robert Brazile	1975–1984	48.0
9.	Ted Washington	1973–1982	45.0
10.	Derrick Morgan	2010–2018	44.5
11.	Harold Landry III	2018–2023	40.5
12.	Kyle Vanden Bosch	2005–2009	38.5
13.	Curley Culp	1974–1980	31.0

^{*} Individual sacks did not become an official NFL statistic until 1982.





2021 NFL SACK LEADERS

With a career-high 12 sacks in 2021, Titans outside linebacker Harold Landry III ranked fifth in the AFC and 10th in the NFL.

In the franchise's "Titans era" (1999-present), his 12 sacks tied for the fourth-highest single-season total and were the most since Jason Babin produced 12.5 sacks in 2010.

Most sacks in 2021:

Play	yer	Team	Sacks
1.	T.J. Watt	Pittsburgh Steelers	22.5
2.	Robert Quinn	Chicago Bears	18.5
3.	Myles Garrett	Cleveland Browns	16.0
4.	Nick Bosa	San Francisco 49ers	15.5
5.	Trey Hendrickson	Cincinnati Bengals	14.0
6.	Micah Parsons	Dallas Cowboys	13.0
7.	Cameron Jordan	New Orleans Saints	12.5
	Matt Judon	New England Patriots	12.5
	Aaron Donald	Los Angeles Rams	12.5
10.	Harold Landry III	Tennessee Titans	12.0

CONSECUTIVE GAMES WITH A HALF SACK

When Harold Landry III registered a sack against the New Orleans Saints on Nov. 14, he joined **Jevon Kearse** as the only Titans/Oilers players since individual sacks became an official NFL statistic in 1982 to produce at least a half sack in eight consecutive games. Kearse had a half sack or more in each of the final 10 games of his 1999 NFL Defensive Rookie of the Year campaign and in the first two games of his second season.

In 2019, Landry recorded five consecutive games with at least a half

Most consecutive games with at least a half sack for the Titans/Oilers (1982-present):

Pla	yer	Dates	Consecutive Games
1.	Jevon Kearse	Oct. 31, 1999-Sept. 10, 2000	12
2.	Harold Landry III	Sept. 26, 2021-Nov. 14, 2021	8
3.	Sean Jones	Nov. 4, 1990-Dec. 23, 1990	7
	Kevin Carter	Dec. 16, 2002-Sept. 28, 2003	7
5.	Jevon Kearse	Sept. 28, 2003-Nov. 9, 2003	6
	William Fuller	Sept. 8, 1991-Oct. 20, 1991	6
7.	Harold Landry III	Oct. 27, 2019-Dec. 1, 2019	5
	Brian Orakpo	Sept. 18, 2016-Oct. 16, 2016	5
	Sean Jones	Nov. 1, 1992-Nov. 26, 1992	5
	Lee Williams	Sept. 13, 1992-Oct. 18, 1992	5

SACKS IN FIRST FOUR SEASONS

From the start of his rookie season in 2018 through 2021, Harold Landry III's 31 total sacks led the Titans. Other than Jevon Kearse (37.0 sacks from 1999 through 2001), Landry produced the highest sack total by a Titans/Oilers player in his first four NFL seasons since individual sacks became an official NFL statistic in 1982.

Most sacks for the Titans/Oilers in a player's first three NFL seasons, 1982-2020:

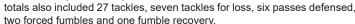
Pla	yer	Seasons	Sacks
1.	Jevon Kearse	1999-2002	37.0
2.	Harold Landry III	2018-2021	31.0
3.	Ray Childress	1985-1988	23.0
4.	Kenny Holmes	1997-2000	22.5
5.	Jurrell Casey	2011-2014	21.0
6.	Travis LaBoy	2004-2007	19.5
7.	Derrick Morgan	2010-2013	16.5
8.	Gary Walker	1995-1998	16.0
9.	(two tied)		15.5

#99 • OLB RASHAD WEAVER

6-4, 259, 3rd Year, Pittsburgh Click for complete bio

Outside linebacker Rashad Weaver is in his third NFL season in 2023. He was selected by the Titans in the fourth round (135th overall) of the 2021

In 2022, he appeared in 16 games with four starts. His 5.5 sacks ranked fourth on the team, while his 39 quarterback pressures ranked third. His



As a rookie in 2021, Weaver totaled two tackles in two games before being placed on injured reserve on Sept. 28.

In four seasons at the University of Pittsburgh (2017-20), Weaver appeared in 35 games with 28 starts. He tallied 110 tackles, 34.5 tackles for loss, 17.0 sacks, nine passes defensed, 28 quarterback pressures, five forced fumbles and four fumble recoveries.

As a senior in 2020, he started nine games and totaled 35 tackles, 14.5 tackles for loss, 7.5 sacks, 12 quarterback pressures, two passes defensed, three forced fumbles and one fumble recovery. Weaver was also Awarded first team All-ACC honors and was a semifinalist for the Bednarik Award.

He is a native of Fort Lauderdale, Fla.

2023 Game Notes:

- Against Cincinnati (10/1), recorded a tackle for loss.
- At Jacksonville (11/19), posted two tackles, a tackle for loss and two quarterback pressures.
- > Against Carolina (11/26), tied his career high with four tackles, including a tackle for loss, and added two quarterback pressures.
- > At Miami (12/11), he registered a quarterback pressure and added a special teams tackle.
- > Against Houston (12/17), posted three tackles and one tackle for loss on defense, and he also led the team with a career-high two special teams tackles

Weaver's Career Regular Season Statistics:

Year	GP	GS	Tackle	Sack	QBP	TFL	Int	PD	FF	<u>FR</u>
2021	2	0	2	0.0	0	0	0	0	0	0
2022	16	4	27	5.5	39	7	0	6	2	1
2023	13	0	15	0.0	6	4	0	1	0	0
Totals	31	4	44	5.5	45	11	0	7	2	1

Weaver's Regular Season Single-Game Highs:

Tackles - 4 (Twice, last vs. Carolina, 11/26/23)

Sacks - 2 vs. N.Y. Giants (9/11/22)

Tackles for Loss - 2 vs. N.Y. Giants (9/11/22)

Forced Fumbles - 1 (Twice, last vs. Denver 11/13/22)

Fumble Recoveries - 1 at Jacksonville (1/7/23) Passes Defensed - 2 vs. Jacksonville (12/11/22)

MORE TITANS OUTSIDE LINEBACKERS

51 - OLB TREVIS GIPSON

6-4, 263, 4th Year/1st with Titans, Tulsa

- > Trevis Gipson was signed by the Titans as a free agent on Aug. 31, 2023.
- ➤ Prior to joining the Titans, he played in 40 games with 19 starts in three seasons with the Chicago Bears (2020-22), totaling 72 tackles, 11 tackles for loss, five passes defensed and 10 sacks.
- ➤ In 2022, he played in 17 games with 10 starts for the Bears. He totaled 31 tackles, four tackles for loss, 11 quarterback hits and three sacks.
- ➤ In 2021, he recorded a career-high seven sacks, along with 37 tackles, five forced fumbles, and one fumble recovery.
- > Gipson was selected by Chicago in the fifth round (155th overall) of the 2020 NFL Draft after four collegiate seasons at Tulsa.
- ➤ At Tulsa, Gipson finished with 114 tackles, 25.5 tackles for loss, eight forced fumbles and 13 sacks in 49 games and 24 starts. He was a four-year letterwinner and two-year starter for the Golden Hurricane.
- ➤ He is a native of Cedar Hill, Texas.

2023 Game Notes:

- > At New Orleans (9/10), played in his first game as a member of the Titans
- ➤ Against Cincinnati (10/1), notched his fourth career strip-sack, forcing a turnover against Joe Burrow in the third quarter. Kevin Byard recovered the fumble for the Titans. It was Gipson's 11th career sack and his first in a Titans uniform.
- > At Pittsburgh (11/2), totaled four tackles and one quarterback pressure.

42 - OLB CALEB MURPHY

6-3, 254, Rookie, Ferris State

- > Caleb Murphy was signed by the Titans as a rookie free agent on May 12, 2023.
- ➤ Murphy played in 29 games over three seasons at Ferris State (2020-22), where he totaled 156 tackles, 40 sacks, 60.5 tackles for loss and eight forced fumbles.
- > As a senior in 2022, he started in 15 games at Ferris State and accumulated 93 tackles, 25.5
- sacks, 39 tackles for loss and three forced fumbles. His 25.5 sacks set an NCAA single-season record. He also tied the NCAA record with 39 tackles for loss. His efforts helped Ferris State repeat as DII national champions.
- ➤ Murphy became the first DII player ever to win the Ted Hendricks Award, given to the nation's top defensive end. He also was named GLIAC Player of the Year; won the Gene Upshaw Award, given to the best DII lineman; and won the Cliff Harris award as the nation's small college defensive player of the year.
- > As a junior in 2021, he recorded 63 tackles, 14.5 sacks, 21.5 tackles for loss, five forced fumbles and one interception en route to being named the GLIAC Defensive Lineman of the Year and helping his team to the DII title.
- ➤ In 2019, he transferred to Ferris State from Grand Valley State, where he played in eight games and recorded 13 tackles and one sack.
- He is a native of Dowagiac, Mich.

2023 Game Notes:

> Against Cincinnati (10/1), made his NFL debut.





2023 Regular Season Week 17: Titans at Texans

TITANS CORNERBACKS

No.	Name	Ht	Wt	Exp	College
23	Avery, Tre	5-11	181	2	Rutgers
3	Farley, Caleb *	6-2	197	3	Virginia Tech
26	Fulton, Kristian (IR)	5-11	197	4	Louisiana State
33	Garror, Eric	5-8	174	R	Louisiana-Lafayette
40	Kendall, Anthony	5-10	177	R	Baldwin Wallace
21	McCreary, Roger	5-11	190	2	Auburn
0	Murphy-Bunting, Sean	6-0	195	5	Central Michigan

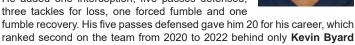
* Reserve/PUP

#26 • CB KRISTIAN FULTON

5-11, 197, 4th Year, Louisiana State Click for complete bio

Cornerback **Kristian Fulton** is in his fourth NFL season in 2023. He was selected by the Titans in the second round (61st overall) of the 2020 NFL Draft.

In 2022, Fulton appeared and started in 11 games and established a career high with 48 tackles. He added one interception, five passes defensed, three tackles for loss one forced fumble and one



In 2021, Fulton became a mainstay in the Titans lineup, starting all 13 games in which he played. He contributed two interceptions and tied for 11th in the NFL with a team-high 14 passes defensed. Among all players in their first two NFL seasons, his 14 passes defensed in 2021 tied for the league's fourth-highest total. He also contributed 40 tackles during the

regular season and added six stops in the team's divisional playoff contest. In 2020, Fulton appeared in six games with two starts as a rookie. He totaled 16 tackles, one interception, one pass defensed, one sack, one quarterback pressure and one tackle for loss. He also played in one postseason contest.

Prior to entering the NFL, the New Orleans, La., native was a twoyear starter at Louisiana State. He appeared in 28 games with 25 starts and finished his career with 65 tackles, 25 passes defensed and two interceptions.

As a senior in 2019, he started all 15 games and posted 38 tackles, one tackle for loss, 15 passes defensed and one interception. He was recognized with second-team All-SEC honors from the Associated Press. In his final collegiate game, Fulton helped LSU secure a National





M

Championship victory over Clemson with a career-high six tackles and one pass defensed.

2023 Game Notes:

TennesseeTitans.com/Media

- > At New Orleans (9/10), registered two tackles.
- > Against the Los Angeles Chargers (9/17), he was inactive due to injury.
- > At Cleveland (9/24), established a career high and tied for third on the defense with nine total tackles, including a tackle for loss.
- > Against Cincinnati (10/1), contributed two tackles and one pass defensed
- At Indianapolis (10/8), tallied seven tackles and one pass defensed.
- Against Baltimore (10/15), posted four tackles and one pass defensed.
- > Against Atlanta (10/29), finished second on the defense with eight tackles and added a pass defensed.
- > At Pittsburgh (11/2), totaled five tackles, one tackle for loss and one pass defensed. It was his second career game with at least five tackles, one tackle for loss and one pass defensed (Sept. 25, 2022 vs. Las Vegas).
- > At Tampa Bay (11/12), posted one tackle.
- > At Jacksonville (11/19), tallied five tackles.
- Against Carolina (11/26), recorded one tackle.
- > Against Indianapolis (12/3), recorded one tackle prior to exiting with an injury during overtime.
- > At Miami (12/11), he was inactive with a hamstring injury.
- Placed on injured reserve on Dec. 13, 2023.

Fulton's Career Regular Season Statistics:

Year	GP	GS	Tackle	Sack	QBP	TFL	Int	PD	FF	FR
2020	6	2	16	1.0	1	1	1	1	0	0
2021	13	13	40	0.0	0	0	2	14	0	0
2022	11	11	48	0.0	0	3	1	5	1	1
2023	11	11	46	0.0	0	2	0	5	0	0
Totals	41	37	150	1.0	1	6	4	25	1	1

Fulton's Career Postseason Statistics:

Year	GP	GS	Tackle	Sack	QBP	TFL	Int	PD	FF	FR
2020	1	0	0	0.0	0	0	0	0	0	0
2021	1	1	6	0.0	0	0	0	0	0	0
Totals	2	1	6	0.0	0	0	0	0	0	0

Fulton's Regular Season Single-Game Highs:

Tackles - 9 at Cleveland (9/24/23)

Sacks - 1 at Minnesota (9/27/20)

Interceptions - 1 (Four times, last at Houston, 10/30/22)

Fumble Recoveries - 1 at Indianapolis (10/2/22)

Fulton's Playoff Single-Game Highs:

Tackles - 6 vs. Cincinnati (1/22/22)

MOST PASSES DEFENSED IN 2021

In his second NFL season, cornerback **Kristian Fulton** tied for 11th place in the NFL and led the Titans defense with 14 passes defensed. Among all players in their first two NFL seasons in 2021, he tied for the fourth-highest total behind only **Trevon Diggs** (21), **A.J. Terrell** (16) and **Bryce Hall** (16).

Most passes defensed in 2021:

Play	yer	Team I	Passes Defensed
1.	J.C. Jackson	New England Patriots	23
2.	Trevon Diggs *	Dallas Cowboys	21
3.	Marshon Lattimore	New Orleans Saints	19
4.	James Bradberry	New York Giants	17
	Anthony Brown	Dallas Cowboys	17
6.	Jalen Ramsey	Los Angeles Rams	16
	Kendall Fuller	Washington Football Tea	am 16
	A.J. Terrell *	Atlanta Falcons	16
	Bryce Hall *	New York Jets	16
	Xavien Howard	Miami Dolphins	16
11.	Kristian Fulton *	Tennessee Titans	14
	Chidobe Awuzie	Cincinnati Bengals	14
	Pat Surtain II *	Denver Broncos	14
	Eric Stokes *	Green Bay Packers	14

^{*} Rookie, first-year or second-year player in 2021

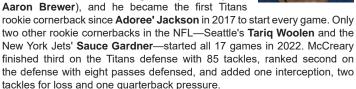
#21 • CB ROGER McCREARY

Page 84

5-11, 190, 2nd Year, Auburn Click for complete bio

Cornerback **Roger McCreary** is in his second NFL season in 2023. He was selected by the Titans in the second round (35th overall) of the 2022 NFL Draft.

As a rookie, McCreary was one of three players on the team to start all 17 games (**Kevin Byard**, Aaron Brower), and he became the first Titans



During four seasons at Auburn (2018-21), McCreary appeared in 43 games with 23 starts and posted 135 tackles, five interceptions, 35 passes defensed, 10 stops for loss, a forced fumble and two fumble recoveries.

As a senior in 2021, McCreary started 12 games at cornerback for the Tigers and collected a career-best 49 tackles, an interception, a sack, two stops for loss and a team-best 16 passes defensed. He was a first-team All-America selection by The Athletic, Associated Press, ESPN and Reese's Senior Rowl

As a junior in 2020, he established career highs with three interceptions and seven tackles for loss.

McCreary is a native of Mobile, Ala.

- > Against the Los Angeles Chargers (9/17), posted six tackles, including a tackle for loss.
- > At Cleveland (9/24), finished second on the defense with 10 tackles, including a sack. He notched his first career sack by dropping Deshaun Watson for an eight-yard loss in the third quarter. He also totaled two quarterback pressures.
- > Against Cincinnati (10/1), credited with six tackles, including a tackle for loss.
- > At Indianapolis (10/8), totaled eight tackles with a sack and a forced fumble. In the second quarter, he was credited with a 17-yard sack and his first career forced fumble against Anthony Richardson.
- > Against Baltimore (10/15), registered one tackle and one quarterback pressure.
- > Against Atlanta (10/29) and at Pittsburgh (11/2), he was inactive with a hamstring injury.
- > At Tampa Bay (11/12), intercepted a pass by Baker Mayfield and returned the ball 18 yards in the first quarter. It was his second career interception and his first in 2023. He added five tackles.
- > At Jacksonville (11/19), tallied four tackles.
- > Against Carolina (11/26), totaled four tackles, including a tackle for loss, and added one pass defensed.
- > Against Indianapolis (12/3), totaled five tackles and added a pass



defensed.

- ➤ At Miami (12/11), tied for second on the defense with seven tackles and added a pass defensed. He helped limit the NFL's top-ranked passing offense to 208 net passing yards.
- > Against Houston (12/17), totaled seven tackles, one tackle for loss and one pass defensed.
- > Against Seattle (12/24), ranked second on the defense with seven tackles.

McCreary's Career Regular Season Statistics:

Year	GP	GS	Tackle	Sack	QBP	TFL	Int	PD	FF	FR	
2022	17	17	85	0.0	1	2	1	8	0	0	
2023	13	9	70	2.0	4	5	1	5	1	0	
Totals	30	26	154	2.0	5	7	2	13	1	0	

McCreary's Regular Season Single-Game Highs:

Tackles - 11 at Buffalo (9/19/22)

Sacks - 1 (Twice, last at Indianapolis, 10/8/23)

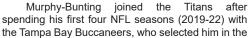
Interceptions - 1 (Twice, last at Tampa Bay, 11/12/23)

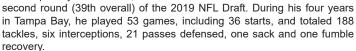
Passes Defensed - 2 at L.A. Chargers (12/18/22)

#0 • CB SEAN MURPHY-BUNTING

6-0, 195, 5th Year/1st with Titans, Central Michigan Click for complete bio

Cornerback **Sean Murphy-Bunting** is in his fifth NFL season and his first campaign with the Titans in 2023. He was signed by the Titans as an unrestricted free agent on March 21, 2023.





In 2022, he accounted for 31 tackles, two interceptions and seven passes defensed for a unit that ranked ninth in yards allowed, ninth in pass yards allowed and sixth in third-down defense.

He also appeared in six playoff games with the Buccaneers, including a win in Super Bowl LV. During the Buccaneers' championship run, he tallied three postseason interceptions—one in each of his first three playoff games.

The Macomb, Mich., native played three seasons at Central Michigan University. Over his collegiate career, he tallied 104 tackles, seven interceptions, 15 passes defensed, four forced fumbles and a fumble recovery. During his junior season (2018), he earned all-conference honors and was named the Chippewas' Defensive Player of the Year.

2023 Game Notes:

- > At New Orleans (9/10), posted six tackles and a forced fumble in his Titans debut. He was credited with a forced fumble on a carry by Jamaal Williams in the fourth quarter, but Williams recovered the ball.
- > Against the Los Angeles Chargers (9/17), led the team and set a new career high with three passes defensed. He added five tackles.
- ➤ At Cleveland (9/24), totaled six tackles, one forced fumble and one fumble recovery. In the first quarter, he forced wide receiver Elijah Moore to fumble and then recovered the ball to give the Titans possession at Cleveland's 17-yard line. The takeaway resulted in a field goal. He tallied his sixth career forced fumble (second of 2023) and his second career fumble recovery (first of 2023).
- > Against Cincinnati (10/1), credited with five tackles.
- > At Indianapolis (10/8), posted four tackles and added a quarterback pressure.
- Against Baltimore (10/15), intercepted a Lamar Jackson pass in the third quarter. It was his seventh career interception and his first as a member of the Titans. His interception and 10-yard return gave the Titans possession at Baltimore's 25-yard line, leading to a touchdown. He added three tackles.
- > Against Atlanta (10/29), registered two tackles.
- > At Pittsburgh (11/2), contributed one tackle before exiting the game in the first quarter with a thumb injury.
- > At Tampa Bay (11/12) and at Jacksonville (11/19), he was inactive with a thumb injury.



- > Against Carolina (11/26), returned to the lineup after a two-game absence due to injury. He collected three tackles and one pass defensed.
- > Against Indianapolis (12/3), totaled five tackles and a quarterback pressure.
- ➤ At Miami (12/11), tied for second on the team with seven tackles, including two tackles for loss. He added one pass defensed while helping to limit the NFL's top-ranked passing offense to 208 net passing yards.
- ➤ Against Houston (12/17), posted one tackle before leaving the game in the second half with a hip injury.
- > Against Seattle (12/24), he was inactive with a hip injury.

Murphy-Bunting's Career Regular Season Statistics:

Year	Team	GP	GS	Tackle	Sack	QBP	TFL	Int	PD	FF	FR
2019	TB	16	10	43	1.0	1	1	3	8	1	0
2020	TB	16	13	66	0.0	5	3	1	3	1	1
2021	TB	9	8	42	0.0	0	1	0	3	1	0
2022	TB	12	5	27	0.0	1	1	2	7	1	0
2023	Ten	12	12	48	0.0	3	2	1	6	2	1
NFL T	otals	65	48	226	1.0	10	8	7	27	6	2

Murphy-Bunting's Career Postseason Statistics:

Year	Team	GP	GS	Tackle	Sack	QBP	TFL	Int	PD	FF	FR
2020	TB	4	4	19	0.0	0	1	3	5	0	0
2021	TB	1	0	4	0.0	0	0	0	0	0	1
2022	TB	1	1	6	0.0	0	0	0	0	0	0
Plavot	ff Totals	6	5	29	0.0	0	1	3	5	0	1

Murphy-Bunting's Regular Season Single-Game Highs:

Tackles - 10 vs. L.A. Rams (11/23/20)

Interceptions - 1 (Seven times, last vs. Baltimore, 10/15/23)

Passes Defensed - 3 vs. L.A. Chargers (9/17/23)

Quarterback Pressures - 2 at Las Vegas (10/25/20)

Forced Fumble - 1 (Five times, last at Cleveland, 9/24/23)

Fumble Recovery - 1 (Twice, last at Cleveland, 9/24/23)

Murphy-Bunting's Playoff Single-Game Highs:

Tackles - 6 (Three times, last vs. Dallas, 1/16/23)

Interceptions - 1 (Three times, last at Green Bay, 1/24/21)

Passes Defensed - 2 at New Orleans (1/17/21)

MORE TITANS CORNERBACKS

23 - CB TRE AVERY

5-11, 181, 2nd Year, Rutgers

TennesseeTitans.com/Media

- > Tre Avery was signed by the Titans as a rookie free agent on May 13, 2022.
- ➤ In 2022, Avery appeared in 14 games with three starts as a rookie. He led the team with nine passes defensed, a total that ranked sixth in the NFL among all rookies. He also contributed 23 tackles, one tackle for loss, six special teams tackles and one fumble recovery on coverage units.




- ➤ In four seasons at Rutgers (2018-21), Avery appeared in 35 games with 22 starts. He totaled 92 career tackles, 4.5 tackles for loss, one sack, four interceptions, 17 passes defensed and one forced fumble. He added eight kick returns for 169 yards.
- ➤ As a senior in 2021, he appeared in 12 games with nine starts and tallied a career-high-tying 37 tackles to go along with 1.5 tackles for loss, one interception and six passes defensed.
- ➤ As a junior in 2020, he started all nine games and recorded career-bests with 37 tackles, two tackles for loss and a team-high-tying eight passes defensed. He also had an interception and was named third-team All-Big Ten by the league's coaches and media.
- > Transferred to Rutgers in 2017 from Toledo, where he did not appear in a game.
- ➤ He is a native of Baltimore, Md.

2023 Game Notes:

- > Against the Los Angeles Chargers (9/17), tied for second place on the team with a career-high eight tackles, including a tackle for loss. He added a pass defensed.
- > At Miami (12/11), started and recorded five tackles on defense, helping to limit the NFL's top-ranked passing offense to 208 net yards. He also led the team with two special teams tackles.

3 - CB CALEB FARLEY 6-2, 197, 3rd Year, Virginia Tech

- > Caleb Farley was selected by the Titans in the first round (22nd overall) of the 2021 NFL Draft.
- > In 2022, Farley appeared in nine games with one start before landing on injured reserve to conclude the campaign. He totaled 10 tackles.
- > Farley appeared in three games with one start during his rookie season. He finished with four tackles and one pass defensed before his season



came to a premature end due to a knee injury. He spent the remainder of the season on injured reserve.

- ➤ Farley played two seasons at Virginia Tech, appearing in 24 games with 23 starts. His career totals included six interceptions, 25 passes defensed, 56 tackles, one sack, two quarterback hits and seven kickoff returns for 152 yards (21.7 avg.).
- ➤ In 2019, he started all 11 games in which he appeared for the Hokies and was named first team All-ACC after leading the conference with 16 passes defensed. His four interceptions tied for second place in the conference. He also totaled 20 tackles and a quarterback hit.
- ➤ Farley redshirted as a wide receiver in 2017 and then began playing cornerback for the first time in his redshirt freshman campaign in 2018. He continued playing for the Hokies in 2019 and then opted out of the 2020 campaign due to COVID-19 concerns.
- > He is a native of Maiden, N.C.

2023 Game Notes:

He was placed on reserve/physically unable to perform on Aug. 29, 2023.

33 - DB ERIC GARROR 5-8, 174, Rookie, Louisiana-Lafayette

- > Eric Garror (last name pronounced "GAIR-er") was signed by the Titans as a rookie free agent on May 15, 2023 after a rookie camp tryout.
- ➤ In four seasons at Louisiana-Lafayette (2018-22), he appeared in 62 games and recorded 129 tackles, three tackles for loss, 35 passes defensed, one sack and nine interceptions. He also returned 93 punts for 778 yards and three touchdowns.



- ➤ As a graduate in 2022, he played in 13 games and recorded 26 tackles, two interceptions and eight passes defense. He returned 26 punts for 392 yards and two touchdowns, ranking third in the nation with an average of 15.1 yards per punt return. He also returned three kickoffs for 51 yards. he was a first-team All-Sun Belt Conference selection.
- ➤ As a senior in 2021, he appeared in 14 games and tallied 23 tackles, two interceptions and nine passes defensed. He also returned 24 punts for 139 yards and three kickoffs for 38 yards. He earned second-team All-Sun Belt Conference honors.
- ➤ He is a native of Mobile, Ala.

2023 Game Notes:

- > Against the Los Angeles Chargers (9/17), made his NFL debut.
- ➤ Against Atlanta (10/29), registered his first career start in the nickel defensive package and registered four tackles. He also served as the team's punt returner, totaling 32 yards on five returns for a 6.4-yard average. In the first quarter, he gained 15 yards on his first career punt return.
- ➤ Against Atlanta (10/29), registered his first career start in the nickel defensive package and registered four tackles. He also served as the team's punt returner, totaling 32 yards on five returns for a 6.4-yard average. In the first quarter, he gained 15 yards on his first career punt return.
- > At Tampa Bay (11/12), posted five tackles, including a tackle for loss, and a quarterback pressure. He also totaled 23 yards on three punt returns, including a 15-yarder.
- > Against Indianapolis (12/3), returned four punts for 36 yards (9.0 avg.), including a long return of 15 yards.

40 - CB ANTHONY KENDALL 5-10, 177, Rookie, Baldwin Wallace

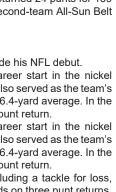
- > Anthony Kendall was signed by the Titans as a rookie free agent on May 12, 2023.
- ➤ In five seasons at Baldwin Wallace University (2018-22), he appeared in 31 games and recorded 127 tackles, 20 pass breakups, six interceptions, one forced fumble and one sack.
- > As a graduate in 2022, Kendall started in 10 games and led the Yellow Jackets and the OAC



- > As a senior in 2021, he appeared in seven games and recorded 11 tackles, two tackles for loss and one pass breakup.
- > He is a native of Port Richey, Fla.

2023 Game Notes:

> At New Orleans (9/10), led the team with three total special teams tackles in his NFL debut.





TITANS SAFETIES

No.	Name	Ht	Wt	Exp	College
44	Brown, Mike	6-1	215	1	Miami (Ohio)
38	Edmunds, Terrell	6-1	217	6	Virginia Tech
37	Hooker, Amani (IR)	5-11	210	5	Iowa
24	Molden, Elijah	5-10	192	3	Washington
35	Wallace, K'Von	5-11	205	4	Clemson

#37 • S AMANI HOOKER

5-11, 210, 5th Year, Iowa Click for complete bio

Safety Amani Hooker is in his fifth NFL season in 2023. He was selected by the Titans in the fourth round (116th overall) of the 2019 NFL Draft.

In 2022. Hooker was limited to nine games due to injuries. He contributed 46 tackles, one interception, three passes defensed, one forced fumble, one fumble recovery, four quarterback pressures and one tackle for loss.



Hooker appeared in 12 games in 2021 with a career-high 12 starts. He totaled a career-best 62 tackles, one tackle for loss, one interception, four passes defensed and one forced fumble. He added seven tackles and an interception in the team's divisional playoff contest.

In 2020, Hooker played 16 games with three starts. He tied Malcolm Butler for the team lead with four interceptions and ranked fourth on the team with seven special teams tackles. Additionally, he totaled one tackle for loss and eight passes defensed.

As a rookie in 2019, Hooker played as a reserve safety in all 16 games and collected 13 tackles while ranking third on the team with eight special teams tackles.

During a three-year career at lowa, Hooker played in 36 games with 19 starts and totaled 125 tackles, six interceptions, a sack, 3.5 tackles for loss and nine passes defensed. He declared for the NFL Draft following his junior campaign.

Hooker is a native of Minneapolis, Minn.

2023 Game Notes:

- > At New Orleans (9/10), recorded two takeaways: a fumble recovery on kickoff coverage and an interception. His game totals also included four tackles, one tackle for loss and a team-high two passes defensed. He forced and recovered a fumble on the opening kickoff of the game, stripping the ball from Rashid Shaheed to set up a field goal on the ensuing possession. It was Hooker's first career special teams forced fumble and special teams fumble recovery. It was the team's first time having a special teams forced fumble and recovery by the same player since Daren Bates did so on kickoff coverage against the Jacksonville Jaguars on Nov. 24, 2019. Hooker notched his seventh career interception when he picked off a pass by Derek Carr to end a Saints drive late in the first half. He returned the ball 10 yards.
- > Against the Los Angeles Chargers (9/17), he was inactive due to injury
- > At Cleveland (9/24), led the team with 11 total tackles.
- > Against Cincinnati (10/1), posted five tackles, one tackle for loss and one pass defensed.
- > At Indianapolis (10/8), registered four tackles.
- Against Baltimore (10/15), totaled seven tackles, one tackle for loss and one special teams tackle.
- > Against Atlanta (10/29), tied for third on the team with seven tackles and added a pass defensed. He also converted a fake punt for a first down with a two-yard rushing attempt on fourth-and-one in the first quarter.
- > At Pittsburgh (11/2), tied for second on the team with seven tackles.
- At Tampa Bay (11/12), recorded five tackles.
- At Jacksonville (11/19), posted four tackles.
- Against Carolina (11/26), led the defense with 10 tackles and added one tackle on special teams. He was credited with the game-sealing tackle



late in the fourth quarter, dropping DJ Chark for no gain on fourth down.

- > Against Indianapolis (12/3), posted three tackles, a team-high two passes defensed and added a special teams tackle. On a two-point attempt by the Colts in the third quarter, he picked off a pass from Gardner Minshew II and ran the ball to the opposite end zone for a defensive twopoint conversion, scoring his first career points. It was the first defensive two-point conversion in franchise history and the NFL's first defensive twopoint conversion since Nov. 29, 2021, when Seattle's Rasheem Green accomplished the feat against Washington.
- > At Miami (12/11), posted five tackles and one pass defensed while helping to limit the NFL's top-ranked passing offense to 208 net passing yards.
- > Against Houston (12/17), tied for second on the defense with eight tackles.
- > Placed on injured reserve on Dec. 22, 2023.

Hooker's Career Regular Season Statistics:

Year	GP	GS	Tackle	Sack	QBP	TFL	Int	PD	FF	FR
2019	16	0	13	0.0	0	0	0	0	0	0
2020	16	3	44	0.0	0	1	4	8	0	0
2021	12	12	62	0.0	0	1	1	4	1	0
2022	9	9	46	0.0	4	1	1	3	1	1
2023	13	13	80	0.0	2	3	1	7	0	0
Totals	66	37	245	0.0	6	6	7	22	2	1

Hooker's Career Postseason Statistics:

Year	GP	GS	Tackle	Sack	QBP	TFL	Int	PD	FF	FR
2019	3	0	3	0.0	0	0	0	0	0	0
2020	1	0	0	0.0	0	0	0	0	0	0
2021	1	1	7	0.0	0	0	1	2	0	0
Totale	5	1	10	0.0	0	0	1	2	0	0

Hooker's Regular Season Single-Game Highs:

Tackles - 12 at L.A. Rams (11/7/21)

Interceptions - 1 (Seven times, last at New Orleans, 9/10/23) Passes Defensed - 2 (Three times, last vs. Indianapolis, 12/3/23)

Hooker's Playoff Single-Game Highs:

Tackles - 7 vs. Cincinnati (1/22/22)

Interceptions - 1 vs. Cincinnati (1/22/22)

Passes Defensed - 2 vs. Cincinnati (1/22/22)

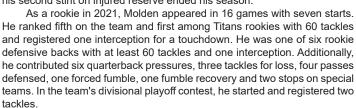
#24 • DB ELIJAH MOLDEN

5-10, 192, 3rd Year, Washington Click for complete bio

TennesseeTitans.com/Media

Defensive back **Elijah Molden** is in his third NFL season in 2023. He was selected by the Titans in the third round (100th overall) of the 2021 NFL Draft

In 2022, Molden was limited by injuries to two games and one start. He totaled five tackles, one quarterback pressure and one tackle for loss before his second stint on injured reserve ended his season.



Prior to arriving in Tennessee, Molden totaled 153 tackles, five interceptions, 25 passes defensed, four forced fumbles and two fumble recoveries in 44 games at the University of Washington. He earned first team All-Pac-12 honors on defense as a junior and senior and was named second team All-Pac-12 as an all-purpose/special teams player as a sophomore.

In 2020, Washington's football season was limited to four games due to the COVID-19 pandemic. Molden started all four contests and finished third on the squad with 26 tackles to go with one interception and two passes defensed.

In 2019, Molden set career highs with a team-high 79 tackles, four interceptions and three forced fumbles with the Huskies.

He is a native of West Linn, Oregon.

2023 Game Notes:

- > At New Orleans (9/10), tied for the team lead with eight tackles and added a pass defensed in his first regular-season action since Nov. 27, 2022. His eight tackles tied his career high.
- > Against the Los Angeles Chargers (9/17), posted four tackles and added a stop on special teams.
- > At Cleveland (9/24), tallied four tackles, including a tackle for loss.
- Against Cincinnati (10/1), he was inactive with a hamstring injury.
- > At Indianapolis (10/8), notched three tackles and added a quarterback pressure.
- > Against Baltimore (10/15), he was inactive with a hamstring injury.
- > Against Atlanta (10/29), started at safety and tied for third on the defense with seven tackles.
- > At Pittsburgh (11/2), registered five tackles.
- > At Tampa Bay (11/12), ranked second on the team and tied his career high with eight tackles.
- At Jacksonville (11/19), posted five tackles and a quarterback pressure.



- > Against Carolina (11/26), tallied four tackles.
- ➤ Against Indianapolis (12/3), posted two tackles and a fumble recovery. In the second quarter, he recovered a fumble by quarterback Gardner Minshew II to notch his second career fumble recovery and his first fumble recovery in 2023.
- ➤ Against Houston (12/17), recorded an interception for a touchdown and tied for the team lead with two passes defensed. He added three tackles. In the second quarter, he intercepted a Case Keenum pass and returned the ball 44 yards for a touchdown. It was his second career interception—both of which went for touchdowns. His first was a two-yard return for a score at Indianapolis on Oct. 31, 2021. Against Houston, he recorded the team's first interception return for a touchdown since Andrew Adams' 76-yarder against Indianapolis on Oct. 23, 2022.
- > Against Seattle (12/24), started at safety and totaled six tackles.

Molden's Career Regular Season Statistics:

Year	GP	GS	Tackle	Sack	QBP	TFL	Int	PD	FF	FR
2021	16	7	60	0.0	6	3	1	4	1	1
2022	2	1	5	0.0	1	1	0	0	0	0
2023	13	6	59	0.0	4	1	1	3	0	1
Totals	31	14	124	0.0	11	5	2	7	1	2

Molden's Career Postseason Statistics:

Year	GP	GS	Tackle	Sack	QBP	TFL	Int	PD	FF	FR
2021	1	1	2	0.0	0	0	0	0	0	0
Totals	1	1	2	0.0	0	0	0	0	0	0

Molden's Regular Season Single-Game Highs:

Tackles - 8 (Five times, last at Tampa Bay, 11/12/23)

Interceptions - 1 (Twice, last vs. Houston, 12/17/23)

Passes Defensed - 2 (Twice, last vs. Houston, 12/17/23)

Forced Fumbles - 1 at Jacksonville (10/10/21)

Fumble Recoveries - 1 vs. Miami (1/2/22)

Molden's Playoff Single-Game Highs:

Tackles - 2 vs. Cincinnati (1/22/22)

MORE TITANS SAFETIES

44 - S MIKE BROWN

6-1, 215, 1st Year, Miami (Ohio)

- > Mike Brown was signed by the Titans off the practice squad of the Cleveland Browns on Jan. 2, 2023.
- ➤ With the Titans in 2022, he was inactive for the only game he was on the 53-man roster.
- ➤ Brown originally signed with the Minnesota Vikings as a rookie free agent on May 1, 2022. He spent training camp with the Vikings before being

released. After a stint on Green Bay's practice squad, he rejoined the Vikings practice squad on Oct. 5, was released on Oct. 18, and then joined the Browns on Oct. 25. He appeared in three games with the Browns and registered one special teams tackle.

- ➤ During his career at the Miami University (Ohio), he played in 54 games, tallying 196 total tackles, 15.5 tackles for loss and four interceptions.
- > As a senior in 2021, he appeared in 13 games and posted a career high in tackles (64), tackles for loss (9.5) and sacks (1.5).
- ➤ He is a native of Grand Rapids, Mich.

- > Placed on injured reserve on Sept. 26, 2023.
- > Activated from injured reserve on Nov. 18, 2023.
- > At Jacksonville (11/19), set a career high with two total tackles on defense
- > Against Seattle (12/24), registered his first NFL start at safety and totaled a career-high four tackles.

38 - S TERRELL EDMUNDS 6-1, 217, 6th Year, Virginia Tech

- > The Titans acquired Terrell Edmunds in a trade with the Philadelphia Eagles on Oct. 23, 2023.
- ➤ Prior to joining the Titans, Edmunds joined the Eagles as an unrestricted free agent during the 2023 offseason. He appeared in seven games for the Eagles before being dealt to the Titans.
- > Edmunds spent the first five seasons of his NFL career with the Pittsburgh Steelers, amassing
- 405 tackles, five sacks, five interceptions, 15 tackles for loss, 26 passes defensed and a fumble recovery.
- > In 2022, he started 15 games at safety for the Steelers and totaled 70 tackles, two sacks, five passes defensed and three tackles for loss.
- > He was originally selected by the Steelers in the first round (28th overall) of the 2018 NFL Draft.
- > In three collegiate seasons at Virginia Tech (2015-17), he appeared in 37 games with 31 starts. He totaled 196 tackles, 14 passes defensed, 6.5 tackles for loss and six interceptions with the Hokies.
- > A native of Danville, Va., he is one of three brothers to play in the NFL along with running back Trey Edmunds and linebacker Tremaine Edmunds.

2023 Game Notes:

- > Against Atlanta (10/29), recorded one tackle at safety and one stop on special teams in his Titans debut.
- > At Pittsburgh (11/2), notched his first start as a member of the Titans and totaled four tackles.
- > At Jacksonville (11/19), tallied four tackles, including a sack, and added a stop on special teams. In the second quarter, he was credited with a one-yard sack of Trevor Lawrence after he forced the quarterback out of bounds. It was his first sack of the season and the sixth sack of his career.
- > Against Houston (12/17), produced a 10-yard sack of Davis Mills on the final play of regulation to help force overtime. It was his seventh career sack and his second sack with the Titans in 2023.
- > Against Seattle (12/24), teamed with Denico Autry on a sack of Geno Smith for no gain in the first quarter. The sack, which was on third down to help force a punt, improved his 2023 total to a career-best 2.5 sacks. He totaled two quarterback pressures and added a pass defensed.

35 - S K'VON WALLACE 5-11, 205, 4th Year, Clemson

- ➤ Claimed by the Titans off waivers from the Arizona Cardinals on Oct. 25, 2023.
- > Entered the NFL as a fourth-round selection (127th overall) by the Philadelphia Eagles in the 2020 NFL Draft.
- ➤ Prior to joining the Titans, he appeared in 52 games with 12 starts during time with the Eagles (2020-22) and Cardinals (2023). During that span,
- he totaled 95 tackles, one interception, six passes defensed and one fumble recovery.
- > Following training camp in 2023, he was waived by the Eagles and claimed by Arizona, where he played seven games with five starts. His totals with the Cardinals included 43 tackles, one interception and four passes defensed.
- > In three seasons with the Eagles (2020-22), he appeared in 45 games with seven starts.
- ➤ Wallace was a captain and two-time national champion during his career at Clemson. From 2016 to 2019, he totaled 178 tackles, two sacks, five interceptions, 21 passes defensed and two fumble recoveries for the Tigers.

2023 Game Notes:

- > Against Atlanta (10/29), recorded one tackle on special teams in his Titans debut.
- > At Jacksonville (11/19), logged his first start in a Titans uniform, opening the contest at safety. He tied for second on the team with six tackles.
- > Against Carolina (11/26), started and tied for second on the defense with eight tackles. He added a stop on special teams.
- > At Miami (12/11), tied for second on the defense with seven tackles while helping to limit the NFL's top-ranked passing offense to 208 net passing yards.
- > Against Houston (12/17), totaled four tackles and tied for the team lead with two passes defensed.



TITANS SPECIALISTS

JNTERS

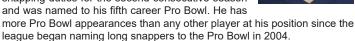
No.	Name	Ht	Wt	Exp	College			
4	Stonehouse, Ryan (IR)	5-10	193	2	Colorado State			
13	Zentner, Ty	6-2	199	R	Kansas State			
KIC	KICKERS							
No.	Name	Ht	Wt	Exp	College			
6	Folk, Nick	6-1	225	16	Arizona			
	IG SNAPPERS							
No.	Name	Ht	Wt	Exp	College			
46	Cox, Morgan	6-4	233	14	Tennessee			

#46 • LS MORGAN COX

6-4, 233, 14th Year/3rd with Titans, Tennessee Click for complete bio

Long snapper **Morgan Cox** is in his 14th NFL season and his third campaign with the Titans in 2023. He was signed by the Titans as an unrestricted free agent on March 19, 2021.

In 2022, Cox handled all of the team's long snapping duties for the second consecutive season and was named to his fifth career Pro Bowl. He has



His steady play in 2022 helped rookie punter **Ryan Stonehouse** lead the league and set a new NFL record with a 53.1-yard gross punting average. Stonehouse also finished fourth in the NFL and set a rookie record with a 44.0-yard net average. Meanwhile, kicker **Randy Bullock** made 17 of 20 field goals (85.0 percent) and made all 28 extra point attempts.

In 2021, Cox handled all of the team's long snapping duties in 17 regular season games and one postseason game. He helped Bullock finish ninth in franchise history with 120 points in a single season, including three game-winning field goals (Sept. 19 at Seattle, Oct. 31 at Indianapolis and Dec. 23 against San Francisco). He also snapped for punter **Brett Kern**, who had the league's third-best ratio of punts inside the 20 to touchbacks (18:1).

In his first 11 seasons, Cox appeared in 165 regular season games for the Baltimore Ravens, serving as the team's primary long snapper after entering the NFL as an undrafted free agent in 2010. He was selected to four Pro Bowls and was a part of five playoff teams in Baltimore, totaling 10 postseason games played.

In 2020, he earned his fourth career Pro Bowl selection. He helped kicker Justin Tucker record his fifth consecutive season with at least 130 points, tying the NFL record of consecutive seasons with 130-plus points. Tucker connected on 26 of 29 field goals (89.7 percent) and was 52 of 53 on extra points (98.1 percent). Cox also snapped on all 51 of **Sam Koch's** 51 punts, as Koch was the NFL's only punter to place at least 20 punts (22) inside in the 20-yard line and have no more than one touchback.

A native of Collierville, Tenn., Cox played 38 games in three seasons (2007-09) as the primary long snapper at the University of Tennessee.

2023 Game Notes:

➤ At New Orleans (9/10), appeared in his 200th career regular-season game. He became the 11th active NFL player to do so and the third active long snapper to do so, joining Carolina's J.J. Jansen and Houston's Jon Weeks. He snapped for five field goals on five attempts by Nick Folk in the contest.



Cox's Career Regular Season Statistics:

TennesseeTitans.com/Media

Year	Team	GP	GS	SpT Tackles
2010	Bal	15	0	1
2011	Bal	16	0	0
2012	Bal	16	0	2
2013	Bal	16	0	2
2014	Bal	7	0	0
2015	Bal	16	0	0
2016	Bal	16	0	2
2017	Bal	16	0	1
2018	Bal	16	0	1
2019	Bal	16	0	0
2020	Bal	15	0	2
2021	Ten	17	0	1
2022	Ten	17	0	1
2023	Ten	15	0	1
NFL T	otals	214	0	14

Cox's Career Postseason Statistics:

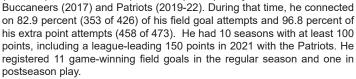
Year	Team	GP	GS	SpT Tackles
2011	Bal	2	0	0
2012	Bal	4	0	0
2018	Bal	1	0	0
2019	Bal	1	0	0
2020	Bal	2	0	0
2021	Ten	1	0	0
Playof	f Totals	11	0	0

#6 • K NICK FOLK

6-1, 225, 16th Year/1st with Titans, Arizona Click for complete bio

Kicker Nick Folk is in his 16th NFL season and his first campaign with the Titans in 2023. He was acquired by the Titans in a trade with the New England Patriots on Aug. 29, 2023.

In his first 15 NFL seasons, Folk appeared in 211 games during his time with the Dallas Cowboys (2007-09), New York Jets (2010-2016), Tampa Bay



Folk ended the 2022 campaign with an active streak of 60 straight field goals made under 40 yards-every attempt in the regular season since his last miss on Oct. 5, 2017 against New England as a member of the Buccaneers. Through 2022, the NFL record was 70 by Justin Tucker of Baltimore (2016-20).

Over his four years with New England, Folk made 108 of his 121 field goal attempts (89.3 percent) in 57 games. He departed the Patriots in fifth place on the New England all-time field goal list and tied for seventh place on the franchise's all-time scoring list with 440 total points.

In 2022, he played in all 17 games for New England and totaled 128 points on 32-of-37 field goal attempts. He was also 32-of-35 on extra points. Folk became one of six all-time NFL players to have at least five seasons with 30 field goals, joining Justin Tucker (eight), Stephen Gostkowski (five), Robbie Gould (five), John Carney (five) and David Akers (five).

Folk established the NFL record for consecutive field goals made under 50 yards with a streak of 64 such kicks from Oct. 5, 2017 to Oct. 16, 2022. He broke the record (56 consecutive) set by Ryan Succop of the Titans from 2014 to 2017.

While with the Patriots, he also set the franchise mark for consecutive field goals made (36) during a streak that spanned from 2020 to 2021 and posted the third-highest field goal percentage for a season by a Patriot in

Folk entered the NFL as a sixth-round selection by the Dallas in the 2007 NFL Draft. As a rookie for the Cowboys, he earned a Pro Bowl selection and all-rookie honors.

A native of Sherman Oaks, Calif., Folk attended the University of Arizona, where he earned All-PAC 10 accolades in his final season.

- > At New Orleans (9/10), made his Titans debut and tied his career high with five field goals. It was his sixth career game with five field goals and the fifth occasion in which he connected on five field goals without a miss. He made a 50-yard field goal to cap the Titans' opening possession and a 27-varder to end their second drive. In the second quarter, he booted a 31yard field goal, and he added both a 45-yarder and a 29-yarder in the fourth quarter. He became the first Titans kicker with five field goals in a game since Stephen Gostkowski made six at Minnesota on Sept. 27, 2020. It was his 19th career game with four or more field goals.
- > Against the Los Angeles Chargers (9/17), made both field goal attempts, including a 33-yarder as time expired in the first half and a 41yard, game-winning field goal in overtime. The latter was the 13th gamewinning field goal of his career, including 12 in the regular season and one game-winner in the postseason. It was the organization's 54th all-time game winning field goal and the team's first since Randy Bullock's 44-yarder to beat the San Francisco 49ers on Dec. 23, 2021.
- > At Cleveland (9/24), made a 44-yard field goal in the second quarter to improve his streak to 16 consecutive field goals made.
- > Against Cincinnati (10/1), made both of his field goal attempts (53 and 35 yards) and all three of his extra point attempts. His 53-yard field goal in the first quarter was the team's longest since a 53-yarder by Stephen Gostkowski at Jacksonville on Dec. 13, 2020. He improved his active streak to 18 consecutive field goals made, giving him his fourth career streak in which he made at least 18 field goals in a row (36 from 2020-21; 23 in 2013; 19 from 2010-11). His 35-yarder was his 65th consecutive field goal on attempts from less than 40 yards.
- > At Indianapolis (10/8), made all three field goals (27, 53 and 34 yards) and his only extra point attempt. His 53-yarder in the second quarter was his seventh consecutive made field goal from 50-plus yards, including his first three such attempts as a member of the Titans in 2023. He improved his streak to 21 consecutive field goals made, marking the third time in his career he made at least 21 field goals in a row (36 from 2020-21; 23 in
- > Against Baltimore (10/15), made all three of his field goal attempts (26, 27 and 38 yards) and his only extra point attempt, increasing his streak to 24 consecutive successful field goals, including 16 consecutive field goals with the Titans. He established the second-longest streak of his 16-year career (36 from 2020-21). He made his 68th, 69th and 70th consecutive field goals from under 40 yards, tying Justin Tucker's NFL record. His 369 career field goals gave him sole possession of 20th place in NFL history, surpassing Norm Johnson (366).
- Against Atlanta (10/29), made all four extra point attempts.
- > At Pittsburgh (11/2), succeeded on all three field goal attempts and his only extra point attempt. He made a 36-yard field goal in the first quarter, another 36-yard field goal as time expired in the second quarter, and a 48-yarder in the third quarter, notching his 51st career game with three or more field goals. He improved his streak to 27 consecutive field goals made, which is the second-longest streak of his 16-year career (36 from 2020-21). With his 36-yard field goal in the first quarter, he set a new NFL record for the most consecutive field goals made under 40 yards. It was his 71st such field goal without a miss, breaking the mark established by Justin Tucker from 2016 to 2020. His second field goal of the evening increased the streak to 72. Folk's streak of 19 consecutive field goals as a member of the Titans tied for the fifth-longest such streak in franchise history behind the 20 consecutive field goals by Al Del Greco (1998-99), later matched three times by Rob Bironas (2007-08, 2010, 2011-12). His 19 consecutive field goals to start a season extended his franchise record.
- > At Tampa Bay (11/12), made two of his three field goal attempts, including a 38-yarder in the first quarter that extended his streak to 28 consecutive field goals without a miss. The streak was broken in the second quarter on a 51-yard attempt. That also ended a streak of 20 consecutive field goals as a member of the Titans, which tied for the longest streak in franchise history. The record was first established by Al Del Greco (1998-99) and later matched three times by Rob Bironas (2007-08, 2010, 2011-12). In the fourth quarter, he added a 27-yard field goal, increasing his alltime NFL-record streak to 74 consecutive field goals made on attempts from less than 40 yards. With 374 career field goals, he surpassed Jan Stenerud (373) for 19th place in NFL history in career field goals.
- > At Jacksonville (11/19), made both of his extra point attempts.
- Against Carolina (11/26), made his only field goal attempt and both of his extra point attempts. As time expired in the first half, he made a 53-yard
- > Against Indianapolis (12/3), made both field goal attempts and two of his three extra point attempts. He made a 24-yard field goal in the first quarter and a 46-yarder in overtime. In the fourth quarter, he was used as

GAME PREVIEW

the team's punter after Ryan Stonehouse was injured, marking the first time he punted in 16 NFL seasons. He punted two times (40 and 41 yards) for a 40.5-yard gross average and a 39.0-yard net average.

- > At Miami (12/11), made both field goal attempts and both extra point attempts. He was successful on a 28-yard field goal as time expired in the first half and added a 23-yard field goal in the third quarter. His final extra point provided the winning one-point margin.
- > Against Houston (12/17), was successful on his only field goal attempt, a 45-yarder in the fourth quarter, and made one of his two extra point attempts. He reached the 100-point mark for the 11th time in his career and for the fourth consecutive season.
- > Against Seattle (12/24), made his only field goal attempt and both of his extra point attempts. He connected on a 33-yard field goal in the second quarter to extend his all-time NFL-record streak to 78 consecutive field goals made on attempts from less than 40 yards.

Folk's Career Regular Season Statistics:

LOIK 2	olk's Caleel <u>Regulal Season</u> Statistics.								
Year	Team	GP	FGM	FGA	Pct	Lg	XPM	XPA	Pts
2007	Dal	16	26	31	83.9	53	53	53	131
2008	Dal	16	20	22	90.9	52	42	42	102
2009	Dal	14	18	28	64.3	51	36	36	90
2010	NYJ	16	30	39	76.9	56	37	37	127
2011	NYJ	16	19	25	76.0	51	44	44	101
2012	NYJ	16	21	27	77.8	54	30	30	93
2013	NYJ	16	33	36	91.7	54	27	27	126
2014	NYJ	16	32	39	82.1	55	23	23	119
2015	NYJ	8	13	16	81.3	55	19	19	58
2016	NYJ	16	27	31	87.1	51	24	26	105
2017	TB	4	6	11	54.5	50	7	9	25
2019	NE	7	14	17	82.4	51	12	12	54
2020	NE	16	26	28	92.9	51	30	33	108
2021	NE	17	36	39	92.3	53	42	47	150
2022	NE	17	32	37	86.5	54	32	35	128
2023	Ten	15	28	29	96.6	53	24	26	108
NFL T	otals	226	381	455	83.7	56	482	499	1,625

Folk's Career Postseason Statistics:

Year	Team	GP	FGM	FGA	Pct	Lg	XPM	XPA	Pts
2007	Dal	1	1	1	100.0	34	2	2	5
2010	NYJ	3	2	3	66.7	42	8	8	14
2019	NE	1	2	2	100.0	36	1	1	7
2021	NE	1	1	1	100.0	44	2	2	5
Playo	ff Totals	6	6	7	85.7	44	13	13	31

Folk's Regular Season Single-Game Highs:

Field Goals Made - 5 (six times, last at New Orleans, 9/10/23)

Field Goal Attempts - 6 vs. Tennessee (11/28/21)

Longest Field Goal - 56 at Denver (10/17/10)

PATs Made - 6 (five times, last vs. Cleveland, 11/14/21)

PATs Attempted - 7 vs. N.Y. Jets (10/24/21)

Points - 18 vs. Tennessee (11/28/21)

Folk's Playoff Single-Game Highs:

Field Goals Made - 2 vs. Tennessee (1/4/20)

Field Goal Attempts - 2 vs. Tennessee (1/4/20)

Longest Field Goal - 44 at Buffalo (1/15/22)

PATs Made - 4 at New England (1/16/11)

PATs Attempted - 4 at New England (1/16/11)

Points - 6 vs. Tennessee (1/4/20)



FIELD GOAL LEADERS, ACTIVE PLAYERS

Among all active NFL kickers (currently on an active roster, practice squad or reserve list), Nick Folk ranks fourth in career field goals. Only Arizona's Matt Prater, the New York Giants' Mason Crosby and Baltimore's Justin Tucker have more.

Through 2022, Folk's 353 career field goals put him in a tie with Eddie Money for 23rd in NFL history.

Most field goals among active NFL players:

2023 Regular Season Week 17: Titans at Texans

Kick	er	Current Team	Career FGs
1.	Matt Prater	Arizona Cardinals	397
2.	Mason Crosby	New York Giants	396
3.	Justin Tucker	Baltimore Ravens	394
4.	Nick Folk	Tennessee Titans	381
5.	Graham Gano	New York Giants	324
	Greg Zuerlein	New York Jets	324
7.	Brandon McManus	Jacksonville Jaguars	247
8.	Chris Boswell	Pittsburgh Steelers	227
9.	Jason Myers	Seattle Seahawks	225
10.	Dustin Hopkins	Cleveland Browns	223

CONSECUTIVE FGs, FRANCHISE HISTORY

After joining the Titans in a trade on Aug. 29, 2023, Nick Folk made his first 20 field goals he attempted before his first miss from 51 yards at Tampa Bay on Nov. 12, 2023. His 20 straight field goals tied for the longest streak in franchise history. Al Del Greco established the benchmark from 1998 to 1999, and Rob Bironas later matched the record on three different

Folk's 20 consecutive field goals made to start a season are the most in franchise history.

Most consecutive field goals made, franchise history:

			Consecutive
Pla	yer	Dates	Field Goals
1.	Nick Folk	Sept. 10, 2023-Nov. 12, 2023	20
	Rob Bironas	Nov. 27, 2011-Sept. 23, 2012	20
	Rob Bironas	Oct. 3, 2010–Jan. 2, 2011	20
	Rob Bironas	Dec. 16, 2007-Oct. 27, 2008	20
	Al Del Greco	Nov. 15, 1998-Sept. 19, 1999	20
6.	Ryan Succop	Oct. 23, 2016-Sept. 10, 2017	19
	Rob Bironas	Oct. 14, 2007-Nov. 25, 2007	19
8.	Al Del Greco	Oct. 29, 1995-Sept. 1, 1996	18
9.	Ryan Succop	Sept. 17, 2017–Oct. 22, 2017	16
10.	Ryan Succop	Dec. 14, 2014-Nov. 8, 2015	15

^{*} Franchise record for consecutive field goals made to start a season

CONSECUTIVE FGs FROM UNDER 40 YARDS

Titans kicker Nick Folk has continued a streak that began six years ago by making more than 70 field goals from under 40 yards. His last miss in that range was a 31-yarder against New England on Oct. 5, 2017, when he played for the Tampa Bay Buccaneers.

On Nov. 2 at Pittsburgh, Folk broke the NFL record for most consecutive field goals made from under 40 yards. Baltimore's Justin Tucker previously owned the record with 70 straight under-40-yarders from 2016 to 2020.

Most consecutive field goals made from under 40 yards, NFL history:

		Field Goals				
Play	yer	Seasons	Under 40 Yards			
1.	Nick Folk	2017-2023	78	active streak		
2.	Justin Tucker	2016-2020	70			
3.	Shayne Graham	2009-2015	67			



FIVE SEASONS WITH 30 FIELD GOALS

As a member of the Patriots in 2022, Titans kicker **Nick Folk** became one of six NFL players to have at least five seasons with 30 field goals.

Most NFL seasons with 30 or more field goals:

Play	yer	Seasons
1.	Justin Tucker	8
2.	Nick Folk	5
	Stephen Gostkowski	5
	Robbie Gould	5
	John Carney	5
	David Akers	5
7.	Graham Gano	4
	Adam Vinatieri	4
	Matt Prater	4
	Jay Feely	4
	Matt Stover	4
	Matt Bryant	4

CONSECUTIVE FGs, NFL HISTORY

From 2020 to 2021, Nick Folk made 36 consecutive field goals as a member of the New England Patriots. Through the 2022 campaign, Folk's streak was tied for the sixth-longest such streak in NFL history.

Most consecutive field goals in NFL history (through 2022):

Die		T	C(-)	Consecutive
Play	ver	Team	Season(s)	Field Goals
1.	Adam Vinatieri	Indianapolis	2015–2016	44
2.	Mike Vaderjagt	Indianapolis	2002-2004	42
3.	Gary Anderson	San Francisco/Minnesota	1997-1998	40
4.	Graham Gano	New York Giants	2020-2021	37
	Jason Myers	Seattle	2019-2021	37
6.	Nick Folk	New England	2020-2021	36
	Matt Stover	Baltimore	2005-2006	36
8.	Justin Tucker	Baltimore	2015-2016	35
	Adam Vinatieri	Indianapolis	2013-2014	35
10.	Robbie Gould	San Francisco	2017-2018	33
	Justin Tucker	Baltimore	2013	33

#4 • P RYAN STONEHOUSE

5-10, 193, 2nd Year, Colorado State

Click for complete bio

Punter **Ryan Stonehouse** is in his second NFL season in 2023. He was signed by the Titans as a rookie free agent on May 13, 2022.

In 2022, Stonehouse finished the season with a gross average of 53.10 yards per punt on 90 total punts (4,779 total yards). In doing so, he broke **Sammy Baugh's** single-season NFL record of 51.40

Sammy Baugh's single-season NFL record of 51.40 yards per punt, which was established in 1940 and was never matched among qualifiers (2.5 punts per team game) until Stonehouse's rookie campaign. Stonehouse's mark also surpassed **Brett Kern's** franchise record of 49.7 yards per punt in 2017.

With a net punting average of 44.03 yards per punt in 2022, Stonehouse also established a new NFL record for the highest net average by a rookie punter. He broke the record set by Indianapolis' **Rigoberto Sanchez**, who averaged 42.64 net yards per punt as a rookie in 2017. Stonehouse finished fourth in the NFL in net punting behind veterans **Tommy Townsend** (45.6), **Michael Dickson** (44.5) and **Johnny Hekker** (44.1). In franchise history, his net average ranked second for a single season, trailing only Kern's 44.6 net average in 2017.

Stonehouse's 90 punts in 2022 made up the NFL's second-highest total. Only Denver's **Corliss Waitman** (96) had more. The 90 punts by Stonehouse tied **Craig Hentrich's** 1999 number for the fourth-highest total in team annals behind **Rich Camarillo** (96 punts in 1994) and Cliff Parsley (93 in 1979; 91 in 1978).

Stonehouse appeared in 53 games over five seasons at Colorado State (2017-21) and set an NCAA career record with a 47.8-yard gross punting average. His career totals included 244 punts for 11,656 yards with 91 punts



During his final college season in 2021, Stonehouse appeared in 12 games and averaged 50.9 yards per attempt on 58 punts, including a careerlong 81-yard punt. He placed 27 punts inside the 20-yard line and totaled 32 punts of 50-plus yards en route to being named a second-team All-Mountain West selection and a Ray Guy Award semifinalist.

He is a native of La Verne, Calif.

- > At New Orleans (9/10), used a 62-yard punt to pin the Saints on their own 13-yard line to end the first quarter.
- ➤ Against Los Angeles Chargers (9/17), established a new franchise single-game record with a gross average of 61.2 yards per punt (minimum four punts to qualify), totaling 306 yards on five punts. It topped Brett Kern's previous franchise record of 60.5 yards, set on Oct. 25, 2020 against Pittsburgh. Since 1960, Stonehouse registered the NFL's second-best gross average in an NFL game (minimum four attempts) behind only Carolina punter Andy Lee's 63.0 yards per punt against Denver on Sept. 8, 2016. Stonehouse recorded punts of 60, 63, 63, 58 and 62 yards and also averaged 44.6 net yards per attempt with one punt placed inside the 20.
- > At Cleveland (9/24), punted seven times for a 53.4-yard gross average and a 46.1-yard net average. He tied his career high (three previous games) with four punts placed inside the 20. In the fourth quarter, he tied his career long (Nov. 13, 2022 vs. Denver) with a 74-yard punt to flip the field.
- > Against Cincinnati (10/1), placed both of his punts inside the 20, averaging 46.5 gross yards and 45.5 net yards per punt.
- > At Indianapolis (10/8), recorded one punt for 43 yards. It was the first time in his career with no more than one punt.
- > Against Baltimore (10/15), averaged 52.6 yards on five punts (34.4 net) with two punts placed inside the 20. In the second quarter, he tallied a special teams tackle by forcing Ravens returner Devin Duvernay out of bounds to help prevent a touchdown.
- ➤ Against Atlanta (10/29), tied his career high with eight punts. It was his fourth career game with eight attempts. He averaged 52.5 yards per punt with a career-high six punts placed inside the 20. His net average was 46.8 yards per punt. He became the first punter for the team to place six punts inside the 20 in a game since Brett Kern's eight-such punts at Denver on Oct. 13, 2019. In the second quarter, he helped pin the Falcons on their seven-yard line with a 64-yard punt. On his next attempt, he hit a 54-yarder to the seven-yard line.
- ➤ At Pittsburgh (11/2), averaged 57.0 gross yards and 52.7 net yards on three punts. He placed all three punts inside the 20. His first attempt was a 59-yarder in the second quarter, followed a 61-yarder in the third quarter and 51-yarder in the fourth quarter to pin the Steelers at their own eight-yard line.
- > At Tampa Bay (11/12), tied the eighth-best single-game gross punting average in franchise history (minimum four punts), averaging 56.8 yards on

four punts with two placed inside the 20. His net average of 48.0 yards per punt ranked second in his career (minimum four punts). He hit a 62-yard punt in the first quarter and then booted three consecutive punts that went 55 yards.

- ➤ At Jacksonville (11/19), averaged 53.5 gross yards and 48.5 net yards on four punts with two punts placed inside the 20. His 48.5-yard net average set a career high and tied for the 10th-best single-game figure in team history (minimum four punts). In the first quarter, he booted a 61-yard punt. He punted 73 yards for a touchback in the third quarter to record the third-longest punt of his career.
- ➤ Against Carolina (11/26), punted seven times for a 53.7-yard gross average and a 46.7-yard net average with five punts placed inside the 20. It was his fifth consecutive game with at least one punt of 60-plus yards for the NFL's longest such active streak. In the second quarter, he pinned the Panthers on their four-yard line with a 71-yard punt—his seventh punt of at least 70 yards in two NFL seasons. Through 12 weeks of the NFL season, his 53.7-yard average was the NFL's second best in any game for a punter with at least seven attempts (58.6 by Corey Bojorquez on Nov. 5). He earned his second career AFC Special Teams Player of the Week Award, becoming the franchise's second punter to win two of the awards (Craig Hentrich).
- Against Indianapolis (12/3), punted four times for a 54.5-yard gross average and a 35.2-yard net average with one punt blocked and one punt placed inside the 20. He exited the game in the fourth quarter with a season-ending left leg injury. In the second quarter, he booted a 63-yard punt to back up the Colts on their 12-yard line. It marked his sixth consecutive game with at least one punt of 60-plus yards—the NFL's longest active streak and the team's longest such streak during its "Titans era" (1999—present).
- Placed on injured reserve on Dec. 11, 2023.

Stonehouse's Career Regular Season Statistics:

Year	Team	GP	No	Yds	Avg	TB	In20	Lg	Blk	Net
2022	Ten	17	90	4,779	53.1	9	30	74	0	44.0
2023	Ten	12	53	2,812	53.1	10	28	74	1	43.8
Totals		29	143	7,591	53.1	19	58	74	1	44.0

Stonehouse's Regular Season Single-Game Highs:

Punts - 8 (Four times, last vs. Atlanta, 10/29/23)

Gross Avg. - 61.2 vs. L.A. Chargers (9/17/23)

Net Avg. - 48.5 at Jacksonville (11/19/23)

Long Punt - 74 (Twice, last at Cleveland, 9/24/23)

In20 - 6 vs. Atlanta (10/29/23)

GROSS AVERAGE, 2022–2023

Since he entered the NFL in 2022, Tennessee's **Ryan Stonehouse** has a higher gross punting average than every other NFL punter.

NFL gross punting average leaders from 2022 to 2023:

Play	yer	Current Team	Gross Punt Avg.
1.	Ryan Stonehouse	Tennessee Titans	53.1
2.	AJ Cole	Las Vegas Raiders	50.0
3.	Bryan Anger	Dallas Cowboys	49.7
4.	Jake Camarda	Tampa Bay Buccanee	rs 49.5
5.	Michael Dickson	Seattle Seahawks	49.1
	Corey Bojorquez	Cleveland Browns	49.1
7.	Tommy Townsend	Kansas City Chiefs	48.7
8.	Ethan Evans	Los Angeles Rams	48.5
	Logan Cooke	Jacksonville Jaguars	48.5
10.	Thomas Morstead	New York Jets	48.1

NFL RECORD: SINGLE-SEASON AVERAGE

In 1940, Washington's **Sammy Baugh** punted 35 times for 1,799 yards, averaging 51.40 yards per punt. Eighty-two seasons later, the mark still stood as the best qualifying single-season punting average in NFL history, until Titans rookie punter **Ryan Stonehouse** broke the record in 2022.

Stonehouse, an undrafted rookie from Colorado State University, averaged 53.10 yards per attempt on 90 total punts—1.70 yards per punt ahead of Baugh's number.

Prior to Stonehouse's rookie campaign, Baugh's mark was one of the NFL's longest-held records. In the 2022 NFL Record & Fact Book, only three single-season individual records predated Baugh's punting mark, and all three of those were later tied: most safeties in a season (two by Green Bay's **Tom Nash** in 1932 and subsequently tied 18 times), most fumbles returned for a touchdown in a season (two by Boston's **Harold McPhail** in 1934 and tied 44 times), and most opponent fumbles returned for a touchdown in a season (two by McPhail in 1934 and tied 41 times).

To qualify for the single-season average record, a punter needs a minimum of 2.5 attempts per team game.

Highest single-season punting average (gross average) in NFL history (minimum 2.5 punts per team game):

						Punting
Play	/er	Team	Season	Punts	Yards	Average
1.	Ryan Stonehouse	Tennessee	2022	90	4,779	53.10
2.	Sammy Baugh	Washington	1940	35	1,799	51.40
3.	Shane Lechler	Oakland	2009	96	4,909	51.14
4.	Andy Lee	San Francisco	2011	78	3,970	50.90
5.	Corey Bojorquez	Buffalo	2020	41	2,082	50.78
6.	Shane Lechler	Oakland	2011	78	3,960	50.77
7.	Tommy Townsend	Kansas City	2022	53	2,672	50.42
8.	Brandon Fields	Miami	2012	74	3,715	50.20
9.	Thomas Morstead	New Orleans	2012	74	3,707	50.09
10.	A.J. Cole	Las Vegas	2021	64	3,202	50.03

NFL ROOKIE RECORD: NET AVERAGE

In addition to the NFL single-season gross punting average record he set in 2022, Titans punter **Ryan Stonehouse** also established a new record for net punting average in a season by a rookie. His 44.03 net yards per attempt exceeded the previous record of 42.64 yards, set by Indianapolis Colts rookie punter **Rigoberto Sanchez** in 2017.

Highest net punting average by a rookie, NFL history:

Play	yer	Team	Season	Net Avg
1.	Ryan Stonehouse	Tennessee Titans	2022	44.03
2.	Rigoberto Sanchez	Indianapolis Colts	2017	42.64
3.	Michael Dickson	Seattle Seahawks	2018	42.47
4.	Jamie Gillan	Cleveland Browns	2019	41.59

2022 NFL PUNTING LEADERS

Despite being a rookie, Titans punter **Ryan Stonehouse** led the NFL in punting average in 2022 and ranked fourth among the leaders in net punting average. He maintained his gross and net averages despite being ranked second in the NFL with 90 total punts. Only Denver's **Corliss Waitman** (96) had more punts than Stonehouse in 2022.

NFL gross punting average leaders in 2022:

Pla	yer	Team	Gross Punt Avg.
1.	Ryan Stonehouse	Tennessee Titans	53.10
2.	Tommy Townsend	Kansas City Chiefs	50.42
3.	Logan Cooke	Jacksonville Jaguars	49.34
4.	AJ Cole	Las Vegas Raiders	48.88
5.	Jake Camarda	Tampa Bay Buccaneer	rs 48.85
6.	Jack Fox	Detroit Lions	48.56
7.	Corey Bojorquez	Cleveland Browns	48.51
8.	Michael Dickson	Seattle Seahawks	48.47
9.	Johnny Hekker	Carolina Panthers	48.46
10.	Bryan Anger	Dallas Cowboys	48.40

NFL net punting average leaders in 2022:

Play	yer	Team	Net Punt Avg.
1.	Tommy Townsend	Kansas City Chiefs	45.58
2.	Michael Dickson	Seattle Seahawks	44.42
3.	Johnny Hekker	Carolina Panthers	44.12
4.	Ryan Stonehouse	Tennessee Titans	44.03
5.	AJ Cole	Las Vegas Raiders	43.90
6.	Logan Cooke	Jacksonville Jaguars	43.78
7.	Tress Way	Washington Commande	rs 42.89
8.	Bryan Anger	Dallas Cowboys	42.84
9.	Cameron Johnston	Houston Texans	42.59
10.	Drue Chrisman	Cincinnati Bengals	42.57

SINGLE-GAME GROSS AVERAGE, TEAM HISTORY

Against the Los Angeles Chargers on Sept. 17, 2023, Ryan Stonehouse established a new franchise single-game record with a gross average of 61.2 yards per punt (minimum four punts to qualify), totaling 306 yards on five punts. It topped Brett Kern's previous franchise record of 60.5 yards, set on Oct. 25, 2020 against Pittsburgh.

In only his second season, Stonehouse has recorded six of the franchise's top 12 single-game gross punting averages (minimum four

Highest single-game gross punting average, franchise history (min. 4 punts):

					Gross
Play	/er	Date	Opponent	Punts	Avg
1.	Ryan Stonehouse	9/17/23	L.A. Chargers	5	61.2
2.	Brett Kern	10/25/20	Pittsburgh	4	60.5
3.	Greg Montgomery	12/27/92	Buffalo	5	59.2
4.	Greg Montgomery	9/19/93	at San Diego	5	57.6
5.	Craig Hentrich	11/4/01	Jacksonville	4	57.5
6.	Ryan Stonehouse	12/4/22	at Philadelphia	7	57.3
7.	Ryan Stonehouse	9/11/22	N.Y. Giants	6	57.0
8.	Ryan Stonehouse	11/12/23	at Tampa Bay	4	56.8
	Brett Kern	9/24/17	Seattle	6	56.8
10.	Brett Kern	11/12/17	Cincinnati	6	56.5
11.	Ryan Stonehouse	12/18/22	at L.A. Chargers	7	56.0
12.	Ryan Stonehouse	9/19/22	at Buffalo	6	55.5

FRANCHISE SINGLE-SEASON LEADERS

As a rookie in 2022, Ryan Stonehouse set franchise and NFL records with a 53.10 gross punting average. His 44.03 net average ranked second in franchise history, while his 90 punts tied for the fourth-highest figure for the organization.

Highest gross punting average in a season, franchise history:

Play	/er	Season	Gross Average	
1.	Ryan Stonehouse	2022	53.10	
2.	Brett Kern	2017	49.71	
3.	Brett Kern	2012	47.59	
4.	Brett Kern	2015	47.44	
5.	Craig Hentrich	1998	47.22	
6.	Brett Kern	2019	47.08	
7.	Brett Kern	2018	47.07	
8.	Greg Montgomery	1992	46.92	
9.	Brett Kern	2014	46.80	
10.	Greg Montgomery	1993	45.59	

Highest net punting average in a season, franchise history:

Player		Season	Net Average	
1.	Brett Kern	2017	44.56	
2.	Ryan Stonehouse	2022	44.03	
3.	Brett Kern	2019	43.12	
4.	Brett Kern	2018	41.69	
5.	Brett Kern	2014	40.76	
6.	Brett Kern	2021	40.43	
7.	Brett Kern	2012	40.36	
8.	Brett Kern	2015	40.34	
9.	Brett Kern	2013	39.70	
10.	Brett Kern	2011	39.37	

Most punts in a season, franchise history:

Play	/er	Season	Punt	
1.	Rich Camarillo	1994	96	
2.	Cliff Parsley	1979	93	
3.	Cliff Parsley	1978	91	
4.	Ryan Stonehouse	2022	90	
	Craig Hentrich	1999	90	
6.	Craig Hentrich	2006	88	
	John James	1984	88	
	Lee Johnson	1986	88	
	Brett Kern	2015	88	
	Brett Kern	2014	88	

MORE TITANS SPECIALISTS

13 - P TY ZENTNER

6-2, 199, Rookie, Kansas State

- > Signed to the Titans practice squad on Dec. 6, 2023. He was promoted to the 53-man roster on Dec. 11, 2023.
- > Prior to joining the Titans, he played in four games for the Texans in 2023 to begin his NFL career. Punted 14 times for 590 yards with two touchbacks and two inside the 20 for a gross average of 42.1 yards per punt and net average of 38.6 yards per punt.



- Originally signed by the Philadelphia Eagles as a rookie free agent following the 2023 NFL Draft.
- > Played in 41 games at Kansas State, serving as the team's kicker and punter during his collegiate career. Finished second in school history in career punting average (43.37). He earned All-Big 12 honors in two of his seasons: second-team in 2022 and honorable mention in 2021.
- > Started his collegiate career at Butler Community College before transferring to Kansas State.
- Native of Topeka, Kan.

- > At Miami (12/11), made his Titans debut, averaging 48.8 gross yards and 44.8 net yards on five punts with two punts placed inside the 20. His first punt in a Titans uniform netted 47 yards after a fair catch. Later in the first quarter he launched a 53-yard punt.
- > Against Houston (12/17), punted eight times for a 45.3-yard gross average and a 38.6-yard net average with one punt placed inside the 20. He launched a 58-yard punt in the final minute of the fourth quarter, which was his longest career punt through six games. He pinned the Texans on their own three-yard line with a 47-yard punt on the final play of the third quarter.
- > Against Seattle (12/24), punted three times for a 39.0-yard gross average and a 39.0-yard net average with two punts placed inside the 20 and two punts placed inside the 10. He helped pin the Seahawks on their six-yard line with a 36-yard punt in the first quarter and then in the third quarter helped pin the Seahawks on their four-yard line with a 33-yard punt. Additionally, he handled kickoff duties for the first time in his NFL career. He kicked off four times with two reaching the end zone and one resulting in a touchback.

TITANS PRACTICE SQUAD CAPSULES



TITANS PRACTICE SQUAD

	No.	Name	Pos	Ht	Wt	Exp	College
į	87	Asiasi, Devin	TE	6-3	260	4	UCLA
,	90	Blacklock, Ross	DT	6-5	307	4	Texas Christian
1	28	Carter, Shyheim	DB	5-10	194	1	Alabama
,	53	Crowder, Tae	LB	6-1	235	4	Georgia
(64	Empey, James	С	6-3	297	1	Brigham Young
,	30	Gowan, Tay	DB	6-2	185	2	Central Florida
į	82	Harrison, Tre'Shaun	WR	5-11	188	R	Oregon State
,	39	Jackson, Matthew	S	6-1	209	R	Eastern Kentucky
,	93	Moa, David	DT	6-3	296	1	Boise State
į	89	Odukoya, Thomas	TE	6-6	253	1	Eastern Michigan
1	25	Philips, Darius	DB	5-9	190	6	Western Michigan
•	70	Roos, Jordan	G	6-3	302	4	Purdue
•	48	Rush, Thomas	OLB	6-3	251	R	Minnesota
,	36	Sheffield, Kendall	DB	5-10	212	4	Ohio State
•	73	Simmons, Lachavious		6-5	315	3	Tennessee State
į	80	Smith, Shi	WR	5-10	190	3	South Carolina
1	29	Thompson, Josh	DB	6-0	194	2	Texas

87 - TE DEVIN ASIASI

6-3, 260, 4th Year, UCLA

- > Signed to the Titans practice squad on Dec. 26, 2023.
- ➤ Played in 22 total games across three-plus seasons with the Patriots (2020-21), Bengals (2022) and Browns (2023). During that time, he totaled four receptions for 44 yards and one touchdown.
- > Originally drafted by the Patriots in the third round (91st overall) of the 2020 NFL Draft.
- ➤ Played in 21 games with 13 starts at UCLA (2018-19) after transferring from the University of Michigan. Recorded 50 receptions for 771 yards and five touchdowns as a Bruin.
- > Native of Shoreview, Calif.

90 - DT ROSS BLACKLOCK

6-5, 307, 4th Year, Texas Christian

- ➤ Signed to practice squad on Nov. 15, 2023.
- Arrived in Tennessee with 41 games of experience, including three starts. He played games for the Houston Texans (2020-21), Minnesota Vikings (2022) and Jacksonville Jaguars (2023). His career totals prior to joining the Titans included 38 tackles, three sacks and one forced fumble.
- ➤ Appeared in one game for the Jaguars in 2023, after appearing in 11 games for the Vikings in 2022 and registering one sack.
- > Initially drafted by the Texans in the second round (40th overall) of the 2020 NFL Draft. Played in 29 games for as a Texans with three starts, totaling 36 tackles, two sacks and three tackles for loss.
- ➤ Played collegiately at Texas Christian University, where he played in 26 total games and finished his college career with 67 total tackles, 15.5 tackles for loss and 5.5 sacks.
- Native of Missouri City, Texas.

2023 Game Notes:

> Against Carolina (11/26), made his Titans debut and posted one tackle.

28 - DB SHYHEIM CARTER

5-10, 194, 2nd Year, Alabama

- > The Titans re-signed Carter to the practice squad on Jan. 3, 2023 after he previously served on the practice squad from Week 5 to Week 9 of 2023. He also spent time on the team's practice squad in 2021.
- ➤ In 2022, he spent a total of six games on the practice squad.
- > Carter originally entered the NFL as an undrafted college free agent with the New York Jets in 2020.
- ➤ He also spent time with Atlanta (2020) and Houston (2021).
- > The Kentwood, La., native tallied 101 tackles, three interceptions, two of which were returned for touchdowns, 18 passes defensed and two forced fumbles in 50 games at the University of Alabama.

2023 Game Notes:

> Against Cincinnati (10/1), made his NFL debut and recorded a special

teams tackle.

53 - LB TAE CROWDER

- **6-1, 235, 4th Year, Georgia**➤ Signed to the Titans practice squad on Dec. 26, 2023.
- > Played in 41 games with the New York Giants (2020-22), racking up 232 tackles, nine tackles for loss, two sacks, two interceptions, eight passes defensed, two forced fumbles and one fumble recovery.
- Started 17 games in 2021, tallying 130 tackles.
- > Originally drafted by the Giants in the seventh round (255th overall) of the 2020 NFL Draft.
- ➤ Played in 43 games with 19 starts at the University of Georgia (2016-19). As a college player, he totaled 122 tackles, 10 tackles for loss, 1.5 sacks, two interceptions, seven passes defensed, two forced fumbles and one fumble recovery.
- > Native of Hamilton, Ga.

64 - C JAMES EMPEY

6-3, 297, 1st Year, Brigham Young

- > James Empey was re-signed by the Titans on Dec. 19, 2023 after previously spending the offseason with the Titans.
- ➤ He spent 2023 training camp with the Green Bay Packers.
- > Empey was originally signed by the Dallas Cowboys as a rookie free agent in 2022. He then spent his entire rookie campaign on the practice squad with the Miami Dolphins.
- ➤ In four seasons at Brigham Young (2018-21), he started all 41 games in which he appeared at center and was a two-time captain for the Cougars.
- > He is a native of American Fork, Utah.

30 - DB TAY GOWAN

6-2, 185, 2nd Year, Central Florida

- > Signed to the practice squad on Oct. 9, 2023.
- > Gowan was originally drafted by the Cardinals in the sixth round (223rd overall) of the 2021 NFL Draft. He was traded to the Eagles during the 2021 season.
- > Prior to joining the Titans, he played in five games, most recently for the Vikings (three games) in 2022.
- ➤ Gowan finished his college career at Central Florida after playing at Miami (Ohio) and Butler Community College. During his last season at Central Florida, he finished with 31 tackles, two interceptions, eight passes defensed, one fumble recovery and one tackle for loss.
- > He is a native of Covington, Ga.

82 - WR TRE'SHAUN HARRISON

- 5-11, 188, Rookie, Oregon State
- > Tre'Shaun Harrison was signed by the Titans as a rookie free agent on May 12, 2023.
- ➤ In three seasons at Oregon State (2020-22), he played in 27 games with 17 starts. His career totals included 90 receptions for 1,147 yards and eight touchdowns. His yardage total tied for 29th in the Oregon State record books.
- ➤ As a senior in 2022, he started all 12 games for the Beavers and led the offense with 52 receptions for 604 yards (11.6-yard average) and scored four touchdowns. He earned All-Pac-12 honorable mention.
- ➤ He transferred to Oregon State after two seasons at Florida State (2018-19), where he saw action in 24 games. He recorded 37 receptions for 355 yards and three touchdowns with the Seminoles and also had nine kickoff returns for 174 yards.
- > He is a native of Seattle, Wash.

39 - S MATTHEW JACKSON

6-1, 209, Rookie, Eastern Kentucky

- > Matthew Jackson was signed by the Titans as an undrafted free agent on May 12, 2023.
- ➤ Jackson appeared in 50 games with 27 starts over five seasons at Eastern Kentucky (2018-22). His totals there included 294 tackles, 27.5 tackles for loss, eight sacks, two interceptions, 14 passes defensed, three forced fumbles and five fumble recoveries.
- ➤ As a graduate in 2022, he started in 10 games and led the team with 87 tackles. He added 7.5 tackles for loss, two sacks, four passes defensed, one forced fumble and two fumble recoveries. He was named a third-team Stats Perform All-American, fourth-team Phil Steele/DraftScout All-American, Phil Steele first-team All-ASUN and an ASUN All-Conference selection.
- > As a senior in 2021, started all 11 games and tied for the team high with 102 tackles, while also leading the squad with 11 tackles for loss and tallying a pair of interceptions. He was an ASUN All-Conference selection.

TITANS PRACTICE SQUAD CAPSULES

> A Nashville native, Jackson attended Hillsboro High School, where he was a team captain and the school's leading tackler as a senior in 2016. He was also a member of the track team, winning the city championship in the long jump.

2023 Game Notes:

> At New Orleans (9/10), made his NFL debut on special teams.

93 - DT DAVID MOA

6-3, 296, 1st Year, Boise State

- Signed to the Titans practice squad on Dec. 26, 2023.
- > Prior to joining the Titans, he totaled six games of NFL experience with the New York Giants (2021) and the Los Angeles Chargers (2022).
- Initially signed as an undrafted free agent with the Minnesota Vikings in
- Played in 48 games with 19 starts at Boise State (2015-19) and registered 93 tackles, 22.5 tackles for loss and 12.5 sacks.
- > Native of San Diego, Calif.

89 - TE THOMAS ODUKOYA

6-6, 253, 1st Year, Eastern Michigan

- Thomas Odukoya joined the Titans on May 13, 2022 as part of the NFL's International Player Pathway program, which allows participating teams a practice squad roster exemption.
- In 2022, Odukoya spent the entire season on the Titans practice squad as an international allocation.
- A native of Almere, Netherlands, Odukoya played four seasons at Eastern Michigan University (2018-21), where he saw action in 40 games with 30 starts. His career totals included 21 catches for 194 yards and four
- > As a graduate in 2021, he started all 13 games and tallied career-best marks in receptions (13) and receiving yards (130) and tied his career-high mark with two touchdowns.
- > He earned a scholarship to Eastern Michigan after competing at Garden City (Kan.) and West Hills-Coalinga (Calif.) junior colleges.

25 - DB DARIUS PHILLIPS

5-9, 190, 6th Year, Western Michigan

- Signed to the Titans practice squad on Dec. 26, 2023.
- > Prior to joining the Titans, he played in 56 games with the Cincinnati Bengals (2018-21) and Denver Broncos (2022). During that time he totaled 75 tackles, five interceptions, 23 passes defensed, three forced fumbles and one fumble recovery.
- > Originally drafted by the Bengals in the fifth round (170th overall) of the 2018 NFL Draft.
- Played in 51 games at Western Michigan University (2013-17), where he set the FBS record for career total return touchdowns (12), tied the FBS record with five career interception returns for touchdowns (five), and was named MAC Special Teams Player of the Year twice (2016 and 2017).
- Native of Detroit, Mich.

70 - G JORDAN ROOS

6-3, 302, 4th Year, Purdue

- > Jordan Roos was re-signed to the Titans practice squad on Dec. 19, 2023. He also spent the first week of the 2023 campaign on the practice
- Roos originally joined the Titans in 2021. He was signed by the Titans on Aug. 7, 2021 and spent the entire 2021 season on the Titans practice squad. He began the 2022 campaign on the practice squad before being signed to the 53-man roster on Oct. 1, 2022.
- In 2022, he appeared in seven games, including starts at right guard in each of the final three games of the season.
- Prior to joining the Titans in 2021, Roos saw action in 14 games with the Seattle Seahawks, including seven games as a rookie in 2017 and seven games in 2019. He also spent time with the Las Vegas Raiders and New England Patriots in 2020.
- > The Celina, Texas, native appeared in 47 games and registered 24 consecutive starts his final two years at Purdue University.

48 - OLB THOMAS RUSH

6-3, 251, Rookie, Minnesota

- Thomas Rush was signed by the Titans as a rookie free agent on May
- In five seasons at the University of Minnesota (2018-22), Rush played in 58 games with 19 starts and recorded 86 tackles, 13.5 tackles for loss, 8.5

- sacks, five passes defensed, one forced fumble and one fumble recovery.
- As a graduate in 2022, he started all 13 games and tallied 34 tackles, 2.5 tackles for loss, 1.5 sacks, two passes defensed and one forced fumble. He was named All-Big Ten honorable mention.
- > As a senior in 2021, he appeared in 13 games with five starts and notched 31 tackles, 7.5 tackles for loss, 5.5 sacks and one pass defensed. He is a native of Marysville, Ohio.

36 - DB KENDALL SHEFFIELD

5-10, 212, 4th Year, Ohio State

- Signed to the Titans practice squad on Dec. 26, 2023.
- > Prior to joining the Titans, he played in 41 total games with the Falcons (2019-21) and 49ers (2023), registering 105 tackles, six passes defensed and two forced fumbles.
- > Originally drafted by the Falcons in the fourth round (111th overall) of the 2019 NFL Draft.
- > Played in 27 games at Ohio State University (2017-18) after transferring from Blinn College (Texas) in 2017. Made 14 starts as a junior in 2018 and was honorable mention All-Big Ten Conference.
- Native of Missouri City, Texas.

73 - OL LACHAVIOUS SIMMONS

6-5, 315, 3rd Year, Tennessee State

- Signed to practice squad on November 7, 2023.
- > Simmons joins the Titans with two games of NFL experience and three years of experience on the Bears (2020-22) and Cardinals (2022-23) practice squads.
- > Originally drafted by the Bears in the seventh-round (227th overall) of the 2020 NFL Draft.
- ➤ Played collegiately at Tennessee State (2015-19), where he started 26 of 41 games played and made starts are right guard, right tackle, left guard and left tackle during his college career.
- Native of Selma, Ala.

80 - WR SHI SMITH

5-10, 190, 3rd Year, South Carolina

- Signed to the practice squad on Sept. 26, 2023.
- Smith was originally drafted by the Panthers in the sixth round (204th overall) of the 2021 NFL Draft and played two seasons in Carolina (2021-
- In 23 career games and six starts prior to joining the Titans, Smith totaled 28 receptions for 400 yards and two touchdowns.
- In 2022, Smith caught 22 passes for 296 yards and two touchdowns in 17 games played, all career highs.
- > He appeared in 43 games at South Carolina and started 35 games for the Gamecocks. He totaled 174 catches (fourth in school history) for 2,204 yards (eighth in school history) and 13 touchdowns in four seasons (2017-2020).
- He is a native of Union, S.C.

29 - DB JOSH THOMPSON

6-0, 194, 2nd Year, Texas

- Signed to practice squad on November 7, 2023.
- Rejoined the Titans after playing six games with the team in 2022. He was waived following 2023 training camp.
- Initially signed as a rookie free agent by the Jaguars in 2022. Was signed to the Titans active roster on October 17, 2022. Registered four special teams tackles in his rookie campaign.
- ➤ Played collegiately at Texas (2017-21), where he appeared in 45 games with 22 starts and totaled 109 tackles, 5.5 tackles for loss, two interceptions, nine passes defensed and a fumble recovery.
- Native of Nacogdoches, Texas.

CONTACT INFORMATION

Titans Practice Facility/Training Camp Site: Ascension Saint Thomas Sports Park 460 Great Circle Road Nashville, TN 37228

Nissan Stadium: One Titans Way Nashville, TN 37213

Media Resources: www.TennesseeTitans.com/media

Phone:

(615) 565-4000 (main) (615) 565-4100 (media relations) (615) 565-4200 (ticket office)

Titans Football Communications:

Robbie Bohren

Vice President of Football Communications rbohren@titans.nfl.com

Jim Wyatt

Senior Writer/Editor jwyatt@titans.nfl.com

Dwight Spradlin

Director of Football Communications dspradlin@titans.nfl.com

Jared Puffer

Associate Director of Football Communications jpuffer@titans.nfl.com

Kaylee Connors

Coordinator of Football Communications kconnors@titans.nfl.com

kconnors@iitans.iii.com

Travis McDaniel

Football Communications Seasonal Assistant tmcdaniel@titans.nfl.com



TITANS TV RATINGS

2023 Titans television ratings in the Nashville market:

			Rating/	НН	
Date/Opp	Day/Time	Network	Share	(000)	Rank
9/10 at NO	Sun. noon	CBS	20.2/55	236	1
9/17 vs. LAC	Sun. noon	CBS	19.8/55	231	1
9/24 at Cle	Sun. noon	CBS	16.5/48	193	1
10/1 vs. Cin	Sun. noon	FOX	19.0/57	222	1
10/8 at Ind	Sun. noon	CBS	18.8/57	220	1
10/15 vs. Bal (London)	Sun. 8:30 a.m.	NFLN/WTVF	16.8/55	197	1
10/29 vs. Atl	Sun. noon	CBS	21.0/60	250	1
11/2 at Pit	Thu. 7:15 p.m.	Prime Video/WTVF#	15.2/36	181	1
11/12 at TB	Sun. noon	CBS	17.1/48	204	1
11/19 at Jax	Sun. noon	CBS	16.9/53	202	1
11/26 vs. Car	Sun. noon	FOX	17.8/49	213	1
12/3 vs. Ind	Sun. noon	CBS	19.3/55	230	2
12/11 at Mia	Mon. 7:15 p.m.	ESPN	19.3/49	230	1
12/17 vs. Hou	Sun. noon	CBS	20.1/58	240	1
12/24 vs. Sea	Sun. noon	CBS	TBA	TBA	TBA
12/31 at Hou	Sun. noon	FOX			
TBD vs. Jax	TBD	TBD			
2023 Regular Se	ason Average		18.5/53	219	

[#] Numbers for 11/2 at Pittsburgh are for WTVF only and do not include Prime Video streaming audience

Previous yearly Titans television ratings in the Nashville market (regular season only):

Season	Rtg/Shr/(000)	Season	Rtg/Shr/(000)	Season	Rtg/Shr
2022*	21.2/50/245	2013	25.0/41/259	2005	21.8/42
2021	27.1/50/239	2012	23.5/39/239	2004	26.5/48
2020	25.8/47/239	2011	27.7/46/285	2003	33.4/57
2019	24.1/44/238	2010	30.2/50/313	2002	26.8/49
2018	22.7/39/232	2009	30.9/50/315	2001	24.5/42
2017	19.9/35/204	2008	32.4/55/327	2000	29.1/50
2016	22.0/38/221	2007	28.6/49/276	1999	19.8/35
2015	21.3/37/211	2006	23.0/42/217		
2014	20.7/36/209				

^{*} New ratings methodology instituted in January 2022, resulting in less meaningful comparisons to prior years across all programming.

TITANS PODCAST



The OTP: Official Titans Podcast

Hosted by Mike Keith and Amie Wells, The OTP features contributions from TennesseeTitans.com senior writer/editor Jim Wyatt, Titans Radio analyst Dave McGinnis and various Titans players and guests each week.

TITANS TV PROGRAMMING

TennesseeTitans.com/Media



Titans All Access

Airs locally throughout the season on Nashville's FOX 17 on Friday nights at 11:05 p.m., on MyTV 30 on Saturdays at 10;30 a.m., and on CW58 on Saturdays at 3 p.m.

Titans All Access also has affiliates in Chattanooga, Knoxville, Memphis, Jackson, Huntsville, Ala., and Paducah, Ky.



The Mike Vrabel Show

Airs throughout the season on Tuesday nights at 6:30 p.m. CT on WKRN Channel 2.



PRESENTED B

KINGS SPORTSBOOK

Titans Gameday

Chris Harris, Dave McGinnis and Mike Keith get you the last word before kickoff on Titans Gameday, Sundays at 10:30am on WSMV4.

TITANS RADIO



Titans Radio brings football to fans across the Mid-South in one of the NFL's largest radio networks, including Nashville flagship 104.5 The Zone. Play-by-play announcer **Mike Keith** connection with pro football across the Mid-South dates back to 1996, a year before the Oilers arrived in Tennessee, and he became the "Voice of the Titans" in 1999. Former Titans assistant coach and NFL head coach **Dave McGinnis** began serving as Titans Radio's color analyst in 2017, while Titans Radio gameday host **Rhett Bryan's** involvement with the broadcast dates back to 1997. **Amie Wells** has been reporting on the sidelines since 2018. Former Tennessee Volunteer and NFL offensive lineman **Ramon Foster** joins the Titans Radio crew in 2023.

TITANS RADIO WEEKLY PROGRAMMING

Monday:

"The Mike Vrabel Show" | 6-7 p.m. | Titans Radio/104.5 The Zone

Tuesday:

"Mac Talk" with Dave McGinnis & Rhett Bryan | 6-7 p.m. | 104.5 The Zone

Wednesday:

"Titans Tonight" with Keith Bulluck | 6-7 p.m. | Titans Radio/104.5 The Zone

Sunday (Noon Kickoff):

"Countdown to Kickoff" | 10-11 a.m. | 104.5 The Zone

"Titans Countdown" | 11 a.m.-12 p.m. | Titans Radio/104.5 The Zone

"Titans Talkback" | 3-5 p.m. | 104.5 The Zone

TITANS RADIO AFFILIATES

Flagship			
Nashville	WGFX	FM	104.5
Tennessee			
Camden	WRJB	FM	95.9
	WFWL	AM	1220
Chattanooga	WGOW	FM	102.3
•		AM	1150
Clarksville	WKFN	AM	540
		FM	104.1
Cleveland	WCLE	FM	104.1
Columbia	WKOM	FM	101.7
Cookeville	WKXD	FM	106.9
Dickson	WDKN	AM	1260
Franklin	WAKM	AM	950
Greeneville	WIKQ	FM	103.1
Jackson	WZDQ	FM	102.3
Knoxville	WOKI	FM	98.7
Lebanon	WANT	FM	98.9
Lebanon	WCOR	AM	1490
Lewisburg	WJJM	FM	94.3
Manchester	WMSR	FM	107.9
		AM	1320
Memphis	WKIM	FM	98.9
Morristown	WCRK	FM	105.7
Nashville	WGFX	FM	104.5
Shelbyville	WZNG	FM	100.9
-		AM	1400
Tri-Cities	WXSM	AM	640
Union City	WQAK	FM	105.7

Tennessee			
Waverly	WQMV	FM	93.5
•		AM	1060
Winchester	WCDT	AM	1340
Alabama			
Birmingham	WJOX	FM	94.5
Bridgeport	WJTW	AM	1480
Florence	WQLT	FM	107.3
Huntsville	WUMP	AM	730
		FM	103.9
Huntsville	WVNN	AM	770
		FM	92.5
Scottsboro	WWIC	AM	1050
Kentucky			
Benton	WCBL	AM	1290
Bowling Green	WPTQ	FM	105.3
Cadiz	WKDZ	FM	106.5
Columbia	WAIN	FM	101.9
		AM	1270
Henderson	WSON	AM	860
		FM	96.5
Madisonville	WWKY	FM	97.7
Owensboro	WVJS	FM	92.9
0.1701100010	.,,,,	AM	1420
		/ MVI	1720

GAME PREVIEW

NISSAN STADIUM GAMEDAY MEDIA INFORMATION

MEDIA RELATIONS CONTACTS

TennesseeTitans.com/Media

Titans Media Relations (Press Box Seats 1-7): (615) 565-4450

Robbie Bohren, Vice President, Football Communications

Dwight Spradlin, Director of Football Communications

Jared Puffer, Associate Director of Football Communications (Field Contact)

Kaylee Connors, Coordinator of Football Communications

Travis McDaniel, Football Communications Seasonal Assistant (Media Will Call) Visiting Team Media Relations (Press Box Seats 29-32): (615) 565-4452

DIRECTIONS TO NISSAN STADIUM

FROM AIRPORT TO NISSAN STADIUM (APPROXIMATELY 15 MINUTES): Take I-40 West toward Nashville/Memphis to I-24 West (before downtown). Exit at James Robertson Parkway (Exit 48). Turn left at first light (Interstate Drive). Turn right on Woodland Street. Nissan Stadium will be on the left. Follow signs to parking lot ("M" lot on northwest corner/river side of stadium).

NISSAN STADIUM MEDIA WILL CALL/MEDIA ENTRANCE

The media will call window and media entrance are located in the northwest corner of Nissan Stadium near Gate 6. The media will call window opens three hours prior to kickoff.

FIELD MEDIA VESTS

All members of the media with field access during the game must wear a media vest. Still and video photographers will be issued tan vests, while team-affiliated photographers and videographers (scoreboard, social, coaches' shows, etc.) will be issued gray vests. Additionally, media with in-game field access will be issued an armband. All vests and armbands must be obtained prior to each game at the checkin table. Vest check-in is located on the third-floor landing near the press box. All vests must be returned at the conclusion of the game to Titans personnel or to the vest check-in table.

NISSAN STADIUM PRESS BOX INTERNET ACCESS

Wireless internet access is available free of charge in the Nissan Stadium press box. The login information will be available upon arrival in the press box. A limited number of ethernet lines also are available. Accessing the wireless network works the same in the Nissan Stadium press box as it does in most areas with free connectivity. Titans staff may be able to assist in a limited manner, but you should first contact your company's I.T. department with any questions.

FROM NISSAN STADIUM PRESS BOX TO INTERVIEW ROOMS

Take the press box elevator (Level 3) to field level (Level 1). The Titans interview room is immediately on the right. Turn left and continue straight along the concourse to reach the visiting team's interview room (white line).

POSTGAME POLICIES

Reporters with press box credentials will not be allowed on the field during pre-game activities or during the game itself. Press box credentials do NOT provide access to the field at the two-minute warning in the fourth quarter. Media will be allowed to gather in the Titans interview room to watch the end of the game or remain in the press box to make the short walk down to the field level at the conclusion of the game. Interviews with Titans players are not permitted on the field following the game. The press conference will begin approximately 10 minutes following the conclusion of the game and will be held in the interview room across from the Titans locker room. Key players also will be brought to the interview room. Simultaneously, the locker room will open to credentialed media members with a working function. The press conference audio will be played live over the press box speakers.

POSTGAME QUOTES

Quotes from each team's head coach and key players will be transcribed and distributed throughout the Nissan Stadium press box following the game. The quotes also will be available at www.TennesseeTitans.com/media.

POOL REPORTS

Pool reporters are assigned by the Pro Football Writers of America. Requests for pool reports with game officials must be made in advance through the home team's media relations. Interviews will be conducted virtually. Pool reports will be recorded, transcribed and then distributed in the press box.

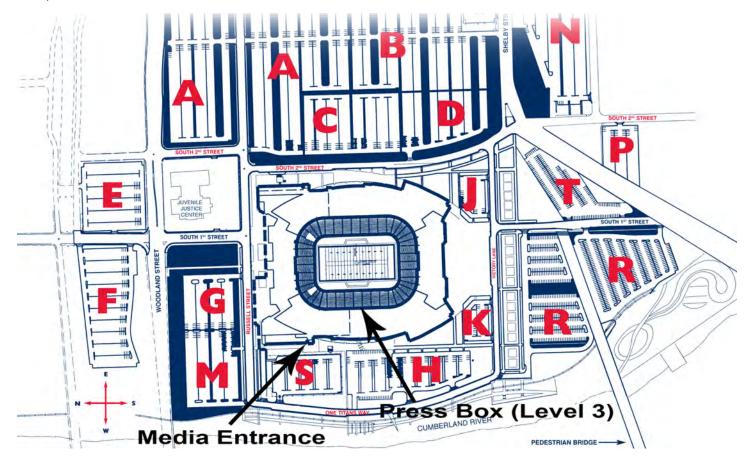
EXITING NISSAN STADIUM

FROM NISSAN STADIUM PRESS BOX TO STADIUM EXIT: Cross the press box catwalk to the third floor lobby. Take the stairs or elevator one floor down to Level 2. Exit through the doors and walk right to get to the "M" lot.

FROM NISSAN STADIUM TO AIRPORT (APPROXIMATELY 15 MINUTES): Take I-24 East toward Chattanooga to I-40 East toward Knoxville. The airport is at Exit

NISSAN STADIUM PARKING AND MEDIA ENTRANCE

The media will call window and media entrance are located in the northwest corner of Nissan Stadium near Gate 6. The media will call window opens three hours prior to kickoff.





2023 NFL SCHEDULE

Games grouped by start times and listed alphabetically by home team. Times listed are local.

WEEK 1

Thursday,	September	7,	2023
-----------	-----------	----	------

Det at KC (Thu) Detroit, 21-20

Sunday, September 10, 2023

Car at Atl Atlanta, 24-10 Hou at Bal Baltimore, 25-9 Cin at Cle Cleveland, 24-3 Jax at Ind Jacksonville, 31-21 TB at Min Tampa Bay, 20-17 Ten at NO New Orleans, 16-15 SF at Pit San Francisco, 30-7 Ari at Was Washington, 20-16 GB at Chi Green Bay, 38-20 LV at Den Las Vegas, 17-16 Mia at LAC Miami. 36-34 Philadelphia, 25-20 Phi at NF LAR at Sea LA Rams, 30-13 Dal at NYG Dallas, 40-0

Monday, September 11, 2023

Buf at NYJ (Mon) NY Jets, 22-16 (OT)

WEEK 2

Thursday, September 14, 2023

Min at Phi (Thu) Philadelphia, 34-28

Sunday, September 17, 2023

GB at Atl Atlanta, 25-24 LV at Buf Buffalo, 38-10 Bal at Cin Baltimore, 27-24 Sea at Det Seattle, 37-31 (OT) Indianapolis, 31-20 Ind at Hou KC at Jax Kansas City, 17-9 Chi at TB Tampa Bay, 27-17 LAC at Ten Tennessee, 27-24 (OT) NYG at Ari NY Giants, 31-28 SF at LAR San Francisco, 30-23 NYJ at Dal Dallas, 30-10 Was at Den Washington, 35-33 Mia at NE Miami, 24-17

Monday, September 18, 2023

NO at Car (Mon) New Orleans, 20-17 Cle at Pit (Mon) Pittsburgh, 26-22

WEEK 3

Thursday, September 21, 2023

NYG at SF (Thu) San Francisco, 30-12

Sunday, September 24, 2023

Ind at Bal Indianapolis, 22-19 (OT) Ten at Cle Cleveland, 27-3 Atl at Det Detroit, 20-6 NO at GB Green Bay, 18-17 Houston, 37-17 Hou at Jax Den at Mia Miami, 70-20 LAC at Min LA Chargers, 28-24 NE at NYJ New England, 15-10 Buf at Was Buffalo, 37-3 Seattle, 37-27 Car at Sea Dal at Ari Arizona, 28-16 Chi at KC Kansas City, 41-10 Pit at LV Pittsburgh, 23-18

Monday, September 25, 2023

Phi at TB (Mon) Philadelphia, 25-11

LAR at Cin (Mon) Cincinnati, 19-16

WEEK 4

Thursday, September 28, 2023

Det at GB (Thu) Detroit, 34-20

Sunday, October 1, 2023

Atl vs Jax (Wembley) Jacksonville, 23-7 Mia at Buf Buffalo, 48-20 Min at Car Minnesota, 21-13 Den at Chi Denver, 31-28 Bal at Cle Baltimore, 28-3 Pit at Hou Houston, 30-6 LAR at Ind LA Rams, 29-23 (OT) TB at NO Tampa Bay, 26-9 Was at Phi Philadelphia, 34-31 (OT) Cin at Ten Tennessee, 27-3 LV at LAC LA Chargers, 24-17 NE at Dal Dallas, 38-3

Monday, October 2, 2023

Ari at SF

KC at NYJ

Sea at NYG (Mon) Seattle, 24-3

WEEK 5

San Francisco, 35-16

Kansas City, 23-20

Thursday, October 5, 2023

Chi at Was (Thu) Chicago, 40-20

Sunday, October 8, 2023

Jax vs Buf (Tottenham) Jacksonville, 25-20 Atlanta, 21-19 Hou at Atl Car at Det Detroit, 42-24 Ten at Ind Indianapolis, 23-16 Miami, 31-16 NYG at Mia NO at NE New Orleans, 34-0 Bal at Pit Pittsburgh, 17-10 Cin at Ari Cincinnati, 34-20 Phi at LAR Philadelphia, 23-14 NYJ at Den NY Jets, 31-21 KC at Min Kansas City, 27-20 Dal at SF San Francisco, 42-10

Monday, October 9, 2023

GB at LV (Mon) Las Vegas, 17-13

WEEK 6

Thursday, October 12, 2023

Den at KC (Thu) Kansas City, 19-8

Sunday, October 15, 2023

Bal vs Ten (Tottenham) Baltimore, 24-16 Was at Atl Washington, 24-16 Min at Chi Minnesota, 19-13 Sea at Cin Cincinnati, 17-13 SF at Cle Cleveland, 19-17 NO at Hou Houston, 20-13 Ind at Jax Jacksonville, 37-20 Car at Mia Miami, 42-21 NF at IV Las Vegas, 21-17 LA Rams, 26-9 Ari at LAR Phi at NYJ NY Jets, 20-14 Det at TB Detroit, 20-6 NYG at Buf Buffalo, 14-9

Monday, October 16, 2023

Dal at LAC (Mon) Dallas, 20-17

WEEK 7

Thursday, October 19, 2023

Jax at NO (Thu) Jacksonville, 31-24

Sunday, October 22, 2023

Det at Bal Baltimore, 38-6 LV at Chi Chicago, 30-12 Cle at Ind Cleveland, 39-38 Buf at NE New England, 29-25 Was at NYG NY Giants, 14-7 Atl at TB Atlanta, 16-13 Pit at LAR Pittsburgh, 24-17 Ari at Sea Seattle, 20-10 GB at Den Denver, 19-17 LAC at KC Kansas City, 31-17 Mia at Phi Philadelphia, 31-17

Monday, October 23, 2023

SF at Min (Mon) Minnesota, 22-17

WEEK 8

Carolina, 15-13

Thursday, October 26, 2023

TB at Buf (Thu) Buffalo, 24-18

Sunday, October 29, 2023

Hou at Car

LAR at Dal Dallas, 43-20 Min at GB Minnesota, 24-10 NO at Ind New Orleans, 38-27 NE at Mia Miami, 31-17 NYJ at NYG NY Jets, 13-10 (OT) Jax at Pit Jacksonville, 20-10 Atl at Ten Tennessee, 28-23 Phi at Was Philadelphia, 38-31 Cle at Sea Seattle, 24-20 Bal at Ari Baltimore, 31-24 KC at Den Denver, 24-9 Cin at SF Cincinnati, 31-17 Chi at LAC LA Chargers, 30-13

Monday, October 30, 2023

LV at Det (Mon) Detroit, 26-14

WEEK 9

Thursday, November 2, 2023

Ten at Pit (Thu) Pittsburgh, 20-16

Sunday, November 5, 2023

Mia vs KC (Frankfurt) Kansas City, 21-14 Min at Atl Minnesota, 31-28 Sea at Bal Baltimore, 37-3 Ari at Cle Cleveland, 27-0 LAR at GB Green Bay, 20-3 TB at Hou Houston, 39-37 Was at NE Washington, 20-17 Chi at NO New Orleans, 24-17 Ind at Car Indianapolis, 27-13 NYG at LV Las Vegas, 30-6 Dal at Phi Philadelphia, 28-23 Buf at Cin Cincinnati, 24-18

Monday, November 6, 2023

LAC at NYJ (Mon) LA Chargers, 27-6

WEEK 10

Thursday, November 9, 2023

Car at Chi (Thu) Chicago, 16-13

Sunday, November 12, 2023

Ind vs NE (Frankfurt) Indianapolis, 10-6 Cle at Bal Cleveland, 33-31

CBS

NBC*

TBD

TBD

TBD

TennesseeTitans.com/Media

2023 NFL SCHEDULE

Hou at Cin	Houston, 30-27
SF at Jax	San Francisco, 34-3
NO at Min	Minnesota, 27-19
GB at Pit	Pittsburgh, 23-19
Ten at TB	Tampa Bay, 20-6
Atl at Ari	Arizona, 25-23
Det at LAC	Detroit, 41-38
NYG at Dal	Dallas, 49-17
Was at Sea	Seattle, 29-26
NYJ at LV	Las Vegas, 16-12

Monday, November 13, 2023 Den at Buf (Mon) Denver, 24-22

WEEK 11

Thursday, November 16, 2023 Baltimore, 34-20 Cin at Bal (Thu)

Sunday, November 19, 2023 Dal at Car Dallas, 33-10 Pit at Cle Cleveland, 13-10 Chi at Det Detroit, 31-26 LAC at GB Green Bay, 23-20 Ari at Hou Houston, 21-16 Ten at Jax Jacksonville, 34-14 LV at Mia Miami, 20-13 NYG at Was NY Giants, 31-19 TR at SF San Francisco, 27-14

NYJ at Buf Buffalo, 32-6 Sea at LAR LA Rams, 17-16 Denver, 21-20 Min at Den

Monday, November 20, 2023

Phi at KC (Mon) Philadelphia, 21-17

WEEK 12

Thursday, November 23, 2023

GB at Det Green Bay, 29-22 Was at Dal Dallas, 45-10 SF at Sea San Francisco, 31-13

Friday, November 24, 2023 Mia at NYJ Miami. 34-13

Sunday, November 26, 2023 NO at Atl Atlanta, 24-15 Pittsburgh, 16-10 Pit at Cin Jax at Hou Jacksonville, 24-21 TB at Ind Indianapolis, 27-20 NE at NYG NY Giants, 10-7 Car at Ten Tennessee, 17-10 LA Rams, 37-14 LAR at Ari Cle at Den Denver, 29-12 KC at LV Kansas Citv. 31-17 Buf at Phi Philadelphia, 37-34 (OT)

Monday, November 27, 2023

Bal at LAC

Chi at Min (Mon) Chicago, 12-10

WEEK 13

Baltimore, 20-10

Thursday, November 30, 2023

Sea at Dal (Thu) Dallas, 41-35

Sunday, December 3, 2023

LAC at NE LA Chargers, 6-0 Det at NO Detroit, 33-28 Atl at NYJ Atlanta, 13-8 Ari at Pit Arizona, 24-10 Houston, 22-17 Den at Hou Ind at Ten Indianapolis, 31-28 (OT)

Mia at Was	Miami, 45-15
Car at TB	Tampa Bay, 21-18
Cle at LAR	LA Rams, 36-19
SF at Phi	San Francisco, 42-19
KC at GB	Green Bay, 27-19

Monday, December 4, 2023

Cin at Jax (Mon) Cincinnati, 34-31 (OT)

WEEK 14

Thursday, December 7, 2023 NE at Pit (Thu) New England, 21-18

Sunday, December 10, 2023

TB at Atl Tampa Bay, 29-25 LAR at Bal Baltimore, 37-31 (OT) Det at Chi Chicago, 82-13 Ind at Cin Cincinnati, 34-14 Jax at Cle Cleveland, 31-27 Car at NO New Orleans, 28-6 Hou at NYJ NY Jets, 30-6 Min at LV Minnesota, 3-0 Sea at SF San Francisco, 28-16 Buffalo, 20-17 Buf at KC Den at LAC Denver, 24-7 Phi at Dal Dallas, 33-13 Monday, December 11, 2023 Ten at Mia (Mon) Tennessee, 28-27

GB at NYG (Mon) NY Giants, 24-22

WEEK 15

Thursday, December 14, 2023

Las Vegas, 63-21 LAC at LV (Thu) Saturday, December 16, 2023

Min at Cin Cincinnati, 27-24 (OT) Pit at Ind Indianapolis, 30-13

Den at Det Detroit, 42-17

Sunday, December 17, 2023 Atl at Car Carolina, 9-7 Chi at Cle Cleveland, 20-17 TB at GB Tampa Bay, 34-20 NYJ at Mia Miami, 30-0 KC at NE Kansas City, 27-17 NYG at NO New Orleans, 24-6 Hou at Ten Houston, 19-16 (OT) SF at Ari San Francisco, 45-29 Was at LAR LA Rams, 28-20 Dal at Buf Buffalo, 31-10 Bal at Jax Baltimore, 23-7 Monday, December 18, 2023

Phi at Sea Seattle, 20-17

WEEK 16

Thursday, December 21, 2023

NO at LAR (Thu) LA Rams, 30-22

Saturday, December 23, 2023

Cin at Pit (Sat) Pittsburgh, 34-11 Buf at LAC (Sat) Buffalo, 24-22

Sunday, December 24, 2023

Jax at TB

Ind at Atl Atlanta, 29-10 GB at Car Green Bay, 33-30 Cle at Hou Cleveland, 36-22 Det at Min Detroit, 30-24 Was at NYJ NY Jets, 30-28 Sea at Ten Seattle, 20-17

Tampa Bay, 30-12

Chicago, 27-16 Ari at Chi Dal at Mia Miami, 22-20 NF at Den New England, 26-23

Monday, December 25, 2023

LV at KC (Mon) Las Vegas, 20-14 NYG at Phi (Mon) Philadelphia, 33-25 Bal at SF (Mon) Baltimore, 33-19

WEEK 17

Thursday, December 28, 2023

NYJ at Cle (Thu) 8:15p (ET) Prime Video Saturday, December 30, 2023 Det at Dal (Sat) 7:15p (CT) ESPN/ABC Sunday, December 31, 2023 1:00p (ET) Mia at Bal **CBS** CBS NF at Buf 1:00p (ET) Atl at Chi **CBS** 12:00p (CT) Ten at Hou 12:00p (CT) FOX **CBS** IV at Ind 1:00p (ET) Car at Jax 1:00p (ET) **CBS** LAR at NYG FOX 1:00p (ET) Ari at Phi FOX 1:00p (ET) NO at TB 1:00p (ET) FOX SF at Was FOX 1:00p (ET) Pit at Sea FOX 1:05p (PT) LAC at Den CBS 2:25p (MT)

WEEK 18

3:25p (CT)

7:20p (CT)

Cin at KC

GB at Min

LAR at SF

Jax at Ten

Dal at Was

Saturday, January 6, 2024 Game TBD TBD FSPN/ABC* Game TBD TBD ESPN/ABC* Sunday, January 7, 2024

Games TBD **TBD** CBS* Games TRD TBD FOX* Games TBD TBD CBS* Games TBD TBD FOX* Game TBD TBD NBC*

Week 18 Game Pool Date/Time/Network TBD TBD Sea at Ari TBD

Pit at Bal TBD **TBD** TB at Car **TBD TBD** Cle at Cin TBD **TBD** Min at Det **TBD TBD** Chi at GB **TBD TBD** TBD Hou at Ind **TBD** KC at LAC **TBD TBD** Den at LV TBD **TBD** TBD **TBD** Buf at Mia NYJ at NE TBD **TBD** Atl at NO TBD TBD Phi at NYG **TBD TBD**

TBD

TBD

TBD

^{* -} Select Prime Time games subject to change; Week 18 games TBD

					202	23 N	FL D	IVISI	ONAL STANDINGS								
AFC East	W	L	Т	Pct	Home	Road	Conf	Div	NFC East	W	L	Т	Pct	Home	Road	Conf	Div
x-Miami Dolphins	11	4	0	.733	7-1-0	4-3-0	7-3-0	4-1-0	x-Philadelphia Eagles	11	4	0	.733	6-1-0	5-3-0	7-3-0	4-1-0
Buffalo Bills	9	6	0	.600	6-2-0	3-4-0	5-5-0	2-2-0	x-Dallas Cowboys	10	5	0	.667	7-0-0	3-5-0	7-3-0	4-1-0
New York Jets	6	9	0	.400	4-5-0	2-4-0	3-7-0	1-4-0	New York Giants	5	10	0	.333	3-3-0	2-7-0	4-6-0	2-3-0
New England Patriots	4	11	0	.267	1-7-0	3-4-0	4-6-0	2-2-0	Washington Commanders	4	11	0	.267	1-5-0	3-6-0	2-8-0	0-5-0
AFC North	W	L	Т	Pct	Home	Road	Conf	Div	NFC North	W	L	Т	Pct	Home	Road	Conf	Div
x-Baltimore Ravens	12	3	0	.800	5-2-0	7-1-0	7-3-0	3-2-0	y-Detroit Lions	11	4	0	.733	5-2-0	6-2-0	7-3-0	3-2-0
Cleveland Browns	10	5	0	.667	7-1-0	3-4-0	7-3-0	3-2-0	Minnesota Vikings	7	8	0	.467	2-5-0	5-3-0	6-4-0	2-2-0
Pittsburgh Steelers	8	7	0	.533	5-4-0	3-3-0	6-5-0	4-1-0	Green Bay Packers	7	8	0	.467	4-3-0	3-5-0	5-5-0	2-2-0
Cincinnati Bengals	8	7	0	.533	5-3-0	3-4-0	3-7-0	0-5-0	Chicago Bears	6	9	0	.400	4-3-0	2-6-0	5-5-0	2-3-0
AFC South	w	L	Т	Pct	Home	Road	Conf	Div	NFC South	W	L	Т	Pct	Home	Road	Conf	Div
Jacksonville Jaguars	8	7	0	.533	3-5-0	5-2-0	6-5-0	4-1-0	Tampa Bay Buccaneers	8	7	0	.533	4-3-0	4-4-0	6-4-0	3-1-0
Indianapolis Colts	8	7	0	.533	3-4-0	5-3-0	6-4-0	3-2-0	Atlanta Falcons	7	8	0	.467	5-3-0	2-5-0	4-6-0	3-2-0
Houston Texans	8	7	0	.533	5-3-0	3-4-0	5-5-0	2-2-0	New Orleans Saints	7	8	0	.467	4-3-0	3-5-0	4-6-0	2-2-0
Tennessee Titans	5	10	0	.333	4-4-0	1-6-0	3-7-0	0-4-0	Carolina Panthers	2	13	0	.133	2-5-0	0-8-0	1-10-0	1-4-0
AFC West	W	L	Т	Pct	Home	Road	Conf	Div	NFC West	W	L	Т	Pct	Home	Road	Conf	Div
Kansas City Chiefs	9	6	0	.600	4-4-0	5-2-0	7-3-0	3-2-0	y-San Francisco 49ers	11	4	0	.733	5-2-0	6-2-0	9-1-0	5-0-0
Las Vegas Raiders	7	8	0	.467	5-3-0	2-5-0	5-5-0	3-2-0	Los Angeles Rams	8	7	0	.533	5-3-0	3-4-0	6-4-0	4-1-0
Denver Broncos	7	8	0	.467	4-4-0	3-4-0	4-6-0	2-2-0	Seattle Seahawks	8	7	0	.533	5-2-0	3-5-0	6-5-0	1-4-0
Los Angeles Chargers	5	10	0	.333	2-6-0	3-4-0	3-7-0	1-3-0	Arizona Cardinals	3	12	0	.200	2-5-0	1-7-0	2-8-0	0-5-0

x - Clinched Playoffs; y - Clinched Division; z - Clinched Home Field

Page 102

	ATITAN	NS OF	FENSI'	VE AN	D DEF	ENSI	/E RAN	KING	S BY TH	HE WE	EK AN	ID BY.	THE S	EASO	N
2023 5	Season	NF	L <u>OFFEN</u>	<u>SE</u>	AF	C OFFEN	NSE		Season		L <u>DEFEN</u>	<u>SE</u>	AF	C DEFEN	ISE
Week		Tot	Rush	Pass	Tot	Rush	Pass_	Week		Tot	Rush	Pass	Tot	Rush	Pass
1	at NO	14	12	17	7	5	10	1	at NO	23	5	26	10	3	13
2	LAC	21	11	22	11	5	13	2	LAC	20	3T	28	9	1	14
3	at Cle	30	25T	29	14	12	14	3	at Cle	17	5	27	7	2	14
4	Cin	28	15	28	13	8	14	4	Cin	12	4	23	6	1	11
5	at Ind	24	18	28	11	10	14	5	at Ind	15	9	23	6	4	11
6	Bal	26	17	29	12	10	14	6	Bal	18	13	21	7	5	10
7	Bye	28	19	30	13	11	14	7	Bye	17	14	22	7	6	11
8	Atl	24	13	29	11	6	14	8	Atl	22	16	19	10	7	9
9	at Pit	23	12	26	11	6	13	9	at Pit	20	19	16	10	10	8
10	at TB	27	16	27T	13	8	14	10	at TB	19	16	17	9	8	8
11	at Jax	27	18	27	13	10	14	11	at Jax	22	18	20	11	10	10
12	Car	28T	21T	26	14T	11	13	12	Car	17	15	18	8	8	10
13	Ind	26	17	27	12	9	14	13	Ind	17	13	22	8	6	11
14	at Mia	25	18	24	12	9	12	14	at Mia	17	14	22	9	7	11
15	Hou	26	18	24	12	8	12	15	Hou	19	17	22	10	9	11
16	Sea	27	17	26	13	8	14	16	Sea	17	14	18	9	7	10
17	at Hou							17	at Hou						
18	Jax							18	Jax						
	regular se			_					egular se			_			
	in 2022	30	13	30	15	4	16	1	in 2022	23	1	32	13	1	16
	in 2021	17	5	24	9	4	13		in 2021	12	2	25	5	2	12
	in 2020	2T	2	23	2T	2	10		in 2020	28	19	29	14	9	16
	in 2019	12	3	21	5	2	9		in 2019	21	12	24	11	7	13
	in 2018	25	7	29	11	3	14		in 2018	8	18	6	5	8	4
	in 2017	23	15	23	9	8	11		in 2017	13	4	25	5	1	12
	in 2016	11	3	25	5	2	11		in 2016	20	2	30	11	1	16
	in 2015	30	25	25T	16	10	14		in 2015	12	18	7	8	12	3
	in 2014	29	26	22	14	14	11		in 2014	27	31	15	16	15	9
	in 2013	22	14	21	11	7	11	1	in 2013	14	20	11	8	8	6
	in 2012	26	21	22	12	10	11		in 2012	27	24	26	15	11	14
	in 2011	17	31	12	8	16	5		in 2011	18T	24	14	11	11	10
	in 2010	27	17	25	15	10	13		in 2010	26	20	29	13	10	14
	in 2009	12	2	23	6	2	10		in 2009	28	11T	31	14	5T	16
	in 2008	21	7	27	10	3	12		in 2008	7	6	9	3	3	4
	in 2007	21	5	27	10	3	14	1	in 2007	5	5	10	4	3	9
	in 2006	27	5	30	12	3	15		in 2006	32	30	27	16	15	15
	in 2005	17	23	9	10	12	5		in 2005	19	22	17	10	11	7
	in 2004	11	14	10	6	10	5		in 2004	27	18	26	13	11	12
	in 2003	8	26	5	4	14	3		in 2003	12	1	30	9	1	15
	in 2002	17	11	20	9	7	11		in 2002	10	2	25	5	2	13
	in 2001	8	12	8T	5	8	4		in 2001	25	5	31	15	3	16
	in 2000	14	7	16	8	6	8		in 2000	1	3	1	1	2	1
Titans	in 1999	13	13	13T	6	9	5T	Titans	in 1999	17	10	25	12	6	15

OPP KICKOFF RET

OPP TOUCHDOWNS

Avg return

Rushina

Passing

Returns

32

20.3

41

9

29 24

3 0

40 37

20.3

38 55 39

14 18 14

22.2 23.7

36

1

37

25 21

0 2

32 21

23.4 22.0

27 25

43 51

10 11 17

25

27.8

32 36

9 5

22

27.2 27.6

34

6 3

31

48

28

45

24.4 26.1

40 55

21

15 31 21

4 8 3 2

33 30 56

16

61

25.0 24.2

12

1

71

16

24.8 24.1

7

23 31 12

22.7

34 32 48 25

10

58

35

11

21 24 33

3 2

58 57

21.8

46 51

20

22.6 20.1

12

81 74 57

18.8

10 7

20 27 27

5 6 2

20.0 24.9

40 46 20 39

17 7

69

52 35

18

29

76

20.9

10 26

3

76

21.0

8

5

TENNESSEE TITANS OFFENSIVE AND DEFENSIVE STATS, 1999-2022 (REGULAR SEASON) 1999-2022 TITANS - OFFENSE **OFFENSE** 2022 2021 2020 2019 2018 2017 2016 2015 2014 2013 2012 2011 | 2010 2009 2008 2007 | 2006 2005 2004 2003 2002 2001 2000 13-3 GAMES (Won-Lost) 7-10 12-5 11-5 9-7 9-7 9-7 9-7 3-13 2-14 7-9 6-10 9-7 6-10 8-8 13-3 10-6 8-8 4-12 5-11 12-4 11-5 7-9 13-3 381 290 322 308 299 294 FIRST DOWNS 362 317 289 298 258 311 260 28 252 288 268 306 261 279 310 312 288 97 71 87 107 109 104 134 142 106 115 66 75 103 70 73 115 108 118 105 72 85 84 112 Rushina 104 Passing 153 194 203 177 156 157 175 195 159 172 166 185 155 154 143 171 133 191 200 211 182 179 167 167 Penalty 20 36 27 36 37 24 36 24 25 24 19 23 16 23 18 22 25 18 YDS GAINED (tot) 5.352 5.045 5.822 6.343 5.805 4.998 5.024 5.728 4.988 4.859 5.390 5.010 5.361 4.834 5.623 5.018 4.987 4.810 5.122 5.487 5.501 5.272 5.350 5.296 296.8 342 5 396 4 362.8 3124 314 0 358.0 311.8 303.7 336.9 313 1 335.1 302 1 3514 313.6 311.7 300.6 320 1 342 9 343 8 329.5 334 5 334 4 331.0 Avg per Game RUSHING (net) 2.131 2.404 2.223 2.023 1.833 2.187 1.485 1.447 1.894 1.687 1.438 1.727 2.199 2.109 1.525 1.871 1.623 1.952 1.794 2.085 1.811 Avg per Game 125.4 141.4 168.1 138.9 126.4 114.6 136.7 92.8 90.4 118.4 105.4 89.9 107.9 162.0 137.4 131.8 138.4 95.3 116.9 101.4 122.0 112.1 130.3 113.2 Rushes 487 551 521 445 454 443 476 371 356 462 378 376 406 499 508 543 469 397 420 486 511 468 546 459 4.5 4.1 4.1 4.1 4.5 3.8 4.4 5.2 5.0 4.6 4.0 4.5 3.8 4.3 5.2 4.3 3.9 4.7 3.8 3.3 3.8 3.8 3.9 Yards per Rush 4.4 PASSING (net) 2,914 3.418 3.653 3.582 2.975 3,191 3.541 3.503 3.412 3.496 3.323 3.923 3.107 3.031 2.819 2,878 2.596 3.597 3.616 3.878 3.320 3.558 3.265 3.485 Avg per Game 201.1 228.3 223.9 185.9 221.3 218.9 213.3 218.5 245.2 194.2 189.4 176.2 162.3 226.0 242.4 207.5 222.4 204.1 217.8 456 474 476 453 500 527 Passes Att 535 485 448 437 496 504 551 513 533 540 584 464 447 594 589 502 515 462 285 359 316 297 293 306 307 342 299 328 318 353 273 271 265 288 226 358 356 315 306 307 286 304 Completed Pct Completed 62.5 67.1 65.2 66.3 67.0 61.7 60.9 62.1 58.3 61.5 58.9 60.4 57.6 56.9 58.5 62.1 50.6 60.3 60.4 62.7 61.2 59.6 61.9 57.7 Yards Gained 3.227 3.745 3.826 3.956 3.255 3.394 3.720 3.893 3.738 3.710 3.577 4.113 3.278 3.104 2.902 3.077 2.748 3.797 3.933 4.031 3.441 3.867 3.430 3.622 29 25 49 47 25 56 47 35 28 54 50 37 39 24 27 15 12 30 31 44 25 21 43 28 313 374 203 390 326 214 254 171 73 200 317 121 309 Yards Lost 327 173 280 179 190 83 199 152 153 165 137 Had intercepted 11 14 7 8 12 17 11 17 16 16 16 14 15 15 9 17 19 14 19 9 15 17 16 13 ards Opp Ref 179 252 81 204 219 262 203 263 214 132 260 167 120 121 88 116 250 293 306 264 179 163 236 227 Opp TDs on Inf 0 0 3 2 0 0 0 **PUNTS** 90 58 50 78 75 75 77 88 89 79 83 86 77 69 87 73 88 78 79 71 66 85 76 90 Avg Yards 53.1 44.3 45.1 47. 46.4 49.7 44.2 47.4 46.3 42.9 46.4 43.6 42.9 43.4 42.8 41.9 42.7 43.2 42.9 43.9 42.0 40.8 42.5 **PUNT RETURNS** 36 30 23 22 27 36 30 38 30 31 31 47 27 33 34 42 37 45 40 37 28 36 53 40 9.0 8.5 7.9 8.1 6.9 7.7 15.3 10.4 12.2 9.7 8.7 12.6 9.3 4.3 7.8 7.8 12.7 9.0 Avg Return 8.4 9.8 7.7 8.8 6.7 11.6 0 0 0 0 0 0 0 0 0 0 0 3 0 0 0 Returned for TD 0 0 3 KICKOFF RETURNS 37 40 38 30 23 28 33 33 48 44 63 32 64 69 52 52 79 70 79 68 50 71 47 56 Avg Return 21.4 19.5 20.2 21.3 32.0 22.1 19.1 20.6 23.4 24.9 23.6 26.0 24.3 20.5 25.4 21.1 23.2 24.2 19.7 19.1 19.6 19.9 26.1 18.6 Returned for TD 0 0 0 0 0 0 0 0 0 0 0 0 0 0 0 0 0 0 **PENALTIES** 111 103 86 99 82 85 110 93 111 101 106 104 128 98 108 101 94 125 110 110 112 119 107 114 Yards Penalized 1.012 779 960 1.040 923 887 1.025 1.069 **FUMBLES BY** 23 25 15 21 18 10 17 25 23 27 21 17 22 27 18 32 29 27 33 24 20 18 24 17 12 11 5 9 6 7 16 10 9 12 8 14 16 8 17 7 12 12 12 10 11 14 9 Fumbles Lost 8 Opp Fumbles 19 21 21 16 14 23 12 16 24 15 20 25 20 28 26 19 20 22 21 22 21 39 39 Opp Fum Lost 6 6 8 9 6 8 12 5 12 8 11 12 11 11 12 13 11 11 13 24 POSS. TIME (avg) 29:16 32:40 28:31 29:51 30:32 29:25 27:31 30:00 27:18 27:52 25:54 28:27 29:09 31:38 31:40 32:52 28:28 29:28 27:17 31:13 32:47 31:29 33:48 31:30 34 TOUCHDOWNS 49 62 54 34 33 46 37 28 41 36 34 40 39 41 28 36 33 41 48 42 39 38 46 Rushing 16 23 26 21 15 18 16 10 6 16 10 8 13 19 24 17 15 8 12 11 16 12 14 19 16 22 33 29 16 14 29 25 20 22 17 22 24 16 13 9 13 20 27 30 22 23 18 23 Returns 3 3 3 3 8 6 EXTRA-PT KICKS 32/33 43/47 51/53 50/52 28/31 31/33 39/41 29/31 27/27 41/41 35/35 34/34 38/38 37/37 40/40 28/28 32/32 30/32 39/39 43/44 36/36 34/35 37/38 43/43 1/1 2/2 4/7 1/2 0/1 0/0 0/5 3/5 0/1 0/0 1/1 0/0 1/2 1/2 1/1 0/0 3/3 0/1 1/2 3/4 2/6 3/4 0/0 1/3 FIELD GOALS/FGA 20/24 26/32 20/28 8/18 26/30 35/42 22/24 14/16 19/22 25/29 25/31 29/32 24/26 27/32 29/33 35/39 22/28 23/29 19/27 32/37 25/31 20/28 27/33 21/25 POINTS SCORED 419 402 334 254 330 356 375 324 344 367 336 346 392 298 491 310 381 299 362 325 354 301 299 435 TURNOVER DIFF. -10 0 0 +13 0 +19 -3 +11 +6 1999-2022 TITANS - DEFENSE DEFENSE 2022 2021 2020 2019 2018 2017 2016 2015 2014 2013 2012 2011 2010 2009 2008 2007 2006 2005 2004 2003 2002 2001 2000 1999 POINTS ALLOWED 354 439 331 303 356 378 423 438 381 471 317 339 402 234 297 400 421 439 324 324 388 191 324 359 OPP FIRST DOWNS 339 331 391 335 298 323 324 317 357 329 358 324 356 323 276 268 329 294 318 275 297 300 215 300 121 Rushina 93 90 113 95 98 68 70 101 119 108 122 111 107 89 81 80 89 99 79 75 79 62 81 215 204 247 213 182 231 227 192 211 191 210 187 214 210 166 165 181 180 189 167 197 192 134 193 37 25 31 31 27 18 24 30 26 26 35 24 29 27 25 30 29 26 Penalty 24 19 OPP YARDS GAINED 5.978 5.607 6.372 5.752 5.334 5.248 5.720 5.475 5.968 5.407 5.999 5.682 5.883 5.850 4.698 4.665 5.915 5.110 5.724 4.901 4.964 5.515 3.814 5.245 329.8 398.3 359.5 333.4 328.0 357.5 342.2 373.0 337.9 374.9 355.1 367.7 365.6 293.6 291.6 369.7 319.4 357.8 306.3 310.3 238.4 327.8 2,053 OPP RUSHING(net) 1,438 1,797 2,035 1,711 1,390 1,307 1,933 1,672 1,863 1,420 1,413 2.195 1,795 1,851 1,502 1,478 2.313 1.894 1,917 1,295 1.424 1,431 1,550 76.9 84.6 104.5 116.4 88.3 112.3 112.2 128.3 106.9 93.9 92.4 118.4 119.8 80.9 89.0 89 4 86.9 96.9 Avg per Game 120.8 88.88 137.2 127.2 115.7 144.6 390 427 415 429 356 462 515 483 461 474 402 403 506 449 421 372 405 387 383 4.0 4.2 Yards per Rush 3.4 3.9 4.5 4.0 4.3 3.6 4.0 3.9 4.3 4.2 4.5 39 4.3 3.7 4.0 46 4.6 3.8 3.8 3.5 3.6 4.0 OPP PASSING(net) 4.671 4,439 3.471 3,828 4.307 3.678 3,773 3.612 3.964 4.032 4.139 3.196 3,187 3.602 3,216 3,807 3,606 3.540 4.084 2,424 3,695 4.169 4.080 3.629 269.2 235.8 252.0 258.7 274.8 245.2 277.4 255.0 216.9 239.3 229.9 225.8 247.8 226.8 199.8 199.2 225.1 201.0 237.9 225.4 221.3 255.3 151.5 230.9 Avg per Game Passes Att 671 628 630 598 533 605 635 502 545 545 564 591 625 604 575 569 530 470 524 546 562 559 466 557 Completed 439 395 423 386 337 369 388 319 347 344 374 369 410 404 342 349 335 296 333 332 339 328 242 312 64.5 63.2 61.0 61.1 63.5 63.7 63.1 66.3 66.9 59.5 63.2 63.0 63.5 60.8 60.3 58.7 56.0 Pct Completed 65.4 62.9 67.1 62.4 65.6 61.3 51.9 39 43 19 43 39 43 40 39 39 36 39 28 40 32 44 4١ 26 41 32 38 40 32 55 54 Sacked Yards Los 264 316 154 276 248 272 278 271 222 227 241 180 272 224 262 241 148 246 220 223 213 175 337 305 INTERCEPTED BY 12 16 14 16 15 14 11 12 11 12 13 19 11 17 20 20 22 17 9 18 21 18 13 17 149 128 189 158 120 154 68 164 122 113 358 179 198 433 351 358 282 129 285 312 198 78 285 257 Yards Returned Returned for TD 0 0 0 3 3 0 OPP PUNT RETURNS 59 22 20 30 33 41 36 47 43 35 39 36 35 29 32 31 33 32 31 30 28 36 28 45 Avg return 9.0 9.0 9.6 12.9 8.1 6.0 10.4 7.2 9.1 6.3 9.2 13.9 7.3 7.4 10.8 10.1 8.6 7.0 6.1 6.1 8.8 8.4 4.5 5.7

2023 TENNESSEE TITANS REGULAR SEASON STATISTICS

			020 12111120	
ost 10				
W-L	Score	ОТ	Opponent	Attendance
L	15-16		at New Orleans	70,024
W	27-24	OT	L.A. Chargers	67,438
L	3-27		at Cleveland	67,919
W	27-3		Cincinnati	68,951
L	16-23		at Indianapolis	65,287
L	16-24		Baltimore	61,011
W	28-23		Atlanta	68,008
L	16-20		at Pittsburgh	65,969
L	6-20		at Tampa Bay	62,725
L	14-34		at Jacksonville	67,175
W	17-10		Carolina	62,493
L	28-31	OT	Indianapolis	65,262
W	28-27		at Miami	66,068
L	16-19	OT	Houston	66,219
L	17-20		Seattle	60,181
			at Houston	
			Jacksonville	
	W-L L W L L L W L L W	W-L Score L 15-16 W 27-24 L 3-27 W 27-3 L 16-23 L 16-24 W 28-23 L 16-20 L 6-20 L 14-34 W 17-10 L 28-31 W 28-27 L 16-19	W-L Score OT L 15-16 W 27-24 OT L 3-27 W 27-3 L 16-23 L 16-24 W 28-23 L 16-20 L 6-20 L 14-34 W 17-10 L 28-31 OT W 28-27 L 16-19 OT	W-L Score OT Opponent L 15-16 at New Orleans W 27-24 OT L.A. Chargers L 3-27 at Cleveland W 27-3 Cincinnati L 16-23 at Indianapolis L 16-24 Baltimore W 28-23 Atlanta L 16-20 at Pittsburgh L 6-20 at Tampa Bay L 14-34 at Jacksonville W 17-10 Carolina L 28-31 OT Indianapolis W 28-27 at Miami L 16-19 OT Houston L 17-20 Seattle at Houston at Houston

Statistic	Tenn.	Opp.
Total First Downs	268	294
Rushing	92	91
Passing	141	165
Penalty	35	38
3rd Down: Made/Att	64/189	78/206
3rd Down Pct.	33.9	37.9
4th Down: Made/Att	9/15	12/18
4th Down Pct.	60.0	66.7
Possession Avg.	29:29	30:31
Total Net Yards	4399	5023
Avg. Per Game	293.3	334.9
Total Plays	894	969
Avg. Per Play	4.9	5.2
Net Yards Rushing	1618	1638
Avg. Per Game	107.9	109.2
Total Rushes	397	429
Net Yards Passing	2781	3385
Avg. Per Game	185.4	225.7
Sacked/Yards Lost	56/379	44/303
Gross Yards	3160	3688
Att./Completions	441/269	496/334
Completion Pct.	61.0	67.3
Had Intercepted	10	4
Punts/Average	72/50.2	65/46.7
Net Punting Avg.	72/43.0	65/41.3
Penalties/Yards	102/838	91/730
Fumbles/Ball Lost	17/8	18/8
Touchdowns	27	29
Rushing	14	10
Passing	12	17
Returns	1	2

Score By Per	iods	Q1	Q2	Q3	Q4	ОТ		PTS
Team		51	101	52	64	6		274
Opponents		56	70	85	101	9	,	321
Scoring	TD	Rush	Rec	Ret	K-PAT	FG	S	PTS
Folk	0	0	0	0	24/26	28/29	0	108
Henry	11	11	0	0			0	66
Hopkins	6	0	6	0			0	36
Westbrook-Ikhin	e 3	0	3	0			0	20
Levis	1	1	0	0			0	6
Molden	1	0	0	1			0	6
Okonkwo	1	0	1	0			0	6
J. Simmons	1	0	1	0			0	6
Spears	1	1	0	0			0	6
Tannehill	1	1	0	0			0	6
Whyle	1	0	1	0			0	6
Hooker	0	0	0	0			0	2
Team	27	14	12	1	24/26	28/29	0	274
Opponents	29	10	17	2	25/26	40/41	0	321
2-Pt Conv: We	stbroo	k-Ikhine,T	M 1-1,	OPP 1-2				

Sacks: Autry 11.5, Landry 9.5, Key 6, J. Simmons 5.5, Edmunds TM 2.5, Al-Shaair 2, McCreary 2, Davidson TM 1, Gibbens 1, Gipson 1, Johnson 1, Tart TM 1, TM 44, OPP 56

FUM/Lost: Levis 6/3,	Tannehill 4/0,	Garror	2/2,	Moore	1/0,	Philips	1/1,	Spears	1/0
Stonehouse 1/1, Willis	1/1								

GULAR SEAS	ON S	STAT	ISTIC	S				
Rushing	No.	Yds	Avq	Long	TD			
Henry	249	972	3.9	63	11			
Spears	91	428	4.7	23	1			
Tannehill	14	77	5.5	23	1			
Levis	25	57	2.3	11	1			
Moore	2	39	19.5	38	0			
Willis	5	21	4.2	11	0			
Burks	5	18	3.6	9	0			
Hopkins	2	9	4.5	5	0			
Okonkwo Hooker	1	6 2	3.0 2.0	4 2	0			
Stonehouse	1	-11	-11.0	-11	0			
Team	397	1618	4.1	63	14			
Opponents	429	1638	3.8	56t	10			
Receiving	No.	Yds	Avq	Long	TD			
Hopkins	61	939	15.4	61t	6			
Okonkwo	49	458	9.3	39	1			
Spears	45	315	7.0	48	0			
Westbrook-Ikhine	28	370	13.2	33t	3			
Henry	28	214	7.6	46	0			
Moore	18	362	20.1	49	0			
Burks	14	210	15.0	70	0			
Philips	13	166	12.8	29	0			
Whyle Wesco	9 1	94	10.4 21.0	24	1			
	1	21 6	6.0	21 6	0			
Kinsey Dowell	1	3	3.0	3	0			
J. Simmons	1	2	2.0	2t	1			
Team	269	3160	11.7	70	12			
Opponents	334	3688	11.0	55	17			
Interceptions	No.	Yds	Avg	Long	TD			
Molden	1	44	44.0	44t	1			
McCreary	1	18	18.0	18	0			
Hooker	1	10	10.0	10	0			
Murphy-Bunting	1	10	10.0	10	0			
Team	4	82	20.5	44t	1			
Opponents	10	72	7.2	28	1			
<u>Punting</u>	No.	Yds	Avg	Net	ТВ	In	Lg	В
Stonehouse	53	2812	53.1	43.9	10	28	74	1
Zentner TM	16	723	45.2	40.6	2	5	58	0
Folk Team	2 72	81	40.5	39.0	0 12	0	41 74	0
Opponents	65	3616 3033	50.2 46.7	43.0 41.3	2	33 25	63	1 0
Don't Detonie	D-4	F0	V-I-	A		TD		
Punt Returns Garror	Ret 21	FC 5	<u>Yds</u> 159	7.6	Long 15	TD 0		
Kinsey	9	4	78	8.7	21	0		
K. Jackson	6	3	48	8.0	14	0		
Philips	4	0	23	5.8	12	0		
Team	40	12	308	7.7	21	0		
Opponents	25	17	279	11.2	70	0		
Kickoff Returns	No.	Yds	Avg	Long	TD			
Spears	13	270	20.8	33	0			
Moore	4	89	22.3	26	0			
Philips	1	13	13.0	13	0			
Team	18	372	20.7	33	0			
Opponents	30	695	23.2	36	0			
Field Goals	1-19	20-29	30-39	40-49	50+			
Folk	0/0	9/9	9/9	6/6	4/5			
Team	0/0	9/9	9/9	6/6	4/5			
Opponents	0/0	20/20	10/10	5/6	5/5			
Folk: (50G,27G,31G,4	5G.29G)(33G.41	G)(44G)	(53G. 3	5G)(27G	6.53G.3	34G)	

Page 104

 $Folk: (50G,27G,31G,45G,29G)(33G,41G)(44G)(53G,35G)(27G,53G,34G) \\ (26G,27G,38G)()(36G,36G,48G) (38G,51N,27G)()(53G)(24G,46G)(28G,23G)(45G) \\$

(33G) OPP: (26G,33G,52G)(27G,30G,33G)(48G,52G)(21G) (43G,35G,28G) (41G,28G,23G,29G,20G,36G)(29G,49G, 39G)(29G,30G)(25G,35G)(30G,25G)(50G) (23G,46G, 23G,28G)(44B,20G,31G)(23G,27G,53G,54G)(28G,27G)

Passing	Att	Cmp	Yds	Cmp%	Yds/Att	TD	TD%	Int	Int%	Long	Sack/Lost	Rating
Levis	249	147	1792	59.0	7.20	8	3.2	4	1.6	61t	27/175	85.3
Tannehill	184	116	1280	63.0	6.96	2	1.1	6	3.3	70	25/174	73.6
Willis	5	4	74	80.0	14.80	0	0.0	0	0.0	48	4/30	118.8
Henry	3	2	14	66.7	4.67	2	66.7	0	0.0	12t	0/0	116.7
Team	441	269	3160	61.0	7.17	12	2.7	10	2.3	70	56/379	82.4
Opponents	496	334	3688	67.3	7.44	17	3.4	4	0.8	55	44/303	97.2

2023 TENNESSEE TITANS REGULAR SEASON DEFENSIVE STATISTICS **TACKLES SACKS INTERCEPTIONS FUMBLES** Solo Sk QBP **TFL** PD **PLAYER** Tot **Asst** Yds No Lg TD FR Yds Al-Shaair, Azeez 2.0 2.0 9.0 Gibbens, Jack 1.0 Hooker, Amani 0.0 0.0 McCreary, Roger 2.0 25.0 Landry III, Harold 9.5 60.5 Molden, Elijah 0.0 0.0 44t Autry, Denico 11.5 87.5 Murphy-Bunting, Sean48 0.0 0.0 Byard, Kevin 0.0 0.0 Fulton, Kristian 0.0 0.0 Simmons, Jeffery 5.5 37.0 0.0 0.0 Avery, Tre Wallace, K'Von 0.0 0.0 Key, Arden 6.0 43.0 0.0 0.0 Peko, Kyle Tart, Teair 1.0 7.0 Johnson, Jaleel 1.0 5.0 Garror, Eric 0.0 0.0 Rice, Monty 0.0 0.0 Weaver, Rashad 0.0 0.0 n Edmunds, Terrell 2.5 11.0 Jones, Naquan 0.0 0.0 0.0 0.0 Brown, Mike Gipson, Trevis 1.0 8.0 Reese IV, Otis 0.0 0.0 n Campbell, Chance 0.0 0.0 n n Carter, Shyheim 0.0 0.0 0.0 Jackson, Matthew 0.0

TITA	SNA	SPEC	AL TE	EAMS	SSTAT	ristic	cs	
		TACKLE	S	FUM	BLES	E	BLOCK	S
PLAYER	Tot	Solo	Asst	FF	FR	PAT	FG	PUNT
Rice, Monty	9	6	3	0	0	0	0	0
Kendall, Anthony	8	4	4	0	0	0	0	0
Gifford, Luke	6	3	3	0	0	0	0	0
Hooker, Amani	4	3	1	1	1	0	0	0
Jackson, Matthew	4	2	2	0	0	0	0	0
Rader, Kevin	4	2	2	0	0	0	0	0
Weaver, Rashad	4	3	1	0	0	0	0	0
Dowell, Colton	3	2	1	0	0	0	0	0
Edmunds, Terrell	3	2	1	0	0	0	0	0
Gibbens, Jack	3	1	2	0	0	0	0	0
Avery, Tre	2	1	1	0	0	0	0	0
Chestnut, Julius	2	1	1	0	0	0	0	0
Domann, Jojo	2	0	1	0	0	0	0	0
Jones, Joe	2	0	2	0	0	0	0	0
Moore, Chris	2	1	1	1	0	0	0	0
Reese IV, Otis	2	1	1	0	0	0	0	0
Wallace, K'Von	2	2	0	0	0	0	0	0
Campbell, Chance	1	0	1	0	0	0	0	0
Carter, Shyheim	1	0	1	0	0	0	0	0
Cox, Morgan	1	1	0	0	0	0	0	0
Molden, Elijah	1	1	0	0	0	0	0	0
Murphy, Caleb	1	1	0	0	0	0	0	0
Okonkwo, Chig	1	0	1	0	0	0	0	0
Stonehouse, Ryan	1	1	0	0	0	0	0	0
Ward, Jonathan	1	1	0	0	0	0	0	0
Whyle, Josh	1	1	0	0	0	0	0	0
Autry, Denico	0	0	0	0	0	1	1	0
TEAM TOTALS:	71	40	30	2	1	1	1	0

0.0

0.0

43.0

0.0

0.0

295.0

🗑 TennesseeTitans.com/Media

Vildor, Kindle

Stallworth, Taylor

TEAM TOTALS:

					_
		TACKL	ES	FUM	BLES
PLAYER	Tot	Solo	Asst	FF	FR
Hopkins, DeAndre	3	3	0	0	0
Spears, Tyjae	2	2	0	0	1
Dowell, Colton	1	1	0	0	0
Hooker, Amani	1	1	0	0	0
Moore, Chris	1	1	0	0	0
Levis, Will	0	0	0	0	2
Tannehill, Ryan	0	0	0	0	2
Henry, Derrick	0	0	0	0	1
Okonkwo, Chig	0	0	0	0	1
TEAM TOTALS:	8	8	0	0	7

MISCELLANEOUS STATISTICS

Legend:
Tot Total Tackles
Solo Unassisted Tackles
Asst Assisted Tackles
Sk Quarterback Sacks
Yds Yards Lost on Sack
QBP Quarterback Pressure
TFL Tackle for Loss
Int Interceptions
Yds Interception Return Yards
TD Interceptions Return Touchdowns
PD Passes Defensed
FF Forced Fumble
FR Fumble Recoveries
Yds Yards on Fumble Returns

2023 HOUSTON TEXANS REGULAR SEASON STATISTICS

			+	
WON 8, LOST 7 09/10 L 9-25	at Baltimore	70 136	* RUSHING Singletary	No. Yds Avg Long TD 176 755 4.3 22 3
09/17 L 20-31	Indianapolis		Pierce	137 400 2.9 22 2
09/24 W 37-17	at Jacksonville		Stroud	35 143 4.1 16 3
10/01 W 30- 6	Pittsburgh	71,399		11 51 4.6 13 0
10/08 L 19-21	at Atlanta	-	Hutchinson	5 49 9.8 17 0
10/15 W 20-13	New Orleans		Ogunbowale	7 35 5.0 17 0
10/29 L 13-15 11/05 W 39-37	at Carolina Tampa Bay	71,505 70,785		5 23 4.6 11 0 2 9 4.5 9 0
11/12 W 30-27	at Cincinnati	66,526		1 7 7.0 7 0
11/19 W 21-16	Arizona	70,247		4 5 1.3 2 0
11/26 L 21-24	Jacksonville	71,324	-	5 3 0.6 2 1
12/03 W 22-17	Denver	71,670	Keenum	2 1 0.5 1 0
12/10 L 6-30	at N.Y. Jets	72,956		1 1 1.0 1 0
12/17 W 19-16 OT		66,219		1 -1 -1.0 -1 0
12/24 L 22-36	Cleveland	70,831		388 1476 3.8 22 9
12/31	Tennessee		OPPONENTS	410 1363 3.3 23 18
01/07	at Indianapolis Hou.	Opp	* RECEIVING N. Collins	No. Yds Avg Long TD 64 1022 16.0 59 7
TOTAL FIRST DOWN		Opp.	Schultz	52 574 11.0 31 5
Rushing	72	96	Dell	47 709 15.1 68t 7
Passing	193	172	Woods	36 368 10.2 26 1
Penalty	28	32	Brown	32 559 17.5 75t 2
3rd Down: Made	/Att 80/208	79/204	Singletary	26 185 7.1 41 0
3rd Down Pct.	38.5	38.7	Jordan	15 200 13.3 27 1
4th Down: Made		14/24	Metchie	14 145 10.4 22 0
4th Down Pct.	40.0	58.3	Pierce	12 96 8.0 27 0
POSSESSION AVG.	29:14	30:46	Beck	9 46 5.1 26 1
TOTAL NET YARDS	5202 346.8	5075 338.3	Boone	7 40 5.7 12 0 5 76 15.2 34 0
Avg. Per Game Total Plays	346.8 966	338.3 964	Hutchinson Sims	5 76 15.2 34 0 3 25 8.3 23 0
Avg. Per Play	5.4	5.3	Quitoriano	2 33 16.5 22 0
NET YARDS RUSHIN		1363	Ogunbowale	2 18 9.0 14 0
Avg. Per Game	98.4	90.9	Saubert LG	1 5 5.0 5 0
Total Rushes	388	410	Saubert TM	1 5 5.0 5 0
NET YARDS PASSIN	IG 3726	3712	Stroud	1 0 0.0 0 0
Avg. Per Game	248.4	247.5	TEAM	328 4101 12.5 75t 24
Sacked/Yards L		39/297	OPPONENTS	351 4009 11.4 75t 17
Gross Yards	4101	4009	* INTERCEPTIONS	No. Yds Avg Long TD
Att./Completio		515/351	Stingley	5 17 3.4 14 0 4 33 8.3 33 0
Completion Pct Had Intercepte		68.2 14	St. Nelson Houston-Carson LG	4 33 8.3 33 0 2 13 6.5 13 0
PUNTS/AVERAGE	71/46.2	64/46.7	Houston-Carson IM	2 13 6.5 13 0
NET PUNTING AVG.	71/40.2	64/41.7	Cashman	1 0 0.0 0 0
PENALTIES/YARDS	102/862	94/776	Griffin TM	1 0 0.0 0 0
FUMBLES/BALL LOS		17/8	Ward	1 0 0.0 0 0
TOUCHDOWNS	35	36	TEAM	14 63 4.5 33 0
Rushing	9	18	OPPONENTS	8 139 17.4 46 1
Passing	24	17	* PUNTING	No. Yds Avg Net TB In Lg B
Returns	2	1	Johnston	57 2692 47.2 43.8 3 25 74 0
* SCORE BY PERIC	DS Q1 Q2 Q3	Q4 OT PTS	Zentner TM	14 590 42.1 38.6 2 2 54 0
TEAM	58 95 63	109 3 328	TEAM	71 3282 46.2 42.8 5 27 74 0
OPPONENTS	58 95 63 78 65 100	88 0 331	TEAM OPPONENTS	71 3282 46.2 42.8 5 27 74 0 64 2989 46.7 41.7 5 22 67 0
OPPONENTS * SCORING T	58 95 63 78 65 100 D-Ru-Pa-Rt K-PAT	88 0 331 FG S PTS	TEAM OPPONENTS * PUNT RETURNS	71 3282 46.2 42.8 5 27 74 0 64 2989 46.7 41.7 5 22 67 0 Ret FC Yds Avg Long TD
OPPONENTS * SCORING T Fairbairn	58 95 63 78 65 100 D-Ru-Pa-Rt K-PAT 0 0 0 0 17/17	88 0 331 FG S PTS 22/23 0 83	TEAM OPPONENTS * PUNT RETURNS Dell	71 3282 46.2 42.8 5 27 74 0 64 2989 46.7 41.7 5 22 67 0 Ret FC Yds Avg Long TD 11 6 100 9.1 20 0
OPPONENTS * SCORING T Fairbairn N. Collins	58 95 63 78 65 100 D-Ru-Pa-Rt K-PAT 0 0 0 0 17/17	88 0 331 FG S PTS 22/23 0 83 0 44	TEAM OPPONENTS * PUNT RETURNS Dell Woods	71 3282 46.2 42.8 5 27 74 0 64 2989 46.7 41.7 5 22 67 0 Ret FC Yds Avg Long TD 11 6 100 9.1 20 0 7 9 42 6.0 12 0
OPPONENTS * SCORING T Fairbairn N. Collins Dell	58 95 63 78 65 100 D-Ru-Pa-Rt K-PAT 0 0 0 0 17/17 7 0 7 0	88 0 331 FG S PTS 22/23 0 83 0 44 0 42	TEAM OPPONENTS * PUNT RETURNS Dell	71 3282 46.2 42.8 5 27 74 0 64 2989 46.7 41.7 5 22 67 0 Ret FC Yds Avg Long TD 11 6 100 9.1 20 0 7 9 42 6.0 12 0
OPPONENTS * SCORING T Fairbairn N. Collins Dell Schultz	58 95 63 78 65 100 D-Ru-Pa-Rt K-PAT 0 0 0 0 17/17 7 0 7 0 7 0 7 0	88 0 331 FG S PTS 22/23 0 83 0 44 0 42 0 30	TEAM OPPONENTS * PUNT RETURNS Dell Woods Sims	71 3282 46.2 42.8 5 27 74 0 64 2989 46.7 41.7 5 22 67 0 Ret FC Yds Avg Long TD 11 6 100 9.1 20 0 7 9 42 6.0 12 0 4 4 49 12.3 18 0
OPPONENTS * SCORING T Fairbairn N. Collins Dell Schultz	58 95 63 78 65 100 D-Ru-Pa-Rt K-PAT 0 0 0 0 17/17 7 0 7 0 7 0 7 0 5 0 5 0	88 0 331 FG 5 PTS 22/23 0 83 0 44 0 42 0 30 6/ 9 0 28	TEAM OPPONENTS * PUNT RETURNS Dell Woods Sims King LG	71 3282 46.2 42.8 5 27 74 0 64 2989 46.7 41.7 5 22 67 0 Ret FC Yds Avg Long TD 11 6 100 91. 20 0 12.3 18 0 4 4 4 49 12.3 18 0 3 29 9.7 22 0
OPPONENTS * SCORING T Fairbairn N. Collins Dell Schultz Ammendola Stroud Beck	58 95 63 78 65 100 D-Ru-Pa-Rt K-PAT 0 0 0 0 0 17/17 7 0 7 0 7 0 7 0 5 0 5 0 0 0 0 0 10/11 3 3 0 0 3 1 1 1	88 0 331 FG 5 PTS 22/23 0 83 0 44 0 42 0 30 6/ 9 0 28 6/ 9 0 20 18	TEAM OPPONENTS * PUNT RETURNS Del1 Woods Sims King LG King TM TEAM OPPONENTS	71 3282 46.2 42.8 5 27 74 0 64 2989 46.7 41.7 5 22 67 0 76 Ret FC
OPPONENTS * SCORING T Fairbairn N. Collins Dell Schultz Ammendola Stroud Beck Pierce	58 95 63 78 65 100 D-Ru-Pa-Rt K-PAT 0 0 0 0 17/17 7 0 7 0 5 0 5 0 0 0 0 0 10/11 3 3 0 0 3 1 1 1 3 2 0 1	88 0 331 FG S PTS 22/23 0 83 0 44 0 42 0 30 6/9 0 28 0 20 0 18	TEAM OPPONENTS * PUNT RETURNS Del1 Woods Sims King LG King TM TEAM OPPONENTS * KICKOFF RETURNS	71 3282 46.2 42.8 5 27 74 0 64 2989 46.7 41.7 5 22 67 0 RET FC Yds Avg Long TD 11 6 100 9.1 20 0 7 9 42 6.0 12 0 4 4 4 9 12.3 18 0 3 3 29 9.7 22 0 3 3 29 9.7 22 0 25 22 220 8.8 22 0 24 28 145 6.0 22 0 No. Yds Avg Long TD
OPPONENTS * SCORING T Fairbairn N. Collins Dell Schultz Ammendola Stroud Beck Pierce Singletary	58 95 63 78 65 100 D-Ru-Pa-Rt K-PAT 0 0 0 0 17/17 7 0 7 0 5 0 5 0 0 0 0 0 10/11 3 3 0 0 3 1 1 1 3 2 0 1 3 3 0 0	88 0 331 FG S PTS 22/23 0 83 0 44 0 42 0 30 6/ 9 0 28 0 20 0 18 0 18	TEAM OPPONENTS * PUNT RETURNS Del1 Woods Sims King LG King TM TEAM OPPONENTS * KICKOFF RETURNS King LG	71 3282 46.2 42.8 5 27 74 0 64 2989 46.7 41.7 5 22 67 0 Ret FC Yds Avy Long TD 11 6 100 9.1 20 0 7 9 42 6.0 12 0 4 4 4 9 12.3 18 0 3 3 29 9.7 22 0 3 3 29 9.7 22 0 25 22 220 8.8 22 0 24 28 145 6.0 22 0 No. Yds Avy Long TD 5 111 22.2 27 0
OPPONENTS * SCORING T Fairbairn N. Collins Dell Schultz Ammendola Stroud Beck Pierce Singletary Brown	58 95 63 78 65 100 D-Ru-Pa-Rt K-PAT 0 0 0 0 17/17 7 0 7 0 5 0 5 0 0 0 0 0 10/11 3 3 0 0 3 1 1 1 3 3 0 0 2 0 1 3 3 0 0 2 0 2 0	88 0 331 FG S PTS 22/23 0 84 0 42 0 30 6/ 9 0 28 0 20 18 0 18 0 18	TEAM OPPONENTS * PUNT RETURNS Del1 Woods Sims King LG King TM TEAM OPPONENTS * KICKOFF RETURNS King LG King LG	71 3282 46.2 42.8 5 27 74 0 64 2989 46.7 41.7 5 22 67 0 Ret FC
OPPONENTS * SCORING T Fairbairn N. Collins Dell Schultz Ammendola Stroud Beck Pierce Singletary Brown Jordan	58 95 63 78 65 100 D-Ru-Pa-Rt K-PaT 0 0 0 0 17/17 7 0 7 0 5 0 5 0 0 0 0 0 10/11 3 3 0 0 3 1 1 1 3 2 0 1 3 3 0 0 4 2 0 1 3 3 0 0 0 0 0 0 1 0 0	88 0 331 FG S PTS 22/23 0 83 0 44 0 42 0 30 6/ 9 0 28 0 18 0 18 0 18 0 12 0 6	TEAM OPPONENTS * PUNT RETURNS Del1 Woods Sims King LG King TM TEAM OPPONENTS * KICKOFF RETURNS King LG King LG KING TM TEAM OPPONENTS * KICKOFF RETURNS KING LG KING TM Pierce	71 3282 46.2 42.8 5 27 74 0 64 2989 46.7 41.7 5 22 67 0 RET FC Yds Avg Long TD 11 6 100 9.1 20 0 7 9 42 6.0 12 0 4 4 4 9 12.3 18 0 3 3 29 9.7 22 0 23 3 29 9.7 22 0 25 22 220 8.8 22 0 24 28 145 6.0 22 0 No. Yds Avg Long TD 5 111 22.2 27 0 1 23 23.0 23 0 1 23 23.0 23 0
OPPONENTS * SCORING T Fairbairn N. Collins Dell Schultz Ammendola Stroud Beck Pierce Singletary Brown Jordan Woods	58 95 63 78 65 100 78 65 100 78 65 100 79 67 70 70 70 70 70 70 70 70 70 70 70 70 70	88 0 331 FG S PTS 22/23 0 83 0 44 0 42 0 30 6/ 9 0 28 0 20 0 18 0 18 0 12 0 6 0 6	TEAM OPPONENTS * PUNT RETURNS Del1 Woods Sims King LG King TM TEAM OPPONENTS * KICKOFF RETURNS King LG King TM TEAM OPPONENTS * KICKOFF RETURNS King TM Pierce Boone	71 3282 46.2 42.8 5 27 74 0 64 2989 46.7 41.7 5 22 67 0 Ret FC Yds Avy Long TD 11 6 100 9.1 20 0 7 9 42 6.0 12 0 4 4 4 49 12.3 18 0 3 3 29 9.7 22 0 3 3 29 9.7 22 0 25 22 220 8.8 22 0 25 22 220 8.8 22 0 8 8 7 8 8 7 8 8 7 8 8 7 8 8 7 8 8 7 8 8 7 8 8 7 8 8 7 8 8 7 8 8 7 8 8 8 7 8
OPPONENTS * SCORING T Fairbairn N. Collins Dell Schultz Ammendola Stroud Beck Pierce Singletary Brown Jordan Woods Ogunbowale	58 95 63 78 65 100 78 65 100 78 65 100 70 70 70 70 70 70 70 70 70 70 70 70 7	88 0 331 FG S PTS 22/23 0 84 0 42 0 30 6/ 9 0 28 0 20 0 18 0 18 0 18 0 12 0 6 1/ 1 0 3	TEAM OPPONENTS * PUNT RETURNS Del1 Woods Sims King LG King TM TEAM OPPONENTS * KICKOFF RETURNS King LG King TM TEAM OPPONENTS THE TEAM OPPONENTS KING TM PIETCE BOONE Singletary	$ \begin{array}{c ccccccccccccccccccccccccccccccccccc$
OPPONENTS * SCORING T Fairbairn N. Collins Dell Schultz Ammendola Stroud Beck Pierce Singletary Brown Jordan Woods Ogunbowale TEAM 3	58 95 63 78 65 100 D-Ru-Pa-Rt K-PaT 0 0 0 0 17/17 7 0 7 0 5 0 5 0 0 0 0 0 10/11 3 3 0 0 3 1 1 1 3 2 0 1 3 3 0 0 3 1 1 1 3 3 0 0 1 0 1 0 1 0 1 0 1 0 1 0 5 0 0 0 0 0 0 5 9 24 2 27/28	88 0 331 FG S PTS 22/23 0 83 0 44 0 42 0 30 6/ 9 0 28 0 20 0 18 0 18 0 12 0 6 0 6	TEAM OPPONENTS * PUNT RETURNS Del1 Woods Sims King LG King TM TEAM OPPONENTS * KICKOFF RETURNS King LG King TM Fierce Boone Singletary Sims	$ \begin{array}{c ccccccccccccccccccccccccccccccccccc$
OPPONENTS * SCORING Fairbairn N. Collins Dell Schultz Ammendola Stroud Beck Pierce Singletary Brown Jordan Woods Ogunbowale TEAM OPPONENTS 3 OPPONENTS 3 3	58 95 63 78 65 100 D-Ru-Pa-Rt K-PaT 0 0 0 0 17/17 7 0 7 0 5 0 5 0 0 0 0 0 10/11 3 3 0 0 3 1 1 1 3 2 0 1 3 3 0 0 3 1 1 1 3 3 0 0 1 0 1 0 1 0 1 0 1 0 1 0 5 0 0 0 0 0 0 5 9 24 2 27/28	88 0 331 FG S PTS 22/23 0 83 0 44 0 42 0 30 6/ 9 0 28 0 20 0 18 0 18 0 18 0 12 0 6 1/ 1 0 3 29/33 0 328 26/31 0 331	TEAM OPPONENTS * PUNT RETURNS Del1 Woods Sims King LG King TM TEAM OPPONENTS * KICKOFF RETURNS King LG King TM Fierce Boone Singletary Sims	$ \begin{array}{c ccccccccccccccccccccccccccccccccccc$
OPPONENTS * SCORING Fairbairn N. Collins Dell Schultz Ammendola Stroud Beck Pierce Singletary Brown Jordan Woods Ogunbowale TEAM OPPONENTS 3 OPPONENTS 3 3	58 95 63 78 65 100 D-Ru-Pa-Rt K-PAT 0 0 0 0 17/17 7 0 7 0 5 0 5 0 0 0 0 10/11 3 3 0 0 3 1 1 1 3 2 0 1 3 3 0 0 2 0 1 3 3 0 0 1 0 1 0 1 0 1 0 1 0 1 0 1 0 1 0 0 0 0 0	88 0 331 FG S PTS 22/23 0 83 0 44 0 42 0 30 6/ 9 0 28 0 20 0 18 0 18 0 18 0 12 0 6 1/ 1 0 3 29/33 0 328 26/31 0 331	TEAM OPPONENTS * PUNT RETURNS Del1 Woods Sims King LG King TM TEAM OPPONENTS * KICKOFF RETURNS King LG King TM OPPONENTS * KICKOFF RETURNS King TM Pierce Boone Singletary Sims Beck	71 3282 46.2 42.8 5 27 74 0 64 2989 46.7 41.7 5 22 67 0 0
OPPONENTS * SCORING T Fairbairn N. Collins Dell Schultz Ammendola Stroud Beck Pierce Singletary Brown Jordan Woods Ogunbowale TEAM 3 OPPONENTS 3 2-Pt Conv: N. Co OPP 5-7 SACKS: Greenard	58 95 63 78 65 100 D-Ru-Pa-Rt K-PaT 0 0 0 0 17/17 7 0 7 0 5 0 5 0 0 0 0 10/11 3 3 0 0 3 1 1 1 3 2 0 1 3 3 0 0 2 0 2 0 1 0 1 0 1 0 1 0 1 0 1 0 5 9 24 2 27/28 6 18 17 1 27/29 11ins, Stroud, T 12.5, Anderson 5	88 0 331 FG S PTS 22/23 0 83 0 44 0 42 0 30 6/ 9 0 28 0 20 0 18 0 18 0 18 0 18 0 16 1/ 1 0 3 29/33 0 328 26/31 0 331 M 2-7,	TEAM OPPONENTS * PUNT RETURNS Del1 Woods Sims King LG King TM TEAM OPPONENTS * KICKOFF RETURNS King LG King TM Pierce Boone Singletary Sims Beck Del1 TEAM OPPONENTS	71 3282 46.2 42.8 5 27 74 0 64 2989 46.7 41.7 5 22 67 0 0 7
OPPONENTS * SCORING Fairbairn N. Collins Dell Schultz Ammendola Stroud Beck Pierce Singletary Brown Jordan Woods Ogunbowale TEAM 30PPONENTS 2-Pt Conv: N. Co OPP 5-7 SACKS: Greenard M. Collins 5, Ra	58 95 63 78 65 100 D-Ru-Pa-Rt K-PAT 0 0 0 0 17/17 7 0 7 0 5 0 5 0 0 0 0 0 10/11 3 3 0 0 3 1 1 1 3 2 0 1 3 3 0 0 2 0 2 0 1 0 1 0 1 0 1 0 1 0 1 0 1 0 1 0 5 9 24 2 27/28 6 18 17 1 27/29 1lins, Stroud, T 12.5, Anderson 5 nkins 5, Cashman	88 0 331 FG S PTS 22/23 0 83 0 44 0 42 0 30 6/ 9 0 28 0 20 0 18 0 18 0 18 0 18 0 16 1/ 1 0 3 29/33 0 328 26/31 0 331 M 2-7,	TEAM OPPONENTS * PUNT RETURNS Del1 Woods Sims King LG King TM TEAM OPPONENTS * KICKOFF RETURNS King LG King TM Pierce Boone Singletary Sims Beck Del1 TEAM OPPONENTS * FIELD GOALS	71 3282 46.2 42.8 5 27 74 0 64 2989 46.7 41.7 5 22 67 0 0
OPPONENTS * SCORING T Fairbairn N. Collins Dell Schultz Ammendola Stroud Beck Pierce Singletary Brown Jordan Woods Ogunbowale TEAM 3 OPPONENTS 3 2-Pt Conv: N. Cc OPP 5-7 SACKS: Greenard M. Collins 5, Ra K. Davis 2, Hugh	58 95 63 78 65 100 D-Ru-Pa-Rt K-PAT 0 0 0 0 17/17 7 0 7 0 5 0 5 0 0 0 0 0 10/11 3 3 0 0 3 1 1 1 3 2 0 1 3 3 0 0 2 0 2 0 1 0 1 0 1 0 1 0 0 0 0 0 0/0 5 9 24 2 27/28 6 18 17 1 27/29 1llins, Stroud, T. 12.5, Anderson 5 nkins 5, Cashman nkins 5, Cashman nkins 5, Cashman les 2, (group) 2,	88 0 331 FG S PTS 22/23 0 84 0 42 0 42 0 30 6/ 9 0 28 0 20 0 18 0 18 0 18 0 12 0 6 1/ 1 0 3 29/33 0 328 26/31 0 331 M 2-7, ,	TEAM OPPONENTS * PUNT RETURNS Del1 Woods Sims King LG King TM TEAM OPPONENTS * KICKOFF RETURNS King LG King TM Pierce Boone Singletary Sims Beck Del1 TEAM OPPONENTS * FIELD GOALS Fairbairn	$ \begin{array}{c ccccccccccccccccccccccccccccccccccc$
OPPONENTS * SCORING T Fairbairn N. Collins Dell Schultz Ammendola Stroud Beck Pierce Singletary Brown Jordan Woods Ogunbowale TEAM 3 OPPONENTS 3 2-Pt Conv: N. Co OPP 5-7 SACKS: Greenard M. Collins 5, Ra K. Davis 2, Hugh Barnett LG 1, Ba	58 95 63 78 65 100 D-Ru-Pa-Rt K-PaT 0 0 0 0 17/17 7 0 7 0 5 0 5 0 0 0 0 0 10/11 3 3 0 0 3 1 1 1 3 2 0 1 3 3 0 0 2 0 2 0 1 0 1 0 1 0 1 0 1 0 1 0 5 9 24 2 27/28 6 18 17 1 27/29 1lins, Stroud, T 12.5, Anderson 5 nkins 5, Cashman es 2, (group) 2, rnett TM 1, C. H	88 0 331 FG S PTS 22/23 0 83 0 44 0 42 0 30 6/ 9 0 28 0 20 0 18 0 18 0 18 0 18 0 16 1/ 1 0 3 29/33 0 328 26/31 0 331 M 2-7, , 2, arris 1,	TEAM OPPONENTS * PUNT RETURNS Del1 Woods Sims King LG King TM TEAM OPPONENTS * KICKOFF RETURNS King LG King TM Pierce Boone Singletary Sims Beck Del1 TEAM OPPONENTS * FIELD GOALS Fairbairn Ammendola	71 3282 46.2 42.8 5 27 74 0 64 2989 46.7 41.7 5 52 67 0 6
OPPONENTS * SCORING T Fairbairn N. Collins Dell Schultz Ammendola Stroud Beck Pierce Singletary Brown Jordan Woods Ogunbowale TEAM 3 OPPONENTS 3 2-Pt Conv: N. Co OPP 5-7 SACKS: Greenard M. Collins 5, Ra K. Davis 2, Hugh Barnett LG 1, King Hyder LG 1, King	58 95 63 78 65 100 D-Ru-Pa-Rt K-PAT 0 0 0 0 17/17 7 0 7 0 5 0 5 0 0 0 0 10/11 3 3 0 0 3 1 1 1 3 2 0 1 3 3 0 0 2 0 2 0 1 0 1 0 1 0 1 0 1 0 1 0 1 0 1 0 5 9 24 2 27/28 6 18 17 1 27/29 11ins, Stroud, T 12.5, Anderson 5 nkins 5, Cashman 12.5, Anderson 5 nkins 1, Cashman 12.5, Anderson 5	88 0 331 FG S PTS 22/23 0 83 0 44 0 42 0 30 6/ 9 0 28 0 20 0 18 0 18 0 18 0 18 0 16 1/ 1 0 3 29/33 0 328 26/31 0 331 M 2-7, , 2, arris 1,	TEAM OPPONENTS * PUNT RETURNS Del1 Woods Sims King LG King TM TEAM OPPONENTS * KICKOFF RETURNS King LG King TM Pierce Boone Singletary Sims Beck Del1 TEAM OPPONENTS * FIELD GOALS Fairbairn Ammendola Ogunbowale	71 3282 46.2 42.8 5 27 74 0 64 2989 46.7 41.7 5 22 67 0 6 Ret FC Yds Avg Long TD 11 6 100 9.1 20 0 7 9 42 6.0 12 0 4 4 4 49 12.3 18 0 22 0 3 3 29 9.7 22 0 25 22 220 8.8 22 0 25 22 220 8.8 22 0 24 28 145 6.0 22 0 70 12 20 20 12 3 3 29 9.7 22 0 25 22 220 8.8 22 0 26 24 28 145 6.0 22 0 27 20 15 20 20 20 12 3 3 29 9.7 22 0 28 15 6.0 22 0 29 15 6.0 22 0 1 23 23.0 23 0 1 23 23.0 23 0 1 24 28 14
OPPONENTS * SCORING T Fairbairn N. Collins bell Schultz Ammendola Stroud Beck Pierce Singletary Brown Jordan Woods Ogunbowale TEAM 3 OPPONENTS 3 2-Pt Conv: N. Co OPP 5-7 SACKS: Greenard M. Collins 5, Ra K. Davis 2, Hugh Barnett LG 1, Ba Hyder LG 1, King Perryman 0.5, Tim	58 95 63 78 65 100 D-Ru-Pa-Rt K-PAT 0 0 0 0 0 17/17 7 0 7 0 5 0 5 0 0 0 0 0 10/11 3 3 0 0 3 1 1 1 3 2 0 1 3 3 0 0 2 0 2 0 1 0 1 0 1 0 1 0 1 0 1 0 1 0 1 0 5 9 24 2 27/28 6 18 17 1 27/29 1llins, Stroud, T 12.5, Anderson 5 nkins 5, Cashman es 2, (group) 2, rnett TM 1, C. H 1 LG 1, King TM 1 1 LS 39, OPP 44	88 0 331 FG 5 PTS 22/23 0 83 0 44 0 42 0 30 6/ 9 0 28 0 20 0 18 0 18 0 12 0 6 1/ 1 0 3 29/33 0 328 26/31 0 331 M 2-7, , , Tart LG 1,	TEAM OPPONENTS * PUNT RETURNS Del1 Woods Sims King LG King TM TEAM OPPONENTS * KICKOFF RETURNS King LG King TM Pierce Boone Singletary Sims Beck Del1 TEAM OPPONENTS * FIELD GOALS Fairbairn Ammendola Ogunbowale TEAM	71 3282 46.2 42.8 5 27 74 0 64 2989 46.7 41.7 5 52 67 0 6
OPPONENTS * SCORING T Fairbairn N. Collins Dell Schultz Ammendola Stroud Beck Pierce Singletary Brown Jordan Woods Ogunbowale TEAM 3 OPPONENTS 3 2-Pt Conv: N. Co OPP 5-7 SACKS: Greenard M. Collins 5, Ra K. Davis 2, Hugh Barnett LG 1, Ba Hyder LG 1, King Perryman 0.5, TM FUM/LOST: Stroud	58 95 63 78 65 100 D-Ru-Pa-Rt K-PaT 0 0 0 0 17/17 7 0 7 0 5 0 5 0 0 0 0 0 10/11 3 3 0 0 3 1 1 1 3 2 0 1 3 3 0 0 2 0 2 0 1 0 1 0 1 0 1 0 1 0 1 0 5 9 24 2 27/28 6 18 17 1 27/29 11ins, Stroud, T 12.5, Anderson 5 nkins 5, Cashman es 2, (group) 2, rnett TM 1, C. H LG 1, King TM 1 (39, OPP 44 8 8/4, Boyle(LG)	88 0 331 FG S PTS 22/23 0 83 0 44 0 42 0 30 6/ 9 0 28 0 20 0 18 0 18 0 18 0 18 0 18 20 6 1/ 1 0 3 29/33 0 328 26/31 0 331 M 2-7, ,	TEAM OPPONENTS * PUNT RETURNS Del1 Woods Sims King LG King TM TEAM OPPONENTS * KICKOFF RETURNS King LG King TM Pierce Boone Singletary Sims Beck Del1 TEAM OPPONENTS * FIELD GOALS Fairbairn Ammendola Ogunbowale TEAM OPPONENTS	71 3282 46.2 42.8 5 27 74 0 64 2989 46.7 41.7 5 22 67 0 0 64 2989 46.7 41.7 5 52 67 0 70 64 2989 46.7 41.7 5 52 67 0 0 0 0 0 0 0 0 0 0 0 0 0 0 0 0 0 0
OPPONENTS * SCORING T Fairbairn N. Collins Dell Schultz Ammendola Stroud Beck Pierce Singletary Brown Jordan Woods Ogunbowale TEAM 3 OPPONENTS 3 2-Pt Conv: N. Co OPP 5-7 SACKS: Greenard M. Collins 5, Ra K. Davis 2, Hugh Barnett LG 1, Ra Hyder LG 1, King Perryman 0.5, TM FUM/LOST: Stroud Beck 1/1, Boone	58 95 63 78 65 100 D-Ru-Pa-Rt K-PAT 0 0 0 0 17/17 7 0 7 0 5 0 5 0 0 0 0 10/11 3 3 0 0 3 1 1 1 3 2 0 1 3 3 0 0 2 0 2 0 1 0 1 0 1 0 1 0 0 0 0 0 0/0 5 9 24 2 27/28 6 18 17 1 27/29 11ins, Stroud, T 12.5, Anderson 5 nkins 5, Cashman es 2, (group) 2, rnett TM 1, C. H 1 LG 1, King TM 1 3 8/4, Boyle(LG) 1/0, Dell 1/0, K	88 0 331 FG S PTS 22/23 0 83 0 44 0 42 0 30 6/ 9 0 28 0 20 0 18 0 18 0 12 0 6 1/ 1 0 3 29/33 0 328 26/31 0 331 M 2-7, , , , Tart LG 1, 2/0, eenum 1/0,	TEAM OPPONENTS * PUNT RETURNS Del1 Woods Sims King LG King TM TEAM OPPONENTS * KICKOFF RETURNS King LG King TM pierce Boone Singletary Sims Beck Del1 TEAM OPPONENTS * FIELD GOALS Fairbairn Ammendola Ogunbowale TEAM OPPONENTS Fairbairn: (356,38	71 3282 46.2 42.8 5 27 74 0 64 2989 46.7 41.7 5 22 67 0 0
OPPONENTS * SCORING T Fairbairn N. Collins Dell Schultz Ammendola Stroud Beck Pierce Singletary Brown Jordan Woods Ogunbowale TEAM 3 OPPONENTS 3 2-Pt Conv: N. Co OPP 5-7 SACKS: Greenard M. Collins 5, Ra K. Davis 2, Hugh Barnett LG 1, Ra Hyder LG 1, King Perryman 0.5, TM FUM/LOST: Stroud Beck 1/1, Boone	58 95 63 78 65 100 D-Ru-Pa-Rt K-PAT 0 0 0 0 17/17 7 0 7 0 5 0 5 0 0 0 0 0 10/11 3 3 0 0 3 1 1 1 3 2 0 1 3 3 0 0 2 0 2 0 1 0 1 0 1 0 1 0 1 0 1 0 1 0 1 0 5 9 24 2 27/28 6 18 17 1 27/29 cllins, Stroud, T 12.5, Anderson 5 nkins 5, Cashman les 2, (group) 2, rratt TM 1, C. H 1 C3, King TM 1 1 39, OPP 44 8 /4, Boyle(LG) 1 /0, Patt ng(TM) 1 /0, Patt	88 0 331 FG S PTS 22/23 0 83 0 44 0 42 0 30 6/ 9 0 28 0 20 0 18 0 18 0 12 0 6 1/ 1 0 3 29/33 0 328 26/31 0 331 M 2-7, , , , Tart LG 1, 2/0, eenum 1/0,	TEAM OPPONENTS * PUNT RETURNS Del1 Woods Sims King LG King TM TEAM OPPONENTS * KICKOFF RETURNS King LG King TM pierce Boone Singletary Sims Beck Del1 TEAM OPPONENTS * FIELD GOALS Fairbairn Ammendola Ogunbowale TEAM OPPONENTS Fairbairn: (356,38	71 3282 46.2 42.8 5 27 74 0 64 2989 46.7 41.7 5 22 67 0 Ret FC Yds Avg Long TD 11 6 100 9.1 20 0 7 9 42 6.0 12 0 4 4 4 9 12.3 18 0 3 3 29 9.7 22 0 25 22 220 8.8 22 0 24 28 145 6.0 22 0 No. Yds Avg Long TD 5 111 22.2 27 0 1 23 23.0 23 0 5 174 34.8 98t 1 4 66 16.5 25 0 4 90 22.5 35 0 4 90 22.5 35 0 3 71 23.7 29 0 2 94 47.0 85t 1 2 44 22.0 23 0 21 562 26.8 98t 2 24 541 22.5 25 0 1 2 2 4 22.0 23 0 21 562 26.8 98t 2 24 541 22.5 2 0 21 562 26.8 98t 2 24 541 22.5 2 0 0 1-19 20-29 30-39 40-49 50+ 0/ 0 8/ 8 9/ 9 2/ 2 3/ 4 0/ 0 2/ 2 3/ 3 1/ 2 0/ 2 0/ 0 1/ 1 0/ 0 0/ 0 0/ 0 0/ 0 1/ 11 1/1 12/12 3/ 4 3/ 6 0/ 0 0 2/ 3 9/ 9 9/ 0 0/ 0 0/ 0 1/ 11 1/1 12/12 3/ 4 3/ 6 0/ 365()296,366,51N)(286,266, 386,43G,28G,42G)(24G,22G)()
OPPONENTS * SCORING T Fairbairn N. Collins Dell Schultz Ammendola Stroud Beck Pierce Singletary Brown Jordan Woods Ogunbowale TEAM 3 OPPONENTS 3 2-Pt Conv: N. Co OPP 5-7 SACKS: Greenard M. Collins 5, Ra K. Davis 2, Hugh Barnett LG 1, Ba Hyder LG 1, King Perryman 0.5, TM FUM/LOST: Stroud Beck 1/1, Boone King(LG) 1/0, King LG) 1/0, Roone	58 95 63 78 65 100 D-Ru-Pa-Rt K-PAT 0 0 0 0 17/17 7 0 7 0 5 0 5 0 0 0 0 0 10/11 3 3 0 0 3 1 1 1 3 2 0 1 3 3 0 0 2 0 2 0 1 0 1 0 1 0 1 0 1 0 1 0 1 0 1 0 5 9 24 2 27/28 6 18 17 1 27/29 cllins, Stroud, T 12.5, Anderson 5 nkins 5, Cashman les 2, (group) 2, rratt TM 1, C. H 1 C3, King TM 1 1 39, OPP 44 8 /4, Boyle(LG) 1 /0, Patt ng(TM) 1 /0, Patt	88 0 331 FG S PTS 22/23 0 83 0 44 0 42 0 30 6/ 9 0 28 0 20 0 18 0 18 0 12 0 6 1/ 1 0 3 29/33 0 328 26/31 0 331 M 2-7, , , , Tart LG 1, 2/0, eenum 1/0,	TEAM OPPONENTS * PUNT RETURNS Del1 Woods Sims King LG King TM TEAM OPPONENTS * KICKOFF RETURNS King LG King TM Pierce Boone Singletary Sims Beck Del1 TEAM OPPONENTS * FIELD GOALS Fairbairn Ammendola Ogunbowale TEAM OPPONENTS Fairbairn: (35G,38 33G)(36G,38G,39G)((50G)())()()()()(23	71 3282 46.2 42.8 5 27 74 0 64 2989 46.7 41.7 5 22 67 0 Ret FC Yds Avg Long TD 11 6 100 9.1 20 0 7 9 42 6.0 12 0 4 4 4 9 12.3 18 0 3 3 29 9.7 22 0 25 22 220 8.8 22 0 24 28 145 6.0 22 0 No. Yds Avg Long TD 5 111 22.2 27 0 1 23 23.0 23 0 5 174 34.8 98t 1 4 66 16.5 25 0 4 90 22.5 35 0 4 90 22.5 35 0 3 71 23.7 29 0 2 94 47.0 85t 1 2 44 22.0 23 0 21 562 26.8 98t 2 24 541 22.5 25 0 1 2 2 4 22.0 23 0 21 562 26.8 98t 2 24 541 22.5 2 0 21 562 26.8 98t 2 24 541 22.5 2 0 0 1-19 20-29 30-39 40-49 50+ 0/ 0 8/ 8 9/ 9 2/ 2 3/ 4 0/ 0 2/ 2 3/ 3 1/ 2 0/ 2 0/ 0 1/ 1 0/ 0 0/ 0 0/ 0 0/ 0 1/ 11 1/1 12/12 3/ 4 3/ 6 0/ 0 0 2/ 3 9/ 9 9/ 0 0/ 0 0/ 0 1/ 11 1/1 12/12 3/ 4 3/ 6 0/ 365()296,366,51N)(286,266, 386,43G,28G,42G)(24G,22G)()
OPPONENTS * SCORING T Fairbairn N. Collins Dell Schultz Ammendola Stroud Beck Pierce Singletary Brown Jordan Woods Ogunbowale TEAM 3 OPPONENTS 3 2-Pt Conv: N. Co OPP 5-7 SACKS: Greenard M. Collins 5, Ra K. Davis 2, Hugh Barnett LG 1, Ba Hyder LG 1, King Perryman 0.5, TM FUM/LOST: Stroud Beck 1/1, Boone King(LG) 1/0, King LG) 1/0, Roone	58 95 63 78 65 100 D-Ru-Pa-Rt K-PAT 0 0 0 0 17/17 7 0 7 0 5 0 5 0 0 0 0 0 10/11 3 3 0 0 3 1 1 1 3 2 0 1 3 3 0 0 2 0 2 0 1 0 1 0 1 0 1 0 1 0 1 0 1 0 1 0 5 9 24 2 27/28 6 18 17 1 27/29 cllins, Stroud, T 12.5, Anderson 5 nkins 5, Cashman les 2, (group) 2, rratt TM 1, C. H 1 C3, King TM 1 1 39, OPP 44 8 /4, Boyle(LG) 1 /0, Patt ng(TM) 1 /0, Patt	88 0 331 FG S PTS 22/23 0 83 0 44 0 42 0 30 6/ 9 0 28 0 20 0 18 0 18 0 12 0 6 1/ 1 0 3 29/33 0 328 26/31 0 331 M 2-7, , , , Tart LG 1, 2/0, eenum 1/0,	TEAM OPPONENTS * PUNT RETURNS Del1 Woods Sims King LG King TM TEAM OPPONENTS * KICKOFF RETURNS King LG King TM Pierce Boone Singletary Sims Beck Del1 TEAM OPPONENTS * FIELD GOALS Fairbairn Ammendola Ogunbowale TEAM OPPONENTS Fairbairn: (35G,38 33G)(36G,38G,39G)((50G)()()()()()()(23 Ammendola: ()()()()()(33 Ammendola: ()()()()(50N,58N)(29G,38G,38G,38G,38G,38G,38G,38G)((50G),58N)(29G,38G,38G,38G,36G,38G,38G,36G,38G,38G,36G,38G,38G,36G,38G,38G,36G,38G,38G,36G,38G,36G,38G,36G,38G,36G,36G,38G,36G,36G,38G,36G,38G,36G,36G,38G,36G,36G,38G,36G,36G,36G,38G,36G,36G,36G,36G,36G,36G,36G,36G,36G,36	71 3282 46.2 42.8 5 27 74 0 64 2989 46.7 41.7 5 22 67 0 Ret FC Yds Avg Long TD 11 6 100 9.1 20 0 7 9 42 6.0 12 0 3 3 29 9.7 22 0 25 22 220 8.8 22 0 24 28 145 6.0 22 0 No. Yds Avg Long TD 5 111 22.2 27 0 1 23 23.0 23 0 5 174 34.8 98t 1 4 66 16.5 25 0 4 90 22.5 35 0 4 90 22.5 35 0 3 71 23.7 29 0 2 94 47.0 85t 1 2 44 22.0 23 0 21 562 26.8 98t 2 24 28 541 22.5 52 0 4 90 22.5 35 0 6 3 71 23.7 29 0 2 94 47.0 85t 1 2 44 22.0 23 0 21 562 26.8 98t 2 24 541 22.5 52 0 1 20 29 30-39 40-49 50+ 0/ 0 8/ 8 9/ 9 2/ 2 3/ 4 0/ 0 2/ 2 3/ 3 1/ 2 0/ 2 0/ 0 1/ 1 0/ 0 0/ 0 0/ 0 0/ 0 0/ 0 11/11 12/12 3/ 4 3/ 6 0/ 0 2/ 3 9/ 9 9/10 6/ 9 G,36G)(29G,36G,5IN)(28G,26G,38G,43G,28G,42G)(24G,22G)() G,27G,53G,54G)() ()()()()(45G,22G,38G)(48N) 38G)()()()
OPPONENTS * SCORING T Fairbairn N. Collins Dell Schultz Ammendola Stroud Beck Pierce Singletary Brown Jordan Woods Ogunbowale TEAM 3 OPPONENTS 3 2-Pt Conv: N. Co OPP 5-7 SACKS: Greenard M. Collins 5, Ra K. Davis 2, Hugh Barnett LG 1, Ba Hyder LG 1, King Perryman 0.5, TM FUM/LOST: Stroud Beck 1/1, Boone King(LG) 1/0, King LG) 1/0, Roone	58 95 63 78 65 100 D-Ru-Pa-Rt K-PAT 0 0 0 0 17/17 7 0 7 0 5 0 5 0 0 0 0 0 10/11 3 3 0 0 3 1 1 1 3 2 0 1 3 3 0 0 2 0 2 0 1 0 1 0 1 0 1 0 1 0 1 0 1 0 1 0 5 9 24 2 27/28 6 18 17 1 27/29 cllins, Stroud, T 12.5, Anderson 5 nkins 5, Cashman les 2, (group) 2, rratt TM 1, C. H 1 C3, King TM 1 1 39, OPP 44 8 /4, Boyle(LG) 1 /0, Patt ng(TM) 1 /0, Patt	88 0 331 FG S PTS 22/23 0 83 0 44 0 42 0 30 6/ 9 0 28 0 20 0 18 0 18 0 12 0 6 1/ 1 0 3 29/33 0 328 26/31 0 331 M 2-7, , , , Tart LG 1, 2/0, eenum 1/0,	TEAM OPPONENTS * PUNT RETURNS Del1 Woods Sims King LG King TM TEAM OPPONENTS * KICKOFF RETURNS King LG King TM Pierce Boone Singletary Sims Beck Del1 TEAM OPPONENTS * FIELD GOALS Fairbairn Ammendola Ogunbowale TEAM OPPONENTS Fairbairn: (35G,38 33G)(36G,38G,39G)((50G)())()()()(23 Ammendola: ()()()((50M,58N)(29G,38G,000)()(50M,58N)(29G,38G,000)()()()()()()()()()()()()()()()()()(71 3282 46.2 42.8 5 27 74 0 64 2989 46.7 41.7 5 22 67 0 0
OPPONENTS * SCORING T Fairbairn N. Collins Dell Schultz Ammendola Stroud Beck Pierce Singletary Brown Jordan Woods Ogunbowale TEAM 3 OPPONENTS 3 2-Pt Conv: N. Co OPP 5-7 SACKS: Greenard M. Collins 5, Ra K. Davis 2, Hugh Barnett LG 1, Ba Hyder LG 1, King Perryman 0.5, TM FUM/LOST: Stroud Beck 1/1, Boone King(LG) 1/0, King LG) 1/0, Roone	58 95 63 78 65 100 D-Ru-Pa-Rt K-PAT 0 0 0 0 17/17 7 0 7 0 5 0 5 0 0 0 0 0 10/11 3 3 0 0 3 1 1 1 3 2 0 1 3 3 0 0 2 0 2 0 1 0 1 0 1 0 1 0 1 0 1 0 1 0 1 0 5 9 24 2 27/28 6 18 17 1 27/29 cllins, Stroud, T 12.5, Anderson 5 nkins 5, Cashman les 2, (group) 2, rratt TM 1, C. H 1 C3, King TM 1 1 39, OPP 44 8 /4, Boyle(LG) 1 /0, Patt ng(TM) 1 /0, Patt	88 0 331 FG S PTS 22/23 0 83 0 44 0 42 0 30 6/ 9 0 28 0 20 0 18 0 18 0 12 0 6 1/ 1 0 3 29/33 0 328 26/31 0 331 M 2-7, , , , Tart LG 1, 2/0, eenum 1/0,	TEAM OPPONENTS * PUNT RETURNS Del1 Woods Sims King LG King TM TEAM OPPONENTS * KICKOFF RETURNS King LG King TM Pierce Boone Singletary Sims Beck Del1 TEAM OPPONENTS * FIELD GOALS Fairbairn Ammendola Ogunbowale TEAM OPPONENTS * GOALS * GO	71 3282 46.2 42.8 5 27 74 0 64 2989 46.7 41.7 5 22 67 0 0
OPPONENTS * SCORING T Fairbairn N. Collins Dell Schultz Ammendola Stroud Beck Pierce Singletary Brown Jordan Woods Ogunbowale TEAM 3 OPPONENTS 3 2-Pt Conv: N. Co OPP 5-7 SACKS: Greenard M. Collins 5, Ra K. Davis 2, Hugh Barnett LG 1, Ba Hyder LG 1, King Perryman 0.5, TM FUM/LOST: Stroud Beck 1/1, Boone King(LG) 1/0, King LG) 1/0, Roone	58 95 63 78 65 100 D-Ru-Pa-Rt K-PAT 0 0 0 0 17/17 7 0 7 0 5 0 5 0 0 0 0 0 10/11 3 3 0 0 3 1 1 1 3 2 0 1 3 3 0 0 2 0 2 0 1 0 1 0 1 0 1 0 1 0 1 0 1 0 1 0 5 9 24 2 27/28 6 18 17 1 27/29 cllins, Stroud, T 12.5, Anderson 5 nkins 5, Cashman les 2, (group) 2, rratt TM 1, C. H 1 C3, King TM 1 1 39, OPP 44 8 /4, Boyle(LG) 1 /0, Patt ng(TM) 1 /0, Patt	88 0 331 FG S PTS 22/23 0 83 0 44 0 42 0 30 6/ 9 0 28 0 20 0 18 0 18 0 12 0 6 1/ 1 0 3 29/33 0 328 26/31 0 331 M 2-7, , , , Tart LG 1, 2/0, eenum 1/0,	TEAM OPPONENTS * PUNT RETURNS Del1 Woods Sims King LG King TM TEAM OPPONENTS * KICKOFF RETURNS King LG King TM Pierce Boone Singletary Sims Beck Del1 TEAM OPPONENTS * FIELD GOALS Fairbairn Ammendola Ogunbowale TEAM OPPONENTS Fairbairn: (35G,38 33G)(36G,38G,39G)((50G)()()()()()(23 Ammendola: ()()()((50N,58N)(29G,38G,09G)(GUNDOWALE: ()()()((50N,58N)(29G,38G,09G)(GUNDOWALE: ()()()((50N,58N)(29G,38G,09G)(GOPP: (39G)(42G)(48 (52N,48G,45G,29N)(71 3282 46.2 42.8 5 27 74 0 64 2989 46.7 41.7 5 22 67 0 Ret FC Yds Avg Long TD 11 6 100 9.1 20 0 7 9 42 6.0 12 0 4 4 4 9 12.3 18 0 3 3 29 9.7 22 0 25 22 220 8.8 22 0 24 28 145 6.0 22 0 NO. Yds Avg Long TD 5 111 22.2 27 0 1 23 23.0 23 0 5 174 34.8 98t 1 4 66 16.5 25 0 4 90 22.5 35 0 4 90 22.5 35 0 3 71 23.7 29 0 2 94 47.0 85t 1 2 44 22.0 23 0 21 562 26.8 98t 2 24 541 22.5 52 0 1 92 40 22.0 23 0 21 562 26.8 98t 2 24 541 22.5 52 0 1 0/ 0 8/ 8 9/ 9 2/ 2 3/ 4 0/ 0 2/ 2 3/ 3 1/ 2 0/ 2 0/ 0 1/ 1 0/ 0 0/ 0 0/ 0 0/ 0 0/ 0 11/11 12/12 3/ 4 3/ 6 0/ 0 2/ 3 9/ 9 9/10 6/ 9 0/ 0 3/ 369 (29G,36G,51N) (28G,26G,38G) (29G,53G,54G) (1) (1) (1) (1) (1) (1) (1) (1) (1) (1
OPPONENTS * SCORING T Fairbairn N. Collins Dell Schultz Ammendola Stroud Beck Pierce Singletary Brown Jordan Woods Ogunbowale TEAM 3 OPPONENTS 3 2-Pt Conv: N. Co OPP 5-7 SACKS: Greenard M. Collins 5, Ra K. Davis 2, Hugh Barnett LG 1, Ba Hyder LG 1, King Perryman 0.5, TM FUM/LOST: Stroud Beck 1/1, Boone King(LG) 1/0, King LG) 1/0, Roone	58 95 63 78 65 100 D-Ru-Pa-Rt K-PAT 0 0 0 0 17/17 7 0 7 0 5 0 5 0 0 0 0 0 10/11 3 3 0 0 3 1 1 1 3 2 0 1 3 3 0 0 2 0 2 0 1 0 1 0 1 0 1 0 1 0 1 0 1 0 1 0 5 9 24 2 27/28 6 18 17 1 27/29 cllins, Stroud, T 12.5, Anderson 5 nkins 5, Cashman les 2, (group) 2, rratt TM 1, C. H 1 C3, King TM 1 1 39, OPP 44 8 /4, Boyle(LG) 1 /0, Patt ng(TM) 1 /0, Patt	88 0 331 FG S PTS 22/23 0 83 0 44 0 42 0 30 6/ 9 0 28 0 20 0 18 0 18 0 12 0 6 1/ 1 0 3 29/33 0 328 26/31 0 331 M 2-7, , , , Tart LG 1, 2/0, eenum 1/0,	TEAM OPPONENTS * PUNT RETURNS Del1 Woods Sims King LG King TM TEAM OPPONENTS * KICKOFF RETURNS King LG King TM Pierce Boone Singletary Sims Beck Del1 TEAM OPPONENTS * FIELD GOALS Fairbairn Ammendola Ogunbowale TEAM OPPONENTS Fairbairn: (35G,38 33G)(36G,38G,39G)((50G)()()()()()(23 Ammendola: ()()()(23 Ammendola: ()()()(23 Ammendola: ()()()(350,58N)(29G,38G,39G)(350,78N)(29G,38G,39G)(350,78N)(29G,38G,39G)(350,78N)(29G,38G,39G)(350,78G)(35G,98G,39G)(35G,98G,39G)(35G,98G,39G)(35G,98G,39G)(35G,98G,39G)(35G,98G,39G)(35G,98G,39G)(35G,98G,39G)(35G,98G,39G)(35G,98G,39G)(35G,98G,39G)(35G,98G,39G)(35G,98G,35G,98G,35G,98G)(35G,98G,35G,98G,35G,98G)(35G,98G,35G,98G,35G,98G,35G,98G,35G,98G,35G,98G,98G,35G,35G,35G,35G,35G,35G,35G,35G,35G,35	71 3282 46.2 42.8 5 27 74 0 64 2989 46.7 41.7 5 22 67 0 0
OPPONENTS * SCORING T Fairbairn N. Collins Dell Schultz Ammendola Stroud Beck Pierce Singletary Brown Jordan Woods Ogunbowale TEAM 3 OPPONENTS 3 2-Pt Conv: N. Co OPP 5-7 SACKS: Greenard M. Collins 5, Ra K. Davis 2, Hugh Barnett LG 1, Ba Hyder LG 1, King Perryman 0.5, TM FUM/LOST: Stroud Beck 1/1, Boone King(LG) 1/0, King LG) 1/0, Roone	58 95 63 78 65 100 D-Ru-Pa-Rt K-PAT 0 0 0 0 17/17 7 0 7 0 5 0 5 0 0 0 0 0 10/11 3 3 0 0 3 1 1 1 3 2 0 1 3 3 0 0 2 0 2 0 1 0 1 0 1 0 1 0 1 0 1 0 1 0 1 0 5 9 24 2 27/28 6 18 17 1 27/29 cllins, Stroud, T 12.5, Anderson 5 nkins 5, Cashman les 2, (group) 2, rratt TM 1, C. H 1 C3, King TM 1 1 39, OPP 44 8 /4, Boyle(LG) 1 /0, Patt ng(TM) 1 /0, Patt	88 0 331 FG S PTS 22/23 0 83 0 44 0 42 0 30 6/ 9 0 28 0 20 0 18 0 18 0 12 0 6 1/ 1 0 3 29/33 0 328 26/31 0 331 M 2-7, , , , Tart LG 1, 2/0, eenum 1/0,	TEAM OPPONENTS * PUNT RETURNS Del1 Woods Sims King LG King TM TEAM OPPONENTS * KICKOFF RETURNS King LG King TM Pierce Boone Singletary Sims Beck Del1 TEAM OPPONENTS * FIELD GOALS Fairbairn Ammendola Ogunbowale TEAM OPPONENTS Fairbairn: (35G,38 33G)(36G,38G,39G)((50G)()()()()()(23 Ammendola: ()()()((50N,58N)(29G,38G,09G)(GUNDOWALE: ()()()((50N,58N)(29G,38G,09G)(GUNDOWALE: ()()()((50N,58N)(29G,38G,09G)(GOPP: (39G)(42G)(48 (52N,48G,45G,29N)(71 3282 46.2 42.8 5 27 74 0 64 2989 46.7 41.7 5 22 67 0 Ret FC Yds Avg Long TD 11 6 100 9.1 20 0 7 9 42 6.0 12 0 4 4 4 9 12.3 18 0 3 3 29 9.7 22 0 25 22 220 8.8 22 0 24 28 145 6.0 22 0 NO. Yds Avg Long TD 5 111 22.2 27 0 1 23 23.0 23 0 5 174 34.8 98t 1 4 66 16.5 25 0 4 90 22.5 35 0 4 90 22.5 35 0 3 71 23.7 29 0 2 94 47.0 85t 1 2 44 22.0 23 0 21 562 26.8 98t 2 24 541 22.5 52 0 1 92 40 22.0 23 0 21 562 26.8 98t 2 24 541 22.5 52 0 1 0/ 0 8/ 8 9/ 9 2/ 2 3/ 4 0/ 0 2/ 2 3/ 3 1/ 2 0/ 2 0/ 0 1/ 1 0/ 0 0/ 0 0/ 0 0/ 0 0/ 0 11/11 12/12 3/ 4 3/ 6 0/ 0 2/ 3 9/ 9 9/10 6/ 9 0/ 0 3/ 369 (29G,36G,51N) (28G,26G,38G) (29G,53G,54G) (1) (1) (1) (1) (1) (1) (1) (1) (1) (1

Cmp Yds 275 3631

48 360

18 173

328 4101

351 4009

291

62.4

62.3

64.2

46.2

61.4

68.2

6 100.0

20

8.23

4.68 1 1.3

5.49

4.44

6.00

7.68 24

7.78 17 4.5

1.9

4.5 8 3.3 14

1 100.0

0 0.0

1.1 5.2

1.5 2.7 75t

36

41

19

6t

75t

35/ 301

2/

0/

44/ 375

39/ 297

64

13

98.7

56.2

76.1

131.3

94.0

91.0

441

77

39

1

534

515

* PASSING Stroud

Singletary

OPPONENTS

Boyle

Mills

TEAM



REGULAR SEASON: THE LAST TIME THE TENNESSEE TITANS ...

GAMES WON

WON BY SCORING IN THE LAST TWO MINUTES OF REGULATION

By Titans—Derrick Henry 3-yard run and Nick Folk PAT (1:49 remaining) at Miami, 12/11/23 (W)

By Opponents—Colby Parkinson 5-yard reception (0:57 remaining), vs. Seattle, 12/24/23 (L)

WON OVERTIME GAME

By Titans—at Tennessee 27, L.A. Chargers 24, 9/17/23 (W)

By Opponents—Houston 19, at Tennessee 16, 12/17/23 (L)

WON BY 20 OR MORE POINTS

By Titans—at Tennessee 27, Cincinnati 3, 10/1/23 (W)

By Opponents—Tennessee 14, at Jacksonville 34, 11/19/23 (L)

WON BY SHUTOUT

By Titans—at Tennessee 20, Jacksonville 0, 12/12/21 (W)

By Opponents—at Denver 16, Tennessee 0, 10/13/19 (L)

TEAM SCORING

SCORED 50 POINTS

By Titans—Never in Titans era (since 1999)

By Oilers—Houston 58, vs. Cleveland 14, 12/9/90 (W)

By Opponents—at Houston 57, Tennessee 14, 10/1/17 (L)

SCORED 40 POINTS

By Titans—at Houston 38, Tennessee 41, 1/3/21 (W)

By Opponents—Tennessee 7, at Buffalo 41, 9/19/22 (L)

SCORED 20 POINTS IN A QUARTER

By Titans—21 points in second quarter, vs. Cincinnati, 10/1/23 (W)

By Opponents—24 points in third quarter, at Buffalo, 9/19/22 (L)

SCORED 30 POINTS IN A HALF

By Titans—35 points in first half, at Indianapolis, 11/29/20 (W)

By Opponents—38 points in first half, vs. Cleveland, 12/6/20 (L)

SCORED TOUCHDOWNS ON OFFENSE, DEFENSE AND SPECIAL TEAMS

By Titans—One rushing, two interception returns, two punt returns, vs. Jacksonville, 12/30/12 (W)

By Opponents—Four passing, one interception return, two punt returns, at Oakland, 9/29/02 (L)

SCORED A TOUCHDOWN ON FIRST OFFENSIVE POSSESSION

By Titans—Will Levis 1-yard run, vs. Houston, 12/17/23 (L)

By Opponents—Alec Pierce 36-yard reception, vs. Indianapolis, 12/3/23 (L)

TEAM YARDAGE TOTALS

500 TOTAL NET YARDS

By Titans—at Seattle (532 yards), 9/19/21 (W)
By Opponents—vs. Kansas City (530 yards), 11/10/19 (W)

400 TOTAL NET YARDS

By Titans—at Miami (403 yards), 12/11/23 (W)

By Opponents—at Indianapolis (429 yards), 10/8/23 (L)

TEAM DEFENSE

HELD OPPONENT WITHOUT A TOUCHDOWN

By Titans—at Tennessee 27, Cincinnati 3, 10/1/23 (W)

By Opponents—at Tampa Bay 20, Tennessee 6, 11/12/23 (L)

HELD OPPONENT TO 200 OR FEWER NET YARDS OF OFFENSE

By Titans—at Houston (161 yards), 10/30/22 (W)

By Opponents—at Cleveland (94 net yards), 9/24/23 (L)

HELD OPPONENT TO 50 OR FEWER YARDS RUSHING

By Titans—at Jacksonville (19 yards), 1/7/23 (L)
By Opponents—at Tampa Bay (42 yards),
11/12/23 (L)

HELD OPPONENT TO 100 OR FEWER NET YARDS PASSING

By Titans—at Miami (78 net yards), 10/8/17 (L) **By Opponents**—at Cleveland (68 net yards), 9/24/23 (L)

SEVEN OR MORE SACKS BY TEAM (DEFENSE)

By Titans—at Arizona (8 sacks), 12/10/17 (L)

By Opponents—vs. Houston (7 sacks), 12/17/23 (L)

SIX OR MORE SACKS BY TEAM (DEFENSE)

By Titans—vs. Atlanta (6 sacks), 10/29/23 (W)
By Opponents—vs. Seattle (6 sacks), 12/24/23

FIVE OR MORE SACKS BY TEAM (DEFENSE)

By Titans—at Miami (5 sacks), 12/11/23 (W)

By Opponents—vs. Seattle (6 sacks), 12/24/23 (L)

FORCED FIVE OR MORE OPPONENT TURNOVERS

By Titans—vs. N.Y. Jets (4 interceptions, 1 fumble), 12/17/12 (W)

By Opponents—vs. Houston (4 interceptions, 1 fumble), 11/21/21 (L)

FORCED FOUR OR MORE OPPONENT TURNOVERS

By Titans—vs. Jacksonville (4 interceptions, 0 fumbles), 12/12/21 (W)

By Opponents—vs. Jacksonville (1 interception, 3 fumbles), 12/11/22 (L)

SPECIAL TEAMS

KICKOFF RETURNED FOR TOUCHDOWN

By Titans—A.J. Brown (42 yards) at Indianapolis, 11/29/20 (W)

By Opponents—Jakeem Grant (102 yards) at Miami, 9/9/18 (L)

OPENING KICKOFF RETURNED FOR TOUCHDOWN

By Titans—Derrick Mason (101 yards) at Cincinnati, 11/18/01 (W)

By Opponents—Josh Huff (107 yards) at Philadelphia, 11/23/14 (L)

PUNT RETURNED FOR TOUCHDOWN

By Titans—Darius Reynaud (twice—69 yards and 81 yards) vs. Jacksonville, 12/30/12 (W)

By Opponents—Jakeem Grant (74 yards) at Miami, 10/9/16 (W)

FIELD GOAL BLOCKED

By Titans—Denico Autry at Miami (Jason Sanders), 12/11/23 (W)

By Opponents—Justin Reid, vs. Houston (Stephen Gostkowski), 10/18/20 (W)

FIELD GOAL BLOCKED, RETURNED FOR TD

By Titans—Tye Smith (63 yards) at Indianapolis (Adam Vinatieri's FG blocked by Dane Cruikshank), 12/1/19 (W)

By Opponents—Rob Morris (68 yards) at Indianapolis (Gary Anderson's FG blocked by Montae Reagor), 12/5/04 (L)

PUNT BLOCKED

By Titans—Tim Shaw vs. Pittsburgh (Drew Butler), 10/11/12 (W)

By Opponents—Nick Cross, vs. Indianapolis (Ryan Stonehouse), 12/3/23 (L)

PUNT BLOCKED AND RETURNED FOR TD

By Titans—Jason McCourty vs. Indianapolis (Pat McAfee's punt blocked by Patrick Bailey and recovered in end zone by McCourty), 10/30/11 (W)

By Opponents—Grant Stuard (18 yards), vs. Indianapolis (Ryan Stonehouse's punt blocked by Nick Cross), 12/3/23 (L)

FIVE FIELD GOALS

By Titans—Nick Folk (5) at New Orleans, 9/10/23 (L)

By Opponents—Justin Tucker (6), vs. Baltimore, 10/15/23 (L)

FOUR FIELD GOALS

By Titans—Nick Folk (5) at New Orleans, 9/10/23 (L)

By Opponents—Ka'imi Fairbairn (4), vs. Houston, 12/17/23 (L)

THREE FIELD GOALS

By Titans—Nick Folk (3) at Pittsburgh, 11/2/23

By Opponents—Ka'imi Fairbairn (4), vs. Houston, 12/17/23 (L)

REGULAR SEASON: THE LAST TIME THE TENNESSEE TITANS ...

SUCCESSFUL ONSIDE KICK

TennesseeTitans.com/Media

By Titans-Rob Bironas kicks and Daimion Stafford recovers, vs. Arizona, 12/15/13 (L)

By Opponents—Connar Barth kicks and Adrian Amos recovers, at Chicago, 11/27/16 (W)

MISSED PAT

By Titans—Nick Folk vs. Houston, 12/17/23 (L) By Opponents-Justin Tucker (kick blocked),

vs. Baltimore, 10/15/23 (L)

TWO-POINT CONVERSIONS

TWO-POINT CONVERSION MADE

By Titans-Nick Westbrook-Ikhine (pass from Will Levis) at Miami, 12/11/23 (W)

By Opponents—Trey Pipkins (pass from Justin Herbert), vs. L.A. Chargers, 9/17/23 (W)

TWO-POINT CONVERSION FAILED

By Titans-vs. Cleveland (run failed), 12/6/20 (L)

By Opponents-vs. Houston (pass failed, 12/24/22 (L)

DEFENSIVE TWO-POINT CONVERSION

By Titans—Amani Hooker vs. Indianapolis, 12/3/23 (L)

INDIVIDUAL OFFENSIVE **PERFORMANCES**

INDIVIDUAL WITH 200 SCRIMMAGE YARDS

By Titans-Derrick Henry (228 yards) at Houston, 10/30/22 (W)

By Opponents-Todd Gurley (276 yards), vs. Los Angeles Rams, 12/24/17 (L)

RUSHING TOUCHDOWN AND RECEIVING **TOUCHDOWN**

By Titans—Derrick Henry (1 rushing, 1 receiving) at Carolina, 11/3/19 (L)

By Opponents—Jerome Ford (1 rushing, 1 receiving), at Cleveland, 9/24/23 (L)

RUSHING TOUCHDOWN AND PASSING TOUCHDOWN

By Titans—Derrick Henry (1 passing, 1 rushing) vs. Seattle, 12/24/23 (W)

By Opponents—Trevor Lawrence (2 passing, 2 rushing), at Jacksonville, 11/19/23 (L)

INDIVIDUAL RUSHING

200 YARDS RUSHING

By Titans-Derrick Henry (219 yards) at Houston, 10/30/22 (W)

By Opponents-Le'Veon Bell (204 yards) vs. Pittsburgh, 11/17/14 (L)

150 YARDS RUSHING

By Titans-Derrick Henry (219 yards) at Houston, 10/30/22 (W)

By Opponents-Zack Moss (165 yards), at Indianapolis, 10/8/23 (L)

100 YARDS RUSHING

By Titans—Derrick Henry (102 yards) vs. Indianapolis, 12/3/23 (L)

By Opponents-Devin Singletary (121 yards), vs. Houston, 12/17/23 (L)

CONSECUTIVE 100-YARD RUSHING GAMES

By Titans-Derrick Henry vs. Jacksonville, 12/11/22 (L); at Los Angeles Chargers, 12/18/22 (L); vs. Houston, 12/24/22 (L)

30 OR MORE CARRIES

By Titans-Derrick Henry (30 carries) at Jacksonville, 1/7/23 (L)

By Opponents-Melvin Gordon (32 carries) at San Diego, 11/6/16 (L)

RUSHING PLAY OF 80 OR MORE YARDS

By Titans-Derrick Henry (94 yards) vs. Houston, 10/18/20 (W)

By Opponents-Lamar Miller (97 yards), at Houston, 11/26/18 (L)

RUSHING PLAY OF 50 OR MORE YARDS

By Titans-Derrick Henry (63 yards) vs. Baltimore, 10/15/23 (L)

By Opponents—Zack Moss (56 yards), at Indianapolis, 10/8/23 (L)

THREE TOUCHDOWNS RUSHING

By Titans-Derrick Henry (3) vs. Buffalo, 10/18/21 (W)

By Opponents—Corey Dillon (4) at Cincinnati, 12/4/97 (L)

TWO TOUCHDOWNS RUSHING

By Titans—Derrick Henry (2) at Miami, 12/11/23 (W)

By Opponents—Raheem Mostert (2), at Miami, 12/11/23 (W)

INDIVIDUAL PASSING

400 YARDS PASSING

By Titans-Ryan Fitzpatrick (402 yards) vs. Arizona, 12/15/13 (L)

By Opponents—Patrick Mahomes (446 yards), at Kansas City, 11/6/22 (L)

300 YARDS PASSING

By Titans-Will Levis (327 yards) at Miami, 12/11/23 (W)

By Opponents—Gardner Minshew II (312 yards), vs. Indianapolis, 12/3/23 (L)

CONSECUTIVE 300-YARD PASSING GAMES

By Titans-Matt Hasselbeck vs. Baltimore (358 yards), 9/18/11 (W), vs. Denver (311 yards), 9/25/11 (W)

FIVE TOUCHDOWN PASSES

By Titans-Steve McNair vs. Jacksonville, 12/26/99 (W)

By Opponents-Blake Bortles vs. Jacksonville, 12/6/15 (W)

FOUR TOUCHDOWN PASSES

By Titans—Will Levis vs. Atlanta, 10/29/23 (W)

By Opponents—Josh Allen, at Buffalo, 9/19/22

50 OR MORE PASS ATTEMPTS

By Titans—Ryan Tannehill (52 att) vs. Houston, 11/21/21 (L)

By Opponents-Patrick Mahomes (68), at Kansas City, 11/6/22 (L)

40 OR MORE PASS ATTEMPTS

By Titans—Ryan Tannehill (52 att) vs. Houston,

By Opponents-Gardner Minshew II (42), vs. Indianapolis, 12/3/23 (L)

30 OR MORE COMPLETIONS

By Titans-Ryan Tannehill (35 comp) vs. Houston, 11/21/21 (L)

By Opponents—Trevor Lawrence (30 comp), vs. Jacksonville, 12/11/22 (L)

NO SACKS ALLOWED

By Titans—vs. Buffalo, 10/18/21 (W)

By Opponents—at Pittsburgh, 11/2/23 (L)

COMPLETION OF 80 OR MORE YARDS

By Titans-Ryan Tannehill (91 yards) at Oakland, 12/8/19 (W)

By Opponents—Jared Goff (80 yards), vs. Los Angeles Rams, 12/24/17 (L)

COMPLETION OF 50 OR MORE YARDS

By Titans-Will Levis (61 yards) vs. Atlanta, 10/29/23 (W)

By Opponents—Gardner Minshew II (55 yards), vs. Indianapolis, 12/3/23 (L)

INDIVIDUAL RECEIVING

200 YARDS RECEIVING

By Titans-Kenny Britt (225 yards) vs. Philadelphia, 10/24/10 (W)

By Opponents—DeAndre Hopkins (238 yards) at Houston, 11/30/14 (L)

150 YARDS RECEIVING

By Titans-A.J. Brown (155 yards) at Indianapolis, 10/31/21 (W)

By Opponents—Evan Engram (162 yards), vs. Jacksonville, 12/11/22 (L)

100 YARDS RECEIVING

By Titans-DeAndre Hopkins (124 yards) at Miami, 12/11/23 (W)

By Opponents—Michael Pittman Jr. (105 vards) and Alec Pierce (100 yards), vs. Indianapolis, 12/3/23 (L)

CONSECUTIVE 100-YARD RECEIVING GAMES

By Titans-A.J. Brown vs. Kansas City (133 yards), 10/24/21 (W), at Indianapolis (155 yards), 10/31/21 (W)

10 OR MORE RECEPTIONS

By Titans-A.J. Brown (11 rec.) vs. San Francisco, 12/23/21 (W)

By Opponents-Michael Pittman Jr. (11 rec.), vs. Indianapolis, 12/3/23 (L)

TennesseeTitans.com/Media

REGULAR SEASON: THE LAST TIME THE TENNESSEE TITANS ...

RECEPTION OF 80 OR MORE YARDS

By Titans—A.J. Brown (91 yards) at Oakland, 12/8/19 (W)

By Opponents—Todd Gurley (80 yards), vs. Los Angeles Rams, 12/24/17 (L)

RECEPTION OF 50 OR MORE YARDS

By Titans—DeAndre Hopkins (61 yards) vs. Atlanta, 10/29/23 (W)

By Opponents—Alec Pierce (55 yards), vs. Indianapolis, 12/3/23 (L)

THREE TOUCHDOWN RECEPTIONS

By Titans—DeAndre Hopkins vs. Atlanta, 10/29/23 (W)

By Opponents—Stefon Diggs, at Buffalo, 9/19/22 (L)

TWO TOUCHDOWN RECEPTIONS

By Titans—DeAndre Hopkins (3) vs. Atlanta, 10/29/23 (W)

By Opponents—Calvin Ridley (2), at Jacksonville, 11/19/23 (L)

COMBINED OFFENSIVE PERFORMANCES BY TEAMMATES

100-YARD RUSHER AND 100-YARD RECEIVER IN A GAME

By Titans—Derrick Henry (101 rush.) and DeAndre Hopkins (128 rec.) DeAndre Hopkins vs. Atlanta, 10/29/23 (W)

By Opponents—AJ Dillon (124 rush.) and Davante Adams (142 rec.), at Green Bay, 12/27/20 (L)

By One Player (Opponent)—Todd Gurley (118 rush. and 158 receiving), vs. Los Angeles Rams, 12/24/17 (L)

100-YARD RUSHER, 100-YARD RECEIVER AND 300-YARD PASSER IN A GAME

By Titans—Derrick Henry (182 rush.), Julio Jones (128 rec.) and Ryan Tannehill (347 pass.) at Seattle, 9/19/21 (W)

By Opponents—Todd Gurley (118 rush. and 158 rec.) and Jared Goff (301 pass.), vs. Los Angeles Rams, 12/24/17 (L)

300-YARD PASSER AND 100-YARD RECEIVER IN A GAME

By Titans—Will Levis (327 pass.) and DeAndre Hopkins (124 rec.) at Miami, 12/11/23 (W)

By Opponents—Gardner Minshew II (312 pass.), Michael Pittman Jr. (105 rec.) and Alec Pierce (100 rec.), vs. Indianapolis, 12/3/23 (L)

100-YARD RUSHER AND 300-YARD PASSER IN A GAME

By Titans—Derrick Henry (182 rush.) and Ryan Tannehill (347 pass.) at Seattle, 9/19/21 (W)

By Opponents— Gardner Minshew II (339 pass.) and James Robinson (102 rush.), vs. Jacksonville, 9/20/20 (W)

TWO 100-YARD RUSHERS IN A GAME

By Titans—Dontrell Hilliard (131 yards) and D'Onta Foreman (109), at New England, 11/28/21 (L)

By Opponents—Arian Foster (115 yards) and Ben Tate (104 yards) vs. Houston, 10/23/11 (L)

TWO 100-YARD RECEIVERS IN A GAME

By Titans—Justin Hunter (109 yards) and Kendall Wright (103 yards) at Oakland, 11/24/13 (W)

By Opponents—Michael Pittman Jr. (105 rec.) and Alec Pierce (100 rec.), vs. Indianapolis, 12/3/23 (L)

INDIVIDUAL DEFENSE

INTERCEPTION RETURNED FOR TOUCHDOWN

By Titans—Elijah Molden (44 yards) vs. Houston, 12/17/23 (L)

By Opponents—Zach Sieler (5 yards), at Miami, 12/11/23 (W)

FUMBLE RETURNED FOR TOUCHDOWN

By Titans—Kevin Byard (30 yards) at Jacksonville, 10/10/21 (W)

By Opponents—Josh Allen (37 yards) at Jacksonville, 1/7/23 (L)

SAFETY SCORED

By Titans—Browns quarterback Baker Mayfield sacked in end zone by Cameron Wake, at Cleveland, 9/8/19 (W)

By Opponents—Ryan Tannehill sacked in end zone by Romeo Okwara vs. Detroit, 12/20/20 (W)

THREE INTERCEPTIONS

By Titans—Kevin Byard (3) at Cleveland, 10/22/17 (W)

By Opponents—Glover Quin (3) at Houston, 11/28/10 (L)

TWO INTERCEPTIONS

By Titans—Kevin Byard (2) vs. Dallas, 12/29/22 (L)

By Opponents—Desmond King (2), vs. Houston, 11/21/21 (L)

THREE SACKS

By Titans—Harold Landry III (3.0) at Miami, 12/11/23 (W)

By Opponents—Myles Garrett (3.5), at Cleveland, 9/24/23 (L)

POSTSEASON: THE LAST TIME THE TENNESSEE TITANS ...

GAMES WON (PLAYOFFS)

WON BY SCORING IN THE LAST TWO MINUTES OF REGULATION

By Titans—Gary Anderson 46-yard field goal with 0:29 remaining, at Baltimore, 1/3/04 (W)

By Opponents—Evan McPherson 52-yard field goal with 0:00 remaining, vs. Cincinnati, 1/22/22 (L)

WON OVERTIME GAME

By Titans—Tennessee 34, vs. Pittsburgh 31, 1/11/03 (W)

By Opponents—at Buffalo 41, Houston 38, 1/3/93 (L)

WON BY 20 OR MORE POINTS

By Titans/Oilers—Never Happened

By Opponents—at New England 35, Tennessee 14, 1/13/18 (L)

WON BY SHUTOUT

By Titans/Oilers—Never Happened

By Opponents—Never Happened

TEAM SCORING (PLAYOFFS)

SCORED 50 POINTS

By Titans/Oilers—Never Happened

By Opponents—at Oakland 56, Houston 7, 12/21/69 (L)

SCORED 40 POINTS

By Titans/Oilers—Never Happened

By Opponents—at Oakland 41, Tennessee 24, 1/19/03 (L)

SCORED 20 POINTS IN A QUARTER

By Titans—Never in Titans era (since 1999)

By Oilers—21 points in second quarter, at Buffalo, 1/3/93 (L)

By Opponents—21 points in second quarter, at New England, 1/13/18 (L)

SCORED 30 POINTS IN A HALF

By Titans/Oilers—Never Happened

By Opponents—35 points in second half, at Buffalo, 1/3/93 (L)

SCORED TOUCHDOWNS ON OFFENSE. DEFENSE AND SPECIAL TEAMS

By Titans/Oilers—Never Happened

By Opponents—Never Happened

SCORED A TOUCHDOWN ON FIRST OFFENSIVE POSSESSION

By Titans—Anthony Firkser 12-yard pass from Ryan Tannehill, at New England, 1/4/20 (W)

By Opponents—Bethel Johnson 41-yard pass from Tom Brady, at New England, 1/10/04 (L)

TEAM YARDAGE TOTALS (PLAYOFFS)

500 TOTAL NET YARDS

By Titans/Oilers—Never Happened

By Opponents—at Baltimore (530 yards), 1/11/20 (W)

400 TOTAL NET YARDS

By Titans—vs. Pittsburgh (430 yards), 1/11/03

By Opponents—vs Baltimore (401 yards), 1/10/21 (L)



POSTSEASON: THE LAST TIME THE TENNESSEE TITANS ...

TEAM DEFENSE (PLAYOFFS)

HELD OPPONENT WITHOUT A TOUCHDOWN

By Titans—Never in Titans era (since 1999)

By Oilers—Houston 10, at San Diego 3, 12/24/61 (W)

By Opponents—at San Diego 17, Tennessee 6, 1/6/08 (L)

HELD OPPONENT TO 200 OR FEWER NET YARDS OF OFFENSE

By Titans—vs. Baltimore (134 net yards), 1/7/01 (L)

By Opponents—vs. Buffalo (194 net yards), 1/8/00 (W)

HELD OPPONENT TO 50 OR FEWER YARDS RUSHING

By Titans—vs. Baltimore (50 yards), 1/10/09 (L) By Opponents—vs. Kansas City (39 yards), 1/16/94 (L)

HELD OPPONENT TO 100 OR FEWER NET YARDS PASSING

By Titans—vs. Buffalo (97 net yards), 1/8/00 (W)

By Opponents—at Baltimore (83 net yards), 1/11/20 (W)

SEVEN OR MORE SACKS BY TEAM

By Titans/Oilers—vs. Cincinnati (9 sacks), 1/22/22 (L)

By Opponents—at New England (8 sacks), 1/13/18 (L)

SPECIAL TEAMS (PLAYOFFS)

KICKOFF RETURNED FOR TOUCHDOWN

By Titans—Derrick Mason (80 yards) at Jacksonville, 1/23/00 (W)

By Opponents—Never Happened

RETURNED OPENING KICKOFF FOR TOUCHDOWN

By Titans/Oilers—Never Happened

By Opponents—Never Happened

PUNT RETURNED FOR TOUCHDOWN

By Titans/Oilers—Never Happened

By Opponents—Never Happened

FIELD GOAL BLOCKED

By Titans/Oilers—Never Happened

By Opponents—Richard Seymour at New England (Gary Anderson), 1/10/04 (L)

FIELD GOAL BLOCKED, RETURNED FOR TD

By Titans/Oilers—Never Happened

By Opponents—Anthony Mitchell (90 yards) vs. Baltimore (Al Del Greco's FG blocked by Keith Washington), 1/7/01 (L)

PUNT BLOCKED

By Titans—Chris Coleman vs. Baltimore (Kyle Richardson, twice), 1/7/01 (L)

By Opponents—Jerry Olsavsky vs. Pittsburgh (Greg Montgomery), 12/31/89 (L)

PUNT BLOCKED AND RETURNED FOR TD

By Titans/Oilers—Never Happened

By Opponents—Never Happened

FIVE FIELD GOALS

By Titans/Oilers—Never Happened

By Opponents—Never Happened

FOUR FIELD GOALS

By Titans—Al Del Greco at Indianapolis, 1/16/00 (W)

By Opponents—Evan McPherson, vs Cincinnati, 1/22/22 (L)

THREE FIELD GOALS

By Titans—Al Del Greco (4) at Indianapolis, 1/16/00 (W)

By Opponents—Evan McPherson (4), vs. Cincinnati, 1/22/22 (L)

MISSED PAT (KICK)

By Titans/Oilers—Never Happened

By Opponents—David Treadwell (Wide Left) at Denver, 1/4/92 (L)

TWO-POINT CONVERSIONS (PLAYOFFS)

TWO-POINT CONVERSION MADE

By Titans/Oilers—Never Happened

By Opponents—Plaxico Burress (pass from Hines Ward) vs. Pittsburgh, 1/11/03 (W)

TWO-POINT CONVERSION FAILED

By Titans—vs. Cincinnati (run failed), 1/22/22 (L)

By Opponents—at Baltimore (pass failed), 1/11/20 (W)

INDIVIDUAL OFFENSIVE PERFORMANCES (PLAYOFFS)

INDIVIDUAL WITH 200 SCRIMMAGE YARDS

By Titans—Derrick Henry (202 yards) at Baltimore, 1/11/20 (W)

By Opponents—Never Happened

RUSHING TOUCHDOWN AND RECEIVING TOUCHDOWN

By Titans—Never in Titans era (since 1999)

By Oilers—Allen Pinkett at Cleveland, 12/24/88 (W)

By Opponents—James White at New England, 1/13/18 (L)

RUSHING TOUCHDOWN AND PASSING TOUCHDOWN

By Titans—Ryan Tannehill at Baltimore, 1/11/20 (W)

By Opponents—Patrick Mahomes at Kansas City, 1/19/20 (L)

INDIVIDUAL RUSHING (PLAYOFFS)

200 YARDS RUSHING

By Titans/Oilers—Never Happened

By Opponents—Never Happened

150 YARDS RUSHING

By Titans—Derrick Henry (195 yards) at Baltimore, 1/11/20 (W)

By Opponents—Paul Lowe (165 yards) vs. Los Angeles Chargers, 1/1/61 (W)

100 YARDS RUSHING

By Titans—Derrick Henry (195 yards) at Baltimore, 1/11/20 (W)

By Opponents—Lamar Jackson (136 yards), vs. Baltimore, 1/10/21 (L)

CONSECUTIVE 100-YARD RUSHING GAMES

By Titans—Derrick Henry at New England (182 yards), 1/4/20 (W), at Baltimore (195 yards), 1/11/20 (W)

30 OR MORE CARRIES

By Titans—Derrick Henry (30) at Baltimore, 1/11/20 (W)

By Opponents—Never Happened

RUSHING PLAY OF 80 OR MORE YARDS

By Titans/Oilers—Never Happened

By Opponents—Never Happened

RUSHING PLAY OF 50 OR MORE YARDS

By Titans—Derrick Henry (66 yards) at Baltimore, 1/11/20 (W)

By Opponents—Never Happened

THREE TOUCHDOWNS RUSHING

By Titans/Oilers—Never Happened

By Opponents—Never Happened

TWO TOUCHDOWNS RUSHING

By Titans—Steve McNair at Oakland, 1/19/03

By Opponents—Antowain Smith vs. Buffalo, 1/8/00 (W)

INDIVIDUAL PASSING (PLAYOFFS)

400 YARDS PASSING

By Titans/Oilers—Never Happened

By Opponents—Kurt Warner (414 yards) vs. St. Louis, 1/30/00 (L)

300 YARDS PASSING

By Titans—Steve McNair (338 yards) vs. Pittsburgh, 1/11/03 (W)

By Opponents—Joe Burrow (348 yards), vs. Cincinnati, 1/22/22 (L)

CONSECUTIVE 300-YARD PASSING GAMES Playoffs:

By Titans/Oilers—Never Happened

TEAM NOTES



POSTSEASON: THE LAST TIME THE TENNESSEE TITANS ...

FIVE TOUCHDOWN PASSES

By Titans/Oilers—Never Happened

By Opponents-Daryle Lamonica (6) at Oakland, 12/21/69 (L)

FOUR TOUCHDOWN PASSES

By Titans—Never in Titans era (since 1999)

By Oilers—Warren Moon at Buffalo. 1/3/93 (L)

By Opponents—Frank Reich at Buffalo. 1/3/93

50 OR MORE PASS ATTEMPTS

By Titans—Never in Titans era (since 1999)

By Oilers-Warren Moon (50 att) at Buffalo,

By Opponents-Lamar Jackson (59 att), at Baltimore, 1/11/20 (W)

40 OR MORE PASS ATTEMPTS

By Titans—Kerry Collins (42 att) vs. Baltimore, 1/10/09 (L)

By Opponents-Lamar Jackson (59 att), at Baltimore, 1/11/20 (W)

30 OR MORE COMPLETIONS

By Titans—Never in Titans era (since 1999)

By Oilers— Warren Moon (32 comp) vs. Kansas City, 1/16/94 (L)

By Opponents-Lamar Jackson (31 comp), at Baltimore, 1/11/20 (W)

NO SACKS ALLOWED

By Titans—at Baltimore, 1/3/04 (W)

By Opponents—at New England, 1/4/20 (W)

COMPLETION OF 80 OR MORE YARDS

By Titans/Oilers—Never Happened

By Opponents—Never Happened

COMPLETION OF 50 OR MORE YARDS

By Titans—Never in Titans era (since 1999)

By Oilers- Dan Pastorini (71 yards) at New England, 12/31/78 (L)

By Opponents-Joe Burrow (57 yards), vs. Cincinnati, 1/22/22 (L)

INDIVIDUAL RECEIVING (PLAYOFFS)

200 YARDS RECEIVING

By Titans/Oilers—Never Happened

By Opponents—Never Happened

150 YARDS RECEIVING

By Titans/Oilers—Never Happened

By Opponents—Isaac Bruce (162 yards) vs. St. Louis, 1/30/00 (L)

100 YARDS RECEIVING

By Titans-A.J. Brown (142 yards) vs. Cincinnati, 1/22/22 (L)

By Opponents—Ja'Marr Chase (109 yards), vs. Cincinnati, 1/22/22 (L)

CONSECUTIVE 100-YARD RECEIVING GAMES

By Titans—Never in Titans era (since 1999)

By Oilers—Ernest Givins at Denver (111 yards), 1/4/92 (L), at Buffalo (117 yards), 1/3/93 (L)

10 OR MORE RECEPTIONS

By Titans—Justin Gage (11 rec.) vs. Baltimore, 1/10/09 (L)

By Opponents—Danny Amendola (11 rec.) at New England, 1/13/18 (L)

RECEPTION OF 80 OR MORE YARDS

By Titans/Oilers—Never Happened

By Opponents—Never Happened

RECEPTION OF 50 OR MORE YARDS

By Titans—Never in Titans era (since 1999)

By Oilers-Ken Burrough (71 yards) at New England, 12/31/78 (L)

By Opponents-Ja'Marr Chase (57 yards), vs. Cincinnati, 1/22/22 (L)

THREE TOUCHDOWN RECEPTIONS

By Titans/Oilers—Never Happened

By Opponents—Andre Reed at Buffalo, 1/3/93

TWO TOUCHDOWN RECEPTIONS

By Titans/Oilers—Corey Davis at New England, 1/13/18 (L)

By Opponents-Tyreek Hill, at Kansas City, 1/19/20 (L)

COMBINED OFFENSIVE PERFORMANCES BY **TEAMMATES (PLAYOFFS)**

100-YARD RUSHER AND 100-YARD RECEIVER **IN A GAME**

By Titans/Oilers—Never Happened

By Opponents—Lamar Jackson (136 rush.) and Marquise Brown (109 rec.), vs. Baltimore, 1/10/21 (L)

100-YARD RUSHER, 100-YARD RECEIVER AND 300-YARD PASSER IN A GAME

By Titans/Oilers—Never Happened

By Opponents-Lamar Jackson (143 rush.), Lamar Jackson (365 pass.) and Marquis Brown (126 rec.), at Baltimore, 1/11/20 (W)

300-YARD PASSER AND 100-YARD RECEIVER IN **A GAME**

By Titans—Steve McNair (338 pass.) and Frank Wycheck (123 rec.) vs. Pittsburgh, 1/11/03 (W)

By Opponents-Joe Burrow (348 pass.) and Ja'Marr Chase (109 rec.), vs. Cincinnati, 1/22/22

100-YARD RUSHER AND 300-YARD PASSER IN A GAME

By Titans/Oilers—Never Happened

By Opponents-Lamar Jackson (143 rush. and 365 pass.), at Baltimore, 1/11/20 (W)

TWO 100-YARD RUSHERS IN A GAME

By Titans/Oilers—Never Happened

By Opponents—Hewritt Dixon (144 yards) and Pete Banaszak (116 yards) at Oakland, 12/31/67

TWO 100-YARD RECEIVERS IN A GAME

By Titans—Never in Titans era (since 1999)

By Oilers-Mike Barber (112 yards) and Ken Burrough (103 yards) at Miami, 12/24/78 (W)

By Opponents—Chris Chambers (121 yards) and Vincent Jackson (114 yards) at San Diego, 1/6/08 (L)

INDIVIDUAL DEFENSE (PLAYOFFS)

INTERCEPTION RETURNED FOR TOUCHDOWN

By Titans-Logan Ryan (9 yards) at New England, 1/4/20 (W)

By Opponents-Will Demps (56 yards), at Baltimore, 1/3/04 (W)

FUMBLE RETURNED FOR TOUCHDOWN

By Titans/Oilers—Never Happened

By Opponents—Never Happened

SAFETY SCORED

By Titans—Josh Evans and Jason Fisk (sacked Mark Brunell), at Jacksonville, 1/23/00 (W)

By Opponents-Dan Pastorini ran out of the End Zone, at Miami, 12/24/78 (W)

THREE INTERCEPTIONS

By Titans—Never in Titans era (since 1999)

By Oilers—Vernon Perry (4*) at San Diego, 12/29/79 (W)

By Opponents—Never Happened

TWO INTERCEPTIONS

By Titans—Never in Titans era (since 1999)

By Oilers—Bubba McDowell vs. N.Y. Jets, 12/29/91 (W)

By Opponents-Johnny Robinson vs. Dallas Texans, 12/23/62 (L)

THREE SACKS

By Titans—Jeffery Simmons vs. Cincinnati, 1/22/22 (L)

By Opponents-Willie McGinest at New England, 1/10/04 (L)

LAST TIME IN A SEASON THE TITANS ...

TEAM OFFENSE

Ranked 1st in Overall Offense — 1990

TennesseeTitans.com/Media

Ranked 1st in Rushing Offense — 1967 (AFL)

 ${\bf Ranked~1st~in~Passing~Offense} - 1992$

TEAM DEFENSE

Ranked 1st in Overall Defense — 2000

Ranked 1st in Rushing Defense - 2022

Ranked 1st in Passing Defense — 2000

GAMES WON (REGULAR SEASON)

10 Wins — 2021 (12-5)

11 Wins — 2021 (12-5)

12 Wins — 2021 (12-5) **13 Wins** — 2008 (13-3)

ADVANCED IN PLAYOFFS

Wild Card Round — 2021

Divisional Round — 2021

Conference Championship — 2019

Super Bowl — 1999

RUSHING

1,000 Yards — **Derrick Henry** (1,538), 2022

1,500 Yards — Derrick Henry (1,538), 2022 **2,000 Yards** — Derrick Henry (2,027), 2020

300 Attempts — Derrick Henry (349), 2022

400 Attempts — Eddie George (403), 2000

10 Touchdowns — Derrick Henry (11), 2023

15 Touchdowns — Derrick Henry (17), 2020

PASSING

3,000 Yards — Ryan Tannehill (3,734), 2021

3,500 Yards — Ryan Tannehill (3,734), 2021

4,000 Yards — Warren Moon (4,690), 1991

400 Attempts — Ryan Tannehill (531), 2021 **500 Attempts — Ryan Tannehill** (531), 2021

600 Attempts — Warren Moon (655), 1991

20 Touchdowns — Ryan Tannehill (21), 2021

30 Touchdowns — Ryan Tannehill (33), 2020

90.0 Passer Rating — Ryan Tannehill (94.6), 2022

100.0 Passer Rating — Ryan Tannehill (106.5), 2020

RECEIVING

80 Receptions — Delanie Walker (94), 2015

90 Receptions — Delanie Walker (94), 2015

100 Receptions — Haywood Jeffires (100), 1991

1,000 Yards — A.J. Brown (1,075), 2020

1,500 Yards — Charlie Hennigan (1,546), 1964

10 Touchdowns — A.J. Brown (11), 2020

15 Touchdowns — Bill Groman (17), 1961

SCORING

100 Points — Nick Folk (108), 2023

110 Points — Randy Bullock (120), 2021

120 Points — Randy Bullock (120), 2021

130 Points — Ryan Succop (136), 2017

30 Field Goals — Ryan Succop (35), 2017 35 Field Goals — Ryan Succop (35), 2017

10 Touchdowns — Derrick Henry (11), 2023

15 Touchdowns — Derrick Henry (17), 2020

DEFENSE

7 Interceptions — Kevin Byard (8), 2017

8 Interceptions — Kevin Byard (8), 2017

9 Interceptions — Mike Reinfeldt (12), 1979

10 Interceptions — Mike Reinfeldt (12), 1979

10 Sacks — Denico Autry (11.5), 2023 12 Sacks — Harold Landry III (12), 2021 14 Sacks — Jevon Kearse (14.5), 1999

150 Tackles — Wesley Woodyard (172), 2017

175 Tackles — Keith Bulluck (180), 2002

200 Tackles — Gregg Bingham (212), 1980

TITANS RECORDS AT A GLANCE

Team record holders in major statistical categories

SCORING

Points (Game) — 30 by Billy Cannon (5 TDs) at N.Y. Titans, 12/10/61

Points (Season) — 136 by Al Del Greco, 1998; by Ryan Succop, 2017

Points (Career) — 1,060 by Al Del Greco, 1991-00

Touchdowns (Game) — 5 by Billy Cannon at N.Y. Titans, 12/10/61

Touchdowns (Season) — 19 by Earl Campbell, 1979

Touchdowns (Career) — 92 by Derrick Henry, 2016-23

Field Goals (Game) — 8 by Rob Bironas at Hou., 10/21/07

Field Goals (Season) — 36 by Al Del Greco, 1998

Field Goals (Career) — 246 by Al Del Greco, 1991-00

RUSHING

Rushing Yards (Game) — 250 by Derrick Henry at Hou., 1/3/21

Rushing Yards (Season) — 2,027 by Derrick Henry, 2020

Rushing Yards (Career) — 10,009 by Eddie George, 1996-03

Rushing Touchdowns (Game) — 4 by Earl Campbell vs. Mia., 11/20/78;

Lorenzo White vs. Cle., 12/9/90; Derrick Henry vs. Jax, 12/6/18

Rushing Touchdowns (Season) — 19 by Earl Campbell, 1979

Rushing Touchdowns (Career) — 89 by Derrick Henry, 2016-23

PASSING

Passing Yards (Game) — 527 by Warren Moon at K.C., 12/16/90

Passing Yards (Season) — 4,690 by Warren Moon, 1991

Passing Yards (Career) — 33,685 by Warren Moon, 1984-93

Passing Touchdowns (Game) — 7 by George Blanda vs. N.Y. Titans, 11/19/61

Passing Touchdowns (Season) — 36 by George Blanda, 1961

Passing Touchdowns (Career) — 196 by Warren Moon, 1984-93

Passer Rating (Game) — 158.3 by Chris Chandler at Cin., 9/24/95

Passer Rating (Season) — 117.5 by Ryan Tannehill, 2019 Passer Rating (Career) — 97.8 by Ryan Tannehill, 2019-23

RECEIVING

Receptions (Game) — 13 (three times, last by Drew Bennett at Oak., (12/19/04)

Receptions (Season) — 101 by Charlie Hennigan, 1964

Receptions (Career) — 542 by Ernest Givins, 1986-94

Receiving Yards (Game) — 272 by Charlie Hennigan at Bos., 10/13/61

Receiving Yards (Season) — 1,746 by Charlie Hennigan, 1961

Receiving Yards (Career) — 7,935 by Ernest Givins, 1986-94 Receiving Touchdowns (Game) — 3 (18 times, last by DeAndre

Hopkins vs. Atl., 10/29/23)

Receiving Touchdowns (Season) — 17 by Bill Groman, 1961

Receiving Touchdowns (Career) — 51 by Charlie Hennigan, 1960-66

PUNTING

Punts (Game) — 11 (twice by Rich Camarillo, last at Pit., 12/3/95)

Punts (Season) — 96 by Rich Camarillo, 1994

Punts (Career) — 923 by Brett Kern, 2009-21

PUNT RETURNS

Punt Return Yards (Game) — 160 by Darius Reynaud vs. Jax., 12/30/12

Punt Return Average (Season) — 15.4 by Billy Johnson, 1977

Punt Return Average (Career) — 13.2 by Billy Johnson, 1974-80

KICKOFF RETURNS

Kickoff Return Yards (Game) — 240 by Bobby Jancik at Oak.,

Kickoff Return Average (Season) — 31.7 by Darius Jennings, 2018 Kickoff Return Average (Career) — 26.5 by Bobby Jancik, 1962-67

INTERCEPTIONS

Interceptions (Game) — 3 (nine times, last by Kevin Byard at Cle., 10/22/17)

Interceptions (Season) — 12 by Freddy Glick, 1963; by Mike Reinfeldt, 1979

Interceptions (Career) — 45 by Jim Norton, 1960-68

SACKS

Sacks (Game) — 4 (five times, last by William Fuller vs. Pit., 11/28/93)

Sacks (Season) — 17 by Elvin Bethea, 1973

Sacks (Career) — 105 by Elvin Bethea, 1968-83

TennesseeTitans.com/Media

			1	ENI	NESS	SEE.	ΠΤΑ	NS :	2023	3 PA	RTIC	PA	TIO	N CI	HAR	T					
	9/10	9/17	9/24	10/1	10/8	10/15	10/29	11/2	11/12	1	11/26	12/3	12/11	12/17		12/31	1/6-7		Season		
Player	@NO	LAC	@Cle	Cin	@Ind	Bal	Atl	@Pit	@TB	@Jax	Car	Ind	@Mia	Hou	Sea	@Hou	Jax	GP	GS	DNP	<u>IA</u>
Al-Shaair, Azeez	LB DL	LB DL	LB P	LB DL	LB DL	LB DL	LB DL	LB DL	LB DL	LB P	LB DL	ILB DL	ILB DL	ILB DL	LB DL			15 15	15 13	0	0
Autry, Denico Avery, Tre	IA	P	P	P	P	P	P	P	P	P	P	P	CB	P	CB			14	2	0	1
Blacklock, Ross	X	X	X	X	X	X	X	X	X	PS	Р	PS	PS	PS	PS			1	0	0	0
Bohanna, Quinton	Χ	Х	Χ	X	X	X	X	Χ	X	X	X	Χ	X	DL	Р			1	1	0	0
Brewer, Aaron	С	С	С	С	С	С	С	С	С	С	С	С	С	С	С			14	14	0	0
Brown, Mike	Р	Р	Р	IR	IR	IR	IR	IR	IR	Р	Р	Р	IA	IA	S			7	1	0	2
Brown, Shakel	IR	IR	IR	IR	IR	IR	IR	IR	IR	IR	IR	IR	IR	IR	IR			0	0	0	0
Brunskill, Daniel Burks, Treylon	RG WR	RG WR	RG WR	RG IA	RG IA	RG IA	RG WR	RG WR	IA IA	RG IA	RG IA	RG P	RG WR	RG WR	IA WR			13	13 8	0	2 6
Byard, Kevin	S	S	S	S	S	S	X	X	X	X	X	X	X	X	X			5	<u>o</u>	0	0
Campbell, Chance	PS	PS	P	P	P	P	X	PS	DNP	IR	IR	IR	IR	IR	IR			4	0	1	0
Carter, Shyheim	PS	PS	PS	Р	PS	P	Χ	PS	PS	PS	PS	PS	PS	PS	Р			2	0	0	0
Chestnut, Julius	Р	Р	Р	IR	IR	IR	IR	IR	IR	IR	IR	IR	IR	IR	IR			3	0	0	0
Coburn, Keondre	X	X	X	X	X	X	X	X	X	X	X	X	X	Р	P			2	0	0	0
Cox, Morgan	Р	Р	Р	P	Р	Р	P	P	Р	Р	Р	P	Р	P	Р			15	0	0	0
Cruikshank, Dane Davidson, Marlon	X	X	X	PS X	P X	P X	PS PS	PS PS	X PS	X PS	X PS	X PS	X P	X	X DT			2 3	0 1	0	0
Dillard, Andre	LT	LT	LT	LT	LT	LT	Р	LT	LT	IA	Р	Р	P	P	Р			14	8	0	1
Domann, JoJo	X	X	X	X	X	X	X	X	X	X	X	X	Р	P	P			3	0	0	0
Dowell, Colton	IA	IA	IA	Р	Р	Р	IA	IA	IA	Р	Р	Р	Р	Р	Р			9	0	0	6
Duncan, Jaelyn	IA	Р	IA	IA	IA	IA	IA	Р	Р	Р	LT	LT	LT	LT	LT			9	5	0	6
Dwumfour, Michael	PS	PS	Χ	Χ	Χ	X	Χ	Χ	X	X	X	Χ	X	Х	Χ			0	0	0	0
Edmunds, Terrell	X	X	X	X	Х	X	Р	S	Р	Р	IA	IA	Р	Р	Р			7	1	0	2
Empey, James	PUP	PUP	PUP	X PUP	PUP	PUP	X PUP	X PUP	X PUP	PUP	X PUP	X PUP	X PUP	PUP	PS PUP			0	0	0	0
Farley, Caleb Folk, Nick	PUP	PUP	PUP	PUP	PUP	PUP	PUP	PUP	PUP	PUP	PUP	PUP	PUP	PUP	PUP			15	0	0	0
Fulton, Kristian	СВ	ΙA	СВ	CB	СВ	СВ	СВ	CB	СВ	СВ	CB	CB	ΙA	IR	İR			11	11	0	2
Garror, Eric	PS	Р	PS	PS	PS	PS	DB	Р	Р	Р	Р	Р	Р	Р	DB			10	2	0	0
Gibbens, Jack	LB	LB	LB	LB	LB	LB	LB	LB	LB	Р	LB	LB	ILB	ILB	IR			14	13	0	0
Gifford, Luke	Р	Р	OLB	IA	IA	IA	Р	Р	Р	Р	Р	Р	Р	P	IR			11	1	0	3
Gipson, Trevis	Р	IA	IA	Р	Р	P	P	Р	Р	IA	IA	IA	IA	IA	Р			8	0	0	7
Gowan, Tay Harrison, Tre'Shaun	X PS	X PS	X PS	X PS	X PS	PS PS	PS PS	PS PS	PS PS	PS PS	PS PS	PS PS	PS PS	PS PS	P PS			1 0	0	0	0
Haskins, Hassan	EX	EX	IR	IR	IR	IR	IR	IR	IR	IR	IR	IR	IR	IR	IR			0	0	0	0
Henry, Derrick	RB	RB	RB	RB	RB	RB	RB	RB	RB	RB	RB	RB	RB	RB	RB			15	15	0	0
Hooker, Amani	S	IA	S	S	S	S	S	S	S	S	S	S	S	S	IR			13	13	0	1
Hopkins, DeAndre	WR	WR	WR	WR	WR	WR	WR	WR	WR	WR	WR	WR	WR	WR	WR			15	15	0	0
Hubbard, Chris	RT	RT	RT	RT	RT	RT	RT	IA	RT	RT	IR	IR	IR	IR	IR			9	9	0	1
Jackson, Kearis	<u>Р</u> Р	P P	IR P	IR P	IR P	IR	<u>IR</u>	IR P	IR P	IR v	IR DC	IR	IR_	IR	IR			2	0	0	0
Jackson, Matthew Johnson, Jaleel	X	X	P	PS PS	P	P P	P P	IA	P P	X	PS X	PS P	PS P	PS DT	PS DT			9	0 2	0	0 1
Jones, Joe	X	X	X	Х	X	X	P	PS	PS	P	P	P	IR	IR	IR			4	0	0	0
Jones, Naquan	Р	P	P	P	Р	NT	P	Р	X	X	X	X	X	X	X			8	1	0	0
Kendall, Anthony	Р	Р	Р	Р	Р	Р	Р	Р	Р	Р	Р	Р	Р	Р	Р			15	0	0	0
Key, Arden	Р	Р	OLB	Р	Р	Р	OLB	OLB	Р	OLB	Р	OLB	OLB	Р	OLB			15	7	0	0
Kinsey, Mason	PS	PS	Р	Р	PS	PS	PS	PS	PS	PS	PS	PS	PS	P	Р			4	0	0	0
Landry III, Harold Levin, Corey	OLB DNP	OLB P	P P	OLB P	OLB P	OLB P	P P	P P	OLB P	OLB P	OLB P	P P	P P	OLB P	P P			15 14	9 0	0 1	0
Levis, Will	IA	IA	IA	IA	ΙA	IA	QB	QB	QB	QB	QB	QB	QB	QB	IA			8	8	0	7
Mack, Alizé	IR	X	X	X	X	X	X	X	X	X	X	X	X	X	X			0	0	0	0
Marsh, Armani	PS	PS	PS	PS	PS	Χ	Χ	Χ	X	Х	X	Χ	X	Х	Χ			0	0	0	0
McCreary, Roger	Р	CB	Р	CB	CB	CB	IA	IA	CB	СВ	Р	CB	CB	СВ	CB			13	10	0	2
McLendon Jr., TK	PS	PS	PS	PS	PS	PS	PS	PS	Р	Р	DE	P	Р	DE	IA			5	1	0	1
Molden, Elijah Moore, Chris	<u>Р</u> Р	S P	<u>Р</u> Р	IA WR	P	IA	S P	DB P	S P	DB P	P WR	P	<u>Р</u> Р	P P	S P			13 15	<u>6</u> 5	0	
Murphy, Caleb	ΙA	IA	IA	P	WR IA	WR IA	IA	ΙA	IA	IA	IA	WR IA	IA	IA	P			2	0	0	13
Murphy-Bunting, Sear		CB	CB	СВ	CB	CB	CB	CB	ΙA	IA	CB	CB	CB	CB	ΙA			12	12	0	3
Murray, Justin	P	PS	P	P	P	X	X	X	X	X	X	X	X	X	X			4	0	0	0
Newman, Xavier	DNP	LG	Р	Р	X	X	X	Χ	Χ	X	X	Χ	X	X	Χ			3	1	1	0
Odukoya, Thomas	PS	PS	PS	PS	PS	PS	PS	PS	PS	PS	PS	PS	PS	PS	PS			0	0	0	0
Ojukwu, John	PS	PS	PS	PS	PS	PS	PS	PS	PS	PS	PS	PS	PS	PS	TE			1	1	0	0
Okonkwo, Chig	TE	TE PS	TE PS	P PS	TE PS	P PS	TE X	TE X	TE	P X	P	TE	P X	TE X	TE			15 0	10 0	0	0
Patrick, Jacques Peevy, Jayden	X IA	P	PS	PS	PS	X	X	X	X X	X	X X	X X	X	X	X			1	0	0	1
Peko, Kyle	DT	DT	DT	P	DT	DE	DT	DT	DT	DT	P	P	DT	IR	- IR			13	10	0	0
Petit-Frere, Nicholas	SUS	SUS	SUS	SUS	EX	Р	LT	RT	IR	IR	IR	IR	IR	IR	IR			3	2	0	0
Philips, Kyle	IR	IR	IR	IR	Р	Р	Р	Р	Р	Р	Р	IA	Р	IA	IA			8	0	0	3
Rader, Kevin	PS	PS	PS	Р	Р	Р	Р	Р	Р	Р	Р	Р	Р	Р	Р			12	0	0	0
Radunz, Dillon	IA	P	LG	LG	P	P	P	P	RG	LT	RT	RT	RT	RT	RT			14	9	0	1
Reese IV, Otis	Р	P	Х	PS	PS	PS	PS	PS	IR B	PS	PS	PS	P	P	LB			5	1	0	0
Rice, Monty Roos, Jordan	P PS	P X	P X	P X	P X	P X	P X	P X	P X	P X	P X	P X	X X	X	X PS			12 0	0	0	0
Rupcich, Andrew	PS	PS	PS	PS	PS	PS	PS	PS	P	P	PS	PS	PS	PS	RG			3	1	0	0
Rush, Thomas	PS	PS	PS	PS	PS	PS	PS	PS	PS	PS	PS	PS	PS	PS	PS			0	0	0	0
						I								1				I			



TENNESSEE TITANS 2023 PARTICIPATION CHART 9/17 9/24 9/10 10/1 10/8 **Season Totals** LAC @Cle Cin @Ind Bal Atl @Pit @TB @Jax Car Ind @Mia Hou @Hou Jax GP GS DNP Plaver @NO Sea IΑ Shelvin, Tyler IR 0 0 0 0 Simmons, Jeffery DT IΑ IΑ IR 12 12 0 2 DT Simmons, Lachavious Χ Χ Χ Χ PS PS PS PS PS PS PS 0 0 0 0 Х Х Х Х IΑ LG LG 1 G LG LG LG LG LG Skoronski, Peter LG IΑ IΑ LG LG LG 12 12 0 3 Smith, Shi PS PS PS PS PS PS PS PS 0 0 Spears, Tyjae Р Р Р Ρ Ρ Ρ Ρ Р Ρ Ρ Р Ρ Ρ 15 0 0 Ρ Р 0 Χ Р IR IR Х Stallworth, Taylor Χ Х Х Χ IR Х Х Χ Χ Χ 1 0 O 0 Stonehouse, Ryan Ρ Ρ Ρ Ρ Ρ Ρ Ρ Ρ Ρ Р IR IR IR 12 0 0 0 ΩB ΩB ΩB ΩB ΩB IΑ Р DNP 8 ΩB IΑ IA DNP DNP DNP ΩB 7 3 Tannehill, Rvan 4 Tart, Teair NT Р Р NT NT NT NT NT NT IΑ NT NT 11 9 2 Thompson, Josh Χ PS PS PS PS PS PS 0 0 0 0 X Х X Х PS Х Х Р Р X Х Х Р Р Р 5 Throckmorton, Calvin Х Χ X X X X IΑ n 0 1 Vildor, Kindle DNP IΑ DNP Ρ Χ Χ Χ Χ Х Χ X Χ Χ Х 2 0 Wallace, K'Von Χ Χ S S S S S 8 0 Χ Х Х Х IΑ 5 1 Wallow, Garret Х Χ Х Х Х Χ Х Р 0 O 0 Ward, Jonathan Χ Χ Χ Х Х Χ Ρ Ρ Χ PS PS Ρ Ρ Р 6 0 0 0 Р Ρ Р Р Р Р Р Р Р Р Р Р Р Weaver Rashad IA IA 13 0 0 2 Wesco, Trevon TE Р TE TE Р TE TE Р TΕ TE TE Р TE Р IΑ 14 9 0 Westbrook-Ikhine, Nick P WR Р WR WR WR Р Ρ WR WR WR WR WR IR 14 9 0 0 Р Р TF Whyle, Josh Р Р TE Р IΑ TE Р Р IΑ IΑ DNP 11 3 3 Willis, Malik DNP DNP Р DNP DNP Р Ρ DNP DNP IΑ IΑ IΑ IΑ DNP 3 0 5 PS PS PS PS PS PS PS PS Χ Χ Χ Χ Χ 0 0 O 0 York, Cade Х Χ Χ Р Р Zentner, Ty Х Х Χ Х Χ Х Χ Х Χ Х Χ Р 3 0 0

Starters indicated by position (QB, RB, ILB, etc.); P = played but did not start; DNP = active but did not play; IA = inactive for game; PS = practice squad; PS = practice squad/suspended; X = not on roster; IR = injured reserve; SUS = reserve/suspended; NFI = non-football illness; PUP = physically unable to perform; PX = paceumpt

2023 TENNESSEE TITANS TRANSACTIONS

January 2

Placed on injured reserve - DB ANDREW ADAMS

Signed - S MIKE BROWN from the Cleveland Browns practice squad

Signed to the practice squad - DB NATE MEADORS

January 3

Signed to the practice squad – DT CURTIS BROOKS, CB SHYHEIM CARTER, OLB SAM OKUAYINONU

January 9

Relieved of their duties – offensive line coach **KEITH CARTER**, offensive coordinator **TODD DOWNING**, offensive skills assistant **ERIK FRAZIER** and secondary coach **ANTHONY MIDGET**

January 10

Signed to future contracts – DT CURTIS BROOKS, CB SHYHEIM CARTER, OL ZACK JOHNSON, WR MASON KINSEY, OLB ZACH McCLOUD, TE THOMAS ODUKOYA, OLB SAM OKUAYINONU, DT JAYDEN PEEVY, WR REGGIE ROBERSON JR., OL ANDREW RUPCICH, K CALEB SHUDAK

January 12

Signed to a future contract - TE JUSTIN RIGG

January 17

Signed to a future contract - OL JOHN LEGLUE

January 18

Hired - RAN CARTHON as the franchise's 14th general manager

January 2

Signed to a future contract - NT TYLER SHELVIN

February 7

Elevated to offensive coordinator - TIM KELLY

Elevated to offensive line coach - JASON HOUGHTALING

Hired as passing game coordinator/quarterbacks coach - CHARLES LONDON

Hired as defensive pass game coordinator/cornerbacks coach – CHRIS

HARRIS

Hired as defensive quality control coach - JUSTIN HAMILTON

Hired as defensive quality control coach – LORI LOCUST

Moved to tight ends coach - TONY DEWS

Moved to pass game analyst - PAT O'HARA

Moved to run game analyst - LUKE STECKEL

February 21

Elevated to assistant director of sports performance - BRIAN BELL

Elevated to assistant head coach - defense/defensive line coach - TERRELL WILLIAMS

Elevated to director of football administration - JOHN STREICHER

Hired as run game coordinator/running backs coach - JUSTIN OUTTEN

February 22

Terminated vested veterans – K RANDY BULLOCK, WR ROBERT WOODS Terminated vested veterans failed physical – LB ZACH CUNNINGHAM, T

Page 114

TAYLOR LEWAN March 10

Terminated vested veteran failed physical - C BEN JONES

March 16

Terminated vested veteran - OLB BUD DUPREE

Signed as exclusive rights free agent – DT NAQUAN JONES

Signed as free agent - WR NICK WESTBROOK-IKHINE

March 20

Signed as unrestricted free agents – LB AZEEZ AL-SHAAIR, OL DANIEL BRUNSKILL, T ANDRE DILLARD, LB LUKE GIFFORD, OLB ARDEN KEY

March 21

Signed as unrestricted free agent - CB SEAN MURPHY-BUNTING

Hired as offensive line assistant – MATT JONES

Hired as special teams assistant - ANTHONY LEVINE

Hired as special teams assistant – TOM QUINN

March 31

Signed as unrestricted free agents - C/G COREY LEVIN, TE TREVON WESCO

April 4

Signed as restricted free agent - G/C AARON BREWER

April 17

Signed as unrestricted free agent - LB BEN NIEMANN

April 19

Signed as unrestricted free agent - WR CHRIS MOORE

April 27

Drafted - OL PETER SKORONSKI (first round, 11th overall)

April 28

Traded - a 2023 second-round pick (41st overall), a 2023 third-round pick (72nd overall) and a 2024 third-round pick to the Arizona Cardinals for their 2023 second-round pick (33rd overall) and their 2023 third-round pick (81st overall)

Drafted – QB WILL LEVIS (second round, 33rd overall), RB TYJAE SPEARS (third round, 81st overall)

April 29

Drafted - TE JOSH WHYLE (fifth round, 147th overall), OL JAELYN DUNCAN

Page 115



2023 TENNESSEE TITANS TRANSACTIONS

(sixth round, 186th overall), **WR COLTON DOWELL** (seventh round, 228th overall)

May 12

Signed - fifth-round choice TE JOSH WHYLE, sixth-round choice OL JAELYN DUNCAN and seventh-round choice WR COLTON DOWELL

Signed undrafted free agents – DT SHAKEL BROWN, WR JACOB COPELAND, WR TRE'SHAUN HARRISON, S MATTHEW HARRISON, CB STEVEN JONES JR., S TYREQUE JONES, CB ANTHONY KENDALL, RB CHUCK McCLELLAND, DE TK McLENDON JR., OLB CALEB MURPHY, T JOHN OJUKWU, LB OTIS REESE IV, OLB THOMAS RUSH and K TREY WOLFF

May 15

Signed free agents – DB ALONZO DAVIS, C JAMES EMPEY, DB ERIC GARROR, WR GAVIN HOLMES, WR KEARIS JACKSON and DB ARMANI MARSH

May 18

Signed as free agent - TE ALIZÉ MACK

May 25

Signed - third-round choice RB TYJAE SPEARS

May 30

Signed - first-round choice OL PETER SKORONSKI

Signed as free agent - DT JALEEL JOHNSON

June 5

Signed as restricted free agent - NT TEAIR TART

July 20

Waived - RB CHUCK McCLELLAND

July 23

Signed - second-round choice QB WILL LEVIS

Declared physically unable to perform – CB CALEB FARLEY, OL DILLON RADUNZ

Declared non-football illness - DB JOSH THOMPSON

July 24

Signed as free agent – WR DeANDRE HOPKINS

July 26

Waived - DT CURTIS BROOKS

Signed as free agent – S A.J. MOORE JR.

July 28

Waived - C JAMES EMPEY

Signed as free agent - OL CHRIS HUBBARD

August 2

Waived - WR JACOB COPELAND

Signed as free agent - C/G JIMMY MURRAY

August 3

Terminated vested veteran - OL JAMARCO JONES

August 5

Signed as free agent - OL JUSTIN MURRAY

August 14

Passed physical - DB JOSH THOMPSON

Placed on injured reserve - DT SHAKEL BROWN

Waived - CB CHRIS JACKSON

Signed as free agents - RB JACQUES PATRICK, DT KYLE PEKO

August 16

Waived - OLB ZACH McCLOUD

Signed as free agent - DT MICHAEL DWUMFOUR

August 20

Terminated vested veteran – S A.J. MOORE JR.

August 21

Signed as free agent - DT TREVON COLEY

August 22

 $\label{eq:Waived-KCALEB SHUDAK} Waived-\textbf{K CALEB SHUDAK}, \textbf{K TREY WOLFF}$

Signed as free agent - K MICHAEL BADGLEY

August 27

Terminated vested veteran – K MICHAEL BADGLEY

Waived – DB ALONZO DAVIS, WR GAVIN HOLMES, OL ZACK JOHNSON, C/G JIMMY MURRAY, TE JUSTIN RIGG

August 28

Waived injured – TE ALIZÉ MACK, DB JOSH THOMPSON, RB JONATHAN WARD

Passed physical – **OL DILLON RADUNZ**

Placed on injured reserve – RB HASSAN HASKINS

August 29

Terminated vested veterans – DT TREVON COLEY, DT JALEEL JOHNSON, LB BEN NIEMANN, DT KYLE PEKO, TE KEVIN RADER, G JORDAN ROOS

Waived – LB CHANCE CAMPBELL, CB SHYHEIM CARTER, DT MICHAEL DWUMFOUR, DB ERIC GARROR, WR TRE'SHAUN HARRISON, CB STEVEN JONES JR., S TYREQUE JONES, WR MASON KINSEY, OL JOHN LEGLUE, DB ARMANI MARSH, DE TK McLENDON JR., WR RACEY McMATH, TE THOMAS ODUKOYA, T JOHN OJUKWU, OLB SAM OKUAYINONU, RB JACQUES PATRICK, WR REGGIE ROBERSON JR., OL ANDREW RUPCICH, OLB THOMAS RUSH

Waived injured - NT TYLER SHELVIN

Placed on reserve/physically unable to perform - CB CALEB FARLEY

Placed on Commissioner exempt list - RB HASSAN HASKINS

Placed on reserve/suspended by Commissioner – **OL NICHOLAS PETIT-FRERE**

Traded – a 2025 seventh-round pick to the New England Patriots for ${\bf K}$ NICK FOLK

August 30

Claimed – CB KINDLE VILDOR off waivers from the Chicago Bears

Terminated vested veteran - C/G COREY LEVIN

Signed to the practice squad – LB CHANCE CAMPBELL, CB SHYHEIM CARTER, DT MICHAEL DWUMFOUR, DB ERIC GARROR, WR TRE'SHAUN HARRISON, WR MASON KINSEY, DB ARMANI MARSH, DE TK McLENDON JR., TE THOMAS ODUKOYA, T JOHN OJUKWU, OLB SAM OKUAYINONU, DT KYLE PEKO, TE KEVIN RADER, G JORDAN ROOS, OL ANDREW RUPCICH, OLB THOMAS RUSH

Waived with an injury settlement – DB JOSH THOMPSON, RB JONATHAN WARD

August 31

Placed on injured reserve - WR KYLE PHILIPS

Terminated vested veteran - OL JUSTIN MURRAY

Signed as free agents – C/G COREY LEVIN, OLB TREVIS GIPSON

Released from the practice squad – OLB SAM OKUAYINONU

Signed to the practice squad – K CADE YORK

September 4

Waived with an injury settlement - TE ALIZÉ MACK

September 7

Waived with an injury settlement - NT TYLER SHELVIN

September

Activated from the practice squad to the active roster standard elevation – ${\sf OL}$ JUSTIN MURRAY, DT KYLE PEKO

Sentember 14

Released from the practice squad - G JORDAN ROOS

Signed to the practice squad - RB JACQUES PATRICK

September 16

Activated from the practice squad to the active roster standard elevation – **CB ERIC GARROR**, **DT KYLE PEKO**

September 19

Waived - DE JAYDEN PEEVY

Signed to the active roster from the practice squad – DT KYLE PEKO

Released from the practice squad – DT MICHAEL DWUMFOUR

September 20

Signed to the practice squad – $\mbox{\bf DT}$ JALEEL JOHNSON

September 21

Signed to the practice squad – **DE JAYDEN PEEVY**

September 22

Waived – LB OTIS REESE IV

Placed on injured reserve – WR KEARIS JACKSON

Signed to the active roster from the practice squad – LB CHANCE CAMPBELL, WR MASON KINSEY

September 23

Reverted back to injured reserve from Commissioner exempt list – RB HASSAN HASKINS

Activated from the practice squad to the active roster standard elevation – DT JALEEL JOHNSON, OL JUSTIN MURRAY

September 25

Signed to the practice squad - DB DANE CRUIKSHANK



2023 TENNESSEE TITANS TRANSACTIONS

September 26

Placed on injured reserve - S MIKE BROWN, RB JULIUS CHESTNUT Signed to the active roster from the practice squad - OL JUSTIN MURRAY

Signed to the practice squad - LB OTIS REESE IV, WR SHI SMITH

Activated from the practice squad to the active roster standard elevation - DB SHYHEIM CARTER, TE KEVIN RADER

Waived - WR MASON KINSEY, C/G XAVIER NEWMAN

Designated to return to practice - WR KYLE PHILIPS

Signed to the active roster from the practice squad – TE KEVIN RADER

Signed to the practice squad - WR MASON KINSEY

Activated from the practice squad to the active roster standard elevation - DB

DANE CRUIKSHANK, DT JALEEL JOHNSON

Activated from injured reserve to the active roster - WR KYLE PHILIPS

Reinstated to active roster from Commissioner exempt list - OL NICHOLAS PETIT-FRERE

Released from the practice squad - DB ARMANI MARSH, DE JAYDEN PEEVY Signed to the practice squad – DB TAY GOWAN, DT TAYLOR STALLWORTH

October 14

Waived - CB KINDLE VILDOR

Terminated vested veteran - OL JUSTIN MURRAY

Signed to the active roster from the practice squad – DB SHYHEIM CARTER,

DT TAYLOR STALLWORTH

Activated from the practice squad to the active roster standard elevation - DB DANE CRUIKSHANK DT JALEEL JOHNSON

October 24

Traded - S KEVIN BYARD to the Philadelphia Eagles for S TERRELL EDMUNDS, their 2024 fifth-round pick and their 2024 sixth-round pick

Released from the practice squad - RB JACQUES PATRICK

Signed to the practice squad - LB JOE JONES, RB JONATHAN WARD

October 25

Signed to the practice squad – DT MARLON DAVIDSON

Placed on injured reserve - DT TAYLOR STALLWORTH

Claimed - S K'VON WALLACE off waivers from the Arizona Cardinals

October 28

Waived - LB CHANCE CAMPBELL, DB SHYHEIM CARTER

Signed to the active roster from the practice squad - DB ERIC GARROR, DT JALEEL JOHNSON

Activated from the practice squad to the active roster standard elevation - LB JOE JONES. RB JONATHAN WARD

October 30

Designated to return to practice - S MIKE BROWN

Signed to the practice squad - LB CHANCE CAMPBELL, DB SHYHEIM **CARTER**

Activated from the practice squad to the active roster standard elevation – $\ensuremath{\mathsf{RB}}$ JONATHAN WARD

November 3

Practice squad K CADE YORK signed to the N.Y. Giants active roster

Waived - DT NAQUAN JONES

Released from the practice squad - DB DANE CRUIKSHANK

Signed to the practice squad - OL LACHAVIOUS SIMMONS, DB JOSH THOMPSON

Placed on injured reserve – OL NICHOLAS PETIT-FRERE

Signed to the active roster from the practice squad - LB CHANCE CAMPBELL, **RB JONATHAN WARD**

Activated from the practice squad to the active roster standard elevation - DE TK McLENDON JR., OL ANDREW RUPCICH

November 14

Waived from injured reserve – **DT TAYLOR STALLWORTH**

November 15

Signed to the practice squad - DT ROSS BLACKLOCK

Placed on injured reserve - LB CHANCE CAMPBELL

Claimed - OL CALVIN THROCKMORTON off waivers from the Carolina **Panthers**

Page 116

November 18

Waived - DB MATTHEW JACKSON, RB JONATHAN WARD

Activated from injured reserve to the active roster - S MIKE BROWN

Signed to the active roster from the practice squad – **DE TK McLENDON JR.**

Activated from the practice squad to the active roster standard elevation - LB JOE JONES, OL ANDREW RUPCICH

November 20

Signed to the practice squad - DB MATTHEW JACKSON, RB JONATHAN WARD

November 22

Waived - DT JALEEL JOHNSON

November 25

Placed on injured reserve - OL CHRIS HUBBARD

Activated from the practice squad to the active roster standard elevation - DT ROSS BLACKLOCK, LB JOE JONES

November 29

Signed as free agent - DT JALEEL JOHNSON

December 2

Signed to the active roster from the practice squad - LB JOE JONES

December 4

Relieved of his duties - assistant head coach/special teams coordinator CRAIG **AUKERMAN**

December 5

Waived - LB MONTY RICE

December 6

Signed to the active roster from the practice squad – LB OTIS REESE IV Signed to the practice squad – LB JOJO DOMANN, P TY ZENTNER

December 8

Placed on injured reserve – LB JOE JONES, P RYAN STONEHOUSE

Signed to the active roster from the practice squad - RB JONATHAN WARD, P TY ZENTNER

Activated from the practice squad to the active roster standard elevation - DT MARLON DAVIDSON, LB JOJO DOMANN

Placed on injured reserve - CB KRISTIAN FULTON, DT KYLE PEKO

Signed from the Detroit Lions practice squad - DL QUINTON BOHANNA

Signed from the Kansas City Chiefs practice squad – DL KEONDRE COBURN

December 16

Waived - NT TEAIR TART

Signed to the active roster from the practice squad – WR MASON KINSEY Activated from the practice squad to the active roster standard elevation - DT MARLON DAVIDSON, LB JOJO DOMANN

December 19

Signed to the practice squad - C JAMES EMPEY, G JORDAN ROOS

December 20

Placed on injured reserve - WR NICK WESTBROOK-IKHINE

Signed from the Houston Texans practice squad - LB GARRET WALLOW

Designated to return to practice - CB CALEB FARLEY

December 22

Placed on injured reserve - S AMANI HOOKER

Signed to the active roster from the practice squad - DT MARLON DAVIDSON

Placed on injured reserve - LB JACK GIBBENS, LB LUKE GIFFORD, DT JEFFERY SIMMONS

Signed to the active roster from the practice squad - LB JOJO DOMANN, T JOHN OJUKWU, OL ANDREW RUPCICH

December 26

Signed to the practice squad – TE DEVIN ASIASI, LB TAE CROWDER. DT DAVID MOA, DB DARIUS PHILLIPS, DB KENDALL SHEFFIELD

TennesseeTitans.com/Media

TENNESSEE TITANS UNOFFICIAL DEPTH CHART

OFFENSE

WR	16	Treylon Burks	11	Chris Moore	12	Mason Kinsey
TE	88	Trevon Wesco	86	Kevin Rader		
LT	<u>79</u>	Jaelyn Duncan	71	Andre Dillard		
LG	<u>77</u>	Peter Skoronski	72	Calvin Throckmorton		
С	55	Aaron Brewer	62	Corey Levin		
RG	60	Daniel Brunskill	76	Andrew Rupcich		
RT	75	Dillon Radunz	61	John Ojukwu		
TE	85	Chig Okonkwo	81	Josh Whyle		
WR	10	DeAndre Hopkins	18	Kyle Philips	14	Colton Dowell
QB	8	Will Levis	17	Ryan Tannehill	7	Malik Willis
RB	22	Derrick Henry	32	Tyjae Spears	20	Jonathan Ward

DEFENSE

DE	96	Denico Autry	69	TK McLendon Jr.		
	50	Defileo Add y	00	TIC WOLCHGOTT OT.		
NT	94	Jaleel Johnson	97	Quinton Bohanna		
DT	92	Marlon Davidson	91	Keondre Coburn		
OLB	49	Arden Key	99	Rashad Weaver	42	Caleb Murphy
ILB	2	Azeez Al-Shaair	47	JoJo Domann		
ILB	41	Otis Reese IV	54	Garret Wallow		
OLB	58	Harold Landry III	51	Trevis Gipson		
СВ	0	Sean Murphy-Bunting	33	Eric Garror	40	Anthony Kendall
S	35	K'Von Wallace	44	Mike Brown		
S	24	Elijah Molden	38	Terrell Edmunds		
СВ	21	Roger McCreary	23	Tre Avery		

SPECIAL TEAMS

K	6	Nick Folk	13	Ty Zentner		
KO	6	Nick Folk	13	Ty Zentner		
Р	<u>13</u>	Ty Zentner	6	Nick Folk		
Н	<u>13</u>	Ty Zentner	17	Ryan Tannehill		
PR	12	Mason Kinsey	33	Eric Garror	18	Kyle Philips
KOR	12	Mason Kinsey	32	Tyjae Spears	11	Chris Moore

Rookies are underlined

Morgan Cox

As of Dec. 26, 2023

46

LS

TITANS PRONUNCIATION GUIDE

AZEEZ AL-SHAAIR (uh-ZEEZ al-SHY-er); TREYLON Burks (TRAY-lin); KEONDRE Coburn (kee-AHN-dray); Eric GARROR (GAIR-er); Chig OKONKWO (oh-KAHN-kwoh); Dillon RADUNZ (RAY-dinz); Peter SKORONSKI (skuh-RON-ski); TYJAE Spears (TAH-zhay); Ryan TANNEHILL (TAN-uh-hill); Josh WHYLE (WHY-lee); Ty ZENTNER (ZINT-ner)

🗑 TennesseeTitans.com/Media



		TENNE
ROUND 1		
Player	Pos.	Year
Peter Skoronski	OL	2023
Treylon Burks	WR	2022
Caleb Farley (PUP)	CB	2021
Andre Dillard	Т	2019 (Phi)
Jeffery Simmons (IR)	DT	2019
Terrell Edmunds	S	2018 (Pit)
DeAndre Hopkins	WR	2013 (Hou)
Ryan Tannehill	QB	2012 (Mia)
ROUND 2		
Player	Pos.	Year
Will Levis	QB	2023
Roger McCreary	CB	2022
Dillon Radunz	T	2021
Kristian Fulton (IR)	CB	2020
Sean Murphy-Bunting	CB OLB	2019 (TB) 2018
Harold Landry III	RB	2016
Derrick Henry	KD	2010
ROUND 3		
Player	Pos.	Year
Tyjae Spears	RB	2023
Nicholas Petit-Frere (IR)	OL	2022
Malik Willis	QB	2022
Elijah Molden	CB	2021
Arden Key	OLB	2018 (Oak)

Player	Pos.	Year
Hassan Haskins (IR)	RB	2022
Chig Okonkwo	TE	2022
Rashad Weaver	OLB	2021
Marlon Davidson	DT	2020 (Atl)
K'Von Wallace	S	2020 (Phi)
Amani Hooker (IR)	S	2019
Trevon Wesco	TE	2019 (NYJ)
Jaleel Johnson	DT	2017 (Min)
Chris Moore	WR	2016 (Bal)
ROUND 5		
Player	Pos.	Year
Josh Whyle	TE	2023
Kyle Philips	WR	2022
Garret Wallow	LB	2021 (Hou)
Trevis Gipson	OLB	2020 (Chi)
ROUND 6		
Player	Pos.	Year
Keondre Coburn	DL	2023 (KC)
Jaelyn Duncan	OL	2023
Chance Campbell (IR)	LB	2022
Quinton Bohanna	DL	2021 (Dal)
Corey Levin	C/G	2017
Nick Folk	K	2007 (Dal)
ROUND 7		
Player	Pos.	Year
Colton Dowell	WR	2023

SSEE TITANS ROSTER BY DRAFT ROUND

ROUND 4

UNDRAFTED		
Player	Pos.	Year
Shakel Brown (IR)	DT	2023
Eric Garror	СВ	2023
Kearis Jackson (IR)	WR	2023
Matthew Jackson	S	2023
Anthony Kendall	CB	2023
TK McLendon Jr.	DE	2023
Caleb Murphy	OLB	2023
John Ojukwu	OL	2023
Otis Reese IV	LB	2023
Ty Zentner	Р	2023
Tre Avery	CB	2022
Mike Brown	S	2022 (Min)
Julius Chestnut (IR)	RB	2022
JoJo Domann	LB	2022 (Ind)
Jack Gibbens (IR)	LB	2022
Andrew Rupcich	OL	2022
Ryan Stonehouse (IR)	Р	2022
Aaron Brewer	G/C	2020
Mason Kinsey	WR	2020
Calvin Throckmorton	OL	2020 (NO)
Jonathan Ward	RB	2020 (Ari)
Nick Westbrook-Ikhine (IR)	WR	2020
Azeez Al-Shaair	LB	2019 (SF)
Luke Gifford (IR)	LB	2019 (Dal)
Kevin Rader	TE	2018 (GB)
Daniel Brunskill	OL	2017 (Atl)
Joe Jones (IR)	LB	2017 (Dal)
Kyle Peko (IR)	DT	2016 (Den)
Denico Autry	OLB	2014 (Oak)
Chris Hubbard (IR)	OL	2013 (Pit)
Morgan Cox	LS	2010 (Bal)
As of Dec. 26, 2023		

As of Dec. 26, 2023

		HOW	THE TE	NNESSEE TITANS WERE	BUILT	•
YEAR	DR	AFTEES (16)	FRE	EE AGENTS (31)	TRA	ADES/WAIVERS (6)
YEAR 2023	OL QB RB TE OL WR	Peter Skoronski (1) Will Levis (2) Tyjae Spears (3) Josh Whyle (5) Jaelyn Duncan (6) Colton Dowell (7)	LB OL T	Azeez Al-Shaair (UFA-SF) Daniel Brunskill (UFA-SF) Andre Dillard (UFA-PHI) Arden Key (UFA-JAX) Sean Murphy-Bunting (UFA-TB) Trevon Wesco (UFA-CHI) Chris Moore (UFA-HOU) Eric Garror (FA) Anthony Kendall (FA) Caleb Murphy (FA) TK McLendon Jr. (FA) John Ojukwu (FA) Otis Reese IV (FA) DeAndre Hopkins (FA) Trevis Gipson (FA) Jaleel Johnson (FA) Marlon Davidson (FA) Ty Zentner (FA)	K S S OL	ADES/WAIVERS (6) Nick Folk (T-NE) Terrell Edmunds (T-PHI) K'Von Wallace (W-ARI) Calvin Throckmorton (W-CAR)
2022	WR	Treylon Burks (1)	LB DL DL LB CB	JoJo Domann (FA) Quinton Bohanna (FA) Keondre Coburn (FA) Garret Wallow (FA) Tre Avery (FA)		
	CB QB TE WR	Roger McCreary (2) Malik Willis (3b) Chig Okonkwo (4b) Kyle Philips (5)	OL TE RB S	Andrew Rupcich (FA) Kevin Rader (FA) Jonathan Ward (FA) Mike Brown (FA)		
2021	OL DB OLB	Dillon Radunz (2) Elijah Molden (3b) Rashad Weaver (4b)	DL LS WR	Denico Autry (UFA-IND) Morgan Cox (UFA-BAL) Mason Kinsey (FA)	C/G	Corey Levin (W-NYJ)
2020			G/C	Aaron Brewer (FA)		
2019					QB	Ryan Tannehill (T-MIA)
2018	OLB	Harold Landry III (2)				
2016	RB	Derrick Henry (2c)				

As of Dec. 26, 2023

TennesseeTitans.com/Media

Page 120

TennesseeTitans.com/Media

		75	VINIEO)	ITANIO D	20IT	IONAL BOOTER	OFFENOE	
		IEI	NNES	SEE II	IIANS PO	JSII	IONAL ROSTER	- OFFENSE	
QUA	RTERBACKS (3)								
8	Levis, Will	QB	6-4	229	6/27/99	R	Kentucky	Madison, Conn.	D2-'23
17	Tannehill, Ryan	QB	6-4	217	7/27/88	12	Texas A&M	Big Spring, Texas	T (MIA)-'19
7	Willis, Malik	QB	6-1	219	5/25/99	2	Liberty	Atlanta, Ga.	D3b-'22
DIIN	NING BACKS (3)								
22	Henry, Derrick	RB	6-3	247	1/4/94	8	Alabama	Yulee, Fla.	D2c-'16
32	Spears, Tyjae	RB	5-11	195	6/15/01	R	Tulane	Ponchatoula, La.	D3-'23
20	Ward, Jonathan	RB	6-0	202	9/30/97	4	Central Michigan	Kankakee, III.	FA-'22
							-		
	E RECEIVERS (6)				0.10.0.10.0				D. / 100
16	Burks, Treylon	WR	6-2	225	3/23/00	2	Arkansas	Warren, Ark.	D1-'22
14	Dowell, Colton	WR	6-3	212	4/19/99	R	Tennessee-Martin	Lebanon, Tenn.	D7-'23
10	Hopkins, DeAndre	WR	6-1	212	6/6/92	11	Clemson	Central, S.C.	FA-'23
12	Kinsey, Mason	WR	5-11	200	8/29/98	1	Berry College	Demorest, Ga.	FA-'21
11	Moore, Chris	WR	6-1	200	6/16/93	8	Cincinnati	Tampa, Fla.	UFA (HOU)-'23
18	Philips, Kyle	WR	5-11	189	6/17/99	2	UCLA	San Marcos, Calif.	D5-'22
TIGH	IT ENDS (4)								
85	Okonkwo, Chig	TE	6-3	238	9/8/99	2	Maryland	Powder Springs, Ga.	D4b-'22
86	Rader, Kevin	TE	6-4	250	4/26/95	3	Youngstown State	Pittsburgh, Pa.	FA-'22
88	Wesco, Trevon	TE	6-3	267	9/12/95	5	West Virginia	Martinsburg, W.Va.	UFA (CHI)-'23
81	Whyle, Josh	TE	6-7	248	9/8/99	R	Cincinnati	Cincinnati, Ohio	D5-'23
CEN	TERS (2)								
55	Brewer, Aaron	G/C	6-1	295	10/28/97	4	Texas State	Dallas, Texas	FA-'20
62	Levin, Corey	C/G	6-4	307	8/12/94	5	Chattanooga	Dacula, Ga.	FA-'21
	RDS (4)	0.1				_	0 0 0		(05) 100
60	Brunskill, Daniel	OL	6-5	300	1/27/94	5	San Diego State	Valley Center, Calif.	UFA (SF)-'23
76	Rupcich, Andrew	OL	6-6	318	4/1/99	1	Culver-Stockton	Wonder Lake, III.	FA-'22
77	Skoronski, Peter	OL	6-4	313	7/31/01	R	Northwestern	Park Ridge, III.	D1-'23
72	Throckmorton, Calvin	OL	6-5	311	8/16/96	3	Oregon	Bellevue, Wash.	W (CAR)-'23
TAC	KLES (4)								
71	Dillard, Andre	Т	6-5	315	10/3/95	5	Washington State	Woodinville, Wash.	UFA (PHI)-'23
79	Duncan, Jaelyn	OL	6-6	306	7/8/00	R	Maryland	New Carrollton, Md.	D6-'23
61	Ojukwu, John	OL	6-5	309	1/9/99	R	Boise State	Boise, Idaho	FA-'23
75	Radunz, Dillon	OL	6-6	301	3/28/98	3	North Dakota State	Becker, Minn.	D2-'21
401	G SNAPPER (1)								
46	Cox, Morgan	LS	6-4	233	4/26/86	14	Tennessee	Collierville, Tenn.	UFA (BAL)-'21
40	COX, MOIYAII	LO	0-4	233	4/20/00	14	10111103300	Comervine, Term.	OFA (DAL)-21
PLA	CEKICKERS (1)								
6	Folk, Nick	K	6-1	225	11/5/84	16	Arizona	Sherman Oaks, Calif.	T (NE)-'23

As of Dec. 26, 2023

		1ET	NNESS	SEE TI	TANS PO	DSIT	IONAL ROSTER	- DEFENSE	
DEFE	ENSIVE LINEMEN (6)								
96	Autry, Denico	DL	6-5	285	7/15/90	10	Mississippi State	Albemarle, N.C.	UFA (IND)-'21
97	Bohanna, Quinton	DL	6-4	360	3/16/99	3	Kentucky	Memphis, Tenn.	FA-'23
91	Coburn, Keondre	DL	6-2	332	5/23/00	R	Texas	Houston, Texas	FA-'23
92	Davidson, Marlon	DT	6-3	303	5/11/98	4	Auburn	Greenville, Ala.	FA-'23
94	Johnson, Jaleel	DT	6-3	316	7/12/94	7	lowa	Brooklyn, N.Y.	FA-'23
69	McLendon Jr., TK	DE	6-4	275	2/27/99	R	Eastern Kentucky	Soperton, Ga.	FA-'23
LINE	BACKERS (9)								
2	Al-Shaair, Azeez	LB	6-2	228	8/4/97	5	Florida Atlantic	Tampa, Fla.	UFA (SF)-'23
47	Domann, JoJo	LB	6-1	230	7/28/97	2	Nebraska	Colorado Springs, Colo.	FA-'23
51	Gipson, Trevis	OLB	6-4	263	6/13/97	4	Tulsa	Cedar Hill, Texas	FA-'23
49	Key, Arden	OLB	6-5	240	5/3/96	6	Louisiana State	Atlanta, Ga.	UFA (JAX)-'23
58	Landry III, Harold	OLB	6-2	252	6/5/96	6	Boston College	Spring Lake, N.C.	D2-'18
42	Murphy, Caleb	OLB	6-3	254	12/15/99	R	Ferris State	Dowagiac, Mich.	FA-'23
41	Reese IV, Otis	LB	6-3	214	7/2/98	R	Mississippi	Leesburg, Ga.	FA-'23
54	Wallow, Garret	LB	6-2	230	1/25/99	3	Texas Christian	New Orleans, La.	FA-'23
99	Weaver, Rashad	OLB	6-4	259	11/10/97	3	Pittsburgh	Fort Lauderdale, Fla.	D4b-'21
COR	NERBACKS (5)								
23	Avery, Tre	CB	5-11	181	2/26/97	2	Rutgers	Baltimore, Md.	FA-'22
33	Garror, Eric	DB	5-8	174	3/31/00	R	Louisiana-Lafayette	Mobile, Ala.	FA-'23
40	Kendall, Anthony	CB	5-10	188	12/17/99	R	Baldwin Wallace	Port Richey, Fla.	FA-'23
21	McCreary, Roger	CB	5-11	190	2/10/00	2	Auburn	Mobile, Ala.	D2-'22
0	Murphy-Bunting, Sean	СВ	6-0	195	6/19/97	5	Central Michigan	Macomb, Mich.	UFA (TB)-'23
SAFE	ETIES (4)								
44	Brown, Mike	S	6-1	215	4/7/99	1	Miami (Ohio)	Grand Rapids, Mich.	FA-'22
38	Edmunds, Terrell	S	6-1	217	1/20/97	6	Virginia Tech	Danville, Va.	T (PHI)-'23
24	Molden, Elijah	DB	5-10	192	1/30/99	3	Washington	West Linn, Ore.	D3b-'21
35	Wallace, K'Von	S	5-11	205	7/25/97	4	Clemson	Highland Springs, Va.	W (ARI)-'23
PUN [*]	TERS (1)								
13	Zentner, Ty	Р	6-2	199	6/7/98	R	Kansas State	Topeka, Kan.	FA-'23

As of Dec. 26, 2023

TennesseeTitans.com/Media

🗑 TennesseeTitans.com/Media

			TEN	INES	SEE TITA	ANS A	LPHABETICAL	ROSTER	
NO.	NAME	POS.	HT.	WT.	BIRTHDATE		COLLEGE	HOMETOWN	ACQUIRED
2	Al-Shaair, Azeez	LB	6-2	228	8/4/97	5	Florida Atlantic	Tampa, Fla.	UFA (SF)-'23
96	Autry, Denico	DL	6-5	285	7/15/90	10	Mississippi State	Albemarle, N.C.	UFA (IND)-'21
23 97	Avery, Tre Bohanna, Quinton	CB DL	5-11 6-4	181 360	2/26/97 3/16/99	2	Rutgers Kentucky	Baltimore, Md. Memphis, Tenn.	FA-'22 FA-'23
55	Brewer, Aaron	G/C	6-1	295	10/28/97	4	Texas State	Dallas, Texas	FA-'20
44	Brown, Mike	S	6-1	215	4/7/99	1	Miami (Ohio)	Grand Rapids, Mich.	FA-'22
60	Brunskill, Daniel	OL	6-5	300	1/27/94	5	San Diego State	Valley Center, Calif.	UFA (SF)-'23
16 91	Burks, Treylon Coburn, Keondre	WR DL	6-2 6-2	225 332	3/23/00 5/23/00	2 R	Arkansas Texas	Warren, Ark. Houston, Texas	D1-'22 FA-'23
46	Cox, Morgan	LS	6-4	233	4/26/86	14	Tennessee	Collierville, Tenn.	UFA (BAL)-'21
92	Davidson, Marlon	DT	6-3	303	5/11/98	4	Auburn	Greenville, Ala.	FA-'23
71	Dillard, Andre	T	6-5	315	10/3/95	5	Washington State	Woodinville, Wash.	UFA (PHI)-'23
47 14	Domann, JoJo Dowell, Colton	LB WR	6-1 6-3	230 212	7/28/97 4/19/99	2 R	Nebraska Tennessee-Martin	Colorado Springs, Colo. Lebanon, Tenn.	FA-'23 D7-'23
79	Duncan, Jaelyn	OL	6-6	306	7/8/00	R	Maryland	New Carrollton, Md.	D6-'23
38	Edmunds, Terrell	S	6-1	217	1/20/97	6	Virginia Tech	Danville, Va.	T (PHI)-'23
6	Folk, Nick	K	6-1	225 174	11/5/84 3/31/00	16	Arizona	Sherman Oaks, Calif.	T (NE)-'23
33 51	Garror, Eric Gipson, Trevis	DB OLB	5-8 6-4	263	6/13/97	R 4	Louisiana-Lafayette Tulsa	Mobile, Ala. Cedar Hill, Texas	FA-'23 FA-'23
22	Henry, Derrick	RB	6-3	247	1/4/94	8	Alabama	Yulee, Fla.	D2c-'16
10	Hopkins, DeAndre	WR	6-1	212	6/6/92	11	Clemson	Central, S.C.	FA-'23
94	Johnson, Jaleel	DT	6-3	316	7/12/94	7	lowa	Brooklyn, N.Y.	FA-'23
40 49	Kendall, Anthony Key, Arden	CB OLB	5-10 6-5	188 240	12/17/99 5/3/96	R 6	Baldwin Wallace Louisiana State	Port Richey, Fla. Atlanta, Ga.	FA-'23 UFA (JAX)-'23
12	Kinsey, Mason	WR	5-11	200	8/29/98	1	Berry College	Demorest, Ga.	FA-'21
58	Landry III, Harold	OLB	6-2	252	6/5/96	6	Boston College	Spring Lake, N.C.	D2-'18
62	Levin, Corey	C/G	6-4	307	8/12/94	5	Chattanooga	Dacula, Ga.	FA-'21
8 21	Levis, Will McCreary, Roger	QB CB	6-4 5-11	229 190	6/27/99 2/10/00	R 2	Kentucky Auburn	Madison, Conn. Mobile, Ala.	D2-'23 D2-'22
69	McLendon Jr., TK	DE	6-4	275	2/10/00	R	Eastern Kentucky	Soperton, Ga.	FA-'23
24	Molden, Elijah	DB	5-10	192	1/30/99	3	Washington	West Linn, Ore.	D3b-'21
11	Moore, Chris	WR	6-1	200	6/16/93	8	Cincinnati	Tampa, Fla.	UFA (HOU)-'23
42 0	Murphy, Caleb Murphy-Bunting, Sean	OLB CB	6-3 6-0	254 195	12/15/99 6/19/97	R 5	Ferris State Central Michigan	Dowagiac, Mich. Macomb, Mich.	FA-'23 UFA (TB)-'23
61	Ojukwu, John	OL	6-5	309	1/9/99	R	Boise State	Boise, Idaho	FA-'23
85	Okonkwo, Chig	TE	6-3	238	9/8/99	2	Maryland	Powder Springs, Ga.	D4b-'22
18	Philips, Kyle	WR	5-11	189	6/17/99	2	UCLA	San Marcos, Calif.	D5-'22
86 75	Rader, Kevin Radunz, Dillon	TE OL	6-4 6-6	250 301	4/26/95 3/28/98	3 3	Youngstown State North Dakota State	Pittsburgh, Pa. Becker, Minn.	FA-'22 D2-'21
41	Reese IV, Otis	LB	6-3	214	7/2/98	R	Mississippi	Leesburg, Ga.	FA-'23
76	Rupcich, Andrew	OL	6-6	318	4/1/99	1	Culver-Stockton	Wonder Lake, III.	FA-'22
77	Skoronski, Peter	OL	6-4	313	7/31/01	R	Northwestern	Park Ridge, III.	D1-'23
32 17	Spears, Tyjae Tannehill, Ryan	RB QB	5-11 6-4	195 217	6/15/01 7/27/88	R 12	Tulane Texas A&M	Ponchatoula, La. Big Spring, Texas	D3-'23 T (MIA)-'19
72	Throckmorton, Calvin	OL	6-5	311	8/16/96	3	Oregon	Bellevue, Wash.	W (CAR)-'23
35	Wallace, K'Von	S	5-11	205	7/25/97	4	Clemson	Highland Springs, Va.	W (ARI)-'23
54	Wallow, Garret	LB	6-2	230	1/25/99	3	Texas Christian	New Orleans, La.	FA-'23
20 99	Ward, Jonathan Weaver, Rashad	RB OLB	6-0 6-4	202 259	9/30/97 11/10/97	4 3	Central Michigan Pittsburgh	Kankakee, III. Fort Lauderdale, Fla.	FA-'22 D4b-'21
88	Wesco, Trevon	TE	6-3	267	9/12/95	5 5	West Virginia	Martinsburg, W.Va.	UFA (CHI)-'23
81	Whyle, Josh	TE	6-7	248	9/8/99	R	Cincinnati	Cincinnati, Ohio	D5-'23
7	Willis, Malik	QB	6-1	219	5/25/99	2	Liberty	Atlanta, Ga.	D3b-'22
13	Zentner, Ty PRACTICE SQUAD (17):	Р	6-2	199	6/7/98	R	Kansas State	Topeka, Kan.	FA-'23
87	Asiasi, Devin	TE	6-3	260	12/17/97	4	UCLA	Shoreview, Calif.	FA-'23
90	Blacklock, Ross	DT	6-5	307	7/9/98	4	Texas Christian	Missouri City, Texas	FA-'23
28	Carter, Shyheim	DB	5-10	194	12/15/97	1	Alabama	Kentwood, La.	FA-'22
53 64	Crowder, Tae	LB C	6-1 6-3	235 297	3/12/97 10/27/96	4 1	Georgia Brigham Young	Pine Mountain, Ga. American Fork, Utah	FA-'23 FA-'23
30	Empey, James Gowan, Tay	DB	6-2	185	1/7/98	2	Central Florida	Covington, Ga.	FA-23 FA-'23
82	Harrison, Tre'Shaun	WR	5-11	188	6/26/00	R	Oregon State	Seattle, Wash.	FA-'23
39	Jackson, Matthew	S	6-1	209	11/9/98	R	Eastern Kentucky	Nashville, Tenn.	FA-'23
93 89	Moa, David Odukoya, Thomas	DT TE	6-3 6-6	296 253	6/14/96 5/5/97	1 1	Boise State Eastern Michigan	San Diego, Calif. Almere, Netherlands	FA-'23 FA-'22
25	Philips, Darius	DB	5-9	190	6/26/95	6	Western Michigan	Detroit, Mich.	FA-22 FA-'23
70	Roos, Jordan	G	6-3	302	7/6/93	4	Purdue	Celina, Texas	FA-'21
48	Rush, Thomas	OLB	6-3	251	1/31/00	R	Minnesota	Marysville, Ohio	FA-'23
36 73	Sheffield, Kendall Simmons, Lachavious	DB OL	5-10 6-5	212 315	5/30/96 9/26/96	4 3	Ohio State Tennessee State	Missouri City, Texas Selma, Ala,	FA-'23 FA-'23
80	Smith, Shi	WR	5-10	190	10/26/98	3	South Carolina	Union, S.C.	FA-23 FA-'23
29	Thompson, Josh	DB	6-0	194	10/20/98	2	Texas	Nacogdoches, Texas	FA-'22
	RESERVE/INJURED (16):					_	_		
91 45	Brown, Shakel (8/14) Campbell, Chance * (11/15)	DT	6-3	295	12/4/98	R	Troy	Miami, Fla. Ellicott City, Md.	FA-'23 D6b-'22
45 36	Campbell, Chance * (11/15) Chestnut, Julius * (9/26)	LB RB	6-2 5-11	232 228	10/8/99 10/26/00	2 2	Mississippi Sacred Heart	Ellicott City, Md. Bowie, Md.	D6b-'22 FA-'22
26	Fulton, Kristian * (12/13)	CB	5-11	197	9/3/98	4	Louisiana State	New Orleans, La.	D2-'20
50	Gibbens, Jack (12/23)	LB	6-3	242	11/24/98	1	Minnesota	Bulverde, Texas	FA-'22
57 25	Gifford, Luke (12/23) Haskins, Hassan (8/28)	LB	6-3	243	8/28/95	5	Nebraska Michigan	Lincoln, Neb.	UFA (DAL)-'23
25 37	Haskins, Hassan (8/28) Hooker, Amani (12/22)	RB S	6-2 5-11	228 210	11/26/99 6/14/98	2 5	Michigan Iowa	St. Louis, Mo. Minneapolis, Minn.	D4a-'22 D4-'19
66	Hubbard, Chris * (11/25)	OL	6-4	295	4/23/91	10	Alabama-Birmingham	Columbus, Ga.	FA-'23
5	Jackson, Kearis * (9/22)	WR	5-11	196	12/9/99	R	Georgia	Fort Valley, Ga.	FA-'23
52	Jones, Joe * (12/8)	LB	6-0	240	2/21/94	7	Northwestern	Plano, III.	FA-'21
95 78	Peko, Kyle * (12/13) Petit-Frere, Nicholas * (11/11)	DT OL	6-1 6-5	305 316	7/23/93 9/15/99	5 2	Oregon State Ohio State	La Habra, Calif. Tampa, Fla.	FA-'23 D3a-'22
78 98	Simmons, Jeffery (12/23)	DT	6-4	305	9/15/99 7/28/97	5	Mississippi State	таптра, гта. Macon, Miss.	D3a-22 D1-'19
4	Stonehouse, Ryan * (12/8)	Р	5-10	193	5/11/99	2	Colorado State	La Verne, Calif.	FA-'22
15	Westbrook-Ikhine, Nick (12/20)	WR	6-2	211	3/21/97	4	Indiana	Lake Mary, Fla.	FA-'20
3	RESERVE/PHYSICALLY UNAB			107	11/2/09	3	Virginia Toch	Maiden N.C	D1-'21
J	Farley, Caleb	СВ	6-2	197	11/2/98	3	Virginia Tech	Maiden, N.C.	U1-21
Active	e Roster Count: 53	As of De	c. 26, 2023		* - Eligible to	Return Fron	n Reserve/Injured; () - date place	ed on IR	

Active Roster Count: 53 As of Dec. 26, 2023 *- Eligible to Return From Reserve/Injured; () - date placed on IR

HEAD COACH: MIKE VRABEL

ASSISTANT COACHES: SHANE BOWEN (defensive coordinator), TIM KELLY (offensive coordinator), BRIAN BELL (assistant director of sports performance), SCOTT BOOKER (safeties), KYLAN BUTLER (offensive assistant), RYAN CROW (outside linebackers), TONY DEWS (tight ends), JUSTIN HAMILTON (defensive quality control), CHRIS HARRIS (defensive pass game coordinator/cornerbacks), JASON HOUGHTALING (offensive line), MATT JONES (offensive line assistant), BOBBY KING (inside linebackers), ZAK KUHR (inside linebackers assistant), ANTHONY LEVINE (special teams assistant), LORI LOCUST (defensive quality control), CHARLES LONDON (pass game coordinator/quarterbacks), CLINTON McMILLAN (defensive line assistant), ROB MOORE (wide receivers), PAT O'HARA (passing game analyst), JUSTIN OUTTEN (run game coordinator/running backs), FRANK PIRAINO (director of sports performance), TOM QUINN (special teams), HALEY ROBERTS (sports performance assistant), LUKE STOCKER (offensive assistant), JOHN STREICHER (director of football administration), MIKE SULLIVAN (assistant offensive line), TERRELL WILLIAMS (assistant head coach - defense/defensive line)

).	NAME	POS.	HT.	WT.	AGE	EXP.	NS NUMERIC	HOMETOWN	ACQUIRED
	Sean Murphy-Bunting	CB	6-0	195	26	5	Central Michigan	Macomb, Mich.	UFA (TB)-'23
	Azeez Al-Shaair	LB	6-2	228	26	5	Florida Atlantic	Tampa, Fla.	UFA (SF)-'23
	Nick Folk	K	6-1	225	39	16	Arizona	Sherman Oaks, Calif.	T (NE)-'23
	Malik Willis	QB	6-1	219	24	2	Liberty	Atlanta, Ga.	D3b-'22
	Will Levis	QB	6-4	229	24 31	R	Kentucky Clemson	Madison, Conn.	D2-'23
	DeAndre Hopkins Chris Moore	WR WR	6-1 6-1	212 200	30	11 8	Cincinnati	Central, S.C. Tampa, Fla.	FA-'23 UFA (HOU)-'23
	Mason Kinsey	WR	5-11	200	25	1	Berry College	Demorest, Ga.	FA-'21
	Ty Zentner	P	6-2	199	25	R	Kansas State	Topeka, Kan.	FA-'23
	Colton Dowell	WR	6-3	212	24	R	Tennessee-Martin	Lebanon, Tenn.	D7-'23
	Treylon Burks	WR	6-2	225	23	2	Arkansas	Warren, Ark.	D1-'22
	Ryan Tannehill	QB	6-4	217	35	12	Texas A&M	Big Spring, Texas	T (MIA)-'19
	Kyle Philips	WR	5-11	189	24	2	UCLA	San Marcos, Calif.	D5-'22
	Jonathan Ward Roger McCreary	RB CB	6-0 5-11	202 190	26 23	4	Central Michigan Auburn	Kankakee, III. Mobile, Ala.	FA-'22 D2-'22
	Derrick Henry	RB	6-3	247	29	8	Alabama	Yulee, Fla.	D2-22 D2c-'16
	Tre Avery	CB	5-11	181	26	2	Rutgers	Baltimore, Md.	FA-'22
	Elijah Molden	DB	5-10	192	24	3	Washington	West Linn, Ore.	D3b-'21
	Tyjae Spears	RB	5-11	195	22	R	Tulane	Ponchatoula, La.	D3-'23
	Eric Garror	DB	5-8	174	23	R	Louisiana-Lafayette	Mobile, Ala.	FA-'23
	K'Von Wallace	S	5-11	205	26	4	Clemson	Highland Springs, Va.	W (ARI)-'23
	Terrell Edmunds	S	6-1	217	26	6	Virginia Tech	Danville, Va.	T (PHI)-'23
	Anthony Kendall	СВ	5-10	188	24	R	Baldwin Wallace	Port Richey, Fla.	FA-'23
	Otis Reese IV	LB OLB	6-3	214	25	R	Mississippi	Leesburg, Ga.	FA-'23
	Caleb Murphy Mike Brown	S	6-3 6-1	254 215	24 24	1 1	Ferris State Miami (Ohio)	Dowagiac, Mich. Grand Rapids, Mich.	FA-'23 FA-'22
	Morgan Cox	LS	6-4	233	37	14	Tennessee	Collierville, Tenn.	FA- 22 UFA (BAL)-'21
	JoJo Domann	LB	6-1	230	26	2	Nebraska	Colorado Springs, Colo.	FA-'23
	Arden Key	OLB	6-5	240	27	6	Louisiana State	Atlanta, Ga.	UFA (JAX)-'23
	Trevis Gipson	OLB	6-4	263	26	4	Tulsa	Cedar Hill, Texas	FA-'23
	Garret Wallow	LB	6-2	230	24	3	Texas Christian	New Orleans, La.	FA-'23
	Aaron Brewer	G/C	6-1	295	26	4	Texas State	Dallas, Texas	FA-'20
	Harold Landry III	OLB	6-2	252	27	6	Boston College	Spring Lake, N.C.	D2-'18
	Daniel Brunskill John Ojukwu	OL OL	6-5 6-5	300 309	29 24	5 R	San Diego State Boise State	Valley Center, Calif. Boise, Idaho	UFA (SF)-'23 FA-'23
	Corey Levin	C/G	6-4	309	29	5	Chattanooga	Dacula, Ga.	FA-23 FA-'21
	TK McLendon Jr.	DE	6-4	275	24	R	Eastern Kentucky	Soperton, Ga.	FA-'23
	Andre Dillard	T	6-5	315	28	5	Washington State	Woodinville, Wash.	UFA (PHI)-'23
	Calvin Throckmorton	OL	6-5	311	27	3	Oregon	Bellevue, Wash.	W (CAR)-'23
	Dillon Radunz	OL	6-6	301	25	3	North Dakota State	Becker, Minn.	D2-'21 ´
	Andrew Rupcich	OL	6-6	318	24	1	Culver-Stockton	Wonder Lake, III.	FA-'22
	Peter Skoronski	OL	6-4	313	22	R	Northwestern	Park Ridge, III.	D1-'23
	Jaelyn Duncan	OL	6-6	306	23	R	Maryland	New Carrollton, Md.	D6-'23
	Josh Whyle	TE TE	6-7	248 238	24 24	R	Cincinnati	Cincinnati, Ohio	D5-'23 D4b-'22
	Chig Okonkwo Kevin Rader	TE	6-3 6-4	250	28	3	Maryland Youngstown State	Powder Springs, Ga. Pittsburgh, Pa.	FA-'22
	Trevon Wesco	TE	6-3	267	28	5	West Virginia	Martinsburg, W.Va.	UFA (CHI)-'23
	Keondre Coburn	DL	6-2	332	23	R	Texas	Houston, Texas	FA-'23
	Marlon Davidson	DT	6-3	303	25	4	Auburn	Greenville, Ala.	FA-'23
	Jaleel Johnson	DT	6-3	316	29	7	Iowa	Brooklyn, N.Y.	FA-'23
	Denico Autry	DL	6-5	285	33	10	Mississippi State	Albemarle, N.C.	UFA (IND)-'21
	Quinton Bohanna	DL	6-4	360	24	3	Kentucky	Memphis, Tenn.	FA-'23
	Rashad Weaver	OLB	6-4	259	26	3	Pittsburgh	Fort Lauderdale, Fla.	D4b-'21
	PRACTICE SQUAD (17):			400				B 4 7 4 7 1	E4 100
	Darius Philips Shyheim Carter	DB DB	5-9 5-10	190 194	28 26	6 1	Western Michigan Alabama	Detroit, Mich. Kentwood, La.	FA-'23 FA-'22
	Josh Thompson	DB	6-0	194	25	2	Texas	Nacogdoches, Texas	FA-22 FA-'22
	Tay Gowan	DB	6-2	185	25	2	Central Florida	Covington, Ga.	FA-22 FA-'23
	Kendall Sheffield	DB	5-10	212	27	4	Ohio State	Missouri City, Texas	FA-'23
	Matthew Jackson	S	6-1	209	25	R	Eastern Kentucky	Nashville, Tenn.	FA-'23
	Thomas Rush	OLB	6-3	251	23	R	Minnesota	Marysville, Ohio	FA-'23
	Tae Crowder	LB	6-1	235	26	4	Georgia	Pine Mountain, Ga.	FA-'23
	James Empey	С	6-3	297	27	1	Brigham Young	American Fork, Utah	FA-'23
	Jordan Roos	G	6-3	302	30	4	Purdue State	Celina, Texas	FA-'21
	Lachavious Simmons Shi Smith	OL WR	6-5 5-10	315 190	27 25	3	Tennessee State South Carolina	Selma, Ala. Union, S.C.	FA-'23 FA-'23
	Tre'Shaun Harrison	WR	5-10 5-11	190	25	3 R	Oregon State	Seattle, Wash.	FA-'23 FA-'23
	Devin Asiasi	TE	6-3	260	26	4	UCLA	Shoreview, Calif.	FA-23 FA-'23
	Thomas Odukoya	TE	6-6	253	26	1	Eastern Michigan	Almere, Netherlands	FA-'22
	Ross Blacklock	DT	6-5	307	25	4	Texas Christian	Missouri City, Texas	FA-'23
	David Moa	DT	6-3	296	27	1	Boise State	San Diego, Calif.	FA-'23
	RESERVE/INJURED (16):	_	= /-	40-				,	E4 100
	Ryan Stonehouse * (12/8)	P	5-10	193	24	2	Colorado State	La Verne, Calif.	FA-'22
	Kearis Jackson * (9/22)	WR	5-11	196	24	R	Georgia	Fort Valley, Ga.	FA-'23
	Nick Westbrook-Ikhine (12/20) Hassan Haskins (8/28)	WR RB	6-2 6-2	211 228	26 24	4 2	Indiana Michigan	Lake Mary, Fla. St. Louis, Mo.	FA-'20 D4a-'22
	Kristian Fulton * (12/13)	CB	5-11	197	25	4	Louisiana State	New Orleans, La.	D2-'20
	Julius Chestnut * (9/26)	RB	5-11	228	23	2	Sacred Heart	Bowie, Md.	FA-'22
	Amani Hooker (12/22)	S	5-11	210	25	5	lowa	Minneapolis, Minn.	D4-'19
	Chance Campbell * (11/15)	LB	6-2	232	24	2	Mississippi	Ellicott City, Md.	D6b-'22
	Jack Gibbens (12/23)	LB	6-3	242	25	1	Minnesota	Bulverde, Texas	FA-'22
	Joe Jones * (12/8)	LB	6-0	240	29	7	Northwestern	Plano, III.	FA-'21
	Luke Gifford (12/23)	LB	6-3	243	28	5	Nebraska	Lincoln, Neb.	UFA (DAL)-'23
	Chris Hubbard * (11/25)	OL	6-4	295	32	10	Alabama-Birmingham	Columbus, Ga.	FA-'23
	Nicholas Petit-Frere * (11/11)	OL	6-5	316	24	2	Ohio State	Tampa, Fla.	D3a-'22
	Shakel Brown (8/14)	DT	6-3	295	25	R	Troy	Miami, Fla.	FA-'23
	Kyle Peko * (12/13) Jeffery Simmons (12/23)	DT DT	6-1 6-4	305	30 26	5	Oregon State	La Habra, Calif.	FA-'23 D1-'19
	RESERVE/PHYSICALLY UNA			305	∠0	5	Mississippi State	Macon, Miss.	טו- וא
		JEE TO P							

🕡 TennesseeTitans.com/Media

HEAD COACH: MIKE VRABEL

HEAD COACH: MIKE VRABEL

ASSISTANT COACHES: SHANE BOWEN (defensive coordinator), TIM KELLY (offensive coordinator), BRIAN BELL (assistant director of sports performance), SCOTT BOOKER (safeties), KYLAN BUTLER (offensive assistant), RYAN CROW (outside linebackers), TONY DEWS (tight ends), JUSTIN HAMILTON (defensive quality control), CHRIS HARRIS (defensive pass game coordinator/cornerbacks), JASON HOUGHTALING (offensive line), MATT JONES (offensive line assistant), BOBBY KING (inside linebackers), ZAK KUHR (Inside linebackers assistant), ANTHONY LEVINE (special teams assistant), LORI LOCUST (defensive quality control), CHARLES LONDON (pass game coordinator/quarterbacks), CLINTON MCMILLAN (defensive line assistant), ROB MOORE (wide receivers), PAT O'HARA (passing game analyst), JUSTIN OUTTEN (run game coordinator/running backs), FRANK PIRAINO (director of sports performance), TOM QUINN (special teams), HALEY ROBERTS (sports performance assistant), TYLER ROUSE (sports performance assistant), LUKE STOCKER (offensive assistant), JOHN STREICHER (director of football administration), MIKE SULLIVAN (assistant offensive line), TERRELL WILLIAMS (assistant head coach-defense/defensive line)

^{* -} Eligible to Return From Reserve/Injured; () - date placed on IR



TENNESSEETITANS LIGHT
HEAD COACH MIKE VRABEL PRESS CONFERENCE TRANSCRIPT

Tuesday, December 26, 2023

(on if the biggest challenge at this point is putting a healthy roster together for Sunday)

No, not at this point. Our challenge is to put a plan together and get our players to understand it and how we can play better, certainly against this opponent on the road, and win. That's what the challenge is. We'll make sure that there's 48 guys that are ready to go that are as healthy as they can be and ready to win.

(on the team being so good in one-score games in his first five years and the story being different this season)

We've lost seven games by one score.

(on the challenge of trying to navigate the fine line between losing those games and ending up on the good side of that line)

I think it's just always just the little things that end up adding up. We would love to be ahead 14 points in the fourth quarter, and use the clock to our advantage, and rush the quarterback, and try to create negative plays when you get in those situations. But that's not where we've been. So it's just the little details, the little plays. One guy here on a screen or cut, one throw. Defensively, making one play, and hitting the ball out, or intercepting it or one penalty here. It's hard to overcome 15-yard penalties in a close game or a false start that makes it first-and-15 against a good defense. So those are all the things that we continue to preach and continue to coach. We're going to make sure that we all see it and try to find ways to eliminate it.

(on if the record in one-score games indicates them being close or that they're not built to finish)

I don't know if we're not built to finish. I think that we're close. We've been close a lot of times. And we've sat up here and we could go through all the plays that are very positive, that are well coordinated with a lot of effort and execution involved in it. And then, there's just too many of those plays that get you beat. Was excited to be able to play some young guys that really took advantage of the opportunity, whether that's on special teams or offense and defense. But I don't know if it's not being able to finish. It's just being able to get in those positions. And again, we came from behind in Miami. We gave up the score there yesterday or a couple of days ago, and then just really didn't get into that last drive how we needed to. That was probably the most disappointing thing.

(on how much of a plus DeAndre Hopkins has been for the team this season)

Yeah, I mean, he's been everything that we've wanted. I know that he and we all would wish that things were different and that we would have won more games up until this point. But I appreciate his attitude, his willingness, his competitiveness each and every week. We'll find ways to hopefully have him help us this week and moving forward.

(on how DeAndre Hopkins has been a steady influence for Will Levis)

Well, I think that that's something that's been there. I think, early on they've had conversations—and again, Hop's (DeAndre Hopkins) played a lot of years and he's seen a lot of different coverages and things happen out there. So, the most important thing is that those guys are on the same page. There's nothing more important than that relationship. If I'm a receiver, I'm going to make sure that the quarterback knows where I'm going to be. So, I think that they've worked hard on that. We'll see, hopefully they can do that this week.

(on if he's seen improvement from Will Levis injury-wise since last week and if they're hopeful to get him back this week)

Yeah, I think he'll try to practice tomorrow, probably in a limited basis. But I think that he's better, he's improved, and he's been working hard to get back like everybody else.

(on if it's important to get Will Levis work if he's able to do it)

I do. I do. I think that those are invaluable reps. I would anticipate a great road environment. Playing on the road in a loud environment, and being able to handle the operation, and work the offense, I know that's something that's always critical. So, I want everybody that can play to possibly play.

(on how close Will Levis came to playing last Sunday)

He wasn't very close. Wasn't close enough.

(on how he explains Denico Autry's stellar play at this point in his career)

Well, I think a lot of it is will. A lot of it is his core values, his competitive spirit. Going back to when he was undrafted and having that mentality every single day of his career, whether he was a free agent that was sought after to go to Indy or that came here, having that same mindset and mentality. So that's probably in his fabric to be like that and just continue to improve, continue to understand the game. He's a very instinctive player and plays inside, plays outside for us. Does a lot of different things.

(on how Andrew Rupcich played in his first start)

I thought Ruppy (Andrew Rupcich)—you saw him around the pile a lot. And so I appreciate, one, the willingness to go and finish and try to protect the guy with the ball. I thought that (he) tried to play physical and tried to help us in the middle of pocket. There were some mistakes, but I thought he held up okay, and was confident in how he would play based on what we saw in Tampa when he went in there.

(on the rationale behind the decision to punt on fourth-and-four from the Seahawks 42-yard line on Sunday)

Just felt like our defense was playing well and could potentially pin them.

(on how he interpreted Mike Brown's roughing the passer penalty) Optics, I guess.

(on the other personal foul calls)

Why don't you tell me what you saw, Jim (Wyatt)? Tell me which ones you liked, and you didn't like. Let's go from there because they're not going to fine you. I'm in the hole here from Christmas. Jaleel (Johnson) grabbed the guy's face mask. I will tell you this: that crew, they lead the league in a wide margin, very wide margin, for unnecessary roughness. Just like I don't think (Quandre) Diggs' hit against Treylon (Burks) was a defenseless receiver, was dirty. I thought he hit him in the chest, thought it was a very, very good hard hit, a physical hit. Keep going, I'll respond as you go on. (Garret) Wallow had a hands to the face on a kickoff. I guess, I mean there's 20 guys running into each other. Their hands are going to probably end up around their face every once in a while.

(on him wanting guys to continue to play hard despite penalties)

Yeah, I think Jaleel (Johnson)—if a guy after the play is driving you and you grab him by the facemask and jerk him down, they usually see the second guy. Jaleel knows better. Emotions got the best of him. Whatever.

(on the officials not making a ruling on the field or ending the play when DK Metcalf scored a touchdown)

I don't know. Again, it's just—when I go watch Carter (Vrabel) play baseball, I think the best thing is a decisive call. Ball, strike, safe, out; so that everybody knows. And then there's a challenge

mechanism in our league and obviously in the major leagues that can then go. But blow the whistle. Our guys are coached and taught to play through the whistle, play to the whistle, and finish and block their guy just like you saw (Kevin) Rader doing at times, just like OJ (John Ojukwu). I mean, these guys are trying to finish. And when you want the play to end or when the officials think the play is over, blow the whistle, and then when the end of the play is, just give a signal or throw the flag or whatever you're going to do. But just do something and be decisive and then that way everybody knows. And we can challenge the play in Pete's (Carroll) instance or, if it was a touchdown, then it was going to be automatically reviewed. That's all.

(on why the run game was more effective on Sunday)

I thought we did a better job of getting into the line of scrimmage. I thought we did a better job of getting the backers and then we had some missed opportunities. We had three screens that should have had explosive gains with Mason (Kinsey), and Tyjae (Spears) and Derrick (Henry), whether it was a block or cut. We had some good runs. We had some runs where we need to block them better. But guys were trying to compete, trying to finish and gave us some efficient runs there.

(on a young corner like Tre Avery struggling some and what goes into coaching him to be ready to get back out there on Sunday)

It's pro football and those guys are talented players. Making sure that you're playing with good technique and you're playing with a competitive spirit to challenge. It's a tough place out there playing corner. Tre's (Avery) been out there, and Tre's challenged for us, made some plays and they made some plays the other day out on him. He's got to be willing to come back and compete and learn another opponent.

(on how much he can learn about the character of the guys on the current roster and if that evaluation is still ongoing)

It absolutely is. I think I've got a pretty good idea about the character of most of these guys. But, they're more than willing to, or more than capable of, proving me right or wrong this week and against Jacksonville.

(on what made rolling Ryan Tannehill out on Sunday worth it when he's said earlier that rolling Will Levis out wasn't worth cutting the field in half)

Well, I think just the health—you may like a bootleg, one was a rollout that wasn't successful. And we've moved Will (Levis). We've moved Ryan (Tannehill). I think just some of that is based on what you think you're going to get out on the outside. If you're going to get some sort of man coverage. I would say that the most critical two-point conversion of the season in Miami, Will was rolling out. So, I don't know what else. It's just pretty much situational and kind of what you think you're going to get. They zone it off, it's not going to be great.

(on if the decision to put Jeffery Simmons on season-ending injured reserve last week was due to him not being able to protect himself with his injury)

Yeah, the decision—these are hard decisions. Everybody that ultimately goes on IR, especially at this point in time in the season, they're disappointed. They want to be out there. But we also have an obligation to put 48 guys out there that can help us win. And those guys weren't going to be available, and the ones that we put on IR weren't going to be available this week. So, we started there with those players that weren't going to be available this week.

(on any unique challenges he's experienced playing a team twice so close to one another)

Well, I don't think they're going to change much. I think that they're going to be ready to go after two days ago, Sunday's game. And hopefully, we feel the same way. There's some familiarity. You just looked at them, you just looked at the personnel, play style, scheme. So hopefully there's some recall there about who they have and how they like to use them.

(on if the Texans seem to be substantially different with CJ Stroud if he's back)

Sure. I don't think the plays—I don't think the concepts are going to change. But Nico Collins is back. He's having a hell of a year, he's a great receiver. And obviously the year that C.J. (Stroud) was having, it just only probably enhances the plays that they run. So, I don't think it's a completely different offense, but it will have different players functioning within it.

(on how much of their inability to finish off close games is due to not being able to salt a game away by running the ball with Derrick Henry late in games)

I haven't—certainly grinded out the clock there when you get it was with four or five minutes. We've done that. We did that at times last year. I don't know how many times we've done it this year, certainly not enough. But when you're down, you don't have the luxury to do that. Like we used Derrick (Henry) to go down there the other day and score, just didn't get a stop, didn't get a stop defensively. So, then we're back in a two-minute mode, and that's not—Derrick can operate in that, but that's not his primary role, we know that. Now, if we're up six, seven, eight, 10 points, we're going to rely on Derrick and the run game and all that stuff to help us find a way to get down there in the four-minute and all the stuff that we talk about in four-minute about the penalties, and staying in bounds, and just all of the reminders that we talk to them about in four-minute. We just haven't been able to be in four-minute enough. Got to be winning.



TENNESSEETITANS CALME-BY-GAME STATISTICS

					2023 T <u>I</u>	TANS G	AME-B	Y-GAME	OFFEN	ISIVE S	TATIST	ICS						
	Sept 10 @ NO	Sept 17 LAC	Sept 24 @ CLE	Oct 1 CIN	Oct 8 @ IND	Oct 15 BAL	Oct 29 ATL	Nov 2 @ PIT	lov 12 @ TB	Nov 19 @ JAX	Vov 26 CAR	Dec 3 IND	Dec 11 @ MIA	Dec 17 HOU	Dec 24 SEA	Dec 31 @ НОU	W18 JAX	2023 Totals
Points	15	27	3	27	16	16	28	16	6	14	17	28	28	16	17			257
1st Qtr	6	0	0	3	3	3	7	3	3	0	7	10	0	6	0			51
2nd Qtr	3	10	3	21	3	0	7	10	0	0	10	7	10	7	10			91
3rd Qtr	0	7	0	3	10	10	7	3	0	7	0	2	3	0	0			52
4th Qtr	6	7	0	0	0	3	7	0	3	7	0	6	15	3	7			57
Overtime	0	3	0	0	0	0	0	0	0	0	0	3	0	0	0			6
TDs (Ru-P-Ret)	0-0-0	2-1-0	0-0-0	1-2-0	1-0-0	1-0-0	0-4-0	1-0-0	0-0-0	0-2-0	2-0-0	2-1-0	2-1-0	1-0-1	1-1-0			13-11-1
PATs (M/A)	0-0	3-3	0-0	3-3	1-1	1-1	4-4	1-1	0-0	2-2	2-2	2-3	2-2	1-2	2-2			22-24
2PT Convs (M/A)	0-0	0-0	0-0	0-0	0-0	0-0	0-0	0-0	0-0	0-0	0-0	0-0	1-1	0-0	0-0			1-1
FGs (M/A)	5-5	2-2	1-1	2-2	3-3	3-3	0-0	3-3	2-3	0-0	1-1	2-2	2-2	1-1	1-1			27-28
Safeties	0	0	0	0	0	0	0	0	0	0	0	0	0	0	0			0
First Downs	16	22	6	23	19	17	17	23	14	12	15	25	22	14	23			245
Rushing	5	10	0	9	4	5	9	5	2	4	6	12	5	6	10			82
Passing	8	9	5	11	14	4	7	12	10	6	9	12	16	8	10			131
Penalty	3	3	1	3	1	8	1	6	2	2	0	1	1	0	3			32
3rd Down Conv (M/A)	2-12	6-13	2-12	8-13	5-12	1-9	5-15	3-13	6-15	2-7	2-11	6-17	5-13	5-15	6-12			58-177
3rd Down Conv Pct	16.67%	46.15%	16.67%	61.54%	41.67%	11.11%	33.33%	23.08%	40.00%	28.57%	18.18%	35.29%	38.46%	33.33%	50.00%			32.77%
4th Down Conv (M/A)	0-0	0-1	1-1	1-1	1-2	0-0	1-1	1-2	0-2	1-1	1-1	0-1	0-0	1-1	1-1			8-14
4th Down Conv Pct	0.00%	0.00%	100.00%	100.00%	50.00%	0.00%	100.00%	50.00%	0.00%	100.00%	100.00%	0.00%	0.00%	100.00%	100.00%			57.14%
Red Zone Conv (M/A)	0-3	3-4	0-2	2-4	1-4	1-4	1-1	1-4	0-2	1-1	2-2	2-3	3-5	1-2	2-3			18-41
Red Zone Conv Pct	0.00%	0.75%	0.00%	50.00%	25.00%	25.00% 0-2	100.00% 0-0	25.00% 1-1	0.00%	100.00%	100.00%	66.67% 2-3	60.00%	50.00% 1-1	66.67% 1-1			43.90%
Goal to Go Conv (M/A)	0-0	2-2	0-0	1-1	0-0	0.00%	0.00%	100.00%	0.00%	100.00%	100.00%		50.00%	100.00%	100.00%			11-18
Goal to Go Conv Pct Total Net Yards	0.00%	100.00%	0.00%	100.00%	0.00%	233	375	340	209	235	264	66.67% 381	403	204	287			61.11% 4112
Total Off. Plays	285 59	341 63	94 45	400 62	348 58	46	67	68	59	38	53	81	68	63	64			830
Avg. Gain Per Play	4.8	5.4	2.1	6.5	6.0	5.1	5.6	5.0	3.5	6.2	5.0	4.7	5.9	3.2	4.5			5.0
Net Yards Rushing	104	141	26	173	89	129	149	105	42	92	80	177	83	66	162			1456
Total Rushing Plays	22	34	15	33	22	19	36	25	16	19	24	42	29	30	31			366
Avg. Gain Per Rush	4.7	4.1	1.7	5.2	4.0	6.8	4.1	4.2	2.6	4.8	3.3	4.2	2.9	2.2	5.2			4.0
Net Yards Passing	181	200	68	227	259	104	226	235	167	143	184	204	320	138	125			2656
Times Sacked	3	5	5	3	1	6	2	4	4	2	1	6	1	7	6			50
Yards Lost on Sacks	17	46	36	15	5	46	12	27	32	15	1	20	7	61	39			340
Gross Yards Passing	198	246	104	242	264	150	238	262	199	158	185	224	327	199	164			2996
Pass Attempts	34	24	25	26	35	21	29	39	39	17	28	33	38	26	27			414
Pass Completions	16	20	13	19	23	12	19	22	19	13	18	16	23	17	19			250
Completion Pct	47.06%	83.33%	52.00%	73.08%	65.71%	57.14%	65.52%	56.41%	48.72%	76.47%	64.29%	48.48%	60.53%	65.38%	70.37%			60.39%
Avg. Gain Per Pass	4.9	6.9	2.3	7.8	7.2	3.9	7.3	5.5	3.9	7.5	6.3	5.2	8.2	4.2	3.8			5.7
Interceptions	3	0	0	1	1	1	0	1	1	0	0	0	1	1	0			10
Fumbles / Fum. Lost	0-0	0-0	1-0	3-0	0-0	1-1	1-1	0-0	0-0	2-2	0-0	4-2	3-2	1-0	1-0			16-8
Penalties	6	7	8	5	4	6	6	7	5	7	8	9	9	5	10			92
PenaltyYards	45	45	80	27	58	45	53	51	35	66	53	74	59	50	97			741
Punts	3	5	7	2	1	5	8	3	4	4	7	7	5	8	3			69
Gross Punting Average	35.7	61.2	53.4	46.5	43.0	52.6	52.5	57.0	56.8	53.5	53.7	42.7	48.8	45.3	39.0			50.7
Touchbacks	0	1	2	0	0	0	2	0	1	1	2	1	1	1	0			12
Inside20	1	0	4	2	0	2	6	3	2	2	5	1	2	1	2			31
Punts Blocked	0	0	0	0	0	0	0	0	0	0	0	1	0	0	0			1
Net Punting Average	33.7	44.6	46.1	45.5	38.0	34.4	46.8	52.7	48.0	48.5	46.7	36.3	44.8	38.6	39.0			43.2
Punt Returns	4	2	1	3	1	3	5	2	3	1	2	4	4	4	1			39
Punt Return Yards	37	11	13	37	12	11	32	7	23	15	16	36	30	17	11			297
Punt Return Avg.	9.3	5.5	13.0	12.3	12.0	3.7	6.4	3.5	7.7	15.0	8.0	9.0	7.5	4.3	11.0			7.6
Fair Catches	0	3	1	0	0	0	1	1	1	0	1	0	1	1	2			10
Kickoff Returns	0	0	1	1	1	0	1	2	0	4	3	2	1	1	1			17
Kickoff Return Yards	0	0	21	16	12	0.0	13 13.0	46 23.0	0.0	81 20.3	75 25.0	40	23 23.0	19	26			346
Kickoff Return Avg.	0.0	0.0	21.0	16.0	12.0		32:59	31:09				20.0 38:26		19.0 33:28	26.0 33:51			20.4
Time of Possession Turnover Ratio	31:20 -1	36:49 0	21:31 +1	34:45 0	28:57 -1	24:18 -1	32:59 0	31:09 -1	28:20 0	23:34 -2	26:11 +1	38:26 0	27:36 -2	33:28	33:51			29:11 -6
I difforer Italio		U	71	J	-1	-1	J	-1	J	-2	71	U		U	J			-0

					2023 TI	TANS G	AME-B	/-GAME	DEFEN	ISIVE S	TATIST	ICS						
	O _Z	U			0			-	4 B	JAX	~		MIA	_	- 1			
	(9)	LAC	0	S	N N	BAL	ATL	PI ((e)	(8)	CAR	2	8	HOU	SEA	®	×	Totals
	5	17	24	2	®	15 [79	9	12	19	26	3 ≥	=	4	24	윤 _	₹	l e
	Sept	Sept 17	Sept	Oct	Oct	Oct	Oct ;	No No	No	No.	8	Dec	Dec	Dec	Dec	Рес	N18 JAX	2023
Points	16	24	27	3	23	24	23	20	20	34	10	31	27	19	20	<u> </u>	>	274
1st Qtr	3	3	3	3	7	6	3	7	0	7	0	7	7	0	0			51
2nd Qtr	3	11	10	0	3	12	0	3	7	6	3	6	0	3	3			101
3rd Qtr	10	0	7	0	7	0	6	3	10	14	7	9	3	6	3			52
4th Qtr	0	10	7	0	6	6	14	7	3	7	0	3	17	7	14			64
Overtime	0	0	0	0	0	0	0	0	0	0	0	6	0	3	0			6
TDs (Ru-P-Ret)	0-1-0	0-2-0	1-2-0	0-0-0	2-0-0	0-1-0	1-1-0	1-1-0	0-2-0	2-2-0	1-0-0	0-2-1	2-0-1	0-1-0	0-2-0			14-12-1
PATs (M/A)	1-1	1-1	3-3	0-0	2-2	0-1	2-2	2-2	2-2	4-4	1-1	1-1	3-3	1-1	2-2			24-26
2PT Convs (M/A)	0-0	1-1	0-0	0-0	0-0	0-0	0-0	0-0	0-0	0-0	0-0	0-1	0-0	0-0	0-0			1-1
FGs (M/A)	3-3	3-3	2-2	1-1	3-3	6-6	3-3	2-2	2-2	2-2	1-1	4-4	2-3	4-4	2-2			28-29
Safeties First Dayres	0	0	0	0	0	20	17	0 22	0 19	0 24	0	0 19	20	21	0 21			0
First Downs Rushing	15 2	19 4	23 7	14 5	21 7	9	4	10	4	8	19 8	19 5	10	5	3			268 92
Passing	12	14	12	8	12	9	12	9	12	13	7	10	9	12	14			141
Penalty	1	1	4	1	2	2	1	3	3	3	4	4	1	4	4			35
3rd Down Conv (M/A)	7-16	2-14	6-13	2-9	8-13	8-16	4-15	6-12	7-15	4-12	6-16	3-14	4-13	4-15	7-13			64-189
3rd Down Conv Pct	43.75%	14.29%	46.15%	22.22%	61.54%	50.00%	26.67%	50.00%	46.67%	33.33%	37.50%	21.43%	30.77%	26.67%	53.85%			33.86%
4th Down Conv (M/A)	0-0	3-3	1-1	0-1	0-1	0-0	1-2	0-0	0-0	3-4	2-3	1-1	0-1	1-1	0-0			9-15
4th Down Conv Pct	0.00%	100.00%	100.00%	0.00%	0.00%	0.00%	50.00%	0.00%	0.00%	75.00%	66.67%	100.00%	0.00%	100.00%	0.00%			60.00%
Red Zone Conv (M/A)	1-4	2-5	2-2	0-1	1-5	1-6	2-3	2-4	0-2	3-5	1-1	1-5	2-5	1-3	2-4			20-44
Red Zone Conv Pct	25.00%	40.00%	100.00%	0.00%	20.00%	16.67%	66.67%	50.00%	0.00%	60.00%	100.00%	20.00%	40.00%	33.33%	50.00%			45.45%
Goal to Go Conv (M/A)	0-1	0-1	1-1	0-1	1-1	0-2	1-1	2-3	0-1	3-3	0-0	1-5	1-4	1-1	1-1			12-19
Goal to Go Conv Pct	0.00%	0.00%	100.00%	0.00%	100.00%	0.00%	100.00%	66.67%	0.00%	100.00%	0.00%	20.00%	25.00%	100.00%	100.00%			63.16%
Total Net Yards Total Off. Plays	351 64	342 65	341 67	211 51	429 61	360 70	342 66	326 60	340 61	389 69	258 67	355 68	366 69	340 72	273 59			4399 894
Avg. Gain Per Play	5.5	5.3	5.1	4.1	7.0	5.1	5.2	5.4	5.6	5.6	3.9	5.2	5.3	4.7	4.6			4.9
Net Yards Rushing	69	61	78	72	193	139	140	166	77	128	96	55	158	148	58			1618
Total Rushing Plays	27	21	31	18	34	39	26	30	29	36	32	23	31	32	20			397
Avg. Gain Per Rush	2.6	2.9	2.5	4.0	5.7	3.6	5.4	5.5	2.7	3.6	3.0	2.4	5.1	4.6	2.9			4.1
Net Yards Passing	282	281	263	139	236	221	202	160	263	261	162	300	208	192	215			2781
Times Sacked	4	3	3	3	1	1	6	0	3	1	4	3	5	4	3			56
Yards Lost on Sacks	23	24	26	26	17	2	44	0	15	1	32	12	32	37	12			379
Gross Yards Passing	305	305	289	165	253	223	246	160	278	262	194	312	240	229	227			3160
Pass Attempts	33	41	33	30	26	30	34	30	29	32	31	42	33	36	36			441
Pass Completions	23	27	27	20	20	21 70.00%	20 58.82%	19 63.33%	18 62.07%	24 75.00%	18	26 61.90%	23 69.70%	23 63.89%	25 69.44%			269
Completion Pct Avg. Gain Per Pass	69.70% 7.6	65.85% 6.4	81.82% 7.3	66.67% 4.2	76.92% 8.7	70.00%	50.02%	5.3	8.2	75.00%	58.06% 4.6	6.7	5.5	4.8	5.5			61.00% 5.6
Interceptions	1.0	0.4	0	0	0.7	1	0	0	1	0	0	0.7	0	1	0.0			10
Fumbles / Fum. Lost	2-1	0-0	3-1	2-1	1-0	0-0	1-1	0-0	1-0	0-0	1-1	3-2	2-1	1-0	1-0			17-8
Penalties	7	4	5	5	8	9	3	10	7	4	4	4	7	8	6			102
PenaltyYards	45	43	46	40	55	88	15	80	50	29	35	29	61	67	47			838
Punts	5	6	3	5	1	3	6	4	5	2	6	5	5	6	3			72
Gross Punting Average	48.2	39.0	46.3	51.4	50.0	48.7	50.8	50.0	34.2	51.5	47.0	51.2	47.0	46.7	44.7			50.2
Touchbacks	0	0	0	1	0	0	0	0	0	0	1	0	0	0	0			12
Inside20	1	4	2	0	1	2	1	3	1	1	2	0	2	3	2			33
Punts Blocked	0	0	0	0	0	0	0	0	0	0	0	0	0	0	0			1
Net Punting Average	40.8	37.2	42.0	40.0	38.0	45.0	45.5	48.3	29.6	44.0 0	41.0	44.0	41.0	43.8	41.0			43.0
Punt Return Varda	2	4	2	1	1	3 91	1 6	2 13	2 15	0	2	3 25	0	2 33	0			40
Punt Return Yards Punt Return Avg.	6 3.0	63 15.8	11 5.5	2 2.0	5 5.0	30.3	6.0	6.5	7.5	0.0	9 4.5	8.3	0.0	16.5	0.0			308 7.7
Fair Catches	0	0	0	2.0	0	30.3	1	1	0	0.0	4.5	0.3 2	4	3	2			12
Kickoff Returns	5	1	1	1	1	2	2	2	0	1	3	1	4	3	3			18
Kickoff Return Yards	110	24	26	25	19	41	39	42	0	18	71	36	99	71	74			372
Kickoff Return Avg.	22.0	24.0	26.0	25.0	19.0	20.5	19.5	21.0	0.0	18.0	23.7	36.0	24.8	23.7	24.7			20.7
Time of Possession	28:40	28:09	38:29	25:15	31:03	35:42	27:01	28:51	31:40	36:26	33:49	29:03	32:24	36:32	26:09			29:29
		-								-				_				

			2023	TENNESSEE T	TITANS GAME-BY-GA	ME INDIVIDUAL	LEADERS		
Date	Орр	PASSING YDS.	RUSHING YDS.	RUSHING ATT.	RECEPTIONS	RECEIVING YDS.	TOTAL TACKLES	SACKS	INTERCEPTIONS
Sept 10	@ NO	R. Tannehill (198)	D. Henry (63)	D. Henry (15)	D. Hopkins (7)	D. Hopkins (65)	K. Byard (9)	D. Autry, A. Key (1.5)	A. Hooker (1)
Sept 17	LAC	R. Tannehill (246)	D. Henry (80)	D. Henry (25)	D. Hopkins, C. Okonkwo (4)	T. Burks (76)	K. Byard (12)	D. Autry, H. Landry III, J. Simmons (1)	(none)
Sept 24	@ CLE	R. Tannehill (104)	D. Henry (20)	D. Henry (11)	T. Spears (4)	D. Hopkins (48)	A. Hooker (11)	A. Al-Shaair, D. Autry, R. McCreary (1)	(none)
Oct 1	CIN	R. Tannehill (240)	D. Henry (122)	D. Henry (22)	N. Westbrook-Ikhine (5)	D. Hopkins (63)	J. Gibbens (12)	A. Key, J. Simmons, T. Gipson (1)	(none)
Oct 8	@ IND	R. Tannehill (264)	D. Henry (43)	D. Hemry (13)	D. Hokpkins (8)	D. Hopkins (140)	A. Al-Shaair (15)	R. McCreary (1)	(none)
Oct 15	BAL	R. Tannehill (76)	D. Henry (97)	D. Henry (12)	N. Westbrook-Ikhine (3)	N. Westbrook-Ikhine (25)	A. Al-Shaair (15)	H. Landry (1)	S. Murphy-Bunting (1)
Oct 29	ATL	W.Levis (238)	D. Henry (101)	D. Henry (22)	D. Hopkins (4)	D. Hopkins (128)	A. Al-Shaair (11)	J. Simmons, H. Landry (2)	(none)
Nov 2	@ PIT	W. Levis (262)	D. Henry (75)	D. Henry (17)	K. Philips (4)	K. Philips (68)	A. Al-Shaair (10)	(none)	(none)
Nov 12	@ TB	W. Levis (199)	D. Henry (24)	D. Henry (11)	T. Spears (4)	K. Philips (61)	H. Landry III (9)	D. Autry, H. Landry III, T. Tart (1)	R. McCreary (1)
Nov 19	@ JAX	W. Levis (158)	D. Henry, C. Moore (38)	D. Henry (10)	D. Hopkins (4)	D. Hokins (59)	M. Rice (8)	T. Edmunds (1)	(none)
Nov 26	CAR	W. Levis (185)	D. Henry (76)	D. Henry (18)	C. Okonkwo, N. Westbrook- Ikhine (4)	D. Hopkins (49)	A. Hooker (10)	D. Autry (2)	(none)
Dec 3	IND	W. Levis (224)	D. Henry (102)	D. Henry (21)	D. Hopkins (5)	D. Hopkins (75)	J. Gibbens (13)	A. Al-Shaair (1)	(none)
Dec 11	@ MIA	W. Levis (327)	D. Henry (34)	D. Henry (17)	D. Hopkins (7)	D. Hopkins (124)	A. Al-Shaair (10)	H. Landry (3)	(none)
Dec 17	HOU	W. Levis (199)	T. Spears (30)	D. Henry (16)	D. Henry (4)	T. Burks (62)	A. Al-Shaair (13)	D. Autry (2)	E. Molden (1)
Dec 24	SEA	R. Tannehill (152)	D. Henry (88)	D. Henry (19)	C. Okonkwo (6)	C. Okonkwo (63)	A. Al-Shaair (8)	A. Key, H. Landry (1)	(none)
Dec 31	@ HOU								

W18 JAX

				2023 OPPONEN	ΓS GAME-BY-GAME	INDIVIDUAL LE	ADERS		
Date	Орр	PASSING YDS.	RUSHING YDS.	RUSHING ATT.	RECEPTIONS	RECEIVING YDS.	TOTAL TACKLES	SACKS	INTERCEPTIONS
Sept 10 @	NO	D. Carr (305)	J. Williams (45)	J. Williams (18)	C. Olave (8)	C. Olave (112)	D. Davis (10)	C. Granderson (1.5)	P. Adebo, M. Lattimore, M. Maye (1)
Sept 17	LAC	J. Herbert (305)	J. Kelley (39)	J. Kelley (13)	K. Allen, M. Williams (8)	K. Allen (111)	D. James (11)	J. Bosa (2)	(none)
Sept 24 @	CLE	D. Watson (289)	P. Strong (27)	J. Ford (10)	E. Moore (9)	A. Cooper (116)	M. Garrett (5)	M. Garrett (3.5)	(none)
Oct 1	CIN	J. Burrow (165)	J. Mixon (67)	J. Mixon (14)	J. Chase (7)	J. Chase (73)	N. Scott (10)	M. Murphy (1)	D. Hill (1)
Oct 8 @	IND	G. Minshew (155)	Z. Moss (105)	Z. Moss (23)	J. Downs (6)	J. Downs (97)	Z. Franklin (12)	S. Ebukam (1)	J. Blackmon (1)
Oct 15	BAL	L. Jackson (223)	L. Jackson (62)	G. Edwards (16)	Z. Flowers (6)	M. Andrews (69)	P. Queen, R. Smith (9)	J.Madubuike, J. Clowney (2)	G. Stone (1)
Oct 29	ATL	T. Heinicke (175)	B. Robinson (62)	B. Robinson (11)	D. London (5)	K. Hodge (75)	R. Grant, N. Landman (8)	B. Dupree, A. Ebiketie (1)	(none)
Nov 2 @	PIT	K. Pickett (160)	J. Warren (88)	N. Harris (16)	D. Johnson (7)	D. Johnson (90)	E. Robers (9)	A. Highsmith (2)	K. Alexander (1)
Nov 12 @	ТВ	B. Mayfield (278)	R. White (51)	R. White (20)	M. Evans (6)	M. Evans (143)	A. Winfield (6)	S. Barrett, Y. Diaby, V. Vea, D. White (1)	A. Winfiled (1)
Nov 19 @	JAX	T. Lawrence (262)	T. Etienne (52)	T. Etienne (14)	C. Ridley (7)	C. Ridley (103)	D. Lloyd (11)	J. Allen, A. Cisco, F. Oluokun, T. Walker (0.5)	(none)
Nov 26	CAR	B. Young (194)	C. Hubbard (45)	C. Hubbard (14)	C. Hubbard (5)	J. Mingo (60)	D. Long (7)	B. Burns (1)	(none)
Dec 3	IND	G. Minshew (312)	Z. Moss (51)	Z. Moss (19)	M. Pittman (11)	M. Pittman (105)	E. Speed (8)	S. Ebukam, K. Paye (2)	(none)
Dec 11 @	MIA	T. Tagovailoa (240)	R. Mostert (96)	R. Mostert (21)	J. Waddle (6)	J. Waddle (79)	D. Long (8)	C. Wilkins (1)	Z. Sieler (1)
Dec 17	HOU	C. Keenum (229)	D. Singletary (121)	D. Singletary (26)	N. Brown (8)	N. Brown (82)	D. King (11)	J. Greenard (2.5)	S. Nelson (1)
Dec 24	SEA	G. Smith (227)	K. Walker (54)	K. Walker (16)	T. Lockett (8)	T. Lockett (81)	B. Wagner (11)	B. Mafe (2)	(none)
Dec 31 @	HOU								

W18 JAX

						2023 TENI	NESSEE TITA	NS GAME-BY-GA	AME STARTERS				
BOLD der	otes	s rookie					OFF	ENSE					
Date		Орр	WR/TE	LT	LG	С	RG	RT	TE	WR/RB/TE/OL	QB	WR	RB
Sept 10	@	NO	T. Burks	A.Dillard	P.Skoronski	A.Brewer	D.Brunskill	C.Hubbard	C.Okonkwo	T.Wesco	R.Tannehill	D. Hopkins	D.Henry
Sept 17		LAC	T. Burks	A. Dillard	X. Newman	A.Brewer	D.Brunskill	C.Hubbard	C.Okonkwo	N. Westbrook-Ikhine	R.Tannehill	D. Hopkins	D.Henry
Sept 24	@	CLE	T. Burks	A. Dillard	D. Radunz	A.Brewer	D.Brunskill	C.Hubbard	C.Okonkwo	T.Wesco	R.Tannehill	D. Hopkins	D.Henry
Oct 1		CIN	N. Westbrook-Ikhine	A. Dillard	D. Radunz	A.Brewer	D.Brunskill	C.Hubbard	T. Wesco	C. Moore	R.Tannehill	D. Hopkins	D.Henry
Oct 8	@	IND	N. Westbrook-Ikhine	A. Dillard	P.Skoronski	A.Brewer	D.Brunskill	C.Hubbard	C.Okonkwo	T.Wesco	R. Tannehill	D. Hopkins	D.Henry
Oct 15		BAL	N. Westbrook-Ikhine	A. Dillard	P.Skoronski	A.Brewer	D.Brunskill	C.Hubbard	T. Wesco	C. Moore	R. Tannehill	D. Hopkins	D.Henry
Oct 29		ATL	T. Burks	N. Petit-Frere	P. Skoronski	A.Brewer	D.Brunskill	C.Hubbard	T. Wesco	C. Okonkwo	W. Levis	D. Hopkins	D. Henry
Nov 2	@	PIT	T. Burks	A, Dillard	P. Skoronski	A. Brewer	D. Brunskill	N. Petit-Frere	T. Wesco	C. Okonkwo	W. Levis	D. Hopkins	D. Henry
Nov 12	@	ТВ	J. Whyle	A. Dillard	P. Skoronski	A. Brewer	D. Radunz	C. Hubbard	T. Wesco	C. Okonkwo	W. Levis	D. Hopkins	D. Henry
Nov 19	@	JAX	J. Whyle	D. Radunz	P. Skoronski	A. Brewer	D. Brunskill	C. Hubbard	T. Wesco	N. Westbrook-Ikhine	W. Levis	D. Hopkins	D.Henry
Nov 26		CAR	N. Westbrook-Ikhine	J. Duncan	P. Skoronski	A. Brewer	D. Brunskill	D. Radunz	T. Wesco	C. Moore	W. Levis	D. Hopkins	D. Henry
Dec 3		IND	N. Westbrook-Ikhine	J. Duncan	P. Skoronski	A. Brewer	D. Brunskill	D. Radunz	C. Okonkwo	C. Moore	W. Levis	D. Hopkins	D. Henry
Dec 11	@	MIA	N. Westbrook-Ikhine	J. Duncan	P. Skoronski	A. Brewer	D. Brunskill	D. Radunz	T. Wesco	T. Burks	W. Levis	D. Hopkins	D. Henry
Dec 17		HOU	N. Westbrook-Ikhine	J. Duncan	P. Skoronski	A. Brewer	D. Brunskill	D. Radunz	C. Okonkwo	T. Burks	W. Levis	D. Hopkins	D. Henry
Dec 24		SEA	T. Burks	J. Duncan	P. Skoronski	A. Brewer	A. Rupcich	D. Radunz	C. Okonkwo	J. Ojukwu	R. Tannehill	D. Hopkins	D. Henry
Dec 31	@	HOU											
W18		JAX											

BOLD der	note	s rookie					DEFE	NSE					
Date		Орр	DE/LB/S	NT/DT	DT	OLB	ILB	ILB/OLB	СВ	СВ	DL/DT/CB	S/DB	S
Sept 10	@	NO	D.Autry	T.Tart	J.Simmons	H.Landry	A.Al-Shaair	J.Gibbens	S.Murphy-Bunting	K.Fulton	K. Peko	A.Hooker	K.Byard
Sept 17		LAC	D. Autry	T.Tart	J.Simmons	H.Landry	A.Al-Shaair	J.Gibbens	S.Murphy-Bunting	R. McCreary	K. Peko	E. Molden	K.Byard
Sept 24	@	CLE	L. Gifford	T.Tart	J.Simmons	A. Key	A.Al-Shaair	J.Gibbens	S.Murphy-Bunting	K.Fulton	K. Peko	A.Hooker	K.Byard
Oct 1		CIN	D. Autry	T.Tart	J.Simmons	H.Landry	A.Al-Shaair	J.Gibbens	S.Murphy-Bunting	K.Fulton	R. McCreary	A.Hooker	K.Byard
Oct 8	@	IND	D. Autry	K. Peko	J.Simmons	H.Landry	A.Al-Shaair	J.Gibbens	S.Murphy-Bunting	K.Fulton	R. McCreary	A.Hooker	K.Byard
Oct 15		BAL	D. Autry	K. Peko	J.Simmons	H.Landry	A.Al-Shaair	J.Gibbens	S.Murphy-Bunting	K.Fulton	N. Jones	A.Hooker	K.Byard
Oct 29		ATL	D. Autry	K. Peko	J.Simmons	A. Key	A.Al-Shaair	J.Gibbens	S.Murphy-Bunting	K.Fulton	E. Molden	E. Garror	A. Hooker
Nov 2	@	PIT	D. Autry	K. Peko	J.Simmons	A. Key	A.Al-Shaair	J.Gibbens	S.Murphy-Bunting	K.Fulton	E. Molden	T. Edmunds	A. Hooker
Nov 12	@	ТВ	D. Autry	T.Tart	J.Simmons	H.Landry	A.Al-Shaair	J.Gibbens	R. McCreary	K. Fulton	K. Peko	E. Molden	A. Hooker
Nov 19	@	JAX	K. Wallace	T. Tart	J.Simmons	H.Landry	A.Al-Shaair	A. Key	R. McCreary	K. Fulton	K. Peko	E. Molden	A. Hooker
Nov 26		CAR	T. McClendon Jr.	T. Tart	J.Simmons	H.Landry	A.Al-Shaair	J.Gibbens	S.Murphy-Bunting	K. Fulton	D. Autry	K. Wallace	A. Hooker
Dec 3		IND	D. Autry	T. Tart	J. Simmons	A. Key	A.Al-Shaair	J. Gibbens	S.Murphy-Bunting	K. Fulton	R. McCreary	K. Wallace	A. Hooker
Dec 11	@	MIA	D. Autry	T. Tart	K Peko	A. Key	A.Al-Shaair	J. Gibbens	S.Murphy-Bunting	T. Avery	R. McCreary	K. Wallace	A. Hooker
Dec 17		HOU	T. McClendon Jr.	Q. Bohanna	J. Johnson	H. Landry	A.Al-Shaair	J.Gibbens	S.Murphy-Bunting	R. McCreary	D. Autry	K. Wallace	A. Hooker
Dec 24		SEA	D. Autry	M. Davidson	J. Johnson	A. Key	A.Al-Shaair	O. Reese	R. McCreary	T. Avery	E. Garror	E. Molden	M. Brown
Dec 31	@	HOU											

W18

JAX

2023 TENNESSEE TITANS INDIVIDUAL GAME-BY-GAME PASSING STATISTICS

							V	/ILL LE	VIS (QB)							
											PASSING	i					
Date		Орр	W-L	GP / GS	Att	Cmp	Pct	Yds	Yd/Att	TD	TD%	Int	Int%	Lg	Sk	Yds	Rat
Sept 10	@	NO	L	IA	0	0	-	0	-	0	-	0	-	0	0	0	-
Sept 17		LAC	W	IA	0	0	-	0	-	0	-	0	-	0	0	0	-
Sept 24	@	CLE	L	IA	0	0	-	0	-	0	-	0	-	0	0	0	-
Oct 1		CIN	W	IA	0	0	-	0	-	0	-	0	-	0	0	0	-
Oct 8	@	IND	L	IA	0	0	-	0	-	0	-	0	-	0	0	0	-
Oct 15		BAL	L	IA	0	0	-	0	-	0	-	0	-	0	0	0	-
Oct 29		ATL	W	S	29	19	65.5	238	8.2	4	13.8	0	0.0	61t	2	12	130.5
Nov 2	@	PIT	L	S	39	22	56.4	262	6.7	0	0.0	1	2.6	29	4	27	66.4
Nov 12	@	TB	L	S	39	19	48.7	199	5.1	0	0.0	1	2.6	29	4	32	53.3
Nov 19	@	JAX	L	S	17	13	76.5	158	9.3	2	11.8	0	0.0	49	2	15	143.8
Nov 26		CAR	W	S	28	18	64.3	185	6.6	0	0.0	0	0.0	25	1	1	83.2
Dec 3		IND	L	S	33	16	48.5	224	6.8	1	3.0	0	0.0	39	6	20	80.9
Dec 11	@	MIA	W	S	38	23	60.5	327	8.6	1	2.6	1	2.6	45	1	7	86.2
Dec 17		HOU	L	S	26	17	65.4	199	7.7	0	0.0	1	3.8	37	7	61	72.4
Dec 24		SEA	L	IA	0	0	-	0	-	0	-	0	-	0	0	0	-
Dec 31	@	HOU	0	0	0	0	-	0	-	0	-	0	-	0	0	0	-
W18		JAX	0	0	0	0	-	0	-	0	-	0	-	0	0	0	-
2023 Totals	3		5-10	8 / 8	249	147	59.0	1,792	7.2	8	3.2	4	1.6	61t	27	175	85.3

							RYA	N TANN	IEHILL (QB)							
											PASSING	i					
Date		Орр	W-L	GP/GS	Att	Cmp	Pct	Yds	Yd/Att	TD	TD%	Int	Int%	Lg	Sk	Yds	Rat
Sept 10	@	NO	L	S	34	16	47.1	198	5.8	0	0.0	3	8.8	46	3	17	28.8
Sept 17		LAC	W	S	24	20	83.3	246	10.3	1	4.2	0	0.0	70	5	46	123.3
Sept 24	@	CLE	L	S	25	13	52.0	104	4.2	0	0.0	0	0.0	33	5	36	62.8
Oct 1		CIN	W	S	25	18	72.0	240	9.6	1	4.0	1	4.0	44	3	15	98.8
Oct 8	@	IND	L	S	34	23	67.6	264	7.8	0	0.0	1	2.9	36	1	5	78.6
Oct 15		BAL	L	S	16	8	50.0	76	4.8	0	0.0	1	6.3	20	2	16	37.5
Oct 29		ATL	W	IA	0	0	-	0	-	0	-	0	-	0	0	0	-
Nov 2	@	PIT	L	IA	0	0	-	0	-	0	-	0	-	0	0	0	-
Nov 12	@	TB	L	IA	0	0	-	0	-	0	-	0	-	0	0	0	-
Nov 19	@	JAX	L	DNP	0	0	-	0	-	0	-	0	-	0	0	0	-
Nov 26		CAR	W	DNP	0	0	-	0	-	0	-	0	-	0	0	0	-
Dec 3		IND	L	р	0	0	-	0	-	0	-	0	-	0	0	0	-
Dec 11	@	MIA	W	DNP	0	0	-	0	-	0	-	0	-	0	0	0	-
Dec 17		HOU	L	DNP	0	0	-	0	-	0	-	0	-	0	0	0	-
Dec 24		SEA	L	S	26	18	69.2	152	5.8	0	0.0	0	0.0	17	6	39	84.1
Dec 31	@	HOU	0	0	0	0	-	0	-	0	-	0	-	0	0	0	-
W18		JAX	0	0	0	0	-	0	-	0	-	0	-	0	0	0	-
2023 Totals	s		5-10	8 / 7	184	116	63.0	1,280	7.0	2	1.1	6	3.3	70	25	174	73.6

							MA	LIK WI	LLIS (Q	В)							
											PASSING	ì					
Date		Орр	W-L	GP / GS	Att	Cmp	Pct	Yds	Yd/Att	TD	TD%	Int	Int%	Lg	Sk	Yds	Rat
Sept 10	@	NO	L	DNP	0	0	-	0	-	0	-	0	-	0	0	0	-
Sept 17		LAC	W	DNP	0	0	-	0	-	0	-	0	-	0	0	0	-
Sept 24	@	CLE	L	DNP	0	0	-	0	-	0	-	0	-	0	0	0	-
Oct 1		CIN	W	DNP	0	0	-	0	-	0	-	0	-	0	0	0	-
Oct 8	@	IND	L	DNP	0	0	-	0	-	0	-	0	-	0	0	0	-
Oct 15		BAL	L	р	5	4	80.0	74	14.8	0	0.0	0	0.0	48	4	30	118.8
Oct 29		ATL	W	р	0	0	-	0	-	0	-	0	-	0	0	0	-
Nov 2	@	PIT	L	DNP	0	0	-	0	-	0	-	0	-	0	0	0	-
Nov 12	@	TB	L	DNP	0	0	-	0	-	0	-	0	-	0	0	0	-
Nov 19	@	JAX	L	IA	0	0	-	0	-	0	-	0	-	0	0	0	-
Nov 26		CAR	W	IA	0	0	-	0	-	0	-	0	-	0	0	0	-
Dec 3		IND	L	IA	0	0	-	0	-	0	-	0	-	0	0	0	-
Dec 11	@	MIA	W	IA	0	0	-	0	-	0	-	0	-	0	0	0	-
Dec 17		HOU	L	IA	0	0	-	0	-	0	-	0	-	0	0	0	-
Dec 24		SEA	L	DNP	0	0	-	0	-	0	-	0	-	0	0	0	-
Dec 31	@	HOU	0	0	0	0	-	0	-	0	-	0	-	0	0	0	-
W18		JAX	0	0	0	0	-	0	-	0	-	0	-	0	0	0	-
2023 Totals			5-10	2 / 0	5	4	80.0	74	14.8	0	0.0	0	0.0	48	4	30	118.8

Other passers: D. Henry (1-1, 2 yds, TD vs. CIN, 10/1; 0-1 @ IND 10/8; 1-1, 12 yds, TD vs SEA, 12/24)

2023 TENNESSEE TITANS INDIVIDUAL GAME-BY-GAME RUSHING STATISTICS

			TREYLO	N BUR	(S (WR)						DERRIC	K HEN	RY (RE	3)		
					<u> </u>	RUSHING									RUSHING		
Date		Орр	GP/GS	Att	Yds	Avg	Lg	TD	Date		Орр	GP/GS	Att	Yds	Avg	Lg	TD
Sept 10	@	NO	S	1	9	9.0	9	0	Sept 10	@	NO	S	15	63	4.2	18	0
Sept 17		LAC	S	0	0	-	0	0	Sept 17		LAC	S	25	80	3.2	23	1
Sept 24	@	CLE	S	0	0	-	0	0	Sept 24	@	CLE	S	11	20	1.8	9	0
Oct 1		CIN	IA	0	0	-	0	0	Oct 1	_	CIN	S	22	122	5.5	29t	1
Oct 8	@	IND	IA	0	0	-	0	0	Oct 8	@	IND	S	13	43	3.3	8	0
Oct 15		BAL	IA	0	0	-	0	0	Oct 15		BAL	S	12	97	8.1	63	1
Oct 29		ATL	S	0	0	-	0	0	Oct 29		ATL	S	22	101	4.6	14	0
Nov 2	@	PIT	S	1	5	5.0	5	0	Nov 2	@	PIT	S	17	75	4.4	15	1
Nov 12	@	TB JAX	IA IA	0	0	-	0	0	Nov 12	@	TB JAX	S S	11 10	24 38	2.2	8 16	0
Nov 19 Nov 26	w	CAR	IA IA	0	0	-	0	0	Nov 19 Nov 26	w	CAR	S	18	76	3.8 4.2	18	2
Dec 3		IND		0	0	-	0	0	Dec 3		IND	S	21	102	4.2	22t	2
Dec 3	@	MIA	p S	1	5	5.0	5	0	Dec 11	@	MIA	S	17	34	2.0	6	2
Dec 17	w	HOU	S	1	2	2.0	2	0	Dec 17	<u>@</u>	HOU	S	16	9	0.6	6	0
Dec 17		SEA	S	1	-3	-3.0	-3	0	Dec 17		SEA	S	19	88	4.6	12	1
Dec 24	@	HOU	0	0	0	-3.0	0	0	Dec 24	@	HOU	0	0	0	4.0	0	0
W18	<u>@</u>	JAX	0	0	0	-	0	0	W18	<u>@</u>	JAX	0	0	0	_	0	0
2023 Totals		UAX	9 / 8	5	18	3.6	9	0	2023 Totals	5	UAA	15 / 15	249	972	3.9	63	11
2020 Totalo				LEVIS		0.0						TYJAE				-	
			*****	LLVIO	` '	RUSHING						ITOAL	OI EAI	• •	RUSHING		
Date		Орр	GP/GS	Att	Yds	Avg	Lg	TD	Date		Орр	GP/GS	Att	Yds	Avg	Lg	TD
Sept 10	@	NO	IA	0	0	-	0	0	Sept 10	@	NO	р	3	27	9.0	17	0
Sept 17		LAC	IA	0	0	-	0	0	Sept 17		LAC	р	8	49	6.1	14	0
Sept 24	@	CLE	IA	0	0	-	0	0	Sept 24	@	CLE	р	4	6	1.5	5	0
Oct 1		CIN	IA	0	0	-	0	0	Oct 1		CIN	р	5	40	8.0	22	0
Oct 8	@	IND	IA	0	0	-	0	0	Oct 8	@	IND	р	7	34	4.9	19t	1
Oct 15		BAL	IA	0	0	-	0	0	Oct 15		BAL	р	4	15	3.8	12	0
Oct 29		ATL	S	7	11	1.6	5	0	Oct 29		ATL	р	3	27	9.0	23	0
Nov 2	@	PIT	S	1	2	2.0	2	0	Nov 2	@	PIT	р	5	18	3.6	8	0
Nov 12	@	TB	S	0	0	-	0	0	Nov 12	@	TB	р	5	18	3.6	15	0
Nov 19	@	JAX	S	4	2	0.5	4	0	Nov 19	@	JAX	р	4	14	3.5	5	0
Nov 26		CAR	S	3	-3	-1.0	-1	0	Nov 26		CAR	р	2	6	3.0	8	0
Dec 3		IND	S	2	5	2.5	6	0	Dec 3		IND	р	16	75	4.7	19	0
Dec 11	@	MIA	S	4	15	3.8	11	0	Dec 11	@	MIA	р	7	29	4.1	8	0
Dec 17		HOU	S	4	25	6.3	11	1	Dec 17		HOU	р	9	30	3.3	9	0
Dec 24		SEA	IA	0	0	-	0	0	Dec 24		SEA	р	9	40	4.4	11	0
Dec 31	@	HOU	0	0	0	-	0	0	Dec 31	@	HOU	0	0	0	-	0	0
W18 2023 Totals		JAX	0 8 / 8	0 25	0 57	2.3	0 11	0 1	W18 2023 Totals	_	JAX	0 15 / 0	91	0 428	4.7	0 23	0 1
2025 Totals			RYAN TA	_			• • •		ZUZU TOLUK	,			WILL		7.7	23	
						, RUSHING									RUSHING	i	
Date		Орр	GP/GS	Att	Yds	Avg	Lg	TD	Date		Орр	GP/GS	Att	Yds	Avg	Lg	TD
Sept 10	@	NO	S	3	5	1.7	2	0	Sept 10	@	NO	DNP	0	0	-	0	0
Sept 17		LAC	S	1	12	12.0	12t	1	Sept 17		LAC	DNP	0	0	-	0	0
Sept 24	@	CLE	S	0	0	-	0	0	Sept 24	@	CLE	DNP	0	0	-	0	0
Oct 1		CIN	S	6	11	1.8	7	0	Oct 1		CIN	DNP	0	0	-	0	0
Oct 8	@	IND	S	2	12	6.0	13	0	Oct 8	@	IND	DNP	0	0	-	0	0
Oct 15	_	BAL	S	0	0	-	0	0	Oct 15		BAL	р	3	17	5.7	11	0
Oct 29		ATL	IA	0	0	-	0	0	Oct 29		ATL	р	2	4	2.0	4	0
Nov 2	@	PIT	IA	0	0	-	0	0	Nov 2	@	PIT	DNP	0	0	-	0	0
Nov 12	@	TB	IA	0	0	-	0	0	Nov 12	@	TB	DNP	0	0	-	0	0
Nov 12	@	JAX	DNP	0	0	-	0	0	Nov 19	@	JAX	IA	0	0	-	0	0
Nov 26	ح	CAR	DNP	0	0	-	0	0	Nov 26		CAR	IA	0	0	-	0	0
Dec 3		Ind	р	0	0	-	0	0	Dec 3		IND	IA	0	0	-	0	0
Dec 3	@	MIA	DNP	0	0	-	0	0	Dec 11	@	MIA	IA	0	0	-	0	0
Dec 11	w	HOU	DNP	0	0	-	0	0	Dec 17	•	HOU	IA	0	0	-	0	0
Dec 17		SEA	S	2	37	18.5	23	0	Dec 17		SEA	DNP	0	0	-	0	0
	@		0	0	0	18.5	0	0	Dec 24 Dec 31	<u>@</u>	HOU	0 0	0	0	-	0	0
Dec 31 W18	w	HOU	0	0	0	-	0	0	Jan 6/7	س	JAX	0	0	0	-	0	0
2023 Totals		JAX	8 / 7	14	77	5.5	23	1	2023 Totals		JAA	2 / 0	5	21	4.2	11	0
LULU I ULAIS			0 1 1	"		J.J	23	- '	LULU I UIAIS	,		2 / U	_ ,	41	7.4		J

Other rushers: TE C. Okonkwo (1 rush, 4 yards vs ATL, 10/29; 1 rush, 2 yards vs IND, 12/3)

WR D. Hopkins (1 rush, 5 yds @ PIT, 11/2; 1 rush, 4 yards vs IND, 12/3), S A. Hooker (1 rush, 2 yards vs ATL, 10/29),

WR C. Moore (1 rush, 38 yards @ JAX, 11/19), P R. Stonehouse (1 rush, -11 yards vs IND, 12/4)

2023 TENNESSEE TITANS INDIVIDUAL GAME-BY-GAME RECEIVING STATISTICS

			TREYLO	N BURK	(S (WR))						MASON	KINSE	(WR)			
					<u> </u>	ECEIVIN	G							<u> </u>	ECEIVIN	G	
Date		Орр	GP / GS	No	Yds	Avg	Lg	TD	Date		Орр	GP/GS	No	Yds	Avg	Lg	TD
Sept 10	@	NO	S	2	18	9.0	14	0	Sept 10	@	NO	0	0	0	0.0	0	-
Sept 17		LAC	S	3	76	25.3	70	0	Sept 17		LAC	0	0	0	0.0	0	-
Sept 24	@	-	S	1	5	5.0	5	0	Sept 24	@	CLE	0	0	0	0.0	0	-
Oct 1	_	CIN	IA	0	0	-	0	0	Oct 1	_	CIN	0	0	0	0.0	0	-
Oct 8	@		IA	0	0	-	0	0	Oct 8	@	IND	0	0	0	0.0	0	-
Oct 15		BAL	IA O	0	0	-	0	0	Oct 15		BAL	0	0	0	0.0	0	-
Oct 29	_	ATL	S	0	0	-	0	0	Oct 29	_	ATL	0	0	0	0.0	0	-
Nov 2	@	PIT	S	2	23	11.5	21	0	Nov 2	@	PIT	0	0	0	0.0	0	-
Nov 12	@	TB	IA IA	0	0	-	0	0	Nov 12	@	TB	0	0	0	0.0	0	-
Nov 19	@	JAX	IA IA	0	0	-	0	0	Nov 19	@	JAX	0	0	0	0.0	0	-
Nov 26 Dec 3		CAR	p	0	0	-	0	0	Nov 26 Dec 3		CAR	0	0	0	0.0	0	-
Dec 3	@		S	1	1	1.0	1	0	Dec 3	@	MIA	0	0	0	0.0	0	-
Dec 17	<u>@</u>	HOU	S	3	62	20.7	37	0	Dec 17	w.	HOU	0	0	0	0.0	0	_
Dec 17		SEA	S	2	25	12.5	13	0	Dec 17		SEA	1	6	0	6.0	0	_
Dec 31	@		0	0	0	-	0	0	Dec 31	@		0	0	0	0.0	0	-
W18	•	JAX	0	0	0	-	0	0	W18	•	JAX	0	0	0	0.0	0	-
2023 Totals		UNIX	9 / 8	14	210	15.0	70	0	2023 Totals		UAA	1 6	6	0	6.0	0	-
			COLTON					-				DERRICK	-			-	
						ECEIVIN	G								ECEIVIN	G	
Date		Орр	GP / GS	No	Yds	Avg	Lg	TD	Date		Орр	GP/GS	No	Yds	Avg	Lg	TD
Sept 10	@	NO	IA	0	0	-	0	0	Sept 10	@	NO	S	2	56	28.0	46	0
Sept 17		LAC	IA	0	0	-	0	0	Sept 17		LAC	S	3	15	5.0	9	0
Sept 24	@	CLE	IA	0	0	-	0	0	Sept 24	@	CLE	S	0	0	-	0	0
Oct 1		CIN	р	0	0	-	0	0	Oct 1		CIN	S	1	11	11.0	11	0
Oct 8	@	IND	р	0	0	-	0	0	Oct 8	@	IND	S	3	19	6.3	13	0
Oct 15		BAL	р	0	0	-	0	0	Oct 15		BAL	S	2	16	8.0	9	0
Oct 29		ATL	IA	0	0	-	0	0	Oct 29		ATL	S	4	21	5.3	8	0
Nov 2	@	PIT	IA	0	0	-	0	0	Nov 2	@	PIT	S	3	27	9.0	23	0
Nov 12	@	TB	IA	0	0	-	0	0	Nov 12	@	TB	S	1	-4	-4.0	-4	0
Nov 19	@	JAX	р	0	0	-	0	0	Nov 19	@	JAX	S	1	6	6.0	6	0
Nov 26		CAR	р	0	0	-	0	0	Nov 26		CAR	S	1	0	0.0	0	0
Dec 3	_	IND	р	0	0	-	0	0	Dec 3		IND	S	1	18	18.0	18	0
Dec 11	@	MIA	р	0	0	-	0	0	Dec 11	@	MIA	S	1	17	17.0	17	0
Dec 17		HOU	p	0	0	-	0	0	Dec 17		HOU	S	4	1	0.3	3	0
Dec 24	@	SEA	р 0	0	3	3.0	3	0	Dec 24	@	SEA	S 0	1	11	11.0	11	0
Dec 31 W18	@	HOU	0	0	0	-	0	0	Dec 31 W18	@	HOU	0	0	0	-	0	0
2023 Totals		JAX	9 / 0	1	3	3.0	3	0	2023 Totals		JAA	15 / 15	28	214	7.6	46	0
			DEANDRE	HOPKI			-					CHRIS N					
						ECEIVIN	G							<u> </u>	ECEIVIN	G	
Date		Opp	GP / GS	No	Yds	Avg	Lg	TD	Date		Орр	GP/GS	No	Yds	Avg	Lg	TD
Sept 10	@	NO	S	7	65	9.3	16	0	Sept 10	@	NO	р	0	0	-	0	0
Sept 17		LAC	S	4	40	10.0	14	0	Sept 17		LAC	р	1	49	49.0	49	0
Sept 24	@	CLE	S	3	48	16.0	26	0	Sept 24	@	CLE	р	2	41	20.5	33	0
Oct 1		CIN	S	4	63	15.8	38	0	Oct 1		CIN	S	1	44	44.0	44	0
Oct 8	@	IND	S	8	140	17.5	36	0	Oct 8	@	IND	р	0	0	-	0	0
Oct 15		BAL	S	1	20	20.0	20	0	Oct 15		BAL	S	1	6	6.0	6	0
Oct 29		ATL	S	4	128	32.0	61t	3	Oct 29		ATL	р	0	0	-	0	0
Nov 2	@	PIT	S	4	60	15.0	29	0	Nov 2	@	PIT	р	1	29	29.0	29	0
Nov 12	@	TB	S	3	27	9.0	15	0	Nov 12	@	TB	р	2	21	10.5	11	0
Nov 19	@	JAX	S	4	59	14.8	43t	1	Nov 19	@	JAX	р	1	49	49.0	49	0
Nov 26		CAR	S	3	49 75	16.3	19	0	Nov 26		CAR	S	3	41	13.7	22	0
Dec 3	_	IND	S	5	75	15.0	27	1	Dec 3		IND	S	1	12	12.0	12	0
Dec 11	@	MIA	S	7	124	17.7	45	1	Dec 11	@	MIA	p	1	22	22.0	22	0
Dec 17		HOU	S	2	21	10.5	17	0	Dec 17		HOU	р	3	39	13.0	23	0
Dec 24	_	SEA	S	2	20	10.0	13	0	Dec 24		SEA	р	1	9	9.0	9	0
Dec 31	@	HOU	0	0	0	-	0	0	Dec 31	@	HOU	0	0	0	-	0	0
W18		JAX	0	0	0	- 15 4	0	0	W18		JAX	0	0	0	-	0	0
2023 Totals			15 / 15	61	939	15.4	61t	6	2023 Totals			15 / 4	18	362	20.1	49	0

2023 TENNESSEE TITANS INDIVIDUAL GAME-BY-GAME RECEIVING STATISTICS

			CHIG OK	ONKW	O (TE)							KYLE P	HILIPS	(WR)			
					R	ECEIVIN	G								ECEIVIN	G	
Date		Opp	GP/GS	No	Yds	Avg	Lg	TD	Date		Орр	GP/GS	No	Yds	Avg	Lg	TD
	@	NO	S	0	0	-	0	0	Sept 11	@	NO	IR	0	0	-	0	0
Sept 17		LAC	S	4	35	8.8	20	0	Sept 17		LAC	IR	0	0	-	0	0
	@	CLE	S	3	7	2.3	6	0	Sept 24	@	CLE	IR	0	0	-	0	0
Oct 1		CIN	р	3	29	9.7	13	0	Oct 1		CIN	IR	0	0	-	0	0
	@	IND	S	5	33	6.6	11	0	Oct 8	@	IND	р	0	0	-	0	0
Oct 15		BAL	р	2	18	9.0	11	0	Oct 15		BAL	р	1	6	6.0	6	0
Oct 29	_	ATL	S	4	23	5.8	12	0	Oct 29	_	ATL	р	3	24	8.0	10	0
-	@	PIT	S	3	28	9.3	12	0	Nov 2	@	PIT	р	4	68	17.0	24	0
-	@	TB	S	3	27 6	9.0	15 6	0	Nov 12 Nov 19	@	TB	p	3	61 10	20.3	29 10	0
Nov 19	@	JAX CAR	p p	4	45	6.0 11.3	25	0	Nov 19 Nov 26	w	JAX CAR	р	1	-3	-3.0	-3	0
Dec 3		IND	S	3	62	20.7	39	0	Dec 3		IND	p IA	0	0	-3.0	0	0
	@	MIA	р	5	46	9.2	16	0	Dec 3	@	MIA	р	0	0	-	0	0
Dec 17	•	HOU	S	3	36	12.0	22	0	Dec 17	•	HOU	IA	0	0	-	0	0
Dec 24		SEA	S	6	63	10.5	17	1	Dec 24		SEA	IA	0	0		0	0
	@	HOU	0	0	0	-	0	0	Dec 31	@	HOU	0	0	0	-	0	0
W18	_	JAX	0	0	0		0	0	W18	_	JAX	0	0	0	-	0	0
2023 Totals			15 / 10	49	458	9.3	39	1	2023 Totals	s		8 / 0	13	166	12.8	29	0
			TYJAE S	SPEARS	S (RB)							TREVON	WESC	O (TE)			
					R	ECEIVIN	G							R	ECEIVIN	G	
Date		Орр	GP/GS	No	Yds	Avg	Lg	TD	Date		Орр	GP/GS	No	Yds	Avg	Lg	TD
	@	NO	р	3	27	9.0	17	0	Sept 10	@	NO	S	0	0	-	0	0
Sept 17		LAC	р	8	49	6.1	14	0	Sept 17		LAC	р	0	0	-	0	0
Sept 24	@	CLE	р	4	6	1.5	5	0	Sept 24	@	CLE	S	0	0	-	0	0
Oct 1		CIN	р	5	40	8.0	22	0	Oct 1		CIN	S	0	0	-	0	0
	@	IND	р	7	34	4.9	19t	1	Oct 8	@	IND	р	1	21	21.0	21	0
Oct 15		BAL	р	4	15	3.8	12	0	Oct 15		BAL	S	0	0	-	0	0
Oct 29		ATL	р	3	27	9.0	23	0	Oct 29		ATL	S	0	0	-	0	0
-	@	PIT	p	5	18	3.6	8	0	Nov 2	@	PIT	S	0	0	-	0	0
	@	TB	p	5	18	3.6	15	0	Nov 12	@	TB	S	0	0	-	0	0
Nov 19 Nov 26	@	JAX CAR	р	4	14 6	3.5	5 8	0	Nov 19	@	JAX	S S	0	0	-	0	0
Dec 3		IND	р	16	75	3.0 4.7	19	0	Nov 26 Dec 3		IND		0	0	-	0	0
	@	MIA	p p	7	29	4.1	8	0	Dec 3	@	MIA	p S	0	0	-	0	0
Dec 17	w	HOU	р	9	30	3.3	9	0	Dec 17	w	HOU	р	0	0	-	0	0
Dec 24		SEA	р	9	40	4.4	11	0	Dec 24		SEA	IA	0	0	-	0	0
	@	HOU	0	0	0		0	0	Dec 31	@	HOU	0	0	0		0	0
W18		JAX	0	0	0	-	0	0	W18		JAX	0	0	0	-	0	0
2023 Totals			15 / 0	91	428	4.7	23	1	2023 Totals	s		14 / 10	1	21	21.0	21	0
		NIC	K WESTBE	ROOK-I	KHINE	(WR)						JOSH \	WHYLE	(TE)			
				_	R	ECEIVIN	G							R	ECEIVIN	G	
Date		Орр	GP/GS	No	Yds	Avg	Lg	TD	Date		Орр	GP/GS	No	Yds	Avg	Lg	TD
	@	NO	р	4	58	14.5	24	0	Sept 10	@	NO	р	0	0	-	0	0
Sept 17	6	LAC	S	3	25	8.3	14	1	Sept 17		LAC	р	0	0	-	0	0
	@	CLE	p	0	0	-	0	0	Sept 24	@	CLE	р	0	0	-	0	0
Oct 1	@	CIN	S	5	51	10.2	22	1	Oct 1	@	CIN	р	2	26	13.0	24	1
	@	IND	S	1	9	9.0	9	0	Oct 8	@	IND	S	1	7	7.0	7	0
Oct 15		BAL	S	3	25 33	8.3	10	0	Oct 15		BAL	р	1	11 0	11.0	11	0
Oct 29 Nov 2	@	ATL PIT	p p	1	23	33.0 23.0	33t 23	0	Oct 29 Nov 2	@	ATL PIT	IA p	0	0	-	0	0
		TB	-	1	9	9.0	9	0	Nov 2 Nov 12	@	TB	S	2	16	8.0	10	0
		JAX	p S	1	7	7.0	7	0	Nov 12 Nov 19	@	JAX	S	1	7	7.0	7	0
Nov 26	_	CAR	S	4	41	10.3	18	0	Nov 26	•	CAR	р	1	11	11.0	11	0
Dec 3		IND	S	1	28	28.0	28	0	Dec 3		IND	р	1	16	16.0	16	0
	@	MIA	S	2	28	14.0	23	0	Dec 11	@	MIA	IA	0	0	-	0	0
Dec 17	J	HOU	S	1	33	33.0	33	0	Dec 17		HOU	IA	0	0	-	0	0
Dec 24		SEA	0	0	0	-	0	0	Dec 24		SEA	DNP	0	0	-	0	0
	@	HOU	0	0	0	-	0	0	Dec 31	@	HOU	0	0	0	-	0	0
W18		JAX	0	0	0	-	0	0	W18		JAX	0	0	0	-	0	0
			14 / 9	28	370	13.2	33t	3	2023 Totals			11 / 3	9	94	10.4	24	1

Other receivers: DT J. Simmons (1 rec, 2 yds, TD @ JAX, 11/19)

2023 TENNESSEE TITANS INDIVIDUAL GAME-BY-GAME PUNTING

					R	YAN S	TONEH	OUSE	(P)					
									PUNTING	;				
Date		Орр	GP/GS	No.	Yds	Avg	Ret	Yds	R Avg	ТВ	In	Lg	Blk	Net
Sept 10	@	NO	р	3	107	35.7	2	6	3.0	0	1	62	0	33.7
Sept 17		LAC	р	5	306	61.2	4	63	15.8	1	0	63	0	44.6
Sept 24	@	CLE	р	7	374	53.4	2	11	5.5	2	4	74	0	46.1
Oct 1		CIN	р	2	93	46.5	1	2	2.0	0	2	48	0	45.5
Oct 8	@	IND	р	1	43	43.0	1	5	5.0	0	0	43	0	38.0
Oct 15		BAL	р	5	263	52.6	3	91	30.3	0	2	57	0	34.4
Oct 29		ATL	р	8	420	52.5	1	6	6.0	2	6	72	0	46.8
Nov 2	@	PIT	р	3	171	57.0	2	13	6.5	0	3	61	0	52.7
Nov 12	@	TB	р	4	227	56.8	2	15	7.5	1	2	62	0	48.0
Nov 19	@	JAX	р	4	214	53.5	0	0	-	1	2	73	0	48.5
Nov 26		CAR	р	7	376	53.7	2	9	4.5	2	5	71	0	46.7
Dec 3		IND	р	4	218	54.5	2	22	11.0	1	1	63	1	35.2
2023 Tot	als		12 / 0	53	2,812	53.1	22	243	11.0	10	28	74	1	43.9
						TY Z	ZENTNE	R (P)						
									PUNTING	1				
Date		Орр	GP/GS	No.	Yds	Avg	Ret	Yds	R Avg	TB	In	Lg	Blk	Net
Dec 11	@	MIA	р	0	5	244.0	48.8	0	0.0	-	1	2	53	0.0
Dec 17		HOU	р	0	8	362.0	45.25	2	33.0	16.5	1	1	58	0.0
Dec 24		SEA	р	0	3	117.0	39	0	0.0	-	0	2	47	0.0
Dec 31	@	HOU	0	0	0	0.0	-	0	0.0	-	0	0	0	0.0
W18		JAX	0	0	0	0.0	-	0	0.0	-	0	0	0	0.0
2023 Tot	als		3 / 0	0	16	723.0	45.188	2	33.0	16.5	2	5	58	0.0

Other Punters: N. Folk (2 punts for 81 yards vs IND, 12/3)

2023 INDIVIDUAL GAME-BY-GAME PUNT AND KICKOFF RETURNS

						CHR	RIS MO	ORE (W	R)						
							PUNT R	ETURNS				KICK	OFF RET	URNS	
Date		Opp	GP/0	SS	No	FC	Yds	Avg	Lg	TD	No	Yds	Avg	Lg	TD
Sept 10	@	NO	р		0	0	0	-	0	0	0	0	-	0	0
Sept 17		LAC	р		0	0	0	-	0	0	0	0	-	0	0
Sept 24	@	CLE	р		0	0	0	-	0	0	0	0	-	0	0
Oct 1		CIN	S		0	0	0	-	0	0	0	0	-	0	0
Oct 8	@	IND	р		0	0	0	-	0	0	0	0	-	0	0
Oct 15		BAL	S		0	0	0	-	0	0	0	0	-	0	0
Oct 29		ATL	р		0	0	0	-	0	0	0	0	-	0	0
Nov 2	@	PIT	р		0	0	0	-	0	0	0	0	-	0	0
Nov 12	@	TB	р		0	0	0	-	0	0	0	0	-	0	0
Nov 19	@	JAX	р		0	0	0	-	0	0	1	21	21.0	21	0
Nov 26		CAR	р		0	0	0	-	0	0	0	0	-	0	0
Dec 3		IND	р		0	0	0	-	0	0	0	0	-	0	0
Dec 11	@	MIA	р		0	0	0	-	0	0	1	23	23.0	23	0
Dec 17		HOU	р		0	0	0	-	0	0	1	19	19.0	19	0
Dec 24		SEA	0		0	0	0	-	0	0	1	26	26.0	26	0
Dec 31	@	HOU	0		0	0	0	-	0	0	0	0	-	0	0
W18		JAX	15		0	0	0	-	0	0	0	0	-	0	0
2023 Totals			0 0	0	0	0	0	0.0	0	0	4	89	22.3	26	0

					KEAR	IS JAC	KSON (WR)						
							ETURNS				KICK	OFF RET	URNS	
Date		aaO	GP/GS	No	FC	Yds	Ava	La	TD	No	Yds	Ava	La	TD
Sept 10	@	NO	р	4	0	37	9.3	14	0	0	0	-	0	0
Sept 17		LAC	p	2	3	11	5.5	11	0	0	0	-	0	0
Sept 24	@	CLE	0	0	0	0	-	0	0	0	0	-	0	0
					TYJ	AE SPE	ARS (R	(B)						
						PUNT R	ETURNS	i			KICK	OFF RET	URNS	
Date		Орр	GP/GS	No	FC	Yds	Avg	Lg	TD	No	Yds	Avg	Lg	TD
Sept 10	@	NO	р	0	0	0	-	0	0	0	0	-	0	0
Sept 17		LAC	р	0	0	0	-	0	0	0	0	-	0	0
Sept 24	@	CLE	р	0	0	0	-	0	0	1	21	21.0	21	0
Oct 1		CIN	р	0	0	0	-	0	0	1	16	16.0	16	0
Oct 8	@	IND	р	0	0	0	-	0	0	1	12	12.0	12	0
Oct 15		BAL	р	0	0	0	-	0	0	0	0	-	0	0
Oct 29		ATL	р	0	0	0	-	0	0	0	0	-	0	0
Nov 2	@	PIT	р	0	0	0	-	0	0	2	46	23.0	29	0
Nov 12	@	TB	р	0	0	0	-	0	0	0	0	-	0	0
Nov 19	@	JAX	р	0	0	0	-	0	0	4	81	20.3	26	0
Nov 26		CAR	р	0	0	0	-	0	0	2	54	27.0	33	0
Dec 3		IND	р	0	0	0	-	0	0	2	40	20.0	20	0
Dec 11	@	MIA	<u>p</u>	0	0	0	-	0	0	0	0	-	0	0
Dec 17		HOU	р	0	0	0	-	0	0	0	0	-	0	0
Dec 24		SEA	р	0	0	0	-	0	0	0	0	-	0	0
Dec 31	@	HOU	0	0	0	0	-	0	0	0	0	-	0	0
W18		JAX	0	0	0	0	-	0	0	0	0	-	0	0
2023 Totals			15 / 0	0	0	0	-	0	0	13	270	20.8	33	0
							.IPS (W	,						
							ETURNS				KICK	OFF RET	URNS	
Date		Орр	GP/GS	No	FC	Yds	Avg	Lg	TD	No	Yds	Avg	Lg	TD
Sept 10	@	NO	IR	0	0	0	-	0	0	0	0	-	0	0
Sept 17		LAC	IR	0	0	0	-	0	0	0	0	-	0	0
Sept 24	@	CLE	IR	0	0	0	-	0	0	0	0	-	0	0
Oct 1		CIN	IR	0	0	0	-	0	0	0	0	-	0	0
Oct 8	@	IND	р	1	0	12	12.0	12	0	0	0	-	0	0
Oct 15		BAL	р	3	0	11	3.7	11	0	0	0	-	0	0
Oct 29		ATL	р	0	0	0	-	0	0	1	13	13.0	13	0
Nov 2	@	PIT	р	0	0	0	-	0	0	0	0	-	0	0
Nov 12	@	TB	р	0	0	0	-	0	0	0	0	-	0	0
Nov 19	@	JAX	р	0	0	0	-	0	0	0	0	-	0	0
Nov 26		CAR	р	0	0	0	-	0	0	0	0	-	0	0
Dec 3		IND	IA	0	0	0	-	0	0	0	0	-	0	0
Dec 11	@	MIA	<u>p</u>	0	0	0	-	0	0	0	0	-	0	0
Dec 17		HOU	IA	0	0	0	-	0	0	0	0	-	0	0
Dec 24		SEA	IA	0	0	0	-	0	0	0	0	-	0	0
Dec 31	@	HOU	0	0	0	0	-	0	0	0	0	-	0	0
W18		JAX	0	0	0	0	-	0	0	0	0	-	0	0
2023 Totals			8 / 0	4	0	23	5.8	12	0	1	13	13.0	13	0

2023 INDIVIDUAL GAME-BY-GAME PUNT AND KICKOFF RETURNS

					MAG	ON KIN	NSEY (W	ID)						
				T			•				KICKO	VEE DET	IDNC	
Date		Орр	GP/GS	No	FC	Yds	ETURNS Avg		TD	No	Yds	OFF RETI		TD
	@			0	0			Lg	0				Lg	
Sept 10	w	NO	PS			0	-	0	-	0	0	-		0
Sept 17		LAC	PS	0	0	0	-	0	0	0	0	-	0	0
Sept 24	@	CLE	р	1	1	13	13.0	13	0	0	0	-	0	0
Oct 1		CIN	р	3	0	37	12.3	21	0	0	0	-	0	0
Oct 8	@	IND	PS	0	0	0	-	0	0	0	0	-	0	0
Oct 15		BAL	PS	0	0	0	-	0	0	0	0	-	0	0
Oct 29		ATL	PS	0	0	0	-	0	0	0	0	-	0	0
Nov 2	@	PIT	PS	0	0	0	-	0	0	0	0	-	0	0
Nov 12	@	TB	PS	0	0	0	-	0	0	0	0	-	0	0
Nov 19	@	JAX	PS	0	0	0	-	0	0	0	0	-	0	0
Nov 26		CAR	PS	0	0	0	-	0	0	0	0	-	0	0
Dec 3		IND	PS	0	0	0	-	0	0	0	0	-	0	0
Dec 11	@	MIA	<u>PS</u>	0	0	0	-	0	0	0	0	-	0	0
Dec 17		HOU	р	4	1	17	4.3	6	0	0	0	-	0	0
Dec 24		SEA	p	1	2	11	11.0	11	0	0	0	-	0	0
Dec 31	@	HOU	0	0	0	0	-	0	0	0	0	-	0	0
W18		JAX	0	0	0	0	-	0	0	0	0	-	0	0
2023 Totals			4 / 0	9	4	78	8.7	21	0	0	0	-	0	0

					ERI	C GARI	ROR (DI	В)						
						PUNT R	ETURNS				KICK	OFF RET	URNS	
Date		Орр	GP/GS	No	FC	Yds	Avg	Lg	TD	No	Yds	Avg	Lg	TD
Sept 10	@	NO	PS	0	0	0	-	0	0	0	0	-	0	0
Sept 17		LAC	р	0	0	0	-	0	0	0	0	-	0	0
Sept 24	@	CLE	PS	0	0	0	-	0	0	0	0	-	0	0
Oct 1		CIN	PS	0	0	0	-	0	0	0	0	-	0	0
Oct 8	@	IND	PS	0	0	0	-	0	0	0	0	-	0	0
Oct 15		BAL	PS	0	0	0	-	0	0	0	0	-	0	0
Oct 29		ATL	S	5	1	32	6.4	15	0	0	0	-	0	0
Nov 2	@	PIT	р	2	1	7	3.5	8	0	0	0	-	0	0
Nov 12	@	TB	р	3	1	23	7.7	15	0	0	0	-	0	0
Nov 19	@	JAX	р	1	0	15	15.0	15	0	0	0	-	0	0
Nov 26		CAR	р	2	1	16	8.0	11	0	0	0	-	0	0
Dec 3		IND	р	4	0	36	9.0	15	0	0	0	-	0	0
Dec 11	@	MIA	<u>p</u>	4	1	30	7.5	14	0	0	0	-	0	0
Dec 17		HOU	р	0	0	0	-	0	0	0	0	-	0	0
Dec 24		SEA	S	0	0	0	-	0	0	0	0	-	0	0
Dec 31	@	HOU	0	0	0	0	-	0	0	0	0	-	0	0
W18		JAX	0	0	0	0	-	0	0	0	0	-	0	0
2023 Totals			10 / 2	21	5	159	7.6	15	0	0	0	-	0	0

Other Returners: (none)

2023 TENNESSEE TITANS INDIVIDUAL GAME-BY-GAME DEFENSIVE STATISTICS

							^ 7 ==	AL 6		2 (1 B)									
				TAG	CKLES		AZEE	Z AL-S	SHAAII	R (LB)		ERCEP	TIONS			ELIN	/BLES		
Date		Орр	GP / GS	Tot	Solo	Asst	Sk	Yds	QBP	TFL	No	Yds	Lg	TD	PD	FF	FR	Yds	SpT
Sept 10	@	NO	S S	6	2	4	0.0	0.0	0	0	0	0	0	0	0	0	0	0	0
Sept 17		LAC	S	8	5	3	0.0	0.0	0	0	0	0	0	0	0	0	0	0	0
Sept 24	@	CLE	S	9	3	6	1.0	2.0	2	2	0	0	0	0	0	0	0	0	0
Oct 1		CIN	S	9	5	4	0.0	0.0	2	1	0	0	0	0	2	0	0	0	0
Oct 8	@	IND	S	15	7	8	0.0	0.0	0	0	0	0	0	0	0	0	0	0	0
Oct 15		BAL	S	15	9	6	0.0	0.0	1	0	0	0	0	0	0	0	0	0	0
Oct 29		ATL	S	11	7	4	0.0	0.0	1	1	0	0	0	0	0	0	1	0	0
Nov 2		PIT	S	10	2	8	0.0	0.0	0	0	0	0	0	0	1	0	0	0	0
Nov 12	@	TB	S	6	0	6	0.0	0.0	0	0	0	0	0	0	0	0	0	0	0
Nov 19	@	JAX	S	5	3	2	0.0	0.0	0	0	0	0	0	0	1	0	0	0	0
Nov 26		CAR	S	8	6	2	0.0	0.0	0	0	0	0	0	0	0	0	0	0	0
Dec 3		IND	S	12	8	4	1.0	0.0	2	0	0	0	0	0	0	0	0	0	0
Dec 11	@	MIA	S	10	7	3	0.0	0.0	1	0	0	0	0	0	0	0	0	0	0
Dec 17		HOU	S	13	7	6	0.0	0.0	1	2	0	0	0	0	0	0	0	0	0
Dec 24	_	SEA	S	8	4	4	0.0	0.0	1	2	0	0	0	0	0	0	0	0	0
Dec 31	@	HOU	0	0	0	0	0.0	0.0	0	0	0	0	0	0	0	0	0	0	0
W18 2023 Totals		JAX	0 15 / 15	0 145	0 75	0 70	0.0 2.0	0.0 2.0	0 11	0 8	0 0	0 0	0 0	0 0	0 4	0 0	1	0 0	0 0
LUZU TUIdIS			15 / 15	140	10	, 0		IICO A			U	J	J	J	4	U		,	U
				TAG	CKLES						INT	ERCEP	TIONS			FUI	/BLES	·	
Date		Орр	GP / GS	Tot	Solo	Asst	Sk	Yds	QBP	TFL	No	Yds	Lg	TD	PD	FF	FR	Yds	SpT
Sept 10	@	NO	S	5	4	1	1.5	10.5	6	1	0	0	0	0	0	0	0	0	0
Sept 17	_	LAC	S	3	3	0	1.0	7.0	2	1	0	0	0	0	0	0	0	0	0
Sept 24	@	CLE	p	2	2	0	1.0	16.0	3	1	0	0	0	0	0	1	0	0	0
Oct 1	@	CIN	S S	4	0	4	0.5	4.0	2	0	0	0	0	0	0	0	0	0	0
Oct 8 Oct 15	@	IND BAL	S	2 4	0	2	0.0	0.0	3	0	0	0	0	0	0	0	0	0	0
Oct 29		ATL	S	4	1	3	1.0	10.0	3	1	0	0	0	0	2	0	0	0	0
Nov 2	@	PIT	S	3	1	2	0.0	0.0	1	0	0	0	0	0	1	0	0	0	0
Nov 12	@	ТВ	S	3	3	0	1.0	1.0	5	1	0	0	0	0	0	0	0	0	0
Nov 19	@	JAX	р	1	1	0	0.0	0.0	3	1	0	0	0	0	0	0	0	0	0
Nov 26		CAR	S	3	3	0	2.0	17.0	7	3	0	0	0	0	0	0	0	0	0
Dec 3		IND	S	4	3	1	1.0	3.0	5	0	0	0	0	0	1	1	0	0	0
Dec 11	@	MIA	S	2	2	0	0.0	0.0	4	0	0	0	0	0	0	0	0	0	0
Dec 17		HOU	S	4	4	0	2.0	19.0	4	2	0	0	0	0	0	0	0	0	0
Dec 24		SEA	S	4	0	4	0.5	0.0	5	0	0	0	0	0	0	0	0	0	0
Dec 31	@	HOU	0	0	0	0	0.0	0.0	0	0	0	0	0	0	0	0	0	0	0
W18 2023 Totals		JAX	15 / 13	0 48	0 29	0 19	0.0 11.5	0.0 87.5	0 55	0 12	0	0	0	0	0 4	0 2	0	0	0
2025 10(8)3	,		13 / 13	70	23	13	11.5	07.5	33	12	Ū		Ů	Ů			Ů		
							TF	RE AVE	ERY (C	:B)									
				TAG	CKLES						INT	ERCEP	TIONS			FUI	/BLES		
Date		Орр	GP/GS	Tot	Solo	Asst	Sk	Yds	QBP	TFL	No	Yds	Lg	TD	PD	FF	FR	Yds	SpT
Sept 10	@	NO	IA	0	0	0	0.0	0.0	0	0	0	0	0	0	0	0	0	0	0
Sept 17		LAC	р	8	7	1	0.0	0.0	0	1	0	0	0	0	1	0	0	0	0
Sept 24	@	CLE	р	0	0	0	0.0	0.0	0	0	0	0	0	0	0	0	0	0	0
Oct 1		CIN	р	0	0	0	0.0	0.0	0	0	0	0	0	0	0	0	0	0	0
Oct 8	@	IND	р	0	0	0	0.0	0.0	0	0	0	0	0	0	0	0	0	0	0
Oct 15		BAL	р	2	2	0	0.0	0.0	0	0	0	0	0	0	0	0	0	0	0
Oct 29		ATL	р	0	0	0	0.0	0.0	0	0	0	0	0	0	0	0	0	0	0
Nov 2		PIT	р	4	3	1	0.0	0.0	0	0	0	0	0	0	0	0	0	0	0
Nov 12		ТВ	р	0	0	0	0.0	0.0	0	0	0	0	0	0	0	0	0	0	0
Nov 19	@	JAX	р	2	2	0	0.0	0.0	0	0	0	0	0	0	0	0	0	0	0
Nov 26		CAR	p	0	0	0	0.0	0.0	0	0	0	0	0	0	0	0	0	0	0
Dec 3	_	IND	p	0	0	0	0.0	0.0	0	0	0	0	0	0	1	0	0	0	0
Dec 11	@	MIA	S	5	5	0	0.0	0.0	0	0	0	0	0	0	0	0	0	0	2
Dec 17 Dec 24		HOU SEA	p S	4 6	3 5	1	0.0	0.0	0	1	0	0	0	0	0	0	0	0	0
	0	HOU	0	0	0	0	0.0	0.0	0	0	0	0	0	0	0	0	0	0	0
Dec 31		. 100																	
Dec 31 W18		JAX	0	0	0	0	0.0	0.0	0	0	0	0	0	0	0	0	0	0	0

2023 TENNESSEE TITANS INDIVIDUAL GAME-BY-GAME DEFENSIVE STATISTICS

							MI	KE BR	OWN	(S)									
				TA	CKLES						INT	ERCEP	TIONS			FUN	IBLES		
Date		Орр	GP/GS	Tot	Solo	Asst	Sk	Yds	QBP	TFL	No	Yds	Lg	TD	PD	FF	FR	Yds	SpT
Sept 10	@	NO	р	0	0	0	0.0	0.0	0	0	0	0	0	0	0	0	0	0	0
Sept 17		LAC	р	0	0	0	0.0	0.0	0	0	0	0	0	0	1	0	0	0	0
Sept 24	@	CLE	р	0	0	0	0	0.0	0	0	0	0	0	0	0	0	0	0	0
Oct 1		CIN	IR	0	0	0	0.0	0.0	0	0	0	0	0	0	0	0	0	0	0
Oct 8	@	IND	IR	0	0	0	0.0	0.0	0	0	0	0	0	0	0	0	0	0	0
Oct 15		BAL	IR	0	0	0	0.0	0.0	0	0	0	0	0	0	0	0	0	0	0
Oct 29		ATL	IR	0	0	0	0.0	0.0	0	0	0	0	0	0	0	0	0	0	0
Nov 2	@	PIT	IR	0	0	0	0.0	0.0	0	0	0	0	0	0	0	0	0	0	0
Nov 12	@	ТВ	IR	0	0	0	0.0	0.0	0	0	0	0	0	0	0	0	0	0	0
Nov 19	@	JAX	р	2	1	1	0.0	0.0	0	0	0	0	0	0	0	0	0	0	0
Nov 26		CAR	р	0	0	0	0.0	0.0	0	0	0	0	0	0	0	0	0	0	0
Dec 3		IND	р	0	0	0	0.0	0.0	0	0	0	0	0	0	0	0	0	0	0
Dec 11	@	MIA	IA	0	0	0	0.0	0.0	0	0	0	0	0	0	0	0	0	0	0
Dec 17		HOU	IA	0	0	0	0.0	0.0	0	0	0	0	0	0	0	0	0	0	0
Dec 24		SEA	S	4	3	1	0.0	0.0	1	0	0	0	0	0	0	0	0	0	0
Dec 31	@	HOU	0	0	0	0	0.0	0.0	0	0	0	0	0	0	0	0	0	0	0
W18		JAX	0	0	0	0	0.0	0.0	0	0	0	0	0	0	0	0	0	0	0
2023 Totals		,	7 / 1	6	4	2	0.0	0.0	1	0	0	0	0	0	1	0	0	0	0

								KE	VIN B	YARD	(S)									
					TAG	CKLES						INT	ERCEP	TIONS			FUN	/IBLES		İ
Date		Opp	GI	P/GS	Tot	Solo	Asst	Sk	Yds	QBP	TFL	No	Yds	Lg	TD	PD	FF	FR	Yds	SpT
Sept 10	@	NO		S	8	5	3	0.0	0.0	0	0	0	0	0	0	0	0	0	0	0
Sept 17		LAC		S	12	7	5	0.0	0.0	0	0	0	0	0	0	0	0	0	0	0
Sept 24	@	CLE		S	2	1	1	0.0	0.0	0	0	0	0	0	0	0	0	0	0	0
Oct 1		CIN		S	6	6	0	0.0	0.0	1	0	0	0	0	0	0	0	1	0	0
Oct 8	@	IND		S	9	3	6	0.0	0.0	0	0	0	0	0	0	0	0	0	0	0
Oct 15		BAL		S	10	8	2	0.0	0.0	0	0	0	0	0	0	0	0	0	0	0
2023 Totals			6	/ 6	47	30	17	0.0	0.0	1	0	0	0	0	0	0	0	1	0	0

					M	IARL	ON DA	VIDSC	N (DI	_)								
			TAG	CKLES						INT	ERCEP	TIONS			FUN	/IBLES		
Date	Орр	GP/GS	Tot	Solo	Asst	Sk	Yds	QBP	TFL	No	Yds	Lg	TD	PD	FF	FR	Yds	SpT
Dec 11	@ MIA	р	1	0	1	0.0	0.0	0	0	0	0	0	0	0	0	0	0	0
Dec 17	HOU	р	2	2	0	1.0	8.0	1	1	0	0	0	0	0	0	0	0	0
Dec 24	SEA	S	2	1	1	0.0	0.0	3	1	0	0	0	0	0	0	0	0	0
Dec 31	@ HOU	0	0	0	0	0.0	0.0	0	0	0	0	0	0	0	0	0	0	0
W18	JAX	0	0	0	0	0.0	0.0	0	0	0	0	0	0	0	0	0	0	0
2023 Totals		3 / 1	5	3	2	1.0	8.0	4	2	0	0	0	0	0	0	0	0	0

						JOJ	o Doi	MANN	(LB)									
-			TA	CKLES						INT	ERCEP	TIONS			FUN	IBLES		
Date	Орр	GP / GS	Tot	Solo	Asst	Sk	Yds	QBP	TFL	No	Yds	Lg	TD	PD	FF	FR	Yds	SpT
Dec 17	HOU	р	0	0	0	0.0	0.0	0	0	0	0	0	0	0	0	0	0	1
Dec 24	SEA	р	0	0	0	0.0	0.0	0	0	0	0	0	0	0	0	0	0	0
Dec 31	@ HOU	0	0	0	0	0.0	0.0	0	0	0	0	0	0	0	0	0	0	0
W18	JAX	0	0	0	0	0.0	0.0	0	0	0	0	0	0	0	0	0	0	0
2023 Totals		3 / 0	0	0	0	0.0	0.0	0	0	0	0	0	0	0	0	0	0	2

						1	ΓERR	ELL E	DMUN	DS (S	5)								
				TA	CKLES						INT	ERCEP	TIONS			FUN	/BLES	·	
Date		Орр	GP/GS	Tot	Solo	Asst	Sk	Yds	QBP	TFL	No	Yds	Lg	TD	PD	FF	FR	Yds	SpT
Oct 29		ATL	р	1	1	0	0.0	0.0	0	0	0	0	0	0	0	0	0	0	1
Nov 2	@	PIT	S	4	4	0	0.0	0.0	0	0	0	0	0	0	0	0	0	0	0
Nov 12	@	TB	р	0	0	0	0.0	0.0	1	0	0	0	0	0	0	0	0	0	0
Nov 19	@	JAX	р	4	3	1	1.0	1.0	1	1	0	0	0	0	0	0	0	0	1
Nov 26		CAR	IA	0	0	0	0.0	0.0	0	0	0	0	0	0	0	0	0	0	0
Dec 3		IND	IA	0	0	0	0.0	0.0	0	0	0	0	0	0	0	0	0	0	0
Dec 11	@	MIA	р	0	0	0	0.0	0.0	0	0	0	0	0	0	0	0	0	0	0
Dec 17		HOU	р	1	1	0	1.0	10.0	1	1	0	0	0	0	0	0	0	0	1
Dec 24		SEA	р	1	0	1	0.5	0.0	2	0	0	0	0	0	1	0	0	0	0
Dec 31	@	HOU	0	0	0	0	0.0	0.0	0	0	0	0	0	0	0	0	0	0	0
W18		JAX	0	0	0	0	0.0	0.0	0	0	0	0	0	0	0	0	0	0	0
2023 Totals			7 / 1	11	9	2	2.5	11.0	5	2	0	0	0	0	1	0	0	0	3

2023 TENNESSEE TITANS INDIVIDUAL GAME-BY-GAME DEFENSIVE STATISTICS

							KRIST	TIAN F	ULTO	V (CB)								
				TA	CKLES						INT	ERCEP	TIONS			FUN	/BLES		
Date		Орр	GP/GS	Tot	Solo	Asst	Sk	Yds	QBP	TFL	No	Yds	Lg	TD	PD	FF	FR	Yds	SpT
Sept 10	@	NO	S	2	2	0	0.0	0.0	0	0	0	0	0	0	0	0	0	0	0
Sept 17		LAC	IA	0	0	0	0.0	0.0	0	0	0	0	0	0	0	0	0	0	0
Sept 24	@	CLE	S	9	7	2	0.0	0.0	0	1	0	0	0	0	0	0	0	0	0
Oct 1		CIN	S	2	2	0	0.0	0.0	0	0	0	0	0	0	1	0	0	0	0
Oct 8	@	IND	S	7	6	1	0.0	0.0	0	0	0	0	0	0	1	0	0	0	0
Oct 15		BAL	S	4	3	1	0.0	0.0	0	0	0	0	0	0	1	0	0	0	0
Oct 29		ATL	S	9	5	4	0.0	0.0	0	0	0	0	0	0	1	0	0	0	0
Nov 2	@	PIT	S	5	4	1	0.0	0.0	0	1	0	0	0	0	1	0	0	0	0
Nov 12	@	TB	S	1	1	0	0.0	0.0	0	0	0	0	0	0	0	0	0	0	0
Nov 19	@	JAX	S	5	5	0	0.0	0.0	0	0	0	0	0	0	0	0	0	0	0
Nov 26		CAR	S	1	1	0	0.0	0.0	0	0	0	0	0	0	0	0	0	0	0
Dec 3		IND	S	1	1	0	0.0	0.0	0	0	0	0	0	0	0	0	0	0	0
Dec 11	@	MIA	IA	0	0	0	0.0	0.0	0	0	0	0	0	0	0	0	0	0	0
2023 Totals			11 / 11	46	37	9	0.0	0.0	0	2	0	0	0	0	5	0	0	0	0

ERIC GARROR (DB)																			
				TAG	KLES						INTERCEPTIONS					FUMBLES			
Date		Орр	GP/GS	Tot	Solo	Asst	Sk	Yds	QBP	TFL	No	Yds	Lg	TD	PD	FF	FR	Yds	SpT
Sept 10	@	NO	PS	0	0	0	0.0	0.0	0	0	0	0	0	0	0	0	0	0	0
Sept 17		LAC	р	0	0	0	0.0	0.0	0	0	0	0	0	0	0	0	0	0	0
Sept 24	@	CLE	PS	0	0	0	0.0	0.0	0	0	0	0	0	0	0	0	0	0	0
Oct 1		CIN	PS	0	0	0	0.0	0.0	0	0	0	0	0	0	0	0	0	0	0
Oct 8	@	IND	PS	0	0	0	0.0	0.0	0	0	0	0	0	0	0	0	0	0	0
Oct 15		BAL	PS	0	0	0	0.0	0.0	0	0	0	0	0	0	0	0	0	0	0
Oct 29		ATL	S	4	4	0	0.0	0.0	1	0	0	0	0	0	0	0	0	0	0
Nov 2	@	PIT	р	1	1	0	0.0	0.0	0	0	0	0	0	0	0	0	0	0	0
Nov 12	@	TB	р	5	4	1	0.0	0.0	1	1	0	0	0	0	0	0	0	0	0
Nov 19	@	JAX	р	2	1	1	0.0	0.0	0	0	0	0	0	0	0	0	0	0	0
Nov 26		CAR	р	0	0	0	0.0	0.0	0	0	0	0	0	0	0	0	0	0	0
Dec 3		IND	р	0	0	0	0.0	0.0	0	0	0	0	0	0	0	0	0	0	0
Dec 11	@	MIA	р	1	1	0	0.0	0.0	0	0	0	0	0	0	0	0	0	0	0
Dec 17		HOU	р	3	3	0	0.0	0.0	0	0	0	0	0	0	1	0	0	0	0
Dec 24		SEA	S	2	2	0	0.0	0.0	0	0	0	0	0	0	1	0	0	0	0
Dec 31	@	HOU	0	0	0	0	0.0	0.0	0	0	0	0	0	0	0	0	0	0	0
W18		JAX	0	0	0	0	0.0	0.0	0	0	0	0	0	0	0	0	0	0	0
2023 Totals		,	10 / 2	18	16	2	0.0	0.0	2	1	0	0	0	0	2	0	0	0	0

JACK GIBBENS (LB)																			
				TACKLES						INTERCEPTIONS					FUN				
Date		Орр	GP/GS	Tot	Solo	Asst	Sk	Yds	QBP	TFL	No	Yds	Lg	TD	PD	FF	FR	Yds	SpT
Sept 10	@	NO	S	6	5	1	0.0	0.0	0	1	0	0	0	0	0	0	0	0	1
Sept 17		LAC	S	5	3	2	0.0	0.0	0	0	0	0	0	0	0	0	0	0	0
Sept 24	@	CLE	S	7	4	3	0.0	0.0	2	0	0	0	0	0	0	0	0	0	1
Oct 1		CIN	S	10	4	6	0.0	0.0	0	0	0	0	0	0	1	0	0	0	0
Oct 8	@	IND	S	10	7	3	0.0	0.0	0	0	0	0	0	0	0	0	0	0	0
Oct 15		BAL	S	9	6	3	0.0	0.0	1	0	0	0	0	0	0	0	0	0	0
Oct 29		ATL	S	5	3	2	1.0	9.0	1	1	0	0	0	0	0	0	0	0	0
Nov 2	@	PIT	S	6	4	2	0.0	0.0	0	0	0	0	0	0	0	0	0	0	0
Nov 12	@	TB	S	2	0	2	0.0	0.0	0	0	0	0	0	0	0	0	0	0	0
Nov 19	@	JAX	р	4	2	2	0.0	0.0	0	0	0	0	0	0	0	0	0	0	0
Nov 26		CAR	S	2	2	0	0.0	0.0	1	0	0	0	0	0	1	0	0	0	0
Dec 3		IND	S	13	9	4	0.0	0.0	1	0	0	0	0	0	1	0	0	0	0
Dec 11	@	MIA	S	5	3	2	0.0	0.0	0	0	0	0	0	0	0	0	0	0	1
Dec 17		HOU	S	8	3	5	0.0	0.0	1	1	0	0	0	0	0	0	0	0	0
2023 Total	s		14 / 13	92	55	37	1.0	9.0	7	3	0	0	0	0	3	0	0	0	3

							LUK	E GIF	ORD	(LB)									
				TA	CKLES						INT	ERCEP	TIONS			FUN	IBLES		
Date		Орр	GP/GS	Tot	Solo	Asst	Sk	Yds	QBP	TFL	No	Yds	Lg	TD	PD	FF	FR	Yds	SpT
Sept 10	@	NO	р	0	0	0	0.0	0.0	0	0	0	0	0	0	0	0	0	0	0
Sept 17		LAC	р	0	0	0	0.0	0.0	0	0	0	0	0	0	0	0	0	0	1
Sept 24	@	CLE	S	0	0	0	0.0	0.0	0	0	0	0	0	0	0	0	0	0	2
Oct 1		CIN	IA	0	0	0	0.0	0.0	0	0	0	0	0	0	0	0	0	0	0
Oct 8	@	IND	IA	0	0	0	0.0	0.0	0	0	0	0	0	0	0	0	0	0	0
Oct 15		BAL	IA	0	0	0	0.0	0.0	0	0	0	0	0	0	0	0	0	0	0
Oct 29		ATL	р	0	0	0	0.0	0.0	0	0	0	0	0	0	0	0	0	0	0
Nov 2	@	PIT	р	0	0	0	0.0	0.0	0	0	0	0	0	0	0	0	0	0	0
Nov 12	@	TB	р	0	0	0	0.0	0.0	0	0	0	0	0	0	0	0	0	0	1
Nov 19	@	JAX	р	0	0	0	0.0	0.0	0	0	0	0	0	0	0	0	0	0	0
Nov 26		CAR	р	0	0	0	0.0	0.0	0	0	0	0	0	0	0	0	0	0	1
Dec 3		IND	р	0	0	0	0.0	0.0	0	0	0	0	0	0	0	0	0	0	0
Dec 11	@	MIA	р	0	0	0	0.0	0.0	0	0	0	0	0	0	0	0	0	0	0
Dec 17		HOU	р	0	0	0	0.0	0.0	0	0	0	0	0	0	0	0	0	0	1
2023 Totals			11 / 1	0	0	0	0.0	0.0	0	0	0	0	0	0	0	0	0	0	6

							TREV	IS GIF	SON	(OLB)									
				TAG	CKLES						INT	ERCEP'	TIONS			FUN	IBLES		
Date		Орр	GP/GS	Tot	Solo	Asst	Sk	Yds	QBP	TFL	No	Yds	Lg	TD	PD	FF	FR	Yds	SpT
Sept 10	@	NO	р	0	0	0	0.0	0.0	1	0	0	0	0	0	0	0	0	0	0
Sept 17		LAC	IA	0	0	0	0.0	0.0	0	0	0	0	0	0	0	0	0	0	0
Sept 24	@	CLE	IA	0	0	0	0.0	0.0	0	0	0	0	0	0	0	0	0	0	0
Oct 1		CIN	р	1	1	0	1.0	8.0	1	0	0	0	0	0	0	1	0	0	0
Oct 8	@	IND	р	0	0	0	0.0	0.0	0	0	0	0	0	0	0	0	0	0	0
Oct 15		BAL	р	0	0	0	0.0	0.0	1	0	0	0	0	0	0	0	0	0	0
Oct 29		ATL	р	1	0	1	0.0	0.0	2	0	0	0	0	0	0	0	0	0	0
Nov 2	@	PIT	р	4	0	4	0.0	0.0	1	0	0	0	0	0	0	0	0	0	0
Nov 12	@	TB	р	0	0	0	0.0	0.0	0	0	0	0	0	0	0	0	0	0	0
Nov 19	@	JAX	IA	0	0	0	0.0	0.0	0	0	0	0	0	0	0	0	0	0	0
Nov 26		CAR	IA	0	0	0	0.0	0.0	0	0	0	0	0	0	0	0	0	0	0
Dec 3		IND	IA	0	0	0	0.0	0.0	0	0	0	0	0	0	0	0	0	0	0
Dec 11	@	MIA	IA	0	0	0	0.0	0.0	0	0	0	0	0	0	0	0	0	0	0
Dec 17		HOU	IA	0	0	0	0.0	0.0	0	0	0	0	0	0	0	0	0	0	0
Dec 24		SEA	р	0	0	0	0.0	0.0	0	0	0	0	0	0	0	0	0	0	0
Dec 31	@	HOU	0	0	0	0	0.0	0.0	0	0	0	0	0	0	0	0	0	0	0
W18		JAX	0	0	0	0	0.0	0.0	0	0	0	0	0	0	0	0	0	0	0
2023 Totals			8 / 0	6	1	5	1.0	8.0	6	0	0	0	0	0	0	1	0	0	0

							AM	ANI HO	OKER	(S)									
				TA	CKLES						INT	ERCEP	TIONS			FUN	/BLES		
Date		Opp	GP/GS	Tot	Solo	Asst	Sk	Yds	QBP	TFL	No	Yds	Lg	TD	PD	FF	FR	Yds	SpT
Sept 10	@	NO	S	4	2	2	0.0	0.0	0	1	1	10	10	0	2	0	0	0	1
Sept 17		LAC	IA	0	0	0	0.0	0.0	0	0	0	0	0	0	0	0	0	0	0
Sept 24	@	CLE	S	11	9	2	0.0	0.0	1	0	0	0	0	0	0	0	0	0	0
Oct 1		CIN	S	5	4	1	0.0	0.0	0	1	0	0	0	0	1	0	0	0	0
Oct 8	@	IND	S	4	2	2	0.0	0.0	0	0	0	0	0	0	0	0	0	0	0
Oct 15		BAL	S	7	6	1	0.0	0.0	0	1	0	0	0	0	0	0	0	0	1
Oct 29		ATL	S	7	7	0	0.0	0.0	0	0	0	0	0	0	1	0	0	0	0
Nov 2	@	PIT	S	7	6	1	0.0	0.0	0	0	0	0	0	0	0	0	0	0	0
Nov 12	@	TB	S	5	4	1	0.0	0.0	1	0	0	0	0	0	0	0	0	0	0
Nov 19	@	JAX	S	4	3	1	0.0	0.0	0	0	0	0	0	0	0	0	0	0	0
Nov 26		CAR	S	10	8	2	0.0	0.0	0	0	0	0	0	0	0	0	0	0	1
Dec 3		IND	S	3	2	1	0.0	0.0	0	0	0	0	0	0	2	0	0	0	1
Dec 11	@	MIA	S	5	4	1	0.0	0.0	0	0	0	0	0	0	1	0	0	0	0
Dec 17		HOU	S	8	8	0	0.0	0.0	0	0	0	0	0	0	0	0	0	0	0
2023 Totals	s		13 / 13	80	65	15	0.0	0.0	2	3	1	10	10	0	7	0	0	0	4

						N	/ATTI	IEW J	ACKS	ON (S	6)								
				TA	CKLES						INT	ERCEP	TIONS			FUN	IBLES		
Date		Орр	GP / GS	Tot	Solo	Asst	Sk	Yds	QBP	TFL	No	Yds	Lg	TD	PD	FF	FR	Yds	SpT
Sept 10	@	NO	р	0	0	0	0.0	0.0	0	0	0	0	0	0	0	0	0	0	0
Oct 1		CIN	р	0	0	0	0.0	0.0	0	0	0	0	0	0	0	0	0	0	1
Oct 8	@	IND	р	0	0	0	0.0	0.0	0	0	0	0	0	0	0	0	0	0	0
Oct 15		BAL	р	0	0	0	0.0	0.0	0	0	0	0	0	0	0	0	0	0	1
Oct 29		ATL	р	0	0	0	0.0	0.0	0	0	0	0	0	0	0	0	0	0	1
Nov 2	@	PIT	р	0	0	0	0.0	0.0	0	0	0	0	0	0	0	0	0	0	1
Nov 12	@	ТВ	р	0	0	0	0.0	0.0	0	0	0	0	0	0	0	0	0	0	0
Nov 19	@	JAX	0	0	0	0	0.0	0.0	0	0	0	0	0	0	0	0	0	0	0
Nov 26		CAR	0	0	0	0	0.0	0.0	0	0	0	0	0	0	0	0	0	0	0
Dec 3		IND	0	0	0	0	0.0	0.0	0	0	0	0	0	0	0	0	0	0	0
Dec 11	@	MIA	0	0	0	0	0.0	0.0	0	0	0	0	0	0	0	0	0	0	0
Dec 17		HOU	0	0	0	0	0.0	0.0	0	0	0	0	0	0	0	0	0	0	0
Dec 24		SEA	0	0	0	0	0.0	0.0	0	0	0	0	0	0	0	0	0	0	0
Dec 31	@	HOU	0	0	0	0	0.0	0.0	0	0	0	0	0	0	0	0	0	0	0
W18		JAX	0	0	0	0	0.0	0.0	0	0	0	0	0	0	0	0	0	0	0
2023 Totals			9 / 0	1	0	1	0.0	0.0	0	0	0	0	0	0	0	0	0	0	4

						,	JALEI	EL JOI	HNSOI	N (DL)								
				TA	CKLES						INT	RCEP	TIONS			FUN	/IBLES		
Date		Opp	GP / GS	Tot	Solo	Asst	Sk	Yds	QBP	TFL	No	Yds	Lg	TD	PD	FF	FR	Yds	SpT
Oct 1		CIN	PS	0	0	0	0.0	0.0	0	0	0	0	0	0	0	0	0	0	0
Oct 8	@	IND	р	3	2	1	0.0	0.0	0	0	0	0	0	0	0	0	0	0	0
Oct 15		BAL	р	4	3	1	0.0	0.0	0	0	0	0	0	0	0	0	0	0	0
Oct 29		ATL	р	0	0	0	0.0	0.0	0	0	0	0	0	0	0	0	0	0	0
Nov 2	@	PIT	IA	0	0	0	0.0	0.0	0	0	0	0	0	0	0	0	0	0	0
Nov 12	@	TB	р	2	0	2	0.0	0.0	0	0	0	0	0	0	0	0	0	0	0
Nov 19	@	JAX	р	1	1	0	0.0	0.0	0	0	0	0	0	0	0	0	0	0	0
Nov 26		CAR	NOR	0	0	0	0.0	0.0	0	0	0	0	0	0	0	0	0	0	0
Dec 3		IND	р	1	0	1	0.0	0.0	0	0	0	0	0	0	0	0	0	0	0
Dec 11	@	MIA	р	2	1	1	1.0	5.0	1	0	0	0	0	0	0	1	0	0	0
Dec 17		HOU	S	4	1	3	0.0	0.0	1	0	0	0	0	0	0	0	0	0	0
Dec 24		SEA	S	1	0	1	0.0	0.0	0	0	0	0	0	0	0	0	0	0	0
Dec 31	@	HOU	0	0	0	0	0.0	0.0	0	0	0	0	0	0	0	0	0	0	0
W18		JAX	0	0	0	0	0.0	0.0	0	0	0	0	0	0	0	0	0	0	0
2023 Totals			10 / 2	20	9	11	1.0	5.0	2	0	0	0	0	0	0	1	0	0	0

								NAQ	UAN J	ONES	(DL)									
					TAG	CKLES						INT	ERCEP	TIONS			FUN	IBLES		
Date		Орр	GP	/ GS	Tot	Solo	Asst	Sk	Yds	QBP	TFL	No	Yds	Lg	TD	PD	FF	FR	Yds	SpT
Sept 10	@	NO		р	1	0	1	0.0	0.0	0	0	0	0	0	0	0	0	0	0	0
Sept 17		LAC		р	1	0	1	0.0	0.0	1	0	0	0	0	0	0	0	0	0	0
Sept 24	@	CLE		р	1	0	1	0.0	0.0	2	0	0	0	0	0	0	0	0	0	0
Oct 1		CIN		р	2	0	2	0.0	0.0	0	0	0	0	0	0	0	0	0	0	0
Oct 8	@	IND		р	1	0	1	0.0	0.0	0	0	0	0	0	0	0	0	0	0	0
Oct 15		BAL		S	1	0	1	0.0	0.0	0	0	0	0	0	0	0	0	0	0	0
Oct 29		ATL		р	0	0	0	0.0	0.0	1	0	0	0	0	0	0	0	0	0	0
Nov 2	@	PIT		р	1	0	1	0.0	0.0	0	0	0	0	0	0	0	0	0	0	0
2023 Totals			8	/ 1	8	0	8	0.0	0.0	4	0	0	0	0	0	0	0	0	0	0

					Α	NTHO	NY K	ENDA	LL (CI	В)								
			TA	CKLES						INT	ERCEP	TIONS			FUN	/IBLES		
Date	Орр	GP/GS	Tot	Solo	Asst	Sk	Yds	QBP	TFL	No	Yds	Lg	TD	PD	FF	FR	Yds	SpT
Sept 10	@ NO	р	0	0	0	0.0	0.0	0	0	0	0	0	0	0	0	0	0	3
Sept 17	LAC	р	0	0	0	0.0	0.0	0	0	0	0	0	0	0	0	0	0	0
Sept 24	@ CLE	р	0	0	0	0	0.0	0	0	0	0	0	0	0	0	0	0	0
Oct 1	CIN	р	0	0	0	0.0	0.0	0	0	0	0	0	0	0	0	0	0	0
Oct 8	@ IND	р	0	0	0	0.0	0.0	0	0	0	0	0	0	0	0	0	0	1
Oct 15	BAL	р	0	0	0	0.0	0.0	0	0	0	0	0	0	0	0	0	0	0
Oct 29	ATL	р	0	0	0	0.0	0.0	0	0	0	0	0	0	0	0	0	0	0
Nov 2	@ PIT	р	0	0	0	0.0	0.0	0	0	0	0	0	0	0	0	0	0	2
Nov 12	@ TB	р	0	0	0	0.0	0.0	0	0	0	0	0	0	0	0	0	0	0
Nov 19	@ JAX	р	0	0	0	0.0	0.0	0	0	0	0	0	0	0	0	0	0	0
Nov 26	CAR	р	0	0	0	0.0	0.0	0	0	0	0	0	0	0	0	0	0	1
Dec 3	IND	р	0	0	0	0.0	0.0	0	0	0	0	0	0	0	0	0	0	1
Dec 11	@ MIA	р	0	0	0	0.0	0.0	0	0	0	0	0	0	0	0	0	0	0
Dec 17	HOU	р	0	0	0	0.0	0.0	0	0	0	0	0	0	0	0	0	0	0
Dec 24	SEA	р	0	0	0	0.0	0.0	0	0	0	0	0	0	0	0	0	0	0
Dec 31	@ HOU	0	0	0	0	0.0	0.0	0	0	0	0	0	0	0	0	0	0	0
W18	JAX	0	0	0	0	0.0	0.0	0	0	0	0	0	0	0	0	0	0	0
2023 Total	s	15 / 0	0	0	0	0.0	0.0	0	0	0	0	0	0	0	0	0	0	8

							ARI	DEN K	EY (O	LB)									
				TAG	CKLES						INT	ERCEP	TIONS			FUN	IBLES		
Date		Орр	GP/GS	Tot	Solo	Asst	Sk	Yds	QBP	TFL	No	Yds	Lg	TD	PD	FF	FR	Yds	SpT
Sept 10	@	NO	р	4	1	3	1.5	9.5	11	1	0	0	0	0	1	0	0	0	0
Sept 17		LAC	р	0	0	0	0	0.0	4	0	0	0	0	0	0	0	0	0	0
Sept 24	@	CLE	S	3	1	2	0.0	0.0	3	0	0	0	0	0	0	0	0	0	0
Oct 1		CIN	р	1	1	0	1.0	10.0	2	1	0	0	0	0	0	0	0	0	0
Oct 8	@	IND	р	2	0	2	0.0	0.0	2	0	0	0	0	0	0	0	0	0	0
Oct 15		BAL	р	0	0	0	0.0	0.0	4	0	0	0	0	0	0	0	0	0	0
Oct 29		ATL	S	2	0	2	0.0	0.0	4	0	0	0	0	0	0	0	0	0	0
Nov 2	@	PIT	S	2	1	1	0.0	0.0	1	0	0	0	0	0	0	0	0	0	0
Nov 12	@	TB	р	0	0	0	0.0	0.0	0	0	0	0	0	0	0	0	0	0	0
Nov 19	@	JAX	S	3	2	1	0.0	0.0	3	0	0	0	0	0	0	0	0	0	0
Nov 26		CAR	р	2	2	0	1.0	8.0	4	0	0	0	0	0	0	1	0	0	0
Dec 3		IND	S	1	0	1	0.5	4.5	5	0	0	0	0	0	0	0	0	0	0
Dec 11	@	MIA	S	2	2	0	1.0	5.0	6	1	0	0	0	0	0	0	0	0	0
Dec 17		HOU	р	0	0	0	0.0	0.0	4	0	0	0	0	0	0	0	0	0	0
Dec 24		SEA	S	4	3	1	1.0	6.0	2	1	0	0	0	0	0	1	0	0	0
Dec 31	@	HOU	0	0	0	0	0.0	0.0	0	0	0	0	0	0	0	0	0	0	0
W18		JAX	0	0	0	0	0.0	0.0	0	0	0	0	0	0	0	0	0	0	0
2023 Totals			15 / 7	26	13	13	6.0	43.0	55	4	0	0	0	0	1	2	0	0	0

						H	AROL	D LAN	DRY I	II (OL	B)								
				TAG	CKLES						INT	ERCEP	TIONS			FUN	IBLES		
Date		Орр	GP/GS	Tot	Solo	Asst	Sk	Yds	QBP	TFL	No	Yds	Lg	TD	PD	FF	FR	Yds	SpT
Sept 10	@	NO	S	1	1	0	0.0	0.0	4	0	0	0	0	0	0	0	0	0	0
Sept 17		LAC	S	3	1	2	1.0	8.0	3	1	0	0	0	0	0	0	0	0	0
Sept 24	@	CLE	р	2	1	1	0	0.0	0	0	0	0	0	0	0	0	0	0	0
Oct 1		CIN	S	2	1	1	0.0	0.0	1	0	0	0	0	0	0	0	0	0	0
Oct 8	@	IND	S	4	2	2	0.0	0.0	0	0	0	0	0	0	0	0	0	0	0
Oct 15		BAL	S	5	5	0	1.0	2.0	1	2	0	0	0	0	0	0	0	0	0
Oct 29		ATL	р	5	5	0	2.0	11.0	5	2	0	0	0	0	0	0	0	0	0
Nov 2	@	PIT	р	1	0	1	0.0	0.0	2	0	0	0	0	0	0	0	0	0	0
Nov 12	@	TB	S	9	4	5	1.0	7.0	3	1	0	0	0	0	0	0	0	0	0
Nov 19	@	JAX	S	6	4	2	0.0	0.0	3	0	0	0	0	0	0	0	0	0	0
Nov 26		CAR	S	3	2	1	0.0	0.0	1	0	0	0	0	0	0	0	0	0	0
Dec 3		IND	р	8	4	4	0.5	4.5	8	0	0	0	0	0	0	0	0	0	0
Dec 11	@	MIA	р	5	4	1	3.0	22.0	6	3	0	0	0	0	0	0	0	0	0
Dec 17		HOU	S	6	5	1	0.0	0.0	4	0	0	0	0	0	0	0	0	0	0
Dec 24		SEA	р	4	3	1	1.0	6.0	2	2	0	0	0	0	0	0	0	0	0
Dec 31	@	HOU	0	0	0	0	0.0	0.0	0	0	0	0	0	0	0	0	0	0	0
W18		JAX	0	0	0	0	0.0	0.0	0	0	0	0	0	0	0	0	0	0	0
2023 Totals	3		15 / 9	64	42	22	9.5	60.5	43	11	0	0	0	0	0	0	0	0	0

TK MCCLENDON JR. (DL) TACKLES INTERCEPTIONS FUMBLES																			
			•	TA	CKLES						INT	ERCEP	TIONS			FUN	/IBLES		
Date		Орр	GP/GS	Tot	Solo	Asst	Sk	Yds	QBP	TFL	No	Yds	Lg	TD	PD	FF	FR	Yds	SpT
Sept 10	@	NO	PS	0	0	0	0.0	0.0	0	0	0	0	0	0	0	0	0	0	0
Sept 17		LAC	PS	0	0	0	0.0	0.0	0	0	0	0	0	0	0	0	0	0	0
Sept 24	@	CLE	PS	0	0	0	0.0	0.0	0	0	0	0	0	0	0	0	0	0	0
Oct 1		CIN	PS	0	0	0	0.0	0.0	0	0	0	0	0	0	0	0	0	0	0
Oct 8	@	IND	PS	0	0	0	0.0	0.0	0	0	0	0	0	0	0	0	0	0	0
Oct 15		BAL	PS	0	0	0	0.0	0.0	0	0	0	0	0	0	0	0	0	0	0
Oct 29		ATL	PS	0	0	0	0.0	0.0	0	0	0	0	0	0	0	0	0	0	0
Nov 2	@	PIT	PS	0	0	0	0.0	0.0	0	0	0	0	0	0	0	0	0	0	0
Nov 12	@	TB	р	2	0	2	0.0	0.0	0	0	0	0	0	0	0	0	0	0	0
Nov 19	@	JAX	р	1	1	0	0.0	0.0	0	0	0	0	0	0	0	0	0	0	0
Nov 26		CAR	S	1	0	1	0.0	0.0	0	0	0	0	0	0	0	0	0	0	0
Dec 3		IND	р	1	0	1	0.0	0.0	0	0	0	0	0	0	0	0	0	0	0
Dec 11	@	MIA	р	0	0	0	0.0	0.0	0	0	0	0	0	0	0	0	1	0	0
Dec 17		HOU	S	1	1	0	0.0	0.0	0	0	0	0	0	0	0	0	0	0	0
Dec 24		SEA	IA	0	0	0	0.0	0.0	0	0	0	0	0	0	0	0	0	0	0
Dec 31	@	HOU	0	0	0	0	0.0	0.0	0	0	0	0	0	0	0	0	0	0	0
W18		JAX	0	0	0	0	0.0	0.0	0	0	0	0	0	0	0	0	0	0	0
2023 Totals	5		6 / 2	6	2	4	0.0	0.0	0	0	0	0	0	0	0	0	1	0	0

						R	OGE	R MCC	REAR	Y (CE	3)								
				TAG	CKLES						INT	ERCEP	TIONS			FUN	IBLES		
Date	(Орр	GP/GS	Tot	Solo	Asst	Sk	Yds	QBP	TFL	No	Yds	Lg	TD	PD	FF	FR	Yds	SpT
Sept 10	@ N	10	р	0	0	0	0.0	0.0	0	0	0	0	0	0	0	0	0	0	0
Sept 17	L	AC	S	6	4	2	0.0	0.0	0	1	0	0	0	0	0	0	0	0	0
Sept 24	@ (CLE	р	10	5	5	1.0	8.0	2	1	0	0	0	0	0	0	0	0	0
Oct 1	C	CIN	S	6	4	2	0.0	0.0	0	1	0	0	0	0	0	0	0	0	0
Oct 8	@ 1	ND	S	8	7	1	1.0	17.0	1	0	0	0	0	0	0	1	0	0	0
Oct 15	E	BAL	р	1	0	1	0.0	0.0	1	0	0	0	0	0	0	0	0	0	0
Oct 29	P	ATL	IA	0	0	0	0.0	0.0	0	0	0	0	0	0	0	0	0	0	0
Nov 2	@ F	PIT	IA	0	0	0	0.0	0.0	0	0	0	0	0	0	0	0	0	0	0
Nov 12	@ T	ГВ	S	5	4	1	0.0	0.0	0	0	1	18	18	0	1	0	0	0	0
Nov 19	@ J	IAX	S	4	3	1	0.0	0.0	0	0	0	0	0	0	0	0	0	0	0
Nov 26	C	CAR	р	4	3	1	0.0	0.0	0	1	0	0	0	0	1	0	0	0	0
Dec 3	- 1	ND	S	5	3	2	0.0	0.0	0	0	0	0	0	0	1	0	0	0	0
Dec 11	@ N	ΛIA	S	7	5	2	0.0	0.0	0	0	0	0	0	0	1	0	0	0	0
Dec 17	H	HOU	S	7	7	0	0.0	0.0	0	1	0	0	0	0	1	0	0	0	0
Dec 24	5	SEA	S	7	5	2	0.0	0.0	0	0	0	0	0	0	0	0	0	0	0
Dec 31	@ F	HOU	0	0	0	0	0.0	0.0	0	0	0	0	0	0	0	0	0	0	0
W18	J	IAX	0	0	0	0	0.0	0.0	0	0	0	0	0	0	0	0	0	0	0
2023 Totals	;		13 / 9	70	50	20	2.0	25.0	4	5	1	18	18	0	5	1	0	0	0

							ELIJ	JAH M	OLDEI	N (S)									
				TAG	CKLES						INT	ERCEP	TIONS			FUN	/IBLES		
Date		Орр	GP/GS	Tot	Solo	Asst	Sk	Yds	QBP	TFL	No	Yds	Lg	TD	PD	FF	FR	Yds	SpT
Sept 10	@	NO	р	8	6	2	0.0	0.0	0	0	0	0	0	0	1	0	0	0	0
Sept 17		LAC	S	4	3	1	0.0	0.0	0	0	0	0	0	0	0	0	0	0	1
Sept 24	@	CLE	р	4	2	2	0.0	0.0	0	1	0	0	0	0	0	0	0	0	0
Oct 1		CIN	IA	0	0	0	0.0	0.0	0	0	0	0	0	0	0	0	0	0	0
Oct 8	@	IND	р	3	1	2	0.0	0.0	1	0	0	0	0	0	0	0	0	0	0
Oct 15		BAL	IA	0	0	0	0.0	0.0	0	0	0	0	0	0	0	0	0	0	0
Oct 29		ATL	S	7	2	5	0.0	0.0	0	0	0	0	0	0	0	0	0	0	0
Nov 2	@	PIT	S	5	3	2	0.0	0.0	0	0	0	0	0	0	0	0	0	0	0
Nov 12	@	TB	S	8	6	2	0.0	0.0	0	0	0	0	0	0	0	0	0	0	0
Nov 19	@	JAX	S	5	3	2	0.0	0.0	1	0	0	0	0	0	0	0	0	0	0
Nov 26		CAR	р	4	3	1	0.0	0.0	0	0	0	0	0	0	0	0	0	0	0
Dec 3		IND	р	2	2	0	0.0	0.0	0	0	0	0	0	0	0	0	1	1	0
Dec 11	@	MIA	р	0	0	0	0.0	0.0	0	0	0	0	0	0	0	0	0	0	0
Dec 17		HOU	р	3	3	0	0.0	0.0	2	0	1	44	44t	1	2	0	0	0	0
Dec 24		SEA	S	6	3	3	0.0	0.0	0	0	0	0	0	0	0	0	0	0	0
Dec 31	@	HOU	0	0	0	0	0.0	0.0	0	0	0	0	0	0	0	0	0	0	0
W18		JAX	0	0	0	0	0.0	0.0	0	0	0	0	0	0	0	0	0	0	0
2023 Totals			13 / 6	59	37	22	0.0	0.0	4	1	1	44	44t	1	3	0	1	1	1

	CALEB MURPHY (OLB)																		
				TA	CKLES						INT	ERCEP	TIONS			FUN	/BLES		
Date		Орр	GP / GS	Tot	Solo	Asst	Sk	Yds	QBP	TFL	No	Yds	Lg	TD	PD	FF	FR	Yds	SpT
Sept 10	@	NO	IA	0	0	0	0.0	0.0	0	0	0	0	0	0	0	0	0	0	0
Sept 17		LAC	IA	0	0	0	0.0	0.0	0	0	0	0	0	0	0	0	0	0	0
Sept 24	@	CLE	IA	0	0	0	0.0	0.0	0	0	0	0	0	0	0	0	0	0	0
Oct 1		CIN	р	0	0	0	0.0	0.0	0	0	0	0	0	0	0	0	0	0	0
Oct 8	@	IND	IA	0	0	0	0.0	0.0	0	0	0	0	0	0	0	0	0	0	0
Oct 15		BAL	IA	0	0	0	0.0	0.0	0	0	0	0	0	0	0	0	0	0	0
Oct 29		ATL	IA	0	0	0	0.0	0.0	0	0	0	0	0	0	0	0	0	0	0
Nov 2	@	PIT	IA	0	0	0	0.0	0.0	0	0	0	0	0	0	0	0	0	0	0
Nov 12	@	TB	IA	0	0	0	0.0	0.0	0	0	0	0	0	0	0	0	0	0	0
Nov 19	@	JAX	IA	0	0	0	0.0	0.0	0	0	0	0	0	0	0	0	0	0	0
Nov 26		CAR	IA	0	0	0	0.0	0.0	0	0	0	0	0	0	0	0	0	0	0
Dec 3		IND	IA	0	0	0	0.0	0.0	0	0	0	0	0	0	0	0	0	0	0
Dec 11	@	MIA	IA	0	0	0	0.0	0.0	0	0	0	0	0	0	0	0	0	0	0
Dec 17		HOU	IA	0	0	0	0.0	0.0	0	0	0	0	0	0	0	0	0	0	0
Dec 24		SEA	р	0	0	0	0.0	0.0	0	0	0	0	0	0	0	0	0	0	1
Dec 31	@	HOU	0	0	0	0	0.0	0.0	0	0	0	0	0	0	0	0	0	0	0
W18		JAX	0	0	0	0	0.0	0.0	0	0	0	0	0	0	0	0	0	0	0
2023 Totals			2 / 0	0	0	0	0.0	0.0	0	0	0	0	0	0	0	0	0	0	1

							K۱	/LE PE	KO (E	OT)									
				TA	CKLES						INT	ERCEP	TIONS			FUN	/IBLES		
Date		Орр	GP / GS	Tot	Solo	Asst	Sk	Yds	QBP	TFL	No	Yds	Lg	TD	PD	FF	FR	Yds	SpT
Sept 10	@	NO	S	2	0	2	0.0	0.0	0	0	0	0	0	0	0	0	0	0	0
Sept 17		LAC	S	2	0	2	0.0	0.0	0	0	0	0	0	0	0	0	0	0	0
Sept 24	@	CLE	S	1	0	1	0.0	0.0	0	0	0	0	0	0	0	0	0	0	0
Oct 1		CIN	р	1	1	0	0.0	0.0	0	0	0	0	0	0	0	0	0	0	0
Oct 8	@	IND	S	1	0	1	0.0	0.0	0	0	0	0	0	0	0	0	0	0	0
Oct 15		BAL	S	2	2	0	0.0	0.0	0	1	0	0	0	0	0	0	0	0	0
Oct 29		ATL	S	1	1	0	0.0	0.0	0	0	0	0	0	0	0	0	0	0	0
Nov 2	@	PIT	S	1	1	0	0.0	0.0	0	1	0	0	0	0	0	0	0	0	0
Nov 12	@	TB	S	4	3	1	0.0	0.0	0	0	0	0	0	0	0	0	0	0	0
Nov 19	@	JAX	S	2	1	1	0.0	0.0	0	0	0	0	0	0	0	0	0	0	0
Nov 26		CAR	р	2	1	1	0.0	0.0	1	0	0	0	0	0	0	0	0	0	0
Dec 3		IND	р	1	0	1	0.0	0.0	2	0	0	0	0	0	1	0	0	0	0
Dec 11	@	MIA	S	2	2	0	0.0	0.0	2	0	0	0	0	0	0	0	0	0	0
2023 Totals			13 / 10	22	12	10	0.0	0.0	5	2	0	0	0	0	1	0	0	0	0

	SEAN MURPHY-BUNTING (CB)																	
			TA	CKLES						INT	ERCEP	TIONS			FUN	/BLES		
Date	0	pp GP/GS	Tot	Solo	Asst	Sk	Yds	QBP	TFL	No	Yds	Lg	TD	PD	FF	FR	Yds	SpT
Sept 10	@ N	o s	6	4	2	0.0	0.0	0	0	0	0	0	0	0	1	0	0	0
Sept 17	LA	C S	5	2	3	0.0	0.0	0	0	0	0	0	0	3	0	0	0	0
Sept 24	@ CI	E S	6	6	0	0.0	0.0	0	0	0	0	0	0	0	1	1	5	0
Oct 1	CI	N S	5	3	2	0.0	0.0	0	0	0	0	0	0	0	0	0	0	0
Oct 8	@ IN	D S	4	3	1	0.0	0.0	1	0	0	0	0	0	0	0	0	0	0
Oct 15	В	AL S	3	3	0	0.0	0.0	0	0	1	10	10	0	1	0	0	0	0
Oct 29	A ⁻	ΓL S	2	0	2	0.0	0.0	0	0	0	0	0	0	0	0	0	0	0
Nov 2	@ PI	T S	1	0	1	0.0	0.0	0	0	0	0	0	0	0	0	0	0	0
Nov 12	@ TE	3 IA	0	0	0	0.0	0.0	0	0	0	0	0	0	0	0	0	0	0
Nov 19	@ JA	X IA	0	0	0	0.0	0.0	0	0	0	0	0	0	0	0	0	0	0
Nov 26	C	AR S	3	2	1	0.0	0.0	1	0	0	0	0	0	1	0	0	0	0
Dec 3	IN	D S	5	5	0	0.0	0.0	1	0	0	0	0	0	0	0	0	0	0
Dec 11	@ M	IA S	7	7	0	0.0	0.0	0	2	0	0	0	0	1	0	0	0	0
Dec 17	H	ou s	1	0	1	0.0	0.0	0	0	0	0	0	0	0	0	0	0	0
Dec 24	SI	EA IA	0	0	0	0.0	0.0	0	0	0	0	0	0	0	0	0	0	0
Dec 31	@ H	OU 0	0	0	0	0.0	0.0	0	0	0	0	0	0	0	0	0	0	0
W18	J/	X 0	0	0	0	0.0	0.0	0	0	0	0	0	0	0	0	0	0	0
2023 Totals	;	12 / 12	48	35	13	0.0	0.0	3	2	1	10	10	0	6	2	1	5	0

						J	EFFE	RY SI	MMON	IS (DL	_)								
				TAG	CKLES						INT	ERCEP	TIONS			FUN	IBLES		
Date		Орр	GP/GS	Tot	Solo	Asst	Sk	Yds	QBP	TFL	No	Yds	Lg	TD	PD	FF	FR	Yds	SpT
Sept 10	@	NO	S	5	3	2	1.0	3.0	3	2	0	0	0	0	0	0	0	0	0
Sept 17		LAC	S	5	2	3	1.0	9.0	4	1	0	0	0	0	0	0	0	0	0
Sept 24	@	CLE	S	2	2	0	0.0	0.0	4	0	0	0	0	0	0	0	0	0	0
Oct 1		CIN	S	2	1	1	0.5	4.0	5	1	0	0	0	0	0	0	0	0	0
Oct 8	@	IND	S	3	1	2	0.0	0.0	3	0	0	0	0	0	0	0	0	0	0
Oct 15		BAL	S	2	2	0	0.0	0.0	2	0	0	0	0	0	0	0	0	0	0
Oct 29		ATL	S	5	5	0	2.0	14.0	6	2	0	0	0	0	0	1	0	0	0
Nov 2	@	PIT	S	7	4	3	0.0	0.0	1	1	0	0	0	0	0	0	0	0	0
Nov 12	@	TB	S	4	2	2	0.0	0.0	2	0	0	0	0	0	1	0	0	0	0
Nov 19	@	JAX	S	2	2	0	0.0	0.0	2	1	0	0	0	0	0	0	0	0	0
Nov 26		CAR	S	5	5	0	1.0	7.0	5	3	0	0	0	0	0	0	1	2	0
Dec 3		IND	S	2	1	1	0.0	0.0	1	0	0	0	0	0	0	0	0	0	0
Dec 11	@	MIA	IA	0	0	0	0.0	0.0	0	0	0	0	0	0	0	0	0	0	0
Dec 17		HOU	IA	0	0	0	0.0	0.0	0	0	0	0	0	0	0	0	0	0	0
Dec 24		SEA	0	0	0	0	0.0	0.0	0	0	0	0	0	0	0	0	0	0	0
Dec 31	@	HOU	0	0	0	0	0.0	0.0	0	0	0	0	0	0	0	0	0	0	0
W18		JAX	0	0	0	0	0.0	0.0	0	0	0	0	0	0	0	0	0	0	0
2023 Totals			12 / 12	44	30	14	5.5	37.0	38	11	0	0	0	0	1	1	1	2	0

TEAIR TART (DL)																			
				TA	CKLES						INT	ERCEP	TIONS			FUN	IBLES		
Date		Орр	GP / GS	Tot	Solo	Asst	Sk	Yds	QBP	TFL	No	Yds	Lg	TD	PD	FF	FR	Yds	SpT
Sept 10	@	NO	S	5	3	2	0.0	0.0	0	1	0	0	0	0	0	0	0	0	0
Sept 17		LAC	S	2	2	0	0.0	0.0	1	1	0	0	0	0	0	0	0	0	0
Sept 24	@	CLE	S	3	3	0	0.0	0.0	2	1	0	0	0	0	0	0	0	0	0
Oct 1		CIN	S	0	0	0	0.0	0.0	4	0	0	0	0	0	0	0	0	0	0
Oct 8	@	IND	IA	0	0	0	0.0	0.0	0	0	0	0	0	0	0	0	0	0	0
Oct 15		BAL	IA	0	0	0	0.0	0.0	0	0	0	0	0	0	0	0	0	0	0
Oct 29		ATL	р	1	0	1	0.0	0.0	1	0	0	0	0	0	0	0	0	0	0
Nov 2	@	PIT	р	1	1	0	0.0	0.0	1	0	0	0	0	0	0	0	0	0	0
Nov 12	@	TB	S	3	2	1	1.0	7.0	1	2	0	0	0	0	0	0	0	0	0
Nov 19	@	JAX	S	3	2	1	0.0	0.0	1	1	0	0	0	0	0	0	0	0	0
Nov 26		CAR	S	1	1	0	0.0	0.0	0	1	0	0	0	0	0	0	0	0	0
Dec 3		IND	S	1	0	1	0.0	0.0	0	0	0	0	0	0	0	0	0	0	0
Dec 11	@	MIA	S	1	1	0	0.0	0.0	1	0	0	0	0	0	0	0	0	0	0
2023 Totals	3		11 / 9	21	15	6	1.0	7.0	12	7	0	0	0	0	0	0	0	0	0

KINDLE VILDOR (CB)																			
				TA	CKLES					(/	INT	ERCEP	TIONS			FUN	/BLES		
Date		Орр	GP/GS	Tot	Solo	Asst	Sk	Yds	QBP	TFL	No	Yds	Lg	TD	PD	FF	FR	Yds	SpT
Sept 10	@	NO	р	1	1	0	0.0	0.0	0	0	0	0	0	0	0	0	0	0	0
Sept 17		LAC	DNP	0	0	0	0.0	0.0	0	0	0	0	0	0	0	0	0	0	0
Sept 24	@	CLE	IA	0	0	0	0.0	0.0	0	0	0	0	0	0	0	0	0	0	0
Oct 1		CIN	DNP	0	0	0	0.0	0.0	0	0	0	0	0	0	0	0	0	0	0
Oct 8	@	IND	р	0	0	0	0.0	0.0	0	0	0	0	0	0	0	0	0	0	0
Oct 15		BAL	0	0	0	0	0.0	0.0	0	0	0	0	0	0	0	0	0	0	0
							K'VC	N WA	LLAC	E (S)									
				TA	CKLES						INT	ERCEP	TIONS			FUN	/IBLES		
Date		Opp	GP/GS	Tot	Solo	Asst	Sk	Yds	QBP	TFL	No	Yds	Lg	TD	PD	FF	FR	Yds	SpT
Oct 29		ATL	р	0	0	0	0.0	0.0	0	0	0	0	0	0	0	0	0	0	1
Nov 2	@	PIT	р	0	0	0	0.0	0.0	0	0	0	0	0	0	0	0	0	0	0
Nov 12	@	TB	р	0	0	0	0.0	0.0	0	0	0	0	0	0	0	0	0	0	0
Nov 19	@	JAX	S	6	6	0	0.0	0.0	0	0	0	0	0	0	0	0	0	0	0
Nov 26		CAR	S	8	7	1	0.0	0.0	0	0	0	0	0	0	0	0	0	0	1
Dec 3		IND	S	2	1	1	0.0	0.0	0	0	0	0	0	0	0	0	0	0	0
Dec 11	@	MIA	S	7	6	1	0.0	0.0	0	0	0	0	0	0	0	0	0	0	0
Dec 17		HOU	S	4	4	0	0.0	0.0	0	0	0	0	0	0	2	0	0	0	0
Dec 24		SEA	IA	0	0	0	0.0	0.0	0	0	0	0	0	0	0	0	0	0	0
Dec 31	@	HOU	0	0	0	0	0.0	0.0	0	0	0	0	0	0	0	0	0	0	0
W18		JAX	0	0	0	0	0.0	0.0	0	0	0	0	0	0	0	0	0	0	0
2023 Totals			8 / 5	27	24	3	0.0	0.0	0	0	0	0	0	0	2	0	0	0	2

RASHAD WEAVER (OLB)																			
				TAG	CKLES						INT	ERCEP	TIONS			FUN	MBLES		
Date		Opp	GP/GS	Tot	Solo	Asst	Sk	Yds	QBP	TFL	No	Yds	Lg	TD	PD	FF	FR	Yds	SpT
Sept 10	@	NO	р	0	0	0	0.0	0.0	1	0	0	0	0	0	0	0	0	0	0
Sept 17		LAC	р	1	0	1	0.0	0.0	0	0	0	0	0	0	0	0	0	0	1
Sept 24	@	CLE	р	2	0	2	0.0	0.0	0	0	0	0	0	0	0	0	0	0	0
Oct 1		CIN	р	1	1	0	0.0	0.0	0	1	0	0	0	0	0	0	0	0	0
Oct 8	@	IND	р	0	0	0	0.0	0.0	0	0	0	0	0	0	0	0	0	0	0
Oct 15		BAL	р	1	1	0	0.0	0.0	0	0	0	0	0	0	0	0	0	0	0
Oct 29		ATL	IA	0	0	0	0.0	0.0	0	0	0	0	0	0	0	0	0	0	0
Nov 2	@	PIT	р	0	0	0	0.0	0.0	0	0	0	0	0	0	0	0	0	0	0
Nov 12	@	TB	IA	0	0	0	0.0	0.0	0	0	0	0	0	0	0	0	0	0	0
Nov 19	@	JAX	р	2	1	1	0.0	0.0	2	1	0	0	0	0	1	0	0	0	0
Nov 26		CAR	р	4	2	2	0.0	0.0	2	1	0	0	0	0	0	0	0	0	0
Dec 3		IND	р	1	1	0	0.0	0.0	0	0	0	0	0	0	0	0	0	0	0
Dec 11	@	MIA	р	0	0	0	0.0	0.0	1	0	0	0	0	0	0	0	0	0	1
Dec 17		HOU	р	3	2	1	0.0	0.0	0	1	0	0	0	0	0	0	0	0	2
Dec 24		SEA	р	0	0	0	0.0	0.0	0	0	0	0	0	0	0	0	0	0	0
Dec 31	@	HOU	0	0	0	0	0.0	0.0	0	0	0	0	0	0	0	0	0	0	0
W18		JAX	0	0	0	0	0.0	0.0	0	0	0	0	0	0	0	0	0	0	0
2023 Totals			13 / 0	15	8	7	0.0	0.0	6	4	0	0	0	0	1	0	0	0	4

Other Tackles: LB C. Campbell (2 tackles @ CLE, 9/24), DB S. Carter (2 tackles vs BAL, 10/15), DL M. Davidson (1 tkl @ MIA @ 12/11; 2 tkls, 1 sk vs HOU, 12/17), DT R. Blacklock (1 assist tackle vs CAR, 11/26), DL Q. Bohanna (2 ast vs HOU, 12/17), DL K. Coburn (1 ast vs HOU, 12/17), LS Morgan Cox (1 SPT tkl vs HOU, 12/17), LB Garret Wallow (1 tkl vs SEA, 12/24), LB Q. Reese (3 tkls vs SEA, 12/24)

2023 TENNESSEE TITANS GAME-BY-GAME FIELD GOALS AND SCORING BY QUARTER

								TITA	NS						OPPC	NENTS
Date	0	рр	1ST	2ND	3RD	4TH	ОТ	TOTAL	TITANS FIELD GOALS	1ST	2ND	3RD	4TH	ОТ	TOTAL	OPPONENTS FG
Sept 10	@ N	10	6	3	0	6	0	15	N. Folk (50), (27), (31), (45), (29)	3	3	10	0	0	16	B. Grupe (26), (33), (52)
Sept 17	L	AC	0	10	7	7	3	27	N.Folk (33), (41)	3	11	0	10	0	24	C. Dicker (27), (30), (33)
Sept 24	@ C	LE	0	3	0	0	0	3	N. Folk (44)	3	10	7	7	0	27	D. Hopkins (48), (52)
Oct 1	С	IN	3	21	3	0	0	27	N. Folk (53), (35)	3	0	0	0	0	0	E. McPherson (21)
Oct 8	@ 11	ND	3	3	10	0	0	16	N. Folk (27), (53), (34)	7	3	7	6	0	23	M. Gay (43), (35), (28)
Oct 15	В	AL	3	0	10	3	0	16	N. Folk (26), (27), (38)	6	12	0	6	0	24	J. Tucker (41), (28), (23), (29), (20), (36)
Oct 29	А	TL	7	7	7	7	0	28	(none)	3	0	6	14	0	23	Y. Koo (29), (49), (39)
Nov 2	@ F	PIT	3	10	3	0	0	16	N. Folk (36), (39), (48)	7	3	3	7	0	20	C. Boswell (29), (30)
Nov 12	@ 1	ГВ	3	0	0	3	0	6	N. Folk (38), (27)	0	7	10	3	0	20	C. McLaughlin (25), (35)
Nov 19	@ J	АХ	0	0	7	7	0	14	(none)	7	6	14	7	9	34	B. McManus (30), (25)
Nov 26	C	AR	7	10	0	0	0	17	N. Folk (53)	0	3	7	0	0	10	E. Pineiro (50)
Dec 3	11	ND	10	7	2	6	3	28	N. Folk (24), (46)	7	6	9	3	6	31	M. Gay (23), (46), (23), (28)
Dec 11	@ N	ΊΙΑ	0	10	3	15	0	28	N. Folk (28), (23)	7	0	3	17	0	27	J. Sanders 44B, (20), (31)
Dec 17	Н	ου	6	7	0	3	0	16	N. Folk (45)	0	3	6	7	3	19	K. Fairbairn (23), (27), (53), (54)
Dec 24	s	EΑ	0	10	0	7	0	17	N. Folk (33)	0	3	3	14	0	20	J. Myers (28), (27)
Dec 31	@ H	OU														
W18	J	АХ														
2023 Totals			51	101	52	64	6	274		56	70	85	101	18	318	

			2023 TENNESSEE TITANS GAME-BY-GAME SCORIN		
Same 1: Titar eam	ns @ Sain Qtr		t. 10, 2023 Play Description (Drive Plays-Yards, Time)	Titans	Saints
itans	1	13:40	N.Folk 50 yd. Field Goal (48, 1:16)	3	0
aints	1	10:18	B.Grupe 26 yd. Field Goal (9-67, 3:22)	3	3
itans	1	3:07	N.Folk 27 yd. Field Goal (11-66, 7:11)	6	3
aints	2	7:37	B.Grupe 33 yd. Field Goal (7-14, 2:17)	6	6
itans	2	1:40	N.Folk 31 yd. Field Goal (7-57, 2:49)	9	6
aints	3	9:25	B.Grupe 52 yd. Field Goal (7-60, 3:30) B.Shahand 10 yd. pege from D. Carr (B.Crupe kield) (5-23, 1-45)	9	9
aints itans	4	1:23 11:12	R.Shaheed 19 vd. pass from D.Carr (B.Grupe kick) (5-33, 1:45) N.Folk 45 yd. Field Goal (12-48, 5:11)	12	16 16
tans	4	2:17	N.Folk 29 yd. Field Goal (9-62, 4:25)	15	16
ame 2: Char eam			Sept. 17, 2023	Chargara	Titomo
hargers	Qtr 1		Play Description (Drive Plays-Yards, Time) 5 C.Dicker 27 yd. Field Goal (11-39, 4:25)	Chargers 3	Titans 0
hargers	2		6 K.Allen 8 yd. pass from J.Herbert (J.Herbert-T.Pipkins pass) (8-47, 3:34)	11	Ö
tans	2		D.Henry 1 yd. run (N.Folk kick) (3-75, 1:07)	11	7
hargers	2		3 C.Dicker 30 yd. Field Goal (7-63, 2:46)	14	7
itans	2	0:00	N.Folk 33 yd. Field Goal (9-60, 4:23)	14	10
tans	3	10:08	B R.Tannehill 12 yd. run (N.Folk kick) (9-75, 4:52)	14	17
hargers	4		3 K.Allen 12 yd. pass from J.Herbert (C.Dicker kick) (7-80, 3:01)	21	17
itans	4		N.Westbrook-Ikhine 4 yd. pass from R.Tannehill (N.Folk kick) (7-82, 3:38)	21	24
hargers tans	4 5) C.Dicker 33 yd. Field Goal (10-60, 2:22) ! N.Folk 41 yd. Field Goal (8-38, 4:30)	24 24	24 27
			pt. 24, 2023		
eam	Qtr	Time	Play Description (Drive Plays-Yards, Time)	Titans	Browns
rowns	1	7:49	D.Hopkins 48 yd. Field Goal (12-48, 7:11)	0	3
itans	2	14:14	N.Folk 44 yd. Field Goal (49, 2:06)	3	3
rowns	2	9:39	J.Ford 19 yd. pass from D.Watson (D.Hopkins kick) (9-75, 4:35)	3	10
rowns	2	1:00	D.Hopkins 52 yd. Field Goal (7-46, 2:49)	3	13
rowns	3	5:49	J.Ford 3 yd. run (D.Hopkins kick) (11-85, 5:34)	3	20
rowns	4	6:51	A.Cooper 43 yd. pass from D.Watson (D.Hopkins kick) (10-64, 6:28)	3	27
iame 4: Bend	nals @ Tit	ans Oc	rt 1 2023		
eam	Qtr		Play Description (Drive Plays-Yards, Time)	Bengals	Titans
engals	1	9:12	P. E.McPherson 21 yd. Field Goal (11-72, 5:48)	3	0
itans	1	1:24	N.Folk 53 yd. Field Goal (15-40, 7:48)	3	3
	2		N.Westbrook-Ikhine 13 yd. pass from R.Tannehill (N.Folk kick) (5-78, 2:54)	3	10
itans		6:31	N.Westbrook-Ikhine 13 yd. pass from R.Tannehill (N.Folk kick) (5-78, 2:54) B.D.Henry 29 yd. run (N.Folk kick) (4-73, 1:41)		10 17
itans itans itans	2 2 2	6:31 3:58 0:10	B D.Henry 29 yd. run (N.Folk kick) (4-73, 1:41) J.Whyle 2 yd. pass from D.Henry (N.Folk kick) (7-80, 1:10)	3 3 3	17 24
Fitans Fitans Fitans Fitans	2 2	6:31 3:58 0:10	B D.Henry 29 yd. run (N.Folk kick) (4-73, 1:41)	3 3	17
itans itans itans itans	2 2 2 3	6:31 3:58 0:10 4:38	B D.Henry 29 yd. run (N.Folk kick) (4-73, 1:41) J.Whyle 2 yd. pass from D.Henry (N.Folk kick) (7-80, 1:10) B N.Folk 35 yd. Field Goal (15-65,10:22)	3 3 3	17 24
itans itans itans itans Same 5: Titar	2 2 2 3	6:31 3:58 0:10 4:38	B D.Henry 29 yd. run (N.Folk kick) (4-73, 1:41) J.Whyle 2 yd. pass from D.Henry (N.Folk kick) (7-80, 1:10) B N.Folk 35 yd. Field Goal (15-65,10:22)	3 3 3	17 24
itans itans itans itans itans Same 5: Titar	2 2 2 3 ns @ Colt	6:31 3:58 0:10 4:38 s, Oct. 8	B.D.Henry 29 yd. run (N.Folk kick) (4-73, 1:41) J.Whyle 2 yd. pass from D.Henry (N.Folk kick) (7-80, 1:10) N.Folk 35 yd. Field Goal (15-65,10:22)	3 3 3 3	17 24 27
itans itans itans itans itans itans itans itans itans itans itans	2 2 2 3 ns @ Colt Qtr	6:31 3:58 0:10 4:38 s, Oct. 8	B. D.Henry 29 yd. run (N.Folk kick) (4-73, 1:41) J.Whyle 2 yd. pass from D.Henry (N.Folk kick) (7-80, 1:10) B.N.Folk 35 yd. Field Goal (15-65,10:22) B. 2023 Play Description (Drive Plays-Yards, Time)	3 3 3 3	17 24 27 Colts
itans itans itans	2 2 2 3 ns @ Colt Qtr	6:31 3:58 0:10 4:38 s, Oct. 8 Time 3:13	B. D.Henry 29 yd. run (N.Folk kick) (4-73, 1:41) J.Whyle 2 yd. pass from D.Henry (N.Folk kick) (7-80, 1:10) B.N.Folk 35 yd. Field Goal (15-65,10:22) B. 2023 Play Description (Drive Plays-Yards, Time) N.Folk 27 yd. Field Goal (16-75, 8:31)	3 3 3 3 Titans 3	17 24 27 Colts
itans itans itans itans itans itans itans itans Same 5: Titar Geam itans colts colts	2 2 2 3 ns @ Colt Otr 1 1	6:31 3:58 0:10 4:38 s, Oct. 8 Time 3:13 0:41	B. D.Henry 29 yd. run (N.Folk kick) (4-73, 1:41) J. Whyle 2 yd. pass from D.Henry (N.Folk kick) (7-80, 1:10) N.Folk 35 yd. Field Goal (15-65,10:22) 8, 2023 Play Description (Drive Plays-Yards, Time) N.Folk 27 yd. Field Goal (16-75, 8:31) Z.Moss 56 yd. run (M.Gay kick) (5-75, 2:32)	3 3 3 3 Titans 3	17 24 27 Colts
itans itans itans itans itans itans itans itans itans itans ioolts ioolts itans	2 2 2 3 3 ms @ Colt Otr 1 1 2	6:31 3:58 0:10 4:38 s, Oct. 8 Time 3:13 0:41 9:32	B. D.Henry 29 yd. run (N.Folk kick) (4-73, 1:41) J.Whyle 2 yd. pass from D.Henry (N.Folk kick) (7-80, 1:10) B.N.Folk 35 yd. Field Goal (15-65,10:22) B. 2023 Play Description (Drive Plays-Yards, Time) N.Folk 27 yd. Field Goal (16-75, 8:31) Z.Moss 56 yd. run (M.Gay kick) (5-75, 2:32) M.Gay 43 yd. Field Goal (10-40, 5:06)	3 3 3 3 3 Titans 3 3 3	17 24 27 Colts 0 7 10
ritans ritans ritans ritans ritans ritans ritans ritans ritans ritans rotations rotations	2 2 2 3 3 ms @ Colt Otr 1 1 2 2 2	6:31 3:58 0:10 4:38 s, Oct. 8 Time 3:13 0:41 9:32 4:39	B. D.Henry 29 yd. run (N.Folk kick) (4-73, 1:41) J.Whyle 2 yd. pass from D.Henry (N.Folk kick) (7-80, 1:10) B.N.Folk 35 yd. Field Goal (15-65,10:22) B. 2023 Play Description (Drive Plays-Yards, Time) N.Folk 27 yd. Field Goal (16-75, 8:31) Z.Moss 56 yd. run (M.Gay kick) (5-75, 2:32) M.Gay 43 yd. Field Goal (10-40, 5:06) N.Folk 53 yd. Field Goal (10-40, 5:06) N.Folk 53 yd. Field Goal (10-48, 4:53)	3 3 3 3 Titans 3 3 3 6	17 24 27 Colts 0 7 10 10
itans itans itans itans itans came 5: Titar ceam itans colts colts colts itans itans itans itans itans	2 2 2 3 3 ms @ Colt	6:31 3:58 0:10 4:38 s, Oct. 8 Time 3:13 0:41 9:32 4:39 12:48 8:00 2:02	8 D.Henry 29 yd. run (N.Folk kick) (4-73, 1:41) J.Whyle 2 yd. pass from D.Henry (N.Folk kick) (7-80, 1:10) N.Folk 35 yd. Field Goal (15-65,10:22) 8, 2023 Play Description (Drive Plays-Yards, Time) N.Folk 27 yd. Field Goal (16-75, 8:31) Z.Moss 56 yd. run (M.Gay kick) (5-75, 2:32) M.Gay 43 yd. Field Goal (10-40, 5:06) N.Folk 50 yd. Field Goal (10-48, 4:53) T.Spears 19 yd. run (N.Folk kick) (4-75, 2:12) Z.Moss 3 yd. run (M.Gay kick) (9-75, 4:48) N.Folk 34 yd. Field Goal (11-59, 5:58)	3 3 3 3 3 3 3 3 6 13 13 13	17 24 27 Colts 0 7 10 10 10 17
itans itans itans itans itans itame 5: Titar eam itans olts iolts itans itans iolts itans iolts itans iolts iolts iolts iolts	2 2 2 3 3 1 1 2 2 2 3 3 3 3 4	6:31 3:58 0:10 4:38 s, Oct. 4 Time 3:13 0:41 9:32 4:39 12:48 8:00 2:02 13:22	B. D.Henry 29 yd. run (N.Folk kick) (4-73, 1:41) J.Whyle 2 yd. pass from D.Henry (N.Folk kick) (7-80, 1:10) B. N.Folk 35 yd. Field Goal (15-65,10:22) B. 2023 Play Description (Drive Plays-Yards, Time) N.Folk 27 yd. Field Goal (16-75, 8:31) Z.Moss 56 yd. run (M.Gay kick) (5-75, 2:32) M.Gay 43 yd. Field Goal (10-40, 5:06) N.Folk 53 yd. Field Goal (10-48, 4:53) T.Spears 19 yd. run (N.Folk kick) (4-75, 2:12) Z.Moss 3 yd. run (M.Gay kick) (9-75, 4:48) N.Folk 34 yd. Field Goal (11-59, 5:58) M.Gay 35 yd. Field Goal (7-58, 3:40)	3 3 3 3 3 3 3 6 13 13 16 16	Colts 0 7 10 10 10 17 27 20
itans itans itans itans itans itame 5: Titar eam itans olts iolts itans itans iolts itans iolts itans iolts iolts iolts iolts	2 2 2 3 3 ms @ Colt	6:31 3:58 0:10 4:38 s, Oct. 8 Time 3:13 0:41 9:32 4:39 12:48 8:00 2:02	8 D.Henry 29 yd. run (N.Folk kick) (4-73, 1:41) J.Whyle 2 yd. pass from D.Henry (N.Folk kick) (7-80, 1:10) N.Folk 35 yd. Field Goal (15-65,10:22) 8, 2023 Play Description (Drive Plays-Yards, Time) N.Folk 27 yd. Field Goal (16-75, 8:31) Z.Moss 56 yd. run (M.Gay kick) (5-75, 2:32) M.Gay 43 yd. Field Goal (10-40, 5:06) N.Folk 50 yd. Field Goal (10-48, 4:53) T.Spears 19 yd. run (N.Folk kick) (4-75, 2:12) Z.Moss 3 yd. run (M.Gay kick) (9-75, 4:48) N.Folk 34 yd. Field Goal (11-59, 5:58)	3 3 3 3 3 3 3 3 6 13 13 13	17 24 27 Colts 0 7 10 10 10 17
ame 5: Titar eam itians olts olts olts itians olts itians olts itians olts olts itians olts olts olts olts olts	2 2 2 3 3 ms @ Colt Otr 1 1 2 2 3 3 3 4 4 4	6:31 3:58 0:10 4:38 s, Oct. 4 Time 3:13 0:41 9:32 4:39 12:48 8:00 2:02 13:22 1:00	8 D.Henry 29 yd. run (N.Folk kick) (4-73, 1:41) J.Whyle 2 yd. pass from D.Henry (N.Folk kick) (7-80, 1:10) 8 N.Folk 35 yd. Field Goal (15-65,10:22) 8, 2023 Play Description (Drive Plays-Yards, Time) N.Folk 27 yd. Field Goal (16-75, 8:31) Z.Moss 56 yd. run (M.Gay kick) (5-75, 2:32) M.Gay 43 yd. Field Goal (10-40, 5:06) N.Folk 53 yd. Field Goal (10-40, 4:53) T.Spears 19 yd. run (N.Folk kick) (4-75, 2:12) Z.Moss 3 yd. run (M.Gay kick) (9-75, 4:48) N.Folk 34 yd. Field Goal (11-59, 5:58) N.Gay 35 yd. Field Goal (7-58, 3:40) M.Gay 28 yd. Field Goal (14-84, 7:03)	3 3 3 3 3 3 3 6 13 13 16 16	Colts 0 7 10 10 10 17 27 20
itans tans tans tans tans ame 5: Titar eam tans olts olts tans tans olts olts tans tans olts olts ame 6: Rave	2 2 2 3 3 ms @ Colt Otr 1 1 2 2 3 3 3 4 4 4	6:31 3:58 0:10 4:38 s, Oct. 4 Time 3:13 0:41 9:32 4:39 12:48 8:00 2:02 13:22 1:00	8 D.Henry 29 yd. run (N.Folk kick) (4-73, 1:41) J.Whyle 2 yd. pass from D.Henry (N.Folk kick) (7-80, 1:10) 8 N.Folk 35 yd. Field Goal (15-65,10:22) 8, 2023 Play Description (Drive Plays-Yards, Time) N.Folk 27 yd. Field Goal (16-75, 8:31) Z.Moss 56 yd. run (M.Gay kick) (5-75, 2:32) M.Gay 43 yd. Field Goal (10-40, 5:06) N.Folk 53 yd. Field Goal (10-40, 4:53) T.Spears 19 yd. run (N.Folk kick) (4-75, 2:12) Z.Moss 3 yd. run (M.Gay kick) (9-75, 4:48) N.Folk 34 yd. Field Goal (11-59, 5:58) N.Gay 35 yd. Field Goal (7-58, 3:40) M.Gay 28 yd. Field Goal (14-84, 7:03)	3 3 3 3 3 3 3 6 13 13 16 16	Colts 0 7 10 10 10 17 27 20
itans itans itans itans itans itans itans itans itans olts olts itans olts olts itans olts itans olts olts itans olts olts olts olts olts olts olts olt	2 2 2 3 3 ms @ Colt Otr 1 1 1 2 2 3 3 3 4 4 4 eens @ Tit.	6:31 3:58 0:10 4:38 s, Oct. 4 Time 3:13 0:41 9:32 4:39 12:48 8:00 2:02 13:22 1:00 ans, Oct Time	8. D.Henry 29 yd. run (N.Folk kick) (4-73, 1:41) J.Whyle 2 yd. pass from D.Henry (N.Folk kick) (7-80, 1:10) 8. N.Folk 35 yd. Field Goal (15-65,10:22) 8. 2023 Play Description (Drive Plays-Yards, Time) N.Folk 27 yd. Field Goal (16-75, 8:31) Z.Moss 56 yd. run (M.Gay kick) (5-75, 2:32) M.Gay 43 yd. Field Goal (10-40, 5:06) N.Folk 53 vd. Field Goal (10-48, 4:53) T. Spears 19 yd. run (N.Folk kick) (4-75, 2:12) Z.Moss 3 yd. run (M.Gay kick) (9-75, 4:48) N.Folk 34 vd. Field Goal (11-59, 5:58) M.Gay 35 yd. Field Goal (7-58, 3:40) M.Gay 35 yd. Field Goal (7-58, 3:40) M.Gay 28 yd. Field Goal (14-84, 7:03)	3 3 3 3 3 3 3 6 13 13 16 16 16	Colts 0 7 10 10 10 17 23
itans itans itans itans itans same 5: Titar eam itans colts colts itans itans itans colts itans all ita	2 2 2 3 3 see a Colt Ottr 1 1 2 2 2 3 3 3 3 4 4 4 4 seens @ Titt. Ottr	6:31 3:58 0:10 4:38 s, Oct. 8 Time 3:13 0:41 9:32 4:39 12:48 8:00 2:02 13:22 1:00 ans, Oct Time 10:26	8 D.Henry 29 yd. run (N.Folk kick) (4-73, 1:41) J.Whyle 2 yd. pass from D.Henry (N.Folk kick) (7-80, 1:10) N.Folk 35 yd. Field Goal (15-65,10:22) 8, 2023 Play Description (Drive Plays-Yards, Time) N.Folk 27 yd. Field Goal (16-75, 8:31) Z.Moss 56 yd. run (M.Gay kick) (5-75, 2:32) M.Gay 43 yd. Field Goal (10-40, 5:06) N.Folk 52 yd. Field Goal (10-48, 4:53) T.Spears 19 yd. run (N.Folk kick) (4-75, 2:12) Z.Moss 3 yd. run (M.Gay kick) (9-75, 4:48) N.Folk 34 yd. Field Goal (11-59, 5:58) M.Gay 35 yd. Field Goal (11-59, 5:58) M.Gay 35 yd. Field Goal (14-84, 7:03) t. 15, 2023 Play Description (Drive Plays-Yards, Time)	3 3 3 3 3 Titans 3 3 3 6 13 13 16 16 16 16 16	17 24 27 Colts 0 7 10 10 10 17 20 23 Titans
itans itans itans itans itans aame 5: Titar eam itans olts olts olts itans olts olts olts olts itans olts olts aame 6: Rave eam aavens Itans	2 2 2 3 3 1 1 2 2 2 3 3 3 4 4 4 2 ens @ Tit.	6:31 3:58 0:10 4:38 s, Oct. 8 Time 3:13 0:41 9:32 4:39 12:48 8:00 2:02 13:22 1:00 ans, Oct Time 10:26 5:34	8 D.Henry 29 yd. run (N.Folk kick) (4-73, 1:41) J.Whyle 2 yd. pass from D.Henry (N.Folk kick) (7-80, 1:10) 8 N.Folk 35 yd. Field Goal (15-65,10:22) 8, 2023 Play Description (Drive Plays-Yards, Time) N.Folk 27 yd. Field Goal (16-75, 8:31) Z.Moss 56 yd. run (M.Gay kick) (5-75, 2:32) M.Gay 43 yd. Field Goal (10-40, 5:06) N.Folk 53 yd. Field Goal (10-48, 4:53) T.Spears 19 yd. run (N.Folk kick) (4-75, 2:12) Z.Moss 3 yd. run (M.Gay kick) (9-75, 4:48) N.Folk 34 yd. Field Goal (11-59, 5:58) N.Gay 35 yd. Field Goal (14-84, 7:03) t. 15, 2023 Play Description (Drive Plays-Yards, Time) J.Tucker 41 yd. Field Goal (8-50, 4:34)	3 3 3 3 3 7 Titans 3 3 6 13 13 16 16 16 16 16 8 Ravens	17 24 27 Colts 0 7 10 10 10 17 20 23
itans itans itans itans itans itans itans itans itans olts olts itans olts olts itans olts olts itans olts itans olts itans olts itans altans olts olts itans olts olts itans olts olts itans olts olts ame 6: Rave eam avens itans avens avens	2 2 2 3 3 see Colt Qtr 1 1 2 2 3 3 3 4 4 4 4 seens @ Titt Qtr 1 1 1	6:31 3:58 0:10 4:38 s, Oct. 8 Time 3:13 0:41 9:32 4:39 12:48 8:00 2:02 13:22 1:00 ans, Oct Time 10:26 5:34 0:04	8 D.Henry 29 yd. run (N.Folk kick) (4-73, 1:41) 9 J.Whyle 2 yd. pass from D.Henry (N.Folk kick) (7-80, 1:10) 8 N.Folk 35 yd. Field Goal (15-65,10:22) 8, 2023 Play Description (Drive Plays-Yards, Time) N.Folk 27 yd. Field Goal (16-75, 8:31) Z.Moss 56 yd. run (M.Gay kick) (5-75, 2:32) M.Gay 43 yd. Field Goal (10-40, 5:06) N.Folk 52 vd. Field Goal (10-48, 4:53) T.Spears 19 yd. run (N.Folk kick) (4-75, 2:12) Z.Moss 3 yd. run (M.Gay kick) (9-75, 4:48) N.Folk 34 yd. Field Goal (11-59, 5:58) M.Gay 35 yd. Field Goal (7-58, 3:40) M.Gay 28 yd. Field Goal (14-84, 7:03) t. 15, 2023 Play Description (Drive Plays-Yards, Time) 9 J.Tucker 41 yd. Field Goal (8-50, 4:34) 1 N.Folk 26 yd. Field Goal (9-67, 4:52)	3 3 3 3 3 3 Titans 3 3 6 13 16 16 16 16 Ravens 3 3	Colts Colts 0 7 10 10 10 17 23 Titans 0 3
itans itans itans itans itans same 5: Titar eam itans olts olts olts itans olts olts olts olts olts olts olts olt	2 2 2 3 3 see Colt Otr 1 1 2 2 3 3 3 4 4 4 4 ens @ Titt Otr 1 1 1 1 1 1 1 1 1 1 1 1 1 1 1 1 1 1 1	6:31 3:58 0:10 0:10 4:38 s, Oct. 1 Time 3:13 0:41 9:32 4:39 12:48 8:00 2:02 13:22 1:00 ans, Oct Time 10:26 5:34 0:04 10:13	8 D.Henry 29 yd. run (N.Folk kick) (4-73, 1:41) J.Whyle 2 yd. pass from D.Henry (N.Folk kick) (7-80, 1:10) N.Folk 35 yd. Field Goal (15-65,10:22) 8, 2023 Play Description (Drive Plays-Yards, Time) N.Folk 27 yd. Field Goal (16-75, 8:31) Z.Moss 56 yd. run (M.Gay kick) (5-75, 2:32) M.Gay 43 yd. Field Goal (10-40, 5:06) N.Folk 53 yd. Field Goal (10-48, 4:53) T.Spears 19 yd. run (N.Folk kick) (4-75, 2:12) Z.Moss 3 yd. run (M.Gay kick) (9-75, 4:48) N.Folk 34 yd. Field Goal (11-59, 5:58) M.Gay 35 yd. Field Goal (11-59, 5:58) M.Gay 35 yd. Field Goal (7-58, 3:40) M.Gay 28 yd. Field Goal (14-84, 7:03) t. 15, 2023 Play Description (Drive Plays-Yards, Time) J.Tucker 41 yd. Field Goal (8-50, 4:34) N.Folk 26 yd. Field Goal (9-67, 4:52) J. Tucker 28 yd. Field Goal (10-76, 5:30)	3 3 3 3 3 3 3 3 3 4 6 13 16 16 16 16 Ravens 3 3 3 6	17 24 27 Colts 0 7 10 10 10 17 20 23 Titans 0 3 3
itans itans itans itans itans aame 5: Titar eam itans olts olts olts itans olts olts olts itans olts olts aame 6: Rave eam aavens tans aavens aavens aavens	2 2 2 3 3 ms @ Colt Otr 1 1 2 2 3 3 3 4 4 4 4 ens @ Titt Otr 1 1 1 1 2 2 1 1 1 1 1 2 2 1 1 1 1 1 2 2 1 1 1 1 1 1 2 2 1 1 1 1 1 1 2 1 1 1 1 1 1 2 1	6:31 3:588 oct. 1 4:38 4:39 3:13 9:32 4:39 9:32 1:00 13:22 1:00 10:26 5:33 0:04 10:13 3:28 0:04 10:26	8 D.Henry 29 yd. run (N.Folk kick) (4-73, 1:41) J.Whyle 2 yd. pass from D.Henry (N.Folk kick) (7-80, 1:10) 8 N.Folk 35 yd. Field Goal (15-65,10:22) 8, 2023 Play Description (Drive Plays-Yards, Time) N.Folk 27 yd. Field Goal (16-75, 8:31) Z.Moss 56 yd. run (M.Gay kick) (5-75, 2:32) M.Gay 43 yd. Field Goal (10-40, 5:06) N.Folk 53 yd. Field Goal (10-48, 4:53) T.Spears 19 yd. run (N.Folk kick) (4-75, 2:12) Z.Moss 3 yd. run (M.Gay kick) (9-75, 4:48) N.Folk 34 yd. Field Goal (11-59, 5:58) M.Gay 35 yd. Field Goal (17-59, 5:58) M.Gay 35 yd. Field Goal (14-84, 7:03) 1. Tucker 41 yd. Field Goal (14-84, 7:03) 1. J.Tucker 28 yd. Field Goal (9-67, 4:52) J. J.Tucker 28 yd. Field Goal (10-76, 5:30) J. J.Tucker 29 yd. Field Goal (10-10, 5:30) J. J. J. J. J. J. J. J. J. J. J. J. J. J	3 3 3 3 3 3 Titans 3 3 6 13 13 16 16 16 16 Ravens 3 3 6 9	17 24 27 Colts 0 7 10 10 10 17 20 23 Titans 3 3 3 3
itans avoits awens avens avens avens avens avens	2 2 2 3 3 3 4 4 4 4 eens @ Titt Qtr 1 1 1 2 2 2 3 3 3 4 4 4 4 eens @ Titt Qtr 2 2 2 2 2 2 2 2 2 2 2 2 2 2 2 2 2 2 2	6:31 3:588 0:101 4:38 5, Oct. 1 7 11me 9:32 12:48 8:00 2:02 1:00 10:26 5:34 0:04 10:26 5:34 0:04 10:32 10:32 10:32 10:41	8 D.Henry 29 yd. run (N.Folk kick) (4-73, 1:41) J.Whyle 2 yd. pass from D.Henry (N.Folk kick) (7-80, 1:10) 8 N.Folk 35 yd. Field Goal (15-65,10:22) 8, 2023 Play Description (Drive Plays-Yards, Time) N.Folk 27 yd. Field Goal (16-75, 8:31) Z.Moss 56 yd. run (M.Gay kick) (5-75, 2:32) M.Gay 43 yd. Field Goal (10-40, 5:06) N.Folk 53 yd. Field Goal (10-48, 4:53) T.Spears 19 yd. run (N.Folk kick) (4-75, 2:12) Z.Moss 3 yd. run (M.Gay kick) (9-75, 4:48) N.Folk 34 yd. Field Goal (11-59, 5:58) M.Gay 35 yd. Field Goal (14-84, 7:03) 8. N.Folk 34 yd. Field Goal (14-84, 7:03) 1. 15, 2023 Play Description (Drive Plays-Yards, Time) J.Tucker 41 yd. Field Goal (9-67, 4:52) J.Tucker 28 yd. Field Goal (10-76, 5:30) J.Tucker 28 yd. Field Goal (10-76, 5:30) J.Tucker 23 yd. Field Goal (6-12, 3:27) J. J.Tucker 29 yd. Field Goal (1-0, 0:01) J. J.Tucker 29 yd. Field Goal (1-0, 0:01) J. J.Tucker 29 yd. Field Goal (1-0, 0:01)	3 3 3 3 3 3 3 3 3 4 Titans 3 4 6 13 16 16 16 16 6 Ravens 3 3 6 9 15	17 24 27 Colts 0
ame 5: Titare eam titans olts olts olts olts ame 6: Rave eam ame 6: Rave eam avens tans avens avens avens avens tans avens tans	2 2 2 3 3 ans @ Colt Otr 1 1 2 2 3 3 3 4 4 4 4 eens @ Titt Otr 1 1 1 2 2 2 3 3 3 3 4 4 4 eens @ Titt Otr 2 2 2 3 3 3 3 4 4 4 eens @ Titt Otr 1 1 1 1 2 2 2 2 3 3 3 3 4 4 4 eens @ Titt Otr 1 1 1 1 2 2 2 2 2 3 3 3 3 3 4 4 4 4 eens @ Titt Otr 1 1 1 1 1 1 1 1 1 1 1 1 1 1 1 1 1 1 1	6:31 3:588 o:10 4:38 s, Oct. 1. Time 3:13 0:41 4:39 12:48 8:00 2:02 13:22 1:00 4:39 10:44 10:45 10:46	8 D.Henry 29 yd. run (N.Folk kick) (4-73, 1:41) J. Whyle 2 yd. pass from D.Henry (N.Folk kick) (7-80, 1:10) J. Whyle 2 yd. pass from D.Henry (N.Folk kick) (7-80, 1:10) N.Folk 35 yd. Field Goal (15-65,10:22) 8, 2023 Play Description (Drive Plays-Yards, Time) N.Folk 27 yd. Field Goal (16-75, 8:31) Z.Moss 56 yd. run (M.Gay kick) (5-75, 2:32) M.Gay 43 yd. Field Goal (10-40, 5:06) N.Folk 53 vd. Field Goal (10-48, 4:53) T.Spears 19 yd. run (N.Folk kick) (4-75, 2:12) Z.Moss 3 yd. run (M.Gay kick) (9-75, 4:48) N.Folk 34 vd. Field Goal (11-59, 5:58) M.Gay 35 yd. Field Goal (7-58, 3:40) M.Gay 28 yd. Field Goal (14-84, 7:03) t. 15, 2023 Play Description (Drive Plays-Yards, Time) J. Tucker 41 yd. Field Goal (8-50, 4:34) N.Folk 26 vd. Field Goal (9-67, 4:52) J. J. Tucker 23 yd. Field Goal (10-76, 5:30) J. Tucker 23 yd. Field Goal (10-76, 5:30) J. Tucker 29 yd. Field Goal (10-78, 3:27) J. Flowers 10 yd. pass from L. Jackson (kick blocked) (10-80, 5:11) J. Tucker 29 yd. Field Goal (7-83, 2:31) N. Folk 27 yd. Field Goal (7-83, 2:31) D. Henry 15 yd. run (N.Folk kick) (1-25, 0:13)	3 3 3 3 3 3 3 3 3 3 4 6 13 16 16 16 6 6 8 Ravens 3 6 9 15 18 18 18	17 24 27 Colts 0 7 10 10 110 117 20 23 Titans 0 3 3 3 3 6 6 13
tans tans tans tans tans ame 5: Titar eam tans olts olts tans tans olts tans tans olts tans tans olts tans tans ame 6: Rave eam avens avens avens avens avens avens avens avens avens avens avens tans tans tans	2 2 2 3 3 3 4 4 4 Pens @ Titt Ott 1 1 2 2 2 3 3 3 4 4 4 4 Pens @ 3 3 4 4 4 4 Pens @ 3 4 4 4 Pens @ 3 4 4 4 4 Pens @ 4 5 4 5 4 5 4 5 6 6 6 6 6 6 6 6 6 6 6 6	6:31 3:588 0:101 4:38 s, Oct. 1: Time 9:32 12:48 8:00 10:24 1:00 10:13 3:22 1:00 10:13 3:22 1:00 10:13 10:24	8 D.Henry 29 yd. run (N.Folk kick) (4-73, 1:41) J.Whyle 2 yd. pass from D.Henry (N.Folk kick) (7-80, 1:10) 8 N.Folk 35 yd. Field Goal (15-65,10:22) 8, 2023 Play Description (Drive Plays-Yards, Time) N.Folk 27 yd. Field Goal (16-75, 8:31) Z.Moss 56 yd. run (M.Gay kick) (5-75, 2:32) M.Gay 43 yd. Field Goal (10-40, 5:06) N.Folk 53 yd. Field Goal (10-48, 4:53) T.Spears 19 yd. run (N.Folk kick) (4-75, 2:12) Z.Moss 3 yd. run (M.Gay kick) (9-75, 4:48) N.Folk 34 yd. Field Goal (11-59, 5:58) M.Gay 35 yd. Field Goal (17-59, 5:89) M.Gay 28 yd. Field Goal (14-84, 7:03) 1. Tucker 41 yd. Field Goal (14-84, 7:03) 1. J.Tucker 28 yd. Field Goal (9-67, 4:52) J. J.Tucker 28 yd. Field Goal (10-76, 5:30) J. J.Tucker 29 yd. Field Goal (10-10, 5:30) J. J.Tucker 29 yd. Field Goal (7-83, 2:31) J. J. Loker 29 yd. Field Goal (7-83, 2:31) J. J. J. V. J. Flok Z. Yd. Field Goal (1-10, 0:01) J. J. J. V. J. Flok Z. Yd. Field Goal (1-10, 0:01) J. J. J. V. J. Flok Z. Yd. Field Goal (1-10, 0:01) J. J. J. V. J. Flok Z. Yd. Fleld Goal (1-10, 0:01) J. J. J. V. J. Flok Z. Yd. Fleld Goal (1-10, 0:01) J. J. J. V. J. Flok Z. Yd. Fleld Goal (1-10, 0:01) J. J. J. V. J. Flok Z. Yd. Fleld Goal (1-10, 0:01) J. J. J. V. J. V. J. Flok Z. Yd. Fleld Goal (1-10, 0:01) J. J. J. V. J. V. J. Flok Z. Yd. Fleld Goal (1-10, 0:01) J. J. J. V. J. V. J. Flok Z. Yd. Fleld Goal (1-3, 5:30) J. J. J. J. V. J. Flok Z. Yd. Fleld Goal (1-3, 5:30) J. J. J. V. J. V. J. Flok Z. Yd. Fleld Goal (1-3, 5:30)	3 3 3 3 3 3 3 3 3 3 4 6 13 16 16 16 16 Ravens 3 3 6 9 15 18 18 18 18 18 21	17 24 27 Colts 0 7 7 10 10 10 17 7 17 20 23 Titans 0 3 3 3 3 3 6 6 13 13 13
tans tans tans tans tans tans ame 5: Titar eam tans olts olts tans tans olts olts tans tans olts olts tans awens tans avens avens avens avens tans avens avens avens avens avens avens	2 2 2 3 3 3 4 4 4 4 2 2 2 3 3 3 4 4 4 4	6:31 3:58 0:10 4:38 3:13 0:41 9:32 4:39 12:48 8:00 2:02 13:22 1:00 10:26 5:34 0:04 10:11 10:12 6:34 10:12 10 10:12 10:12 10:12 10:12 10:12	8 D.Henry 29 yd. run (N.Folk kick) (4-73, 1:41) J. Whyle 2 yd. pass from D.Henry (N.Folk kick) (7-80, 1:10) J. Whyle 2 yd. pass from D.Henry (N.Folk kick) (7-80, 1:10) B. N.Folk 35 yd. Field Goal (15-65,10:22) B. 2023 Play Description (Drive Plays-Yards, Time) N.Folk 27 yd. Field Goal (16-75, 8:31) Z.Moss 56 yd. run (M.Gay kick) (5-75, 2:32) M.Gay 43 yd. Field Goal (10-40, 5:06) N.Folk 53 yd. Field Goal (10-48, 4:53) T.Spears 19 yd. run (N.Folk kick) (4-75, 2:12) Z.Moss 3 yd. run (M.Gay kick) (9-75, 4:48) N.Folk 34 yd. Field Goal (11-59, 5:58) M.Gay 35 yd. Field Goal (7-58, 3:40) M.Gay 28 yd. Field Goal (14-84, 7:03) t. 15, 2023 Play Description (Drive Plays-Yards, Time) J. Tucker 41 yd. Field Goal (8-50, 4:34) J. N.Folk 26 yd. Field Goal (6-12, 3:27) J. J. Tucker 23 yd. Field Goal (6-12, 3:27) J. J. Tucker 23 yd. Field Goal (6-12, 3:27) J. Tucker 23 yd. Field Goal (7-83, 2:31) J. H.Folk 72 vf. Field Goal (7-83, 2:31) D. Henry 15 yd. run (N.Folk kick) (1-25, 0:13) J. Tucker 20 yd. Field Goal (13-54, 6:38) J. J. Lucker 20 vf. Field Goal (11-71, 4:39)	3 3 3 3 3 3 3 3 3 3 4 5 6 13 13 16 16 16 16 Ravens 3 3 6 9 15 18 18 18 18 21 24	17 24 27 Colts 0 7 7 10 10 10 17 17 17 20 23 Titans 3 3 3 3 3 6 6 13 13 13 13 13 13
itans itans itans itans itans itans aame 5: Titar eam Itans olts olts itans olts olts olts itans olts olts aame 6: Rave eam avens avens avens avens avens avens avens avens avens avens avens avens avens	2 2 2 3 3 3 4 4 4 Pens @ Titt Ott 1 1 2 2 2 3 3 3 4 4 4 4 Pens @ 3 3 4 4 4 4 Pens @ 3 4 4 4 Pens @ 3 4 4 4 4 Pens @ 4 5 4 5 4 5 4 5 6 6 6 6 6 6 6 6 6 6 6 6	6:31 3:58 0:10 4:38 3:13 0:41 9:32 4:39 12:48 8:00 2:02 13:22 1:00 10:26 5:34 0:04 10:11 10:12 6:34 10:12 10 10:12 10:12 10:12 10:12 10:12	8 D.Henry 29 yd. run (N.Folk kick) (4-73, 1:41) J.Whyle 2 yd. pass from D.Henry (N.Folk kick) (7-80, 1:10) 8 N.Folk 35 yd. Field Goal (15-65,10:22) 8, 2023 Play Description (Drive Plays-Yards, Time) N.Folk 27 yd. Field Goal (16-75, 8:31) Z.Moss 56 yd. run (M.Gay kick) (5-75, 2:32) M.Gay 43 yd. Field Goal (10-40, 5:06) N.Folk 53 yd. Field Goal (10-48, 4:53) T.Spears 19 yd. run (N.Folk kick) (4-75, 2:12) Z.Moss 3 yd. run (M.Gay kick) (9-75, 4:48) N.Folk 34 yd. Field Goal (11-59, 5:58) M.Gay 35 yd. Field Goal (17-59, 5:89) M.Gay 28 yd. Field Goal (14-84, 7:03) 1. Tucker 41 yd. Field Goal (14-84, 7:03) 1. J.Tucker 28 yd. Field Goal (9-67, 4:52) J. J.Tucker 28 yd. Field Goal (10-76, 5:30) J. J.Tucker 29 yd. Field Goal (10-10, 5:30) J. J.Tucker 29 yd. Field Goal (7-83, 2:31) J. J. Loker 29 yd. Field Goal (7-83, 2:31) J. J. J. V. J. Flok Z. Yd. Field Goal (1-10, 0:01) J. J. J. V. J. Flok Z. Yd. Field Goal (1-10, 0:01) J. J. J. V. J. Flok Z. Yd. Field Goal (1-10, 0:01) J. J. J. V. J. Flok Z. Yd. Fleld Goal (1-10, 0:01) J. J. J. V. J. Flok Z. Yd. Fleld Goal (1-10, 0:01) J. J. J. V. J. Flok Z. Yd. Fleld Goal (1-10, 0:01) J. J. J. V. J. Flok Z. Yd. Fleld Goal (1-10, 0:01) J. J. J. V. J. V. J. Flok Z. Yd. Fleld Goal (1-10, 0:01) J. J. J. V. J. V. J. Flok Z. Yd. Fleld Goal (1-10, 0:01) J. J. J. V. J. V. J. Flok Z. Yd. Fleld Goal (1-3, 5:30) J. J. J. J. V. J. Flok Z. Yd. Fleld Goal (1-3, 5:30) J. J. J. V. J. V. J. Flok Z. Yd. Fleld Goal (1-3, 5:30)	3 3 3 3 3 3 3 3 3 3 4 6 13 16 16 16 16 Ravens 3 3 6 9 15 18 18 18 18 18 21	17 24 27 27 24 27 27 24 27 27 20 23 23 24 25 25 25 25 25 25 25 25 25 25 25 25 25
arme 5: Titare eam tans itans olts olts olts olts arme 6: Rave eam avens tans avens avens tans avens avens tans avens avens tans tans tans	2 2 2 3 3 3 4 4 4 4 4 4 4 4 4 4 4 4 4 4	6:31 3:58 0:10 4:38 3:13 0:41 19:32 4:39 12:48 8:20 13:22 1:00 2:02 13:22 1:00 10:26 5:33 0:04 10:13 3:22 0:02 9:24 9:24 10:26	3 D.Henry 29 yd. run (N.Folk kick) (4-73, 1:41) J. Whyle 2 yd. pass from D.Henry (N.Folk kick) (7-80, 1:10) 8 N.Folk 35 yd. Field Goal (15-65,10:22) 8, 2023 Play Description (Drive Plays-Yards, Time) N.Folk 27 yd. Field Goal (16-75, 8:31) Z.Moss 56 yd. run (M.Gay kick) (5-75, 2:32) M.Gay 43 yd. Field Goal (10-40, 5:06) N.Folk 53 vd. Field Goal (10-48, 4:53) T. Spears 19 yd. run (N.Folk kick) (4-75, 2:12) Z.Moss 3 yd. run (M.Gay kick) (9-75, 4:48) N.Folk 34 vd. Field Goal (10-48, 4:53) M.Gay 35 yd. Field Goal (7-58, 3:40) M.Gay 28 yd. Field Goal (14-84, 7:03) 1. Tucker 41 yd. Field Goal (8-50, 4:34) N.Folk 26 yd. Field Goal (9-67, 4:52) J. Tucker 28 yd. Field Goal (6-12, 3:27) 3 J. Tucker 29 yd. Field Goal (6-10, 0:01) N. Folk 27 yd. Field Goal (7-83, 2:31) D. Henry 15 yd. run (N.Folk kick) (1-25, 0:13) J. Tucker 29 yd. Field Goal (7-83, 2:31) D. Henry 15 yd. run (N.Folk kick) (1-25, 0:13) J. Tucker 29 yd. Field Goal (13-54, 6:38) J. Tucker 29 yd. Field Goal (13-54, 6:38) J. Tucker 29 yd. Field Goal (13-54, 6:38) J. Tucker 29 yd. Field Goal (11-71, 4:39) J. Tucker 29 yd. Field Goal (10-55, 3:38)	3 3 3 3 3 3 3 3 3 3 4 5 6 13 13 16 16 16 16 Ravens 3 3 6 9 15 18 18 18 18 21 24	17 24 27 Colts 0 7 7 10 10 10 17 17 17 20 23 Titans 3 3 3 3 3 3 6 6 13 13 13 13 13 13
itans tans tans tans tans tans ame 5: Titar eam tans olts olts tans tans olts olts tans tans olts olts tans tans tans tans tans tans tans ta	2 2 2 3 3 3 4 4 4 4 4 4 4 4 4 4 4 4 4 4	6:31 3:58 s, Oct. 1: Time 3:13 0:41 4:39 9:32 4:39 12:48 8:00 2:02 13:22 1:00 10:12 3:22 1:00 10:13 3:22 10:10 10:13 3:22 10:10 10:13 3:22 10:10 10:13 3:22 10:10 10:13 3:22 10:10 10:13 3:22 10:10 10:13 3:22 10:10 10:13 3:22 10:10 10 10:10 10 10 10 10 10 10 10 10 10 10 10 10 1	3 D.Henry 29 yd. run (N.Folk kick) (4-73, 1:41) J. Whyle 2 yd. pass from D.Henry (N.Folk kick) (7-80, 1:10) 8 N.Folk 35 yd. Field Goal (15-65,10:22) 8, 2023 Play Description (Drive Plays-Yards, Time) N.Folk 27 yd. Field Goal (16-75, 8:31) Z.Moss 56 yd. run (M.Gay kick) (5-75, 2:32) M.Gay 43 yd. Field Goal (10-40, 5:06) N.Folk 53 vd. Field Goal (10-48, 4:53) T. Spears 19 yd. run (N.Folk kick) (4-75, 2:12) Z.Moss 3 yd. run (M.Gay kick) (9-75, 4:48) N.Folk 34 vd. Field Goal (10-48, 4:53) M.Gay 35 yd. Field Goal (7-58, 3:40) M.Gay 28 yd. Field Goal (14-84, 7:03) 1. Tucker 41 yd. Field Goal (8-50, 4:34) N.Folk 26 yd. Field Goal (9-67, 4:52) J. Tucker 28 yd. Field Goal (6-12, 3:27) 3 J. Tucker 29 yd. Field Goal (6-10, 0:01) N. Folk 27 yd. Field Goal (7-83, 2:31) D. Henry 15 yd. run (N.Folk kick) (1-25, 0:13) J. Tucker 29 yd. Field Goal (7-83, 2:31) D. Henry 15 yd. run (N.Folk kick) (1-25, 0:13) J. Tucker 29 yd. Field Goal (13-54, 6:38) J. Tucker 29 yd. Field Goal (13-54, 6:38) J. Tucker 29 yd. Field Goal (13-54, 6:38) J. Tucker 29 yd. Field Goal (11-71, 4:39) J. Tucker 29 yd. Field Goal (10-55, 3:38)	3 3 3 3 3 3 3 3 3 3 4 5 6 13 13 16 16 16 16 Ravens 3 3 6 9 15 18 18 18 18 21 24	17 24 27 Colts 0 7 7 10 10 10 17 17 17 20 23 Titans 3 3 3 3 3 6 6 13 13 13 13 13 13
itans itans itans itans itans itans itans itans itans olts olts olts itans olts olts olts itans itans itans itans avens avens avens avens itans itans itans itans avens 2 2 2 3 3 3 4 4 4 4 4 4 4 4 4 4 4 4 4 4	6:31 3:58 5, Oct. 1 Time 3:13 0:41 9:32 4:39 12:48 8:00 2:02 13:22 1:00 10:24 5:33 0:04 10:12 6:33 2:43 10:24 10:2	3 D.Henry 29 yd. run (N.Folk kick) (4-73, 1:41) J. Whyle 2 yd. pass from D.Henry (N.Folk kick) (7-80, 1:10) 8 N.Folk 35 yd. Field Goal (15-65,10:22) 8, 2023 Play Description (Drive Plays-Yards, Time) N.Folk 27 yd. Field Goal (16-75, 8:31) Z.Moss 56 yd. run (M.Gay kick) (5-75, 2:32) M.Gay 43 yd. Field Goal (10-48, 4:53) T. Spears 19 yd. run (N.Folk kick) (4-75, 2:12) Z.Moss 3 yd. run (M.Gay kick) (9-75, 4:48) N.Folk 34 yd. Field Goal (10-48, 4:53) T. Spears 19 yd. run (N.Folk kick) (4-75, 2:12) Z.Moss 3 yd. run (M.Gay kick) (9-75, 4:48) N.Folk 34 yd. Field Goal (1-59, 5:58) M.Gay 35 yd. Field Goal (7-88, 3:40) M.Gay 28 yd. Field Goal (14-84, 7:03) t. 15, 2023 Play Description (Drive Plays-Yards, Time) J. Tucker 41 yd. Field Goal (8-50, 4:34) N.Folk 26 yd. Field Goal (6-12, 3:27) J. Z.Flowers 10 yd. pass from L.Jackson (kick blocked) (10-80, 5:11) J.Tucker 29 yd. Field Goal (7-83, 2:31) D.Henry 15 yd. run (N.Folk kick) (1-25, 0:13) J. Tucker 20 yd. Field Goal (13-54, 6:38) J. Tucker 20 yd. Field Goal (13-54, 6:38) J. Tucker 20 yd. Field Goal (11-71, 4:39) J. N.Folk 38 yd. Field Goal (10-55, 3:38) t. 29, 2023 Play Description (Drive Plays-Yards, Time) Y.Koo 29 yd. Field Goal (7-18, 3:15)	3 3 3 3 3 3 3 3 3 3 3 4 6 13 16 16 16 16 16 Ravens 3 6 9 15 18 18 18 21 24 24 Falcons 3	17 24 27 Colts 0 7 10 10 11 17 20 23 Titans 0 3 3 3 3 6 13 13 13 16 Titans 0	
itans avens avens avens avens avens avens avens avens itans itans itans itans itans itans itans itans itans avens	2 2 2 3 3 1 1 2 2 3 3 3 4 4 4 4 4 4 4 4 4 4 4 4 4 4 4	6:31 3:58 0:10 4:38 3:13 0:41 19:32 4:39 12:48 8:00 2:02 2:02 1:00 10:26	3 D.Henry 29 yd. run (N.Folk kick) (4-73, 1:41) J.Whyle 2 yd. pass from D.Henry (N.Folk kick) (7-80, 1:10) 8 N.Folk 35 yd. Field Goal (15-65,10:22) 8, 2023 Play Description (Drive Plays-Yards, Time) N.Folk 27 yd. Field Goal (16-75, 8:31) Z.Moss 56 yd. run (M.Gay kick) (5-75, 2:32) M.Gay 43 yd. Field Goal (10-40, 5:06) N.Folk 53 yd. Field Goal (10-48, 4:53) T.Spears 19 yd. run (N.Folk kick) (4-75, 2:12) Z.Moss 3 yd. run (M.Gay kick) (9-75, 4:48) N.Folk 34 yd. Field Goal (11-59, 5:58) M.Gay 35 yd. Field Goal (7-58, 3:40) M.Gay 28 yd. Field Goal (14-84, 7:03) t. 15, 2023 Play Description (Drive Plays-Yards, Time) J.Tucker 41 yd. Field Goal (9-67, 4:52) J.Tucker 29 yd. Field Goal (10-76, 5:30) J.Tucker 29 yd. Field Goal (10-76, 5:30) J.Tucker 29 yd. Field Goal (7-83, 2:31) D.Henry 15 yd. pass from Lackson (kick blocked) (10-80, 5:11) J.Tucker 20 yd. Field Goal (13-54, 6:38) J.Tucker 36 yd. Field Goal (11-71, 4:39) J.Tucker 36 yd. Field Goal (10-75, 3:38) J.Tucker 36 yd. Field Goal (10-75, 3:38) J.Tucker 38 yd. Field Goal (10-75, 3:38)	3 3 3 3 3 3 3 3 3 3 3 3 4 6 13 13 16 16 16 16 16 Ravens 3 3 6 9 15 18 18 18 21 24 24 Falcons 3 3	17 24 27 Colts 0 7 10 10 10 17 20 23 Titans 0 3 3 3 6 13 13 16 Titans 0 7
itans itans itans itans itans itans itans ame 5: Titar eam itans olts olts olts itans olts olts olts itans olts olts itans olts ame 6: Rave eam avens aven	2 2 2 3 3 3 4 4 4 4 4 4 4 4 4 4 4 4 4 4	6:31 3:58 5, Oct. 1 Time 3:13 0:41 9:32 4:39 12:48 8:00 2:02 13:22 1:00 10:24 5:33 0:04 10:12 6:33 2:43 10:24 10:2	3 D.Henry 29 yd. run (N.Folk kick) (4-73, 1:41) J. Whyle 2 yd. pass from D.Henry (N.Folk kick) (7-80, 1:10) 8 N.Folk 35 yd. Field Goal (15-65,10:22) 8, 2023 Play Description (Drive Plays-Yards, Time) N.Folk 27 yd. Field Goal (16-75, 8:31) Z.Moss 56 yd. run (M.Gay kick) (5-75, 2:32) M.Gay 43 yd. Field Goal (10-48, 4:53) T. Spears 19 yd. run (N.Folk kick) (4-75, 2:12) Z.Moss 3 yd. run (M.Gay kick) (9-75, 4:48) N.Folk 34 yd. Field Goal (10-48, 4:53) T. Spears 19 yd. run (N.Folk kick) (4-75, 2:12) Z.Moss 3 yd. run (M.Gay kick) (9-75, 4:48) N.Folk 34 yd. Field Goal (1-59, 5:58) M.Gay 35 yd. Field Goal (7-88, 3:40) M.Gay 28 yd. Field Goal (14-84, 7:03) t. 15, 2023 Play Description (Drive Plays-Yards, Time) J. Tucker 41 yd. Field Goal (8-50, 4:34) N.Folk 26 yd. Field Goal (6-12, 3:27) J. Z.Flowers 10 yd. pass from L.Jackson (kick blocked) (10-80, 5:11) J.Tucker 29 yd. Field Goal (7-83, 2:31) D.Henry 15 yd. run (N.Folk kick) (1-25, 0:13) J. Tucker 20 yd. Field Goal (13-54, 6:38) J. Tucker 20 yd. Field Goal (13-54, 6:38) J. Tucker 20 yd. Field Goal (11-71, 4:39) J. N.Folk 38 yd. Field Goal (10-55, 3:38) t. 29, 2023 Play Description (Drive Plays-Yards, Time) Y.Koo 29 yd. Field Goal (7-18, 3:15)	3 3 3 3 3 3 3 3 3 3 3 4 6 13 16 16 16 16 16 Ravens 3 6 9 15 18 18 18 21 24 24 Falcons 3	17 24 27 Colts 0 7 10 10 11 17 20 23 Titans 0 3 3 3 3 6 13 13 13 16 Titans 0
itans itans itans itans itans ame 5: Titar eam itans olts olts olts itans itans olts olts olts olts olts olts olts olt	2 2 2 3 3 1 1 2 2 3 3 3 4 4 4 4 4 4 4 4 4 4 4 4 4 4 4	6:31 3:58 s, Oct. 1: Time 3:13 0:41 9:32 4:39 9:32 4:39 12:48 8:00 2:02 13:22 1:00 10:25 5:34 0:04 10:13 3:00 10:13	3 D.Henry 29 yd. run (N.Folk kick) (4-73, 1:41) J. Whyle 2 yd. pass from D.Henry (N.Folk kick) (7-80, 1:10) J. Whyle 2 yd. pass from D.Henry (N.Folk kick) (7-80, 1:10) J. N.Folk 35 yd. Field Goal (15-65,10:22) 8, 2023 Play Description (Drive Plays-Yards, Time) N.Folk 27 yd. Field Goal (16-75, 8:31) Z.Moss 56 yd. run (M.Gay kick) (5-75, 2:32) M.Gay 43 yd. Field Goal (10-40, 5:06) N.Folk 53 vd. Field Goal (10-48, 4:53) T. Spears 19 yd. run (N.Folk kick) (4-75, 2:12) Z.Moss 3 yd. run (M.Gay kick) (9-75, 4:48) N.Folk 34 vd. Field Goal (11-59, 5:58) M.Gay 35 yd. Field Goal (7-58, 3:40) M.Gay 28 yd. Field Goal (14-84, 7:03) t. 15, 2023 Play Description (Drive Plays-Yards, Time) J. Tucker 41 yd. Field Goal (8-50, 4:34) J. Flucker 41 yd. Field Goal (9-67, 4:52) J. J. Tucker 23 yd. Field Goal (10-76, 5:30) J. Tucker 28 yd. Field Goal (6-12, 3:27) J. Tucker 29 yd. Field Goal (1-78, 3:231) J. Flowers 10 yd. pass from L.Jackson (kick blocked) (10-80, 5:11) J. Tucker 29 yd. Field Goal (1-54, 3:231) J. H. Folk 27 yd. Field Goal (1-54, 3:231) J. J. Tucker 29 yd. Field Goal (1-54, 3:39) J. Tucker 29 yd. Field Goal (1-54, 3:39) J. Tucker 30 yd. Field Goal (1-78, 3:31) J. Tucker 20 yd. Field Goal (1-78, 3:39) J. Tucker 30 yd. Field Goal (1-75, 3:38) J. Tucker 30 yd. Field Goal (1-75, 3:38) J. Tucker 30 yd. Field Goal (1-71, 3:39) J. Tucker 30 yd. Field Goal (1-71, 3:39) J. Tucker 30 yd. Field Goal (1-71, 3:39) J. Tucker 30 yd. Field Goal (1-71, 3:315) J. Tucker 30 yd. Field Goal (7-18, 3:15) D. Hopkins 47 yd. pass from W.Levis (N.Folk kick) (4-61, 1:52) D. Hopkins 16 yd. pass from W.Levis (N.Folk kick) (5-33, 2:50) Y.Koo 49 yd. Field Goal (7-44, 2:54)	3 3 3 3 3 3 3 3 3 3 3 3 4 6 13 13 16 16 16 16 16 Ravens 3 3 6 9 15 18 18 18 21 24 24 Falcons 3 3	17 24 27 Colts 0 7 10 10 10 17 20 23 Titans 0 3 3 3 6 13 13 16 Titans 0 7
ame 5: Titar eam tans itans itans itans itans ame 5: Titar eam itans olts olts olts olts olts olts olts ame 6: Rave eam avens avens avens avens tans avens itans ame 7: Falco eam alcons itans itans itans	2 2 2 3 3 4 4 4 4 4 4 4 4 4 4 4 4 4 4 5 5 6 7 1 1 1 2 2 3 3 3 4 4 4 4 5 6 7 1 1 1 1 2 2 2 3 3 3 4 4 4 4 5 6 7 1 1 1 1 2 2 3 3 3 3 4 4 4 4 5 6 7 1 1 1 1 2 1 3 3 3 3 3 3 3 3 3 3 4 4 4 5 6 7 1 1 1 1 1 1 1 1 1 1 1 1 1 1 1 1 1 1	6:31 3:58 0:10 4:38 3:58 0:10 4:38 3:13 0:41 19:32 4:39 12:48 8:00 2:02 2:02 13:22 1:00 10:26 10:26 2:02 2:02 2:02 2:02 2:04 4:16 0:38	3 D.Henry 29 yd. run (N.Folk kick) (4-73, 1:41) J. Whyle 2 yd. pass from D.Henry (N.Folk kick) (7-80, 1:10) J. Whyle 2 yd. pass from D.Henry (N.Folk kick) (7-80, 1:10) J. Whyle 2 yd. Field Goal (15-65,10:22) 8, 2023 Play Description (Drive Plays-Yards, Time) N.Folk 27 yd. Field Goal (16-75, 8:31) Z.Moss 56 yd. run (M.Gay kick) (5-75, 2:32) M.Gay 43 yd. Field Goal (10-40, 5:06) N.Folk 53 yd. Field Goal (10-48, 4:53) T.Spears 19 yd. run (N.Folk kick) (4-75, 2:12) Z.Moss 3 yd. run (M.Gay kick) (9-75, 4:48) N.Folk 34 yd. Field Goal (11-59, 5:58) M.Gay 35 yd. Field Goal (17-58, 3:40) M.Gay 28 yd. Field Goal (14-84, 7:03) t. 15, 2023 Play Description (Drive Plays-Yards, Time) J. Tucker 41 yd. Field Goal (10-76, 5:30) J. Tucker 29 yd. Field Goal (10-76, 5:30) J. Tucker 29 yd. Field Goal (10-76, 5:30) J. Tucker 29 yd. Field Goal (10-10, 0:01) N.Folk 27 yd. Field Goal (7-83, 2:31) J. Holker 29 yd. Field Goal (13-54, 6:38) J. Tucker 29 yd. Field Goal (13-54, 6:38) J. Tucker 36 yd. Field Goal (13-54, 6:38) J. Tucker 37 yd. Field Goal (10-76, 3:39) J. Tucker 38 yd. Field Goal (10-55, 3:38) J. Tucker 39 yd. Field Goal (10-55, 3:38) J. Tucker 39 yd. Field Goal (10-55, 3:38) J. Tucker 39 yd. Field Goal (10-55, 3:38) J. Tucker 39 yd. Field Goal (11-59, 4:52) J. Hopkins 47 yd. pass from W.Levis (N.Folk kick) (4-61, 1:52) D.Hopkins 47 yd. pass from W.Levis (N.Folk kick) (5-33, 2:50) Y.Koo 39 yd. Field Goal (11-59, 4:06)	3 3 3 3 3 3 3 3 3 4 Fitans 3 3 6 13 13 16 16 16 16 Ravens 3 3 6 9 15 18 18 18 18 21 24 24 24 Falcons 3 3 6 9 9	17 24 27 Colts 0 7 10 10 10 17 17 20 23 Titans 0 3 3 3 13 16 Titans 0 0 Titans 14 14
itans avens avens avens avens avens itans itans itans itans itans avens avens avens avens itans itans avens avens avens avens atens avens avens atens atens atens atens atens atens itans itans itans itans alcons alcons alcons itans	2 2 2 3 3 3 4 4 4 4 4 4 4 4 4 4 4 4 4 4	6:31 3:58 o:10 4:38 s, Oct. 1. Time 3:13 0:41 19:32 4:39 12:48 8:00 2:02 13:22 1:00 0 10:26 0:02 9:24 12:48 4:16 4:16 0:38 ans, Oc Time ans, Oc Time 9:47 2:28 ans, Oc Time 2:28 2:20 2:20 2:20 2:20 2:20 2:20 2:20	3 D.Henry 29 yd. run (N.Folk kick) (4-73, 1:41) J. Whyle 2 yd. pass from D.Henry (N.Folk kick) (7-80, 1:10) J. Whyle 2 yd. pass from D.Henry (N.Folk kick) (7-80, 1:10) J. N.Folk 35 yd. Field Goal (15-65,10:22) 8, 2023 Play Description (Drive Plays-Yards, Time) N.Folk 27 yd. Field Goal (16-75, 8:31) Z.Moss 56 yd. run (M.Gay kick) (5-75, 2:32) M.Gay 43 yd. Field Goal (10-40, 5:06) N.Folk 53 vd. Field Goal (10-48, 4:53) T. Spears 19 yd. run (N.Folk kick) (4-75, 2:12) Z.Moss 3 yd. run (M.Gay kick) (9-75, 4:48) N.Folk 34 vd. Field Goal (11-59, 5:58) M.Gay 35 yd. Field Goal (7-58, 3:40) M.Gay 28 yd. Field Goal (14-84, 7:03) t. 15, 2023 Play Description (Drive Plays-Yards, Time) J. Tucker 41 yd. Field Goal (8-50, 4:34) J. Flucker 41 yd. Field Goal (9-67, 4:52) J. J. Tucker 23 yd. Field Goal (10-76, 5:30) J. Tucker 28 yd. Field Goal (6-12, 3:27) J. Tucker 29 yd. Field Goal (1-78, 3:231) J. Flowers 10 yd. pass from L.Jackson (kick blocked) (10-80, 5:11) J. Tucker 29 yd. Field Goal (1-54, 3:231) J. H. Folk 27 yd. Field Goal (1-54, 3:231) J. J. Tucker 29 yd. Field Goal (1-54, 3:39) J. Tucker 29 yd. Field Goal (1-54, 3:39) J. Tucker 30 yd. Field Goal (1-78, 3:31) J. Tucker 20 yd. Field Goal (1-78, 3:39) J. Tucker 30 yd. Field Goal (1-75, 3:38) J. Tucker 30 yd. Field Goal (1-75, 3:38) J. Tucker 30 yd. Field Goal (1-71, 3:39) J. Tucker 30 yd. Field Goal (1-71, 3:39) J. Tucker 30 yd. Field Goal (1-71, 3:39) J. Tucker 30 yd. Field Goal (1-71, 3:315) J. Tucker 30 yd. Field Goal (7-18, 3:15) D. Hopkins 47 yd. pass from W.Levis (N.Folk kick) (4-61, 1:52) D. Hopkins 16 yd. pass from W.Levis (N.Folk kick) (5-33, 2:50) Y.Koo 49 yd. Field Goal (7-44, 2:54)	3 3 3 3 3 3 3 3 3 3 3 4 6 13 13 16 16 16 16 18 Ravens 3 3 6 9 15 18 18 18 21 124 24 24 Falcons 3 3 6 9 9 9	17 24 27 Colts 0
itans itans itans itans itans itans itans itans itans olts olts olts itans olts olts olts itans itans itans itans itans itans itans olts olts itans itans itans itans itans avens avens avens avens avens itans itans itans itans itans avens av	2 2 2 3 3 4 4 4 4 4 4 4 4 4 4 4 4 4 5 5 6 7 1 1 1 2 2 3 3 3 4 4 4 4 5 6 7 1 1 1 1 2 2 2 3 3 3 4 4 4 4 5 6 7 1 1 1 1 2 2 3 3 3 3 4 4 4 4 5 6 7 1 1 1 1 2 1 3 3 3 3 3 3 3 3 3 3 4 4 4 5 6 7 1 1 1 1 1 1 1 1 1 1 1 1 1 1 1 1 1 1	6:31 3:58 0:10 4:38 3:58 0:10 4:38 3:58 0:10 3:13 0:41 1:93 12:48 8:00 2:02 2:02 1:00 ans, Oct Time 10:26 5:34 0:38 2:43 4:39 10:24 4:16 0:38 ans, Oct Time 9:47 12:06 3:02 3:02 3:02 3:02	3 D.Henry 29 yd. run (N.Folk kick) (4-73, 1:41) J. Whyle 2 yd. pass from D.Henry (N.Folk kick) (7-80, 1:10) J. Whyle 2 yd. pass from D.Henry (N.Folk kick) (7-80, 1:10) J. Whyle 2 yd. Field Goal (15-65,10:22) 8, 2023 Play Description (Drive Plays-Yards, Time) N.Folk 27 yd. Field Goal (16-75, 8:31) Z.Moss 56 yd. run (M.Gay kick) (5-75, 2:32) M.Gay 43 yd. Field Goal (10-40, 5:06) N.Folk 53 yd. Field Goal (10-48, 4:53) T.Spears 19 yd. run (N.Folk kick) (4-75, 2:12) Z.Moss 3 yd. run (M.Gay kick) (9-75, 4:48) N.Folk 34 yd. Field Goal (11-59, 5:58) M.Gay 35 yd. Field Goal (17-58, 3:40) M.Gay 28 yd. Field Goal (14-84, 7:03) t. 15, 2023 Play Description (Drive Plays-Yards, Time) J. Tucker 41 yd. Field Goal (10-76, 5:30) J. Tucker 29 yd. Field Goal (10-76, 5:30) J. Tucker 29 yd. Field Goal (10-76, 5:30) J. Tucker 29 yd. Field Goal (10-10, 0:01) N.Folk 27 yd. Field Goal (7-83, 2:31) J. Holker 29 yd. Field Goal (13-54, 6:38) J. Tucker 29 yd. Field Goal (13-54, 6:38) J. Tucker 36 yd. Field Goal (13-54, 6:38) J. Tucker 37 yd. Field Goal (10-76, 3:39) J. Tucker 38 yd. Field Goal (10-55, 3:38) J. Tucker 39 yd. Field Goal (10-55, 3:38) J. Tucker 39 yd. Field Goal (10-55, 3:38) J. Tucker 39 yd. Field Goal (10-55, 3:38) J. Tucker 39 yd. Field Goal (11-59, 4:52) J. Hopkins 47 yd. pass from W.Levis (N.Folk kick) (4-61, 1:52) D.Hopkins 47 yd. pass from W.Levis (N.Folk kick) (5-33, 2:50) Y.Koo 39 yd. Field Goal (11-59, 4:06)	3 3 3 3 3 3 3 3 3 4 Fitans 3 3 6 13 13 16 16 16 16 Ravens 3 3 6 9 15 18 18 18 18 21 24 24 24 Falcons 3 3 6 9 9	17 24 27 Colts 0 7 10 10 10 17 17 20 23 Titans 0 3 3 3 13 16 Titans 0 0 Titans 14 14

			2023 TENNESSEE TITANS GAME-BY-GAME SCORING		
Game 8: Titan			·		
Team Chaolara	Qtr	Time		Titans	Steelers
Steelers Titans	1 1	10:11 2:48	N.Harris 10 yd. run (C.Boswell kick) (10-78, 4:49) N.Folk 36 yd. Field Goal (14-72, 7:23)	0 3	7 7
Titans	2	6:35	D.Henry 2 yd. run (N.Folk kick) (11-73, 6:26)	10	7
Steelers	2	1:16	C.Boswell 29 yd. Field Goal (10-65, 5:19)	10	10
Titans	2	0:00	N.Folk 36 yd. Field Goal (8-57, 1:16)	13	10
Steelers Fitans	3 3	5:41 0:19	C.Boswell 30 vd. Field Goal (15-75, 8:17) N.Folk 48 yd. Field Goal (9-45, 5:22)	13 16	13 13
Steelers	4	4:02	D.Johnson 3 yd. pass from K.Pickett (C.Boswell kick) (11-92, 5:11)	16	20
7.00.013		4.02	2.30million o ya. pass nom k. noka (o.2004on kiok) (11 02, 0.11)	10	20
			i, Nov. 12 2023	Titomo	Duggangana
itans	Qtr 1	8:34	Play Description (Drive Plays-Yards, Time) N.Folk 38 yd. Field Goal (12-55, 6:26)	Titans 3	Buccaneers 0
Buccaneers	2	5:39	R.White 43 yd. pass from B.Mayfield (C.McLaughlin kick) (6-85, 3:09)	3	7
Buccaneers	3		C.McLaughlin 25 yd. Field Goal (11-68, 4:18)	3	10
uccaneers	3	2:46	M.Evans 22 yd. pass from B.Mayfield (C.McLaughlin kick) (8-80, 4:45)	3	17
itans uccaneers	4 4	12:54 7:01	N.Folk 27 yd. Field Goal (11-66, 4:52) C.McLaughlin 35 yd. Field Goal (11-58, 5:53)	6 6	17 20
documeers	•	7.01	C. McLadynin 60 yd. 1 fed Cod (11 60, 6.60)	, and the second	20
Same 10: Tita	ns @ Jag Qtr		lov. 19, 2023 Play Description (Drive Plays-Yards, Time)	Titans	Jaguars
aguars	1	2:58	C.Ridley 3 yd. pass from T.Lawrence (B.McManus kick) (8-57, 4:43)	0	7
aguars	2	2:43	B.McManus 30 yd. Field Goal (11-77, 6:16)	0	10
aguars	2	0:14	B.McManus 25 yd. Field Goal (11-65, 1:34)	0	13
aguars	3	9:12	T.Lawrence 9 yd. run (B.McManus kick) (9-73, 5:48)	0	20
aguars	3	3:22	C.Ridley 20 yd. pass from T.Lawrence (B.McManus kick) (6-80, 3:29)	0	27
itans	3	0:00		7	27
aguars itans	4 4	7:28 4:28	T.Lawrence 5 vd. run (B.McManus kick) (9-36, 5:26) J.Simmons 2 yd. pass from W.Levis (N.Folk kick) (5-75, 3:00)	7 14	34 34
	·	0			
			Nov. 26 2023	Danthara	Titoro
eam itans	Qtr 1	0:34	Play Description (Drive Plays-Yards, Time) D.Henry 1 yd. run (N.Folk kick) (15-91, 9:36)	Panthers 0	Titans 7
rans Panthers	2	0:34 8:51	E.Pineiro 50 yd. Field Goal (14-47, 6:43)	3	7
itans	2	2:27	D.Henry 10 yd. run (N.Folk kick) (2-15, 0:39)	3	14
itans	2	0:00	N.Folk 53 yd. Field Goal (5-27, 0:28)	3	17
anthers	3	8:06	C.Hubbard 5 yd. run (E.Pineiro kick) (11-67, 6:54)	10	17
Game 12: Colt Team	S @ Tita Qtr	Time	Play Description (Drive Plays-Yards, Time)	Colts	Titans
Colts	1		5 A.Pierce 36 yd. pass from G.Minshew (M.Gay kick) (3-56, 1:15)	7	7
itans	1 2		3 N.Folk 24 yd. Field Goal (10-46, 3:51)	7 7	10
itans Colts	2		P. D.Henry 5 yd. run (N.Folk kick) (8-77, 4:19) M.Gay 23 yd. Field Goal (8-70, 2:43)	10	17 17
olts	2		M.Gay 46 yd. Field Goal (6-16, 0:39)	13	17
Colts	3		' M.Gay 23 yd. Field Goal (19-70,10:03)	16	17
Colts	3		G.Stuard 18 yd. return of blocked punt	22	17
itans	3	0:19	A.Hooker defensive two point conversion	22	19
Colts	4		M.Gay 28 yd. Field Goal (43, 2:08)	25	19
itans	4		5 D.Hopkins 3 yd. pass from W.Levis (kick failed, wl) (11-75, 6:08)	25	25
itans Colts	5 5		N.Folk 46 yd. Field Goal (10-48, 5:41) M.Pittman 4 yd. pass from G.Minshew	25 31	28 28
`ama 40 T''		lak':	Dec 11 2022		
Same 13: Tita Team	ns @ Do Qtr	Time	Dec. 11, 2023 Play Description (Drive Plays-Yards, Time)	Titans	Dolphins
Oolphins	1	8:25	Z.Sieler 5 yd. interception return (J.Sanders kick)	0	7
itans	2	6:53	D.Henry 1 yd. run (N.Folk kick) (14-86, 7:13)	7	7
itans	2	0:00 9:35	N.Folk 28 yd. Field Goal (6-69, 0:28)	10 10	7 10
olphins itans	3	0:09	J.Sanders 20 yd. Field Goal (11-77, 5:25) N.Folk 23 yd. Field Goal (12-60, 5:44)	13	10
olphins	4		J.Sanders 31 yd. Field Goal (7-59, 2:32)	13	13
olphins	4	5:34	R.Mostert 3 vd. run (J.Sanders kick) (2-7, 0:33)	13	20
olphins	4	4:34	R.Mostert 5 yd. run (J.Sanders kick) (2-12, 0:54)	13	27
itans	4	2:40		21	27
itans	4	1:49	D. Henry 3 yd. run (N. Folk kick) (4-64, :26)	28	27
iame 14: Texa		-	· · · · · · · · · · · · · · · · · · ·	_	-
itans	Qtr 1	7:09	Play Description (Drive Plays-Yards, Time) W.Levis 1 yd. run (kick failed, wr) (11-83, 5:46)	Texans 0	Titans
itans			E.Molden 44 yd. interception return (N.Folk kick)	0	6 13
exans	2		K.Fairbairn 23 yd. Field Goal (13-52, 5:38)	3	13
exans	3	6:27	K.Fairbairn 27 yd. Field Goal (10-51, 5:50)	6	13
exans	3	2:42	K.Fairbairn 53 yd. Field Goal (4-11, 1:55)	9	13
itans	4	7:28	N.Folk 45 yd. Field Goal (8-19, 4:45)	9	16
exans exans	4 5	3:03 0:00	N.Brown 3 yd. pass from C.Keenum (K.Fairbairn kick) (10-79, 4:25) K.Fairbairn 54 yd. Field Goal (5-44, 1:43)	16 19	16 16
					·
Same 15: Seal eam	hawks @ Qtr		i, Dec. 24, 2023 Play Description (Drive Plays-Yards, Time)	Seahawks	Titans
itans	2	14:14		0	7
Seahawks	2		J.Myers 28 vd. Field Goal (7-60, 3:26)	3	7
itans	2	3:18	N.Folk 33 yd. Field Goal (12-60, 7:30)	3	10
eahawks	3		J.Myers 27 yd. Field Goal (10-46, 5:07)	6	10
Seahawks	4		D.Metcalf 11 yd. pass from G.Smith (J.Myers kick) (10-96, 6:33)	13	10
itans eahawks	4	3:21 0:57	D.Henry 2 yd. run (N.Folk kick) (15-75, 8:49) C. Parkinson 5 yd. pass from G. Smith (J. Myers kick) (14-75, 2:24)	13 20	17 17
ahawks	4	0:57	C.Parkinson 5 yd. pass from G.Smith (J.Myers kick) (14-75, 2:24)	20	17

TITANS-SAINTS: GAME SUMMARY



Week 1: Titans 15, Saints 16 Sunday, Sept. 10, 2023 • 12:00 p.m. CT • Caesars Superdome



In Week 1 of the 2023 season, the Titans traveled to New Orleans to face the Saints and fell by a score of 16-15. It was a game of field goals before the Saints scored the only touchdown of the day to take the lead and the win.

The Titans took a 3-0 lead on the first possession of the game off a 50-yard field goal from **K Nick Folk**. Titans were able to gain possession to set up the score after **S Amani Hooker** forced and recovered a fumble on the opening kickoff.

The Saints responded with a field goal of their own from **K Balke Grupe** after stringing together a nine-play 67-yard drive to tie it at 3-3.

The Titans then turned in an 11-play, 66-yard drive that ended with another field goal by Folk, this one from 27 yards, and it was 6-3 Tennessee at the 3:07 mark of the first quarter.

After another Grupe field goal made it 6-6 midway through the second quarter, Folk added his third field goal of the game, a 31-yard kick, making it 9-6 Titans with 1:40 remaining in the first half. The seven-play 57-yard field goal drive was highlighted by a 46-yard gain by **RB Derrick Henry** off a screen pass from **QB Ryan Tannehill**.

Tennessee held a 9-6 lead going into halftime after Hooker came up with his second takeaway of the day after intercepting **QB Derek Carr** with 37 seconds remaining in the half

S Marcus Maye intercepted Tannehill on the opening drive of the second half at the New Orleans one-yard line. The Saints drove down and settled for another filed goal by Grupe to tie it 9-9.

Later in the third quarter, the Saints made the Titans pay after Tannehill's third interception of the game, as Carr connected with **WR Rashid Shaheed** for a 19-yard touchdown pass to make it 16-9 with 1:23 left to play in the stanza.

The Titans then strung together a 12-play 48-yard drive highlighted by three first down completions from Tannehill that culminated in a 45-yard field goal by Folk to make it 16-12

Folk made his fifth field goal of the day with 2:17 left to bring Tennessee within one. But the Titans never got the ball back, as the Saints offense converted two third-down opportunities to run out the clock and seal the victory.

	1	2	3	4	Final	
Tennessee	6	3	0	6	15	
New Orleans	3	3	10	0	16	

TEAM	SCORING PLAY	TIME	
Titans	N.Folk 50 yd. Field Goal	1-13:40	
Saints	B.Grupe 26 yd. Field Goal	1-10:18	
Titans	N.Folk 27 yd. Field Goal	1-3:07	
Saints	B.Grupe 33 yd. Field Goal	2-7:37	
Titans	N.Folk 31 yd. Field Goal	2-1:40	
Saints	B.Grupe 52 yd. Field Goal	3-9:25	
Saints	R.Shaheed 19 yd. pass from D.Carr (B.Grupe kick)	3-1:23	
Titans	N.Folk 45 yd. Field Goal	4-11:12	
Titans	N.Folk 29 yd. Field Goal	4-2:17	

Missed FGs: None Attendance: 70,024 Time of Game: 3:17 Weather: Inside Referee: Ronald Torbert



TEAM STATISTICS

	Titans	Saints
TOTAL FIRST DOWNS	16	15
THIRD DOWN EFFICIENCY	2-12-16.7% 7	7-16-43.8%
FOURTH DOWN EFFICIENCY	0-0-0.0%	0-0-0.0%
TOTAL NET YARDS	285	351
Plays - Avg.	59-4.8	64-5.5
NET YARDS RUSHING	104	69
Rushes - Avg.	22-4.7	27-2.6
NET YARDS PASSING	181	282
Sacks - Yards Lost	3-17	4-23
PASS ATT-COMP-INT	34-16-3	33-23-1
PUNTS - Avg.	3-35.7	5-48.2
Net Punting Average	33.7	40.8
PUNT RETURNS - Yards	4-37	2-6
KICKOFF RETURNS - Yards	0-0	5-110
INTERCEPTIONS - Yards	1-10	3-5
PENALTIES Number and Yards	6-45	7-45
FUMBLES Number and Lost	0-0	2-1
TOUCHDOWNS	0	1
EXTRA POINTS Made-Attempts	0-0	1-1
RED ZONE EFFICIENCY	0-3-0%	1-4-25%
GOAL TO GO EFFICIENCY	0-0-0%	0-1-0%
SAFETIES	0	0
GIVEAWAYS	3	2
TAKEAWAYS	2	3
TIME OF POSSESSION	31:20	28:40

TITANS STARTERS				SAINTS STARTERS						
OFFENSE	DEFENSE			OFF	OFFENSE			DEFENSE		
WR 16 T. Burks	DL	96	D.Autry	WR	13	M.Thomas	RDE	96	C.Granderson	
TE 85 C.Okonkwo	DT	93	T.Tart	WR	12	C.Olave	DT	99	K.Saunders	
TE 88 T.Wesco	DT	98	J.Simmons	LT	70	T.Penning	DT	93	N.Shepherd	
LT 71 A.Dillard	DT	95	K.Peko	LG	74	J.Hurst	LDE	94	C.Jordan	
LG 77 P.Skoronski	LB	2	A.Al-Shaair	C/G	78	E.McCoy	LB	20	P.Werner	
C 55 A.Brewer	LB	50	J.Gibbens	RG	51	C.Ruiz	LB	56	D.Davis	
RG 60 D.Brunskill	OLB	58	H.Landry	RT	71	R.Ramczyk	SAM	53	Z.Baun	
RT 66 C.Hubbard	CB	0	S.Murphy-Bunting	TE	83	J.Johnson	LCB	29	P.Adebo	
WR 10 D.Hopkins	S	31	K.Byard	TE	87	F.Moreau	SS	6	M.Maye	
QB 17 R.Tannehill	S	37	A.Hooker	QB	4	D.Carr	FS	32	T.Mathieu	
RB 22 D.Henry	CB	26	K.Fulton	RB	21	J.Williams	RCB	23	M.Lattimore	

THANS INDIVIDUAL STATISTICS											
Rushing		Att	Yds	Avq	Lg	TD					
D.Henry		15	63	4.2	18						
T.Spears		3	27	9.0	17	0					
T.Burks		1	9	9.0	9	0					
R.Tannehill		3	5	1.7	2	0					
Total		22	104	4.7	18	Õ					
Total			104	7.7		·					
Passing	Att	Cmp	Yds	TD	Lg IN	Rt					
R.Tannehill	34	16	198	0	46 3	28.8					
Total	34	16	198	0	46 3	28.8					
Receiving		No	Yds	Avg	Lg	TD					
Receiving D.Hopkins		No 7	Yds 65	Avg 9.3	Lg 16						
						0					
D.Hopkins		7	65	9.3	16	0					
D.Hopkins N.Westbrook-lk		7 4	65 58	9.3 14.5	16 24	0 0 0					
D.Hopkins N.Westbrook-lk D.Henry		7 4 2	65 58 56	9.3 14.5 28.0	16 24 46	0 0 0					
D.Hopkins N.Westbrook-lk D.Henry T.Burks		7 4 2 2	65 58 56 18	9.3 14.5 28.0 9.0	16 24 46 14	0 0 0 0					
D.Hopkins N.Westbrook-lk D.Henry T.Burks T.Spears Total	hine	7 4 2 2 1 16	65 58 56 18 1 198	9.3 14.5 28.0 9.0 1.0 12.4	16 24 46 14 1 46	0 0 0 0 0 0					
D.Hopkins N.Westbrook-lk D.Henry T.Burks T.Spears Total Interceptions	hine	7 4 2 2 1 16	65 58 56 18 1 198 Yds	9.3 14.5 28.0 9.0 1.0 12.4 Avg	16 24 46 14 1 46	0 0 0 0 0 0 TD					
D.Hopkins N.Westbrook-lk D.Henry T.Burks T.Spears Total Interceptions A.Hooker	hine	7 4 2 2 1 16 No	65 58 56 18 1 198 Yds	9.3 14.5 28.0 9.0 1.0 12.4 Avg	16 24 46 14 1 46 Lg	0 0 0 0 0 0 TD					
D.Hopkins N.Westbrook-lk D.Henry T.Burks T.Spears Total Interceptions	hine	7 4 2 2 1 16	65 58 56 18 1 198 Yds	9.3 14.5 28.0 9.0 1.0 12.4 Avg	16 24 46 14 1 46	0 0 0 0 0 0 TD					

<u>Leading Tacklers (Press Box Totals)</u>
K.Byard 9-6-3; E.Molden 8-6-2; J.Gibbens 7-6-1

Sacks: D.Autry 1.5; A.Key 1.5; J.Simmons 1 FF: S.Murphy-Bunting 1; A.Hooker 1 FR: A. Hooker 1

SAINTS INDIVIDUAL STATISTICS

Rushing		Att	Yds	Avg		Lg	TD
J.Williams		18	45	2.5		11	0
R.Shaheed		2	11	5.5		6	0
T.Jones		1	5	5.0		5	0
D.Carr		3	4	1.3		7	0
T.Hill		3	4	1.3		4	0
Total		27	69	2.6		11	0
Passing	Att	Cmp	Yds	TD	Lg	IN	Rt
D.Carr	33	23	305	1	45	1	96.1
Total	33	23	305	1	45	1	96.1
Receiving		No	Yds	Avg		Lg	TD
C.Olave		8	112	14.0		45	0
R.Shaheed		5	89	17.8		41	1
M.Thomas		5	61	12.2		25	0
J.Johnson		3	36	12.0		27	0
J.Williams		2	7	3.5		5	0
Total		23	305	13.3		45	1
Interceptions		No	Yds	Avg		Lg	TD
M.Maye		1	5	5.0		5	0
M.Lattimore		1	0	0.0		0	0
P.Adebo		1	0	0.0		0	0
Total		2	5	17		5	Λ

Leading Tacklers (Press Box Totals)

D.Davis 10-9-1; P. Werner 8-3-5

Sacks: C.Granderson 1.5; P. Werner 0.5;

C.Jordan 0.5; B.Bresee 0.5

FF: None FR: None

TITANS-CHARGERS: GAME SUMMARY



Week 2: Titans 27, Chargers 24 Sunday, Sept. 17, 2023 • 12:00 p.m. CT • Nissan Stadium



In Week 2 of the 2023 season, the Titans hosted the Los Angeles Chargers for their home opener and won in overtime by a score of 27-24. The win snapped an eight-game losing streak dating back to last season.

Los Angeles took a 3-0 lead in the first quarter after a failed fourth down try by the Titans put the Chargers in good field position early and K Cameron Dicker nailed his 27-yard attempt.

The Chargers then extended their lead to 11-0 after QB Justin Herbert found WR Keenan Allen for an eight-yard touchdown on fourth-and-four. The Chargers converted the two-point conversion when Herbert found RT Trey Pipkins III in the end zone.

The Titans answered with a three-play 75-yard touchdown drive, highlighted by a 70yard pass from QB Ryan Tannehill to WR Treylon Burks to put the ball at the Chargers five. RB Derrick Henry ran it for a one-yard score two plays later to make it 11-7.

Los Angeles then made it 14-7 with a 30-yard field goal by Dicker.

But the Titans cut that lead with a 33-yard field goal from K Nick Folk as time expired

Tennessee opened the second half with a nine-play 75-yard touchdown drive that included a nine-yard completion to WR DeAndre Hopkins on third-and-four to keep the drive alive followed by a 20-yard completion to TE Chig Okonkwo. After two penalties from the Chargers put the ball at the Los Angeles 12, Tannehill ran it in on an option keeper to take a 17-14 lead.

The Chargers reclaimed the lead at the beginning of the fourth quarter, finishing a seven-play, 80-yard touchdown drive with a 12-yard pass from Herbert to Allen.

The Titans then went up 24-21 with 2:22 left in the fourth quarter after a 49-yard pass from Tannehill to WR Chris Moore put the seven-play, 82-yard scoring drive in motion. Tannehill found WR Nick Westbrook-Ikhine, for a four-yard touchdown.

The Chargers answered by marching 68 yards down the field to the Tennessee seven-yard line. Facing third-and-three, OLB Harold Landry III sacked Herbert for an eight-yard loss to forced the Chargers to kick the game-tying field goal to send it to overtime

The Chargers started with the ball in overtime but the Titans forced a three-and-out allowing the offense to start at its own 39-yard line. RB Tyjae Spears started the drive with a 14-yard run. Henry then caught a 6-yard pass and ran for four yards on two attempts to get the next first down. Tannehill then found Hopkins for a 14-yard completion to put the Titans in field goal range. As rain started pouring down, Folk drilled the 41-yard game-winning field goal.

ORING				
	1	2	3	

	1	2	3	4	OT	Final	
Los Angeles	3	11	0	10	0	24	
Tennessee	0	10	7	7	3	27	

TEAM	SCORING PLAY	TIME
Chargers	C.Dicker 27 yd Field Goal	1-3:46
Chargers	K.Allen 8 yd pass from J.Herbert (J.Herbert-Ti.Pipkins pass)	2-8:16
Titans	D.Henry 1 yd. run (N.Folk kick)	2-7:09
Chargers	C.Dicker 30 yd Field Goal	2-4:23
Titans	N.Folk 33 yd. Field Goal	2-0:00
Titans	R.Tannehill 12 yd. run (N.Folk kick)	3-10:08
Chargers	K.Allen 12 yd pass from J.Herbert (C.Dicker)	4-14:38
Titans	N.Westbrook-Ikhine 4 yd. pass from R.Tannehill	4-2:22
Chargers	C.Dicker 33 yd. Field Goal	4-0:00
Titans	N.Folk 41 yd. Field Goal	5-5:02

Missed FGs: None Attendance: 67 438 Time of Game: 3:02

Weather: 64°, Cloudy, Wind NW 11 mph

Referee: Alan Eck



TEAM STATISTICS

	Chargers	Titans
TOTAL FIRST DOWNS	19	22
THIRD DOWN EFFICIENCY	2-14-14.3%	6-13-46.2%
FOURTH DOWN EFFICIENCY	3-3-100.0%	0-1-0.0%
TOTAL NET YARDS	342	341
Plays - Avg.	65-5.3	63-5.4
NET YARDS RUSHING	61	141
Rushes - Avg.	21-2.9	34-4.1
NET YARDS PASSING	281	200
Sacks - Yards Lost	3-24	5-46
PASS ATT-COMP-INT	41-27-0	24-20-0
PUNTS - Avg.	6-39.0	5-61.2
Net Punting Average	37.2	44.6
PUNT RETURNS - Yards	4-63	2-11
KICKOFF RETURNS - Yards	1-24	0-0
INTERCEPTIONS - Yards	0-0	0-0
PENALTIES Number and Yards	4-43	7-45
FUMBLES Number and Lost	0-0	0-0
TOUCHDOWNS	2	3
EXTRA POINTS Made-Attempts	2-2	3-3
RED ZONE EFFICIENCY	2-5-40%	3-4-75%
GOAL TO GO EFFICIENCY	0-1-0%	2-2-100%
SAFETIES	0	0
GIVEAWAYS	0	0
TAKEAWAYS	0	0
TIME OF POSSESSION	28:09	36:49

CHA	RGI	ERS STARTE	RS			TITA	TITANS STARTERS					
OFFENSE			DEFE	NSE		OFF	OFFENSE			DEFENSE		
WR	81	M.Williams	OLB	52	K.Mack	WR	10	D.Hopkins	DL	96	D.Autry	
WR	13	K.Allen	DL	98	A.Johnson	WR	16	T. Burks	DT	93	T.Tart	
LT	70	R.Slater	OLB	45	T.Tuipulotu	LT	71	A.Dillard	DT	98	J.Simmons	
LG	77	Z.Johnson	DL	51	S.Joseph	LG	77	X.Newman	DT	95	K.Peko	
С	63	C.Linsley	LB	9	K.Murray	С	55	A.Brewer	LB	2	A.Al-Shaair	
RG	68	J.Salyer	LB	31	N.Niemann	RG	60	D.Brunskill	LB	50	J.Gibbens	
RT	79	T.Pipkins	DB	36	J.Taylor	RT	66	C.Hubbard	OLB	58	H.Landry	
TE	89	D.Parham	CB	27	J.Jackson	TE	85	C.Okonkwo	S	24	E.Molden	
TE	7	G.Everett	CB	26	A.Samuel	WR	10	N.Westbrook-likhine	CB	21	R.McCreary	
QB	10	J.Herbert	S	32	A.Gilman	QB	17	R.Tannehill	CB	0	S.Murphy-Bunting	
RB	25	J.Kelley	S	3	D.James	RB	22	D.Henry	S	31	K.Byard	

CHARGERS INDIVIDUAL STATISTICS

Rushing		Att	Yds	Avg		۱	TD
J.Kelley	- '	13	39	3.0		Lg 15	0
D.Davis		1	10	10.0		10	0
E.Dotson		4	6	1.5		2	0
M.Williams		1	3	3.0		3	0
I.Spiller		1	3	3.0		3	0
J.Herbert		1	0	0.0		0	0
Total		21	61	2.9		15	0
Iolai		21	01	2.9		13	U
Passing	Att	Cmp	Yds	TD	Lg	IN	Rt
J.Herbert	41	27	305	2	42	0 1	04.2
Total	41	27	305	2	42	0 1	04.2
Receiving		No	Yds	Avg		Lg	TD
K.Allen		8	111	13.9		42	2
M.Williams		8	83	10.4		20	0
G.Everett		3	47	15.7		29	0
J.Palmer		3	13	4.3		6	0
E.Dotson		2	13	6.5		7	0
S.Smartt		1	24	24.0		24	0
Q.Johnston		1	7	7.0		7	0
D.Parham		1	7	7.0		7	0
Total		27	305	11.3		42	2
Interceptions		No	Yds	Avg		Lg	TD
		140	. 40	,,,,		-9_	
None Total		0	0	0.0		-9	0

Leading Tacklers (Press Box Totals)

D.James 11-7-4; K.Murray 10-5-5;

N.Niemman 8-4-4

Sacks: J.Bosa 2; K.Murray 1; T.Tuipulotu 1;

M.Fox 1 FF: None FR: None

TITANS INDIVIDUAL STATISTICS

Rushing		Att	Yds	Avg	Lg	<u>TD</u>
D.Henry		25	80	3.2	23	3 1
T.Spears		8	49	6.1	14	4 0
R.Tannehill		1	12	12.0	12	2 1
Total		34	141	4.1	23	3 2
Passing	Att	Cm	p Yds	TD	Lg IN	l Rt
R.Tannehill	24	2	0 246	1	70 0	123.3
Total	24	2	0 246	1	70 0	123.3
Receiving		No	Yds	Avg	Lg	TD.
D.Hopkins		4	40	10.0	14	4 0
C.Okonkwo		4	35	8.8	20	0 0
T.Burks		3	76	25.3	70	0 0
N.Westbrook-lk	hine	3	25	8.3	14	4 1
D.Henry		3	15	5.0	(9 0
T.Spears		2	6	3.0	4	4 0
C.Moore		1	49	49.0	49	9 0
Total		20	246	12.3	70	1
Interceptions		No	Yds	Avg	Lg	<u>TD</u>

Leading Tacklers (Press Box Totals)

K.Byard 12-7-5; T.Avery 8-7-1; A.Al-Shaair 8-5-3

0.0

Sacks: J.Simmons 1; D.Autry 1; H.Landry 1

FF: None FR: None

None Total

TITANS-BROWNS: GAME SUMMARY



Week 3: Titans 3, Browns 27 Sunday, Sept. 24, 2023 • 1:00 p.m. ET • Cleveland Browns Stadium



In Week 3 of the 2023 season, the Titans traveled to Cleveland to face the Browns and fell by a score of 27-3.

Cleveland got on the board first on their opening drive with a 48-yard field goal by **K Dustin Hopkins.**

After both teams traded punts, **CB Sean Murphy-Bunting** stripped **WR Elijah Moore** and recovered the fumble at the Cleveland 17-yard line. But the offense was forced to settle for a 44-yard field goal by **K Nick Folk** to tie the game at 3-3 to open the second quarter.

The Browns reclaimed the lead on the following drive. **QB DeShaun Watson** found **RB Jerome Ford** for the 19-yard touchdown. The Titans were called for pass interference twice on the drive which put the Browns at the Tennessee 30-yard line.

Cleveland extended its lead on their next drive with a 52-yard field goal from Hopkins to make it 13-3 with one minute remaining in the first half. **QB Ryan Tannehill** drove the team down to the Cleveland 11-yard line with the help of two big receptions, a 26-yard completion to **WR DeAndre Hopkins** and a 33-yard completion to **WR Chris Moore**. But the scoring drive was thwarted as Tannehill was sacked on third-and-10 as time ran out.

The Browns then moved ahead 20-3 midway through the third quarter with a 11-play, 85-yard drive that culminated in a three-yard rushing touchdown by Ford.

Tennessee was unable to get anything going on offense as they punted on back-to-back possessions. The Browns scored a final time with 6:51 left in the game when Watson found **WR Amari Cooper** for a 43-yard touchdown.

The deficit proved too large for the Titans to overcome as Tennessee fell on the road to Cleveland.

SCORING						
	1	2	3	4	Final	
Tennessee	0	3	0	0	3	
Cleveland	3	10	7	7	27	

IEAW	SCORING PLAY	IIIVIE	
Browns	D.Hopkins 48 yd. Field Goal	1-7:49	
Titans	N.Folk 44-yd. Field Goal	2-14:14	
Browns	J.Ford 19 yd. pass from D.Watson (D.Hopkins kick)	2-9:39	
Browns	D.Hopkins 52 yd. Field Goal	2-1:00	
Browns	J.Ford 3-yd. run (D.Hopkins kick)	3-5:49	
Browns	A.Cooper 43 yd. pass from D.Watson (D.Hopkins kick)	4-6:51	

Missed FGs: None Attendance: 67,919 Time of Game: 2:48

Weather: 68°, Sun/Clouds, Wind NE 5 mph

Referee: Craig Wrolstad



TEAM STATISTICS

	Titans	Browns
TOTAL FIRST DOWNS	6	23
THIRD DOWN EFFICIENCY	2-12-16.7%	5-13-46.2%
FOURTH DOWN EFFICIENCY	1-1-100.0%	1-1-100.0%
TOTAL NET YARDS	94	341
Plays - Avg.	45-2.1	67-5.1
NET YARDS RUSHING	26	78
Rushes - Avg.	15-1.7	31-2.5
NET YARDS PASSING	68	263
Sacks - Yards Lost	5-36	3-26
PASS ATT-COMP-INT	25-13-0	33-27-0
PUNTS - Avg.	7-53.4	3-46.3
Net Punting Average	46.1	42.0
PUNT RETURNS - Yards	1-13	2-11
KICKOFF RETURNS - Yards	1-21	1-26
INTERCEPTIONS - Yards	0-0	0-0
PENALTIES Number and Yards	8-80	5-46
FUMBLES Number and Lost	1-0	3-1
TOUCHDOWNS	0	3
EXTRA POINTS Made-Attempts	0-0	3-3
RED ZONE EFFICIENCY	0-2-0%	2-2-100%
GOAL TO GO EFFICIENCY	0-0-0%	1-1-100%
SAFETIES	0	0
GIVEAWAYS	0	1
TAKEAWAYS	1	0
TIME OF POSSESSION	21:31	38:29

TIT/	NS:	STARTERS				BROWNS STARTERS					
OFF	ENS	Ε	DEFE	ENSE		OFF	ENS	E	DEFE	NSE	
WR	10	D.Hopkins	OLB	49	A.Key	WR	2	A.Cooper	DE	95	M.Garrett
WR	16	T. Burks	DT	98	J.Simmons	LT	71	J.Wills	DT	96	J.Elliott
LT	71	A.Dillard	DT	93	T.Tart	LG	75	J.Bitonio	DT	94	D.Tomlinson
LG	75	D.Radunz	DT	95	K.Peko	С	55	E.Pocic	DE	99	Z.Smith
С	55	A.Brewer	LB	57	L.Gifford	RG	77	W.Teller	LB	6	J.Owusu-Koramoah
RG	60	D.Brunskill	LB	2	A.Al-Shaair	RT	79	D.Jones	LB	5	A.Walker
RT	66	C.Hubbard	LB	50	J.Gibbens	TE	85	D.Njoku	LB	44	S.Takitaki
TE	85	C.Okonkwo	S	37	A.Hooker	TE	88	H.Bryant	CB	21	D.Ward
TE	88	T.Wesco	CB	26	K.Fulton	WR	11	D.Peoples-Jones	S	22	G.Delpit
QB	17	R.Tannehill	CB	0	S.Murphy-Bunting	QB	4	D.Watson	S	1	J.Thornhill
RB	22	D.Henry	S	31	K.Byard	RB	34	J.Ford	CB	23	M.Emerson

QB 17 RB 22	R.Tanne D.Henry		CB 0 S 3	_	.Murphy .Byard	/-Buntir			
Т	TANS IN	DIVID	UAL S	TATIS	TICS				
Rushing		Att	Yds	Avg	Lq	TD			
D.Henry		11	20	1.8		0			
T.Spears		4	6	1.5	5	0			
Total		15	26	1.7	9	0			
Passing	Att	Cmp	Yds	TD	Lg IN	Rt			
R.Tannel	nill 25	13	3 104	0	33 0	62.8			
Total	25	13	3 104	0	33 0	62.8			
Receivin	a	No	Yds	Ava	Lg	TD			
T.Spears		4	3	0.8					
D.Hopkin		3	48	16.0	26				
C.Okonk		3	7	2.3	6	0			
C.Moore		2	41	20.5	33	0			
T.Burks		1	5	5.0	5	0			
Total		13	104	8.0	33	0			
Intercept	tions	No	Yds	Avg	Lg	TD			
None				3					
Total		0	0	0.0	0	0			
Leading Tacklers (Press Box Totals) A.Hooker 11-9-2; R.McCreary 10-5-5 Sacks: A.Al-Shaair 1; D.Autry 1; R.McCreary 1; FF: .Autry 1; S.Murphy-Bunting 1									
FK: 5.MI	ırphy-Bun	ung 1							

BROWNS INDIVIDUAL STATISTICS

Rushing		Att	Yds	Avg		Lg	TD
P.Strong		6	27	4.5		9	0
J.Ford		10	18	1.8		9	1
D.Watson		4	16	4.0		10	0
K.Hunt		5	13	2.6		5	0
H.Bryant		2	4	2.0		2	0
M.Goodwin		1	1	1.0		1	0
E.Moore		3	-1	-0.3		2	0
Total		31	78	2.5		10	1
Passing	Att	Cm	o Yds	TD	Lq	IN	Rt
D.Watson	33	2		2	43	0 1	23.4
Total	33	2	7 289	2	43	0 1	23.4
Receiving		No	Yds	Avg		Lg	TD
E.Moore		9	49	5.4		14	0
A.Cooper		7	116	16.6		43	1
D.Njoku		4	20	5.0		7	0
D.Peoples-Jone	es	3	49	16.3		29	0
J.Ford		2	33	16.5		19	1
K.Hunt		2	22	11.0		13	0
Total		27	289	10.7		43	2
Interceptions		No	Yds	Avg		Lq	TD
None							
Total		0	0	0.0		0	0

Leading Tacklers (Press Box Totals)

M.Garrett 5-4-1; J.Owusu-Koramoah 5-3-2

Sacks: M.Garrett 3.5; A.Wright 1; O.Okoronkwo

FF: M.Garrett 1
FR: None

TITANS-BENGALS: GAME SUMMARY



Week 4: Titans 27, Bengals 3 Sunday, Oct. 1, 2023 • 12:00 p.m. CT • Nissan Stadium



In Week 4 of the 2023 season, the Titans hosted the Cincinnati Bengals and won by a score of 27-3. Tennessee's defense limited Cincinnati to just 211 net yards and one red zone appearance that ended in their lone field goal. Offensively, the Titans converted eight-of-13 third down chances (61.5 percent) and possessed the ball for 34 minutes, 45 seconds while putting up 400 net yards of offense.

Cincinnati won the coin toss and elected to receive the kick. After driving down to the Tennessee 10-yard line, they were unable to convert and forced to kick a field goal. The 21-yard field goal by K Evan McPherson gave the Bengals the early 3-0 lead.

It was all Titans from there. On the ensuing drive, Tennessee tied the game 3-3 with a 53-yard field goal by K Nick Folk on a 15-play, seven-minute, 48-second drive that saw a fourth-and-two conversion when QB Ryan Tannehill found RB Tyjae Spears for three vards and the first down.

Later in the second quarter, the Titans took the lead on a 15-yard touchdown pass from Tannehill to WR Nick Westbrook-Ikhine which capped a five-play, 78-yard drive that featured a 38-yard completion to WR DeAndre Hopkins and a 24-yard completion

After the Titans defense forced a three-and-out and a punt, the offense took over at their own 27-yard line and strung together a four-play, 73-yard touchdown drive to take a 17-3 lead. Spears got the drive going with a 22-yard run. Tannehill then connected with Westbrook-Ikhine for another big completion of 22 yards. RB Derrick Henry finished it off with a 29-yard touchdown run.

Tennessee scored once more before the half to extend the lead to 24-7 and cap off a 21-point quarter. Tannehill found WR Chris Moore for a 44-yard gain down the sideline to give Tennessee the ball at Cincinnati's 20-yard line. After two more completions for 18 yards and a defensive holding call, the Titans were at the two-yard line. Henry lined up in Wildcat formation and hit Whyle with a two-yard jump-pass for the touchdown with 10 seconds remaining in the half.

The Titans extended their lead to 27-3 on the opening possession of the second half with a 15-play, 10-minute and 22-second drive that culminated in a 35-yard field goal by Folk.

Neither team would score again, as the Titans defense shut down the Bengals to seal the 27-3 victory.

	SCORING							
•		1	2	3	4	Final		
	Cincinnati	3	0	0	0	3		
	Tennessee	3	21	3	0	27		

TEAM	SCORING PLAY	TIME
Bengals	E.McPherson 21 yd. Field Goal	1-9:12
Titans	N.Folk 53 yd. Field Goal	1-1:24
Titans	N.Westbrook-Ikhine 13 yd. pass from R.Tannehill (N. Folk kick)	2-6:31
Titans	D.Henry 29 yd. run (N.Folk kick)	2-3:58
Titans	J.Whyle 2 yd. pass from D.Henry (N.Folk kick)	2-0:10
Titans	N.Folk 35 yd. Field Goal	3-4:38

Missed FGs: None Attendance: 68,951 Time of Game: 2:47

Weather: 82°, Sunny, Wind ENE 4 mph

Referee: Shawn Smith



TEAM STATISTICS

	Bengals	Titans
TOTAL FIRST DOWNS	14	23
THIRD DOWN EFFICIENCY	2-9-22.2% 8	3-13-61.5%
FOURTH DOWN EFFICIENCY	0-1-0.0%	1-1-100.0%
TOTAL NET YARDS	211	400
Plays - Avg.	51-4.1	62-6.5
NET YARDS RUSHING	72	173
Rushes - Avg.	18-4.0	33-5.2
NET YARDS PASSING	139	227
Sacks - Yards Lost	3-26	3-15
PASS ATT-COMP-INT	30-20-0	26-19-1
PUNTS - Avg.	5-51.4	2-46.5
Net Punting Average	40.0	45.5
PUNT RETURNS - Yards	1-2	3-37
KICKOFF RETURNS - Yards	1-25	1-16
INTERCEPTIONS - Yards	1-0	0-0
PENALTIES Number and Yards	5-40	5-27
FUMBLES Number and Lost	2-1	3-0
TOUCHDOWNS	0	3
EXTRA POINTS Made-Attempts	0-0	3-3
RED ZONE EFFICIENCY	0-1-0%	2-4-50%
GOAL TO GO EFFICIENCY	0-1-0%	1-1-100%
SAFETIES	0	0
GIVEAWAYS	1	1
TAKEAWAYS	1	1
TIME OF POSSESSION	25:15	34:45

BEI	NGAL	S STARTERS	3			TITA	TITANS STARTERS					
OF	OFFENSE DEFENSE			OFF	OFFENSE			DEFENSE				
TE	89	D.Sample	RDE	91	T.Hendrickson	WR	10	D.Hopkins	DE	96	D.Autry	
LT	75	O.Brown	NT	98	D.Reader	WR	15	N.Westbrook-lkhine	DT	98	J.Simmons	
LG	67	C.Volson	DT	92	B.Hill	LT	71	A.Dillard	NT	93	T.Tart	
С	64	T.Karras	DE	94	S.Hubbard	LG	75	D.Radunz	OLB	58	H.Landry	
RG	65	A.Cappa	LB	55	L.Wilson	С	55	A.Brewer	LB	2	A.Al-Shaair	
RT	73	J.Williams	LB	57	G.Pratt	RG	60	D.Brunskill	LB	50	J.Gibbens	
WR	5	T.Higgins	NCB	21	M.Hilton	RT	66	C.Hubbard	S	37	A.Hooker	
WR	83	T.Boyd	CB	29	C.Taylor-Britt	TE	85	T.Wesco	CB	6	K.Fulton	
WR	. 1	J.Chase	CB	22	C.Awuzie	WR	11	C.Moore	CB	0	S.Murphy-Bunting	
QB	9	J.Burrow	S	33	N.Scott	QB	17	R.Tannehill	S	31	K.Byard	
HB	28	J.Mixon	S	23	D.Hill	RB	22	D.Henry	CB	21	R.McCreary	

BENGA	BENGALS INDIVIDUAL STATISTICS											
Rushing		Att	Yds	Avg		Lg	TD					
J.Mixon		14	67	4.8		13	0					
T.Williams		14	4	4.0		4	0					
J.Burrow		3	1	0.3		1	0					
				4.0			-					
Total		18	72	4.0		13	0					
Passing	Att	Cmp	Yds	TD	Lg	IN	Rt					
J.Burrow	30	20	165	0	17	0	80.6					
Total	30	20	165	0	17	0	80.6					
Receiving		No	Yds	Avg		Lg	TD					
J.Chase		7	73	10.4		17	0					
T.Boyd		4	26	6.5		9	0					
T.Higgins		2	19	9.5		10	0					
T.Hudson		2	18	9.0		12	0					
T.Irwin		1	17	17.0		17	0					
J.Mixon		1	9	9.0		9	0					
M.Wilcox		1	7	7.0		7	0					
D.Sample		1	-1	-1.0		-1	0					
C.Brown		1	-3	-3.0		-3	0					
Total		20	165	8.3		17	0					
Interceptions		No	Yds	Avg		Lg	TD					
D.Hill		1	0	0.0		0	0					
Total		1	Õ	0.0		0	Ô					

Leading Tacklers (Press Box Totals)

N.Scott 10-9-1; D.Hill 8-3-5

Sacks: S.Hubbard 1; M. Murphy 1; T.Hendrickson 0.5; B. Hill 0.5 FF: C.Tyalor-Britt FR: None

TITANS INDIVIDUAL STATISTICS

Rushing	Att	Yds	Avg	Lg	TD
D.Henry	22	122	5.5	29	1
T.Spears	5	40	8.0	22	0
R.Tannehill	6	11	1.8	7	0
Total	33	173	5.2	29	1

Passing	Att	Cmp	Yds	TD	Lg	IN	Rt
R.Tannehill	25	18	240	1	44	1	98.8
D.Henry	1	1	2	1	2	0	118.8
Total	26	19	242	2	44	1	111.4

Receiving	No	Yds	Avg	Lg	TD
N.Westbrook-Ikhine	5	51	10.2	22	1
D.Hopkins	4	63	15.8	38	0
C.Okonkwo	3	29	9.7	13	0
T.Spears	3	18	6.0	9	0
J.Whyle	2	26	13.0	24	1
C.Moore	1	44	44.0	44	0
D.Henry	1	11	11.0	11	0
Total	19	242	12.7	44	2

Interceptions	No	Yds	Avg	Lg	TD
None					
Total	0	0	0.0	0	0

Leading Tacklers (Press Box Totals) J.Gibbens 10-4-6; A.Al-Shaair 9-5-4

Sacks: T.Gipson 1; A.Key 1; D.Autry 0.5;

J.Simmons 0.5; FF: T.Gipson 1 FR: K.Byard 1

TITANS-COLTS: GAME SUMMARY



Week 5: Titans 16, Colts 23 Sunday, Oct. 8, 2023 • 1:00 p.m. ET • Lucas Oil Stadium

SCORING



In Week 5 of the 2023 season, the Titans traveled to Indianapolis and lost by a score of 23-16 to the Colts.

After forcing a punt on the Colts' opening possession, the Titans strung together a 16-play, 75-yard drive that resulted in a 27-yard field goal by **K Nick Folk** to take a 3-0 lead. **QB Ryan Tannehill** completed six passes to five different receivers for 58 yards during the drive.

The Colts answered on the following drive with a 56-yard touchdown run by RB Zack Moss to take the 7-3 lead.

The Titans were forced to punt after going three-and-out to start the second quarter and the Colts took over at their own 35-yard line. **QB Anthony Richardson** strung together a 10-play, 40-yard drive that cumulated in a 43-yard field goal by **K Matt Gay** to extend their lead.

Tennessee responded with a field goal of its own on the following possession. **K Nick Folk** was good from 53 yards, tied for his longest field goal of the season.

At the end of the second quarter, Indianapolis drove down to the Tennessee fiveyard line but the Titans defense was able to keep the Colts off the scoreboard coming up with a fourth-and-one stop with seconds left on the clock to keep the score 10-6 going into the half.

The Titans opened the second half with a 19-yard touchdown run by **RB Tyjae Spears** that capped off a four-play, 75-yard drive that included two receptions for 52 yards by **WR DeAndre Hopkins** to make it 13-10.

The Colts scored on the ensuing drive on a three-yard rush from Moss after driving 75 yards down the field on nine plays to reclaim a 17-13 lead.

The two teams then traded field goals to make the score 20-16 as Folk hit a 34-yarder with 2:02 left in the third quarter and Gay was good from 35 yards to open the fourth quarter.

Tennessee then drove down to the Indianapolis five-yard line but RB Derrick Henry

was stuffed on fourth-and-one to turn the ball over on downs. Indianapolis capitalized as they drove 84 yards on 14 plays for a 28-yard field goal that took 7:03 off the clock and gave them a 23-16 lead with one minute left in the game.

Needing a touchdown, the Titans started their final drive on their own 25-yard line but were unable to convert as the Colts came up with an interception to end the game and seal their victory.

Final

Tennesse Indianapo		3 7	3 3	10 7	0 6	16 23		
TEAM	SCORI	NG PLA	Υ				TIME	
Titans	N.Folk	27 yd. F	ield Goa	al			1-3:13	
Colts	Z.Moss	s 56 yd.	run (M.C	ay kick)			1-0:41	
Colts	M.Gay	43 yd. F	ield Goa	al			2-9:32	
Titane	N Folk	53 vd F	ield Gos	al			2-1.30	

 Ittans
 N.Folk 27 yd. Fleld Goal
 1-3:13

 Colts
 Z.Moss 56 yd. run (M.Gay kick)
 1-0:41

 Colts
 M.Gay 43 yd. Field Goal
 2-9:32

 Titans
 N.Folk 53 yd. Field Goal
 2-4:39

 Titans
 T.Spears 19 yd. run (N.Folk kick)
 3-12:48

 Colts
 Z.Moss 3 yd. run (M.Gay kick)
 3-8:00

 Titans
 N.Folk 34 yd. Field Goal
 3-2:02

 Colts
 M.Gay 35 yd. Field Goal
 4-13:22

 Colts
 M.Gay 28 yd. Field Goal
 4-1:00

Missed FGs: None Attendance: 65,287 Time of Game: 2:51

Weather: 53°, Cloudy, Wind WNW 7 mph

Referee: Brad Rogers



TEAM STATISTICS

	Titans	Colts
TOTAL FIRST DOWNS	19	21
THIRD DOWN EFFICIENCY	5-12-41.7% 8	3-13-61.5%
FOURTH DOWN EFFICIENCY	1-2-50.0%	0-1-0.0%
TOTAL NET YARDS	348	429
Plays - Avg.	58-6.0	61-7.0
NET YARDS RUSHING	89	193
Rushes - Avg.	22-4.0	34-5.7
NET YARDS PASSING	259	236
Sacks - Yards Lost	1-5	1-17
PASS ATT-COMP-INT	35-23-1	26-20-0
PUNTS - Avg.	1-43.0	1-50.0
Net Punting Average	38.0	38.0
PUNT RETURNS - Yards	1-12	1-5
KICKOFF RETURNS - Yards	1-12	1-19
INTERCEPTIONS - Yards	0-0	1-10
PENALTIES Number and Yards	4-58	8-55
FUMBLES Number and Lost	0-0	1-0
TOUCHDOWNS	1	2
EXTRA POINTS Made-Attempts	1-1	2-2
RED ZONE EFFICIENCY	1-4-25%	1-5-20%
GOAL TO GO EFFICIENCY	0-0-0%	1-1-100%
SAFETIES	0	0
GIVEAWAYS	1	0
TAKEAWAYS	0	1
TIME OF POSSESSION	28:57	31:03

TITA	ANS	STARTERS				COL	TS S	STARTERS			
OFF	ENS	E	DEFE	ENSE		OFF	ENS	SE .	DEFE	NSE	
TE	85	C.Okonkwo	DL	96	D.Autry	WR	1	J.Downs	DE	52	S.Ebukam
LT	71	A.Dillard	NT	95	K.Peko	WR	11	M.Pittman	DT	99	D.Buckner
LG	77	P.Skoronski	DT	98	J.Simmons	TE	85	A.Ogletree	DE	54	D.Odeyingbo
С	55	A.Brewer	OLB	58	H.Landry	LT	73	B.Freeland	NT	90	G.Stewart
RG	60	D.Brunskill	LB	2	A.Al-Shaair	LG	56	Q.Nelson	MLB	44	Z.Franklin
RT	66	C.Hubbard	LB	50	J.Gibbens	С	78	R.Kelly	CB	29	J.Brents
WR	15	N.Westbrook-likhine	S	37	A.Hooker	RG	75	W.Fries	CB	23	K.Moore
WR	10	D.Hopkins	CB	6	K.Fulton	RT	72	B.Smith	CB	40	J.Jones
TE	81	J.Whyle	CB	0	S.Murphy-Bunting	WR	14	A.Pierce	FS	25	R.Thomas
QB	17	R.Tannehill	S	31	K.Byard	QB	5	A.Richardson	SS	32	J.Blackmon
RB	22	D.Henry	CB	21	R.McCreary	RB	21	Z.Moss	LB	45	E.Speed

RB 22 D.Henry	(CB 2	21 R	.Mc	Crea	ary
TITANS INDIVIDUAL STATISTICS						
					_	
	Att	Yds	Avg		Lg	<u>TD</u>
D.Henry	13	43	3.3		8	0
T.Spears	7	34	4.9		19	1
R.Tannehill	2	12	6.0		13	0
Total	22	89	4.0		19	1
Passing Att	Cmp	Yds	TD	Lg	IN	Rt
R.Tannehill 34	23	3 264	0	36	1	78.6
D.Henry 1	(0 (0	0	0	39.6
Total 35	23	3 264	0	36	1	76.4
Pagaining	No	Yds	Ava		۱a	TD
Receiving D.Hopkins	8	140	17.5		Lg 36	0
C.Okonkwo	5	33	6.6		11	0
T.Spears	4	35	8.8		14	0
D.Henry	3	19	6.3		13	0
T.Wesco	1	21	21.0		21	0
N.Westbrook-Ikhine		9	9.0		9	0
J.Whyle	1	7	7.0		7	0
Total	23	264	11.5		36	Ö
Interceptions	No	Yds	Avg		Lg	TD
None	_	_				
Total	0	0	0.0		0	0
Leading Tacklers	(Pres	s Roy	Totals			
A.Al-Shaair 15-7-8;				,		

Sacks: R.McCreary 1

Sacks: R.McCreary 1 FF: R.McCreary 1 FR: None

COLTS INDIVIDUAL STATISTICS

					••••	_	
Rushing		Att	Yds	Avg		Lg	TD
Z. Moss		23	165	7.2		56	2
J.Taylor		6	18	3.0		5	0
A.Richardson		2	5	2.5		4	0
I.McKenzie		1	4	4.0		4	0
G.Minshew		2	1	0.5		2	0
Total		34	193	5.7		56	2
Passing	Att	Cmp	Yds	TD	Lg	IN	Rt
G.Minshew	14	11	155	0	27	0	112.8
A.Richardson	12	9	98	0	38	0	98.6
Total	26	20	253	0	38	0	106.7
Receiving		No	Yds	Avg		Lg	TD
.I Downs		6	97	16.2		38	0

Receiving	No	Yds	Avg	Lg	TD
J.Downs	6	97	16.2	38	0
M.Pittman	5	52	10.4	27	0
Z.Moss	2	30	15.0	26	0
A.Ogletree	2	16	8.0	13	0
K.Granson	2	15	7.5	9	0
M.Alie-Cox	1	17	17.0	17	0
J.Taylor	1	16	16.0	16	0
A.Pierce	1	10	10.0	10	0
Total	20	253	12.7	38	0

Interceptions	No	Yds	Avg	Lg	TD
J.Blackmon	1	10	10.0	10	0
Total	1	10	10.0	10	0

Leading Tacklers (Press Box Totals)

Z.Franklin 12-7-5; K.Moore 9-7-2

Sacks: S.Ebukam 1 FF: None

FR: None

TITANS-RAVERS: GAME SUMMARY



Week 6: Titans 16, Ravens 24 Sunday, Oct. 15, 2023 • 2:30 p.m. BST • Tottenham Hotspur Stadium



In Week 6 of the 2023 season, the Titans traveled to London to take on the Baltimore Ravens and lost by a score of 24-16.

The Ravens scored a field goal on their opening possession of the game. **K Justin Tucker** made the 41-yard attempt to give Baltimore a 3-0 lead.

The Titans answered on the following possession with a 26-yard field goal by **K Nick Folk** to tie the game after Tennessee drove down to the Baltimore eight-yard line with first down receptions by **WR Chris Moore** and **TE Josh Whyle** and two defensive pass interference penalties forced by **WR DeAndre Hopkins**.

Baltimore produced another field goal on the following drive to take a 6-3 lead. After forcing Tennessee to go three-and-out, **WR Devin Duvernay** returned **P Ryan Stone-house's** punt 70 yards to the Titans 17-yard line. The Titans defense held strong in the red zone as **LB Harold Landry III** tackled **QB Lamar Jackson** for a four-yard loss on third-and-goal at the one-yard line to force another short field goal to make it 9-3 early in the second quarter.

Baltimore scored on their next possession after driving down to the Tennessee 10-yard line before Jackson found **WR Zay Flowers** for the first touchdown of the game on a 10-play, 80-yard drive. The Ravens attempted a two-point conversion but after being called for offensive pass interference, they attempted to kick the extra point which was blocked by **DL Denico Aurtry** to make it 15-3.

The Tennessee defense came up with a big stop to force a punt with 12 seconds left in the half. But **WR Kyle Philips** muffed the punt and it was recovered by **LB Del'Shawn Phillips** at the Tennessee 11-yard line with one second remaining. Tucker kicked his third field goal to make it 18-3 as time expired in the first half.

After the Titans defense forced a three-and-out, **RB Derrick Henry** took a direct snap and broke loose to the Ravens nine-yard line for a 63-yard gain to set up goal-to-go. But the Titans had to settle for a field goal, a 27-yarder by Folk to make it 18-6 with 9:24 remaining in the third quarter.

An interception by **CB Sean Murphy-Bunting** gave the Titans the ball at the Baltimore 30-yard line. A few snaps later, Henry scored on a 15-yard touchdown run to cut the lead to 18-13 at the 8:24 mark of the third quarter.

QB Ryan Tannehill was intercepted by **S Geno Stone** on the next Titan's possession and the Ravens cashed in with another field goal to make it 21-13 early in the fourth quarter. Tucker made another field goal with 4:16 left to extend the lead to 11.

Folk made a 38-yard field goal to make it 24-16 with 38 seconds remaining, but the Titans were unable to complete the comeback as the ensuing onsides kick was recovered by the Ravens and they ran out the clock to seal their victory.

1 2 3 4 Final Baltimore 6 12 0 6 24 Transcessor 3 0 10 2 16	SCORING					
		1	2	3	4	Final
Toppossoo 2 0 10 2 16	Baltimore	6	12	0	6	24
1eillessee	Tennessee	3	0	10	3	16

TEAM	SCORING PLAY	TIME
Ravens	J.Tucker 41 yd. Field Goal	1-10:26
Titans	N.Folk 26 yd. Field Goal	1-5:34
Ravens	J.Tucker 28 yd. Field Goal	1-0:04
Ravens	J.Tucker 23 yd. Field Goal	2-10:13
Ravens	Z.Flowers 10 yd. pass from L.Jackson (kick blocked)	2-3:28
Ravens	J.Tucker 29 yd. Field Goal	2-0:00
Titans	N.Folk 27 yd. Field Goal	3-9:24
Titans	D.Henry 15 yd. run (N.Folk kick)	3-8:24
Ravens	J.Tucker 20 yd. Field Goal	4-12:49
Ravens	J.Tucker 36 yd. Field Goal	4-4:16
Titans	N.Folk 38 yd. Field Goal	4-0:38

Missed FGs: None Attendance: 61,011 Time of Game: 3:09

Weather: 52°, Sunny, Wind NNW 8 mph

Referee: Bill Vinovich



TEAM STATISTICS

	Ravens	Titans
TOTAL FIRST DOWNS	20	17
THIRD DOWN EFFICIENCY	8-16-50.0%	1-9-11.1%
FOURTH DOWN EFFICIENCY	0-0-0.0%	0-0-0.0%
TOTAL NET YARDS	360	233
Plays - Avg.	70-5.1	46-5.1
NET YARDS RUSHING	139	129
Rushes - Avg.	39-3.6	19-6.8
NET YARDS PASSING	221	104
Sacks - Yards Lost	1-2	6-46
PASS ATT-COMP-INT	30-21-1	21-12-1
PUNTS - Avg.	3-48.7	5-52.6
Net Punting Average	45.0	34.4
PUNT RETURNS - Yards	3-91	3-11
KICKOFF RETURNS - Yards	2-41	0-0
INTERCEPTIONS - Yards	1-24	1-10
PENALTIES Number and Yards	9-88	6-45
FUMBLES Number and Lost	0-0	1-1
TOUCHDOWNS	1	1
EXTRA POINTS Made-Attempts	0-1	1-1
RED ZONE EFFICIENCY	1-6-17%	1-4-25%
GOAL TO GO EFFICIENCY	0-2-0%	0-2-0%
SAFETIES	0	0
GIVEAWAYS	1	2
TAKEAWAYS	2	1
TIME OF POSSESSION	35:42	24:18

RAV	ENS	STARTERS				TITA	NS:	STARTERS			
OFF	ENS	E	DEFE	NSE		OFF	ENS	E	DEFE		
WR	4	Z.Flowers	DT	92	J.Madubuike	WR	10	D.Hopkins	DE	96	D.Autry
WR	7	R.Bateman	NT	58	M.Pierce	WR	15	N.Westbrook-likhine	DT	98	J.Simmons
LT	79	R.Stanley	RUSH	150	K.Van Noy	LT	71	A.Dillard	NT	90	N.Jones
LG	76	J.Simpson	ILB	0	R.Smith	LG	77	P.Skoronski	DE	95	K.Peko
C	64	T.Linderbaum	ILB	6	P.Queen	С	55	A.Brewer	OLB	58	H.Landry
RG	70	K.Zeitler	SAM	24	J.Clowney	RG	60	D.Brunskill	ILB	2	A.Al-Shaair
RT	78	M.Moses	CB	21	B.Stephens	RT	66	C.Hubbard	ILB	50	J.Gibbens
TE	89	M.Andrews	CB	44	M.Humphrey	TE	88	T.Wesco	CB	0	S.Murphy-Bunting
QB	8	L.Jackson	CB	10	A.Maulet	WR	11	C.Moore	S	37	A.Hooker
FB	42	P.Ricard	SS	14	K.Hamilton	QB	17	R.Tannehill	S	31	K.Byard
RB	43	J.Hill	FS	32	M.Williams	RB	22	D.Henry	CB	21	R.McCreary

IVAAFIA	O HADIAI	DUAL .	3171101	100	
Rushing	Att	Yds	Avq	Lq	TD
L.Jackson	13	62	4.8	12	0
G.Edwards	16	41	2.6	8	0
J.Hill	8	35	4.4	10	0
Z.Flowers	1	1	1.0	1	0
M.Andrews	1	0	0.0	0	0
Total	39	139	3.6	12	0

RAVENS INDIVIDUAL STATISTICS

Passing	Att	Cmp	Yds	TD	Lg	IN	Rt
L.Jackson	30	21	223	1	38	1	88.6
Total	30	21	223	1	38	1	88.6
Receiving		No	Yds	Avg		Lg	TD
Z.Flowers		6	50	8.3		14	1
M.Andrews		4	69	17.3		38	0
J.Hill		3	0	0.0		2	0
N.Agholor		2	40	20.0		21	0
O.Beckham		2	34	17.0		32	0
R.Bateman		2	15	7.5		8	0
G.Edwards		1	12	12.0		12	0
P.Ricard		1	3	3.0		3	0
Total		21	223	10.6		38	1
Interceptions		No	Yds	Avg		Lg	TD
G Stone		1	24	24 0		24	0

Leading Tacklers (Press Box Totals)

P.Queen 9-7-2; R.Smith 9-4-5

Sacks: J.Clowney 2; J.Madubuike 2; P.Queen 1; K.Van Noy 1

FF: None FR: None

TITANS INDIVIDUAL STATISTICS

Rushing		Att	Yds	Avg		Lg	TD
D.Henry		12	97	8.1		63	1
M.Willis		3	17	5.7		11	0
T.Spears		4	15	3.8		12	0
Total		19	129	6.8		63	1
Passing	Att	Cmp	Yds	TD	Lg	IN	Rt
R.Tannehill	16	8	76	0	20	1	37.5
M.Willis	5	4	74	0	48	0	118.8
Total	21	12	150	0	48	1	59.6
Receiving		No	Yds	Avg		Lg	TD
N.Westbrook-lk	hine	3	25	8.3		10	0
C Okonkwa		2	10	0.0		11	0

N.Westbrook-Ikhine	3	25	8.3	10	0
C.Okonkwo	2	18	9.0	11	0
D.Henry	2	16	8.0	9	0
T.Spears	1	48	48.0	48	0
D.Hopkins	1	20	20.0	20	0
J.Whyle	1	11	11.0	11	0
K.Philips	1	6	6.0	6	0
C.Moore	1	6	6.0	6	0
Total	12	150	12.5	48	0

Interceptions	No	Yds	Avg	Lg	TD
S.Murphy-Bunting	1	10	10.0	10	0
Total	1	10	10.0	10	0

A.Al-Shaair 15-9-6; K.Byard 10-8-2

Leading Tacklers (Press Box Totals)

Sacks: H.Landry 1 FF: None FR: None

TITANS-FALCONS: GAME SUMMARY



Week 8: Titans 28, Falcons 23 Sunday, Oct. 29, 2023 • 12:00 p.m. CT • Nissan Stadium



In Week 8 of the 2023 season, the Titans came off their bye to take on the Atlanta Falcons and won by a score of 28-23 with rookie QB Will Levis making his Titans starting debut and throwing for four touchdowns and 238 yards.

The Falcons got on the board first with a 29-yard field goal from K Younghoe Koo after recovering a fumble at the Titans 28-yard line on the opening possession. Atlanta drove down to the Tennessee seven-yard line, but OLB Harold Landry III sacked QB Desmond Ridder for a three-yard loss on third-and-five to force the field goal. It was one of six sacks the Tennessee defense had on the day.

Later in the first quarter, Tennessee scored its first touchdown of the day on a fourplay, 61-yard drive ending with a 47-yard pass from Levis to WR DeAndre Hopkins to

In the middle of the second quarter, DT Jeffery Simmons stripped-sacked Ridder and the fumble was recovered by LB Azeez Al-Shaair at the Atlanta 33-yard line. Tennessee capitalized on the turnover with another Levis to Hopkins touchdown connection, this time for a 16-yard score.

Atlanta opened the second half with a 49-yard field goal from Koo to make it 14-6 with 12:02 left in the third.

With 3:02 left in the third. Koo made his third field goal of the day after QB Taylor Heinicke drove the Falcons down to the Tennessee 21-yard line with three completions to three different receivers for 49 yards.

The Titans answered on the ensuing drive with a third touchdown for Levis and Hopkins. RB Derrick Henry opened the drive with a 14-yard rush, he would go on to finish with 101 rushing yards. Levis then found Hopkins for the 61-yard touchdown to make it 21-9 with 1:37 left in the third.

Atlanta responded with their first touchdown of the day on a 13-yard touchdown run by RB Bijan Robinson to cut the lead to five. Heinicke connected with WR KhaDarel Hodge for a 52-yard gain to put the Falcons at the Tennessee 22-yard line before the

The two teams traded punts before Tennessee took over at their own 15-yard line. The Titans strung together a nine-play, 85-yard touchdown drive highlighted by a 23yard run by RB Tyjae Spears that culminated in a 33-yard touchdown toss from Levis to **WR Nick Westbrook-Ikhine** to take a 28-16 lead which proved to be the difference.

Falcons responded on the next drive with a eight-play, 75-yard drive, ending in a eight-yard touchdown pass from Heinicke to WR Scotty Miller to make it 28-23 with

The Titans held on for the win as the Falcons were unable to gain another first down as Tennessee ended in victory formation.

SCORING						
	1	2	3	4	Final	
Atlanta	3	0	6	14	23	
Tennessee	7	7	7	7	28	

IEAW	SCORING PLAY	IIIVIE
Falcons	Y.Koo 29 yd. Field Goal	1-9:47
Titans	D.Hopkins 47 yd. pass from W.Levis (N.Folk kick)	1-2:28
Titans	D.Hopkins 16 yd. pass from W.Levis (N.Folk kick)	2-5:27
Falcons	Y.Koo 49 yd. Field Goal	3-12:06
Falcons	Y.Koo 39 yd. Field Goal	3-3:02
Titans	D.Hopkins 61 yd. pass from W.Levis (N.Folk kick)	3-1:37
Falcons	B.Robinson 13 yd. run (Y.Koo kick)	4-14:17
Titans	N.Westbrook-Ikhine 33 yd. pass from W.Levis (N.Folk kick)	4-6:59
Falcons	S.Miller 8 yd. pass from T.Heinicke	4-3:46

Missed FGs: None Attendance: 68,008 Time of Game: 3:12

Weather: 77°, Cloudy, Wind WSW 7 mph

Referee: Clay Martin



TEAM STATISTICS

	Falcons	Titans
TOTAL FIRST DOWNS	17	17
THIRD DOWN EFFICIENCY	4-15-26.7%	5-15-33.3%
FOURTH DOWN EFFICIENCY	1-2-50.0%	1-1-100.0%
TOTAL NET YARDS	342	375
Plays - Avg.	66-5.2	67-5.6
NET YARDS RUSHING	140	149
Rushes - Avg.	26-5.4	36-4.1
NET YARDS PASSING	202	226
Sacks - Yards Lost	6-44	2-12
PASS ATT-COMP-INT	34-20-0	29-19-0
PUNTS - Avg.	6-50.8	8-52.5
Net Punting Average	45.5	46.8
PUNT RETURNS - Yards	1-6	5-32
KICKOFF RETURNS - Yards	2-39	1-13
INTERCEPTIONS - Yards	0-0	0-0
PENALTIES Number and Yards	3-15	6-53
FUMBLES Number and Lost	1-1	1-1
TOUCHDOWNS	2	4
EXTRA POINTS Made-Attempts	2-2	4-4
RED ZONE EFFICIENCY	2-3-67%	1-1-100%
GOAL TO GO EFFICIENCY	1-1-100%	0-0-0%
SAFETIES	0	0
GIVEAWAYS	1	1
TAKEAWAYS	1	1
TIME OF POSSESSION	27:01	32:59

FALC	ON	S STARTERS				TITA	NS:	STARTERS			
OFFE	NS	E	DEFE	NSE		OFF	ENS	E	DEFE	NSE	
TE 8	31	J.Smith	OLB	48	B.Dupree	TE	88	T.Wesco	DE	96	D.Autry
LT 7	70	J.Matthews	DL	90	D.Onyemata	TE	85	C.Okonkwo	DT	98	J.Simmons
LG 6	35	M.Bergeron	DL	97	G.Jarrett	LT	78	N.Petit-Frere	DE	95	K.Peko
C 6	37	D.Dalman	DL	93	C.Campbell	LG	77	P.Skoronski	OLB	49	A.Key
RG 6	33	C.Lindstrom	ILB	55	K.Elliss	С	55	A.Brewer	ILB	2	A.Al-Shaair
RT 7	76	K.McGary	ILB	53	N.Landman	RG	60	D.Brunskill	ILB	50	J.Gibbens
TE 8	3	K.Pitts	OLB	17	A.Ebiketie	RT	66	C.Hubbard	S	24	E.Molden
WR 1	15	V.Jefferson	CB	24	A.Terrell	WR	16	T.Burks	CB	33	E.Garror
WR 5	5	D.London	CB	1	J.Okudah	WR	10	D.Hopkins	CB	0	S.Murphy-Bunting
QB 9	9	D.Ridder	S	3	J.Bates	QB	8	W.Levis	CB	26	K.Fulton
RB 7	7	B.Robinson	S	27	R.Grant	RB	22	D.Henry	S	37	A.Hooker

	hine		62		6 25		D H		22	101		16 14	
Rus	hina	Att	Yds	Α.	va La	TD	Rus	hina	Att	Yds	A	va La	TD
	FΑ	LCONS INDIV	/IDUA	L ST	ATISTICS			Т	TANS INDIVI	DUAL	STAT	TISTICS	
RB	7	B.Robinson	S	27	R.Grant		RB	22	D.Henry	S	37	A.Hooker	
QB		D.Ridder	S	3	J.Bates		QB	8	W.Levis	CB	26	K.Fulton	_
WR	5	D.London	CB	1	J.Okudah		WR	10	D.Hopkins	CB	0	S.Murphy-E	3unting
WR	15	V.Jefferson	CB	24	A.Terrell		WR	16	T.Burks	CB	33	E.Garror	
TE	8	K.Pitts	OLB	17	A.Ebiketie		RT	66	C.Hubbard	S	24	E.Molder	1
RT	76	K.McGary	ILB	53	N.Landma	an	RG	60	D.Brunskill	ILB	50	J.Gibben	s
RG	63	C.Lindstrom	ILB	55	K.Elliss		С	55	A.Brewer	ILB	2	A.Al-Sha	air
С	67	D.Dalman	DL	93	C.Campbe	ell	LG	77	P.Skoronski	OLB	49	A.Key	
	00	W.Dorgoron		01	O.ourrott			10	IV.I CULTITOTO		33	IV.I CKO	

Rushing		Att	Yds	Avg		Lg	TD
B.Robinson		11	62	5.6		25	1
T.Allgeier		8	31	3.9		9	0
D.Ridder		3	26	8.7		23	0
T.Heinicke		2	14	7.0		11	0
C.Patterson		2	7	3.5		4	0
Total		26	140	5.4		25	1
Passing	Att	Cmp	Yds	TD	Lg	IN	Rt
T.Heinicke	21	12	175	1	52	0	100.3
D.Ridder	12	8	71	0	13	0	82.3
J.Smith	1	0	0	0	0	0	39.6
Total	34	20	246	1	52	0	91.1
Receiving		No	Yds	Avg		Lg	TD
D.London		5	55	11.0		21	0
K.Hodge		3	75	25.0		52	0
K.Pitts		3	35	11.7		14	0
V.Jefferson		3	24	8.0		11	0
M.Hollins		2	27	13.5		20	0
S.Miller		2	14	7.0		8	1
J.Smith		1	13	13.0		13	0
M.Pruitt		1	3	3.0		3	0
Total		20	246	12.3		52	1

Leading Tacklers (Press Box Totals)
K.Elliss 8-6-2; R.Grant 8-5-3; N.Landman 8-4-4

No Yds Avg

Lg TD

Sacks: B.Dupree 1, A.Ebiketie

FF: None FR: C.Campbell

Interceptions

None

Rushing	Att	Yds	Avg	Lg	TD
D.Henry	22	101	4.6	14	0
T.Spears	3	27	9.0	23	0
W.Levis	7	11	1.6	5	0
M.Willis	2	4	2.0	4	0
C.Okonkwo	1	4	4.0	4	0
A.Hooker	1	2	2.0	2	0
Total	36	149	4.1	23	0

Passing	Att	Cmp	Yds	TD	Lg	IN	Rt
W.Levis	29	19	238	4	61	0	130.5
Total	29	19	238	4	61	0	130.5

Receiving	No	Yds	Avg	Lg	TD
D.Hopkins	4	128	32.0	61	3
C.Okonkwo	4	23	5.8	12	0
D.Henry	4	21	5.3	8	0
K.Philips	3	24	8.0	10	0
T.Spears	3	9	3.0	5	0
N.Westbrook-Ikhine	e 1	33	33.0	33	1
Total	19	238	12.5	61	4
Interceptions	No	Yds	Avg	Lg	TD

Leading Tacklers (Press Box Totals)

A.Al-Shaair 11-6-5; K.Fulton 8-5-3

Sacks: H.Landry 2, J.Simmons 2, D.Autry 1, J.Gibbens 1, FF: J.Simmons 1

FR: A.Al-Shaair 1

TITANS-STEELERS: GAME SUMMARY



Week 9: Titans 16, Steelers 20 Thursday, Nov. 3, 2023 • 8:15 p.m. EDT • Acrisure Stadium



In Week 9 of the 2023 season, the Titans traveled to Pittsburgh to take on the Steelers on Thursday Night Football and fell by a score of 20-16.

The Steelers scored a touchdown on the opening drive of the game. Pittsburgh drove down the field with a 10-play, 78-yard drive ending in a 10-yard touchdown run by **RB Najee Harris** to give the Steelers the early 7-0 lead.

The Titans answered with a 36-yard field goal by **K Nick Folk** after a 14-play, 72-yard drive that included four penalties by the Pittsburgh defense and a fourth-and-one conversion by **RB Derrick Henry.**

Later in the second quarter, Tennessee took the lead as Henry scored on a twoyard touchdown run to make it 10-7. The third-down run capped an 11-play, 73-yard drive highlighted by passes of 17 yards and 23 yards by **QB Will Levis**.

The Steelers immediately answered with a 29-yard field goal by **K Chris Boswell** to tie the game at 10-10 with 1:16 remaining in the half.

Levis then guided the offense back into field goal territory with four completions for 56 yards including a pair of completions to **WR Kyle Philips** for 45 yards. Folk made the 36-yard attempt as time expired to go into halftime with a 13-10 lead.

Pittsburgh tied the game with 5:41 left in the third quarter on a 30-yard Boswell field goal that capped a 15-play, 75-yard drive.

The Titans then reclaimed the lead on a 48-yard field goal by Folk to make it 16-13 with 19 seconds left in the third quarter. The nine-play, 45-yard drive was highlighted by a 23-yard connection between Levis and Henry.

The Steelers then mounted a comeback stringing together a 11-play, 92-yard touchdown drive with 4:02 left in the game to take the 20-16 lead. **QB Kenny Pickett** found **WR Diontae Johnson** for a 32-yard gain to put the Steelers at the Tennessee 23-yard line. **RB Jaylen Warren** then ran 22 yards to the one-yard line. Pickett found Johnson for the score.

Tennessee was unable to answer as a fourth down pass to **WR Treylon Burks** on the next possession fell incomplete.

The Titans defense came up with a three-and-out to give the offense a chance with 1:44 left in the game. Levis drove the team down to the Pittsburgh 19-yard line on five completions for 69 yards including a 29-yard pass to **WR Chris Moore** and two completions for 23 yards to **TE Chig Okonkwo**. But in the final seconds Levis was intercepted by **LB Kwon Alexander** to end the game.

SCORING						
	1	2	3	4	Final	
Tennessee	3	10	3	0	16	
Pittsburgh	7	3	3	7	20	

TEAM	SCORING PLAY	TIME
Steelers	N.Harris 10 yd. run (C.Boswell kick)	1-10:11
Titans	N.Folk 36 yd. Field Goal	1-2:48
Titans	D.Henry 2 yd. run (N.Folk kick)	2-6:35
Steelers	C.Boswell 29 yd. Field Goal	2-1:16
Titans	N.Folk 36 yd. Field Goal	2-0:00
Steelers	C.Boswell 30 yd. Field Goal	3-5:41
Titans	N.Folk 48 yd. Field Goal	3-0:19
Steelers	D.Johnson 3 yd. pass from K.Pickett (C.Boswell kick)	4-4:02

Missed FGs: None Attendance: 65,969 Time of Game: 3:12

Weather: 40°, Mostly Clear, Wind S 5 mph

Referee: John Hussey



TEAM STATISTICS

	Titans	Steelers
TOTAL FIRST DOWNS	23	22
THIRD DOWN EFFICIENCY	3-13-23.1% 6	-12-50.0%
FOURTH DOWN EFFICIENCY	1-2-50.0%	0-0-0.0%
TOTAL NET YARDS	340	326
Plays - Avg.	68-5.0	60-5.4
NET YARDS RUSHING	105	166
Rushes - Avg.	25-4.2	30-5.5
NET YARDS PASSING	235	160
Sacks - Yards Lost	4-27	0-0
PASS ATT-COMP-INT	39-22-1	30-19-0
PUNTS - Avg.	3-57.0	4-50.0
Net Punting Average	52.7	48.3
PUNT RETURNS - Yards	2-7	2-13
KICKOFF RETURNS - Yards	2-46	2-42
INTERCEPTIONS - Yards	0-0	1-0
PENALTIES Number and Yards	7-51	10-80
FUMBLES Number and Lost	0-0	0-0
TOUCHDOWNS	1	2
EXTRA POINTS Made-Attempts	1-1	2-2
RED ZONE EFFICIENCY	1-4-25%	2-4-50%
GOAL TO GO EFFICIENCY	1-1-100%	2-3-67%
SAFETIES	0	0
GIVEAWAYS	1	0
TAKEAWAYS	0	1
TIME OF POSSESSION	31:09	28:51

TITANS	STARTERS				STEELERS STARTERS					
OFFEN	SE	DEFE	NSE		OFF	ENS	E	DEFE	NSE	
WR 16	T.Burks	DE	96	D.Autry	WR	18	D.Johnson	DT	97	C.Heyward
TE 88	T.Wesco	DT	98	J.Simmons	LT	65	D.Moore	DT	57	M.Adams
TE 85	C.Okonkwo	DE	95	K.Peko	LG	73	I.Seumalo	DE	99	L.Ogunjobi
LT 71	A.Dillard	OLB	49	A.Key	С	61	M.Cole	LOLB	90	T.Watt
LG 77	P.Skoronski	ILB	2	A.Al-Shaair	RG	78	J.Daniels	LILB	55	C.Holcomb
C 55	A.Brewer	ILB	50	J.Gibbens	RT	77	B.Jones	RILB	50	E.Roberts
RG 60	D.Brunskill	DB	24	E.Molden	WR	11	A.Robinson	ROLE	56	A.Highsmith
RT 78	N.Petit-Frere	CB	0	S.Murphy-Bunting	WR	14	G.Pickens	LCB	20	P.Peterson
WR 10	D.Hopkins	CB	26	K.Fulton	QB	8	K.Pickett	RCB	24	J.Porter
QB 8	W.Levis	S	38	T.Edmunds	FB	83	Co.Heyward	SS	31	K.Neal
RB 22	D.Henry	S	37	A.Hooker	RB	22	N.Harris	S	23	D.Kazee

TITANS INDIVIDUAL STATISTICS

Rushing		Att	Yds	Avg		Lg	TD
D.Henry		17	75	4.4		15	1
T.Spears		5	18	3.6		8	0
D.Hopkins		1	5	5.0		5	0
T.Burks		1	5	5 0		5	0
W.Levis		1	2	2.0		2	0
Total		25	105	4.2		15	1
Passing	Att	Cmp	Yds	TD	Lg	IN	Rt
W.Levis	39	22	262	0	29	1	66.4
Total	39	22	262	0	29	1	66.4
Receiving		No	Yds	Avg		Lq	TD

Receiving	No	Yds	Avg	Lg	TD
K.Philips	4	68	17.0	24	0
D.Hopkins	4	60	15.0	29	0
T.Spears	4	4	1.0	8	0
C.Okonkwo	3	28	9.3	12	0
D.Henry	3	27	9.0	23	0
T.Burks	2	23	11.5	21	0
C.Moore	1	29	29.0	29	0
N.Westbrook-Ikhir	ne 1	23	23.0	23	0
Total	22	262	11.9	29	0
Intercentions	Nο	Yds	Δνα	lα	TD

None

Leading Tacklers (Press Box Totals)

A.Al-Shaair 10-2-8; A.Hooker 7-6-1; J.Simmons 7-4-3

Sacks: None FF: None FR: None

STEELERS INDIVIDUAL STATISTICS

Rushing	Att	Yds	Avg	Lg	TD
J.Warren	11	88	8.0	22	0
N.Harris	16	69	4.3	25	1
C.Austin	2	10	5.0	8	0
K.Pickett	1	-1	-1.0	-1	0
Total	30	166	5.5	25	1

Passing	Att	Cmp	Yds	TD	Lg	IN	Rt
K.Pickett	30	19	160	1	32	0	88.2
Total	30	19	160	1	32	0	88.2

Receiving	No	Yds	Avg	Lg	TD
D.Johnson	7	90	12.9	32	1
J.Warren	3	25	8.3	9	0
Co.Heyward	2	16	8.0	11	0
N.Harris	2	7	3.5	4	0
G.Pickens	2	-1	-0.5	2	0
A.Robinson	1	10	10.0	10	0
D.Washington	1	7	7.0	7	0
M.Boykin	1	6	6.0	6	0
Total	19	160	8.4	32	1

Interceptions	No	Yds	Avg	Lg	TD
K.Alexander	1	0	0.0	0	0

Leading Tacklers (Press Box Totals)

E.Roberts 9-4-5; K.Neal 7-3-4

Sacks: A.Highsmith 2; M.Golden 1; T.Watt 1

FF: None FR: None

TITANS-BUCCANEERS: GAME SUMMARY



Week 10: Titans 6, Buccaneers 20 Sunday, Nov. 12, 2023 • 1:00 p.m. EDT • Raymond James Stadium



In Week 10 of the 2023 season, the Titans traveled to Tampa Bay to take on the Buccaneers and fell by a score of 20-6.

The Titans got on the board on the opening possession with a 38-yard field goal by K Nick Folk to take an early 3-0 lead. The 12-play, 55-yard drive was highlighted by a 15-yard reception by WR DeAndre Hopkins from QB Will Levis and a 15-yard rush by RB Tyjae Spears.

Tampa Bay then began their march down the field, making it to the Tennessee 35yard line on a pair of completions for 37 yards by QB Baker Mayfield before he was intercepted by CB Roger McCreary in the end zone.

The two teams then traded punts before Tennessee took over at the Tampa Bay 41-yard line after DB Eric Garror returned the punt 15 yards. But the Titans were forced to settle for a 51-yard field goal attempt that was missed by Folk with 12:39 left in the half

Three-and-outs and punts by both teams gave the Buccaneers the ball at their own 15-yard line with 8:48 left in the half. The Buccaneers drove to the Tennessee 43-yard line when Mayfield found RB Rachaad White on a screen pass out of the backfield and he ran it the rest of the way for the touchdown to take a 7-3 lead.

Tampa Bay opened the second half with a 25-yard field goal by K Chase McLaughlin. Mayfield found WR Mike Evans for a 43 yard completion to set up first-and-goal but a one-yard run by White and two incompletions from Mayfield forced the field goal.

Later in the third quarter, Tampa Bay scored again with a 22-yard touchdown completion from Mayfield to Evans to take a 17-3 lead.

The Titans cut the lead to 17-6 with a 27-yard field goal by Folk after driving to the Tampa Bay six-yard line.

The Buccaneers answered and stretched the lead back to 20-6 on the next possession with a 35-yard field goal by McLaughlin with 7:01 left in the game. Neither teamed scored again as the Buccaneers were forced to punt twice and Tennessee was unable to convert on two fourth-down chances.

SCORING						
	1	2	3	4	Final	
Tennessee	3	0	0	3	6	
Tampa Bay	0	7	10	3	20	

TEAM	SCORING PLAY	TIME
Titans	N.Folk 38 yd. Field Goal	1-8:34
Buccaneers	R.White 43 yd. pass from B.Mayfield (C.McLaughlin kick)	2-5:39
Buccaneers	C.McLaughlin 25 yd. Field Goal	3-10:42
Buccaneers	M.Evans 22 yd. pass from B.Mayfield (C.McLaughlin kick)	3-2:46
Titans	N.Folk 27 yd. Field Goal	4-12:54
Buccaneers	C.McLaughlin 35 yd. Field Goal	4-7:01

Missed FGs: N.Folk 51WR Attendance: 62 725 Time of Game: 2:55

Weather: 85°, Cloudy, Humidity 66%, Wind W 6 mph

Referee: Alan Eck



TEAM STATISTICS

	Titans	Buccaneers
TOTAL FIRST DOWNS	14	19
THIRD DOWN EFFICIENCY	6-15-40.0%	7-15-46.7%
FOURTH DOWN EFFICIENCY	0-2-0.0%	0-0-0.0%
TOTAL NET YARDS	209	340
Plays - Avg.	59-3.5	61-5.6
NET YARDS RUSHING	42	77
Rushes - Avg.	16-2.6	29-2.7
NET YARDS PASSING	167	263
Sacks - Yards Lost	4-32	3-15
PASS ATT-COMP-INT	39-19-1	29-18-1
PUNTS - Avg.	4-56.8	5-34.2
Net Punting Average	48.0	29.6
PUNT RETURNS - Yards	3-23	2-15
KICKOFF RETURNS - Yards	0-0	0-0
INTERCEPTIONS - Yards	1-18	1-28
PENALTIES Number and Yards	5-35	7-50
FUMBLES Number and Lost	0-0	0-0
TOUCHDOWNS	0	2
EXTRA POINTS Made-Attempts	0-0	2-2
RED ZONE EFFICIENCY	0-2-0%	0-2-0%
GOAL TO GO EFFICIENCY	0-2-0%	0-1-0%
SAFETIES	0	0
GIVEAWAYS	1	1
TAKEAWAYS	1	1
TIME OF POSSESSION	28:20	31:40

TITANS	STARTERS				BUC	CAI	NEERS STAR	TERS		
OFFENS	SE	DEFE	NSE		OFF	ENS	E	DEFE	ENSE	
WR 10	D.Hopkins	DE	96	D.Autry	WR	13	M.Evans	DL	94	C.Kancey
TE 85	C.Okonkwo	DT	93	T.Tart	WR	14	C.Godwin	DL	90	L.Hall
LT 71	A.Dillard	DT	98	J.Simmons	TE	87	P.Durham	NT	50	V.Vea
LG 77	P.Skoronski	DE	95	K.Peko	LT	78	T.Wirfs	OLB	9	J.Tryon
C 55	A.Brewer	OLB	58	H.Landry	LG	64	A.Stinne	ILB	45	D.White
RG 75	D.Radunz	ILB	2	A.Al-Shaair	С	70	R.Hainsey	ILB	54	L.David
RT 66	C.Hubbard	ILB	50	J.Gibbens	RG	69	C.Mauch	OLB	7	S.Barrett
TE 88	T.Wesco	S	24	E.Molden	RT	67	L.Goedeke	CB	27	Z.McCollum
QB 8	W.Levis	CB	26	K.Fulton	TE	88	C.Otton	CB	35	J.Dean
TE 81	J.Whyle	CB	21	R.McCreary	QB	6	B.Mayfield	S	31	A.Winfield
RB 22	D.Henry	S	37	A.Hooker	RB	1	R.White	S	23	R.Neal

TITANS INDIVIDUAL STATISTICS

Att	Yds	Avg		Lg	TD
11	24	2.2		8	0
5	18	3.6		15	0
16	42	2.6		15	0
Cm	p Yds	TD	Lg	IN	Rt
1	9 199	0	29	1	53.3
1	9 199	0	29	1	53.3
No	Yds	Avg		Lg	TD
4	42	10.5		15	0
3	61	20.3		29	0
3	27	9.0		15	0
3	27	9.0		15	0
2	21	10.5		11	0
2	16	8.0		10	0
1	9	9.0		9	0
1	-4	-4.0		-4	0
19	199	10.5		29	0
No	Yds	Avg		Lg	TD
1	18	18.0		18	0
	11 5 16 Cm 1 1 1 1 1 1 1 1 1 1 1 1 1 1 1 1 1 1	11 24 5 18 16 42 19 199 19 199 19 199 199 199 199 199 1	11 24 2.2 5 18 3.6 16 42 2.6 Cmp Yds TD 19 199 0 19 199 0 No Yds Avg 4 42 10.5 3 61 20.3 3 27 9.0 2 21 10.5 2 16 8.0 1 9 9.0 1 -4 -4.0 19 199 10.5 No Yds Avg	11 24 2.2 5 18 3.6 16 42 2.6 2.6 2.7 19 199 0 29 19 199 0 29 19 199 0 29 No Yds Avg 4 42 10.5 3 61 20.3 3 27 9.0 2 21 10.5 2 16 8.0 1 9 9.0 1 -4 -4.0 19 199 10.5 No Yds Avg	11 24 2.2 8 5 18 3.6 15 16 42 2.6 15 Cmp Yds TD Lg IN 19 199 0 29 1 19 199 0 29 1 No Yds Avg Lg 4 42 10.5 15 3 61 20.3 29 3 27 9.0 15 3 27 9.0 15 2 21 10.5 11 2 16 8.0 10 1 9 9.0 9 1 -4 -4.0 -4 19 199 10.5 29 No Yds Avg Lg No Yds Avg Lg Comp Xds Avg Avg Avg Comp Xd

Leading Tacklers (Press Box Totals)

H.Landry 9-4-5; E.Molden 8-6-2

Sacks: D.Aurty 1; H.Landry 1; T.Tart 1

FF: None FR: None

BUCCANEERS INDIVIDUAL STATISTICS

Rushing	Att	Yds	Avg	Lg	TD
R.White	20	51	2.6	11	0
B.Mayfield	3	12	4.0	9	0
C.Edmonds	4	9	2.3	9	0
D.Thompkins	1	6	6.0	6	0
K.Trask	1	-1	-1.0	-1	0
Total	29	77	2.7	11	0

Passing	Att	Cmp	Yds	TD	Lg	IN	Rt
B.Mayfield	29	18	278	2	43	1 1	02.4
Total	29	18	278	2	43	11	02.4
B		NI. 1					

Receiving	No	Yds	Avg	Lg	TD
M.Evans	6	143	23.8	43	1
C.Godwin	4	54	13.5	17	0
R.White	2	47	23.5	43	1
T.Palmer	2	21	10.5	15	0
C.Otton	2	10	5.0	6	0
D.Thompkins	1	5	5.0	5	0
C.Edmonds	1	-2	-2.0	-2	0
Total	18	278	15.4	43	2

Interceptions	No	Yds	Avg	Lg	TD
A.Winfield	1	28	28.0	28	0

Leading Tacklers (Press Box Totals)

A.Winfield 6-3-3; Z.McCollum 5-3-2; L.David 5-3-2

Sacks: S.Barrett 1; Y.Diaby 1; V.Vea 1; D.White 1

FF: None FR: None

TITANS-JAGUARS: GAME SUMMARY



Week 11: Titans 14, Jaguars 34 Sunday, Nov. 19, 2023 • 1:00 p.m. EDT • EverBank Stadium



In Week 11 of the 2023 season, the Titans traveled to Jacksonville to take on the division rivals Jaguars and fell by a score of 34-14.

The Jaguars got on the board late in the first quarter after **QB Will Levis** fumbled a high snap which was recovered by **LB Foyesade Oluokun** to give the Jaguars the ball at the Jacksonville 43-yard line. The Jaguars drove down to the Tennessee three-yard line where **QB Trevor Lawrence** found **WR Calvin Ridley** for the touchdown to take a 7-0 lead.

Later in the second quarter, the Jaguars strung together an 11-play, 77-yard drive that culminated in a **K Brandon McManus** 30-yard field goal to give the Jaguars the 10-0 lead

With 1:48 left in the half, the Jaguars got the ball back after the Titans were forced to punt. Jacksonville drove down to the Tennessee 14-yard line off a 34-yard completion between Lawrence and Ridley but were forced to settle for another McManus field to make it 13-0 going into the half.

Jacksonville opened the second half with a nine-play, 73-yard scoring drive capped off by a nine-yard touchdown run by Lawrence to put the Jaguars up 20-0 with 9:12 remaining in the third.

The Jaguars extended the lead to 27-0 when Lawrence found Ridley for a 20-yard touchdown later in the third.

The Titans finally got on the board at the end of third quarter. With five seconds remaining, **RB Derrick Henry** took a direct snap and then handed it off to **RB Tyjae Spears** who pitched it to Levis who found **WR DeAndre Hopkins** for the 43-yard touchdown to make it 27-7 going into the fourth quarter.

But after the Titans defense forced a three-and-out and punt, **DB Eric Garror** fumbled on the return to give Jacksonville the ball back. The Jaguars cashed in on the turnover with nine-play, 36-yard drive ending with five-yard touchdown run by Lawrence to make it 34-7 with 7:28 left in the game.

The Titans made it 34-14 on the next possession. A 49-yard completion to WR

Chris Moore from Levis put the Titans at the Jacksonville 31-yard line. Henry ran it for 16 yards to the four-yard line to set up goal-to-go. After Spears ran it two yards, Levis found **DT Jeffery Simmons**, who lined up at fullback for the two-yard touchdown pass with 4:28 left in the game.

Jacksonville was able to run the clock down to 32 seconds on the next possession to solidify the win as the Titans fell to 3-7 on the season.

SCORING

	1	2	3	4	Final	
Tennessee	0	0	7	7	14	
Jacksonville	7	6	14	7	34	

TEAM	SCORING PLAY	TIME
Jaguars	C.Ridley 3 yd. pass from T.Lawrence (B.McManus kick)	1-2:58
Jaguars	B.McManus 30 yd. Field Goal	2-2:43
Jaguars	B.McManus 25 yd. Field Goal	2-0:14
Jaguars	T.Lawrence 9 yd. run (B.McManus kick)	3-9:12
Jaguars	C.Ridley 20 yd. pass from T.Lawrence (B.McManus kick)	3-3:22
Titans	D.Hopkins 43 yd. pass from W.Levis (N.Folk kick)	3-0:00
Jaguars	T.Lawrence 5 yd. run (B.McManus kick)	4-7:28
Titans	J.Simmons 2 yd pass from W.Levis	4-4:28

Missed FGs: None Attendance: 67,175 Time of Game: 2:47

Weather: 75°, Sunny, Humidity 62%, Wind NE 3 mph

Referee: Brad Rogers



TEAM STATISTICS

	Titans	Jaguars
TOTAL FIRST DOWNS	12	24
THIRD DOWN EFFICIENCY	2-7-28.6%	4-12-33.3%
FOURTH DOWN EFFICIENCY	1-1-100.0%	3-4-75.0%
TOTAL NET YARDS	235	389
Plays - Avg.	38-6.2	69-5.6
NET YARDS RUSHING	92	128
Rushes - Avg.	19-4.8	36-3.6
NET YARDS PASSING	143	261
Sacks - Yards Lost	2-15	1-1
PASS ATT-COMP-INT	17-13-0	32-24-0
PUNTS - Avg.	4-53.5	2-51.5
Net Punting Average	48.5	44.0
PUNT RETURNS - Yards	1-15	0-0
KICKOFF RETURNS - Yards	4-81	1-18
INTERCEPTIONS - Yards	0-0	0-0
PENALTIES Number and Yards	7-66	4-29
FUMBLES Number and Lost	2-2	0-0
TOUCHDOWNS	2	4
EXTRA POINTS Made-Attempts	2-2	4-4
RED ZONE EFFICIENCY	1-1-100%	3-5-60%
GOAL TO GO EFFICIENCY	1-1-100%	3-3-100%
SAFETIES	0	0
GIVEAWAYS	2	0
TAKEAWAYS	0	2
TIME OF POSSESSION	23:34	36:26

<u> </u>	ITA	NS :	STARTERS				JAG	UAF	RS STARTERS	3		
0)FF	ENS	E	DEFE	NSE		OFF	ENS	E	DEFE	NSE	
V	۷R	10	D.Hopkins	DT	93	T.Tart	TE	17	E.Engram	DL	94	F.Fatukasi
L.	Т	75	D.Radunz	DT	98	J.Simmons	LT	74	C.Robinson	DL	96	A.Gotsis
L	G	77	P.Skoronski	DE	95	K.Peko	LG	72	W.Little	DE	95	R.Robertson-Harris
C	;	55	A.Brewer	OLB	58	H.Landry III	С	79	L.Fortner	WILL	41	J.Allen
R	₹G	60	D.Brunskill	ILB	2	A.Al-Shaair	RG	68	BScherff	SAM	44	T.Walker
R	RΤ	66	C.Hubbard	OLB	49	A.Key	RT	77	A.Harrison	LB	33	D.Lloyd
T	Έ	88	T.Wesco	CB	21	R.McCreary	WR	13	C.Kirk	LB	23	F.Oluokun
T	Έ	81	J.Whyle	CB	26	K.Fulton	WR	0	C.Ridley	CB	31	Dari.Williams
V	۷R	15	N.Westbrook-likhin	ieS	35	K.Wallace	TE	85	B.Strange	CB	30	M.Brown
C	QΒ	8	W.Levis	S	24	E.Molden	QB	16	T.Lawrence	S	2	R.Jenkins
R	RB	22	D.Henry	S	37	A.Hooker	RB	1	T.Etienne	S	5	A.Cisco

TITANS INDIVIDUAL STATISTICS

Rushing	Att	Yds	Avg	Lg	TE
D.Henry	10	38	3.8	16	(
C.Moore	1	38	38.0	38	(
T.Spears	4	14	3.5	5	(
W.Levis	4	2	0.5	4	(
Total	19	92	4.8	38	(

Passing	Att	Cmp	Yds	TD	Lg	IN	R
W.Levis	17	13	158	2	49	0	143.8
Total	17	13	158	2	49	0	143.8

No	Yds	Avg	Lg	TD
4	59	14.8	43	1
2	12	6.0	6	0
1	49	49.0	49	0
1	10	10.0	10	0
1	7	7.0	7	0
1	7	7.0	7	0
1	6	6.0	6	0
1	6	6.0	6	0
1	2	2.0	2	1
13	158	12.2	49	2
	4 2 1 1 1 1 1 1	4 59 2 12 1 49 1 10 1 7 1 7 1 6 1 6 1 2	4 59 14.8 2 12 6.0 1 49 49.0 1 10 10.0 1 7 7.0 1 7 7.0 1 6 6.0 1 6 6.0 1 2 2.0	4 59 14.8 43 2 12 6.0 6 1 49 49.0 49 1 10 10.0 10 1 7 7.0 7 1 7 7.0 7 1 6 6.0 6 1 6 6.0 6 1 2 2.0 2

No Yds Avg

Interceptions
None

FR: None

Leading Tacklers (Press Box Totals)

M.Rice 8-5-3; K.Wallace 6-6-0; H.Landry 6-4-2

Sacks: T.Edmunds 1 FF: None

JAGUARS INDIVIDUAL STATISTICS

Rushing	Att	Yds	Avg	Lg	TD
T.Etienne	14	52	3.7	11	0
T.Bigsby	9	21	2.3	6	0
D.Johnson	7	20	2.9	9	0
C.Ridley	1	18	18,0	18	0
T.Lawrence	5	17	3.4	9	2
Total	36	128	3.6	18	2

Passing	Att	Cmp	Yds	TD	Lg	IN	Rt
T.Lawrence	32	24	262	2	34	0	119.5
Total	32	24	262	2	34	0	119. 5

Receiving	No	Yds	Avg	Lg	TD
C.Ridley	7	103	14.7	34	2
E.Engram	4	29	7.3	13	0
Z.Jones	4	20	5.0	8	0
C.Kirk	3	48	16.0	20	0
T.Etienne	3	7	2.3	5	0
L.Farrell	2	21	10.5	14	0
D.Johnson	1	34	34.0	34	0
Total	24	262	10.9	34	2

No Yds Avg

La TD

Interceptions
None

Leading Tacklers (Press Box Totals)

D.Lloyd 11-5-6; M.Brown 6-4-2; F.Oluokun 6-2-4

Sacks: J.Allen 0.5; A.Cisco 0.5; F.Oluokun 0.5;

T.Walker 0.5 FF: None FR: F.Oluokun

TITANS-PANTHERS: GAME SUMMARY



Week 12: Titans 17, Panthers 10 Sunday, Nov. 26, 2023 • 12:00 p.m. CST • Nissan Stadium



In Week 12 of the 2023 season, the Titans hosted the Carolina Panthers and won by a score of 17-10.

The Titans got on the board first with a 15-play, 91-yard touchdown drive that took 9:36 off the clock. **QB Will Levis** went 6-for-6 on the drive finding five different receivers, including **TE Chig Okonkwo** for 25 yards to bring the Titans down to the one-yard line. **RB Derrick Henry** punched it in to take the 7-0 lead.

The Panthers cut the lead to 7-3 midway through the second quarter on a 50-yard field goal by **K Eddy Pineiro**.

Later in the second quarter, **OLB Arden Key** sacked **QB Bryce Young** forcing a fumble that was recovered by **DT Jeffery Simmons** at the Carolina 15-yard line. Two plays later, Henry found the end zone again on a 10-yard run to make it 14-3 with 2:27 left in the first half.

With 50 seconds left in the half, the Panthers began to drive at their own 10-yard line. But the Titans' defense came up big to force a three-and-out and get the offense the ball at the Tennessee 38-yard line with 28 seconds left. Facing third-and-one, Levis found **WR Nick Westbrook-Ikhine** for an 18-yard gain to put them at the Carolina 35-yard line. **K Nick Folk** hit the 53-yard field goal as time expired to stretch the lead to 17-3 going into the half.

The Panthers strung together an 11-play, 67-yard drive to open the third quarter, capped off by a five-yard touchdown run by **RB Chuba Hubbard** to cut the lead to 17-10

Both teams then traded punts back-and-forth for the rest of the game until Carolina was faced with first-and-10 with 2:57 remaining in the game. Young found Hubbard for a three-yard gain before being sacked by **DL Denico Autry** for a loss of eight yards.

Young then found Hubbard again for a nine-yard gain to bring up fourth-and-six. With pressure coming, Young threw a short pass to **WR DJ Chark Jr.** who was wrapped up by **S Amani Hooker** for no gain to turn the ball over on downs and seal the Titans victory.

SCORING						
	1	2	3	4	Final	
Carolina	0	3	7	0	10	
Tennessee	7	10	0	0	17	

TEAM	SCORING PLAY	TIME
Titans	D.Henry 1 yd. run (N.Folk kick)	1-0:34
Panthers	E.Pineiro 50 yd. Field Goal	2-8:51
Titans	D.Henry 10 yd run (N.Folk kick)	2-2:27
Titans	N.Folk 53 yd. Field Goal	2-0:00
Panthers	C.Hubbard 5 yd. run (E.Pineiro kick)	3-8:06

Missed FGs: None Attendance: 62,493 Time of Game: 3:01

Weather: 51°, Cloudy, Humidity 82%, Wind SW 13 mph

Referee: Ronald Torbert



TEAM STATISTICS

	Panthers	Titans
TOTAL FIRST DOWNS	19	15
THIRD DOWN EFFICIENCY	6-16-37.5%	2-11-18.2%
FOURTH DOWN EFFICIENCY	2-3-66.7%	1-1-100.0%
TOTAL NET YARDS	258	264
Plays - Avg.	67-3.9	53-5.0
NET YARDS RUSHING	96	80
Rushes - Avg.	32-3.0	24-3.3
NET YARDS PASSING	162	184
Sacks - Yards Lost	4-32	1-1
PASS ATT-COMP-INT	31-18-0	28-18-0
PUNTS - Avg.	6-47.0	7-53.7
Net Punting Average	41.0	46.7
PUNT RETURNS - Yards	2-9	2-16
KICKOFF RETURNS - Yards	3-71	3-75
INTERCEPTIONS - Yards	0-0	0-0
PENALTIES Number and Yards	4-35	8-53
FUMBLES Number and Lost	1-1	0-0
TOUCHDOWNS	1	2
EXTRA POINTS Made-Attempts	1-1	2-2
RED ZONE EFFICIENCY	1-1-100%	2-2-100%
GOAL TO GO EFFICIENCY	0-0-0%	1-1-100%
SAFETIES	0	0
GIVEAWAYS	1	0
TAKEAWAYS	0	1
TIME OF POSSESSION	33:49	26:11

PANTHERS STARTER	RS		TITAN	TITANS STARTERS					
OFFENSE	DEFENS	OFFE	OFFENSE			DEFENSE			
WR 15 J.Mingo	DE 96	D.Williams	WR 1	11	C.Moore	DT	93	T.Tart	
LT 79 I.Ekwonu	DT 99	S.Tuttle	WR 1	15	N.Westbrook-likhin	eDT	98	J.Simmons	
LG 62 C.Zavala	DE 95	Der.Brown	LT 7	79	J.Duncan	DE	96	D.Autry	
C 56 B.Bozeman	OLB 0	B.Burns	LG 7	77	P.Skoronski	DE	69	T.McLendon	
RG 64 B.Toth	OLB 98	M.Haynes	C 5	55	A.Brewer	OLB	58	H.Landry	
RT 72 T.Moton	LB 49	F.Luvu	RG 6	60	D.Brunskill	LB	2	A.Al-Shaair	
TE 80 I.Thomas	LB 54	K.Grugier-Hill	RT 7	75	D.Radunz	LB	50	J.Gibbens	
TE 82 T.Tremble	CB 26	D.Jackson	RB 2	22	D.Henry	CB	26	K.Fulton	
WR 19 A.Thielen	DB 20	D.Long	WR 1	10	D.Hopkins	CB	0	S.Murphy-Bunting	
QB 9 B.Young	S 25	X.Woods	TE 8	38	T.Wesco	S	35	K.Wallace	
RB 30 C.Hubbard	S 24	V.Bell	QB 8	3	W.Levis	S	37	A.Hooker	

Rushing	Att	Yds	Ava	Lq	TD
C.Hubbard	14	45	3.2	15	1
M.Sanders	15	28	1.9	15	0
B.Young	3	23	7.7	11	0
Total	32	96	3.0	15	1

PANTHERS INDIVIDUAL STATISTICS

Passing	Att	Cmp	Yds	TD	Lg	IN	F
B.Young	31	18	194	0	25	0	76.
Total	31	18	194	0	25	0	76.

Receiving	No	Yds	Avg	Lg	TD
C.Hubbard	5	47	9.4	25	0
J.Mingo	4	60	15.0	24	0
D.Chark	3	34	11.3	19	0
I.Smith-Marsette	1	14	14.0	14	0
S.Sullivan	1	13	13.0	13	0
I.Thomas	1	9	9.0	9	0
L.Shenault	1	8	8.0	8	0
T.Tremble	1	7	7.0	7	0
A.Thielen	1	2	2.0	2	0
Total	18	194	10.8	25	0
Interceptions	No	Yds	Avg	Lg	TD

Leading Tacklers (Press Box Totals)

D.Long 7-5-2; K.Grugier-Hill 5-3-2; Der.Brown 5-2-3

Sacks: B.Burns 1 FF: None FR: None

None

TITANS INDIVIDUAL STATISTICS

Rushing	Att	Yds	Avg	Lg	TD
D.Henry	18	76	4.2	18	2
T.Spears	2	6	3.0	8	0
C.Moore	1	1	1.0	1	0
W.Levis	3	-3	-1.0	-1	0
Total	24	80	3.3	18	2

Passing	Att	Cmp	Yds	TD	Lg	IN	Rt
W.Levis	28	18	185	0	25	0	83.2
Total	28	18	185	0	25	0	83.2

Receiving	No	Yds	Avg	Lg	TD
C.Okonkwo	4	45	11.3	25	0
N.Westbrook-Ikhine	4	41	10.3	18	0
D.Hopkins	3	49	16.3	19	0
C.Moore	3	41	13.7	22	0
J.Whyle	1	11	11.0	11	0
T.Spears	1	1	1.0	1	0
D.Henry	1	0	0.0	0	0
K.Philips	1	-3	-3.0	-3	0
Total	18	185	10.3	25	0

Leading Tacklers (Press Box Totals)

Interceptions No Yds Avg

A.Hooker 10-8-2; K.Wallace 8-7-1; A.Al-Shaair 8-6-2

Sacks: D.Autry 2; A.Key 1; J.Simmons 1

FF: A.Key 1 FR: J.Simmons 1

None

TITANS-COLTS: GAME SUMMARY



Week 13: Titans 28, Colts 31 Sunday, Dec. 3, 2023 • 12:00 p.m. CST • Nissan Stadium



In Week 13 of the 2023 season, the Titans hosted division rival Indianapolis Colts and lost in overtime by a score of 31-28.

The Titans scored on the opening possession, stringing together a four-play, 64yard drive highlighted by a 39-yard completion from QB Will Levis to TE Chig Okonkwo to bring the Titans to the Colts 22-yard line. Two plays later RB Derrick Henry busted through the left side for the 22-yard score for an early 7-0 lead.

The Colts answered on the following possession with a three-play, 56-yard touchdown drive just one minute later. WR Isaiah McKenzie returned the kickoff 36 yards to the Indianapolis 44-yard line. A taunting penalty by Tennessee put the Colts at the Tennessee 36-yard line when QB Gardner Minshew found WR Alec Pierce for the 36-yard touchdown to tie the game at 7-7 with 12:05 left in the first.

Later in the first as the Titans were facing third-and-10, Levis was stripped-sacked by DE Samson Ebukam and the fumble was recovered by S Julian Blackmon before he fumbled the ball and it was then recovered by Levis to give the Titans a fresh set of downs at their own 48-yard line. The Titans drove down to the Colts 10-yard line, but ultimately settled for a 24-yard field goal by K Nick Folk to take the 10-7 lead.

Tennessee's defense forced a three-and-out to start the second quarter and the offense took over at the 23-yard line after a 56-yard punt. Levis found WR DeAndre Hopkins twice on the drive for 45 yards to get to the Indianapolis five-yard line where Henry finished it off with the five-yard score to give the Titans a 17-7 lead.

Indianapolis responded with a 24-yard field goal by K Matt Gay on the following possession. Later in the second quarter as the Colts were on the Titans five-yard line, DL Denico Autry strip-sacked Minshew and the fumble was recovered by DB Elijah Molden. But the Colts defense forced a three-and-out and Indianapolis was able to end the quarter with a 46-yard Gay field goal to make it 17-13 going into the half.

The Colts opened the second half with a 19-play, 70-yard drive that took more than 10 minutes off the clock and culminated in a 23-yard field goal by Gay to make it a

The Colts were able to take the lead when P Ryan Stonehouse's punt was blocked by S Nick Cross and returned for a touchdown by LB Grant Stuard. On the two-point conversion attempt, S Amani Hooker picked off Minshew and returned it for two points for Tennessee to make it 22-19 Colts at the end of the third quarter.

The Colts stretched the lead to 25-19 after they were able to get to Stonehouse

before he could punt it and recover what was ruled a fumble at the Tennessee sevenyard line. The Titans defense held strong as Colts settled for another field goal.

The Titans tied the game on a three-yard touchdown pass from Levis to Hopkins to cap off an 11-play, 75-yard drive, but the extra point was missed and it was 25-25 with

The game then went into overtime. The Titans started with the ball and were forced to settle for 46-yard field goal. Indianapolis cashed in on the opportunity. A 55-yard connection from Minshew to Pierce put the Colts at the Titans four-yard line where Minshew ultimately found WR Michael Pittman Jr. for the game-winning touchdown.

		1	2	3	4	ОТ	Final			
Indianapolis		7	6	9	3	6	31			
Tennessee		10	7	2	6	3	28			
TEAM	SCO	RING PLA	ΑY				TIME			
Titans	D.He	nry 22 yd.	run (N.F	olk kick)			1-13:20			
Colts	A.Pie	erce 36 yd	. pass fro	m G.Min	shew (M.0	Gay kick)	1-12:05			
Titans	N.Fo	lk 24 yd. F	ield Goa	ıl			1-0:13			
Titans	D.He	nry 5 yd. i		2-10:22						
Colts	M.Ga	ay 23 yd. F	Field Goa	al			2-7:39			
Colts	M.Ga	ay 46 yd. F	Field Goa	al			2-0:04			
Colts	M.Ga	ay 23 yd. F	ield Goa	al			3-4:57			
Colts	G.St	uard 18 yo	l. return d	of blocked	d punt		3-0:19			
Titans	A.Ho	oker defe	nsive two	point co	nversion		3-0:19			
Colts	M.Ga	ay 28 yd. F	ield Goa	al			4-11:34			
Titans	D.Ho	pkins 3 yo	l. pass fr	om W.Lev	vis .		4-5:26			
Titans	N.Fo	lk 46 yd. F	ield Goa	ıl			5-4:19			
Colts		ttman 4 yc		5-2:31						
Missed F	Missed FGs: None									

Attendance: 62,641 Time of Game: 3:34

Weather: 53°, Partly Sunny, Humidity 77%, Wind W 13 mph

Referee: Craig Wrolstad



TEAM STATISTICS

	Colts	Titans
TOTAL FIRST DOWNS	19	25
THIRD DOWN EFFICIENCY	3-14-21.4%	6-17-35.3%
FOURTH DOWN EFFICIENCY	1-1-100.0%	0-1-0.0%
TOTAL NET YARDS	355	381
Plays - Avg.	68-5.2	81-4.7
NET YARDS RUSHING	55	177
Rushes - Avg.	23-2.4	42-4.2
NET YARDS PASSING	300	204
Sacks - Yards Lost	3-12	6-20
PASS ATT-COMP-INT	42-26-0	33-16-0
PUNTS - Avg.	5-51.2	7-42.7
Net Punting Average	44.0	36.3
PUNT RETURNS - Yards	3-25	4-36
KICKOFF RETURNS - Yards	1-36	2-40
INTERCEPTIONS - Yards	0-0	0-0
PENALTIES Number and Yards	4-29	9-74
FUMBLES Number and Lost	3-2	4-2
TOUCHDOWNS	3	3
EXTRA POINTS Made-Attempts	1-2	2-3
RED ZONE EFFICIENCY	1-5-20.0%	2-3-67.7%
GOAL TO GO EFFICIENCY	1-5-20.0%	2-3-67.7%
SAFETIES	0	0
GIVEAWAYS	2	2
TAKEAWAYS	2	2
TIME OF POSSESSION	29:03	38:26

COL	<u>TS S</u>	STARTERS				TI	AN	<u> 18 8</u>	STARTERS			
OFF	ENS	Ε	DEFE	NSE		OF	FE	NS	E	DEFE	NSE	
WR	14	A.Pierce	DE	52	S.Ebukam	WI	R 1	1	C.Moore	NT	93	T.Tart
LT	79	B.Raimann	DT	96	T.Bryan	WI	R 1	5	N.Westbrook-lkhir	eDT	98	J.Simmons
LG	56	Q.Nelson	DT	99	D.Buckner	LT	7	9	J.Duncan	DE	96	D.Autry
С	78	R.Kelly	DE	51	K.Paye	LG	7	7	P.Skoronski	OLB	49	A.Key
RG	75	W.Fries	WLB	45	E.Speed	С	5	5	A.Brewer	ILB	2	A.Al-Shaair
RT	72	B.Smith	MLB	44	Z.Franklin	RC	6	0	D.Brunskill	LB	50	J.Gibbens
TE	83	K.Granson	CB	39	D.Baker	RT	7	'5	D.Radunz	CB	21	R.McCreary
WR	6	I.McKenzie	CB	23	K.Moore	TE	8	35	C.Okonkwo	CB	26	K.Fulton
WR	11	M.Pittman	CB	40	J.Jones	WI	R 1	0	D.Hopkins	CB	0	S.Murphy-Bunting
QB	10	G.Minshew	FS	25	R.Thomas	QE	8	3	W.Levis	S	35	K.Wallace
RB	21	Z.Moss	SS	32	J.Blackmon	RE	2	22	D.Henry	S	37	A.Hooker
COLTS INDIVIDUAL STATISTICS						TITANS INDIVIDUAL STATISTICS						

Rushina

Total

COLTS INDIVIDUAL STATISTICS											
Rushing	Att	Yds	Avg	Lg	TD						
Z.Moss	19	51	2.7	5	0						
G.Minshew	3	2	0.7	4	0						
K.Granson	1	2	2.0	2	0						
Total	23	55	2.4	5	0						
Passing	Att Cm	p Yds	TD	Lg IN	Rt						
G.Minshew	42 2	26 312	2	55 01	00.5						
Total	42 2	26 312	2	55 01	00.5						
Danais dan m											
Keceivina	No	Yds	Ava	La	TD						
Receiving M.Pittman	No	<u>Yds</u> 105	Avg 9.5	<u>Lg</u> 14	<u>TD</u>						
M.Pittman	11	105	9.5	14	1						
M.Pittman A.Pierce	11 3	105 100	9.5 33.3	14 55	1 1						
M.Pittman A.Pierce K.Granson	11 3 3	105 100 72	9.5 33.3 24.0	14 55 46	1 1 0						
M.Pittman A.Pierce K.Granson J.Downs	11 3 3 3	105 100 72 14	9.5 33.3 24.0 4.7	14 55 46 9	1 1 0 0						
M.Pittman A.Pierce K.Granson J.Downs T.Goodson	11 3 3 3 2	105 100 72 14 11	9.5 33.3 24.0 4.7 5.5	14 55 46 9 7	1 1 0 0						
M.Pittman A.Pierce K.Granson J.Downs T.Goodson Z.Moss	11 3 3 3 2 2	105 100 72 14 11 6	9.5 33.3 24.0 4.7 5.5 3.0	14 55 46 9 7 5	1 1 0 0 0						

Leading Tacklers (Press Box Totals)

E.Speed 8-6-2; J.Jones 7-6-1; J.Blackmon 7-6-1; K.Moore 7-6-1; D.Odeyingbo 7-3-4

Sacks: S.Ebukam 2; K.Paye 2; J.Martin 1; D.Buckner 0.5; E.Johnson 0.5 FF: K.Payne 2; T.Brown 1; S.Ebukam 1 FR: J.Blackmon 1; S.Olubi 1

D Henry 102 4.9

Att

T.Spears		16	75	4.7		19	0
W.Levis		1	5	2.5		6	0
D.Hopkins		1	4	4.0		4	0
C.Okonkwo		1	2	2.0		2	0
R.Stonehouse		1	-11	-11.0		-11	0
Total		42	177	4.2		22	2
Passing	Att	Cmp	Yds	TD	Lg	IN	Rt
W.Levis	33	16	224	1	39	0	80.9

Yds

Ava

1 39 0 80.9

Lq TD

Receiving	No	Yds	Avg	Lg	TD
D.Hopkins	5	75	15.0	27	1
T.Spears	4	13	3.3	7	0
C.Okonkwo	3	62	20.7	39	0
N.Westbrook-Ikhine	e 1	28	28.0	28	0
D.Henry	1	18	18.0	18	0
J.Whyle	1	16	16.0	16	0
C.Moore	1	12	12.0	12	0
Total	16	224	14.0	39	1

16 224

None

Interceptions

Leading Tacklers (Press Box Totals)

No

J.Gibbens 13-9-4; A.Al-Shaair 12-8-4; H.Landry 8-4-4

Yds Avg

Sacks: A.Al-Shaair 1; D.Autry 1; H.Landry 0.5; A.Key 0.5

FF: D.Autry 1 FR: W.Levis 1; E.Molden 1

TITANS-DOLPHINS: GAME SUMMARY



Week 14: Titans 28, Dolphins 27 Monday, Dec. 11, 2023 • 8:15 p.m. EST • Hard Rock Stadium



In Week 14 of the 2023 season, the Titans traveled to Miami for a prime time matchup against the Dolphins and staged a thrilling comeback to win by a score of 28-27 in the final minutes.

After the Titans started the game going three and out, the Dolphins took over at their own 28yard line. QB Tua Tagovaila drove Miami down the field with four passes for 48 yards to four different receivers. On the Titans two-yard line, facing second-and-goal, DL Jaleel Johnson knocked the ball loose from Tagovailoa and DL TK McLendon Jr. recovered it at the seven-yard line. However, just three plays later, QB Will Levis was intercepted by DL Zach Sieler at the Titans' five-yard line and returned it for a touchdown for the Dolphins to take an early 7-0 lead.

In the second quarter, the Titans strung together a 14-play, 86-yard drive that culminated in a RB Derrick Henry one-yard touchdown run. The drive featured a 22-yard reception by WR Chris Moore as well as a unsportsmanlike conduct penalty on LB Bradley Chubb to set the Titans up at the Miami 12-yard line. Levis rushed it 11 yards before Henry found the end zone to tie the game.

The Dolphins then drove down to the Titans 30-yard line before being forced to try a field goal. DL Denico Autry blocked the attempt to keep the score tied at 7-7 with 1:51 left in the half.

After trading punts, the Titans started a drive at their own 21-yard line with 28 seconds remaining. The Titans drove 69 yards in six plays including two completions to WR DeAndre Hopkins for 22 yards and 45 yards to bring the Titans to the Dolphins 10-yard line. After two incompletions, K Nick Folk hit the 28-yard field goal as time expired in the first half to give the Titans their first lead of the game at 10-7.

Miami tied the game on the opening possession of the second half with an 11-play, 77-yard drive that ended with a 20-yard field goal from K Jason Sanders after Tennessee stopped Miami's offense at the two-yard line.

With 5:53 remaining in the third quarter, Titans drove 60 yards to the Dolphins five-yard line. Levis found WR Nick Westbrook-Ikhine for what originally was called a touchdown but was later overturned as the Titans settled for a 23-yard field goal by Folk to take the 13-10 lead.

Miami answered with a 31-yard field goal by Sanders to tie the game at 13-13 with 12:37 left in the fourth.

After a muffed punt by DB Eric Garror was recovered at the Tennessee seven-yard line, RB Raheem Mostert scored on a five-yard touchdown run to give the Dolphins a 20-13 lead.

On the very next play, Levis tried to pitch the ball to Henry but the ball fell free and was recovered by the Dolphins at the Titans 12-yard line. Mostert scored three plays later on a five-yard run to make it 27-13 with 4:34 remaining in the game.

The Titans responded with a touchdown less than two minutes later. Levis drove the team nine plays for 75 yards with six completions to four different receivers before finding Hopkins for the three-yard score. The Titans went for two and Levis found Westbrook-Ikhine in the end zone to make it 27-21 with 2:40 remaining in the game

The Tennessee defense forced a three and out to give the offense the ball back at their own 36yard line. Two completions for 52 yards later, the Titans were at the Miami 12-yard line. RB Tyjae Spears ran it six yards before Henry finished the drive off with his second touchdown of the day.

The Tennessee defense got one more stop after sacking Tagovailoa on fourth-and-two to seal the prime time road victory for the Titans.

SCORING

	1	2	3	4	Final
Tennessee	0	10	3	15	28
Miami	7	0	3	17	27

TEAM	SCORING PLAY	TIME
Dolphins	Z.Sieler 5 yd. interception return (J.Sanders kick)	1-8:25
Titans	D.Henry 1 yd. run (N.Folk kick)	2-6:53
Titans	N.Folk 28 yd. Field Goal	2-0:00
Dolphins	J.Sanders 20 yd. Field Goal	3-9:35
Titans	N.Folk 23 yd. Field Goal	3-0:09
Dolphins	J.Sanders 31 yd. Field Goal	4-12:37
Dolphins	R.Mostert 3 yd. run (J.Sanders kick)	4-5:34
Dolphins	R.Mostert 5 yd. run (J.Sanders kick)	4-4:34
Titans	D.Hopkins 3 yd. pass from W.Levis (W.Levis-N.Westbrook-Ikhine pass)	4-2:40
Titans	D.Henry 3 yd. run (N.Folk kick)	4-1:49

Missed FGs: J.Sanders 44B Attendance: 66,068 Time of Game: 3:28

Weather: 64°, Partly Cloudy, Humidity 73%, Wind N 9 mph

Referee: Adrian Hill



TEAM STATISTICS

	Titans	Dolphins
TOTAL FIRST DOWNS	22	20
THIRD DOWN EFFICIENCY	5-13-38.5%	4-13-30.8%
FOURTH DOWN EFFICIENCY	0-0-0.0%	0-1-0.0%
TOTAL NET YARDS	403	366
Plays - Avg.	68-5.9	69-5.3
NET YARDS RUSHING	83	158
Rushes - Avg.	29-2.9	31-5.1
NET YARDS PASSING	320	208
Sacks - Yards Lost	1-7	5-32
PASS ATT-COMP-INT	38-23-1	33-23-0
PUNTS - Avg.	5-48.8	5-47.0
Net Punting Average	44.8	41.0
PUNT RETURNS - Yards	4-30	0-0
KICKOFF RETURNS - Yards	1-23	4-99
INTERCEPTIONS - Yards	0-0	1-5
PENALTIES Number and Yards	9-59	7-61
FUMBLES Number and Lost	3-2	2-1
TOUCHDOWNS	3	3
EXTRA POINTS Made-Attempts	3-3	3-3
RED ZONE EFFICIENCY	3-5-60%	2-5-40%
GOAL TO GO EFFICIENCY	2-4-50%	1-4-25%
SAFETIES	0	0
GIVEAWAYS	3	1
TAKEAWAYS	1	3
TIME OF POSSESSION	27:36	32:24

<u>TIT/</u>	ANS	STARTERS				DOL	.PHI	NS STARTERS	3		
OFF	ENS	Ε	DEFE	NSE		OFF	ENS	E	DEFE	ENSE	
WR	10	D.Hopkins	DT	96	D.Autry	WR	10	T.Hill	DT	94	C.Wilkins
LT	79	J.Duncan	DT	93	T.Tart	TE	81	D.Smythe	DT	92	Z.Sieler
LG	77	P.Skoronski	DE	95	K.Peko	LT	70	K.Lamm	LB	43	A.Van Ginkel
C	55	A.Brewer	OLB	49	A.Key	LG	66	L.Cotton	LB	45	D.Riley
RG	60	D.Brunskill	ILB	2	A.Al-Shaair	С	58	C.Williams	LB	51	D.Long
RT	75	D.Radunz	ILB	50	J.Gibbens	RG	74	L.Eichenberg	LB	2	B.Chubb
TE	88	T.Wesco	CB	0	S.Murphy-Bunting	RT	73	A.Jackson	CB	25	X.Howard
WR	15	N.Westbrook-likhin	neCB	21	R.McCreary	WR	17	J.Waddle	CB	5	J.Ramsey
WR	16	T.Burks	CB	23	T.Avery	QB	1	T.Tagovailoa	CB	4	K.Kohou
QB	8	W.Levis	S	35	K.Wallace	FB	30	A.Ingold	S	29	B.Jones
RB	22	D.Henry	S	37	A.Hooker	RB	31	R.Mostert	S	21	D.Elliott

TITANS	INDIVIDUAL	STATISTICS

TITANS	INI	DIVID	UAL S	TATIS	TIC	S	
Rushing		Att	Yds	Avg		Lg	TD
D.Henry		17	34	2.0		6	2
T.Spears		7	29	4.1		8	0
W.Levis		4	15	3.8		11	0
T.Burks		1	5	5.0		5	0
Total		29	83	2.9		11	2
	•	_					
Passing	Att	Cmp			Lg	IN	Rt
W.Levis	38	23		1	45	1	86.2
Total	38	23	327	1	45	1	86.2
Receiving		No	Yds	Avg		Lg	TD
D.Hopkins		7	124	17.7		45	1
T.Spears		6	89	14.8		30	0
C.Okonkwo		5	46	9.2		16	0
N.Westbrook-Ikl	nine	2	28	14.0		23	0
C.Moore		1	22	22.0		22	0
D.Henry		1	17	17.0		17	0
T.Burks		1	1	1.0		1	0
1.Danto							
Total		23	327	14.2		45	1
		23 No	327 Yds	14.2 Avg		45 Lg	1 TD

Leading Tacklers (Press Box Totals) A.Al-Shaair 10-7-3; S.Murphy-Bunting K.Wallace 7-6-1; R.McCreary 7-5-2

Sacks: H.Landry 3; J.Johnson 1; A.Key 1;

FF: J Johnson 1 FR: T.McLendon 1

DOLPHINS INDIVIDUAL STATISTICS

Rushing		Att	Yds	Avg		Lg	TD
R.Mostert		21	96	4.6		15	2
D.Achane		7	47	6.7		15	0
T.Tagovailoa		3	15	5.0		8	0
Total		31	158	5.1		15	2
Passing	Att	Cmp	Yds	TD	Lg	IN	Rt
T Tagovailoa	22	23	240	Λ	25	Ω	00.5

i. ragovalioa	33	23	240	U	25	U	90.5
Total	33	23	240	0	25	0	90.5
Receiving	N	0	Yds	Avg		Lg	TD
J.Waddle		6	79	13.2		16	0
D.Achane		5	24	4.8		11	0
T.Hill		4	61	15.3		25	0
C.Wilson		2	30	15.0		22	0

Total	23	240	10.4	25	0
R.Mostert	1	4	4.0	4	0
A.Ingold	1	13	13.0	13	0
B.Berrios	2	13	6.5	7	0
D.Smythe	2	16	8.0	9	0
C.WIISON	2	30	15.0	22	U

Interceptions	No	Yds	Avg	Lg	TD
Z.Sieler	1	5	5.0	5	1
Total	1	5	5.0	5	1

Leading Tacklers (Press Box Totals)

D.Long 8-5-3; D.Elliott 8-4-4; B.Jones 7-5-2

Sacks: C.Wilkins 1 FF: B Jones 1 FR: B Chubb 1

TITANS-TEXANS: GAME SUMMARY



Week 15: Titans 16, Texans 19 Sunday, Dec. 17, 2023 • 12:00 p.m. CST • Nissan Stadium



In Week 15 of the 2023 season, the Titans hosted division rival Houston Texans and lost in overtime by a score of 19-16.

After forcing a three-and-out on defense on the opening possession, the Titans took over at their own 17-yard line and strung together an 11-play, 83-yard drive capped off by a one-yard touchdown run by **QB Will Levis.** The drive featured **RB Derrick Henry** converting a fourth-and-one as well as long completions of 37 yards to **WR Treylon Burks** and 33 yards to **WR Nick Westbrook-Ikhine** to give Tennessee an early 6-0 lead.

Early in the second quarter, **DB Elijah Molden** intercepted **QB Case Keenum** and returned it 44 yards for a touchdown. The pick-six made it 13-0 with 13:56 left in the second.

The Texans finally got on the board at the end of the half with a 13-play, 52-yard drive that culminated in a 23-yard **K Ka'imi Fairbairn** field goal to make it 13-3 as time expired in the first half. **RB Devin Singletary** rushed eight times for 58 yards on the drive including three yards on a fourth-and-one conversion.

Levis was intercepted by **CB Steven Nelson** on the Titans' opening possession of the second half and the Texans took over at their own 40-yard line. Houston was able to drive down to the Tennessee eight-yard line, but was forced to settle for another short field goal by Fairbairn, which made it 13-6 with 6:27 left in the third quarter.

After a three-and-out by the Titans, a third field goal by Fairbairn, this one from 53 yards, made it 13-9 with 2:42 left in the third.

Later in the fourth quarter, **K Nick Folk** extended the Titans lead with a 45-yard field goal with 7:28 left.

But the Texans drove 79 yards on 10 plays to score their first touchdown of the day and tie the score at 16 with 3:03 left in the game. The drive included three receptions by **TE Dalton Schultz** for 42 yards, a 20-yard pass interference call on Tennessee and a three-yard touchdown catch by **WR Noah Brown**.

Neither team were able to score again in regulation and the game headed to over-

Both teams were forced to punt after the quarterbacks were sacked multiple times on their first possessions of overtime.

Tennessee started driving with 4:15 left but a sack on Levis once again halted the drive and the Titans were forced to punt it back to the Texans.

Houston took over at their own 20-yard line and Keenum found Singletary for a 41-yard completion. Two more runs by Singletary put the Texans at the Titans 36-yard line. Fairbairn made the 54-yard field goal as time expired in overtime to win the game. The loss dropped the Titans to 5-9 and officially eliminated them from playoff contention.

SCORING	3							
	1	2	3	4	ОТ	Final		
Texans	0	3	6	7	3	19		
Tennesse	e 6	7	0	3	0	16		
TEAM	SCORING PLA	Υ				TIME		
Titans	W.Levis 1 yd. r	un (kick t	failed, wr))		1-7:09		
Titans	E.Molden 44 yo	d. interce	eption retu	ırn (N.Fol	k kick)	2-13:56		
Texans	K.Fairbairn 23	yd. Field	Goal			2-0:00		
Texans	K.Fairbairn 27	yd. Field	Goal			3-6:27		
Texans	K.Fairbairn 53	yd. Field	Goal			3-2:42		
Titans	N.Folk 45 yd. F	4-7:28						
Texans	N.Brown 3 yd. pass from C.Keenum (K.Fairbairn kick) 4-3:03							
Texans	K.Fairbairn 54	yd. Field	Goal	•	•	5-0:00		

Missed FGs: None Attendance: 66,219 Time of Game: 3:23

Weather: 48°, Cloudy, Humidity 77%, Wind NW 9 mph

Referee: Clete Blakeman



TEAM STATISTICS

	Texans	Titans
TOTAL FIRST DOWNS	21	14
THIRD DOWN EFFICIENCY	4-15-26.7% 5	-15-33.3%
FOURTH DOWN EFFICIENCY	1-1-100.0% 1	-1-100.0%
TOTAL NET YARDS	340	204
Plays - Avg.	72-4.7	63-3.2
NET YARDS RUSHING	148	66
Rushes - Avg.	32-4.6	30-2.2
NET YARDS PASSING	192	138
Sacks - Yards Lost	4-37	7-61
PASS ATT-COMP-INT	36-23-1	26-17-1
PUNTS - Avg.	6-46.7	8-45.3
Net Punting Average	43.8	38.6
PUNT RETURNS - Yards	2-33	4-17
KICKOFF RETURNS - Yards	3-71	1-19
INTERCEPTIONS - Yards	1-0	1-44
PENALTIES Number and Yards	8-67	5-50
FUMBLES Number and Lost	1-0	1-0
TOUCHDOWNS	1	2
EXTRA POINTS Made-Attempts	1-1	1-2
RED ZONE EFFICIENCY	1-3-33.3%	1-2-50.0%
GOAL TO GO EFFICIENCY	1-1-100.0% 1	-1-100.0%
SAFETIES	0	0
GIVEAWAYS	1	1
TAKEAWAYS	1	1
TIME OF POSSESSION	36:32	33:28

TEX	ANS	STARTERS				TITA	NS:	STARTERS			
OFF	ENS	Ε	DEF	ENSE		OFF	ENS	E	DEFE	NSE	
WR	85	N.Brown	DE	52	J.Greenard	WR	10	D.Hopkins	OLB	58	H.Landry
TE	9	B.Jordan	DT	96	M.Collins	TE	85	C.Okonkwo	DE	69	T.McLendon
LT	78	L.Tunsil	DT	98	S.Rankins	LT	79	J.Duncan	DL	97	Q.Bohanna
LG	70	J.Scruggs	DE	95	D.Barnett	LG	77	P.Skoronski	DT	94	J.Johnson
C	63	M.Delter	LB	48	C.Harris	С	55	A.Brewer	DL	96	D.Autry
RG	69	S.Mason	LB	6	D.Perryman	RG	60	D.Brunskill	ILB	2	A.Al-Shaair
RT	67	C.Heck	CB	24	D.Stingley	RT	75	D.Radunz	ILB	50	J.Gibbens
WR	2	R.Woods	CB	21	S.Nelson	WR	15	N/Westbrook-likhine	e CB	0	S.Murphy-Bunting
QB	18	C.Keenum	CB	25	D.King	WR	16	T.Burks	CB	21	R.McCreary
FB	47	A.Beck	S	1	J.Ward	QB	8	W.Levis	S	35	K.Wallace
RB	26	D.Singletary	S	5	J.Pitre	RB	22	D.Henry	S	37	A.Hooker

RB 26	D.Sin	gletary	S 5	5 J.	Pitre	
Т	EXANS	SINDIV	DUAL S	STATIS	STICS	
D h i	_	A 44	V-I-	A		TD
Rushing		Att	Yds	Avg	Lg	_TD
D.Single	,	26	121	4.7	19	0
D.Ogunb		1	17	17.0	17	0
X.Hutchi		1	5	5.0	5	0
D.Pierce		1	3	3.0	3	0
C.Keenu	m	2	1	0.5	1	0
S.Sims		1	1	1.0	1	0
Total		32	148	4.6	19	0
Passing		Att Cm	p Yds	TD	Lg IN	Rt
C.Keenu			23 229		41 1	79.5
Total		36 2	23 229	1	41 1	79.5
		30 2	.00			
Receivir	ng	No 2	Yds	Avg	Lg	TD
Receivir N.Brown		No	Yds 82	Avg 10.3	22	
Receivir N.Brown D.Schultz	z	No 8 4	Yds 82 58	Avg 10.3 14.5	22 19	TD 1 0
Receivir N.Brown D.Schultz D.Singlet	z ary	No	Yds 82	Avg 10.3	22	TD
Receivir N.Brown D.Schultz	z ary	No 8 4	Yds 82 58	Avg 10.3 14.5	22 19	TD 1 0
Receivir N.Brown D.Schultz D.Singlet	z tary	No 8 4 4	Yds 82 58 49	Avg 10.3 14.5 12.3	22 19 41	TD 1 0 0
Receivir N.Brown D.Schultz D.Singlet R.Woods	z ary	No 8 4 4 3	Yds 82 58 49 30	Avg 10.3 14.5 12.3 10.0	22 19 41 15	TD 1 0 0 0 0
Receivir N.Brown D.Schultz D.Singlet R.Woods B.Jordan	z ary	No 8 4 4 3 1	Yds 82 58 49 30 14	Avg 10.3 14.5 12.3 10.0 14.0	22 19 41 15 14	TD 1 0 0 0 0 0
Receivir N.Brown D.Schultz D.Singlet R.Woods B.Jordan J.Metchie	z ary	No 8 4 4 3 1 1	Yds 82 58 49 30 14	Avg 10.3 14.5 12.3 10.0 14.0 1.0	22 19 41 15 14	TD 1 0 0 0 0 0 0 0
Receivir N.Brown D.Schultz D.Singlet R.Woods B.Jordan J.Metchie S.Sims	z ary	No 8 4 4 3 1 1 1	82 58 49 30 14 1	Avg 10.3 14.5 12.3 10.0 14.0 1.0 0.0	22 19 41 15 14 1	TD 1 0 0 0 0 0 0 0 0
Receivir N.Brown D.Schultz D.Singlet R.Woods B.Jordan J.Metchie S.Sims A.Beck Total	z zary s	No 8 4 4 3 1 1 1 23	Yds 82 58 49 30 14 1 0 -5 229	Avg 10.3 14.5 12.3 10.0 14.0 1.0 0.0 -5.0 10.0	22 19 41 15 14 1 0 -5	TD 1 0 0 0 0 0 0 1
Receivir N.Brown D.Schultz D.Singlet R.Woods B.Jordan J.Metchie S.Sims A.Beck	z zary s e	No 8 4 4 3 1 1 1 1 1	Yds 82 58 49 30 14 1 0 -5	Avg 10.3 14.5 12.3 10.0 14.0 0.0 -5.0	22 19 41 15 14 1 0	TD 1 0 0 0 0 0 0 0 0 0 0

Leading	Tackiers (Press	DOX IO	ais)	
D.King 1	1-6-5; D.Pe	rryman	10-7-3;	C.Harris	8-7-1

Sacks: J.Greenard 2.5; M.Collins 1.5; D.Barnett 1; K.Davis 1; D.King 1

FF: J.Greenard 1 FR: None

Rushing	Att	Yds	Avg	Lg	TD
T.Spears	9	30	3.3	9	0
W.Levis	4	25	6.3	11	1
D.Henry	16	9	0.6	6	0
T.Burks	1	2	2.0	2	0
Total	30	66	2.2	11	1

TITANS INDIVIDUAL STATISTICS

Passing	Att	Cmp	Yds	TD	Lg	IN	Rt
W.Levis	26	17	199	0	37	1	72.4
Total	26	17	199	0	37	1	72.4

Receiving	No	Yds	Avg	Lg	TD
D.Henry	4	1	0.3	3	0
T.Burks	3	62	20.7	37	0
C.Moore	3	39	13.0	23	0
C.Okonkwo	3	36	12.0	22	0
D.Hopkins	2	21	10.5	17	0
N.Westbrook-Ikhine	1	33	33.0	33	0
T.Spears	1	7	7.0	7	0
Total	17	199	11.7	37	0

naihea	Tacklere	(Proce	Roy	Totals)	١

A.Al-Shaair 13-7-6; A.Hooker 8-8-0; J.Gibbens 8-3-5

Yds

Ava

44.0

Sacks: D.Autry 2; M.Davidson 1; T.Edmunds 1 FF: None

FR: None

Interceptions

E.Molden

TITANS-SEAHAWKS: GAME SUMMARY



Week 16: Titans 17, Seahawks 20 Sunday, Dec. 24, 2023 • 12:00 p.m. CST • Nissan Stadium



In Week 16 of the 2023 season, the Titans hosted the Seattle Seahawks for a Christmas Eve matchup and lost by a score of 17-20.

After a scoreless first quarter, the Titans took the 7-0 lead early in the second quarter on a 12-yard touchdown pass from RB Derrick Henry to TE Chig Okonkwo. The score capped off a six-play, 57-yard drive that featured a 13-yard completion from QB Ryan Tannehill to WR DeAndre Hopkins to put the Titans at the Seattle 12-yard line.

The Seahawks cut the lead to 7-3 with a 28-yard field by **K Jason Myers**. The drive featured a 24-yard run by **RB Kenneth Walker III** and a 26-yard completion from **QB Geno Smith** to **WR DK Metcalf**.

The Titans answered on their next possession with a 33-yard field goal from **K Nick Folk** to finish off a 12-play, 60-yard drive that saw Tannehill scramble for a 23-yard gain on third-and-11. Neither team scored again before halftime and the Titans went into the break with a 10-3 lead.

The Seahawks opened the third quarter with a 10-play, 46-yard drive that culminated in a 27-yard field goal from Myers to make it 10-6 with 9:53 left in the quarter. Seattle drove down to the Tennessee nine-yard line but **S Terrell Edmunds** broke up a Smith pass intended for Metcalf on third down to force the field goal.

Seattle took its first lead of the day on an 11-yard touchdown pass from Smith to Metcalf to make it 13-10 with 12:10 left in the fourth quarter.

The Titans answered on the following possession with a Henry two-yard touch-down, which capped off a 15-play, 75-yard drive that took almost nine minutes off the clock.

But the Seahawks got the ball back and scored on a five-yard touchdown pass from Smith to **TE Colby Parkinson** to make it 20-17 with 57 seconds left in the game. The drive included a third-and-14 conversion when Smith found **WR Jackson Smith-Njibga** for 18 yards and a pass interference penalty on the Titans that put the Seahawks at the Titans five-yard line.

Tennessee was unable to answer as Tannehill was sacked twice on the final drive

as the Titans fell to 5-10 on the season.

SCORING

	1	2	3	4	Final
Seattle	0	3	3	14	20
Tennessee	0	10	0	7	17

TIME	
2-14:14	
2-10:48	
2-3:18	
3-9:53	
4-12:10	
4-3:21	
4-0:57	
	2-14:14 2-10:48 2-3:18 3-9:53 4-12:10 4-3:21

Missed FGs: None Attendance: 60,181 Time of Game: 2:59

Weather: 64°, Cloudy, Humidity 70%, Wind SSE 13 mph



TEAM STATISTICS

	Seahawks	Litans
TOTAL FIRST DOWNS	21	23
THIRD DOWN EFFICIENCY	7-13-53.8% 6	3-12-50.0%
FOURTH DOWN EFFICIENCY	0-0-0.0% 1	1-1-100.0%
TOTAL NET YARDS	273	287
Plays - Avg.	59-4.6	64-4.5
NET YARDS RUSHING	58	162
Rushes - Avg.	20-2.9	31-5.2
NET YARDS PASSING	215	125
Sacks - Yards Lost	3-12	6-39
PASS ATT-COMP-INT	36-25-0	27-19-0
PUNTS - Avg.	3-44.7	3-39.0
Net Punting Average	41.0	39.0
PUNT RETURNS - Yards	0-0	1-11
KICKOFF RETURNS - Yards	3-74	1-26
INTERCEPTIONS - Yards	0-0	0-0
PENALTIES Number and Yards	6-47	10-97
FUMBLES Number and Lost	1-0	1-0
TOUCHDOWNS	2	2
EXTRA POINTS Made-Attempts	2-2	2-2
RED ZONE EFFICIENCY	2-4-50%	2-3-67%
GOAL TO GO EFFICIENCY	1-1-100%	1-1-100%
SAFETIES	0	0
GIVEAWAYS	0	0
TAKEAWAYS	0	0
TIME OF POSSESSION	26:09	33:51

SEA	HAV	VKS STARTE	RS			TIT/	NS:	STARTERS			
OFF	ENS	Ε	DEFE	NSE		OFF	ENS	E	DEFE	NSE	
WR	14	D.Metcalf	DE	99	L.Williams	OL	61	J.Ojukwu	DT	92	M.Davidson
TE	87	N.Fant	NT	90	Ja.Reed	LT	79	J.Duncan	DT	94	J.Johnson
LT	67	C.Cross	DE	55	D.Jones	LG	77	P.Skoronski	DL	96	D.Autry
LG	68	D.Lewis	OLB	53	B.Mafe	С	55	A.Brewer	OLB	49	A.Key
С	63	E.Brown	ILB	54	B.Wagner	RG	76	A.Rupcich	LB	2	A.Al-Shaair
RG	75	A.Bradford	ILB	56	J.Brooks	RT	75	D.Radunz	LB	41	O.Reese
RT	72	A.Lucas	LB	0	D.Bush	TE	85	C.Okonkwo	CB	21	R.McCreary
TE	89	W.Dissly	CB	30	M.Jackson	WR	16	T.Burks	CB	23	T.Avery
WR	16	T.Lockett	CB	27	T.Woolen	WR	10	D.Hopkins	DB	24	E.Molden
QB	7	G.Smith	S	6	Q.Diggs	QB	17	R.Tannehill	DB	33	E.Garror
RB	9	K.Walker	S	20	J.Love	RB	22	D.Henry	S	44	M.Brown

SEAHAWKS INDIVIDUAL STATISTICS

Rushing	Att	Yds	Avg	Lg	TD
K.Walker	16	54	3.4	24	0
D.Dallas	1	2	2.0	2	0
G.Smith	1	2	2.0	2	0
Z.Charbonnet	2	0	0.0	3	0
Total	20	58	2.9	24	0

Passing	Att	Cmp	Yds	TD	Lg	IN	Rt
G.Smith	36	25	227	2	26	0	104.7
Total	36	25	227	2	26	0	104.7
Receiving		No '	Yds	Ava		La	TD

Receiving	140	ius	Avy	Ly	טו
T.Lockett	8	81	10.1	21	0
J.Smith-Njigba	6	61	10.2	20	0
D.Metcalf	4	56	14.0	26	1
C.Parkinson	3	17	5.7	7	1
J.Bobo	1	8	8.0	8	0
W.Dissly	1	6	6.0	6	0
K.Walker	1	2	2.0	2	0
Z.Charbonnet	1	-4	-4.0	-4	0
Total	25	227	9.1	26	2
Interceptions	No	Yds	Avg	Lg	TD

Leading Tacklers (Press Box Totals)

B.Wagner 11-8-3; A.Burns 8-6-2

Sacks: B.Mafe 2; D.Jones 1; M.Edwards 1; Ja.Reed 1; B.Wagner 1 FF: Ja.Reed 1

FR: None

TITANS INDIVIDUAL STATISTICS

Rushing	Att	Yds	Avg	Lg	טו
D.Henry	19	88	4.6	12	1
T.Spears	9	40	4.4	11	0
R.Tannehill	2	37	18.5	23	0
T.Burks	1	-3	-3.0	-3	0
Total	31	162	5.2	23	1

Passing	Att	Cmp	Yds	TD	Lg	IN	Rt
R.Tannehill	26	18	152	0	17	0	84.1
D.Henry	1	1	12	1	12	0	156.2
Total	27	19	164	1	17	0	98.4

Receiving	No	Yds	Avg	Lg	TD
C.Okonkwo	6	63	10.5	17	1
T.Spears	5	27	5.4	13	0
T.Burks	2	25	12.5	13	0
D.Hopkins	2	20	10.0	13	0
D.Henry	1	11	11.0	11	0
C.Moore	1	9	9.0	9	0
M.Kinsey	1	6	6.0	6	0
C.Dowell	1	3	3.0	3	0
Total	19	164	8.6	17	1

<u>Interceptions</u> No Yds Avg Lg TD None

Leading Tacklers (Press Box Totals)

A.Al-Shaair 8-4-4; R.McCreary 7-5-2

Sacks: A.Key 1; H.Landry 1; D.Autry 0.5; T.Edmunds 0.5

FF: A.Key FR: None



TENNESSEETHANS MISCELLANEOUS STATISTICS

TENNESSEE TITANS RECORD WHEN																							
	20 W)23	20 W)22 L	20 W	21 L	20 W	20	20 W	19	20 W	18	20 W)17	20 W	16 L	20 W	15	20 W	14	10 W		TOTAL Pct.
Overall Record Home Away Neutral	5 4 1 0	10 3 6 1	7 3 4 0	10 5 5 0	12 7 5 0	5 2 3 0	11 5 6 0	5 3 2 0	9 4 5 0	7 4 3 0	9 6 3 0	7 2 4 1	9 6 3 0	7 2 5 0	9 5 4 0	7 3 4 0	3 1 2 0	13 7 6 0	2 1 1 0	14 7 7 0	76 42 34 0	85 38 45 2	0.472 0.525 0.430 0.000
By Month September October November December January	1 2 1 1 0	2 2 3 3 0	1 4 2 0 0	2 0 2 5 1	2 4 2 2 2	1 1 2 1 0	3 2 3 2 1	0 1 2 2 0	2 2 2 3 0	2 2 1 2 0	3 0 2 4 0	1 3 2 1 0	2 2 3 2 0	1 2 1 3 0	1 3 2 2 1	2 2 2 1 0	1 0 1 1 0	2 3 4 3 1	1 1 0 0 0	3 3 4 4 0	17 20 18 17 4	16 19 23 25 2	0.515 0.513 0.439 0.405 0.667
vs. AFC South East West North	3 0 1 1	7 4 0 0 3	5 3 0 2 0	7 3 1 2 1	8 5 2 1 0	4 1 2 0 1	8 5 1 1	4 1 0 0 3	7 3 0 3 1	5 3 1 1 0	5 3 2 0 0	7 3 2 1 1	8 5 0 0 3	4 1 1 1	6 2 1 2 1	6 4 0 2 0	1 1 0 0 0	11 5 4 1 1	2 1 0 1 0	10 5 1 0 4	53 28 7 11 7	65 30 12 8 15	0.449 0.483 0.368 0.579 0.318
vs. NFC South East North West	2 2 0 0 0	3 2 0 0 1	2 0 1 1 0	3 0 3 0 0	4 1 0 0 3	1 0 0 0 1	3 0 0 3 0	1 0 0 1 0	2 2 0 0 0	2 2 0 0 0	4 0 4 0 0	0 0 0 0	1 0 0 0 1	3 0 0 0 3	3 0 0 3 0	1 0 0 1 0	2 2 0 0 0	2 2 0 0 0	0 0 0 0	4 0 4 0 0	23 7 5 7 4	20 6 7 2 5	0.535 0.538 0.417 0.778 0.444
Playing Conditions On grass On synthetic grass Outdoors Indoors Day Night Temp. 85 or higher Temp. 32 or lower	1 4 5 0 4 1 0	4 6 9 1 9 1 1 0	5 2 6 1 6 1 0	8 2 10 0 6 4 0	8 4 11 1 9 3 0	3 2 5 0 5 0 0	8 3 9 2 9 2 0	4 1 5 0 3 2 0 1	6 3 7 2 9 0 0	7 0 7 0 6 1 1	7 2 9 0 7 2 1	4 3 5 2 5 2 1 0	8 1 9 0 8 1 1	6 1 6 1 6 1 1	8 1 8 1 8 1 1	5 2 5 2 7 0 1	2 1 2 1 3 0 0	9 4 11 2 12 1 0	2 0 2 0 2 0 0 0	11 3 14 0 12 2 0 1	55 21 68 8 65 11 3	61 24 77 8 71 14 5	0.474 0.467 0.469 0.500 0.478 0.440 0.375 0.500
In white jerseys In navy jerseys In light blue jerseys	2 2 1	5 4 1	3 2 2	5 4 1	4 5 3	3 2 0	7 3 1	1 2 2	4 3 2	5 1 1	5 3 1	4 2 1	2 6 1	4 1 2	3 4 2	6 1 0	1 2 0	6 6 1	2 0 0	13 1 0	33 30 13	52 24 9	0.388 0.556 0.591
Following a win Following a loss	0 5	5 4	5 2	2 7	8 4	3 1	6 4	4 1	4	4 3	6 3	3		3	3 6	5 1	-	3 10		2 12	37 35	34 45	0.521 0.438
Win coin toss Lose coin toss	1 4	5 5	2 5	6 4	7 5	2	2 9	3 2	6 3	3 4	4 5	0 7	4 5	4 3	6	5 2	2	5 8	2 0	10 4	36 40	43 42	0.456 0.488
Titans score on 1st drive Opp. scores on 1st drive Titans score first Opponent scores first	1 2 1 4	7 4 6 4	3 1 5 2	3 4 6 4	2 3 7 5	1 3 2 3	7 1 10 1	1 4 1 4	3 6 3 6	0 2 1 6	5 3 6 3	3 4 3 4	5 3 7 2	1 4 1 6	3 2 6 3	2 6 3 4	1 1 2 1	3 6 5 8	0 1 0 2	2 6 5 9	30 23 47 29	23 43 33 52	0.566 0.348 0.588 0.358
Lead after 1 quarter Tied after 1 quarter Trail after 1 quarter	2 1 2	4 1 5	5 2 0	3 4 3	6 2 4	2 0 3	7 2 2	1 0 4	2 5 2	1 3 3	7 0 2	2 0 5	5 3 1	0 2 5	6 1 2	1 0 6	2 0 1	2 3 8	0 1 1	5 1 8	42 17 17	21 14 50	0.667 0.548 0.254
Lead at half Tied at half Trail at half	4 0 1	5 0 5	6 0 1	3 2 5	8 0 4	2 0 3	8 1 2	1 0 4	5 3 1	1 0 6	4 2 3	0 0 7	6 1 2	1 1 5	7 0 2	1 0 6	2 0 1	2 1 10	2 0 0	5 1 8	52 7 17	21 5 59	0.712 0.583 0.224

	20	023	20)22	20	21	20	20	20	19	20	18	20	17	20	16	20	15	20	14	10	-YR.	TOTAL
	W	L	W	L	W	L	W	L	W	L	W	L	W	L	W	L	W	L	W	L	W	L	Pct.
Lead after 3 quarters	5	3	7	4	8	1	8	0	5	1	6	0	6	1	7	0	2	3	2	3	56	16	0.778
Tied after 3 quarters	0	0	0	2	1	0	1	0	2	1	0	0	1	2	0	0	0	0	0	0	5	5	0.500
Trail after 3 quarters	0	7	0	4	3	4	2	5	2	5	3	7	2	4	2	7	1	10	0	11	15	64	0.190
Outcome 7 points or less	4	6	5	6	6	2	7	2	3	3	4	3	6	4	6	3	2	6	1	4	44	39	0.530
Outcome 3 points or less	2	4	1	3	6	1	4	1	3 2	3 2	4 3	2	6 2	1	6 4	0	1	4	1	3	26	21	0.553
							-										-						
In Overtime	1	2	0	1	2	1	2	0	0	0	1	0	1	0	0	0	1	0	0	0	8	4	0.667
Score 20 or more points	4	1	4	2	12	1	10	3	9	3	7	1	7	2	6	3	3	3	1	4	63	23	0.733
Allow 20 or fewer points	2	5	6	5	7	1	4	0	6	4	7	2	7	2	5	1	1	4	2	2	47	26	0.644
							-	_									-						
Outgain opponent	4	3	0	1 0	7	3 0	7	1 0	4	4 0	6	1	5 0	1 0	5 0	3 0	3 0	4 0	1	3 0	44	24 0	0.647
Even yardage Out-rush opponent	0 3	0 3	6	8	0	4	0	2	0 8	3	0 5	0 1	_	1	8	4	_	4	0	2	0 60	0 32	0.000 0.652
Out-pass opponent	4	2	1	2	9	1	9	1	2	3	3	2	8 2	3	2	3	3 2	5	1	6	24	28	0.032
Out-pass opponent	7	_		_	1 5	•	1 7	•	, 2	J	3	_	-	3	1 -	3	1 -	5	'	U		20	0.402
+ Turnover Margin	1	1	3	4	8	1	7	1	5	3	4	1	4	0	5	2	2	1	2	1	41	15	0.732
Even turnover margin	3	4	2	2	2	0	3	1	3	0	5	0	4	3	2	1	0	5	0	3	24	19	0.558
- Turnover margin	1	5	2	4	2	4	1	3	1	4	0	6	1	4	2	4	1	7	0	10	11	51	0.177
Titans 300+ yards	4	3	4	5	8	4	10	2	7	4	6	3	l 5	1	l 7	6	3	3	I 1	9	55	43	0.561
Titans –300 yards	1	7	3	5	4	1	1	3	2	3	6 3	4	5 4	4 3	7 2	1	0	10	1	5	21	42	0.333
				_				- 1	1 -						. –					_			
Titans 30+ rushes	3	3	4	2	8	3	10	1	5	0	6 3	1	6 3	0	5 4	1	2	1	1	1	50	13	0.794
Titans –30 rushes	2	7	3	8	4	2	1	4	4	7	3	6	3	7	4	6	1	12	1	13	26	72	0.265
Time of poss. 30:00 +	3	5	4	3	9	4	l 7	0	Ιı	2	6	2	6	1	7	4	3	6	I 1	4	47	31	0.603
Time of poss. – 30:00	2	5	3	7	3	1	4	5	8	5	3	5	3	6	2	3	0	7	1	10	29	54	0.349
							_		_														
Have 100-yard rusher	2	1	4	5	5	3	8	2	6	0	2	0	3	0	3	2	1	0	0	0	34	13	0.723
(D. Foreman)	-	-	-	-	1	2	0	0	-	-	-	-	-	-	-	-	-	-	-	-	1	2	0.333
(D. Henry)	2	1	4	5 0	4	1	8	2	6	0	2	0	2	0	0	0	-	-	-	-	28	9	0.757
(D. Hilliard) (M. Mariota)	-	-	0	- -	0	1 -	-	-	0	0	0	0	0	0	0	0	1	0	-	-	0	1 0	0.000 1.000
(D. Murray	_	_	-	_	_	_	_	-	-	-	-	-	1	0	3	2	<u>'</u>	-		_	4	2	0.667
Have 100-yard receiver	2	1	2	0	5	1	8	3	4	1	3	1	0	1	4	1	2	2	0	4	30	_ 15	0.667
(A. Brown)	-	-	-	-	3	0	3	1	4	1	-	-	-	-	-	-	-	-	-	-	10	2	0.833
(T. Burks)	0	0	1	0	-	-	-	-	-	-	-	-	-	-	-	-	-	-	-	-	1	0	1.000
(C. Davis)	-	-	-	-	-	-	3	2	0	0	2	0	0	0	-	-	-	-	-	-	5	2	0.714
(A. Firkser)	-	-	-	-	0	0	1	0	0	0	0	0	-	-	-	-	-	-	-	-	1	0	1.000
(D. Green-Beckham)	-	-	-	-	-	-	-	-	-	-	-	-	-	-	-	-	1	1	-	-	1	1	0.500
(D. Hopkins) (M. Johnson)	2	1	-	-	1	0	-	-	-	-	-	-	-	-	-	-	-	-	-	-	2	1 0	0.667 1.000
(J. Jones)	-	-	-	-	1	0	-	-	-	-		-	-	-	-	-	-	-		_	1	0	1.000
(R. Matthews)	_	_	_	_	-	-	_	_	-	_	0	0	0	1	2	1	_	_	_	_	2	2	0.500
(K. Raymond)	-	-	-	-	-	-	1	0	0	0	-	-	-	-	-	-	-	-	-	-	1	0	1.000
(T. Sharpe)	-	-	-	-	-	-	-	-	0	0	0	1	0	0	0	0	-	-	-	-	0	1	0.000
(T. Taylor)	-	-	-	-	-	-	-	-	-	-	1	0	0	0	-	-	-	-	-	-	1	0	1.000
(D. Walker)	-	-	-	-	-	-	-	-	0	0	0	0	0	0	1	0	0	1	0	2	1	3	0.250
(N. Washington)	-	-	-	-	-	-	-	-	-	-	-	-	-	-	-	-	-	-	0	1	0	1	0.000
(N. Westbrook-Ikhine)	0	0	1	0	0	1	0	0	-	-	-	-	-	-	1	0	1	0	0	1	1 2	1 1	0.500 0.667
(K. Wright) Have 300-yard passer	1	0	1	0	1	1	2	1	2	2	1	1	1	1	0	1	1	1	0	1	10	9	0.526
(W. Levis)	1	0	-	-		-	-	-	-	-		-	-	-	-	-		-	-	-	1	0	1.000
(M. Mariota)	-	-	-	-	-	-	-	-	0	1	1	1	1	1	0	1	1	1	-	-	3	5	0.375
(R. Tannehill)	0	0	1	0	1	1	2	1	2	1	-	-	-	-	-	-	-	-	-	-	6	3	0.667
(Z. Mettenberger)	-	-	-	-	-	-	-	-	-	-	-	-	-	-	-	-	0	0	0	1	0	1	0.000
Oppon. 100-yard rusher	0	2	0	1	1	0	2	1	0	2	1	2	0	1	0	1	0	3	0	7	4	20	0.167
Oppon. 100-yard receiver	1	5	2	6	3	1	5	2	5	3	3	3	2	4	5	4	2	5	1	6	29	39	0.426
Oppon. 300-yard passer	1	2	3	5	4	1	4	2	5	0	2	1	2	2	5	2	2	1	1	3	29	19	0.604

2023 TENNESSEE TITANS SUPERLATIVES

TITANS

LONGEST RUN FROM SCRIMMAGE:	63	by Derrick Henry vs. Baltimore, 10/15
LONGEST PASS COMPLETION:	70	by Ryan Tannehill to Treylon Burks vs. L.A. Chargers, 9/17
LONGEST PUNT RETURN:	21	by Mason Kinsey vs. Cincinnati, 10/1
LONGEST KICKOFF RETURN:	33	by Tyjae Spears vs. Carolina, 11/26
LONGEST INTERCEPTION RETURN:	44t	by Elijah Molden vs. Houston, 12/17
LONGEST PUNT:	74	by Ryan Stonehouse at Cleveland, 9/24
LONGEST FIELD GOAL:	53	Three times, last by Nick Folk vs. Carolina, 11/26
MOST RUSHING ATTEMPTS:	25	by Derrick Henry vs. L.A. Chargers, 9/17
MOST YARDS RUSHING:	122	by Derrick Henry vs. Cincinnati, 10/1
MOST PASSES ATTEMPTED:	39	Twice, last by Will Levis at Tampa Bay, 11/12
MOST YARDS PASSING:	327	by Will Levis at Miami, 12/11
MOST PASSES CAUGHT:	8	by DeAndre Hopkins at Indianapolis, 10/8
MOST YARDS ON RECEPTIONS:	140	by DeAndre Hopkins at Indianapolis, 10/8
MOST TOUCHDOWN DASSES.	1	by Will Levie ve Atlanta 10/20

MOST TOUCHDOWN PASSES: 4 by Will Levis vs. Atlanta, 10/29

MOST INTERCEPTIONS THROWN: 3 by Ryan Tannehill at New Orleans, 9/10

 Three times, last by Derrick Henry at Miami, 12/11
 by DeAndre Hopkins vs. Atlanta, 10/29 MOST RUSHING TOUCHDOWNS:

MOST TOUCHDOWN RECEPTIONS:

OPPONENTS

56t	by Zack Moss at Indianapolis, 10/8
55	by Gardner Minshew II to Alec Pierce vs. Indianapolis, 12/3
70	by Devin Duvernay vs. Baltimore, 10/15
36	by Isaiah McKenzie vs. Indianapolis, 12/3
28	by Antoine Winfield Jr. at Tampa Bay, 11/12
63	by Michael Dickson vs. Seattle, 12/24
54	by Ka'imi Fairbairn vs. Houston, 12/17
26	by Devin Singletary vs. Houston, 12/17
165	by Zack Moss at Indianapolis, 10/8
42	by Gardner Minshew II vs. Indianapolis, 12/3
312	by Gardner Minshew II vs. Indianapolis, 12/3
11	by Michael Pittman Jr. vs. Indianapolis, 12/3
143	by Mike Evans at Tampa Bay, 11/12
2	Six times, last by Geno Smith vs. Seattle, 12/24
1	Four times, last by Case Keenum vs. Houston, 12/17
2	Three times, last by Raheem Mostert at Miami, 12/11
2	Twice, last by Calvin Ridley at Jacksonville, 11/19
	55 70 36 28 63 54 26 165 42 312 11 143 2

TITANS HIGHS AND LOWS

	<u>HIGH</u>		<u>LOW</u>	
POINTS:	28	Three times, last at Miami, 12/11	3	at Cleveland, 9/24
FIRST DOWNS:	25	vs. Indianapolis, 12/3	6	at Cleveland, 9/24
NET RUSHING YARDS:	177	vs. Indianapolis, 12/3	26	at Cleveland, 9/24
NET PASSING YARDS:	320	at Miami, 12/11	68	at Cleveland, 9/24
TOTAL OFFENSE:	403	at Miami, 12/11	94	at Cleveland, 9/24
TOTAL PLAYS:	81	vs. Indianapolis, 12/3	38	at Jacksonville, 11/19
RUSHING ATTEMPTS:	42	vs. Indianapolis, 12/3	15	at Cleveland, 9/24
PASSING ATTEMPTS:	39	Twice, last at Tampa Bay, 11/12	17	at Jacksonville, 11/19
PASSES COMPLETED:	23	Twice, last at Miami, 12/11	12	vs. Baltimore, 10/15
PASSES HAD INT.:	3	at New Orleans, 9/10	0	Seven times, last vs. Seattle, 12/24
FUMBLES LOST:	2	Three times, last at Miami, 12/11	I 0	10 times, last vs. Seattle, 12/24
NUMBER OF PENALTIES:	10	vs. Seattle, 12/24	4	at Indianapolis, 10/8
YARDS PENALIZED:	97	vs. Seattle, 12/24	27	vs. Cincinnati, 10/1
TIME OF POSSESSION:	38:26	vs. Indianapolis, 12/3	21:31	at Cleveland, 9/24

OPPONENTS HIGHS AND LOWS

	<u>HIGH</u>		<u>LOW</u>	
POINTS:	34	at Jacksonville, 11/19	3	vs. Cincinnati, 10/1
FIRST DOWNS:	24	at Jacksonville, 11/19	14	vs. Cincinnati, 10/1
NET RUSHING YARDS:	193	at Indianapolis, 10/8	55	vs. Indianapolis, 12/3
NET PASSING YARDS:	300	vs. Indianapolis, 12/3	139	vs. Cincinnati, 10/1
TOTAL OFFENSE:	429	at Indianapolis, 10/8	211	vs. Cincinnati, 10/1
TOTAL PLAYS:	72	vs. Houston, 12/17	51	vs. Cincinnati, 10/1
RUSHING ATTEMPTS:	39	vs. Baltimore, 10/15	18	vs. Cincinnati, 10/1
PASSING ATTEMPTS:	42	vs. Indianapolis, 12/3	26	at Indianapolis, 10/8
PASSES COMPLETED:	27	Twice, last at Cleveland, 9/24	18	Twice, last vs. Carolina, 11/26
PASSES HAD INT.:	1	Four times, last vs. Hou., 12/17	0	11 times, last vs. Seattle, 12/24
FUMBLES LOST:	2	vs. Indianapolis, 12/3	0	Eight times, last vs. Seattle, 12/24
NUMBER OF PENALTIES:	10	at Pittsburgh, 10/2	3	vs. Atlanta, 10/29
YARDS PENALIZED:	88	vs. Baltimore, 10/15	15	vs. Atlanta, 10/29
TIME OF POSSESSION:	38:29	at Cleveland, 9/24	25:15	vs. Cincinnati, 10/1

LONGEST 2023 SCORING DRIVES

Most Plays:	Titans Opponent	16 19	at Indianapolis, 10/8, 75 yards, 8:31, FG vs. Indianapolis, 12/3, 70 yards, 10:03, FG
Most Yards:	Titans Opponent	91 96	vs. Carolina, 11/26, 15 plays, 9:36, TD vs. Seattle, 12/24, 10 plays, 6:33, TD
Most Time:	Titans Opponent	10:22 10:03	vs. Cincinnati, 10/1, 15 plays, 65 yards, FG vs. Indianapolis, 12/3, 19 plays, 70 yards, FG

TURNOVER ANALYSIS

PLUS-MINUS TURNOVER RATIO

	Takeaways	Turnovers	<u>Ratio</u>
1 st Half	10	6	+4
1 st quarter	5	4	+1
2 nd quarter	5	2	+3
2 nd Half	2	12	-10
3 rd quarter	2	4	-2
4 th quarter	0	8	-8
Overtime	0	0	0
Totals	12	18	-6

GAME-BY-GAME TURNOVER RATIO

Date	Opponent	Takeaways	Turnovers	Ratio	Result
9/10	at New Orleans	2	3	-1	L
9/17	vs. L.A. Chargers	s 0	0	0	W
9/24	at Cleveland	1	0	+1	L
10/1	vs. Cincinnati	1	1	0	W
10/8	at Indianapolis	0	1	-1	L
10/15	vs. Baltimore	1	2	-1	L
10/29	vs. Atlanta	1	1	0	W
11/2	at Pittsburgh	0	1	-1	L
11/12	at Tampa Bay	1	1	0	L
11/19	at Jacksonville	0	2	-2	L
11/26	vs. Carolina	1	0	+1	W
12/3	vs. Indianapolis	2	2	0	L
12/11	at Miami	1	3	-2	W
12/17	vs. Houston	1	1	0	L
12/24	vs. Seattle	0	0	0	L

FUMBLES

Player	Fumbles	Lost
Will Levis	6	3
Ryan Tannehill	4	0
Eric Garror	2	2
Kyle Philips	1	1
Ryan Stonehouse	1	1
Malik Willis	1	1
Chris Moore	1	0
Tyjae Spears	1	0
TOTALS	17	8
OPPONENTS	18	8

BIG PLAYS (30 OR MORE YARDS FROM SCRIMMAGE)

TITANS BIG PLAYS

1.	46	-yard pass from Ryan Tannehill to Derrick Henry at New Orleans, 9/10
2.	70	-yard pass from Ryan Tannehill to Treylon Burks vs. L.A. Chargers, 9/17
3.	49	-yard pass from Ryan Tannehill to Chris Moore vs. L.A. Chargers, 9/17
4.	33	-yard pass from Ryan Tannehill to Chris Moore at Cleveland, 9/24
5.	38	-yard pass from Ryan Tannehill to DeAndre Hopkins vs. Cincinnati, 10/1
6.	44	-yard pass from Ryan Tannehill to Chris Moore vs. Cincinnati, 10/1
7.	36	-yard pass from Ryan Tannehill to DeAndre Hopkins at Indianapolis, 10/8
8.	63	-yard run by Derrick Henry vs. Baltimore, 10/15
9.	48	-yard pass from Malik Willis to Tyjae Spears vs. Baltimore, 10/15
10.	47	-yard touchdown pass from Will Levis to DeAndre Hopkins vs. Atlanta, 10/29
11.	61	-yard touchdown pass from Will Levis to DeAndre Hopkins vs. Atlanta, 10/29
12.	33	-yard touchdown pass from Will Levis to Nick Westbrook-Ikhine vs. Atlanta, 10/29
13.	38	-yard run by Chris Moore at Jacksonville, 11/19
14.	43	-yard touchdown pass from Will Levis to DeAndre Hopkins at Jacksonville, 11/19
15.	49	-yard pass from Will Levis to Chris Moore at Jacksonville, 11/19
16.	39	-yard pass from Will Levis to Chig Okonkwo vs. Indianapolis, 12/3
17.	45	-yard pass from Will Levis to DeAndre Hopkins at Miami, 12/11
18.	30	-yard pass from Will Levis to Tyjae Spears at Miami, 12/11
19.	36	-yard pass from Will Levis to DeAndre Hopkins at Miami, 12/11
20.	37	-yard pass from Will Levis to Treylon Burks vs. Houston, 12/17
21.	33	-yard pass from Will Levis to Nick Westbrook-Ikhine vs. Houston, 12/17

OPPONENTS BIG PLAYS

1.	45	-yard pass from Derek Carr to Chris Olave at New Orleans, 9/10
2.	41	-yard pass from Derek Carr to Rashid Shaheed at New Orleans, 9/10
3.	42	-yard pass from Justin Herbert to Keenan Allen vs. L.A. Chargers, 9/17
4.	43	-yard touchdown pass from Deshaun Watson to Amari Cooper at Cleveland, 9/24
5.	56	-yard touchdown run by Zack Moss at Indianapolis, 10/8
6.	38	-yard pass from Anthony Richardson to Josh Downs at Indianapolis, 10/8
7.	32	-yard pass from Lamar Jackson to Odell Beckham Jr. vs. Baltimore, 10/15
8.	38	-yard pass from Lamar Jackson to Mark Andrews vs. Baltimore, 10/15
9.	52	-yard pass from Taylor Heinicke to KhaDarel Hodge vs. Atlanta, 10/29
10.	32	-yard pass from Kenny Pickett to Diontae Johnson at Pittsburgh, 10/2
11.	43	-yard touchdown pass from Baker Mayfield to Rachaad White at Tampa Bay, 11/12
12.	43	-yard pass from Baker Mayfield to Mike Evans at Tampa Bay, 11/12
	34	-yard pass from Trevor Lawrence to Calvin Ridley at Jacksonville, 11/19
14.	34	-yard pass from Trevor Lawrence to D'Ernest Johnson at Jacksonville, 11/19
15.	36	-yard touchdown pass from Gardner Minshew II to Alec Pierce vs. Indianapolis, 12/3
16.	46	-yard pass from Gardner Minshew II to Kylen Granson vs. Indianapolis, 12/3
17.	55	-yard pass from Gardner Minshew II to Alec Pierce vs. Indianapolis, 12/3
18.	41	-yard pass from Case Keenum to Devin Singletary vs. Houston, 12/17

INACTIVE PLAYERS

Date	Opponent	Inactive Players
9/10	at New Orleans	Avery, Dowell, Duncan, Levis, Murphy, Peevy, Radunz
9/17	vs. L.A. Chargers	Dowell, Fulton, Gipson, Hooker, Levis, Murphy, Skoronski
9/24	at Cleveland	Dowell, Duncan, Gipson, Levis, Murphy, Skoronski, Vildor
10/1	vs. Cincinnati	Burks, Duncan, Gifford, Levis, Molden, Skoronski
10/8	at Indianapolis	Burks, Duncan, Gifford, Levis, Murphy, Tart
10/15	vs. Baltimore	Burks, Duncan, Gifford, Levis, Molden, Murphy, Tart
10/29	vs. Atlanta	Dowell, Duncan, McCreary, Murphy, Tannehill, Weaver, Whyle
11/2	at Pittsburgh	Dowell, Hubbard, Johnson, McCreary, Murphy, Tannehill
11/12	at Tampa Bay	Brunskill, Burks, Dowell, Murphy, Murphy-Bunting, Tannehill, Weaver
11/19	at Jacksonville	Burks, Dillard, Gipson, Murphy, Murphy-Bunting, Throckmorton, Willis
11/26	vs. Carolina	Burks, Edmunds, Gipson, Murphy, Willis
12/3	vs. Indianapolis	Edmunds, Gipson, Murphy, Philips, Willis
12/11	at Miami	Brown, Fulton, Gipson, Murphy, Simmons, Whyle, Willis
12/17	vs. Houston	Brown, Gipson, Murphy, Philips, Simmons, Whyle, Willis
12/24	vs. Seattle	Brunskill, Levis, McLendon Jr., Murphy-Bunting, Philips, Wallace, Wesco

DRIVE ENGINEERING TITANS

		Drives			D	rives	Ended	By.				Points	Points/	Drive
QB	Game	Started	TD	FG	FGA	PNT	DWN	TRN	SAF	GM	HLF	Yield	Drive	Eff.
Tannehill	9/10 at NO	12	0	5	5	3	0	3	0	0	1	15	1.3	41.7%
	9/17 LAC	11	3	2	2	5	1	0	0	0	0	27	2.5	45.5%
	9/24 at CLE	9	0	1	1	7	0	0	0	0	1	3	0.3	11.1%
	10/1 CIN	9	3	2	2	2	0	1	0	1	0	27	3.0	55.6%
	10/8 at IND	8	1	3	3	1	1	1	0	0	1	16	2.0	50.0%
	10/15 BAL	8	1	2	2	4	0	1	0	0	0	13	1.6	37.5%
	12/24 SEA	8	2	1	1	3	0	0	0	1	1	17	2.1	37.5%
TA	NNEHILL TOTALS	65	10	16	16	25	2	6	0	2	4	118	1.8	40.0%
Willis	9/24 at CLE	1	0	0	0	0	0	0	0	1	0	0	0.0	0.0%
	10/15 BAL	2	0	1	1	1	0	0	0	0	0	3	1.5	50.0%
	WILLIS TOTALS	3	0	1	1	1	0	0	0	1	0	3	1.0	33.3%
Levis	10/29 ATL	14	4	0	0	8	0	1	0	1	0	28	2.0	28.6%
	11/2 at PIT	9	1	3	3	3	1	1	0	0	0	16	1.8	44.4%
	11/12 at TB	11	0	2	3	4	2	1	0	0	1	6	0.5	18.2%
	11/19 at JAX	9	2	0	0	4	0	1	0	1	1	14	1.6	22.2%
	11/26 CAR	11	2	1	1	7	0	0	0	1	0	17	1.5	27.3%
	12/3 IND	15	3	2	2	7	0	2	0	0	1	28	1.9	33.3%
	12/11 at MIA	13	3	2	2	5	0	2	0	1	0	28	2.2	38.5%
	12/17 HOU	11	1	1	1	8	0	1	0	0	0	9	8.0	18.2%
·	LEVIS TOTALS	93	16	11	12	46	3	9	0	4	3	146	1.6	29.0%
	TEAM TOTALS	161	26	28	29	72	5	15	0	7	7	267	1.7	33.5%

OPPONENTS

			Drives			D		Points	Points/	Drive					
QB	Gam	ne	Started	TD	FG	FGA	PNT	DWN	TRN	SAF	GM	HLF	Yield	Drive	Eff.
Carr	9/10 at	NO	12	1	3	3	5	0	2	0	1	0	16	1.3	33.3%
Herbert	9/17	LAC	11	2	3	3	6	0	0	0	0	0	24	2.2	45.5%
Watson/Thompson-Robinson	9/24 at	CLE	9	3	2	2	3	0	1	0	0	0	27	3.0	55.6%
Burrow	10/1	CIN	9	0	1	1	5	1	1	0	0	1	3	0.3	11.1%
Richardson/Minshew II	10/8 at	IND	8	2	3	3	1	1	0	0	1	0	23	2.9	62.5%
Jackson	10/15	BAL	12	1	6	6	3	0	1	0	1	0	24	2.0	58.3%
Ridder/Heinicke	10/29	ATL	14	2	3	3	6	1	1	0	0	1	23	1.6	35.7%
Pickett	11/2 at	PIT	9	2	2	2	4	0	0	0	1	0	20	2.2	44.4%
Mayfield/Trask	11/12 at	TB	11	2	2	2	5	0	1	0	1	0	20	1.8	36.4%
Lawrence/Beathard	11/19 at	JAX	9	4	2	2	2	1	0	0	0	0	34	3.8	66.7%
Young	11/26	CAR	10	1	1	1	6	1	1	0	0	0	10	1.0	20.0%
Minshew II	12/3	IND	13	2	4	4	5	0	1	0	0	1	25	1.9	46.2%
Tagovailoa	12/11 at	MIA	12	2	2	3	5	1	1	0	0	0	20	1.7	33.3%
Keenum	12/17	HOU	13	1	4	4	6	0	1	0	0	1	19	1.5	38.5%
Smith	12/24	SEA	7	2	2	2	3	0	0	0	0	0	20	2.9	57.1%
	12/31 at	HOU												-	-
	1/7	JAX												-	-
OPF	PONENTS	TOTALS	159	27	40	41	65	6	11	0	5	4	308	1.9	42.1%

THIRD DOWN EFFICIENCY

TITANS

	•	•				•		•		THI	RD D	OWN	AND						•				•	
			1	2		3		4		5		6	;	7		8		9		10-	F	ТОТ	AL	
Game		Made	Att.	Made	Att.	Made	Att.	Made	Att.	Made	Att.	Made	Att.	Made	Att.	Made	Att.	Made	Att.	Made	Att.	Made	Att.	PCT.
9/10 at	NO	0	0	1	1	0	0	0	0	0	2	0	2	0	1	0	0	0	2	1	4	2	12	16.7
9/17	LAC	0	0	3	3	0	0	3	5	0	1	0	0	0	1	0	0	0	1	0	2	6	13	46.2
9/24 at	CLE	0	0	1	1	0	1	0	1	0	1	0	0	0	0	0	1	0	0	1	7	2	12	16.7
10/1	CIN	2	2	1	2	0	1	1	1	2	2	0	0	2	2	0	1	0	0	0	2	8	13	61.5
10/8 at	IND	2	2	1	2	0	1	0	0	0	0	1	3	0	0	1	2	0	0	0	2	5	12	41.7
10/15	BAL	0	1	0	1	0	1	0	0	0	1	0	0	1	1	0	2	0	2	0	0	1	9	11.1
10/29	ATL	4	4	0	0	0	1	1	3	0	0	0	1	0	2	0	2	0	0	0	2	5	15	33.3
11/2 at	PIT	0	0	1	1	1	1	0	1	0	2	0	0	0	2	0	3	0	1	1	2	3	13	23.1
11/12 at	TB	1	1	2	2	0	0	2	2	0	0	0	1	0	0	1	1	0	1	0	7	6	15	40.0
11/19 at	JAX	0	0	0	1	1	1	0	0	0	1	0	0	1	4	0	0	0	0	0	0	2	7	28.6
11/26	CAR	1	1	0	0	1	1	0	2	0	1	0	0	0	0	0	1	0	1	0	4	2	11	18.2
12/3	IND	2	2	1	1	0	1	0	0	1	2	1	3	0	0	0	1	1	1	0	6	6	17	35.3
12/11 at	MIA	0	0	0	0	0	0	1	1	2	3	1	2	1	2	0	0	0	0	0	5	5	13	38.5
12/17	HOL	J 0	0	0	0	0	0	0	0	0	1	1	2	0	1	2	4	0	0	2	7	5	15	33.3
12/24	SEA	. 1	1	1	1	1	2	0	1	0	0	0	0	1	1	0	1	1	1	1	4	6	12	50.0
12/31 at	HOL	J																						
1/7	JAX	•																						
TO	TALS	13	14	12	16	4	11	8	17	5	17	4	14	6	17	4	19	2	10	6	54	64	189	33.9

Titans third down and 1 - 4: 37 58 63.8
Titans third down and 5 - 9: 21 77 27.3
Titans third down and 10+: 6 54 11.1

OPPONENTS

										THI	RD D	OWN	AND											
			1	2		3		4	.	5		6		7		8		9		10-	+	ТОТ	AL	
Game		Made	Att.	Made	Att.	Made	Att.	Made	Att.	Made	Att.	Made	Att.	Made	Att.	Made	Att.	Made	Att.	Made	Att.	Made	Att.	PCT.
9/10 at	: NO	1	2	0	0	1	1	1	1	1	1	1	1	1	3	0	1	0	1	1	5	7	16	43.8
9/17	LAC	0	1	1	1	0	3	0	2	0	0	0	1	0	3	1	1	0	1	0	1	2	14	14.3
9/24 at	CLE	2	3	0	1	0	2	1	2	1	1	1	1	0	0	0	2	1	1	0	0	6	13	46.2
10/1	CIN	0	0	0	0	1	2	0	2	1	1	0	1	0	1	0	0	0	0	0	2	2	9	22.2
10/8 at	IND	2	2	0	1	0	1	1	1	2	2	2	2	0	0	0	0	0	1	1	3	8	13	61.5
10/15	BAL	1	4	2	2	1	3	1	2	1	1	1	1	1	1	0	0	0	1	0	1	8	16	50.0
10/29	ATL	1	1	0	1	1	1	0	1	0	1	1	2	0	1	0	1	0	0	1	6	4	15	26.7
11/2 at	PIT	1	1	2	2	1	2	0	0	0	0	2	2	0	1	0	2	0	0	0	2	6	12	50.0
11/12 at	: TB	2	2	0	0	2	2	0	0	1	2	1	2	0	1	0	1	0	2	1	3	7	15	46.7
11/19 at	JAX	0	1	1	2	1	2	0	1	0	1	0	0	1	2	0	0	0	1	1	2	4	12	33.3
11/26	CAF	0	2	1	2	0	0	2	3	0	1	0	0	0	0	0	0	0	0	3	8	6	16	37.5
12/3	IND	1	4	0	0	0	0	0	0	0	4	0	3	0	0	2	3	0	0	0	0	3	14	21.4
12/11 at	MIA	2	2	1	2	0	2	0	1	0	0	1	3	0	2	0	0	0	0	0	1	4	13	30.8
12/17	HOL	J 0	1	0	0	1	3	0	1	0	0	0	1	0	0	1	1	0	1	2	7	4	15	26.7
12/24	SEA	. 1	1	0	0	1	1	1	2	1	1	2	2	0	0	0	1	0	0	1	5	7	13	53.8
12/31 at	HOL	J																						L
1/7	JAX																							
1	ΓΟΤΑΙ	S 14	27	8	14	10	25	7	19	8	16	12	22	3	15	4	13	1	9	11	46	78	206	37.9

 Opponents third down and 1 - 4:
 Made
 Att.
 Pct.

 Opponents third down and 5 - 9:
 28
 75
 37.3

 Opponents third down and 10+:
 11
 46
 23.9

	INSIDE THE	20 I	= ==	ICIE	NC)	Y							
Game Results	Total Succ. / Att.	l тр	FG	FGA	Int	Fum	Dwn	Gm	HIf	Punt	Total Points	Scoring Eff.	TD Eff.
9/10 at NO													
Titans: 3 3 3	3 / 3	0	3	3	0	0	0	0	0	0	9	100.0%	0.0%
Opponents: 3 3 7 Gm	3 / 4	1	2	2	0	0	0	1	0	0	13	75.0%	25.0%
9/17 LAC	4 / 4	_			_	0	0	0	0	0	0.4	400.00/	75.00/
Titans: 7 3 7 7 Opponents: 3 8 3 7 3	4 / 4 5 / 5	3	1 3	1 3	0	0	0	0	0	0	24 24	100.0% 100.0%	75.0% 40.0%
9/24 at CLE	3/3		3	3	U	U	U	0	U	U	24	100.0%	40.0%
Titans: 3 Hlf	1 / 2	0	1	1	0	0	0	0	1	0	3	50.0%	0.0%
Opponents: 7 7	2 / 2	2	0	0	0	Ō	Ö	0	0	0	14	100.0%	100.0%
10/1 CIN													
Titans: 7 7 3 Gm	3 / 4	2	1	1	0	0	0	1	0	0	17	75.0%	50.0%
Opponents: 3	1 / 1	0	1	1	0	0	0	0	0	0	3	100.0%	0.0%
10/8 at IND	0.4.4							_			40	75.00/	05.00/
Titans: 3 7 3 Dwn Opponents: 3 Dwn 7 3 3	3 / 4	1	2	2	0	0	1	0	0	0	13	75.0%	25.0%
Opponents: 3 Dwn 7 3 3 10/15 BAL	4 / 5	-	3	3	0	0	1	0	0	0	16	80.0%	20.0%
Titans: 3 3 7 3	4 / 4	1	3	3	0	0	0	0	0	0	16	100.0%	25.0%
Opponents: 3 3 8 3 3 3	6 / 6	1	5	5	0	0	0	0	0	0	23	100.0%	16.7%
10/29 ATL													, .
Titans: 7	1 / 1	1	0	0	0	0	0	0	0	0	7	100.0%	100.0%
Opponents: 3 7 7	3 / 3	2	1	1	0	0	0	0	0	0	17	100.0%	66.7%
11/2 at PIT													
Titans: 3 7 3 Int	3 / 4	1	2	2	1	0	0	0	0	0	13	75.0%	25.0%
Opponents: 7 3 3 7 11/12 at TB	4 / 4	2	2	2	0	0	0	0	0	0	20	100.0%	50.0%
Titans: 3 3	2 / 2	0	2	2	0	0	0	0	0	0	6	100.0%	0.0%
Opponents: 3 3	2 / 2	0	2	2	0	0	0	0	0	0	6	100.0%	0.0%
11/19 at JAX	2, 2	Ů							-			100.070	0.070
Titans: 7	1 / 1	1	0	0	0	0	0	0	0	0	7	100.0%	100.0%
Opponents: 7 3 3 7 7	5 / 5	3	2	2	0	0	0	0	0	0	27	100.0%	60.0%
11/26 CAR													
Titans: 7 7	2 / 2	2	0	0	0	0	0	0	0	0	14	100.0%	100.0%
Opponents: 7	1 / 1	1	0	0	0	0	0	0	0	0	7	100.0%	100.0%
12/3 IND	3 / 3	_	4	4	0	0	0	0	0	0	47	400.00/	66.7%
Titans: 3 7 7 Opponents: 3 Fum 3 3 6	4 / 5	2	1 3	1 3	0	1	0	0	0	0	17 15	100.0% 80.0%	20.0%
12/11 at MIA	4/3		3	3	U		0	0	U	- 0	13	00.076	20.076
Titans: 7 3 3 8 7	5 / 5	3	2	2	0	0	0	0	0	0	28	100.0%	60.0%
Opponents: Fum 3 3 7 7	4 / 5	2	2	2	0	1	0	0	0	0	20	80.0%	40.0%
12/17 HOU													
Titans: 6 3	2 / 2	1	1	1	0	0	0	0	0	0	9	100.0%	50.0%
Opponents: 3 3 7	3 / 3	1	2	2	0	0	0	0	0	0	13	100.0%	33.3%
12/24 SEA	2/2	_	4	4	^	0	0	0	0		47	400.007	CC 70/
Titans: 7 3 7 Opponents: 3 3 7 7	3 / 3 4 / 4	2	1 2	1 2	0	0	0 0	0	0	0	17 20	100.0% 100.0%	66.7% 50.0%
12/31 at HOU	4/4				U	U	U	U	U	U	20	100.0%	30.0%
Titans:	0 / 0	0	0	0	0	0	0	0	0	0	0	_	_
Opponents:	0 / 0	0	0	0	0	0	0	0	0	0	0	-	-
1/7 JAX							•	•					
Titans:	0 / 0	0	0	0	0	0	0	0	0	0	0	-	-
Opponents:	0 / 0	0	0	0	0	0	0	0	0	0	0		-
TOTALS						_		. –					
Titans:	40 / 44	20	20	20	1	0	1	1	1	0	200	90.9%	45.5%
Opponents:	51 / 55	21	30	30	0	2	1	1	0	0	238	92.7%	38.2%

Game	Results	Total Succ. / Att.	TD	FG	FGA	Int	Fum	Dwn	Gm	HIf	Punt	Total Points	Scoring Eff.	TD Eff.
9/10 at NO														
Titans:		0 / 0	0	0	0	0	0	0	0	0	0	0	-	
Opponents: Gm		0 / 1	0	0	0	0	0	0	1	0	0	0	0.0%	0.09
9/17 LAC Titans: 7 7		2 / 2	2	0	0	0	0	0	0	0	0	14	100.0%	100.0
Opponents: 3		1/1	0	1	1	0	0	0	0	0	0	3	100.0%	0.09
9/24 at CLE		171	-		<u> </u>	- 0	0	0	- 0		U	3	100.070	0.07
Titans:		0 / 0	0	0	0	0	0	0	0	0	0	0	-	_
Opponents: 7		1 / 1	1	0	0	0	0	0	0	0	0	7	100.0%	100.0
10/1 CIN														
Titans: 7		1 / 1	1	0	0	0	0	0	0	0	0	7	100.0%	100.0
Opponents: 3		1 / 1	0	1	1	0	0	0	0	0	0	3	100.0%	0.09
10/8 at IND														
Titans:		0 / 0	0	0	0	0	0	0	0	0	0	0	-	-
Opponents: 7		1 / 1	1	0	0	0	0	0	0	0	0	7	100.0%	100.0
10/15 BAL		0 / 0	_	0	0	_	0	0	0	•	0	0	400.00/	0.00
Titans: 3 3		2 / 2 2 / 2	0	2	2	0	0 0	0 0	0 0	0	0	6 6	100.0% 100.0%	0.0
Opponents: 3 3 10/29 ATL		2/2	U		2	U	U	U	U	U	U	ь	100.0%	0.0
Titans:		0 / 0	0	0	0	0	0	0	0	0	0	0	_	_
Opponents: 7		1 / 1	1	0	0	0	0	0	0	0	0	7	100.0%	100.
11/2 at PIT		.,.									Ŭ	•	100.070	
Titans: 7		1 / 1	1	0	0	0	0	0	0	0	0	7	100.0%	100.
Opponents: 7 3	7	3 / 3	2	1	1	0	0	0	0	0	0	17	100.0%	66.7
11/12 at TB														
Titans: 3 3		2 / 2	0	2	2	0	0	0	0	0	0	6	100.0%	0.0
Opponents: 3		1 / 1	0	1	1	0	0	0	0	0	0	3	100.0%	0.0
11/19 at JAX														
Titans: 7	_	1 / 1	1	0	0	0	0	0	0	0	0	7	100.0%	100.0
Opponents: 7 7	7	3 / 3	3	0	0	0	0	0	0	0	0	21	100.0%	100.
11/26 CAR Titans: 7		1 / 1	1	0	0	0	0	0	0	0	0	7	100.0%	100.0
Opponents:		0/0	0	0	0	0	0	0	0	0	0	0	100.0%	100.
12/3 IND		070	U	U	U	U	U	U	0	U	U	U		
Titans: 3 7	7	3 / 3	2	1	1	0	0	0	0	0	0	17	100.0%	66.7
Opponents: 3 Fun		4 / 5	1	3	3	0	1	0	0	0	0	15	80.0%	20.0
12/11 at MIA		., 0									Ŭ		00.070	
Titans: 7 3	3 8	4 / 4	2	2	2	0	0	0	0	0	0	21	100.0%	50.0
Opponents: Fum 3	3 7	3 / 3	1	2	2	0	0	0	0	0	0	13	100.0%	33.3
12/17 HOU														
Titans: 6		1 / 1	1	0	0	0	0	0	0	0	0	6	100.0%	100.
Opponents: 7		1 / 1	1	0	0	0	0	0	0	0	0	7	100.0%	100.
12/24 SEA														
Titans: 7		1 / 1	1	0	0	0	0	0	0	0	0	7	100.0%	100.0
Opponents: 7		1 / 1	1	0	0	0	0	0	0	0	0	7	100.0%	100.
12/31 at HOU Titans:		0 / 0	0	0	0	0	0	0	0	0	0	0		
Opponents:		0 / 0	0	0	0	0	0	0	0	0	0	0	-	-
1/7 JAX		0 / 0	U	U	U	U	U	U	U	U	U	U		
Titans:		0 / 0	0	0	0	0	0	0	0	0	0	0	_	_
Opponents:		0 / 0	0	0	0	Ö	0	0	0	Ö	0	0	-	-
TOTALS							-							
Titans:		19 / 19	12	7	7	0	0	0	0	0	0	105	100.0%	63.2
Opponents:		23 / 25	12	11	11	0	1	Ō	1	0	0	116	92.0%	48.0

	TAKEAWAYS & GIVEAWAYS										
TITANS TAKEAWAYS											
Game	Qtr	Scrim.	Player	Turnover	Caused by	Takeaway	at	Ret. Yds.	Results	Pts.	
9/10 at NO	1	TEN 35	R. Shaheed	Fumble	A. Hooker	A. Hooker	NO 24	0	Field Goal	3	
9/10 at NO	2	TEN 31	D. Carr	Interception		A. Hooker	TEN 12	10	Half	0	
9/24 at CLE	1	CLE 28	E. Moore	Fumble	S. Murphy-Bunting	S. Murphy-Bunting	CLE 22	5	Field Goal	3	
10/1 vs. CIN	3	TEN 37	J. Burrow	Fumble	T. Gipson	K. Byard	TEN 45	0	Punt	0	
10/15 vs. BAL	3	BAL 26	L. Jackson	Interception		S. Murphy-Bunting	BAL 35	10	Touchdown	7	
10/29 vs. ATL	2	ATL 40	D. Ridder	Fumble	J. Simmons	A. Al-Shaair	ATL 33	0	Touchdown	7	
11/12 at TB	1	TEN 42	B. Mayfield	Interception		R. McCreary	TEN -1	18	Punt	0	
11/26 vs. CAR	2	CAR 25	B. Young	Fumble	A. Key	J. Simmons	CAR 17	2	Touchdown	7	
12/3 vs. IND	1	TEN 40	J. Blackmon	Fumble		W.Levis	TEN 48	0	Field Goal	3	
12/3 vs. IND	2	TEN 5	G. Minshew II	Fumble	D. Autry	E. Molden	TEN 8	1	Punt	0	
12/11 at MIA	1	TEN 2	T. Tagovailoa	Fumble	J. Johnson	T. McLendon Jr.	TEN 7	0	Interception	0	
12/17 vs. HOU	2	HOU 40	C. Keenum	Interception		E. Molden	HOU 44	44	Touchdown	7	

Takeaway Season Totals:

Takeaways resulted in											
No.	TD	FG	FG Att.	Punt	Downs	Int.	Fum.	Saf.	Game	Half	Pts.
12	4	2	2	2	0	1	0	۸	0	1	27

TITANS GIVEAWAYS

Game	Qtr	Scrim.	Player	Turnover	Caused by	Takeaway	at	Ret. Yds.	Results	Pts.
9/10 at NO	2	TEN 30	R. Tannehill	Interception		M. Lattimore	NO 41	0	Punt	0
9/10 at NO	3	NO 47	R. Tannehill	Interception	 Yiadom 	M. Maye	NO 1	5	Field Goal	3
9/10 at NO	3	TEN 16	R. Tannehill	Interception		P. Adebo	TEN 33	0	Touchdown	7
10/1 vs. CIN	4	CIN 46	R. Tannehill	Interception		D. Hill	CIN 9	0	Downs	0
10/8 at IND	4	TEN 40	R. Tannehill	Interception		J. Blackmon	IND 42	10	Game	0
10/15 vs. BAL	2	TEN 46	K. Philips	Fumble		D. Phillips	TEN 11	0	Field Goal	3
10/15 vs. BAL	3	BAL 48	R. Tannehill	Interception		G. Stone	BAL 20	24	Field Goal	3
10/29 vs. ATL	1	TEN 37	M. Willis	Fumble		C. Campbell	TEN 28	0	Field Goal	3
11/2 at PIT	4	PIT 19	W. Levis	Interception		K. Alexander	PIT -1	0	Game	0
11/12 at TB	4	TEN 48	W. Levis	Interception		A. Winfield	TEN 42	28	Punt	0
11/19 at JAX	1	JAX 38	W. Levis	Fumble		F. Oluokun	JAX 43	0	Touchdown	7
11/19 at JAX	4	JAX 30	E. Garror	Fumble	R. Matiscik	R. Matiscik	TEN 36	0	Touchdown	7
12/3 vs. IND	1	TEN 40	W. Levis	Fumble	S. Ebukam	J. Blackmon	TEN 48	2	Fumble	0
12/3 vs. IND	4	TEN 22	R. Stonehouse	Fumble	T. Brown	S. Olubi	TEN 13	6	Field Goal	3
12/11 at MIA	1	TEN 6	W. Levis	Interception		Z. Sieler	TEN 5	5	Touchdown	7
12/11 at MIA	4	MIA 42	E. Garror	Fumble		E. Campbell	TEN 7	0	Touchdown	7
12/11 at MIA	4	TEN 25	W. Levis	Fumble		B. Chubb	TEN 12	0	Touchdown	7
12/17 vs. HOU	3	TEN 40	W. Levis	Interception		S. Nelson	HOU 40	0	Field Goal	3

Giveaway Season Totals:

Giveaways	resulted	ın	

No.	TD	FG	FG Att.	Punt	Downs	Int.	Fum.	Saf.	Game	Half	Pts.
18	6	6	6	2	1	0	1	0	2	0	60

FIRST DOWNS EARNED

Total first downs earned (parentheses indicates number earned on third or fourth down)

NAME	RUSHING	PASSING	RECEIVING	PENALTY	TOTAL
Will Levis	7 (5)	80 (22)			87 (27)
Derrick Henry	55 (11)	2 (1)	7 (1)		64 (13)
Ryan Tannehill	4 (1)	58 (21)			62 (22)
DeAndre Hopkins			43 (10)		43 (10)
Tyjae Spears	22 (9)		14 (11)		36 (20)
PENALTY				35 (15)	35 (15)
Chig Okonkwo	1 (1)		22 (6)		23 (7)
Nick Westbrook-Ikhine			18 (5)		18 (5)
Chris Moore	1		13 (6)		14 (6)
Josh Whyle			8 (3)		8 (3)
Kyle Philips			7 (2)		7 (2)
Treylon Burks			7		7 ()
Malik Willis	1	1 (1)			2 (1)
Jeffery Simmons			1		1 ()
Amani Hooker	1 (1)				1 (1)
Trevon Wesco			1 (1)		1 (1)
TITANS TOTALS	92 (28)	141 (45)	141 (45)	35 (15)	409 (133)

Note: One first down awarded to both passer and receiver on passes resulting in first down.

KICKOFF ANALYSIS										
	TITANS									
		No.		Opp.	Ret.	Ret.			Out of	Onside
FOLK	No.	In EZ	ТВ	Ret.	Yds.	Avg.	FC	Squib	Bounds	Rec. / Att.
9/10 at NO	6	2	1	5	110	22.0	0	0	0	0 / 0
9/17 LAC	5	4	4	1	24	24.0	0	0	0	0 / 0
9/24 at CLE	2	2	1	1	26	26.0	0	0	0	0 / 0
10/1 CIN	6	5	5	1	25	25.0	0	1	0	0 / 0
10/8 at IND	5	3	3	1	19	19.0	1	0	0	0 / 0
10/15 BAL	5	4	2	2	41	20.5	0	0	0	0 / 1
10/29 ATL	5	4	3	2	39	19.5	0	0	0	0 / 0
11/2 at PIT	4	3	2	2	42	21.0	0	0	0	0 / 0
11/12 at TB	3	3	3	0	0	-	0	0	0	0/0
11/19 at JAX	3	1	1	1	18	18.0	0	0	0	0 / 1
11/26 CAR	3	1	0	3	71	23.7	0	0	0	0 / 0
12/3 IND	6	5	5	1	36	36.0	0	0	0	0 / 0
12/11 at MIA	5	2	1	4	99	24.8	0	0	0	0 / 0
12/17 HOU	4	3	1	3	71	23.7	0	0	0	0 / 0
12/24 SEA	0	0	0	0	0	-	0	0	0	0 / 0
12/31 at HOU						-				1
1/7 JAX						-				1
FOLK TOTALS	62	42	32	27	621	23.0	1	1	0	0 / 2
		No.		Орр.	Ret.	Ret.			Out of	Onside
ZENTNER	No.	In EZ	ТВ	Ret.	Yds.	Avg.	FC	Squib	Bounds	Rec. / Att.
12/24 SEA	4	2	1	3	74	24.7	0	0	0	0 / 0
ZENTNER TOTALS	4	2	1	3	74	24.7	0	0	0	0 / 0
TEAM TOTALS	66	44	33	30	695	23.2	1	1	0	0 / 2

OPPONENTS

			No.		Titans	Ret.	Ret.			Out of	Onside
		No.	In EZ	ТВ	Ret.	Yds.	Avg.	FC	Squib	Bounds	Rec. / Att.
9/10 a	t NO	5	5	5	0	0	-	0	0	0	0/0
9/17	LAC	5	5	5	0	0	-	0	0	0	0/0
9/24 a	CLE	6	5	4	1	21	21.0	1	0	0	0/0
10/1	CIN	2	1	1	1	16	16.0	0	0	0	0/0
10/8 a	IND	6	4	4	1	12	12.0	1	0	0	0 / 0
10/15	BAL	7	6	6	0	0	-	1	0	0	0/0
10/29	ATL	6	5	5	1	13	13.0	0	1	0	0/0
11/2 a	PIT	5	1	1	2	46	23.0	2	0	0	0/0
11/12 a	t TB	5	4	4	0	0	-	1	0	0	0/0
11/19 a	t JAX	7	6	3	4	81	20.3	0	0	0	0/0
11/26	CAR	3	3	0	3	75	25.0	0	0	0	0/0
12/3	IND	8	4	4	2	40	20.0	2	0	0	0/0
12/11 a	MIA	6	5	5	1	23	23.0	0	0	0	0/0
12/17	HOU	5	3	3	1	19	19.0	1	0	0	0/0
12/24	SEA	5	1	0	1	26	26.0	4	0	0	0/0
12/31 a	t HOU						-				1
1/7	JAX						-				1
	TOTALS	81	58	50	18	372	20.7	13	1	0	0 / 0

INSTANT REPLAY ANALYSIS

CHALLENGES BY TITANS

Game	Qtr	Time	Dwn	Dist	Play	Review Result	Explanation
9/10 at NO	1	15:00	1	10	R. Shaheed fumble recovered by A. Hooker out of bounds	Reversed	A. Hooker fumble recovered inbounds at NO 24
9/10 at NO	2	7:45	3	10	D. Carr pass intended for M. Thomas defensed by A. Key	Upheld	No fumble forced by A. Key; arm going forward
9/17 vs. LAC					(none)	(none)	
9/24 at CLE					(none)		
10/1 vs. CIN					(none)		
10/8 at IND					(none)		
10/15 vs. BAL					(none)		
10/29 vs. ATL					(none)		
11/2 at PIT					(none)		
11/12 at TB	3	12:21	2	10	B. Mayfield 32-yard pass to T. Palmer to TEN 19	Reversed	B. Mayfield pass incomplete to T. Palmer
11/19 at JAX					(none)		
11/26 vs. CAR	2	10:16	4	3	B. Young 13-yard pass to S. Sullivan for first down	Upheld	S. Sullivan secured the catch
12/3 vs. IND					(none)		
12/11 at MIA					(none)		
12/17 vs. HOU					(none)		
12/24 vs. SEA	4	9:25	2	6	R. Tannehill incomplete pass to T. Burks	Reversed	R. Tannehill 13-yard pass to T. Burks

Total challenges by Titans: 5 Calls reversed: 3

CHALLENGES BY OPPONENTS

CHALLENGES BY	LENGES BY OFFONENTS										
Game	Qtr	Time	Dwn	Dist	Play	Review Result	Explanation				
9/10 at NO	2	7:59	1	10	D. Carr pass incomplete to R. Shaheed in end zone	Upheld	R. Shaheed didn't secure the ball inbounds				
9/17 vs. LAC	2	8:29	3	4	J. Herbert pass incomplete to J. Palmer in end zone	Upheld	J. Palmer didn't get both feet inbounds				
9/24 at CLE					(none)	(none)					
10/1 vs. CIN					(none)						
10/8 at IND					(none)						
10/15 vs. BAL					(none)						
10/29 vs. ATL					(none)	(none)					
11/2 at PIT					(none)						
11/12 at TB					(none)						
11/19 at JAX					(none)						
11/26 vs. CAR					(none)						
12/3 vs. IND					(none)						
12/11 at MIA	3	1:16	3	6	W. Levis 30-yard pass to T. Spears; fumbles out of bounds	Upheld	T. Spears secured the catch then fumbled out of bounds				
12/17 vs. HOU	1	8:10	3	10	W. Levis 33-yard pass to N. Westbrook-Ikhine	Upheld	N. Westbrook-Ikhine secured the catch				
12/17 vs. HOU	3	5:43	2	17	W. Levis 42-yard pass to D. Hopkins	Reversed	 D. Hopkins did not complete the catch 				
12/24 vs. SEA	1	9:14	3	11	G. Smith incomplete pass to J. Bobo Upheld J. Bobo did not secure		J. Bobo did not secure the catch				
12/24 vs. SEA	4	12:15	2	9	G. Smith incomplete pass to D. Metcalf in end zone	Reversed	G. Smith 11-yard touchdown pass to D. Metcalf				

Total challenges by Opponents: 7 Calls reversed:

CHALLENGES BY REVIEW ASSISTANT

Game	Qtr	Time	Dwn	Dist	Play	Review Result	Explanation			
9/10 at NO	2	1:06	2	2	C. Olave 7-yard reception to TEN 33 for first down	Upheld	C. Olave secured the catch along the sideline			
9/10 at NO	4	1:55	3	6	R. Shaheed 41-yard reception to TEN 26 for first down	Upheld	R. Shaheed got both feet inbounds along the sideline			
9/17 vs. LAC	5	7:31	3	2	D. Henry 2-yard run for first down	D. Henry 2-yard run for first down Upheld D. Her				
9/24 at CLE	2	1:00	1	10	R. Tannehill pass incomplete to D. Hopkins along sideline	Upheld	D. Hopkins didn't get both feet inbounds			
10/1 vs. CIN	2	15:00	1	5	J. Burrow sacked for 9-yard loss, fumble recovered by TEN	Reversed	J. Burrow incomplete pass, arm was going forward			
10/8 at IND					(none)					
10/15 vs. BAL					(none)					
10/29 vs. ATL	3	7:32	4	3	W. Levis 2-yard pass to T. Burks short of first down	Reversed	T. Burks 3-yard reception to ATL 39 for first down			
11/2 at PIT					(none)	(none)				
11/12 at TB	2	1:22	2	7	B. Mayfield fumble recovered by T. Wirfs at TEN 41	Upheld	B. Mayfield did fumble; TB ball at TEN 41			
11/19 at JAX					(none)					
11/26 vs. CAR					(none)					
12/3 vs. IND	4	1:13	1	10	W. Levis 9-yard pass to D. Hopkins	Reversed	Incomplete pass; D. Hopkins did not secure catch			
12/3 vs. IND	4	:44	1	10	W. Levis pass incomplete to D. Hopkins	Reversed	W. Levis sacked; fumble recovered by C. Okonkwo			
12/11 at MIA	2	:23	2	3	W. Levis 24-yard pass to D. Hopkins	Reversed	W. Levis 22-yard pass to D. Hopkins to 50			
12/11 at MIA	3	:15	3	5	W. Levis 5-yard touchdown pass to N. Westbrook-Ikhine	Reversed	N. Westbrook-Ikhine did not secure the catch			
12/11 at MIA	4	1:15	2	10	T. Tagovailoa 7-yard pass to D. Smythe	Upheld	D. Smythe secured the catch			
12/17 vs. HOU					(none)					
12/24 vs. SEA	4	1:49	2	10	G. Smith 12-yard pass to T. Lockett	Upheld	T. Lockett secure the catch along the sideline			
					,					

Total reviews by Assistant: 13 Calls reversed: 6



TENNESSEE TITANS LAST WEEKS PLAY-BY-PLAY

National Football League Game Summary

NFL Copyright © 2023 by The National Football League. All rights reserved. This summary and play-by-play is for the express purpose of assisting media in their coverage of the game; any other use of this material is prohibited without the written permission of the National Football League.

Date: Sunday, 12/24/2023 Start Time: 12:02 PM CST **Seattle Seahawks at Tennessee Titans**

at Nissan Stadium, Nashville, TN

Game Day Weather -

Temp: 64° F (17.8° C) Humidity: 70%, Wind: SSE 13 mph Game Weather: Cloudy Open Stadium on Field Turf

Outdoor Weather: Cloudy

Officials

Referee: Smith, Shawn (14) Umpire: Neale, Bryan (92) Down Judge: Bilbo, Jay (84) Line Judge: Seeman, Jeff (45) Field Judge: Prioleau, Dyrol (109) Side Judge: Reynard, Clay (18)

Back Judge: Paganelli, Dino (105) Replay Official: Wimmer, Mike (0)

Lineups

	Seattle Seahawks						Tennessee Titans						
	Offense			Defense				Offense			Defense		
WR	14 D.Metcalf	DE	99	L.Williams		OL	61	J.Ojukwu	DT	92	M.Davidson		
TE	87 N.Fant	NT	90	Ja.Reed		LT	79	J.Duncan	DT	94	J.Johnson		
LT	67 C.Cross	DE	55	D.Jones		LG	77	P.Skoronski	DL	96	D.Autry		
LG	68 D.Lewis	OLB	53	B.Mafe		С	55	A.Brewer	OLB	49	A.Key		
С	63 E.Brown	ILB	54	B.Wagner		RG	76	A.Rupcich	LB	2	A.Al-Shaair		
RG	75 A.Bradford	ILB	56	J.Brooks		RT	75	D.Radunz	LB	41	O.Reese		
RT	72 A.Lucas	LB	0	D.Bush		TE	85	C.Okonkwo	CB	21	R.McCreary		
TE	89 W.Dissly	СВ	30	M.Jackson		WR	16	T.Burks	CB	23	T.Avery		
WR	16 T.Lockett	СВ	27	T.Woolen		WR	10	D.Hopkins	DB	24	E.Molden		
QB	7 G.Smith	S	6	Q.Diggs		QB	17	R.Tannehill	DB	33	E.Garror		
RB	9 K.Walker	S	20	J.Love		RB	22	D.Henry	S	44	M.Brown		

Substitutions Substitutions

P 4 M.Dickson, K 5 J.Myers, CB/S 8 C.Bryant, WR 11 J.Smith-Njigba, WR 19 J.Bobo, CB 22 T.Brown, CB 23 A.Burns, RB 26 Z.Charbonnet, CB 28 K.Joseph, RB 31 D.Dallas, TE 38 B.Russell, S 39 T.Okada, LS 41 C.Stoll, FB/LB 44 N.Bellore, C 51 O.Oluwatimi, LB 52 D.Taylor, LB 58 D.Hall, LB 59 J.Rhattigan, T 70 J.Peters, T 78 S.Forsythe, WR 83 D.Young, TE 84 C.Parkinson, NT 93 Ca. Young, DE 97 M. Edwards

K 6 N.Folk, WR 11 C.Moore, WR 12 M.Kinsey, P 13 T.Zentner, WR 14 C.Dowell, RB 20 J.Ward, DB 28 S.Carter, DB 31 T.Gowan, RB 32 T.Spears, S 38 T.Edmunds, CB 40 A.Kendall, OLB 42 C.Murphy, LS 46 M.Cox, LB 47 J.Domann, OLB 51 T.Gipson, LB 54 G.Wallow, OLB 58 H.Landry, C/G 62 C.Levin, T 71 A.Dillard, OL 72 C.Throckmorton, TE 86 K.Rader, DL 91 K.Coburn, DL 97 Q.Bohanna, OLB 99 R.Weaver

Did Not Play -Did Not Play -

QB 2 D.Lock, RB 25 K.McIntosh QB 7 M.Willis, TE 81 J.Whyle

> Not Active Not Active

WR 1 D.Eskridge, CB 21 D.Witherspoon, S 33 J.Adams, LB 57 F.Clark, G 66 M.Curtis, T 79 R.O'Neal, DE 95 M.Adams

CB 0 S.Murphy-Bunting, QB 8 W.Levis, WR 18 K.Philips, S 35 K.Wallace, OL 60 D.Brunskill, DE 69 T.McLendon, TE 88 T.Wesco

	_ Field	Goals	(made (. &	missed)	_
--	---------	-------	---------	--	-----	---------	---

J.Myers	(28) (27	N.Folk			(33)				
		1	2	3	4	ОТ	Total		
VISITOR:	Seattle Seahawks	0	3	3	14	0	20		
HOME:	Tennessee Titans	0	10	0	7	0	17		

Scoring Plays

Team	Qtr	Time	Play Description (Extra Point) (Drive Info)	Visitor	Home
Titans	2	14:14	C.Okonkwo 12 yd. pass from D.Henry (N.Folk kick) (6-57, 3:10)	0	7
Seahawks	2	10:48	J.Myers 28 yd. Field Goal (7-60, 3:26)	3	7
Titans	2	3:18	N.Folk 33 yd. Field Goal (12-60, 7:30)	3	10
Seahawks	3	9:53	J.Myers 27 yd. Field Goal (10-46, 5:07)	6	10
Seahawks	4	12:10	D.Metcalf 11 yd. pass from G.Smith (J.Myers kick) (10-96, 6:33)	13	10
Titans	4	3:21	D.Henry 2 yd. run (N.Folk kick) (15-75, 8:49)	13	17
Seahawks	4	0:57	C.Parkinson 5 yd. pass from G.Smith (J.Myers kick) (14-75, 2:24)	20	17

Paid Attendance: 60,181 Time: 2:59

Seattle Seahawks vs Tennessee Titans 12/24/2023 at Nissan Stadium

Final Individual Statistics

Seattle Seahawks						Tennessee Titans											
RUSHING			ATT	YDS	AVG	LG	TD	RUSH	IING				ATT	YDS	AVG	LG	TD
K.Walker			16	54	3.4	24	0	D.Hen	ıry				19	88	4.6	12	1
D.Dallas			1	2	2.0	2	0	T.Spea	ars				9	40	4.4	11	0
G.Smith			1	2	2.0	2	0	R.Tan	nehill				2	37	18.5	23	0
Z.Charbonnet			2	0	0.0	3	0	T.Burk	S				1	-3	-3.0	-3	0
Total			20	58	2.9	24	0	Total					31	162	5.2	23	1
PASSING	ATT	СМР	YDS	SK/YD	TD L	G IN	RT	PASS	ING		ATT	СМР	YDS	SK/YD	TD I	G IN	RT
G.Smith	36	25	227	3/12	2 2	6 0	104.7	R.Tan	nehill		26	18	152	6/39	0	17 0	84.1
								D.Hen	ıry		1	1	12	0/0	1 1	.2 0	156.2
Total	36	25	227	3/12	2 2	6 0	104.7	Total			27	19	164	6/39	1	17 0	98.4
PASS RECEIVING		TAR	REC	YDS	AVG	LG	TD	PASS	RECE	IVING		TAR	REC	YDS	AVG	LG	TD
T.Lockett		11	8	81	10.1	21	0	C.Oko	nkwo			6	6	63	10.5	17	1
J.Smith-Njigba		7	6	61	10.2	20	0	T.Spea	ars			6	5	27	5.4	13	0
D.Metcalf		6	4	56	14.0	26	1	T.Burk	(S			3	2	25	12.5	13	0
C.Parkinson		4	3	17	5.7	7	1	D.Hop	kins			4	2	20	10.0	13	0
J.Bobo		3	1	8	8.0	8	0	D.Hen	ıry			1	1	11	11.0	11	0
W.Dissly		1	1	6	6.0	6	0	C.Moo	re			2	1	9	9.0	9	0
K.Walker		2	1	2	2.0	2	0	M.Kins	sey			1	1	6	6.0	6	0
Z.Charbonnet		2	1	-4	-4.0	-4	0	C.Dow	/ell			1	1	3	3.0	3	0
Total		36	25	227	9.1	26	2	Total				24	19	164	8.6	17	1
INTERCEPTIONS			NO	YDS	AVG	LG	TD	INTE	RCEP1	TIONS			NO	YDS	AVG	LG	TD
Total			0	0	0	0	0	Total					0	0	0	0	0
PUNTING	NO	YDS	AVG	NET	ТВ	IN20	LG	PUNT	ING		NO	YDS	AVG	NET	ТВ	IN20	LG
M.Dickson	3	134	44.7	41.0	0	2	63	T.Zen	tner		3	117	39.0	39.0	0	2	47
Total	3	134	44.7	41.0	0	2	63	Total			3	117	39.0	39.0	0	2	47
PUNT RETURNS		NO	YDS	AVG	FC	LG	TD	PUNT	RETU	JRNS		NO	YDS	AVG	FC	LG	TD
D.Dallas		0	0	0.0	2	0	0	M.Kins	sey			1	11	11.0	2	11	0
[DOWNED]		1	0	0.0	0	0	0										
Total		0	0	0.0	2	0	0	Total				1	11	11.0	2	11	0
KICKOFF RETURNS		NO	YDS	AVG	FC	LG	TD	KICK	OFF R	ETURNS		NO	YDS	AVG	FC	LG	TD
D.Dallas		3	74	24.7	0	30	0	C.Moo	re			1	26	26.0	3	26	0
[TOUCHBACK]		1	0	0.0	0	0	0	C.Levi	n			0	0	0.0	1	0	0
Total		3	74	24.7	0	30	0	Total				1	26	26.0	4	26	0
Seattle Seah	awks																
FUMBLES				FUM	LOST	0	WN-REC	YDS	TD	FORCED	OPP	-REC	YDS	TD	OUT-	BDS	
G.Smith				1	C		1	0	0	0		0	0	0		0	
Ja.Reed				0	C		0	0	0	1		0	0	0		0	
Total				1	C		1	0	0	1		0	0	0		0	
Tennessee T	itans																
FUMBLES				FUM	LOST	0	WN-REC	YDS	TD	FORCED	OPP	-REC	YDS	TD	OUT-	BDS	
R.Tannehill		_		1	C		1	0	0	0		0	0	0		0	
A.Key				0	C		0	0	0	1		0	0	0		0	
Total				1	C		1	0	0	1		0	0	0		0	

Seattle Seahawks vs Tennessee Titans 12/24/2023 at Nissan Stadium

Final Team Statistics

	Visitor	Home
TOTAL FIRST DOWNS	Seahawks 21	Titans 23
By Rushing	3	10
	14	10
By Passing	4	3
By Penalty THIRD DOWN EFFICIENCY	•	_
	7-13-53.8%	6-12-50.0%
FOURTH DOWN EFFICIENCY	0-0-0.0%	1-1-100.0%
TOTAL NET YARDS	273	287
Total Offensive Plays (inc. times thrown passing)	59	64
Average gain per offensive play	4.6	4.5
NET YARDS RUSHING	58	162
Total Rushing Plays	20	31
Average gain per rushing play	2.9	5.2
Tackles for a loss-number and yards	4-9	4-9
NET YARDS PASSING	215	125
Times thrown - yards lost attempting to pass	3-12	6-39
Gross yards passing	227	164
PASS ATTEMPTS-COMPLETIONS-HAD INTERCEPTED	36-25-0	27-19-0
Avg gain per pass play (inc.# thrown passing)	5.5	3.8
KICKOFFS Number-In End Zone-Touchbacks	5-1-0	4-2-1
PUNTS Number and Average	3-44.7	3-39.0
Had Blocked	0	0
FGs - PATs Had Blocked	0-0	0-0
Net Punting Average	41.0	39.0
TOTAL RETURN YARDAGE (Not Including Kickoffs)	0	11
No. and Yards Punt Returns	0-0	1-11
No. and Yards Kickoff Returns	3-74	1-26
No. and Yards Interception Returns	0-0	0-0
PENALTIES Number and Yards	6-47	10-97
FUMBLES Number and Lost	1-0	1-0
TOUCHDOWNS	2	2
Rushing	0	1
Passing	2	1
EXTRA POINTS Made-Attempts	2-2	2-2
Kicking Made-Attempts	2-2	2-2
FIELD GOALS Made-Attempts	2-2	1-1
RED ZONE EFFICIENCY	2-4-50%	2-3-67%
GOAL TO GO EFFICIENCY	1-1-100%	1-1-100%
SAFETIES	0	0
FINAL SCORE	20	17
TIME OF POSSESSION	26:09	33:51

Seattle Seahawks vs Tennessee Titans 12/24/2023 at Nissan Stadium

Ball Possession And Drive Chart

Seattle Seahawks

#	Time Recd	Time Lost		How Ball Obtained	Drive Began	# Play	Yds Gain	Yds Pen	Net Yds	1st Down	Last Scrm	How Given Up
1	13:00	9:02	3:58	Punt	SEA 38	8	15	5	20	2	TEN 42	Punt
2	4:35	2:24	2:11		SEA 6	3	-1	0	-1	0	SEA 5	Punt
3	14:14	10:48		Kickoff	SEA 30	7	60	0	60	2	* TEN 10	Field Goal
4	3:18	0:48	2:30	Kickoff	SEA 23	9	19	10	29	2	TEN 48	Punt
5	15:00	9:53		Kickoff	SEA 45	10	46	0	46	3	* TEN 9	Field Goal
6	3:43	12:10	6:33		SEA 4	10	81	15	96	6	* TEN 11	Touchdown
7	3:21	0:57	2:24	Kickoff	SEA 25	14	53	22	75	6	* TEN 5	Touchdown

(171) Average SEA 24

Tennessee	Titane

#	Time Recd	Time Lost		How Ball Obtained	Drive Began	# Play	Yds Gain	Yds Pen	Net Yds	1st Down	Last Scrm	How Given Up
1	15:00	13:00	2:00	Kickoff	TEN 25	3	-5	-5	-10	0	TEN 15	Punt
2	9:02	4:35		Punt	TEN 13	9	45	0	45	3	SEA 42	Punt
3	2:24	14:14		Punt	TEN 43	6	42	15	57	4	* SEA 12	Touchdown
4	10:48	3:18	7:30	Kickoff	TEN 25	12	65	-5	60	4	* SEA 15	Field Goal
5	0:48	0:00	0:48	Punt	TEN 6	5	23	0	23	1	TEN 34	End of Half
6	9:53	3:43		Kickoff	TEN 26	9	37	-5	32	2	SEA 42	Punt
7	12:10	3:21		Kickoff	TEN 25	15	62	13	75	7	* SEA 2	Touchdown
8	0:57	0:00	0:57	Kickoff	TEN 25	6	18	0	18	2	TEN 40	End of Game

(188) Average TEN 24

^{*} inside opponent's 20

Time of	Possession by Quarter	1st	2nd	3rd	4th	ОТ	Total
Visitor	Seattle Seahawks	6:09	5:56	8:50	5:14		26:09
Home	Tennessee Titans	8:51	9:04	6:10	9:46		33:51

Kickoff Drive No.-Start Average Seahawks: 4 - SEA 31 Titans: 5 - TEN 25

Seattle Seahawks vs Tennessee Titans 12/24/2023 at Nissan Stadium

Final Defensive Statistics

Seattle Seahawks			Re	egular	Defens	ive Pl	ays					S	Special '	Team	IS			Misc		
	TKL	AST	СОМВ	SK	/ YDS	TFL	Q	IN	PD	FF	FR	TKL	AST	FF	FR	BL	TKL	AST	FF	FR
B.Wagner	8	3	11	1	6	2	1	0	0	0	0	0	0	0	0	0	0	0	0	0
A.Burns	6	2	8	0	0	1	0	0	0	0	0	0	0	0	0	0	0	0	0	0
B.Mafe	5	1	6	2	9	2	4	0	0	0	0	0	0	0	0	0	0	0	0	0
D.Bush	5	1	6	0	0	1	0	0	0	0	0	0	0	0	0	0	0	0	0	0
L.Williams	3	2	5	0	0	1	0	0	0	0	0	0	0	0	0	0	0	0	0	0
Q.Diggs	2	3	5	0	0	0	0	0	1	0	0	0	0	0	0	0	0	0	0	0
T.Woolen	4	0	4	0	0	0	0	0	1	0	0	0	0	0	0	0	0	0	0	0
M.Jackson	3	1	4	0	0	0	0	0	0	0	0	0	0	0	0	0	0	0	0	0
C.Bryant	2	2	4	0	0	0	0	0	0	0	0	0	0	0	0	0	0	0	0	0
J.Love	3	0	3	0	0	0	0	0	1	0	0	0	0	0	0	0	0	0	0	0
D.Jones	2	1	3	1	10	1	2	0	0	0	0	0	0	0	0	0	0	0	0	0
M.Edwards	2	0	2	1	6	1	1	0	0	0	0	0	0	0	0	0	0	0	0	0
Ja.Reed	2	0	2	1	8	0	0	0	0	1	0	0	0	0	0	0	0	0	0	0
D.Hall	1	1	2	0	0	1	0	0	0	0	0	0	0	0	0	0	0	0	0	0
T.Brown	1	0	1	0	0	0	0	0	0	0	0	0	0	0	0	0	0	0	0	0
Ca.Young	0	1	1	0	0	0	0	0	0	0	0	0	0	0	0	0	0	0	0	0
B.Russell	0	0	0	0	0	0	0	0	0	0	0	1	0	0	0	0	0	0	0	0
K.Joseph	0	0	0	0	0	0	0	0	0	0	0	1	0	0	0	0	0	0	0	0
G.Smith	0	0	0	0	0	0	0	0	0	0	0	0	0	0	0	0	0	0	0	1
Total	49	18	67	6	39	10	8	0	3	1	0	2	0	0	0	0	0	0	0	1

TKL = Tackle AST = Assist COMB = Combined QH=QB Hit IN = Interception PD = Pass Defense FF = Forced Fumble FR = Fumble Recovery

Tennessee Titans			R	egular	Defens	ive Pla	ays					S	pecial '	Team	ıs			Misc		
	TKL	AST	СОМВ	SK	/ YDS	TFL	QН	IN	PD	FF	FR	TKL	AST	FF	FR	BL	TKL	AST	FF	FR
A.Al-Shaair	4	4	8	0	0	2	0	0	0	0	0	0	0	0	0	0	0	0	0	0
R.McCreary	5	2	7	0	0	0	0	0	0	0	0	0	0	0	0	0	0	0	0	0
T.Avery	5	1	6	0	0	0	0	0	0	0	0	0	0	0	0	0	0	0	0	0
E.Molden	3	3	6	0	0	0	0	0	0	0	0	0	0	0	0	0	0	0	0	0
A.Key	3	1	4	1	6	1	1	0	0	1	0	0	0	0	0	0	0	0	0	0
H.Landry	3	1	4	1	6	2	1	0	0	0	0	0	0	0	0	0	0	0	0	0
M.Brown	3	1	4	0	0	0	0	0	0	0	0	0	0	0	0	0	0	0	0	0
D.Autry	0	4	4	0.5	0	0	1	0	0	0	0	0	0	0	0	0	0	0	0	0
O.Reese	2	1	3	0	0	0	0	0	0	0	0	1	0	0	0	0	0	0	0	0
E.Garror	2	0	2	0	0	0	0	0	1	0	0	0	0	0	0	0	0	0	0	0
M.Davidson	1	1	2	0	0	1	0	0	0	0	0	0	0	0	0	0	0	0	0	0
G.Wallow	1	0	1	0	0	0	0	0	0	0	0	0	0	0	0	0	0	0	0	0
Q.Bohanna	1	0	1	0	0	0	0	0	0	0	0	0	0	0	0	0	0	0	0	0
T.Edmunds	0	1	1	0.5	0	0	1	0	1	0	0	0	0	0	0	0	0	0	0	0
K.Coburn	0	1	1	0	0	0	0	0	0	0	0	0	0	0	0	0	0	0	0	0
J.Johnson	0	1	1	0	0	0	0	0	0	0	0	0	0	0	0	0	0	0	0	0
J.Ward	0	0	0	0	0	0	0	0	0	0	0	1	0	0	0	0	0	0	0	0
C.Murphy	0	0	0	0	0	0	0	0	0	0	0	1	0	0	0	0	0	0	0	0
R.Tannehill	0	0	0	0	0	0	0	0	0	0	0	0	0	0	0	0	0	0	0	1
Total	33	22	55	3	12	6	4	0	2	1	0	3	0	0	0	0	0	0	0	1

Seattle Seahawks vs Tennessee Titans 12/24/2023 at Nissan Stadium

First Half Summary

PERIOD SCORES

TIME OF POSSESSION

		Scoring Plays	
Titans	0 10 = 10	Titans	17:55
Seahawks	$0 \ 3 = 3$	Seahawks	12:05

Team	Qtr	Time	Play Description (Extra Point) (Drive Info)	Visitor	Home
Titans	2	14:14	C.Okonkwo 12 yd. pass from D.Henry (N.Folk kick) (6-57, 3:10)	0	7
Seahawks	2	10:48	J.Myers 28 yd. Field Goal (7-60, 3:26)	3	7
Titans	2	3:18	N.Folk 33 yd. Field Goal (12-60, 7:30)	3	10

	Seattle Seahawks	Tennessee Titans
TOTAL FIRST DOWNS	6	12
First Downs Rushing-Passing-by Penalty	2 - 3 - 1	7 - 4 - 1
THIRD DOWN EFFICIENCY	2-7-28.6%	3-7-42.9%
TOTAL NET YARDS	93	170
Total Offensive Plays	26	34
NET YARDS RUSHING	30	113
NET YARDS PASSING	63	57
Gross Yards Passing	69	76
Times thrown-yards lost attempting to pass	2-6	3-19
Pass Attempts-Completions-Had Intercepted	16 - 10 - 0	16 - 10 - 0
Punts-Number and Average	3 - 44.7	2 - 41.5
Penalties-Number and Yards	2 - 20	4 - 30
Fumbles-Number and Lost	1 - 0	1 - 0
Red Zone Efficiency	0-1-0%	1-2-50%
Average Drive Start	SEA 24	TEN 22

	Se	eattle S	eahaw	ks						Te	nnesse	e Titar	ıs				
RUSHING			ATT	YDS	AVG	.	LG	TD	RUSHING			ATT	YDS	AVC	3	LG	TD
K.Walker			7	28	4.0)	24	0	D.Henry			8	58	7.:	3	12	0
D.Dallas			1	2	2.0)	2	0	R.Tannehill			2	37	18.	5	23	0
									T.Spears			4	21	5.	3	11	0
									T.Burks			1	-3	-3.0	0	-3	0
Total			8	30	3.8	3	24	0	Total			15	113	7.	5	23	0
PASSING	ATT	СМР	YDS	SK/YD	TD	LG	IN	RT	PASSING	ATT	СМР	YDS	SK/YD	TD	LG	IN	RT
G.Smith	16	10	69	2/6	0	26	0	72.1	R.Tannehill	15	9	64	3/19	0	14	0	69.9
									D.Henry	1	1	12	0/0	1	12	0	156.2
Total	16	10	69	2/6	0	26	0	72.1	Total	16	10	76	3/19	1	14	0	94.8
PASS RECEIVING		TAR	REC	YDS	AVG	ì	LG	TD	PASS RECEIVING		TAR	REC	YDS	AVO	G	LG	TD
T.Lockett		5	3	14	4.7	7	9	0	C.Okonkwo		5	5	46	9.:	2	14	1
D.Metcalf		2	2	33	16.5	5	26	0	D.Hopkins		4	2	20	10.0	0	13	0
C.Parkinson		2	2	12	6.0)	7	0	T.Spears		3	2	4	2.0	0	3	0
J.Bobo		2	1	8	8.0)	8	0	M.Kinsey		1	1	6	6.0	0	6	0
J.Smith-Njigba		2	1	6	6.0)	6	0	C.Moore		1	0	0	0.0	0	0	0
Z.Charbonnet		2	1	-4	-4.0)	-4	0									
K.Walker		1	0	0	0.0)	0	0									
Total		16	10	69	6.9	9	26	0	Total		14	10	76	7.	6	14	1

A.Burns									Spe	cial Te	ams				Misc					
	TKL	AST	СОМВ	SK	/ YDS	TFL	Q	IN	PD	FF	FR	TKL	AST	FF	FR	BL	TKL	AST	FF	FR
A.Burns	4	1	5	0	0	1	0	0	0	0	0	0	0	0	0	0	0	0	0	0
D.Bush	3	0	3	0	0	0	0	0	0	0	0	0	0	0	0	0	0	0	0	0
M.Jackson	3	0	3	0	0	0	0	0	0	0	0	0	0	0	0	0	0	0	0	0
B.Mafe	3	0	3	1	5	1	3	0	0	0	0	0	0	0	0	0	0	0	0	0
Total	13	1	14	1	5	2	3	0	0	0	0	0	0	0	0	0	0	0	0	0

Seattle Seahawks vs Tennessee Titans 12/24/2023 at Nissan Stadium

First Half Summary

Tennessee Titans			Re	egular	Defens	ive Pla	ays					S	pecial '	Team	ıs			Misc		
	TKL	AST	СОМВ	SK	/ YDS	TFL	QН	IN	PD	FF	FR	TKL	AST	FF	FR	BL	TKL	AST	FF	FR
A.Al-Shaair	2	4	6	0	0	2	0	0	0	0	0	0	0	0	0	0	0	0	0	0
R.McCreary	3	1	4	0	0	0	0	0	0	0	0	0	0	0	0	0	0	0	0	0
T.Avery	3	0	3	0	0	0	0	0	0	0	0	0	0	0	0	0	0	0	0	0
A.Key	2	0	2	1	6	0	1	0	0	1	0	0	0	0	0	0	0	0	0	0
Total	10	5	15	1	6	2	1	0	0	1	0	0	0	0	0	0	0	0	0	0

First Quarter **Play By Play** 12/24/2023

SEA wins the coin toss and elects to defer. TEN elects to Receive, and SEA elects to defend the north goal.

J.Myers kicks 55 yards from SEA 35 to TEN 10, fair catch by C.Levin.

Tennessee	Titane	at 15:00

Tennessee Titans at	15.00	
1-10-TEN 25	(15:00) R.Tannehill pass incomplete short right to D.Hopkins (Q.Diggs).	
2-10-TEN 25	(14:55) D.Henry right end to TEN 28 for 3 yards (B.Mafe).	
3-7-TEN 28	(14:15) (Shotgun) PENALTY on TEN-D.Hopkins, False Start, 5 yards, enforced at TEN 28 - No Play.	
3-12-TEN 23	(13:52) (Shotgun) R.Tannehill sacked at TEN 15 for -8 yards (Ja.Reed). FUMBLES (Ja.Reed), and recovers at TEN 14. R.Tannehill to TEN 15 for 1 yard (L.Williams).	
4-20-TEN 15	(13:06) T.Zentner punts 47 yards to SEA 38, Center-M.Cox, fair catch by D.Dallas.	
Seattle Seahawks at	13:00	
1-10-SEA 38	(13:00) K.Walker up the middle to SEA 40 for 2 yards (E.Garror, M.Davidson).	
2-8-SEA 40	(12:31) (No Huddle, Shotgun) G.Smith pass short left to D.Metcalf to SEA 47 for 7 yards (T.Avery, E.Molden).	
3-1-SEA 47	(11:51) Direct snap to D.Dallas. D.Dallas up the middle to SEA 49 for 2 yards (A.Al-Shaair; H.Landry).	R1
1-10-SEA 49	(11:08) (Shotgun) G.Smith pass short left to T.Lockett ran ob at TEN 48 for 3 yards (R.McCreary).	
2-7-TEN 48	(10:44) (No Huddle, Shotgun) G.Smith pass short left to C.Parkinson to TEN 41 for 7 yards (T.Avery).	P2
1-10-TEN 41	(10:07) (Shotgun) G.Smith pass incomplete short right to K.Walker.	
2-10-TEN 41	(10:03) (Shotgun) G.Smith sacked at TEN 48 for -7 yards (A.Key). FUMBLES (A.Key) [A.Key], and recovers at TEN 47.	
3-16-TEN 47	(9:20) (Shotgun) G.Smith pass incomplete deep right to T.Lockett [M.Davidson].	
	PENALTY on TEN-A.Key, Defensive Offside, 5 yards, enforced at TEN 47 - No Play.	
3-11-TEN 42	(9:14) (Shotgun) G.Smith pass incomplete short right to J.Bobo (E.Garror). Seattle challenged the incomplete pass ruling, and the play was Upheld. The ruling on the field stands. (Timeout #1.)	
Timeout at 09:08.		
4-11-TEN 42	(9:08) M.Dickson punts 29 yards to TEN 13, Center-C.Stoll, fair catch by M.Kinsey.	
Tennessee Titans at	9:02	
1-10-TEN 13	(9:02) D.Henry up the middle to TEN 19 for 6 yards (D.Bush).	
2-4-TEN 19	(8:25) D.Henry right end pushed ob at TEN 25 for 6 yards (B.Mafe).	R1
<u>1-10-TEN 25</u>	(7:50) R.Tannehill pass incomplete short right.	
2-10-TEN 25	(7:46) (Shotgun) R.Tannehill pass short left to T.Spears pushed ob at TEN 26 for 1 yard (T.Woolen).	
3-9-TEN 26	(7:07) (Shotgun) R.Tannehill pass short middle to C.Okonkwo to TEN 40 for 14 yards (Q.Diggs; C.Bryant) [D.Jones].	P2
<u>1-10-TEN 40</u>	(6:21) D.Henry right end to SEA 48 for 12 yards (Q.Diggs, A.Burns).	R3
1-10-SEA 48	(5:33) (Shotgun) R.Tannehill pass incomplete short right to C.Moore (J.Love). TEN-C.Moore was injured during the play.	
Timeout at 05:27.		
2-10-SEA 48	(5:27) (Shotgun) R.Tannehill pass incomplete short left to T.Spears.	
3-10-SEA 48	(5:24) (Shotgun) R.Tannehill pass short right to M.Kinsey to SEA 42 for 6 yards (J.Love).	
4-4-SEA 42	(4:43) T.Zentner punts 36 yards to SEA 6, Center-M.Cox, downed by TEN-A.Kendall.	
Timeout at 04:35.		
Seattle Seahawks at	4:35	
1-10-SEA 6	(4:35) (Shotgun) K.Walker left end to SEA 4 for -2 yards (A.Al-Shaair).	

Se

1-10-SEA 6	(4:35) (Shotgun) K. Walker left end to SEA 4 for -2 yards (A.Al-Shaair).
2-12-SEA 4	(4:07) (No Huddle, Shotgun) K.Walker up the middle to SEA 5 for 1 yard (A.Al-Shaair; O.Reese).
3-11-SEA 5	(3:22) (Shotgun) G.Smith sacked at SEA 5 for 0 yards (sack split by D.Autry and T.Edmunds).
4-11-SEA 5	(2:38) M.Dickson punts 63 yards to TEN 32, Center-C.Stoll. M.Kinsey to TEN 43 for 11 yards (B.Russell).
Timeout at 02:24.	

Tennessee Titans at 2:24

1-10-TEN 43	(2:24) R.Tannehill pass incomplete deep left to T.Burks. SEA-J.Brooks was injured during the play.	
	PENALTY on SEA-Q.Diggs, Unnecessary Roughness, 15 yards, enforced at TEN 43 - No Play.	X4
<u>1-10-SEA 42</u>	(2:19) (Shotgun) R.Tannehill pass incomplete short right.	
2-10-SEA 42	(2:11) D.Henry right tackle to SEA 34 for 8 yards (D.Bush).	
3-2-SEA 34	(1:25) (Shotgun) T.Spears right guard to SEA 27 for 7 yards (A.Burns).	R5
1-10-SEA 27	(:44) (Shotgun) T.Spears right end to SEA 25 for 2 yards (T.Brown, L.Williams).	

Seattle Seahawks vs Tennessee Titans at Nissan Stadium

END OF QUARTER		First Downs				Efficiencies		
	Score	re Poss	R	P	X	T	3 Down	4 Down
Seattle Seahawks	0	6:09	1	1	0	2	1/3	0/0
Tennessee Titans	0	8:51	3	1	1	5	2/4	0/0

Seattle Seahawks vs Tennessee Titans at Nissan Stadium **Second Quarter** Play By Play 12/24/2023 Tennessee Titans continued. 2-8-SEA 25 (15:00) (Shotgun) R.Tannehill pass short left to D.Hopkins to SEA 12 for 13 yards (T.Woolen). P6 1-10-SEA 12 (14:18) (Shotgun) D.Henry pass short right to C.Okonkwo for 12 yards, TOUCHDOWN. P7 N.Folk extra point is GOOD, Center-M.Cox, Holder-T.Zentner. Timeout at 14:14 SEA 0 TEN 7, 6 plays, 57 yards, 1 penalty, 3:10 drive, 0:46 elapsed T.Zentner kicks 59 yards from TEN 35 to SEA 6. D.Dallas to SEA 30 for 24 yards (J.Ward). Seattle Seahawks at 14:14, (1st play from scrimmage 14:10) 1-10-SEA 30 (14:10) K. Walker right end pushed ob at TEN 46 for 24 yards (M.Brown). R3 1-10-TEN 46 (13:34) K. Walker right guard to TEN 42 for 4 yards (G. Wallow). (13:03) (No Huddle, Shotgun) G.Smith pass short left to D.Metcalf to TEN 16 for 26 yards (R.McCreary; M.Brown). 2-6-TEN 42 P4 Timeout #2 by SEA at 12:14. 1-10-TEN 16 (12:14) K.Walker up the middle to TEN 15 for 1 yard (A.Al-Shaair; D.Autry). 2-9-TEN 15 (11:32) G.Smith pass short right to C.Parkinson ran ob at TEN 10 for 5 yards. 3-4-TEN 10 (10:56) (Shotgun) G.Smith pass incomplete short left to J.Smith-Njigba. SEA-J.Smith-Njigba was injured during the play. Timeout at 10:52. 4-4-TEN 10 (10:52) J.Myers 28 yard field goal is GOOD, Center-C.Stoll, Holder-M.Dickson. SEA 3 TEN 7, 7 plays, 60 yards, 3:26 drive, 4:12 elapsed J.Myers kicks 59 yards from SEA 35 to TEN 6, fair catch by C.Moore. Tennessee Titans at 10:48 1-10-TEN 25 (10:48) R. Tannehill pass short left to C.Okonkwo to TEN 38 for 13 yards (A.Burns). **P8** 1-10-TEN 38 (10:08) D.Henry right guard to TEN 45 for 7 yards (J.Love). 2-3-TEN 45 (9:21) (Shotgun) D.Henry left end to 50 for 5 yards (B.Wagner). R9 1-10-50 (8:35) (Shotgun) R.Tannehill pass incomplete short right to D.Hopkins. 2-10-50 (8:31) (Shotgun) D.Henry up the middle to SEA 39 for 11 yards (B.Wagner, Q.Diggs). R10 (7:47) (Shotgun) T.Spears left guard to SEA 38 for 1 yard (L.Williams). 1-10-SEA 39 (7:04) (Shotgun) R.Tannehill pass short middle to T.Spears to SEA 35 for 3 yards (D.Bush) [B.Mafe]. 2-9-SEA 38 Timeout #1 by TEN at 06:20. 3-6-SEA 35 (6:20) (Shotgun) PENALTY on TEN, Delay of Game, 5 yards, enforced at SEA 35 - No Play. 3-11-SEA 40 (6:20) (Shotgun) R.Tannehill scrambles left end to SEA 17 for 23 yards (M.Jackson). R11 (5:29) (Shotgun) T.Burks right end to SEA 20 for -3 yards (A.Burns). 1-10-SEA 17 2-13-SEA 20 (4:46) (Shotgun) R. Tannehill sacked at SEA 26 for -6 yards (M.Edwards). (4:01) (Shotgun) T.Spears right guard to SEA 15 for 11 yards (M.Jackson, C.Bryant). 3-19-SEA 26 4-8-SEA 15 (3:22) N.Folk 33 yard field goal is GOOD, Center-M.Cox, Holder-T.Zentner. Timeout at 03:18. SEA 3 TEN 10, 12 plays, 60 yards, 7:30 drive, 11:42 elapsed T.Zentner kicks 62 yards from TEN 35 to SEA 3. D.Dallas to SEA 23 for 20 yards (C.Murphy). Seattle Seahawks at 3:18, (1st play from scrimmage 3:13) 1-10-SEA 23 (3:13) (Shotgun) G.Smith pass short right to T.Lockett pushed ob at SEA 25 for 2 yards (R.McCreary). 2-8-SEA 25 (2:49) (No Huddle, Shotgun) K. Walker up the middle to SEA 23 for -2 yards (H.Landry). 3-10-SEA 23 (2:09) (Shotgun) G.Smith pass short right to T.Lockett to SEA 32 for 9 yards (T.Avery). PENALTY on TEN-M.Brown, Roughing the Passer, 15 yards, enforced at SEA 32. X5 Two-Minute Warning 1-10-SEA 47 (2:00) (Shotgun) G.Smith pass short left to J.Smith-Njigba to TEN 47 for 6 yards (A.Key). 2-4-TEN 47 (1:36) (No Huddle, Shotgun) G.Smith pass incomplete deep right to T.Lockett. 3-4-TEN 47 (1:30) (Shotgun) G.Smith pass short middle to J.Bobo to TEN 39 for 8 yards (R.McCreary, A.Al-Shaair). P6 1-10-TEN 39 (1:09) (No Huddle, Shotgun) G.Smith pass incomplete short left to T.Lockett. 2-10-TEN 39 (1:05) (Shotgun) G.Smith pass incomplete short right to Z.Charbonnet.

(1:00) (Shotgun) G.Smith pass short left to Z.Charbonnet pushed ob at TEN 43 for -4 yards (A.Al-Shaair).

(:54) (Punt formation) PENALTY on SEA, Delay of Game, 5 yards, enforced at TEN 43 - No Play.

3-10-TEN 39

4-14-TEN 43

Seattle Seahawks vs Tennessee Titans at Nissan Stadium

4-19-TEN 48 (:54) M.Dickson punts 42 yards to TEN 6, Center-C.Stoll, fair catch by M.Kinsey.

Timeout at 00:48.

Tennessee Titans at 0:48

END	OF QUARTER	Time First Downs Efficiencies					
3	-3-TEN 34	0) (No Huddle, Shotgun) R.Tannehill sacked at TEN 29 for -5 yards (B.Mafe).					
2	-8-TEN 29	(:30) (Shotgun) R.Tannehill pass short middle to C.Okonkwo to TEN 34 for 5 yards (B.Wagner) [B.Mafe].					
		Timeout #3 by TEN at 00:30.					
1	-10-TEN 27	(:35) (Shotgun) R.Tannehill pass short left to C.Okonkwo to TEN 29 for 2 yards (A.Burns).					
		Timeout #2 by TEN at 00:35.					
2	-3-TEN 13	(:44) (Shotgun) R.Tannehill scrambles right guard to TEN 27 for 14 yards (C.Bryant).	R12				
1	-10-TEN 6	(:48) (Shotgun) R.Tannehill pass short right to D.Hopkins pushed ob at TEN 13 for 7 yards (M.Jackson).					

END OF QUARTER		r	irst D	owns		Efficiencies		
	Score	Poss	R	P	X	T	3 Down	4 Down
Seattle Seahawks	3	5:56	1	2	1	4	1/4	0/0
Tennessee Titans	10	9:04	4	3	0	7	1/3	0/0

Third Quarter Play By Play 12/24/2023

SEA elects to Receive, and TEN elects to defend the North goal.

T.Zentner kicks 65 yards from TEN 35 to SEA 0. D.Dallas to SEA 30 for 30 yards (O.Reese).

PENALTY on TEN-G. Wallow, Unnecessary Roughness, 15 yards, enforced at SEA 30.

Seattle Seahawks at	15:00, (1st	play from	scrimmage	14:54)

1-10-SEA 45	(14:54) (Shotgun) K.Walker right tackle to TEN 44 for 11 yards (E.Molden).	R7
1-10-TEN 44	(14:19) (No Huddle) K.Walker up the middle to TEN 46 for -2 yards (A.Key, D.Autry).	
2-12-TEN 46	(13:31) (Shotgun) G.Smith pass short right to W.Dissly to TEN 40 for 6 yards (A.Al-Shaair, R.McCreary).	
3-6-TEN 40	(12:43) (Shotgun) G.Smith pass short left to J.Smith-Njigba to TEN 30 for 10 yards (E.Garror).	P8
<u>1-10-TEN 30</u>	(11:59) K.Walker right tackle to TEN 30 for no gain (M.Brown).	
2-10-TEN 30	(11:22) (Shotgun) G.Smith pass deep right to T.Lockett ran ob at TEN 11 for 19 yards.	P9
<u>1-10-TEN 11</u>	(10:48) (Shotgun) G.Smith scrambles up the middle to TEN 9 for 2 yards (A.Key; K.Coburn).	
2-8-TEN 9	(10:06) (Shotgun) G.Smith pass incomplete short left to C.Parkinson.	
3-8-TEN 9	(10:01) (Shotgun) G.Smith pass incomplete short middle to D.Metcalf (T.Edmunds).	
4-8-TEN 9	(9:57) J.Myers 27 yard field goal is GOOD, Center-C.Stoll, Holder-M.Dickson.	

Timeout at 09:53.

SEA 6 TEN 10, 10 plays, 46 yards, 5:07 drive, 5:07 elapsed

J.Myers kicks 65 yards from SEA 35 to TEN 0. C.Moore to TEN 26 for 26 yards (K.Joseph).

Tennessee Titans at 9:53, (1st play from scrimmage 9:48)

	1-10-TEN 26	(9:48) (Shotgun) D.Henry up the middle to TEN 33 for 7 yards (Ja.Reed).	
	2-3-TEN 33	(9:06) D.Henry up the middle to TEN 35 for 2 yards (B.Mafe; A.Burns).	
	3-1-TEN 35	(8:26) T.Spears up the middle to TEN 44 for 9 yards (D.Bush).	R13
	<u>1-10-TEN 44</u>	(7:44) PENALTY on TEN-A.Rupcich, False Start, 5 yards, enforced at TEN 44 - No Play.	
	1-15-TEN 39	(7:23) T.Spears left guard to TEN 46 for 7 yards (L.Williams).	
	2-8-TEN 46	(6:39) (Shotgun) D.Henry right end to TEN 47 for 1 yard (B.Wagner, M.Jackson).	
	3-7-TEN 47	(5:56) (Shotgun) R.Tannehill pass short right to C.Moore ran ob at SEA 44 for 9 yards.	P14
	<u>1-10-SEA 44</u>	(5:21) D.Henry left tackle to SEA 45 for -1 yards (D.Bush, L.Williams).	
	2-11-SEA 45	(4:38) (Shotgun) D.Henry left guard to SEA 42 for 3 yards (M.Edwards, Ca.Young).	
	3-8-SEA 42	(3:55) (Shotgun) R.Tannehill pass incomplete short right to T.Burks (T.Woolen).	
	4-8-SEA 42	(3:50) T.Zentner punts 34 yards to SEA 8, Center-M.Cox, fair catch by D.Dallas.	
		PENALTY on SEA-D.Dallas, Unsportsmanlike Conduct, 4 yards, enforced at SEA 8.	
Ti	meout at 03:43.		

Ti

Seattle Seahawks at 3:43

	1-10-SEA 24	(2:56) PENALTY on SEA-N.Fant, False Start, 5 yards, enforced at SEA 24 - No Play.	
	1-15-SEA 19	(2:32) (Shotgun) K.Walker right tackle to SEA 20 for 1 yard (O.Reese).	
	2-14-SEA 20	(1:58) (No Huddle, Shotgun) G.Smith pass short right to J.Bobo to SEA 24 for 4 yards (T.Avery) [J.Johnson].	
		PENALTY on TEN-A.Al-Shaair, Illegal Contact, 5 yards, enforced at SEA 20 - No Play.	X11
	<u>1-10-SEA 25</u>	(1:28) K.Walker right guard to SEA 27 for 2 yards (Q.Bohanna).	
		PENALTY on TEN-J.Johnson, Unnecessary Roughness, 15 yards, enforced at SEA 27.	X12
	<u>1-10-SEA 42</u>	(:58) K.Walker right end to SEA 48 for 6 yards (E.Molden).	
	2-4-SEA 48	(:23) (No Huddle, Shotgun) G.Smith pass deep right to T.Lockett to TEN 31 for 21 yards (T.Avery).	P13
-	D OF OUL DEED	7004	

Score Poss R P X T 3 Down 4 Seattle Seahawks 6 8:50 1 4 2 7 1/2 Tennessee Titans 10 6:10 1 1 0 2 2/3	END OF QUARTER		Time	First Downs				Efficiencies		
		Score	Poss	R	P	X	T	3 Down	4 Down	
Tennessee Titans 10 6:10 1 1 0 2 2/3	Seattle Seahawks	6	8:50	1	4	2	7	1/2	0/0	
	Tennessee Titans	10	6:10	1	1	0	2	2/3	0/0	

Seattle Seahawks vs Tennessee Titans at Nissan Stadium Fourth Quarter Play By Play 12/24/2023 Seattle Seahawks continued. 1-10-TEN 31 (15:00) K. Walker left guard to TEN 26 for 5 yards (R.McCreary). 2-5-TEN 26 (14:21) (Shotgun) G.Smith pass short right to K.Walker to TEN 24 for 2 yards (O.Reese). 3-3-TEN 24 (13:33) (Shotgun) G.Smith pass short right to D.Metcalf to TEN 12 for 12 yards (T.Avery; E.Molden). P14 (12:56) (Shotgun) K.Walker left end to TEN 11 for 1 yard (R.McCreary). 1-10-TEN 12 2-9-TEN 11 (12:15) (Shotgun) G.Smith pass incomplete short left to D.Metcalf (T.Avery). P15 Seattle challenged the incomplete pass ruling, and the play was REVERSED. (Shotgun) G.Smith pass short left to D.Metcalf for 11 yards, TOUCHDOWN. J.Myers extra point is GOOD, Center-C.Stoll, Holder-M.Dickson. SEA 13 TEN 10, 10 plays, 96 yards, 2 penalties, 6:33 drive, 2:50 elapsed J.Myers kicks 63 yards from SEA 35 to TEN 2, fair catch by C.Moore. Tennessee Titans at 12:10 1-10-TEN 25 (12:10) R. Tannehill sacked at TEN 19 for -6 yards (B. Wagner). 2-16-TEN 19 (11:24) (Shotgun) R. Tannehill pass short right to T. Spears to TEN 32 for 13 yards (J. Love). 3-3-TEN 32 P15 (10:40) (Shotgun) R.Tannehill pass short right to T.Spears ran ob at TEN 36 for 4 yards (C.Bryant). 1-10-TEN 36 (10:03) (Shotgun) D.Henry up the middle to TEN 40 for 4 yards (A.Burns). 2-6-TEN 40 P16 (9:25) R. Tannehill pass incomplete short right to T. Burks (B. Mafe). Tennessee challenged the incomplete pass ruling, and the play was REVERSED. R.Tannehill pass short right to T.Burks pushed ob at SEA 47 for 13 yards (B.Mafe). 1-10-SEA 47 (9:06) R.Tannehill pass short left to D.Henry to SEA 36 for 11 yards (B.Wagner). P17 (8:20) D.Henry left guard to SEA 27 for 9 yards (B.Wagner). 1-10-SEA 36 2-1-SEA 27 (7:35) D.Henry right end to SEA 30 for -3 yards (B.Wagner). 3-4-SEA 30 (6:54) (Shotgun) T.Spears up the middle to SEA 27 for 3 yards (Q.Diggs). 4-1-SEA 27 (6:27) (No Huddle) T.Spears up the middle to SEA 25 for 2 yards (D.Jones; B.Wagner). R18 1-10-SEA 25 (5:39) T.Spears right end to SEA 27 for -2 yards (D.Hall). (5:00) (Shotgun) PENALTY on TEN-A.Dillard, False Start, 5 yards, enforced at SEA 27 - No Play. 2-12-SEA 27 2-17-SEA 32 (5:00) (Shotgun) R.Tannehill pass short right to T.Spears to SEA 26 for 6 yards (D.Hall; B.Wagner). 3-11-SEA 26 (4:17) (Shotgun) R.Tannehill pass incomplete deep right to D.Hopkins. SEA-D.Jones was injured during the play. X19 PENALTY on SEA-T.Brown, Defensive Pass Interference, 15 yards, enforced at SEA 26 - No Play. 1-10-SEA 11 (4:13) D.Henry left end to SEA 5 for 6 yards (D.Bush; Q.Diggs). 2-4-SEA 5 (3:32) D.Henry left guard to SEA 5 for no gain (D.Jones). X20 PENALTY on SEA-A.Burns, Unnecessary Roughness, 3 yards, enforced at SEA 5. 1-2-SEA 2 (3:25) D.Henry up the middle for 2 yards, TOUCHDOWN. R21 N.Folk extra point is GOOD, Center-M.Cox, Holder-T.Zentner. Timeout at 03:21. SEA 13 TEN 17, 15 plays, 75 yards, 2 penalties, 8:49 drive, 11:39 elapsed T.Zentner kicks 65 yards from TEN 35 to end zone, Touchback. Seattle Seahawks at 3:21 1-10-SEA 25 (3:21) (Shotgun) G.Smith pass short left to J.Smith-Njigba to SEA 29 for 4 yards (T.Avery). 2-6-SEA 29 (2:56) (No Huddle, Shotgun) G.Smith pass incomplete short left to D.Metcalf. 3-6-SEA 29 (2:53) (Shotgun) G.Smith pass short left to T.Lockett ran ob at SEA 36 for 7 yards. P16 1-10-SEA 36 (2:49) (No Huddle, Shotgun) K. Walker up the middle to SEA 38 for 2 yards (H. Landry, D. Autry). 2-8-SEA 38 (2:27) (No Huddle, Shotgun) G.Smith sacked at SEA 32 for -6 yards (H.Landry). Two-Minute Warning

P17 3-14-SEA 32 (2:00) (Shotgun) G.Smith pass short middle to J.Smith-Njigba to 50 for 18 yards (M.Brown). Penalty on TEN-T.Avery, Defensive Holding, declined. <u>1-10-50</u> (1:53) (Shotgun) G.Smith pass incomplete short left to T.Lockett. 2-10-50 (1:49) (No Huddle, Shotgun) G.Smith pass short left to T.Lockett ran ob at TEN 38 for 12 yards. P18 The Replay Official reviewed the pass completion ruling, and the play was Upheld. The ruling on the field stands. 1-10-TEN 38 (1:43) (Shotgun) G.Smith pass short right to J.Smith-Njigba to TEN 35 for 3 yards (A.Al-Shaair). P19 2-7-TEN 35 (1:22) (No Huddle, Shotgun) G.Smith pass short right to T.Lockett ran ob at TEN 27 for 8 yards. 1-10-TEN 27 (1:19) (No Huddle, Shotgun) G.Smith pass incomplete short left to J.Bobo. 2-10-TEN 27 (1:14) (Shotgun) G.Smith pass incomplete deep left to D.Metcalf.

Seattle Seahawks vs Tennessee Titans at Nissan Stadium

	Scattle Scanawas vs Tennessee Trans at 1435an Stautum	
	PENALTY on TEN-T.Avery, Defensive Pass Interference, 22 yards, enforced at TEN 27 - No Play.	X20
<u>1-5-TEN 5</u>	(1:09) (Shotgun) Z.Charbonnet up the middle to TEN 2 for 3 yards (J.Johnson; E.Molden).	
	Timeout #1 by TEN at 01:04.	
2-2-TEN 2	(1:04) (Shotgun) Z.Charbonnet up the middle to TEN 5 for -3 yards (M.Davidson).	
	Timeout #2 by TEN at 01:00.	
3-5-TEN 5	(1:00) (Shotgun) G.Smith pass short left to C.Parkinson for 5 yards, TOUCHDOWN.	P21
	J.Myers extra point is GOOD, Center-C.Stoll, Holder-M.Dickson.	

SEA 20 TEN 17, 14 plays, 75 yards, 1 penalty, 2:24 drive, 14:03 elapsed

J.Myers kicks 63 yards from SEA 35 to TEN 2, fair catch by C.Moore.

Tennessee Titans at 0:57

1-10-TEN 25	(:57) (Shotgun) R.Tannehill sacked at TEN 21 for -4 yards (B.Mafe).	
	Timeout #3 by TEN at 00:50.	
2-14-TEN 21	(:50) (Shotgun) R.Tannehill pass short middle to C.Okonkwo to TEN 38 for 17 yards (A.Burns, B.Wagner).	P22
<u>1-10-TEN 38</u>	(:36) (No Huddle) R.Tannehill spiked the ball to stop the clock.	
2-10-TEN 38	(:35) (Shotgun) R.Tannehill pass short middle to T.Burks pushed ob at 50 for 12 yards (T.Woolen).	P23
<u>1-10-50</u>	(:29) (Shotgun) R.Tannehill sacked at TEN 40 for -10 yards (D.Jones).	
2-20-TEN 40	(:11) (No Huddle, Shotgun) R.Tannehill pass short left to C.Dowell to TEN 43 for 3 yards (T.Woolen). SEA-T.Woolen was injured during the play.	

END OF QUARTER		Time	First Downs				Efficiencies		
	Score	Poss	R	P	X	T	3 Down	4 Down	
Seattle Seahawks	20	5:14	0	7	1	8	4/4	0/0	
Tennessee Titans	17	9:46	2	5	2	9	1/2	1/1	

Miscellaneous Statistics Report

Seattle Seahawks vs Tennessee Titans 12/24/2023 at Nissan Stadium

Ten Longest Plays for Seattle Seahawks

Yards	Qtr	Play Start	Play Description
26	2	2-6-TEN 42	(13:03) (No Huddle, Shotgun) G.Smith pass short left to D.Metcalf to TEN 16 for 26 yards (R.McCreary; M.Brown).
24	2	1-10-SEA 30	(14:10) K.Walker right end pushed ob at TEN 46 for 24 yards (M.Brown).
24	2	3-10-SEA 23	(2:09) (Shotgun) G.Smith pass short right to T.Lockett to SEA 32 for 9 yards (T.Avery). PENALTY on TEN-M.Brown, Roughing the Passer, 15 yards, enforced at SEA 32.
21	3	2-4-SEA 48	(:23) (No Huddle, Shotgun) G.Smith pass deep right to T.Lockett to TEN 31 for 21 yards (T.Avery).
20	3	1-10-SEA 4	(3:43) (Shotgun) G.Smith pass short right to J.Smith-Njigba to SEA 24 for 20 yards (E.Molden).
19	3	2-10-TEN 30	(11:22) (Shotgun) G.Smith pass deep right to T.Lockett ran ob at TEN 11 for 19 yards.
18	4	3-14-SEA 32	(2:00) (Shotgun) G.Smith pass short middle to J.Smith-Njigba to 50 for 18 yards (M.Brown). Penalty on TEN-T.Avery, Defensive Holding, declined.
17	3	1-10-SEA 25	(1:28) K.Walker right guard to SEA 27 for 2 yards (Q.Bohanna). PENALTY on TEN-J.Johnson, Unnecessary Roughness, 15 yards, enforced at SEA 27.
12	4	3-3-TEN 24	(13:33) (Shotgun) G.Smith pass short right to D.Metcalf to TEN 12 for 12 yards (T.Avery; E.Molden).
12	4	2-10-50	(1:49) (No Huddle, Shotgun) G.Smith pass short left to T.Lockett ran ob at TEN 38 for 12 yards. The Replay Official reviewed the pass completion ruling, and the play was Upheld. The ruling on the field stands.

Ten Longest Plays for Tennessee Titans

Yards	Qtr	Play Start	Play Description
23	2	3-11-SEA 40	(6:20) (Shotgun) R.Tannehill scrambles left end to SEA 17 for 23 yards (M.Jackson).
17	4	2-14-TEN 21	(:50) (Shotgun) R.Tannehill pass short middle to C.Okonkwo to TEN 38 for 17 yards (A.Burns, B.Wagner).
14	1	3-9-TEN 26	(7:07) (Shotgun) R.Tannehill pass short middle to C.Okonkwo to TEN 40 for 14 yards (Q.Diggs; C.Bryant) [D.Jones].
14	2	2-3-TEN 13	(:44) (Shotgun) R.Tannehill scrambles right guard to TEN 27 for 14 yards (C.Bryant).
13	2	2-8-SEA 25	(15:00) (Shotgun) R.Tannehill pass short left to D.Hopkins to SEA 12 for 13 yards (T.Woolen).
13	2	1-10-TEN 25	(10:48) R.Tannehill pass short left to C.Okonkwo to TEN 38 for 13 yards (A.Burns).
13	4	2-16-TEN 19	(11:24) (Shotgun) R.Tannehill pass short right to T.Spears to TEN 32 for 13 yards (J.Love).
13	4	2-6-TEN 40	(9:25) R.Tannehill pass incomplete short right to T.Burks (B.Mafe).
12	1	1-10-TEN 40	(6:21) D.Henry right end to SEA 48 for 12 yards (Q.Diggs, A.Burns).
12	2	1-10-SFA 12	(14:18) (Shotgun) D. Henry pass short right to C. Okonkwo for 12 yards. TOLICHDOWN.

Touchdown Sco	oring Information	Offense	Defense	Special Teams
VISITOR	Seattle Seahawks	2	0	0
HOME	Tennessee Titans	2	0	0

Player Scoring Information

Club	Player	TD	Rush TD	Rec K TD	O TD	Punt In TD	t TD	Fum TD	Misc TD	FG	XP	2Pt Rush	2Pt Rec	Sfty	Points
SEA	J.Myers	0	0	0	0	0	0	0	0	2	2	0	0	0	8
SEA	D.Metcalf	0	0	1	0	0	0	0	0	0	0	0	0	0	6
SEA	C.Parkinson	0	0	1	0	0	0	0	0	0	0	0	0	0	6
TEN	D.Henry	0	1	0	0	0	0	0	0	0	0	0	0	0	6
TEN	C.Okonkwo	0	0	1	0	0	0	0	0	0	0	0	0	0	6
TEN	N.Folk	0	0	0	0	0	0	0	0	1	2	0	0	0	5

Possession Detail	First Ha	alf	Second I	Half	Game	e
	Visitor	Home	Visitor	Home	Visitor	Home
Largest Lead	0	7	3	4	3	7
Drives Leading	0	2	0	1	0	3
Time of Possession Leading	0:00	8:18	0:00	6:10	0:00	14:28
Largest Deficit	-7	0	-4	-3	-7	-3
Drives Trailing	2	0	3	2	5	2
Time of Possession Trailing	5:56	0:00	14:04	9:46	20:00	9:46
Times Score Tied Up		0		0		0
Lead Changes		1		3		4

Playtime Percentage

Percent of playtime per player on offense, defense and special teams (Unofficial)

	Sea	Percent of attle Seahav		r player on	offens	se, defense and spe	-	<i>Inofficial)</i> 1 nessee Tita	ns		
		Offense	Defense	Special 1	Гeams			Offense	Defense	Special	Teams
A Lucas	Т	62 100%		4	18%	D Radunz	Т	66 100%		3	14%
C Cross	Т	62 100%		4	18%	P Skoronski	Т	66 100%		3	14%
D Lewis	G	62 100%		4	18%	A Brewer	G	66 100%			
E Brown	С	62 100%				A Rupcich	Т	66 100%			
G Smith	QB	62 100%				R Tannehill	QB	66 100%			
D Metcalf	WR	55 89%				D Hopkins	WR	54 82%			
T Lockett	WR	50 81%				C Moore	WR	49 74%		6	27%
A Bradford	G	48 77%		4	18%	T Burks	WR	48 73%			
N Fant	TE	47 76%				C Okonkwo	TE	47 71%		3	14%
J Smith-Njigba	WR	39 63%				T Spears	RB	37 56%			
K Walker	RB	36 58%				J Duncan	Т	35 53%		3	14%
Z Charbonnet	RB	26 42%				D Henry	RB	32 48%			
C Parkinson	TE	23 37%		6	27%	A Dillard	Т	31 47%		3	14%
W Dissly	TE	16 26%		11	50%	K Rader	TE	27 41%		11	50%
J Bobo	WR	16 26%		7	32%	J Ojukwu	Т	19 29%		3	14%
J Peters	Т	14 23%				C Dowell	WR	14 21%		12	55%
D Young	WR	1 2%		15	68%	M Kinsey	WR	3 5%		3	14%
D Dallas	RB	1 2%		13	59%	T Avery	СВ		62 100%	8	36%
B Wagner	LB		66 100%	3	14%	A Al-Shaair	LB		62 100%	4	18%
J Love	SS		66 100%	3	14%	E Molden	СВ		62 100%		
T Woolen	СВ		66 100%	3	14%	R McCreary	СВ		62 100%		
Q Diggs	FS		66 100%			M Brown	FS		59 95%	9	41%
B Mafe	LB		54 82%	3	14%	E Garror	СВ		56 90%		
J Reed	NT		53 80%	3	14%	D Autry	DE		50 81%	4	18%
A Burns	СВ		49 74%	8	36%	M Davidson	DT		48 77%	2	9%
L Williams	DT		49 74%	3	14%	H Landry	LB		47 76%		
D Jones	DE		47 71%	3	14%	A Key	LB		44 71%	6	27%
M Jackson D Bush	CB LB		43 65% 40 61%	8 8	36% 36%	T Edmunds	FS		27 44%	11	50%
D Taylor	LB		25 38%		14%	J Johnson	DT		27 44%	6	27%
T Brown	СВ		23 35%	3	14 70	O Reese	LB		26 42%	19	86%
C Bryant	СВ		23 33%	6	27%	K Coburn	NT		20 32%	4	18%
M Edwards	DE		20 30%	2	9%	Q Bohanna	DT		12 19%		
C Young	NT		16 24%	5	23%	G Wallow	LB		10 16%	13	59%
D Hall	LB		11 17%	18	82%	R Weaver	LB		8 13%	13	59%
J Brooks	LB		10 15%		0270	A Kendall	СВ			19	86%
B Russell	TE			19	86%	J Domann	LB			13	59%
N Bellore	LB			18	82%	C Murphy	LB			11	50%
J Rhattigan	LB			15	68%	T Zentner	Р			10	45%
J Myers	K			9	41%	J Ward	RB			9	41%
K Joseph	СВ			8	36%	C Levin	С			8	36%
M Dickson	Р			7	32%	M Cox	LS			6	27%
C Stoll	LS			7	32%	S Carter	FS			6	27%
T Okada	SS			4		T Gowan	СВ			3	14%
S Forsythe	Т			4	18%	N Folk	K			3	14%

O Oluwatimi С 18% C Throckmorton G 3 14% LB 2 9%

T Gipson





TENNESSEE TITANS (5-9) vs. SEATTLE SEAHAWKS (7-7) Sunday, December 24, 2023, 12:00 p.m. – Nissan Stadium, Nashville, Tenn.



	IIIANO
0 2 6	Sean MURPHY-BUNTINGCB Azeez AL-SHAAIRLB Nick FOLKK
7 8	Malik WILLIS QB Will LEVIS QB
10 11 12	DeAndre HOPKINSWR Chris MOOREWR Mason KINSEYWR
13 14	Ty ZENTNER P Colton DOWELLWR
16 17 18	Treylon BURKSWR Ryan TANNEHILLQB Kyle PHILIPSWR
20 21 22	Jónathan WARDRB Roger McCREARYCB Derrick HENRYRB
23 24	Tre AVERYCB Elijah MOLDENDB
32 33 35	Tyjae SPEARSRB Eric GARRORDB K'Von WALLACES
37 38 40	Amani HOOKER S Terrell EDMUNDS S Anthony KENDALL CB
41 42	Otis RÉESE IVLB Caleb MURPHYOLB
44 46 49	Mike BROWN
50 51 54	Jack GIBBENS LB Trevis GIPSON OLB Garret WALLOW LB
55 57	Aaron BREWERG/C Luke GIFFORDLB
58 60 62	Harold LANDRY III OLB Daniel BRUNSKILL OL Corey LEVIN C/G
69 71	TK McLENDON JRDE Andre DILLARDT
72 75 77	Calvin THROCKMORTONOL Dillon RADUNZOL Peter SKORONSKIOL
79 81 85	Jaelyn DUNCAN OL Josh WHYLE TE Chig OKONKWO TE
86 88	Kevin RADERTE
91 94 96	Keondre COBURN DL Jaleel JOHNSON DT Denico AUTRY DL
97 98 99	Quinton BOHANNA DL Jeffery SIMMONS DT Rashad WEAVER OLB
	Tuonaa VVL/TVLTT OLD

TITANS

	PRACTIC	E S	QUAD
28	Shyheim CarterDB	73	Lachavious Simmons OL
29	Josh ThompsonDB	76	Andrew Rupcich OL
30	Tay GowanDB	80	Shi SmithWR
39	Matthew Jackson S	82	Tre'Shaun HarrisonWI
47	JoJo Domann LB	89	Thomas Odukoya TE
48	Thomas RushOLB	90	Ross BlacklockDT
61	John OjukwuOL	92	Marlon Davidson DT
64	James EmpeyC		
70	Jordan RoosG		

TITANS OFFENSE

				O O I I I I I					
٧R	16	Treylon Burks	11	Chris Moore	12	Mason Kinsey			
ΓΕ	88	Trevon Wesco	86	Kevin Rader					
т_	<u>79</u>	Jaelyn Duncan	71	Andre Dillard					
_G	<u>77</u>	Peter Skoronski	75	Dillon Radunz					
	55	Aaron Brewer	62	Corey Levin					
RG	60	Daniel Brunskill	72	Calvin Throckmon	rton				
RT	75	Dillon Radunz	71	Andre Dillard					
ΓΕ	85	Chig Okonkwo	<u>81</u>	Josh Whyle					
٧R	10	DeAndre Hopkins	18	Kyle Philips	<u>14</u>	Colton Dowell			
QΒ	8	Will Levis	17	Ryan Tannehill	7	Malik Willis			
RB	22	Derrick Henry	32	Tyjae Spears	20	Jonathan Ward			

TITANS SCHEDULE							
Sept. 10	@	NO L, 15-16					
Sept. 17		LAC W, 27-24 OT					
Sept. 24	@	CLEL, 3-27					
Oct. 1		CIN W, 27-3					
Oct. 8	@	IND L, 16-23					
Oct. 15		BALL, 16-24					
Oct. 29		ATL W, 28-23					
Nov. 2	@	PIT L, 16-20					
Nov. 12	@	TB L, 6-20					
Nov. 19	@	JAX L, 14-34					
Nov. 26		CAR W, 17-10					
Dec. 3		IND L, 28-31 OT					
Dec. 11	@	MIA W, 28-27					
Dec. 17		HOUL, 16-19 OT					
Dec. 24		SEA					
Dec. 31	@	HOU					
Jan. 6/7		JAX					

TITANS DEFENSE

	THANG DELENGE						
DE	96	Denico Autry	<u>69</u>	TK McLendon Jr.			
NT	94	Jaleel Johnson	97	Quinton Bohanna			
DT	98	Jeffery Simmons	91	Keondre Coburn			
OLB	49	Arden Key	99	Rashad Weaver	<u>42</u>	Caleb Murphy	
ILB	2	Azeez Al-Shaair	57	Luke Gifford	54	Garret Wallow	
ILB	50	Jack Gibbens	<u>41</u>	Otis Reese IV			
OLB	58	Harold Landry III	51	Trevis Gipson			
СВ	0	Sean Murphy-Bunting	33	Eric Garror	40	Anthony Kendall	
S	35	K'Von Wallace	24	Elijah Molden	44	Mike Brown	
S	37	Amani Hooker	38	Terrell Edmunds			
СВ	21	Roger McCreary	23	Tre Avery			

SEAHAWKS DEFENSE

OLB	52	Darrell Taylor	<u>58</u>	Derick Hall		
DE	99	Leonard Williams	97	Mario Edwards Jr.		
NT	90	Jarran Reed	93	Cameron Young		
DE	55	Dre'Mont Jones	95	Myles Adams		
OLB	53	Boye Mafe	57	Frank Clark Sr.		
ILB	54	Bobby Wagner	44	Nick Bellore	59	Jon Rhattigan
ILB	56	Jordyn Brooks	0	Devin Bush		
LCB	<u>21</u>	Devon Witherspoon	22	Tre Brown		
RCB	27	Riq Woolen	30	Michael Jackson	23	Artie Burns
S	20	Julian Love				
S	6	Quandre Diggs	8	Coby Bryant		
S	33	Jamal Adams				

SEAHAWKS SCHEDULE

1	Sept. 10		LARL, 13-30
ı	Sept. 17	@	DET W, 37-31 OT
ı	Sept. 24		CAR W, 37-27
ı	Oct. 2	@	NYG W, 24-3
ı	Oct. 15	@	CIN L, 13-17
ı	Oct. 22		ARI W, 20-10
ı	Oct. 29		CLE W, 24-20
ı	Nov. 5	@	BALL, 3-37
ı	Nov. 12		WAS W, 29-26
ı	Nov. 19	@	LARL, 16-17
ı	Nov. 23		SFL, 16-28
ı	Nov. 30	@	DALL, 35-41
ı	Dec. 10	@	SFL, 16-28
ı	Dec. 18		PHI W, 20-17
ı	Dec. 24	@	TEN
ı	Dec. 31		PIT
	Jan. 6/7	@	ARI

SEAHAWKS OFFENSE

			10			
WR	14	DK Metcalf	1	Dee Eskridge	83	Dareke Young
LT	67	Charles Cross	78	Stone Forsythe	79	Raigwon O'Neal
LG	68	Damien Lewis				
С	63	Evan Brown	51	Olu Oluwatimi		
RG	<u>75</u>	Anthony Bradford	66	McClendon Curtis		
RT	72	Abraham Lucas	70	Jason Peters	78	Stone Forsythe
TE	89	Will Dissly /	87	Noah Fant	84	Colby Parkinson
					38	Brady Russell
WR	16	Tyler Lockett	<u>11</u>	Jaxon Smith-Njigba	<u>19</u>	Jake Bobo
QB	7	Geno Smith	2	Drew Lock		
FB	44	Nick Bellore				
RB	9	Kenneth Walker III	<u>26</u>	Zach Charbonnet	31	DeeJay Dallas
					25	Kenny McIntosh

TITANS SPECIALISTS

K	6	Nick Folk	<u>13</u>	Ty Zentner			
ко	o 6	Nick Folk	<u>13</u>	Ty Zentner			
Р	<u>13</u>	Ty Zentner	6	Nick Folk			
н	<u>13</u>	Ty Zentner	17	Ryan Tannehill			
PR	R 12	Mason Kinsey	<u>33</u>	Eric Garror	18	Kyle Philips	
ко	OR 12	Mason Kinsey	32	Tyjae Spears	11	Chris Moore	
LS	3 46	Morgan Cox	50	Jack Gibbens			
P H PR KO	13 13 R 12 OR 12	Ty Zentner Ty Zentner Mason Kinsey Mason Kinsey	6 17 <u>33</u> <u>32</u>	Nick Folk Ryan Tannehill Eric Garror Tyjae Spears			

TITANS PRONUNCIATIONS

TYJAE Spears ...

Josh WHYLE ...

Ty ZINTNER....

Ryan TANNEHILLTAN-uh-hill

...TAH-zhay

.. WHY-lee

. ZINT-ner

Rookies are underlined

Dillon RADUNZ

AZEEZ AL-SHAAIR..... uh-ZEEZ al-SHY-er

TREYLON BurksTRAY-lin

KEONDRE Coburn.....kee-AHN-dray

Chig OKONKWO oh-KAHN-kwoh

Peter SKORONSKI skuh-RON-ski

.... RAY-dinz

SEAHAWKS SPECIALISTS

- 1							
	K	5	Jason Myers				
	ко	5	Jason Myers				
	Р	4	Michael Dickson				
	Н	4	Michael Dickson				
	PR	31	DeeJay Dallas	11	Jaxon Smith-Njigba		
	KOR	1	Dee Eskridge	31	DeeJay Dallas	<u>25</u>	Kenny McIntosh
	LS	41	Chris Stoll				

TODAY'S OFFICIALS

Referee	Shawn Smith (1
Umpire	Bryan Neale (9
Down Judge	Jay Bilbo (8
Line Judge	Jeff Seeman (4
Field Judge	Dyrol Prioleau (10
Side Judge	Clay Reynard (1
Back Judge	Dino Paganelli (10
Replay Official	Mike Wimm

SEAHAWKS PRONUNCIATIONS

)	SLAHAWNS FIX	- CHUNCIATIONS	•
)	Nick BELLOREbuh-LOR	JARRAN ReedJARE-in	
)	Zach CHARBONNET SHAR-buh-nay	Jaxon Smith-NJIGBAin-JIGG-buh	
)	QUANDRE DiggsKWAHN-dray	Chris STOLL stole	
)	BOYE MAFEboy-YAY mah-FAY	DARRELL TaylorDARE-ull	
)	RAIQWON O'NealRAY-kwahn	DEVON WitherspoonDEV-in	
á	OLU OLUWATIMI	RIQ Woolenreek	
r	OH-loo OH-loo-wah-TIMM-ee	DAREKE Youngduh-REEK	

SEAHAWKS

0124567891146921223266733133844451255555555666777758844789935799	Devin BUSH Dee ESKRIDGE Drew LOCK Michael DICKSON Jason MYERS Quandre DIGGS Geno SMITH Coby BRYANT Kenneth WALKER III Jaxon SMITH-NJIGBA DK METCALF Tyler LOCKETT Jake BOBO Julian LOVE Devon WITHERSPOON Tre BROWN Artie BURNS Kenny McINTOSH Zach CHARBONNET Riq WOOLEN Michael JACKSON DeeJay DALLAS Jamal ADAMS Brady RUSSELL Chris STOLL Nick BELLORE Olu OLUWATIMI Darrell TAYLOR Boye MAFE Bobby WAGNER Dre'Mont JONES Jordyn BROOKS Frank CLARK SR Derick HALL Jon RHATTIGAN Evan BROWN McClendon CURTIS Charles CROSS Damien LEWIS Jason PETERS Abraham LUCAS Ahthony BRADFORD Stone FORSYTHE Raiqwon O'NEAL Dareke YOUNG Colby PARKINSON Noah FANT Will DISSLY Jarran REED Cameron YOUNG Myles ADAMS Mario EDWARDS JR Leonard WILLIAMS	QBPKSBBBBBBBBBBBBBBBBBBBBBBBBBBBBBBBBBBB
--	--	--

	PRACTIC	E S	QUAD
3	Cody ThompsonWR	64	Austin FaoliuNT
5	Sean Mannion QB	74	Jake Curhan
3	Lance BoykinCB	82	Cody WhiteWR
3	Kelvin JosephCB	85	Tyler MabryTE
ļ	Jonathan Sutherland. S	86	Easop Winston JrWR
)	Ty Okada S	88	Cade JohnsonWR
)	Bryant KobackRB	92	Hamilcar Rashed JrDE
)	Patrick O'Connell LB		

TITANS

	IIIANO	
2	AL-SHAAIR, Azeez	Ll
96	AUTRY, Denico	
23	AVERY, Tre	
97	BOHANNA, Quinton	
55	BREWER, Aaron	
44	BROWN, Mike	
60	BRUNSKILL, Daniel	
16	BURKS, Treylon	
91	COBURN, Keondre	
46	COX, Morgan	
71	DILLARD, Andre	
14	DOWELL, Colton	
79	DUNCAN, Jaelyn	
38	EDMUNDS, Terrell	
6	FOLK, Nick	
33	GARROR, Eric	
50	GIBBENS, Jack	
57	GIFFORD, Luke	
51	GIPSON, Trevis	
22		
37	HENRY, Derrick	
	HOOKER, Amani	
10	HOPKINS, DeAndre	
94	JOHNSON, Jaleel	
40	KENDALL, Anthony	
49	KEY, Arden	
12	KINSEY, Mason	
58	LANDRY III, Harold	
62	LEVIN, Corey	
8	LEVIS, Will	
21	McCREARY, Roger	
69	McLENDON JR., TK	
24	MOLDEN, Elijah	
11	MOORE, Chris	
42	MURPHY, Caleb	
0	MURPHY-BUNTING, Sean	
85	OKONKWO, Chig	
18	PHILIPS, Kyle	
86	RADER, Kevin	
75	RADUNZ, Dillon	
41	REESE IV, Otis	
98	SIMMONS, Jeffery	
77	SKORONSKI, Peter	
32	SPEARS, Tyjae	
17	TANNEHILL, Ryan	
72	THROCKMORTON, Calvin	
35	WALLACE, K'Von	
54	WALLOW, Garret	
20	WARD, Jonathan	
99	WEAVER, Rashad	
88	WESCO, Trevon	
81	WHYLE, Josh	
7	WILLIS, Malik	QI
13	ZENTNER, Ty	

۷O.	NAME TE	NNE POS.			TITA AGE	NS EXP.	COLLEGE
0	Sean Murphy-Bunting		6-0	195	26	5	Central Michigan
2	Azeez Al-Shaair	LB	6-2	228	26	5	Florida Atlantic
6	Nick Folk	K	6-1	225	39	16	Arizona
7	Malik Willis	QB	6-1	219	24	2	Liberty
8	Will Levis	QB	6-4	229	24	Ŕ	Kentucky
10	DeAndre Hopkins	WR	6-1	212	31	11	Clemson
11	Chris Moore	WR	6-1	200	30	8	Cincinnati
12	Mason Kinsey	WR	5-11	200	25	1	Berry College
13	Ty Zentner	P	6-2	199	25	Ŕ	Kansas State
14	Colton Dowell	WR	6-3	212	24	R	Tennessee-Martin
16	Treylon Burks	WR	6-2	225	23	2	Arkansas
17	Ryan Tannehill	QB	6-4	217	35	12	Texas A&M
18	Kyle Philips	WR	5-11	189	24	2	UCLA
20	Jonathan Ward	RB	6-0	202	26	4	Central Michigan
21	Roger McCreary	CB	5-11	190	23	2	Auburn
22	Derrick Henry	RB	6-3	247	29	8	Alabama
23	Tre Avery	CB	5-11	181	26	2	Rutgers
24	Elijah Molden	DB	5-10	192	24	3	Washington
32	Tyjae Spears	RB	5-11	195	22	Ř	Tulane
33	Eric Garror	DB	5-8	174	23	R	Louisiana-Lafayette
35	K'Von Wallace		5-11	205	26	4	Clemson
37	Amani Hooker	S S	5-11	210	25	5	Iowa
38	Terrell Edmunds	Š	6-1	217	26	6	Virginia Tech
10	Anthony Kendall	СВ	5-10	188	24	Ř	Baldwin Wallace
11	Otis Reese IV	LB	6-3	214	25	R	Mississippi
12	Caleb Murphy	OLB	6-3	254	24	R	Ferris State
14	Mike Brown	S	6-1	215	24	1	Miami (Ohio)
16	Morgan Cox	ĹS	6-4	233	37	14	Tennessee
19	Arden Key	OLB	6-5	240	27	6	Louisiana State
50	Jack Gibbens	LB	6-3	242	25	Ĭ	Minnesota
51	Trevis Gipson	OLB	6-4	263	26	4	Tulsa
54	Garret Wallow	LB	6-2	230	24	3	Texas Christian
55	Aaron Brewer	G/C	6-1	295	26	4	Texas State
57	Luke Gifford	LB	6-3	243	28	5	Nebraska
58	Harold Landry III	OLB	6-2	252	27	6	Boston College
60	Daniel Brunskill	OL	6-5	300	29	5	San Diego State
32	Corey Levin	C/G	6-4	307	29	5 5	Chattanooga
69	TK McLendon Jr.	DE	6-4	275	24	R	Eastern Kentucky
71	Andre Dillard	Τ	6-5	315	28	5	Washington State
72	Calvin Throckmorton	OL	6-5	311	27	3	Oregon
75	Dillon Radunz	OL	6-6	301	25	3	North Dakota State
77	Peter Skoronski	OL	6-4	313	22	R	Northwestern
79	Jaelyn Duncan	OL	6-6	306	23	R	Maryland
31	Josh Whyle	TE	6-7	248	24	R	Cincinnati
35	Chig Okonkwo	TE	6-3	238	24	2	Maryland
36	Kevin Rader	TE	6-4	250	28	3	Youngstown State
38	Trevon Wesco	TE	6-3	267	28	5	West Virginia
91	Keondre Coburn	DL	6-2	332	23	R	Texas
94	Jaleel Johnson	DT	6-3	316	29	7	Iowa
96	Denico Autry	DL	6-5	285	33	10	Mississippi State
97	Quinton Bohanna	DL	6-4	360	24	3	Kentucky
98	Jeffery Simmons	DT	6-4	305	26	5	Mississippi State
aa	Pachad Maayar	OLB.	6-1	250	26	2	Dittehurah

TITANS COACHES

HEAD COACH: MIKE VRABEL
SHANE BOWEN (def. coord.), TIM KELLY (off. coord.), BRIAN BELL (asst. dir. of sports performance), SCOTT BOOKER (safeties), KYLAN BUTLER (off. asst.), RYAN CROW (outside linebackers), TONY DEWS (tight ends), JUSTIN HAMILTON (def. quality control), CHRIS HARRIS (def. pass game coord./cornerbacks), JASON HOUGHTALING (off. line), MATT JONES (off. line asst.), BOBBY KING (inside linebackers), ZAK KUHR (inside linebackers asst.), ANTHONY LEVINE (special teams asst.), LORI LOCUST (def. quality control), CHARLES LONDON (pass game coord./quarterbacks), CLINTON McMILLAN (def. line asst.), ROB MOORE (wide receivers), PAT O'HARA (passing game analyst), JUSTIN OUTTEN (run game coord./running backs), FRANK PIRAINO (dir. of sports performance), TOM QUINN (special teams asst.), HALEY ROBERTS (sports performance asst.), TYLER ROUSE (sports performance asst.), LUKE STOCKER (off. asst.), JOHN STREICHER (dir. of football admin.) MIKE SULLIVAN (asst. off. line), TERRELL WILLIAMS (asst. head coach - def./def. line).

SEVHVINKS

	SE	ATTI	LE S	SEA	HAN	NKS	3
NO.	NAME	POS.	HT.	WT.	AGE	EXP.	COLLEGE
0	Devin Bush	LB	5-11	234	25	5	Michigan
1	Dee Eskridge	WR	5-9	190	26	3	Western Michigan
2	Drew Lock	QB	6-4	228	27	5	Missouri
4	Michael Dickson	Р	6-2	208	27	6	Texas
5	Jason Myers	K	5-10	190	32	9	Marist
6	Quandre Diggs	S	5-9	197	30	9	Texas
7	Geno Smith	QB	6-3	221	33	11	West Virginia
8	Coby Bryant	CB/S	6-1	193	24	2	Cincinnati
9	Kenneth Walker III	RB	5-9	211	23	2	Michigan State
11	Jaxon Smith-Njigba	WR	6-0	197	21	R	Ohio State
14	DK Metcalf	WR	6-4	235	26	5	Mississippi
16	Tyler Lockett	WR	5-10	182	31	9	Kansas State
19	Jake Bobo	WR	6-4	207	25	R	Duke
20	Julian Love	S	5-11	195	25	5	Notre Dame
21	Devon Witherspoon	CB	6-0	185	23	R	Illinois
22	Tre Brown	CB	5-10	185	26	3	Oklahoma
23	Artie Burns	CB	6-0	187	28	8	Miami
25	Kenny McIntosh	RB	6-0	204	23	R	Georgia
26	Zach Charbonnet	RB	6-1	214	22	R	UCLĂ
27	Riq Woolen	CB	6-4	210	24	2	Texas-San Antonio
30	Michael Jackson	CB	6-1	210	26	5	Miami
31	DeeJay Dallas	RB	5-10	214	25	4	Miami
33	Jamal Adams	S	6-1	213	28	7	Louisiana State
38	Brady Russell	TE	6-3	250	25	R	Colorado
41	Chris Stoll	LS	6-2	255	25	R	Penn State
44	Nick Bellore	FB/LB	6-1	250	34	13	Central Michigan
51	Olu Oluwatimi	C	6-2	309	24	R	Michigan
52	Darrell Taylor	LB	6-4	267	26	4	Tennessee
53	Boye Mafe	LB	6-4	261	25	2	Minnesota
54	Bobby Wagner	LB	6-0	242	33	12	Utah State
55	Dre'Mont Jones	DE	6-3	281	26	5	Ohio State
56	Jordyn Brooks	LB	6-0	240	26	4	Texas Tech
57	Frank Clark Sr.	LB	6-3	265	30	9 R	Michigan
58	Derick Hall	LB	6-3	254	22 24		Auburn
59 63	Jon Rhattigan	LB C	6-0 6-3	236 320	24 27	3 6	Army Southern Methodist
66	Evan Brown McClendon Curtis	T	6-6	325	24	R	Tennessee-Chattanooga
67	Charles Cross	†	6-5	311	24	2	Mississippi State
68	Damien Lewis	Ġ	6-2	327	26	4	Louisiana State
70	Jason Peters	T	6-4	328	41	20	Arkansas
72	Abraham Lucas	†	6-6	322	25	20	Washington State
75	Anthony Bradford	Ġ	6-4	332	22	R	Louisiana State
78	Stone Forsythe	T	6-8	307	25 25	3	Florida
79	Raigwon O'Neal	†	6-4	305	23	R	UCLA
83	Dareke Young	WR	6-2	224	23 24	2	Lenior-Rhyne
84	Colby Parkinson	TE	6-7	265	24	4	Stanford
87	Noah Fant	ΤΈ	6- <i>1</i>	249	26	5	lowa
89	Will Dissly	ΤĒ	6-4	265	27	6	Washington
90	Jarran Reed	NT	6-3	306	31	8	Alabama
93	Cameron Young	NT	6-3	304	23	R	Mississippi State
95	Myles Adams	DE	6-2	290	25 25	4	Rice
97	Mario Edwards Jr.	DE	6-3	280	29	9	Florida State
99	Leonard Williams	DE	6-5	300	29	9	Southern California

SEAHAWKS COACHES

HEAD COACH: PETE CARROLL

CLINT HURTT (def. coord.), LARRY IZZO (special teams coord.), SHANE WALDRON (off. coord.), ROY ANDERSON (secondary), NATE CARROLL (senior off. asst.), ANDY DICKERSON (off. line), THOMAS GARCIA (strength & conditioning asst.), JOHN GLENN (linebackers), DONOVAN JACKSON (off. asst.), BT JORDAN (pass rush specialist), KERRY JOSEPH (asst. quarterbacks), KELI'I KEKUEWA (asst. off. line), SANJAY LAL (off. passing game coord./ wide receivers), DAMIONE LEWIS (asst. def. line/def. tackles), IVAN LEWIS (head strength & conditioning), PAT McPHERSON (tight ends), CHAD MORTON (run game coord./running backs), GREG OLSON (quarterbacks), MARK PHILIPP (strength & conditioning asst.), ROBBIE PICAZO (off. asst.), KARL SCOTT (def. passing game coord/senior asst.), DeSHAWN SHEAD (asst. def. backs/cornerbacks), CARL SMITH (associate head coach), TRACY SMITH (asst. special teams), GRANT STEEN (strength & conditioning asst.), NEIKO THORPE (def. asst.), WILL TUKUAFU (def. asst.) def. line), DANNY VAN DIJK (strength & conditioning asst.), JAMIE YANCHAR (strength & conditioning asst.).

	SEARAWKS
33	ADAMS, JamalS
95	ADAMS, MylesDE
44	BELLORE, NickFB/LB
19	BOBO, JakeWR
75	BRADFORD, Anthony G
, 5 56	BROOKS, JordynLB
30 33	BROWN, EvanC
22	BROWN, TreCB
3 33	BRYANT, CobyCB/S
23	BURNS, ArtieCB
)	BUSH, DevinLB
26	CHARBONNET, ZachRB
57	CLARK SR., FrankLB
67	CROSS, CharlesT
66	CURTIS, McClendonT
31	DALLAS, DeeJayRB
4	DICKSON, MichaelP
6	DIGGS, QuandreS
39	DISSLY, Will TE
97	EDWARDS JR., MarioDE
1	ESKRIDGE, DeeWR
87	FANT, NoahTE
78	FORSYTHE, StoneT
58	HALL, DerickLB
30	JACKSON, MichaelCB
55	JONES, Dre'MontDE
86	LEWIS, DamienG
2	LOCK, DrewQB
16	LOCKETT, TylerWR
20	LOVE, JulianS
72	LUCAS, AbrahamT
53	MAFE, BoyeLB
25	McINTOSH, KennyRB
14	METCALF, DKWR
5	MYERS, JasonK
79	O'NEAL, RaiqwonT
51	OLUWATIMI, Olu C
84	PARKINSON, Colby TE
70	PETERS, JasonT
90	REED, JarranNT
59	RHATTIGAN, JonLB
38	RUSSELL, BradyTE
7	SMITH, GenoQB
11	SMITH-NJIGBA, JaxonWR
41	STOLL, ChrisLS
52	TAYLOR, DarrellLB
5 4	WAGNER, BobbyLB
9	WALKER III, KennethRB
99	WILLIAMS, Leonard DE
21	WITHERSPOON, Devon . CB
27	WOOLEN, RiqCB
2 <i>1</i> 93	YOUNG, CameronNT
93 83	YOUNG, CarreleWR



TENNESSEETITANS LAST WELLS CANGE GILPS

TITANS LET LATE LEAD SLIP AWAY, LOSE 20-17 TO SEAHAWKS

BY JIM WYATT TENNESSEETITANS.COM DECEMBER 24, 2023

NASHVILLE – On Christmas Eve, the Titans walked away emptyhanded.

Another close loss – this time 20-17 to the Seahawks – left the team disappointed once again.

"There are no moral victories in life, no moral victories in professional football," Coach Mike Vrabel said after the game. "I thank the staff. I thank the players. But we strive for much more than that – that's plain and simple. That's the mindset we must have to get back out of this thing."

The Titans have now lost seven games by single digits, including five losses by four points or less.

After taking a late lead, the Titans saw a win slip away as the Seahawks rallied for the win at Nissan Stadium.

When the Titans got the ball back, they couldn't rally themselves, and they dropped to 5-10 with the loss.

"It's no longer draining, because we've been doing it all year," edge rusher Arden Key said. "We just have to find a way. It's just one play. We have to find that one play to get us over the hump. We just have to be a better situational football team. ... We have to do better.

"We lost. We have to find a way to be better. There's no such thing as moral victories. You either win or you lose, and we lost today."

Ryan Tannehill started at quarterback in place of an injured Will Levis, and he completed 18-of-26 passes for 152 yards, but he was sacked six times.

Running back Derrick Henry ran for 88 yards and a touchdown, and he also threw for another score.

But it wasn't enough.

The Titans took the lead 17-13 with 3:21 left on a two-yard touchdown run by Henry, which capped a 15-play, 75-yard drive that took 8:49 off the clock.

But the Seahawks got the ball back and scored on a five-yard touchdown pass from quarterback Geno Smith to tight end Colby Parkinson with 57 seconds left to reclaim the lead.

Tannehill was sacked twice when the Titans got the ball back, and a potential game-tying drive fizzled out

"It's brutal," Tannehill said. "You keep yourself in the game, find a way to take the lead late, then they got the lead and then we didn't do enough to score. Yeah, it's draining. We had guys out there battling, fought through a lot of injuries. I'm proud of the guys and the way we battled, but we just came up a few plays short and we have to find a way to make those tough plays."

After a scoreless first quarter, the Titans took a 7-0 lead early in the second quarter on a 12-yard touchdown pass from Henry to tight end Chig Okonkwo, which capped off a six-play, 57-yard drive.

The Seahawks cut the lead to 7-3 on a 28-yard field goal by kicker Jason Myers, before a 33-yard field goal by Titans kicker Nick Folk with 3:18 left in the second quarter gave the Titans a 10-3 at the half.

The Seahawks made it 10-6 early in the third quarter on another field goal by Myers, this one from 27 yards. Titans defensive back Terrell Edmunds broke up a Smith pass intended for DK Metcalf on third down, which stopped the drive, and forced the field goal.

The Seahawks then took the lead at 13-10 on an 11-yard touchdown

pass from Smith to Metcalf with 12:10 left in the fourth quarter.

Then came the final back-and-forth, and the Titans left disappointed once again.

"It's frustrating," Henry said. "We have two games left, and we have to do our best to win those. A tough one today."

The Titans return to action next Sunday against the Texans in Houston.

SIX THINGS THAT STOOD OUT FOR THE TITANS IN SUNDAY'S LOSS TO THE SEAHAWKS

BY JIM WYATT TENNESSEETITANS.COM DECEMBER 24, 2023

NASHVILLE – The Titans lost 20-17 to the Seattle Seahawks on Sunday at Nissan Stadium.

Here's a look at six things that stood out from the contest:

Tannehill's Day

Ryan Tannehill started quarterback in place of an injured Will Levis, and he nearly guided the team to victory. Tannehill threw for 152 yards while also running for 37 more on a pair of scrambles. Tannehill guided a 15-play, 75-yard drive late that gave the Titans the lead. But after the Seahawks reclaimed the lead, the Titans got the ball back, and they couldn't get in position to answer back. Tannehill was sacked six times in the game, including two sacks in the final series when Tannehill said the offense was trying to make plays downfield with long-developing routes. "I definitely had to get back in the flow a little bit," Tannehill said. "But it felt good to be back out there. I felt like once we settled in a little bit, it felt good." What doesn't feel good: Titans quarterbacks have now been sacked 56 times in 15 games this season.

Running Game

A week after being stifled in the run game, the Titans were much more effective running the football on Sunday. Running back Derrick Henry ran for 88 yards on 19 carries, a 4.6-yard average, and Tyjae Spears carried the ball nine times for 40 yards. Throw in Tannehill's rushing yards and the Titans racked up 162 yards on the ground against the Seahawks. "The line did a great job being physical," Henry said. "The guys blocked, and I just made my reads, and tried to make something out of it."

Tre Avery's Tough Day

Titans cornerback Tre Avery was victimized several times down the stretch while in coverage. It was Avery who was flagged for defensive pass interference on Seahawks receiver DK Metcalf at the five-yard line, and it was also Avery in coverage on Seattle's lastminute touchdown pass to tight end Colby Parkinson. Earlier in the fourth quarter, Avery was in coverage on Geno Smith's 11-yard touchdown pass to Metcalf. "It's definitely tough; we work hard," Avery said after the game. "There's some plays we want back, that we wish we could get back. It's definitely the worst feeling."

Penalties

Titans Coach Mike Vrabel calls it "dumb (stuff) that hurts the team." On Sunday, the Titans failed to make plays when it mattered most, but they also made things harder on themselves with penalties. Wallow. Linebacker Garret defensive back Mike Brown and defensive lineman Jaleel Johnson all picked up 15-yard personal foul penalties for roughing. On the day, the Titans were flagged 10 times for 97 yards. The Titans aren't good enough to help the opponent, which they did on Sunday.

Young Peyton Manning

Derrick Henry likes to refer to himself as a "young Peyton Manning." It started after Henry first started getting opportunities to throw the football. Well, Henry got another chance on Sunday, and his success continued. Henry threw a career-long 14-yard touchdown toss to tight end Chig Okonkwo to give the Titans a 7-3 lead in the second quarter. In his career, Henry has now completed 7-of-9 passes for four touchdowns. "It was exactly how we practiced it," Okonkwo said. "Derrick put it out there, and it was a touchdown."

Another Close Loss

With Sunday's loss, the Titans have now lost seven games by single digits, including five losses by four points or less. The team has lost three consecutive games (with a win over Miami sandwiched in between) by three points, and two of those loss came in overtime. A play here or there in each game, and the Titans could be on a five-game winning streak. Instead these Titans are 5-10. The frustration can be seen on the faces of coaches, and players. "It's no longer draining, because we've been doing it all year," edge rusher Arden Key said. "We have to find a way to be better. There's no such thing as moral victories. You either win or you lose, and we lost."

TENNESSEE TITANS LOSE, BUT SHOW PRIDE AGAINST SEATTLE SEAHAWKS | ESTES

BY GENTRY ESTES NASHVILLE TENNESSEAN DECEMBER 24, 2023

Three rapid observations from the Tennessee Titans' 20-17 loss to the Seattle Seahawks on Sunday at Nissan Stadium:

Titans show some pride

Meaningless late-season NFL games will take some getting used to around here. This game was the first of the Mike Vrabel era that didn't carry playoff implications for the Titans.

But it wasn't that bad.

The game was entertaining. The weather was nice. The crowd at Nissan Stadium was surprisingly solid on Christmas Eve — albeit heavily shaded in Seahawks neon green. And the Titans played with pride. They carried a lead into the fourth quarter, lost it, regained it and then finally succumbed in the final minute to an opponent that needed the win a lot more.

Wasn't perfect by any means. The Titans' offensive line still struggled to protect the quarterback, allowing six sacks with Ryan Tannehill back there in place of Will Levis. And defensively, they allowed the Seahawks a 96-yard, go-ahead TD drive. The Titans answered with a 75-yard match of their own to retake the lead before the Seahawks responded for a TD with 57 seconds remaining.

It was a loss, but it was an admirable performance for a badly shorthanded Titans team. A defense full of relative no-names stepped up and played well, especially up front, keeping Seattle out of the end zone for the first three quarters.

Offensively, the Titans got the run game rolling after struggling mightily in that area a week ago,

which allowed them to shorten the game and limit possessions. Derrick Henry finished with 88 rushing yards and touchdowns both throwing and running.

Though the Titans' effort Sunday wasn't surprising, it reflected well on Vrabel and the coaching staff, given the circumstances.

"There are no moral victories in life. There are no moral victories in professional football," Vrabel said. "I thank the staff. I thank the players. But again, we strive for much more than that. That's plain and simple. That's the mindset that we must have to get back out of this thing."

Welcome back, No. 17

Levis' ankle injury put Tannehill back in the starting quarterback role for the first time since he was hurt during the Titans' Oct. 15 loss to the Baltimore Rayens in London.

Tannehill wasn't spectacular, but he played reasonably well, shaking off the rust from his own ankle injury and showing some elusiveness with his scrambling. It was a nice opportunity for him to show other NFL teams that he's healthy and worthy of a deal in the offseason.

Levis was inactive Sunday and not in uniform, though he spent the game on the Titans sideline. His ankle problem goes back further than last week's loss to the Houston Texans, and he aggravated it during overtime of that game. The injury is similar to the one that forced Tannehill out of the lineup earlier this season, allowing Levis to debut and pass him on the depth chart.

Who are these guys?

Felt a little like a preseason game for the Titans, given the long list of injured players who landed on injured reserve or the inactive list for this game.

Sunday's starters included right guard Andrew Rupcich and extra offensive lineman John Ojukwu (both were activated Saturday from the practice squad), inside linebacker Otis Reese, safety Mike Brown and defensive lineman Marlon Davidson.

Just in the past week, the Titans put defensive tackle Jeffery Simmons, linebackers Jack Gibbens and Luke Gifford, safety Amani Hooker and receiver Nick Westbrook-Ikhine on injured reserve. In addition to Levis, guard Daniel Brunskill, receiver Kyle Philips, safety K'Von Wallace and cornerback Sean Murphy-Bunting were sidelined by injuries.

WHAT DID RYAN TANNEHILL TELL DERRICK HENRY ON THE FIELD? IT WASN'T WHAT YOU THINK | ESTES

BY GENTRY ESTES NASHVILLE TENNESSEAN DECEMBER 24, 2023

Savor the mental photos. Enjoy it while you still can. We'd witnessed this scene plenty of times at Nissan Stadium. What made this time special was that we can't know if we'll ever see it again.

First-and-goal at the 2-yard line, final minutes of a close game. Ryan Tannehill has directed a late march, and he's behind center as the fans start a slow, familiar chant:

Hen-ry. Hen-ry.

They know who's getting it. Everyone knows who's getting it. He gets it anyway.

Touchdown, Tennessee Titans. Touchdown, Derrick Henry.

"Kind of reminded me of rookie year a little bit, watching those guys," Tennessee Titans safety Elijah Molden said. "... We've been in those situations in the past, and we've come out on the winning side."

He's right. Had this been 2019 or 2020 or 2021, Henry's 2-yard touchdown run with 3:21 remaining against the Seattle Seahawks on Christmas Eve likely would have held up as the game-winning score in an important victory at a pivotal time of the season.

But this is 2023. And in 2023, the Titans find ways to lose these games.

In this instance, it was by allowing the Seahawks to answer with a 75yard touchdown drive to retake the lead and claim a 20-17 victory when the Titans' offense couldn't answer in the final minute. Just the latest dose of late-game misery for the Titans (5-10), whose most recent three defeats at home, including Sunday's, all have been by three points.

"We were battling. We were competing," Titans coach Mike Vrabel said. "Sometimes, that's just not enough."

It hasn't been enough for most of this disappointing season, which will be remembered largely as a transitional year for these Titans. This was the year they moved away from Tannehill to rookie Will Levis at quarterback. Tannehill has two games remaining in Tennessee, and if Levis is healthy, he'll be out there. If he's not healthy, it'll be Tannehill. But after that, Tannehill will be somewhere else.

Henry, too, might have only two games left as a Titans player. It's possible — more possible than with Tannehill — that he'll be back. But Henry's contract is expiring, too. That leaves no guarantees.

When asked about it after last week's Houston game, Henry was surprisingly reflective, saying, "I'll just try to give my all these last three games and leave it all on the field." Some took his answer to mean Henry was acknowledging that he wouldn't be back — and that wasn't the case.

Nonetheless, the expiration date is approaching quickly on a successful Titans era that'll be relived largely through the efforts of Tannehill and Henry.

For those sentimental about such things, Sunday's Seattle game was enduring. Levis' ankle injury meant Tannehill started for the first time since the Titans were in London on Oct. 15.

He admitted that he was a little rusty. He completed 18-of-26 passes for 152 yards despite being sacked six times (that, too, is a recurring theme of 2023).

Vintage Tannehill didn't show up until the fourth quarter. Trailing 13-

10, the Titans moved 75 yards in 15 plays. So often a clutch quarterback during his Titans heyday, Tannehill was 5-for-5 on this drive for 47 yards. Henry ran six times for 18 yards, continuing an 88-yard afternoon in which he looked more like the old Henry than he has in recent weeks.

And when the drive ended with Henry's 2-yard touchdown, the Titans' veteran quarterback and running back embraced briefly on the field and shared a few words.

What was that about? Some dramatic, cinema-worthy line?

Nah.

Tannehill said he warned Henry to be ready for another snap, just because he thought his knee might have been down short of the goal line.

"It wasn't a nostalgic moment at all," Tannehill said with a smile.

"Enjoy, obviously, every time I get to share the field with Derrick," he added. "We have a lot of fun together. Made a lot of plays and won a lot of games."

MIKE VRABEL WON'T TALK MORAL VICTORIES, EVEN IF TENNESSEE TITANS JUST HAD A TEXTBOOK ONE

BY NICK SUSS NASHVILLE TENNESSEAN DECEMBER 24, 2023

It isn't supposed to be like this. Even in his first year in the league, linebacker Otis Reese knows it.

"It definitely feels weird," Reese said. "Me, my first year in the league, a lot of the guys that I did training camp with, they're not here. And a lot of guys that I did Week 5 or Week 1 with, they're not here. It's like a whole other team. It kind of does feel like training camp."

The Tennessee Titans lost another close one again Sunday, blowing a fourth-quarter lead to fall 20-17 at home against the Seattle Seahawks. But the team that lost to the Seahawks wasn't really the same team that lost so many of the early season games. Twenty of the players who saw the field in the Week 1 loss to the New Orleans Saints weren't even on the active roster against the Seahawks. Twenty-one of the guys who played in Week 8 — the first start of the Will Levis era - weren't available against the Seahawks. Heck, there were nine guys unavailable to the Titans Sunday who played last week.

Contrast that against the Seahawks, who started 18 players Sunday who also started Week 1, and it's tough to call this a fair fight.

Obviously these Titans are no stranger to roster turnover. The 2021 team set the NFL record for the most players used in a single season and still earned the AFC's No. 1 seed. By the end of the 2022 season, the players on injured reserve accounted for 49.7% of the team's spending against the salary cap.

The crucial difference is these Titans have lost games they had chances to win. These Titans are 4-7 in games decided by eight points or

fewer. Their past three losses have come by a total of nine points, and they have led in the fourth quarter or overtime in all of them.

Losses add up . . . but to what?

With all of these close losses, multiple Titans admit they're starting to feel a little numb. Defensive end Arden Key said the narrow defeats are getting so commonplace that they don't wear on him anymore — they have graduated past frustrating. He says the defense did everything a team can to put itself in position to lose on the final drive, allowing long third-down conversions and committing penalties and lapsing in the red zone.

Safety Elijah Molden said there's seldom ever a time he loses and doesn't wake up in a cold sweat at 3 a.m. reliving a mistake. But he agreed with Key that it's getting harder to wallow when the impetus for all the wallowing keeps repeating itself.

"I think that's our seventh loss that's been a one-score game," Molden said. "I think we've had so many times where it was like, 'Oh, that one hurt.' They're all close. And they're not coming out in our favor."

Titans coach Mike Vrabel reiterated his belief that there are no moral victories in the NFL, or in life. Even if the Titans nearly beat a playoff contender by using 10 players who weren't with the team in training camp. Even if the Titans averaged more than 5 yards per carry behind an offensive line that started three rookies and a guy signed off the practice squad Saturday.

Even if the Titans held star receiver D.K. Metcalf to four catches despite missing four starters in the secondary, or held Seattle below 3 yards per carry without their two starting defensive tackles and with Reese making his first NFL start at linebacker. Even if they did all this without their new starting quarterback.

No moral victories.

Just weird, surreal losses that players like Reese know are weird and surreal even if they haven't been around long enough to know anything else.

"Over camp, over training camp, over OTAs, you build that chemistry with guys," Reese said. "Football, this game is built on chemistry. It's a brotherhood. So when new guys come in, you've got to embrace them and let them know, like, we believe in you. But it definitely is challenging when you bring a lot of new guys and new faces in."

TITANS UNDONE BY SACKS AGAIN AS THEY FALL TO 5-10

BY PAUL KUHARSKY PAULKUHARSKY.COM DECEMBER 24, 2023

NASHVILLE, Tenn. – The late game-losing drive we saw the Titans allow Seattle to piece together at Nissan Stadium Sunday to secure a 20-17 win didn't hit as hard because the path to defeat has become so common, making us somewhat numb to it.

Ka'imi Fairbairn kicked a gamewinning field goal in overtime for the Texans just a week earlier. Gardner Minshew connected with Alec Pierce for 55 yards, putting the Colts on the porch for an OT TD in Week 13. In Pittsburgh back on Nov. 2, the Steelers went 92 yards in 11 plays to move ahead for good late.

So when the Seahawks got the ball down 4 with 3 minutes and 21 seconds left, it was not hard to envision what was about to unfold.

A defense that started five players we didn't know back when the camp started – Marlon Davidson, Jaleel Johnson, Otis Reese, Eric Garror and Mike Brown – failed to hold, allowing three third-down conversions during a 14-play, 75-yard drive that ended when Geno Smith hit tight end Colby Parkinson for a 5-yard touchdown.

The Titans had 57 seconds and a timeout to get in range for Nick Folk to tie it with a field goal and force overtime, but they didn't come close.

Ryan Tannehill held the ball for what seemed like an eternity, trying to allow something to develop and was sacked by Boye Mafe on a play that took 7 seconds and forced the team to use the timeout right away. He found a 17-yard pass to Chig Okonkwo. The offense spiked the ball with 35 seconds left and Tannehill dropped back and waited a long time again, taking a 10-yard sack. By the time they got off

another snap, 18 seconds had elapsed.



With 11 seconds remaining, he found Colton Dowell for a 3-yard gain and time expired before the Titans could get back to the line to clock the ball again.

So bad.

Three perspectives, from the quarterback, the coach and a key lineman:

"We've got to cover some ground there, right?" Tannehill said. "You can't be throwing the ball to the check-downs and expect to be getting the 40 yards we needed to be able to take a shot, a swing at it. So, yeah, we had long-developing routes, we're trying to push the ball down the field and it didn't happen.

"Those sacks are tough to overcome in 2-minute," Vrabel said. "We talk to our defense about the sacks really make it difficult, especially when you have to use your timeouts. So, we've got to make sure that we try to get rid of it, and we try to get open quicker, and we try to protect a little bit longer."

"Two minutes is obviously a tough situation to be in as an O-line, given the nature of throwing the ball and the D-line knows you're throwing and they can kind of tee off a little bit," Peter Skoronski said. "I haven't seen the film and don't know exactly what broke down, but we've always got to do a better job of that. You've got to be great in those critical situations. There were times like Miami where we were and today where we weren't. It's where you get motivated as an O-lineman, it's where you make your money."

In all, Tannehill took six sacks. The Titans have now allowed 56 sacks of Tannehill, Will Levis and Malik Willis with two games remaining. The offense allowed 56 in 2019 when a full season was 16 games.

Somehow, based on all the new pieces the Titans had to plug in, the idea of a moral victory was raised to Vrabel, and he had none of it.

It was predictable that Vrabel would find nothing to savor or celebrate in this. The Titans fought and scrapped and were in it. They needed to find a way to finish,

"There are no moral victories in life, there are no moral victories in professional football," he said. "I thank the staff. I thank the players. But again, we strive for much more than that. That's plain and simple. That's the mindset that we must have to get back out of this thing and find a way to win next week."

As for the defense and the failure to make a stop, there is a degree of acceptance. And why wouldn't there be?

"It's been like that all season," said Arden Key, who had one of the Titans' three sacks. "You just try to find ways to stop it. We up and down. Sometimes, we'll close out 2-minute. Sometimes we won't. The frustrating part is pretty much over with because we've been doing it all year."

Two other issues out of this game...

Tre Avery: The evidence will be clear on several guys who simply cannot be on the roster in 2024.

One of them is reserve cornerback Tre Avery, who started for the second time this season and has played in 14 of 15 games. If Avery is in a depth role, injuries are going to put him in position to be called on to start.

While he's a scrappy fighter they've got to get to a point where they upgrade who they will be calling on if they are diminished by injuries. Sunday they were without their top two corners, with Kristian Fulton (hamstring) on IR and Sean Murphy-Bunting (hip) also sidelined.

In the fourth quarter, Avery was beaten by DK Metcalf on an 11-yard TD pass to the back pylon, called for a defensive holding penalty that was declined, flagged for pass interference against Metcalf that put the Seahawks on the 5-yard line on the game-winning drive and gave up the go-ahead touchdown to Parkinson in a mismatch of eight inches and 83 pounds.

That last one can certainly be an assignment problem, and drawing the 6-4, 234 Metcalf is also tough, but the Titans have to contend with him better in those situations and no matter the character Avery has for it, the skill set isn't good enough.

Officials: Speaking of Metcalf's touchdown catch, it was a lovely piece of footwork that required an official to gauge both his handle on the ball and the placement of his feet. We know it's a difficult call in real-time, but we also know the game officials have to do one thing in the seconds after the play – make an actual call.

Field judge Dyrol Prioleau was at the front pylon looking directly at the play to his left and while replays cut off quickly they show his hands starting to come together as if he was starting to call the pass incomplete. Ultimately he and back judge Dino Paganelli looked at each other and made no definitive call.

"They just stood around and looked at each other, and then eventually blew the whistle, and then decided that it was incomplete, forcing Pete (Carroll) to challenge," Vrabel said.

They need to see it and make a call. If they don't, there should be some sort of mechanism where they can simply say they didn't see it and rely on their replay official on-site or headquarters in New York.

But showing zero transparency and just returning the ball to its spot and pretending as if they made a call when they didn't is a scam. Carroll had to challenge, and while he won, it was his second and he'd lost his first. That TD came with 12:10 left.

If the crew missed another call that went against the Seahawks between then and the 2-minute mark, the Seattle coach would not have been able to challenge again.

That's a joke. WIll the two officials be scolded? Fined? Downgraded? We, of course, will never know.

LATE TITANS COLLAPSE ALLOWS SEAHAWKS TO CLAIM 20-17 WIN

BY TERRY MCCORMICK TITANINSIDER.COM DECEMBER 24, 2023

For 59 minutes, it looked like the Titans had a visit from the ghost of Christmas past.

Derrick Henry rushed for 88 yards and a score and also had a passing touchdown. Ryan Tannehill reentered at quarterback and operated the offense turnover-free.

But in the final minute, the ghost of Christmas present appeared, with a reminder of this team's shortcomings in the form of a late Seattle touchdown that gave the Seahawks a 20-17 win and the Titans 10 losses for the second-straight season.

The Titans had the game within their grasp, only to let it slip away as Geno Smith marched the Seahawks 75 yards in 14 plays, finding Colby Parkinson from 5 yards out for what proved to be the winning score with less than a minute to play.

On the drive, Smith picked on cornerback Tre Avery, who committed a 22-yard pass interference penalty on D.K. Metcalf and set up first and goal from the 5. Three plays later, Smith found Parkinson, working against Avery, for the go-ahead TD.

That left the Titans, who had already scored one fourth-quarter touchdown earlier to regain the lead, with 57 seconds left to try and get into field goal range. Any chance of that went out the window as Ryan Tannehill was sacked twice on the drive, including on the next-to-last play that cost Tennessee 10 yards and, more importantly, 18 seconds.

It was at the end, just good enough to lose again, as Tennessee fell to 5-10 with seven of those losses being of the one-score variety.

It came on Christmas Eve where a depleted defense, missing eight of the 11 players who started the season opener, held up well for much of the day.

It came on a day where the Titans formula for victory was executed – 162 yards rushing, no turnovers and 33:51 in time of possession.

Yet, still it wasn't enough to produce a victory. It marked the seventh time this season that the Titans have managed to lose by one score, including two overtime losses.

"We just can't finish. We had two penalties (on the final drive). We did everything to lose that two-minute drive. Flags, we can't do that," said outside linebacker Arden Key.

Asked if the continued losses have been frustrating, Key was matter of fact.

"It don't wear on me no more, because it's been like that all season. You just try to find ways to stop it. We're up and down," he said. "Sometimes, we'll close out in two minute and sometimes we won't. The frustrating part is pretty much over with, because we've been doing it all year. Now, we're just trying to find a way to make a play. All it is, is just making a play."

Coach Mike Vrabel had a similar sentiment about the loss.

"It's always frustrating when you lose. It comes down to a handful of plays just like we saw today whether it's us making one, us not making one, them making one, a penalty here," Vrabel said. "That's what it comes down to, and we've seen that. There'll be a lot of good plays in there, and unfortunately, there's just some plays there that ended up getting (you) beat in a close game."

The Titans made it the type of game they had a chance in, thanks to an old formula that had served them well until falling on hard times in the past season-and-a-half. Henry ran the ball efficiently in the first half, getting 58 yards on eight rushes. Tannehill, starting his first

game since Oct. 15 against Baltimore, was 9-of-15 in the first half for 64 yards and added 37 more on the ground with two timely scrambles.

Tennessee scored first, as Henry took a handoff from Tannehill, then, off a halfback pass, tossed a 12-yard throw to a wide-open Chig Okonkwo to give the Titans a 7-0 lead

After the Seahawks responded with a Jason Myers field goal, the Titans added a 33-yard field goal from Nick Folk, and the score stood 10-3 at halftime.

Seattle slowly chipped away, first getting a Myers field goal from 27 yards to pull within 10-6, and then grabbing the lead early in the fourth quarter when Geno Smith fired a TD pass to Metcalf that needed a replay challenge to put the Seahawks in front for the first time with 12:10 to play.

But the Titans responded with a classic-style drive, turning back the clock to how things used to be for them, going 75 yards in 15 plays, with Henry going in from 2 yards out at the 3:21 mark to seemingly give the home team a chance at the upset.


But it was not meant to be, as the Seahawks rallied, thanks to defensive breakdowns, and the Titans were squelched late, derailed by the two sacks.

"It's brutal. You battle, you keep yourself in the game, find a way to take a lead late. They got the lead, and we didn't do enough to score," said Tannehill, who finished the day 18-of-26 for 152 yards with neither a TD nor an interception. "So, yes, you're going to have guys out there battling, guys fought through a lot of injuries, guys that didn't practice all week out there putting their body on the line battling through the game.

"Guys stepped up for us that hadn't played much of a role for us throughout the year and stepped up today and played a lot of quality snaps for us. Proud of the guys and the way we battled, but we just came up a few plays short and got to find a way to make those tough plays."



TENNESSEETITANS UPDATED BIOS



AZEEZ AL-SHAAIR

LINEBACKER • 6'2" • 228 LBS • COLLEGE: FLORIDA ATLANTIC ACQUIRED: UNRESTRICTED FREE AGENT (SF) - 2023 NFL EXPERIENCE (NFL/TITANS): 5/1 • HOMETOWN: TAMPA, FLA. GAMES PLAYED/GAMES STARTED: 71/46 (PLAYOFFS: 6/4)



PRO: The Titans signed Azeez Al-Shaair (uh-ZEEZ al-SHY-er) as an unrestricted free agent early in the 2023 offseason to bring veteran leadership and experience to the inside linebacker position. The 6-foot-2-inch, 228-pound defender possesses grit and toughness with an uncanny knack for finding the ball carrier. The Florida Atlantic product entered the NFL as an undrafted free agent with the San Francisco 49ers in 2019. He spent his first four seasons with the club, appearing in 56 games with 31 starts while amassing 191 tackles, two sacks, two interceptions, 11 stops for loss, nine quarterback pressures, two forced fumbles and three fumble recoveries.

CAREER HIGHLIGHTS:

 In 2021, Al-Shaair enjoyed a breakout campaign with the 49ers by setting career-highs with 102 tackles, two sacks, nine stops for loss and five passes defensed. He also started all three postseason games and registered 13 tackles.

TITANS TIDBITS:

- Al-Shaair grew up in a family of nine, with his mother, Naadhirah, supporting him and his seven siblings. In 2012, struggling to make ends meet, the family moved into their grandmother's home in Tampa, Fla. One night, Al-Shaair awoke to the smell of smoke encompassing the house. He was able to wake up and lead the rest of his family to safety, as they watched the house burn down. The family moved from place to place before settling in a longstay motel. Al-Shaair chose to sleep on the floor, as the family had to fit into one room. He trekked two hours by bus each day to attend school and football practice, often only eating once a day, making sure any leftover food went to his mom and siblings. According to him his work ethic on and off the field grew in that adversity.
- While at Florida Atlantic, Al-Shaair decided to move his two younger brothers, Abdul-Lateef and Abdur-Rahmaan, into his Boca Raton apartment. Constantly worrying about whether they were eating or getting into trouble, Al-Shaair began to serve as the father figure of the household.
- Al-Shaair was the recipient of the N4A Wilma Rudolph Student-Athlete Achievement Award, which honors any collegiate student-athlete who has overcome great personal, academic, and/or emotional odds to achieve academic success while participating in intercollegiate athletics.

CAREER TRANSACTIONS:

- The Tampa, Fla., native was originally signed by the San Francisco 49ers as a rookie free agent on May 3, 2019.
- Signed by the Titans as an unrestricted free agent on March 20, 2023.

SEASON RECAPS:

2023 (15/15 - Tennessee): Leads the team with a career-best 145 tackles. Has led the team in tackles seven times in 2023 (at IND, vs. BAL, vs. ATL, at PIT, at MIA, vs. HOU, vs. SEA). Has tied for the team lead in sacks once in 2023 (at CLE). Has led the team in passes defensed twice in 2023 (vs. CIN, at PIT). Selected as a captain by his teammates.

- At New Orleans (9/10), made his Titans debut as a starter at linebacker and notched six tackles. Teamed with Jack Gibbens to stuff Jamaal Williams for a one-yard loss on a rush off right tackle in the third quarter. Combined with Jeffery Simmons to stop Williams for no gain on a rush late in the final period.
- Against L.A. Chargers (9/17), finished second on the team with eight tackles. Teamed with Roger McCreary to stuff Joshua Kelley for a two-yard loss on a rush off right tackle in the opening stanza.
- At Cleveland (9/24), tallied nine tackles, including a sack, two quarterback

pressures and another stop for loss. Registered a two-yard sack of Deshaun Watson early in the first quarter. Combined with Roger McCreary to stonewall Jerome Ford for no gain on a rush off left guard in the opening stanza. Teamed with Harold Landry III to stop Jerome Ford for no gain on a rush off right guard in the third quarter. Combined with Amani Hooker to drop Kareem Hunt for a one-yard loss on a rush off left tackle in the fourth quarter.

- Against Cincinnati (10/1), finished second on the team with nine tackles, including a stop for loss, two quarterback pressures and a team-high two passes defensed. Flew around the edge and hit Joe Burrow while deflecting a pass that fell incomplete early in the second quarter. Halted a Bengals' drive by breaking up a pass intended for Tyler Boyd on third-and-four in the second stanza. Stuffed Chase Brown for a three-yard loss on a short pass early in the fourth quarter.
- At Indianapolis (10/8), led the team and tied a career-high with 15 tackles. Teamed with Harold Landry III to stuff Zack Moss for no gain on a rush off left tackle in the third quarter.
- In London, against Baltimore (10/15), led the team and tied a career-best with 15 tackles to go along with a quarterback pressure. Became the first Titans defender to record 15 tackles in back-to-back games (press box tackle statistics) since at least the beginning of the 2000 season.
- Against Atlanta (10/29), led the team in tackles for the third consecutive game after registering 11 stops to go along with a quarterback pressure, a stop for loss and a fumble recovery. Stonewalled Tyler Allgeier for a two-yard loss on a rush off right tackle in the second quarter. Recovered a Desmond Ridder fumble at the Falcons' 33-yard line after a Jeffery Simmons strip-sack in the second quarter.
- At Pittsburgh (11/2), led the team in tackles for the fourth consecutive week by tallying 10 tackles to go along with a pass defensed. Halted a Steelers' drive by sprinting down the middle of the field to break up a thirdand-eight deep ball intended for Calvin Austin III in the second quarter.
- At Tampa Bay (11/12), collected six tackles.
- At Jacksonville (11/19), recorded five tackles and a pass defensed. Broke up a deep pass intended for Evan Engram in the second quarter.
- Against Carolina (11/26), posted eight tackles. Combined with Harold Landry III to stuff Miles Sanders for no gain on a rush off right guard in the second stanza.
- Against Indianapolis (12/3), finished second on the squad with 12 tackles, including a sack and two quarterback pressures. Dropped Gardner Minshew II for a sack in the second quarter. Teamed with Jeffrey Simmons to stonewall Zack Moss for no gain on a rush up the middle in the third quarter. Halted a Colts' drive by stopping Josh Downs for no gain on a third-and-one short pass late in the fourth quarter.
- At Miami (12/11), led the team with 10 tackles to go along with a quarterback pressure.
- Against Houston (12/17), led the team with 13 tackles, including two stops for loss and a quarterback pressure. Teamed with Jack Gibbens to stonewall Andrew Beck for a five-yard loss on a short pass in the second quarter. Stuffed Devin Singletary for a three-yard loss on a screen pass in overtime. Stopped Singletary for no gain on a run up the middle late in extra session.
- Against Seattle (12/24), led the team with eight tackles, including two stops for loss and a quarterback pressure. Stonewalled Kenneth Walker III for a two-yard loss on a rush off left end in the opening quarter. Stuffed Zach Charbonnet for a four-yard loss on a short pass late in the second stanza.

2022 (12/9, 3/3 - San Francisco): Saw action in 12 games with nine starts at linebacker and recorded 44 tackles, a stop for loss, three quarterback

pressures and a fumble recovery. Placed on injured reserve on Oct. 3 and missed five games before being designated to return on Nov. 12. Started all three postseason contests and collected 12 tackles.

- At Denver (9/25), started at linebacker and posted five tackles.
- Against Arizona (1/8), started at linebacker and notched a season-high 11 tackles.

2021 (13/13, 3/1 - San Francisco): Started 13 games and notched careerhighs with 102 tackles, two sacks, nine stops for loss and five passes defensed. Added two fumble recoveries, an interception and a forced fumble. Was inactive for four contests. Saw action all three postseason games with one start and registered 13 tackles.

- Against Green Bay (9/26), led the team with a then career-high 10 tackles
- Against Indianapolis (10/24), registered nine tackles and his first career fumble recovery, scooping up a loose ball by Carson Wentz.
- Against Minnesota (11/28), registered a team-high eight tackles while adding a fumble recovery and an interception of Kirk Cousins.
- At Seattle (12/5), combined with Arden Key to sack Russell Wilson, marking the first half sack of his career. Also registered a career-high 15 tackles to go along with a forced fumble of Gerald Everett.
- At Cincinnati (12/12), collected 11 tackles, a sack and a pass defensed.
- At Tennessee (12/23), notched six tackles and a half sack.

2020 (16/5 - San Francisco): Saw action in all 16 games with five starts and recorded 34 tackles, an interception, a forced fumble and two passes defensed

- Against Philadelphia (10/4), registered three tackles and picked off a Carson Wentz pass that was tipped by Javon Kinlaw, marking his first career interception.
- At New England (10/25), posted five tackles and forced a Jakob Johnson fumble.
- Against Seattle (1/3), notched a season-high nine tackles with a pass defensed.

2019 (15/4, 0/0 - San Francisco): Played in 15 games with four starts as a rookie and registered 11 tackles. Finished tied for third on the team with eight special teams tackles. Was inactive for one regular season contest and all three postseason games.

- Against Green Bay (11/24), made his first career NFL start at linebacker and collected a tackle.
- At Seattle (12/29), started at linebacker and registered three tackles.

COLLEGE:

- During a four-year career at Florida Atlantic, appeared in 43 games with 42 starts and registered 397 tackles, 32.5 tackles for loss, eight passes defensed, 7.5 sacks, two forced fumbles and an interception returned for a touchdown
- As a senior (2018), started all six games in which he appeared and tallied

- 43 tackles, 2.5 tackles for loss, 1.5 sacks and a pass defensed.
- As a junior (2017), earned first-team Conference USA honors after starting 13 games and recording a league-high 147 tackles, to go along with 11 tackles for loss, four passes defensed, 2.5 sacks and a forced fumble.
- As a sophomore (2016), was named Conference USA honorable mention after starting 12 games and notching 113 tackles, 12 tackles for loss, two sacks, an interception (returned for a touchdown) and a pass defensed.
- As a true freshman (2015), earned Freshman All-America honors from USA Today and was named to Conference USA's All-Freshman team after playing in 12 games with 11 starts and registering 94 tackles, seven tackles for loss, two passes defensed, 1.5 sacks and a forced fumble. Was named Florida Atlantic's Co-Newcomer of the Year.
- Majored in public safety administration at Florida Atlantic.

PERSONAL:

- Attended Hillsborough (Tampa, Fla.) High School where he was a two-time all-state, all-county and all-conference selection after finishing his career with 236 tackles, 15 sacks, five forced fumbles and two interceptions. Also blocked eight field goal attempts on special teams.
- As a senior, played in 11 games and registered 126 tackles, 6.5 sacks, six blocked field goals, a blocked punt, two interceptions, three forced fumbles and three fumble recoveries.
- As a junior, saw action in 10 games and recorded 110 tackles.
- Son of Naadhirah Lennon.
- Follow Al-Shaair on Twitter at @A_train2_.
- Follow Al-Shaair on Instagram at @a_train2_.
- Born Azeez Al-Shaair on Aug. 4, 1997 in Tampa, Fla.

AZEEZ AL-SHAAIR	'S GAME-BY-GAME
2019 San Francisco 49ers	2022 San Francisco 49ers
Date Opp W/L P/S Tot Solo Asst Sk - Yds QBP TFL Int - Yds -TD PD FF FR - Yds SpT	Date Opp W/L P/S Tot Solo Asst Sk - Yds QBP TFL Int- Yds -TD PD FF FR - Yds SpT
Sept 8 @ TB W p 0 0 0 0.0 0.0 0 0 0 0 0 0 0 0 0 2 Sept 15 @ Cin W p 1 0 1 0.0 0.0 0 0 0 0 0 0 0 0 1	Sept 11 @ Chi L p 5 2 3 0.0 0.0 0 0 0 0 0 0 0 0 0
Sept 15 @ Cin W p 1 0 1 0.0 0.0 0	Sept 18 Sea W S 1 0 1 0.0 0.0 0 0 0 0 0 0 0 0 0 0 0 Sept 25 @ Den L S 5 2 3 0.0 0.0 0 0 0 0 0 0 0 0 0 0 0
Oct 7 Cle W p 0 0 0 0.0 0.0 0 0 0 0 0 0 0 0 1	Oct 3 LAR W IR
Oct 13 @ LAR W p 0 0 0 0.0 0.0 0 0 0 0 0 0 0 0 0	Oct 9 @ Car W IR
Oct 20 @ Was W p 0 0 0 0.0 0.0 0 0 0 0 0 0 0 1	Oct 16 @ Atl L IR
Oct 27 Car W p 0 0 0 0.0 0.0 0 0 0 0 0 0 0 0 0 0 0 0	Oct 23 KC L IR Oct 30 @ LAR W IR
Nov 11 Sea L p 0 0 0 0.0 0.0 0 0 0 0 0 0 0 0 0 0	Nov 13 LAC W p 3 1 2 0.0 0.0 0 0 0 0 0 0 0 0 0
Nov 17 Ari W IA	Nov 21 @ Ari W p 3 2 1 0.0 0.0 0 0 0 0 0 0 0 0 0
Nov 24 GB W S 1 0 1 0.0 0.0 0 0 0 0 0 0 0 0 0 1 Dec 1 @ Bal L S 3 2 1 0.0 0.0 0 0 0 0 0 0 0 0 0 0	Nov 27 NO W S 4 2 2 0.0 0.0 0 0 0 0 0 0 0 0 0 0
Dec1 @ Bal L S 3 2 1 0.0 0.0 0 0 0 0 0 0 0 0 0 0 0 0 0 0 0	Dec 4 Mia W S 0 0 0 0.0 0.0 0 0 0 0 0 0 0 0 0 0 0 0
Dec 15 Atl L S 1 1 0 0.0 0.0 0 0 0 0 0 0 0 0 0 0	Dec 15 @ Sea W S 3 2 1 0.0 0.0 0 1 0 0 0 0 0 0 0 0
Dec 21 LAR W p 2 1 1 0.0 0.0 0 0 0 0 0 0 0 0 0 0	Dec 24 Was W S 1 0 1 0.0 0.0 0 0 0 0 0 0 0 0 0
Dec 29 @ Sea W S 3 2 1 0.0 0.0 0 0 0 0 0 0 0 0 0 0 0 0 0 0 0	Jan 1 @ LV W S 7 5 2 0.0 0.0 0 0 0 0 0 0 0 0 0
Playoffs	Jan 8 Ari W S 11 4 7 0.0 0.0 1 0 0 0 0 0 0 0 0 0 0 0 0 Totals 13-14 12/9 44 20 24 0.0 0.0 3 1 0 0 0 0 1 5 0
Jan 11 Min W IA	Playoffs
Jan 19 GB W IA	Jan 14 Sea W S 3 2 1 0.0 0.0 0 0 0 0 0 0 0 0 0
Feb 2 @ KC L IA Totals 2-1 0/0 0 0 0 0.0 0.0 0 0 0 0 0 0 0 0 0 0 0	Jan 22 Dal W S 7 4 3 0.0 0.0 0 0 0 0 0 0 0 0 0 0 0 0 0 0 0
10ta 2-1 0/0 0 0 0 0.0 0.0 0 0 0 0 0 0 0 0 0 0 0	Jan 29 @ Phi L S 2 0 2 0.0 0.0 0
2020 San Francisco 49ers	
Date Opp W/L P/S Tot Solo Asst Sk - Yds QBP TFL Int- Yds -TD PD FF FR- Yds SpT Sept 13 Ari L p 0 <th>2023 Tennessee Titans Date Opp W/L P/S Tot Solo Asst Sk - Yds QBP TFL Int - Yds -TD PD FF FR - Yds SpT</th>	2023 Tennessee Titans Date Opp W/L P/S Tot Solo Asst Sk - Yds QBP TFL Int - Yds -TD PD FF FR - Yds SpT
Sept 20 @ NYJ W p 2 1 1 0.0 0.0 0 0 0 0 0 0 0 0 0 0 0	Sept 10 @ NO L S 6 2 4 0.0 0.0 0 0 0 0 0 0 0 0 0 0
Sept 27 @ NYG W p 1 1 0 0.0 0.0 0 0 0 0 0 0 0 0 0 0	Sept 17 LAC W S 8 5 3 0.0 0.0 0 0 0 0 0 0 0 0 0
Oct 4 Phi L S 3 2 1 0.0 0.0 0 0 1 0 0 1 0 0 0	Sept 24 @ Cle L S 9 3 6 1.0 2.0 2 2 0 0 0 0 0 0 0
Oct 11 Mia L p 0 0 0 0.0 0.0 0 0 0 0 0 0 0 0 0 0 0 0	Oct 1 Cin W S 9 5 4 0.0 0.0 2 1 0 0 0 2 0 0 0 0 Oct 8 @ Ind L S 15 7 8 0.0 0.0 0 0 0 0 0 0 0 0 0 0
Oct 25 @ NE W S 5 2 3 0.0 0.0 0 0 0 0 0 0 1 0 0 0	Oct 15 Bal L S 15 9 6 0.0 0.0 1 0 0 0 0 0 0 0 0
Nov1 @ Sea L p 1 1 0 0.0 0.0 0 0 0 0 0 0 0 0 0	Oct 29 Atl W S 11 7 4 0.0 0.0 1 1 0 0 0 0 1 0 0
Nov 5 GB L S 4 1 3 0.0 0.0 0 0 0 0 0 0 0 0 0 0 0 0 0 0 0	Nov 2 @ Pit L S 10 2 8 0.0 0.0 0 0 0 0 1 0 0 0 0
Nov 15 @ NO L p 0 0 0 0.0 0.0 0 0 0 0 0 0 0 0 0 1 Nov 29 @ LAR W p 0 0 0 0.0 0.0 0 0 0 0 0 0 0 0 0 0	Nov 12 @ TB L S 6 0 6 0.0 0.0 0 0 0 0 0 0 0 0 0 0 0 0 0
Dec 7 Buf L p 0 0 0 0.0 0.0 0 0 0 0 0 0 0 0 0	Nov 26 Car W S 8 6 2 0.0 0.0 0 0 0 0 0 0 0 0 0
Dec 13 Was L p 5 4 1 0.0 0.0 0 0 0 0 0 0 0 0 0 0	Dec 3 Ind L S 12 8 4 1.0 0.0 2 0 0 0 0 0 0 0 0
Dec 20 @ Dal L p 4 2 2 0.0 0.0 0 0 0 0 0 0 0 0 0 0 0 0 0 0	Dec 11 @ Mia W S 10 7 3 0.0 0.0 1 0 0 0 0 0 0 0 0 0 0 0 Dec 17 Hou L S 13 7 6 0.0 0.0 1 2 0 0 0 0 0 0 0 0
Jan 3 Sea L S 9 7 2 0.0 0.0 0 1 0 0 0 1 0 0 0 0	Dec 17 Hou L S 13 7 6 0.0 0.0 1 2 0 0 0 0 0 0 0 0 0 0 Dec 24 Sea L S 8 4 4 0.0 0.0 1 2 0 0 0 0 0 0 0 0 0
Totals 6-10 16/5 34 21 13 0.0 0.0 1 1 1 0 0 2 1 0 0 1	Dec 31 @Hou
2021 San Francisco 49ers	Jan 6/7 Jax Totals 5-10 15/15 145 75 70 2.0 2.0 11 8 0 0 0 4 0 1 0 0
Date Opp W/L P/S Tot Solo Asst Sk - Yds QBP TFL Int- Yds -TD PD FF FR- Yds SpT	100005
Sept 12 @ Det W S 7 4 3 0.0 0.0 0 2 0 0 0 2 0 0 0 0	
Sept 19 @ Phi W S 5 2 3 0.0 0.0 1 0 0 0 0 0 0 0 0 0 Sept 26 GB L S 10 5 5 0.0 0.0 0 0 0 0 0 0 0 0 0 0 0	
Oct 3 Sea L S 10 4 6 0.0 0.0 0 0 0 0 0 0 0 0 0 0 0	
Oct 10 @ Ari L S 3 1 2 0.0 0.0 0 0 0 0 0 0 0 0 0	
Oct 24 Ind L S 8 4 4 0.0 0.0 0 1 0 0 0 0 1 12 0	
Oct 31 @ Chi W IA Nov 7 Ari L S 9 4 5 0.0 0.0 1 0 0 0 1 0 0 0 0	
Nov 15 LAR W S 8 6 2 0.0 0.0 0 2 0 0 0 0 0 0 0	
Nov 21 @ Jax W S 2 1 1 0.0 0.0 0 0 0 0 0 0 0 0 0	
Nov 28 Min W S 8 7 1 0.0 0.0 0 0 1 24 0 1 0 1 0 0	
Dec 5 @ Sea L S 15 11 4 0.5 4.0 1 1 0 0 0 0 0 0 0 0 Dec 12 @ Cin W S 11 8 3 1.0 2.0 1 3 0 0 0 1 0 0 0 0	
Dec 19 Atl W IA	
Dec 23 @ Ten L S 6 1 5 0.5 2.0 1 0 0 0 0 0 0 0 0	
Jan 2 Hou W IA	
Jan 9 @ LAR W IA Totals 10-7 13/13 102 58 44 2.0 8.0 5 9 1 24 0 5 1 2 12 0	
Playoffs	
Jan 16 @ Dal W S 5 3 2 0.0 0.0 1 0 0 0 0 0 0 0 0 0 0 0 0 0 0 0	
Jan 22 @ GB W S 3 2 1 0.0 0.0 0 0 0 0 0 0 0 0 0 0 0 Jan 30 @ LAR L S 5 2 3 0.0 0.0 1 0 0 0 0 0 0 0 0 0	
Totals 2-1 3/3 13 7 6 0.0 0.0 2 0 0 0 0 0 0 0 0 0	

			A	ZEE	Z AL	-SH	AAI	R'S I	NFL	STA	TIST	ICS						
REGUI	LAR SEASON		TAC	KLES						INT	ERCE	PTIOI	NS		FUN	/BLE	S	
Year	Team GP	GS	Tot	Solo	Asst	Sk	Yds	QBP	TFL	No	Yds	Lg	TD	PD	FF	FR	Yds	SpT
2019	San Francisco 15	4	11	6	5	0.0	0.0	0	0	0	0	0	0	0	0	0	0	7
2020	San Francisco 16	5	34	21	13	0.0	0.0	1	1	1	0	0	0	2	1	0	0	1
2021	San Francisco 13	13	102	58	44	2.0	8.0	5	9	1	24	24	0	5	1	2	12	0
2022	San Francisco 12	9	44	20	24	0.0	0.0	3	1	0	0	0	0	0	0	1	5	0
2023	Tennessee 15	15	145	75	70	2.0	2.0	11	8	0	0	0	0	4	0	1	0	0
NFL To	otals 71	46	336	180	156	4.0	10.0	20	19	2	24	24	0	11	2	4	17	8
PLAYO	OFFS		TAC	KLES					,	INT	ERCE	PTIOI	NS		FUN	IBLE:	S	
Year	Team GP	GS	Tot	Solo	Asst	Sk	Yds	QBP	TFL	No	Yds	Lg	TD	PD	FF	FR	Yds	SpT
2021	San Francisco 3	1	13	7	6	0.0	0.0	2	0	0	0	0	0	0	0	0	0	0
2022	San Francisco 3	3	12	6	6	0.0	0.0	0	0	0	0	0	0	0	0	0	0	0
NFL To	otals 6	4	25	13	12	0.0	0.0	2	0	0	0	0	0	0	0	0	0	0

Single-Game Highs

Tackles - 15 (Three times, last vs. Baltimore 10/15/23)

Sacks - 1 (Three times, last vs. Indianapolis 12/3/23)

Tackle For Loss - 3 at Cincinnati (12/12/21)

Interceptions - 1 (Twice, last vs. Minnesota 11/28/21)

Quarterback Pressures - 2 (Three times, last vs. Indianapolis 12/3/23)

Passes Defensed - 2 (Twice, last vs. Cincinnati 10/1/23)


Forced Fumbles - 1 (Twice, last at Seattle 12/5/21)

Fumble Recoveries - 1 (Four times, last vs. Atlanta 10/29/23)

Playoff Single-Game Highs

Tackles - 7 vs. Dallas (1/22/23)

Quarterback Pressures - 1 (Twice, last at L.A. Rams 1/30/22)



96 DENICO AUTRY

OUTSIDE LINEBACKER • 6'5" • 285 LBS • COLLEGE: MISSISSIPPI STATE ACQUIRED: UNRESTRICTED FREE AGENT (IND) - 2021
NFL EXPERIENCE (NFL/TITANS): 10/3 • HOMETOWN: ALBEMARLE, N.C. GAMES PLAYED/GAMES STARTED: 140/88 (PLAYOFFS: 5/4)

PRO: Seeking a physical and disruptive defensive lineman, the Titans signed Denico Autry as an unrestricted free agent from the rival Indianapolis Colts early in the 2021 offseason. Prior to his arrival in Tennessee, the 6-foot-5-inch, 285-pounder amassed 216 tackles, 30.5 sacks and 50 tackles for loss in his first seven NFL campaigns (2014-20) with the Oakland Raiders and Colts. Autry has made an immediate impact with the Titans during his first two seasons (2021-22) leading the team with 17 sacks and ranking second on the squad with 89 quarterback pressures. Autry, a former rookie free agent, offers an impressive combination of size, athleticism and power on the defensive front and also excels on special teams where he has recorded 11 career blocked kicks.

CAREER HIGHLIGHTS:

- Autry has recorded an NFL-leading 12 blocked kicks since entering the NFL in 2014, including seven blocks on extra points, four on field goals and one on a punt.
- In 2022, Autry saw action in 12 games and led the team with eight sacks and a career-best 45 quarterback pressures.
- In 2021, Autry enjoyed a stellar first season with the Titans, playing in all 17 games and ranking second on the team with a career-best tying nine sacks and third on the squad with a then career-high 44 quarterback pressures.
- In 2020, Autry collected 7.5 sacks, nine tackles for loss and 10 quarterback hits in 14 games with the Colts.
- In his first campaign with the Colts in 2018, Autry led the squad with a career-best nine sacks to go along with 13 tackles for loss, two forced fumbles and a fumble recovery.
- In 2015, Autry led the NFL with three blocked kicks on special teams, posting the most blocks in a season by a single player since 2011.

TITANS TIDBITS:

- Coming out of Albemarle (N.C.) High School, Autry did not have the collegiate opportunities he initially desired and attended East Mississippi Community College (EMCC). The football program has been featured in a popular Netflix documentary series titled, Last Chance U, which focuses on players' last chance to prove themselves to Division I programs. Autry played for EMCC from 2010-11 and helped the Lions to a 12-0 season and an NJCAA national championship title while being named an NJCAA Football All-America first-team selection his sophomore year. Following his career at EMCC, Autry signed with Mississippi State amid offers from Alabama, Auburn, Florida, Florida State, Ole Miss, Southern California and Texas among others.
- Denico's brother, Lee, played defensive line at EMCC before transferring to Mississippi State as well. He signed with the Chicago Bears as a rookie free agent in 2020 and also spent time with the Los Angeles Chargers and Las Vegas Raiders during his rookie campaign.

CAREER TRANSACTIONS:

- The Albemarle, N.C., native was originally signed by the Oakland Raiders as a rookie free agent on May 20, 2014.
- Waived by the Raiders on Aug. 30, 2014 and signed to the team's practice squad two days later.
- Signed by the Raiders to their active roster from the team's practice squad on Oct. 25, 2014.
- Signed by the Indianapolis Colts as an unrestricted free agent on March
 2018
- Signed by the Titans as an unrestricted free agent on March 19, 2021.

SEASON RECAPS:

2023 (15/13 - Tennessee): Leads the team with a career-high 11.5 sacks and 12 tackles for loss. Tied for first on the squad with 55 quarterback pressures. Became the franchise's first player since Jevon Kearse (1999-2001) to record eight or more sacks in three consecutive seasons. Secured his sixth career season and his fifth consecutive season with at least six sacks. Has led or tied for the team lead in sacks seven times in 2023 (at NO, vs. LAC, at CLE, at TB, vs. CAR, vs. IND, vs. HOU). Has led or tied for the team lead in quarterback pressures six times in 2023 (at IND, at TB, at JAX, vs. CAR, vs. HOU, vs. SEA). Has led or tied for the team lead in passes defensed twice in 2023 (vs. ATL, at PIT).

- At New Orleans (9/10), started at defensive end and notched five tackles, including 1.5 sacks and six quarterback pressures. Stuffed Jamaal Williams for no gain on a rush off right guard in the opening quarter. Teamed with Arden Key to sack Derek Carr for a seven-yard loss in the second quarter. Sacked Carr for a seven-yard loss late in the second stanza.
- Against L.A. Chargers (9/17), started at defensive end and collected three tackles, including a sack and two quarterback pressures. Ended the Chargers' opening drive by dropping Justin Herbert for a seven-yard sack on third-and-three. It was the 50th sack of Autry's 10-year NFL career
- At Cleveland (9/24), played as a reserve on the defensive front and tallied two tackles, including a sack, three quarterback pressures and a forced fumble. Sacked Deshaun Watson for a 16-yard loss while forcing a fumble that was recovered by the Browns in the second quarter. Teamed with Jaleel Johnson to stuff Jerome Ford for a two-yard loss on a rush off left tackle late in the third quarter.
- Against Cincinnati (10/1), started at defensive end and posted four tackles with a half sack and two quarterback pressures. Ended a Bengals' drive by combining with Jeffery Simmons to drop Joe Burrow for an eight-yard sack on third-and-seven in the second quarter.
- At Indianapolis (10/8), recorded two tackles and tied a team-high with three quarterback pressures.
- In London, against Baltimore (10/15), registered four tackles, including a stop for loss and two quarterback pressures. Blocked a Justin Tucker extra point chance in the second quarter. It was his NFL-leading 11th total blocked kick since entering the NFL in 2014, including seven blocks on extra points, three on field goals and one on a punt. Teamed with Roger McCreary to stuff Gus Edwards for a one-yard loss on a rush in the final stanza.
- Against Atlanta (10/29), notched four tackles, including a sack, three quarterback pressures and a team-best two passes defensed. Batted down a Desmond Ridder pass intended for Bijan Robinson in the second stanza. Sacked Ridder for a 10-yard loss late in the second quarter. Teamed with Arden Key to stop Bijan Robinson for no gain on a rush off right tackle late in the second quarter. Batted down a pass intended for Kyle Pitts late in the final stanza.
- At Pittsburgh (11/2), tallied three tackles, a quarterback pressure and a pass defensed. Batted down a pass intended for Najee Harris in the first quarter.
- At Tampa Bay (11/12), collected three tackles, a sack and a team-best five quarterback pressures. Dropped Baker Mayfield for a one-yard sack late in the second quarter.
- At Jacksonville (11/19), recorded a tackle for loss and tied for the team lead with three quarterback pressures. Dropped Trevor Lawrence for a three-yard loss on a rush off left guard in the third quarter.
- Against Carolina (11/26), posted three tackles, including a team-high two sacks, another tackle for loss and a team-best seven quarterback pressures. Registered his 11th career game with at least two sacks, including four such performances since joining the Titans in 2021. Halted a

Panthers' drive by dropping Miles Sanders for an eight-yard loss on a thirdand-one rush off right end in the opening quarter. Ended a Panthers' drive by sacking Bryce Young for a nine-yard loss on third-and-10 late in the third quarter. Shot through the line and dropped Young for an eight-yard sack late in the fourth quarter.

- Against Indianapolis (12/3), registered four tackles, a sack, five quarterback pressures, a forced fumble and a pass defensed. Halted a potential Colts' scoring drive by strip-sacking Gardner Minshew II at the Titans' nine-yard line and the fumble was recovered by Elijah Molden late in the second quarter. It was his fifth career strip-sack. Batted down a pass intended for Zack Moss late in the fourth quarter.
- At Miami (12/11), notched two tackles and four quarterback pressures.
 Stuffed De'Von Achane for no gain on a rush off right end in the first stanza.
 Registered his 12th career blocked kick by deflecting a 44-yard field goal attempt by Jason Sanders in the second quarter.
- Against Houston (12/17), tallied four tackles, including a team-best two sacks and a team-high-tying four quarterback pressures. Produced his 12th career game with two or more sacks, including his fifth-such performance since joining the Titans. Ended a Texans' drive by dropping Case Keenum for a nine-yard sack on third-and-three in the fourth quarter. Halted another Houston drive by sacking Keenum for a 10-yard loss on third-and-21 in overtime.
- Against Seattle (12/24), produced four tackles, including a half sack and a team-best five quarterback pressures. Combined with Terrell Edmunds to sack Geno Smith on third-and-11 in the first quarter. Teamed with Arden Key to stuff Kenneth Walker III for a two-yard loss on a rush up the middle in the third stanza.

2022 (12/8 - Tennessee): Played in 12 games with eight starts and led the team with eight sacks and a career-high 45 quarterback pressures. Registered 27 tackles, including eight stops for loss, four passes defensed, two forced fumbles and a blocked extra point attempt. Was inactive for five contests. Led or tied for the team lead in sacks five times in 2022 (at BUF, at IND, vs. IND, at KC, vs. HOU). Led the team in quarterback pressures four times in 2022 (at BUF, at IND, vs. HOU, at JAX). Led or tied for the team lead in passes defensed twice in 2022 (at BUF, vs. HOU).

- At Buffalo (9/19), saw action as a reserve at defensive end and collected two tackles, including a sack, a team-best three quarterback pressures and a pass defensed. Dropped Josh Allen for a four-yard sack early in the third quarter. Deflected a third-and-nine pass intended for Devin Singletary in the third stanza.
- At Indianapolis (10/2), started on the defensive front and collected a pair of sacks, a team-best five quarterback pressures and a forced fumble. Helped limit Jonathan Taylor to just 42 rushing yards on 20 carries in the victory. Burst through the line and strip-sacked Matt Ryan on third-and-15 with the loose ball being recovered by Bud Dupree at the Colts' 32-yard line in the first stanza. Dropped Ryan for an eight-yard sack on third-and-13 late in the fourth quarter. The Colts missed a 51-yard field goal on the next play.
- At Washington (10/9), started at defensive end and recorded four tackles, including a sack and four quarterback pressures. Halted a Commanders' drive by sacking Carson Wentz for a nine-yard loss on third-and-13 early in the fourth quarter.
- Against Indianapolis (10/23), started on the defensive front and registered three tackles, including a sack, two quarterback pressures and a pass defensed. Registered his third consecutive game with at least one sack. Halted a Colts' drive by batting down a third-and-three pass intended for Jonathan Taylor in the first quarter. Stuffed Jonathan Taylor for no gain on a short pass in the third stanza. Dropped Matt Ryan for a four-yard sack in the fourth quarter.
- At Kansas City (11/6), started on the defensive front and produced three tackles, including a team-high two sacks with four quarterback pressures.
 Registered his 10th career game with at least two sacks. Ended a Chiefs' drive by sacking Patrick Mahomes for a five-yard sack on third-and-nine late in the second quarter. Halted another Chiefs' drive by dropping Mahomes for a six-yard sack on third-and-one late in the second quarter.
- Against Denver (11/13), started on the defensive front and posted two tackles while finishing second on the squad with seven quarterback pressures. Teamed with Mario Edwards Jr. to stuff Latavius Murray for no gain on a rush up the middle in the second stanza.
- At Green Bay (11/17), started on the defensive front and registered a quarterback pressure before leaving the game in the third quarter with an injury. Blocked the Packers' initial extra point chance in the opening

quarter. It was his NFL-best 10th total block since his rookie season in 2014. Forced an Aaron Rodgers intentional grounding on third-and-six along the goal line in the second quarter.

- Against Houston (12/24), returned to the lineup as a starter on the defensive front and notched seven tackles, a sack, a team-high seven quarterback pressures, a forced fumble and a team-best two passes defensed. Forced a Davis Mills fumble that was recovered by the Texans in the end zone in the opening quarter. Deflected a pass at the line of scrimmage that was intended for Brandin Cooks in the third stanza. Teamed with Joshua Kalu to stuff Jeff Driskel for no gain on a fourth-and-one rush early in the third quarter. Combined with Jack Gibbens to stonewall Royce Freeman for a three-yard loss on a rush off left tackle in the third stanza. Batted down a pass intended for Chris Moore late in the third quarter. Dropped Davis Mills for a three-yard sack in the final period.
 At Jacksonville (1/7), started at outside linebacker in his 125th career
- regular season game and totaled a team-best three quarterback pressures.

 2021 (17/11, 1/1 Tennessee): Played in all 17 games with 11 starts in

2021 (17711, 1/1 - Tennessee): Played in all 17 games with 11 starts in his first season with the Titans. Ranked second on the team with a careerhigh tying nine sacks and third on the squad with a then career-best 44 quarterback pressures. Notched 32 tackles, including 10 stops for loss, six passes defensed and a blocked field goal. Started the postseason contest and posted three tackles, including 1.5 sacks, five quarterback pressures and a pass defensed. Led or tied for the team lead in sacks six times in 2021 (at SEA, vs. KC, vs. JAX, at PIT, vs. SF, vs. MIA). Led or tied for the team lead in quarterback pressures four times in 2021 (vs. KC, at NE, vs. JAX, vs. CIN). Led or tied for the team lead in passes defensed four times in 2021 (vs. BUF, at LAR, vs. HOU, at HOU).

- At Seattle (9/19), played as a reserve at defensive end and posted three tackles, including 1.5 sacks and four quarterback pressures. Sacked Russell Wilson for a four-yard loss early in the second stanza. Halted a Seahawks' drive by combining with Jeffery Simmons for a seven-yard sack of Wilson on third-and-14 in the second quarter.
- Against Indianapolis (9/26), started at defensive end and tallied four quarterback pressures.
- At N.Y. Jets (10/3), started on the defensive front in his 100th career game and notched three tackles, including two stops for loss. Stuffed Michael Carter for a two-yard loss on a rush off right tackle in the third quarter. Forced the Jets to settle for a field goal in overtime by stonewalling Zach Wilson for a three-yard loss on a bootleg run on third-and-goal from the one-yard line.
- Against Buffalo (10/18), started at defensive end and registered four quarterback pressures and a pass defensed. Disrupted a Josh Allen pass that was then intercepted by Kevin Byard in the second quarter.
- Against Kansas City (10/24), started at defensive end and collected three tackles, including a team-high two sacks and a team-best seven quarterback pressures. Dropped Patrick Mahomes for a 10-yard sack on third-and-11, forcing a 57-yard field goal that was no good late in the third quarter. Sacked Mahomes for an eight-yard loss on fourth-and-18 midway through the fourth quarter.
- At Indianapolis (10/31), started at defensive end and posted three tackles and four quarterback pressures.
- At L.A. Rams (11/7), started at defensive end and tallied three tackles, including 1.5 sacks, five quarterback pressures and two passes defensed. Dropped Matthew Stafford for a nine-yard sack in the opening quarter. Ended a Rams' drive by batting down a third-and-four pass intended for Robert Woods in the first quarter. Halted a Rams' drive by knocking down a pass intended for Woods on third-and-13 late in the second stanza. Teamed with Harold Landry III to sack Stafford for a six-yard loss on third-and-six late in the third quarter.
- Against Jacksonville (12/12), started at defensive end and posted two tackles, including a sack and a team-best four quarterback pressures in the shutout victory. Dropped Trevor Lawrence for a nine-yard sack on the Jaguars' first play from scrimmage in the opening quarter.
- At Pittsburgh (12/19), played as a reserve on the defensive front and notched a sack and a quarterback pressure. Sacked Ben Roethlisberger for a one-yard loss midway through the fourth quarter.
- Against San Francisco (12/23), saw significant action as a reserve on the defensive line and tallied three tackles, including a sack and three quarterback pressures. Stuffed Jeff Wilson Jr. for no gain on a rush off right end in the opening quarter. Halted a 49ers' drive by dropping Jimmy Garoppolo for a seven-yard sack on third-and-10 in the second quarter. Recorded his third consecutive game with at least one sack, marking the third three-game streak of his career.

- Against Miami (1/2), played as a reserve at defensive end and notched three tackles, including a sack and a quarterback pressure. Ended the Dolphins' first drive by sacking Tua Tagovailoa for a six-yard loss on third-and-10 in the first quarter. Recorded his fourth consecutive game with at least one sack, which is the longest such streak of his career. Partially blocked a Jason Sanders' 53-yard field goal attempt that was no good in the third quarter, marking his ninth career blocked kick.
- Against Cincinnati (1/22), started at defensive end and posted three tackles, including 1.5 sacks, a team-high-tying five quarterback pressures and a pass defensed. Registered his third consecutive postseason game with at least one sack. Combined with Naquan Jones to drop Joe Burrow for a three-yard sack on the Bengals' first play from scrimmage. Sacked Burrow for a six-yard loss later in the opening stanza. Teamed with David Long Jr. to stuff Joe Mixon for a three-yard loss on a rush off right end in the second quarter. Batted down a pass intended for Tyler Boyd in the second quarter.

2020 (14/13, 1/1 - Indianapolis): Appeared in 14 games with 13 starts and recorded 33 tackles, 7.5 sacks, nine tackles for loss and 10 quarterback hits. Spent two games on the reserve/COVID-19 list. Started the lone postseason contest and registered four tackles, including 1.5 sacks, two quarterback hits and a forced fumble.

- At Jacksonville (9/13), recorded two sacks of Gardner Minshew on opening day. It was his first multi-sack game since Week 2 of 2019 at Tennessee.
- At Detroit (11/1), tallied two sacks of Matthew Stafford in the victory.
- Against Baltimore (11/8), recorded two tackles including a sack of Lamar Jackson.
- At Tennessee (11/12), collected four tackles, including a 10-yard sack of Ryan Tannehill. It was his third consecutive game with a sack.
- Against Houston (12/20), accumulated four tackles, including 1.5 sacks.
- At Buffalo (1/9), started and tallied four tackles, 1.5 sacks and a forced fumble.

2019 (14/14 - Indianapolis): Started all 14 games he appeared in and tallied 32 tackles, 3.5 sacks, four tackles for loss, four passes defensed and a forced fumble. Was inactive for the final two games of the season.

- At Tennessee (9/15), posted four solo tackles, two sacks of Marcus Mariota and a forced fumble.
- Against Tennessee (12/1), collected a season-best six tackles with a sack and two quarterback hits.

2018 (12/11, 2/2 - Indianapolis): Played in 12 games with 11 starts and notched 37 tackles, a career-high and team-leading nine sacks, 13 tackles for loss, two forced fumbles, a fumble recovery, a pass defensed, a blocked extra point and a blocked field goal. Was inactive for four contests. Started two postseason games and had four tackles, a sack and two tackles for loss.

- Against Houston (9/30), posted a season-best nine tackles with two sacks, two more tackles for loss and two quarterback hits.
- Against Tennessee (11/18), collected a seven-yard sack of Marcus Mariota late in the second quarter.
- At Jacksonville (12/2), registered seven tackles, including a career-best three sacks for losses of 18 yards, four quarterback hits and two forced fumbles.
- At Houston (12/9), notched four tackles, including two sacks in the victory.
- Against Dallas (12/16), recorded a sack in the third consecutive game by dropping Dak Prescott for a 10-yard loss late in the fourth quarter. Blocked a 48-yard field goal attempt by Brett Maher early in the first quarter.
- At Kansas City (1/12), posted four tackles, including a five-yard sack of Patrick Mahomes on fourth-and-five in the third quarter.

2017 (16/3 - Oakland): Played in all 16 games with three starts and totaled 35 tackles. Set then career-highs with five sacks and seven passes defensed.

- Against N.Y. Jets (9/17), contributed three tackles, a half sack and a pass defensed. Split a sack with Mario Edwards Jr., bringing down Josh McCown for a four-yard loss in the third quarter.
- Against Kansas City (10/19), tallied two tackles and a half sack in the victory. Teamed with Khalil Mack to take down Alex Smith late in the fourth quarter, forcing a punt and getting the ball back to the Raiders' offense to drive down the field for the game-winning score.
- Against Denver (11/26), posted one of the most productive games of his career, tallying three tackles and a career-high two sacks. Brought down Paxton Lynch for a nine-yard loss in the second guarter to force a punt.

Dropped Lynch again in the third quarter for an eight-yard loss to force a punt.

- Against N.Y. Giants (12/3), tallied three tackles, a sack and a pass defensed in the victory. Brought down Geno Smith for a three-yard loss in the fourth quarter to force a field goal attempt.
- At Kansas City (12/10), made his first start of the season and tallied two passes defensed.
- At Philadelphia (12/25), posted his fifth sack of the season, dropping Nick Foles for a 16-yard loss in the fourth quarter.
- At L.A. Chargers (12/31), blocked an extra point attempt by Nick Rose in the second quarter.

2016 (16/7, 1/0 - Oakland): Saw playing time in all 16 games for the first time in his career and totaled 37 tackles, while adding 2.5 sacks, three passes defensed and the first two fumble recoveries of his career.

- At Tennessee (9/25), teamed with Shilique Calhoun to take down Marcus Mariota for a two-yard sack.
- At Baltimore (10/2), tallied three assisted tackles and registered his first career fumble recovery following a Bruce Irvin sack-fumble of Joe Flacco in the fourth quarter.
- Against Carolina (11/27), tied a then career best with five tackles.
 Blocked a PAT attempt in the third quarter, his fourth career blocked kick.
- Against Buffalo (12/4), racked up two tackles and his first full sack of the season. His sack came during the fourth quarter on the Bills' last-chance drive.
- At Kansas City (12/8), notched two tackles and one fumble recovery in his fourth start of the year. Pounced on a loose ball after Khalil Mack's stripsack of Alex Smith.
- At San Diego (12/18), notched his second sack in three games by taking Philip Rivers down for an eight-yard loss.
- At Houston (1/7), played in his first career postseason contest, recording three tackles and a pass defensed.

2015 (14/8 - Oakland): Played in 14 games with eight starts, including starting the final seven games of the season. Totaled 29 tackles with three sacks and four passes defensed. Led the NFL with three blocked kicks on special teams, posting the most blocks in a season by a single player since 2011.

- At Cleveland (9/27), batted down a pass at the line of scrimmage on Cleveland's final drive of the game for his first career pass defensed.
- At Chicago (10/4), blocked a first quarter PAT attempt on special teams.
 Also posted three tackles.
- Against N.Y. Jets (11/1), posted a then career-high five tackles and recorded his first career sack.
- At Detroit (11/22), started at defensive end and notched his second sack of the season.
- At Tennessee (11/29), tipped a Marcus Mariota pass on the game's first play from scrimmage. Blocked his second PAT attempt of the season in the first quarter.
- Against Green Bay (12/20), credited with three tackles. Blocked his third kick of the season, deflecting a 49-yard field goal attempt by Mason Crosby in the fourth quarter.
- Against San Diego (12/24), recorded his first career safety with a sack of Philip Rivers. Also credited with three tackles and a pass defensed.

2014 (10/0 - Oakland): Saw action in 10 games as a rookie and notched 13 tackles, three tackles for loss and two special teams stops. Spent first six games on the practice squad before being signed to the active roster on Oct. 25.

- At Cleveland (10/26), made his NFL debut, seeing significant action on defense and notched two tackles.
- At Seattle (11/2), came free up the middle on a third-quarter punt, blocking a Jon Ryan effort that was recovered in the end zone by Brice Butler for a Raiders touchdown. Added a tackle on kickoff coverage.
- Against Denver (11/9), recorded a personal-best two solo tackles.

COLLEGE:

- Played in 26 games with 23 starts for Mississippi State and finished his two-year Bulldogs career with 73 total tackles, 16 tackles for loss, six sacks and three forced fumbles. Spent his first two collegiate seasons at East Mississippi Community College where he was an NJCAA All-American and national champion.
- As a senior (2013), started all 13 games for the Bulldogs. Finished second on the team with 6.5 tackles for loss. Collected 31 tackles, two sacks and eight quarterback hurries.

- As a junior (2012), signed with Mississippi State and played in all 13 games with 10 starts. Tallied 42 tackles, 9.5 tackles for loss, four sacks, two forced fumbles and an interception. Came on strong in the final four games of the season, totaling four tackles for loss, two sacks, two forced fumbles, three quarterback hurries, one interception and a pass breakup.
- Attended East Mississippi Community College during his first two collegiate seasons (2010-2011) and collected 141 total tackles, 16.5 sacks and 24 tackles for loss.
- As a sophomore (2011), helped lead Lions to 12-0 record, state championship and NJCAA national title. Named 2011 NJCAA Football All-America first team after posting 81 tackles with 13 tackles for loss, 11 sacks and 41 quarterback hurries. Also credited with four pass breakups and a pair of forced fumbles.

- Attended Albemarle (N.C.) High School, where he was a standout twoway player at defensive end and tight end.
- As a senior, led Albemarle to a 12-2 record and totaled 142 tackles, nine sacks, five forced fumbles and four fumble recoveries.
- Named the All-SNAP Defensive Player of the Year, as well as the Rocky River Conference Defensive Player of the Year. Played in the NCAA East-West All-Star game.
- Born Denico Autry on July 15, 1990 in Albemarle, N.C.

DENICO AUTRY'S	GAME-BY-GAME
2014 Oakland Raiders	2018 Indianapolis Colts
Date Opp W/L P/S Tot Solo Asst Sk - Yds QBP TFL Int - Yds -TD PD FF FR - Yds SpT Sept 7 @ NYJ L PS	Date Opp W/L P/S Tot Solo Asst Sk - Yds QBP TFL Int- Yds -TD PD FF FR- Yds SpT Sept 9 Cin L S 1 1 0
Sept 14 Hou L PS Sept 21 @ NE L PS	Sept 16 @ Was W IA Sept 23 @ Phi L IA
Sept 28 Mia L PS Oct 12 SD L PS	Sept 30 Hou L S 9 7 2 2.0 5.0 2 4 0 0 0 0 0 0 0
Oct 19 Ari L PS	Oct 14 @ NYJ L IA
Oct 26 @ Cle L p 2 1 1 0.0 0.0 0 0 0 0 0 0 0 0 0 NA Nov 2 @ Sea L p 0 0 0 0.0 0.0 0 0 0 0 0 0 0 0 NA	Oct 21 Buf W IA Oct 28 @ Oak W S 2 1 1 0.0 0.0 0 0 0 0 0 0 0 0 0 0
Nov 9 Den L p 2 2 0 0.0 0.0 1 0 0 0 0 0 0 0 0 NA Nov 16 @ SD L p 2 1 1 0.0 0.0 0 1 0 0 0 0 0 0 NA	Nov 11 Jax W S 2 2 0 0.0 0.0 0 0 0 0 0 0 0 0 0 0 0 0 Nov 18 Ten W S 2 2 0 1.0 7.0 1 1 0 0 0 0 0 0 0 0
Nov 20 KC W p 2 1 1 0.0 0.0 0 0 0 0 0 0 0 0 0 NA Nov 30 @ StL L p 1 1 0 0.0 0.0 0 1 0 0 0 0 0 0 NA	Nov 25 Mia W S 3 2 1 0.0 0.0 1 0 0 0 0 0 1 0 0
Dec7 SF W p 0 0 0.00.0 0 0 0 0 0 0 0 0 NA	Dec 2
Dec 14 @ KC L p 1 0 1 0.0 0.0 0 0 0 0 0 0 0 0 0 NA Dec 21 Buf W p 1 1 0 0.0 0.0 0 0 0 0 0 0 0 0 NA	Dec 16 Dal W S 1 1 0 1.0 10.0 1 0 0 0 0 0 0 0 0 0 0 Dec 23 NYG W S 2 1 1 0.0 0.0 0 1 0 0 0 0 0 0 0 0
Dec 28 @ Den L p 2 1 1 0.0 0.0 0 1 0 0 0 0 0 0 0 NA Totals 3-13 10/0 13 8 5 0.0 0.0 1 3 0 0 0 0 0 0 2	Dec 30 @ Ten W S 1 1 0 0.0 0.0 0 0 0 0 0 1 0 0 0 0 0 0 0
2015 Oakland Raiders	Playoffs
Date Opp W/L P/S Tot Solo Asst Sk - Yds QBP TFL Int - Yds -TD PD FF FR - Yds SpT	Jan 12 @ KC L S 4 2 2 1.0 5.0 3 2 0 0 0 0 0 0 0 0 0 0 0 0 0 0 0 0 0
Sept 13 Cin L p 1 0 1 0.0 0.0 <	Totals 1-1 2/2 4 2 2 1.0 5.0 3 2 0 0 0 0 0 0 0 0
Sept 27 @ Cle W p 1 1 0 0.0 0.0 1 1 0	2019 Indianapolis Colts Date Opp W/L P/S Tot Solo Asst Sk - Yds QBP TFL Int-Yds -TD PD FF FR- Yds SpT
Oct 11 Den L IA Oct 25 @ SD W IA	Sept 8 @ LAC L S 4 2 2 0.5 3.0 1 0 0 0 0 0 0 0 0 0
Nov1 NYJ W p 5 3 2 1.0 3.0 2 2 0 0 0 0 0 0 0	Sept 22 Atl W S 2 1 1 0.0 0.0 0 0 0 0 0 0 0 0 0 0
Nov 8 @ Pit L S 0 0 0 0.0 0.0 0 0 0 0 0 0 0 0 0 0 0 0	Sept 29 Oak L S
Nov 22 @ Det L S 3 3 0 1.0 8.0 1 1 0 0 0 0 0 0 0 0 Nov 29 @ Ten W S 0 0 0 0.0 0.0 0 0 0 0 0 1 0 0 0 0	Oct 20 Hou W S 1 0 1 0.0 0.0 1 0 0 0 0 1 0 0 0 0 Oct 27 Den W S 3 3 0 0.0 0.0 1 0 0 0 0 0 0 0 0 0
Dec 6 KC L S 2 0 2 0.0 0.0 0 0 0 0 0 0 0 0 0	Nov 3 @ Pit L S 0 0 0 0.0 0.0 0 0 0 0 0 0 0 0 0 0
Dec 20 GB L S 3 1 2 0.0 0.0 0 0 0 0 0 0 0 0 0	Nov 10 Mia L S 1 0 1 0.0 0.0 1 0 0 0 2 0 0 0 0 Nov 17 Jax W S 0 0 0 0.0 0.0 1 0 0 0 0 0 0 0 0 0 0
Dec 24 SD W S 3 2 1 1.0 6.0 1 1 0 0 0 1 0 0 0 0 Jan 3 @ KC L S 1 1 0 0.0 0.0 0 0 0 0 0 0 0 0 0 0 0	Nov 21 @ Hou L S 3 1 2 0.0 0.0 0 1 0 0 0 0 0 0 0 0 Dec1 Ten L S 6 4 2 1.0 5.5 2 0 0 0 0 0 0 0 0 0
Totals 7-9 14/8 29 19 10 3.0 17.0 7 6 0 0 0 4 0 0 0	Dec 8 @ TB L S 4 2 2 0.0 0.0 0 0 0 0 0 0 0 0 0 0 0 Dec 16 @ NO L S 1 1 0 0.0 0.0 0 1 0 0 0 0 0 0 0 0
2016 Oakland Raiders Date Opp W/L P/S Tot Solo Asst Sk - Yds QBP TFL Int- Yds -TD PD FF FR- Yds SoT	Dec 22 Car W IA
Sept 11 @ NO W p 4 2 2 0.0 0.0 0 0 0 0 0 0 0 0 0	Dec 29 @ Jax L IA Totals 7-9 14/14 32 20 12 3.5 28.5 11 4 0 0 0 4 1 0 0 0
Sept 18 Atl L p 1 0 1 0.0 0.0 <	2020 Indianapolis Colts
Oct 2 @ Bal W p 3 0 3 0.0 0.0 0 0 0 0 0 0 1 0 0 Oct 9 SD W p 0 0 0 0.0 0.0 0 0 0 0 0 0 0 0 0 0	Date Opp W/L P/S Tot Solo Asst Sk - Yds QBP TFL Int- Yds -TD PD FF FR- Yds SpT Sept 13 @ Jax L S 2 2 0 9.0 2 2 0 </th
Oct 16 KC L p 4 4 0 0.0 0.0 0 0 0 0 0 0 0 0 0 0 0 0 0	Sept 20 Min W S 1 1 0 0.0 0.0 0 0 0 0 0 0 0 0 0
Oct 30 @ TB W S 3 3 0 0.0 0.0 0 0 0 0 0 0 0 0 0	Sept 27 NYJ W S 5 4 1 0.0 0.0 1 0 <
Nov 6 Den W S 4 3 1 0.0 0.0 1 0 0 0 0 1 0 0 0 0 0 Nov 21 Hou W p 2 0 2 0.0 0.0 0 2 0 0 0 1 0 0 0 0	Oct 11 @ Cle L S 7 3 4 0.0 0.0 0 1 0 0 0 0 0 0 0 0 O O O O O O O O O
Nov 27 Car W p 5 2 3 0.0 0.0 0 0 0 0 0 0 0 0 0 0 0 0 0 0 0	Nov 1 @ Det W S 2 2 0 2.0 14.0 2 2 0 0 0 0 0 0 0 0 Nov 8 Bal L S 2 1 1 1.0 1.0 1 1 0 0 0 0 0 0 0 0
Dec 8 @ KC L S 2 1 1 0.0 0.0 0 0 0 0 0 0 1 0 0	Nov 12 @ Ten W S 4 2 2 1.0 10.0 1 1 0 0 0 0 0 0 0 0
Dec 24 Ind W S 0 0 0 0.0 0.0 0 0 0 0 0 0 0 0 0	Nov 22 GB W R/C Nov 29 Ten L R/C
Jan 1 @ Den L S 4 3 1 0.0 0.0 0 2 0 0 0 0 0 0 0 0 0 Totals 12-4 16/7 37 22 15 2.5 9.0 4 6 0 0 0 3 0 2 0 0	Dec 6 @ Hou W S 1 1 0 0.0 0.0 0 1 0 0 0 0 0 0 0 0 Dec 13 @ LV W S 0 0 0 0.0 0.0 0 0 0 0 0 0 0 0 0 0 0
Playoffs	
	Dec 20 Hou W S 4 3 1 1.5 9.5 2 1 0 0 0 0 0 0 0 0 0 0 0 0 0 0 0 0 0 0
Jan 7 @ Hou L p 3 2 1 0.0 0.0 0 2 0 0 0 1 0 0 0 Totals 0-1 1/0 3 2 1 0.0 0.0 0 2 0 0 0 1 0 0 0 0	Dec 27 @ Pit L S 3 1 2 0.0 0.0 0 0 0 0 0 0 0 0 0 0 0 0 0 0 0
Jan 7 @ Hou L p 3 2 1 0.0 0.0 0 2 0 0 0 1 0 0 0 0 Totals 0-1 1/0 3 2 1 0.0 0.0 0 2 0 0 0 1 0 0 0 0 0 0 0 0 0 0 0 0 0	Dec 27 ® Pit L S 3 1 2 0.0 0.0 0
Jan 7	Dec 27 @ Pit L S 3 1 2 0.0 0.0 0
Jan 7	Dec 27 @ Pit L S 3 1 2 0.0 0.0 0
Jan 7	Dec 27
Jan 7	Dec 27
Jan 7	Dec 27 @ Pit
Jan 7	Dec 27 @ Pit
Jan 7	Dec 27
Jan 7	Dec 27 @ Pit
Jan 7	Dec 27 @ Pit
Jan 7	Dec 27 @ Pit

									DE	NI	C	O A	A	IJ1	k	Y	'S	GA	ME	BY.	-G	AN	ΙE	C	0	NT	
Dec 19	@ Pit	L	р	2	1	1	1.0	1.0	1	1	0	0	0	0	0	0	0	0	2023 Te	nnessee	Titans	6					
Dec 23	SF	W	p p	3	2	1	1.0	7.0	3	1	0	0	0	0	0	0	0	0	Date	Opp	W/L	P/S	Tot S	Solo A	sst	Sk	- Y
Jan 2	Mia	W	p	3	3	0	1.0	6.0	1	1	0	0	0	0	0	0	0	0	Sept 10	@ NO	L	S	5	4	1	1.5	10
Jan 9	@ Hou	W	р	3	3	0	0.0	0.0	2	0	0	0	0	1	0	0	0	0	Sept 17	LAC	W	S	3	3	0	1.0	7
Totals		12-5	17/11	32	25	7	9.0	60.5	44	10	0	0	0	6	0	0	0	0	Sept 24	@ Cle	L	p	2	2	0	1.0	16
Playoffs																			Oct 1	Cin	W	S	4	0	4	0.5	4
Jan 22	Cin	L	S	3	1	2	1.5	7.5	5	1	0	0	0	1	0	0	0	0	Oct 8	@ Ind	L	S	2	0	2	0.0	(
Totals		0-1	1/1	3	1	2	1.5	7.5	5	1	0	0	0	1	0	0	0	0	Oct 15	Bal	L	S	4	2	2	0.0	(
																			Oct 29	Atl	W	S	4	1	3	1.0	
2022 Ter			-	_															Nov 2	@ Pit	L	S	3	1	2	0.0	(
Date	Орр	W/L	P/S		Solo			- Yds		TFL	Int-	Yds -			FF			_	Nov 12	@ TB	L	S	3	3	0	1.0	1
Sept 11	NYG	L	р	4	2	2	0.0	0.0	2	0	0	0	0	0	0	0	0	0	Nov 19	@ Jax	L	р	1	1	0	0.0	(
Sept 19	@ Buf	L	р	2	1	1	1.0	4.0	3	1	0	0	0	1	0	0	0	0	Nov 26	Car	W	S	3	3	0	2.0	17
Sept 25	LV	W	p	0	0	0	0.0	0.0	3	0	0	0	0	0	0	0	0	0	Dec 3	Ind	L	S	4	3	1	1.0	3
Oct 2	@ Ind	W	S	2	2	0	2.0	25.0	5	1	0	0	0	0	1	0	0	0	Dec 11	@ Mia	W	S	2	2	0	0.0	(
Oct 9	@ Was		S	4	1	3	1.0	9.0	4	1	0	0	0	0	0	0	0	0	Dec 17	Hou	L	S	4	4	0	2.0	19
Oct 23	Ind	W	S	3	2	1	1.0	4.0	2	1	0	0	0	1	0	0	0	0	Dec 24	Sea	L	S	4	0	4	0.5	(
Oct 30	@ Hou	W	р	0	0	0	0.0	0.0	4	0	0	0	0	0	0	0	0	0	Dec 31	@Hou							
Nov 6	@ KC	L	S	3	3	0	2.0	11.0	4	2	0	0	0	0	0	0	0	0	Jan 6/7	Jax	F 40	45/40	40		40	44.5	-
Nov 13	Den @ GB	W	S	2	1	1	0.0	0.0	1	0	0	0	0	0	0	0	0	0	Totals		5-10	15/13	48	29	19	11.5	87
Nov 17		W	S	U	0	0	0.0	0.0	1	0	0	U	U	0	0	0	0	0									
Nov 27	Cin @ Phi	L	IA IA																								
Dec 4 Dec 11		L																									
Dec 11 Dec 18	Jax @ LAC	L	IA IA																								
Dec 18 Dec 24	₩ LAC	· L	S	7	5	2	1.0	3.0	7	2	0	0	0	2	4	0	0	0									
Dec 24 Dec 29	nou Dal	L	IA	1	Э	2	1.0	3.0	1	2	U	U	U	2	ı	U	U	U									
Jan 7	@ Jax	L	S	0	0	0	0.0	0.0	3	0	0	0	0	0	0	0	0	0									
Totals	₩ Jax	7-10		27	17	10	8.0	56.0	45	8	0	0	0	4	2	0	0	0									
ividis		1-10	14/0	21	17	10	0.0	J0.U	40	0	U	0	U	4		U	U	U	I								

2023 Ter	nessee	Titans																
Date	Орр	W/L	P/S	Tot S	Solo A	Asst	Sk	- Yds	QBP	TFL	Int-	Yds	-TD	PD	FF	FR-	Yds	SpT
Sept 10	@ NO	L	S	5	4	1	1.5	10.5	6	1	0	0	0	0	0	0	0	0
Sept 17	LAC	W	S	3	3	0	1.0	7.0	2	1	0	0	0	0	0	0	0	0
Sept 24	@ Cle	L	р	2	2	0	1.0	16.0	3	1	0	0	0	0	1	0	0	0
Oct 1	Cin	W	S	4	0	4	0.5	4.0	2	0	0	0	0	0	0	0	0	0
Oct 8	@ Ind	L	S	2	0	2	0.0	0.0	3	0	0	0	0	0	0	0	0	0
Oct 15	Bal	L	S	4	2	2	0.0	0.0	2	1	0	0	0	0	0	0	0	0
Oct 29	Atl	W	S	4	1	3	1.0	10.0	3	1	0	0	0	2	0	0	0	0
Nov 2	@ Pit	L	S	3	1	2	0.0	0.0	1	0	0	0	0	1	0	0	0	0
Nov 12	@ TB	L	S	3	3	0	1.0	1.0	5	1	0	0	0	0	0	0	0	0
Nov 19	@ Jax	L	р	1	1	0	0.0	0.0	3	1	0	0	0	0	0	0	0	0
Nov 26	Car	W	S	3	3	0	2.0	17.0	7	3	0	0	0	0	0	0	0	0
Dec 3	Ind	L	S	4	3	1	1.0	3.0	5	0	0	0	0	1	1	0	0	0
Dec 11	@ Mia	W	S	2	2	0	0.0	0.0	4	0	0	0	0	0	0	0	0	0
Dec 17	Hou	L	S	4	4	0	2.0	19.0	4	2	0	0	0	0	0	0	0	0
Dec 24	Sea	L	S	4	0	4	0.5	0.0	5	0	0	0	0	0	0	0	0	0
Dec 31	@Hou																	
Jan 6/7	Jax																	
Totals		5-10	15/13	48	29	19	11.5	87.5	55	12	0	0	0	4	2	0	0	0

					DEN	IICO	AU	TRY'	S NI	FL S	IATI	STIC	S						
REGU	LAR SEASON			TAC	KLES						INT	ERCE	PTIOI	NS		FUN	/BLE	S	
Year	Team	GP	GS	Tot	Solo	Asst	Sk	Yds	QBP	TFL	No	Yds	Lg	TD	PD	FF	FR	Yds	SpT
2014	Oakland	10	0	13	8	5	0.0	0.0	1	3	0	0	0	0	0	0	0	0	2
2015	Oakland	14	8	29	19	10	3.0	17.0	7	6	0	0	0	0	4	0	0	0	0
2016	Oakland	16	7	37	22	15	2.5	9.0	4	6	0	0	0	0	3	0	2	0	0
2017	Oakland	16	3	35	25	10	5.0	43.5	9	9	0	0	0	0	7	0	0	0	0
2018	Indianapolis	12	11	37	28	9	9.0	58.0	11	13	0	0	0	0	1	2	1	0	0
2019	Indianapolis	14	14	32	20	12	3.5	28.5	11	4	0	0	0	0	4	1	0	0	0
2020	Indianapolis	14	13	33	20	13	7.5	43.5	10	9	0	0	0	0	0	0	0	0	0
2021	Tennessee	17	11	32	25	7	9.0	60.5	44	10	0	0	0	0	6	0	0	0	0
2022	Tennessee	12	8	27	17	10	8.0	56.0	45	8	0	0	0	0	4	2	0	0	0
2023	Tennessee	15	13	48	29	19	11.5	87.5	55	12	0	0	0	0	4	2	0	0	0_
NFL T	otals	140	88	323	213	110	59.0	403.5	197	80	0	0	0	0	33	7	3	0	2
PLAY	OFFS			TAC	KLES						INT	ERCE	PTIOI	NS		FUN	/BLE	S	
Year	Team	GP	GS	Tot	Solo	Asst	Sk	Yds	QBP	TFL	No	Yds	Lg	TD	PD	FF	FR	Yds	SpT
2016	Oakland	1	0	3	2	1	0.0	0.0	0	2	0	0	0	0	1	0	0	0	0
2018	Indianapolis	2	2	4	2	2	1.0	5.0	3	2	0	0	0	0	0	0	0	0	0
2020	Indianapolis	1	1	4	2	2	1.5	20.5	2	1	0	0	0	0	0	1	0	0	0
2021	Tennessee	1	1	3	1	2	1.5	7.5	5	1	0	0	0	0	1	0	0	0	0_
NFL T	otals	5	4	14	7	7	4.0	33.0	10	6	0	0	0	0	2	1	0	0	0

Single-Game Highs

Tackles - 9 vs. Houston (9/30/18)

Sacks - 3 at Jacksonville (12/2/18)

Quarterback Pressures - 7 (Four times, last vs. Carolina 11/26/23)

Forced Fumbles - 2 at Jacksonville (12/2/18)

Fumble Recovery - 1 (Three times, last vs. Miami 11/25/18)

Pass Defensed - 2 (Five times, last vs. Atlanta 10/9/23)

Tackles for Loss - 4 vs. Houston (9/30/18)

Additional Career Statistics

Safety - 1 vs. San Diego (12/24/15)

Blocked PATs - 7 Total: 2 (2015), 1 (2016), 1 (2017), 1 (2018), 1 (2022), 1 (2023)

Blocked Field Goals - 4 Total: 1 (2015), 1 (2018), 1 (2021), 1 (2023)

Blocked Punts - 1 (2014)

Playoff Single-Game Highs

Tackles - 4 (Two times, last at Buffalo, 1/9/21)

Sacks - 1.5 (Twice, last vs. Cincinnati 1/22/22)

Quarterback Pressures - 5 vs. Cincinnati (1/22/22)

Forced Fumbles - 1 at Buffalo (1/9/21)

Passes Defensed - 1 (Twice, last vs. Cincinnati 1/22/22)

Tackles for Loss - 2 (Twice, last at Kansas City, 1/12/19)



23 TRE AVERY

CORNERBACK • 5'11" • 181 LBS • COLLEGE: RUTGERS

ACQUIRED: FREE AGENT - 2022 • NFL EXPERIENCE (NFL/TITANS): 2/2

HOMETOWN: BALTIMORE, MD.

GAMES PLAYED/GAMES STARTED: 28/5 (PLAYOFFS: 0/0)

PRO: The Titans signed Tre Avery as an undrafted free agent following the 2022 NFL Draft to add speed and depth to the cornerback room. He won a job in his first training camp and went on to appear in 14 games with three starts as a rookie. Prior to arriving in the NFL, the 5-foot-11-inch, 181-pounder appeared in 35 games with 22 starts over four seasons at Rutgers (2018-21) and totaled 92 career tackles, 4.5 tackles for loss, one sack, four interceptions, 17 passes defensed and one forced fumble. The Baltimore, Md., native also registered eight kick returns for 169 yards over his career.

CAREER HIGHLIGHTS:

 In 2022, Avery led the team with nine passes defensed as an undrafted rookie. His total ranked sixth in the NFL among all rookies. He was the first Titans rookie to lead the team in passes defensed since Adoree' Jackson in 2017.

TITANS TIDBITS:

- On Aug. 30, 2022, Avery welcomed a new son, Riley, into the world. The
 following day, he received a call from Titans head coach Mike Vrabel and
 then-general manager Jon Robinson that he had made the Titans roster as
 as an undrafted rookie.
- Avery initially committed to play football at Ohio State as part of the 2016 signing class, after being recruited by then-defensive coordinator Chris Ash, who departed a few months later to become the head coach at Rutgers. Despite leaving Ohio State prior to his freshman season and instead enrolling at Toledo, Avery maintained a relationship with Ash. Eventually, he joined Ash at Rutgers and went on to play in 35 career games for the Scarlet Knights.

CAREER TRANSACTIONS:

• The Baltimore, Md., native was signed by the Titans as a rookie free agent on May 13, 2022.

SEASON RECAPS:

2023 (14/2): Has led the team in special teams tackles once in 2023 (at MIA).

- At New Orleans (9/10), was inactive.
- Against L.A. Chargers (9/17), saw significant action as a reserve as the nickelback. Finished second on the squad with a career-best eight tackles to go along with a stop for loss and a pass defensed. Stuffed Mike Williams for a one-yard loss on a short pass in the opening stanza. Forced the Chargers to settle for a field goal attempt by breaking up a pass intended for Quentin Johnston in the end zone on third-and-seven in the second quarter.
- At Cleveland (9/24), played as a reserve at cornerback and on special teams.
- Against Cincinnati (10/1), saw action as a reserve on special teams.
- At Indianapolis (10/8), played as a reserve on special teams.
- In London, against Baltimore (10/15), saw action as a reserve at cornerback and registered two tackles.
- Against Atlanta (10/29), played as a reserve on special teams.
- At Pittsburgh (11/2), saw significant action as a reserve at cornerback after Sean Murphy-Bunting left the game in the first quarter with an injury and tallied four tackles.
- At Tampa Bay (11/12), played as a reserve on special teams.
- At Jacksonville (11/19), saw action as a reserve at cornerback and recorded two tackles.
- Against Carolina (11/26), played as a reserve on special teams.
- · Against Indianapolis (12/3), saw action as a reserve at cornerback and

registered a pass defensed. Broke up a pass intended for Alec Pierce in overtime.

- At Miami (12/11), started at cornerback and notched five tackles. Helped limit the NFL's top-ranked passing offense to 208 net yards. Led the team with two special teams tackles on coverage units.
- Against Houston (12/17), saw significant action as a reserve at cornerback and tallied four tackles, including a stop for loss. Combined with Jaleel Johnson to drop Devin Singletary for a one-yard loss on a rush off left guard in the fourth quarter.
- Against Seattle (12/24), started at cornerback and produced six tackles.

2022 (14/3): Played in 14 games with three starts during his rookie campaign and led the team with nine passes defensed. Registered 23 tackles, including a stop for loss. Posted six special teams tackles and a fumble recovery on coverage units. Was inactive for two contests and did not play in another game. Led or tied for the the team lead in passes defensed three times in 2022 (at GB, at PHI, vs. DAL). Led the team in special teams tackles twice in 2022 (vs. NYG, vs. DEN).

- Against N.Y. Giants (9/11), made his NFL debut as a reserve on special teams and led the team with three special teams tackles.
- At Buffalo (9/19), made his first career start at cornerback and collected three tackles. Pounced on a fumble after a muffed punt by Amani Hooker early in the fourth quarter.
- Against Denver (11/13), played as a reserve at cornerback. Led the team with two special teams tackles on coverage units.
- At Green Bay (11/17), saw action as a reserve at cornerback and registered a tackle for loss and a team-best two passes defensed. Broke up a pass intended for Allen Lazard along the sideline in the fourth quarter. Stuffed Aaron Jones for a one-yard loss on a short pass in the final quarter. Defended a pass intended for Sammy Watkins in the fourth stanza.
- Against Cincinnati (11/27), played as a reserve at cornerback and collected two tackles with a team-best two passes defensed. Halted a Bengals' drive by breaking up a third-and-13 pass intended for Trenton Irwin in the opening quarter. Defended a pass intended for Irwin in the second stanza.
- At Philadelphia (12/4), saw significant action as a reserve at cornerback and tied for the team lead with seven tackles to go along with a team-best two passes defensed. Ended an Eagles' drive by breaking up a deep pass intended for DeVonta Smith in the third quarter. Broke up a third-and-10 pass intended for Zach Pascal in the final stanza.
- Against Houston (12/24), started at cornerback and notched two tackles and a pass defensed. Deflected a Davis Mills pass that was then intercepted by Jack Gibbens in the third quarter.
- Against Dallas (12/29), started at cornerback and tied a career-high with seven tackles and two passes defensed. Broke up a pass intended for Michael Gallup late in the second quarter. Ended a Cowboys' drive by defending a third-and-10 pass intended for Michael Gallup in the fourth quarter.

COLLEGE:

- Appeared in 35 games with 22 starts over four seasons at Rutgers (2018-21). Totaled 92 career tackles, 4.5 tackles for loss, one sack, four interceptions, 17 passes defensed and one forced fumble. Added eight kick returns for 169 yards. Transferred to Rutgers in 2017 from Toledo where he did not appear in a game. Transferred to Toledo from Ohio State in 2016 prior to the season.
- As a senior (2021), saw action in 12 games with nine starts and tallied a career-high-tying 37 tackles. Added 1.5 tackles for loss, one interception

and six passes defensed.

- As a junior (2020), started all nine games and recorded career-bests with 37 tackles, two tackles for loss and a team-high-tying eight passes defensed. Also tallied one interception. Named third-team All-Big Ten by the league's coaches and media.
- As a sophomore (2019), played in all 12 games and made four starts.
 Posted 17 tackles, one tackle for loss, one sack, a career-best two interceptions, three passes defensed and one forced fumble. Added eight kick returns for 169 yards (21.1-yard avg.) including a long return of 28 yards.
- As a redshirt freshman (2018), appeared in two games and notched one tackle in his first season at Rutgers.
- Transferred to Rutgers in 2017 from Toledo where he did not appear in a game.
- Transferred to Toledo from Ohio State in 2016 prior to the season.
- Graduated from Rutgers in May 2021 with a degree in labor studies and employment relations.

PERSONAL:

· Attended Franklin (Md.) High School where he was named first team

all-state and all-metro as a senior after collecting 91 tackles, seven passes defensed and four interceptions.

- Transferred to Franklin from St. Frances Academy (Md.) where he earned honorable mention all-state and all-conference accolades as a junior.
- · Son of Talita Avery.
- Follow Avery on Instagram at @t.avery21 and on Twitter at @t21avery.
- Born Tre Avery on Feb. 26, 1997 in Baltimore, Md.

2022 Ten	nessee '	Titans																	2023 Ter	nessee '	Titans	5														
Date	Opp	W/L	P/S	Tot S	iolo A	sst	Sk	- Yds	QBP	TFL	Int - '	∕ds -	TD I	D F	F F	R - Y	ds S	pΤ	Date	Opp	W/L	P/S	Tot S	olo A	sst	Sk	- Yds	QBP	TFL	Int-	Yds -	TD I	PD [FF FF	? - Yds	Sp
Sept 11	NYG	L	p	0	0	0	0.0	0.0	0	0	0	0	0	0	0	0	0	3	Sept 10	@ NO	L	IA														
Sept 19	@ Buf	L	S	3	3	0	0.0	0.0	0	0	0	0	0	0	0	0	0	0	Sept 17	LAC	W	р	8	7	1	0.0	0.0	0	1	0	0	0	1	0 () ()
Sept 25	LV	W	p	0	0	0	0.0	0.0	0	0	0	0	0	0	0	0	0	0	Sept 24	@ Cle	L	p	0	0	0	0.0	0.0	0	0	0	0	0	0	0 () ()
Oct 2	@ Ind	W	p	0	0	0	0.0	0.0	0	0	0	0	0	0	0	0	0	0	Oct 1	Cin	W	p	0	0	0	0.0	0.0	0	0	0	0	0	0	0 () ()
Oct 9	@ Was	W [ONP																Oct 8	@ Ind	L	p	0	0	0	0.0	0.0	0	0	0	0	0	0	0 () ()
Oct 23	Ind	W	p	0	0	0	0.0	0.0	0	0	0	0	0	0	0	0	0	0	Oct 15	Bal	L	p	2	2	0	0.0	0.0	0	0	0	0	0	0	0 () ()
Oct 30	@ Hou	W	p	0	0	0	0.0	0.0	0	0	0	0	0	0	0	0	0	0	Oct 29	Atl	W	p	0	0	0	0.0	0.0	0	0	0	0	0	0	0 () ()
Nov 6	@ KC	L	p	0	0	0	0.0	0.0	0	0	0	0	0	0	0	0	0	1	Nov 2	@ Pit	L	p p	4	3	1	0.0	0.0	0	0	0	0	0	0	0 () ()
Nov 13	Den	W	p	0	0	0	0.0	0.0	0	0	0	0	0	0	0	0	0	2	Nov 12	@ TB	L	p	0	0	0	0.0	0.0	0	0	0	0	0	0	0 () ()
Nov 17	@ GB	W	p	1	1	0	0.0	0.0	0	1	0	0	0	2	0	0	0	0	Nov 19	@ Jax	L	p	2	2	0	0.0	0.0	0	0	0	0	0	0	0 () ()
Nov 27	Cin	L	р	2	1	1	0.0	0.0	0	0	0	0	0	2	0	0	0	0	Nov 26	Car	W	p p	0	0	0	0.0	0.0	0	0	0	0	0	0	0 () ()
Dec 4	@ Phi	L	p	7	6	1	0.0	0.0	0	0	0	0	0	2	0	0	0	0	Dec 3	Ind	L	p	0	0	0	0.0	0.0	0	0	0	0	0	1	0 () ()
Dec 11	Jax	L	IÀ																Dec 11	@ Mia	W	S	5	5	0	0.0	0.0	0	0	0	0	0	0	0 () ()
Dec 18	@ LAC	L	IA																Dec 17	Hou	L	р	4	3	1	0.0	0.0	0	1	0	0	0	0	0 () ()
Dec 24	Hou	L	S	2	2	0	0.0	0.0	0	0	0	0	0	1	0	0	0	0	Dec 24	Sea	L	s	6	5	1	0.0	0.0	0	0	0	0	0	0	0 () ()
Dec 29	Dal	L	S	7	6	1	0.0	0.0	0	0	0	0	0	2	0	0	0	0	Dec 31	@Hou																
Jan 7	@ Jax	L	р	1	1	0	0.0	0.0	0	0	0	0	0	0	0	0	0	0	Jan 6/7	Jax																
Totals		7-10	14/3	23	20	3	0.0	0.0	0	1	0	0	0	9	0	0	0	6	Totals		5-10	14/2	31	27	4	0.0	0.0	0	2	0	0	0	2	0 () ()

						(E A	VER	Y'5	NFL	SIA	IIS I	ICS							
REGU	LAR SEASON			TAC	KLES						INT	ERCE	PTIO	NS		FUN	/IBLE	S	
Year	Team	GP	GS	Tot	Solo	Asst	Sk	Yds	QBP	TFL	No	Yds	Lg	TD	PD	FF	FR	Yds	SpT
2022	Tennessee	14	3	23	20	3	0.0	0.0	0	1	0	0	Ō	0	9	0	0	0	6
2023	Tennessee	14	2	31	27	4	0.0	0.0	0	2	0	0	0	0	2	0	0	0	2
NFL T	otals	28	5	54	47	7	0.0	0.0	0	3	0	0	0	0	11	0	0	0	8

Single-Game Highs

Tackles - 8 vs. L.A. Chargers (9/17/23)

Tackle For Loss - 1 (Three times, last vs. Houston 12/17/23)

Passes Defensed - 2 (Four times, last vs. Dallas 12/29/22)

Special Teams Tackles - 3 vs. N.Y. Giants (9/11/22)

Additional Career Statistics

Special Teams Fumble Recovery - 1 at Buffalo (9/19/22)



97 QUINTON BOHANNA

DEFENSIVE LINEMAN • 6'4" • 360 LBS

COLLEGE: KENTUCKY • ACQUIRED: FREE AGENT - 2023

NFL EXPERIENCE (NFL/TITANS): 3/1 • HOMETOWN: MEMPHIS, TENN.

GAMES PLAYED/GAMES STARTED: 32/13 (PLAYOFFS: 0/0)

PRO: The Titans signed Quinton Bohanna late in the 2023 campaign to add depth and experience to the defensive front. The University of Kentucky product adds size and strength to the interior of the defensive line. The 6-foot-4-inch, 360-pounder was originally drafted by the Dallas Cowboys in 2021 and spent his first two seasons with the club before signing with the Detroit Lions' practice squad in 2023. Prior to joining the Titans, the Memphis, Tenn., native appeared in 30 NFL contests with 12 starts and recorded 35 tackles.

TITANS TIDBITS:

- Bohanna's brother, Joseph, played football at Lincoln University. His uncle, Brian Ingram, played at the University of Tennessee and went on to play for the New England Patriots and the San Diego Chargers.
- · Quinton's nickname is "Big Bo."

CAREER TRANSACTIONS:

- The Memphis, Tenn., native was originally drafted by the Dallas Cowboys in the sixth round (192nd overall) of the 2021 NFL Draft.
- Waived by the Cowboys on Aug. 29, 2023.
- Signed by the Detroit Lions to the team's practice squad on Aug. 31, 2023.
- Activated from the practice squad to the Lions' active roster standard elevation on Nov. 18, 2023.
- Activated from the practice squad to the Lions' active roster standard elevation on Nov. 22, 2023.
- Activated from the practice squad to the Lions' active roster standard elevation on Dec. 2, 2023.
- Signed by the Titans to their active roster from the Lions' practice squad on Dec. 13, 2023.

SEASON RECAPS:

2023 (3/2 - Detroit; 2/1 - Tennessee): Appeared in three games with two starts as a member of the Lions and recorded six tackles, including two tackles for loss.

- Against Chicago (11/19), posted two tackles, including a stop for loss.
- At New Orleans (12/3), started and notched three tackles, including a stop for loss.
- Against Houston (12/17), started at nose tackle in his Titans debut and tallied two tackles.
- Against Seattle (12/24), played as a reserve at nose tackle and produced a tackle.

2022 (13/9, 0/0 - Dallas): Played in 13 games with nine starts for the Cowboys and finished the season with 19 tackles, including a stop for loss. Was inactive for four regular seasons games and both postseason contests.

- Against Tampa Bay (9/11), started the season opener and recorded two tackles.
- Against Green Bay (11/13), recorded a career-high four tackles.
- Against Houston (12/11), tallied his first career tackle for loss.

2021 (14/1, 0/0 - Dallas): Saw action in 14 games with one start and tallied 10 tackles. Was inactive for two regular season contests and the postseason matchup. Made his NFL debut at Tampa Bay (9/9/21).

- At Tampa Bay (9/9), made his NFL debut as a reserve defensive lineman and on special teams.
- Against Philadelphia (9/27), recorded his first two tackles in the Monday night home opener.

COLLEGE:

- Appeared in 45 games with 31 starts over four seasons at the University
 of Kentucky (2017-20) and totaled 57 tackles, nine tackles for loss, two
 sacks, a forced fumble and four passes defensed.
- As a senior (2020), appeared in eight games and posted 10 tackles, two tackles for loss, three quarterback hits and two pass breakups. Named second-team All-SEC.
- As a junior (2019), started all 13 games and registered 18 tackles, three tackles for loss, a sack and a pass breakup.
- As a sophomore (2018), appeared in 12 games with seven starts and collected 17 tackles, four tackles for loss, a sack, a forced fumble and a fumble recovery.
- As a freshman (2017), played in 12 out of 13 games, starting the last five contests at nose guard. He totaled 14 tackles and a pass breakup.
- · Majored in information communication technology at Kentucky.

- Attended Cordova (Tenn.) High School and was rated a three-star prospect. Tallied 91 tackles his senior season with 24 tackles for loss and 19 sacks to help lead Cordova to a 12-2 record and TSSAA 6A semifinals.
- Was a three-time member of the Tennessee Sports Writers Association Class 6A All-State team and was named the 2016 American Family Insurance All-USA Tennessee Football First-Team Defense.
- Son of Estella Bohanna and Courtney Harris.
- Follow Bohanna on Instagram at @qbohanna95.
- Follow Bohanna on Twitter at @QBohanna.
- Born Quinton Bohanna on Mar. 16, 1999 in Memphis, Tenn.


								QU	IN	ΤΟ	N	В	0	H	A	NI	N/A	15
2023 Ter	nessee	Titans	;															
Date	Opp	W/L	P/S	Tot S	Solo	Asst	Sk	- Yds	QBP	TFL	Int-	Yds	-TD	PD	FF	FR-	Yds	SpT
Dec 17	Hou	L	S	2	0	2	0.0	0.0	0	0	0	0	0	0	0	0	0	0
Dec 24	Sea	L	р	1	1	0	0.0	0.0	0	0	0	0	0	0	0	0	0	0
Dec 31	@Hou																	
Jan 6/7	Jax																	
Totals		0-2	2/1	3	1	2	0.0	0.0	0	0	0	0	0	0	0	0	0	0

				QI	JINT	ON E	ВОН	ANN	IA'S	NFL	STA	ATIS'	TICS	5					
REGU	LAR SEASON			TAC	KLES						INT	ERCE	PTIOI	NS		FUN	/IBLE	S	
Year	Team	GP	GS	Tot	Solo	Asst	Sk	Yds	QBP	TFL	No	Yds	Lg	TD	PD	FF	FR	Yds	SpT
2021	Dallas	14	1	10	3	7	0.0	0.0	3	0	0	0	0	0	0	0	0	0	0
2022	Dallas	13	9	19	7	12	0.0	0.0	7	1	0	0	0	0	0	0	0	0	0
2023	Detroit	3	2	6	3	3	0.0	0.0	1	2	0	0	0	0	0	0	0	0	0
2023	Tennessee	2	1	3	1	2	0.0	0.0	0	0	0	0	0	0	0	0	0	0	0
NFL T	otals	32	13	38	14	24	0.0	0.0	11	3	0	0	0	0	0	0	0	0	0
											•					•			
PLAY	OFFS			TAC	KLES						INT	ERCE	PTIOI	NS		, FUN	/IBLE	S	
Year	Team	GP	GS	Tot	Solo	Asst	Sk	Yds	QBP	TFL	No	Yds	Lg	TD	PD	FF	FR	Yds	SpT
2021	Dallas	0	0	0	0	0	0.0	0.0	0	0	0	0	0	0	0	0	0	0	0
2022	Dallas	0	0	0	0	0	0.0	0.0	0	0	0	0	0	0	0	0	0	0	0
NFL T	otals	0	0	0	0	0	0.0	0.0	0	0	0	0	0	0	0	0	0	0	0

<u>Single-Game Highs</u> Tackles - 4 at Green Bay (11/13/22)

Tackles For Loss - 1 (Three times, last at New Orleans 12/2/23)

Quarterback Pressures - 2 (Four times, last vs. Chicago 10/30/22)



55 AARON BREWER

GUARD/CENTER • 6'1" • 295 LBS • COLLEGE: TEXAS STATE

ACQUIRED: FREE AGENT - 2020 • NFL EXPERIENCE (NFL/TITANS): 4/4

HOMETOWN: DALLAS, TEXAS

GAMES PLAYED/GAMES STARTED: 56/38 (PLAYOFFS: 1/0)



Captain: 2023

PRO: The Titans signed Aaron Brewer as a rookie free agent following the 2020 NFL Draft. The 6-foot-1-inch, 295-pounder earned a roster spot as a rookie, providing depth at guard and center, and appeared in 41 games with 23 total starts at left guard, right guard and center in his first three seasons. The Dallas, Texas, native appeared in 48 games with 47 consecutive starts over four seasons (2016-19) at Texas State, where he registered starts at all five offensive line positions.

CAREER HIGHLIGHTS:

- In 2022, Brewer started every game for the first time in his career—15 starts at left guard and two starts at center.
- In 2021, Brewer started a then-career-best five games, including logging his first three career starts at right guard.

TITANS TIDBITS:

- As an extremely versatile athlete, Brewer has even taught himself to do backflips.
- In college, he registered at least one start at all five positions along the offensive line.

CAREER TRANSACTIONS:

• The Dallas, Texas, native was signed by the Titans as a rookie free agent on May 7, 2020.

SEASON RECAPS:

2023 (15/15): Selected as a captain by his teammates.

- At New Orleans (9/10), started at center.
- Against L.A. Chargers (9/17), started at center and was a part of an offensive front that blocked for a unit that amassed 341 total yards, including 141 yards on the ground.
- At Cleveland (9/24), started at center.
- Against Cincinnati (10/1), started at center and was a member of an offensive line that protected for a group that accumulated 400 total yards, including 173 yards on the ground.
- At Indianapolis (10/8), started at center and was a part of an offensive line that allowed just one sack on 35 pass attempts.
- In London, against Baltimore (10/15), started at center.
- Against Atlanta (10/29), started at center and protected for an offensive unit that accumulated 375 total yards, including a 101-yard rushing performance by Derrick Henry. Help give rookie quarterback Will Levis time to amass 238 passing yards with four touchdown tosses in his first career start.
- At Pittsburgh (11/2), started at center.
- At Tampa Bay (11/12), started at center in his 50th career regular season game.
- At Jacksonville (11/19), started at center.
- Against Carolina (11/26), started at center.
- Against Indianapolis (12/3), started at center and helped open holes for Titans' ball carriers to gain 177 yards on the ground, including 102 yards and two rushing scores from Derrick Henry.
- At Miami (12/11), started at center and protected for an offense that amassed a season-best 403 total yards, including a career-high 327 passing yards for Will Levis.
- Against Houston (12/17), started at center.
- Against Seattle (12/24), started at center and helped open holes for Titans' rushers to gain 162 yards on the ground.

2022 (17/17): Started all 17 games for the first time in his career. Logged 15 starts at left guard and two starts at center. Helped open holes for

Derrick Henry to finish second in the NFL with 1,538 rushing yards.

- Against N.Y. Giants (9/11), started at left guard and was a part of an offensive line that allowed just one sack for zero yards on 33 pass attempts.
- Against Las Vegas (9/25), started at left guard and was a member of an offensive front that allowed just one sack on 27 pass attempts.
- At Indianapolis (10/2), started at left guard and helped open holes for Derrick Henry to amass 114 rushing yards on 22 carries with a touchdown.
- At Washington (10/9), started at left guard and helped create running lanes for Derrick Henry to post 102 yards on the ground with two rushing scores.
- Against Indianapolis (10/23), started at left guard and blocked for Derrick Henry to collect 128 yards on the ground.
- At Houston (10/30), started at left guard and helped open holes for Titans' ball carriers to gain 314 rushing yards, the second-highest total in franchise history, including a 219-yard, two-touchdown performance by Derrick Henry.
- At Kansas City (11/6), started at left guard and blocked for Derrick Henry to amass 115 rushing yards on 17 carries with two rushing touchdowns.
- At Green Bay (11/17), made his first career start at center and blocked for an offense that amassed 408 total yards with four touchdowns.
- Against Jacksonville (12/11), started at left guard and helped Derrick Henry rush for 121 yards on 17 carries with a touchdown.
- At L.A. Chargers (12/18), started at left guard and opened holes for Derrick Henry to amass 104 rushing yards on 21 carries with a touchdown.
- Against Houston (12/24), started at left guard and blocked for Derrick Henry to rush for 126 yards on 23 carries with a touchdown.
- At Jacksonville (1/7), started at left guard and helped open holes for Derrick Henry to amass 109 rushing yards.

2021 (12/5, 1/0): Appeared in 12 games with five starts at guard. Placed on injured reserve on Oct. 8 and missed four games before being activated from injured reserve designated to return on Nov. 6. Dressed but did not play in one contest. Saw action as a reserve in the postseason contest.

- At Seattle (9/19), entered the game at left guard after Rodger Saffold III left the game in the third quarter with an injury. Helped open holes for Derrick Henry to rush for 182 yards.
- At N.Y. Jets (10/3), played as a reserve at both center and left guard after starters left the contest with injuries.
- At L.A. Rams (11/7), returned to the lineup as a starter at right guard.
- Against New Orleans (11/14), played as a reserve as an extra tight end.
- At New England (11/28), started at right guard and opened holes for Titans ball carriers to amass 270 yards on the ground, including two 100yard rushers.
- Against Jacksonville (12/12), saw action as a reserve at left guard after Rodger Saffold III left the game with an injury.
- At Pittsburgh (12/19), started at left guard and helped block for Titans' ball carriers to amass 201 rushing yards.
- Against San Francisco (12/23), started at left guard. Helped the Titans convert a season-high nine third downs on 16 attempts in the game, while scoring on four of its five possessions in the second half.
- Against Miami (1/2), saw significant action as a reserve at tight end after MyCole Pruitt left the game in the second quarter with an injury.
- At Houston (1/9), played as a reserve as an extra tight end.
- Against Cincinnati (1/22), made his postseason debut and saw limited action as a reserve as an extra tight end and on special teams.

2020 (12/1, 0/0): Played in 12 games with one start at left guard during his rookie campaign. Was inactive for one contest and dressed but did not

play in three games. Missed the postseason contest while on the reserve/ COVID-19 list. Made his NFL debut at Denver (9/14/20). Started his first career NFL contest at Baltimore (11/22/20).

- At Denver (9/14), saw action as a reserve in his first NFL contest.
- Against Buffalo (10/13), saw limited action as a reserve tight end in the jumbo package.
- Against Indianapolis (11/12), played as a reserve at center late in the game and as an extra tight end.
- At Baltimore (11/22), made his first career NFL start at left guard and helped open holes for Titans' ball carriers to gain 173 yards on the ground.
- At Jacksonville (12/13), played as a reserve at left guard in the second half.
- At Green Bay (12/27), saw limited action at left guard late in the fourth quarter.
- At Houston (1/3), entered the game as a reserve at left guard in the third quarter after Rodger Saffold III left with an injury. Blocked for Derrick Henry to gain a franchise-record 250 rushing yards in the Titans' division-clinching victory and in the process become the eighth player in NFL history to eclipse 2,000 rushing yards in a season.
- Against Baltimore (1/10), missed the game while on reserve/COVID-19.

COLLEGE:

- In four seasons at Texas State (2016-19), appeared in 48 games with 47 consecutive starts along the offensive line. Brewer recorded starts at center, left guard, right guard, left tackle and right tackle.
- As a senior (2019), started all 12 games at right tackle. Earned All-Sun Belt second team recognition.
- As a junior (2018), started 12 games with six starts at center and six starts at left tackle. Named to the All-Sun Belt first team Offense by Pro Football Focus and earned honorable mention All-Sun Belt recognition by the league's coaches and media.
- As a sophomore (2017), started all 12 games on the offensive line. Made five starts at center, five starts at right guard and two starts at left tackle.
 Earned All-Sun Belt second team honors by Phil Steele and All-Sun Belt third team recognition by the league's coaches and media.
- At Arkansas State (11/18), caught one pass for seven yards.
- As a freshman (2016), played in 12 games and made 11 starts on the offensive line. Started seven games at left guard and four games at center.
 Earned All-Sun Belt third team honors by Phil Steele and All-Sun Belt honorable mention recognition by the league's coaches and media.
- Majored in general studies at Texas State.

PERSONAL:

- Attended Skyline (Texas) High School where he earned All-District 9-6A First-Team honors at guard.
- Rated a two-star recruit by Rivals.
- · Also competed in basketball, wrestling and track and field.
- · Son of Thedra and Keith Brewer.
- Follow Brewer on Twitter and Instagram @bigtime_ab.
- Born Aaron Jamal Brewer on Oct. 28, 1997 in Dallas, Texas.

AARON BREWER'S NFL STATISTICS

REGU	LAR SEASON			
Year	Team	GP	GS	
2020	Tennessee	12	1	
2021	Tennessee	12	5	
2022	Tennessee	17	17	
2023	Tennessee	15	15	_
NFL T	otals	56	38	

PLAYOFFS


Year	Team	GP	GS	
2020	Tennessee	0	0	
2021	Tennessee	1	0	
NFL T	otals	1	0	

Starts Breakdown:

2020 - LG 1; 2021 - RG 3, LG 2; 2022 - LG 15, C 2; **2023 - C 15**

Additional Career Statistics

Tackles - 1 (2022), 1 (2023) Fumble Recoveries - 1 (2021)



44 MIKE BROWN

SAFETY • 6'2" • 222 LBS • COLLEGE: MIAMI (OHIO)

ACQUIRED: FREE AGENT - 2022 • NFL EXPERIENCE (NFL/TITANS): 1/1

HOMETOWN: GRAND RAPIDS, MICH.

GAMES PLAYED/GAMES STARTED: 10/1 (PLAYOFFS: 0/0)

PRO: The Titans signed Mike Brown from the Cleveland Browns' practice squad late in the 2022 season to add depth on special teams coverage units and in the secondary. As a rookie, the 6-foot-2-inch, 222-pounder played in three games as a reserve with the Browns. The Grand Rapids, Mich., native was originally signed as an undrafted free agent by the Minnesota Vikings following the 2022 NFL Draft and also spent time with the Green Bay Packers during his rookie campaign.

TITANS TIDBITS:

- His best friend and teammate at Grand Rapids Central Catholic (Mich.)
 High School, offensive lineman Jalen Mayfield, was selected by the Atlanta Falcons in the third round of the 2021 NFL Draft.
- He chose No. 3 for his college jersey to represent him, his brother and his mother.

CAREER TRANSACTIONS:

- The Grand Rapids, Mich., native was originally signed by the Minnesota Vikings as a rookie free agent on May 1, 2022.
- · Released by the Vikings on Aug. 30, 2022.
- Signed by the Green Bay Packers to their practice squad on Sept. 14, 2022.
- Released by the Packers from their practice squad on Sept. 22, 2022.
- Signed by the Minnesota Vikings to their practice squad on Oct. 5, 2022.
- Released by the Vikings from their practice squad on Oct. 18, 2022.
- Signed by the Cleveland Browns to their practice squad on Oct. 25, 2022.
- Activated from the practice squad to the Browns active roster standard elevation on Nov. 19, 2022.
- Activated from the practice squad to the Browns active roster standard elevation on Dec. 3, 2022.
- Activated from the practice squad to the Browns active roster standard elevation on Dec. 10, 2022.
- Signed by the Titans to the team's active roster off of the Browns' practice squad on Jan. 2, 2023.

SEASON RECAPS:

2023 (7/1 - Tennessee): Placed on injured reserve on Sept. 26 and missed six games before being designated to return on Nov. 18. Made his first career NFL start against Seattle (12/24/23).

- At New Orleans (9/10), made his Titans debut as a reserve on special teams and saw limited snaps at safety.
- Against L.A. Chargers (9/17), played as a reserve at safety and collected a pass defensed. Halted a Chargers' drive by defending a pass intended for Keenan Allen on third-and-seven in the fourth quarter.
- At Cleveland (9/24), played as a reserve on special teams.
- At Jacksonville (11/19), returned to the lineup as a reserve at safety and recorded a career-best two tackles.
- Against Carolina (11/26), played as a reserve on special teams.
- Against Indianapolis (12/3), saw action as a reserve on special teams.
- At Miami (12/11), was inactive.
- Against Houston (12/17), was inactive.
- Against Seattle (12/24), made his first career NFL start at safety and produced a career-best four tackles with a quarterback pressure. Stuffed Kenneth Walker III for no gain on a rush off right tackle in the third quarter.

2022 (3/0 - Cleveland; 0/0 - Tennessee): Signed by the Titans from the Cleveland Browns' practice squad prior to the regular season finale. Was inactive in his only contest as a member of the Titans. Saw action as a reserve in three games with the Browns and collected a special teams

tackle. Spent one week on the Green Bay Packers' practice squad, two weeks on the Minnesota Vikings' practice squad and six weeks on the Browns' practice squad throughout the season.

• At Jacksonville (1/7), was inactive.


COLLEGE

- Appeared in 54 games at Miami (Ohio) and registered 197 total tackles, 10 passes defensed, four interceptions, 3.5 sacks, a forced fumble and two fumble recoveries.
- As a redshirt senior (2021), started 13 games and recorded 66 tackles,
 2.5 sacks, a forced fumble, a fumble recovery and a pass defensed.
- As a senior (2020), started three games in a COVID-19 pandemicshortened season and registered 13 tackles with a sack.
- As a junior (2019), started all 14 games and posted three interceptions with two of them returned for touchdowns. Tied for the most interception return touchdowns in the nation. Notched 56 total tackles, with a seasonhigh seven in both the Iowa and Northern Illinois games. Named one of team's Defensive Skill Players of the Year and was also selected Academic All-MAC.
- As a sophomore (2018), played in all 12 games with nine starts and collected 58 tackles, three tackles for loss and one interception.
- As a freshman (2017), appeared in all 12 games and totaled four tackles on the season.
- Majored in sport leadership and management at Miami (Ohio).

- Attended Grand Rapids Catholic Central (Mich.) High School.
- As a senior (2016), was a team captain and earned first-team all-state while leading his team to a state championship. Was named to the West Michigan Dream Team.
- Follow Brown on Instagram at @_mymike and on Twitter at @mymike_.
- Born Michael Curtis Brown II on April 7, 1999 in Grand Rapids, Mich.

									MI	KI	ΕĮ	3R	20	M	//	ľ	3 1	Ш	ANS	GA	M	E- :	BY-	G	AI	ΛE	i I										
2023 Te	nnessee	Titans	8																Dec 3	Ind	L	р	0	0	0	0.0	0.0	0	0	0	0	0	0	0	0	0	0
Date	Орр	W/L	P/S	Tot S	iolo A	Asst	Sk	- Yds	QBP	TFL	Int-	Yds ·	-TD	PD	FF	FR -	Yds :	SpT	Dec 11	@ Mia	W	IA															
Sept 10	@ NO	L	p	0	0	0	0.0	0.0	0	0	0	0	0	0	0	0	0	0	Dec 17	Hou	L	IA															
Sept 17	LAC	W	p	0	0	0	0.0	0.0	0	0	0	0	0	1	0	0	0	0	Dec 24	Sea	L	S	4	3	1	0.0	0.0	1	0	0	0	0	0	0	0	0	0
Sept 24	@ Cle	L	p	0	0	0	0.0	0.0	0	0	0	0	0	0	0	0	0	0	Dec 31	@Hou																	
Oct 1	Cin	W	IR																Jan 6/7	Jax																	
Oct 8	@ Ind	L	IR																Totals		5-10	7/1	6	4	2	0	0	1	0	0	0	0	1	0	0	0	0
Oct 15	Bal	L	IR																																		
Oct 29	Atl	W	IR																																		
Nov 2	@ Pit	L	IR																																		
Nov 12	@ TB	L	IR																																		
Nov 19	@ Jax	L	р	2	1	1	0.0	0.0	0	0	0	0	0	0	0	0	0	0																			
Nov 26	Car	W	p	0	0	0	0.0	0.0	0	0	0	0	0	0	0	0	0	0																			
																			1																		

					MII	KE B	ROV	NN'S	NF	L ST	ATIS	STIC	S						
REGU	LAR SEASON	l		TAC	KLES						INT	ERCE	PTIOI	NS		FUN	/IBLE	S	
Year	Team	GP	GS	Tot	Solo	Asst	Sk	Yds	QBP	TFL	No	Yds	Lg	TD	PD	FF	FR	Yds	SpT
2022	CLE/TEN	3	0	0	0	0	0.0	0.0	0	0	0	0	Ö	0	0	0	0	0	1
2023	Tennessee	7	1	6	4	2	0.0	0.0	1	0	0	0	0	0	1	0	0	0	0
NFL T	otals	10	1	6	4	2	0.0	0.0	1	0	0	0	0	0	1	0	0	0	1
Tackle	e-Game Highs s - 4 vs. Seatt s Defensed - 1	le (12		-	's (9/1	7/23)				arterba cial Te									



GO DANIEL BRUNSKILL

OFFENSIVE LINE • 6'5" • 300 LBS • COLLEGE: SAN DIEGO STATE ACQUIRED: UNRESTRICTED FREE AGENT (SF) - 2023
NFL EXPERIENCE (NFL/TITANS): 5/1 • HOMETOWN: VALLEY CENTER, CALIF.
GAMES PLAYED/GAMES STARTED: 74/55 (PLAYOFFS: 9/3)

PRO: The Titans signed Daniel Brunskill early in the 2023 free agency period to bring toughness, versatility and experience to the offensive front. The 6-foot-5-inch, 300-pounder entered the NFL as an undrafted free agent with the Atlanta Falcons in 2017. After two seasons on Atlanta's practice squad and a stint in the Alliance of American Football, he found a home with the San Francisco 49ers where he appeared in 61 games with 42 starts from 2019-2022. The San Diego State product and former collegiate tight end has shown versatility during his career having started games at all five positions on the offensive front in his first four NFL campaigns.

TITANS TIDBITS:

- Brunskill went to San Diego State as a walk-on offensive lineman in 2012. He made the switch to tight end for his first three collegiate seasons and earned a scholarship after the spring semester of 2015. After being named honorable-mention All-Mountain West as a tight end during his junior campaign, Brunskill switched back to offensive line for his final season after depth issues cropped up on the Aztecs' offensive front. He started all 14 games at right tackle as a senior and was named second-team All-Mountain West.
- In February of 2020, Brunskill joined current and former NFL players in Budapest, Hungary, where the group conducted two days of free football camps for men, women and children, while additionally hosting community activities. The camps were organized by American Football Without Barriers, a nonprofit foundation that was co-created by former NFL tight end Gary Barnidge. Its mission is to teach American football to those all around the globe.
- As a member of the Alliance of American Football's (AAF) San Diego Fleet in 2019, Brunskill was coached by former NFL head coach Mike Martz.

CAREER TRANSACTIONS:

- The Valley Center, Calif., native was originally signed by the Atlanta Falcons as a rookie free agent on May 1, 2017.
- Waived by the Falcons on Sept. 2, 2017 and signed to the team's practice squad a day later.
- Signed by the Falcons to a future's contract on Jan. 15, 2018.
- Waived by the Falcons on Sept. 1, 2018 and signed to the team's practice squad a day later.
- Released by the Falcons from their practice squad on Jan. 2, 2019.
- Signed by the San Francisco 49ers as a free agent on April 12, 2019.
- Signed by the Titans as an unrestricted free agent on March 20, 2023.

SEASON RECAPS:

2023 (13/13 - Tennessee):

- At New Orleans (9/10), started at right guard in his Titans debut.
- Against L.A. Chargers (9/17), started at right guard and was a part of an offensive front that blocked for a unit that amassed 341 total yards, including 141 yards on the ground.
- At Cleveland (9/24), started at right guard.
- Against Cincinnati (10/1), started at right guard and was a member of an offensive line that protected for a group that accumulated 400 total yards, including 173 yards on the ground.
- At Indianapolis (10/8), started at right guard and was a part of an offensive line that allowed just one sack on 35 pass attempts.
- In London, against Baltimore (10/15), started at right guard.
- Against Atlanta (10/29), started at right guard and protected for an offensive unit that accumulated 375 total yards, including a 101-yard rushing performance by Derrick Henry. Help give rookie quarterback Will

Levis time to amass 238 passing yards with four touchdown tosses in his first career start.

- At Pittsburgh (11/2), started at right guard.
- At Tampa Bay (11/12), was inactive.
- At Jacksonville (11/19), started at right guard.
- Against Carolina (11/26), started at right guard.
- Against Indianapolis (12/3), started at right guard and helped open holes for Titans' ball carriers to gain 177 yards on the ground, including 102 yards and two rushing scores from Derrick Henry.
- At Miami (12/11), started at right guard and protected for an offense that amassed a season-best 403 total yards, including a career-high 327 passing yards for Will Levis.
- · Against Houston (12/17), started at right guard.
- Against Seattle (12/24), was inactive.

2022 (14/2, 3/0 - San Francisco): Saw action in 14 games with two starts. Started games at right and left guard. Was inactive for the first three games of the season. Appeared as a reserve in all three postseason games.

- Against Miami (12/4), started at right guard and helped open holes for 49ers' rushers to gain 121 rushing yards.
- Against Arizona (1/8), started at left guard in the regular season finale and blocked for a rushing attack that accumulated 169 yards and two scores on the ground.

2021 (17/17, 3/3 - San Francisco): Started all 17 regular season games and all 3 postseason games at right guard.

- Against Atlanta (12/19), started at right guard and was a part of an offensive front that allowed zero sacks and blocked for ball carriers to gain 162 rushing yards.
- At Dallas (1/16), started at right guard and was a member of an offensive line that did not allow a sack and opened holes for 169 rushing yards in an NFL Wild Card matchup, marking the first time since 2003 that the 49ers' offensive line did not allow a sack in a postseason game.
- At L.A. Rams (1/30), part of an offensive unit that did not allow a sack in the NFC Championship Game, marking the second time this postseason and first time a team has allowed zero sacks in two-or-more postseason games in the same postseason since the 2018 New England Patriots.

2020 (16/16 - San Francisco): Started all 16 games for the first time in his career. Made eight starts at right guard and eight starts at center.

- Against L.A. Rams (10/18), blocked for the team to rush for 122 yards and did not allow a sack on 33 pass attempts.
- Against Buffalo (12/7), part of an offensive line that did not allow a sack as Nick Mullens threw for 316 yards.

2019 (14/7, 3/0 - San Francisco): Played in 14 games with seven starts along the offensive line in his first season with the 49ers. Appeared in three postseason games.

- Against Cleveland (10/7), helped the 49ers rush for 275 yards and two touchdownss on 40 carries, the most rushing yards by the team in a single game since 2014.
- Against Carolina (10/27), helped the 49ers rush for 232 yards and five touchdowns on 38 carries. The five rushing touchdowns were the most by the 49ers in a single-game since 1992.
- Against Minnesota (1/11), helped the 49ers offense rush for 186 yards and two touchdowns on 47 carries in the NFC Divisional round. The 47 rushing attempts are the most in a postseason game in franchise history and the 186 rushing yards are the fifth-most in a postseason game in franchise history.

2019 (San Diego Fleet - AAF): Signed with San Diego of the Alliance of American Football and started eight games at tackle for the Fleet.

2018 (0/0 - Atlanta): Spent the entire season on the team's practice squad.

2017 (0/0 - Atlanta): Spent the entire season on the team's practice squad.

COLLEGE:

- Appeared in 54 games with 32 starts at San Diego State. Switched from tight end to offensive line prior to his senior season. Finished his career with 15 receptions for 143 yards and three touchdowns.
- At San Diego State, Brunskill was on the Wuerffel Trophy watch list which
 goes to the athlete who does the most community service, among other
 attributes. He was also chosen as a Burlsworth nominee which is given to
 the best college walk-on.
- As a senior (2016), earned second-team All-Mountain West honors after starting all 14 games at right tackle. Was named the team's offensive lineman of the year and was one of two players to win the team's President's Award (highest standard of athletic and academic excellence).
- As a junior (2015), started all 14 games at tight end and recorded 10 receptions for 112 yds with two receiving scores. Was selected honorablemention All-Mountain West by the league's media and head coaches.
- As a sophomore (2014), saw action in all 13 games with four starts and posted five catches for 31 yards with a touchdown.
- As a redshirt freshman (2013), played in all 13 games mainly as the blocking tight end.
- · Redshirted in 2012.
- Majored in civil engineering at San Diego State.

PERSONAL:

- Attended Valley Center (Calif.) High School where he was a two-year letterwinner.
- As a senior (2011), named a team captain and was selected first-team all-CIF, first-team All-Valley League, first-team All-North County and secondteam All-State.
- · Also played volleyball, lacrosse and was on the wrestling team.
- Follow Brunskill on Instagram at @dan_skill.94.
- Born Daniel Zachary Brunskill on Jan. 27, 1994 in San Diego, Calif.

DANIEL BRUNSKILL'S NFL STATISTICS


REGU	LAR SEASON			
Year	Team	GP	GS	
2019	San Francisco	14	7	
2020	San Francisco	16	16	
2021	San Francisco	17	17	
2022	San Francisco	14	2	
2023	Tennessee	13	13	_
NFL T	otals	74	55	

PLAYOFFS

Year	Team	GP	GS	
2019	San Francisco	3	0	
2021	San Francisco	3	3	
2022	San Francisco	3	0	_
NEL T	otale	Q	3	

Starts Breakdown:

2019 - RT 4, LT 1, RG 2; 2020 - RG 8, C 8; 2021 - RG 17 (Playoffs - RG 3); 2022 - RG 1, LG 1; 2023 - RG 13



16 TREYLON BURKS

WIDE RECEIVER • 6'2" • 225 LBS • COLLEGE: ARKANSAS

ACQUIRED: 1ST ROUND - 2022

NFL EXPERIENCE (NFL/TITANS): 2/2 • HOMETOWN: WARREN, ARK.

GAMES PLAYED/GAMES STARTED: 20/14 (PLAYOFFS: 0/0)

PRO: The Titans selected Treylon Burks in the first round (18th overall) of the 2022 NFL Draft. As a rookie, he totaled 33 receptions for 444 yards and one touchdown in 11 games. The 6-foot-2-inch, 225-pounder brings a rare combination of size, speed and sure hands. The Arkansas product is a powerful runner with the ball in his hands, and he can be used all over the offensive formation as well as in the return game. In three college seasons (2019-21), he became the sixth all-time leading receiver in Razorbacks history (146 receptions for 2,399 yards) and tied for the fifth-most touchdown catches in school annals (18). He was drafted with the highest pick of any Arkansas player since Darren McFadden was taken fourth overall in 2008, and he was the first Arkansas wide receiver to be selected in the first round since Matt Jones was taken 21st overall by Jacksonville in 2006.

CAREER HIGHLIGHTS:

- In 2022, Burks' 444 receiving yards placed ninth among all NFL rookies. He totaled 33 catches in 11 games.
- As a junior at Arkansas in 2021, Burks was named first-team All-SEC after totaling 66 receptions (seventh in the SEC) for 1,104 yards (fourth) and 11 touchdowns (fourth). His 92.0 receiving yards per game ranked third in the SEC behind only Jameson Williams (104.8) and Wan'Dale Robinson (102.6).
- As a sophomore in 2020, he was named second-team All-SEC after contributing 51 receptions for 820 yards and seven touchdowns. His 91.1 receiving yards per game ranked third in the SEC behind only Elijah Moore (149.1) and DeVonta Smith (142.8).

TITANS TIDBITS:

- Burks is a hunting and fishing enthusiast. He is an experienced wild boar hunter, which involves hunting the animals with only his dogs and a knife.
- He lists "The Sandlot" and "Home Alone" among his favorite movies.
- Some of Burks' work ethic was developed on the farm of his greatgrandfather, Joe Burks, as he would do everything from bailing hay to working in the chicken house.
- Burks has two dogs, a pair of American bullies named Zara and Zazu.

CAREER TRANSACTIONS:

• The Warren, Ark., native was selected by the Titans in the first round (18th overall) of the 2022 NFL Draft.

SEASON RECAPS:

2023 (9/8): Has led the team in receiving yards twice in 2023 (vs. LAC, vs. HOU).

- At New Orleans (9/10), started at wide receiver and caught two passes for 18 yards. Rushed once for nine yards.
- Against L.A. Chargers (9/17), started at wide receiver and led the team with 76 receiving yards on three receptions. Kickstarted the Titans' opening touchdown drive with a career-long 70-yard grab down the left sideline to the Chargers' five-yard line in the second quarter.
- At Cleveland (9/24), started at wide receiver and caught one pass for five yards. Forced a 26-yard pass interference penalty in the second quarter.
- Against Cincinnati (10/1), was inactive.
- At Indianapolis (10/8), was inactive.
- In London, against Baltimore (10/15), was inactive.
- Against Atlanta (10/29), returned to the lineup as the starter at wide receiver.
- At Pittsburgh (11/2), started at wide receiver and caught two passes for 23 yards. Rushed once for five yards on a reverse.

- At Tampa Bay (11/12), was inactive.
- At Jacksonville (11/19), was inactive.
- Against Carolina (11/26), was inactive.
- Against Indianapolis (12/3), returned to the lineup as a reserve at wide receiver.
- At Miami (12/11), started at wide receiver and caught one pass. Rushed once for five yards.
- Against Houston (12/17), started at wide receiver and led the team with 62 receiving yards on three catches. Carried the ball once for two yards. Set up the Titans' opening touchdown with a 37-yard catch to the Houston 34-yard line in the first quarter.
- Against Seattle (12/24), started at wide receiver and snared two receptions for 25 yards.

2022 (11/6): Saw action in 11 games with six starts as a rookie and tied for third on the squad with 33 receptions and 444 receiving yards with a receiving score. Rushed four times for 47 yards. Placed on injured reserve on Oct. 8, 2022 and missed four games before being designated to return on Nov. 12, 2022. Was inactive for two contests. Had one 100-yard receiving performance (at GB). Led the team in receiving yards three times (at BUF, at GB, vs. DAL). Led or tied for the team lead in receptions four times (at BUF, at GB, vs. CIN, at JAX).

- Against N.Y. Giants (9/11), made his NFL debut as a reserve at wide receiver and snared three receptions for 55 yards. Since 1970, his 55 receiving yards ranked sixth among Titans/Oilers rookies and first-year players in a Week 1 game. Snared his first career reception for 20 yards to set up the Titans' first touchdown of the season in the opening stanza. Set up the Titans' second touchdown with a 27-yard reception in the third quarter.
- At Buffalo (9/19), registered his first career start at wide receiver and tied for the team lead with four receptions for a team-best 47 receiving yards.
- Against Las Vegas (9/25), saw action as a reserve at wide receiver and caught one pass for 13 yards to go along with an eight-yard rush. Posted a 13-yard reception down to the Raiders' one-yard line setting up Derrick Henry's touchdown on the next play early in the second quarter.
- At Indianapolis (10/2), started at wide receiver and collected two receptions for 14 yards to go along with a four-yard rush for a first down before leaving the game early in the fourth quarter with an injury. Extended a Titans' scoring drive with a four-yard rush on third-and-one in the second quarter.
- At Green Bay (11/17), started at wide receiver and collected his first career 100-yard receiving performance, amassing a team-high 111 yards on a team-best seven catches. Kickstarted the Titans' opening touchdown drive with a 43-yard grab on third-and-seven in the first quarter. Sealed the victory with a 51-yard catch along the left sideline allowing the Titans to kneel out the clock in the fourth quarter.
- Against Cincinnati (11/27), played as a reserve at wide receiver and tied for the team lead with four catches for 70 yards. Collected his first career touchdown by recovering a fumble in the end zone. Scored his first touchdown after recovering a Derrick Henry fumble in the end zone during the second quarter. Set up the Titans' second field goal with a leaping 51-yard grab down to the Bengals' 24-yard line in the third quarter.
- At Philadelphia (12/4), started at wide receiver and hauled in his first career touchdown before leaving the contest late in the first quarter with an injury. Snared a 25-yard touchdown strike in the end zone to even the score at 7-7 in the opening stanza.
- Against Houston (12/24), set up the Titans' second touchdown with a 15-yard run on a reverse in the third quarter.

• Against Dallas (12/29), started at wide receiver and led the team with 66 receiving yards on four catches. Rushed once for 20 yards. Set up the Titans' second field goal with a 30-yard tightrope catch-and-run along the right sideline in the second quarter. Extended the Titans' touchdown drive with a 21-yard grab on third-and-six in the third quarter.

COLLEGE:

- One of the most accomplished wide receivers in Arkansas history, Burks appeared in 32 career games with 30 starts in three seasons with the Razorbacks. He totaled 146 receptions for 2,399 yards and 18 touchdowns to go along with 32 rushing attempts for 222 yards and one score. He returned 13 punts for 134 yards (10.3-yard average) and returned 11 kickoff returns for 226 yards (20.5 avg.). At the conclusion of his collegiate career, he ranked sixth in Razorbacks history in career receptions and receiving yards, and his touchdown reception total tied for fifth all-time. He set an Arkansas record with 10 career 100-yard receiving games, including a school-record six 100-yard receiving performances in his final year. He earned All-SEC honors in each of his three seasons: in 2019, second-team All-SEC as a returner and All-Freshman as a receiver; second-team All-SEC in 2020; and first-team All-SEC in 2021.
- As a junior (2021), started 12 games, totaling 66 catches for 1,104 yards and 11 touchdowns to earn first-team All-SEC honors. He became the fourth pass catcher in Arkansas history to post a 1,000-yard receiving season and the first since 2012.
- As a sophomore (2020), played and started in nine games. Earned second-team All-SEC honors and named to the 2020 Fall SEC Academic Honor Roll. Led the team with 51 catches, 820 yards (16.1 avg.) and seven touchdowns. Also returned one punt for four yards. Finished third in the SEC with an average of 91.1 receiving yards per game and ranked fifth in total receiving yards, despite missing one game. Was one of only two FBS receivers, joining Florida's Kadarius Toney, to log 800-plus receiving yards and 70-plus rushing yards. Accrued six games with at least 90 receiving yards and four games of 100-plus receiving yards. Became the first Arkansas receiver to record four 100-yard receiving games in the same season since Cobi Hamilton in 2012. Totaled four catches of 50-plus yards, which tied for sixth-most in FBS.
- As a freshman (2019), played in 11 games with nine starts. Named second-team All-SEC as a returner and added SEC All-Freshman honors as a receiver. Hauled in 29 passes for a team-high 475 yards. Averaged 16.4 yards per catch and 43.2 yards per game, both ranking second among conference freshmen. As the team's main punt returner, fielded 12 punts for 130 yards, averaging 10.8 yards per return. Also returned 10 kickoffs for 226 yards. Finished second on the team in all-purpose yards with 866, averaging 78.7 per game.
- Majored in communications at Arkansas.

- Married Shelby Pearlman in 2023.
- Attended Warren (Ark.) High School, where he closed his high school career with 151 receptions for 3,403 yards and 43 touchdowns for the Lumberjacks. Rated a four-star prospect by Rivals, 247Sports and ESPN, and billed as the top player in the state of Arkansas by 247Sports. Slotted as the No. 11 wide receiver in the nation by ESPN.
- · Also lettered in basketball, baseball and track.
- As a high school senior, hauled in eight catches for 244 yards, scoring four times before a season-ending injury. Also passed for three touchdowns. Played on both sides of the ball, tallying 17 tackles with one sack, two forced fumbles and a fumble recovery.
- As a high school junior, totaled 1,090 receiving yards and 12 touchdowns on 45 catches in 2017. Also rushed for 936 yards on 114 carries, scoring 27 touchdowns and helping the team to a 13-2 mark and a berth in the Arkansas 4A state championship game.
- · Son of Shafreda Strickland and has one brother and two sisters.
- Follow Burks on Twitter at @TreylonBurks.
- Follow Burks on Instagram at @treylon_burks13.
- Born Treylon Burks on March 23, 2000 in Flint, Mich.

						TRE	YLOI	N BL	JRKS	' GAN	ΛE	BY-	GAI	ME					
2022 Ten	nesse	e Titans			RE	CEIVING				2023 Ten	nesse	e Titans			RE	CEIVING			
Date		Opp.	W/L	P/S	No	Yds	Avg	Lg	TD	Date		Орр.	W/L	P/S	No	Yds	Avg	Lg	TD
Sept 11		NYG	L	р	3	55	18.3	27	0	Sept 10	@	NO	L	S	2	18	9.0	14	0
Sept 19	@	Buf	L	S	4	47	11.8	16	0	Sept 17		LAC	W	S	3	76	25.3	70	0
Sept 25		LV	W	р	1	13	13.0	13	0	Sept 24	@	Cle	L	S	1	5	5.0	5	0
Oct 2	@	Ind	W	S	2	14	7.0	8	0	Oct 1		Cin	W	IA					
Oct 9	@	Was	W	IR						Oct 8	@	Ind	L	IA					
Oct 23		Ind	W	IR						Oct 15		Bal	L	IA					
Oct 30	@	Hou	W	IR						Oct 29		Atl	W	S	0	0	-	0	0
Nov 6	@	KC	L	IR						Nov 2	@	Pit	L	S	2	23	11.5	21	0
Nov 13		Den	W	р	3	24	8.0	15	0	Nov 12	@	TB	L	IA					
Nov 17	@	GB	W	S	7	111	15.9	51	0	Nov 19	@	Jax	L	IA					
Nov 27		Cin	L	р	4	70	17.5	51	0	Nov 26		Car	W	IA					
Dec 4	@	Phi	L	S	1	25	25.0	25t	1	Dec 3		Ind	L	р	0	0	-	0	0
Dec 11		Jax	L	IA						Dec 11	@	Mia	W	S	1	1	1.0	1	0
Dec 18	@	LAC	L	IA						Dec 17		Hou	L	S	3	62	20.7	37	0
Dec 24		Hou	L	р	0	0	-	0	0	Dec 24		Sea	L	S	2	25	12.5	13	0
Dec 29		Dal	L	S	4	66	16.5	30	0	Dec 31	@	Hou							
Jan 7	@	Jax	L	S	4	19	4.8	9	0	Jan 6/7		Jax							
Totals			7-10	11/6	33	444	13.5	51	1	Totals			5-10	9/8	14	210	15.0	70	0

				IRE	LLUN	BUKK	2 . ML	L SIAI						
REGU	LAR SEASON				REC	EIVING				RUSH	IING			
Year	Team	GP	GS	No	Yds	Avg	Lg	TD	Att	Yds	Avg	Lg	TD	
2022	Tennessee	11	6	33	444	13.5	51	1	4	47	11.8	20	0	
2023	Tennessee	9	8	14	210	15.0	70	0	5	18	3.6	9	0	
NFL T	otals	20	14	47	654	13.9	70	1	9	65	7.2	20	0	

Single-Game Highs

Receptions - 7 at Green Bay (11/17/22)

Receiving Yards - 111 at Green Bay (11/17/22) Long Reception - 70 vs. L.A. Chargers (9/17/23)

Receiving Touchdowns - 1 at Philadelphia (12/4/22) Rushes - 1 (Nine times, last vs. Seattle 12/24/23)

Rushing Yards - 20 vs. Dallas (12/29/22)

Long Rush - 20 vs. Dallas (12/29/22)

Additional Career Statistics

Fumble Recoveries - 1 (2022)

Fumble Recoveries for Touchdowns - 1 (2022)



28 SHYHEIM CARTER

DEFENSIVE BACK • 5'10" • 194 LBS • COLLEGE: ALABAMA

ACQUIRED: FREE AGENT - 2022 • NFL EXPERIENCE (NFL/TITANS): 1/1

HOMETOWN: KENTWOOD, LA.

GAMES PLAYED/GAMES STARTED: 3/0 (PLAYOFFS: 0/0)

PRO: The Titans signed Shyheim (sha-HEEM) Carter during the 2023 offseason after spending a portion of the season on team's practice squad during 2022. The 5-foot-10-inch, 194-pounder originally signed with the New York Jets as a rookie free agent following the 2020 NFL Draft, and he spent a portion of the 2020 season on the Atlanta Falcons practice squad. The Kentwood, La., native spent time on the Houston Texans practice squad in 2021 prior to being signed by the Titans. In four seasons at Alabama (2016-19), Carter saw action in 50 games with 23 starts and tallied 101 tackles, three interceptions with two returned for touchdowns, 21 passes defensed and two forced fumbles over his career.

TITANS TIDBITS:

- Prior to being signed by the Houston Texans in 2021, Carter spent the spring working as a graduate assistant at Alabama, his alma mater, under his former head coach, Nick Saban. "I think Shyheim Carter would fit in probably one of the top two or three players on the team from a knowledge standpoint," Saban said prior to Carter's last season at Alabama. "He can answer every question in a meeting about every position...I think that's what creates a lot of diversity for him as a player, to be able to play multiple positions because he's very smart and it means something to him."
- Nicknamed "Christmas" by his grandfather who knew Carter was going to be special when he first saw him. Carter also goes by "Nook," a version of the nickname "Nuck-Nuck" that was given to him by his mother as a baby, and shortened by former Alabama teammate DeVonta Smith.

CAREER TRANSACTIONS:

- The Kentwood, La., native was originally signed by the New York Jets as an undrafted free agent on May 6, 2020.
- Waived by the Jets on Sept. 5, 2020.
- Signed by the Atlanta Falcons to the team's practice squad on Oct. 20, 2020.
- Waived by the Falcons on Dec. 8, 2020.
- Signed by the Houston Texans as a free agent on May 17, 2021.
- Waived by the Texans on Aug. 31, 2021 and signed to the team's practice squad a day later.
- Waived by the Texans on Oct. 12, 2021.
- Signed by the Titans to the team's practice squad on Dec. 30, 2021.
- Waived by the Titans on Jan. 4, 2022.
- Signed by the Titans to a future's contract on Jan. 25, 2022.
- Waived by the Titans on Aug. 22, 2022.
- Signed by the Titans to the team's practice squad on Oct. 4, 2022.
- Waived by the Titans on Nov. 15, 2022.
- Signed by the Titans to the team's practice squad on Jan. 3, 2023.
- Signed by the Titans on Jan. 10, 2023.
- Waived by the Titans on Aug. 29, 2023 and signed to the team's practice squad a day later.
- Activated from the practice squad to the active roster standard elevation on Sept. 30, 2023.
- Activated from the practice squad to the active roster standard elevation on Dec. 23, 2023.

SEASON RECAPS:

2023 (3/0 - Tennessee): Has tied for the team lead in special teams tackles once in 2023 (vs. CIN). Made his NFL debut against Cincinnati (10/1/23).

 Against Cincinnati (10/1), played as a reserve at defensive back and on special teams in his first career NFL contest. Posted a special teams stop on coverage units.

- In London, against Baltimore (10/15), saw action as a reserve at safety and registered two tackles.
- Against Seattle (12/24), played as a reserve on special teams.

2022 (0/0 - Tennessee): Spent a portion of the season on the practice squad of the Tennessee Titans.

2021 (0/0 - Houston; 0/0 - Tennessee): Spent a portion of the season on the practice squads of the Houston Texans and Tennessee Titans.

2020 (0/0 - Atlanta): Spent time on the Falcons' practice squad after being waived by the New York Jets during roster cuts.

COLLEGE:

- In four seasons at Alabama, Carter appeared in 50 games with 23 starts and tallied 101 tackles, six tackles for loss, three interceptions with two returned for touchdowns, 21 passes defensed and two forced fumbles.
- As a senior (2019), saw action in 13 games and totaled 43 tackles, 2.5 tackles for loss, one interception, eight passes defensed and one forced fumble.
- As a junior (2018), appeared in 14 games and posted a career-best 44 tackles, 3.5 tackles for loss, two pick-sixes, a career-high 12 passes defensed and one forced fumble. One of 11 players nationally with two interception return touchdowns, and one of just two SEC players to record the feat joining Chauncey Gardner-Johnson.
- As a sophomore (2017), played in all 14 games and amassed seven tackles and one pass defensed.
- As a freshman (2016), saw action in nine games and recorded seven tackles.
- Graduated from Alabama in 2019.

- Attended Kentwood (La.) High School where he played both quarterback and cornerback and was named class 1A Offensive MVP by the Louisiana Sports Writers Association and the Louisiana Football Coaches Association in 2014 and 2015.
- As a senior, recorded 57 tackles and five interceptions, while adding 2,443 passing yards, 1,648 rushing yards and 30 total touchdowns on offense.
- Follow Carter on Twitter and Instagram at @Christmas__5.
- Born Shyheim Carter on Dec. 15, 1997 in Kentwood, La.

										•	SH	Yŀ	1E	П	1	C	AF	?T	E	'S (A£	M	E-	BY	-G	A	M	Ξ											
2023 Ter					_															Dec 3	Inc			PS															
Date Sont 10	Opp		L F		Tot S	Solo	Asst	Sk	- Yds	QBP	TFL	Int-	Yds ·	-TD	PD	FF	FR - '	Yds	SpT	Dec 1		Mia		PS															
Sept 10 Sept 17	@ NO LAC		. P3																	Dec 17 Dec 24			L	PS D	٥	٥	0	0.0	0.0	٥	0	٥	0	٥	٥	Λ	Λ	Λ	Λ
Sept 24	@ Cle		PS																	Dec 3		ta Hou	_	þ	U	U	U	0.0	0.0	U	U	U	U	U	U	U	U	U	U
Oct 1	Cin	W	/	р	0	0	0	0.0	0.0	0	0	0	0	0	0	0	0	0	1	Jan 6/																			
Oct 8	@ Ind	L	PS	S																Totals			5-10	3/0	2	1	1	0.0	0.0	0	0	0	0	0	0	0	0	0	1
Oct 15	Bal	L		р	2	1	1	0.0	0.0	0	0	0	0	0	0	0	0	0	0																				
Oct 29	Atl	W	/ PS	S																																			
Nov 2	@ Pit	L	PS	S																																			
Nov 12	@ TB	L	PS	S																																			
Nov 19	@ Jax	L	PS	S																																			
Nov 26	Car	W	/ PS	S																																			
																				I																			

				S	НҮН	IEIM	CAI	RTE	?'S 1	IFL S	STA	TIST	ICS						
REGUI	LAR SEASON			TAC	KLES						INT	ERCE	PTIO	NS		FUN	/BLES	S	
Year	Team	GP	GS	Tot	Solo	Asst	Sk	Yds	QBP	TFL	No	Yds	Lg	TD	PD	FF	FR	Yds	SpT
2020	Atlanta					F	ractic	e Squ	ad										-
2021	HOU/TEN					F	ractic	e Squ	ad										
2022	Tennessee					F	ractic	e Squ	ad										
2023	Tennessee	3	0	2	1	1	0.0	0.0	0	0	0	0	0	0	0	0	0	0	1
NFL To	otals	3	0	2	1	1	0.0	0.0	0	0	0	0	0	0	0	0	0	0	1
Tackles	-Game Highs s - 2 vs. Baltin I Teams Tackle		-	-	nati (10	0/1/23)					-								



91 KEONDRE COBURN

DEFENSIVE LINEMAN • 6'2" • 322 LBS • COLLEGE: TEXAS

ACQUIRED: FREE AGENT - 2023 • NFL EXPERIENCE (NFL/TITANS): ROOKIE

HOMETOWN: HOUSTON, TEXAS

GAMES PLAYED/GAMES STARTED: 3/0 (PLAYOFFS: 0/0)

PRO: The Titans signed Keondre Coburn late in the 2023 campaign to add depth and experience to the defensive front. The 6-foot-2-inch, 322-pounder was originally drafted by the Kansas City Chiefs in 2023 and appeared in one game with the club. The University of Texas product has also spent time with the Denver Broncos.

TITANS TIDBITS:

 Coburn's daughter was born just days before he was drafted by the Kansas City Chiefs in 2023.

CAREER TRANSACTIONS:

- The Houston, Texas, native was originally selected by the Kansas City Chiefs in the sixth round (194th overall) of the 2023 NFL Draft.
- Waived by the Chiefs on Oct. 19, 2023.
- Claimed off waivers by the Denver Broncos on Oct. 20, 2023.
- Waived by the Broncos on Nov. 14, 2023.
- Signed by the Chiefs to their practice squad on Nov. 16, 2023.
- Signed by the Titans to their active roster from the Chiefs' practice squad on Dec. 13, 2023.

SEASON RECAPS:

2023 (1/0 - Kansas City; 0/0 - Denver; 2/0 - Tennessee): Saw action as a reserve in one contest with the Chiefs and collected a tackle for loss. Made his NFL debut against Detroit (9/7/23).

- Against Houston (12/17), made his Titans debut as a reserve at defensive tackle and tallied a tackle to go along with a quarterback pressure.
- Against Seattle (12/24), saw action as a reserve on the defensive front and produced a tackle with a quarterback pressure.

COLLEGE:

- Was a five-year defensive lineman who played in 51 career games with 45 starts at Texas and was named second-team All-Big 12 by the league's coaches and the Associated Press in 2022.
- As a senior (2022), played in 13 games with 12 starts and totaled 28 tackles, three tackles for loss, 1.5 sacks, a forced fumble and two quarterback hurries. Selected second-team All-Big 12 by both the Big 12 Conference head coaches and the Associated Press. Was tabbed honorable mention Big 12 Defensive Lineman of the Year by the league's coaches.
- As a junior (2021), saw action in all 12 games with 11 starts and registered 15 tackles, two tackles for loss, a sack, a quarterback hurry and collected his first career blocked kick. Earned All-Big 12 honorable mention.
- As a sophomore (2020), started all 10 games and logged 25 tackles, 4.5 tackles for loss, a sack, two pass breakups and a quarterback hurry. Earned All-Big 12 honorable mention.
- As a redshirt freshman (2019), played in all 13 games with 12 starts and made 26 tackles, including 18 solo stops, 4.5 tackles for loss, two sacks and a forced fumble.
- As a freshman (2018), played in three games to maintain a redshirt and collected two tackles.
- · Majored in sport management at Texas.

PERSONAL:

- Attended Westfield (Texas) High School was an All-American and threetime all-district honoree.
- Played in the 2018 Under Armour All-America Game and earned Defensive Player of the Year honors from the Touchdown Club of Houston

in 2017.

- Named District 16-6A Defensive MVP and first-team all-district ... named first-team "Tops in Texas," and chosen to the 2017 Super Team by Dave Campbell's Texas Football.
- Named first team All-State by the TWSA and honorable mention All-State by the Associated Press in 2017 after recording 56 tackles, including 20 tackles for loss, 7.5 sacks, two forced fumbles, four pressures and two passes batted down as a senior.
- Tabbed honorable mention 6A All-State by the Texas Sports Writers Association, first-team All-District 16-6A, first-team All-Greater Houston by the Houston Chronicle in 2016. Helped Westfield to a 10-4 overall record, including a 7-0 district mark, a district title, and an appearance in 6A Division II state quarterfinals in 2016.
- Unanimously chosen Defensive Newcomer of the Year in District 16-5A in 2015. Collected 26 tackles, two tackles for loss, a sack and five pressures as a sophomore. Helped Westfield to a 10-2 overall record, including a 6-1 district mark, a share of the district title, and an appearance in the 6A Division II area playoffs.
- Transferred to Westfield after playing his freshman season at Oak Ridge.
- Son of Andre Coburn and Jemimah Allen.
- Siblings are Tre, Andre, Jordan, Klee, Sequoia, Arin and Sanaiya.
- Follow Coburn on Instagram at @thekeondre99.
- Born Keondre Coburn on May 23, 2000 in Los Angeles, Calif.


| Comparison | Comparison | Comparison | Comparison | Comparison | Comparison | Comparison | Comparison | Comparison | Comparison | Comparison | Comparison | Comparison | Comparison | Comparison | Comparison | Comparison | Comparison | Comparison | Comparison | Comparison | Comparison | Comparison | Comparison | Comparison | Comparison | Comparison | Comparison | Comparison | Comparison | Comparison | Comparison | Comparison | Comparison | Comparison | Comparison | Comparison | Comparison | Comparison | Comparison | Comparison | Comparison | Comparison | Comparison | Comparison | Comparison | Comparison | Comparison | Comparison | Comparison | Comparison | Comparison | Comparison | Comparison | Comparison | Comparison | Comparison | Comparison | Comparison | Comparison | Comparison | Comparison | Comparison | Comparison | Comparison | Comparison | Comparison | Comparison | Comparison | Comparison | Comparison | Comparison | Comparison | Comparison | Comparison | Comparison | Comparison | Comparison | Comparison | Comparison | Comparison | Comparison | Comparison | Comparison | Comparison | Comparison | Comparison | Comparison | Comparison | Comparison | Comparison | Comparison | Comparison | Comparison | Comparison | Comparison | Comparison | Comparison | Comparison | Comparison | Comparison | Comparison | Comparison | Comparison | Comparison | Comparison | Comparison | Comparison | Comparison | Comparison | Comparison | Comparison | Comparison | Comparison | Comparison | Comparison | Comparison | Comparison | Comparison | Comparison | Comparison | Comparison | Comparison | Comparison | Comparison | Comparison | Comparison | Comparison | Comparison | Comparison | Comparison | Comparison | Comparison | Comparison | Comparison | Comparison | Comparison | Comparison | Comparison | Comparison | Comparison | Comparison | Comparison | Comparison | Comparison | Comparison | Comparison | Comparison | Comparison | Comparison | Comparison | Comparison | Comparison | Comparison | Comparison | Comparison | Comparison | Com

				K	EON	DRE	CO	BUR	N'S	NFL	STA	TIST	rics	5					
REGUI	LAR SEASON			TAC	KLES						INT	ERCE	PTIOI	NS		FUN	/IBLES	S	
Year	Team	GP	GS	Tot	Solo	Asst	Sk	Yds	QBP	TFL	No	Yds	Lg	TD	PD	FF	FR	Yds	SpT
2023	Kansas City	1	0	1	1	0	0.0	0.0	0	1	0	0	Ō	0	0	0	0	0	0
2023	Tennessee	2	0	2	0	2	0.0	0.0	2	0	0	0	0	0	0	0	0	0	0
NFL To	otals	3	0	3	1	2	0.0	0.0	3	1	0	0	0	0	0	0	0	0	0

Single-Game Highs

Tackles - 1 (Three times, last vs. Seattle 12/24/23)

Tackles For Loss - 1 vs. Detroit (9/7/23)



46 MORGAN COX

LONG SNAPPER • 6'4" • 233 LBS • COLLEGE: TENNESSEE ACQUIRED: UNRESTRICTED FREE AGENT (BAL) - 2021 NFL EXPERIENCE (NFL/TITANS): 14/3 • HOMETOWN: COLLIERVILLE, TENN GAMES PLAYED/GAMES STARTED: 214/0 (PLAYOFFS: 11/0)

Super Bowl: 2012



Pro Bowl: 2015, 2016, 2019, 2020, 2022



Captain: 2023

PRO: The Titans signed unrestricted free agent Morgan Cox during the 2021 offseason to add a veteran presence and experience to the long snapping position. In his first 13 NFL seasons, the 6-foot-4-inch, 233-pounder appeared in 199 regular season games, including all 17 games with the Titans in 2021 and 2022. The University of Tennessee product is widely considered one of the best at his position in the NFL and has been selected to five Pro Bowls, four as a member of the Baltimore Ravens and one in 2022 with the Titans. The Collierville, Tenn., native was originally signed as a rookie free agent by the Ravens following the 2010 NFL Draft.

CAREER HIGHLIGHTS:

- Cox, a five-time Pro Bowler, spent his first 11 NFL seasons (2010-20) with the Baltimore Ravens and appeared in 165 games and 10 postseason contests with the club.
- In 2011, Cox earned the Ravens' Ed Block Courage Award after returning from a significant injury suffered in 2010.

TITANS TIDBITS:

- March 7, 2013 was proclaimed "Morgan Cox Day" in his hometown of Collierville, Tenn.
- Cox played an integral part in the Baltimore Ravens' social justice initiatives. In 2018, he participated in the announcement of the HVAC donation from the Players' Social Justice Fund at Lakewood Elementary in Baltimore. In 2017, Cox took part in a police ride along with law enforcement officials in West Baltimore to meet with local youth and discuss topics surrounding social justice.
- Cox was an integral figure in the AFC Pro Bowl team's Kick-Tac-Toe victory at the 2023 Pro Bowl. He nailed all three targets from distance to win the competition for his team.
- Cox's wife, Lauren, is an actress and has appeared in Baltimore filmed TV shows "House of Cards" and "Veep" and on the drama "To-Do."
- Cox served as his high school's newspaper sports editor his final two years at Evangelical Christian High School in Memphis.

CAREER TRANSACTIONS:

- The Collierville, Tenn., native was originally signed by the Baltimore Ravens as a rookie free agent on May 6, 2010.
- Signed by the Titans as an unrestricted free agent on March 19, 2021.

SEASON RECAPS:

2023 (15/0 - Tennessee): Selected as a captain by his teammates. Played in his his 200th career regular season game at New Orleans (9/10/23).

- At New Orleans (9/10), served as the team's long snapper in his 200th career regular season contest.
- Against L.A. Chargers (9/17), executed all of his snaps, including for Nick Folk's 41-yard game-winning field goal in overtime.
- At Cleveland (9/24), saw action as a reserve at long snapper.
- Against Cincinnati (10/1), served as the long snapper.
- At Indianapolis (10/8), executed all of his snaps as the long snapper.
- In London, against Baltimore (10/15), served as the team's long snapper.
- Against Atlanta (10/29), saw action as a reserve as the long snapper.
- At Pittsburgh (11/2), executed all of his snaps, including for Nick Folk's record-breaking 36-yard field goal in the first quarter which set a new NFL mark for the most consecutive field goals made under 40 yards (71).
- At Tampa Bay (11/12), played as a reserve at long snapper.
- At Jacksonville (11/19), saw action as a reserve at long snapper.
- Against Carolina (11/26), executed all of his snaps, including for Nick Folk's 53-yard field goal just before halftime.

- Against Indianapolis (12/3), served as the team's long snapper.
- At Miami (12/11), executed all of his snaps as the long snapper.
- Against Houston (12/17), saw action as a reserve at long snapper and tallied a special teams stop on coverage units.
- Against Seattle (12/24), executed all of his snaps as the long snapper.

2022 (17/0 - Tennessee): Named to his fifth career Pro Bowl after playing in all 17 games as the long snapper. Collected a special teams stop.

- Against Indianapolis (10/23), executed all of his snaps, including on all four of Randy Bullock's field goals.
- At Houston (10/30), served as the team's long snapper appearing in his 200th combined regular season (189) and postseason (11) game.
- Against Houston (12/24), saw action as a reserve at long snapper and registered a special teams tackle on coverage units.

2021 (17/0, 1/0 - Tennessee): Saw action in all 17 games at long snapper in his first season with the Titans. Registered a special teams tackle. Played as a reserve in the postseason contest.

- Against Arizona (9/12), made his Titans debut handling snapping duties.
- At Seattle (9/19), served as the team's long snapper and produced the snap for Randy Bullock's game-winning 36-yard field goal in overtime.
- At Indianapolis (10/31), saw action as the team's long snapper and executed the snap for Randy Bullock's game-winning 44-yard field goal in overtime.
- Against New Orleans (11/14), saw action as a reserve at long snapper in his 175th career regular season contest.
- At New England (11/28), saw action at long snapper and collected a special teams tackle on coverage units.
- Against San Francisco (12/23), saw action as the team's long snapper and executed the snap for Randy Bullock's game-winning 44-yard field goal.
- Against Miami (1/2), served as the team's long snapper and executed the snaps for Randy Bullock's two field goals and four extra point makes.
- Against Cincinnati (1/22), played as a reserve at long snapper in his 11th career postseason contest.

2020 (15/0, 2/0 - Baltimore): Earned his fourth career Pro Bowl selection, helped Justin Tucker record his fifth consecutive season with at least 130 points, tying the NFL record of consecutive seasons with 130-plus points. Tucker connected on 26 of 29 field goals (89.7 percent) and was 52 of 53 on extra points (98.1 percent). Also snapped on all 51 of Sam Koch's 51 punts, who produced a 44.5 gross average and 42.5 net average. Koch was the NFL's only punter to place at least 20 punts (22) inside in the 20-yard line and have no more than one touchback.

- At Cleveland (12/14), snapped to holder Sam Koch on Justin Tucker's 55-yard game-winning field goal with two seconds remaining to give Baltimore a 45-42 lead in the victory.
- At Tennessee (1/10), snapped for Justin Tucker who drilled two of three field goals, including a 51-yarder to give Baltimore a 20-13 lead in the fourth quarter.

2019 (16/0, 1/0 - Baltimore): Selected to his third career Pro Bowl. Saw action in all 16 games and helped Justin Tucker record his fourth consecutive season scoring 141 points, connecting on 28 of 29 field goal attempts and 57 of 59 extra points. The Ravens produced the NFL's No. 1 scoring offense (33.2 ppg) and set a franchise record for points (531).

- Against Arizona (9/15), snapped for Justin Tucker to connect on all three field goal attempts, hitting from 33, 28 and 51 yards in the 23-17 win.
- At Pittsburgh (10/6), snapped for Justin Tucker, who kicked a 46-yard

field goal in overtime to seal the Ravens' victory in the 26-23 win.

- Against Cincinnati (10/13), snapped for Justin Tucker, who booted a 40-yard field goal to become the fastest kicker in NFL history (118 games) to score 1,000 career points in the 23-17 victory.
- Against San Francisco (12/1), snapped for Justin Tucker, who nailed a 49-yard boot that marked his second game-winning field goal of the season.
- **2018** (16/0, 1/0 Baltimore): Played in all 16 games and snapped on 65 punts, 36 extra points and 39 field goal attempts, helping the Ravens once again produce one of the NFL's top kicking units with Sam Koch and Justin Tucker. Also posted a special teams tackle.
- Against Buffalo (9/9), snapped on two made field goals from Justin Tucker and helped Sam Koch register five punts for 257 yards (51.4 gross avg.), including three punts inside the 20, in the 47-3 season-opening win.
- Against Denver (9/23), snapped on each of Justin Tucker's two 52-yard field goals in the 27-14 win. Tucker now has six-career games with multiple 50-plus-yard field goals, the most in NFL history.
- At L.A. Chargers (12/22), snapped on three made field goals, including a season-long-tying 56-yarder from Justin Tucker. Recorded a special teams tackle in the victory.
- **2017 (16/0 Baltimore):** Appeared in all 16 games. Snapped on punts and kicks, helping Sam Koch place a franchise-record and NFL-best 40 punts inside the 20-yard line and Justin Tucker make 34 of 37 field goals (91.9 percent), tying his franchise record of 141 points.
- At Cincinnati (9/10), snapped on two made field goals from Justin Tucker and helped Sam Koch register six punts for 250 yards (41.3 gross avg), including two punts inside the 20-yard line, in the 20-0 season-opening victory.
- Against Chicago (10/15), handled snapping duties, helping Justin Tucker connect on three field goals and Sam Koch boot seven punts for 386 yards (55.0 avg.).
- At Minnesota (10/22), snapped on three made field goals, including a season-long 57-yarder from Justin Tucker. Added a special teams tackle on coverage.
- At Green Bay (11/19), served as the long snapper and helped Sam Koch place five of seven punts inside the 20, in a shutout victory.
- At Cleveland (12/17), handled snapping duties, helping Sam Koch place four punts inside the 20-yard line, including three punts inside the five-yard line.
- 2016 (16/0 Baltimore): Earned his second straight Pro Bowl nod after handling all snapping duties and helping Justin Tucker score a franchise record 141 points by connecting on 37 of 38 field goal attempts (lone miss was a block), including 10 of 10 from 50-plus yards. Helped Tucker earn a second Pro Bowl invitation and become a unanimous first-team All-Pro selection.
- Against Cincinnati (11/27), snapped on four made field goals from Justin Tucker, who became the first kicker in NFL history to make three field goals of 50-plus yards in the first half of a game.
- Against Philadelphia (12/18), appeared in his 100th career game.
- **2015 (16/0 Baltimore):** Named to his first career Pro Bowl after snapping on 74 punts, 29 extra points and 40 field goal attempts. Helped Sam Koch earn first career Pro Bowl invite with 46.7 gross and 42.9 net averages.
- At Miami (12/6), snapped on two field goals and an extra point from Justin Tucker, who became the fastest kicker in NFL history to reach the 500point milestone (60 games).
- **2014** (7/0 Baltimore): Saw action in the first seven games of the season, snapping on 21 punts, extra points and 18 field goal attempts, before being placed on injured reserve on Oct. 20.
- Against Atlanta (10/19), snapped on punts, field goal attempts and extra points before leaving the game with a knee injury in the 29-7 victory.
- **2013 (16/0 Baltimore):** Played in all 16 games for the third consecutive season and snapped on 91 punts, 41 field goal attempts and 26 extra points. Tied a career high with two special teams stops.
- At Detroit (12/16), snapped on a franchise-record six made field goals, including a franchise record 61-yard game-winner by Justin Tucker, in the 18-16 victory.
- **2012** (16/0, 4/0 Baltimore): Saw action in all 16 games at long snapper and tied a career-high with two special teams tackles while snapping on 83 punts, 42 extra points and 33 field goal attempts. Played in all four

- postseason games, snapping on 16 extra points, 22 punts and four field goal attempts in the Ravens' Super Bowl XLVII title run.
- Against Oakland (11/11), snapped on a franchise-record extra points, punts and field goal attempts, and was a part of the successful fake field goal attempt that Sam Koch ran in for a touchdown in the 55-20 win.
- **2011 (16/0, 2/0 Baltimore):** Saw action in all 16 games for the first time in his career and snapped on 73 punts, 40 extra point attempts and 39 field goal attempts. Appeared as a reserve in both postseason contests.
- Against Pittsburgh (9/11), snapped on punts, field goal attempts and extra points, including a fake punt Sam Koch ran in for a two-point conversion.
- **2010 (15/0 Baltimore):** Saw action in 15 games and posted two special teams tackles before being placed on injured reserve on Dec. 29 missing the final regular season game.
- At N.Y. Jets (9/13), snapped on six punts and a field goal attempt in his NFL debut.
- At Cleveland (12/26), snapped on three punts, both extra point attempts and two field goal attempts after significantly injuring his knee in the second quarter.

COLLEGE:

- Played 38 games in three seasons as the primary long snapper at Tennessee.
- As a senior (2009), handled deep snapper duties on punts, extra points and field goals, the third consecutive year in which he served that role.
 Often led the charge down field on punts and finished the season with three tackles.
- As a junior (2008), saw action in 12 games. Served as Tennessee's deep snapper for all punts and placements for the second year in a row. Contributed four tackles on special teams, tying for seventh in that category.
- As a sophomore (2007), saw action as the deep snapper in all 14 games and helped placekicker Daniel Lincoln to All-America status and consensus Freshman All-SEC honors.
- In 2006, was a squad member.
- As a true freshman (2005), redshirted.
- · Graduated with a degree in accounting from Tennessee.

- Attended Evangelical Christian (Memphis, Tenn.) High School, helping guide the Eagles to a state championship appearance as a senior and the semifinal game as a junior.
- As a senior, played center and long snapper earning All-State honorable mention and the Memphis Commercial Appeal Best of Preps Award.
- Began his role as the deep snapper during his junior season of high school.
- Played on the defensive and offensive lines as freshman and sophomore.
- Follow Cox on Twitter and Instagram at @morgancox46.
- Born Morgan Cox on April 26, 1986 in Collierville, Tenn.


MORGAN COX'S NFL STATISTICS

REGU	LAR SEASON				
				SpT	
Year	Team	GP	GS	Tackles	
2010	Baltimore	15	0	1	
2011	Baltimore	16	0	0	
2012	Baltimore	16	0	2	
2013	Baltimore	16	0	2	
2014	Baltimore	7	0	0	
2015	Baltimore	16	0	0	
2016	Baltimore	16	0	2	
2017	Baltimore	16	0	1	
2018	Baltimore	16	0	1	
2019	Baltimore	16	0	0	
2020	Baltimore	15	0	2	
2021	Tennessee	17	0	1	
2022	Tennessee	17	0	1	
2023	Tennessee	15	0	1	
NFL T	otals	214	0	14	

PLAYOFFS

				Spi	
Year	Team	GP	GS	Tackles	
2011	Baltimore	2	0	0	
2012	Baltimore	4	0	0	
2018	Baltimore	1	0	0	
2019	Baltimore	1	0	0	
2020	Baltimore	2	0	0	
2021	Tennessee	1	0	0	
NFL T	otals	11	0	0	

<u>Additional Statistics</u> Fumble Recovery - 1 (2013)



92 MARLON DAVIDSON

DEFENSIVE TACKLE • 6'3" • 303 LBS • COLLEGE: AUBURN

ACQUIRED: FREE AGENT - 2023

NFL EXPERIENCE (NFL/TITANS): 4/1 • HOMETOWN: GREENVILLE, ALA.

GAMES PLAYED/GAMES STARTED: 22/2 (PLAYOFFS: 0/0)

PRO: The Titans signed Marlon Davidson to the team's practice squad in October of the 2023 season. The 6-foot-3-inch, 303-pounder spent the 2023 preseason with the San Francisco 49ers. The Greenville, Ala., native originally entered the NFL as a second round pick (47th overall) by the Atlanta Falcons. He appeared in 19 games with one start and recorded 31 tackles, a sack and an interception returned for a touchdown over two seasons with the Falcons.

CAREER HIGHLIGHTS:

On Dec. 5, 2021, Davidson recorded his first interception when he
picked off Tampa Bay's Tom Brady at the Buccaneers' three-yard line
and returned it for a touchdown. It was the first time a defensive lineman
recorded an interception for a touchdown for the Falcons since 2013.

TITANS TIDBITS:

- Davidson comes from a family of Auburn defensive lineman as his older brother, Ken Carter, played defensive line for the Tigers from 2010-13 and was a member of the 2010 National Championship team.
- Davidson finds inspiration in his later mother, Cynthia Carter, through his play on the field. "I got picked 47th in the draft and wore No. 47 in high school because that was my mama's age when she passed. That's crazy, man. That's powerful," Davidson said upon being drafted in 2020. "Everything I do is for my lady. Everything I do, I do it for her."
- Davidson and his three brothers, Marvin, Terrence and Ken, have a tight bond formed through their childhood growing up in rural Alabama. The brothers grew up with lots of freedom. They ran around with their cousins, riding four wheelers and bikes and playing basketball on the dirt road. From the moment Davidson could walk, he was a part of the scrum wrestling for the football in the grass. To this day, Davidson credits being where he is today in part to his three older brothers' hard love.

CAREER TRANSACTIONS:

- The Greenville, Ala., native was selected by the Atlanta Flacons in the second round (47th overall) of the 2020 NFL Draft.
- Released by the Falcons on Oct. 25, 2022.
- Signed by the San Francisco 49ers as a free agent on May 8, 2023.
- Released by the 49ers on Aug. 29, 2023 and signed to the team's practice squad a day later.
- Released by the 49ers on Oct. 4, 2023.
- Signed by the Titans to the team's practice squad on Oct. 25, 2023.
- Activated from the practice squad to the active roster standard elevation on Dec. 11, 2023.
- Activated from the practice squad to the active roster standard elevation on Dec. 16, 2023.
- Signed by the Titans to the active roster from the practice squad on Dec. 22, 2023.

SEASON RECAPS:

2023 (3/1 - Tennessee)

- At Miami (12/11), made his Titans debut as a reserve on the defensive front and notched a tackle.
- Against Houston (12/17), played as a reserve at defensive tackle and tallied two tackles, including a sack and a quarterback pressure. Came off the edge and dropped Case Keenum for an eight-yard sack in overtime.
- Against Seattle (12/24), registered his first start in a Titans uniform and produced two tackles, including a stop for loss and three quarterback pressures. Sprinted into the backfield and dropped Zach Charbonnet for a three-yard loss on a rush up the middle late in the final stanza.

2022 (0/0 - Atlanta): Started the season on injured reserve for the Falcons before being released on Oct. 25, 2022.

2021 (11/1 - Atlanta): Played in 11 games with one start and tallied 21 tackles, a sack, an interception returned for a touchdown, a forced fumble, a fumble recovery and a pass defensed. Made his first start at New Orleans (11/7/21).

- At Tampa Bay (9/19), logged two tackles and his first career sack when he dropped Tom Brady for an eight-yard loss.
- Against Carolina (10/31), tallied four tackles to tie his career-high.
- At New Orleans (11/7), made his first career start and recorded two tackles and half a sack.
- At Jacksonville (11/28), tallied his first career fumble recovery to set up a Falcons touchdown.
- Against Tampa Bay (12/5), recorded his first career interception by picking off Tom Brady and returning it for a touchdown.

2020 (8/0 - Atlanta): Saw action in eights games and recorded eight tackles and a pass defensed as a rookie. Made his NFL debut against Chicago (9/27).

- Against Chicago (9/27), made his NFL debut as a reserve defensive tackle and recorded four tackles.
- Against Las Vegas (11/29), tied his career-high with four tackles.

COLLEGE

- Started all 51 games he appeared in over four seasons at Auburn (2016-19) and registered 175 tackles, 29.5 tackles for loss, 17 sacks, nine pass defensed, four forced fumbles, four fumble recoveries and three blocked kirks
- As a senior (2019), started 12 games and finished the season with 48 tackles, 12.5 tackles for loss, 7.5 sacks, two forced fumbles, a fumble recovery and a pass defensed. Earned second-team All-American and firstteam All-SEC honors.
- As a junior (2018), started all 13 games and registered 46 tackles, 4.5 tackles for loss, 3.5 sacks, three passes defensed, three blocked kicks and a fumble recovery.
- As a sophomore (2017), started 13 games and recorded 43 tackles, 6.5 tackles for loss, 3.5 sacks, a forced fumble, a fumble recovery and a pass defensed.
- As a freshman (2016), started all 13 games and finished with 38 tackles, six tackles for loss, four passes defensed, 2.5 sacks, a forced fumble and a fumble recovery. Named to the SEC All-Freshman team.
- Graduated with a degree in sports management in December 2019.

- Attended George Washington Carver (Montgomery, Ala.) High School where he was named 5A lineman of the year after recording 65 tackles, 19 tackles for loss, eight sacks, four forced fumbles, three fumble recoveries, two interceptions and two touchdowns as a senior.
- Also lettered in basketball.
- Son of Marvin Davidson Sr. and the late Cynthia Carter.
- Has three brothers; Terrance, Ken and Marvin III.
- Born Marlon Davidson on May 11, 1998 in Greenville, Ala.

				M	ARLO	ON DAVID	DSON'S	TITA	NS	G/	AM	E-	B	Y- (GA	ME									
2023 Te								Dec 11	@ Mia	W	p	1	0	1	0.0	0.0	0	0	0	0	0	0 (0 0	0	0
Date	Opp	W/L P/S	Tot Solo Asst	Sk - Yds	S QBP T	L Int-Yds-TD PD I	FF FR-Yds SpT	Dec 17	Hou	L	р	2	2	0	1.0	8.0	1	1	0	0	0	0 (0 0	0	0
Oct 29	Atl	W PS						Dec 24	Sea	L	S	2	1	1	0.0	0.0	3	1	0	0	0	0 (0 0	0	0
Nov 2	@ Pit	L PS						Dec 31	@Hou																
Nov 12	@ TB	L PS						Jan 6/7	Jax																
Nov 19	@ Jax	L PS						Totals		3-6	3/1	5	3	2	1.0	8.0	4	2	0	0	0	0 (0 0	0	0
Nov 26	Car	W PS																							
Dec 3	Ind	L PS																							
								'																	

	MARLON DAVIDSON'S NFL STATISTICS																		
REGU	LAR SEASON			TAC	KLES			INT	ERCE	PTIOI	NS		FUN	/IBLE	S				
Year	Team	GP	GS	Tot	Solo	Asst	Sk	Yds	QBP	TFL	No	Yds	Lg	TD	PD	FF	FR	Yds	SpT
2020	Atlanta	8	0	8	2	6	0.0	0.0	3	0	0	0	Ō	0	1	0	0	0	0
2021	Atlanta	11	1	21	12	9	1.0	8.0	4	1	1	3	3t	1	1	0	1	0	1
2022	Atlanta						Ir	njured	Reserv	∕e									
2023	Tennessee	3	1	5	3	2	1.0	8.0	4	2	0	0	0	0	0	0	0	0	0
NFL T	otals	22	2	34	17	17	2.0	16.0	11	3	1	3	3t	1	2	0	1	0	1

Single-Game Highs

Tackles - 4 (Three times, last vs. Carolina 10/31/21)

Sacks - 1 (Twice, last vs. Houston 12/17/23)

Quarterback Pressures - 3 vs. Seattle (12/24/23)

Fumble Recovery - 1 at Jacksonville (11/28/21)


Pass Defensed - 1 (Twice, last vs. Tampa Bay 12/5/21)

Tackles for Loss - 1 (Three times, last vs. Seattle 12/24/23)

Interceptions - 1 vs. Tampa Bay (12/5/21)

Additional Statistics

Touchdowns - 1 (three-yard interception return vs. Tampa Bay, 12/5/21)



ANDRE DILLARD

TACKLE • 6'5" • 315 LBS • COLLEGE: WASHINGTON STATE ACQUIRED: UNRESTRICTED FREE AGENT (PHI) - 2023 NFL EXPERIENCE (NFL/TITANS): 5/1 • HOMETOWN: WOODINVILLE, WASH. GAMES PLAYED/GAMES STARTED: 57/17 (PLAYOFFS: 5/0)

PRO: The Titans signed Andre Dillard early in the 2023 free agency period to bring veteran experience to the offensive front. The 6-foot-5-inch, 315-pounder was originally selected by the Philadelphia Eagles in the first round (22nd overall) of the 2019 NFL Draft. The Washington State product has started games at left tackle and right tackle during his first four NFL campaigns.

TITANS TIDBITS:

• Dillard's father, Mitch, also played football collegiately at Washington State and is a former Cougars offensive line coach as well.

CAREER TRANSACTIONS:

- The Woodinville, Wash., native was selected by the Philadelphia Eagles in the first round (22nd overall) of the 2019 NFL Draft.
- Signed by the Titans as an unrestricted free agent on March 20, 2023.

SEASON RECAPS:

2023 (14/8 - Tennessee):

- At New Orleans (9/10), started at left tackle in his Titans debut.
- Against L.A. Chargers (9/17), started at left tackle and was a part of an offensive front that blocked for a unit that amassed 341 total yards, including 141 yards on the ground.
- At Cleveland (9/24), started at left tackle.
- Against Cincinnati (10/1), started at left tackle and was a member of an offensive line that protected for a group that accumulated 400 total yards, including 173 yards on the ground.
- At Indianapolis (10/8), started at left tackle and was a part of an offensive line that allowed just one sack on 35 pass attempts.
- In London, against Baltimore (10/15), started at left tackle.
- Against Atlanta (10/29), entered the game at left tackle late in the second quarter after Chris Hubbard left the game with an injury. Protected for an offensive unit that accumulated 375 total yards, including a 101-yard rushing performance by Derrick Henry. Help give rookie quarterback Will Levis time to amass 238 passing yards with four touchdown tosses in his first career start.
- At Pittsburgh (11/2), started at left tackle.
- At Tampa Bay (11/12), started at left tackle before leaving the game in the second quarter with an injury.
- At Jacksonville (11/19), was inactive.
- Against Carolina (11/26), played as a reserve on special teams.
- Against Indianapolis (12/3), saw action as a reserve on special teams.
- At Miami (12/11), played as a reserve on special teams.
- \bullet Against Houston (12/17), saw action as a reserve on special teams.
- Against Seattle (12/24), played as a reserve at left tackle after Jaelyn Duncan left the game in the third quarter with an injury and helped open holes for Titans' rushers to gain 162 yards on the ground.

2022 (12/0, 3/0 - Philadelphia): Played as a reserve in 12 regular season contests and all three postseason games, including Super Bowl LVII. Placed on injured reserve on Sept. 6 and missed the first five games of the season before being activated on Oct. 15.

2021 (15/5, 1/0 - Philadelphia): Saw action in 15 games, starting a careerhigh five contests at left tackle. Blocked for a unit that helped the team lead the league in rushing offense (159.7 avg.), rushing touchdowns (25) and explosive plays (163). The Eagles established single-season franchise marks in rushing yards (2,715) and third-down percentage (45.7 percent). Missed two games while on the reserve/COVID-19 list.

2020 (0/0 - Philadelphia): Entered training camp as the projected starting left tackle, but suffered a season-ending injury and was placed on injured reserve on Sept. 3 missing the entire campaign.

2019 (16/4, 1/0 - Philadelphia): Played in all 16 games as a rookie. Started four contests (three at left tackle, one at right tackle). Saw action as a reserve in his first career postseason contest. Made his first career NFL start at Dallas (10/20/19).

COLLEGE

- Appeared in 42 career games with 39 starts at left tackle at Washington State. Was a two-time All-Pac-12 selection.
- As a senior (2018), started all 13 games at left tackle, allowing just a sack and 13 total pressures in 722 pass-blocking snaps (per Pro Football Focus). Earned All-America honors and first-team All-Pac-12 accolades.
- As a junior (2017), started all 13 games at left tackle and was named All-Pac-12 honorable mention.
- As a sophomore (2016), received second-team All-Pac-12 recognition from Pro Football Focus after starting all 13 games at left tackle.
- As a freshman (2015), saw action as a reserve in three games at left tackle.
- Redshirted during the 2014 season.
- Earned a bachelor's degree in social science from Washington State.

PERSONAL:

- Attended Woodinville (Wash.) High School, where he was named All-KingCo first team and KingCo 4A Credit Division Offensive Lineman of the Year as a senior.
- Named to The Seattle Times All-Area first team and was named a red chip prospect, one of Washington's top-16 prospects by The Seattle Times.
- Follow Dillard on Instagram at @andredillard_.
- List of favorites: (music) Metal; (athlete growing up) Shaquille O'Neal; (food) cheeseburger and fries; and (other sport) golf.
- Born Andre Dillard on Oct. 3, 1995 in Woodinville, Wash.

ANDRE DILLARD'S NFL STATISTICS


REGU	LAR SEASON			
Year	Team	GP	GS	
2019	Philadelphia	16	4	
2020	Philadelphia	0	0	
2021	Philadelphia	15	5	
2022	Philadelphia	12	0	
2023	Tennessee	14	8	
NFL T	otals	57	17	

PLAYOFFS

Year	Team	GP	GS	
2019	Philadelphia	1	0	
2021	Philadelphia	1	0	
2022	Philadelphia	3	0	
NEI T	otale	5	0	

Starts Breakdown:

2019 - LT 3, RT 1; 2021 - LT 5; 2023 - LT 8



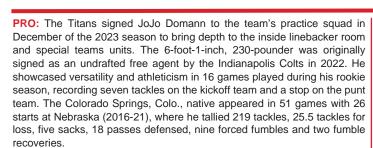
4.7 JOJO DOMANN

LINEBACKER • 6'1" • 230 LBS • COLLEGE: NEBRASKA

ACQUIRED: FREE AGENT • NFL EXPERIENCE (NFL/COLTS): 2/1

HOMETOWN: COLORADO SPRINGS, COLO.

GAMES PLAYED/GAMES STARTED: 19/0 (PLAYOFFS: 0/0)



CAREER HIGHLIGHTS:

- As a rookie in 2022, Domann appeared in 16 games and recorded eight special teams tackles.
- In Week 15 against the Vikings, Domann recovered a blocked punt and returned it 24 yards for a touchdown.
- In his final season at Nebraska (2021), he was named the team's defensive MVP after compiling 72 tackles, two sacks, five passes defensed, two interceptions and two forced fumbles.

TITANS TIDBITS:

- Domann's father, Craig, is a longtime NFL agent and his mother, Teddi, heads public relations for their agency 360 Sports.
- JoJo's brother Brock currently plays quarterback at the University of Lousiville.
- In college, Domann volunteered time at Make-A-Wish, A Day of Service, and the Nebraska Football Road Race. Also spent time volunteering at local hospitals.
- Domann played with Titans linebacker Luke Gifford at Nebraska from 2016-18.

CAREER TRANSACTIONS:

- The Colorado Springs, Colo., native was originally signed by the Indianapolis Colts as a rookie free agent on May 13, 2022.
- Waived by the Colts on Sept. 8, 2023 after being placed on injured reserve on Aug. 29.
- Signed by the Titans to the team's practice squad on Dec. 6, 2023.
- Activated from the practice squad to the active roster standard elevation on Dec. 11, 2023.
- Activated from the practice squad to the active roster standard elevation on Dec. 16, 2023.
- Signed by the Titans to the active roster from the practice squad on Dec. 23, 2023.

SEASON RECAPS:

2023 (3/0 - Tennessee):

- At Miami (12/11), made his Titans debut as a reserve on special teams and notched a tackle on coverage units.
- Against Houston (12/17), tallied a special teams tackle on coverage units.
- Against Seattle (12/24), saw action as a reserve on special teams.

2022 (16/0 - Indianapolis): Played in 16 games as a rookie exclusively on special teams and tied for second on the team with eight special teams tackles. Made his NFL debut at Houston as a reserve on special teams (9/11/22).

- Against Tennessee (10/2), tied for the team lead with three special teams tackles.
- Against Jacksonville (10/16), recorded a tackle on special teams.

- At Las Vegas (11/13), recorded a tackle on special teams.
- Against Minnesota (12/17), recovered a punt blocked by Ifeadi Odenigbo and returned it 24 yards for a touchdown. Also recorded a special teams tackle.
- Against L.A. Chargers (12/23), recorded a tackle on special teams.
- At N.Y. Giants (1/1), recorded a tackle on special teams.


COLLEGE:

- In five seasons at Nebraska (2016-21), Domann appeared in 51 games with 26 starts and tallied 209 tackles, 25.5 tackles for loss, 5.5 sacks, two interceptions, 18 passes defensed, nine forced fumbles and two fumble recoveries.
- As a senior (2021), started all 10 games and recorded 72 tackles, two sacks, five passes defensed, two interceptions and two forced fumbles. He was named the team's Defensive MVP, earned second-team All-Big Ten honors and named a second-team All-American by Associated Press and Pro Football Focus.
- As a senior (2020), started all eight games at outside linebacker and led the Huskers with 58 tackles, 6.5 tackles for loss, five passes defensed, two forced fumbles and a fumble recovery. Recorded a career-high in tackles despite the shortened season.
- As a junior (2019), made the full-time switch to outside linebacker after primarily playing safety for his first three years. Started six games and recorded a career-high 52 tackles, ranked second on the team with 11 tackles for loss, and had six passes defensed, two forced fumbles and 2.5 sacks
- As a sophomore (2018), started two games at outside linebacker and also played safety. Finished with 19 tackles, a tackles for loss, a sack, two forced fumbles, a fumble recovery and two passes defensed.
- As a redshirt sophomore (2017), suffered an injury in spring practice that kept him on the sidelines during the fall.
- As a freshman (2016), saw action in every game, primarily on special teams. Totaled eight tackles and a forced fumble, all on special teams.
- Graduated with a degree in advertising and public relations from Nebraska in May of 2020.

- Attended Pine Creek (Colorado Springs, Colo.) High School where he was ranked as the top overall prospect in Colorado by 247Sports. Played offense, defense and special teams.
- Helped Pine Creek's team to a 38-3 record during his final three seasons at the school, including two state titles in the Class 4 ranks.
- Selected as the Prep Colorado Player of the Year in 2015.
- Named to the Colorado academic all-state team three times (2013-15).
- Son of Craig and Teddi, brother of Brock and Rylee.
- Born Johansen Domann on July 28, 1997 in Colorado Springs, Colo.

JOJO DOMANN'S GAME-BY-GAME																																						
	2022 Indianapolis Colts Date Opp W/L P/S Tot Solo Asst Sk - Yds QBP TFL Int - Yds - TD PD FF FR - Yds SpT Date Opp W/L P/S Tot Solo Asst Sk - Yds QBP TFL Int - Yds - TD PD FF FR - Yds SpT Date Opp W/L P/S Tot Solo Asst Sk - Yds QBP TFL Int - Yds - TD PD FF FR - Yds SpT Date Opp W/L P/S Tot Solo Asst Sk - Yds QBP TFL Int - Yds - TD PD FF FR - Yds SpT Date Opp W/L P/S Tot Solo Asst Sk - Yds QBP TFL Int - Yds - TD PD FF FR - Yds SpT Date Opp W/L P/S Tot Solo Asst Sk - Yds QBP TFL Int - Yds - TD PD FF FR - Yds SpT Date Opp W/L P/S Tot Solo Asst Sk - Yds QBP TFL Int - Yds - TD PD FF FR - Yds SpT Date Opp W/L P/S Tot Solo Asst Sk - Yds QBP TFL Int - Yds - TD PD FF FR - Yds SpT Date Opp W/L P/S Tot Solo Asst Sk - Yds QBP TFL Int - Yds - TD PD FF FR - Yds SpT Date Opp W/L P/S Tot Solo Asst Sk - Yds QBP TFL Int - Yds - TD PD FF FR - Yds SpT Date Opp W/L P/S Tot Solo Asst Sk - Yds QBP TFL Int - Yds - TD PD FF FR - Yds SpT Date Opp W/L P/S Tot Solo Asst Sk - Yds QBP TFL Int - Yds - TD PD FF FR - Yds SpT Date Opp W/L P/S Tot Solo Asst Sk - Yds QBP TFL Int - Yds - TD PD FF FR - Yds SpT Date Opp W/L P/S Tot Solo Asst Sk - Yds QBP TFL Int - Yds - TD PD FF FR - Yds SpT Date Opp W/L P/S Tot Solo Asst Sk - Yds QBP TFL Int - Yds - TD PD FF FR - Yds SpT Date Opp W/L P/S Tot Solo Asst Sk - Yds QBP TFL Int - Yds - TD PD FF FR - Yds SpT Date Opp W/L P/S Tot Solo Asst Sk - Yds QBP TFL Int - Yds - TD PD FF FR - Yds SpT Date Opp W/L P/S Tot Solo Asst Sk - Yds QBP TFL Int - Yds - TD PD FF FR - Yds SpT Date Opp W/L P/S Tot Solo Asst Sk - Yds QBP TFL Int - Yds - TD PD FF FR - Yds SpT Date Opp W/L P/S Tot Solo Asst Sk - Yds QBP TFL Int - Yds - Yds QBP TFL Int - Yds - Yds QBP TFL Int - Yds - Yds QBP TFL Int - Yds - Yds QBP TFL Int - Yds - Yds QBP TFL Int - Yds - Yds QBP TFL Int - Yds - Yds QBP TFL Int - Yds - Yds QBP TFL Int - Yds - Yds QBP TFL Int - Yds - Yds QBP TFL Int - Yds - Yds QBP TFL Int - Yds - Yds QBP TFL Int - Yds - Yds QBP TFL Int - Yds - Yds QBP TFL Int - Yds - Yds QBP TFL Int - Yds - Yds QBP TFL Int - Yds - Yds QBP TFL Int - Y																																					
Date	Opp	W/L	P/S	Tot S	iolo A	sst	Sk	- Yds	QBP	TFL	Int-	Yds -	TD I	PD	FF	FR - Y	ds S	SpT	Date	è	Орр		P/S	Tot S	olo A	sst	Sk	- Yds	QBP	TFL	Int-	Yds -	TD	PD I	FF F	R - Yo	ls S	pΤ
Sept 11	@Hou	Т	р	0	0	0	0.0	0.0	0	0	0	0	0	0	0	0	0	0	Dec	11	@ Mia	W	р	0	0	0	0.0	0.0	0	0	0	0	0	0	0	0	0	1
Sept 18	@Jax	L	р	0	0	0	0.0	0.0	0	0	0	0	0	0	0	0	0	0	Dec	17	Hou	L	р	0	0	0	0.0	0.0	0	0	0	0	0	0	0	0	0	1
Sept 25	KC	W	р	0	0	0	0.0	0.0	0	0	0	0	0	0	0	0	0	0	Dec	24	Sea	L	р	0	0	0	0.0	0.0	0	0	0	0	0	0	0	0	0	0
Oct 2	Ten	L	р	0	0	0	0.0	0.0	0	0	0	0	0	0	0	0	0	3	Dec	31	@Hou																	
Oct 6	@ Den		р	0	0	0	0.0	0.0	0	0	0	0	0	0	0	0	0	0	Jan	6/7	Jax																	
Oct 16	Jax	W	р	0	0	0	0.0	0.0	0	0	0	0	0	0	0	0	0	1	Tota	ıls		1-2	3/0	0	0	0	0.0	0.0	0	0	0	0	0	0	0	0	0	2
Oct 23	@Ten	L	IA	0	0	0	0.0	0.0	0	0	0	0	0	0	0	0	0	0	1																			
Oct 30	Was	L	р	0	0	0	0.0	0.0	0	0	0	0	0	0	0	0	0	0	1																			
Nov 6	@ NE	L	р	0	0	0	0.0	0.0	0	0	0	0	0	0	0	0	0	0	1																			
Nov 13	@ LV	W	р	0	0	0	0.0	0.0	0	0	0	0	0	0	0	0	0	1	1																			
Nov 20	Phi	L	р	0	0	0	0.0	0.0	0	0	0	0	0	0	0	0	0	0	1																			
Nov 28	Pit	L	р	0	0	0	0.0	0.0	0	0	0	0	0	0	0	0	0	0	1																			
Dec 4	@ Dal	L	р	0	0	0	0.0	0.0	0	0	0	0	0	0	0	0	0	0	1																			
Dec 17	@ Min	L	р	0	0	0	0.0	0.0	0	0	0	0	0	0	0	0	0	1	1																			
Dec 26	LAC	L	p	0	0	0	0.0	0.0	0	0	0	0	0	0	0	0	0	1	1																			
Jan 1	NYG	L	p	0	0	0	0.0	0.0	0	0	0	0	0	0	0	0	0	1	1																			
Jan 8	Hou	L	p	0	0	0	0.0	0.0	0	0	0	0	0	0	0	0	0	0	1																			
Totals		4-12-1	16/0	0	0	0	0.0	0.0	0	0	0	0	0	0	0	0	0	8	1																			
																			ı																			

	JOJO DOMANN'S NFL STATISTICS																					
REGU	LAR SEASON			TAC	KLES				INTERCEPTIONS								FUMBLES					
Year	Team	GP	GS	Tot	Solo	Asst	Sk	Yds	QBP	TFL	No	Yds	Lg	TD	PD	FF	FR	Yds	SpT			
2022	Indianapolia	16	0	0	0	0	0.0	0.0	0	0	0	0	0	0	0	0	0	0	8			
2023	Tennessee	3	0	0	0	0	0.0	0.0	0	0	0	0	0	0	0	0	0	0	2			
NFL T	otals	19	0	0	0	0	0.0	0.0	0	0	0	0	0	0	0	0	0	0	10			
	Single-Game Highs Special Teams Tackles - 3 vs Titans (10/2/22)																					



14 COLTON DOWELL

WIDE RECEIVER • 6'3" • 212 LBS • COLLEGE: TENNESSEE-MARTIN ACQUIRED: 7TH ROUND - 2023

NFL EXPERIENCE (NFL/TITANS): ROOKIE • HOMETOWN: LEBANON, TEN. GAMES PLAYED/GAMES STARTED: 9/0 (PLAYOFFS: 0/0)

PRO: The Titans selected Colton Dowell in the seventh round (228th overall) of the 2023 NFL Draft. The 6-foot-3-inch, 212-pound possesses a unique blend of size, speed, ball skills and explosiveness that creates opportunity to compete at the NFL level. The Lebanon, Tenn., native played six seasons at UT Martin (2017-22) where he saw action in 47 games with 34 starts, recording 177 receptions for 2,796 yards and 19 touchdowns.

CAREER HIGHLIGHTS:

- Dowell was named first-team All-OVC and to The Bluebloods allconference first team his senior year after tallying 67 receptions for 1,036 yards and six touchdowns.
- Broke all-time receiving yards mark at UT Martin finishing his career with 2,796 yards while ranking third in school history with 19 touchdowns and 177 receptions.
- Became just the fourth player in program history to eclipse 1,000 receiving yards in a season.

TITANS TIDBITS:

- Dowell's hidden talents are that he can juggle and play the guitar.
- Growing up in Lebanon, Tenn., Dowell was a fan of the Titans, attending training camp practices at Ascension Saint Thomas Sports Park and games at Nissan Stadium.

CAREER TRANSACTIONS:

• The Lebanon, Tenn., native was selected by the Titans in the seventh round (228th overall) of the 2023 NFL Draft.

SEASON RECAPS:

2023 (9/0): Has led or tied for the team lead in special teams tackles twice in 2023 (vs. CAR, vs. IND). Made his NFL debut against Cincinnati (10/1/23).

- At New Orleans (9/10), was inactive.
- Against L.A. Chargers (9/17), was inactive.
- At Cleveland (9/24), was inactive.
- Against Cincinnati (10/1), played as a reserve at wide receiver and on special teams in his first career NFL contest.
- At Indianapolis (10/8), saw action as a reserve on special teams.
- In London, against Baltimore (10/15), played as a reserve on special teams.
- Against Atlanta (10/29), was inactive.
- At Pittsburgh (11/2), was inactive.
- At Tampa Bay (11/12), was inactive.
- At Jacksonville (11/19), saw action as a reserve at wide receiver and on special teams.
- Against Carolina (11/26), led the team with two special teams tackles on coverage units.
- Against Indianapolis (12/3), tied for the team lead with a special teams tackle on coverage units.
- At Miami (12/11), played as a reserve on special teams.
- Against Houston (12/17), saw action as a reserve on special teams and limited snaps at wide receiver.
- Against Seattle (12/24), played as a reserve at wide receiver and snared his first career reception for three yards.

COLLEGE:

During six seasons at Tennessee-Martin, Dowell appeared in 47 games with 34 starts and recorded 177 receptions for 2,796 yards and 19

touchdowns. Named first-team All-OVC in 2020 and 2022 and second team All-OVC in 2019 and 2021. Registered 11 career 100-yard receiving games. He became UT-Martin's all-time leader in receiving yards.

AS A GRADUATE (2022), started all 11 games for the Skyhawks at wide receiver. Tallied 67 receptions for 1,036 yards and six touchdowns to lead the team to an OVC Championship. Became the fourth player in program history to eclipse 1,000 receiving yards in a season. Averaged 15.5 yards per reception and 94.7 all-purpose yards per game. Ranked amongst FCS leaders in receiving yards per game (ninth), receiving yards (13th), and receptions per game (19th). Ranked among OVC leaders in receptions (second), receiving yards (second) and touchdowns (fourth).

- Against Western Illinois (9/1), had seven receptions for 100 yards and one touchdown.
- At Missouri State (9/8), led the team with 10 receptions for 159 receiving yards with one touchdown.
- At Murray State (10/8), posted a career-best 12 receptions for 172 yards.
- At Tennessee (10/22), totaled seven receptions for 112 yards.
- At Houston Christian (10/29), posted six receptions for 141 yards for his third consecutive 100-yard receiving game and fourth of the season.
- Against Eastern Illinois (11/19), tallied four receptions for 118 yards and one touchdown. It was his fifth 100-yard receiving game of the season and 11th of his career.

AS A SENIOR (2021), started six games for the Skyhawks before suffering a season-ending injury. Tallied 22 receptions for 398 yards and two touchdowns. Was named to All-OVC second team. Helped team to OVC Championship and second round berth in FCS NCAA Division 1 playoffs. Averaged 18.1 yards per catch to lead the OVC and 66.3 yards p;er game to rank third in the OVC.

- Against Western Kentucky (9/2), hauled in a season-high 102 receiving yards with one touchdown on six receptions.
- At No. 9 ranked Jacksonville State (9/25), tallied six receptions for 84 yards and one touchdown.

AS A JUNIOR (2020), started all seven games. Led the team with 40 receptions for 459 yards and four touchdowns. Ranked among OVC leaders in receptions (first), receiving yards (second), touchdowns (second), receptions per game (5.7, second) and receiving yards per game (65.6, third). Ranked 21st nationally in both receiving touchdowns and receiving yards. Named to All-OVC first team and OVC Commissioner's Honor Roll.

- Against Jacksonville State (3/14), tallied five receptions for 59 yards and one touchdown.
- Against Southeast Missouri (4/3), recorded seven receptions for 59 yards for two touchdowns, his second multi-touchdown game.
- Against Tennessee Tech (4/11), totaled six receptions for 105 yards.

AS A SOPHOMORE (2019), played in 12 games with 10 starts between wide receiver and tight end. Recorded 38 receptions for 765 yards and four touchdowns. Average 20.1 yards per catch and 64.0 all-purpose yards per game. Tabbed to HERO Sports Sophomore All-American honorable mention squad, All-OVC second team and Phil Steele All-OVC first team.

- Against Northwestern State (8/29), had one reception for a 39-yard touchdown in the opening game of the season.
- At Tennessee Tech (10/12), recorded five receptions for then career-best 154 yards and two touchdowns. It was the first multi-touchdown and first

- 100-yard receiving game of his career
- At Southeast Missouri (10/26), totaled three receptions for 104 yards.
- Against Jacksonville State (11/2), recorded five receptions for 117 yards and one touchdown.
- At Austin Peay (11/9), had six receptions for 111 yards, his third consecutive 100-yard receiving game.

AS A REDSHIRT FRESHMAN (2018), played in 11 games and compiled 10 receptions for 138 yards and three touchdowns.

AS A FRESHMAN (2017), redshirted and did not see any game action.

• Graduated from Tennessee-Martin with a degree in exercise science in December of 2021.

PERSONAL:

- Attended Wilson Central High School (Tenn.) and played for coach Brad Dedman. Guided the Wildcats to a 8-3 record with a playoff berth in 2016.
- Tallied 44 receptions for 799 yards and five touchdowns. Averaged 18.2 yards per catch and notched three 100-yard receiving games.
- Named to the Region 6-3A all-region squad.
- Played in the 2016 Toyota East vs. West All-Star Game.
- Son of Chris and Tracy Dowell. Has one older brother named Coleby.
- Follow Jones on Twitter at @ColtonDowell2 and Instagram at @colton_dowell15
- Born Colton Davis Dowell on Apr. 19, 1999 in Lebanon, Tenn.

	COLTON DOWELL'S COLLEGE STATISTICS														
					REC	EIVING				RUSH	IING				
Year	Team	GP	GS	No	Yds	Avg	Lg	TD	Att	Yds	Avg	Lg	TD		
2018	UT-Martin	11	0	10	138	13.8	28	3	0	0	-	0	0		
2019	UT-Martin	12	10	38	765	20.1	73	4	1	3	3.0	3	0		
2020	UT-Martin	7	7	40	459	11.5	50	4	0	0	-	0	0		
2021	UT-Martin	6	6	22	398	18.1	56	2	0	0	-	0	0		
2022	UT-Martin	11	11	67	1,036	15.5	54	6	1	6	6.0	6	0		
Colleg	e Totals	47	34	146	2,796	15.8	73	19	2	9	4.5	6	0		

Single-Game Highs

Receptions - 12 at Murray State (10/8/22)

Receiving Yards - 172 at Murray State (10/8/22)

Long Reception - 73 at Tennessee Tech (10/12/19)

Receiving Touchdowns - 2 (Twice, last against Southeast

Missouri 4/3/21)

	COLTON DOWELL'S GAME-BY-GAME																		
2023 Ten	nesse	e Titans			RE	CEIVING			Dec 3		Ind	L	р	0	0	-	0	0	
Date		Opp.	W/L	P/S	No	Yds	Avg	Lg	TD	Dec 11	@	Mia	W	p	0	0	-	0	0
Sept 10	@	NO	L	IA			_			Dec 17		Hou	L	р	0	0	-	0	0
Sept 17		LAC	W	IA						Dec 24		Sea	L	p	1	3	3.0	3	0
Sept 24	@	Cle	L	IA						Dec 31	@	Hou							
Oct 1		Cin	W	р	0	0	-	0	0	Jan 6/7		Jax							
Oct 8	@	Ind	L	p	0	0	-	0	0	Totals			5-10	9/0	1	3	3.0	3	0
Oct 15		Bal	L	p p	0	0	-	0	0										
Oct 29		Atl	W	ΙÀ															
Nov 2	@	Pit	L	IA															
Nov 12	@	TB	L	IA															
Nov 19	@	Jax	L	р	0	0	-	0	0										
Nov 26		Car	W	p.	0	0	-	0	0										

				COLT	ON DO	OWEL	L'S NI	FL STA	TISTIC	S					
REGU	REGULAR SEASON RECEIVING RUSHING														
Year	Team	GP	GS	No	Yds	Avg	Lg	TD	Att	Yds	Avg	Lg	TD		
2023	Tennessee	9	0	1	3	3.0	3	0	0	0	-	Ō	0		
NFL T	otals	0	1	3	3.0	3	0	0	0	-	0	0			

Single-Game Highs

Receptions - 1 vs. Seattle (12/24/23)
Receiving Yards - 3 vs. Seattle (12/24/23)
Long Reception - 3 vs. Seattle (12/24/23)
Receiving Touchdowns -

Additional Statistics

Special Teams Tackles - 3 (2023) Misc. Tackles - 1 (2023)



79 JAELYN DUNCAN

OFFENSIVE LINE • 6'6" • 306 LBS • COLLEGE: MARYLAND

ACQUIRED: 6TH ROUND - 2023 NFL EXPERIENCE (NFL/TITANS): ROOK

HOMETOWN: NEW CARROLLTON, MD.

GAMES PLAYED/GAMES STARTED: 9/5 (PLAYOFFS: 0/0)

PRO: The Titans selected Jaelyn Duncan in the sixth round (186th overall) of the 2023 NFL Draft. The 6-foot-6-inch, 306-pounder brings quick feet and patient hands to the trenches of the offensive line. The New Carrollton, Md., native appeared in 42 games with 39 starts at left tackle over five seasons at Maryland.

TITANS TIDBITS:

- Growing up, Duncan didn't play organized sports and wasn't introduced
 to football until he was a freshman at Northern High School. As a freshman,
 Duncan played travel football for the Patuxent Rhinos 15-U team. He then
 joined the varsity team at Northern as a sophomore where he played until
 transferring for his senior year to St. Frances Academy, a Catholic high
 school in Baltimore with many high-profile recruits.
- Duncan said he relied on his sheer physical advantages until his redshirt freshman year of college when he really began to understand and implement different techniques into his game.
- Duncan and Titans first-round draft pick Peter Skoronski faced off in the Big Ten, worked out together and share the same trainer. Duncan will also be reuniting with Maryland alums Chig Okonkwo and Sam Okuayinonu.

CAREER TRANSACTIONS:

• The New Carrollton, Md., native was selected by the Tennessee Titans in the sixth round (186th overall) of the 2023 NFL Draft.

SEASON RECAPS:

2023 (9/5): Made his NFL debut against the L.A. Chargers (9/17/23). Registered his first career NFL start against Carolina (11/26/23).

- At New Orleans (9/10), was inactive.
- Against L.A. Chargers (9/17), saw action as a reserve on special teams in his first career NFL contest.
- At Cleveland (9/24), was inactive.
- Against Cincinnati (10/1), was inactive.
- At Indianapolis (10/8), was inactive.
- In London, against Baltimore (10/15), was inactive.
- Against Atlanta (10/29), was inactive.
- At Pittsburgh (11/2), saw limited action as a reserve at left tackle after Andre Dillard left the game with an injury in the third quarter.
- At Tampa Bay (11/12), played as a reserve on special teams.
- At Jacksonville (11/19), entered the game as a reserve at right tackle after Chris Hubbard left the contest with an injury late in the second quarter.
- Against Carolina (11/26), made his first career NFL start at left tackle.
- Against Indianapolis (12/3), started at left tackle and helped open holes for Titans' ball carriers to gain 177 yards on the ground, including 102 yards and two rushing scores from Derrick Henry.
- At Miami (12/11), started at left tackle and protected for an offense that amassed a season-best 403 total yards, including a career-high 327 passing yards for Will Levis.
- Against Houston (12/17), started at left tackle.
- Against Seattle (12/24), started at left tackle and helped open holes for Titans' rushers to gain 162 yards on the ground. Left the game in the third quarter with an injury.

COLLEGE:

In five seasons at Maryland (2018-22), Duncan appeared in 42 games with 39 starts. A four-year starter on the offensive line, Duncan won the starting left tackle position one game into his redshirt freshman campaign. Was named Honorable Mention All-Big Ten three times during his career (2020-22).

AS A SENIOR (2022), started all 12 games he appeared in. Blocked for a Maryland passing offense that ranked third in the Big Ten in 2022 by averaging 259.8 yards per game in the air. Participated in the Reese's Senior Bowl and was chosen to participate in the NFL Combine. Named Honorable Mention All-Big Ten.

AS A JUNIOR (2021), appeared in all 13 games with 11 starts at left tackle. Part of Pro Football Focus Offensive Line of the Week for efforts against Kent State (9/25). Blocked for the record-setting pass offense, which set a program record for most passing yards in a season with 3,960. Protected Taulia Tagovailoa, who broke program records in passing yards (3,860), passing touchdowns (26), completions (328), completion percentage (69.2%) and 300-yard passing games (seven). Named Honorable Mention All-Big Ten.

AS A SOPHOMORE (2020), started all five games, one of only six Terps to play in all five contests. Helped block for Big Ten's second-highest ranked passing offense, averaging 264 yards per game. Opened holes for Jake Funk, who averaged 8.60 yards per carry, the second-highest average in the FBS. Protected for Taulia Tagovailoa, who threw for 1,011 yards in just four games, including the 10th highest passing total in a single game in program history with 394 in win over Minnesota (10/30). Named Honorable Mention All-Big Ten.

AS A REDSHIRT FRESHMAN (2019), appeared in all 12 games, starting in the final 11 at left tackle. Blocked for a running back tandem in Javon Leake and Anthony McFarland Jr., who were one of only two duos on power five teams in the country to both have seven rushing touchdowns. Blocked for Javon Leake, who averaged 7.2 yards per carry, the fourth-highest total of the country. Contributed to an offense that had three games scoring over 45 points. Blocked for the second-most points in Maryland history with 79 vs Howard (8/31).

- · Redshirted in 2018.
- Graduated in December of 2022 with a degree in family science from Maryland.

- Attended Northern (Md.) High School for his first three years of high school before transferring to St. Francis for his senior year.
- Earned Baltimore Sun first-team All-Metro honors at left tackle after helping the Panthers to a 13-0 record against local and national opponents. and the MIAA A Conference Championship.
- Was a 4-star recruit and ranked third overall in the state of Maryland according to ESPN. A 2017 Under Armour All-American.
- Chose the University of Maryland over many other schools so that he could stay close to friends and family.
- Son of Tamika Duncan.
- Has one daughter named Ava.
- Follow Duncan on Twitter at @king_jay70 and Instagram at @__bigdawgjay__
- Born Jaelyn Alexander Duncan on July 8, 2000 in Silver Springs, Md.

JAELYN DUNCAN'S COLLEGE STATISTICS

REGIII	ΔR	SEASON
KEGUL	Αĸ	SEASUN

Year	Team	GP	GS	
2018	Maryland	Redshirt	:	
2019	Maryland	12	11	
2020	Maryland	5	5	
2021	Maryland	13	11	
2022	Maryland	12	12	
College	e Totals	42	39	

Starts Breakdown:

2019 - LT 11; 2020 - LT 5; 2021 - LT 11; 2022 - LT 12

JAELYN DUNCAN'S NFL STATISTICS

REGULAR SEASON

Year	Team	GP	GS	
2023	Tennessee	9	5	
NFL T	otals	9	5	

Starts Breakdown:

2023 - LT 5



38 TERRELL EDMUNDS

SAFETY • 6'1" • 217 LBS • COLLEGE: VIRGINIA TECH

ACQUIRED: TRADE (PHI) - 2023

NFL EXPERIENCE (NFL/TITANS): 6/1 • HOMETOWN: DANVILLE, VA. GAMES PLAYED/GAMES STARTED: 93/79 (PLAYOFFS: 2/2)

PRO: The Titans acquired Terrell Edmunds in a trade with the Philadelphia Eagles midway through the 2023 campaign. The 6-foot-1 inch, 217-pound defender was originally a 2018 first-round pick of the Pittsburgh Steelers and spent the first five seasons of his NFL career with the club, amassing 405 tackles, five sacks, five interceptions, 15 tackles for loss, 26 passes defensed and a fumble recovery. He joined the Eagles as an unrestricted free agent during the 2023 offseason and appeared in seven games before joining the Titans on Oct. 23, 2023.

CAREER HIGHLIGHTS:

- In 2021, Edmunds started all 17 games for the Steelers and posted 89 tackles, two interceptions and a career-best eight tackles for loss.
- In 2019, Edmunds registered a career-high 105 tackles to go along with three passes defensed.

TITANS TIDBITS:

- Edmunds is one of three brothers to play in the NFL following collegiate careers at Virginia Tech. His older brother, Trey, was a running back with the New Orleans Saints (2017) and Pittsburgh Steelers (2018-22), with Terrell being his teammate with the Steelers for five seasons. Terrell and his younger brother, Tremaine, who is currently a linebacker for the Chicgao Bears, became the first pair of brothers ever selected in the first round of the same NFL Draft in 2018.
- Edmunds' father, Ferrell, was a Pro Bowl tight end with the Miami Dolphins (1989-1990).
- Edmunds penned a children's book with his two brothers entitled My Brother's Keeper What This Means To Me. The book offers positive motivation to children while shedding light on treating people with respect.

CAREER TRANSACTIONS:

- The Danville, Va., native was selected by the Pittsburgh Steelers in the first round (28th overall) of the 2018 NFL Draft.
- Signed by the Steelers as an unrestricted free agent on April 22, 2022.
- Signed by the Philadelphia Eagles as an unrestricted free agent on March 24, 2023.
- Traded by the Eagles along with a 2024 fifth-round draft pick and a 2024 sixth-round draft pick to the Titans in exchange for safety Kevin Byard on Oct. 23, 2023.

SEASON RECAPS:

2023 (7/3 - Philadelphia; 7/1 - Tennessee): Has led the Titans in sacks once in 2023 (at JAX). Has tied for the team lead in passes defensed once in 2023 (vs. SEA). Has led or tied for the Titans team lead in special teams tackles twice in 2023 (vs. ATL, at JAX). Played in seven games with three starts at safety for the Eagles and collected 26 tackles and a forced fumble.

- Against Atlanta (10/29), made his Titans debut as a reserve at safety and notched a tackle. Posted a special teams stop on coverage units.
- At Pittsburgh (11/2), made his first start with the Titans at safety and tallied four tackles.
- At Tampa Bay (11/12), saw action as a reserve at safety and on special teams. Collected a quarterback pressure on defense.
- At Jacksonville (11/19), played as a reserve at safety and recorded four tackles, including a sack and a quarterback pressure. Led the team with a special teams tackle on coverage units. Chased Trevor Lawrence out of bounds for a one-yard sack late in the second quarter.
- Against Carolina (11/26), was inactive.
- Against Indianapolis (12/3), was inactive.
- At Miami (12/11), saw action as a reserve on special teams.

- Against Houston (12/17), played as a reserve at safety and tallied a sack with a quarterback pressure. Notched a special teams tackle on coverage units. Sacked Davis Mills for a 10-yard loss on the final play of regulation.
- Against Seattle (12/24), saw action as a reserve at safety and produced a half sack, two quarterback pressures and a pass defensed. Combined with Denico Autry to sack Geno Smith on third-and-11 in the first quarter. Forced the Seahawks to settle for a field goal by breaking up a third-andeight pass intended for D.K. Metcalf in the end zone in the third stanza.

2022 (15/15 - Pittsburgh): Started 15 games at safety and totaled 70 tackles, two sacks, five passes defensed and three tackles for loss. Was inactive for two contests.

- Against Tampa Bay (10/16), registered a season-best 10 tackles, including a stop for loss.
- At Indianapolis (11/28), posted six tackles, including a seven-yard sack of Matt Ryan.
- Against Cleveland (1/8), tallied five tackles, an 11-yard sack of Deshaun Watson and a pass defensed.

2021 (17/17, 1/1 - Pittsburgh): Started all 17 games at safety and collected 89 tackles, two interceptions, a sack, eight tackles for loss and six passes defensed. Started the postseason contest and notched six tackles.

- Against Cincinnati (9/26), registered the Steelers' first interception of 2021, picking off a Joe Burrow pass that was tipped by Minkah Fitzpatrick.
- At Baltimore (1/9), tallied a career-high three passes defensed, while also collecting his second interception of the season. Intercepted a Tyler Huntley pass intended for Mark Andrews in the first quarter.

2020 (15/12, 1/1 - Pittsburgh): Played in 15 games with 12 starts and recorded 68 tackles, eight passes defensed, two interceptions, a sack and a tackle for loss. Was inactive for the regular season finale. Started his first career postseason contest and produced six tackles.

- Against Denver (9/20), notched four tackles, including an 11-yard sack of Jeff Driskel on fourth-and-two to seal the win.
- At Jacksonville (11/22), posted four tackles and a career-best two interceptions of Jake Luton.

2019 (16/16 - Pittsburgh): Started all 16 games for the first time in his career and finished second on the team with 105 tackles. Added three passes defensed and two tackles for loss.

- Against Seattle (9/15), led the team with a career-high 11 tackles and added one pass defensed.
- At San Francisco (9/22), led the Steelers' secondary with 10 tackles and added two quarterback hits.
- Against Buffalo (12/15), led the team and tied a career-high with 11 tackles.

2018 (16/15 - Pittsburgh): Played in all 16 games with 15 starts as a rookie and finished tied for third on the team with 78 tackles. Played 92.5 percent of the defensive snaps, second-most on the defense and added a sack, an interception and four passes defensed.

- At Tampa Bay (9/24), recorded the first interception of his NFL career by intercepting Ryan Fitzpatrick.
- Against Baltimore (9/30), registered the first defensive fumble recovery of his NFL career after a forced fumble by Sean Davis.
- Against L.A. Chargers (12/2), tallied eight tackles and the first sack of his NFL career with a nine-yard takedown of Philip Rivers.

COLLEGE:

- Played in 37 games with 31 starts over a three-year span (2015-17) at defensive back. Virginia Tech and totaled 196 tackles, 14 passes defensed, 6.5 tackles for loss and six interceptions in his career.
- · As a junior (2017), started 10 games and was named a third-team All-Atlantic Conference Coast selection after recording 59 tackles, 2.5 tackles for loss, two interceptions, three pass breakups and 1.5 sacks.
- · As a sophomore (2016), played in all 14 games with 13 starts and earned honorable mention All-ACC accolades after tallying 89 tackles, four interceptions and 2.5 tackles for loss.
- · As a redshirt freshman (2015), saw action in 12 games wih eight starts and amassed 34 tackles.
- · Redshirted in 2014.
- · Majored in multimedia journalism at Virginia Tech.

- · Attended Dan River (Ringgold, Va.) High School where he was a Class 2A West All-Region first-team selection as a running back and Offensive Back of the Year in the Courthouse Conference 37.
- As a senior, was an All-Conference 37 first-team selection after logging 1,753 rushing yards on 171 carries with 25 touchdowns, adding nine receptions for 111 yards and a score. Also registered 53 tackles, two interceptions and three touchdowns on defense.
- As a junior, was a second-team Group A Division 2 all-state pick at

- · Also played basketball in high school and was an All-State selection as a point guard.
- Follow Edmunds on Twitter and Instagram at @rell_island6.
- Born FeDerius Terrell Edmunds on Jan. 20, 1997 in Danville, Va.

	TERRELL EDMUNDS' GAME-BY-GAME 2018 Pittsburgh Steelers 2020 Pittsburgh Steelers																															
2018 Pit	tshurah	Steele	ore													I anan Die	churah 9	Stoolo	re													
Date	Opp	W/L		Tot S	olo Asst	Sk	- Yds	QBP	TFL	Int-	Yds -T	D PE) FF	FR -	Yds SpT	Date	Opp			Tot S	olo Asst	Sk	- Yds	QBP	TEI	Int -	Vde -	י חד	ם ב	E ED	- Yds	SnT
Sept 9	@ Cle	T	S	0	0 0	0.0		0	0	0	0	0 1	1 0	0	0 0	Sept 14	@ NYG		S	8	7 1	0.0	0.0	1	0	0	ius -	0	0	0 0	- ius ,	0 0
Sept 16		Ĺ	n	3	3 0			0	0	0	-	0 (0	0 1	Sept 14	Den	W	S	4	2 2		11.0	2	1	0	0	0	•	0 0	0	0
Sept 24	@ TB	W	S	1	1 0	0.0		0	0	1	35	0 1	1 0	0	0 0	Sept 27	Hou	W	S	4	4 0		0.0	0	0	0	0	n	0	0 0	0	0
Sept 30	Bal	Ë	S	7	4 3	0.0		0	0	0	0	0 (1	0 0	Oct 11	Phi	W	D	5	5 0		0.0	1	0	0	0	n	1	0 0	0	0
Oct 7	Atl	W	S	7	5 2	0.0		0	0	0	0	0 (1 0	0	0 0	Oct 18	Cle	W	S	2	1 1	0.0	0.0	0	0	٥	0	٥	1	0 0	0	0
Oct 14	@ Cin	W	S	3	3 0	0.0		0	0	0	0	0 () ()	0	0 0	Oct 15	@ Ten	W	S	2	2 0		0.0	0	0	0	0	0	2	0 0	0	0
Oct 28	Cle	W	S	3	2 1	0.0		0	0	0	0	0 (0	0 1	Nov 1	@ Bal	W	S	2	2 0		0.0	1	0	٥	0	٥	۸	0 0	0	0
Nov 4	@ Bal	W	S	4	2 2	0.0		1	0	0	0	0 1	1 0	0	0 0	Nov 8	@ Dal	W	D	5	3 2		0.0	0	0	٥	0	0	0	0 0	0	0
Nov 8	Car	W	S	4	3 1	0.0		0	0	0	0	0 () ()	0	0 0	Nov 15	Cin	W	S	8	5 3		0.0	1	0	0	0	0	0	0 0	0	0
Nov 18	@ Jax		S	4	3 1	0.0		2	0	0	0	0 (, ,	٥	0 0	Nov 22	@ Jax	W	S	4	2 2		0.0	0	0	2	11	0	2	0 0	0	0
Nov 25	@ Der		S	8	8 0			0	0	0	0	0 (, ,	0	0 0	Dec 2	⊕ Jax Bal	W	S	4	3 1		0.0	0	0	2	11	0	2	0 0	0	0
Dec 2	LAC	L	S	7	5 2	1.0		1	1	0	0	0 (1 0	0	0 1		Was		S		3 2	0.0	0.0	-	0	0	0	0	0	0 0	0	0
Dec 2	@ Oak	_	S	7	4 3			0	0	0	0	0 (0	0 0	Dec 7		L		5				0	•	0	0	0	1	0 0	•	
Dec 9	W Oak	W	S	7	2 5	0.0		0	0	0	0	0 (, ,	0	0 0	Dec 13	@ Buf	L	S	8	3 5		0.0	0	0	0	U	U	U	0 0	0	0
								0	0	0	0	•	, ,	•		Dec 21	@ Cin	L	S	3	2 1	0.0	0.0	0	0	0	0	0	-	0 0	0	0
Dec 23	@ NO	L W	S	4				•	0	0	0	0 (0	0 0	Dec 27	Ind	W	р	4	2 2	0.0	0.0	0	0	0	0	0	0	0 0	0	0
Dec 30	Cin		S	4	3 1	0.0		0	1	1	0 35	0 (, ,	0 1	0 1 0 5	Jan 3	@ Cle	L	IA										_			
Totals		9-6-1	1 16/15	73	52 21	1.0	9.0	4	1	1	33	0 4	ŧ U	1	0 5	Totals		12-4	15/11	68	46 22	1.0	11.0	6	1	2	11	0	8	0 0	0	0
0040 B:		041-														Playoffs			•													
	tsburgh			T 0		-	V.I.	000		1.4.3	v I				V I. O. T	Jan 10	Cle	L	S	6	3 3		0.0	0	1	0	0	0		0 0		0_
Date	Opp	W/L			olo Asst			QBP	TFL	Int-	Yds -T			FK-	Yds SpT	Totals		0-1	1/1	6	3 3	0.0	0.0	0	1	0	0	0	1	0 0	0	0
Sept 8	@ NE	L	S	7	5 2			0	0	0	0	•		0	0 0	Bl																
Sept 15	Sea @ SF	L	S	11	8 3	0.0	0.0	0	U	U	U	0 1	0	0	0 0	2021 Pit	sburgh S	steele	rs													
Sept 22	(W. 5F			40	7 0	0.0	0.0	0		^						L													-			
		L	S	10	7 3	0.0		2	0	0	0	0 (0 0	0	0 0	Date	Opp	W/L			olo Asst	Sk	- Yds	QBP						F FR		_
Sept 30	Cin	W	S	4	1 3	0.0	0.0	0	0	0	0	0 (0	0	0 0	Sept 12	@ Buf	W	S	5	4 1	0	0.0	0	0	0	0	0	0	0 0	0	0
Oct 6	Cin Bal	W L	S S	4 5	1 3	0.0	0.0	0	0	0	0 0 0	•	0	0 0	0 0 0	Sept 12 Sept 19	@ Buf LV	W	S S	5 6	4 1 5 1	0	0.0	0			0	0	0	F FR 0 0 0 0	0 0	0
Oct 6 Oct 13	Cin Bal @ LAC	W L W	S S S	4 5 5	1 3 4 1 3 2	0.0 0.0 0.0	0.0 0.0 0.0	0 0 0	0 0	0 0	0 0 0 0	0 (0	0 0 0 0	0 0 0 0 0 0	Sept 12 Sept 19 Sept 26	@ Buf LV Cin	W L L	S S S	5	4 1 5 1 2 3	0 0	0.0 0.0 0.0	0 0 0	0 2 1	0	0	0	0	0 0	0 0 0	0 0 0
Oct 6 Oct 13 Oct 28	Cin Bal @ LAC Mia	W L W	\$ \$ \$ \$	4 5 5 4	1 3 4 1 3 2 3 1	0.0 0.0 0.0	0.0 0.0 0.0 0.0	0 0 0 0	0 0 0	0 0 0 0	0 0 0 0	0 (0	0 0 0 0	0 0 0 0 0 0 0 0	Sept 12 Sept 19 Sept 26 Oct 3	@ Buf LV Cin @ GB	W L L	S S S	5 6	4 1 5 1	0 0 0	0.0 0.0 0.0 0.0	0 0 0	0 2 1 0	0	0	0	0	0 0	0 0 0	0 0 0 0
Oct 6 Oct 13 Oct 28 Nov 3	Cin Bal @ LAC Mia Ind	W L W W	\$ \$ \$ \$	4 5 5 4 8	1 3 4 1 3 2 3 1 4 4	0.0 0.0 0.0 0.0	0.0 0.0 0.0 0.0 0.0	0 0 0 0	0 0	0 0 0 0	0 0 0 0 0	0 (0	0 0 0 0 0	0 0 0 0 0 0 0 0 0 0	Sept 12 Sept 19 Sept 26 Oct 3 Oct 10	@ Buf LV Cin @ GB Den	W L L W	\$ \$ \$ \$ \$	5 6 5 7 7	4 1 5 1 2 3 6 1 4 3	0 0 0 0	0.0 0.0 0.0 0.0 0.0	0 0 0 0	0 2 1 0	0	0	0	0	0 0	0 0 0 0	0 0 0 0
Oct 6 Oct 13 Oct 28 Nov 3 Nov 10	Cin Bal @ LAC Mia Ind LAR	W L W W W	\$ \$ \$ \$ \$	4 5 5 4 8	1 3 4 1 3 2 3 1 4 4 4 4	0.0 0.0 0.0 0.0 0.0	0.0 0.0 0.0 0.0 0.0 0.0	0 0 0 0 0	0 0 0 0 0	0 0 0 0 0	0 0 0 0 0	0 (0 0 0 0 0 0 0 0 0 0 0 0 0 0 0 0 0 0 0 0	0 0 0 0 0	0 0 0 0 0 0 0 0 0 0 0 0	Sept 12 Sept 19 Sept 26 Oct 3 Oct 10 Oct 17	@ Buf LV Cin @ GB Den Sea	W L L W W	\$ \$ \$ \$ \$ \$	5 6 5 7 7 3	4 1 5 1 2 3	0 0 0 0 0	0.0 0.0 0.0 0.0 0.0 0.0	0 0 0 0 0	0 2 1 0 0	0	0	0	0	0 0	0 0 0 0 0	0 0 0 0 0
Oct 6 Oct 13 Oct 28 Nov 3 Nov 10 Nov 14	Cin Bal @ LAC Mia Ind LAR @ Cle	W L W W W W	\$ \$ \$ \$ \$ \$	4 5 5 4 8 8	1 3 4 1 3 3 1 4 4 4 4 3 0	0.0 0.0 0.0 0.0 0.0 0.0	0.0 0.0 0.0 0.0 0.0 0.0 0.0	0 0 0 0 0	0 0 0 0 0 1	0 0 0 0 0	0 0 0 0 0 0	0 (0 0 (1 0 (0 0 (1 0 (1	0 0 0 0 0 0 0 0 0 0 0 0 0 0 0 0 0 0 0 0	0 0 0 0 0 0	0 0 0 0 0 0 0 0 0 0 0 0 0 0	Sept 12 Sept 19 Sept 26 Oct 3 Oct 10 Oct 17 Oct 31	@ Buf LV Cin @ GB Den Sea @ Cle	W L L W W	S S S S S S S	5 6 5 7 7	4 1 5 1 2 3 6 1 4 3	0 0 0 0 0	0.0 0.0 0.0 0.0 0.0 0.0 0.0	0 0 0 0 0	0 2 1 0 0 0	0 0 1 0 0 0	0	0	0	0 0	0 0 0 0 0	0 0 0 0 0 0
Oct 6 Oct 13 Oct 28 Nov 3 Nov 10 Nov 14 Nov 24	Cin Bal @ LAC Mia Ind LAR @ Cle @ Cin	W L W W W W L	S S S S S S S S	4 5 5 4 8 8 3 5	1 3 4 1 3 2 3 1 4 4 4 4 3 0 3 2 2	0.0 0.0 0.0 0.0 0.0 0.0	0.0 0.0 0.0 0.0 0.0 0.0 0.0 0.0	0 0 0 0 0 0	0 0 0 0 0 1 0	0 0 0 0 0 0	0 0 0 0 0 0	0 (0 0 (1 0 (0 0 (1 0 (0 0 (0	0 0 0 0 0 0 0 0 0 0 0 0 0 0 0	0 0 0 0 0 0	0 0 0 0 0 0 0 0 0 0 0 0 0 0 0 0	Sept 12 Sept 19 Sept 26 Oct 3 Oct 10 Oct 17 Oct 31 Nov 8	@ Buf LV Cin @ GB Den Sea @ Cle Chi	W L L W W W	\$ \$ \$ \$ \$ \$ \$	5 6 5 7 7 3 5 4	4 1 5 1 2 3 6 1 4 3	0 0 0 0 0	0.0 0.0 0.0 0.0 0.0 0.0	0 0 0 0 0 0	0 2 1 0 0 0 0	0	0	0	0	0 0	0 0 0 0 0	0 0 0 0 0 0
Oct 6 Oct 13 Oct 28 Nov 3 Nov 10 Nov 14 Nov 24 Dec 1	Cin Bal @ LAC Mia Ind LAR @ Cle @ Cin Cle	W L W W W L W	\$ \$ \$ \$ \$ \$ \$ \$ \$ \$ \$	4 5 5 4 8 8 3 5 6	1 3 4 1 3 2 3 1 4 4 4 4 4 3 0 3 3 2 4 2 2	0.0 0.0 0.0 0.0 0.0 0.0 0.0	0.0 0.0 0.0 0.0 0.0 0.0 0.0 0.0	0 0 0 0 0 0 0	0 0 0 0 0 1	0 0 0 0 0 0	0 0 0 0 0 0 0 0	0 (0 0 (1 0 (0 0 (1 0 (0 0 (0 0 (0	0 0 0 0 0 0 0 0 0 0 0 0 0 0 0 0 0 0 0 0	0 0 0 0 0 0 0	0 0 0 0 0 0 0 0 0 0 0 0 0 0 0 0 0 0	Sept 12 Sept 19 Sept 26 Oct 3 Oct 10 Oct 17 Oct 31 Nov 8 Nov 14	@ Buf LV Cin @ GB Den Sea @ Cle Chi Det	W L L W W	S S S S S S S S S S S	5 6 5 7 7 3	4 1 5 1 2 3 6 1 4 3 2 1 4 1 4 0 4 1	0 0 0 0 0	0.0 0.0 0.0 0.0 0.0 0.0 0.0 0.0 13.0	0 0 0 0 0 0 0	0 2 1 0 0 0 0 0	0 0 1 0 0 0	0	0	0	0 0	0 0 0 0 0	0 0 0 0 0 0 0
Oct 6 Oct 13 Oct 28 Nov 3 Nov 10 Nov 14 Nov 24 Dec 1 Dec 8	Cin Bal @ LAC Mia Ind LAR @ Cle @ Cin Cle @ Ari	W L W W W L W W	S S S S S S S S S S S S S S S S S S S	4 5 5 4 8 8 3 5 6 7	1 3 4 1 3 2 3 1 4 4 4 4 4 3 0 3 2 2 4 2 2 6 1	0.0 0.0 0.0 0.0 0.0 0.0 0.0	0.0 0.0 0.0 0.0 0.0 0.0 0.0 0.0 0.0	0 0 0 0 0 0 0	0 0 0 0 0 1 0 0 0	0 0 0 0 0 0 0	0 0 0 0 0 0 0	0 (0 0 (1 0 (0 0 (1 0 (0 0 (0 0 (0 0 (0	0 0 0 0 0 0 0 0 0 0 0 0 0 0	0	0 0 0 0 0 0 0 0 0 0 0 0 0 0 0 0 0 0 0	Sept 12 Sept 19 Sept 26 Oct 3 Oct 10 Oct 17 Oct 31 Nov 8 Nov 14 Nov 21	@ Buf LV Cin @ GB Den Sea @ Cle Chi Det @ LAC	W L L W W W T L	S S S S S S S S S S S S S S S S S S S	5 6 5 7 7 3 5 4 5	4 1 5 1 2 3 6 1 4 3 2 1 4 1 4 0 4 1 3 1	0 0 0 0 0 0 0 0	0.0 0.0 0.0 0.0 0.0 0.0 0.0 0.0 13.0	0 0 0 0 0 0 0 0	0 2 1 0 0 0 0	0 0 1 0 0 0	0	0	0	0 0	0 0 0 0 0 0 0	0 0 0 0 0 0 0
Oct 6 Oct 13 Oct 28 Nov 3 Nov 10 Nov 14 Nov 24 Dec 1 Dec 8 Dec 15	Cin Bal @ LAC Mia Ind LAR @ Cle @ Cin Cle @ Ari Buf	W L W W W W W L	s s s s s s s s s s s s	4 5 5 4 8 8 3 5 6 7	1 3 4 1 3 2 3 1 4 4 4 4 4 3 0 3 2 4 2 2 6 1 1 0 1	0.0 0.0 0.0 0.0 0.0 0.0 0.0 0.0	0.0 0.0 0.0 0.0 0.0 0.0 0.0 0.0 0.0 0.0	0 0 0 0 0 0 0 0	0 0 0 0 0 1 0 0 0	0 0 0 0 0 0 0	0 0 0 0 0 0 0 0	0 (0 0 (1 0 (0 0 (1 0 (0 0 (0 0 (0 0 (0	0 0 0 0 0 0 0 0 0 0 0 0 0 0 0 0 0 0 0 0	0	0 0 0 0 0 0 0 0 0 0 0 0 0 0 0 0 0 0 0	Sept 12 Sept 19 Sept 26 Oct 3 Oct 10 Oct 17 Oct 31 Nov 8 Nov 14 Nov 21 Nov 28	@ Buf LV Cin @ GB Den Sea @ Cle Chi Det @ LAC @ Cin	W L L W W W T L	S S S S S S S S S S S S S S S S S S S	5 6 5 7 7 3 5 4 5	4 1 5 1 2 3 6 1 4 3 2 1 4 1 4 0 4 1 3 1 5 1	0 0 0 0 0	0.0 0.0 0.0 0.0 0.0 0.0 0.0 13.0 0.0	0 0 0 0 0 0 0 0 0 2 0	0 2 1 0 0 0 0 0 0 2 0	0 0 1 0 0 0	0	0	0	0 0	0 0 0 0 0 0 0 0	0 0 0 0 0 0 0 0
Oct 6 Oct 13 Oct 28 Nov 3 Nov 10 Nov 14 Nov 24 Dec 1 Dec 8 Dec 15 Dec 22	Cin Bal @ LAC Mia Ind LAR @ Cle @ Cin Cle @ Ari Buf @ NYA	W L W W W L L L	\$ \$ \$ \$ \$ \$ \$ \$ \$ \$ \$ \$ \$ \$ \$	4 5 5 4 8 8 3 5 6 7 11 4	1 3 4 1 3 2 3 1 4 4 4 4 4 4 3 0 3 3 2 4 2 2 6 1 1 0 1 1 3 3	0.0 0.0 0.0 0.0 0.0 0.0 0.0 0.0	0.0 0.0 0.0 0.0 0.0 0.0 0.0 0.0 0.0 0.0	0 0 0 0 0 0 0 0	0 0 0 0 0 1 0 0 0 1 0	0 0 0 0 0 0 0 0	0	0 (0 0 (1 0 (0 0 (1 0 (0 0 (0 0 (0 0 (0		0 0 0	0 0 0 0 0 0 0 0 0 0 0 0 0 0 0 0 0 0 0	Sept 12 Sept 19 Sept 26 Oct 3 Oct 10 Oct 17 Oct 31 Nov 8 Nov 14 Nov 21 Nov 28 Dec 5	@ Buf LV Cin @ GB Den Sea @ Cle Chi Det @ LAC @ Cin Bal	W L L W W W T L L	5 5 5 5 5 5 5 5 5 5 5 5	5 6 5 7 7 3 5 4 5 4 6 4	4 1 5 1 2 3 6 1 4 3 2 1 4 1 4 0 4 1 3 1	0 0 0 0 0 0 0 0	0.0 0.0 0.0 0.0 0.0 0.0 0.0 13.0 0.0 0.0	0 0 0 0 0 0 0 0 0 2 0 0	0 2 1 0 0 0 0 0 2 0 1	0 0 1 0 0 0	0	0	0	0 0	0 0 0 0 0 0 0 0 0	0 0 0 0 0 0 0 0
Oct 6 Oct 13 Oct 28 Nov 3 Nov 10 Nov 14 Nov 24 Dec 1 Dec 8 Dec 15 Dec 22 Dec 29	Cin Bal @ LAC Mia Ind LAR @ Cle @ Cin Cle @ Ari Buf	W L W W W L L L L	S S S S S S S S S S S S S S S S S S S	4 5 4 8 8 3 5 6 7 11 4 7	1 3 4 1 3 2 3 1 4 4 4 4 3 3 2 2 6 1 1 1 1 3 5 2 2	0.0 0.0 0.0 0.0 0.0 0.0 0.0 0.0 0.0	0.0 0.0 0.0 0.0 0.0 0.0 0.0 0.0 0.0 0.0	0 0 0 0 0 0 0 0 0	0 0 0 0 0 1 0 0 0 1 0	0 0 0 0 0 0 0 0 0	0	0 (0 (0 (0 (0 (0 (0 (0 (0 (0 (0 (0 (0 (0		0 0 0 0	0 0 0 0 0 0 0 0 0 0 0 0 0 0 0 0 0 0 0	Sept 12 Sept 19 Sept 26 Oct 3 Oct 10 Oct 17 Oct 31 Nov 8 Nov 14 Nov 21 Nov 28	@ Buf LV Cin @ GB Den Sea @ Cle Chi Det @ LAC @ Cin	W L L W W W T L L	S S S S S S S S S S S S S S S S S S S	5 6 5 7 7 3 5 4 5 4 6	4 1 5 1 2 3 6 1 4 3 2 1 4 1 4 0 4 1 3 1 5 1	0 0 0 0 0 0 0 0 0	0.0 0.0 0.0 0.0 0.0 0.0 0.0 13.0 0.0	0 0 0 0 0 0 0 0 0 2 0	0 2 1 0 0 0 0 0 0 2 0	0 0 1 0 0 0	0	0	0	0 0	0 0 0 0 0 0 0 0	0 0 0 0 0 0 0 0
Oct 6 Oct 13 Oct 28 Nov 3 Nov 10 Nov 14 Nov 24 Dec 1 Dec 8 Dec 15 Dec 22	Cin Bal @ LAC Mia Ind LAR @ Cle @ Cin Cle @ Ari Buf @ NYA	W L W W W L L L L	S S S S S S S S S S S S S S S S S S S	4 5 4 8 8 3 5 6 7 11 4 7	1 3 4 1 3 2 3 1 4 4 4 4 4 4 3 0 3 3 2 4 2 2 6 1 1 0 1 1 3 3	0.0 0.0 0.0 0.0 0.0 0.0 0.0 0.0 0.0	0.0 0.0 0.0 0.0 0.0 0.0 0.0 0.0 0.0 0.0	0 0 0 0 0 0 0 0	0 0 0 0 0 1 0 0 0 1 0	0 0 0 0 0 0 0 0	0	0 (0 0 (1 0 (0 0 (1 0 (0 0 (0 0 (0 0 (0		0 0 0	0 0 0 0 0 0 0 0 0 0 0 0 0 0 0 0 0 0 0	Sept 12 Sept 19 Sept 26 Oct 3 Oct 10 Oct 17 Oct 31 Nov 8 Nov 14 Nov 21 Nov 28 Dec 5	@ Buf LV Cin @ GB Den Sea @ Cle Chi Det @ LAC @ Cin Bal @ Min Ten	W L L W W W T L L	555555555555555555555555555555555555555	5 6 5 7 7 3 5 4 5 4 6 4	4 1 1 5 1 2 3 6 1 4 3 2 1 4 1 4 0 4 1 3 1 5 1 3 1 4 1 7 3 3	0 0 0 0 0 0 0 0 0 1 0 0	0.0 0.0 0.0 0.0 0.0 0.0 0.0 13.0 0.0 0.0 0.0	0 0 0 0 0 0 0 0 0 2 0 0	0 2 1 0 0 0 0 0 0 2 0 1 0 0 2	0 0 1 0 0 0	0	0	0	0 0	0 0 0 0 0 0 0 0 0	0 0 0 0 0 0 0 0 0
Oct 6 Oct 13 Oct 28 Nov 3 Nov 10 Nov 14 Nov 24 Dec 1 Dec 8 Dec 15 Dec 22 Dec 29	Cin Bal @ LAC Mia Ind LAR @ Cle @ Cin Cle @ Ari Buf @ NYA	W L W W W L L L L	S S S S S S S S S S S S S S S S S S S	4 5 4 8 8 3 5 6 7 11 4 7	1 3 4 1 3 2 3 1 4 4 4 4 3 3 2 2 6 1 1 1 1 3 5 2 2	0.0 0.0 0.0 0.0 0.0 0.0 0.0 0.0 0.0	0.0 0.0 0.0 0.0 0.0 0.0 0.0 0.0 0.0 0.0	0 0 0 0 0 0 0 0 0	0 0 0 0 0 1 0 0 0 1 0	0 0 0 0 0 0 0 0 0	0	0 (0 (0 (0 (0 (0 (0 (0 (0 (0 (0 (0 (0 (0		0 0 0 0	0 0 0 0 0 0 0 0 0 0 0 0 0 0 0 0 0 0 0	Sept 12 Sept 19 Sept 26 Oct 3 Oct 10 Oct 17 Oct 31 Nov 8 Nov 14 Nov 21 Nov 28 Dec 5 Dec 9	@ Buf LV Cin @ GB Den Sea @ Cle Chi Det @ LAC @ Cin Bal @ Min Ten @ KC	W L L W W W W T L W L	555555555555555555555555555555555555555	5 6 5 7 7 3 5 4 5 4 6 4 5 10 5 5	4 1 5 1 2 3 6 1 4 3 2 1 4 1 4 0 4 1 3 1 5 1	0 0 0 0 0 0 0 0 0 1 0 0 0	0.0 0.0 0.0 0.0 0.0 0.0 0.0 13.0 0.0 0.0	0 0 0 0 0 0 0 0 0 2 0 0	0 2 1 0 0 0 0 0 0 0 2 0 1	0 0 1 0 0 0 0 0 0 0 0	0	0	0 0 1 0 0 0 0 0 0 0 0 0 0	0 0	0 0 0 0 0 0 0 0 0	0 0 0 0 0 0 0 0
Oct 6 Oct 13 Oct 28 Nov 3 Nov 10 Nov 14 Nov 24 Dec 1 Dec 8 Dec 15 Dec 22 Dec 29	Cin Bal @ LAC Mia Ind LAR @ Cle @ Cin Cle @ Ari Buf @ NYA	W L W W W L L L L	S S S S S S S S S S S S S S S S S S S	4 5 4 8 8 3 5 6 7 11 4 7	1 3 4 1 3 2 3 1 4 4 4 4 3 3 2 2 6 1 1 1 1 3 5 2 2	0.0 0.0 0.0 0.0 0.0 0.0 0.0 0.0 0.0	0.0 0.0 0.0 0.0 0.0 0.0 0.0 0.0 0.0 0.0	0 0 0 0 0 0 0 0 0	0 0 0 0 0 1 0 0 0 1 0	0 0 0 0 0 0 0 0 0	0	0 (0 (0 (0 (0 (0 (0 (0 (0 (0 (0 (0 (0 (0		0 0 0 0	0 0 0 0 0 0 0 0 0 0 0 0 0 0 0 0 0 0 0	Sept 12 Sept 19 Sept 26 Oct 3 Oct 10 Oct 17 Oct 31 Nov 8 Nov 14 Nov 21 Nov 28 Dec 5 Dec 9 Dec 19	@ Buf LV Cin @ GB Den Sea @ Cle Chi Det @ LAC @ Cin Bal @ Min Ten	W L L W W W T L W L W	555555555555555555555555555555555555555	5 6 5 7 7 3 5 4 5 4 6 4 5 10	4 1 1 5 1 1 2 3 3 6 1 4 3 2 1 4 4 0 4 1 1 3 1 1 7 3 2 3 1 1 4 4 1	0 0 0 0 0 0 0 0 1 0 0 0 0	0.0 0.0 0.0 0.0 0.0 0.0 0.0 13.0 0.0 0.0 0.0	0 0 0 0 0 0 0 0 0 2 0 0	0 2 1 0 0 0 0 0 0 2 0 1 0 0 2	0 0 1 0 0 0 0 0 0 0 0 0	0	0 0 0 0 0 0 0 0 0 0	0 0 1 0 0 0 0 0 0 0 0 0 0 0 0 0	0 0 0 0 0 0 0 0 0 0 0 0 0 0 0 0 0 0 0 0	0 0 0 0 0 0 0 0 0 0	0 0 0 0 0 0 0 0 0
Oct 6 Oct 13 Oct 28 Nov 3 Nov 10 Nov 14 Nov 24 Dec 1 Dec 8 Dec 15 Dec 22 Dec 29	Cin Bal @ LAC Mia Ind LAR @ Cle @ Cin Cle @ Ari Buf @ NYA	W L W W W L L L L	S S S S S S S S S S S S S S S S S S S	4 5 4 8 8 3 5 6 7 11 4 7	1 3 4 1 3 2 3 1 4 4 4 4 3 3 2 2 6 1 1 1 1 3 5 2 2	0.0 0.0 0.0 0.0 0.0 0.0 0.0 0.0 0.0	0.0 0.0 0.0 0.0 0.0 0.0 0.0 0.0 0.0 0.0	0 0 0 0 0 0 0 0 0	0 0 0 0 0 1 0 0 0 1 0	0 0 0 0 0 0 0 0 0	0	0 (0 (0 (0 (0 (0 (0 (0 (0 (0 (0 (0 (0 (0		0 0 0 0	0 0 0 0 0 0 0 0 0 0 0 0 0 0 0 0 0 0 0	Sept 12 Sept 19 Sept 26 Oct 3 Oct 10 Oct 17 Oct 31 Nov 8 Nov 14 Nov 21 Nov 28 Dec 5 Dec 9 Dec 19 Dec 26	@ Buf LV Cin @ GB Den Sea @ Cle Chi Det @ LAC @ Cin Bal @ Min Ten @ KC	W L L W W W W T L W L	555555555555555555555555555555555555555	5 6 5 7 7 3 5 4 5 4 6 4 5 10 5 5	4 1 5 1 2 3 6 1 4 3 2 1 4 1 1 5 1 1 3 1 1 7 3 2 3 3	0 0 0 0 0 0 0 0 0 0 0 0 0 0 0 0 0 0 0	0.0 0.0 0.0 0.0 0.0 0.0 0.0 13.0 0.0 0.0 0.0	0 0 0 0 0 0 0 0 0 2 0 0 0	0 2 1 0 0 0 0 0 0 2 0 1 0 0 0 0 0	0 0 1 0 0 0 0 0 0 0 0 0 0	0 0 15 0 0 0 0 0 0 0 0	0 0 0 0 0 0 0 0 0 0 0	0 0 1 0 0 0 0 0 0 0 0 0 0 0 0 0 0	0 0 0 0 0 0 0 0 0 0 0 0 0 0 0 0 0 0 0 0	0 0 0 0 0 0 0 0 0 0	0 0 0 0 0 0 0 0 0 0
Oct 6 Oct 13 Oct 28 Nov 3 Nov 10 Nov 14 Nov 24 Dec 1 Dec 8 Dec 15 Dec 22 Dec 29	Cin Bal @ LAC Mia Ind LAR @ Cle @ Cin Cle @ Ari Buf @ NYA	W L W W W L L L L	S S S S S S S S S S S S S S S S S S S	4 5 4 8 8 3 5 6 7 11 4 7	1 3 4 1 3 2 3 1 4 4 4 4 3 3 2 2 6 1 1 1 1 3 5 2 2	0.0 0.0 0.0 0.0 0.0 0.0 0.0 0.0 0.0	0.0 0.0 0.0 0.0 0.0 0.0 0.0 0.0 0.0 0.0	0 0 0 0 0 0 0 0 0	0 0 0 0 0 1 0 0 0 1 0	0 0 0 0 0 0 0 0 0	0	0 (0 (0 (0 (0 (0 (0 (0 (0 (0 (0 (0 (0 (0		0 0 0 0	0 0 0 0 0 0 0 0 0 0 0 0 0 0 0 0 0 0 0	Sept 12 Sept 19 Sept 26 Oct 3 Oct 10 Oct 17 Oct 31 Nov 8 Nov 14 Nov 21 Nov 28 Dec 5 Dec 9 Dec 19 Dec 26 Jam 3	@ Buf LV Cin @ GB Den Sea @ Cle Chi Det @ LAC @ Cin Bal @ Min Ten @ KC Cle @ Bal	W L L W W W T L W L W L W	555555555555555555555555555555555555555	5 6 5 7 7 3 5 4 5 4 6 4 5 10 5 5	4 1 1 5 1 1 2 3 3 6 1 4 3 2 1 4 4 0 4 1 1 3 1 1 7 3 2 3 1 1 4 4 1	0 0 0 0 0 0 0 0 0 0 0 0 0 0 0 0 0 0 0	0.0 0.0 0.0 0.0 0.0 0.0 0.0 13.0 0.0 0.0 0.0 0.0	0 0 0 0 0 0 0 0 0 0 0 0 0 0	0 2 1 0 0 0 0 0 0 2 0 1 0 0 0 0 0 0 0	0 0 1 0 0 0 0 0 0 0 0 0 0	0 0 15 0 0 0 0 0 0 0 0	0 0 0 0 0 0 0 0 0 0 0 0	0 0 1 0 0 0 0 0 0 0 0 0 0 0 0 0 0 0 0 0	0 0 0 0 0 0 0 0 0 0 0 0 0 0 0 0 0 0 0	0 0 0 0 0 0 0 0 0 0	0 0 0 0 0 0 0 0 0 0 0
Oct 6 Oct 13 Oct 28 Nov 3 Nov 10 Nov 14 Nov 24 Dec 1 Dec 8 Dec 15 Dec 22 Dec 29	Cin Bal @ LAC Mia Ind LAR @ Cle @ Cin Cle @ Ari Buf @ NYA	W L W W W L L L L	S S S S S S S S S S S S S S S S S S S	4 5 4 8 8 3 5 6 7 11 4 7	1 3 4 1 3 2 3 1 4 4 4 4 3 3 2 2 6 1 1 1 1 3 5 2 2	0.0 0.0 0.0 0.0 0.0 0.0 0.0 0.0 0.0	0.0 0.0 0.0 0.0 0.0 0.0 0.0 0.0 0.0 0.0	0 0 0 0 0 0 0 0 0	0 0 0 0 0 1 0 0 0 1 0	0 0 0 0 0 0 0 0 0	0	0 (0 (0 (0 (0 (0 (0 (0 (0 (0 (0 (0 (0 (0		0 0 0 0	0 0 0 0 0 0 0 0 0 0 0 0 0 0 0 0 0 0 0	Sept 12 Sept 19 Sept 26 Oct 3 Oct 10 Oct 17 Oct 31 Nov 8 Nov 14 Nov 21 Nov 28 Dec 5 Dec 9 Dec 19 Dec 26 Jam 3 Jan 9	@ Buf LV Cin @ GB Den Sea @ Cle Chi Det @ LAC @ Cin Bal @ Min Ten @ KC Cle @ Bal	W L L W W W T L W L W L W	555555555555555555555555555555555555555	5 6 5 7 7 3 5 4 5 4 6 4 5 10 5 5 3	4 1 1 5 1 1 2 3 3 6 1 4 3 2 1 4 4 0 4 1 1 3 1 1 7 3 2 3 1 1 4 3 0 0	0 0 0 0 0 0 0 0 0 0 0 0 0 0 0 0 0 0 0	0.0 0.0 0.0 0.0 0.0 0.0 0.0 13.0 0.0 0.0 0.0 0.0 0.0	0 0 0 0 0 0 0 0 0 0 0 0 0 0	0 2 1 0 0 0 0 0 0 0 2 0 1 0 0 0 2 0 0 0 0	0 0 1 0 0 0 0 0 0 0 0 0 0 0 0 0 0 0 0 0	0 0 15 0 0 0 0 0 0 0 0 0	0 0 0 0 0 0 0 0 0 0 0 0 0	0 0 1 0 0 0 0 0 0 0 0 0 0 0 0 0 0 0 0 0	0 0 0 0 0 0 0 0 0 0 0 0 0 0 0 0 0 0 0	0 0 0 0 0 0 0 0 0 0 0 0 0 0 0 0 0 0 0	0 0 0 0 0 0 0 0 0 0 0
Oct 6 Oct 13 Oct 28 Nov 3 Nov 10 Nov 14 Nov 24 Dec 1 Dec 8 Dec 15 Dec 22 Dec 29	Cin Bal @ LAC Mia Ind LAR @ Cle @ Cin Cle @ Ari Buf @ NYA	W L W W W L L L L	S S S S S S S S S S S S S S S S S S S	4 5 4 8 8 3 5 6 7 11 4 7	1 3 4 1 3 2 3 1 4 4 4 4 3 3 2 2 6 1 1 1 1 3 5 2 2	0.0 0.0 0.0 0.0 0.0 0.0 0.0 0.0 0.0	0.0 0.0 0.0 0.0 0.0 0.0 0.0 0.0 0.0 0.0	0 0 0 0 0 0 0 0 0	0 0 0 0 0 1 0 0 0 1 0	0 0 0 0 0 0 0 0 0	0	0 (0 (0 (0 (0 (0 (0 (0 (0 (0 (0 (0 (0 (0		0 0 0 0	0 0 0 0 0 0 0 0 0 0 0 0 0 0 0 0 0 0 0	Sept 12 Sept 19 Sept 26 Oct 3 Oct 10 Oct 17 Oct 31 Nov 8 Nov 14 Nov 21 Nov 28 Dec 5 Dec 9 Dec 19 Dec 29 Jam 3 Jan 9	@ Buf LV Cin @ GB Den Sea @ Cle Chi Det @ LAC @ Cin Bal @ Min Ten @ KC Cle @ Bal	W L L W W W T L W L W L W	555555555555555555555555555555555555555	5 6 5 7 7 3 5 4 5 4 6 4 5 10 5 5 3	4 1 1 5 1 1 2 3 3 6 1 4 3 2 1 4 4 0 4 1 1 3 1 1 7 3 2 3 1 1 4 3 0 0	0 0 0 0 0 0 0 0 0 0 0 0 0 0 0 0 0 0 0	0.0 0.0 0.0 0.0 0.0 0.0 0.0 13.0 0.0 0.0 0.0 0.0 0.0	0 0 0 0 0 0 0 0 0 0 0 0 0 0	0 2 1 0 0 0 0 0 0 0 2 0 1 0 0 0 2 0 0 0 0	0 0 1 0 0 0 0 0 0 0 0 0 0 0 0 0 0 0 0 0	0 0 15 0 0 0 0 0 0 0 0 0	0 0 0 0 0 0 0 0 0 0 0 0 0	0 0 1 0 0 0 0 0 0 0 0 0 0 0 0 0 0 0 0 0	0 0 0 0 0 0 0 0 0 0 0 0 0 0 0 0 0 0 0	0 0 0 0 0 0 0 0 0 0 0 0 0 0 0 0 0 0 0	0 0 0 0 0 0 0 0 0 0 0
Oct 6 Oct 13 Oct 28 Nov 3 Nov 10 Nov 14 Nov 24 Dec 1 Dec 8 Dec 15 Dec 22 Dec 29	Cin Bal @ LAC Mia Ind LAR @ Cle @ Cin Cle @ Ari Buf @ NYA	W L W W W L L L L	S S S S S S S S S S S S S S S S S S S	4 5 4 8 8 3 5 6 7 11 4 7	1 3 4 1 3 2 3 1 4 4 4 4 3 3 2 2 6 1 1 1 1 3 5 2 2	0.0 0.0 0.0 0.0 0.0 0.0 0.0 0.0 0.0	0.0 0.0 0.0 0.0 0.0 0.0 0.0 0.0 0.0 0.0	0 0 0 0 0 0 0 0 0	0 0 0 0 0 1 0 0 0 1 0	0 0 0 0 0 0 0 0 0	0	0 (0 (0 (0 (0 (0 (0 (0 (0 (0 (0 (0 (0 (0		0 0 0 0	0 0 0 0 0 0 0 0 0 0 0 0 0 0 0 0 0 0 0	Sept 12 Sept 19 Sept 26 Oct 3 Oct 10 Oct 17 Oct 31 Nov 8 Nov 14 Nov 21 Nov 28 Dec 5 Dec 9 Dec 19 Dec 26 Jam 3 Jan 9 Totals Playoffs	@ Buf LV Cin @ GB Den Sea @ Cle Chi Det @ LAC @ Cin Bal @ Min Ten @ KC Cle @ Bal	W L L W W W T L L W L W W 9-7-1	S S S S S S S S S S S S S S S S S S S	5 6 5 7 7 3 5 4 5 4 6 4 5 10 5 5 3 8 8 8 8 8 8 8 8 8 8 8 8 8 8 8 8 8	4 1 1 5 1 2 3 6 1 4 3 2 1 4 1 4 0 0 4 1 3 1 5 1 3 1 4 1 7 3 3 1 4 3 0 6 6 3 2 6 6 3 2 6	0 0 0 0 0 0 0 0 0 0 0 0 0 0 0 0 0 0 0	0.0 0.0 0.0 0.0 0.0 0.0 0.0 0.0 0.0 0.0	0 0 0 0 0 0 0 0 0 0 0 0 0 0 0 0 0 0 0	0 2 1 0 0 0 0 0 0 0 0 2 0 0 0 0 0 0 0 0	0 0 1 0 0 0 0 0 0 0 0 0 0 0 0 0 0 0 0 0	0 0 15 0 0 0 0 0 0 0 0 0 0 0 0 0 0 0 0 0	0 0 0 0 0 0 0 0 0 0 0 0 0 0 0 0 0 0 0	0 0 1 0 0 0 0 0 0 0 0 0 0 0 0 0 0 0 0 0	0 0 0 0 0 0 0 0 0 0 0 0 0 0 0 0 0 0 0	0 0 0 0 0 0 0 0 0 0 0 0 0 0 0 0 0 0 0	0 0 0 0 0 0 0 0 0 0 0 0 0 0 0 0 0 0 0
Oct 6 Oct 13 Oct 28 Nov 3 Nov 10 Nov 14 Nov 24 Dec 1 Dec 8 Dec 15 Dec 22 Dec 29	Cin Bal @ LAC Mia Ind LAR @ Cle @ Cin Cle @ Ari Buf @ NYA	W L W W W L L L L	S S S S S S S S S S S S S S S S S S S	4 5 4 8 8 3 5 6 7 11 4 7	1 3 4 1 3 2 3 1 4 4 4 4 3 3 2 2 6 1 1 1 1 3 5 2 2	0.0 0.0 0.0 0.0 0.0 0.0 0.0 0.0 0.0	0.0 0.0 0.0 0.0 0.0 0.0 0.0 0.0 0.0 0.0	0 0 0 0 0 0 0 0 0	0 0 0 0 0 1 0 0 0 1 0	0 0 0 0 0 0 0 0 0	0	0 (0 (0 (0 (0 (0 (0 (0 (0 (0 (0 (0 (0 (0		0 0 0 0	0 0 0 0 0 0 0 0 0 0 0 0 0 0 0 0 0 0 0	Sept 12 Sept 19 Sept 26 Oct 3 Oct 10 Oct 17 Oct 31 Nov 8 Nov 14 Nov 21 Nov 25 Dec 9 Dec 19 Dec 26 Jam 3 Jan 9 Totals Playoffs Jan 16	@ Buf LV Cin @ GB Den Sea @ Cle Chi Det @ LAC @ Cin Bal @ Min Ten @ KC Cle @ Bal	W L L W W W T L L W L W W 9-7-1	S S S S S S S S S S S S S S S S S S S	5 6 5 7 7 3 5 4 5 4 6 4 5 5 10 5 5 3 8 8 8 8 8 8 8 8 8 8 8 8 8 8 8 8 8	4 1 1 2 3 6 1 1 4 3 2 1 4 1 1 5 1 1 3 1 1 7 3 2 3 1 1 4 3 0 63 26 6 0	0 0 0 0 0 0 0 0 0 0 0 0 0 0 0 0 0 0 0	0.0 0.0 0.0 0.0 0.0 0.0 0.0 0.0 0.0 0.0	0 0 0 0 0 0 0 0 0 0 0 0 0 0 0 0 0 0 0	0 2 1 0 0 0 0 0 0 2 0 0 1 0 0 0 2 0 0 0 0	0 0 1 0 0 0 0 0 0 0 0 0 0 0 0 0 0 0 0 0	0 0 15 0 0 0 0 0 0 0 0 0 0 0 0 0 0 0 0 0	0 0 0 0 0 0 0 0 0 0 0 0 0 0 0 0 0 0 0	0 0 1 0 0 0 0 0 0 0 0 0 0 0 0 0 0 0 0 0	0 0 0 0 0 0 0 0 0 0 0 0 0 0 0 0 0 0 0	0 0 0 0 0 0 0 0 0 0 0 0 0 0 0 0 0 0 0	0 0 0 0 0 0 0 0 0 0 0 0 0 0 0 0 0 0 0

TERRELL EDMUNDS' GAME-BY-GAME CO 2022 Pittsburgh Steelers															10	NT.																						
2022 Pitts	sburgh S	Steele	rs																ī	2023 Ter	nessee 1	Titans	6															
		W/L		Tot S	iolo A	sst	Sk	- Yds	QBP	TFL	Int-	Yds -	TD F	D F	FF	R - Y	ds S	βpT	-	Date	Орр	W/L	P/S	Tot S	olo A	sst	Sk	- Yds	QBP	TFL	Int-	Yds	-TD	PD	FF	FR - \	Yds (SpT
	@ Cin	W	S	6	5	1	0.0	0.0	1	0	0	0	0	0	0	0	0	0	-	Oct 29	Atl	W	р	1	1	0	0.0	0.0	0	0	0	0	0	0	0	0	0	1
	NE	L	S	4	3	1	0.0	0.0	0	0	0	0	0	1	0	0	0	0	-	Nov 2	@ Pit	L	S	4	4	0	0.0	0.0	0	0	0	0	0	0	0	0	0	0
Sept 22	@ Cle	L	S	2	1	1	0.0	0.0	0	0	0	0	0	0	0	0	0	0	-	Nov 12	@ TB	L	р	0	0	0	0.0	0.0	1	0	0	0	0	0	0	0	0	0
Oct 2	NYJ	L	S	1	0	1	0.0	0.0	0	0	0	0	0	0	0	0	0	0	-	Nov 19	@ Jax	L	p	4	3	1	1.0	1.0	1	1	0	0	0	0	0	0	0	1
Oct 16	TB	W	S	10	6	4	0.0	0.0	0	1	0	0	0	0	0	0	0	0	-	Nov 26	Car	W	IA															
Oct 23	@ Mia	L	S	5	2	3	0.0	0.0	0	0	0	0	0	2	0	0	0	0	-	Dec 3	Ind	L	IA															
Oct 30	@ Phi	L	S	4	2	2	0.0	0.0	0	0	0	0	0	0	0	0	0	0	-	Dec 11	@ Mia	W	р	0	0	0	0.0	0.0	0	0	0	0	0	0	0	0	0	0
	NO	W	S	2	0	2	0.0	0.0	0	0	0	0	0	0	0	0	0	0	-	Dec 17	Hou	L	p	1	1	0	1.0	10.0	1	1	0	0	0	0	0	0	0	1
Nov 20	Cin	L	S	2	2	0	0.0	0.0	0	0	0	0	0	0	0	0	0	0	-	Dec 24	Sea	L	p	1	0	1	0.5	0.0	2	0	0	0	0	1	0	0	0	0
Nov 28	@ Ind	W	S	6	4	2	1.0	7.0	1	1	0	0	0	0	0	0	0	0	-	Dec 31	@Hou																	
Dec 4	@ Atl	W	S	4	2	2	0.0	0.0	1	0	0	0	0	0	0	0	0	0	-	Jan 6/7	Jax																	
Dec 11	Bal	L	S	9	3	6	0.0	0.0	0	0	0	0	0	0	0	0	0	0	-	Totals		3-6	7/1	11	9	2	2.5	11.0	5	2	0	0	0	1	0	0	0	3
Dec 18	@ Car	W	S	4	4	0	0.0	0.0	1	0	0	0	0	0	0	0	0	0	-																			
Jan 1	@ Bal	W	S	6	4	2	0.0	0.0	0	0	0	0	0	1	0	0	0	0	-																			
Jan 7	Cle	W	S	5	3	2	1.0	11.0	1	1	0	0	0	1	0	0	0	0	-																			
Totals		8-7	15/15	70	41	29	2.0	18.0	5	3	0	0	0	5	0	0	0	0																				
2023 Phil	adalahid	. Eagl	00																																			
	Opp		P/S	Tot S	iolo A	leet	Sk	- Yds	QBP	TFL	Int.	Vde .	ים ד	ם חי	FF	R.Y	ds S	nT.	1																			
	@ NE	W	D	3	2	1	0.0	0.0	0	0	0	0	0	0	0	0	0	0	-																			
	Min	W	D	6	5	1	0.0	0.0	0	0	0	0	0	0	1	0	0	0	-																			
Sept 25	@ TB	W	D	2	2	0	0.0	0.0	0	0	0	0	0	0	0	0	0	0	-																			
Oct 1	Was	W	S	2	0	2	0.0	0.0	0	0	0	0	0	0	0	0	0	1																				
Oct 8	@ LAR		D	0	0	0	0.0	0.0	0	0	0	0	0	0	0	0	0	0	-																			
Oct 15	@ NYJ	Ľ	S	4	2	2	0.0	0.0	0	0	0	0	0	0	0	0	0	0																				
	Mia	W	S	9	8	1	0.0	0.0	0	0	0	0	0	0	0	0	0	0																				
Totals	iviiu		7/3	26	19	7	0.0	0.0	0	0	0	0	0	0	-	0	0	1	-																			
. 5.310		• •	.70			•	5.0	3.0	٠	٠	•	٠	•	•	•	•	•	•																				

				T	ERR	ELL	EDN	ΛUN	DS'	NFL	STA	TIST	rics	;					
REGU	LAR SEASON			TAC	KLES						INT	ERCE	PTIOI	NS		FUN	/IBLE	S	
Year	Team	GP	GS	Tot	Solo	Asst	Sk	Yds	QBP	TFL	No	Yds	Lg	TD	PD	FF	FR	Yds	SpT
2018	Pittsburgh	16	15	73	52	21	1.0	9.0	4	1	1	35	35	0	4	0	1	0	5
2019	Pittsburgh	16	16	105	71	34	0.0	0.0	2	2	0	0	0	0	3	0	0	0	0
2020	Pittsburgh	15	12	68	46	22	1.0	11.0	6	1	2	11	7	0	8	0	0	0	0
2021	Pittsburgh	17	17	89	63	26	1.0	13.0	2	8	2	15	15	0	6	0	0	0	0
2022	Pittsburgh	15	15	70	41	29	2.0	18.0	5	3	0	0	0	0	5	0	0	0	0
2023	Philadelphia	7	3	26	19	7	0.0	0.0	0	0	0	0	0	0	0	1	0	0	0
2023	Tennessee	7	1	11	9	2	2.5	11.0	5	2	0	0	0	0	1	0	0	0	3
NFL T	otals	93	79	442	301	141	7.5	62.0	24	17	5	61	35	0	27	1	1	0	8
																-			
PLAY	OFFS			TAC	KLES						INT	ERCE	PTIO	NS		FUN	/IBLE	S	
<u>Year</u>	Team	GP	GS	Tot	Solo	Asst	Sk	Yds	QBP	TFL	No	Yds	Lg	TD	PD	FF	FR	Yds	SpT
2020	Pittsburgh	1	1	6	3	3	0.0	0.0	0	1	0	0	0	0	1	0	0	0	0
2021	Pittsburgh	1	1	6	6	0	0.0	0.0	0	0	0	0	0	0	0	0	0	0	0
NFL T	otals	2	2	12	9	3	0.0	0.0	0	1	0	0	0	0	1	0	0	0	0

Single-Game Highs

Tackles - 11 (Twice, last vs. Buffalo 12/15/19)

Interceptions - 2 at Jacksonville (11/22/20)

Passes Defensed - 3 at Baltimore (1/9/22)

Sacks - 1 (Seven times, last vs. Houston 12/17/23)

Forced Fumbles - 1 vs. Minnesota (9/14/23) Fumble Recoveries - 1 vs. Baltimore (9/30/18)

Special Teams Tackles - 2 vs. Washington (10/1/23)

Playoff Single-Game Highs

Tackles - 6 (Twice, last at Kansas City 1/16/22) Passes Defensed - 1 vs. Cleveland (1/10/21)



6 NICK **FOLK**

KICKER • 6'1" • 225 LBS • COLLEGE: ARIZONA

ACQUIRED: TRADE (NE) - 2023 •NFL EXPERIENCE (NFL/TITANS): 16/1

HOMETOWN: SHERMAN OAKS, CALIF.

GAMES PLAYED/GAMES STARTED: 226/0 (PLAYOFFS: 6/0)



Pro Bowl: 2007

PRO: The Titans acquired Nick Folk prior to the start of the 2023 regular season to add stability and veteran experience to the kicking game. Prior to arriving in Tennessee, the 6-foot-1-inch, 225-pounder appeared in 211 games over 15 seasons with the Dallas Cowboys (2007-09), N.Y. Jets (2010-16), Tampa Bay Buccaneers (2017) and New England Patriots (2019-22). The University of Arizona product became the 35th NFL player to reach 300 career field goals and he holds the NFL record with 64 consecutive regular season field goals made under 50 yards.

CAREER HIGHLIGHTS:

- Enters the 2023 season tied with Eddie Money for 23rd in NFL history with 353 career field goals and ranks fifth among active kickers.
- Is one of six NFL players to have at least five seasons with 30 field goals.
- Enters the 2023 season with a streak to 60 straight field goals made under 40 yards. The NFL record for most consecutive field goals made under 40 yards is 70 by Baltimore's Justin Tucker (2016-20).
- Holds the NFL record with 64 consecutive regular season field goals made under 50 yards.

TITANS TIDBITS:

- Folk is a dual citizen of both the United States and Germany.
- Folk's mother is a direct descendant of William Bradford, an original Mayflower passenger and governor of Plymouth Colony.
- The Children's Tumor Foundation has a special place in Folk's heart. His cousin, Blake, has neurofibromatosis (NF), a genetic disorder that causes tumors to grow on nerves throughout the body. The term NF represents three distinct disorders: NF1, NF2 and schwannomatosis. For Blake, his NF impacts him most where his optic nerves cross in his brain. He currently has five brain tumors. Though NF affects over 2.5 million people worldwide, it is still relatively unknown in the general public. The Children's Tumor Foundation's MAKE NF VISIBLE campaign brings awareness and inclusion to all NF patients. Those with visible signs of NF struggle to be seen as more than just their NF, while patients whose NF is invisible struggle to make others understand. MAKE NF VISIBLE is about seeing NF, and seeing the person living with it. Learn more at makenfvisible.org.

CAREER TRANSACTIONS:

- The Sherman Oaks, Calif., native was originally selected by the Dallas Cowboys in the sixth round (178th overall) of the 2007 NFL Draft.
- · Waived by the Cowboys on Dec. 22, 2009.
- Signed by the N.Y.Jets as a free agent on Feb. 23, 2010.
- Released by the Jets on Feb. 24, 2017.
- Signed by the Tampa Bay Buccaneers as a free agent on March 20, 2017.
- Released by the Buccaneers on Feb. 22, 2018.
- Signed by the New England Patriots as a free agent on Oct. 30, 2019.
- Released by the Patriots on Nov. 29, 2019 and re-signed by the team on Dec. 7, 2019.
- Released by the Patriots on Sept. 5, 2020 and signed to the team's practice squad a day later.
- Activated from the practice squad to the active roster standard elevation on Sept. 12, 2020.
- Signed by the Patriots to their active roster from the practice squad on Sept. 16, 2020.
- Released by the Patriots on Aug. 31, 2021 and signed to the team's practice squad a day later.
- Activated from the practice squad to the active roster standard elevation

on Sept. 11, 2021.

- Activated from the practice squad to the active roster standard elevation on Sept. 18, 2021.
- Signed by the Patriots to their active roster from the practice squad on Sept. 21, 2021.
- Traded by the Patriots to the Titans on Aug. 29, 2023 in exchange for a 2025 seventh-round pick.

SEASON RECAPS:

2023 (15/0 - Tennessee): Ranks seventh in the AFC among kickers with 108 points. Has made 78 consecutive field goals on attempts from less than 40 yards which is a new NFL record for the most consecutive field goals made under 40 yards. Named AFC Special Teams Player of the Week after nailing the game-winning field goal against the L.A. Chargers (9/17/23).

- At New Orleans (9/10), made his Titans debut and connected on all five of his field goals (50, 27, 31, 45, 29) which tied his career-high mark. Gave the Titans an early 3-0 lead with a 50-yard field goal in the opening quarter. Increased the Titans lead to 6-3 with a 27-yard field goal in the opening stanza. Nailed a 31-yard field goal to give the Titans a 9-6 halftime advantage. Cut the Saints' lead to 16-12 with a 45-yard field goal early in the fourth quarter. Connected on a 29-yard field goal to pull the Titans to within one at 16-15 with 2:20 remaining in the game.
- Against L.A. Chargers (9/17), named AFC Special Teams Player of the Week after making good on both of his field goals (33, 41) and all three extra point chances. Connected on his 13th career game-winning field goal. Cut the Chargers' lead to 14-10 with a 33-yard field goal as time expired in the first half. Nailed the game-winning, 41-yard field goal midway through the overtime session.
- At Cleveland (9/24), connected on his lone field goal attempt (44). Evened the score at 3-3 with a 44-yard field early in the second quarter.
- Against Cincinnati (10/1), made good on both field goals (53, 35) and all three extra point tries. Evened the score at 3-3 with a 53-yard field goal in the opening stanza. Increased the Titans' advantage with a 35-yard field goal in the third quarter.
- At Indianapolis (10/8), made good on all three field goal attempts (27, 53, 34) and his lone extra point chance. Gave the Titans an early 3-0 lead with a 27-yard field goal in the openig quarter. Cut the Colts' lead to 10-6 with a 53-yard field goal in the second stanza. Connected on a 34-yard field goal to get the Titans to within a point at 17-16 late in the third quarter.
- In London, against Baltimore (10/15), connected on all three field goals (26, 27, 38) and his lone extra point chance. Evened the score at 3-3 with a 26-yard field goal in the first quarter. Nailed a 27-yard field goal to cut the Ravens' lead to 18-6 in the third quarter. Made it a one-score game with a 38-yard field goal late in the final stanza.
- Against Atlanta (10/29), made good on all four extra point chances.
- At Pittsburgh (11/2), connected on all three field goals (36, 26, 48) and his lone extra point try. Registered his 51st career game with three or more field goals. With a 36-yard field goal in the first quarter, set a new NFL record for the most consecutive field goals made under 40 yards. It was his 71st such field goal without a miss, breaking the mark established by Justin Tucker from 2016 to 2020. Nailed a 36-yard field goal as time expired in the first half to give the Titans a 13-10 halftime advantage. Made good on a 48-yard field goal late in the third quarter to give the Titans a 16-13 lead.
- At Tampa Bay (11/12), made good on two of three field goal attempts (38, 27). Gave the Titans an early 3-0 lead with a 38-yard field goal in the opening stanza. Made 20 consecutive field goals as a member of the Titans, which tied for the longest streak in franchise history before missing a 51-yard attempt in the second quarter. Connected on a 27-yard field goal

early in the fourth quarter.

- At Jacksonville (11/19), made good on both of his extra point chances.
- Against Carolina (11/26), connected on his lone field goal attempt (53) and both extra point chances. Gave the Titans a 17-3 lead with a 53-yard field goal as time expired in the first half.
- Against Indianapolis (12/3), nailed both field goal attempts (24, 46) and connected on two of three extra point opportunities. Served as the team's punter after Ryan Stonehouse left the game with an injury in the fourth quarter, marking the first time he punted in 16 NFL seasons. Punted twice for 81 yards (40.5 avg.) with a long of 41 yards. Gave the Titans a 10-7 lead with a 24-yard field goal late in the opening quarter. Gave the Titans the lead in overtime with a 46-yard field goal.
- At Miami (12/11), connected on both field goals (28, 23) and both extra point chances. Gave the Titans a 10-7 halftime advantage with a 28-yard field goal as time expired in the second quarter. Nailed a 23-yard field goal to give the Titans a 13-10 lead late in the third quarter.
- Against Houston (12/17), made good on his lone field goal (45) and one
 of two extra point chances. Reached the 100-point mark (103) for the 11th
 time in his career and for the fourth consecutive season. Increased the
 Titans lead to 16-9 with a 45-yard field goal in the fourth quarter.
- Against Seattle (12/24), connected on his lone field goal (33) and both extra point chances. Increased the Titans lead to 10-3 with a 33-yard field goal in the second quarter.
- **2022 (17/0 New England):** Played in all 17 games and made 32 of 37 field goal attempts and 32 of 35 extra point attempts for 128 total points. Kicked five field goals in two games: against Detroit (10/9) and at the N.Y. Jets (10/30). Was AFC Special Teams Player of the Week for his performance against the Jets.
- At Cleveland (10/16), extended his NFL record to 64 straight field goals made under 50 yards with a 19-yard field goal in the first quarter, but the streak ended in the fourth quarter with a 45-yard field goal that was wide right. It was Folk's first miss from inside the 50-yard line since a 45-yard field goal attempt in the 2020 season-opener against Miami on Sept. 13.
- At Buffalo (1/8), made a 24-yard field goal in the third quarter to extend his streak to 60 straight field goals made under 40 yards. His last miss under 40 yards was a 31-yard field goal attempt on Oct. 12, 2017 against New England when he played for Tampa Bay.
- 2021 (17/0, 1/0 New England): Began the season on the practice squad. Was elevated to the active roster for the first two games before being signed to the 53-man roster on Sept. 21. Played in all 17 regular season games and recorded an NFL-leading 150 points (tied with Daniel Carlson of the Raiders). Finished the season 36 of 39 on field goals and 42 of 47 on extra points. His 92.3 conversion rate was the second-highest of his career, behind the 92.9 mark he set in 2020. Had a career-high 36 field goals, which was second in the NFL. Tied the team record for most 50-yard field goals in a season with five 50-yard field goals. Had four or more field goals in a game five times. Became the 35th NFL player to reach 300 career field goals.
- Against Tampa Bay (10/3), set the Patriots team-record with 36 consecutive field goals with a 27-yarder before missing a 56-yarder with under a minute to go in the game, ending his streak. The 36 straight field goals are tied for the sixth-longest streak in NFL history.
- At Houston (10/10), connected on all four field goals in the victory (52, 52, 32 and 21) and earned AFC Special Teams Player of the Week for his performance.
- Against Tennessee (11/28), connected on five of six field goals (22, 37, 44, 28 and 52) and set a career-high with 18 total points.
- 2020 (16/0 New England): Initially began the season on the practice squad before being added to the 53-man roster prior to the season opener. Played in all 16 games and finished the season 26 of 28 on field goals and 30 of 33 on extra points. The 92.9 field goal conversion rate marked the highest percentage of his career and the third-highest in team history. Finished the season with 26 consecutive made field goals. After missing his first two field goals of the season, Folk did not miss, marking the second-longest field goal streak in team history and the longest streak in his career. Became the first kicker in NFL history to kick two game-winning field goals as time expired in a single season in NFL history. Kicked a 51-yarder at N.Y. Jets (11/9) and a 50-yarder vs. Arizona (11/29) with no time left to win both contests.
- At N.Y. Jets (11/9), lifted the Patriots to a 30-27 win with a 51-yard field as time expired, the longest game-winning field goal as time expired in team history. Went three for three on field goals overall and made all three extra

point attempts. Was named AFC Special Teams Player of the Week.

- Against Arizona (11/29), successfully made both extra point attempts and went two for two on field goals, including a game-winning, walk-off 50-yard field goal as time expired in the win. Was named AFC Special Teams Player of the Week.
- **2019** (7/0, 1/0 New England): Appeared in seven regular season games with the Patriots and successfully converted 14 of 17 field goal attempts and all 12 extra point tries. Was released on Nov. 29 and re-signed on Dec. 7. Saw action in the playoff contest and connected on both field goals and an extra point.
- At Baltimore (11/3), made his Patriots debut and booted both field goals (22, 19) and made both extra points he attempted in the loss.
- At Philadelphia (11/17), made all three field goals he attempted (35, 22, 39) in the win.
- Against Buffalo (12/21), connected on all four kicks he attempted with three field goals (36, 51, 20) and one extra point in the win. The 51-yard field goal in the third quarter was his season-long.
- Against Tennessee (1/4), made both field goals (36, 21) he attempted and an extra point in the AFC Wild Card loss.
- **2018 (0/0):** Was out of the National Football League. Spent the 2019 NFL offseason with the Arizona Hotshots of the Alliance of American Football.
- **2017** (4/0 Tampa Bay): Played in four games for the Buccaneers and converted six of 11 field-goals and seven of nine extra points before suffering a season-ending injury. Placed on injured reserve on Oct. 9 and missed the final 12 contests.
- **2016 (16/0 N.Y. Jets):** Played in all 16 games and made 27 of 31 field goals and 24 of 26 extra points. Posted five games of three or more made field goals.
- At Buffalo (9/15), registered a season-high 13 points, including tying a season-high with four extra points.
- Against New England (11/27), connected on a season-long 51-yard field goal.
- **2015** (8/0 N.Y. Jets): Appeared in eight games for the Jets and converted 13 of 16 field goals and all 19 extra points. Was placed on season-ending injured reserve on Nov. 10.
- At New England (10/25), connected on all three field-goal attempts and both extra-point attempts for a season-high 11 points, including a season-long 55-yard field goal.
- **2014** (16/0 N.Y. Jets): Played in all 16 games and successfully made 32 of 39 field goal attempts and all 23 extra points. Had five games of three or more made field goals.
- Against Buffalo (10/26), booted a season-long 55-yard field goal.
- At Minnesota (12/7), connected on a career-high five field goals and an extra point for a season-high 16 points.
- **2013 (16/0 N.Y. Jets):** Saw action in all 16 games and converted 33 of 36 field goals and all 27 extra points for 126 points scored. Had five games of three or more made field goals.
- Against Tampa Bay (9/8), was named AFC Special Teams Player of the Week after successfully booting an extra point and three field goals, including a late-game winner in the season-opening win.
- Against New Orleans (11/3), posted a season-high 14 points on four field-goals and two extra points, earning AFC Special Teams Player of the Week for his efforts.
- At Carolina (12/15), kicked a season-long 54-yard field goal.
- **2012 (16/0 N.Y. Jets):** Played in all 16 games and converted 21 of 27 field goals and all 30 extra points attempted, finishing the season with 93 points.
- Against Buffalo (9/9), tied a career-high with six extra points made and kicked two field goals in the season-opening win.
- At New England (10/21), tallied a season-high 14 points by connecting on all four field goal attempts and two extra points. Kicked a season-long 54-yard field goal.
- **2011 (16/0 N.Y. Jets):** Kicked in all 16 games and finished the season making good on 19 of 25 field goals and 44 of 44 on extra points for 101 points.
- Against Jacksonville (9/18), posted a season-high 12 points scored on

three field goals and three extra points made.

• At Washington (12/4), booted a season-long 51-yard field goal in the win.

2010 (16/0, 3/0 - N.Y. Jets): Played in all 16 regular season contests and successfully converted 30 of 39 field goals and all 37 extra points, tallying 127 points. Saw action in all three playoff games and converted two of three field goals and all eight extra-point attempts.

- Against Minnesota (10/11), notched a single-game career-high 17 points after kicking five field goals and two extra points in the win. His five field goals made also tied a career high.
- At Denver (10/17), booted a career-long 56-yard field goal.

2009 (14/0 - Dallas): Appeared in 14 games for the Cowboys and converted 18 of 28 field-goal attempts and all 36 extra points, finishing the season with 90 points. Released by Dallas on Dec. 22.

 Against Atlanta (10/25), tallied a season-high 13 points on three made field goals and four extra points in the win.

2008 (16/0 - Dallas): Played in all 16 games for the Cowboys, scoring 102 points on 20 of 22 field goals and all 42 extra points attempted.

 Against San Francisco (11/23), registered a season-high 15 points on four made field goals and three extra points in the win.

2007 (16/0, 1/0 - Dallas): Kicked in all 16 regular season games as a rookie for the Cowboys, posting 131 points on 26 of 31 field goals and 53 of 53 extra points. Successfully converted one field goal and two extra points in the divisional playoffs. Earned Pro Bowl honors and was named to the PFWA All-Rookie Team.

- Against N.Y. Giants (9/9), made his NFL debut and made a single-game career-high six extra points in the season-opening win. Also made one field goal.
- At Buffalo (10/8), named NFC Special Teams Player of the Week for converting all four field-goal attempts and an extra points in the win.

COLLEGE:

- Played collegiately at Arizona, where he made 30 of 47 field goals, with a long of 53 yards. Also went 79 of 81 on extra points.
- Also had 96 punts for 4,242 yards (44.2 avg.), including a long of 61 yards.
- As a senior (2006), earned first-team All-Pac-10 honors after hitting on 15 of 20 field goal attempts, with a long of 52 yards.
- Earned honorable mention All-Pac-10 honors as a junior (2005), making 31 of 33 extra points and seven of 11 field goals.
- Won the starting kicking job as a sophomore for the Wildcats (2004) and earned All-Pac-10 honorable mention after making eight of 13 field goal attempts and all 18 of his extra points.
- As a redshirt freshman (2003), played in 10 games and took over as the placekicker in the last four contests.
- · Majored in marketing at Arizona.

- Attended Notre Dame High School (Sherman Oaks, Calif.), where he was named to the All-California Interscholastic Federation Southern Section second-team kicker and first-team punter.
- Finished his prep career by hitting five-of-nine field goal attempts, including a long of 52 yards.
- · Lettered four years in football and soccer.
- Was named to All-Mission League Academic Team and won the Scholar-Athlete Award.
- · Married to wife, Julianne.
- · Follow Folk on Instagram and Twitter @nickfolk2.
- Born Nicholas Alexander Folk on Nov. 5, 1984 in Los Angeles, Calif.

									NI	CK	FO	LK	'S (GAI	ИE	-BY	-G	AM	Ε					
2007 Da	llas Cowbo	ove																						
2001 Da	iias Cowbi	uys	P/	ΑT		FG		1-	19	20	-29	30)-39	40	-49		50+					Ki	ckoffs	
Date	Opp V	V/L	Ma	Att	Ma	Att	Pct	Ma	Att	Ma	Att	Ma	Att	Ma	Att	Ma	Att	LG	Pts	Kick-by-Kick	No	InEZ	ТВ	PctTB
Sept 9	NYG	W	6	6	1	1	100.0	0	0	0	0	1	1	0	0	0	0	31	9	31	8	4	1	12.5
Sept 16	@ Mia	W	4	4	3	3	100.0	0	0	2	2	0	0	1	1	0	0	47	13	26, 28, 47	8	3	1	12.5
Sept 23	@ Chi	W	4	4	2	3	66.7	0	0	0	1	1	1	1	1	0	0	44	10	30, 23b, 44	7	2	0	0.0
Sept 30	StL	W	5	5	0	0	-	0	0	0	0	0	0	0	0	0	0	-	5		6	2	1	16.7
Oct 8	@ Buf NE	W	1	1	4	4	100.0	0	0	1	1	1	1	1	1	1	1	53	13	47, 29, 37, 53	4	2	0	0.0
Oct 14 Oct 21	Min	L W	3	3 3	2	2	100.0 50.0	0	0	0	1	0	0	1	0 1	0	0 1	38 45	9	38, 23 50m. 45	5	1	1	0.0 20.0
Nov 4	@ Phi	W	5	5	1	1	100.0	0	0	1	1	0	0	0	0	0	0	22	8	22	7	0	0	0.0
Nov. 11	_	W	4	4	1	1	100.0	0	0	0	0	0	0	1	1	0	0	44	7	44	6	0	0	0.0
Nov. 18	Was	W	4	4	0	1	0.0	0	0	0	0	0	0	0	0	0	1	l ''	4	51m	5	1	0	0.0
Nov 22	NYJ	W	4	4	2	2	100.0	0	0	1	1	0	0	1	1	0	0	46	10	46, 27	7	0	0	0.0
Nov 29	GB	W	4	4	3	3	100.0	0	0	2	2	0	0	0	0	1	1	51	13	26, 51, 25	8	1	0	0.0
Dec 9	@ Det	W	4	4	0	1	0.0	0	0	0	0	0	0	0	0	0	1	-	4	50m	5	1	0	0.0
Dec 16	Phi	L	0	0	2	2	100.0	0	0	1	1	1	1	0	0	0	0	33	6	33, 23	3	0	0	0.0
Dec 22	@ Car	W	2	2	2	2	100.0	0	0	1	1	0	0	1	1	0	0	37	8	37, 30	5	0	0	0.0
Dec 30	@ Was	L	0	0	2	3	66.7	0	0	0	1	2	2	0	0	0	0	37	6	28m, 37, 30	3	0	0	0.0
Totals		3-3	53	53	26	31	83.9	0	0	10	12	7	7	7	7	2	5	53	131		93	18	4	4.3
Playoffs Jan 13	NYG		2	2	1	1	100.0	0	0	0	0	1	1	0	0	0	0	34	5	34	4	0	0	0.0
Totals		0-1	2	2	1	1	100.0	0	0	0	0	1	1	0	0	0	0	34	5	34	4	0	0	0.0
Totals	,		-	-			100.0		٠		Ů			·	·	·	·	04	٠		, ,	·	٠	0.0
2008 Da	llas Cowbo	oys																						
				ΑT		FG			19		-29)-39		-49		50÷						ckoffs	
Date		V/L	Ma	Att	Ma	Att	Pct	Ma	Att	Ma	Att	Ma	Att	Ma	Att	Ma	Att	LG	Pts	Kick-by-Kick	No	InEZ	TB	PctTB
Sept 7	@ Cle	W	4	4	0	0	400.0	0	0	0	0	0	0	0	0	0	0	-	4	F4 47	5	1	0	0.0
Sept 15	Phi	W	5	5 3	2	2	100.0	0	0	0	0	0	0	1	1	1	1	51	11	51, 47	8	0	0	0.0
Sept 21 Sept 28	@ GB Was	W L	3	3	2	2	100.0 100.0	0	0	1 0	0	1	1	0	0	0	0	39 36	9	25, 39 36	6	2	0	0.0 0.0
Oct 5	vvas Cin	W	4	4	1	1	100.0	0	0	0	0	1	1	0	0	0	0	30	7	30	6	2	0	0.0
Oct 12	@ Ari	L	3	3	1	2	50.0	0	0	0	0	0	1	0	0	1	1	52	6	37m, 52	4	0	0	0.0
Oct 19	@ StL	Ĺ	2	2	0	1	0.0	0	0	0	0	0	0	0	1	0	0	-	2	46m	3	0	0	0.0
Oct 26	TB	W	1	1	2	2	100.0	0	0	0	0	1	1	1	1	0	0	45	7	38, 45	2	1	0	0.0
Nov 2	@ NYG	L	2	2	0	0	-	0	0	0	0	0	0	0	0	0	0	-	2		3	0	0	0.0
Nov 16		W	2	2	0	0	-	0	0	0	0	0	0	0	0	0	0	-	2		3	0	0	0.0
Nov 23	SF	W	3	3	4	4	100.0	0	0	0	0	0	0	4	4	0	0	48	15	48, 41, 47, 42	8	0	0	0.0
Nov 27	Sea	W	4	4	2	2	100.0	0	0	0	0	0	0	2	2	0	0	42	10	41, 42	7	1	0	0.0
Dec 7	@ Pit	L	1	1	2	2	100.0	0	0	0	0	1	1	1	1	0	0	44	7	44, 33	3	0	0	0.0
Dec 14	NYG	W L	2	2	0	0	100.0	0	0	0	0	0	0	0	0	0	0	- 25	2	25	4 5	1	0	0.0
Dec 20 Dec 28	Bal @ Phi	L	0	0	1 2	2	100.0 100.0	0	0	0	0	1	1	1	1	0	0	35 42	6	35 37, 42	3	0	0	0.0 0.0
Totals		9-7	42	42	20	22	90.9	0	0	1	1	7	8	10	11	2	2	52	102	JI, 4 2	73	8	0	0.0
101013	•		74	74			50.5		٠	'		'	Ü			-	-	V.	102		13	,	J	0.0

				NICK	FOLK	'S GAI	ME-BY	-GAM	E CO	NT.				
2009 Dallas Cowboys														
Data Onn W/I	PAT		-G	1-19	20-29	30-39	40-49	50+	10 D	- Vialaka Viala	l Na		koffs	D-4TD
Date Opp W/L Sept 13 @ TB W	Ma Att 4 4	Ma A	tt Pct 2 100.0	Ma Att 0 0	Ma Att 1 1	Ma Att 0 0	Ma Att 0 0	Ma Att 1 1		ts Kick-by-Kick 0 51, 22	No	InEZ 0	TB 0	PctTB -
Sept 20 NYG L	4 4		1 100.0	0 0	0 0	0 0	1 1	0 0		7 47	0	0	0	-
Sept 28 Car W	1 1	_	3 66.7	1 1	1 1	0 0	0 1	0 0	24	7 40m, 24, 19	0	0	0	-
Oct 4 @ Den L	1 1		1 100.0	0 0	0 0	0 0	1 1	0 0		4 49	0	0	0	-
Oct 11 @ KC W Oct 25 Atl W	2 2 4 4	_	3 66.7 3 100.0	0 0	2 2 0 0	0 0 2 2	0 1	0 0		8 40m, 22, 28 3 38, 46, 34	0	0	0	-
Nov 1 Sea W	5 5		2 50.0	0 0	0 0	0 0	1 2	0 0		8 48m, 40	0	0	0	
Nov 8 @ Phi W	2 2		2 100.0	0 0	1 1	1 1	0 0	0 0	33	8 22, 33	0	0	0	-
Nov 15 @ GB L	1 1	0	1 0.0	0 0	0 0	0 1	0 0	0 0	-	1 38m	0	0	0	-
Nov 22 Was W	1 1	0	1 0.0	0 0	0 0	0 0	0 1	0 0	-	1 46m	0	0	0	-
Nov 26 Oak W Dec 6 @ NYG L	3 3 3		2 50.0 3 33.3	0 0	0 0	1 1	0 1	0 0 0 1	36 34	6 36, 49m 6 34, 57m, 42m	0	0	0	-
Dec 13 SD L	2 2		2 50.0	0 0	0 0	1 1	0 1	0 0	31	5 31, 42m	0	0	0	
Dec 19 @ NO W	3 3		2 50.0	0 0	0 1	0 0	1 1	0 0	-	6 44, 24m	0	0	0	-
						Released on De								
Totals 9-5	36 36	18 2	28 64.3	1 1	5 6	6 7	5 12	1 2	51 9	00	0	0	0	-
2010 N.Y. Jets														
2010 14.11.0010	PAT	, F	-G	1-19	20-29	30-39	40-49	50+				Kic	koffs	
Date Opp W/L	Ma Att		tt Pct	Ma Att	Ma Att	Ma Att	Ma Att	Ma Att		ts Kick-by-Kick	No	InEZ	TB	PctTB
Sept 13 Bal L	0 0		3 100.0	0 0	2 2	0 0	1 1	0 0		9 23, 28, 48	4	0	0	0.0
Sept 19 NE W Sept 26 @ Mia W	2 2 4 4		2 100.0 2 50.0	0 0	0 0	1 1	1 1 0 0	0 0	49 30	8 49, 36 7 61b, 30	5	2	0	0.0
Oct 3 @ Buf W	5 5		2 50.0	1 1	0 0	0 1	0 0	0 0		8 30m, 19	7	1	1	14.3
Oct 11 Min W	2 2		5 100.0	0 0	2 2	2 2	0 0	1 1		7 25, 53, 22, 34, 31	8	3	0	0.0
Oct 17 @ Den W	3 3		1 100.0	0 0	0 0	0 0	0 0	1 1		6 56	5	5	5	100.0
Oct 31 GB L	0 0		1 0.0	0 0	0 0	0 1	0 0	0 0		0 37m	1	0	0	0.0
Nov 7 @ Det W Nov 14 @ Cle W	2 2 2 2		3 100.0 5 40.0	0 0	0 0 2 3	3 3 0 0	0 0 0 0 2	0 0		1 31, 36, 30 8 27, 48m, 24m, 25, 47m	5	3 1	0 1	0.0 20.0
Nov 21 Hou W	3 3		4 75.0	0 0	0 0	3 3	0 0	0 0		2 37, 33, 53m, 30	7	0	0	0.0
Nov 25 Cin W	3 3		2 50.0	0 0	1 1	0 0	0 1	0 0		6 27, 44m	5	0	0	0.0
Dec 6 @ NE L	0 0		2 50.0	0 0	0 0	1 1	0 0	0 1	39	3 53m, 39	2	0	0	0.0
Dec 12 Mia L	0 0		2 100.0	0 0	0 0	1 1	1 1	0 0		6 35, 42	3	1	0	0.0
Dec 19 @ Pit W Dec 26 @ Chi L	2 2 4 4		2 100.0 2 100.0	0 0	1 1	1 1	0 0	0 0		8 25, 34 0 26, 34	5 7	0	0	0.0
Dec 26 @ Chi L Jan 2 Buf W	5 5		1 100.0	0 0	1 1	0 0	0 0	0 0		8 28	7	0	0	0.0
Totals 11-5	37 37		9 76.9	1 1	10 11	14 16	3 6	2 5	56 12		81	18	7	8.6
Playoffs														
Jan 8 @ Ind W	2 2	1	1 100.0	0 0	0 0	1 1	0 0	0 0		5 32	3	2	1	33.3
Jan 16 @ NE W Jan 23 @ Pit L	4 4 2 2	0	1 0.0	0 0	0 0	0 1	0 0	0 0	42	4 30m 5 42	5 4	1 0	0	0.0
Totals 2-1		-	3 66.7	0 0	0 0	1 2	1 1	0 0		4	12	3	1	8.3
2011 N.Y. Jets	DAT		-0	4.40	20-29	30-39	40-49	E0.	l			V:a	koffs	
Date Opp W/L	PAT Ma Att	Ma A	FG tt Pct	1-19 Ma Att	Ma Att	Ma Att	Ma Att	50+ Ma Att	LG P	ts Kick-by-Kick	No		TB	PctTB
Sept 11 Dal W	3 3		2 100.0	0 0	0 0	1 1	0 0	1 1		9 34, 50	6	5	4	66.7
Sept 18 Jax W	3 3		3 100.0	0 0	1 1	1 1	1 1	0 0		2 38, 45, 23	7	3	1	14.3
Sept 25 @ Oak L	3 3		1 100.0	0 0	1 1	0 0	0 0	0 0		6 21	5	4	2	40.0
Oct 2 @ Bal L Oct 9 @ NE L	2 2 3 3		1 100.0	0 0	0 0	0 0	1 1 0 0	0 0		5 40 3	4	0	0 1	0.0
Oct 9 @ NE L Oct 17 Mia W	3 3		1 100.0	0 0	1 1	0 0	0 0	0 0		6 28	5	3 5	1	25.0 20.0
Oct 23 SD W	3 3		2 100.0	0 0	0 0	2 2	0 0	0 0		9 35, 30	6	6	0	0.0
Nov 6 @ Buf W	3 3		3 66.7	0 0	0 0	0 0	1 1	1 2	50	9 49, 50m, 50	6	2	2	33.3
Nov 13 NE L	2 2	-	1 0.0	0 0	0 1	0 0	0 0	0 0		2 24m	3	3	1	33.3
Nov 17 @ Den L Nov 27 Buf W	1 1		4 50.0 0 -	0 0	1 1 0 0	0 0	1 1 0 0	0 2 0		7 52m, 21, 61m, 45 4	5	4 4	1	25.0
Dec 4 @ Was W	4 4		3 66.7	0 0	0 0	0 0	1 2	1 1		0 45, 51, 40m	7	3	0	40.0 0.0
Dec 11 KC W	5 5		0 -	0 0	0 0	0 0	0 0	0 0		5	6	0	0	0.0
Dec 18 @ Phi L	1 1		2 100.0	0 0	1 1	1 1	0 0	0 0	39	7 39, 28	5	2	1	20.0
Dec 24 NYG L	2 2		1 0.0	0 0	0 0	0 0	0 1	0 0		2 44m	3	2	0	0.0
Jan 1 @ Mia L	2 2 44 44		1 100.0 25 76.0	0 0	0 0 5 6	6 6	0 0 5 7	0 0 3 6	31 51 10	5 31	3	3 49	17	33.3
Totals 8-8	44 44	19 2	25 76.0	0 0	5 6	0 0	3 /	3 6	31 10	/1	79	49	17	21.5

					NICK	FO	LK'	S G	A	ИE-	BY	-GA	M	E C	ON	IT.				
2012 New York Jets																				
	PAT	l	FG	. .	1-19		0-29		-39		-49		0+				١		ickoffs	
Date Opp W/L	Ma Att	Ma	Att	Pct	Ma Att	Ma	Att	Ma	Att	Ma	Att	Ma	Att	LG	Pts	Kick-by-Kick	No	InEZ	TB	PctTB
Sept 9 Buf W	6 6	2	2	100.0	0 0	1	1	1	1	0	0	0	0	39	12	25, 39	9	8	6	66.7
Sept 16 @ Pit L	1 1	1	1	100.0	0 0	0	0	1	1	0	0	0	0	38	4	38	3	2	1	33.3
Sept 23 @ Mia W	2 2	3	3	100.0	0 0	1	1	2	2	0	0	0	0	33	11	33, 20, 33	5	5	1	20.0
Sept 30 SF L	0 0	0	0	-	0 0	0	0	0	0	0	0	0	0	-	0		1	1	0	0.0
Oct 8 Hou L	2 2	1	1	100.0	0 0	1	1	0	0	0	0	0	0	21	5	21	3	1	0	0.0
Oct 14 Ind W	5 5	0	0	-	0 0	0	0	0	0	0	0	0	0		5		6	3	2	33.3
Oct 21 @ NE L	2 2	4	4	100.0	0 0	1	1	0	0	2	2	1	1	54	14	54, 21, 43, 43	8	6	1	12.5
Oct 28 Mia L	0 0	1	2	50.0	0 0	0	0	1	2	0	0	0	0	38	3	35b, 38	2	0	0	0.0
Nov 11 @ Sea L	1 1	0	0	-	0 0	0	0	0	0	0	0	0	0	-	1	E4 OCh E4 44	2	0	0	0.0
Nov 18 @ StL W	3 3	2	4	50.0	0 0	0	1	0	0	0	1	2	2	51	9 5	51, 26b, 51, 44m	6	5	1	16.7
Nov 22 NE L	2 2	1	1	100.0	0 0	0	0	1		0	0 1	0	0 1	32	ວ 1	32 46m F0m	4	0	0	0.0
Dec 2 Ari W	1 1	0		0.0	0 0	0	0	0	0	0		0		- 44		46m, 52m	2	1	-	0.0
Dec 9 @ Jax W Dec 17 @ Ten L	2 2	1	1	100.0	0 0	0	0 1	0	0	1	1 0	0	0	44	5 4	44 22	3	3	0	0.0
	1 1 2 2	1	1	100.0			0		0	1	1	0	0	22	5	40	4	4	0	0.0
Dec 23 SD L Dec 30 @ Buf L	0 0	3	4	100.0 75.0	0 0	0 2	2	0	1	1	1	0	0	40 47	9	47, 23, 38, 30b	4	2	0	0.0 0.0
Totals 6-10	30 30	21	27	77.8	0 0	7	8	6	8	5	7	3	4	54	93	41, 23, 30, 300	66	42	12	18.2
10(0)5 0-10	30 30	21	21	11.0	0 0	'	o	U	Ü	J	'	J	7	J4	33		00	42	12	10.2
2013 New York Jets																				
20101101111011110111	PAT		FG		1-19	20	0-29	30	-39	40	-49	5	i0+					Ki	ickoffs	
Date Opp W/L	Ma Att	Ma	Att	Pct	Ma Att	Ma	Att	Ma	Att	Ma	Att	Ma	Att	LG	Pts	Kick-by-Kick	No	InEZ	ТВ	PctTB
Sept 8 TB W	1 1	3	3	100.0	0 0	0	0	1	1	2	2	0	0	48	10	43, 30, 48	5	4	2	40.0
Sept 12 @ NE L	1 1	1	1	100.0	0 0	0	0	1	1	0	0	0	0	37	4	37	3	3	2	66.7
Sept 22 Buf W	3 3	2	2	100.0	0 0	0	0	1	1	1	1	0	0	47	9	47, 34	5	5	4	80.0
Sept 29 @ Ten L	1 1	2	2	100.0	0 0	0	0	0	0	2	2	0	0	47	7	45, 47	4	4	4	100.0
Oct 7 @ Atl W	3 3	3	3	100.0	0 0	1	1	1	1	1	1	0	0	43	12	22, 36, 43	6	5	5	83.3
Oct 13 Pit L	0 0	2	2	100.0	0 0	1	1	1	1	0	0	0	0	39	6	25, 39	3	2	1	33.3
Oct 20 NE W	3 3	3	3	100.0	0 0	0	0	2	2	1	1	0	0	42	12	37, 37, 42	7	7	3	42.9
Oct 27 @ Cin L	0 0	3	3	100.0	0 0	0	0	0	0	2	2	1	1	50	9	45, 47, 50	4	3	0	0.0
Nov 3 NO W	2 2	4	4	100.0	0 0	1	1	1	`	2	2	0	0	47	14	39, 21, 47, 45	7	5	4	57.1
Nov 17 @ Buf L	2 2	0	1	0.0	0 0	0	0	0	0	0	1	0	0	-	2	48m	3	3	2	66.7
Nov 24 @ Bal L	0 0	1	1	100.0	0 0	1	1	0	0	0	0	0	0	27	3	27	2	0	0	0.0
Dec 1 Mia L	0 0	1	1	100.0	0 0	1	1	0	0	0	0	0	0	20	3	20	2	2	0	0.0
Dec 8 Oak W	4 4	3	3	100.0	0 0	1	1	0	0	1	1	1	1	51	13	41, 23, 51	8	2	0	0.0
Dec 15 @ Car L	2 2	2	2	100.0	0 0	0	0	1	1	0	0	1	1	54	8	54, 33	4	2	1	25.0
Dec 22 Cle W	3 3	1	2	50.0	0 0	1	1	0	0	0	1	0	0	21	6	21, 49m	4	3	1	25.0
Dec 29 @ Mia W	2 2	2	3	66.7	0 0	1	1	1	2	0	0	0	0	35	8	35m, 35, 26	5	2	1	20.0
Totals 8-8	27 27	33	36	91.7	0 0	8	8	10	11	12	14	3	3	54	126		72	52	30	41.7
2014 New York Jets	DAT	1			4.40					40				ı				1/2		
Date Opp W/L	PAT Ma Att	Ma	FG Att	Pct	1-19 Ma Att	Ma	0-29 Att	Ma	-39 Att	Ma	-49 Att	Ma	0+ Att	LG	Pts	Kick-by-Kick	No	InEZ	ickoffs TB	PctTB
		2	2	100.0		0		0		2		0	0	45	7	45, 42	5	4		40.0
Sept 7 Oak W Sept 14 @GB L	1 1 3 3	1	1	100.0	0 0	0	0	0	0	0	2	1	1	45 52	6	45, 42 52	5	4	2	60.0
Sept 22 Chi L	1 1	4	4	100.0	0 0	2	2	0	0	2	2	0	0	43	13	43, 28, 22, 42	6	4	2	33.3
Sept 28 Det L	2 2	1	1	100.0	0 0	1	1	0	0	0	0	0	0	27	5	43, 20, 22, 42 27	4	4	2	50.0
Oct 5 @SD L	0 0	0	0	100.0	0 0	0	0	0	0	0	0	0	0	-	0		1	1	1	100.0
Oct 12 Den L	2 2	1	1	100.0	0 0	0	0	1	1	0	0	0	0	30	5	30	4	4	2	50.0
Oct 16 @NE L	1 1	4	5	80.0	0 0	2	2	0	0	2	2	0	1	47	13	22, 47, 46, 27, 58b	6	4	2	33.3
Oct 26 Buf L	2 2	1	1	100.0	0 0	0	0	0	0	0	0	1	1	55	5	55	4	3	2	50.0
Nov 2 @KC L	1 1	1	1	100.0	0 0	0	0	1	1	0	0	0	0	39	4	39	2	2	0	0.0
Nov 9 Pit W	2 2	2	3	66.7	0 0	1	1	1	1	0	1	0	0	30	8	23, 45m, 30	5	4	1	20.0
Nov 24 @Buf L	0 0	1	1	100.0	0 0	1	1	0	0	0	0	0	0	27	3	27	2	1	1	50.0
Dec 1 Mia L	1 1	2	4	50.0	0 0	0	0	0	0	2	4	0	0	45	7	40, 48m, 45, 45m	4	0	0	0.0
Dec 7 @Min L		5	5	100.0	0 0	2	2	2	2	1	1	0	0	44	16	36, 33, 22, 24, 44	7	3	0	0.0
Dec 14 @Ten W		1	2	50.0	0 0	0	0	0	0	0	0	1	2	51	4	53m, 51	0	0	0	0.0
Dec 21 NE L	1 1	3	4	75.0	0 0	2	2	1	1	0	0	0	1	37	10	26, 23, 37, 52b	5	4	0	0.0
Dec 28 @Mia W	4 4	3	4	75.0	0 0	2	2	1	1	0	1	0	0	39	13	45m, 26, 23, 39	8	6	3	60.0
Totals 4-12	23 23	32	39	82.1	0 0	13	13	13	13	9	13	3	6	55	119	,,,	68	48	21	30.9
	1						-		-		-	1	-		-					

								NICI	K	FOL	K'	S G	Al	ΛE-	BY	-GA	M	E C	ON	IT.				
2015 Ne	w York	Jets		4.		50					١٥. ١		00	40	. 40	-						14:		
D. t.		14//		AT		FG		1-19		20-2		30-			-49		60+		Dr.	Malaka Mala	NI-		ckoffs	D. (TD
Date	Орр	W/L	Ma	Att	Ma	Att	Pct		\tt		Att	Ma	Att	Ma	Att	Ma	Att	LG	Pts	Kick-by-Kick	No	InEZ	TB	PctTB
Sept 13	Cle	W	4	4	1	1	100.0	0	0	0	0	1	1	0	0	0	0	34	7	34	6	-	5	83.3
Sept 21	@Ind	W	2	2	2	3	66.7	0	0	0	0	1	1	1	2	0	0	46	8	35, 48m, 46	5	-	1	20.0
Sept 27	Phi	L	2	2	1	1	100.0	0	0	0	0	0	0	0	0	1	1	53	5	53	3	-	2	66.7
Oct 4	@Mia	W	3	3	2	3	66.7	0	0	1	1	0	0	1	2	0	0	48	9	22, 48, 40m,	6	-	0	0.0
Oct 18	Was	W	4	4	2	3	66.7	0	0	0	0	2	2	0	1	0	0	39	10	35, 39, 49m	7	-	2	28.6
Oct 25	@NE	L	2	2	3	3	100.0	0	0	1	1	1	1	0	0	1	1	55	11	20, 30, 55	5	-	2	40.0
Nov 1	@Oak	. L	2	2	2	2	100.0	0	0	0	0	1	1	1	1	0	0	40	8	40, 38	5	-	1	20.0
Nov 8	Jax	W	0	0	0	0	-	0	0	0	0	0	0	0	0	0	0	-	0		0	-	0	0.0
Totals		5-3	19	19	13	16	81.3	0	0	2	2	6	6	3	6	2	2	55	58		37	-	13	35.1
2016 Ne	w Vork	lote																						
2010 Ne	WIOIK	JEIS	P	AT	I	FG		1-19	a	20-2	o l	30-	.30	40	-49	5	i0+					Ki	ckoffs	
Date	Орр	W/L	Ma	Att	Ma	Att	Pct		Att		Att	Ma	Att	Ma	Att	Ma	Att	LG	Pts	Kick-by-Kick	No	InEZ	TB	PctTB
Sept 11	Cin	L	1	2	3	4	75.0	0	0	2	3	0	0	1	1	0	0	45	10	22b, 45, 20, 23	6	111111111111111111111111111111111111111	3	50.0
Sep 15	@Buf	W	4	4	3	3	100.0	0	0	2	2	1	1	0	0	0	0	36	13	28, 29, 36	8	-	3	37.5
Sep 15	@KC	L	0	0	1	1	100.0	0	0	1	1	0	0	0	0	0	0	28	3	28	2		0	0.0
Oct 2	Sea	L	2	2	1	1	100.0	0	0	0	0	1	1	0	0	0	0	34	5	34	3	-	1	33.3
				1							-	-									4		3	
Oct 9	@Pit	L	1		2	2	100.0	0	0	0	0	1	1	1	1	0	0	48	7	35, 48		-		75.0
Oct 17	@Ari	L	0	0			100.0	0	0	0	0	1	1	0	0	0	0	39	3	39	2	-	2	100.0
Oct 23	Bal	W	3	3	1	2	50.0	0	0	1	1	0	0	0	0	0	1	22	6	22, 51b	5	-	5	100.0
Oct 30	@Cle	W	4	4	1	1	100.0	0	0	1	1	0	0	0	0	0	0	24	7	24	6	-	4	66.7
Nov 6	@Mia	L	2	2	3	3	100.0	0	0	3	3	0	0	0	0	0	0	28	11	23, 21, 28	6	-	3	50.0
Nov 13	LA	L	0	1	0	0		0	0	0	0	0	0	0	0	0	0		0		2	-	1	50.0
Nov 27	NE	L	2	2	1	2	50.0	0	0	0	0	0	0	0	0	1	2	51	5	51, 54b	4	-	3	75.0
Dec 5	Ind	L	1	1	1	1	100.0	0	0	0	0	1	1	0	0	0	0	38	4	38	3	-	2	66.7
Dec 11	@SF	W	0	0	3	3	100.0	0	0	0	0	2	2	0	0	1	1	50	9	36, 30, 50	6	-	5	83.3
Dec 17	Mia	L	1	1	2	2	100.0	0	0	0	0	1	1	1	1	0	0	48	7	48, 36,	4	-	0	0.0
Dec 24	@NE	L	0	0	1	2	50.0	0	0	1	1	0	1	0	0	0	0	29	3	13m, 29	2	-	2	100.0
Jan 1	Buf	W	3	3	3	3	100.0	0	0	1	1	2	2	0	0	0	0	36	12	30, 36, 25	6	-	2	33.3
Totals		5-11	24	26	27	31	87.1	0	0	12	13	10	11	3	3	2	4	51	105		69	-	39	56.5
2017 Tai	mna Rai	v Rucc	angore																					
2017 101	ilipa Da	y Ducc	1	AT		FG		1-19	1	20-2)q	30-	.30	40	-49	5	i0+					Ki	ckoffs	
Date	Орр	W/L	Ma	Att	Ma	Att	Pct		Att		Att	Ma	Att	Ma	Att	Ma	Att	LG	Pts	Kick-by-Kick	No	InEZ	TB	PctTB
Sept 17	Chi	W	2	3	3	3	100.0	0	0	1	1	0	0	1	1	1	1	50	11	42, 50 23	6	-	4	66.7
Sept 24	@ Min		2	2	1	1	100.0	0	0	0	0	0	0	1	1	0	0	40	5	40	4	_	3	75.0
Oct 1	NYG	W	1	2	2	4	50.0	0	0	1	1	1	1	0	2	0	0	34	7	46M, 20, 49M, 34	5		5	100.0
Oct 5	NE	ï	2	2	0	3	0.0	0	0	0	0	0	1	0	1	0	1		2	56M, 49M, 31M	2	_	1	50.0
Totals	142	2-2	7	9	6	11	54.5	0	0	2	2	7	8	2	5	1	2	50	25	00W, 40W, 01W	17		13	76.5
								'													'			
2019 Ne	w Engla	nd Pat			ı			1													1			
D 4		14/7		AT		FG		1-19		20-2		30-			-49		0+		D.				ckoffs	D (TD
Date	Орр	W/L	Ma	Att	Ma	Att	Pct	Ma A	Att	Ma /		Ma Signed b		Ma	Att		Att	LG	Pts	Kick-by-Kick	No	InEZ	IR	PctTB
Nov 2	@ Bal		2	2	2	2	100.0	4	4	4		-					٥	22	0	22 40	0		٥	
Nov 3	@ Phi		2	2	2	2	100.0	1	1	1	1	0	0	0	0	0	0	22	8	22, 19	0	-	0	-
Nov 17			0	0	3	3	100.0	0	0	1	1	2	2	0	0	0	0	39	9	35, 22, 39	0	-	0	-
Nov 24	Dal	W	1	1	2	4	50.0	0	0	0 Poloaco	0 d by 1	0 ho Datri	0 otc.on	2 Nov 20	4) and r	0 ocianod	0 on Do	44	7	44, 46, 48, 42	1	-	0	0.0
Dog 0	KC	1	4	4	4	2	E0 0	0	٥	Release	a by i 1		ots on 0						4	44P 20	0		٥	
Dec 8		L	1	1	1	2	50.0	0	0	1		0		0	1	0	0	29	4	41B, 29		-	0	•
Dec 15	@ Cin		4	4	2	2	100.0	0	0	0	0	0	0	2	2	0	0	46	10	40, 46	0	-	0	-
Dec 21	Buf	W	1	1	3	3	100.0	0	0	1	1	1	1	0	0	1	1	51	10	36, 51, 20	0	-	0	
Dec 29	Mia	L	3	3	1	1	100.0	0	0	1	1	0	0	0	0	0	0	25	6	25	0	-	0	-
Totals		4-3	12	12	14	17	82.4	1	1	5	5	3	3	10	12	1	1	51	105		1	-	0	0.0
Playoffs			4	4	2	0	100.0	0	٥	4	4	4	4	^	٨	^	٥	36	7	26 21	0		٨	0.0
Jan 4 Totals	Ten	0-1	1	<u>1</u> 1	2	2	100.0	0	0	1	1	1	1_ 1	0	0	0	0	36 36	<u>7</u> 	36, 21 36, 21	0	-	0	0.0
iviais		U - I	1 1	1		۷	100.0	U	U	1	ı	'	'	U	U	U	U	1 30	1	JU, Z1	1 0	-	U	0.0

NICK FOLK'S GAME-BY-GAME CONT. 2020 New England Patriots FG 40-49 PAT 1-19 20-29 30-39 50+ **Kickoffs** Pts W/L Ma Att Pct Ma Att Att Att Ma Att LG Kick-by-Kick No InEZ TB **PctTB** Date Opp Ma Att Ma Ma Att Ma Mia W 50.0 45M Sept 13 0.0 @ Sea Sept 20 L 50.0 51M. 25 0.0 W 100.0 33, 23, 32 Sept 27 ١V 0.0 Oct 5 @KC 100.0 0.0 41, 38 Oct 18 Den L 100.0 n n 0.0 Oct 25 SF 100.0 40, 41 0.0 Nov 1 @ Buf ı 100.0 43, 33 0.0 @ NY.J W Nov 9 100.0 45, 29, 51 0.0 Nov 15 Bal W 100.0 0.0 Nov 22 @ Hou ı 100.0 45, 36 0.0 Nov 29 Ari W 100.0 22.50 0.0 @ LAC W 100.0 0.0 Dec 6 Dec 10 @ LAR L 100.0 Λ 0.0 @ Mia 100.0 45, 36, 45, 42 0.0 Dec 20 L 100.0 0.0 Dec 28 Buf W 0.0 Jan 3 NYJ Totals 7-9 92.9 0.0 2021 New England Patriots FG 1-19 20-29 30-39 40-49 PAT 50+ **Kickoffs** Pct Pts W/L Att LG Kick-by-Kick No InEZ PctTB Date Opp Ma Att Ma Att Ma Att Ma Att Ma Att Ma Att Ma TB 100.0 Sept 12 Mia 27, 42, 33 Sept 19 @ NYJ W 100.0 46, 49, 32, 26 Sept 26 NO L 100.0 45, 26 Oct 3 TB 50.0 27, 56M L Oct 10 @ Hou W 100.0 52, 52, 32, 21 Oct 17 Dal ı Oct 24 NYJ W 100.0 39.50 Oct 31 @ LAC W 100.0 24, 48, 48, 30 @ Car W n 50.0 Nov 7 50.0 37. 54M W 100.0 Nov 14 Cle 0.0 Nov 18 @ Atl W 100.0 32, 44, 53, 33 0.0 W 83.3 22, 37, 44, 53, 28, 52 Nov 28 Ten Dec 6 @ Buf W 100.0 41.34 75.0 Dec 18 @ Ind L 100.0 n 0.0 Buf Dec 26 L W 100.0 @ Mia Λ Jan 9 100.0 Λ Λ Totals 92.3 40.0 **Playoffs** @Buf 100.0 0.0 Jan 15 Totals L 2 1 100.0 0.0 2022 New England Patriots FG 1-19 20-29 30-39 40-49 50+ **Kickoffs** Pct PctTB Pts W/L Ma Att LG Kick-by-Kick Date Opp Ma Att Att Ma Att Ma Att Ma Att Ma Att Ma No InEZ TB @ Mia Sept 11 -Sept 18 @ Pit W 50.0 28, 52m n 100.0 35, 50 Sept 25 Bal Ι Oct 2 @ GB L 100.0 NA 0.0 Oct 9 Det W 100.0 37, 32, 44, 37, 29 @ Cle W Oct 16 50.0 19. 45m Oct 24 Chi Oct 30 @ NYJ W 100.0 31, 42, 49, 45, 52 n W 100.0 Nov 6 Ind 34, 46, 23, 25 NYJ W 33.3 24, 44m, 43m NA Nov 20 Nov 24 @ Min L 100.0 34, 46, 23, 25 NA 14.3 Buf 50.0 48m. 39 Dec 1 ı Dec 12 @ Ari W 100.0 51, 23 NA 0.0 @ I V NA Dec 18 L 100.0 24, 47, 54 0.0 Dec 24 Cin L Jan 1 Mia W 100.0 NA 40.0 Jan 8 Buf 100.0 NA 0.0 Totals 82.9 9.4

							I	NIC	KF	OL	K'	S TI	TA	NS	G/	MI	E-B	Y- 0	A	ME				
2023 Tei	nessee	Titans							40							_							. "	
	_			AT		FG			-19		-29		-39)-49		0+						ckoffs	
Date	Орр	W/L	Ma	Att	Ma	Att	Pct	Ma	Att	Ma	Att	Ma	Att	Ma	Att	Ma	Att	LG	Pts	Kick-by-Kick	No	InEZ	TB	PctTB
Sept 10	@ NO	L	0	0	5	5	100.0	0	0	2	2	1	1	1	1	1	1	50	15	50, 27, 31, 45, 29	6	2	1	16.7
Sept 17	LAC	W	3	3	2	2	100.0	0	0	0	0	1	1	1	1	0	0	41	9	33, 41	5	4	4	80.0
Sept 24	@ Cle	L	0	0	1	1	100.0	0	0	0	0	0	0	1	1	0	0	44	3	44	2	2	1	50.0
Oct 1	Cin	W	3	3	2	2	100.0	0	0	0	0	1	1	0	0	1	1	53	9	53, 35	6	5	5	83.3
Oct 8	@ Ind	L	1	1	3	3	100.0	0	0	1	1	1	1	0	0	1	1	53	10	27, 53, 34	5	3	3	60.0
Oct 15	Bal	L	1	1	3	3	100.0	0	0	2	2	1	1	0	0	0	0	38	10	26, 27, 38	5	4	2	40.0
Oct 29	Atl	W	4	4	0	0	-	0	0	0	0	0	0	0	0	0	0	-	4		5	4	3	60.0
Nov 2	@ Pit	L	1	1	3	3	100.0	0	0	0	0	2	2	1	1	0	0	48	10	36, 36, 48	4	3	2	50.0
Nov 12	@ TB	L	0	0	2	3	66.7	0	0	1	1	1	1	0	0	0	1	38	6	38, 51wr, 27	3	3	3	100.0
Nov 19	@ Jax	L	2	2	0	0	-	0	0	0	0	0	0	0	0	0	0	-	2		3	1	1	33.3
Nov 26	Car	W	2	2	1	1	100.0	0	0	0	0	0	0	0	0	1	1	53	5	53	3	1	0	0.0
Dec 3	Ind	L	2	3	2	2	100.0	0	0	1	1	0	0	1	1	0	0	46	8	24, 46	6	5	5	83.3
Dec 11	@ Mia	W	2	2	2	2	100.0	0	0	2	2	0	0	0	0	0	0	28	8	28, 23	5	2	1	20.0
Dec 17	Hou	L	1	2	1	1	100.0	0	0	0	0	0	0	1	1	0	0	45	4	45	4	3	1	25.0
Dec 24	Sea	Ī	2	2	1	1	100.0	0	0	0	0	1	1	0	0	0	0	33	5	33	0	0	0	
Dec 31	@ Hou	_	_	-			100.0	Ĭ	v		v			3		3	v	00	v	••		•	v	
Jan 6/7	Jax																							
Totals	Jun	5-10	24	26	28	29	96.6	0	0	9	9	9	9	6	6	4	5	53	108		62	42	32	51.6
iotais		0 10		-0	20	20	00.0	U	v	J	J	,	J	v	o	7	J	- 55	100		02	-72	V.	01.0

						NI	CK F	OL	K'S	N	L	STA	TIS		CS								
REGU	LAR SEASC	N	P	AT		FG		1-	19	20	-29	30-	-39	40-	-49	50)+				Kick	offs	
Date	Team	GP	Ма	Att	Ma	Att	Pct	Ма	Att	Ма	Att	Ма	Att	Ма	Att	Ма	Att	LG	Pts	No	InEZ	TB	PctTB
2007	Dallas	16	53	53	26	31	83.9	0	0	10	12	7	7	7	7	2	5	53	131	93	18	4	4.3
2008	Dallas	16	42	42	20	22	90.9	0	0	1	1	7	8	10	11	2	2	52	102	73	8	0	0.0
2009	Dallas	14	36	36	18	28	64.3	1	1	5	6	6	7	5	12	1	2	51	90	0	0	0	-
2010	N.Y. Jets	16	37	37	30	39	76.9	1	1	10	11	14	16	3	6	2	5	56	127	81	18	7	8.6
2011	N.Y. Jets	16	44	44	19	25	76.0	0	0	5	6	6	6	5	7	3	6	51	101	79	49	17	21.5
2012	N.Y. Jets	16	30	30	21	27	77.8	0	0	7	8	6	8	5	7	3	4	54	93	66	42	12	18.2
2013	N.Y. Jets	16	27	27	33	36	91.7	0	0	8	8	10	11	12	14	3	3	54	126	72	52	30	41.7
2014	N.Y. Jets	16	23	23	32	39	82.1	0	0	13	13	7	7	9	13	3	6	55	119	68	48	21	30.9
2015	N.Y. Jets	8	19	19	13	16	81.3	0	0	2	2	6	6	3	6	2	2	55	58	37	10	13	35.1
2016	N.Y. Jets	16	24	26	27	31	87.1	0	0	12	13	10	11	3	3	2	4	51	105	69	33	39	56.5
2017	Tampa Bay	/ 4	7	9	6	11	54.5	0	0	2	2	1	2	2	5	1	2	50	25	17	3	13	76.5
2019	New Englar		12	12	14	17	82.4	1	1	5	5	3	3	4	7	1	1	51	54	1	0	0	0.0
2020	New Englar	nd 16	30	33	26	28	92.9	0	0	6	6	7	7	11	12	2	3	51	108	3	0	0	0.0
2021	New Englar	nd 17	42	47	36	39	92.3	0	0	9	9	11	11	11	11	5	8	53	150	10	6	4	40.0
2022	New Englar	nd 17	32	35	32	37	86.5	1	1	9	9	8	8	10	14	4	5	54	128	32	10	3	56.2
2023	Tennessee	15	24	26	28	29	96.6	0	0	9	9	9	9	6	6	4	5	53	108	62	42	32	51.6
NFL T	otals	226	482	499	381	455	83.7	4	4	113	120	118	127	106	141	40	63	56 1	,625	763	339	195	25.6
						FG																	
PLAYO	_			19		-29	30-			-49)+				Kick							
Date	Team	GP	Ma	Att	Ma	Att	Pct		Att	Ma	Att	Ma	Att	Ma	Att		Att		Pts		InEZ		PctTB
2007	Dallas	1	2	2	1	1	100.0	0	0	0	0	1	1	0	0	0	0	34	5	4	0	0	0.0

Single-Game Highs

Playoff Totals

N.Y. Jets

New England

New England

2010

2019

2021

Field Goals Made - 5 (Five times, last at New Orleans 9/10/23)

8

1

2

2

3 66.7

2 100.0

100.0

85.7

0 0 0 0

0 0 1 1

0 0

0 0

Field Goal Attempts - 6 vs. Tennessee (11/28/21)

Longest Field Goal - 56 at Denver (10/17/10)

3

1

PATs Made - 6 (Five times, last vs. Cleveland 11/14/21)

8

1

13

PATs Attempted - 7 vs. N.Y. Jets (10/24/21)

Points - 18 vs. Tennessee (11/28/21)

Special Teams Tackles - 1 (2007), 1 (2008), 1 (2010), 1 (2016)

Playoff Single-Game Highs

Field Goals Made - 2 vs. Tennessee (1/4/20)

Field Goal Attempts - 2 vs. Tennessee (1/4/20)

Longest Field Goal - 44 at Buffalo (1/15/22)

PATs Made - 4 at New England (1/16/11)

PATs Attempted - 4 at New England (1/16/11)

Points - 7 vs. Tennessee (1/4/20)

Regular Season Game-Winning Field Goals (12)*

14 12

7

44

0

0

3

0 0

1

8.3

0.0

5.6

10/8/07 at Buffalo (53 yards)

2 1 1 0 0 42

1 0 0 0 0 36

11/7/10 at Detroit (30 yards, OT)

9/11/11 vs. Dallas (50 yards)

9/23/12 at Miami (33 yards, OT) 9/8/13 vs. Tampa Bay (48 yards)

10/7/13 at Atlanta (43 yards)

10/20/13 vs. New England (42 yards, OT)

10/1/17 vs. N.Y. Giants (34 yards)

11/9/20 at N.Y. Jets (51 yards)

11/29/20 vs. Arizona (50 yards)


10/10/21 at Houston (21 yards)

9/17/23 vs. L.A. Chargers (41 yards, OT)

Playoff Game-Winning Field Goals (1)*

1/8/11 at Indianapolis (32 yards)

* A game-winning field goal is defined as one that was the final score of the game and gave the kicker's team the lead at any time in the fourth quarter or



33 ERIC GARROR

DEFENSIVE BACK • 5'8" • 174 LBS • COLLEGE: LOUISIANA-LAFAYETTE ACOUIRED: FREE AGENT - 2023

NFL EXPERIENCE (NFL/TITANS): ROOKIE • HOMETOWN: MOBILE, ALA. GAMES PLAYED/GAMES STARTED: 10/2 (PLAYOFFS: 0/0)

PRO: The Titans signed Eric Garror as an undrafted free agent following a rookie camp tryout to add speed and depth to the defensive back rotation as well as the special teams room. The 5-foot-8-inch, 174-pounder appeared in 62 games over five seasons at Louisiana-Lafayette and totaled 129 tackles, 35 passes defensed and nine interceptions. The Mobile, Ala., native also returned 93 punts for 778 yards and three touchdowns.

CAREER HIGHLIGHTS:

- In 2021, Garror was a member of the Sun Belt Championship team at Louisiana-Lafayette. In the title game against Appalachian State, he recorded a pass breakup. The team also won the New Orleans Bowl that year.
- Returned two punts for touchdowns during his final season, including an 83-yarder in the season opener that earned him the Louisiana Sports Writers Association's Special Teams Player of the Week honor.

TITANS TIDBITS:

 The Louisiana-Lafayette product had a unique journey to the NFL. After going undrafted, Garror was invited to a rookie camp tryout by the Titans where he made an early impression. Garror continued to compete all the way through training camp before landing on the practice squad during final roster selection.

CAREER TRANSACTIONS:

- The Mobile, Ala., native was signed by the Titans as an undrafted free agent on May 15, 2023.
- Waived by the Titans on Aug. 29, 2023 and added to the practice squad a day later.
- Activated from the practice squad to the active roster standard elevation on Sept. 16, 2023.
- Signed by the Titans to the active roster from the practice squad on Oct. 28, 2023.

SEASON RECAPS:

2023 (10/2): Has tied for the team lead in passes defensed once in 2023 (vs. SEA). Made his NFL debut against the L.A. Chargers (9/17/23).

- Against L.A. Chargers (9/17), saw action as a reserve on special teams in his first career NFL contest.
- Against Atlanta (10/29), made his first career start as the nickelback and notched four tackles with a quarterback pressure. Served as the team's punt returner, totaling 32 yards on five returns for a 6.4-yard average
- At Pittsburgh (11/2), played as a reserve at cornerback and tallied a tackle.
- At Tampa Bay (11/12), saw action as a reserve at cornerback and collected five tackles, including a stop for loss and a quarterback pressure. Returned three punts for 23 yards with a long return of 15 yards. Teamed with Monty Rice to stuff Chase Edmonds for a two-yard loss on a short pass in the second quarter.
- At Jacksonville (11/19), played as a reserve at cornerback and recorded two tackles. Returned a punt for 15 yards with a fumble.
- Against Carolina (11/26), saw action as a reserve on special teams and returned two punts for 16 yards.
- Against Indianapolis (12/3), returned four punts for 36 yards with a long return of 15 yards.
- At Miami (12/11), saw action as a reserve at cornerback and notched a tackle. Returned four punts for 30 yards with a long return of 14 yards.
- Against Houston (12/17), saw significant action as a reserve at cornerback and tallied three tackles with a pass defensed. Broke up a pass intended for Xavier Hutchinson along the sideline late in the fourth quarter.

• Against Seattle (12/24), started at cornerback and produced two tackles with a pass defensed. Helped end a Seahawks' drive by breaking up a third-and-11 pass intended for Jake Bobo in the first stanza.

COLLEGE:


- Appeared in 62 games over five seasons at Louisiana-Lafayette (2018-22) and recorded 129 tackles, three tackles for loss, 35 passes defensed, one sack and nine interceptions. Also returned 93 punts for 778 yards and three touchdowns.
- As a graduate (2022), played in 13 games and recorded 26 tackles, two
 interceptions and eight passes defensed. Also returned 26 punts for 392
 yards and two touchdowns. His 15.1 yards per punt return was the thirdbest in the nation. Also returned three kickoffs for 51 yards. Was one of
 four players to return two punts for touchdowns. Earned first team All-Sun
 Belt Conference.
- As a senior (2021), appeared in 14 games. Tallied 23 tackles, two interceptions and nine passes defensed. Returned 24 punts for 139 yards and three kickoffs for 38 yards. Earned second-team All-Sun Belt Conference honors.
- As a junior (2020), started in 10 games and finished with 23 tackles, three interceptions and six passes defensed. Returned 20 punts for 156 yards and one touchdown. His three interceptions tied for the second most on the team, eighth most in the Sun Belt and 31st most nationally. His return yardage ranked 16th nationally, while he tied for fourth nationally with his one score. Also returned one kickoff for 28 yards. Earned third team All-Sun Belt Conference honors.
- As a sophomore (2019), started in all 14 games and recorded 35 tackles, 0.5 tackle for loss and eight passes defensed. Returned 25 punts for 127 yards and one kickoff for 10 yards. Ranked third in the Sun Belt and 30th in FBS with a 6.7 punt return yards per game.
- As a freshman (2018), appeared in 11 games. Tallied 22 tackles, one sack, two interceptions and four passes defensed.
- Graduated with a degree in general studies from Louisiana-Lafayette in December 2022.

- Attended McGill Toolen (Ala.) High School where he lettered in football and basketball.
- Finished his senior season with 29 tackles and four interceptions while on defense and also finished with 220 receiving yards and two touchdowns.
- Was part of the AHSAA All-State team and was an All-Coastal Alabama performer.
- Follow Garror on Twitter at @ericgarror5 and on Instagram at @egarror 7.
- Born Eric Kyleed Cameron Garror on Mar. 31, 2000 in Mobile, Ala.

										Ξ	RI	IC	G	A	R	R	DI	R'S	GA	ME-	B	Y-G	A	M													
2023 Ter	nessee	Titan	s																Dec 3	Ind	L	р	0	0	0	0.0	0.0	0	0	0	0	0	0	0	0	0	0
Date	Opp	W/L	P/S	Tot S	olo A	sst	Sk	- Yds	QBP	TFL	Int-	Yds -	TD	PD	FF I	FR - ۱	ds S	δpΤ	Dec 11	@ Mia	W	р	1	1	0	0.0	0.0	0	0	0	0	0	0	0	0	0	0
Sept 10	@ NO	L	PS																Dec 17	Hou	L	p	3	3	0	0.0	0.0	0	0	0	0	0	1	0	0	0	0
Sept 17	LAC	W	р	0	0	0	0.0	0.0	0	0	0	0	0	0	0	0	0	0	Dec 24	Sea	L	S	2	2	0	0.0	0.0	0	0	0	0	0	1	0	0	0	0
Sept 24	@ Cle	L	PS																Dec 31	@Hou																	
Oct 1	Cin	W	PS																Jan 6/7	Jax																	
Oct 8	@ Ind	L	PS																Totals		5-10	10/2	18	16	2	0.0	0.0	2	1	0	0	0	2	0	0	0	0
Oct 15	Bal	L	PS																l																		
Oct 29	Atl	W	S	4	4	0	0.0	0.0	1	0	0	0	0	0	0	0	0	0	l																		
Nov 2	@ Pit	L	р	1	1	0	0.0	0.0	0	0	0	0	0	0	0	0	0	0	l																		
Nov 12	@ TB	L	p	5	4	1	0.0	0.0	1	1	0	0	0	0	0	0	0	0	l																		
Nov 19	@ Jax	L	p	2	1	1	0.0	0.0	0	0	0	0	0	0	0	0	0	0	l																		
Nov 26	Car	W	p	0	0	0	0.0	0.0	0	0	0	0	0	0	0	0	0	0	l																		
																			I																		
	_	W	p	0	0	0	0.0	0.0	0	0	0	0	0	0	0	0	0	0																			

							ER	IC	G/	٩R	RO	R'	S I	REI	URN	GAI	ME.	BY-	GA	M	Ε								
2023 Tenn Date	essee Tita Opp		P/S			RETUR Yds	NS Avg	Lq	TD	K No	ICKOF Yds	F RETU		TD	Nov 19 Nov 26	@ Jax Car	L W	р	1	0	15 16	15.0 8.0	15	0	0	0		0	0
Sept 10	@ NO	L	PS	110		143	Avg	-y	10	110	143	Avy	-y	10	Dec 3	Ind	L	p p	4	0	36	9.0	15	0	0	0		0	0
Sept 17	LAC	W	р	0	0	0	-	0	0	0	0	-	0	0	Dec 11	@ Mia	W	p	4	1	30	7.5	14	0	0	0	-	0	0
Sept 24 Oct 1	@ Cle Cin	L W	PS PS												Dec 17 Dec 24	Hou Sea	L	p S	0	0	0		0	0	0	0	-	0	0
Oct 8	@ Ind	Ľ	PS												Dec 24 Dec 31	@ Hou	L	3	U	U	U	-	U	U	"	U	-	U	U
Oct 15	Bal	L	PS												Jan 6/7	Jax													
Oct 29	Atl	W	S	5	1	32	6.4	15	0	0	0	-	0	0	Totals		5-10	10/2	21	5	159	7.6	15	0	0	0	-	0	0
Nov 2	@ Pit	L	р	2	1	7	3.5	8	0	0	0	-	0	0															
Nov 12	@ TB	L	р	3	1	23	7.7	15	0	0	0	-	0	0															

					ERI	C GA	RR	OR'	S NF	L ST	ATI	STIC	S							
REGU	LAR SEASON			TAC	KLES						INT	ERCE	PTIOI	NS		FUN	/IBLE	S		
Year	Team	GP	GS	Tot	Solo	Asst	Sk	Yds	QBP	TFL	No	Yds	Lg	TD	PD	FF	FR	Yds	SpT	•
2023	Tennessee	10	2	18	16	2	0.0	0.0	2	1	0	0	0	0	2	0	0	0	0)
NFL T	otals	10	2	18	16	2	0.0	0.0	2	1	0	0	0	0	2	0	0	0	0)
REGU	LAR SEASON			PUN	T RET	URNS					KIC	(OFF I	RETU	RNS						
Year	Team	No	F(C	Yds	Avg		Lg	TD	N	0	Yds	F	٩vg	Lg	1	TD			
2023	Tennessee	21		5	159	7.6		15	0		0	0		-	C)	0			
NFL T	otals	21		5	159	7.6		15	0		0	0		-	C)	0			
Tackle Quarte Tackle	e-Game Highs es - 5 at Tampa erback Pressure es for Loss - 1 a s Defensed - 1	es - 1 it Tam	Twic	e, las ay (1	1/12/23	3)		/12/23)	Pun Pun	t Retu	rn Yaı	5 vs. A rds - 30 ng - 15	6 vs.	Indiar	napoli	s (12/	-	napoli	s	



5 TREVIS GIPSON

OUTSIDE LINEBACKER • 6'4" • 263 LBS • COLLEGE: TULSA

ACQUIRED: FREE AGENT - 2023

NFL EXPERIENCE (NFL/TITANS): 4/1 • HOMETOWN: CEDAR HILL, TEXAS

GAMES PLAYED/GAMES STARTED: 48/19 (PLAYOFFS: 0/0)

PRO: The Titans signed Trevis Gipson as a free agent at the start of the 2023 season. Prior to his arrival in Tennessee, the 6-foot-5-inch, 263-pounder spent three seasons with the Chicago Bears where he amassed 72 tackles, 10 sacks, five forced fumbles and a fumble recovery in 40 games with 19 starts.

CAREER HIGHLIGHTS:

 In 2021, Gipson collected 37 tackles and ranked second on the team with a career-best seven sacks. He led the team with five forced fumbles to go along with one fumble recovery and two passes defensed.

TITANS TIDBITS:

- Coming out of Cedar Hills (Texas) High School, Gipson only had one Division I offer from Tulsa. He made the most of the opportunity, adding 50 pounds of muscle during his redshirt season and becoming a starting defensive end by his junior year. Gipson is the highest-ever draft pick from Cedar Hills High School and along with Tulsa teammate Reggie Robinson, they became the first players to be drafted since 2011 and the first duo to be drafted in the same year since 1994.
- During the 2023 preseason while Gipson was a member of the Chicago Bears, he was able to put up one sack and eight pressures against the Titans, catching the eye of General Manager Ran Carthon. "I think Trevis (Gipson) had two sacks. One of them kind of pissed me off. I won't go into it, but it pissed me off. So when the opportunity came we saw him as someone that fit our scheme, which was a cool thing."

CAREER TRANSACTIONS:

- The Cedar Hills, Texas, native was selected by the Chicago Bears in the fifth round (155th overall) of the 2020 NFL Draft.
- · Released by the Bears on Aug. 29, 2023.
- · Signed by the Titans as a free agent on Aug. 31, 2023.

SEASON RECAPS:

2023 (8/0 - Tennessee): Has tied for the team lead in sacks once in 2023 (vs. CIN).

- At New Orleans (9/10), made his Titans debut as a reserve at outside linebacker and notched a quarterback pressure.
- Against L.A. Chargers (9/17), was inactive.
- At Cleveland (9/24), was inactive.
- Against Cincinnati (10/1), played as a reserve at outside linebacker and posted a sack with a forced fumble and a quarterback pressure. Came off the edge and strip-sacked Joe Burrow for an eight-yard loss and the loose ball was recovered by Kevin Byard late in the third quarter.
- At Indianapolis (10/8), saw action as a reserve at outside linebacker.
- In London, against Baltimore (10/15), played as a reserve at outside linebacker and registered a quarterback pressure.
- Against Atlanta (10/29), saw action as a reserve at outside linebacker and notched a tackle with two quarterback pressures.
- At Pittsburgh (11/2), played as a reserve at outside linebacker and tallied four tackles with a quarterback pressure. Combined with Jeffery Simmons to stonewall Najee Harris for a two-yard loss on a run off left guard in the third stanza.
- At Tampa Bay (11/12), saw action as a reserve at outside linebacker.
- At Jacksonville (11/19), was inactive.
- Against Carolina (11/26), was inactive.
- Against Indianapolis (12/3), was inactive.
- At Miami (12/11), was inactive.
- Against Houston (12/17), was inactive.
- Against Seattle (12/24), saw limited action as a reserve on special teams.

2022 (17/10 - Chicago): Played in all 17 games with 10 starts and posted 31 tackles, three sacks, a career-high 27 quarterback pressures, four tackles for loss and three passes defensed.

- Against San Francisco (9/11), played on both defense and special teams in the victory, finishing with three tackles and a pass defensed.
- Against Green Bay (9/18), matched a game-high with two sacks while also logging four total tackles. It marked his second-career multi-sack performance.
- At Minnesota (10/9), finished with a pair of combined tackles, one of which was for a loss. Also had a pass defensed.
- At Dallas (10/30), earned his first start of the season and recorded two tackles.
- At Detroit (1/1), recorded his 10th sack of his career for a loss of nine yards.

2021 (16/9 - Chicago): Played in 16 games with nine starts and tallied career-highs with 37 tackles, seven sacks and five forced fumbles. Also notched 24 quarterback pressures, seven tackles for loss, a fumble recovery and two passes defensed.

- Against Detroit (10/3), had three tackles, two tackles for loss, a pass defensed and a forced fumble. Recorded his first career sack dropping Jared Goff for a loss of 10 yards in the fourth quarter.
- At Las Vegas (10/10), logged a sack for the second straight week when he dropped Derek Carr for a loss of eight yards. Also had two tackles.
- At Tampa Bay (10/24), recorded his first career start and recorded a tackle.
- Against Baltimore (11/21), recorded a career-high five tackles, including two tackles for loss and one sack for a loss of 12 yards.
- At Detroit (11/25), forced and recovered a fumble, knocking a loose ball from Jared Goff's hands late in the second quarter. Also tallied two tackles.
- At Green Bay (12/12), recorded his fourth sack of the season late in the third quarter dropping Aaron Rodgers for a one-yard loss.
- At Seattle (12/26), logged half a sack on Russell Wilson and three tackles.
- Against N.Y. Giants (1/2), had two strip-sacks on Mike Glennon, marking the first multi-sack game of his career. Recorded three tackles
- At Minnesota (1/9), tallied four tackles, a stop for loss, half a sack and his fifth forced fumble of the season.

2020 (7/0, 0/0 - Chicago): Saw action in seven games his rookie season, recording four tackles and two quarterback pressures. Was inactive for nine regular season games and the Wild Card playoff game.

- At Detroit (9/13), made his NFL debut in the season opener seeing limited snaps on defense.
- At Minnesota (12/20), posted two tackles.

COLLEGE:

- Played in 49 games with 24 starts at Tulsa and recorded 114 tackles, 25.5 tackles for loss, 13 sacks and eight forced fumbles.
- As a senior (2019), played in 12 games with 11 starts. Earned first-team all-conference honors. Registered 49 tackles, 15 tackles for loss, eight sacks, six quarterback hurries and two forced fumbles.
- As a junior (2018), started all 12 games. Ranked second in the nation with five forced fumbles. Also tallied 46 tackles, nine tackles for loss, four sacks, three quarterback hurries and a pass break-up.
- As a sophomore (2017), played in 12 games with one start. Recorded 11 tackles, a pass break-up and a forced fumble.
- As a freshman (2016), played in all 13 games and recorded eight tackles.

• Graduated with a degree in organizational studies with minors in business | • Son of Thomas and Cassundra Gipson. Mother ran track at North Texas management and coaching from Tulsa in December 2019.

PERSONAL:

- · Attended Cedar Hill (Texas) High School for his senior season and Richardson Berkner High School his junior and sophomore seasons. Was a three-year defensive starter.
- Helped lead his prep team to the Class 6A state title.
- · Named to the Dallas Morning News top-100 for the Dallas-area, coming in rated No. 91, as a senior.
- · Coached by Joey McGuire at Cedar Hill.
- Has three siblings and his brother, Thomas, plays professional basketball in Finland.

- and father played basketball at Texas.
- Follow Gipson on Instagram and on Twitter at @trevisgipson.
- Born Trevis Gipson on June 13, 1997 in Cedar Hill, Texas.

								T	RE	V	S	G	IP	S	0	N'	S	Ш	ANS	6 G/	A IV	IE-	B)	/- C	A	M	Ξ										
2023 Ter				T-4 C	ela /	۱	CI.	Vda	OBB	TEI	Int 1	۰۷ ما	TD	ו חח	1	-D \	/da (CT	Dec 3	Ind	L	IA															
Date Sept 10	Opp @ NO	W/L L	P/S p	Tot S	010 A	0	0.0	- Yds 0.0	QBP	TFL 0	0	1 as - 0	עוי 0	ו ער 0	0	0	ras a	0 0	Dec 11 Dec 17	@ Mia Hou	W	IA IA															
Sept 17	LAC	W	IÀ																Dec 24	Sea	Ĺ	р	0	0	0	0.0	0.0	0	0	0	0	0	0	0	0	0	0
Sept 24 Oct 1	@ Cle Cin	W	IA n	1	1	0	1.0	8.0	1	0	0	0	0	0	1	0	0	0	Dec 31 Jan 6/7	@Hou Jax																	
Oct 8	@ Ind	Ĺ	p	0	0	0	0.0	0.0	0	0	0	0	0	0	0	0	0	0	Totals	Jax	5-10	8/0	6	1	5	1.0	8.0	6	0	0	0	0	0	1	0	0	0
Oct 15 Oct 29	Bal	L W	р	0	0	0	0.0	0.0	1	0	0	0	0	0	0	0	0	0																			
Nov 2	Atl @ Pit	L	p	4	0	4	0.0	0.0	1	0	0	0	0	0	0	0	0	0																			
Nov 12	@ TB	L	p	0	0	0	0.0	0.0	0	0	0	0	0	0	0	0	0	0																			
Nov 19 Nov 26	@ Jax Car	W	IA IA																																		

					TRE	VIS (GIP	SON	'S N	FL S	TAT	ISTI	CS						
REGU	LAR SEASON	I		TAC	KLES						INT	ERCE	PTIOI	NS		FUN	/IBLE	S	
Year	Team	GP	GS	Tot	Solo	Asst	Sk	Yds	QBP	TFL	No	Yds	Lg	TD	PD	FF	FR	Yds	SpT
2020	Chicago	7	0	4	1	3	0.0	0.0	2	0	0	0	Ō	0	0	0	0	0	1
2021	Chicago	16	9	37	23	14	7.0	53.5	24	7	0	0	0	0	2	5	1	0	2
2022	Chicago	17	10	31	17	14	3.0	21.0	27	4	0	0	0	0	3	0	0	0	0
2023	Tennessee	8	0	6	1	5	1.0	8.0	6	0	0	0	0	0	0	1	0	0	0
NFL T	otals	48	19	78	42	36	11.0	82.5	59	11	0	0	0	0	5	6	1	0	3

Single-Game Highs

Tackles - 5 vs. Baltimore (11/21/21)

Sacks - 2 (Twice, last at Green Bay 9/18/22)

Quarterback Pressures - 4 (Three times, last at Dallas 10/30/22)

Forced Fumbles - 2 vs. N.Y. Giants (1/2/22)


Fumble Recovery - 1 at Detroit (11/25/21)

Pass Defensed - 1 (Three times, last vs. San Francisco 9/11/22)

Tackles for Loss - 2 (Three times, last at Green Bay 9/18/22)

Additional Career Statistics

Special Teams Tackles - 1 (Three times, last at Las Vegas 10/10/22)



30 TAY GOWAN

CORNERBACK • 6'2" • 185 LBS • COLLEGE: CENTRAL FLORIDA ACQUIRED: FREE AGENT - 2023 • NFL EXPERIENCE (NFL/TITANS): 2/1

HOMETOWN: COVINGTON, GA.

GAMES PLAYED/GAMES STARTED: 6/0 (PLAYOFFS: 0/0)

PRO: The Titans signed Tay Gowan to the Titans' practice squad during the 2023 season. The 6-foot-2-inch, 185-pound defender brings depth and length to the cornerback position. The Covington, Ga., native was originally drafted by the Arizona Cardinals in the sixth round of 2021 NFL Draft but was traded to the Philadelphia Eagles midway through his rookie campaign. Gowan appeared in two games with the Eagles before joining the Minnesota Vikings in 2022.

CAREER HIGHLIGHTS:

 In 2019, Pro Football Focus gave Gowan an 80.1 coverage grade after he gave up just 20 receptions on 50 targets at Central Florida. According to the ratings site, his 26.6 passer rating allowed in single coverage in 2019 was the best in the nation.

TITANS TIDBITS:

- Gowan's driving force for his decision to opt out of his final year at Central Florida during the COVID-19 pandemic was his daughter, Skylar, who was born prematurely at just two pounds. He took action to not risk exposing her while navigating the unknown of the virus.
- Gowan was one of five Central Florida players, and one of three defensive backs selected in the 2021 Draft. Both marks set school records for a single draft.

CAREER TRANSACTIONS:

- The Covington, Ga., native was selected by the Arizona Cardinals in the sixth round (223rd overall) of the 2021 NFL Draft.
- Traded by the Cardinals along with a 2022 fifth round pick to the Philadelphia Eagles in exchange for tight end Zach Ertz on Oct. 15, 2021.
- Waived by the Eagles on Aug. 30, 2022.
- Signed by the Minnesota Vikings to the team's practice squad on Sept. 1, 2022.
- Activated from the Vikings practice squad to the active roster standard elevation on Nov. 19, 2022.
- Activated from the Vikings practice squad to the active roster standard elevation on Nov. 24, 2022.
- Activated from the Vikings practice squad to the active roster standard elevation on Dec. 10, 2022.
- Signed by the Vikings to a future's contract on Jan. 16, 2023.
- Waived by the Vikings on Sept. 7, 2023.
- Signed by the Titans to the team's practice squad on Oct. 9, 2023.
- Activated from the practice squad to the active roster standard elevation on Dec. 23, 2023.

SEASON RECAPS:

2023 (1/0 - Tennessee): Spent nine games on the Titans' practice sqaud.
Against Seattle (12/24), made his Titans debut and saw limited action as a reserve on special teams.

2022 (3/0, 0/0 - Minnesota): Saw action as a reserve in three games primarily on special teams. Spent 14 regular season games and the postseason contest on the Vikings' practice squad.

 Against Dallas (11/20), made his Vikings debut as a reserve on special teams

2021 (0/0 - Arizona; 2/0 - Philadelphia): Started his rookie season with the Cardinals and was inactive for five games before being traded to the Eagles on Oct. 15. Appeared in two games as a reserve with the Eagles and notched one defensive tackle and one special teams stop. Made his

NFL debut at Detroit (10/31/21).

- At Detroit (10/31), made his NFL debut as a reserve on defense and special teams. Tallied a special teams tackle on coverage units.
- Against Dallas (1/8), recorded his first career defensive tackle.

COLLEGE:


- Began his collegiate career at University of Miami (Ohio) (2016-2017), before transferring to Butler Community College (2018). Finished his collegiate career at University of Central Florida (2019). In three seasons, played in 24 games and totaled 59 tackles, eight interceptions, 12 passes defensed, three tackles for loss and a fumble recovery.
- As a senior (2020), opted out of the season due to the COVID-19 pandemic.
- As a junior (2019), transferred to Central Florida and played in 12 of 13 games, starting nine at cornerback. Tallied 31 tackles, two interceptions, eight passes defensed, a fumble recovery and a tackle for loss. Named second team All-American Conference by Pro Football Focus.
- As a sophomore (2018), transferred to Butler Community College and finished the season with 27 tackles, six interceptions, including one returned for a touchdown and four passes defensed. Earned first team All-Kansas Jayhawk Community College honors
- As a redshirt freshman (2017), appeared in three games at Miami (Ohio) and recorded a tackle.
- As a freshman (2016), redshirted.
- Majored in interdisciplinary studies at University of Central Florida.

- Attended Newton (Ga.) High School. Was a team captain and earned first team All-State as a senior.
- As a senior (2015), posted four interceptions and 15 pass breakups.
- Follow Gowan on Twitter at @focused_4
- Son of Linda Gowan and is the oldest of four children.
- Born Quentadrian Gowan on Jan. 7, 1998 in Covington, Ga.

	TAY GOWAN'S TITAI	ns gan	IE-	BY-	G٨	M	Ε										
2023 Tennessee Titans		Dec 3 Ind	L P	S													
	ds QBP TFL Int-Yds-TD PD FF FR-Yds SpT	Dec 11 @ Mia	W P	S													
Oct 15 Bal L PS		Dec 17 Hou	L P	S													
Oct 29 Atl W PS		Dec 24 Sea	L	p	0 0	0	0.0	0.0	0	0	0	0	0	0 0	0	0	0
Nov 2 @ Pit L PS		Dec 31 @Hou															
Nov 12 @ TB L PS		Jan 6/7 Jax															
Nov 19 @ Jax L PS		Totals	3-7	1/0	0 0	0	0.0	0.0	0	0	0	0	0	0 0	0	0	0
Nov 26 Car W PS																	
	'																

					TA	Y GO)WA	\N'S	NFL	. ST/	\TIS	TICS	5						
REGUI	LAR SEASON			TAC	KLES						INT	ERCE	PTIO	NS		FUN	/BLE	S	
Year	Team	GP	GS	Tot	Solo	Asst	Sk	Yds	QBP	TFL	No	Yds	Lg	TD	PD	FF	FR	Yds	SpT
2021	Philadelphia	2	0	1	0	1	0.0	0.0	0	0	0	0	0	0	0	0	0	0	1
2022	Minnesota	3	0	0	0	0	0.0	0.0	0	0	0	0	0	0	0	0	0	0	0
2023	Tennessee	1	0	0	0	0	0.0	0.0	0	0	0	0	0	0	0	0	0	0	0
NFL To	otals	6	0	1	0	1	0.0	0.0	0	0	0	0	0	0	0	0	0	0	1

Single-Game Highs
Tackles - 1 vs. Dallas (1/8/22)
Special Teams Tackles - 1 at Detroit (10/31/21)



22 Derrick **Henry**

RUNNING BACK • 6'3" • 247 LBS • COLLEGE: ALABAMA

ACQUIRED: 2ND ROUND - 2016 • NFL EXPERIENCE (NFL/TITANS): 8/8

HOMETOWN: YULEE, FLA.

GAMES PLAYED/GAMES STARTED: 117/86 (PLAYOFFS: 7/7)



Pro Bowl: 2019, 2020, 2022



Captain: 2020, 2021, 2022, 2023



Community Man of the Year: 2021, 2022

PRO: The Titans selected Heisman Trophy winner Derrick Henry in the second round of the 2016 NFL Draft out of the University of Alabama. The 6-foot-3-inch, 247-pounder is a powerful, downhill runner who displays tremendous speed and balance. The Yulee, Fla., native led the NFL from 2017 to 2022 in rushing yards (7,845), rushing touchdowns (73), rushing yards per game (90.2) and rushing attempts of 10-plus yards (197). Following a foot injury that sidelined him for half the 2021 season, Henry returned to form in 2022, ranking second in the NFL with 1,538 rushing yards and tied for fourth in the league with 13 total touchdowns. In 2021, he led the NFL with 937 rushing yards and 10 rushing touchdowns in the first eight weeks of the season before missing the final nine games of the regular season. In 2020, Henry secured the NFL's rushing title for the second consecutive year after recording 2,027 rushing yards and 17 rushing touchdowns, becoming the eighth player in NFL history to eclipse 2,000 rushing yards in a season. In 2019, Henry was the NFL's leading rusher with 1,540 yards and 16 rushing scores. He racked up 5,860 rushing yards and scored 55 rushing touchdowns during his first five NFL seasons, including consecutive 1,000-yard seasons each year from 2018-20. At Alabama, the Heisman Trophy winner set numerous school and SEC records while leading his team to a National Championship in 2015.

CAREER HIGHLIGHTS:

- In 2022, Henry was selected to his third career Pro Bowl after finishing second in the NFL with a team-best 1,538 rushing yards and 1,936 yards from scrimmage. He tied for fourth in the NFL with 13 total touchdowns.
- Henry recorded the sixth 200-yard rushing performance of his career during the 2022 campaign tying O.J. Simpson and Adrian Peterson for the most in NFL history.
- With his 13 rushing touchdowns in 2022, he joined LaDainian Tomlinson (nine), Adrian Peterson (seven), Shaun Alexander (five) and Michael Turner (five) as the only players in NFL history to rush for at least 10 touchdowns in five consecutive seasons.
- Henry holds the franchise records for most career touchdowns and most career rushing scores.
- He became the franchise's second player (Earl Campbell) and the 16th NFL player to reach 70 total touchdowns and 7,000 rushing yards within his first seven NFL seasons.
- From 2017-2022, Henry led the NFL in rushing yards (7,845), rushing touchdowns (73), rushing yards per game (90.2) and rushing attempts of 10-plus yards (197).
- Entering 2023, his 8,335 career rushing yards ranked third in franchise annals behind Eddie George (10,009) and Earl Campbell (8,574).
- Henry ranks second in franchise postseason history for career rushing attempts (156), rushing yards (732), and tied for third in rushing touchdowns (four).
- In 2021, Henry led the NFL with 937 rushing yards and 10 rushing touchdowns in the first eight weeks of the season before missing the final nine games of the regular season with a foot injury. He returned to start in the team's divisional playoff contest and rushed for 62 yards and one score.
- In 2020, Henry was named the NFL Offensive Player of the Year, Associated Press first-team All-Pro, and FedEx Ground Player of the Year for the second consecutive season after leading the NFL with a franchise-record 2,027 rushing yards, becoming the eighth player in NFL history to eclipse 2,000 rushing yards in a season. His 2,027 rushing yards gave him the fifth-highest total in NFL history behind Eric Dickerson's 2,105 (1984), Adrian Peterson's 2,097 (2012), Jamal Lewis' 2,066 (2003) and Barry Sanders' 2,053 (1997). Henry broke Chris Johnson's franchise mark of 2,006 rushing yards in 2009.

- Additionally, in 2020 he earned first-team All-Pro honors from Pro Football Focus, Pro Football Writers of America and Sporting News and was the 101 Awards AFC Offensive Player of the Year.
- Henry became the first player to lead the NFL in rushing yards in consecutive seasons (2019-20) since LaDainian Tomlinson (2006-07).
- In 2020, Henry became the fifth all-time NFL player to lead the NFL in rushing yards, attempts and rushing touchdowns in consecutive seasons. The last to do so prior to Henry was Cleveland's Leroy Kelly from 1967 to 1968. The only other players to achieve it are Jim Brown (1958-59), Steve Van Buren (1947-49) and Bill Paschal (1943-44).
- In 2020, Henry recorded three 200-yard rushing games in a season, becoming the fifth player in NFL history to do so, joining Earl Campbell (four in 1980), O.J. Simpson (1973), Tiki Barber (2005) and Jay Ajayi (2016). He became the first player in NFL history with five career games with at least 200 rushing yards and two rushing touchdowns.
- In the 2020 regular season finale at Houston (1/3/21), set the franchise record with 250 rushing yards, breaking his own club record of 238 rushing yards (12/6/18 vs. Jacksonville). Henry's 250 rushing yards tied for the 13th-best single-game total in the NFL since 1948.
- Henry set a career high with 17 rushing touchdowns in 2020, finishing with the second-best total in franchise history behind Earl Campbell's 19 rushing touchdowns in 1979.
- In 2020, Henry totaled 1,221 rushing yards in road games, the most by any NFL running back since 1948. The previous high was held by Eric Dickerson (1,087 in 1984). Dating back to 2019, he had a streak of nine consecutive road games with at least 100 rushing yards, passing Chris Johnson (eight games from 2009-10) for the second-longest such streak in NFL history behind only Barry Sanders' 10-game road streak (from 1996-97).
- Henry totaled 2,141 scrimmage yards (2,027 rushing and 114 receiving) in 2020 to finish second in franchise history behind Chris Johnson's 2,509 scrimmage yards in 2009.
- Recorded 10 total 100-yard rushing games in 2020 to tie Earl Campbell (1980) for the third-most in franchise history. Only Campbell in 1979 (11) and Chris Johnson in 2009 (12) had more.
- Henry became the NFL's first player to rush for at least 175 and two touchdowns four times in a season in 2020.
- In 2020, Henry joined Terrell Davis (1997-98), Shaun Alexander (2004-05) and Larry Johnson (2005-06) as the only players in NFL history to rush for 1,500 yards and 15 touchdowns in two consecutive seasons.
- From 2019-20, Henry established a streak of 20 consecutive games in the regular season and playoffs with at least 18 rushing attempts, the secondlongest streak of its kind in the NFL since 1948. The only player with more consecutive 18-carry games in the regular season and postseason was Emmitt Smith, whose streak was 23 games with the Dallas Cowboys from 1995 to 1996.
- In 2020, he became the first player in NFL history to produce more than one overtime touchdown run in a season. He joined LaDainian Tomlinson as the NFL's only players with multiple career touchdown runs in overtime. Tomlinson had three during his career.
- In 2020, Henry joined Bo Jackson, Ahman Green, Chris Johnson and Lamar Miller as the only NFL players to record two career rushing touchdowns of at least 90 yards. Henry joined Miller (two 97-yard touchdown runs) as the only players to ever record multiple touchdown runs of at least 94 yards.
- In 2019, Henry was the NFL's leading rusher with a then career-best 1,540 rushing yards on a career-high 303 carries for a career-high 16

rushing touchdowns.

- In 2019, Henry received numerous awards and recognition, including the NFL's FedEx Ground Player of the Year, second-team All-Pro by the Associated Press and his first career Pro Bowl selection.
- In 2019, led the AFC, ranked third in the NFL, and led the team with a career-high 18 total touchdowns.
- Ranked second in the AFC and fourth in the NFL with a career-high 1,746 yards from scrimmage in 2019.
- In 2019, Henry recorded eight 100-yard rushing performances including the postseason.
- In 2019, moved into fifth place on the franchise's all-time rushing touchdowns list after passing Lorenzo White (29) against Kansas City (11/10/19). In the same game, Henry also became the ninth player in franchise history to reach 3,000 career rushing yards.
- In Week 17 of the 2019 season, he was named AFC Offensive Player of the Week after his performance at Houston (12/29/19), where he rushed a season-high 32 times for a season-best 211 yards with three touchdowns to secure the NFL's rushing title.
- In 2019, became the sixth player in franchise history with at least 12 touchdowns in two or more consecutive seasons.
- In 2019, joined Napoleon Kaufman (1997-99) and Robert Smith (1997-2000) as the only players in NFL history to record a rushing touchdown of at least 70 yards in three consecutive seasons.
- Passed Steve McNair (3,439 career rushing yards) for sixth place on the team's all-time rushing list, and later passed Hoyle Granger (3,514) for fifth place on the team's all-time rushing list in 2019.
- In 2019, Henry started all three of the team's playoff games and finished the postseason with 83 carries for a league-best 446 yards and two touchdowns, all of which set career-highs. His 446 rushing yards in the postseason ranked second in franchise playoff history behind Eddie George's 449 rushing yards during the 1999 playoffs.
- In 2019, during Wild Card Weekend at New England (1/4/20), Henry set a then-franchise playoff record with 182 rushing yards on 34 carries and a touchdown, which marked the second-most yards on the road in an NFL playoff game since 1950. The following week during the Divisional Round at Baltimore (1/11/20), set a franchise playoff record with 195 rushing yards on 30 carries.
- In 2018, Henry was named to the PFWA All-AFC team after setting then single-season career highs in carries (215), rushing yards (1,059), rushing long (99t), and touchdowns (12).
- 2018 marked Henry's first career 1,000-yard season. He finished sixth in the NFL in rushing yards.
- In 2018, named AFC Offensive Player of the Week for Week 13 after collecting a franchise-best 238 rushing yards with a franchise-tying four rushing touchdowns against Jacksonville on Thursday Night Football (12/6). In the same game, he scored four rushing touchdowns to tie the franchise's single-game record (Earl Campbell, Lorenzo White).
- In Week 13 of the 2018 season, recorded the second 99-yard touchdown run in NFL history (Tony Dorsett). The run also set the mark for the longest touchdown run in franchise history and tied for the longest scrimmage play in NFL history. He also became the second player in NFL history with a rushing touchdown of at least 90 yards and a rushing touchdown of at least 50 yards in the same game (Chris Johnson).
- In 2018, named AFC Offensive Player of the Month for December after registering 97 carries for 625 yards and eight touchdowns.
- In 2018, became the seventh NFL player since the 1970 AFL-NFL merger with at least four rushing touchdowns and at least 200 rushing yards in a game (Clinton Portis, Barry Sanders, Doug Martin, Jonas Gray, Mike Anderson and Corey Dillon). Henry became the first to accomplish the feat in fewer than 20 carries (17).
- In 2017, Henry led the Titans with 744 rushing yards on 176 carries, and he rushed for five touchdowns for the second consecutive season.
- In the team's Wild Card playoff victory at Kansas City on Jan. 6, 2018, Henry recorded a franchise postseason record of 191 scrimmage yards (156 rushing, 35 receiving), breaking a 57-year-old postseason record set on Jan. 1, 1961, when Billy Cannon had 178 scrimmage yards against the Los Angeles Chargers. Henry's 156 rushing yards ranked second in franchise postseason history (162 by Eddie George on Jan. 16, 2000).
- In 2016, Henry rushed for 490 yards and five touchdowns to become the third rookie for the franchise in the "Titans era" to score at least five touchdowns in a season, joining Vince Young (seven rushing touchdowns in 2006) and Chris Johnson (nine rushing and one receiving in 2008).

- Despite playing just three seasons and not seeing extensive action in his first campaign at Alabama, Henry finished his career as the school's all-time rushing leader with 3,591 yards.
- As a senior in 2015, Henry claimed the Heisman Trophy and led his team to the College Football Playoff National Championship. He also won the Doak Walker and Maxwell Award and was selected as the Walter Camp Player of the Year after rushing for an Alabama and Southeastern Conference record 2,219 yards.

TITANS TIDBITS:

- In high school, Henry broke the 51-year-old national high school rushing record with 12,124 yards after compiling 4,261 rushing yards as a senior.
- Henry sealed an Iron Bowl victory with an epic, career-best 271 rushing yards against the Tigers in 2015. He put the Crimson Tide on his back by carrying the ball a school-record 46 times. His 271 rushing yards were 11 more yards than Auburn had in total offense (260). He ended the game with 14 consecutive rushes to run out the clock.
- His late grandmother, Gladys Henry, helped raise him and played a key inspirational role in his development. In 2018, he fulfilled a promise to her and graduated from Alabama with his bachelor's degree. He has a portrait tattoo of her on his chest.
- Gladys Henry nicknamed him "Shocka" as a baby because he "shocked the whole family" when he was born.
- Henry has been growing out his hair since he was in elementary school.
- In 2021 and 2022, Henry was named the Titans nominee for the Walter Payton Man of the Year. Henry is the founder of the Two All Foundation, which exists to level the playing field for today's youth by giving back to both the Nashville community and Henry's hometown of Yulee, Fla.
- Henry is a minority owner of Nashville SC. He became only the fourth NFL player in history to serve as an owner of an MLS team.

CAREER TRANSACTIONS:

• The Yulee, Fla., native was selected by the Titans in the second round (45th overall) the 2016 NFL Draft.

SEASON RECAPS:

2023 (15/15): Ranks third in the AFC with a team-best 972 rushing yards. Ranks fifth in the AFC with 11 touchdowns. Has 40 career 100-yard rushing performances (including the playoffs), including three in 2023 (vs. CIN, vs. ATL, vs. IND). Has led or tied for the team lead in rushing yards 14 times in 2023 (at NO, vs. LAC, at CLE, vs. CIN, at IND, vs. BAL, vs. ATL, at PIT, at TB, at JAX, vs. CAR, vs. IND, at MIA, vs. SEA). Has led or tied for the team lead in receptions twice in 2023 (vs. ATL, vs. HOU). Passed Earl Campbell (8,574 rushing yards with the franchise) for second place on the franchise's all-time rushing list against Cincinnati (10/1/23). Became the eighth player in NFL history to reach 9,000 rushing yards and 80 rushing touchdowns before celebrating his 30th birthday, joining Adrian Peterson, Barry Sanders, Emmitt Smith, Jim Brown, LaDainian Tomlinson, Eric Dickerson and Marshall Faulk. Became the seventh NFL player in the Super Bowl era (1966-present) to reach 8,000 rushing yards and 80 rushing touchdowns within his first eight seasons. Selected as a captain by his teammates. Became the third player in NFL history to record 10 or more rushing touchdowns in six consecutive seasons, joining LaDainian Tomlinson (nine seasons) and Adrian Peterson (seven). Surpassed 10,000 combined career rushing yards (10,039) in the regular season (9,307) and postseason (732) against Seattle (12/24/23).

- At New Orleans (9/10), started at running back and led the team with 63 rushing yards on 15 carries. Snared two receptions for 56 yards. Kickstarted the Titans' second scoring drive with an 18-yard rumble in the first quarter. Set up the Titans' third field goal with a 46-yard gain on a screen pass in the second stanza.
- Against L.A. Chargers (9/17), led the team with 80 rushing yards on 25 carries, including his first rushing touchdown of the campaign. Snared three receptions for 15 yards. Cut the Chargers' lead to 11-7 with a one-yard touchdown plunge in the second quarter. Fueled the Titans' second scoring drive with a 23-yard jaunt in the second stanza. Extended the Titans' game-winning scoring drive with a two-yard rumble on third-and-two in overtime.
- At Cleveland (9/24), rushed 11 times for 20 yards.
- Against Cincinnati (10/1), carried the ball 22 times for 122 yards with a touchdown. Threw his fourth-career touchdown pass with a two-yard toss and hauled in a reception for 11 yards. Extended the Titans' opening scoring drive with a pair of third-and-one rushes in the first quarter. Gave

the Titans a 17-3 lead with a 29-yard touchdown rumble in the second stanza. Lined up in the King Cat and delivered a jump pass to Josh Whyle for a two-yard touchdown late in the first half. Early in the third quarter, he moved past Earl Campbell (8,574 rushing yards with the franchise) for second place on the franchise's all-time rushing list.

- At Indianapolis (10/8), rushed 13 times for 43 yards and caught three passes for 19 yards. In the first half, he moved into second place in franchise history in career scrimmage yards, surpassing Chris Johnson.
- In London, against Baltimore (10/15), carried the ball 12 times for 97 yards with a touchdown. Caught two passes for 16 yards. Set up the Titans' second score of the afternoon with a 63-yard jaunt off a direct snap to the Ravens' nine-yard line in the third quarter. Cut the Ravens' lead to 18-13 with a 15-yard touchdown run in the third quarter.
- Against Atlanta (10/29), carried the ball 22 times for 101 yards, his 39th career 100-yard rushing performance. Tied for the team lead with four catches for 21 yards. Extended the Titans' opening touchdown drive with a five-yard catch on third-and-one in the first quarter.
- At Pittsburgh (11/2), rushed 17 times for 75 yards with a touchdown.
 Caught three passes for 27 yards with a long reception of 23 yards.
 Extended the Titans' opening scoring drive with a six-yard rush on fourth-and-one in the first quarter.
 Gave the Titans a 10-7 lead with a two-yard touchdown run on third-and-goal in the second quarter.
- At Tampa Bay (11/12), carried the ball 11 times for 24 yards and caught one pass out of the backfield. Extended the Titans' opening scoring drive with a two-yard run on third-and-one in the first quarter.
- At Jacksonville (11/19), rushed 10 times for 38 yards and caught one pass for six yards.
- Against Carolina (11/26), carried the ball 18 times for 76 yards with a season-best two rushing touchdowns. With his 83rd and 84th career rushing touchdowns, he surpassed Corey Dillon and Jim Taylor for the 17th highest total in NFL history. In the first quarter, he moved past the 9,000-yard career rushing mark to become the 38th player in NFL history to reach the plateau. Extended the Titans' opening touchdown drive with a three-yard rush on fourth-and-one in the first quarter. Gave the Titans a 7-0 lead with a one-yard touchdown plunge in the opening stanza. Extended the Titans' lead to 14-3 with a 10-yard touchdown jaunt late in the second quarter.
- Against Indianapolis (12/3), rushed 21 times for 102 yards with two rushing touchdowns before leaving the game with an injury early in the fourth quarter. Caught one pass for 18 yards. Scored his 85th and 86th career rushing touchdowns to move past Marshawn Lynch (85) and tie Priest Holmes (86) for 15th place the NFL's all-time list for career rushing touchdowns. Gave the Titans an early 7-0 lead with a 22-yard touchdown run off left tackle early in the first quarter. Kept the Titans' second touchdown drive alive with a two-yard rumble on third-and-one in the second quarter. Increased the Titans lead to 17-7 with a five-yard touchdown jaunt up the middle in the second stanza.
- At Miami (12/11), led the team with 34 rushing yards and two rushing touchdowns. With his 87th and 88th career rushing touchdowns, he surpassed Priest Holmes (86) for 15th place in NFL history. Matched the best streak of his career (Sept. 27–Oct. 18, 2020) by scoring two rushing touchdowns in three consecutive games. Caught a 17-yard pass out of the backfield. Evened the score at 7-7 with a one-yard touchdown run out of the KingCat in the second quarter. Gave the Titans a 28-27 lead with the game-winning, three-yard touchdown plunge late in the final stanza.
- Against Houston (12/17), posted nine rushing yards. Led the team with four receptions. Extended the Titans' opening touchdown drive with a oneyard plunge on fourth-and-one in the first stanza.
- Against Seattle (12/24), rushed 19 times for 88 yards with a touchdown. Threw a 12-yard touchdown pass and caught one pass for 11 yards. Registered his third career game with a passing touchdown and a rushing touchdown. He became the fourth running back in NFL history to rush for at least one touchdown and pass for at least one touchdown three or more times during his career. Gave the Titans a 7-0 lead with a 12-yard touchdown pass to Chig Okonkwo early in the second quarter. Gave the Titans a 17-13 advantage with a two-yard touchdown plunge late in the final stanza.

2022 (16/16): Named to his third career Pro Bowl. Ranked second in the NFL with a team-best 1,538 rushing yards and 1,936 yards from scrimmage. Tied for fourth in the NFL with 13 total touchdowns. Tied for third on the team with a career-high 33 receptions for a career-best 398 receiving yards. Completed both of his pass attempts for four yards with a touchdown. Selected as a captain by his teammates. Has 37 career 100-yard rushing performances (including the playoffs), including nine in 2022

- (at IND, at WAS, vs. IND, at HOU, at KC, vs. JAX, at LAC, vs. HOU, at JAX). Led the team in rushing yards 14 times in 2022 (vs. NYG, vs. LV, at IND, at WAS, vs. IND, at HOU, at KC, vs. DEN, at GB, vs. CIN, vs. JAX, at LAC, vs. HOU, at JAX). Led or tied for the team lead in receptions three times in 2022 (vs. LV, vs. IND, at LAC). Led the team lead in receiving yards twice in 2022 (vs. CIN, at LAC). Became the franchise's second player (Earl Campbell) and the 16th NFL player to reach 70 total touchdowns and 7,000 rushing yards within his first seven NFL seasons. Set the franchise's alltime career touchdown record (75) with a pair of rushing scores at Houston (10/30/22). Recorded the sixth 200-yard rushing performance of his career at Houston (10/30/22) to tie O.J. Simpson and Adrian Peterson for the most in NFL history. Named AFC Offensive Player of the Month for October after rushing for 563 yards with five rushing touchdowns in four Titans' victories. With his 10th touchdown of the season at Green Bay (11/17/22), he joined LaDainian Tomlinson (nine), Adrian Peterson (seven), Shaun Alexander (five) and Michael Turner (five) as the only players in NFL history to rush for at least 10 touchdowns in five consecutive seasons.
- Against Las Vegas (9/25), led the team with 85 rushing yards on 20 carries with a touchdown. Led the team with five receptions for 58 yards. Recorded his 18th career game with at least 140 scrimmage yards. Increased the Titans' lead to 14-3 with a one-yard touchdown plunge early in the second quarter. Scored his 70th career touchdown (67th rushing touchdown) becoming the third Titans/Oilers player to reach the end zone 70 times with the franchise.
- At Indianapolis (10/2), carried the ball 22 times for 114 yards with a touchdown. Hauled in three receptions for 33 yards out of the backfield. Gave the Titans a 14-0 advantage with a 19-yard touchdown sprint off right end in the first quarter. On a 12-yard run in the first quarter, he became the fourth player in franchise history to reach 7,000 career rushing yards.
- At Washington (10/9), rushed 28 times for 102 yards with a pair of touchdown runs. Hauled in two receptions for 30 yards. Gave the Titans a 14-10 halftime lead with a one-yard touchdown rumble late in the second quarter. Scored the game-winning touchdown on a one-yard plunge late in the third stanza. Joined Earl Campbell as the franchise's only players to reach 70 career rushing touchdowns.
- Against Indianapolis (10/23), carried the ball 30 times for 128 yards. Logged his third consecutive 100-yard rushing game and his 31st career 100-yard rushing game. Tied for the team lead with three catches for 10 yards. Helped seal the victory with a pair of first downs late in the fourth quarter—first on an 11-yard carry and then a 21-yarder.
- At Houston (10/30), named AFC Offensive Player of the Week after rushing for 219 yards and two touchdowns on a season-high 32 carries. Set the franchise's all-time career touchdown record with a pair of rushing scores. Recorded the sixth 200-yard rushing performance of his career to tie O.J. Simpson and Adrian Peterson for the most in NFL history. He logged his fourth consecutive 200-yard rushing game against the Texans. Registered his sixth career game with at least 200 rushing yards and at least two rushing touchdowns, the most in the NFL since 1950. Kickstarted his big day on the ground with a 41-yard jaunt up the middle on the second play from scrimmage. Gave the Titans a 7-3 lead with a 29-yard touchdown run in the second quarter. On fourth-and-goal in the third quarter he reached the end zone on a one-yard run to score his 75th career touchdown (72 rushing and three receiving), breaking Eddie George's franchise touchdown mark (74). Helped seal the victory with seven carries for 64 rushing yards on the Titans' final field goal drive, including a 17-yard rumble on third-and-two in the fourth quarter.
- At Kansas City (11/6), led the team with 115 rushing yards on 17 carries with two rushing scores. Scored his 73rd career rushing touchdown on a four-yard carry in the second quarter and his 74th career rushing touchdown on a one-yard run in the second quarter. In doing so, he passed Earl Campbell (73) for the most rushing touchdowns in franchise history. Cut the Chiefs' lead to 9-7 with a four-yard touchdown plunge out the KingCat in the second stanza. Jumpstarted the Titans' second touchdown drive with a 56-yard sprint off right tackle in the second quarter. Gave the Titans a 14-9 lead with a one-yard touchdown run in the second quarter. Hit the 100-yard rushing mark on the final play of the third quarter to tally his fifth consecutive 100-yard rushing game, which tied for the best streak of his career (five games in 2021).
- At Green Bay (11/17), carried the ball 28 times for 87 yards with a touchdown. Completed both of his passes for four yards with a touchdown. Hauled in two catches for 45 yards. Increased the Titans' lead to 14-6 with a four-yard touchdown rumble late in the second quarter. Set up the Titans'

third touchdown with a 42-yard gain on a screen pass in third quarter. Gave the Titans a 20-9 lead with a three-yard touchdown pass to Austin Hooper in the third quarter.

- Against Jacksonville (12/11), rushed 21 times for 121 yards with a touchdown. Hauled in three passes for 34 yards. Passed Chris Johnson (7,965) for third place on the franchise's all-time career rushing list. His 96 rushing yards in the first quarter set a career high for rushing yards in the opening quarter. Gave the Titans an early 7-0 lead with a three-yard touchdown rumble in the opening quarter. Set up the Titans' second touchdown with a 50-yard scamper down the right sideline in the first quarter.
- At L.A. Chargers (12/18), played in his 100th career regular season game and carried the ball 21 times for 104 yards with a touchdown. Tied for the team lead with four catches for a team-best 59 receiving yards. Became the seventh player in NFL history to record 8,000 rushing yards and 75 rushing touchdowns (77) within his first 100 NFL games. Evened the score at 7-7 with a four-yard touchdown run on a direct snap in the first stanza.
- Against Houston (12/24), rushed 23 times for 126 yards with a touchdown.
 Caught two passes out of the backfield. Gave the Titans an early 7-0 lead with a 48-yard touchdown jaunt off right quard in the first quarter.
- At Jacksonville (1/7), carried the ball 30 times for 109 yards and hauled in one reception for 19 yards.

2021 (8/8, 1/1): Honored as the team's Walter Payton Man of the Year nominee. Started the first eight games of the season and led the NFL with 937 rushing yards, 1,091 yards from scrimmage, 10 touchdowns and 56 total first downs before being placed on injured reserve on Nov. 1. Hauled in 18 receptions for 154 yards. Missed the final nine regular season games before returning as a starter for the postseason contest and rushing for 62 yards on 20 carries with a touchdown. Selected as a captain by his teammates. Has 28 career 100-yard rushing performances (including the playoffs), including five in 2021 (at SEA, vs. IND, at NYJ, at JAX, vs. BUF). Henry joined Eddie George (10,009), Earl Campbell (8,574) and Chris Johnson (7,965) as the only players in franchise history to reach 6,000 career rushing yards. Led the team in rushing yards eight times in 2021 (vs. ARI, at SEA, vs. IND, at NYJ, at JAX, vs. BUF, vs. KC, at IND). Tied for the team lead in receptions once in 2021 (at SEA). Ranks second in franchise history with 65 career rushing touchdowns.

- Against Arizona (9/12), carried the ball 17 times for 58 yards and hauled in three passes for 19 yards.
- At Seattle (9/19), named AFC Offensive Player of the Week after leading the team with 182 rushing yards on a career-high 35 carries with three touchdowns. Snared a career-best six receptions for 55 yards. Kept the Titans' first touchdown drive alive with a four-yard run on third-and-one in the third quarter. Became the fourth player in NFL history with 10 career games with at least 150 rushing yards and two rushing touchdowns, joining Jim Brown (13), LaDainian Tomlinson (12) and Barry Sanders (10). Cut the Seahawks' lead to 24-16 with a nine-yard touchdown run in the third stanza. On his first touchdown of the day, he passed Chris Johnson (58) for third place on the team's all-time touchdowns list. Rumbled for a 60-yard touchdown run down the left sideline early in the fourth quarter. Converted a key third-and-one late in the fourth quarter with a four-yard run down to the Seahawks' one-yard line. Tied the score at 30-30 with a one-yard touchdown plunge with 29 seconds remaining in regulation. Rushed four times for 21 yards during the game-winning scoring drive in overtime.
- Against Indianapolis (9/26), led the team with 113 rushing yards on 28 carries. Snared three receptions for 31 yards. Extended the Titans' second touchdown drive with an eight-yard run on third-and-one in the second quarter. Made it a two-possession game at 22-13 with a two-point conversion run in the fourth quarter.
- At N.Y. Jets (10/3), led the team with 157 rushing yards on 33 carries with a score. Became the third player in NFL history with at least 150 rushing yards in three consecutive road games, joining Earl Campbell and O.J. Simpson. Hauled in two passes for 20 yards out of the backfield. Rushed four times for 50 yards during the Titans' initial touchdown drive. Gave the Titans a 17-10 lead with a one-yard touchdown plunge early in the fourth quarter.
- At Jacksonville (10/10), led the team with 130 rushing yards on 29 carries with three rushing scores. Increased the Titans' lead to 14-6 with a one-yard touchdown plunge on the first play of the second quarter. Made the score 31-13 with a nine-yard touchdown run in the third stanza. Sealed the victory with a 10-yard touchdown jaunt late in the fourth quarter. With his first rushing touchdown of the day, he became the third player in franchise history to reach 60 rushing touchdowns, joining Earl Campbell (73) and

Eddie George (64).

- Against Buffalo (10/18), named AFC Offensive Player of the Week for the second time in 2021. Carried the ball 20 times for a team-best 143 rushing yards with three rushing scores, while setting a career-best with his fifth consecutive 100-yard rushing performance. Joined Eric Dickerson as the NFL's only players since 1960 with 750 rushing yards and 10 rushing touchdowns in the first six games of a season. Hauled in two passes for 13 yards. Gave the Titans a 7-6 lead with a 76-yard touchdown run up the middle in the second quarter. It was the third-longest touchdown run of his career. The run was his fourth career rushing touchdown of at least 75 yards and his fifth overall touchdown of at least 75 yards (one receiving). Helped the Titans re-gain the lead with a three-yard touchdown rumble off left tackle in the third quarter. Scored the eventual game-winning touchdown on a 13-yard blast off left tackle in the fourth quarter. Passed Eddie George (64) for second place on the franchise rushing touchdowns list.
- Against Kansas City (10/24), led the team with 86 rushing yards on 29 carries. Threw his first career regular season touchdown pass. Hauled in two receptions for 16 yards. Gave the Titans an early 7-0 lead with a five-yard touchdown pass to MyCole Pruitt in the first quarter. Extended the Titans' final scoring drive with a four-yard run on third-and-one late in the second quarter.
- At Indianapolis (10/31), led the team with 68 rushing yards on 28 carries. Of all players in NFL history with a 2,000-yard rushing season, his 937 rushing yards in 2021 are the most of any player in their first eight games in the season after hitting the 2,000-yard mark. Kept a Titans' fourth-quarter scoring drive alive with a three-yard run on third-and-one early in the final quarter.
- Against Cincinnati (1/22), returned to the lineup for the first time since Oct. 31 and rushed 20 times for 62 yards with a touchdown. Ranks second in franchise postseason history with 732 career rushing yards. Evened the score at 6-6 by taking a direct snap and rumbling for a three-yard touchdown run in the second quarter.

2020 (16/16, 1/1): Named NFL Offensive Player of the Year, selected Associated Press first-team All-Pro and named to his second career Pro Bowl. Name NFL's FedEx Ground Player of the Year for the second consecutive season. Started all 16 games and led the NFL with a franchise-record 2,027 rushing yards becoming the eighth player in NFL history to eclipse 2,000 rushing yards in a season. Became the first player since LaDainian Tomlinson (2006-07) to lead the NFL in rushing yards in consecutive seasons. Became the fifth all-time NFL player to lead the NFL in rushing yards, attempts and rushing touchdowns in consecutive seasons and the first since 1967-68. Led the NFL with 2,141 yards from scrimmage which ranks second in franchise history. Led the NFL with a career-high 17 rushing touchdowns. Started the postseason contest and rushed 18 times for 40 yards with three receptions for 11 yards. Selected as a captain by his teammates. Led the team in rushing yards 17 times in 2020 (at DEN, vs. JAX, at MIN, vs. BUF, vs. HOU, vs. PIT, at CIN, vs. CHI, vs. IND, at BAL, at IND, vs. CLE, at JAX, vs. DET, at GB, at HOU, vs. BAL). Named AFC Offensive Player of the Month for October after averaging a leaguehigh 114.7 rushing yards per game, totaling an AFC-high 344 yards on 61 attempts and scoring an NFL-best five rushing touchdowns. Became the third player in franchise history to rush for 1,200 yards and 10 touchdowns in at least two consecutive seasons. Passed Lorenzo White (4,079 career rushing yards) for fourth place on the franchise's all-time rushing list at Minnesota (9/27/20). Became the fourth player in franchise history to hit 40 career rushing touchdowns at Minnesota (9/27/20). Registered his 50th career touchdown (rushing and receiving) at Baltimore (11/22/20), becoming the fifth player in franchise history to score at least 50 career touchdowns of any kind. Became the first player in NFL history with multiple game-winning overtime touchdowns in a single season (vs. HOU, at BAL). Went over the 5,000-yard career rushing mark and became the fourth player in franchise history to reach the plateau at Indianapolis (11/29/20). Logged his fourth career game with at least 200 rushing yards and two touchdowns at Jacksonville (12/13/20), becoming the NFL's first player to record four such performances, breaking Jim Brown's NFL record of three games that was later matched by Barry Sanders and LaDainian Tomlinson. Became the NFL's fifth player to rush for at least 175 and two touchdowns three times in a season, joining Baltimore's Jamal Lewis (2003), the New York Giants' Joe Morris (1986), San Diego's LaDainian Tomlinson (2006) and Miami's Ricky Williams (2002).

• At Denver (9/14), led the team with 116 rushing yards on 31 carries. Caught three passes for 15 yards out of the backfield. Became the third player in franchise history to record 10 consecutive regular season games

with at least 80 scrimmage yards. Extended the Titans' initial scoring drive with an 11-yard rush on third-and-one in the second quarter.

- Against Jacksonville (9/20), rushed 25 times for 84 yards. Became the second player in franchise history to record 11 consecutive regular season games with at least 80 scrimmage yards. Extended the Titans' third touchdown drive with a seven-yard run on third-and-three in the second quarter.
- At Minnesota (9/27), rushed 26 times for 119 yards with two touchdowns. Snared two passes for 11 yards. Extended the Titans' scoring drive in the second quarter with a one-yard rush on fourth-and-one. Cut the Vikings' lead to 24-19 with a one-yard touchdown plunge in the third quarter. Gave the Titans a 25-24 lead with a one-yard touchdown rumble late in the third stanza.
- Against Buffalo (10/13), started at running back and carried the ball 19 times for 57 yards with two touchdowns. It was his 10th career game with at least two rushing touchdowns. Caught one pass for six yards. Gave the Titans a 14-7 advantage with a one-yard touchdown plunge on the third play of the second quarter. Increased the Titans lead to 35-16 with a nine-yard touchdown jaunt off right end in the final quarter.
- Against Houston (10/18), named AFC Offensive Player of the Week after recording 22 carries for a team-best 212 yards and two touchdowns, recording his third career 200-yard rushing game. His 212 rushing yards rank fifth in franchise history, and he now owns three of the top six single-game rushing performances in team annals. Kickstarted the Titans' second touchdown drive with a 34-yard run up the middle in the first quarter. Extended the Titans' second touchdown drive with a two-yard rumble on third-and-one in the opening quarter. Allowed the Titans to regain the lead with a 94-yard touchdown run in the fourth quarter. Became the fifth NFL player to record two career rushing touchdowns of 90 or more yards. Kickstarted the Titans' game-winning drive with a 53-yard catch-and-run down the right sideline in overtime. Sealed the 42-36 victory with a game-winning five-yard touchdown run out the Wildcat formation in overtime.
- Against Pittsburgh (10/25), started at running back and rushed 20 times for 75 yards with a score. Caught two passes out of the backfield. Cut the Steelers lead to 27-24 with a one-yard touchdown plunge in the fourth quarter.
- At Cincinnati (11/1), led the team with 112 rushing yards on 18 carries with a score. Rushed seven times for 46 yards during the Titans' initial scoring drive in the second quarter. Extended the Titans initial touchdown drive with a four-yard run on third-and-one. Cut the Bengals' lead to 10-7 with a three-yard touchdown jaunt off right guard in the second quarter. Kept the Titans' second touchdown drive alive with a seven-yard run on third-and-one in the fourth quarter.
- Against Chicago (11/8), rushed 21 times for a team-high 68 yards. Extended the Titans' first touchdown drive with a two-yard run on third-and-two in the second quarter. Kickstarted the Titans' final touchdown drive with a 26-yard jaunt off right end in the fourth quarter.
- Against Indianapolis (11/12), led the team with 103 rushing yards on 19 carries. Hauled in one pass for six yards.
- At Baltimore (11/22), carried the ball 28 times for 133 yards with the gamewinning score, his 50th career touchdown. Extended a Titans' scoring drive with a three-yard run on third-and-one late in the second quarter. Ran for a 24-yard gain in the fourth quarter, which put him over the 1,000-yard rushing mark for the third consecutive season. Gave the Titans a 30-24 victory with a 29-yard game-winning, walkoff touchdown run in overtime.
- At Indianapolis (11/29), led the team with 178 rushing yards on 27 carries with three rushing scores. Extended his streak to eight consecutive regular season road games with at least 100 rushing yards. Registered his third career game with at least three rushing touchdowns. Caught two passes for seven yards. Gave the Titans an early 7-0 lead by taking a sweep lateral and sprinting 12 yards for the opening touchdown. Increased the Titans lead to 21-14 with a one-yard touchdown run off right end in the second quarter. On his second touchdown of the day, he passed Charlie Hennigan (51) for fourth place on the franchise's all-time touchdowns list. Kickstarted the Titans' fourth touchdown drive with a 31-yard jaunt off right tackle in the second stanza. Slashed his way to an 11-yard touchdown run and a 28-14 lead with less than two minutes remaining in the first half.
- At Jacksonville (12/13), carried the ball 26 times for 215 yards (8.3 avg.) with two touchdowns. Logged his fourth career game with at least 200 rushing yards and two touchdowns, becoming the NFL's first player to record four such performances, breaking Jim Brown's NFL record of three games that was later matched by Barry Sanders and LaDainian Tomlinson. Registered his ninth consecutive road game with at least 100 rushing yards. Caught two passes for seven yards out of the backfield. Increased the Titans lead to 14-3 with a 36-yard touchdown run up the middle late in the

- second quarter. Set up the Titans third touchdown of the day with a 47-yard scamper down to the Jaguars' five-yard line early in the third stanza. Gave the Titans a commanding 31-3 advantage with a one-yard touchdown plunge in the third quarter.
- Against Detroit (12/20), rushed 24 times for 147 yards with a touchdown. Caught two passes for five yards. Gave the Titans an early 7-0 lead with a three-yard score off left end for his 15th rushing touchdown of the season. With the touchdown, he joined Terrell Davis (1997-98), Shaun Alexander (2004-05) and Larry Johnson (2005-06) as the only players in NFL history to rush for 1,500 yards and 15 touchdowns in two consecutive seasons. Set up a Titans' touchdown with a 33-yard run down to the Lions' three-yard line on third-and-one on the first play of the fourth quarter. Increased the Titans' lead to 32-18 with a two-point conversion plunge early in the fourth quarter.
- At Green Bay (12/27), rushed 23 times for 98 yards.
- At Houston (1/3), named AFC Offensive Player of the Week after carrying the ball 34 times for a franchise-record 250 rushing yards with two touchdowns in the Titans' division-clinching victory and in the process became the eighth player in NFL history to eclipse 2,000 rushing yards in a season. Became the first player in NFL history with five career games with at least 200 rushing yards and two rushing touchdowns. Gave the Titans a 10-3 lead with a 52-yard touchdown jaunt off right tackle on the first play of the second quarter. Set up the Titans' second touchdown of the afternoon with a 28-yard run to the Texans' one-yard line in the second stanza. Extended the Titans' lead to 24-9 with a six-yard touchdown run off left end in the third quarter. Set up a Titans' touchdown in the third quarter with a 45-yard rumble down the right sideline to the Houston five-yard line in the third quarter.
- Against Baltimore (1/10) in the Wild Card game, rushed 18 times for 40 yards and caught three passes for 11 yards.

2019 (15/15, 3/3): Named the NFL's FedEx Ground Player of the Year. Named second-team All-Pro by the Associated Press. Selected to his first career Pro Bowl. Started 15 games at running back and led the NFL with a career-best 1,540 rushing yards. Led the AFC, ranked third in NFL and led the squad with a career-high 18 total touchdowns. Hauled in 18 receptions for 206 yards with two receiving touchdowns. Ranked second in the AFC and fourth in the NFL with a career-best 1,746 yards from scrimmage. Has posted 24 rushing touchdowns in his past 20 regular season games, which leads the NFL in that time period. Finished with the fourth-best rushing yardage total in franchise history and second in franchise history with 16 rushing touchdowns. Was inactive for one contest. Started all three playoff contests and finished the postseason with 83 rushing attempts for a league-best 446 yards and two touchdowns. His rushing yardage total ranked second in franchise postseason history behind Eddie George's 449 rushing yards during the 1999 playoffs. Hauled in five passes for 21 yards and threw a three-yard touchdown pass. Led the team in rushing yards 17 times in 2019 (at CLE, vs. IND, at ATL, vs. BUF, at DEN, vs. LAC, vs. TB, at CAR, vs. KC, vs. JAX, at IND, at OAK, vs. HOU, at HOU, at NE, at BAL, at KC). Tied for the team lead in receptions once in 2019 (at BAL). With two rushing touchdowns against Kansas City (11/10/19), passed Lorenzo White (29) for fifth place on the franchise's all-time rushing touchdowns list. Became the sixth player in franchise history with at least 12 touchdowns in two or more consecutive seasons. With his 74-yard touchdown run against Jacksonville (11/24/19), he joined Napoleon Kaufman (1997-1999) and Robert Smith (1997-2000) as the only players in NFL history to record a rushing touchdown of at least 70 yards in three consecutive seasons. Passed Steve McNair (3,439 career rushing yards) for sixth place on the team's all-time rushing list and later passed Hoyle Granger (3,514) for fifth place on the team's all-time rushing list at Oakland (12/8/19). Set a franchise playoff record with 182 rushing yards at New England (1/4/20) and then reset it with 195 rushing yards at Baltimore (1/11/20).

- At Cleveland (9/8), started at running back and rushed a game-high 19 times for a team-best 84 yards with a touchdown. Snared one reception for a career-best 75-yard touchdown. It was his first career performance with a rushing touchdown and receiving touchdown in a game. Gave the Titans a 10-6 lead with a one-yard touchdown plunge in the second quarter. Answered a Browns touchdown with a 75-yard touchdown reception on a screen to give the Titans a 22-13 lead late in the third quarter.
- Against Indianapolis (9/15), started at running back and led the team with 82 rushing yards on 15 carries with a touchdown. Caught two passes for 12 yards. Gave the Titans a 14-13 lead with a one-yard touchdown plunge in the third stanza.
- At Atlanta (9/29), started at running back and led the team with 100 rushing yards on 27 carries. Hauled in one reception for eight yards out

of the backfield.

- Against Buffalo (10/6), started at running back and led the team with 78 rushing yards on 20 carries with a touchdown. Rumbled for 24 yards on a rush off right end late in the first quarter. Evened the score at 7-7 with a one-yard touchdown plunge on third-and-one in the third quarter.
- Against L.A. Chargers (10/20), started at running back and led the team with 90 rushing yards on 22 rushes with a touchdown. Snagged one reception for 18 yards. Extended the Titans' lead to 23-13 with an 11-yard touchdown rumble off left end in the fourth quarter. On an eight-yard run in the fourth quarter, he passed Ronnie Coleman (2,769 career rushing yards) for ninth place on the franchise's all-time rushing list.
- At Carolina (11/3), started at running back and carried the ball 13 times for 63 yards with a touchdown. Snared three passes for 36 yards with a receiving score. During the Titans' initial touchdown drive in the third quarter, rushed seven times for 47 yards and finished the march with an eight-yard touchdown run up the middle. Cut the Panthers' lead to 24-14 with a 23-yard touchdown reception on a screen early in the final quarter.
- Against Kansas City (11/10), started at running back and rushed 23 times for a then-season-best 188 rushing yards with two touchdowns. Caught two passes for three yards. Gave the Titans a 20-19 with a 68-yard touchdown run up the middle in the third quarter. On his 68-yard touchdown, became the ninth player in franchise history to reach 3,000 career rushing yards. Cut the Chiefs' lead to 29-27 with a one-yard touchdown plunge midway through the fourth quarter.
- Against Jacksonville (11/24), started at running back and rushed 19 times for 159 yards with two touchdowns. Caught one pass for 16 yards. Set up the Titans' second touchdown with a pass to Jonnu Smith which drew a 16-yard pass interference penalty in the end zone in the third quarter. Broke the game open with a 74-yard touchdown run down the left sideline in the third quarter. Less than 30 seconds later after a Titans' fumble recovery on the ensuing kickoff, gave the team a commnading 28-3 lead with a seven-yard touchdown plunge.
- At Indianapolis (12/1), started at running back and carried the ball 26 times for 149 yards with a touchdown. Tied for the team lead with three receptions for 17 yards. Posted his third consecutive 100-yard+ rushing performance. Kept the Titans' opening touchdown drive alive with a three-yard run on third-and-one in the first quarter. Kickstarted the Titans' second touchdown march with a 34-yard run off right end in the third stanza. Cut the Colts lead to 17-14 with a 13-yard touchdown jaunt on fourth-and-one in the third guarter.
- At Oakland (12/8), started at running back and posted his fourth consecutive 100-yard rushing performance with a team-best 103 yards on the ground on 18 carries with two rushing scores. Caught one pass for six yards. Extended the Titans' first touchdown drive with a 12-yard rumble on third-and-one in the opening quarter. Evened the score at 7-7 with a 12-yard touchdown run off left end in the opening quarter. Gave the Titans a 28-21 lead with a 10-yard touchdown jaunt up the middle in the third stanza.
- At Houston (12/29), named AFC Offensive Player of the Week. Rushed a season-high 32 times for a season-best 211 yards with three touchdowns to become the NFL's leading rusher in 2019. Carried the ball seven times for 46 yards during the Titans' touchdown march to start the second half. Increased the Titans lead to 21-7 with a three-yard touchdown plunge in the third quarter. Gave the Titans a 28-14 advantage with a one-yard touchdown run early in the final stanza. Sealed the victory and captured the 2019 NFL rushing title with a 53-yard touchdown jaunt late in the fourth quarter.
- At New England (1/4), started at running back and led the team with a then franchise playoff record 182 rushing yards on 34 carries with a touchdown. Snared a 22-yard reception out of the backfield. Rushed for the second-most yards on the road in an NFL playoff game since 1950. Fueled the Titans' opening touchdown march with seven carries for 49 yards. Kickstarted the Titans' second touchdown drive with a 29-yard jaunt off right tackle in the second quarter. Set up the Titans' second touchdown with a 22-yard catch on a screen down to the Patriots' one-yard line late in the second quarter. Gave the Titans a 14-13 lead with a one-yard touchdown plunge late in the second stanza. Accounted for all 75 yards during the Titans' second touchdown drive.
- At Baltimore (1/11), started at running back. Collected a franchise postseason record 195 rushing yards on 30 carries and threw his first career touchdown pass. Tied for the team lead with two catches for seven yards. Set up the Titans' third touchdown of the afternoon with a 66-yard jaunt up the middle to the Ravens' six-yard line in the third quarter. Extended the Titans lead to 21-6 with a three-yard touchdown pass to Corey Davis out of the wildcat formation midway through the third stanza.

• At Kansas City (1/19), started at running back and rushed 19 times for 69 yards with a touchdown. Hauled in two passes for minus-eight yards. Gave the Titans a 10-0 lead with a four-yard touchdown run on a direct snap in the first quarter. Extended the Titans' second touchdown drive with a three-yard run on third-and-one in the second stanza.

2018 (16/12): Named to the PFWA's All-AFC team. Played in all 16 games with 12 starts at running back. Led the team and tied for the AFC lead with a then career-best 12 rushing touchdowns. Led the team and ranked second in the AFC with a then career-high 1,059 rushing yards on 215 carries. Hauled in 15 receptions for 99 yards. Completed two of three passes for 14 yards. Set a franchise record with 238 rushing yards and tied a franchise mark with four rushing touchdowns, including an NFL-recordtying 99-yard rushing score against Jacksonville (12/6/18). Led the team in rushing yards eight times in 2018 (vs. HOU, at JAX, at BUF, vs. NE, at IND, vs. JAX, at NYG, vs. WAS). Named AFC Offensive Player of the Week after collecting a franchise-best 238 rushing yards with a franchisetying four rushing touchdowns against Jacksonville (12/6/18). Named AFC Offensive Player of the Month for December 2018 after registering 97 carries for 625 yards and eight touchdowns. Henry authored one of only four calendar months for the franchise since 1970 in which a player rushed for at least 600 yards.

- Against Houston (9/16), started at running back and led the team with 18 carries and 56 rushing yards. Posted his first career completion with a toss to Taywan Taylor for eight yards on a play out of the Wildcat formation. Extended the Titans' second scoring drive with a five-yard jaunt out of the Wildcat on third-and-one in the first quarter.
- At Los Angeles Chargers in London (10/21), started at running back and carried the ball 12 times for 33 yards with a touchdown. Snared two receptions for 32 yards out of the backfield. Ignited the Titans' second scoring drive with a 21-yard catch in the second stanza. Cut the Chargers' lead to 17-13 with a one-yard touchdown plunge with 9:43 left to play in the third quarter. Kept the Titans' final touchdown drive alive with a three-yard run on third-and-one in the fourth quarter.
- Against New England (11/11), started at running back and led the team with 58 rushing yards on 11 carries with a then career-high-tying two rushing scores. Extended the Titans lead to 24-10 with a one-yard touchdown plunge late in the second quarter. Sealed the Titans' victory with a 10-yard touchdown run out of the Wildcat to make the score 34-10 in the fourth quarter.
- Against Jacksonville (12/6), named AFC Offensive Player of the Week after rushing 17 times for a franchise-best 238 rushing yards with a franchise-tying four rushing touchdowns. His 238 rushing yards set a new franchise record, breaking Chris Johnson's mark of 228 yards against the Jaguars on Nov. 1, 2009. Became the seventh NFL player since the 1970 AFL-NFL merger with at least four rushing touchdowns and at least 200 rushing yards in a game. Matched Johnson as the only players in NFL history with a rushing touchdown of at least 90 yards and a rushing touchdown of at least 50 yards in the same game. Gave the Titans an early 7-0 lead with a three-yard touchdown plunge in the first guarter. Gave the Titans a commading 13-2 lead with an NFL record-tying long 99-yard touchdown jaunt that featured multiple stiff arms in the second quarter. Notched his third rushing touchdown of the evening with a 16-yard rumble up the middle in the third quarter. Tied the franchise record with his fourth rushing score on a 54-yard sprint down the right sideline in the third stanza. With his four touchdowns in the game, he set a new career high with nine rushing touchdowns on the season.
- At N.Y. Giants (12/16), started at running back and posted a career-high 33 rushes for 170 yards and two touchdowns. Grabbed one reception out of the backfield. Recorded a team-best 10 first downs. Gave the Titans an early 7-0 lead with a one-yard touchdown plunge on fourth-and-goal in the first stanza. On a 22-yard run in the second quarter, surpassed 2,000 career rushing yards. Increased the Titans lead to 14-0 with his second one-yard touchdown run of the afternoon with 2:20 left to play in the third quarter.
- Against Washington (12/22), started at running back and rushed 21 times for 84 yards with a touchdown. Caught one pass for eight yards. Gave the Titans an early 6-3 lead with a one-yard touchdown plunge in the first quarter. Set up the Titans' game-winning touchdown with an 18-yard rumble down to the Redskins' two-yard line in the final stanza.
- Against Indianapolis (12/30), started at running back and led the team with 93 rushing yards on 16 carries. Hauled in one reception for 13 yards. Set up a Titans' touchdown by rumbling 33 yards to the Colts' 22-yard line late in the third quarter.

2017 (16/2, 2/2): Saw action in all 16 games with two starts at running back | first scoring drive with a five-yard jaunt on third-and-one late in the opening and led the team with a career-best 744 rushing yards on 176 carries. Tied for second on the squad with five rushing touchdowns. Caught 11 passes for 136 yards with a touchdown. Started his first two career postseason contests and led the squad with 184 rushing yards on 35 carries with a touchdown. Recorded five catches for 56 yards. Led the team in rushing yards eight times in 2017 (at JAX, vs. IND, vs. BAL, vs. CIN, at PIT, at IND, vs. HOU, at KC). Had three 100-yard rushing performances (including the playoffs) in 2017 (vs. IND, vs. HOU, at KC). Collected a career-best 131 rushing yards against Indianapolis (10/16/17). Set a new single-game postseason franchise record with 191 scrimmage yards at Kansas City (1/6/18), breaking a 57-year-old record.

- At Jacksonville (9/17), saw action as a reserve at running back and led the team with a then career-best 92 rushing yards on 14 carries with a touchdown. Posted 87 of his rushing yards in the second half. Kept the Titans' second scoring drive alive with a two-yard run on third-and-one in the second quarter. Gave the Titans a 16-3 lead with a punishing 17-yard touchdown run up the middle with 6:36 left to play in the third quarter. Extended the Titans' final touchdown drive with a three-yard plunge on third-and-one in the final quarter.
- · Against Indianapolis (10/16), saw action as a reserve at running back and led the team with a career-best 131 rushing yards on a career-high 19 rushes with a touchdown. Caught one pass for 14 yards out of the backfield. Sealed the Titans' win with a 72-yard touchdown rumble down the left sideline on third-and-five with 47 second left to play in the game.
- Against Baltimore (11/5), played as a reserve at running back and led the team with 26 rushing yards on eight carries including a touchdown. Caught two passes for 10 yards. Increased the Titans lead to 16-6 with a one-yard touchdown run on third-and-one in the second quarter. Extended the Titans' game-winning touchdown drive with a six-yard catch on thirdand-three in the fourth quarter.
- At Indianapolis (11/26), saw action as a reserve at running back and led the team with 79 rushing yards on 13 carries. Hauled in one reception for 10 yards out of the backfield. During the team's game-winning drive in the fourth quarter, posted five carries for 42 yards and one reception for 10 yards. Helped seal the game with a 16-yard run on the first play after the two-minute warning.
- Against Houston (12/3), played as a reserve at running back and led the team with 109 rushing yards on 11 carries with a score. Set up the Titans' first touchdown with a 24-yard rumble down to the Texans' nine-yard line. Extended the Titans' second touchdown drive with a three-yard run on fourth-and-one late in the third quarter. Clinched the victory with a 75-yard touchdown run on third-and-five late in the fourth quarter.
- At Arizona (12/10), started at running back as the team opened in a twoback set and rushed eight times for 20 yards with a touchdown. Gave the Titans a 7-0 lead with a six-yard touchdown run off left end with 7:16 remaining in the first half.
- · Against Jacksonville (12/31), started at running back and carried the ball a career-high 28 times for 51 yards. Led the team with 66 receiving yards and a touchdown. Gave the Titans a 6-0 lead with a 66-yard touchdown catch on a screen pass early in the second quarter.
- At Kansas City (1/6), started at running back and led the team with 156 rushing yards on 23 carries with a touchdown in his first career postseason game. Caught two passes for 35 yards out of the backfield. His 191 scrimmage yards set a new single-game postseason record for the franchise, breaking a 57-year-old record. Cut the Chiefs' lead to 21-16 with a 35-yard touchdown jaunt with 14:08 left to play in the game. Sealed the victory with a 22-yard rumble for a first down on third-and-10 with 1:53 remaining in the game.

2016 (15/2): Played in 15 games with two starts at running back as a rookie and ranked second on the team with 490 rushing yards on 110 carries with five touchdowns. Became the third rookie for the franchise in the "Titans era" to score at least five touchdowns in a season. Hauled in 13 receptions for 137 yards. Did not play in one contest after suffering an injury in pregame warmups. Led the team in rushing yards twice (at CHI, vs. HOU). Tied for the team lead in receptions once (vs. JAX). Appeared in his first career NFL game and started at running back against Minnesota (9/11/16). Posted his first career touchdown against Jacksonville (10/27/16).

- · Against Minnesota (9/11), made his NFL debut and started in a tworunning back set. Carried the ball five times for three yards and caught two passes for 41 yards. Set up the Titans' opening field goal by hauling in his first career catch and reversing field for a 29-yard gain in the first quarter.
- At Detroit (9/18), played as a reserve at running back and rushed nine times for 40 yards. Caught one pass for nine yards. Extended the Titans'

stanza.

- At Miami (10/9), started at running back as the team opened the game in a two-running back set. Rushed seven times for 54 yards with a long rush of 22 yards. Set up the Titans' second touchdown with a 22-yard dash up the middle in the second quarter.
- Against Jacksonville (10/27), played significant snaps as a reserve at running back and rushed 16 times for 60 yards with his first career touchdown. Tied for the team lead with four receptions for 37 yards. Increased the Titans lead to 17-0 with his first career rushing touchdown on a six-yard run off right end in the second quarter. Kept the Titans' final scoring drive alive with a two-yard rumble on third-and-one on the first play of the fourth quarter.
- At San Diego (11/6), did not play after being injured in pregame warmups.
- At Chicago (11/27), played as a reserve at running back and led the team with 60 rushing yards on eight carries with a touchdown. Evened the score at 7-7 with an 11-yard touchdown run off left tackle with four seconds left to play in the first quarter.
- At Kansas City (12/18), played as a reserve at running back and carried the ball nine times for 58 yards with two touchdowns. Carried the ball five times for 41 yards during the Titans' initial touchdown drive that was punctuated by his four-yard touchdown run with 11:58 left to play in the second quarter. Cut the Chiefs' lead to 17-16 with his second touchdown of the afternoon, a one-yard jaunt, with 3:12 left to play in the fourth quarter.
- Against Houston (1/1), played as a reserve at running back and led the team with a career-best 65 rushing yards on 15 carries with a touchdown. Caught one pass for three yards. Kept the Titans' final touchdown drive alive with a 14-yard run on third-and-one in the third guarter. Gave the Titans a 21-7 advantage with a two-yard touchdown jaunt with 4:44 left to play in the third stanza.

COLLEGE:

- In three seasons at Alabama (2013-15), Henry played in 39 games and totaled 602 carries for a school-record 3,591 yards and 42 rushing touchdowns and added 285 yards on 17 career receptions with three receiving scores. Henry won numerous awards including the Heisman Trophy, the Doak Walker Award, Walter Camp Award, and Maxwell Award. During Alabama's victory over Clemson in the 2016 College Football Playoff National Championship, he broke Shaun Alexander's record for most career rushing yards in Alabama history.
- · As a junior (2015), claimed the Crimson Tide's second Heisman Trophy and led his team to the College Football Playoff National Championship. Also won the Doak Walker and Maxwell Award and was selected as the Walter Camp Player of the Year. Named a unanimous first team All-American and first team All-SEC by the league's coaches and the Associated Press. Selected as the SEC Offensive Player of the Year by both outlets. Rushed for a school- and Southeastern Conference record 2,219 yards, which led the nation and was the fifth most in a single-season by an FBS player in college football history. Averaged 147.9 yards per game, which was second in the country. His 28 rushing touchdowns were a national best and an SEC record, snapping Tim Tebow and Tre Mason's old mark of 23. Led the SEC in rushing in conference games with a 179.2 yards per game average, including 13 touchdowns. Had multiple rushing touchdowns in nine games and set the Alabama single-season record with 10 100-yard rushing games and four 200-yard games, which broke Bobby Humphrey's school record (3) set in 1986. Only the third running back in SEC history (Herschel Walker and Bo Jackson) to have four 200yard games in a single season. Set the school record with 11 consecutive games with a rushing touchdown and finished his career 20 straight, which was the most in the SEC history. Caught 11 passes for 91 yards. Accounted for a team-high 109 first down rushes on a school-record 395 carries. Was a five-time SEC Offensive Player of the Week (Wisconsin, Georgia, Texas A&M, Mississippi State and Auburn).
- At Auburn (11/28/15), produced a Heisman-worthy performance as he rushed his way past the Tigers on the Plains to the tune of a careerhigh 271 yards on the ground on a school-record 46 carries. Scored a touchdown on his 46th and final carry on a 25-yard jaunt that capped 14 straight rushes to end the game. Earned Walter Camp National Player of the Week honors and SEC Player of the Week accolades.
- Against Clemson (1/11/16), rushed for 158 yards and three touchdowns as the Crimson Tide claimed a 45-40 victory to win the national championship. Carried 36 times, including a 50-yard touchdown scamper in the first quarter and then sealed the win with a one-yard plunge with 1:07 remaining in the game.

- As a sophomore (2014), finished the year with 990 rushing yards on 172 carries with 11 rushing touchdowns. Had five receptions for 133 yards and two receiving touchdowns. Played in all 14 games with two starts and had 21 explosive rushes of 12 yards or more while converting 47 first downs, including four on third down. Three of his five receptions were explosive, taking screen passes 29, 41 and 52 yards.
- As a freshman (2013), as a true freshman saw action in 12 games and totaled 382 rushing yards on 35 carries for a 10.9 yards per carry average. Rushed 10 times (28.6 percent) for 12 yards or more while converting 17 first downs. Took his one pass reception to the end zone for a 61-yard catch and run in the Sugar Bowl. Contributed three tackles on special teams. Registered two 100-yard game (111 vs. Arkansas and 100 vs. Oklahoma).
- Graduated from Alabama in May 2018 with a degree in communications.

- Attended Yulee (Fla.) High School, where he was five-star prospect that was listed as the nation's No. 1 athlete and No. 4 running back prospect.
- Was a member of the 2012 All-USA Football Team, chosen by USA Today and also was named the 2012 Maxwell Football Club National High School Player of the Year.
- Broke Ken Hall's 51-year-old national high school rushing record with 12,124 yards after rushing for 4,261 yards as a senior in 2012. Was a Parade Magazine All-American and the publication's National Player of the Year.
- Played for the East squad in the U.S. Army All-American Bowl, rushing for 53 yards with a touchdown and a two-point conversion.
- Named MaxPreps National Player of the Year and first-team All-American after finishing his high school career with 153 rushing touchdowns, which ranks fifth all time, including 55 scores in 2012.
- Set the Florida high school record with a 510-yard performance against Jacksonville Jackson and averaged 9.2 yards per carry and 327.8 yards per game as a senior.
- Named 2012 first-team All-State selection by the Associated Press and was the Player of the Year on the All-First Coast team.
- Named the 2012 Columbus (Ohio) Touchdown Club National High School Player of the Year as a senior.
- As a junior (2011), rushed for 2,610 yards and 34 scores to earn first-team All-Coast honors from the Florida Times-Union.
- As a sophomore (2010) was named first-team All-Coast running back after rushing for 2,788 yards and 38 touchdowns while averaging 8.9 yards per attempt.
- As a freshman (2009), rushed for 2,465 yards and 26 scores.
- Also played basketball and ran track (100, 400, 4x100, 4x400) in high school.

- As a standout track & field athlete, he competed as a sprinter and posted a personal-best time of 11.11 seconds in the 100-meter dash at the 2011 FHSAA 2A District 3 Championships, where he placed seventh.
- List of favorites: (movie) "Remember the Titans"; (musician) Kevin Gates; (place to get away) anywhere with his family; (food) wings; (athletes as a child) LaDainian Tomlinson and Eddie George; (sports teams as a child) New York Yankees, Los Angeles Lakers.
- Follow Henry on Twitter at @kinghenry_2.
- Follow Henry on Instagram at @last king 2.
- Born Derrick Lamar Henry, Jr. on Jan. 4, 1994 in Yulee, Fla.

							L	E	RR	ICK	H	EΝ	RY'	S GA	M	E-	BY-	GA	ME									
2016 Ter	nessee Tit	ans			RUS	SHING				R	ECEIVII	NG		2017 Ter	nes	see Tit	ans			RUS	SHING				R	ECEIVI	NG	
Date	Орр	W/L	P/S	Att	Yds	Avg	Lg	TD	No	Yds	Avg	Lg	TD	Date		Opp	W/L	P/S	Att	Yds	Avg	Lg	TD	No	Yds	Avg	Lg	TD
Sept 11	Min	L	S	5	3	0.6	5	0	2	41	20.5	29	0	Sept 10		Oak	L	р	6	25	4.2	8	0	0	0	-	0	0
Sept 18	@ Det	W	р	9	40	4.4	9	0	1	9	9.0	9	0	Sept 17	@	Jax	W	р	14	92	6.6	17t	1	0	0	-	0	0
Sept 25	Oak	L	р	10	45	4.5	13	0	0	0	-	0	0	Sept 24		Sea	W	р	13	54	4.2	25	0	1	10	10.0	10	0
Oct 2	@ Hou	L	р	3	9	3.0	6	0	0	0	-	0	0	Oct 1	@	Hou	L	р	6	7	1.2	3	0	0	0	-	0	0
Oct 9	@ Mia	W	S	7	54	7.7	22	0	0	0	-	0	0	Oct 8	@	Mia	L	р	4	9	2.3	11	0	0	0	-	0	0
Oct 16	Cle	W	р	2	7	3.5	4	0	2	20	10.0	12	0	Oct 16		Ind	W	р	19	131	6.9	72t	1	1	14	14.0	14	0
Oct 23	Ind	L	р	1	3	3.0	3	0	0	0	-	0	0	Oct 22	@	Cle	W	р	13	13	1.0	9	0	2	11	5.5	8	0
Oct 27	Jax	W	р	16	60	3.8	15	1	4	37	9.3	15	0	Nov 5		Bal	W	р	8	26	3.3	10	1	2	10	5.0	6	0
Nov 6	@ SD		NP											Nov 12		Cin	W	р	11	52	4.7	23	0	0	0	-	0	0
Nov 13	GB	W	р	9	31	3.4	19	0	0	0	-	0	0	Nov 16	@	Pit	L	р	7	32	4.6	16	0	0	0		0	0
Nov 20	@ Ind	L	р	0	0		0	0	0	0	-	0	0	Nov 26	@	Ind	W	р	13	79	6.1	16	0	1	10	10.0	10	0
Nov 27	@ Chi	W	р	8	60	7.5	17	1	0	0	-	0	0	Dec 3	_	Hou	W	p	11	109	9.9	75t	1	0	0	-	0	0
Dec 11	Den	W	р	12	42	3.5	6	0	1	5	5.0	5	0	Dec 10	@	Ari	L	S	8	20	2.5	9	1	0	0		0	0
Dec 18	@ KC	W	р	9	58	6.4	15	2	0	0	-	0	0	Dec 17	@	SF	L	р	/	19	2.7	10	0	2	9	4.5	8	0
Dec 24	@ Jax	L	р	4	13	3.3	10	0	2	22	11.0	11	0	Dec 24		LAR	L	p	8	25	3.1	10	0	1 1	б	6.0	6	0
Jan 1	Hou	W	p 45/0	15	65	4.3	14	1 -	1	3	3.0	3	0	Dec 31		Jax	W	S	28	51	1.8	13	0	1	66	66.0	66t	1
Totals		9-7	15/2	110	490	4.5	22	5	13	137	10.5	29	0	Totals Playoffs			9-7	16/2	176	744	4.2	75t	5	111	136	12.4	66t	1
														Jan 6	@	KC	W	S	23	156	6.8	35t	4	2	35	17.5	29	0
														Jan 13		NE	۱	S	12	28	2.3	JOL	0	3	21	7.0	14	0
														Totals	w	INL	1-1	2/2	35	184	5.3	35t	1	5	56	11.2	29	0
														Totals			1-1	414	33	104	J.J	JJI	'	5	30	11.2	29	U

	DE	RRICK HENRY'S (AME-BY-GAME CONT.
2018 Tennessee Titans	RUSHING	RECEIVING	2021 Tennessee Titans RUSHING RECEIVING
Date Opp W/L	P/S Att Yds Avg Lg		Date Opp W/L P/S Att Yds Avg Lg TD No Yds Avg Lg TD
Sept 9 @ Mia L Sept 16 Hou W	S 10 26 2.6 5 S 18 56 3.1 9		Sept 12 Ari L S 17 58 3.4 19 0 3 19 6.3 8 0 Sept 19 @ Sea W S 35 182 5.2 60t 3 6 55 9.2 15 0
Sept 23 @ Jax W	S 18 57 3.2 14		Sept 26 Ind W S 28 113 4.0 19 0 3 31 10.3 14 0
Sept 30 Phi W	S 8 24 3.0 14		Oct 3 @ NYJ L S 33 157 4.8 22 1 2 20 10.0 16 0
Oct 7 @ Buf L Oct 14 Bal L	S 11 56 5.1 14 S 7 21 3.0 6		Oct 10 @ Jax W S 29 130 4.5 15 3 0 0 - 0 0 Oct 18 Buf W S 20 143 7.2 76t 3 2 13 6.5 9 0
Oct 21 @ LAC L	S 12 33 2.8 7	1 2 32 16.0 21 0	Oct 24 KC W S 29 86 3.0 11 0 2 16 8.0 13 0
Nov 5 @ Dal W	S 6 27 4.5 13		Oct 31 @ Ind W S 28 68 2.4 9 0 0 0 - 0 0
Nov 11 NE W Nov 18 @ Ind L	S 11 58 5.3 14 p 9 46 5.1 16		Nov 7 @ LAR W IR Nov 14 NO W IR
Nov 26 @ Hou L	p 8 30 3.8 8		Nov 21 Hou L IR
Dec 2 NYJ W	p 10 40 4.0 12		Nov 28 @ NE L IR
Dec 6 Jax W Dec 16 @ NYG W	p 17 238 14.0 99 S 33 170 5.2 22		Dec 12 Jax W IR
Dec 16 @ NYG W Dec 22 Was W	S 33 170 5.2 22 S 21 84 4.0 18		Dec 19 @ Pit L IR Dec 23 SF W IR
Dec 30 Ind L	S 16 93 5.8 33		Jan 2 Mia W IR
Totals 9-7	16/12 215 1,059 4.9 99	12 15 99 6.6 21 0	Jan 9 @ Hou W IR
2019 Tennessee Titans	RUSHING	RECEIVING	Totals 12-5 8/8 219 937 4.3 76t 10 18 154 8.6 16 0 Playoffs
Date Opp W/L	P/S Att Yds Avg Lo		Jan 22 Cin L S 20 62 3.1 9 1 0 0 - 0 0
Sept 8 @ Cle W	S 19 84 4.4 18		Totals 0-1 1/1 20 62 3.1 9 1 0 0 - 0 0
Sept 15 Ind L Sept 19 @ Jax L	S 15 82 5.5 18 S 17 44 2.6 17		2022 Tennessee Titans RUSHING RECEIVING
Sept 29 @ Atl W	S 27 100 3.7 16		Date Opp W/L P/S Att Yds Avg Lg TD No Yds Avg Lg TD
Oct 6 Buf L	\$ 20 78 3.9 24 \$ 15 28 1.9 6		Sept 11 NYG L S 21 82 3.9 18 0 0 0 - 0 0
Oct 13 @ Den L Oct 20 LAC W	S 15 28 1.9 6 S 22 90 4.1 12		Sept 19 @ Buf L S 13 25 1.9 9 1 0 0 - 0 0 Sept 25 LV W S 20 85 4.3 24 1 5 58 11.6 23 0
Oct 27 TB W	S 16 75 4.7 34		Oct 2 @ Ind W S 22 114 5.2 19t 1 3 33 11.0 22 0
Nov 3 @ Car L	S 13 63 4.8 12		Oct 9 @ Was W S 28 102 3.6 15 2 2 30 15.0 24 0
Nov 10 KC W Nov 24 Jax W	S 23 188 8.2 68 S 19 159 8.4 74		Oct 23 Ind W S 30 128 4.3 23 0 3 10 3.3 9 0 Oct 30 @ Hou W S 32 219 6.8 41 2 1 9 9.0 9 0
Dec 1 @ Ind W	S 26 149 5.7 34		Nov 6 @ KC L S 17 115 6.8 56 2 0 0 - 0 0
Dec 8 @ Oak W	S 18 103 5.7 24		Nov 13 Den W S 19 53 2.8 10 0 2 14 7.0 7 0
Dec 15 Hou L Dec 22 NO L	S 21 86 4.1 23	0 0 - 0 0	Nov 17 @ GB W S 28 87 3.1 9 1 2 45 22.5 42 0 Nov 27 Cin L S 17 38 2.2 9 0 3 79 26.3 69 0
Dec 29 @ Hou W	S 32 211 6.6 53	3 0 0 - 0 0	Dec 4 @ Phi L S 11 30 2.7 6 0 2 8 4.0 6 0
Totals 9-7	15/15 303 1,540 5.1 74	: 16 18 206 11.4 75t 2	Dec 11 Jax L S 17 121 7.1 50 1 3 34 11.3 16 0
Playoffs Jan 4 @ NE W	S 34 182 5.4 29	1 1 22 22.0 22 0	Dec 18 @ LAC L S 21 104 5.0 13 1 4 59 14.8 37 0 Dec 24 Hou L S 23 126 5.5 48t 1 2 0 0.0 5 0
Jan 11 @ Bal W	S 30 195 6.5 66		Dec 29 Dal L IA
Jan 19 @ KC L	S 19 69 3.6 13		Jan 7 @ Jax L S 30 109 3.6 14 0 1 19 19.0 19 0
Totals 2-1	3/3 83 446 5.4 66	2 5 21 4.2 22 0	Totals 7-10 16/16 349 1,538 4.4 56 13 33 398 12.1 69 0
2020 Tennessee Titans	RUSHING	RECEIVING	
Date Opp W/L Sept 14 @ Den W	P/S Att Yds Avg Lg S 31 116 3.7 13		2023 Tennessee Titans RUSHING RECEIVING Date Opp W/L P/S Att Yds Avg Lg TD No Yds Avg Lg TD
Sept 20 Jax W	S 25 84 3.4 14	0 0 0 - 0 0	Sept 10 @ NO L S 15 63 4.2 18 0 2 56 28.0 46 0
Sept 27 @ Min W	S 26 119 4.6 16		Sept 17 LAC W S 25 80 3.2 23 1 3 15 5.0 9 0
Oct 13 Buf W Oct 18 Hou W	\$ 19 57 3.0 12 \$ 22 212 9.6 94		Sept 24 @ Cle L S 11 20 1.8 9 0 0 0 - 0 0 Oct 1 Cin W S 22 122 5.5 29t 1 1 1 11 11.0 11 0
Oct 25 Pit L	S 20 75 3.8 17	1 2 -3 -1.5 -1 0	Oct 8 @ Ind L S 13 43 3.3 8 0 3 19 6.3 13 0
Nov 1 @ Cin L	S 18 112 6.2 2°	I	Oct 15 Bal L S 12 97 8.1 63 1 2 16 8.0 9 0
Nov 8 Chi W Nov 12 Ind L	S 21 68 3.2 26 S 19 103 5.4 20	I	Oct 29 Atl W S 22 101 4.6 14 0 4 21 5.3 8 0 Nov 2 @ Pit L S 17 75 4.4 15 1 3 27 9.0 23 0
Nov 22 @ Bal W	S 28 133 4.8 29	1 1 -1 -1.0 -1 0	Nov 12 @ TB L S 11 24 2.2 8 0 1 -4 -4.0 -4 0
Nov 29 @ Ind W	S 27 178 6.6 3°		Nov 19 @ Jax L S 10 38 3.8 16 0 1 6 6.0 6 0
Dec 6 Cle L Dec 13 @ Jax W	S 15 60 4.0 10 S 26 215 8.3 47		Nov 26 Car W S 18 76 4.2 18 2 1 0 0.0 0 0 Dec 3 Ind L S 21 102 4.9 22t 2 1 18 18.0 18 0
Dec 20 Det W	S 24 147 6.1 33	I	Dec 11 @ Mia W S 17 34 2.0 6 2 1 17 17.0 17 0
Dec 27 @ GB L	S 23 98 4.3 10		Dec 17 Hou L S 16 9 0.6 6 0 4 1 0.3 3 0
<u>Jan 3 @ Hou W</u> Totals 11-5	S 34 250 7.4 52 16/16 378 2,027 5.4 94		Dec 24 Sea L S 19 88 4.6 12 1 1 11 11.0 11 0 Dec 31 @ Hou
Playoffs			Jan 6/7 Jax
Jan 10 Bal L	S 18 40 2.2 8 1/1 18 40 2.2 8		Totals 5-10 15/15 249 972 3.9 63 11 28 214 7.6 46 0
Totals 0-1	1/1 18 40 2.2 8	0 3 11 3.7 7 0	1

				DER	RICK I	HENR'	r's ni	FL STA	IISTIC	:5				
REGU	LAR SEASON				RUS	HING				RECE	IVING			
Year	Team	GP	GS	Att	Yds	Avg	Lg	TD	No	Yds	Avg	Lg	TD	
2016	Tennessee	15	2	110	490	4.5	22	5	13	137	10.5	29	0	
2017	Tennessee	16	2	176	744	4.2	75t	5	11	136	12.4	66t	1	
2018	Tennessee	16	12	215	1,059	4.9	99t	12	15	99	6.6	21	0	
2019	Tennessee	15	15	303	1,540	5.1	74t	16	18	206	11.4	75t	2	
2020	Tennessee	16	16	378	2,027	5.4	94t	17	19	114	6.0	53	0	
2021	Tennessee	8	8	219	937	4.3	76t	10	18	154	8.6	16	0	
2022	Tennessee	16	16	349	1,538	4.4	56	13	33	398	12.1	69	0	
2023	Tennessee	15	15	249	972	3.9	63	11	28	214	7.6	46	0	
NFL T	otals	117	86	1,999	9,307	4.7	99t	89	155	1,458	9.4	75t	3	
PLAY	OFFS				RUS	HING				RECE	IVING			
Year	Team	GP	GS	Att	Yds	Avg	Lg	TD	No	Yds	Avg	Lg	TD	
2017	Tennessee	2	2	35	184	5.3	35t	1	5	56	11.2	29	0	
2019	Tennessee	3	3	83	446	5.4	66	2	5	21	4.2	22	0	

8

9

66

2.2

3.1

4.7

40

62

732

Single-Game Highs

2020

2021

NFL Totals

Rushes - 35 at Seattle (9/19/21)

Tennessee Tennessee

Rushing Yards - 250 at Houston (1/3/21)

Long Rush - 99t vs. Jacksonville (12/6/18)

Touchdowns - 4 vs. Jacksonville (12/6/18)

Receptions - 6 at Seattle (9/19/21)

Receiving Yards - 79 vs. Cincinnati (11/27/22)

Long Reception - 75t at Cleveland (9/8/19)

Touchdowns - 1 (Three times, last at Carolina 11/3/19)

Additional Statistics

Pass Attempts - 2 for 3 for 14 yards (2018); 1 for 1 for 5 yards with a touchdown (2021); 2 for 2 for 4 yards with touchdown (2022); 2 for 3 for 14 yards with 2 touchdowns (2023)

18

20

156

Tackles - 4 (2018), 1 (2019)

Two-Point Conversions - 1 run (2020), 1 run (2021)

Fumble Recoveries - 1 (2020), 1 (2021), 1 (2023)

Playoff Single-Game Highs

0

Rushes - 34 at New England (1/4/20)

Rushing Yards - 195 at Baltimore (1/11/20)

3

0

13

Long Rush - 66 at Baltimore (1/11/20)

Touchdowns - 1 (Four times, last vs. Cincinnati 1/22/22)

11

0

88

3.7

6.8

7

0

29

0

0

Receptions - 3 (Twice, last vs. Baltimore 1/10/21)

Receiving Yards - 35 at Kansas City (1/6/18)

Long Reception - 29 at Kansas City (1/6/18)

Additional Playoff Statistics

Pass Attempts - 1 for 1 for 3-yard touchdown at Baltimore (1/11/20)

Fumble Recoveries - 1 (2019)



DeANDRE HOPKINS

WIDE RECEIVER • 6'1" • 212 LBS • COLLEGE: CLEMSON

ACQUIRED: FREE AGENT - 2023

NFL EXPERIENCE (NFL/TITANS): 11/1 • HOMETOWN: CENTRAL, S.C.

GAMES PLAYED/GAMES STARTED: 160/160 (PLAYOFFS: 6/6)



Pro Bowl: 2015, 2017, 2018, 2019, 2020

PRO: The Titans signed DeAndre Hopkins as a free agent in the 2023 offseason. The 6-foot-1-inch, 212 pounder brings a veteran presence to a young receiving room and possesses an impressive combination of size, catch radius, a talent to win contested catches and an ability to read defenses. Entering 2023, the four-time All-Pro (first-team 2017-19, second team 2020) and five-time Pro Bowl selection ranks first in receptions (853), first in first down receptions (594), second in receiving yards (11,298) and fourth in receiving touchdowns (71) since entering the league in 2013. Hopkins entered the league as the 27th overall pick in the 2013 NFL Draft out of Clemson and spent his first seven seasons with the Houston Texans before being traded to the Arizona Cardinals in 2020.

CAREER HIGHLIGHTS:

- In his first 10 seasons, Hopkins established himself as one of the premier receivers in NFL history with 853 receptions for 11,298 yards and 71 touchdowns while starting in 145 games.
- Hopkins is a five-time Pro Bowl selection (2015, 2017-20) and four-time All-Pro selection. Named first team All-Pro in three straight seasons (2017-19) and second team All-Pro in 2020.
- Has surpassed 100 receptions four times in his career, has six seasons
 of 1,000+ receiving yards, three seasons with 10+ touchdowns and has
 posted 100+ receiving yards in a game 40 times.
- From 2013 to 2022, ranked first in receptions (853), first in first down receptions (594), second in receiving yards (11,298) and fourth in receiving touchdowns (71) during the regular season.
- Enters 2023 with at least one reception in all 145 career games played during the regular season. That represents the longest active streak in the NFL and is the fourth-longest in the Super Bowl era to begin a career.
- Was the only NFL player to have 100+ receptions every season between
 2018 20
- Hopkins (two) joins Devante Adams (two) as the only active NFL players with at least 100 receptions, 1,500 receiving yards and 11 touchdown receptions in multiple seasons (2015, 2018).
- In Week 10 of the 2020 season Hopkins hauled in a 43-yard pass from Kyle Murray over three Buffalo Bills defenders in the end zone with two seconds remaining for the game-winning touchdown. The play was dubbed "Hail Murray" and won the 2021 ESPY for "Best Play."
- In 2019, finished the season with 104 receptions for 1,165 yards and seven touchdowns and was named first-team AP NFL All-Pro for the third consecutive year.
- In 2018, named to his second consecutive AP NFL All-Pro first team and Pro Bowl after posting 115 receptions for 1,572 yards and 11 touchdowns.
- In 2017, Hopkins posted 96 receptions for 1,378 yards and 13 touchdowns earning him first-team AP NFL All-Pro and Pro Bowl honors. His 13 receiving touchdowns led the league. Became one of two players in 2017 to score a receiving touchdown in five consecutive games.
- In 2015, named to his first Pro Bowl and selected second-team AP NFL All-Pro after finishing the year with 111 receptions for 1,521 yards and 11 touchdowns. Became the first player in NFL history with at least nine catches and 145 receiving yards in three consecutive games (Weeks 4-6).
- In 2014, recorded 76 receptions for 1,210 yards and six touchdowns. He became the 25th player in NFL history to amass 2,000 yards receiving through his first two seasons. Recorded a career-high 238 receiving yards on nine receptions in Week 13 against the Titans.
- In 2013, Hopkins started all 16 games and finished the season with 52 receptions for 802 yards. Earned a spot on the PFWA All-Rookie Team and was voted the Texans Rookie of the Year by teammates. Was named NFL

Offensive Rookie of the Month in September after recording 20 receptions for 270 yards and a touchdown.

TITANS TIDBITS:

- Hopkins reunites with head coach Mike Vrabel, offensive coordinator Tim Kelly, pass game coordinator and quarterbacks coach Charles London and passing game analyst Pat O'Hara after spending time with all three coaches in Houston during their time as Texans.
- Started his annual NFL FLAG Football League in 2021, a program that teaches the fundamentals of football through a no-contact rule and teamoriented environment.
- Hopkins' mother, Sabrina Greenlee, established the SMOOOTH Foundation to assist survivors of domestic violence. In addition to providing financial assistance to the foundation, Hopkins also spends time meeting with women his mother mentors and speaking to high school students about his past experiences.
- Following his freshman season at Clemson, Hopkins briefly joined the basketball team. He appeared in seven games for the Tigers, recording a rebound, steal, block and an assist.

CAREER TRANSACTIONS:

- The Central, S.C., native was selected by the Houston Texans in the first round (27th overall) of the 2013 NFL Draft.
- Traded by the Texans to the Arizona Cardinals on March 13, 2020.
- Released by the Cardinals on May 26, 2023.
- Signed by the Titans as a free agent on July 24, 2023.

SEASON RECAPS:

2023 (15/15 - Tennessee): Leads the team with 61 receptions, 939 receiving yards and six receiving touchdowns. Has caught at least one pass in all 160 career games played, the longest active streak in the NFL. Has 43 career 100-yard receving performances (including the playoffs), including three in 2023 (at IND, vs. ATL, at MIA). Has led or tied for the team lead in receptions eight times in 2023 (at NO, vs. LAC, at IND, vs. ATL, at PIT, at JAX, vs. IND, at MIA). Has led the team in receiving yards nine times in 2023 (at NO, at CLE, vs. CIN, at IND, vs. ATL, at JAX, vs. CAR, vs. IND, at MIA).

- At New Orleans (9/10), started at wide receiver in his Titans debut and led the team with seven receptions and 65 receiving yards. Extended the Titans' fourth scoring drive with a 16-yard catch on third-and-10 in the final quarter.
- Against L.A. Chargers (9/17), tied for the team lead with four catches for 40 yards. Kept the Titans' second scoring drive alive with a nine-yard grab on third-and-four in the third quarter. Extended the Titans' final touchdown drive with a 14-yard catch on third-and-four in the fourth stanza. Set up the Titans' game-winning field goal with a 14-yard reception to the Chargers' 23-yard line in overtime.
- At Cleveland (9/24), led the team with 48 receiving yards on three catches. Hauled in a 26-yard pass down the left sideline late in the second quarter.
- Against Cincinnati (10/1), led the team with 63 receiving yards on four receptions. Kept the Titans' first touchdown drive alive with a 38-yard grab down the right sideline on third-and-seven in the second stanza. Converted a pair of third downs during the Titans' final scoring march: a six-yard catch on third-and-five and a 12-yard hookup on third-and-five in the third stanza.
- At Indianapolis (10/8), started at wide receiver in his 150th career regular season game and collected team-highs with eight catches and 140 receiving yards. Snared an 11-yard pass on third-and-six during the Titans'

opening scoring drive in the first quarter. Set up the Titans first touchdown with a pair of catches for 52 yards in the third quarter.

- In London, against Baltimore (10/15), grabbed one reception for 20 yards.
- Against Atlanta (10/29), tied for the team lead with four catches for a team-best 128 yards while tying a career-high with three receiving scores. Registered his first career game with at least 100 receiving yards and three touchdown receptions. Became the third player in NFL history to catch the first career touchdown pass of four different players, joining Marvin Harrison and Joey Galloway. Gave Tennessee a 7-3 lead with his first touchdown in a Titans uniform, a 47-yard bomb from Will Levis, late in the first quarter. Got open across the middle for a 16-yard touchdown grab and a 14-3 lead in the second quarter. Increased the Titans lead to 21-9 with a 61-yard reception late in the third quarter.
- At Pittsburgh (11/2), tied for the team lead with four receptions for 60 yards. Rushed once for five yards. Converted a first-and-23 with a 29-yard reception in the first quarter. Extended the Titans' touchdown drive with a five-yard catch on third-and-three in the second quarter.
- At Tampa Bay (11/12), hauled in three passes for 27 yards.
- At Jacksonville (11/19), led the team with four receptions and 59 receiving yards to go along with a touchdown. Got the Titans on the scoreboard with a 43-yard touchdown catch on the final play of the third quarter.
- Against Carolina (11/26), led the team with 49 receiving yards on three catches
- Against Indianapolis (12/3), led the squad with five receptions and 75 receiving yards with a touchdown. Set up the Titans' second touchdown with a 27-yard catch, his 900th career reception, to the Colts' five-yard line in the second quarter. Caught an 18-yard pass in the second quarter to hit the 12,000-yard career receiving mark. He became the 29th player in NFL history to reach the plateau. Evened the score at 25-25 with a three-yard touchdown grab in the fourth stanza. Became the fifth NFL player to record 900 receptions (903), 12,000 receiving yards (12,072) and 75 receiving touchdowns (76) within his first 11 seasons, joining Marvin Harrison, Jerry Rice, Brandon Marshall and Larry Fitzgerald.
- At Miami (12/11), led the team with seven receptions and 124 receiving yards with a touchdown. Set up the Titans field goal just before halftime with an acrobatic, 45-yard catch down to the Miami 10-yard line late in the second quarter. Got the Titans to within one score with a three-yard touchdown grab in the fourth quarter. Kickstarted the Titans' game-winning touchdown drive with a 36-yard reception late in the final stanza.
- Against Houston (12/17), collected two receptions for 21 yards.
- Against Seattle (12/24), snared two receptions for 20 yards. Drew a pass interference penalty on Seattle's defense to help set up a Titans touchdown in the fourth quarter.
- **2022** (9/9 Arizona) Started nine games and finished with 64 receptions for 717 yards and three touchdowns. Led the Cardinals in receiving yards and ranked second in receptions. Registered three games of 10+ receptions, only Larry Fitzgerald (four in 2017) had more games with 10+ receptions in a season in franchise history. Was suspended for the first six games of the season. Was inactive the last two games of the season due to injury.
- Against New Orleans (10/20), made his first start of the season and led the team with 10 receptions and 103 receiving yards.
- At Minnesota (10/30), recorded 12 receptions for 159 yards and one touchdown. His first catch of the game was the 800th of his career. Only two players in NFL reached 800 receptions at a younger age than Hopkins (30 years, 146 days)—Larry Fitzgerald (30 years, 57 days) and Antonio Brown (30 years, 138 days). The game was the 138th of his career. Only four players in NFL history reached 800 career receptions in fewer games; Antonio Brown (126), Julio Jones (127), Marvin Harrison (131) and Andre Johnson (137). The 159 receiving yards marked the 39th time he registered 100-yards receiving in a game, among active players only Julio Jones (50) has more 100-yard receiving games.
- Against Seattle (11/6), had four receptions for 36 yards and one touchdown.
- Against L.A. Rams (11/13), finished the game with 10 receptions for 98 yards. Marked the 15th time in his career, he registered 10+ receptions in a game and the third of the season.
- Against San Francisco (11/21), hauled in nine passes for 91 yards.
 Surpassed 11,000 receiving yards for his career. Hopkins joined Julio Jones and DeSean Jackson as the only active players with 11,000+receiving yards in their career at the conclusion of the 2022 season. At 30 years, 168 days old, he became the fourth-youngest player in NFL history to reach the 11,000 receiving yards milestone.
- Against L.A. Chargers (11/27), led the team with 87 receiving yards on four receptions with one touchdown. The touchdown marked the 71st of his

- career. Among active players, only Davante Adams (83) and Mike Evans (78) have more receiving touchdowns.
- Against New England (12/12), led the team with seven receptions for 79 yards.
- At Denver (12/18), led the team with seven receptions for 60 yards.

2021 (10/10 - Arizona): Started all 10 games he was active for and recorded a team-high eight touchdown receptions on 42 catches for 572 yards. Was named a Cardinals team captain for the first time. Was inactive for three games. Placed on injured reserve on Dec. 18, 2021 and missed the rest of the season.

- At Tennessee (9/12), led the team with 83 receiving yards on six receptions and added two touchdowns, marking his 11th-career multiple-touchdown game and first with the Cardinals.
- Against Minnesota (9/19), recorded four receptions for 54 yards and one touchdown. Recorded a receiving touchdown in the first two games to open the season for the first time since 2016 and his three touchdown catches marked the highest total of his career through the first two games of a season.
- Against San Francisco (10/10), tallied team highs in receptions (nine), and yards (87). Also added a touchdown. Reached 770 receptions for his career, the most in NFL history prior to a player's 30th birthday (he did not turn 30 until 6/6/22). On the Cardinals final touchdown drive, he registered two receptions on back-to-back players to give Arizona a 17-7 lead. With the Cardinals leading 17-10 and facing a second-and-eight with 3:25 left, he hauled in an 11-yard reception for a first down to seal the game.
- At Cleveland (10/17), caught three passes for 55 yards and two touchdowns. Matched his previous season's touchdown total (six) and trailed only two players in franchise history for the most touchdown catches through the first six games of a season.
- Against Houston (10/24), totaled a team-high seven receptions for 53 yards and one touchdown.
- Against Green Bay (10/28), led the team with 66 receiving yards on just two receptions.
- At Chicago (12/5), caught two passes for 32 yards and one touchdown for an offense that became just the fifth team in NFL history to go at least five straight games without a turnover.
- Against L.A. Rams (12/13), had five receptions for 54 yards.
- 2020 (16/16 Arizona): Started 16 games and recorded 115 receptions for 1,407 yards and six touchdowns. His receptions tied for second in the NFL, his receiving yards ranked third and he was tied for second in 100-yard games (seven) during his first season with the Cardinals. Named second-team All-Pro and was selected to his fifth Pro Bowl, joining Davante Adams, Keenan Allen and Tyreek Hill as the four wide receivers selected to the Pro Bowl in each of the last four seasons. Named the Lloyd Herberg team MVP by the local PFWA chapter. Established a franchise record for the most receptions in a season and ranked eighth in team history for the most receiving yards in a season. Posted his fourth-career 100-catch season, tied for the third most in NFL history through a player's first eight seasons.
- At San Francisco (9/13), established a franchise record for the most receptions in a season-opener with a career-high 14 catches (tied for the second-highest single-game total in franchise history). Posted 151 receiving yards for an offense that gained 404 total net yards against the 49ers.
- Against Washington (9/20) had a game-high eight receptions for 68 yards and a touchdown.
- Against Detroit (9/27), gained 137 yards on a game-high 10 receptions.
- At N.Y. Jets (10/11), had six receptions for 131 yards and a touchdown, becoming the fourth-youngest player in NFL history to reach 9,000 career receiving yards (Randy Moss, Calvin Johnson and Larry Fitzgerald) with his first catch of the day. Secured an acrobatic 45-yard catch while falling out of bounds at the Jets 44-yard line before a grabbing a 37-yard touchdown reception on the Cardinals fourth quarter scoring drive.
- At Dallas (10/19), had two receptions for 73 yards and a pair of first downs that extended touchdown drives on Monday Night Football. Helped the Cardinals score a season-high 38 points and gain 438 total yards.
- Against Seattle (10/25), caught 10 passes for 103 yards and a 35-yard touchdown on Sunday Night Football. Helped the Cardinals gain 519 total yards against the Seahawks.
- Against Miami (11/8), caught three passes for 30 yards, breaking an NFL record for most receptions in a player's first eight games with a team and tying a franchise record for the most catches through the first eight games of a season (60).
- Against Buffalo (11/15), caught seven passes for 127 yards including

- a 43-yard game-winning Hail Mary touchdown with just two seconds remaining in regulation. Earned Bridgestone Clutch Performance Play of the Year and the "Best Play" award at the 2021 ESPYS for the "Hail Murray." Marked his fourth-career game-winning touchdown catch in the fourth quarter/overtime and the first to come with under a minute left on the clock. Earned NFC Offensive Player of the Week honors for his performance.
- At Seattle (11/19), had five receptions for 51 yards on Thursday Night Football, becoming the youngest player in NFL history to reach 700 career receptions (28 years, 166 days).
- Against Los Angeles Rams (12/6), gained 52 yards and scored one touchdown on a team-high eight receptions, eclipsing the 1,000-yard mark for the sixth time in his career and fourth consecutive season.
- At N.Y. Giants (12/13), caught nine passes for a game-high 136 yards, marking his sixth 100-yard outing of the season and fourth such performance at MetLife Stadium in four career games at the venue.
- Against Philadelphia (12/20), totaled nine receptions for a season-high 169 yards and what would turn out to be the game-winning touchdown on a 20-yard catch in the fourth quarter. Had receptions of 45 and 44 yards for an offense that gained a season-high 526 total net yards against the Eagles. Became just the fourth different player in franchise history to reach 100 receptions in a season.
- Against San Francisco (12/26), posted a game-high eight receptions, establishing a new franchise record for receptions in a season (111). Tallied 48 receiving yards on the eight receptions.
- At L.A. Rams (1/3), recorded four receptions for 35 yards. Surpassed 10,000 receiving yards for his career. At 28 years, 211 days old he became the youngest player in NFL history to reach the milestone. Became just the seventh player in NFL history with 10,000+ receiving yards in his first eight seasons.
- 2019 (15/15, 2/2 Houston): Started 15 games and had 104 receptions for 1,165 yards and seven touchdowns. Was his third consecutive season with at least 1,00 receiving yards. Named first-team All-Pro and voted to his fourth Pro Bowl. Marked his third consecutive season being named first-team All-Pro. Started both playoff contests and recorded postseason career highs in receptions (15) and receiving yards (208). Marked his third season with more than 100 receptions, which is tied for the NFL's second most since 2013 (Antonio Brown). Tied for the AFC lead with five games of 100+ receiving yards during the regular season. Registered at least five receptions in each game he played, extending his streak to 18 consecutive games with five-or-more catches, the longest active streak in the NFL.
- At New Orleans (9/9), led the team with 111 receiving yards and two touchdowns on eight catches. Had at least 100 receiving yards for a fourth consecutive game for the first time since Weeks 3-6 of the 2015 season, which tied the longest streak of games with 100+ receiving yards in his career.
- Against Atlanta (10/6), registered seven receptions for 88 yards while appearing in his 100th-career game. Became the 14th player in Texans history to play in at least 100 games with the team.
- At Indianapolis (10/20), finished with a team-high 106 receiving yards and a touchdown on nine receptions, notching his second 100-yard performance of the season and the 27th of his career. Marked his 10th consecutive game with at least five receptions.
- Against Oakland (10/27), totaled 109 receiving yards on a season-high 11 receptions, his second-consecutive 100-yard performance and the 28th of his career. Surpassed 8,000 career receiving yards at 27 years, 4 months, 22 days old, becoming the third-youngest player in NFL history to reach the milestone behind Randy Moss (26 years, 9 months, 25 days) and Larry Fitzgerald (27 years, 3 months, 20 days).
- At Jacksonville (11/3), recorded 48 yards and a touchdown on eight receptions in the win at Wembley Stadium in London. Marked his 12th-consecutive game with at least five receptions, tying his own franchise record (12 straight in 2015).
- At Baltimore (11/17), finished with a game-high 80 yards on seven receptions. At 27 years, 5 months, 12 days old, reached 600 receptions for his career, becoming the second-youngest player in NFL history to reach the milestone (Larry Fitzgerald; 27 years, 3 months, 20 days). Became the first player in Texans history to record at least seven catches in six-straight games and joined Michael Thomas (active) and Adam Thielen (2018) as the only players in the last four seasons (2016-19) to accomplish the feat.
- Against Indianapolis (11/21), posted 94 yards and two touchdowns on six receptions, marking his second game during the season with multiple touchdown receptions. Was his 10th career game with multiple touchdown catches, tying Andre Johnson (10) for the most such games in franchise

history.

- Against New England (12/1), recorded a team-high 64 receiving yards on five receptions and threw his first career touchdown pass. Threw a six-yard touchdown pass to Deshaun Watson in the fourth quarter. Extended his streak to 15 consecutive games with at least five receptions, the longest streak in team history.
- Against Denver (12/8), led the team with 120 receiving yards and a touchdown on seven receptions. Registered his AFC leading fourth 100-yard performance of the season and his 29th career game with at least 100 receiving yards.
- At Tennessee (12/15), finished with 119 receiving yards on six receptions, including 98 receiving yards on four catches in the fourth quarter. Marks the second-most fourth quarter receiving yards in a game in franchise history, trailing his own record in Week 8 of 2017 at Seattle (106). It was his second-consecutive game with 100 receiving yards and fifth 100-yard outing of the season.
- Against Buffalo (1/4), totaled six receptions for 90 yards and converted a two-point conversion in Wild Card win. Hauled in the then-longest reception in Texans postseason history with a 41-yard grab and passed Andre Johnson (25) for the most career postseason receptions in franchise history with 28.
- At Kansas City (1/12), established postseason career highs for receptions (nine) and receiving yards (118) in the Divisional Round matchup. His 118 receiving yards set a Texans postseason record and his nine catches tied for the second-most in team history in a playoff contest. Became the third player in team history to record 100+ receiving yards in a playoff game, joining Andre Johnson (2011) and Keke Coutee (2018). Extended his streak to six consecutive postseason games with at least five receptions, the longest active streak in the NFL, the longest streak in franchise history and tied for the fifth longest playoff streak in NFL history, trailing only Julian Edelman (13 games from 2013-2018), Wes Welker (10, 2007-13), Jerry Rice (10, 1988-92) and Antonio Brown (seven, 2011-17).
- **2018** (16/16, 1/1 Houston): Started all 16 games and set career highs in receptions (115) and receiving yards (1,572) and finished with the second-most touchdowns in a season (11). Earned AP All-Pro First Team honors for a second-consecutive season. Selected to his third-career and second-consecutive Pro Bowl. Tied Andre Johnson for the most receptions (115) in a single season in franchise history. Started in the postseason contest and recorded five receptions for 37 yards.
- At New England (9/9), finished with a team-high 78 yards receiving on eight catches extending his streak to 10 consecutive games with 60+ scrimmage yards, dating back to Week 8 of 2017.
- At Tennessee (9/16) recorded 110 yards receiving and one touchdown on six receptions (18.3 avg.). At 26 years, three months and 10 days, became the third youngest player in NFL history to reach 6,000 receiving yards behind only Randy Moss (25 years, eight months, 27 days) and Larry Fitzgerald (26 years, 0 months, 13 days).
- Against N.Y. Giants (9/23), finished second on the team with 86 receiving yards on four receptions. Extended his streak to 12 consecutive games with 60-or-more yards from scrimmage, dating back to Week 8 of the 2017 season, which is the longest active streak in the NFL.
- At Indianapolis (9/30), led the team with 169 yards on 10 receptions and one touchdown. His 24-yard reception in overtime set up a game-winning 37-yard field goal by Ka'imi Fairbairn.
- Against Dallas (10/7), recorded a team-high 151 receiving yards on nine receptions and notched his first career pass defensed on the Cowboys' Hail Mary play as time expired in regulation. Tied Andre Johnson (six) for the most receptions of 25-plus yards through Week 5 of a season in franchise history.
- Against Buffalo (10/14), registered a team-high 63 yards receiving on five receptions and one touchdown.
- At Jacksonville (10/21), recorded three receptions for 50 yards and one touchdown. Caught his 40th career touchdown, becoming the fastest player in franchise history to reach 40 career touchdowns in his 86th career game, passing Andre Johnson (99 games).
- Against Miami (10/25), finished with a team-high six receptions for 82 yards and two touchdowns. Has tallied 13 touchdown receptions in 15 games played with Deshaun Watson.
- At Denver (11/4), tallied 10 receptions for 105 yards and one touchdown. Extended his streak to 18 consecutive games with at least 50 yards receiving, which is the longest streak in franchise history and tied Jerry Rice and Warren Wells (18) for the fourth-longest streak in NFL history. Broke his own franchise record for the most receiving yards (870 in 2015) through the first nine games of a season in franchise history.

- At Washington (11/18), caught five passes for 56 yards and one touchdown. Tied his own franchise record for the most consecutive games with one touchdown (five).
- Against Indianapolis (12/9), finished with four receptions for 36 yards and one touchdown. Recorded the 29th receiving touchdown at home in his career, which is the second-most in the NFL over that span behind only Antonio Brown.
- At N.Y. Jets (12/15), recorded 10 receptions for a season-high 170 yards and two touchdowns. At 26 years, six months and three days, became the second-youngest player in NFL history to reach 7,000 career receiving yards behind only Larry Fitzgerald (26 years, three months, 20 days).
- At Philadelphia (12/23), finished with nine receptions for 104 yards.
 Eclipsed 100 receptions in a season for the second time in his career (111 in 2015).
- Against Jacksonville (12/30), caught a single-game career-high 12 passes for 147 receiving yards. Recorded at least 100 yards in three consecutive games for the first time since Weeks 4-6 of the 2015 season. Joined Jerry Rice, Marvin Harrison and Brandon Marshall as the only receivers to record at least 100 receptions, 1,500 yards and 11 touchdowns in multiple seasons in NFL history.
- Against Indianapolis (1/5), notched five receptions for 37 yards in the Wild Card Round.

2017 (15/15 - Houston): Started 15 games and finished the season with 96 receptions for 1,378 yards and 13 touchdowns. Earned AP NFL All-Pro First Team, PFWA All-NFL Team and Pro Football Focus First Team Offense honors. Named a starter in his second Pro Bowl appearance. Led the NFL in receiving touchdowns with a single-season franchise-record and single-season career-high 13. Caught a touchdown in an NFL-high and franchise-record 10 different games and tied for the second-most games with two or more receiving touchdowns in the NFL (two). Ranked first in the NFL among wide receivers and third among all non-kickers in points scored with a single-season career-high 78. Scored a receiving touchdown in five straight games, becoming the first player in franchise history to do so and one of two players (Robbie Anderson) in the NFL to do so in 2017. Became the first player in team history with a touchdown reception in eight straight home games and the only player in the NFL to score a rushing or receiving touchdown in every home game in 2017.

- Against Jacksonville (9/10), recorded seven receptions for 55 yards and a touchdown in the home opener.
- At New England (9/24), caught seven passes for the third straight game and tallied 76 yards.
- Against Kansas City (10/8), posted four receptions for 52 yards and a career-best three touchdown receptions. He became the second player in team history with three-or-more touchdown receptions in a single game and passed Kevin Walter (25) for the fifth most touchdowns in franchise history.
- At Seattle (10/29), caught eight passes for 224 yards and one touchdown The 224 receiving yards was the second-most in the NFL and secondmost in his career. Became the only player in team history to catch six touchdowns in a four-game span. The 10th player in NFL history to notch 224+ yards and a touchdown in a game on two separate occasions and topped 5,000 receiving yards for his career.
- At Baltimore (11/27), finished with a game-high seven receptions for a game-high 125 yards (17.9 yards per reception average). With the performance, became the fourth NFL player to top 1,000 receiving yards on the season, tied Andre Johnson (2003-07) for the most 100-yard games through a player's first five seasons in team history (17), passed Owen Daniels (385) for the second most receptions in team history.
- Against San Francisco (12/10), registered a season-high 11 receptions for 149 yards and two touchdowns. Recorded his 11th receiving touchdown of the year. Posted his 18th career game with 100+ receiving yards, the most in a player's first five seasons in franchise history, and continued his streak of scoring in every home game (seven).
- Against Pittsburgh (12/25), recorded four receptions for 65 yards and one touchdown increasing his NFL lead and franchise records to 13 receiving touchdowns and 10 games with one-or-more receiving touchdowns.
 Became the first player in franchise history to produce a touchdown reception in eight straight home games and has produced 55+ scrimmage yards in nine straight games to become the only receiver to string together such a streak in the NFL

2016 (16/16, 2/2 - Houston): Started all 16 games and compiled 954 yards on 78 receptions and four touchdowns. Finished tied for second in the NFL in third-down receptions (28), tied for 24th in receptions (78) and 29th in receiving yards (954). Led the team in receptions, receiving yards and

- tied for the lead in touchdowns. Started in both postseason contests and recorded 11 receptions for 132 yards and one touchdown.
- Against Detroit (10/30), recorded four receptions for 44 yards. This marked 3,967 career receiving yards and passed Andre Johnson (3,953 from 2003-06) for the most receiving yards by a Texans player in the first four seasons of his career.
- At Jacksonville (11/13), surpassed 4,000 receiving yards for his career with a team-high five receptions for 48 yards.
- At Tennessee (1/1), recorded seven receptions for 123 yards for his 13th career 100-yard receiving game.
- Against Oakland (1/7), led the team with five receptions for 67 yards and his first career postseason touchdown in the AFC Wild Card round.
- At New England (1/14), posted team highs of six receptions for 65 yards in the AFC Divisional round.

2015 (16/16, 1/1 - Houston): Started all 16 games and recorded 111 receptions for 1,521 yards, six 100-yard receiving games and 11 touchdowns. Earned Pro Bowl and Associated Press NFL All-Pro second team. Ranked third in the NFL in receptions and yards and tied for seventh in receiving touchdowns. Passed Andre Johnson for the most receptions (239), receiving yards (3,533), receiving touchdowns (19) and 100-yard receiving games (11) in a player's first three seasons in franchise history. Started his first career postseason game against Kansas City (1/9). and led the team with six receptions for 69 yards.

- Against Kansas City (9/13), led both teams with 98 receiving yards and two touchdowns on nine receptions. Scored 14 total points (two receiving touchdowns, one two-point conversion), which was the second-highest single-game total by a wide receiver in team history.
- At Atlanta (10/4), recorded 157 receiving yards with nine receptions.
 Posted back-to-back 100-yard receiving games for the first time in his career.
- Against Indianapolis (10/8), led the team with a career-high 11 catches for 169 yards and posted his first career game with 10+ receptions.
- At Jacksonville (10/18), caught 10 passes for 148 yards and two touchdowns. Recorded his fourth consecutive 100-yard receiving game, which tied the franchise record (Andre Johnson, 2008). Became the first player in NFL history with at least nine catches and 145 receiving yards in three consecutive games (Weeks 4-6). Had the second-most receptions (52) and fourth-most yards (726) through six games in NFL history. Second player in team history with back-to-back games with 10 catches.
- Passed Andre Johnson (35 in 2006) for the second-most receptions in a single October in Texans history. Finished the month with 36 receptions for 524 yards and two touchdowns. His receiving yards totals also ranked as the second-most in October in team history.
- Against N.Y. Jets (11/22), recorded five receptions for 118 yards and two touchdowns which put him at 204 career receptions and 3,057 career receiving yards. At 23 years, 169 days old, became the third-youngest player in NFL history to reach 200 career receptions and 3,000 career receiving yards, behind only Larry Fitzgerald (23 years, 108 days) and David Boston (23 years, 126 days). Became the fastest player in team history to reach 200 receptions and 3,000 receiving yards, doing so in his 42nd career game. The previous records were held by Andre Johnson (43 and 48 games respectively). Became the first player in team history to accumulate 1,000 receiving yards in the first 10 games of a season. Notched his 10th career 100-yard receiving game, passing Andre Johnson (nine) for the most 100-yard receiving games in a player's first three seasons in team history Tied Owen Daniels (four) for the second-most career multiple-touchdown games in Texans history. Tied Andre Johnson (three in 2009) for the most multiple touchdown games in a single season in team history.
- Against New England (12/13), caught three passes for 52 yards (17.3 avg.), including a long of 40 yards. Set a single-season career high in receiving yards, surpassing his previous high of 1,210 receiving yards in 2014
- At Tennessee (12/27), had seven receptions for 117 yards and one touchdown. Became just the third wide receiver in NFL history at age 23-or younger with 1,400 receiving yards and 11 receiving touchdowns in a season (Isaac Bruce, Randy Moss).
- Against Kansas City (1/9), in his first career playoff start led the team with six receptions for 69 yards in the AFC Wild Card game. His receiving yardage total ranked as the sixth-highest mark in a postseason game in Texans history, while his reception total ranked seventh.

2014 (16/16 - Houston): Started all 16 games and recorded 76 receptions for 1,210 yards and six touchdowns. Named a Pro Bowl alternate after

becoming the second player in franchise history to eclipse the 1,000-yard mark

- Against Washington (9/7), hauled in a career long 76-yard touchdown in the second quarter. Finished the game with four receptions for 89 yards.
- At Oakland (9/14), recorded three receptions for 22 yards and a 12-yard touchdown.
- At N.Y. Giants (9/21), registered a six-catch, 116-yard performance and went over the 1,000-yard mark for his career. It was the second 100-yard game of his career.
- Against Buffalo (9/28), set a career high for touchdowns in a season (3) when he caught a 35-yard touchdown in the second quarter. Finished the game with five catches for 64 yards.
- At Dallas (10/5), led the team with six receptions for 63 yards.
- At Pittsburgh (10/20), caught six passes for 108 yards for his third career game with 100 yards receiving.
- At Tennessee (10/16), recorded five receptions for 95 yards to move into eighth place on the franchise's yards receiving list. Entered the game with 1,276 yards receiving and pass Domanick Williams (1,276) and Joel Dreessen (1,323).
- Against Philadelphia (11/2), caught six passes for 115 yards and a touchdown for his third 100-yard receiving game of the season and fourth of his career. Tied Owen Daniels for the second-most 100-yard receiving games in franchise history with four.
- Against Cincinnati (11/23), recorded five receptions for 39 yards and caught his 100th career pass and passed his single-season career high (802 yards).
- Against Tennessee (11/3), had career-highs of 238 yards receiving, two touchdowns receiving and nine receptions. It was the fourth 200-yard receiving game and second highest total in franchise history. Averaged 26.4 yards per reception, the highest single-game average for a player with at least five receptions in franchise history. Tied a franchise single-game record with four receptions of 25+ yards. Became the second player in franchise history to eclipse the 1,000-yard mark in franchise history. Had 117 yards receiving in the first half and 121 in the second half, the first time in his career he had over 100 yards in a single half.
- At Jacksonville (12/7), had four catches for 49 yards. Also recovered an offensive fumble to keep a drive alive.
- At Indianapolis (12/14), led all receivers with five receptions for 77 yards.
 Against Baltimore (12/21), recorded five receptions for 38 yards to
- Against Baltimore (12/21), recorded live receptions for 38 yards to become the fifth player in franchise history with more than 2,000 receiving yards and the second youngest (22 years,198 days) player in NFL history to reach 2,000 yards receiving. Became the 25th player in NFL history with 2,000 yards receiving through his first two seasons.

2013 (16/16 - Houston): Started all 16 games at wide receiver and finished the season with 52 receptions for 802 yards and two touchdowns. Earned a spot on the PFWA All-Rookie Team and was voted the Texans Rookie of the Year by teammates. Caught at least one pass in all 16 games. Named NFL Offensive Rookie of the Month in September after finishing the month with 20 receptions for 270 yards and a touchdown. Appeared in his first NFL game and started at wide receiver at San Diego (9/9). Posted his first career touchdown against Tennessee (9/15).

- At San Diego (9/9), made his first career start in his NFL debut and recorded five receptions for 66 yards.
- Against Tennessee (9/15), had seven receptions for 117 yards and the game-winning touchdown in overtime to become the youngest player in NFL history to score the game-winning touchdown in overtime at 21 years and 101 days. His seven receptions tied the second-most receptions and the 117 yards was the second-most receiving yards by a Texans rookie in franchise history.
- At Baltimore (9/22), recorded a game-high six receptions for 60 yards at Baltimore.
- At Kansas City (10/20), recorded three receptions for 76 yards and a touchdown.
- At Arizona (11/10), tallied a game-high six receptions for 69 yards.
- Against New England (12/1), caught two passes for 77 yards, including a career-long and franchise-long reception by a rookie 66-yarder.

COLLEGE:

 Played in 39 games with 32 starts over three seasons (2010-12) at Clemson and recorded 206 receptions for 3,020 yards and 27 touchdowns.
 Also added 32 yards on a pair of kickoff returns and 82 yards on 12 punt returns to amass 3,134 all-purpose yards. Left Clemson ranked first in school history in receiving yards, first in receiving touchdowns, first in 100-

- yard receiving games (12) and second in receptions.
- Became the second player in ACC history to total at least 50 receptions as both a freshman and sophomore. Had at least one reception in each of his last 36 games, tied for a school record.
- Only player in school history with multiple 100-yard receiving performances in bowl games as he tallied 32 receptions for 403 yards and three touchdowns in three postseason appearances.
- As a junior (2012), started all 13 games and led the team with 82 receptions for 1,405 yards and 18 touchdowns. Was a semi-finalist for the Biletnikoff Award, given to the nation's top receiver, Hopkins was also a Maxwell Award Watch List member, earning second-team All-American honors from The NFL Draft Report, Athlon, CBSSports.com, Lindy's, Phil Steele, and Scout.com, in addition to being named third-team by the Associated Press and honorable mention from Sports Illustrated. Was an unanimous All-ACC first-team pick.
- His 82 grabs tied Sammy Watson (2011) for second on the school and eighth on the ACC season-record list. His 1,405 receiving yards set a school record and is the second-best season total in ACC annals. His 18 touchdown catches set both school and conference annual records.
- As a sophomore (2011), played in 14 games with 11 starts and finished with 72 receptions for 978 yards and five touchdowns. Received All-American honorable mention and All-ACC first-team honors from The NFL Draft Report.
- As a freshman (2010), appeared in 12 games with eight starts and led the team in receptions with 52 for 637 yards and four touchdowns. His receptions and yards gained set new school freshman records. Also had kickoff returns for 32 yards and two punt returns for 33 yards. Earned Freshman All-American third-team accolades from Phil Steele and The NFL Draft Report, Freshman All-ACC honors and was Clemson's Rookie of the Year. Gained at least 100 yards in his final four appearances. Following the football season, had a brief stint on the basketball team, appearing in seven games and recording a block, rebound, steal and assist.
- Majored in community recreation, sport and camp management at Clemson.

- Attended D.W. Daniel (Central, S.C.) where he had 57 receptions for 1,266 yards and 18 touchdowns on offense and 28 interceptions, including five returned for touchdowns during his prep career. Also returned 11 punts for 289 yards and three touchdowns, along with two kickoff returns for 119 yards and one touchdown as a senior. Led D.W. Daniel High to a 37-4 record during his career.
- Rated the 12th-best wide receiver in the nation and the state's eighth-best overall prospect by Rivals.com and was the 14th-ranked cornerback by Scout.com.
- Super Prep's sixth-ranked athlete in the state, he received All-State first-team honors from the Charlotte Observer and The State, adding All-Southern honors from the Orlando Sentinel. Was a finalist for state's "Mr. Football" accolade, he was twice named All-State (defense) by the AP.
- Participated in the Offense-Defense All American game and the Shrine Bowl.
- Two-time Seneca Daily Journal Player of the Year and Anderson Independent Player of the Year choice, in addition to receiving Class AAA All-State honors form the High School Sports Report as a junior and senior.
- Added co-region player of the year recognition as a senior and was a three-time all-region pick.
- Also a four-year starter for the school's basketball team, he earned All-State honors three times and tallied more than 1,300 points, 400 rebounds, 600 assists and 200 steals in his prep career. Led the team to a state title as a senior, the school's first title since 1967.
- His uncle, the late Terry Smith, had 162 receptions as a Clemson Tiger from 1990-93.
- Follow Hopkins on Twitter at @DeAndreHopkins and on Instagram at @deandrehopkins
- Born DeAndre Rashaun Hopkins on June 6, 1992 in Clemson, S.C.

						DeAN	IDRE	НО	PKIN	S' GA	M	E-B	Y-G	AME					
2013 Hou	ston '	Texans			RI	ECEIVING				Oct 30		Det	W	S	4	44	11.0	14	0
Date		Орр.	W/L	P/S	No	Yds	Avg	Lg	TD	Nov 13	@	Jax	W	S	5	48	9.6	16	0
Sept 9	@	SD	W	S	5	66	13.2	30	0	Nov 21	@	Oak	L	S	5	58	11.6	24	0
Sept 15		Ten	W	S	7	117	16.7	28	1	Nov 27	@	SD	L	S	5	70	14.0	19	0
Sept 22 Sept 29	@	Bal Sea	L L	S S	6 2	60 27	10.0 13.5	18 16	0 0	Dec 4 Dec 11	@ @	GB Ind	L W	S S	3 2	58 33	19.3 16.5	44t 22	1 0
Oct 6	@	SF	Ī	S	2	23	11.5	18	0	Dec 11	w	Jax	W	S	8	87	10.5	16	0
Oct 13	0	StL	L	S	3	47	15.7	22	0	Dec 24		Cin	W	S	3	43	14.3	21	0
Oct 20	@	KC	L	S	3	76	25.3	35	1	Jan 1	@	Ten	L	S	7	123	17.6	51	0
Nov 3	0	Ind	L	S	3	54	18.0	31	0	Totals			9-7	16/16	78	954	12.2	51	4
Nov 10 Nov 17	@	Ari Oak	L	S S	6 1	69 7	11.5 7.0	22 7	0 0	Playoffs Jan 7		Oak	W	S	5	67	13.4	38	1
Nov 17		Jax	L I	S	1	8	8.0	8	0	Jan 9	@	NE	VV I	S	6	65	10.8	19	0
Dec 1		NE	Ĺ	S	2	77	38.5	66	0	Totals			1-1	2/2	11	132	12.0	38	1
Dec 5	@	Jax	L	S	3	76	25.3	46	0										
Dec 15	@	Ind	L	S	3	52	17.3	39	0	2017 Hou	iston .		14//	D/C		ECEIVING	A	1	TD
Dec 22 Dec 29	@	Den Ten	L	S S	1 4	8 35	8.0 8.8	9 19	0 0	Date Sept 10		Opp. Jax	W/L L	P/S S	No 7	Yds 55	Avg 7.9	Lg 12	<u>TD</u> 1
Totals	w	1611	2-14	16/16	52	802	15.4	66	2	Sept 10	@	Cin	W	S	7	73	10.4	25	0
					V -	***		••	_	Sept 24	@	NE	L	S	7	76	10.9	21	0
2014 Hou	ston '					ECEIVING				Oct 1		Ten	W	S	10	107	10.7	21	1
Date Cont 7		Opp.	W/L	P/S	No	Yds	Avg	Lg	TD	Oct 8		KC	L	S	4	52	13.0	34t	3
Sept 7 Sept 14	@	Was Oak	W	S S	4 3	89 22	22.3 7.3	76t 12t	1	Oct 15 Oct 29	@	Cle Sea	W	S S	2 8	19 224	9.5 28.0	16 72t	1 1
Sept 14 Sept 21	@	NYG	VV L	S	3 6	116	7.3 19.3	12t 49	0	Nov 5	٣	Ind	L	S	6	86	14.3	34t	1
Sept 28	_	Buf	W	S	5	64	12.8	35t	1	Nov 12	@	LAR	Ĺ	S	7	111	15.9	36	0
Oct 5	@	Dal	L	S	6	63	10.5	19	0	Nov 19		Ari	W	S	4	76	19.0	34	1
Oct 9		Ind	L	S	1	12	12.0	12	0	Nov 27	@	Bal	L	S	7	125	17.9	39	0
Oct 20	@	Pit	L	S	6	108	18.0	32	0	Dec 3	@	Ten SF	L	S S	8	80 149	10.0 13.5	17 20+	0
Oct 26 Nov 2	@	Ten Phi	W	S S	5 6	95 115	19.0 19.2	23 45	0 1	Dec 10 Dec 17	@	Jax	L	S	11 4	80	20.0	29t 40	2 1
Nov 16	@	Cle	W	S	4	80	20.0	41	0	Dec 17	•	Pit	Ĺ	S	4	65	16.3	38	1
Nov 23	•	Cin	L	S	5	39	7.8	13	0	Dec 31	@	Ind	L	DNP					
Nov 30		Ten	W	S	9	238	26.4	58t	2	Totals			4-12	16/16	96	1378	14.4	72t	13
Dec 7	@	Jax	W	S	4	49	12.3	28	0										
										2040 11		T							
Dec 14	@	Ind Rai	L	S	5 5	77 38	15.4 7.6	35 o	0	2018 Hou Date	iston '		W/I	P/S		ECEIVING Yds	Δva	Ια	TD
Dec 21	@	Bal	W W	\$ \$ \$	5	77 38 5	7.6	35 9 7	0	Date	ston @	Texans Opp. NE	W/L L	P/S S	No 8	ECEIVING Yds 78	Avg 9.8	Lg 17	TD 0
	@		W	S	-	38		9		ı		Орр.	W/L L L	S S	No	Yds	_		
Dec 21 Dec 28 Totals		Bal Jax	W W	S S	5 2 76	38 5 1210	7.6 2.5	9 7	0	Date Sept 9 Sept 16 Sept 23	@	Opp. NE Ten NYG	L L L	\$ \$ \$	8 6 6	78 110 86	9.8 18.3 14.3	17 31 24	0 1 0
Dec 21 Dec 28 Totals 2015 Hou		Bal Jax Texans	W W 9-7	S S 16/16	5 2 76	38 5 1210 ECEIVING	7.6 2.5 15.9	9 7 76t	0 0 6	Date Sept 9 Sept 16 Sept 23 Sept 30	@	NE Ten NYG Ind	L L W	\$ \$ \$ \$	8 6 6 10	78 110 86 169	9.8 18.3 14.3 16.9	17 31 24 30	0 1 0 1
Dec 21 Dec 28 Totals 2015 Hou Date		Bal Jax Texans Opp.	W W	S S 16/16	5 2 76 Ri No	38 5 1210 ECEIVING Yds	7.6 2.5 15.9 Avg	9 7 76t Lg	0 0 6	Date Sept 9 Sept 16 Sept 23 Sept 30 Oct 7	@	Opp. NE Ten NYG Ind Dal	L L W W	S S S S S	8 6 6 10 9	78 110 86 169 151	9.8 18.3 14.3 16.9 16.8	17 31 24 30 49	0 1 0 1 0
Dec 21 Dec 28 Totals 2015 Hou Date Sept 13		Bal Jax Texans	W W 9-7	S S 16/16	5 2 76	38 5 1210 ECEIVING	7.6 2.5 15.9	9 7 76t	0 0 6	Date Sept 9 Sept 16 Sept 23 Sept 30	@	NE Ten NYG Ind	L L W	\$ \$ \$ \$	8 6 6 10	78 110 86 169	9.8 18.3 14.3 16.9	17 31 24 30	0 1 0 1
Dec 21 Dec 28 Totals 2015 Hou Date Sept 13 Sept 20 Sept 27	ston '	Bal Jax Texans Opp. KC	W W 9-7 W/L	S S 16/16 P/S S S	76 RI No 9 5 8	38 5 1210 ECEIVING Yds 98	7.6 2.5 15.9 Avg 10.9	9 7 76t Lg	0 0 6	Date Sept 9 Sept 16 Sept 23 Sept 30 Oct 7 Oct 14	@ @ @	Opp. NE Ten NYG Ind Dal Buf	L L W W W	555555555555555555555555555555555555555	8 6 6 10 9 5 3 6	78 110 86 169 151 63	9.8 18.3 14.3 16.9 16.8 12.6 16.7	17 31 24 30 49 24	0 1 0 1 0
Dec 21 Dec 28 Totals 2015 Hou Date Sept 13 Sept 20 Sept 27 Oct 4	ston '	Bal Jax Texans Opp. KC Car TB Atl	W W 9-7 W/L L W L	S S 16/16 P/S S S S	76 RI No 9 5 8 9	38 5 1210 ECEIVING Yds 98 53 101 157	7.6 2.5 15.9 Avg 10.9 10.6 12.6 17.4	9 7 76t Lg 17 16 29 28	0 0 6 TD 2 0 1	Date Sept 9 Sept 16 Sept 23 Sept 30 Oct 7 Oct 14 Oct 21 Oct 25 Nov 4	@ @ @	NE Ten NYG Ind Dal Buf Jax Mia Den	L L W W W W	555555555555555555555555555555555555555	8 6 6 10 9 5 3 6	7ds 78 110 86 169 151 63 50 82 105	9.8 18.3 14.3 16.9 16.8 12.6 16.7 13.7	17 31 24 30 49 24 31 49t 16t	0 1 0 1 0 1 1 1 2
Dec 21 Dec 28 Totals 2015 Hou Date Sept 13 Sept 20 Sept 27 Oct 4 Oct 8	ston ·	Bal Jax Texans Opp. KC Car TB Atl Ind	W W 9-7 W/L L W L L	S S S S S S S S	5 2 76 RI No 9 5 8 9	38 5 1210 ECEIVING Yds 98 53 101 157 169	7.6 2.5 15.9 Avg 10.9 10.6 12.6 17.4 15.4	9 7 76t Lg 17 16 29 28 34	0 0 6 TD 2 0 1 0	Date Sept 9 Sept 16 Sept 23 Sept 30 Oct 7 Oct 14 Oct 21 Oct 25 Nov 4 Nov 18	@ @ @	NE Ten NYG Ind Dal Buf Jax Mia Den Was	L L W W W W W	00000000000	8 6 6 10 9 5 3 6 10 5	78 110 86 169 151 63 50 82 105 56	9.8 18.3 14.3 16.9 16.8 12.6 16.7 13.7 10.5	17 31 24 30 49 24 31 49t 16t	0 1 0 1 0 1 1 1 2
Dec 21 Dec 28 Totals 2015 Hou Date Sept 13 Sept 20 Sept 27 Oct 4 Oct 8 Oct 18	@ @ @	Bal Jax Texans Opp. KC Car TB Atl Ind Jax	W W 9-7 W/L L W L W W	S S S S S S S S S S S S S S S S S S S	5 2 76 RI No 9 5 8 9 11	38 5 1210 ECEIVING Yds 98 53 101 157 169 148	7.6 2.5 15.9 10.9 10.6 12.6 17.4 15.4 14.8	9 7 76t Lg 17 16 29 28 34 29	0 0 6 TD 2 0 1 0 0 2	Date Sept 9 Sept 16 Sept 23 Sept 30 Oct 7 Oct 14 Oct 21 Oct 25 Nov 4 Nov 18 Nov 26	@ @ @	NE Ten NYG Ind Dal Buf Jax Mia Den Was Ten	L L W W W W W W	99999999999	8 6 6 10 9 5 3 6	7ds 78 110 86 169 151 63 50 82 105	9.8 18.3 14.3 16.9 16.8 12.6 16.7 13.7 10.5 11.2	17 31 24 30 49 24 31 49t 16t 16t 28	0 1 0 1 0 1 1 1 2 1 1
Dec 21 Dec 28 Totals 2015 Hou Date Sept 13 Sept 20 Sept 27 Oct 4 Oct 8	ston ·	Bal Jax Texans Opp. KC Car TB Atl Ind	W W 9-7 W/L L W L L	S S S S S S S S	5 2 76 RI No 9 5 8 9	38 5 1210 ECEIVING Yds 98 53 101 157 169	7.6 2.5 15.9 Avg 10.9 10.6 12.6 17.4 15.4	9 7 76t Lg 17 16 29 28 34	0 0 6 TD 2 0 1 0	Date Sept 9 Sept 16 Sept 23 Sept 30 Oct 7 Oct 14 Oct 21 Oct 25 Nov 4 Nov 18	@ @ @	NE Ten NYG Ind Dal Buf Jax Mia Den Was	L L W W W W W	00000000000	No 8 6 6 10 9 5 3 6 10 5	78 110 86 169 151 63 50 82 105 56 74	9.8 18.3 14.3 16.9 16.8 12.6 16.7 13.7 10.5	17 31 24 30 49 24 31 49t 16t	0 1 0 1 0 1 1 1 2
Dec 21 Dec 28 Totals 2015 Hou Date Sept 13 Sept 20 Sept 27 Oct 4 Oct 8 Oct 18 Oct 25 Nov 1 Nov 16	@ @ @	Bal Jax Texans Opp. KC Car TB Atl Ind Jax Mia Ten Cin	W W W P-7 W/L L W L W L W W W W W	S S S S S S S S S S S S S S S S S S S	5 2 76 RI No 9 5 8 9 11 10 6 8 5	38 5 1210 ECEIVING Yds 98 53 101 157 169 148 50 94 57	7.6 2.5 15.9 10.9 10.6 12.6 17.4 15.4 14.8 8.3 11.8 11.4	9 7 76t Lg 17 16 29 28 34 29 11 21t 22t	0 0 6 TD 2 0 1 0 0 2 0 1 1	Date Sept 9 Sept 16 Sept 23 Sept 30 Oct 7 Oct 14 Oct 21 Oct 25 Nov 4 Nov 18 Nov 26 Dec 2 Dec 9 Dec 15	0 0 0 0 0 0	NE Ten NYG Ind Dal Buf Jax Mia Den Was Ten Cle Ind NYJ	L L W W W W W W W W	9999999999999999	8 6 6 10 9 5 3 6 10 5 7 4 10	7ds 78 110 86 169 151 63 50 82 105 56 74 91 36 170	9.8 18.3 14.3 16.9 16.8 12.6 16.7 13.7 10.5 11.2 14.8 13.0 9.0 17.0	17 31 24 30 49 24 31 49t 16t 16t 28 29 13 45t	0 1 0 1 0 1 1 1 2 1 1 0 0 1 1 0 1 2
Dec 21 Dec 28 Totals 2015 Hou Date Sept 13 Sept 20 Sept 27 Oct 4 Oct 8 Oct 18 Oct 25 Nov 1 Nov 16 Nov 22	@ @ @ @ @	Bal Jax Texans Opp. KC Car TB Atl Ind Jax Mia Ten Cin NYJ	W W W W W W W	S S S S S S S S S S S S S S S S S S S	5 2 76 RI No 9 5 8 9 11 10 6 8 5 5	38 5 1210 ECEIVING Yds 98 53 101 157 169 148 50 94 57 118	7.6 2.5 15.9 10.9 10.6 12.6 17.4 15.4 14.8 8.3 11.8 11.4 23.6	9 7 76t Lg 17 16 29 28 34 29 11 21t 22t 61t	0 0 6 TD 2 0 1 0 0 2 0 0 1 1 1 2	Date Sept 9 Sept 16 Sept 23 Sept 30 Oct 7 Oct 14 Oct 21 Oct 25 Nov 4 Nov 18 Nov 26 Dec 2 Dec 9 Dec 15 Dec 23	0 0 0 0 0	NE Ten NYG Ind Dal Buf Jax Mia Den Was Ten Cle Ind NYJ Phi	L L W W W W W W W L	99999999999999999	8 6 6 10 9 5 3 6 10 5 5 7 4 10 9	7ds 78 110 86 169 151 63 50 82 105 56 74 91 36 170 104	9.8 18.3 14.3 16.9 16.8 12.6 16.7 13.7 10.5 11.2 14.8 13.0 9.0 17.0 11.6	17 31 24 30 49 24 31 49t 16t 16t 28 29 13 45t 18	0 1 0 1 0 1 1 1 2 1 1 0 0 1 1 0 1 1 0 0 1
Dec 21 Dec 28 Totals 2015 Hou Date Sept 13 Sept 20 Sept 27 Oct 4 Oct 8 Oct 18 Oct 25 Nov 1 Nov 16 Nov 22 Nov 29	@ @ @ @ @ @	Bal Jax Texans Opp. KC Car TB Atl Ind Jax Mia Ten Cin NYJ NO	W/L L W L W W W W W W W W	S S S S S S S S S S S S S S S S S S S	5 2 76 RI No 9 5 8 9 11 10 6 8 5 5 5	38 5 1210 ECEIVING Yds 98 53 101 157 169 148 50 94 57 118 36	7.6 2.5 15.9 10.9 10.6 12.6 17.4 14.8 8.3 11.8 11.4 23.6 7.2	9 7 76t Lg 17 16 29 28 34 29 11 21t 22t 61t 13	0 0 6 TD 2 0 1 0 0 2 0 1 1 2	Date Sept 9 Sept 16 Sept 23 Sept 30 Oct 7 Oct 14 Oct 21 Oct 25 Nov 4 Nov 18 Nov 26 Dec 2 Dec 9 Dec 15 Dec 23 Dec 30	0 0 0 0 0 0	NE Ten NYG Ind Dal Buf Jax Mia Den Was Ten Cle Ind NYJ	L L W W W W W W W L W	999999999999999999	8 6 6 10 9 5 3 6 10 5 5 7 4 10 9	7ds 78 110 86 169 151 63 50 82 105 56 74 91 36 170 104 147	9.8 18.3 14.3 16.9 16.8 12.6 16.7 13.7 10.5 11.2 14.8 13.0 9.0 17.0 11.6 12.3	17 31 24 30 49 24 31 49t 16t 16t 28 29 13 45t 18 43	0 1 0 1 0 1 1 1 2 1 1 0 0 1 1 2 0 1 1 0 0 0 0
Dec 21 Dec 28 Totals 2015 Hou Date Sept 13 Sept 20 Sept 27 Oct 4 Oct 8 Oct 18 Oct 25 Nov 1 Nov 16 Nov 22 Nov 29 Dec 6	@ @ @ @ @	Bal Jax Texans Opp. KC Car TB Atl Ind Jax Mia Ten Cin NYJ NO Buf	W W W W W W L	S S S S S S S S S S S S S S S S S S S	5 2 76 RI No 9 5 8 9 11 10 6 8 5 5	38 5 1210 ECEIVING Yds 98 53 101 157 169 148 50 94 57 118 36 88	7.6 2.5 15.9 10.9 10.6 12.6 17.4 15.4 14.8 8.3 11.8 11.4 23.6 7.2 17.6	9 7 76t Lg 17 16 29 28 34 29 11 21t 22t 61t 13 29	0 0 0 6 TD 2 0 1 0 0 2 0 1 1 2 0 1 1 2 0 1 1 1 2 0 1 1 1 1	Date Sept 9 Sept 16 Sept 23 Sept 30 Oct 7 Oct 14 Oct 21 Oct 25 Nov 4 Nov 18 Nov 26 Dec 2 Dec 9 Dec 15 Dec 23 Dec 30 Totals	0 0 0 0 0 0	NE Ten NYG Ind Dal Buf Jax Mia Den Was Ten Cle Ind NYJ Phi	L L W W W W W W W L	99999999999999999	8 6 6 10 9 5 3 6 10 5 5 7 4 10 9	7ds 78 110 86 169 151 63 50 82 105 56 74 91 36 170 104	9.8 18.3 14.3 16.9 16.8 12.6 16.7 13.7 10.5 11.2 14.8 13.0 9.0 17.0 11.6	17 31 24 30 49 24 31 49t 16t 16t 28 29 13 45t 18	0 1 0 1 0 1 1 1 2 1 1 0 0 1 1 0 1 1 0 0 1
Dec 21 Dec 28 Totals 2015 Hou Date Sept 13 Sept 20 Sept 27 Oct 4 Oct 8 Oct 18 Oct 25 Nov 1 Nov 16 Nov 22 Nov 29	@ @ @ @ @ @	Bal Jax Texans Opp. KC Car TB Atl Ind Jax Mia Ten Cin NYJ NO	W/L L W L W W W W W W W W	S S S S S S S S S S S S S S S S S S S	5 2 76 RI No 9 5 8 9 11 10 6 8 5 5 5 5	38 5 1210 ECEIVING Yds 98 53 101 157 169 148 50 94 57 118 36	7.6 2.5 15.9 10.9 10.6 12.6 17.4 14.8 8.3 11.8 11.4 23.6 7.2	9 7 76t Lg 17 16 29 28 34 29 11 21t 22t 61t 13	0 0 6 TD 2 0 1 0 0 2 0 1 1 2	Date Sept 9 Sept 16 Sept 23 Sept 30 Oct 7 Oct 14 Oct 21 Oct 25 Nov 4 Nov 18 Nov 26 Dec 2 Dec 9 Dec 15 Dec 23 Dec 30	0 0 0 0 0 0	NE Ten NYG Ind Dal Buf Jax Mia Den Was Ten Cle Ind NYJ Phi	L L W W W W W W W L W	999999999999999999	8 6 6 10 9 5 3 6 10 5 5 7 4 10 9	7ds 78 110 86 169 151 63 50 82 105 56 74 91 36 170 104 147	9.8 18.3 14.3 16.9 16.8 12.6 16.7 13.7 10.5 11.2 14.8 13.0 9.0 17.0 11.6 12.3	17 31 24 30 49 24 31 49t 16t 16t 28 29 13 45t 18 43	0 1 0 1 0 1 1 1 2 1 1 0 0 1 1 2 0 1 1 0 0 0 0
Dec 21 Dec 28 Totals 2015 Hou Date Sept 13 Sept 20 Sept 27 Oct 4 Oct 8 Oct 18 Oct 25 Nov 1 Nov 16 Nov 22 Nov 29 Dec 6 Dec 13 Dec 20 Dec 27	@ @ @ @ @ @ @	Bal Jax Texans Opp. KC Car TB Atl Ind Jax Mia Ten Cin NYJ NO Buf NE	W W W W W W W W W W W W W W W W W W W	S S S S S S S S S S S S S S S S S S S	5 2 76 No 9 5 8 9 11 10 6 8 5 5 5 5 5 5	38 5 1210 ECEIVING Yds 98 53 101 157 169 148 50 94 57 118 36 88 52 94 117	7.6 2.5 15.9 10.9 10.6 12.6 17.4 15.4 14.8 8.3 11.8 11.4 23.6 7.2 17.6 17.3 11.8 16.7	9 7 76t Lg 17 16 29 28 34 29 11 21t 22t 61t 13 29 40 28 44	0 0 0 6 TD 2 0 1 0 0 2 0 1 1 2 0 1 1 0 0 1 1 0 0 1 1 1 0 0 1 1 1 0 0 1 1 0 0 1 1 0 0 0 1 1 0 0 0 1 1 0 0 0 1 1 0 0 0 1 1 0 0 0 1 1	Date Sept 9 Sept 16 Sept 23 Sept 30 Oct 7 Oct 14 Oct 21 Oct 25 Nov 4 Nov 18 Nov 26 Dec 2 Dec 9 Dec 15 Dec 23 Dec 30 Totals Playoffs	0 0 0 0 0 0	NE Ten NYG Ind Dal Buf Jax Mia Den Was Ten Cle Ind NYJ Phi Jax	L L W W W W W W W L W L	S S S S S S S S S S S S S S S S S S S	8 6 6 10 9 5 3 6 10 5 5 7 4 10 9 12 115	7ds 78 110 86 169 151 63 50 82 105 56 74 91 36 170 104 147	9.8 18.3 14.3 16.9 16.8 12.6 16.7 13.7 10.5 11.2 14.8 13.0 9.0 17.0 11.6 12.3	17 31 24 30 49 24 31 49t 16t 16t 28 29 13 45t 18 43 49t	0 1 0 1 0 1 1 1 2 1 1 0 0 1 1 2 0 1 1 0 0 0 1 1
Dec 21 Dec 28 Totals 2015 Hou Date Sept 13 Sept 20 Sept 27 Oct 4 Oct 8 Oct 18 Oct 25 Nov 1 Nov 16 Nov 22 Nov 29 Dec 6 Dec 13 Dec 20 Dec 27 Jan 3	@ @ @ @ @ @ @ @ @ @ @	Bal Jax Texans Opp. KC Car TB Atl Ind Jax Mia Ten Cin NYJ NO Buf NE Ind	W W W W W W W W W W W W W W W W W W W	S S S S S S S S S S S S S S S S S S S	5 2 76 No 9 5 8 9 11 10 6 8 5 5 5 5 5 5 7 7	38 5 1210 ECEIVING Yds 98 53 101 157 169 148 50 94 57 118 36 88 52 94 117 89	7.6 2.5 15.9 10.9 10.6 12.6 17.4 15.4 14.8 8.3 11.8 11.4 23.6 7.2 17.6 17.3 11.8 16.7	9 7 76t Lg 17 16 29 28 34 29 11 21t 22t 61t 13 29 40 28 44 20	0 0 0 6 TD 2 0 1 0 0 2 0 1 1 2 0 1 1 0 0 1 1 0 0 1 1 0 0 1 1 0 0 1 0 0 0 1 0	Date Sept 9 Sept 16 Sept 23 Sept 30 Oct 7 Oct 14 Oct 21 Oct 25 Nov 4 Nov 18 Nov 26 Dec 2 Dec 9 Dec 15 Dec 23 Dec 30 Totals Playoffs Jan 5 Totals		NE Ten NYG Ind Dal Buf Jax Mia Den Was Ten Cle Ind NYJ Phi Jax	L L W W W W W W L W L W	\$ \$ \$ \$ \$ \$ \$ \$ \$ \$ \$ \$ \$ \$ \$ \$ \$ \$ \$	No 8 6 6 10 9 5 3 6 10 5 7 4 10 9 12 115 5 5	7ds 78 110 86 169 151 63 50 82 105 56 74 91 36 170 104 147 1572	9.8 18.3 14.3 16.9 16.8 12.6 16.7 13.7 10.5 11.2 14.8 13.0 9.0 17.0 11.6 12.3 13.7	17 31 24 30 49 24 31 49t 16t 16t 28 29 13 45t 18 43 49t	0 1 0 1 0 1 1 1 2 1 1 0 0 1 1 2 1 0 0 1 1 0 0 1
Dec 21 Dec 28 Totals 2015 Hou Date Sept 13 Sept 20 Sept 27 Oct 4 Oct 8 Oct 18 Oct 25 Nov 1 Nov 16 Nov 22 Nov 29 Dec 6 Dec 13 Dec 20 Dec 27 Jan 3 Totals	@ @ @ @ @ @ @ @ @ @ @	Bal Jax Texans Opp. KC Car TB Atl Ind Jax Mia Ten Cin NYJ NO Buf NE Ind Ten	W W W W W W W W W W W W W W W W W W W	S S S S S S S S S S S S S S S S S S S	5 2 76 No 9 5 8 9 11 10 6 8 5 5 5 5 5 5	38 5 1210 ECEIVING Yds 98 53 101 157 169 148 50 94 57 118 36 88 52 94 117	7.6 2.5 15.9 10.9 10.6 12.6 17.4 15.4 14.8 8.3 11.8 11.4 23.6 7.2 17.6 17.3 11.8 16.7	9 7 76t Lg 17 16 29 28 34 29 11 21t 22t 61t 13 29 40 28 44	0 0 0 6 TD 2 0 1 0 0 2 0 1 1 2 0 1 1 0 0 1 1 0 0 1 1 1 0 0 1 1 1 0 0 1 1 0 0 1 1 0 0 0 1 1 0 0 0 1 1 0 0 0 1 1 0 0 0 1 1 0 0 0 1 1	Date Sept 9 Sept 16 Sept 23 Sept 30 Oct 7 Oct 14 Oct 21 Oct 25 Nov 4 Nov 18 Nov 26 Dec 2 Dec 9 Dec 15 Dec 23 Dec 30 Totals Playoffs Jan 5 Totals		NE Ten NYG Ind Dal Buf Jax Mia Den Was Ten Cle Ind NYJ Phi Jax	L L W W W W W W L W 11-5	S S S S S S S S S S S S S S S S S S S	No 8 6 6 10 9 5 3 6 10 5 7 4 10 9 12 115 5 RE	7ds 78 110 86 169 151 63 50 82 105 56 74 91 36 170 104 147 1572 37 37	9.8 18.3 14.3 16.9 16.8 12.6 16.7 13.7 10.5 11.2 14.8 13.0 9.0 17.0 11.6 12.3 13.7	17 31 24 30 49 24 31 49t 16t 16t 28 29 13 45t 18 43 49t 13 13	0 1 0 1 0 1 1 1 2 1 1 0 0 0 1 1 2 0 1 1 0 0 1 1 0 0 0 0
Dec 21 Dec 28 Totals 2015 Hou Date Sept 13 Sept 20 Sept 27 Oct 4 Oct 8 Oct 18 Oct 25 Nov 1 Nov 16 Nov 22 Nov 29 Dec 6 Dec 13 Dec 20 Dec 27 Jan 3 Totals Playoffs	@ @ @ @ @ @ @ @ @ @ @	Bal Jax Texans Opp. KC Car TB Atl Ind Jax Mia Ten Cin NYJ NO Buf NE Ind Ten Jax	W W W W W W W W W W W W W W W W W W W	S S S S S S S S S S S S S S S S S S S	5 2 76 No 9 5 8 9 11 10 6 8 5 5 5 5 5 5 7 7	38 5 1210 ECEIVING Yds 98 53 101 157 169 148 50 94 57 118 36 88 52 94 117 89	7.6 2.5 15.9 10.9 10.6 12.6 17.4 15.4 14.8 8.3 11.8 11.4 23.6 7.2 17.6 17.3 11.8 16.7 12.7	9 7 76t Lg 17 16 29 28 34 29 11 21t 22t 61t 13 29 40 28 44 20 61t	0 0 0 6 TD 2 0 1 0 0 2 0 1 1 2 0 1 1 0 0 1 1 0 0 1 1 0 0 1 1 0 0 1 0 0 0 1 0	Date Sept 9 Sept 16 Sept 23 Sept 30 Oct 7 Oct 14 Oct 21 Oct 25 Nov 4 Nov 18 Nov 26 Dec 2 Dec 9 Dec 15 Dec 23 Dec 30 Totals Playoffs Jan 5 Totals 2019 Hou	@ @ @ @ @ @ @ @ @ @ @ @ @ @ @ @ @ @ @	NE Ten NYG Ind Dal Buf Jax Mia Den Was Ten Cle Ind NYJ Phi Jax Ind	L L W W W W W W L W L W	\$ \$ \$ \$ \$ \$ \$ \$ \$ \$ \$ \$ \$ \$ \$ \$ \$ \$ \$	No 8 6 6 10 9 5 3 6 10 5 7 4 10 9 12 115 5 5	7ds 78 110 86 169 151 63 50 82 105 56 74 91 36 170 104 147 1572	9.8 18.3 14.3 16.9 16.8 12.6 16.7 13.7 10.5 11.2 14.8 13.0 9.0 17.0 11.6 12.3 13.7	17 31 24 30 49 24 31 49t 16t 16t 28 29 13 45t 18 43 49t	0 1 0 1 0 1 1 1 2 1 1 0 0 0 1 1 2 0 1 1 0 0 1 1 0 0 0 0
Dec 21 Dec 28 Totals 2015 Hou Date Sept 13 Sept 20 Sept 27 Oct 4 Oct 8 Oct 18 Oct 25 Nov 1 Nov 16 Nov 22 Nov 29 Dec 6 Dec 13 Dec 20 Dec 27 Jan 3 Totals	@ @ @ @ @ @ @ @ @ @ @	Bal Jax Texans Opp. KC Car TB Atl Ind Jax Mia Ten Cin NYJ NO Buf NE Ind Ten	W W W W W W W W W W W W W W W W W W W	F/S S S S S S S S S S S S S S S S S S S	5 2 76 No 9 5 8 9 11 10 6 8 5 5 5 5 5 5 7 7	38 5 1210 ECEIVING Yds 98 53 101 157 169 148 50 94 57 118 36 88 52 94 117 89 1521	7.6 2.5 15.9 10.9 10.6 12.6 17.4 15.4 14.8 8.3 11.8 11.4 23.6 7.2 17.6 17.3 11.8 16.7	9 7 76t Lg 17 16 29 28 34 29 11 21t 22t 61t 13 29 40 28 44 20	0 0 0 6 TD 2 0 1 0 0 2 0 1 1 2 0 1 1 0 0 1 1 0 0 1 1 0 0 1 1 1 0 0 1 1 1 0 0 1 1 0 0 1 1 0 0 1 1 0 1 0 1 1 0 1 1 0 1 1 0 1	Date Sept 9 Sept 16 Sept 23 Sept 30 Oct 7 Oct 14 Oct 21 Oct 25 Nov 4 Nov 18 Nov 26 Dec 2 Dec 9 Dec 15 Dec 23 Dec 30 Totals Playoffs Jan 5 Totals		NE Ten NYG Ind Dal Buf Jax Mia Den Was Ten Cle Ind NYJ Phi Jax Ind	L L W W W W W W L W 11-5	\$ \$ \$ \$ \$ \$ \$ \$ \$ \$ \$ \$ \$ \$ \$ \$ \$ \$ \$	No 8 6 6 10 9 5 3 6 10 5 5 7 7 4 10 9 12 115 5 5 No	7ds 78 110 86 169 151 63 50 82 105 56 74 91 36 170 104 147 1572 37 37	9.8 18.3 14.3 16.9 16.8 12.6 16.7 13.7 10.5 11.2 14.8 13.0 9.0 17.0 11.6 12.3 13.7 7.4 7.4 Avg	17 31 24 30 49 24 31 49t 16t 16t 28 29 13 45t 18 43 49t 13 13	0 1 0 1 0 1 1 1 2 1 1 0 0 0 1 1 2 0 1 1 0 0 1 1 0 0 0 0
Dec 21 Dec 28 Totals 2015 Hou Date Sept 13 Sept 20 Sept 27 Oct 4 Oct 8 Oct 18 Oct 25 Nov 1 Nov 16 Nov 22 Nov 29 Dec 6 Dec 13 Dec 20 Dec 27 Jan 3 Totals Playoffs Jan 9 Totals	@ @ @ @ @ @ @ @ @	Bal Jax Texans Opp. KC Car TB Atl Ind Jax Mia Ten Cin NYJ NO Buf NE Ind Ten Jax	W W W L L W W W W W W W W W W W W W W W	S S S S S S S S S S S S S S S S S S S	5 2 76 No 9 5 8 9 11 10 6 8 5 5 5 5 5 7 7 111	38 5 1210 ECEIVING Yds 98 53 101 157 169 148 50 94 57 118 36 88 52 94 117 89 1521	7.6 2.5 15.9 10.9 10.6 12.6 17.4 15.4 14.8 8.3 11.8 11.4 23.6 7.2 17.6 17.3 11.8 16.7 12.7	9 7 76t Lg 17 16 29 28 34 29 11 21t 22t 61t 13 29 40 28 44 20 61t	0 0 0 6 TD 2 0 1 0 0 2 0 1 1 2 0 0 1 1 0 0 1 1 0 0 1 1 0 0 1 1 0 0 1 1 0 0 0 0 1 0 0 0 1 0 0 1 0 0 0 0 0 1 0	Date Sept 9 Sept 16 Sept 23 Sept 30 Oct 7 Oct 14 Oct 21 Oct 25 Nov 4 Nov 18 Nov 26 Dec 2 Dec 9 Dec 15 Dec 23 Dec 30 Totals Playoffs Jan 5 Totals 2019 Hou Date Sept 9 Sept 15 Sept 22	@ @ @ @ @ @ @ @ @ @ @ @ @ @ @ @ @ @ @	NE Ten NYG Ind Dal Buf Jax Mia Den Was Ten Cle Ind NYJ Phi Jax Ind Texans Opp. NO Jax LAC	L L W W W W W W L W 11-5 L 0-1	\$ \$ \$ \$ \$ \$ \$ \$ \$ \$ \$ \$ \$ \$ \$ \$ \$ \$ \$	No 8 6 6 10 9 5 3 6 10 5 7 4 10 9 12 115 5 5 RE No 8 5 6	7ds 78 110 86 169 151 63 50 82 105 56 74 91 36 170 104 147 1572 37 37 ECEIVING Yds 111 40 67	9.8 18.3 14.3 16.9 16.8 12.6 16.7 13.7 10.5 11.2 14.8 13.0 9.0 17.0 11.6 12.3 13.7 7.4 7.4 Avg 13.9 8.0 11.2	17 31 24 30 49 24 31 49t 16t 16t 28 29 13 45t 18 43 49t 13 13 13	0 1 0 1 0 1 1 1 2 1 1 1 0 0 0 1 1 2 0 0 1 1 0 0 0 0
Dec 21 Dec 28 Totals 2015 Hou Date Sept 13 Sept 20 Sept 27 Oct 4 Oct 8 Oct 18 Oct 25 Nov 1 Nov 16 Nov 22 Nov 29 Dec 6 Dec 13 Dec 20 Dec 27 Jan 3 Totals Playoffs Jan 9 Totals	@ @ @ @ @ @ @ @ @	Bal Jax Texans Opp. KC Car TB Atl Ind Jax Mia Ten Cin NYJ NO Buf NE Ind Ten Jax KC	W W W L L W W W W W W W W W W W C-1	S S S S S S S S S S S S S S S S S S S	5 2 76 No 9 5 8 9 11 10 6 8 5 5 5 5 5 5 7 7 111	38 5 1210 ECEIVING Yds 98 53 101 157 169 148 50 94 57 118 36 88 52 94 117 89 1521	7.6 2.5 15.9 10.9 10.6 12.6 17.4 15.4 14.8 8.3 11.8 11.4 23.6 7.2 17.6 17.3 11.8 16.7 12.7 13.7	9 7 76t 17 16 29 28 34 29 11 21t 22t 61t 13 29 40 28 44 20 61t	0 0 0 6 TD 2 0 1 0 0 2 0 0 1 1 2 0 0 1 1 0 0 1 1 0 0 1 1 0 0 1 0 0 1 0 0 1 0 0 0 0 0 0 0 0 0	Date Sept 9 Sept 16 Sept 23 Sept 30 Oct 7 Oct 14 Oct 21 Oct 25 Nov 4 Nov 18 Nov 26 Dec 2 Dec 9 Dec 15 Dec 23 Dec 30 Totals Playoffs Jan 5 Totals 2019 Hou Date Sept 9 Sept 15 Sept 22 Sept 29	@ @ @ @ @ @ @ @ @ @ @ @ @ @ @ @ @ @ @	NE Ten NYG Ind Dal Buf Jax Mia Den Was Ten Cle Ind NYJ Phi Jax Ind Texans Opp. NO Jax LAC Car	L L W W W W W W L W 11-5 L 0-1	\$ \$ \$ \$ \$ \$ \$ \$ \$ \$ \$ \$ \$ \$ \$ \$ \$ \$ \$	No 8 6 6 10 9 5 3 6 10 5 7 4 10 9 12 115 5 5 RE No 8 5 6 5	7ds 78 110 86 169 151 63 50 82 105 56 74 91 36 170 104 147 1572 37 ECEIVING Yds 111 40 67 41	9.8 18.3 14.3 16.9 16.8 12.6 16.7 13.7 10.5 11.2 14.8 13.0 9.0 17.0 11.6 12.3 13.7 7.4 7.4 Avg 13.9 8.0 11.2 8.2	17 31 24 30 49 24 31 49t 16t 16t 28 29 13 45t 18 43 49t 13 13 13	0 1 0 1 0 1 1 2 1 1 1 0 0 0 1 1 2 0 0 0 1 1 0 0 0 0
Dec 21 Dec 28 Totals 2015 Hou Date Sept 13 Sept 20 Sept 27 Oct 4 Oct 8 Oct 18 Oct 25 Nov 1 Nov 16 Nov 22 Nov 29 Dec 6 Dec 13 Dec 20 Dec 27 Jan 3 Totals Playoffs Jan 9 Totals 2016 Hou Date	@ @ @ @ @ @ @ @ @	Bal Jax Texans Opp. KC Car TB Atl Ind Jax Mia Ten Cin NYJ NO Buf NE Ind Ten Jax KC Texans Opp.	W W W L L W W W W W W W W W W W W W W W	S S S S S S S S S S S S S S S S S S S	5 2 76 RI No 9 5 8 9 11 10 6 8 5 5 5 5 5 7 7 111 6 6	38 5 1210 ECEIVING Yds 98 53 101 157 169 148 50 94 57 118 36 88 52 94 117 89 1521 69 69 69	7.6 2.5 15.9 10.9 10.6 12.6 17.4 15.4 14.8 8.3 11.8 11.4 23.6 7.2 17.6 17.3 11.8 16.7 12.7 13.7	9 7 76t Lg 17 16 29 28 34 29 11 21t 22t 61t 13 29 40 28 44 20 61t 17	0 0 0 6 TD 2 0 1 0 0 2 0 1 1 2 0 0 1 1 0 0 1 1 0 0 1 1 0 0 1 0 0 1 0 0 0 1 0 0 0 0 0 0 0 0 0 0 0 0 0 0 0 0 0 0	Date Sept 9 Sept 16 Sept 23 Sept 30 Oct 7 Oct 14 Oct 21 Oct 25 Nov 4 Nov 18 Nov 26 Dec 2 Dec 9 Dec 15 Dec 23 Dec 30 Totals Playoffs Jan 5 Totals 2019 Hou Date Sept 9 Sept 15 Sept 22 Sept 29 Oct 6	@ @ @ @ @ @ @ @ @ @ @ @ @ @ @ @ @ @ @	NE Ten NYG Ind Dal Buf Jax Mia Den Was Ten Cle Ind NYJ Phi Jax Ind Texans Opp. NO Jax LAC Car Atl	L L W W W W W W L W 11-5 L 0-1	\$ \$ \$ \$ \$ \$ \$ \$ \$ \$ \$ \$ \$ \$ \$ \$ \$ \$ \$	No 8 6 6 10 9 5 3 6 10 9 5 7 4 10 9 12 115 5 5 RE No 8 5 6 5 7	7ds 78 110 86 169 151 63 50 82 105 56 74 91 36 170 104 147 1572 37 37 ECEIVING Yds 111 40 67 41 88	9.8 18.3 14.3 16.9 16.8 12.6 16.7 13.7 10.5 11.2 14.8 13.0 9.0 17.0 11.6 12.3 13.7 7.4 7.4 Avg 13.9 8.0 11.2 8.2 12.6	17 31 24 30 49 24 31 49t 16t 16t 28 29 13 45t 18 43 49t 13 13 13	0 1 0 1 0 1 1 2 1 1 1 0 0 0 1 1 2 0 0 0 1 1 0 0 0 0
Dec 21 Dec 28 Totals 2015 Hou Date Sept 13 Sept 20 Sept 27 Oct 4 Oct 8 Oct 18 Oct 25 Nov 1 Nov 16 Nov 22 Nov 29 Dec 6 Dec 13 Dec 20 Dec 27 Jan 3 Totals Playoffs Jan 9 Totals 2016 Hou Date Sept 11	@ @ @ @ @ @ @ @ @	Bal Jax Texans Opp. KC Car TB Atl Ind Jax Mia Ten Cin NYJ NO Buf NE Ind Ten Jax KC Texans Opp. Chi	W W W L L W W W W W W W W W W W W W W W	S S S S S S S S S S S S S S S S S S S	5 2 76 No 9 5 8 9 11 10 6 8 5 5 5 5 5 5 7 7 111	38 5 1210 ECEIVING Yds 98 53 101 157 169 148 50 94 57 118 36 88 52 94 117 89 1521 69 69 69 ECEIVING Yds	7.6 2.5 15.9 10.9 10.6 12.6 17.4 15.4 14.8 8.3 11.8 11.4 23.6 7.2 17.6 17.3 11.8 16.7 12.7 13.7 11.5	9 7 76t Lg 17 16 29 28 34 29 11 21t 22t 61t 13 29 40 28 44 20 61t 17 17	0 0 0 6 TD 2 0 1 0 0 2 0 0 1 1 2 0 0 1 1 0 0 1 1 0 0 1 1 0 0 1 0 0 1 0 0 1 0 0 0 0 0 0 0 0 0	Date Sept 9 Sept 16 Sept 23 Sept 30 Oct 7 Oct 14 Oct 21 Oct 25 Nov 4 Nov 18 Nov 26 Dec 2 Dec 9 Dec 15 Dec 23 Dec 30 Totals Playoffs Jan 5 Totals 2019 Hou Date Sept 9 Sept 15 Sept 22 Sept 29	@ @ @ @ @ @ @ @ @ @ @ @ @ @ @ @ @ @ @	NE Ten NYG Ind Dal Buf Jax Mia Den Was Ten Cle Ind NYJ Phi Jax Ind Texans Opp. NO Jax LAC Car	L L W W W W W W L W 11-5 L 0-1	S S S S S S S S S S S S S S S S S S S	No 8 6 6 10 9 5 3 6 10 5 7 4 10 9 12 115 5 5 RE No 8 5 6 5	7ds 78 110 86 169 151 63 50 82 105 56 74 91 36 170 104 147 1572 37 ECEIVING Yds 111 40 67 41	9.8 18.3 14.3 16.9 16.8 12.6 16.7 13.7 10.5 11.2 14.8 13.0 9.0 17.0 11.6 12.3 13.7 7.4 7.4 Avg 13.9 8.0 11.2 8.2	17 31 24 30 49 24 31 49t 16t 16t 28 29 13 45t 18 43 49t 13 13 13	0 1 0 1 0 1 1 2 1 1 1 0 0 0 1 1 2 0 0 0 1 1 0 0 0 0
Dec 21 Dec 28 Totals 2015 Hou Date Sept 13 Sept 20 Sept 27 Oct 4 Oct 8 Oct 18 Oct 25 Nov 1 Nov 16 Nov 22 Nov 29 Dec 6 Dec 13 Dec 20 Dec 27 Jan 3 Totals Playoffs Jan 9 Totals 2016 Hou Date	@ @ @ @ @ @ @ @ @	Bal Jax Texans Opp. KC Car TB Atl Ind Jax Mia Ten Cin NYJ NO Buf NE Ind Ten Jax KC Texans Opp.	W W W L L W W W W W W W W W W W W W W W	S S S S S S S S S S S S S S S S S S S	5 2 76 RI No 9 5 8 9 11 10 6 8 8 5 5 5 5 3 8 8 7 7 7 111 6 6 6 RI No 5	38 5 1210 ECEIVING Yds 98 53 101 157 169 148 50 94 57 118 36 88 52 94 117 89 1521 69 69 69	7.6 2.5 15.9 10.9 10.6 12.6 17.4 15.4 14.8 8.3 11.8 11.4 23.6 7.2 17.6 17.3 11.8 16.7 12.7 13.7	9 7 76t Lg 17 16 29 28 34 29 11 21t 22t 61t 13 29 40 28 44 20 61t 17	0 0 0 6 TD 2 0 1 0 0 2 0 0 1 1 2 0 0 1 1 0 0 0 1 0 0 1 0 0 0 1 0 0 0 0	Date Sept 9 Sept 16 Sept 23 Sept 30 Oct 7 Oct 14 Oct 21 Oct 25 Nov 4 Nov 18 Nov 26 Dec 2 Dec 9 Dec 15 Dec 23 Dec 30 Totals Playoffs Jan 5 Totals 2019 Hou Date Sept 9 Sept 15 Sept 22 Sept 29 Oct 6 Oct 13	@ @ @ @ @ @ @ @ @ @ @ @ @ @ @ @ @ @ @	NE Ten NYG Ind Dal Buf Jax Mia Den Was Ten Cle Ind NYJ Phi Jax Ind Texans Opp. NO Jax LAC Car Atl KC	L L W W W W W W L W 11-5 L 0-1	\$ \$ \$ \$ \$ \$ \$ \$ \$ \$ \$ \$ \$ \$ \$ \$ \$ \$ \$	No 8 6 6 10 9 5 3 6 10 5 7 4 10 9 12 115 5 5 No RE	7ds 78 110 86 169 151 63 50 82 105 56 74 91 36 170 104 147 1572 37 37 ECEIVING Yds 111 40 67 41 88 55	9.8 18.3 14.3 16.9 16.8 12.6 16.7 13.7 10.5 11.2 14.8 13.0 9.0 17.0 11.6 12.3 13.7 7.4 7.4 Avg 13.9 8.0 11.2 8.2 12.6 6.1	17 31 24 30 49 24 31 49t 16t 16t 28 29 13 45t 18 43 49t 13 13 13	0 1 0 1 0 1 1 1 2 1 1 1 0 0 0 1 1 2 0 0 0 1 1 0 0 0 0
Dec 21 Dec 28 Totals 2015 Hou Date Sept 13 Sept 20 Sept 27 Oct 4 Oct 8 Oct 18 Oct 25 Nov 1 Nov 16 Nov 22 Nov 29 Dec 6 Dec 13 Dec 20 Dec 27 Jan 3 Totals Playoffs Jan 9 Totals 2016 Hou Date Sept 11 Sept 18 Sept 22 Oct 2	© @ @ @ @ @ @ @ @ @ @ @ @ @ @ @ @ @ @ @	Bal Jax Texans Opp. KC Car TB Atl Ind Jax Mia Ten Cin NYJ NO Buf NE Ind Ten Jax KC Texans Opp. KC	W/L L W L W W W W W W W W W W W W W W W	S S S S S S S S S S S S S S S S S S S	5 2 76 RI No 9 5 8 9 11 10 6 8 8 5 5 5 5 3 8 7 7 7 111 6 6 RI No 5 7 4 1 1	38 5 1210 ECEIVING Yds 98 53 101 157 169 148 50 94 57 118 36 88 52 94 117 89 1521 69 69 ECEIVING Yds 54 113 56 4	7.6 2.5 15.9 10.9 10.6 12.6 17.4 15.4 18.8 8.3 11.8 11.4 23.6 7.2 17.6 17.3 11.8 16.7 12.7 13.7 11.5 10.8 16.1 14.0 4.0	9 7 76t Lg 17 16 29 28 34 29 11 21t 22t 61t 13 29 40 28 44 20 61t 17 17 Lg 23t 35 16 4	0 0 0 6 TD 2 0 1 0 0 2 0 0 1 1 2 0 0 1 1 0 0 0 1 0 0 1 0 0 0 1 0 0 0 1 0 0 0 0 0 0 0 0 0 0 0	Date Sept 9 Sept 16 Sept 23 Sept 30 Oct 7 Oct 14 Oct 21 Oct 25 Nov 4 Nov 18 Nov 26 Dec 2 Dec 9 Dec 15 Dec 23 Dec 30 Totals Playoffs Jan 5 Totals 2019 Hou Date Sept 9 Sept 15 Sept 22 Sept 29 Oct 6 Oct 13 Oct 20 Oct 27 Nov 3	@ @ @ @ @ @ @ @ @ @ @ @ @ @ @ @ @ @ @	NE Ten NYG Ind Dal Buf Jax Mia Den Was Ten Cle Ind NYJ Phi Jax Ind Texans Opp. NO Jax LAC Car Atl KC Ind Oak Jax	L L W W W W W W L W 11-5 L 0-1 W/L W W L W W W W W W W W W W W W W W W	\$ \$ \$ \$ \$ \$ \$ \$ \$ \$ \$ \$ \$ \$ \$ \$ \$ \$ \$	No 8 6 6 10 9 5 3 6 10 5 5 7 7 4 10 9 12 115 5 5 8 8 5 6 6 5 5 7 9 9 9 11 8	7ds 78 110 86 169 151 63 50 82 105 56 74 91 36 170 104 147 1572 37 37 ECEIVING Yds 111 40 67 41 88 55 106 109 48	9.8 18.3 14.3 16.9 16.8 12.6 16.7 13.7 10.5 11.2 14.8 13.0 9.0 17.0 11.6 12.3 13.7 7.4 7.4 Avg 13.9 8.0 11.2 8.2 12.6 6.1 11.8 9.9 6.0	17 31 24 30 49 24 31 49t 16t 16t 28 29 13 45t 18 43 49t 13 13 Lg 38 14 34 14 29 18 21 21	0 1 0 1 0 1 1 1 2 1 1 1 0 0 0 1 1 2 0 0 0 1 1 0 0 0 0
Dec 21 Dec 28 Totals 2015 Hou Date Sept 13 Sept 20 Sept 27 Oct 4 Oct 8 Oct 18 Oct 25 Nov 1 Nov 16 Nov 22 Nov 29 Dec 6 Dec 13 Dec 20 Dec 27 Jan 3 Totals Playoffs Jan 9 Totals 2016 Hou Date Sept 11 Sept 18 Sept 22 Oct 2 Oct 9	ston ·	Bal Jax Texans Opp. KC Car TB Atl Ind Jax Mia Ten Cin NYJ NO Buf NE Ind Ten Jax KC Texans Opp. Chi KC NE Ten Min	W/L L L W L L W W L W W W W W W W W W W	S S S S S S S S S S S S S S S S S S S	5 2 76 RI No 9 5 8 9 11 10 6 8 8 5 5 5 5 3 8 7 7 111 6 6 RI No 5 7 4 1 5	38 5 1210 ECEIVING Yds 98 53 101 157 169 148 50 94 57 118 36 88 52 94 117 89 1521 69 69 ECEIVING Yds 54 113 56 4 56	7.6 2.5 15.9 10.9 10.6 12.6 17.4 15.4 14.8 8.3 11.8 11.4 23.6 7.2 17.6 17.3 11.8 16.7 12.7 13.7 11.5 Avg 10.8 16.1 14.0 4.0 11.2	9 7 76t Lg 17 16 29 28 34 29 11 21t 22t 61t 13 29 40 28 44 20 61t 17 17 Lg 23t 35 16 4 25	0 0 0 6 TD 2 0 1 0 0 2 0 0 1 1 2 0 0 1 1 0 0 0 1 0 0 1 0 0 0 1 0 0 0 0	Date Sept 9 Sept 16 Sept 23 Sept 30 Oct 7 Oct 14 Oct 21 Oct 25 Nov 4 Nov 18 Nov 26 Dec 2 Dec 9 Dec 15 Dec 23 Dec 30 Totals Playoffs Jan 5 Totals 2019 Hou Date Sept 9 Sept 15 Sept 22 Sept 29 Oct 6 Oct 13 Oct 20 Oct 27 Nov 3 Nov 17	@ @ @ @ @ @ @ @ @ @ @ @ @ @ @ @ @ @ @	NETEN NYG Ind Dal Buf Jax Mia Den Cle Ind NYJ Phi Jax Ind Texans Opp. NO Jax LAC Car Atl KC Ind Oak Jax Bal	L L W W W W W W L W 11-5 L 0-1 W/L W W L W W L W W L W W L W W L W W L W W L W W L L W W L L W W H H H H	\$ \$ \$ \$ \$ \$ \$ \$ \$ \$ \$ \$ \$ \$ \$ \$ \$ \$ \$	No 8 6 6 10 9 5 3 6 10 5 5 7 7 4 10 9 12 115 5 5 8 8 5 6 6 5 5 7 7 9 9 9 11 8 7 7	7ds 78 110 86 169 151 63 50 82 105 56 74 91 36 170 104 147 1572 37 37 ECEIVING Yds 111 40 67 41 88 85 51 106 109 48 80	9.8 18.3 14.3 16.9 16.8 12.6 16.7 13.7 10.5 11.2 14.8 13.0 9.0 17.0 11.6 12.3 13.7 7.4 7.4 Avg 13.9 8.0 11.2 8.2 12.6 6.1 11.8 9.9 6.0 11.4	17 31 24 30 49 24 31 49t 16t 16t 28 29 13 45t 18 43 49t 13 13 Lg 38 14 34 14 29 18 21 21 20	0 1 0 1 0 1 1 1 2 1 1 1 0 0 0 1 1 2 0 0 0 0
Dec 21 Dec 28 Totals 2015 Hou Date Sept 13 Sept 20 Sept 27 Oct 4 Oct 8 Oct 18 Oct 25 Nov 1 Nov 16 Nov 22 Nov 29 Dec 6 Dec 13 Dec 20 Dec 27 Jan 3 Totals Playoffs Jan 9 Totals 2016 Hou Date Sept 11 Sept 18 Sept 22 Oct 2	© @ @ @ @ @ @ @ @ @ @ @ @ @ @ @ @ @ @ @	Bal Jax Texans Opp. KC Car TB Atl Ind Jax Mia Ten Cin NYJ NO Buf NE Ind Ten Jax KC Texans Opp. Chi KC NE Ten	W/L L W L W W W W W W W W W W W W W W W	S S S S S S S S S S S S S S S S S S S	5 2 76 RI No 9 5 8 9 11 10 6 8 8 5 5 5 5 3 8 7 7 7 111 6 6 RI No 5 7 4 1 1	38 5 1210 ECEIVING Yds 98 53 101 157 169 148 50 94 57 118 36 88 52 94 117 89 1521 69 69 ECEIVING Yds 54 113 56 4	7.6 2.5 15.9 10.9 10.6 12.6 17.4 15.4 18.8 8.3 11.8 11.4 23.6 7.2 17.6 17.3 11.8 16.7 12.7 13.7 11.5 10.8 16.1 14.0 4.0	9 7 76t Lg 17 16 29 28 34 29 11 21t 22t 61t 13 29 40 28 44 20 61t 17 17 Lg 23t 35 16 4	0 0 0 6 TD 2 0 1 0 0 2 0 0 1 1 2 0 0 1 1 0 0 0 1 0 0 1 0 0 0 1 0 0 0 1 0 0 0 0 0 0 0 0 0 0 0	Date Sept 9 Sept 16 Sept 23 Sept 30 Oct 7 Oct 14 Oct 21 Oct 25 Nov 4 Nov 18 Nov 26 Dec 2 Dec 9 Dec 15 Dec 23 Dec 30 Totals Playoffs Jan 5 Totals 2019 Hou Date Sept 9 Sept 15 Sept 22 Sept 29 Oct 6 Oct 13 Oct 20 Oct 27 Nov 3	@ @ @ @ @ @ @ @ @ @ @ @ @ @ @ @ @ @ @	NE Ten NYG Ind Dal Buf Jax Mia Den Was Ten Cle Ind NYJ Phi Jax Ind Texans Opp. NO Jax LAC Car Atl KC Ind Oak Jax	L L W W W W W W L W 11-5 L 0-1 W/L W W L W W W W W W W W W W W W W W W	\$ \$ \$ \$ \$ \$ \$ \$ \$ \$ \$ \$ \$ \$ \$ \$ \$ \$ \$	No 8 6 6 10 9 5 3 6 10 5 5 7 7 4 10 9 12 115 5 5 8 8 5 6 6 5 5 7 9 9 9 11 8	7ds 78 110 86 169 151 63 50 82 105 56 74 91 36 170 104 147 1572 37 37 ECEIVING Yds 111 40 67 41 88 55 106 109 48	9.8 18.3 14.3 16.9 16.8 12.6 16.7 13.7 10.5 11.2 14.8 13.0 9.0 17.0 11.6 12.3 13.7 7.4 7.4 Avg 13.9 8.0 11.2 8.2 12.6 6.1 11.8 9.9 6.0	17 31 24 30 49 24 31 49t 16t 16t 28 29 13 45t 18 43 49t 13 13 Lg 38 14 34 14 29 18 21 21	0 1 0 1 0 1 1 1 2 1 1 1 0 0 0 1 1 2 0 0 0 1 1 0 0 0 0

					Do	A NIDE	E W	DK	MC.		. D	V.C.	A BAL	E 00	Ŧ
						ANDR			M5' (ECU	1
Dec 8		Den	L	S	7	120	17.1	43t	1	2023 Ten	nesse				
Dec 15	@	Ten	W	S	6	119	19.8	35	0	Date		Орр.	W/L	P/S	_
Dec 21	@	TB	W	S	5	23	4.6	7	0	Sept 10	@	NO	L	S	
Dec 29		Ten	L	DNP						Sept 17		LAC	W	S	
Totals			10-6	15/15	104	1165	11.2	43t	7	Sept 24	@	Cle	L	S	
Playoffs										Oct 1		Cin	W	S	
Jan 4		Buf	W	S	6	90	15.0	41	0	Oct 8	@	Ind	W	S	
Jan 12	@	KC	L	S	9	118	13.1	38	0	Oct 15		Bal	W	S	
Totals	0	110	1-1	2/2	15	208	13.9	41	0	Oct 29		Atl	W	S	
iotais			1-1	212	13	200	13.3	71	U	Nov 2	@	Pit	Ľ	S	
2020 Ariz	ona (Cardinals	i		R	ECEIVING				Nov 12	@	TB	Ĺ	S	
Date		Opp.	W/L	P/S	No	Yds	Avg	Lg	TD	Nov 19	@	Jax	L	S	
Sept 13	@	SF	W	S	14	151	10.8	33	0	Nov 26		Car	W	S	
Sept 20		Was	W	S	8	68	8.5	25	1	Dec 3		Ind	L	S	
Sept 27		Det	L	S	10	137	13.7	30	0	Dec 11	@	Mia	W	S	
Oct 4	@	Car	Ĺ	S	7	41	5.9	13	0	Dec 17	•	Hou	Ľ	S	
Oct 11	@	NYJ	W	S	6	131	21.8	45	1	Dec 24	_	Sea	L	S	
Oct 19	@	Dal	W	S	2	73	36.5	60	0	Dec 31	@	Hou			
Oct 25		Sea	W	S	10	103	10.3	35t	1	Jan 6/7		Jax			
Nov 8		Mia	L	S	3	30	10.0	17	0	Totals			5-10	15/15	
Nov 15		Buf	W	S	7	127	18.1	43t	1						
Nov 19	@	Sea	L	S	5	51	10.2	23	0						
Nov 29	@	NE	Ĺ	S	5	55	11.0	16	0						
Dec 6	٣	LAR	Ĺ	S	8	52	6.5	10	1						
	@														
Dec 13	@	NYG	W	S	9	136	15.1	41	0						
Dec 20		Phi	W	S	9	169	18.8	45	1						
Dec 26		SF	L	S	8	48	6.0	9	0						
Jan 3	@	LAR	L	S	4	35	8.8	16	0						
Totals			8-8	16/16	115	1407	12.2	60	6						
					_										
2021 Ariz	ona (D/0		ECEIVING	A		TD						
Date	_	Орр.	W/L	P/S	No	Yds	Avg	Lg	TD						
Sept 12	@	Ten	W	S	6	83	13.8	38	2						
Sept 19		Min	W	S	4	54	13.5	16	1						
Sept 26	@	Jax	W	S	3	21	7.0	8	0						
Oct 3	@	LAR	W	S	4	67	16.8	25	0						
Oct 10		SF	W	S	6	87	14.5	30	1						
Oct 17	@	Cle	W	S	3	55	18.3	33	2						
Oct 24	w.	Hou	W	S	7	53	7.6	15	1						
Oct 28	_	GB	L	S	2	66	33.0	55	0						
Nov 7	@	SF	W	IA											
Nov 14		Car	L	IA											
Nov 21	@	Sea	W	IA											
Dec 5	@	Chi	W	S	2	32	16.0	20t	1						
Dec 13		LAR	L	S	5	54	10.8	15	0						
Dec 19	@	Det	Ĺ	IR	-				-						
Dec 25	ی	Ind	Ĺ	IR											
	⋒		W												
Jan 2 Jan 9	@	Dal Sea	VV L	IR IR											
Totals		Ota	11-6	10/10	42	572	13.6	55	8						
									-						
2022 Ariz	ona (D/C		ECEIVING	A	1.0	TD						
Date Sept 11		Opp. KC	W/L L	P/S SUS	No	Yds	Avg	Lg	TD						
	@														
Sept 18	@	LV	W	SUS											
Sept 25		LAR	L	SUS											
Oct 2	@	Car	W	SUS											
Oct 9		Phi	L	SUS											
Oct 16	@	Sea	L	SUS											
Oct 20		NO	W	S	10	103	10.3	18	0						
Oct 30	@	Min	Ľ	S	12	159	13.3	33	1						
Nov 6	٣	Sea	Ĺ	S	4	36	9.0	22t	1						
INUVU	<u>@</u>														
May 40	@	LAR	W	S	10	98	9.8	25	0						
		SF	L	S	9	91	10.1	17	0						
Nov 21		LAC	L	S	4	87	21.8	33t	1						
Nov 21 Nov 27		NE	L	S	7	79	11.3	23	0						
Nov 21 Nov 27			L	S	7	60	8.6	18	0						
Nov 21 Nov 27 Dec 12	@	Den					4.0	4	0	I .					
Nov 21 Nov 27 Dec 12 Dec 18	@	Den TB	Ĺ	S	1	4	4.0	4	U	I					
Nov 21 Nov 27 Dec 12 Dec 18 Dec 25		TB	L	S IA	1	4	4.0	4	U						
Nov 13 Nov 21 Nov 27 Dec 12 Dec 18 Dec 25 Jan 1	@	TB Atl	L L	IA	1	4	4.0	4	U						
Nov 21 Nov 27 Dec 12 Dec 18 Dec 25		TB	L		64	717	11.2	33t	3						

2023 Ten	2023 Tennessee Titans RECEIVING Date Opp. W/L P/S No Yds Avg Lg TD													
Date		Opp.	W/L	P/S	No	Yds	Avg	Lg	TD					
Sept 10	@	NO	L	S	7	65	9.3	16	0					
Sept 17		LAC	W	S	4	40	10.0	14	0					
Sept 24	@	Cle	L	S	3	48	16.0	26	0					
Oct 1		Cin	W	S	4	63	15.8	38	0					
Oct 8	@	Ind	W	S	8	140	17.5	36	0					
Oct 15		Bal	W	S	1	20	20.0	20	0					
Oct 29		Atl	W	S	4	128	32.0	61t	3					
Nov 2	@	Pit	L	S	4	60	15.0	29	0					
Nov 12	@	TB	L	S	3	27	9.0	15	0					
Nov 19	@	Jax	L	S	4	59	14.8	43t	1					
Nov 26		Car	W	S	3	49	16.3	19	0					
Dec 3		Ind	L	S	5	75	15.0	27	1					
Dec 11	@	Mia	W	S	7	124	17.7	45	1					
Dec 17		Hou	L	S	2	21	10.5	17	0					
Dec 24		Sea	L	S	2	20	10.0	13	0					
Dec 31	@	Hou												
Jan 6/7		Jax												
Totals			5-10	15/15	61	939	15.4	61t	6					

				DeAl	NDRE H	łopki	INS' N	IFL STA	TISTIC	CS				
REGU	LAR SEASON				REC	EIVING				RUSH	ING			
Year	Team	GP	GS	No	Yds	Avg	Lg	TD	Att	Yds	Avg	Lg	TD	
2013	Houston	16	16	52	802	15.4	66	2	0	0	-	0	0	
2014	Houston	16	16	76	1,210	15.9	76t	6	0	0	-	0	0	
2015	Houston	16	16	111	1,521	13.7	61t	11	0	0	-	0	0	
2016	Houston	16	16	78	954	12.2	51	4	0	0	-	0	0	
2017	Houston	15	15	96	1,378	14.4	72t	13	0	0	-	0	0	
2018	Houston	16	16	115	1,572	13.7	49t	11	1	-7	-7.0	-7	0	
2019	Houston	15	15	104	1,165	11.2	43t	7	2	18	9.0	12	0	
2020	Arizona	16	16	115	1,407	12.2	60	6	1	1	1.0	1	0	
2021	Arizona	10	10	42	572	13.6	55	8	0	0	-	0	0	
2022	Arizona	9	9	64	717	11.2	33t	3	0	0	-	0	0	
2023	Tennessee	15	15	61	939	15.4	61t	6	2	9	4.5	5	0	
NFL T	otals	160	160	914	12,237	13.4	76t	77	6	21	3.5	12	0	
PLAY	OFFS			R	ECEIVING	3		RU	SHING					
Year	Team	GP	GS	No	Yds	Avg	Lg	TD	Att	Yds	Avg	Lg	TD	
2015	Houston	1	1	6	69	11.5	17	0	0	0	-	0	0	
2016	Houston	2	2	11	132	12.0	38	1	0	0	-	0	0	
2018	Houston	1	1	5	37	7.4	13	0	0	0	-	0	0	
2019	Houston	2	2	15	208	13.9	41	0	0	0	-	0	0	
NFL T	otals	6	6	37	446	12.1	41	1	0	0	-	0	0	

Single-Game Highs

Receptions - 14 at San Francisco (9/13/20) Receiving Yards - 238 vs. Tennessee (11/30/14) Long Reception - 76t vs. Washington (9/7/14)

Touchdowns - 3 (Twice, last vs. Atlanta 10/29/23)

Rushes - 1 (Six times, last vs. Indianapolis 12/3/23)

Rushing Yards - 12 vs. Denver (12/8/19) Longest Rush - 12 vs. Denver (12/8/19)

Additional Statistics

Misc. Tackles - 2 (2016), 3 (2023)

Pass Attempts - 0 for 1 (2018); 1 for 2 for 6-yard touchdown and

one interception (2019)

Fumble Recoveries - 2 (2014); 1 (2022)

Two-Point Conversions - 1 reception (2015); 1 reception (2019)

Playoff Single-Game Highs

Receptions - 9 at Kansas City (1/12/20) Receiving Yards - 118 at Kansas City (1/12/20) Long Reception - 41 vs. Buffalo (1/4/20) Touchdowns - 1 vs. Oakland (1/7/17)

Additional Playoff Statistics

Misc. Tackles - 1 (2015); 1 (2016)

Two-Point Conversions - 1 reception (2019)



94 JALEEL JOHNSON

DEFENSIVE TACKLE • 6'3" • 316 LBS • COLLEGE: IOWA

ACQUIRED: FREE AGENT - 2023 • NFL EXPERIENCE (NFL/TITANS): 7/1

HOMETOWN: BROOKLYN, N.Y.

GAMES PLAYED/GAMES STARTED: 84/23 (PLAYOFFS: 4/0)

PRO: The Titans signed Jaleel Johnson as a free agent during the 2023 offseason. The University of Iowa product was originally a fourth-round selection (109th overall) of the Minnesota Vikings in the 2017 NFL Draft. The 6-foot-3, 316-pounder has played in 74 games with 21 starts for three different franchises over his six-year career.

CAREER TRANSACTIONS:

- The Brooklyn, N.Y. native was originally selected by the Minnesota Vikings in the fourth round (109th overall) of the 2017 NFL Draft.
- Signed by the Houston Texans as an unrestricted free agent on April 8, 2021.
- Released by the Texans on Aug. 31, 2021.
- Signed to the New Orleans Saints practice squad on Sept. 6, 2021.
- Signed by the Texans from the Saints practice squad on Sept. 15, 2021.
- Signed by the New Orleans Saints as an unrestricted free agent on April 4, 2022.
- Released by the Saints on Aug. 11, 2022.
- Signed by the Saints on Aug. 15, 2022.
- Waived by the Saints on Aug. 23, 2022.
- Signed by the Atlanta Falcons to the practice squad on Oct. 5, 2022.
- Signed by the Houston Texans from the Falcons practice squad on Oct. 26, 2022.
- Waived by the Texans on Nov. 19, 2022.
- Claimed off waivers by the Falcons on Nov. 21, 2022.
- Signed by the Titans as a free agent on May 30, 2023.
- Waived by the Titans on Aug. 29, 2023.
- Signed by the Titans to the practice squad on Sept. 20, 2023.
- Activated from the practice squad to the active roster standard elevation on Sept. 23, 2023.
- Activated from the practice squad to the active roster standard elevation on Oct. 7, 2023.
- Signed by the Titans to the active roster from the practice squad on Oct. 28, 2023.
- Waived by the Titans on Nov. 22, 2023.
- Signed by the Titans as a free agent on Nov. 29, 2023.

SEASON RECAPS:

2023 (10/2 - Tennessee):

- At Cleveland (9/24), played as a reserve on the defensive front and tallied two tackles in his Titans debut. Teamed with Denico Autry to stuff Jerome Ford for a two-yard loss on a rush off left tackle late in the third quarter.
- At Indianapolis (10/8), saw action as a reserve on the defensive front and recorded three tackles. Combined with Jeffery Simmons to stop Zack Moss for no gain on a third-and-two rush up the middle in the final quarter.
- In London, against Baltimore (10/15), played as a reserve at defensive end and registered four tackles. Forced the Ravens to settle for a field goal by combining with Jack Gibbens to stonewall Gus Edwards for no gain on a third-and-one rush early in the opening quarter. Forced the Ravens to settle for another field goal by dropping Mark Andrews for no gain on a third-and-one sneak late in the fourth quarter.
- Against Atlanta (10/29), saw action as a reserve on the defensive front.
- At Pittsburgh (11/2), was inactive.
- At Tampa Bay (11/12), played as a reserve at defensive end and collected two tackles. Teamed with TK McLendon Jr. to stuff Rachaad White for no gain on a run up the middle late in the final stanza.
- At Jacksonville (11/19), saw action as a reserve at defensive end and recorded a tackle.
- Against Indianapolis (12/3), played as a reserve on the defensive front

and registered a tackle.

- At Miami (12/11), saw action as a reserve on the defensive line and notched two tackles, a strip-sack and a quarterback pressure. Shot through the line and sacked Tua Tagovailoa for a four-yard loss while forcing a fumble that was recovered by TK McLendon Jr. at the Titans' seven-yard line in the first quarter.
- Against Houston (12/17), started at defensive tackle and tallied four tackles with a quarterback pressure. Combined with Tre Avery to drop Devin Singletary for a one-yard loss on a rush off left guard in the fourth quarter.
- Against Seattle (12/24), started at nose tackle and produced a tackle.

2022 (6/0 - Atlanta, 3/1 - Houston): Signed by the Atlanta Falcons to the practice squad on Oct. 5. Signed by the Texans off the Falcons practice squad and appeared in three games recording four tackles and one sack before being waived. Claimed off waivers by the Falcons on Nov. 21 and appeared in the last six games of the season, notching seven tackles and one quarterback hit.

- Against Tennessee (10/30), appeared in his first game of the season for the Texans and recorded one sack and three tackles.
- At Washington (11/27), made his Falcons debut and notched two tackles.
- At New Orleans (12/18), recorded three solo tackles.
- Against Tampa Bay (1/8), had a season-high five tackles.

2021 (12/0 - Houston): Appeared in 12 games as a Texan, recording 23 tackles and one fumble recovery.

- At Cleveland (9/19), appeared in his first game for Houston.
- Against New England (10/10), tallied three solo tackles and first career fumble recovery.
- At Tennessee (11/21), recorded three tackles and his first quarterback hit of the season.
- Against N.Y. Jets (11/28), notched season-high four tackles.

2020 (16/16 - Minnesota): Started all 16 games for the first time and notched a career-high 44 tackles, adding 1.5 sacks.

- At Indianapolis (9/20), recorded six tackles, including one tackle for loss.
- Against Atlanta (10/18), tallied three tackles and a split sack.
- Against Dallas (12/8), logged season-high seven tackles and first full sack of the year.

2019 (16/3, 2/0 - Minnesota): Played in all 16 games with three starts and recorded 44 tackles, five tackles for loss and set a single season career high in sacks with 3.5. Appeared in both playoff games and recorded two tackles including one tackle for a loss.

- Against Denver (11/17), made his second start of the season and contributed a season-best six total tackles while also adding one sack.
- Against Detroit (12/8), post one sack in the second quarter. Also added three tackles.
- At L.A. Chargers (12/15), sacked Philip Rivers for a nine-yard loss which marked consecutive games with a sack for the first time in his career.

2018 (16/1 - Minnesota): Saw action in all 16 games with one start and logged 13 tackles, half a sack and a forced fumble.

- At N.Y. Jets (10/21), started the game and recorded a season-high four tackles and half a sack
- At Chicago (11/18), forced his first career fumble on Tarik Cohen in the fourth quarter.

2017 (5/0, 2/0 - Minnesota): Played in five regular season games and two postseason games. Recorded one assisted sack in the regular season and two in the postseason.

- At Chicago (10/9), made NFL debut.
- Against Green Bay (10/15), contributed one assisted tackle.
- At Philadelphia (1/21), posted two tackles in the NFC Championship Game.

COLLEGE:

- Appeared in 47 games with 27 starts at lowa and recorded 112 tackles, 18.5 tackles for loss, and 11 sacks.
- As a senior (2016), started all 13 games to finish his career with 27 consecutive starts. Tallied 55 tackles, with 10 tackles for loss and eight sacks. Also had one safety, two pass break-ups and five quarterback pressures. Was named first team All-Big Ten by league coaches, the Associated Press and Athlon Sports. Was awarded the team hustle award.
- As a junior (2015), started all 14 games and recorded 45 tackles, including 5.5 tackles for loss and four sacks. Was named honorable mention All-Big Ten by the league coaches and media.
- As a sophomore (2014), saw action in all 13 games and notched 11 total tackles with 2.5 tackles for loss and one sack.
- As a redshirt freshman (2013), appeared in seven games and recorded one assisted tackle.
- · As a freshman (2012), redshirted.
- Graduated with a bachelor's degree in sociology from lowa.

- Attended Montini Catholic (Lombard, III.) High School for his senior year after spending his first three years at St. Joseph's (Westchester, III.).
- Earned prep All-American honors and first-team All-State recognition his senior year.
- Was a team captain and played both offensive and defensive line as his team went 12-2 en route to winning the state championship.
- Also wrestled at St. Joseph's, earning two varisty letter.
- Parents are Tina and Ralph Johnson.
- Follow Jaleel on Twitter at @leellxvii and Instagram at @leel.lxvii
- Born Jaleel Johnson on July 12, 1994 in Brookklyn, N.Y.

JALEEL JOHNSON'S GAME-BY-GAME 2017 Minnesota Vikings 2019 Minnesota Vikings																																							
														nnesota	Vikir	าตร																							
Date	Орр	W/L		Tot S	olo A	Asst	Sk	- Yds	QBP	TFL	Int-	Yds -	TD	PD	FF I	FR - Y	'ds s	SpT	Date	QqQ		L I	P/S	Tot S	Solo A	sst	Sk	- Yds	QBP	TFL	Int	- Yds	s -TD	PD	FF	FR-	Yds	SpT	Т
Sept 11	NO	W	DNP																Sept 8	Atl	W		n	1	1	0	0.0	0.0	2	0	0	() ()			0	0	- 1	
Sept 17	@ Pit	L	DNP																Sept 15	@ GB	Ĺ		D	1	1	0	0.0	0.0	0	0	0	() () ()	0	0	0	(0
Sept 24	TB	W	DNP																Sept 22		W	, ,	D	0	0	0	0.0	0.0	1	0	0	() () ()	0	0	0	(0
Oct 1	Det	L	DNP																Sept 29	@ Chi			D	1	1	0	0.0	0.0	0	1	0	() ()) ()	0	0	0	(0
Oct 9	@ Chi	W	р	0	0	0	0.0	0.0	0	0	0	0	0	0	0	0	0	0	Oct 6	@ NY		, ,	D	0	0	0	0.0	0.0	1	0	0	() () ()	0	0	0	(0
Oct 15	GB	W	p	1	0	1	0.0	0.0	0	0	0	0	0	0	0	0	0	0	Oct 13	Phi	W	, i	D	2	0	2	0.0	0.0	1	0	0	() ()) ()	0	0	0	(0
Oct 22	Bal	W	DNP																Oct 20	@ Det			D	1	1	0	0.0	0.0	0	0	0	() () 0	0	0	0	(0
Oct 29	@ Cle	W	DNP																Oct 24	Was	W	/ i	D	0	0	0	0.0	0.0	0	0	0	(0) 0	0	0	0	(0
Nov 12	@ Was	W	р	0	0	0	0.0	0.0	0	0	0	0	0	0	0	0	0	0	Nov 3	@ KC	L		D	3	0	3	0.5	3.5	1	0	0	(0) 0	0	0	0	(0
Nov 19	LAR	W	p	0	0	0	0.0	0.0	0	0	0	0	0	0	0	0	0	0	Nov 10	@ Dal	W	1	Ś	2	2	0	0.0	0.0	0	0	0	(0) 0	0	0	0	(0
Nov 23	@ Det	W	DNP																Nov 17	Den	W	1 5	S	6	3	3	1.0	3.0	1	2	0	(0 0	0	0	0	0	(0
Dec 3	@ Atl	W	DNP																Dec 2	@ Sea	a L		p	2	1	1	0.0	0.0	0	0	0	(0 0	0	0	0	0	(0
Dec 10	@ Car	L	DNP																Dec 8	Det	W	/ i	p p	3	2	1	1.0	4.0	3	1	0	(0 0	0	0	0	0	(0
Dec 17	Cin	W	DNP																Dec 15	@ LA(C W	/ i	p p	2	2	0	1.0	9.0	2	1	0	(0	0	0	0	0	(0
Dec 23	@ GB	W	DNP																Dec 23	GB	L		p p	1	1	0	0.0	0.0	0	0	0	(0 0	0	0	0	0	(0
Dec 31	Chi	W	р	0	0	0	0.0	0.0	0	0	0	0	0	0	0	0	0	0	Dec 29	Chi	L		S	4	0	4	0.0	0.0	1	0	0	(0 0	0	0	0	0	(0
Totals		13-3	5/0	1	0	1	0.0	0.0	0	0	0	0	0	0	0	0	0	0	Totals		10-	-6 1	6/3	29	15	14	3.5	19.5	13	5	0	(0 0	0	0	0	0	(0
Playoffs																			Playoffs	i																			
Jan 14	NO	W	p	0	0	0	0.0	0.0	0	0	0	0	0	0	0	0	0	0	Jan 5	@ NO	W	/	р	1	1	0	0.0	0.0	0	0	1	(0 0	0	0	0	0	(0
Jan 21	@ Phi	L	р	2	1	1	0.0	0.0	0	0	0	0	0	0	0	0	0	0	Jan 11	@ SF	L		p	1	0	1	0.0	0.0	0	0	0	(0 (0 (0	0	0	(0
Totals		1-1	2/0	2	1	1	0.0	0.0	0	0	0	0	0	0	0	0	0	0	Totals		1-1	1 :	2/0	2	1	1	0.0	0.0	0	0	1	(0	0	0	0	0	(0
2018 Min	nesota \	/iking	s																2020 Mi	nnesota	Vikir	ngs																	
Date	Орр	W/L	P/S	Tot S	olo A	Asst	Sk	- Yds	QBP	TFL	Int-	Yds -	TD	PD	FF I	FR - Y	ds (SpT	Date	Opp	W/	ĽΙ	P/S	Tot S	olo A	sst	Sk	- Yds	QBP	TFL	Int	- Yds	s -TD	PD	FF	FR-	Yds	Spl	Т
Sept 9	SF	W	р	0	0	0	0.0	0.0	0	0	0	0	0	0	0	0	0	0	Sept 13	GB	L		S	4	3	1	0.0	0.0	0	0	0	(0 0	0	0	0	0	. (0
Sept 16	@ GB	Τ	р	1	1	0	0.0	0.0	0	0	0	0	0	0	0	0	0	0	Sept 20	@ Ind	L		S	6	4	2	0.0	0.0	0	1	0	(0 0	0	0	0	0	(0
Sept 23	Buf	L	p	0	0	0	0.0	0.0	0	0	0	0	0	0	0	0	0	0	Sept 27	Ten	L		S	4	2	2	0.0	0.0	0	0	0	(0 0	0	0	0	0	(0
Sept 27	@ LAR	L	p	0	0	0	0.0	0.0	0	0	0	0	0	0	0	0	0	0	Oct 4	@ Ho	u W	1 5	S	2	1	1	0.0	0.0	1	0	0	(0 0	0	0	0	0	(0
Oct 7	@ Phi	W	p	0	0	0	0.0	0.0	1	0	0	0	0	0	0	0	0	0	Oct 11	@ Sea	a L		S	2	1	1	0.0	0.0	0	0	0	(0 0	0	0	0	0	(0
Oct 14	Ari	W	р	1	0	1	0.0	0.0	0	0	0	0	0	0	0	0	0	0	Oct 18	Atl	L		S	3	0	3	0.5	1.5	1	0	0	(0 0	0	0	0	0	(0
Oct 21	@ NYJ	W	S	4	2	2	0.5	0.5	2	0	0	0	0	0	0	0	0	0	Nov 1	@ GB	W	1 5	S	4	3	1	0.0	0.0	0	0	0	(0 0	0	0	0	0	(0
Oct 28	NO	L	р	1	0	1	0.0	0.0	0	0	0	0	0	0	0	0	0	0	Nov 8	Det	W	1 5	S	1	1	0	0.0	0.0	0	1	0	(0 0	0	0	0	0	(0
Nov 4	Det	W	р	0	0	0	0.0	0.0	1	0	0	0	0	0	0	0	0	0	Nov 16	@ Chi	W	1 5	S	0	0	0	0.0	0.0	0	0	0	(0 0	0	0	0	0	(0
Nov 18	@ Chi	L	p	1	1	0	0.0	0.0	1	0	0	0	0	0	1	0	0	0	Nov 22	Dal	L		S	7	3	4	1.0	7.0	1	1	0	(0 0	0	0	0	0	(0
Nov 25	GB	W	р	1	1	0	0.0	0.0	0	0	0	0	0	0	0	0	0	0	Nov 29	Car	W	1 5	S	1	0	1	0.0	0.0	0	0	0	(0 0	0	0	0	0	(0
Dec 2	@ NE	L	p	2	0	2	0.0	0.0	0	0	0	0	0	0	0	0	0	0	Dec 6	Jax	W		S	2	0	2	0.0	0.0	0	0	0	(0 0	0	0	0	0	(0
Dec 10	@ Sea	L	р	1	0	1	0.0	0.0	0	0	0	0	0	0	0	0	0	0	Dec 13	@ TB	L		S	1	0	1	0.0	0.0	0	0	0	(0 0	0	0	0	0	(0
Dec 16	Mia	W	р	0	0	0	0.0	0.0	0	0	0	0	0	0	0	0	0	0	Dec 20	Chi	L		S	4	2	2	0.0	0.0	0	0	0	(0 0	0	0	0	0	(0
Dec 23	@ Det	W	p	1	1	0	0.0	0.0	1	1	0	0	0	0	0	0	0	0	Dec 25	@ NO	L		S	3	2	1	0.0	0.0	0	0	0	(0 0	0	0	0	0	(0
Dec 30	Chi	L	р	0	0	0	0.0	0.0	0	0	0	0	0	0	0	0	0	0	Jan 3	@ Det	: W	1 5	S	0	0	0	0.0	0.0	1	0	0	(0 (0 (0	0	0	(0
Totals		8-7-1	16/1	13	6	7	0.5	0.5	6	1	0	0	0	0	1	0	0	0	Totals		7-9	9 1	6/16	44	22	22	1.5	8.5	4	3	0	(0 0	0	0	0	0	(0
																			I .																				

								J	AL	==	L,	JO	H	IN	S	0	N'	S	AN	IE-B	Y -(GA	M	E (C(DN	T.
2021 Nev	w Orleans	s Sair	nts																2022	Atlanta Fal	cons						
Date	Орр	W/L	P/S	Tot S	olo A	Asst	Sk	- Yds	QBP	TFL	Int-	Yds ·	-TD	PD	FF	FR-	Yds	SpT	Date	Opp	W/L	P/S	Tot S	olo A	Asst	Sk	- Yds
Sept 12	GB	W																	Nov 2	7 @ Was	s L	р	2	1	1	0.0	0.0
Totals		1-0	0/0																Dec 4	Pit	L	p	0	0	0	0.0	0.0
																			Dec 18	@ NO	L	p	3	3	0	0.0	0.0
2021 Hot	uston Te	xans																	Dec 24	@ Bal	L	p	0	0	0	0.0	0.0
Date	Орр	W/L	P/S	Tot S	iolo /	Asst		- Yds	QBP	TFL	Int-	Yds ·	-TD	PD	FF	FR-	Yds	SpT	Jan 1	Ari	W	р	0	0	0	0.0	0.0
Sept 19	@ Cle	L	р	0	0	0	0.0	0.0	0	0	0	0	0	0	0	0	0	0	Jan 8	TB	W	p	5	3	2	0.0	0.0
Sept 23	Car	L	р	1	0	1	0.0	0.0	1	0	0	0	0	0	0	0	0	0	Totals		2-4	6/0	10	7	3	0.0	0.0
Oct 3	@ Buf	L	р	3	1	2	0.0	0.0	0	0	0	0	0	0	0	0	0	0	1								
Oct 10	NE	L	р	3	3	0	0.0	0.0	0	0	0	0	0	0	0	1	0	0	2023	ennessee	Titan	S					
Oct 17	@ Ind	L	р	0	0	0	0.0	0.0	0	0	0	0	0	0	0	0	0	0	Date	Opp	W/L	P/S	Tot S	olo A	Asst	Sk	- Yds
Oct 24	@ Ari	L	IA																Sept 1	0 @ NO	L	PS					
Oct 31	LAR	L	IA																Sept 1	7 LAC	W	PS					
Nov 7	@ Mia	L	р	2	1	1	0.0	0.0	3	1	0	0	0	0	0	0	0	0	Sept 2		L	D	2	1	1	0.0	0.0
Nov 21	@ Ten	W	p	3	0	3	0.0	0.0	2	0	0	0	0	0	0	0	0	0	Oct 1	Cin	W	PS					
Nov 28	NYJ	L	p p	4	2	2	0.0	0.0	0	0	0	0	0	0	0	0	0	0	Oct 8	@ Ind	L	D	3	2	1	0.0	0.0
Dec 5	Ind	L	p	2	2	0	0.0	0.0	0	0	0	0	0	0	0	0	0	0	Oct 15	0	Ĺ	р	4	3	1	0.0	0.0
Dec 12	Sea	L	p	2	0	2	0.0	0.0	0	0	0	0	0	0	0	0	0	0	Oct 29		W	p	0	0	0	0.0	0.0
Dec 19	@ Jax	W	p	1	1	0	0.0	0.0	2	1	0	0	0	0	0	0	0	0	Nov 2	@ Pit	Ľ	ΙÄ		٠		0.0	0.0
Dec 26	LAC	W	R/C																Nov 1		Ĺ	p	2	0	2	0.0	0.0
Jan 2	@ SF	L	р	2	1	1	0.0	0.0	1	0	0	0	0	0	0	0	0	0	Nov 1	_	Ĺ	p	1	1	0	0.0	0.0
Jan 9	Ten	Ĺ	ΙÁ	-	•		0.0	0.0		·	·	·	•	•	·	•	·	•	Nov 2			NOR	'		0	0.0	0.0
Totals			12/0	23	11	12	0.0	0.0	9	2	0	0	0	0	0	1	0	0	Dec 3	Ind	Ľ	р	1	0	1	0.0	0.0
								•••		_		-	-	•	•		-	•	Dec 1		W	p	2	1	1	1.0	5.0
2022 Atla	anta Falc	ons																	Dec 1		Ľ	Š	4	1	3	0.0	0.0
Date	aaO		P/S	Tot S	olo /	Asst	Sk	- Yds	OBP	TFL	Int-	Yds -	-TD	PD	FF	FR-	Yds	SnT	Dec 24		ī	S	1	0	1	0.0	0.0
Oct 9	@ TB	L	PS				•		42.						•			ъ.	Dec 3		_	O	'	U		0.0	0.0
Oct 16	SF	W																	Jan 6/								
Oct 23	@ Cin	Ĺ																	Totals		5-10	10/2	20	۵	11	1.0	5.0
Totals	@ OIII		0/0																Totals		J-10	10/2	20	9	"	1.0	3.0
																			1								
	uston Te																		1								
Date	Орр			Tot S				- Yds											1								
Oct 30	Ten	L	р	3	3	0	1.0	0.0	1	0	0	0	0	0	0	0	0	0	1								
Nov 3	Phi	L	S	1	0	1	0.0	0.0	3	0	0	0	0	0	0	1	0	0	1								
Nov 13	@ NYG	L	р	1	1	0	0.0	0.0	0	0	0	0	0	0	0	0	0	0	1								
Totals		0-3	3/1	5	4	1	0.0	0.0	4	0	0	0	0	0	0	0	0	0									

Date	Opp	W/L	P/S	Tot S	olo A	Asst	Sk	- Yds	QBP	TFL	Int-	Yds -TI) PD	FF	FR-	Yds :	SpT
Nov 27	@ Was	L	р	2	1	1	0.0	0.0	0	0	0	0 (0 (0	0	0	0
Dec 4	Pit	L	р	0	0	0	0.0	0.0	1	0	0	0 (0 (0	0	0	0
Dec 18	@ NO	L	р	3	3	0	0.0	0.0	0	0	0	0 (0 (0	0	0	0
Dec 24	@ Bal	L	р	0	0	0	0.0	0.0	0	0	0	0 (0 (0	0	0	0
Jan 1	Ari	W	р	0	0	0	0.0	0.0	0	0	0	0 (0 (0	0	0	1
Jan 8	TB	W	p	5	3	2	0.0	0.0	0	0	0	0 (0 (0	0	0	0
Totals		2-4	6/0	10	7	3	0.0	0.0	1	0	0	0	0	0	0	0	0
2023 Ter	nessee '	Titans	5														
Date	Орр	W/L	P/S	Tot S	olo A	Asst	Sk	- Yds	QBP	TFL	Int-	Yds -TI) PD	FF	FR-	Yds :	SpT
Sept 10	@ NO	L	PS														
Sept 17	LAC	W	PS														
Sept 24	@ Cle	L	р	2	1	1	0.0	0.0	0	0	0	0 (0 (0	0	0	0
Oct 1	Cin	W	PS														
Oct 8	@ Ind	L	р	3	2	1	0.0	0.0	0	0	0	0 (0 (0	0	0	0
Oct 15	Bal	L	р	4	3	1	0.0	0.0	0	0	0	0 (0 (0	0	0	0
Oct 29	Atl	W	р	0	0	0	0.0	0.0	0	0	0	0 (0 (0	0	0	0
Nov 2	@ Pit	L	ΙÀ														
Nov 12	@ TB	L	р	2	0	2	0.0	0.0	0	0	0	0 (0 (0	0	0	0
Nov 19	@ Jax	L	р	1	1	0	0.0	0.0	0	0	0	0 (0 (0	0	0	0
Nov 26	Car	W	NOR														
Dec 3	Ind	L	р	1	0	1	0.0	0.0	0	0	0	0 (0 (0	0	0	0
Dec 11	@ Mia	W	p	2	1	1	1.0	5.0	1	0	0	0 (0 (1	0	0	0
Dec 17	Hou	L	S	4	1	3	0.0	0.0	1	0	0	0 (0 (0	0	0	0
Dec 24	Sea	L	S	1	0	1	0.0	0.0	0	0	0	0 (0 (0	0	0	0
Dec 31	@ Hou																
Jan 6/7	Jax																
Totals		5-10	10/2	20	9	11	1.0	5.0	2	0	0	0 (0	1	0	0	0

				J	ALE	EL JO	NHC	102	1'S N	IFL S	STAT	[IST	ICS						
REGUI	LAR SEASON			TAC	KLES						INT	ERCE	OITG	NS		FUN	/IBLE	S	
Year	Team	GP	GS	Tot	Solo	Asst	Sk	Yds	QBP	TFL	No	Yds	Lg	TD	PD	FF	FR	Yds	SpT
2017	Minnesota	5	0	1	0	1	0.0	0.0	0	0	0	0	0	0	0	0	0	0	0
2018	Minnesota	16	1	13	6	7	0.5	0.5	6	1	0	0	0	0	0	1	0	0	0
2019	Minnesota	16	3	29	15	14	3.5	19.5	2	5	0	0	0	0	0	0	0	0	0
2020	Minnesota	16	16	44	22	22	1.5	8.5	3	3	0	0	0	0	0	0	0	0	0
2021	Houston	12	0	23	11	12	0.0	0.0	2	2	0	0	0	0	0	0	1	0	0
2022	ATL/HOU	9	1	15	11	4	1.0	0.0	2	0	0	0	0	0	0	0	1	0	0
2023	Tennessee	10	2	20	9	11	1.0	5.0	2	0	0	0	0	0	0	1	0	0	0
NFL To	otals	84	23	145	74	71	7.5	33.5	17	11	0	0	0	0	0	2	2	0	0
PLAYO	OFFS			TAC	KLES						INT	ERCE	PTIOI	NS		FUN	/BLE	S	
Year	Team	GP	GS	Tot	Solo	Asst	Sk	Yds	QBP	TFL	No	Yds	Lg	TD	PD	FF	FR	Yds	SpT
2017	Minnesota	2	0	2	1	1	0.0	0.0	0	0	0	0	0	0	0	0	0	0	0
2019	Minnesota	2	0	2	1	1	0.0	0.0	0	0	0	0	0	0	0	0	0	0	0
NFL To	otals	4	0	4	2	2	0.0	0.0	0	0	0	0	0	0	0	0	0	0	0

Single-Game Highs

Tackles - 7 vs. Dallas (11/22/20)

Sacks - 1 (Six times, last at Miami 12/11/23)

Forced Fumbles - 1 (Twice, last at Miami 12/11/23)


Fumble Recoveries - 1 (Two times, last vs. Philadelphia

(11/3/22)

Playoff Single-Game Highs

Tackles - 2 at Philadelphia (1/21/18)

Tackles For Loss - 1 at New Orleans (1/5/20)



40 ANTHONY KENDALL

CORNERBACK • 5'10" • 177 LBS • COLLEGE: BALDWIN WALLACE ACQUIRED: FREE AGENT - 2023 • NFL EXPERIENCE (NFL/TITANS): ROOKIE

HOMETOWN: PORT RICHEY, FLA.

GAMES PLAYED/GAMES STARTED: 15/0 (PLAYOFFS: 0/0)

PRO: The Titans signed Anthony Kendall as a rookie free agent after the 2023 NFL Draft. The 5-foot-10-inch, 177-pounder made the 53-man roster out of training camp after a stellar career at Division III Baldwin Wallace. The Port Richey, Fla., native played five seasons for the Yellow Jackets(2018-22) where he saw action in 31 games and recorded 127 tackles, 20 pass breakups, six interceptions, a forced fumble and a sack.

TITANS TIDBITS:

- Kendall had zero Division I offers coming out of high school so he decided to go to Baldwin Wallace, a Division III school in the Ohio Athletic Conference. He went to multiple regional tryouts after not getting an invite to the NFL Combine.
- Kendall was the first Baldwin Wallace alum to sign with an NFL team since linebacker Keith Darbut in 2011.

CAREER TRANSACTIONS:

• The Port Richey, Fla., native was signed by the Titans as an undrafted free agent on May 12, 2023.

SEASON RECAPS:

2023 (15/0): Ranks second on the team with eight special teams tackles. Has led or tied for the team lead in special teams tackles three times in 2023 (at NO, at IND, vs. IND). Made his NFL debut at New Orleans (9/10/23).

- At New Orleans (9/10), saw action as a reserve on special teams and led the team with three special teams tackles in his first career NFL contest.
 Stuffed Rashid Shaheed at the Saints' 13-yard line on a kickoff return in the fourth quarter.
- Against L.A. Chargers (9/17), played as a reserve on special teams.
- At Cleveland (9/24), saw action as a reserve on special teams.
- Against Cincinnati (10/1), played as a reserve on special teams.
- At Indianapolis (10/8), tied for the team lead with a special teams stop on coverage units.
- In London, against Baltimore (10/15), saw action as a reserve on special teams.
- Against Atlanta (10/29), played as a reserve on special teams coverage units
- At Pittsburgh (11/2), tallied two special teams tackles on coverage units.
- At Tampa Bay (11/12), played as a reserve on special teams.
- At Jacksonville (11/19), saw action as a reserve on special teams.
- Against Carolina (11/26), posted a special teams tackle on coverage units.
- Against Indianapolis (12/3), tied for the team lead with a special teams tackle on coverage units.
- At Miami (12/11), played as a reserve on special teams.
- Against Houston (12/17), saw action as a reserve on special teams.
- Against Seattle (12/24), played as a reserve on special teams. Pinned Seattle deep in their own territory by downing a Ty Zentner 36-yard punt at the Seahawks' six-yard line in the opening stanza.

COLLEGE

- During five seasons at Baldwin Wallace, Kendall appeared in 31 games and recorded 127 tackles, 20 pass breakups, six interceptions, a forced fumble and a sack.
- As a graduate (2022), started in 10 games and recorded a career-high 56 tackles, four tackles for loss, his first career forced fumble and first career sack. Led the Yellow Jackets and the OAC with a career-high 12 pass breakups. Also had a career-high three interceptions. Named the 2022 Lee J. Tressel Ohio Athletic Conference Defensive Back of the Year and was

selected as an American Football Coaches Association, Associated Press, D3football.com second-team All-American and an All-OAC first-team selection.

- As a senior (2021), appeared in seven games and recorded 11 tackles, two tackles for loss and a pass breakup.
- As a junior (2020), appeared in two games. Was third on the team with 13 tackles, added one pass breakup and one blocked kick. Tallied one tackle for loss. Was named All-Ohio Athletic Conference honorable mention.
- As a sophomore (2019), appeared in five games. Recorded 23 tackles, including two stops for loss, a pass breakup and two interceptions.
- As a redshirt freshman (2018), appeared in seven games and recorded 23 tackles, including a stop for loss, five pass breakups and one interception.
- Graduated with a degree in business in healthcare from Baldwin Wallace in December 2022.

- Played three years of football at Aclote (Fla.) High School before transferring to River Ridge High School for his senior season.
- Was the recipient of the Knights Award in football and participated in the All-Star Football game.
- Competed two years in basketball and three years of weightlifting and track and field. Placed fifth in the 300-meter hurdles at the Florida High School Athletic Association State Championships.
- Graduated with a 4.1 cumulative grade point average and was the recipient of the Alumni Award as well as a member of the Chi Alpha Sigma Honor Society.
- Son of Andre and Cerstin Marshall.
- Follow Kendall on Instagram at @anthonykendall_
- Born Anthony D.C. Kendall on Dec. 17, 1999 in El Paso, Texas.

	ANTHONY KENDALL'S GA															GAN	/ =	-B	Y- (A£	M	E															
2023 Te	nnessee Opp		P/S	Tot S	iolo A	sst	Sk	- Yds	QBP	TFL	Int-	Yds -	TD	PD I	FF I	FR - Y	/ds S	SpT	Dec 3 Dec 11	Ind @ Mia	L W	p p	0	0	0	0.0	0.0	0	0	0	0	0	0	0 0	0)	1 0
Sept 10 Sept 17 Sept 24	@ NO LAC @ Cle	L W L	p p p	0 0	0 0 0	0 0 0	0.0 0.0 0.0	0.0 0.0 0.0	0 0	0 0	0 0 0	0 0 0	0 0 0	0 0 0	0 0 0	0 0 0	0 0 0	3 0 0	Dec 17 Dec 24 Dec 31	Hou Sea @ Hou	L	p p	0	0	0	0.0	0.0	0	0	0	0	0	0	0 0	0		0 0
Oct 1 Oct 8 Oct 15 Oct 29 Nov 2 Nov 12	Cin @ Ind Bal Atl @ Pit @ TB	W L W L	P P P P	0 0 0 0	0 0 0 0 0	0 0 0 0 0	0.0 0.0 0.0 0.0 0.0	0.0 0.0 0.0 0.0 0.0	0 0 0 0	0 0 0 0	0 0 0 0	0 0 0 0 0	0 0 0 0 0	0 0 0 0	0 0 0 0 0	0 0 0 0 0	0 0 0 0 0	0 1 0 0 2	Jan 6/7 Totals	' Jax	5-10	15/0	0	0	0	0.0	0.0	0	0	0	0	0	0	0 0	0)	8
Nov 19 Nov 26	@ Jax Car	L W	p p	0	0	0	0.0	0.0	0	0	0 0	0 0	0 0	0	0	0	0 0	0																			

				AN	HTH	YNC	KEN	IDAI	LL'S	NFL	ST/	TIS	rics	•					
REGUI	LAR SEASON			TAC	KLES						INT	ERCE	PTIOI	NS		FUN	/IBLES	S	
Year	Team	GP	GS	Tot	Solo	Asst	Sk	Yds	QBP	TFL	No	Yds	Lg	TD	PD	FF	FR	Yds	SpT
2023	Tennessee	15	0	0	0	0	0.0	0.0	0	0	0	0	Ō	0	0	0	0	0	8
NFL To	otals	15	0	0	0	0	0.0	0.0	0	0	0	0	0	0	0	0	0	0	8
Single	-Game Highs																		

Single-Game Highs Tackles -

Special Teams Tackles - 3 at New Orleans (9/10/23)



49 ARDEN KEY

OUTSIDE LINEBACKER • 6'5" • 240 LBS • COLLEGE: LOUISIANA STATE ACQUIRED: UNRESTRICTED FREE AGENT - 2023 (JAX)
NFL EXPERIENCE (NFL/TITANS): 6/1 • HOMETOWN: ATLANTA, GA.
GAMES PLAYED/GAMES STARTED: 86/20 (PLAYOFFS: 5/0)

PRO: The Titans signed Arden Key early in the 2023 offseason to add experience and bolster the defensive front. The Louisiana State product possesses a unique ability to come off the edge as a pass rusher and use his speed, athleticism and long arms to get to the quarterback. The 6-foot-5-inch, 240-pound defender originally entered the NFL as a third-round pick of the Oakland Raiders in 2018 and spent his first three campaigns with the organization. Over the next two seasons with the San Francisco 49ers (2021) and Jacksonville Jaguars (2022), Key saw action in all 34 contests and amassed 49 tackles, 11 sacks, 10 stops for loss and 63 quarterback pressures.

CAREER HIGHLIGHTS:

- In 2022, Key recorded 27 tackles, 4.5 sacks, five stops for loss and a career-high 38 quarterback pressures in his first season with the Jaguars.
- In 2021, Key notched a career-best 6.5 sacks to go along with 22 tackles and 25 quarterback pressures in his lone season with the 49ers.

TITANS TIDBITS:

- While preparing for the 2018 NFL Draft, Key decided to capitalize on his
 opportunities in the spotlight to help others. Key utilized his long jump at
 the Louisiana State Pro Day to support the organization "No Kid Hungry"
 to raise money for food insecure children and their famillies, raising more
 funds with each inch he jumped.
- His father, Arden Key Sr., played point guard and shooting guard at Jacksonville State and also coached Arden Jr. in football.
- Key comes from a large family that includes four sets of twins, all who share in his athleticism on the basketball court. Arden's twin, Angel, was a cheerleader for her brother's football team.

CAREER TRANSACTIONS:

- The Atlanta, Ga., native was selected by the Oakland Raiders in the third round (87th overall) of the 2018 NFL Draft.
- Released by the Raiders on April 15, 2021.
- Signed by the San Francisco 49ers as a free agent on April 23, 2021.
- Signed by the Jacksonville Jaguars as an unrestricted free agent on March 30, 2022.
- Signed by the Titans as an unrestricted free agent on March 20, 2023.

SEASON RECAPS

2023 (15/7 - Tennessee): Tied for the team lead with 55 quarterback pressures. Ranks third on the squad with six sacks. Has led or tied for the team lead in quarterback pressures six times in 2023 (at NO, vs. LAC, vs. BAL, at JAX, at MIA, vs. HOU). Has tied for the team lead in sacks three times in 2023 (at NO, vs. CIN, vs. SEA). Posted a career-best 11 quarterback pressures at New Orleans (9/10/23).

- At New Orleans (9/10), made his Titans debut and notched four tackles,
 1.5 sacks and a pass defensed to go along with a team-best and career-high 11 quarterback pressures. Dropped Derek Carr for a six-yard sack early in the second quarter. Deflected a ball intended for Michael Thomas on third-and-10 in the second stanza. Teamed with Denico Autry to sack Derek Carr for a seven-yard sack in the second quarter.
- Against L.A. Chargers (9/17), played as a reserve at outside linebacker and tied for the team lead with four quarterback pressures.
- At Cleveland (9/24), started at outside linebacker and tallied three tackles and three quarterback pressures.
- Against Cincinnati (10/1), played as a reserve at outside linebacker and posted a sack with two quarterback pressures. Dropped Joe Burrow for a 10-yard sack in the final stanza.

- At Indianapolis (10/8), saw action as a reserve at outside linebacker and recorded two tackles with two quarterback pressures.
- In London, against Baltimore (10/15), played as a reserve at outside linebacker and led the team with four quarterback pressures.
- Against Atlanta (10/29), started at outside linebacker and notched two tackles with four quarterback pressures. Teamed with Azeez Al-Shaair to stonewall Tyler Allgeier for a two-yard loss on a rush off right tackle in the second quarter. Combined with Denico Autry to stop Bijan Robinson for no gain on a rush off right tackle late in the second quarter.
- At Pittsburgh (11/2), started at outside linebacker and tallied two tackles with a quarterback pressure.
- At Tampa Bay (11/12), played as a reserve at outside linebacker
- At Jacksonville (11/19), recorded three tackles and tied for the team lead with three quarterback pressures. Combined with Harold Landry III to stuff D'Ernest Johnson for no gain on a rush off left end in the third quarter.
- Against Carolina (11/26), saw action as a reserve at outside linebacker and posted two tackles, including a strip-sack and four quarterback pressures. Came off the edge and dropped Bryce Young for an eight-yard sack while forcing a fumble that was recovered by Jeffery Simmons at the Panthers' 17-yard line in the second quarter.
- Against Indianapolis (12/3), started at outside linebacker and registered a half sack to go along with five quarterback pressures. Forced the Colts to settle for a field goal by combining with Harold Landry III to sack Gardner Minshew II for a nine-yard loss on third-and-one in the fourth quarter.
- At Miami (12/11), started at outside linebacker and notched two tackles, including a sack and a team-high-tying six quarterback pressures. Dropped Tua Tagovailoa for a five-yard sack in the second quarter.
- Against Houston (12/17), tied for the team lead with four quarterback pressures.
- Against Seattle (12/24), produced four tackles, including a sack, two quarterback pressures and a forced fumble. Came off the edge and dropped Geno Smith for a seven-yard sack while forcing a fumble that was recovered by the signal caller. Teamed with Denico Autry to stuff Kenneth Walker III for a two-yard loss on a rush up the middle in the third stanza.

2022 (17/3, 2/0 - Jacksonville): Played in all 17 games with three starts and compiled 27 tackles, 4.5 sacks, five stops for loss, a fumble recovery and two passes defensed. Saw action as a reserve in both postseason contests and posted two tackles and a pass defensed.

- Against Denver (10/30), registered two tackles, including a sack. Dropped Russell Wilson for a seven-yard sack on third-and-six.
- At Tennessee (12/11), tied a career-high with four tackles to go along with a sack and a fumble recovery. Dropped Ryan Tannehill for a six-yard sack in the third quarter. Recovered a fumble by Derrick Henry early in the final stanza.
- Against Dallas (12/18), posted three tackles and a career-best 1.5 sacks.
 Teamed with Foley Fatukasi to sack Dak Prescott for a three-yard loss in the opening stanza. Dropped Prescott for an eight-yard loss in the third quarter.
- Against Tennessee (1/7), notched three tackles and a career-best nine quarterback pressures.

2021 (17/0, 3/0 - San Francisco): Saw action as a reserve in all 17 games and totaled 22 tackles, a career-best 6.5 sacks and one pass defensed. Played in his first three postseason games and collected two tackles.

- Against L.A. Rams (11/15), registered two tackles and a sack. Sacked Matthew Stafford for an eight-yard loss in the final stanza.
- Against Atlanta (12/19), posted an 11-yard sack of Matt Ryan on thirdand-eight in the second quarter.

• Against Houston (1/2), notched a nine-yard sack of Davis Mills in the fourth quarter.

2020 (14/0 - Las Vegas): Appeared as a reserve in 14 games and registered 15 tackles, two tackles for loss and two passes defensed. Was inactive for two contests.

 Against Kansas City (11/22), notched two tackles, including a stop for loss.

2019 (7/0 - Oakland): Appeared in seven games and recorded a careerhigh two sacks. Placed on injured reserve on Nov. 7 and missed the final eight games of the season. Was inactive for one contest.

- At Houston (10/27), totaled two tackles and one sack. Dropped Deshaun Watson for a 10-yard sack on third-and-11 in the third quarter.
- Against Detroit (11/3), registered a sack by taking down Matthew Stafford for a loss of 13 yards in his final game of the season because of injury.

2018 (16/10 - Oakland): Appeared in all 16 games as rookie with 10 starts at defensive end. Posted 30 tackles, a sack and a blocked extra point on special teams.

- Against L.A. Rams (9/10), totaled three tackles in his NFL debut.
- Against Seattle (10/14), made his first career start and registered his first career sack when he took down Russell Wilson for an eight-yard loss. Also recorded a career-high four tackles.
- Against Kansas City (12/2), collected the team's first blocked kick of the season on Harrison Butker's extra-point attempt in the second quarter.

COLLEGE:

- Played three seasons at Louisiana State (2015-17), appearing in 31 games with 28 starts and posting 130 tackles, 21 sacks and 26.5 tackles for loss.
- Was named Associated Press All-SEC first team in both 2017 and 2016. Earned second-team All-SEC honors from coaches in 2016.
- When he left LSU, his 21 career sacks were tied for third-most in school history with Gabe Northern.
- As a junior (2017), started eight contests and racked up 33 tackles, 5.5 for loss, four sacks and one forced fumble en route to first-team All-SEC honors.
- As a sophomore (2016), named first-team All-SEC after setting the school record with 12 sacks, while also leading the team with 14.5 tackles for loss.

Collected 56 total stops and added three forced fumbles, a fumble recovery and three passes defensed.

- As a freshman (2015), appeared in all 12 games, starting the final nine, totaling 41 tackles, five sacks, a pass defensed and a fumble recovery.
 Earned Freshman All-American honors and was named to the SEC All-Freshman team.
- · Majored in interdisciplinary studies at Louisiana State.

- Attended Hapeville Charter Academy in Atlanta, Ga. and was unanimously rated as a four-star prospect by Rivals, 247Sports, Scout and ESPN.
- Was invited to play in the Under Armour All-American Game and was a Class 2A first-team All-State selection. Was a member of Rivals 250, Scout 300, 247Sports Top 247 and ESPN 300.
- As a senior (2014), tallied 15.5 sacks.
- As a junior (2013), accounted for over 100 tackles and eight sacks.
- As a sophomore (2012), notched 12 sacks.
- Son of Nicole Spencer and Arden Key Sr.
- Follow Key on Instagram at @ardenkey.
- Follow Key on Twitter at @ArdenKeyEl.
- Born Arden Key Jr. on May 3, 1996 in Lithonia, Ga.

ARDEN KEY'S (SAME-BY-GAME
2018 Oakland Raiders Date Opp W/L P/S Tot Solo Asst Sk - Yds QBP TFL Int- Yds -TD PD FF FR- Yds SpT	Nov 15 LAR W p 2 2 0 1.0 8.0 1 1 0 <t< th=""></t<>
Sept 30 Cle W p 1 1 0 0.0 0.0 0 1 0 <	Dec 19 Atl W p 1 1 0 1.0 11.0 3 1 0 0 0 0 0 0 0 0 0 Dec 23 @ Ten L p 1 0 1 0.0 0.0 1 0 0 0 0 0 0 0 0 0 0 0 0
Nov 18 @ Ari W S O O O.0 O.0 O	Jan 16 © Dal W p 1 1 0 0.0 0.0 1 0
Dec 24 Den W p 2 2 0 0.0 0.0 1 1 0 0 0 0 0 0 0 0 0 Dec 30 @ KC L S 1 1 0 0.0 0.0 2 0 0 0 0 0 0 0 0 0 0 Totals 4-12 16/10 30 21 9 1.0 8.0 13 4 0 0 0 0 0 0 0 0 0 0 0 0 0 0 0 0 0 0	2022 Jacksonville Jaguars Date Opp W/L P/S Tot Solo Asst Sk - Yds QBP TFL Int- Yds -TD PD FF FR - Yds SpT Sept 11 @ Was L p 0
Date Opp W/L P/S Tot Solo Asst Sk - Yds QBP TFL Int- Yds -TD PD FF FR - Yds SpT	Oct 2
Oct 20 @ GB L IA Oct 27 @ Hou L p 2 2 0 1.0 10.0 2 1 0 0 0 0 0 0 0 0 Nov 3 Det W p 1 1 0 1.0 13.0 2 1 0 0 0 0 0 0 0 0 Nov 7 LAC Placed on injured reserve on Nov. 7, 2019 Totals 4-4 7/0 4 3 1 2.0 23.0 14 2 0 0 0 0 0 0 0	Nov 13 @ KC L p 2 2 0 0.0 0.0 1 0 0 0 0 0 0 0 0 0 0 0 0 0 0
2020 Las Vegas Raiders Date Opp W/L P/S Tot Solo Asst Sk - Yds QBP TFL Int- Yds -TD PD FF FR- Yds SpT Sept 13 @ Car W p 0 </th <th>Dec 22 @ NYJ W S 1 0 1 0.0 0.0 2 0 0 0 0 0 0 0 0 0 0 0 0 0 0 0</th>	Dec 22 @ NYJ W S 1 0 1 0.0 0.0 2 0 0 0 0 0 0 0 0 0 0 0 0 0 0 0
Sept 27 @ NE L p 0 0 0.0 0.0 1 0 0 0 1 0 0 0 1 0	Jan 14 LAC W p 1 0 1 0.0 0.0 1 0 0 0 0 1 0 0 0 0 0 0 0
Nov 8 @ LAC W IA Nov 15 Den W p 2 2 0 0.0 0.0 2 0 0 0 0 0 0 0 0 0 0 0 Nov 22 KC L p 2 1 1 0.0 0.0 0 1 0 0 0 0 0 0 0 0 0 Nov 29 @ Atl L p 0 0 0 0.0 0.0 4 0 0 0 0 0 0 0 0 0 Dec 6 @ NYJ W p 2 2 0 0.0 0.0 1 0 0 0 0 0 0 0 0 0 Dec 13 Ind L p 1 1 0 0.0 0.0 4 0 0 0 0 0 0 0 0 0 0 Dec 17 LAC L p 1 1 0 0.0 0.0 4 0 0 0 0 0 0 0 0 0 Dec 26 Mia L p 2 1 1 0.0 0.0 0.0 3 0 0 0 0 0 0 0 0 Dec 26 Mia L p 2 1 1 0.0 0.0 3 0 0 0 0 0 0 0 0 0 Jan 3 @ Den W p 2 0 2 0.0 0.0 1 0 0 0 0 0 0 0 0 0 Totals 8-8 14/0 15 10 5 0.0 0.0 28 2 0 0 0 2 0 0 0	Date Opp W/L P/S Tot Solo Asst Sk - Yds QBP TFL Int- Yds - TD PD FF FR - Yds SpT
Date Opp W/L P/S Tot Solo Asst Sk - Yds QBP TFL Int-Yds -TD PD FF FR - Yds SpT	Nov 26 Car W p 2 2 2 0 1.0 8.0 4 0 0 0 0 0 1 0 0 0 0 0 0 0 0 0 0 0 0
Oct 31 @ Chi W p 0 0 0 0.0 0.0 1 0 0 0 0 0 0 0 0 0 0 0 0	3 12 127 20 10 10 310 4010 00 4 0 0 0 1 2 0 0 0

					A	RDE	N KI	EY'S	NFL	. STA	TIS	TICS							
REGUI	LAR SEASON			TAC	KLES						INT	ERCE	PTIOI	NS		FUN	/BLES	S	
Year	Team	GP	GS	Tot	Solo	Asst	Sk	Yds	QBP	TFL	No	Yds	Lg	TD	PD	FF	FR	Yds	SpT
2018	Oakland	16	10	30	21	9	1.0	8.0	13	4	0	0	Ō	0	0	0	0	0	0
2019	Oakland	7	0	4	3	1	2.0	23.0	14	2	0	0	0	0	0	0	0	0	0
2020	Las Vegas	14	0	15	10	5	0.0	0.0	28	2	0	0	0	0	2	0	0	0	0
2021	San Francisc	o 17	0	22	11	11	6.5	51.5	25	5	0	0	0	0	1	0	0	0	0
2022	Jacksonville	17	3	27	16	11	4.5	30.5	38	5	0	0	0	0	2	0	1	0	0
2023	Tennessee	15	7	26	13	13	6.0	43.0	55	4	0	0	0	0	1	2	0	0	0
NFL To	otals	86	20	124	74	50	20.0	156.0	173	22	0	0	0	0	6	2	1	0	0

PLAY	OFFS			TAC	KLES						INT	ERCE	PTIO	NS		FUN	/BLE	S	
Year	Team	GP	GS	Tot	Solo	Asst	Sk	Yds	QBP	TFL	No	Yds	Lg	TD	PD	FF	FR	Yds	SpT
2021	San Francisco	0 3	0	2	1	1	0.0	0.0	3	0	0	0	0	0	0	0	0	0	0
2022	Jacksonville	2	0	2	1	1	0.0	0.0	2	0	0	0	0	0	1	0	0	0	0
NFL T	otals	5	0	4	2	2	0.0	0.0	5	0	0	0	0	0	1	0	0	0	0

Single-Game Highs

Tackles - 4 (Four times, last at New Orleans 9/10/23)

Sacks - 1.5 (Twice, last at New Orleans 9/10/23)

Quarterback Pressures - 11 at New Orleans (9/10/23)

Forced Fumble - 1 vs. Carolina (11/26/23)

Fumble Recovery - 1 at Tennessee 12/11/22)
Passes Defensed - 1 (Six times, last at New Orleans 9/10/23)

Additional Career Statistics


Blocked PAT - 1 (2018)

Playoff Single-Game Highs

Tackles - 1 (Four times, last at Kansas City 1/21/23)

Quarterback Pressures - 1 (Five times, last at Kansas City 1/21/23)

Passes Defensed - 1 vs. L.A. Chargers (1/14/23)



12 MASON KINSEY

WIDE RECEIVER • 5'11" • 200 LBS • COLLEGE: BERRY COLLEGE ACQUIRED: FREE AGENT - 2021 • NFL EXPERIENCE (NFL/TITANS): 1/1

HOMETOWN: DEMOREST, GA.

GAMES PLAYED/GAMES STARTED: 7/0 (PLAYOFFS: 0/0)

PRO: The Titans brought back Mason Kinsey during the 2021 offseason to add depth to the receiving corps and return experience. The 5-foot-11-inch, 200-pounder originally signed with the Titans as a rookie free agent following the 2020 NFL Draft but was waived following training camp. The Demorest, Ga., native has also spent time on the New England Patriots' practice squad. Kinsey appeared in 43 games with 35 starts over four seasons at Berry College (2016-19), and totaled 203 receptions for 3,343 yards and 50 touchdowns, all of which rank first in program history.

CAREER HIGHLIGHTS:

- In 2022, Kinsey appeared as a reserve in two contests and recorded his first career NFL reception.
- In 2021, Kinsey made his NFL debut as a reserve at punt returner.

TITANS TIDBITS:

 At Berry College, Kinsey's career receptions (203), receiving yardage (3,343) and receiving touchdowns (50) all rank first in school history, and his career receiving yardage and touchdowns set Southern Athletic Association records.

CAREER TRANSACTIONS:

- The Demorest, Ga., native originally signed with the Titans as a rookie free agent following the 2020 NFL Draft.
- · Waived by the Titans on Sept. 5, 2020.
- Signed by the New England Patriots to the team's practice squad on Sept. 8, 2020.
- Waived by the Patriots on Oct. 1, 2020.
- Signed by the Patriots to the team's practice squad on Oct. 19, 2020.
- Waived by the Patriots on Nov. 18, 2020.
- Signed by the Titans on Jan. 21, 2021.
- Waived by the Titans on Aug. 31, 2021 and signed to the team's practice squad a day later.
- Activated from the practice squad to the active roster standard elevation on Oct. 23, 2021.
- Waived by the Titans on Aug. 30, 2022 and signed to the team's practice squad a day later.
- Activated from the practice squad to the active roster standard elevation on Oct. 22, 2022.
- Activated from the practice squad to the active roster standard elevation on Dec. 17, 2022.
- Waived by the Titans on Aug. 29, 2023 and signed to the team's practice squad a day later.
- Signed by the Titans to their active roster from the practice squad on Sept. 22, 2023.
- Waived by the Titans on Oct. 2, 2023 and signed to the team's practice squad two days later.
- Signed by the Titans to their active roster from the practice squad on Dec. 16, 2023.

SEASON RECAPS:

2023 (4/0 - Tennessee):

- At Cleveland (9/24), made his season debut as a reserve and returned a punt for 13 yards.
- Against Cincinnati (10/1), returned three punts for 37 yards with a long return of 21 yards. Gave the Titans better field position with a 21-yard punt return to the Titans' 31-yard line in the second quarter.
- Against Houston (12/17), returned four punts for 17 yards.
- Against Seattle (12/24), hauled in one reception for six yards and returned

one punt for 11 yards.

2022 (2/0 - Tennessee): Played as a reserve in two games and caught one pass for three yards. Returned two punts for zero yards. Spent 15 weeks on the Titans' practice squad.

- Against Indianapolis (10/23), made his season debut as a reserve at wide receiver and hauled in his first career reception for three yards.
- At L.A. Chargers (12/18), returned two punts with three fair catches.

2021 (1/0, 0/0 - Tennessee): Saw action as a reserve in one contest. Spent the remaining 16 regular season games and the postseason contest on the team's practice squad. Made his NFL debut against Kansas City (10/24/21).

• Against Kansas City (10/24), saw action in his first NFL contest as a reserve at punt returner and registered a fair catch.

2020 (0/0 - New England): Spent a portion of the season on the Patriots' practice squad.

COLLEGE:

- Appeared in 43 games with 35 starts over four seasons at Berry College (2016-19). Totaled 203 receptions for 3,343 yards and 50 touchdowns, all of which rank first in program history. His career receiving yardage and touchdowns set Southern Athletic Association records. Added 16 kick returns for 406 yards with one score and 17 punt returns for 181 yards.
- As a senior (2019), started all 11 games and caught 65 passes for 1,221 yards and 16 touchdowns. Returned 13 kicks for 375 yards and one touchdown and returned 17 punts for 181 yards. Earned All-SAA first team recognition.
- As a junior (2018), started all 12 games and made 52 catches for 776 yards and 16 touchdowns. Earned All-SAA first-team honors.
- As a sophomore (2017), started all 12 games and totaled 77 receptions for 1,245 yards and 17 touchdowns, all of which were career highs and school records. Averaged 103.8 yards per game. Earned All-SAA first-team recognition and All-Region honors.
- As a freshman (2016), saw action in eight games and caught nine passes for 101 yards and a score.
- Majored in communications at Berry College.

- Attended Habersham Central (Ga.) where he was a two-time All-Region selection and the second all-time leading receiver in school history.
- Son of Janet and Shane Kinsey.
- Follow Kinsey on Instagram at @masonkinsey12 and on Twitter at @masonkinsey87.
- Born Mason Shane Kinsey on Aug. 29, 1998 in Demorest, Ga.

					MAS	ON K	INSE	Y'S	OFF	ENSIV	E	GAN	ΛE-E	BY-G	AME				
2022 Ten	nesse	e Titans			REC	CEIVING				2023 Ten	nesse	e Titans			RE	CEIVING			
Date		Орр.	W/L	P/S	No	Yds	Avg	Lg	TD	Date		Орр.	W/L	P/S	No	Yds	Avg	Lg	TD
Sept 11		NYG	L	PS			_	_		Sept 10	@	NO	L	PS					
Sept 19	@	Buf	L	PS						Sept 17		LAC	W	PS					
Sept 25		LV	W	PS						Sept 24	@	Cle	L	р	0	0	-	0	0
Oct 2	@	Ind	W	PS						Oct 1		Cin	W	р	0	0	-	0	0
Oct 9	@	Was	W	PS						Oct 8	@	Ind	L	PS					
Oct 23		Ind	W	р	1	3	3.0	3	0	Oct 15		Bal	L	PS					
Oct 30	@	Hou	W	PS						Oct 29		Atl	W	PS					
Nov 6	@	KC	L	PS						Nov 2	@	Pit	L	PS					
Nov 13		Den	W	PS						Nov 12	@	TB	L	PS					
Nov 17	@	GB	W	PS						Nov 19	@	Jax	L	PS					
Nov 27		Cin	L	PS						Nov 26		Car	W	PS					
Dec 4	@	Phi	L	PS						Dec 3		Ind	L	PS					
Dec 11		Jax	L	PS						Dec 11	@	Mia	W	PS					
Dec 18	@	LAC	L	р	0	0	-	0	0	Dec 17		Hou	L	р	0	0	-	0	0
Dec 24		Hou	L	PS						Dec 24		Sea	L	р	1	6	6.0	6	0
Dec 29		Dal	L	PS						Dec 31	@	Hou							
Jan 7	@	Jax	L	PS						Jan 6/7		Jax							
Totals			7-10	2/0	1	3	3.0	3	0	Totals			5-10	4/0	1	6	6.0	6	0
										<u>'</u>									

				MAS	ON KI	INSEY	'S NF	L STAT	ISTICS	5				
REGU	LAR SEASON				RECE	EIVING				RUSH	IING			
Year	Team	GP	GS	No	Yds	Avg	Lg	TD	Att	Yds	Avg	Lg	TD	
2020	New England				Pr	actice Sc	luad					_		
2021	Tennessee	1	0	0	0	-	0	0	0	0	-	0	0	
2022 Tennessee 2 0 1 3 3.0 3 0 0 0 - 0														
2023	Tennessee	4	0	1	6	6.0	6	0	0	0	-	0	0	
NFL T	otals	7	0	2	9	4.5	6	0	0	0	-	0	0	
REGU	LAR SEASON		PU	JNT RET	URNS			KIC	KOFF RE	TURNS				
Year	Team	No	FC	Yds	Avg	Lg	TD	No	Yds	Avg	Lg	TD		
2020	New England				Pr	actice Sc	uad							
2021	Tennessee	0	1	0	-	0	0	0	0	-	0	0		
2022	Tennessee	2	3	0	0.0	0	0	0	0	-	0	0		
2023	Tennessee	9	4	78	8.7	21	0	0	0	-	0	0		
NFL T	otals	11	8	78	7.1	21	0	0	0	-	0	0		

Single-Game Highs

Receptions - 1 (Twice, last vs. Seattle 12/24/23)

Receiving Yards - 6 vs. Seattle (12/24/23)

Long Reception - 6 vs. Seattle (12/24/23)

Punt Returns - 4 vs. Houston (12/17/23)

Punt Return Yards - 37 vs. Cincinnati (10/1/23)

Punt Return Long - 21 vs. Cincinnati (10/1/23)

Additional Statistics

Special Teams Fumble Recovery - 1 (2022)



58 HAROLD LANDRY III

OUTSIDE LINEBACKER • 6'2" • 252 LBS • COLLEGE: BOSTON COLLEGE ACQUIRED: 2ND ROUND - 2018 • NFL EXPERIENCE (NFL/TITANS): 6/6

HOMETOWN: SPRING LAKE, N.C.

GAMES PLAYED/GAMES STARTED: 79/61 (PLAYOFFS: 5/5)



Pro Bowl: 2021

PRO: The Titans traded up to select outside linebacker Harold Landry III with the 41st overall pick in the second round of the 2018 NFL Draft. From the start of his rookie season through 2022, Landry's 31 total sacks led the Titans. He participated in 64 consecutive contests before missing the entire 2022 campaign due to injury. Other than Jevon Kearse (38.0), Landry produced the highest sack total (31.0) by a Titans/Oilers player in his first four NFL seasons since individual sacks became an official NFL statistic in 1982. The Boston College product possesses a unique ability to bend the edge as a pass rusher and use his speed, athleticism and long arms to get to the quarterback. The 6-foot-2-inch, 252-pound defender signed a multi-year contract extension during the 2022 offseason and will be a key contributor to the Titans defense for years to come.

CAREER HIGHLIGHTS:

- In 2021, Landry was named to his first career Pro Bowl after ranking 10th in the NFL and leading the team with career-high 12 sacks. He also led the team with 14 tackles for loss and ranked second on the squad with a career-best 49 quarterback pressures.
- In 2021, Landry posted eight consecutive game with at least a half sack, the longest such streak of his career, joining Jevon Kearse (12 consecutive games from 1999 to 2000) as the franchise's only players to accomplish the feat since individual sacks became an official statistic in 1982.
- In 2020, Landry recorded 16 starts for the second consecutive season.
 He led the team with 5.5 sacks, a career-high 32 quarterback pressures and a career-high 10 tackles for loss.
- In 2019, Landry started all 16 games and led the team with a career-high nine sacks. He started all three postseason games in 2019 and tallied a team-best eight quarterback pressures.
- In 2018, made his NFL debut and appeared in 15 games on the season.
 His 4.5 sacks tied for third on the team and his 18 quarterback pressures tied for second.

TITANS TIDBITS:

- Landry could have entered the NFL Draft following his 16.5-sack junior season at Boston College. However, he chose to stay in school and received his degree in communications in December 2017.
- Landry enjoys traveling. One of his favorite getaways is Destin, Fla.
- He and his son, Greyson, share the same June 5 birthday.
- Landry's 26 career sacks at Boston College were exceeded in school history by only Mathias Kiwanuka (37.5 from 2002-05).
- In 2016, he set a Boston College record and led the nation with 16.5 sacks. His seven forced fumbles also ranked first nationally.

CAREER TRANSACTIONS:

 The Spring Lake, N.C., native was selected by the Titans in the second round (41st overall) of the 2018 NFL Draft.

SEASON RECAPS:

2023 (15/9): Ranks second on the team with 9.5 sacks and ranks third on the squad with 43 quarterback pressures. Has led the team in tackles once in 2023 (at TB). Has led or tied for the team lead in sacks six times in 2023 (vs. LAC, vs. BAL, vs. ATL, at TB, at MIA, vs. SEA). Has led or tied for the team lead in quarterback pressures five times in 2023 (at PIT, at JAX, vs. IND, at MIA, vs. HOU). Named AFC Defensive Player of the Week after setting a career-high with three sacks at Miami (12/11/23).

 At New Orleans (9/10), returned to the lineup as a starter at outside linebacker after missing the entire 2022 campaign and notched a tackle and four quarterback pressures.

- Against L.A. Chargers (9/17), collected three tackles, including a sack and three quarterback pressures. Forced the Chargers' to settle for the gametying field goal attempt by dropping Justin Herbert for an eight-yard sack on third-and-three with 20 seconds remaining in regulation.
- At Cleveland (9/24), played as a reserve at outside linebacker and tallied two tackles. Teamed with Azeez Al-Shaair to stop Jerome Ford for no gain on a rush off right guard in the third quarter.
- Against Cincinnati (10/1), started at outside linebacker and posted two tackles with a quarterback pressure. Teamed with Rashad Weaver to stuff Joe Mixon for a two-yard loss on a rush off left end in the second quarter.
- At Indianapolis (10/8), recorded four tackles. Teamed with Azeez Al-Shaair to stuff Zack Moss for no gain on a rush off left tackle in the third quarter.
- In London, against Baltimore (10/15), registered five tackles, including a sack, another stop for loss and a quarterback pressure. Forced the Ravens to settle for a field goal by keeping contain and dropping Lamar Jackson for a four-yard loss on a third-and-one rush in the second quarter. Halted a Ravens' drive by sacking Jackson for a two-yard loss on third-and-nine in the third quarter.
- Against Atlanta (10/29), played as a reserve at outside linebacker and notched five tackles, including a career-high-tying two sacks and five quarterback pressures. Forced the Falcons to settle for a field goal by dropping Desmond Ridder for a three-yard sack on third-and-five in the opening stanza. Sacked Taylor Heinicke for an eight-yard loss midway through the fourth quarter.
- At Pittsburgh (11/2), saw action as a reserve at outside linebacker and tallied a tackle with a team-best two quarterback pressures.
- At Tampa Bay (11/12), started at outside linebacker and led the team with a career-best nine tackles, including a sack and three quarterback pressures. Ended a Buccaneers' drive by sacking Baker Mayfield for a seven-yard loss on third-and-11 in the final stanza.
- At Jacksonville (11/19), recorded six tackles and tied for the team lead with three quarterback pressures. Stopped Travis Etienne for no gain on a short pass in the second quarter. Combined with Arden Key to stuff D'Ernest Johnson for no gain on a rush off left end in the third quarter. Combined with Rashad Weaver to stonewall Tank Bigsby for no gain on a rush off left guard late in the final stanza. Brought down Bigsby for no gain on a rush off right guard late in the fourth quarter.
- Against Carolina (11/26), posted three tackles with a quarterback pressure. Combined with Azeez Al-Shaair to stuff Miles Sanders for no gain on a rush off right guard in the second stanza.
- Against Indianapolis (12/3), registered eight tackles, including a half sack and a team-high eight quarterback pressures. Forced the Colts to settle for a field goal by combining with Arden Key to sack Gardner Minshew II for a nine-yard loss on third-and-one in the fourth quarter.
- At Miami (12/11), named AFC Defensive Player of the Week after notching five tackles, including a career-best three sacks and a team-high-tying six quarterback pressures. Notched the team's first three-sack performance in the regular season since Jeffery Simmons (three) in 2021. Forced the Dolphins to settle for a field goal with a 10-yard sack of Tua Tagovailoa on third-and-three early in the fourth quarter. Made the Dolphins punt by dropping Tagovailoa for a nine-yard sack on third-and-six in the fourth quarter. Sealed the victory with a three-yard sack of Tagovailoa on fourth-and-two with less than 30 seconds remaining in the contest.
- Against Houston (12/17), tallied six tackles and tied for the team lead with four quarterback pressures. Stuffed Devin Singletary for no gain on a rush off left guard late in the first quarter. Stonewalled Steven Sims for no gain on a short pass in the second stanza. Forced the Texans to settle for a field goal by stopping Singletary for no gain on a third-and-one rush up the

middle late in the second quarter. Forced an intentional grounding penalty with his pass rush in the second quarter.

 Against Seattle (12/24), produced four tackles, including a sack, another stop for loss and two quarterback pressures. Stuffed Kenneth Walker III for a two-yard loss on a rush up the middle in the second stanza. Dropped Geno Smith for a six-yard sack late in the fourth quarter.

2022 (0/0): Placed on injured reserve on Sept. 2 after suffering an injury in the preseason and missed the entire season.

2021 (17/17, 1/1): Named to his first career Pro Bowl. Started all 17 games at outside linebacker and ranked 10th in the NFL and led the team with career-high 12 sacks. Led the team with 14 tackles for loss. Ranked second on the squad with a career-best 49 quarterback pressures and tied for second on the club with 75 tackles. Added a forced fumble. Started the postseason contest and registered six tackles, including 1.5 sacks, five quarterback pressures and a stop for loss. Led the team in tackles twice (at SEA, at NYJ). Led or tied for the team lead in sacks seven times (vs. ARI, at NYJ, at JAX, vs. BUF, at IND, vs. JAX, vs. MIA). Led or tied for the team lead in quarterback pressures five times (vs. ARI, vs. IND, at NYJ, vs. MIA, vs. CIN).

- Against Arizona (9/12), started at outside linebacker and collected three tackles, including a sack and team-best five quarterback pressures. Chased down Kyler Murray for a two-yard sack in the first quarter.
- At Seattle (9/19), started at outside linebacker and led the team with seven tackles to go along with a quarterback pressure.
- Against Indianapolis (9/26), started at outside linebacker in his 50th career game and tallied four tackles, including a half sack and a careerhigh and team-best 12 quarterback pressures. Combined with Ola Adeniyi to sack Carson Wentz for a 10-yard loss on third-and-10 late in the third quarter.
- At N.Y. Jets (10/3), started at outside linebacker and led the team with seven tackles, including a sack, a team-best five quarterback pressures and two more tackles for loss. Stuffed Michael Carter for a four-yard loss on a short pass in the first quarter. Shot through the line and stonewalled Carter for a two-yard loss on a rush off right guard in the second quarter. Halted a Jets' drive by sacking Zach Wilson for an eight-yard loss on third-and-six late in the second quarter.
- At Jacksonville (10/10), started at outside linebacker and compiled seven tackles, including a team-high two sacks with three quarterback pressures.
 Stuffed James Robinson for no gain on a third-and-goal rush from the oneyard line in the second quarter. Dropped Trevor Lawrence for a four-yard sack just before halftime. Ended a Jaguars' drive by sacking Lawrence for a 13-yard loss on third-and-one in the third quarter.
- Against Buffalo (10/18), tied career-highs with eight tackles and two sacks, to go along with another stop for loss and two quarterback pressures. Became Tennessee's first player since Kyle Vanden Bosch in 2005 with two or more sacks in consecutive games. Halted a Bills' drive by sacking Josh Allen for an eight-yard loss on third-and-10 in the first quarter. Dropped Allen for a three-yard sack in the second stanza. Teamed with Naquan Jones to stuff Josh Allen for no gain on a rush up the middle in the third quarter.
- Against Kansas City (10/24), started at outside linebacker and collected a sack for the fourth straight contest. Registered three quarterback pressures. Dropped Patrick Mahomes for an eight-yard sack in the fourth quarter. With 7.5 sacks, he tied William Fuller (1991) and Kyle Vanden Bosch (2005) for most sacks by a Titans player through a season's first seven games since individual sacks became an official statistic in 1982.
- At Indianapolis (10/31), started at outside linebacker and posted five tackles, including a sack in his fifth consecutive contest. Added four quarterback pressures and a forced fumble. Ended a Colts' drive by sacking Carson Wentz for a seven-yard loss on third-and-six in the second quarter. His 8.5 sacks in 2021 are the most by a Titans/Oiler player In the first eight games of a season since individual sacks became an official statistic in 1982. Tracked down a scrambling Carson Wentz and forced a fumble that was recovered by the Colts late in the second quarter.
- At L.A. Rams (11/7), tallied five tackles, including a half sack and four quarterback pressures. Teamed with Denico Autry to sack Matthew Stafford for a six-yard loss on third-and-six late in the third quarter.
- Against New Orleans (11/14), collected five tackles, including a sack and a quarterback pressure. Sacked Trevor Siemian for a three-yard loss late in the second quarter. Registered his eighth consecutive game with at least a half sack, which extended the longest such streak of his career, joining Jevon Kearse (12 consecutive games from 1999 to 2000) as the franchise's only players to accomplish the feat since individual sacks became an

official statistic in 1982.

- Against Jacksonville (12/12), posted three tackles, including a sack and two quarterback pressures in the shutout victory. Halted the Jaguars' opening drive by dropping Trevor Lawrence for an eight-yard sack on thirdand-11 in the first quarter. With 11 sacks in 2021, became the first Titans player with 11 sacks in a season since Jason Babin had 12.5 sacks in his 2010 Pro Bowl campaign.
- Against Miami (1/2), notched three tackles, a sack and tied for the team lead with two quarterback pressures. Combined with Zach Cunningham to stuff Phillip Lindsay for no gain on a rush up the middle in the first stanza. Forced a long field goal attempt that was no good by dropping Tua Tagovailoa for an eight-yard sack in the third quarter.
- Against Cincinnati (1/22), started at outside linebacker and posted six tackles, including 1.5 sacks and a team-high-tying five quarterback pressures. With 4.5 career postseason sacks in five games, he became the organization's first player with at least four career postseason sacks since individual sacks became an official statistic in 1982. Sacked Joe Burrow for an eight-yard loss in the first quarter. Teamed with Kyle Peko to sack Burrow for a seven-yard loss in the fourth quarter.

2020 (16/16, 1/1): Started all 16 games at outside linebacker and led the team with 5.5 sacks, 32 quarterback pressures and 10 tackles for loss. Notched 69 tackles, an interception and five passes defensed. Started the postseason contest at outside linebacker and led the team with 10 tackles, including a team-high two sacks and four quarterback pressures. Led or tied for the team lead in sacks six times in 2020 (vs. BUF, vs. CHI, at BAL, at IND, at HOU, vs. BAL). Led or tied for the team lead in quarterback pressures 11 times in 2020 (at DEN, vs. JAX, vs. BUF, vs. CHI, at BAL, at IND, vs. CLE, at JAX, vs. DET, at HOU, vs. BAL). Led the team in tackles once in 2020 (vs. BAL). Tied for the team lead in passes defensed twice in 2020 (vs. JAX, at CIN).

- At Denver (9/14), started at outside linebacker and collected four tackles, including a stop for loss and a team-best three quarterback pressures.
 Stopped Jerry Jeudy for a two-yard loss on a short pass in the fourth quarter.
- Against Jacksonville (9/20), started at outside linebacker and posted five tackles, an interception, three quarterback pressures and two passes defensed. Came off the edge and deflected a pass intended for Collin Johnson in the second quarter. Sealed the victory by intercepting a Gardner Minshew II pass that was deflected by Jeffrey Simmons with 47 seconds remaining in the game.
- Against Buffalo (10/13), started at outside linebacker and tallied three tackles, including a sack. Dipped through the middle and dropped Josh Allen for a 10-yard sack in the second quarter.
- Against Houston (10/18), started at outside linebacker and produced six tackles, including a half sack, a stop for loss and two quarterback pressures. Combined with DaQuan Jones to drop Deshaun Watson for a three-yard sack early in the first quarter. Shot through the line and dropped Duke Johnson for a two-yard loss on a rush up the middle early in the second quarter.
- Against Chicago (11/8), started at outside linebacker and tallied four tackles, including a sack, a team-best four quarterback pressures and a pass defensed. Sacked Nick Foles for a nine-yard loss in the third quarter. Drew an intentional grounding call with a pass rush on Foles in the third quarter. Broke up a third-and-four pass intended for Darnell Mooney in the final quarter.
- Against Indianapolis (11/12), started at outside linebacker and collected five tackles, including a stop for loss. Stuffed Jonathan Taylor for no gain on a rush up the middle in the first stanza. Dropped Jordan Wilkins for a two-yard loss on a rush off right tackle in the fourth quarter.
- At Baltimore (11/22), started at outside linebacker and totaled seven tackles, including a sack and a quarterback pressure. Combined with Rashaan Evans to stuff Lamar Jackson for no gain on a rush early in the fourth quarter. Dropped Jackson for a nine-yard sack on the second play from scrimmage in overtime to help force a three-and-out, which preceded the Titans' game-winning drive.
- At Indianapolis (11/29), started at outside linebacker and recorded a sack and two quarterback pressures. Dropped Jacoby Brissett for a nine-yard sack late in the fourth quarter.
- At Green Bay (12/27), started at outside linebacker and tied a career-high with eight tackles, including a stop for loss. Stuffed Aaron Jones for a oneyard loss on a rush off right end in the third quarter.
- At Houston (1/3), started at outside linebacker and notched four tackles, including a sack and a team-best five quarterback pressures in the Titans' division-clinching victory. Forced the Texans to settle for a field goal by

dropping Deshaun Watson for a seven-yard sack on third-and-10 in the rush off left tackle in the second stanza. second quarter.

• Against Baltimore (1/10), started at outside linebacker and led the team with 10 tackles, including a team-high two sacks and four quarterback pressures. His two sacks tied the franchise postseason record, as he became the fourth player in team annals to achieve the feat. Teamed with David Long Jr. to stop J.K. Dobbins for no gain on a rush off left tackle early in the second quarter. Sacked Lamar Jackson during the Ravens final drive of the first half. Dropped Jackson for a two-yard loss on a thirdand-three rush up the middle in the third quarter. Sacked Jackson for no gain in the final stanza.

2019 (16/16, 3/3): Started all 16 games at outside linebacker and led the team with a career-high nine sacks. Ranked second on the squad with a career-best 28 guarterback pressures. Also notched a career-high 81 tackles, four stops for loss, an interception, a forced fumble and two fumble recoveries. Started all three postseason contests and recorded eight tackles, a sack, a team-best eight quarterback pressures, a stop for loss and a pass defensed. Led or tied for the team lead in sacks eight times in 2019 (vs. IND, at ATL, vs. BUF, vs. TB, at CAR, vs. KC, vs. JAX, at IND). Led or tied for the team lead in quarterback pressures nine times in 2019 (vs. LAC, at CAR, vs. KC, vs. JAX, at IND, vs. HOU, at NE, at BAL, at KC). · Against Indianapolis (9/15), started at outside linebacker and tallied six tackles, including a sack, a tackle for loss and a fumble recovery.

- Recovered a Jacoby Brissett fumble midway through the third quarter. Dropped Marlon Mack for no gain on a rush off left end in the final quarter. Ended a Colts' drive by sacking Brissett on third-and-five in the fourth quarter. Stonewalled Mack for a three-yard loss on a rush off left quard in
- At Atlanta (9/29), started at outside linebacker and registered five tackles, including a team-best and career-high two sacks. Sacked Matt Ryan for a six-yard loss in the third quarter. Ended a Falcons' drive by dropping Ryan for a nine-yard sack on fourth-and-one in the third stanza.
- Against Buffalo (10/6), started at outside linebacker and notched seven tackles, including a sack, a stop for loss and a quarterback pressure. Ended a Bills' drive by coming off the edge and sacking Josh Allen for a sixyard loss on third-and-four early in the third quarter. Teamed with Reggie Gilbert to stuff Frank Gore for a one-yard loss on a rush off left end late in the fourth quarter.
- Against L.A. Chargers (10/20), started at outside linebacker and posted three tackles, while tying for the team lead with four quarterback pressures. Teamed with Jeffery Simmons to stonewall Melvin Gordon for a one-yard loss on a rush off right tackle in the opening quarter.
- Against Tampa Bay (10/27), started at outside linebacker and tallied five tackles, including a sack, a forced fumble and a fumble recovery. Combined with Kevin Byard to stuff Ronald Jones for a two-yard loss on a rush up the middle in the first quarter. Came off the edge and sacked Jameis Winston while forcing a fumble that he recovered at the Buccaneers' 36-yard line in the final stanza.
- At Carolina (11/3), started at outside linebacker and produced seven tackles, a sack, an interception, two quarterback pressures and a stop for loss. Collected his first career interception by picking off a Kyle Allen pass that was initially tipped by Kenny Vaccaro on third-and-nine in the opening stanza. Dropped Kyle Allen for an eight-yard sack early in the second quarter. Stonewalled Kyle Allen for a two-yard loss on a bootleg run late in the game.
- Against Kansas City (11/10), started at outside linebacker and registered three tackles, including a sack and a team-high three quarterback pressures. Registered a sack in his third consecutive game. Came off the edge and sacked Patrick Mahomes for an eight-yard loss late in the second quarter.
- Against Jacksonville (11/24), started at outside linebacker and notched eight tackles, including a sack and a team-high three quarterback pressures. Knocked the Jaguars out of field goal range by dropping Nick Foles for an eight-yard sack on third-and-15 in the opening stanza. Recorded his fourth consecutive game with at least one sack.
- At Indianapolis (12/1), started at outside linebacker and posted seven tackles, a sack and a team-best four quarterback pressures. Combined with Austin Johnson to stuff Jonathan Williams for a two-yard loss on a rush off right end late in the first quarter. Dropped Jacoby Brissett for a two-yard sack early in the third quarter. Extended his streak of consecutive games with a sack to five. Stonewalled Jordan Wilkins for no gain on a rush off left end late in the third quarter.
- At Oakland (12/8), started at outside linebacker and amassed five tackles and two quarterback pressures. Dropped Jalen Richard for no gain on a

- At Houston (12/29), started at outside linebacker and recorded three tackles and two quarterback pressures. Teamed with Kenny Vaccaro to stuff Taiwan Jones for no gain on a rush off right end in the third guarter.
- At New England (1/4), started at outside linebacker in his postseason debut and posted a tackle, a pass defensed and a team-high three quarterback pressures. Halted a Patriots' drive by stuffing Elandon Roberts for no gain on a third-and-one rush in the second stanza. Broke up a pass intended for Mohamed Sanu Jr. late in the third quarter.
- At Baltimore (1/11), started at outside linebacker and recorded five tackles, including a sack, a stop for loss and three quarterback pressures. Ended a Ravens' drive by stuffing Lamar Jackson for no gain on a fourthand-one quarterback sneak in the third quarter. Sacked Lamar Jackson for a one-yard loss on a scramble play late in the fourth quarter.

2018 (15/3): Played in 15 games (inactive at Miami 9/9) with three starts at outside linebacker as a rookie. Tied for third on the team with 4.5 sacks and tied for second on the squad with 18 quarterback pressures. Collected 46 tackles, two stops for loss, two passes defensed and a forced fumble. Notched four special teams tackles on coverage units. Was inactive for the regular season opener. Led or tied for the team lead in sacks four times (vs. PHI, at DAL, vs. WAS, vs. IND). Led or tied for the team lead in quarterback pressures three times (at IND, at NYG, vs. IND). Tied for the team lead in special teams tackles once (at BUF). Saw action in his first career NFL game against Houston (9/16/18). Registered his first career sack against Philadelphia (9/30/18). Made his first career start at N.Y. Giants (12/16/18).

- Against Houston (9/16), made his NFL debut as a reserve at outside linebacker and tallied a tackle and two quarterback pressures.
- At Jacksonville (9/23), played as a reserve at outside linebacker and posted three tackles and a quarterback pressure. Halted a Jaguars' drive by stonewalling T.J. Yeldon for no gain on a short pass on third-and-10 late in the second quarter.
- Against Philadelphia (9/30), played as a reserve at outside linebacker and notched four tackles, including a sack, a stop for loss, a forced fumble and a quarterback pressure. Dropped Jay Ajayi for a two-yard loss on a short pass in the first quarter. Came off the edge and strip-sacked Carson Wentz and the fumble was recovered by Derrick Morgan at the Eagles' 35-yard line early in the fourth quarter.
- At Dallas (11/5), played as a reserve at outside linebacker and posted four tackles, including a sack, a stop for loss and a quarterback pressure. Stuffed Ezekiel Elliott for a two-yard loss on a rush off left tackle in the first stanza. Halted a Cowboys' drive by dropping Dak Prescott for an eightyard sack in the fourth quarter.
- At Houston (11/26), saw action as a reserve at outside linebacker and recorded a career-best six tackles, including a half sack. Teamed with Bennie Logan to drop Alfred Blue for a two-yard loss on a rush off right tackle late in the third quarter. Ended a Texans' drive by combining with Brian Orakpo to sack Deshaun Watson for an eight-yard loss on third-andthree late in the third quarter.
- Against N.Y. Jets (12/2), played as a reserve at outside linebacker and tied a career-high with six tackles.
- At N.Y. Giants (12/16), made his first career NFL start at outside linebacker and posted two tackles and a team-best nine quarterback pressures in the Titans' first shutout win since 2000. Stuffed Saquon Barkley for no gain on a rush up the middle in the second quarter.
- Against Washington (12/22), started at outside linebacker and totaled five tackles, including a sack. Came off the edge and dropped Josh Johnson for a 10-yard sack on third-and-nine in the fourth quarter.
- Against Indianapolis (12/30), started at outside linebacker and registered four tackles, including a sack and a quarterback pressure. Halted a Colts' drive by coming off the edge and dropping Andrew Luck for a seven-yard sack on third-and-three early in the fourth quarter.

COLLEGE:

- In 46 career games playing defensive end for Boston College, he totaled 160 tackles, 26 sacks, 47.5 tackles for loss, seven passes defensed, 10 forced fumbles, one fumble recovery and one interception. His sack total and tackles for loss total ranked second in Eagles history.
- · As a senior (2017), played and started eight games before a seasonending ankle injury ended his year. Finished second on the team with five sacks and totaled 38 tackles, 8.5 tackles for loss and two passes defensed. Named third-team All-ACC and SBNation honorable mention All-American.
- As a junior (2016), played in all 13 games and recorded 12 starts. Set

the school's single-season record with 16.5 sacks, which led the nation. Recorded seven forced fumbles, which also led the country, while his 22 tackles for loss ranked fifth nationally and ranked second all-time for the Eagles. His numerous honors included Walter Camp second-team All-America, AP second-team All-America, Phil Steele fourth-team All-America, second-team All-ACC (Atlantic Coast Sports Media Association and head coaches), AP and Phil Steele first-team All-ACC, the Division I Gold Helmet of the Year and the George "Bulger" Lowe awards.

- As a sophomore (2015), appeared in all 12 games with 11 starts, including the final nine games of the season. Recorded 60 tackles, 15.5 tackles for a loss, 4.5 sacks, three forced fumbles and one fumble recovery. Earned honorable mention All-ACC honors from the league's coaches. He was a member of a defense that was ranked first nationally in total defense (254.3 yards per game). In the ACC, tied for fourth in forced fumbles and tied for eighth in tackles for loss.
- As a freshman (2014), appeared in all 13 games and recorded 11 tackles and 1.5 tackles for a loss.
- Graduated from Boston College with a degree in communications in December 2017.

- He and his wife, Danielle, have two sons, Greyson and Ollie.
- At Pine Forest (Fayetteville, N.C.) High School, earned Semper Fi All-America honors as a senior in 2013. Also garnered Associated Press All-State and first-team All-Conference honors in 2013. Ranked seventh among all high school players in North Carolina by Rivals.com. Named the 2013 Mid-South Defensive Player of the Year. Finished the 2013 campaign with 96 tackles (78 solo), 15 tackles for a loss and 17 sacks.

- Tallied second-team All-Conference honors in 2012.
- List of favorites: (TV show) "Suits"; (movie) "Transformers"; (musicians) 21 Savage and Drake; (song on his pregame playlist) "Dreams and Nightmares" by Meek Mill; (meal) Honeycomb cereal; (dessert) vanilla ice cream; and (throwback jersey) Dwyane Wade's Marquette jersey.
- He is the son of Doreen and Harold Landry.
- Follow Landry on Twitter and Instagram at @haroldlandry.
- Born Harold Antonio Landry III on June 5, 1996 in Spring Lake, N.C.

HAROLD LANDRY I	II'S GAME-BY-GAME
2018 Tennessee Titans	2021 Tennessee Titans
Date Opp W/L P/S Tot Solo Asst Sk - Yds QBP TFL Int- Yds - TD PD FF FR - Yds SpT Sept 16 Hou W p 1 0 1 0.0 0.0 2 0 <td< td=""><td> Date Opp W/L P/S Tot Solo Asst Sk - Yds QBP TFL Int- Yds -TD PD FF FR - Yds SpT </td></td<>	Date Opp W/L P/S Tot Solo Asst Sk - Yds QBP TFL Int- Yds -TD PD FF FR - Yds SpT
Dec 22 Was W S 5 3 2 1.0 10.0 <	Dec 23 SF
Sept 15 Ind	Date Opp W/L P/S Tot Solo Asst Sk - Yds QBP TFL Int- Yds -TD PD FF FR - Yds SpT
Date Opp W/L P/S Tot Solo Asst Sk - Yds QBP TFL Int-Yds -TD PD FF FR - Yds SpT	

				H/	ARO	LD L	.ANI	DRY	III'S	NFL	. ST	ATIS	TIC	S					
REGU	LAR SEASON	l		TAC	KLES						INT	ERCE	PTIO	NS		FUN	/BLES	S	
Year	Team	GP	GS	Tot	Solo	Asst	Sk	Yds	QBP	TFL	No	Yds	Lg	TD	PD	FF	FR	Yds	SpT
2018	Tennessee	15	3	46	26	20	4.5	34.0	18	2	0	0	0	0	2	1	0	0	4
2019	Tennessee	16	16	81	56	25	9.0	53.0	28	4	1	0	0	0	1	1	2	0	0
2020	Tennessee	16	16	69	46	23	5.5	45.5	32	10	1	0	0	0	5	0	0	0	0
2021	Tennessee	17	17	75	52	23	12.0	80.0	49	14	0	0	0	0	0	1	0	0	0
2022	Tennessee	0	0	0	0	0	0.0	0.0	0	0	0	0	0	0	0	0	0	0	0
2023	Tennessee	15	9	64	42	22	9.5	60.5	43	11	0	0	0	0	0	0	0	0	0
NFL T	otals	79	61	335	222	113	40.5	273.0	170	41	2	0	0	0	8	3	2	0	4

PLAY	OFFS			TAC	KLES						INT	ERCE	PTIO	NS		FUN	/IBLE	S	
Year	Team	GP	GS	Tot	Solo	Asst	Sk	Yds	QBP	TFL	No	Yds	Lg	TD	PD	FF	FR	Yds	SpT
2019	Tennessee	3	3	8	6	2	1.0	1.0	8	1	0	0	0	0	1	0	0	0	0
2020	Tennessee	1	1	10	8	2	2.0	0.0	4	1	0	0	0	0	0	0	0	0	0
2021	Tennessee	1	1	6	3	3	1.5	11.5	5	1	0	0	0	0	0	0	0	0	0
NFL T	otals	5	5	24	17	7	4.5	12.5	17	3	0	0	0	0	1	0	0	0	0

Single-Game Highs

Tackles - 9 at Tampa Bay (11/12/23)

Sacks - 3 at Miami (12/11/23)

Quarterback Pressures - 12 vs. Indianapolis (9/26/21)

Interceptions - 1 (Twice, last vs. Jacksonville 9/20/20)

Forced Fumbles - 1 (Three times, last at Indianapolis 10/31/21)

Fumble Recovery - 1 (Twice, last vs. Tampa Bay 10/27/19)

Passes Defensed - 2 vs. Jacksonville (9/20/20)

Playoff Single-Game Highs

Tackles - 10 vs. Baltimore (1/10/21) Sacks - 2 vs. Baltimore (1/10/21)

Quarterback Pressures - 5 vs. Cincinnati (1/22/22)

Passes Defensed - 1 at New England (1/4/20)



62 COREY LEVIN

CENTER/GUARD • 6'4" • 307 LBS • COLLEGE: CHATTANOOGA ACQUIRED: FREE AGENT - 2021 • NFL EXPERIENCE (NFL/TITANS): 5/5

HOMETOWN: DACULA, GA.

GAMES PLAYED/GAMES STARTED: 59/4 (PLAYOFFS: 1/0)

PRO: The Titans originally selected Corey Levin in the sixth round (217th overall) of the 2017 NFL Draft. He re-joined the Titans in 2021 after being claimed off waivers from the N.Y. Jets. The 6-foot-4-inch, 307-pounder has the versatility to play along the offensive line at both guard and center. A native of Dacula, Ga., Levin has also spent time with the Denver Broncos, Chicago Bears and New England Patriots.

CAREER HIGHLIGHTS:

• In 2022, Levin appeared in all 17 games for the first time in his career and started the final three contests at center.

TITANS TIDBITS:

- Levin is the first member of his immediate family to graduate from college.
- A multi-sport athlete in high school, Levin also competed in baseball as a pitcher and third baseman.
- A four-year starter at Chattanooga, Levin first began playing football at age five.

CAREER TRANSACTIONS:

- The Dacula, Ga., native was selected by the Titans in the sixth round (217th overall) of the 2017 NFL Draft.
- Waived by the Titans on Aug. 31, 2019.
- Claimed off waivers by the Denver Broncos on Sept. 1, 2019.
- Waived by the Broncos on Sept. 14, 2019 and signed to the team's practice squad three days later.
- Signed by the Chicago Bears to their active roster from the Broncos' practice squad on Nov. 30, 2019.
- Released by the Bears on Sept. 9, 2020.
- Signed by the New England Patriots to their practice squad on Sept. 9, 2020.
- Released by the Patriots from their practice squad on Sept. 11, 2020.
- Signed by the N.Y. Jets as a free agent on April 8, 2021.
- Released by the Jets on Aug. 30, 2021.
- · Claimed off waivers by the Titans on Sept. 1, 2021.
- Released by the Titans on Sept. 6, 2021 and signed to the team's practice squad two days later.
- Signed by the Titans to their active roster from the practice squad on Oct. 8, 2021.

SEASON RECAPS:

2023 (14/0 - Tennessee):

- At New Orleans (9/10), dressed but did not see action.
- Against L.A. Chargers (9/17), made his season debut as a reserve on special teams.
- At Cleveland (9/24), saw limited action as a reserve on special teams.
- Against Cincinnati (10/1), played as a reserve on special teams.
- At Indianapolis (10/8), saw limited action as a reserve on special teams.
- In London, against Baltimore (10/15), played as a reserve on special teams in his 50th career regular season game.
- Against Atlanta (10/29), played as a reserve on special teams.
- At Pittsburgh (11/2), saw limited action as a reserve at left guard after Peter Skoronski left the game with an injury in the second guarter.
- At Tampa Bay (11/12), played as a reserve on special teams.
- At Jacksonville (11/19), saw action as a reserve on special teams.
- Against Carolina (11/26), played as a reserve on special teams.
- Against Indianapolis (12/3), saw action as a reserve on special teams.
- At Miami (12/11), played as a reserve on special teams.
- Against Houston (12/17), saw action as a reserve on special teams.

• Against Seattle (12/24), played as a reserve on special teams and registered a fair catch on kickoff return.

2022 (17/3 - Tennessee): Saw action in all 17 games while starting the final three contests at center.

- At Buffalo (9/19), saw significant action as a reserve at center in the second half.
- At L.A. Chargers (12/18), saw action as a reserve at right guard after Nate Davis left the game with an injury.
- Against Houston (12/24), started at center for the first time in his career and blocked for Derrick Henry to rush for 126 yards on 23 carries with a touchdown.
- Against Dallas (12/29), started at center.
- At Jacksonville (1/7), started at center and helped open holes for Derrick Henry to amass 109 rushing yards.

2021 (12/0, 1/0 - Tennessee): Saw action as a reserve in 12 games. Spent the first four weeks of the season on the team's practice squad. Dressed but did not play in one game. Played as a reserve in the postseason contest.

- At Jacksonville (10/10), entered the game at left guard in the third quarter after Rodger Saffold left the contest with an injury.
- Against Houston (11/21), saw limited action as a reserve on special teams and one snap as an extra tight end.
- At New England (11/28), played as a reserve at center for the final series.
- Against Cincinnati (1/22), made his postseason debut as a reserve on special teams.

2020 (0/0 - New England): Spent two days on the Patriots' practice squad.

2019 (0/0 - Denver; 0/0 - Chicago): Was inactive for the regular season opener with the Broncos and then spent the next 10 weeks on the team's practice squad. Signed by the Bears to their active roster from the Broncos' practice squad. Was inactive for three contests and did not play in the regular season finale for the Bears.

2018 (16/1 - Tennessee): Played in all 16 games with a start at left guard. Saw action in his first career NFL game at Miami (9/9/18). Made his first career NFL start at L.A. Chargers in London (10/21/18).

- At Miami (9/9), made his NFL debut as a reserve on special teams.
- At Jacksonville (9/23), saw action as a reserve for two snaps at left guard when Quinton Spain left the game briefly.
- Against Baltimore (10/14), entered the game as a reserve at left guard after Quinton Spain left the contest in the third guarter with an injury.
- At Los Angeles Chargers in London (10/21), made his first career NFL start at left guard and helped block for Titans' ball carriers to gain 164 yards on the ground.
- Against N.Y. Jets (12/2), entered the game at the start of the third quarter at center.
- Against Jacksonville (12/6), played limited snaps as a reserve at center.
- Against Washington (12/22), played limited snaps as an extra offensive lineman and on special teams.
- Against Indianapolis (12/30), entered the game late in the fourth quarter at left guard after Quinton Spain left the contest with an injury.

2017 (0/0, 0/0 - Tennessee): Did not play in two games and was inactive for 14 contests. Was inactive for both postseason games.

- Against Baltimore (11/5), suited up but did not play.
- Against Cincinnati (11/12), did not play.

COLLEGE:

- In four seasons at Chattanooga (2013-16), Levin appeared in 52 career games with 51 starts, 45 of which were consecutive. A three-year starter on the offensive line, Levin proved his versatility making starts at left guard and at both left and right tackle. Three of Chattanooga's top five rushing totals in school history came with Levin starting on the offensive line, and he is one of only five three-time All-Americans in school history.
- As a senior (2016), started all 13 games with 12 coming at left guard and one at right tackle. Named first-team All-American by the American Football Coaches Association and earned second-team All-American honors from the Associated Press. Also named first team All-SoCon by the league's coaches and media for the second consecutive year.
- As a junior (2015), started all 13 games with seven starts at left tackle and six at left guard. Named first-team All-American by the AFCA and secondteam All-American by the Associated Press. Earned the Jacobs Blocking Award for the second consecutive year and became the first player in Chattanooga history to win that honor twice.
- As a sophomore (2014), started all 14 games with three starts at left tackle and 11 at left guard. Earned the Jacobs Blocking Award given to the top offensive lineman in the Southern Conference and was the first Moc to win the award since 1983. Named first-team All-SoCon by the league's coaches and media and earned third-team All-American honors by Sports Network.
- As a redshirt freshman (2013), appeared in all 12 games with 11 starts at left tackle. Named to the Southern Conference All-Freshman Team as well as the College Sports Journal FCS National All-Freshman Second Team.
- As a freshman (2012), redshirted.
- Graduated from Chattanooga in December 2016 with a degree in exercise science.

PERSONAL:

- Attended Dacula (Ga.) High School where he was named team captain and made the Gwinnett County All-Star team.
- · Son of Grant and Linda Levin.
- · Has three older sisters, Jennifer, Heather and Tiffany.
- · His late father, Grant, played golf at Florida International.
- List of favorites: (TV shows) "Shameless" and "True Detective: Season 1"; (movie) "Varsity Blues"; (musician) Travis Scott; (athlete as a child) Ed Reed; and (food) pizza.
- Follow Levin on Twitter and Instagram at @Coreylevin62.
- Born Corey Michael Levin on Aug. 12, 1994 in Dacula, Ga.

COREY LEVIN'S NFL STATISTICS

REGU	LAR SEASON		
Year	Team	GP	GS
2017	Tennessee	0	0
2018	Tennessee	16	1
2019	DEN/CHI	0	0
2020	New England	Prac	Squad
2021	Tennessee	12	0
2022	Tennessee	17	3
2023	Tennessee	14	0
NFI T	otals	59	4

PLAYOFFS


Year	Team	GP	GS	
2017	Tennessee	0	0	
2021	Tennessee	1	0	
NFL T	otals	1	0	

Starts Breakdown:

2018 - LG 1; 2022 - C 3

Additional Career Statistics

Misc. Tackles - 1 (2018), 1 (2022)



H WILL LEVIS

QUARTERBACK • 6'4" • 229 LBS • COLLEGE: KENTUCKY

ACQUIRED: 2ND ROUND - 2023

NFL EXPERIENCE (NFL/TITANS): ROOKIE • HOMETOWN: MADISON, CONN

GAMES PLAYED/GAMES STARTED: 8/8 (PLAYOFFS: 0/0)

PRO: The Titans selected Will Levis in the second round (33rd overall) of the 2023 NFL Draft. The 6-foot-4-inch, 229-pounder is a strong-armed signal caller that displays leadership under center, accuracy from the pocket and grit as a runner. A native of Madison, Conn., he spent two seasons at Kentucky, after transferring from Penn State. During his two seasons as the Wildcats' starting signal caller, he directed the program to 17 victories and a pair of bowl appearances. He was the fourth quarterback drafted in 2023 after the Titans traded up in the second round to select him.

CAREER HIGHLIGHTS:

- Levis finished his career with a 17-7 record as a starter at Kentucky, tying Terry Wilson for the second-most quarterback wins since 1993.
- In two seasons at Kentucky, Levis completed 418 of 636 passes for 5,233 yards with 43 passing touchdowns and 11 rushing scores.
- Levis, a two-time team captain for the Wildcats, notched six 300-yard passing games at Kentucky, the fourth-most in school history.

TITANS TIDBITS:

- Levis comes from a family of athletes. His great grandfather, Alva Kelley, was an All-America football player at Cornell University and won a National Championship in 1939. His mother, Beth Kelley Levis, was two-time All-America soccer player at Yale and has been inducted into the Connecticut Girls' Soccer Association Hall of Fame. His father, Mike, was a tight end at Denison University. His uncle, David Kelley, also was an Academic All-America football player at Yale.
- Levis has used his platform to make a difference in the community. He set up a Cameo campaign to raise money for flood victims in eastern Kentucky in 2022 and organized an autograph signing with fellow teammates to gather funds for tornado victims in western Kentucky in 2021. He has also volunteered with Amachi, an organization that aims to assist children affected by incarceration.
- The best advice Levis has ever received is "never give up." His grandfather used to end every sentence he ever had with him with those words and it took him a while to realize how meaningful they are, but he now uses it as his personal mantra. It is the impetus behind the tattoo on his arm "2nd Chronicles 15:7." The verse says, "But as for you, stay strong and do not give up, for your effort will be rewarded."
- Levis grew up a fan of all the Boston-area sports teams and considers himself a diehard Red Sox supporter. As a Patriots fan growing up, he went to training camp and got an autograph from his current head coach and Patriots Hall of Famer Mike Vrabel.

CAREER TRANSACTIONS:

• The Madison, Conn., native was selected by the Titans in the second round (33rd overall) of the 2023 NFL Draft.

SEASON RECAPS:

2023 (8/8): Has registered one career game with at least 300 passing yards (at MIA). Has engineered one career game-winning drive (at MIA), defined as when the team trailed or was tied in the fourth quarter or overtime. Made his NFL debut and first career start against Atlanta (10/29/23).

- At New Orleans (9/10), was inactive as the third quarterback.
- Against L.A. Chargers (9/17), was inactive as the third quarterback.
- At Cleveland (9/24), was inactive as the third quarterback.
- Against Cincinnati (10/1), was inactive as the third quarterback.
- At Indianapolis (10/8), was inactive as the third quarterback.
- In London, against Baltimore (10/15), was inactive as the third quarterback.

- Against Atlanta (10/29), made his first career NFL start and completed 19 of 29 passes for 238 yards with four touchdowns for a 130.5 passer rating. His passer rating of 130.5 was the best in franchise history among qualifying players (minimum 20 attempts) in the first start of a rookie season. Became the third player in NFL history to record four touchdown passes in his NFL debut, joining Minnesota's Fran Tarkenton and the Titans' Marcus Mariota. Rushed seven times for 11 yards. Extended the Titans' opening touchdown drive with a five-yard toss to Derrick Henry on third-and-one in the first quarter. Gave the Titans a 7-3 lead with his first career touchdown pass, a 47-yard bomb to DeAndre Hopkins, late in the first quarter. Kept the Titans' second touchdown drive alive with a four-yard pass to Chig Okonkwo on third-and-one in the second stanza. Found Hopkins across the middle for a 16-yard touchdown pass and a 14-3 lead in the second guarter. Increased the Titans lead to 21-9 with a 61-yard strike to Hopkins late in the third quarter. Kept the Titans' final touchdown drive alive with a 10-yard toss to Okonkwo on third-and-four in the final stanza. Fired his fourth touchdown of the day, a 33-yard deep shot to Nick Westbrook-Ikhine, to give the Titans a 28-16 advantage in the fourth quarter.
- At Pittsburgh (11/2), made his first career road NFL start and completed 22 of 39 passes for 262 yards with an interception. Rushed once for two yards. Extended the Titans' touchdown drive with a pair of third-down conversions: a 23-yard pass to Nick Westbrook-Ikhine on third-and-13 and a five-yard connection to DeAndre Hopkins on third-and-three in the second quarter. In the final minute of the first half, recorded completions of 24 and 21 yards to Kyle Philips on consecutive plays to help set up a field goal.
- At Tampa Bay (11/12), started at quarterback and completed 19 of 39 passes for 199 yards with an interception. Extended the Titans' second scoring drive with a 13-yard toss to Tyjae Spears on third-and-two late in the third quarter. Kept the Titans' second scoring drive alive with a 15-yard pass to Chig Okonkwo on third-and-four early in the final stanza.
- At Jacksonville (11/19), completed 13 of 17 passes for 158 yards with two touchdowns for a 143.8 passer rating. Got the Titans on the scoreboard with a 43-yard touchdown toss to DeAndre Hopkins on the final play of the third quarter. Set up the Titans second touchdown with a 49-yard deep ball to Chris Moore in the final stanza. Found Jeffery Simmons for a two-yard touchdown pass in the fourth quarter.
- Against Carolina (11/26), completed 18 of 28 passes for 185 yards in the victory. Extended the Titans' opening touchdown drive with a 12-yard pass to Chris Moore on third-and-three in the first quarter. Helped set up the Titans' first touchdown with a 25-yard connection to Chig Okonkwo down to the Panthers' one-yard line. Set up the Titans' field goal just before halftime with an 18-yard strike to Nick Westbrook-Ikhine on third-and-one with less than 10 seconds remaining in the second stanza.
- Against Indianapolis (12/3), connected on 16 of 33 passes for 224 yards with a touchdown. Rushed twice for five yards with a first down. Set up the Titans first touchdown of the afternoon with a 39-yard pass to Chig Okonkwo in the opening quarter. Had the presence of mind to run down field and pounce on his own fumble after a strip-sack in the opening quarter. Extended the Titans' second scoring drive with a 12-yard toss to Chris Moore on third-and-nine in the first stanza. Extended the Titans' final touchdown drive with a seven-yard pass to Tyjae Spears on third-and-six in the fourth quarter. Evened the score at 25-25 with a three-yard touchdown strike to DeAndre Hopkins in the fourth stanza.
- At Miami (12/11), completed 23 of 38 passes for 327 yards with a touchdown and an interception. Became the first NFL rookie quarterback to pass for 300 or more yards on Monday Night Football. Became the franchise's first rookie starting quarterback to win a primetime game since the 1970 AFL-NFL merger. Rushed four times for 15 yards. Extended the Titans' opening touchdown drive with a 10-yard pass to Tyjae Spears

on third-and-seven in the second quarter. Set up the Titans field goal just before halftime with a 45-yard bomb to DeAndre Hopkins down to the Miami 10-yard line late in the second quarter. Kept the Titans' third-quarter scoring drive alive with a 30-yard toss to Tyjae Spears on third-and-six in the third stanza. Converted a third-and-four with a seven-yard pass to Chig Okonkwo during a Titans' touchdown drive in the fourth quarter. Got the Titans to within one score with a three-yard touchdown toss to DeAndre Hopkins in the fourth quarter. Made it a six-point game at 27-21 with a two-point conversion pass to Nick Westbrook-Ikhine in the corner of the end zone in the fourth quarter. Kickstarted the Titans' game-winning touchdown drive with a 36-yard connection to Hopkins late in the final stanza.

- Against Houston (12/17), completed 17 of 26 passes for 199 yards with an interception. Rushed four times for 25 yards. Set up the Titans' opening touchdown with a pair of explosive plays: a 37-yard strike to Treylon Burks and a 33-yard bomb to Nick Westbrook-Ikhine to the Texans' one-yard line on third-and-10 in the first quarter. Gave the Titans an early 6-0 lead with his first career rushing score from one yard out.
- · Against Seattle (12/24), was inactive.

COLLEGE:

• Played two seasons at Kentucky after spending his first three collegiate seasons at Penn State. In four total seasons on the field, he appeared in 39 games with 26 starts, completing 479 of 738 passes for 5,876 yards with 46 passing touchdowns. Totaled 312 rushes for 742 yards with 17 rushing scores. Levis finished his career with a 17-7 record as a starter at Kentucky, tying Terry Wilson for the second-most quarterback wins since 1993. Accounted for 54 total touchdowns at Kentucky (43 passing and 11 rushing) and tallied 5,233 passing yards for the Wildcats, finishing sixth on the program's all-time list.

AS A SENIOR (2022), started 11 games at quarterback and connected on 185 of 283 passes for 2,406 yards with 19 passing scores, while ranking fourth in the SEC in pass efficiency (151.9). Finished fifth in the SEC with 19 passing scores.

- Against Miami (Ohio) (9/3), completed 21 of 32 passes for 303 yards and three touchdowns in the season opener. Became the second quarterback in UK history with 300-yard passing games in consecutive season openers.
- At Florida (9/10), helped lead a come-from-behind 26-16 victory after completing 13 of 24 passes for 202 yards and one touchdown, while also rushing for a score.
- Against Youngstown State (9/17), completed 27 of 35 passes for a season-high 377 yards with two touchdowns and a rushing score.
- Against Northern Illinois (9/24), connected on 18 of 26 passes for 303 yards and four touchdowns. Became the first Kentucky quarterback with at least three passing touchdowns of 40 or more yards in the same game since 2016.
- At Missouri (11/5), completed 13 of 19 passes for 170 yards and all three Kentucky touchdowns in the Wildcats' 21-17 come-from-behind win. Trailing 17-14 with 8:04 to go, he led Kentucky on a 58-yard game-winning touchdown drive. Completed all three passes for 51 yards on the winning march, including the 22-yard touchdown on a 3rd-and-11 play.
- Against Louisville (11/26), completed 11 of his 19 passes for 188 yards and two touchdowns in the win, becoming the third UK starting quarterback to defeat Louisville in back-to-back games.

AS A JUNIOR (2021), transferred from Penn State to Kentucky and was elected a team captain for his initial campaign with the Wildcats. Started in all 13 games and helped lead UK to 10 wins for the fourth time in school history. Totaled 3,203 yards total offense, the seventh player in school history to reach 3,000 yards of total offense in a season. Completed 233 of 353 passes for 2,826 yards and 24 passing scores. Registered 107 rushes for 376 yards and a team-high tying nine rushing touchdowns. Ranked in the top 10 in several statistical categories in the SEC, including fourth in offense touchdowns (33), fifth in pass completions (233) and sixth in total offensive yards (3,203), total passing yards (2,827), pass attempts (353) and passing touchdowns (24).

- Registered two games (against Louisiana State and Tennessee) with three passing touchdowns and two rushing touchdowns in the same game, the only Wildcat ever to do so.
- Against Louisiana-Monroe (9/4), completed 18 of 26 passes for 367 yards and four touchdowns in the season opener, notching career-highs for completions, yards and touchdowns, in his first career start at Kentucky. Marked the most passing yards for a Kentucky player in his first game as a Wildcat.

- Against Louisiana State (10/9), named the FBS National Offensive Player of the Week by the Walter Camp Football Foundation, selected to the Davey O'Brien Award's Great 8 list and earned College Football Performance Awards National Performer of the Week honorable mention after accounting for Kentucky's first five touchdowns in the Wildcats' 42-21 win over the Tigers. Connected on 14 of 17 passes (82.4 percent) for 145 yards with three touchdowns. Rushed 11 times for a net 75 yards and two scores.
- Against Tennessee (11/6), accounted for 419 yards total offense and five touchdowns. Completed 31 of 49 passes for a then career-high 372 yards and three touchdowns. Rushed 15 times for a net 47 yards and two scores.
- Against New Mexico State (11/20), completed 21 of 31 passes for a career-high 419 yards and a career-high-tying four passing touchdowns. His 79-yard pass to Wan'Dale Robinson marked the longest completion of his career and longest for UK since 2014.
- At Louisville (11/27), received The Manning Award Quarterback of the Week, the Howard Schnellenberger Award as the Most Valuable Player of the Governor's Cup game and was named College Football Performance Awards National Performer of the Week honorable mention for the second time after completing 14 of 18 passes for 149 yards and rushing 14 times for a career-high 113 yards with a career-best four rushing scores.

AS A SOPHOMORE (2020), played in eight games with one start at quarterback for Penn State and connected on 33 of 55 passes for 421 yards with a score. Rushed 82 times for 260 yards with three touchdowns.

• Against lowa (11/21), earned his first starting assignment and completed

- 14 of 31 passes for 219 yards, including a 74-yard completion.
- At Michigan (11/28), rushed for 25 yards on six carries with a two-yard rushing touchdown, helping the Nittany Lions win 27-17 in "The Big House."

AS A REDSHIRT FRESHMAN (2019), appeared in seven games with one start at quarterback for Penn State. Completed 28 of 47 passes for 223 yards with two touchdowns and two interceptions. Totaled 213 rushing yards on 51 carries with three scores.

• Earned the team's High Academic Average (cumulative GPA), along with teammate Black Gillikin.

AS A FRESHMAN (2018), redshirted at Penn State.

• Graduated in May of 2021 from Penn State's Smeal College of Business in three years with a degree in finance. Graduated with a master's degree in finance from Kentucky's Gatton School of Business and Economics in December of 2022.

- Was a three-year letter winner at Xavier (Middletown, Conn.) High School.
- As a senior captain (2017), earned second-team Walter Camp All-Connecticut honors after breaking Xavier's records for passing yards (2,793), passing touchdowns (27) and completions in a season.
- Named the Hartford Courant's Offensive Player of the Year and an All-Courant first-team selection.
- As a junior (2016), registered 1,972 passing yards with 19 passing touchdowns and six rushing touchdowns.
- Carried a 4.0 grade-point average during his prep career, winning the Brother Celestine Academic Award, while also being chosen as an All-SCC Tier 1 academic athlete in 2017.
- Member of the National Honor Society and was a Ryken Scholar.
- · Also lettered in baseball at Xavier.
- Son of Beth and Michael Levis and has three younger sisters: Kelley, Jillian and Claire.
- Follow Levis on Twitter, Instagram and TikTok at @will_levis.
- Born Will Donovan Levis on June 27, 1999 in Newton, Mass.

WILL LEVIS' COLLEGE STATISTICS PASSING RUSHING GP/GS TD Year Team Att Cmp Pct Yds Yd/Att TD INT Lg Att Yds Avg. Lg 2019 Penn State 7/1 47 59.6 223 4.74 2 2 44t 51 213 4.2 3 28 2020 Penn State 8/1 55 7.65 0 74 82 260 3.2 14 3 33 60.0 421 1 2021 Kentucky 13/13 353 233 66.0 2,826 8.01 24 13 79 107 376 3.5 33 9 2022 Kentucky 11/11 283 185 65.4 2,406 8.50 19 10 70t 72 -107 -1.5 24 2 **College Totals** 39/26 738 479 64.9 5,876 7.96 46 25 79 312 742 2.4 49 17

Single-Game Highs

Attempts - 49 vs. Tennessee (11/6/21)

Completions - 32 at Georgia (10/16/21)

Passing Yards - 419 vs. New Mexico State (11/20/21)

Touchdown Passes - 4 (Three times, last vs. Northern Illinois

Long Completion - 79 vs. New Mexico State (11/20/21)

Rushing Attempts - 18 (Twice, last at Nebraska 11/14/20)

Rushing Yards - 113 at Louisville (11/27/21)

Rushing Touchdowns - 4 at Louisville (11/27/21)

Rushing Long - 49 vs. Rutgers (11/30/19)

								WI	LL I	LEV	IS'	GA	ME	-BY	-GAI	ИΕ						
2023 Ten	ness	ee Titans	6				Р	ASSING									R	USHING			COMBIN	ED RUSH + PASS
Date		Орр	W/L	P/S	Att	Cmp	Pct	Yds Y	ds/Att	TD	Int	Lg	Sk	Lst	Rating	Att	Yds	Avg	Lg	TD	Yards	Touchdowns
Sept 10	@	NO	L	IA																		
Sept 17		LAC	W	IA																		
Sept 24	@	Cle	L	IA																		
Oct 1		Cin	W	IA																		
Oct 8	@	Ind	L	IA																		
Oct 15		Bal	L	IA																		
Oct 29	_	Atl	W	S	29	19	65.5	238	8.2	4	0	61t	2	12	130.5	7	11	1.6	5	0	249	47, 16, 61, 33
Nov 2	@	Pit	L	S	39	22	56.4	262	6.7	0	1	29	4	27	66.4	1	2	2.0	2	0	264	
Nov 12	@	TB	L	S	39	19	48.7	199	5.1	0	1	29	4	32	53.3	0	0		0	0	199	
Nov 19	@	Jax	L	S	17	13	76.5	158	9.3	2	0	49	2	15	143.8	4	2	0.5	4	0	160	43, 2
Nov 26		Car	W	S	28	18	64.3	185	6.6	0	0	25	1	1	83.2	3	-3	-1.0	-1	0	182	
Dec 3	_	Ind	L	S	33	16	48.5	224	6.8	1	0	39	6	20	80.9	2	5	2.5	6	0	229	3
Dec 11	@	Mia	W	S	38	23	60.5	327	8.6	1	1	45	1	7	86.2	4	15	3.8	11	0	342	3
Dec 17		Hou	L	S	26	17	65.4	199	7.7	0	1	37	7	61	72.4	4	25	6.3	11	1	224	1r
Dec 24		Sea	L	IA																		
Dec 31	@	Hou																				
Jan 6/7		Jax	F 40	0/0	040	447	F0.0	4 700	7.0	_		041	07	475	05.0	05		• • •	44	_	4.040	
Totals			5-10	8/8	249	147	59.0	1,792	7.2	8	4	61t	27	175	85.3	25	57	2.3	11	1	1,849	

					W	ILL L	EVIS'	NFL	. ST/	ATIS	TICS	•						
REGI	JLAR S	EASON				PASSII	NG								RUS	SHING		
Year	Team	GP/GS	Att	Cmp	Pct	Yds	Yd/Att	TD	INT	Lg	Sk	Yds	Rat	Att	Yds	Avg	Lg	TD
2023	TEN	8/8	249	147	59.0	1,792	7.2	8	4	61t	27	175	85.3	25	57	2.3	11	1
NFL	Γotals	8/8	249	147	59.0	1,792	7.2	8	4	61t	27	175	85.3	25	57	2.3	11	1
Regu	lar Seas	son Care	er reco	ord as s	tarter: 3	3-5 (.375	5)											

Single-Game Highs

Attempts - 39 (Twice, last at Tampa Bay 11/12/23)

Completions - 23 at Miami (12/11/23)

Passing Yards - 327 at Miami (12/11/23)

Touchdown Passes - 4 vs. Atlanta (10/29/23)

Long Completion - 61t vs. Atlanta (10/29/23)

Completion Percentage - 65.5 vs. Atlanta (10/29/23)

Rushes - 7 vs. Atlanta (10/29/23)


Rushing Yards - 25 vs. Houston (12/17/23)

Long Rush - 11 (Twice, last vs. Houston 12/17/23)

Rushing Touchdowns - 1 vs. Houston (12/17/23)

Additional Statistics

Fumble Recoveries - 2 (2023)



POGER McCREARY

CORNERBACK • 5'11" • 190 LBS • COLLEGE: AUBURN

ACQUIRED: 2ND ROUND - 2022 • NFL EXPERIENCE (NFL/TITANS): 2/2

HOMETOWN: MOBILE, ALA.

GAMES PLAYED/GAMES STARTED: 30/26 (PLAYOFFS: 0/0)

PRO: The Titans selected Roger McCreary in the second round (35th overall) of the 2022 NFL Draft. The 5-foot-11-inch, 190-pounder is a physical, athletic cornerback that is known for always being around the ball. As a rookie in 2022, McCreary was one of three players on the team to start all 17 games, and he became the first Titans rookie cornerback since 2017 to start every game. He finished third on the Titans defense with 85 tackles, ranked second with eight passes defensed, and added one interception, two tackles for loss and one quarterback pressure. The Mobile, Ala., native was a two-year starter at Auburn and notched an impressive 22 passes defensed, including four interceptions, during his final two collegiate campaigns.

CAREER HIGHLIGHTS:

 In 2022, McCreary was one of only three rookie cornerbacks in the NFL to start all 17 games. He finished third on the team with 85 tackles, and ranked second on the squad with eight passes defensed, which included an interception.

TITANS TIDBITS:

- McCreary's pregame ritual in college was eating two plates of baked beans with sugar the night before a game. The tradition started when he got to Auburn and he says Bush's baked beans are his favorite.
- His uncle, Angelo James, was a defensive back for the Philadelphia Eagles.

CAREER TRANSACTIONS:

• The Mobile, Ala., native was selected by the Titans in the second round (35th overall) of the 2022 NFL Draft.

SEASON RECAPS:

2023 (13/9): Has led or tied for the team lead in sacks twice in 2023 (at CLE, at IND). Has tied for the team lead in passes defensed three times in 2023 (at TB, vs. CAR, at MIA).

- At New Orleans (9/10), saw significant action as a reserve at cornerback.
- Against L.A. Chargers (9/17), started at cornerback and collected six tackles, including a stop for loss. Teamed with Azeez Al-Shaair to stuff Joshua Kelley for a two-yard loss on a rush off right tackle in the opening stanza.
- At Cleveland (9/24), played as a reserve at cornerback and finished second on the team with 10 tackles, including his first career sack and two quarterback pressures. Combined with Azeez Al-Shaair to stonewall Jerome Ford for no gain on a rush off left guard in the opening stanza. Posted his first career sack by dropping Deshaun Watson for an eight-yard loss in the third stanza.
- Against Cincinnati (10/1), started at cornerback and posted six tackles, including a stop for loss. Ended a Bengals' drive by stonewalling Drew Sample for a one-yard loss on a third-and-10 pass in the second stanza.
- At Indianapolis (10/8), started at cornerback and recorded eight tackles, a sack and a forced fumble. Dropped Anthony Richardson for a sack and forced a fumble that went out of bounds for a 17-yard loss in the second quarter. Combined with Kevin Byard to stop Zack Moss for no gain on a rush up the middle in the final quarter.
- In London, against Baltimore (10/15), played as a reserve at cornerback and registered a tackle with a quarterback pressure. Teamed with Denico Autry to stuff Gus Edwards for a one-yard loss on a rush in the final stanza.
- Against Atlanta (10/29), was inactive.
- At Pittsburgh (11/2), was inactive.
- At Tampa Bay (11/12), collected five tackles and his first interception of the season. Halted the Buccaneers' opening drive by intercepting a Baker

Mayfield deep pass intended for Deven Thompkins on third-and-15.

- At Jacksonville (11/19), recorded four tackles.
- Against Carolina (11/26), played as a reserve at cornerback and posted four tackles, including a stop for loss and a pass defensed. Halted a Panthers' drive by breaking up a third-and-two pass intended for DJ Chark Jr. late in the second quarter. Tracked down Miles Sanders for a four-yard loss on a rush off right end in the final stanza.
- Against Indianapolis (12/3), registered five tackles and a pass defensed.
 Defended a pass intended for Michael Pittman Jr. in the third quarter.
- At Miami (12/11), notched seven tackles with a pass defensed. Helped limit the NFL's top-ranked passing offense to 208 net yards. Stuffed Raheem Mostert for no gain on a rush off right end in the first stanza. Halted a Dolphins' drive by breaking up a pass intended for De'Von Achane on third-and-seven late in the second quarter.
- Against Houston (12/17), tallied seven tackles, including a stop for loss and a pass defensed. Combind with Jack Gibbens to stuff Devin Singletary for a one-yard loss on a rush off left end in the third quarter. Forced the Texans' to settle for a field goal by breaking up a pass intended for Noah Brown on third-and-nine in the third quarter.
- Against Seattle (12/24), produced seven tackles.

2022 (17/17): Started all 17 games at cornerback as a rookie and ranked third on the team with 85 tackles. Finished second on the squad with eight passes defensed. Registered an interception, two stops for loss and a quarterback pressure. Was one of three players on the team to start all 17 games, and he became the first Titans rookie cornerback since 2017 to start every game. Led or tied for the team lead in tackles three times in 2022 (at BUF, vs. LV, at IND). Led or tied for the team lead in passes defensed three times in 2022 (vs. LV, at LAC, at JAX).

- Against N.Y. Giants (9/11), made his NFL debut as a starter at cornerback and posted two tackles.
- At Buffalo (9/19), started at cornerback and led the team with a careerbest 11 tackles. Stuffed Zach Moss for no gain on a rush off right end in the opening stanza.
- Against Las Vegas (9/25), started at cornerback and led the team with 10 tackles to go along with his first career pass defensed. Defended a pass intended for Keelan Cole in the end zone on third-and-10 late in the fourth quarter.
- At Indianapolis (10/2), tied for the team lead with seven tackles, including a stop for loss. Teamed with Kevin Byard to stop Parris Campbell for a two-yard loss on a short pass in the third quarter. Stuffed Nyheim Hines for a three-yard loss on a short pass in the final stanza.
- At Kansas City (11/6), produced eight tackles and collected his first career interception. Teamed with Jeffery Simmons to stuff Clyde Edwards-Helaire for no gain on a rush off right tackle late in the first quarter. Notched his first career interception by picking off a Patrick Mahomes pass intended for Travis Kelce in the third quarter.
- At Green Bay (11/17), registered five tackles, including a stop for loss. Combined with Sam Okuayinonu to stuff Aaron Jones for a four-yard loss on a rush off right end in the third quarter.
- Against Cincinnati (11/27), collected two tackles with a pass defensed.
 Halted a Bengals' drive by breaking up a third-and-six pass intended for Hayden Hurst in the second stanza.
- At L.A. Chargers (12/18), recorded three tackles and a team-high two passes defensed. Ended a potential Chargers' scoring drive by catching a Justin Herbert pass and lateraling it to Joshua Kalu before landing out of bounds which resulted in an interception in the end zone right before halftime. Forced a Chargers' punt by breaking up a third-and-eight pass

intended for Mike Williams in the third quarter.

 At Jacksonville (1/7), totaled a tackle and a pass defensed. Forced the Jaguars to settle for a field goal by breaking up a third-and-three pass intended for Christian Kirk in the end zone on the first play of the fourth quarter.

COLLEGE:

- During four seasons at Auburn, McCreary appeared in 43 games with 23 starts and posted 135 tackles, six interceptions, 35 passes defensed, 10 stops for loss, a forced fumble and two fumble recoveries.
- As a senior (2021), started 12 games at cornerback and collected 49 tackles, two interceptions, a sack, two stops for loss and a team-best 16 passes defensed. Named a first-team All-America by The Athletic, Associated Press, ESPN and Reese's Senior Bowl. Was a Bednarik Award semifinalist.
- As a junior (2020), started 10 games at cornerback and amassed 45 tackles, three interceptions, seven stops for loss, six passes defensed and a forced fumble. Named SEC Academic Honor Roll.
- As a sophomore (2019), played in 13 games with a start at cornerback and posted 36 tackles, an interception, 12 passes defensed, a stop for loss and a fumble recovery.
- As a true freshman (2018), saw action in seven games and registered five tackles and a pass defensed.
- Graduated with a degree in interdisciplinary studies in August 2021 from Auburn.

PERSONAL:

- Attended Williamson (Mobile, Ala.) High School.
- As a senior (2017), named first-team Class 5A All-State after collecting eight interceptions and more than 100 tackles. Also had more than 2,100

offensive yards and was named Optimist Club Player of the Year.

- Also participated in track and field, basketball and baseball.
- Enjoys bowling and playing golf.
- Has two dogs Trouble (Boxer) and Ash (Yorkie/Shih Tzu mix).
- Follow McCreary on Twitter at @RogerJamez and on Instagram at @rod_james251.
- Son of Felicia James and has a sister, Tadaisha.
- Born Roger Lee McCreary on Feb. 10, 1999 in Mobile, Ala.

									R	00	ĴΕ	R	V	lc	C	R	EA	R	rs (AN	ΙĒ	- B	Y- 0	A£	M	E											
2022 Ter																_		_		nnessee																	
Date	Opp	W/L		Tot S	olo A	Sst	Sk		QBP	IFL	Int-	Yds -	ו עו	ו טי	+ 1	-R -	Yds S	ρI	Date	Орр	W/L	P/S	Tot S	Solo A	Asst	Sk	- Yds	QBP	TFL	Int-	Yds	-TD	PD I	FF F	R - Yo	is Sp	Ţ
Sept 11	NYG	L	S	2	1	1	0.0	0.0	0	0	0	0	0	0	0	0	0	0	Sept 10		L	p	0	0	0	0.0	0.0	0	0	0	0	0	0	0	0	0	0
Sept 19	@ Buf	L	S	11	11	0	0.0	0.0	0	0	0	0	0	0	0	0	0	0	Sept 17	LAC	W	S	6	4	2	0.0	0.0	0	1	0	0	0	0	0	0	0	0
Sept 25	LV	W	S	10	9	1	0.0	0.0	0	0	0	0	0	1	0	0	0	0	Sept 24	@ Cle	L	р	10	5	5	1.0	8.0	2	1	0	0	0	0	0	0	0	0
Oct 2	@ Ind	W	S	7	5	2	0.0	0.0	0	1	0	0	0	0	0	0	0	0	Oct 1	Cin	W	S	6	4	2	0.0	0.0	0	1	0	0	0	0	0	0	0	0
Oct 9	@ Was	W	S	2	2	0	0.0	0.0	1	0	0	0	0	0	0	0	0	0	Oct 8	@ Ind	L	S	8	7	1	1.0	17.0	1	0	0	0	0	0	1	0	0	0
Oct 23	Ind W S 5 5 0 0.0 0.0 0 0 0 0 0 1 0 0 0 0 0 0 0 0 0															Oct 15	Bal	L	р	1	0	1	0.0	0.0	1	0	0	0	0	0	0	0	0	0			
Oct 30	Ind W S 5 5 0 0.0 0.0 0 0 0 0 1 0 0 0															Oct 29	Atl	W	ΙÀ																		
Nov 6	@ Hou W S 6 4 2 0.0 0.0 0 0 0 0 0 0 0 0 0 0 0 0 0 0 0															Nov 2	@ Pit	L	IA																		
Nov 13	Den	W	S	5	3	2	0.0	0.0	0	0	0	0	0	0	0	0	0	0	Nov 12	@ TB	L	S	5	4	1	0.0	0.0	0	0	1	18	0	1	0	0	0	0
Nov 17	@ GB	W	S	5	4	1	0.0	0.0	0	1	0	0	0	0	0	0	0	0	Nov 19	@ Jax	L	S	4	3	1	0.0	0.0	0	0	0	0	0	0	0	0	0	0
Nov 27	Cin	L	S	2	2	0	0.0	0.0	0	0	0	0	0	1	0	0	0	0	Nov 26	Car	W	D	4	3	1	0.0	0.0	0	1	0	0	0	1	0	0	0	0
Dec 4	@ Phi	L	S	4	4	0	0.0	0.0	0	0	0	0	0	0	0	0	0	0	Dec 3	Ind	Ĺ	Ś	5	3	2	0.0	0.0	0	0	0	0	0	1	0	0	0	0
Dec 11	Jax	L	S	5	4	1	0.0	0.0	0	0	0	0	0	0	0	0	0	0	Dec 11	@ Mia	W	S	7	5	2	0.0	0.0	0	0	0	0	0	1	0	0	0	0
Dec 18	@ LAC	L	S	3	2	1	0.0	0.0	0	0	0	0	0	2	0	0	0	0	Dec 17	Hou	ï	Š	7	7	0	0.0	0.0	0	1	0	0	0	1	0	0	0	0
Dec 24	Hou	L	S	5	4	1	0.0	0.0	0	0	0	0	0	0	0	0	0	0	Dec 24	Sea	ī	S	7	5	2	0.0	0.0	0	0	0	0	0	0	0	0	0	0
Dec 29	Dal	L	S	3	3	0	0.0	0.0	0	0	0	0	0	1	0	0	0	0	Dec 31	@Hou	-	•		·	-	0.0	0.0	·	·	•	•	•	•	•	•	•	Ĭ
Jan 7	@ Jax	Ĺ	S	1	1	0	0.0	0.0	0	0	0	0	0	1	0	0	0	0	Jan 6/7	Jax																	
Totals	C Jun	7-10	17/17	84	70	14	0.0	0.0	1	2	1	4	0	8	0	0	0	0	Totals	VUA	5-10	13/9	70	50	20	2.0	25.0	4	5	1	18	0	5	1	0	0	0
		•		٠.		• •		•	•	-			,	-	-	-	,	-	iotais		0 10	:0/3	10	50	20	2.0	20.0	-	J	'	10	U	٠	•	•	v	ď

				R	OGE	R M	CCR	EAR	Y'5	NFL	STA	IIISI		•					
REGU	LAR SEASON	l		TAC	KLES						INT	ERCE	PTIO	NS		FUN	/IBLE	S	
Year	Team	GP	GS	Tot	Solo	Asst	Sk	Yds	QBP	TFL	No	Yds	Lg	TD	PD	FF	FR	Yds	SpT
2022				84	70	14	0.0	0.0	1	2	1	4	4	0	8	0	0	0	0
2023				70	50	20	2.0	25.0	4	5	1	18	18	0	5	1	0	0	0
NFL T	NFL Totals		26	154	120	34	2.0	25.0	5	7	2	22	18	0	13	1	0	0	0

Single-Game Highs

Tackles - 11 at Buffalo (9/19/22)

Interceptions - 1 (Twice, last at Tampa Bay 11/12/23)

Sacks - 1 (Twice, last at Indianapolis 10/8/23)

Quarterback Pressures - 2 at Cleveland (9/24/23)

Tackles for Loss - 1 (Seven times, last vs. Houston 12/17/23)

Forced Fumbles - 1 at Indianapolis (10/8/23)
Passes Defensed - 2 at L.A. Chargers (12/18/22)



69 TK MCLENDON JR.

DEFENSIVE END • 6'4" • 275 LBS • COLLEGE: EASTERN KENTUCKY

ACQUIRED: FREE AGENT - 2023

NFL EXPERIENCE (NFL/TITANS): ROOKIE • HOMETOWN: SOPERTON, GA.

GAMES PLAYED/GAMES STARTED: 6/2 (PLAYOFFS: 0/0)

PRO: The Titans signed TK McLendon Jr. as a rookie free agent after the 2023 NFL Draft. The 6-foot-4-inch, 275-pound defensive end began the season on the team's practice squad before being signed to the active roster. The Soperton, Ga., native played two seasons at Eastern Kentucky where he saw action in 21 games with 15 starts totaling 82 tackles and seven sacks. Prior to Eastern Kentucky, McLendon spent two seasons at Louisiana State and two seasons at Copiah-Lincoln Community College.

CAREER HIGHLIGHTS:

 McLendon Jr. was named second team All-ASUN by Phil Steele in his final year at Eastern Kentucky after leading the team with 11.5 tackles for loss and six sacks.

TITANS TIDBITS:

 McLendon Jr. began his collegiate career as a tight end collecting eight receptions with two touchdowns while at Copiah-Lincoln Community College. He made the transition to defensive end while at Eastern Kentucky in 2021.

CAREER TRANSACTIONS:

- The Soperton, Ga., native was signed by the Titans as an undrafted free agent on May 12, 2023.
- Waived by the Titans on Aug. 29, 2023 and signed to the team's practice squad a day later.
- Activated from the practice squad to the active roster standard elevation on Nov. 11, 2023.
- Signed by the Titans to the active roster from the practice squad on Nov. 18, 2023.

SEASON RECAPS:

2023 (6/2): Spent the first eight games on the Titans' practice squad. Made his NFL debut at Tampa Bay (11/12/23). Recorded his first career NFL start against Carolina (11/26/23).

- At Tampa Bay (11/12), saw action as a reserve in his first career NFL contest and collected two tackles. Combined with Monty Rice to stop Rachaad White for no gain on a rush up the middle late in the fourth quarter. Teamed with Jaleel Johnson to stuff White for no gain on a run up the middle late in the final stanza.
- At Jacksonville (11/19), played as a reserve on the defensive front and recorded a tackle.
- Against Carolina (11/26), made his first career NFL start on the defensive front and posted a tackle.
- Against Indianapolis (12/3), played as a reserve on the defensive line and registered a tackle.
- At Miami (12/11), saw action as a reserve at defensive tackle and notched his first career fumble recovery. Recovered a Tua Tagovailoa fumble at the Titans' seven-yard line after a Jaleel Johnson strip-sack in the first quarter.
- Against Houston (12/17), started on the defensive front and tallied a tackle. Stuffed Devin Singletary for no gain on a rush off right tackle in the fourth quarter.
- Against Seattle (12/24), was inactive.

COLLEGE:

During two seasons at Eastern Kentucky (2021-22), McLendon appeared in 21 games with 15 starts and recorded 82 tackles, seven sacks and 13 tackles for loss. Added two pass breakups, a forced fumble and fumble recovery. Transferred to Eastern Kentucky after spending two seasons at Louisiana State University (2019-20) where he appeared in three games

as tight end. Began his collegiate career at Copiah-Lincoln Community College (2017-18).

AS A GRADUATE (2022), started all 12 games at Eastern Kentucky and led the team with 11.5 tackles for loss and six sacks. Added 58 tackles, two pass breakups, one forced fumble, and one fumble recovery. Named to the Phil Steele second team All-ASUN and was an All-ASUN selection.

AS A SENIOR (2021), played in nine games with three starts as a defensive end for Eastern Kentucky. Totaled 24 tackles, including 1.5 tackles for loss and a sack. Transferred to Eastern Kentucky following the 2020 season.

AS A REDSHIRT JUNIOR (2020), did not play for the Tigers.

AS A JUNIOR (2019), played in three games as a tight end for Louisiana State. Caught one pass for 12 yards. Joined the Tigers as a transfer from Copiah-Lincoln Community College after the 2018 season.

AS A SOPHOMORE (2018), played in nine games and totaled five receptions for 43 yards with one touchdown for Copiah-Lincoln Community College. One of the top junior college prospects for 2019, he was rated a three-star prospect by 247sports and Rivals. Listed as the No. 3 tight end by 247sports. Played primarily the H-back position. Listed at No. 33 in ESPN's JUCO Top 50.


AS A FRESHMAN (2017), played in nine games at Copiah-Lincoln Community College and caught three passes for 63 yards with a touchdown.

• Graduated with a degree in general studies from Eastern Kentucky in 2023.

- · Played at Treutlen County (Ga.) High School.
- Son of Amanda McLendon
- Follow McLendon on Instagram at @mclendon_84
- Born Tonyist Karnez McLendon Jr. on Feb. 27, 1999 in Soperton, Ga.

									Ī	K	M	cL	Ξ	NC	0	N	JR	.'S G	AM	Ξ	B	/-G	A	M	Ξ										
2023 Ten	nessee	Titans	;															Dec 3	Ind	L	р	1	0	1	0.0	0.0	0	0	0	0	0	0 (0 0	0	0
Date	Opp	W/L	P/S	Tot S	olo A	sst	Sk ·	- Yds	QBP	TFL	Int - \	/ds -1	D P	D F	FR	- Yds	SpT	Dec 11	@ Mia	W	p	0	0	0	0.0	0.0	0	0	0	0	0	0 (0 1	0	0
Sept 10	@ NO	L	PS															Dec 17	Hou	L	Ś	1	1	0	0.0	0.0	0	0	0	0	0	0 (0 0	0	0
Sept 17	LAC	W	PS															Dec 24	Sea	L	IA														
Sept 24	@ Cle	L	PS															Dec 31	@Hou																
Oct 1	Cin	W	PS															Jan 6/7	Jax																
Oct 8	@ Ind	L	PS															Totals		5-10	6/2	6	2	4	0.0	0.0	0	0	0	0	0	0 (0 1	0	0
Oct 15	Bal	L	PS																																
Oct 29	Atl	W	PS																																
Nov 2	@ Pit	L	PS																																
Nov 12	@ TB	L	р	2	0	2	0.0	0.0	0	0	0	0	0	0	0 (0	0																		
Nov 19	@ Jax	L	р	1	1	0	0.0	0.0	0	0	0	0	0	0 (0 (0	0																		
Nov 26	Car	W	S	1	0	1	0.0	0.0	0	0	0	0	0	0	0 (0	0																		
																		I																	

				T	K M	cLEN	IDO	N JR	.'S I	NFL :	STA'	TIST	ICS						
REGUI	LAR SEASON	l		TAC	KLES						INT	ERCE	PTIO	NS		FUN	/IBLE	S	
Year	Team	GP	GS	Tot	Solo	Asst	Sk	Yds	QBP	TFL	No	Yds	Lg	TD	PD	FF	FR	Yds	SpT
2023	Tennessee	6	2	6	2	4	0.0	0.0	0	0	0	0	0	0	0	0	1	0	0
NFL To	otals	6	2	6	2	4	0.0	0.0	0	0	0	0	0	0	0	0	1	0	0
Single-	-Game Highs																		
Tackles	s - 2 at Tampa	a Bay	(11/1	2/23)															
Fumble	e Recovery - 1	at Mi	iami (12/11/	23)														



24 ELIJAH MOLDEN

CORNERBACK • 5'10" • 192 LBS • COLLEGE: WASHINGTON

ACQUIRED: 3RD ROUND - 2021

NFL EXPERIENCE (NFL/TITANS): 3/3 • HOMETOWN: WEST LINN, ORE.

GAMES PLAYED/GAMES STARTED: 31/14 (PLAYOFFS: 1/1)

PRO: The Titans selected Elijah Molden in the third round (100th overall) of the 2021 NFL Draft. As a rookie, he appeared in 16 games with seven starts in the nickel defense. He was limited to two games because of injury in 2022. The 5-foot-10 inch, 192-pounder is a savvy and physical defender capable of playing multiple spots on defense. An instinctive player with a nose for the football, he totaled 153 tackles, five interceptions, 25 passes defensed, four forced fumbles and two fumble recoveries in 44 games at the University of Washington.

CAREER HIGHLIGHTS:

- As a rookie in 2021, Molden ranked fifth on the team and first among Titans rookies with 60 tackles and registered one interception for a touchdown. He was one of six NFL rookie defensive backs with at least 60 tackles and one interception.
- In 2020, Washington's football season was limited to four games due to the COVID-19 pandemic. Molden started all four contests and finished third on the squad with 26 tackles to go with one interception and two passes defensed.
- In June 2021, Molden was named by the Pac-12 as a Tom Hansen Conference Medal recipient. The prestigious honor is awarded annually to each Pac-12 member institution's outstanding senior male and female student-athlete based on the combination of performance and achievement in scholarship, athletics and leadership. This followed Molden winning the Washington football team's Guy Flaherty Award, which is given to the team's most inspirational player as voted by the players.
- In 2019, Molden set career highs with a team-high 79 tackles, four interceptions and three forced fumbles.

TITANS TIDBITS:

- Molden comes from a football family. His father, Alex Molden, was inducted to the University of Oregon Hall of Fame and was an eight-year NFL cornerback with the Saints, Chargers and Lions after being selected by the Saints with the 11th overall draft pick in 1996. Elijah's older brother, Isaiah, played defensive line at Western Oregon.
- Molden is the second-oldest of eight children in his family. He has four brothers and three sisters.
- He is an avid reader and lists "Shoe Dog" by Phil Knight, "Tattoos on the Heart" by Greg Boyle, and "The Alchemist" by Paulo Coelho as three of his favorite books. He prefers hard copies of books as opposed to digital versions so that he can make notes and keep them in the books.

CAREER TRANSACTIONS:

 The West Linn, Ore., native was selected by the Titans in the third round (100th overall) of the 2021 NFL Draft.

SEASON RECAPS:

2023 (13/6): Has tied for the team lead in passes defensed once in 2023 (vs. HOU).

- At New Orleans (9/10), played as a reserve at defensive back and tied fir the team lead with eight tackles to go along with a pass defensed.
 Defended a deep pass intended for Chris Olave on third-and-nine in the fourth quarter.
- Against L.A. Chargers (9/17), made his first career start as a saferty and collected four tackles. Registered a special teams tackle on coverage units
- At Cleveland (9/24), played as a reserve at safety and tallied four tackles, including a stop for loss. Teamed with Kristian Fulton to stuff Deshaun Watson for no gain on a rush off left end in the first quarter.
- Against Cincinnati (10/1), was inactive.

- At Indianapolis (10/8), saw action as a reserve at safety and recorded three tackles with a quarterback pressure.
- In London, against Baltimore (10/15), was inactive.
- Against Atlanta (10/29), started at safety and notched seven tackles.
- At Pittsburgh (11/2), started at safety and tallied five tackles.
- At Tampa Bay (11/12), started at safety and finished second on the team with a career-high-tying eight tackles.
- At Jacksonville (11/19), started in the secondary and recorded five tackles with a quarterback pressure. Combined with Kyle Peko to stuff Travis Etienne for no gain on a rush off right guard in the first quarter.
- Against Carolina (11/26), played as a reserve at safety and posted four tackles.
- Against Indianapolis (12/3), saw action as a reserve at safety and registered two tackles with a fumble recovery. Halted a potential Colts' scoring drive by recovering a Gardner Minshew II fumble at the Titans' eight-yard line after a strip-sack by Denico Autry late in the second quarter.
- At Miami (12/11), played as a reserve in the secondary.
- Against Houston (12/17), tallied three tackles, an interception returned for a score, another pass defensed and two quarterback pressures. Halted a Texans' drive by breaking up a pass intended for Xavier Hutchinson on third-and-four in the opening quarter. Gave the Titans a 13-0 lead by intercepting a Case Keenum pass and racing 44 yards for his second career touchdown.
- Against Seattle (12/24), started at safety and produced six tackles.
- 2022 (2/1): Saw action in two games with a start at cornerback and registered five tackles, a quarterback pressure and a stop for loss. Was inactive for two contests. Placed on injured reserve on Sept. 9, 2022 and missed the first eight games before being designated to return on Nov. 12, 2022. Placed on injured reserve on Dec. 7 and missed the final five contests.
- Against Denver (11/13), made his season debut as a starter at cornerback and posted three tackles, including a stop for loss and a quarterback pressure.
- Against Cincinnati (11/27), played as a reserve at cornerback and collected two tackles.
- 2021 (16/7, 1/1): Saw action in 16 games with seven starts at cornerback and registered 60 tackles, including three stops for loss, six quarterback pressures, an interception returned for a touchdown, four passes defensed, a forced fumble, a fumble recovery and two special teams tackles. Missed one contest on the reserve/COVID-19 list. Started the postseason contest and collected two tackles. Tied for the team lead in tackles once in 2021 (vs. KC). Led the team in quarterback pressures twice (vs. HOU, at PIT). Tied for the team lead in passes defensed once (vs. HOU). Tied for the team lead in special teams tackles once (vs. BUF). Made his NFL debut against Arizona (9/12/21). Made his first career start against Buffalo (10/18/21).
- Against Arizona (9/12), saw action in his first NFL contest as a reserve at nickelback and collected two tackles.
- At Seattle (9/19), played as a reserve at cornerback and posted two tackles. Teamed with Rashaan Evans to stuff Chris Carson for no gain on a rush off right end in the first quarter.
- At Jacksonville (10/10), saw action as a reserve at cornerback and compiled three tackles and a forced fumble. Forced a Dan Arnold fumble that was recovered by Kevin Byard and returned 30 yards for a touchdown early in the first quarter.
- Against Buffalo (10/18), made his first career start at cornerback and notched eight tackles, including a stop for loss. Registered a special teams

tackle on coverage units. Stuffed Zack Moss for a three-yard loss on a rush off left end in the first quarter.

- Against Kansas City (10/24), started at cornerback and tied for the team lead with eight tackles.
- At Indianapolis (10/31), started at cornerback and posted two tackles and two passes defensed, including an interception return for a touchdown.
 Broke up a pass intended for Nyheim Hines in the fourth quarter. Gave the Titans a 31-24 lead with two-yard interception return for a touchdown off of Carson Wentz late in the fourth quarter.
- Against Houston (11/21), saw action as a reserve at cornerback and totaled six tackles, a team-best two quarterback pressures and a pass defensed. Ended a Texans' drive by breaking up a third-and-nine pass intended for Brevin Jordan along the sideline in the third quarter. Combined with Jayon Brown to stop Rex Burkhead for a two-yard loss on a rush up the middle in the third stanza.
- At Pittsburgh (12/19), saw significant action as a reserve at cornerback and notched four tackles, including a stop for loss and a team-high three quarterback pressures. Stonewalled Najee Harris for a five-yard loss on a rush off right tackle in the final stanza.
- Against San Francisco (12/23), missed the game on the reserve/COVID-19 list
- Against Miami (1/2), started at cornerback and notched a tackle, a pass defensed and his first career fumble recovery. Recovered a Tua Tagovailoa fumble at the Dolphins' 14-yard line in the first quarter. Deflected a pass intended for DeVante Parker in the second quarter.
- Against Cincinnati (1/22), started at nickelback in his postseason debut and registered two tackles.

COLLEGE:


- In four seasons at the University of Washington, Molden appeared in 44 games with 20 starts. His totals included 153 tackles, seven tackles for loss, five interceptions, 25 passes defensed, four forced fumbles and two fumble recoveries. He earned first team All-Pac-12 honors on defense as a junior and senior and was named second team All-Pac-12 as an all-purpose/special teams player as a sophomore.
- As a senior (2020), started all four of the team's games in a shortened season due to the COVID-19 pandemic. Ranked third on the squad with 26 tackles and added one interception and two passes defensed. Earned first team All-Pac-12 honors for the second consecutive season. Named the university's male recipient of the Pac-12's Tom Hansen Conference Medal as well as the football team's defensive MVP and Guy Flaherty Award recipient as the team's most inspirational player. Honors also included second team All-American by Pro Football Focus, which also named him Pac-12 Player of the Year. He was a semifinalist for the Lott IMPACT Trophy.
- As a junior (2019), started all 13 games and led the team with 79 tackles, four interceptions, 17 passes defensed and three forced fumbles (tied).
 Added 5.5 tackles for loss and a fumble recovery. Honors included first team All-Pac-12, CoSIDA Academic All-District 8 team, second team Pro Football Focus All-America, first team Pro Football Focus All-Pac-12, first team Associated Press All-Pac-12 and Pac-12 Academic Honor Roll. Won

- the Husky Excellence Award and the 101 Club Academic Award. Named the MVP of the Las Vegas Bowl against Boise State (12/21) after totaling nine tackles, a half tackle for loss, a forced fumble and an interception in the win.
- As a sophomore (2018), played in all 14 games with three starts and totaled 29 tackles, five passes defensed, one forced fumble and one fumble recovery. Won the team's Most Outstanding Special Teams Player award and earned second team All-Pac-12 honors as an all-purpose/special teams player. Also named first team Academic All-Pac-12.
- As a true freshman (2017), played in all 13 games and registered 19 tackles, 0.5 tackles for loss and one pass defensed.
- Graduated from Washington in December 2020 with a degree in communications.

- Married to Danelle.
- Attended West Linn (Ore.) High School, where he was named first team 6A All-State at cornerback and second team at running back as a senior in 2016. Also first team All-Three Rivers League at both positions and first team USA Today All-Oregon at defensive back, he helped lead the Lions to a 14-0 record, including five wins in the 6A state playoffs. Rushed for 702 yards and 10 touchdowns, caught 19 passes for 249 yards and six touchdowns, and added three interceptions.
- Listed by ESPN.com as the No. 213 overall prospect and as the No. 19 cornerback in the country, and as the No. 2 prospect in Oregon. Ranked the No. 151 overall recruit and No. 17 cornerback in the country by Scout.com, while 247sports.com listed him at No. 2 in Oregon, No. 25 in the nation at cornerback and No. 193 overall.
- As a junior in 2015, earned first team All-Three Rivers League on both sides of the ball.
- Follow Molden on Twitter and on Instagram at @elijahmolden24.
- · Son of Christin and Alex Molden.
- Born Elijah Monroe Molden on Jan. 30, 1999 in New Orleans, La.

										ΕL	IJ	A	1	M	DI	LD	E	V'S	S G/	ME	-E	BY-	GA	١N	ΙΞ	i I											
2021 Te	nnessee	Titans	3															ī	Nov 13	Den	W	S	3	2	1	0.0	0.0	1	1	0	0	0	0	0	0	0	0
Date	Opp	W/L	P/S	Tot S	Solo	Asst	Sk	- Yds	QBP	TFL	Int-	/ds -	TD I	D F	F FI	R - Yo	ds Sp	гΙ	Nov 17	@ GB	W	IA															
Sept 12	Ari	L	р	2	2	0	0.0	0.0	0	0	0	0	0	0	0	0	0)	Nov 27	Cin	L	р	2	2	0	0.0	0.0	0	0	0	0	0	0	0	0	0	0
Sept 19	@ Sea	W	p	2	0	2	0.0	0.0	0	0	0	0	0	0	0	0	0)	Dec 4	@ Phi	L	ΙÀ															
Sept 26	Ind	W	p	1	1	0	0.0	0.0	0	0	0	0	0	0	0	0	0)	Dec 11	Jax					Р	laced	on iniur	ed rese	rve De	ec. 7.	2022						
Oct 3	@ NYJ	L	p	0	0	0	0.0	0.0	0	0	0	0	0	0	0	0	0)	Totals		7-5	2/1	5	4	1	0.0	0.0	1	1	0	0	0	0	0	0	0	0
Oct 10	@ Jax	W	p	3	3	0	0.0	0.0	0	0	0	0	0	0	1	0	0)																			
Oct 18	Buf	W	S	8	6	2	0.0	0.0	0	1	0	0	0	0	0	0	0	1	2023 Te	nnessee	Titan:	S															
Oct 24	KC	W	S	8	6	2	0.0	0.0	0	0	0	0	0	0	0	0	0)	Date	Opp	W/L	P/S	Tot S	Solo A	Asst	Sk	- Yds	QBP	TFL	Int-	Yds -	TD	PD I	F F	R - Yd	s Sr	тο
Oct 31	@ Ind	W	S	2	2	0	0.0	0.0	0	0	1	2	1	2	0	0	0)	Sept 10	@ NO	L	р	8	6	2	0.0	0.0	0	0	0	0	0	1	0	0	0	0
Nov 7	@ LAR	W	S	8	6	2	0.0	0.0	0	0	0	0	0	0	0	0	0)	Sept 17	LAC	W	Š	4	3	1	0.0	0.0	0	0	0	0	0	0	0	0	0	1
Nov 14	NO	W	р	4	1	3	0.0	0.0	1	0	0	0	0	0	0	0	0	1	Sept 24	@ Cle	L	р	4	2	2	0.0	0.0	0	1	0	0	0	0	0	0	0	0
Nov 21	Hou	L	p	6	3	3	0.0	0.0	2	0	0	0	0	1	0	0	0)	Oct 1	Cin	W	ΙÀ															
Nov 28	@ NE	L	S	0	0	0	0.0	0.0	0	0	0	0	0	0	0	0	0)	Oct 8	@ Ind	L	р	3	1	2	0.0	0.0	1	0	0	0	0	0	0	0	0	0
Dec 12	Jax	W	S	5	2	3	0.0	0.0	0	0	0	0	0	0	0	0	0)	Oct 15	Bal	L	ΙÀ															
Dec 19	@ Pit	L	p	4	4	0	0.0	0.0	3	1	0	0	0	0	0	0	0)	Oct 29	Atl	W	S	7	2	5	0.0	0.0	0	0	0	0	0	0	0	0	0	0
Dec 23	SF	W	R/C																Nov 2	@ Pit	L	S	5	3	2	0.0	0.0	0	0	0	0	0	0	0	0	0	0
Jan 2	Mia	W	S	1	0	1	0.0	0.0	0	0	0	0	0	1	0	1)	Nov 12	@ TB	L	S	8	6	2	0.0	0.0	0	0	0	0	0	0	0	0	0	0
Jan 9	@ Hou		р	6	6	0	0.0	0.0	0	1	0	0	0	0	0	0)	Nov 19	@ Jax	L	S	5	3	2	0.0	0.0	1	0	0	0	0	0	0	0	0	0
Totals		12-5	16/7	60	42	18	0.0	0.0	6	3	1	2	1	4	1	1	0	2	Nov 26	Car	W	р	4	3	1	0.0	0.0	0	0	0	0	0	0	0	0	0	0
Playoffs																			Dec 3	Ind	L	р	2	2	0	0.0	0.0	0	0	0	0	0	0	0	1	1	0
Jan 22	Cin	L	S	2	0			0.0	0	0	0	0	0		_)	Dec 11	@ Mia	W	р	0	0	0	0.0	0.0	0	0	0	0	0	0	0	0	0	0
Totals		0-1	1/1	2	0	2	0.0	0.0	0	0	0	0	0	0	0	0	0	0	Dec 17	Hou	L	р	3	3	0	0.0	0.0	2	0	1	44	1	2	0	0	0	0
																			Dec 24	Sea	L	S	6	3	3	0.0	0.0	0	0	0	0	0	0	0	0	0	0
	nnessee		-															_	Dec 31	@Hou																	
Date	Орр			Tot S	Solo	Asst	Sk	- Yds	QBP	TFL	Int - \	/ds -	TD I	PD F	F F	R - Yo	ds Sp	_	Jan 6/7	Jax																	_
Sept 11		L																	Totals		5-10	13/6	59	37	22	0.0	0.0	4	1	1	44	1	3	0	1	1	1
Sept 19	@ Buf		IR																																		
Sept 25			IR																																		
Oct 2	@ Ind		IR																																		
Oct 9	@ Was		IR																																		
Oct 23	Ind		IR																																		
Oct 30	@ Hou																																				
Nov 6	@ KC	L	IK																																		
																		'	ı																		

					ELIJ	AH N	IOL	DEN	'S N	FL S	TAT	ISTI	CS						
REGUI	LAR SEASON			TAC	KLES						INT	ERCE	PTIO	NS		FUN	/IBLE	S	
Year	Team	GP	GS	Tot	Solo	Asst	Sk	Yds	QBP	TFL	No	Yds	Lg	TD	PD	FF	FR	Yds	SpT
2021	Tennessee	16	7	60	42	18	0.0	0.0	6	3	1	2	2t	1	4	1	1	0	2
2022	Tennessee	2	1	5	4	1	0.0	0.0	1	1	0	0	0	0	0	0	0	0	0
2023	Tennessee	13	6	59	37	22	0.0	0.0	4	1	1	44	44t	1	3	0	1	1	1
NFL To	otals	31	14	124	83	41	0.0	0.0	11	5	2	46	44t	2	7	1	2	1	3
																•			
PLAYO	OFFS			TAC	KLES						INT	ERCE	PTIO	NS		FUN	/IBLE	S	
Year	Team	GP	GS	Tot	Solo	Asst	Sk	Yds	QBP	TFL	No	Yds	Lg	TD	PD	FF	FR	Yds	SpT
2021	Tennessee	1	1	2	0	2	0.0	0.0	0	0	0	0	0	0	0	0	0	0	0
NFL To	otals	1	1	2	0	2	0.0	0.0	0	0	0	0	0	0	0	0	0	0	0
Single	-Game Highs								Add	litiona	I Stat	istics							
	s - 8 (Five tim	es. la	st at	Гатра	a Bav	11/12/2	(3)							ercepti	ion ret	urn at	India	napoli	S.
	ptions - 1 (Twi			-	_														/17/23)
	Defensed - 2						-			, ,	, ,							, , , , ,	,
	s For Loss - 1	•							Play	off Si	nale-	Game	High	S					
	Fumbles - 1 a	•					0/2-1/	20)		kles - :	_				١				
	e Recoveries -			•		•	e 12/2	1/23)	140	KICS A	L V3. C)	iau (17		,				
	rback Pressure						3 12/3	123)											
				J	`	,		/4 <i>7/</i> 22\											
Special	Teams Tackles -																		



CHRIS MOORE

WIDE RECEIVER • 6'1" • 200 LBS • COLLEGE: CINCINNATI ACQUIRED: UNRESTRICTED FREE AGENT - 2023 (HOU) NFL EXPERIENCE (NFL/TITANS): 8/1 • HOMETOWN: TAMPA, FLA. GAMES PLAYED/GAMES STARTED: 104/17 (PLAYOFFS: 3/0)

PRO: The Titans signed free agent Chris Moore during the 2023 offseason to add experience and depth to the wide receiving corps. The 6-foot-1-inch, 200-pounder entered the NFL as a fourth-round draft pick of the Baltimore Ravens in 2016 and spent his first five seasons with the club amassing 47 receptions for 511 yards with four touchdowns. The University of Cincinnati product joined the Houston Texans as a free agent in 2021 and notched 69 catches for 775 yards with four receiving scores in two campaigns (2021-22). The Tampa, Fla., native has also excelled on special teams during his career having posted 21 career tackles and returned 46 kickoffs for 1,080 yards.

CAREER HIGHLIGHTS:

- In 2022, Moore enjoyed one of his most successful seasons tallying career highs with 48 receptions and 548 receiving yards to go along with two receiving scores for the Texans.
- In his first season with the Texans in 2021, Moore registered a then career-high 21 catches for 227 receiving yards with two touchdowns.
- In 2018, Moore served as a key contributor on the Ravens' special teams, registering 22 kickoff returns for 491 yards. He also recorded a then career-high 19 catches for 196 yards and a score, helping Baltimore produce a then-single-season team-record 5,999 total net yards.

TITANS TIDBITS:

- Moore has eight career receiving touchdowns during his NFL career, but he has also found the end zone in some unique ways. He has scored two touchdowns on the punt coverage unit, returning a blocked punt for a score and recovering a muffed punt snap in the end zone for a touchdown, both in 2016. He also recovered a teammate's fumble in the end zone for a touchdown in 2017.
- Moore owns an impressive sneaker collection. His favorites are the Jordan Playoff 12s. He has three pairs a golfing pair, a lawn work pair and a pair to go out in.

CAREER TRANSACTIONS:

- The Tampa, Fla., native was originally selected by the Baltimore Ravens in the fourth round (107th overall) of the 2016 NFL Draft.
- Signed by the Ravens as an unrestricted free agent on March 24, 2020.
- Signed by the Houston Texans as an unrestricted free agent on March 24, 2021.
- Released by the Texans on Aug. 31, 2021 and signed to the team's practice squad a day later.
- Activated from the Texans' practice squad to the active roster standard elevation on Sept. 23, 2021.
- Activated from the Texans' practice squad to the active roster standard elevation on Oct. 9, 2021.
- Signed by the Texans to their active roster from the practice squad on Oct. 12, 2021.
- Signed by the Texans as an unrestricted free agent on March 24, 2022.
- Signed by the Titans as an unrestricted free agent on April 19, 2023.

SEASON RECAPS:

2023 (15/4 - Tennessee): Ranks fourth on the team with 362 receiving yards. Has tied for the team lead in rushing yards once in 2023 (at JAX). Has tied for the team lead in special teams tackles once in 2023 (vs. CIN).

- At New Orleans (9/10), made his Titans debut as a reserve at wide receiver and on special teams.
- Against L.A. Chargers (9/17), played as a reserve at wide receiver and hauled in a 49-yard reception. Got the Titans' final touchdown drive started

- with a 49-yard grab to the Chargers' 33-yard line in the fourth quarter.
- At Cleveland (9/24), saw action as a reserve at wide receiver and hauled in two receptions for 41 yards. Hauled in a 33-yard bomb down the right sideline on fourth-and-five late in the second quarter.
- Against Cincinnati (10/1), started at wide receiver and hauled in a 44-yard reception. Posted a tackle and a forced fumble on special teams. Set up the Titans' third touchdown of the afternoon with a 44-yard reception down the right sideline late in the first half. Forced a Trenton Irwin fumble on a punt return but the loose ball was recovered by the Bengals early in the fourth quarter.
- At Indianapolis (10/8), played as a reserve at wide receiver.
- In London, against Baltimore (10/15), started at wide receiver and caught one pass for six yards before leaving the game midway through the third quarter with an injury.
- Against Atlanta (10/29), played as a reserve at wide receiver and on special teams.
- At Pittsburgh (11/2), saw action as a reserve at wide receiver and snared one reception for 29 yards.
- At Tampa Bay (11/12), played as a reserve at wide receiver and caught two passes for 21 yards.
- At Jacksonville (11/19), saw action as a reserve at wide receiver and caught one pass for 49 yards. Rushed for 38 yards on an end around in the first quarter. Led the team with 87 scrimmage yards. Set up the Titans second touchdown with a 49-yard grab on a deep ball in the final stanza.
- Against Carolina (11/26), started at wide receiver in his 100th career regular season game and collected three receptions for 41 yards. Rushed once for one yard and returned one kickoff for 21 yards. Extended the Titans' opening touchdown drive with a 12-yard catch on third-and-three in the first quarter.
- Against Indianapolis (12/3), started at wide receiver and caught one pass for 12 yards. Extended the Titans' second scoring drive with a 12-yard grab on third-and-nine in the first stanza.
- At Miami (12/11), played as a reserve at wide receiver and caught one pass for 22 yards. Returned one kickoff for 23 yards. Notched a special teams tackle on coverage units. Helped set up the Titans' initial touchdown with a 22-yard grab in the second quarter.
- Against Houston (12/17), posted three receptions for 39 yards. Returned one kickoff for 19 yards.
- Against Seattle (12/24), caught one pass for nine yards and returned one kickoff for 26 yards.
- **2022 (16/7 Houston):** Played in 16 games with seven starts at wide receiver and tallied career highs in receptions (48) and receiving yards (548) to go along with two receiving scores. His 321 receiving differential from 2022 to 2021 was the 18th-highest among all NFL wide receivers. Was inactive for one contest.
- Against Philadelphia (11/3), started at wide receiver and snared four passes for 43 yards with a 13-yard touchdown reception from Davis Mills.
- At N.Y. Giants (11/13), posted three receptions for 70 yards.
- At Dallas (12/11), hauled in a career-high 10 passes for a career-best 124 yards, and led the team in both categories.
- **2021 (12/1 Houston):** Played in 12 games with one start in his first season with the Texans, posting a then career-high 21 catches for 227 receiving yards with two touchdowns. Posted five special teams stops. Spent the first two weeks on the Texans' practice squad. Was inactive for one contest and missed one game on the reserve/COVID-19 list.
- Against New England (10/10), recorded five receptions for a season-high 109 yards, which were both career highs. Caught a 67-yard touchdown

pass from Davis Mills, the longest reception of his career and his first score as a member of the Texans.

- Against L.A. Chargers (12/26), caught four passes for 40 yards, his second-highest receiving yardage total of the season.
- Against Tennessee (1/9), tallied three receptions for 38 yards with a 28-yard touchdown pass from Davis Mills.

2020 (3/0, 1/0 - Baltimore): Appeared as a reserve in three regular season games and totaled two special teams tackles. Was inactive for the first six games of the season. Placed on injured reserve on Nov. 7 and missed seven games before being designated to return on Dec. 21. Saw action as a reserve in one postseason contest and was inactive for another.

2019 (14/1, 1/0 - Baltimore): Played in 14 games with one start at wide receiver and caught three passes for 21 yards. Also returned four kickoffs for 81 yards and posted four special teams tackles on coverage units. Was inactive for two games. Played as a reserve in the postseason matchup and collected a special teams tackle.

2018 (16/0, 1/0 - Baltimore): Saw action in all 16 games for the first time and recorded a then career-high 19 catches for 196 yards with a touchdown. Served as a key contributor on special teams registering 22 kickoff returns for 491 yards and notching four special teams stops. Played in a reserve role in his first postseason contest and collected two special teams stops.

- Against Atlanta (12/2), caught a 21-yard pass from Sam Koch on a fake punt to help the Ravens convert on fourth down in the 26-16 win.
- Against Tampa Bay (12/16), caught a five-yard touchdown pass and logged a season-high 92 kickoff return yards.

2017 (13/4 - Baltimore): Appeared in 13 games with four starts at wide receiver and tallied 18 catches for 248 yards with three touchdowns, all of which set then career-high marks. Was also a key special teamer in which he returned 13 kickoffs for 346 yards (26.6 avg.) and posted a special teams stop. Was inactive for three contests.

- At Minnesota (10/22), caught his first career receiving touchdown on a 13-yard pass from Joe Flacco in the fourth quarter.
- Against Miami (10/26), recovered a Ryan Mallett fumble in the end zone for a touchdown in a 40-0 win.
- At Pittsburgh (12/10), registered three catches for 48 yards with a touchdown. Hauled in a 30-yard touchdown from Joe Flacco in the second stanza

2016 (15/0 - Baltimore): Saw action as a reserve in 15 games as a rookie and totaled seven receptions for 46 yards. Added seven kickoff returns for 162 yards (23.1 avg.) and four special teams tackles. Was inactive for one contest.

 Against Buffalo (9/11), made his NFL debut in Week 1 and caught one pass for 13 yards.

- At N.Y. Jets (10/23), scored his first-career touchdown, recovering a muffed snap in the end zone.
- Against Pittsburgh (11/6), scored a touchdown in his second-straight game, returning a blocked punt 14 yards for a score in the 21-14 victory.

COLLEGE:

- Appeared in 50 games with 34 starts for the University of Cincinnati and totaled 119 receptions for 2,301 yards and 26 touchdowns over four seasons (2012-15). He left the school as the Bearcats' all-time leader in touchdown receptions and ranked sixth in receiving yards in program history.
- As a senior (2015), appeared in 12 games and caught 40 passes for 870 yards with seven touchdowns, while amassing a 21.8-yard per reception average which was good for eighth-best nationally.
- As a junior (2014), played in 13 games and amassed 30 receptions for 673 yards and eight touchdowns. Set the NCAA FBS record for yards per reception average (73.7) when he totaled three receptions for 221 yards and three touchdowns (60, 83, 78 yards) against Ohio State (9/27).
- As a sophomore (2013), saw action in 13 games and made 45 receptions with nine touchdowns, both college career bests.
- As a redshirt freshman (2012), totaled four receptions for 113 yards and two touchdowns to go along with a special teams tackle.
- Redshirted during the 2011 season.
- · Graduated with a criminal justice degree from Cincinnati.

PERSONAL:

- Attended Thomas Jefferson (Fla.) High School, where he led the team to an undefeated season and a Class 3A State Championship in 2010.
- As a senior (2010), tallied 49 receptions for 1,500 yards and 21 touchdowns, and led 3A District 8 in receiving yards, touchdowns and yards per catch.

TD 0

0

0

1

0

0

0

0

0

1

0

0

3

12

17

23

0

16

0

22

23

30t

0

20

6t **30t**

- Son of Jennifer Moore.
- Follow Moore on Instagram at @chris.moore.
- Born Christopher Moore on June 16, 1993, in Tampa, Fla.

2016 Balti	imore	Ravens				CEIVING				2017 Balt	imore	Ravens			RE	CEIVING
Date		Орр.	W/L	P/S	No	Yds	Avg	Lg	TD	Date		Opp.	W/L	P/S	No	Yds
Sept 11		Buf	W	р	1	13	13.0	13	0	Sept 10	@	Cin	W	р	0	0
Sept 18	@	Cle	W	р	1	9	9.0	9	0	Sept 17		Cle	W	ΙÀ		
Sept 25	@	Jax	W	р	1	2	2.0	2	0	Sept 24	@	Jax	L	р	0	0
Oct 2		Oak	L	р	1	6	6.0	6	0	Oct 1		Pit	L	ΙÀ	1	12
Oct 9		Was	L	IA						Oct 8	@	Oak	W	IA		
Oct 16	@	NYG	L	р	0	0	-	0	0	Oct 15		Chi	L	р	3	44
Oct 23	@	NYJ	L	р	2	11	5.5	8	0	Oct 22	@	Min	L	Ś	2	36
Nov 6		Pit	W	р	0	0	-	0	0	Oct 26		Mia	W	р	0	0
Nov 10		Cle	W	р	0	0	-	0	0	Nov 5	@	Ten	L	p	1	16
Nov 20	@	Dal	L	р	0	0	-	0	0	Nov 19	@	GB	W	p p	0	0
Nov 27		Cin	W	р	0	0	-	0	0	Nov 27		Hou	W	Š	3	37
Dec 4		Mia	W	р	0	0	-	0	0	Dec 3		Det	W	р	3	32
Dec 12	@	NE	L	р	1	5	5.0	5	0	Dec 10	@	Pit	L	p p	3	48
Dec 18		Phi	W	р	0	0	-	0	0	Dec 17	@	Cle	W	р	0	0
Dec 25	@	Pit	L	р	0	0	-	0	0	Dec 23		Ind	W	Š	2	29
Jan 01	@	Cin	L	р	0	0	-	0	0	Dec 31		Cin	L	S	1	6
Totals			8-8	15/0	7	46	6.6	13	0	Totals			9-7	13/4	18	248

Section Sect							CHRIS	MO	ORE	e's G	AME-I	BY.	-GA	ME	CON	T.				
Sept 3	2018 Balt	imore	Ravens														ECEIVING			
Sept 13 Sept 1					P/S			Avg	Lg	TD	1			W/L	P/S			Avg	Lg	TD
Sept 30		_										_								
Sept 20		@						4.5				@				٥	0		٥	0
Color 1		@				•		19.0				@				U	U	-	U	U
Cat 14											1	•				5	109	21.8	67t	1
Date				W		3	12		6	0		@		L						0
Nov 1	Oct 21		NO	L	p	1	14	14.0	14	0	Oct 24	@	Ari	L	S	0	0	-	0	0
Nov 18		@		L		=						_								
Nov. 25				_		1					1									
Dec Dec Bar C						1						w								
Dec 0 KC		@				1	•		•								-	-4.0		
Dec Till W						0		-								•	•	-		
Dec Dec				W		1	5	5.0	5t	1		@	Jax	W	р	0	0	-		0
Totals		@	LAC		p		8		8	0	Dec 26			W	р	4	40	10.0	23	0
Playoffs			Cle									@								
Series LaC L D O O C O O O O O O O				10-6	16/0	19	196	10.3	30	1			Ten							
Totals			LAC	1	n	٥	٥	_	٨	0	lotais			4-13	12/1	21	227	10.8	b/t	2
Date			LAC	0-1				•			2022 Hou	iston	Texans			RF	ECFIVING			
2019 Bathwore Reverse RECEVING 2019	Totals			• •	170	·	•		·	·		101011		W/L	P/S			Avq	Lq	TD
Date Opp. WIL PIS No Yds Avg Lq TD Sept 18 @ Den L p 2 14 7,0 9 0 0 Sept 18 Sept 18 W W P O O O O O O O O O	2019 Balt	imore	Ravens			RE	CEIVING													
Sept 15					P/S			Avg							р					
Sept 22 0		@						-				@								
Sept 29						•		-	-							0	0	-	0	0
Oct 13		@				-	-	-	-							2	20	10.0	12+	1
Dat 13		@				-			-			w								,
Oct 20		•				-	-	9.0												
Nov 17		@		W		1	3					@	NYG	L		3				0
Nov 17	Nov 3		NE	W	p	0	0	-	0	0	Nov 20		Was	L	p	5	20	4.0	11	0
Nov 25		@									Nov 27	@			р					
Dec SF W P 0 0 0 - 0 0 0 0 0 0		_										_				-				
Dec 8		@						-				@								
Dec 12		@				•		-	-			@				-				
Dec 2		w					•		-			w								
Dec 29		@				•	•	-	-			@								
Playoffs Jan 11				W		0	0	-	0	0				2-13-1	16/7		548			
Jan 11				14-2	14/1	3	21	7.0	13	0										
Totals			_			•	•		•	•		nesse			D/0					
Sept 17			Ien									@								
Sept 24 Q Cle L P 2 41 20.5 33 0	Totals			0-1	1/0	U	U	0.0	U	U		w		_	r	-	-		-	
Date Opp. W/L P/S No Yds Avg Lg TD Ct 1 Cin W S 1 44 44.0 44 0 Sept 13 Cle W IA IA IA Ct 15 Bal L S 1 6 6.0 6 0 0 Ct 15 Ct 15 Bal L S 1 6 6.0 6 0 0 Ct 15 Ct 15 Bal L S 1 6 6.0 6 0 0 Ct 15 Ct 15 Bal L S 1 6 6.0 6 0 0 Ct 14 @ Was W IA IA IA IA IA IA IA	2020 Balt	imore	Ravens			RE	CEIVING					@								
Sept 13					P/S			Avg	Lg	TD		0								
Sept 28 KC	Sept 13										Oct 8	@				0				
Oct 4 @ Was W IA Oct 11 Cin W IA Oct 11 Cin W IA Oct 18 @ Phi W IA Nov 1 Pit L p 0 0 - 0 0 Nov 2 @ Pit L p 1 49 49.0 49 0 Nov 1 Pit L p 0 0 - 0 0 Nov 26 Car W 3 41 13.7 22 0 Nov 15 @ NE L IR		@																		
Oct 11 Cin W IA IA <td< td=""><td></td><td><u>e</u></td><td></td><td></td><td></td><td></td><td></td><td></td><td></td><td></td><td></td><td>•</td><td></td><td></td><td></td><td></td><td></td><td></td><td></td><td></td></td<>		<u>e</u>										•								
Oct 18 @ Phi W IA IA Nov 1 Pit L p 0 0 - 0 0 - 0 0 Nov 19 @ Jax L p 1 49 49.0 49 0 Nov 1 Pit L p 0 0 - 0 0 Nov 26 Car W S 3 41 13.7 22 0 Nov 15 @ NE L IR		@														-				
Nov 1		@																		
Nov 8 @ Ind W IR Nov 15 @ NE L IR Nov 15 @ NE L IR Nov 22 Ten L IR Dec 2 @ Pit L IR Dec 8 Dal W IR Dec 14 @ Cle W IR Dec 27 NYG W p 0 0 0 - 0 0 Jan 3 @ Cin W p 0 0 0 - 0 0 Jan 3 @ Cin W p 0 0 0 0 0 0 0 Playoffs Jan 10 @ Ten W IA Jan 16 @ Buf L p 0 0 0 - 0 0		٥				0	0	-	0	0		٣				-				
Nov 15 @ NE L IR Nov 22 Ten L IR Nov 22 Ten L IR Dec 2 @ Pit L IR Dec 8 Dal W IR Dec 14 @ Cle W IR Dec 27 NYG W p 0 0 0 - 0 0 Jan 3 @ Cin W p 0 0 0 - 0 0 Playoffs Jan 10 @ Ten W IA Jan 16 @ Buf L p 0 0 0 - 0 0 Nov 15 @ Mia W p 1 22 22.0 22 0 Dec 17 Hou L p 3 3 39 13.0 23 0 Dec 24 Sea L p 1 9 9.0 9 0 Dec 24 Sea L p 1 9 9.0 9 0 Dec 24 Sea L p 1 9 9.0 9 0 Dec 27 Totals 5-10 15/4 18 362 20.1 49 0 Totals 11-5 3/0 0 0 0 0 0 0 Playoffs Jan 10 @ Ten W IA Jan 16 @ Buf L p 0 0 0 - 0 0		@				·	Ť		•	·										
Nov 22 Ten L IR Dec 2 @ Pit L IR Dec 8 Dal W IR Dec 14 @ Cle W IR Dec 20 Jax W IR Dec 27 NYG W p 0 0 0 - 0 0 Jan 3 @ Cin W p 0 0 0 - 0 0 Totals 11-5 3/0 0 0 0 0.0 0 0 Playoffs Jan 10 @ Ten W IA Jan 16 @ Buf L p 0 0 0 - 0 0	Nov 15			L							Dec 11	@				1			22	
Dec 8 Dal W IR Dec 14 @ Cle W IR Dec 20 Jax W IR Dec 27 NYG W p 0 0 0 - 0 0 Jan 3 @ Cin W p 0 0 0 - 0 0 Totals 11-5 3/0 0 0 0 0.0 0 Playoffs Jan 10 @ Ten W IA Jan 16 @ Buf L p 0 0 0 - 0 0		_																		
Dec 14 @ Cle W IR Dec 20 Jax W IR Dec 27 NYG W p 0 0 - 0 0 Jan 3 @ Cin W p 0 0 0 - 0 0 Totals 11-5 3/0 0 0 0 0 0 0 Playoffs Jan 10 @ Ten W IA Jan 16 @ Buf L p 0 0 0 - 0 0		@										_		L	р	1	9	9.0	9	0
Dec 20		@										@								
Dec 27 NYG W p 0 0 - 0 0 Jan 3 @ Cin W p 0 0 - 0 0 Totals 11-5 3/0 0 0 0 0 Playoffs Jan 10 @ Ten W IA Jan 16 @ Buf L p 0 0 - 0 0		w											Jax	5_10	15//	19	262	20.4	/0	n
Jan 3 @ Cin W p 0 0 - 0 0 Totals 11-5 3/0 0 0 0 0 Playoffs Jan 10 @ Ten W IA Jan 16 @ Buf L p 0 0 - 0 0						0	0	-	Λ	0	101013			J-10	13/4	10	302	40.1	73	v
Totals 11-5 3/0 0 0 0 Playoffs Jan 10 @ Ten W IA Jan 16 @ Buf L p 0 0 - 0 0		@						-												
Playoffs Jan 10 @ Ten W IA Jan 16 @ Buf L p 0 0 - 0 0			2					0.0												
Jan 16 @ Buf L p 0 0 - 0 0	Playoffs																			
				W		_				_										
		@	Buf	L				-												
	iotais			1-1	1/0	U	U	-	U	U	1									

						OKL		- OIAII						
REGU	LAR SEASON				REC	EIVING				RUSH	IING			
Year	Team	GP	GS	No	Yds	Avg	Lg	TD	Att	Yds	Avg	Lg	TD	
2016	Baltimore	15	0	7	46	6.6	13	0	3	19	6.3	10	0	
2017	Baltimore	13	4	18	248	13.8	30t	3	2	-9	-4.5	-4	0	
2018	Baltimore	16	0	19	196	10.3	30	1	5	17	3.4	9	0	
2019	Baltimore	14	1	3	21	7.0	13	0	1	0	0.0	0	0	
2020	Baltimore	3	0	0	0	-	0	0	0	0	-	0	0	
2021	Houston	12	1	21	227	10.8	67t	2	0	0	-	0	0	
2022	Houston	16	7	48	548	11.4	52	2	3	3	1.0	3	0	
2023	Tennessee	15	4	18	362	20.1	49	0	2	39	19.5	38	0	
NFL T	otals	104	17	134	1,648	12.3	67t	8	16	69	4.3	38	0	_
				•					•					

CHRIS MOORE'S NFL STATISTICS

REGU	LAR SEASON		Pl	JNT RET	URNS			KI	CKOFF RE	ETURNS			
Year	Team	No	FC	Yds	Avg	Lg	TD	No	Yds	Avg	Lg	TD	
2016	Baltimore	0	0	0	-	0	0	7	162	23.1	34	0	
2017	Baltimore	0	0	0	-	0	0	13	346	26.6	87	0	
2018	Baltimore	0	0	0	-	0	0	22	491	22.3	39	0	
2019	Baltimore	0	0	0	-	0	0	4	81	20.3	26	0	
2023	Tennessee	0	0	0	-	0	0	4	89	22.3	26	0	
NFL T	otals	0	0	0	-	0	0	50	1,169	23.4	87	0	

PLAY	OFFS				RECI	EIVING				RUSH	IING			
Year	Team	GP	GS	No	Yds	Avg	Lg	TD	Att	Yds	Avg	Lg	TD	
2018	Baltimore	1	0	0	0	-	0	0	0	0	-	Ō	0	
2019	Baltimore	1	0	0	0	-	0	0	0	0	-	0	0	
2020	Baltimore	1	0	0	0	-	0	0	0	0	-	0	0	
NFL T	otals	3	0	0	0	-	0	0	0	0	-	0	0	

Single-Game Highs

Receptions - 10 at Dallas (12/11/22)

Receiving Yards - 124 at Dallas (12/11/22)

Long Reception - 67t vs. New England (10/10/21)

Touchdowns - 1 (Eight times, last vs. Philadelphia 11/3/22)

Rushes - 1 (16 times, last vs. Carolina 11/26/23)

Rushing Yards - 38 at Jacksonville (11/19/23)

Long Rush - 38 at Jacksonville (11/19/23)

Kickoff Returns - 5 at Pittsburgh (12/10/17)

Kickoff Return Yards - 124 vs. Cincinnati (12/31/17)

Kickoff Return Long - 87 vs. Cincinnati (12/31/17)

Additional Statistics

Special Teams Tackles - 4 (2016), 1 (2017), 4 (2018), 4 (2019),

2 (2020), 5 (2021), 1 (2022), 2 (2023)

Miscellaneous Tackles - 1 (2016), 1 (2023)

Fumble Recoveries - 1 (2016), 2 (2017)

Special Teams Forced Fumbles - 1 (2023)

Special Teams Fumble Recoveries - 1 (2016)

Miscellaneous Touchdowns - 3 (0-yard muffed snap in the end zone at N.Y. Jets, 10/23/16; 14-yard return of blocked punt vs. Pittsburgh, 11/6/16; 0-yard fumble recovery in the end zone vs.

Miami, 10/26/17)

Additional Playoff Statistics

Special Teams Tackles - 2 (2018), 1 (2019)

Miscellaneous Tackles - 1 (2018)



42 CALEB MURPHY

OUTSIDE LINEBACKER • 6'3" • 254 LBS • COLLEGE: FERRIS STATE ACQUIRED: FREE AGENT - 2023 • NFL EXPERIENCE (NFL/TITANS): ROOKIE

HOMETOWN: DOWAGIAC, MICH.

GAMES PLAYED/GAMES STARTED: 2/0 (PLAYOFFS: 0/0)

PRO: The Titans signed Caleb Murphy as a rookie free agent after the 2023 NFL Draft. The 6-foot-3-inch, 254-pounder made the 53-man roster out of training camp and posseses a strong pass-rushing abillity, setting the NCAA single-season record with 25.5 sacks his senior season. The Dowagiac, Mich., native played three seasons (2020-22) at Ferris State and tallied 156 tackles, 40 sacks, 60.5 tackles for loss and eight forced fumbles. Following the 2019 season, he transferred to Ferris State from Grand Valley State where he played in eight games, recording 13 tackles and one sack.

CAREER HIGHLIGHTS:

 Murphy set an NCAA single-season record with 25.5 sacks his senior year. He also tied the NCAA record with 39 tackles for loss.

TITANS TIDBITS:

- Murphy became the first DII player ever to win the Ted Hendricks Award, given to the nation's top defensive end.
- Murphy was a two-time National Champion with the Ferris State Bulldogs.

CAREER TRANSACTIONS:

• The Dowagiac, Mich., native was signed by the Titans as an undrafted free agent on May 12, 2023.

SEASON RECAPS:

2023 (2/0): Has tied for the team lead in special teams tackles once in 2023 (vs. SEA). Made his NFL debut against Cincinnati (10/1/23).

- At New Orleans (9/10), was inactive.
- Against L.A. Chargers (9/17), was inactive.
- At Cleveland (9/24), was inactive.
- Against Cincinnati (10/1), played as a reserve on special teams and saw limited snaps at outside linebacker in his first career NFL contest.
- At Indianapolis (10/8), was inactive.
- In London, against Baltimore (10/15), was inactive.
- · Against Atlanta (10/29), was inactive.
- At Pittsburgh (11/2), was inactive.
- At Tampa Bay (11/12), was inactive.
- At Jacksonville (11/19), was inactive.
- Against Carolina (11/26), was inactive.
- Against Indianapolis (12/3), was inactive.
- At Miami (12/11), was inactive.
- Against Houston (12/17), was inactive.
- Against Seattle (12/24), registered a special teams tackle on coverage units.

COLLEGE:

- Murphy played in 29 games over three seasons at Ferris State and tallied 156 tackles, 40 sacks, 60.5 tackles for loss and eight forced fumbles.
 Following the 2019 season, he transferred to Ferris State from Grand Valley State where he played in eight games, recording 13 tackles and one sack.
- As a senior (2022), started in 15 games at Ferris State and recorded 93 tackles, 25.5 sacks, 39 tackles for loss and three forced fumbles. His 25.5 sacks set an NCAA single-season record. He also tied the NCAA record with 39 tackles for loss while helping Ferris State to repeat as DII national champions. He became the first DII player ever to win the Ted Hendricks Award, given to the nation's top defensive end. Murphy was named GLIAC Player of the Year, won the Gene Upshaw Award, given to the best DII lineman and received the Cliff Harris award as the nation's small college.

defensive player of the year.

- As a junior (2021), appeared in 14 games and recorded 63 tackles, 14.5 sacks, 21.5 tackles for loss, five forced fumbles and one interception while helping lead his team to the DII championship. He was named the GLIAC Defensive Lineman of the Year.
- As a sophomore (2020), his season was cancelled due to COVID-19.
 Transferred to Ferris State from Grand Valley State following the 2019 season.
- As a redshirt freshman (2019), appeared in eight games recording 13 tackles and one sack for Grand Valley State.
- · Redshirted in 2018.
- Graduated with a degree in criminal justice from Ferris State in December of 2022.

- Attended Dowagiac Union (Mich.) High School under coach Mike Stanger. Recorded 97 tackles with 27 tackles for loss and 13 quarterback sacks with six fumble recoveries as a senior.
- As a junior, posted 86 tackles with 17 tackles for loss, 15 sacks and four fumble recoveries.
- Scored a touchdown six different ways during his final season (receiving, rushing, passing, interception, fumble recovery, punt return).
- Garnered all-region, all-league and all-state recognition each of his final two seasons. Was a three-year letterwinner.
- Active in football, basketball, wrestling, baseball and tack and field.
- His brother, Cailyn, was a fellow Ferris State football player.
- Son of Tamantha Murphy.
- Follow Murphy on Instagram at @calebamurphy.
- Born Caleb Andrew LaVon Murphy on Dec. 15, 1999 in Niles, Mich.

										C/	\L	Ξ	3	M	U	R	P	H	S G/	ME	- [Y- (GA	M	Ξ												
2023 Ten Date	nessee Opp		P/S	Tot	Solo	Asst	Sk	- Yds	QBP	TFL	Int -	Yds -	-TD	PD	FF	FR-	Yds	SnT	Dec 3 Dec 11	Ind @ Mia	L	IA IA															
Sept 10	@ NO		IA						-,				-						Dec 17	Hou	Ľ	IA															
Sept 17	LAC	W	IA																Dec 24	Sea	L	р	0	0	0	0.0	0.0	0	0	0	0	0	0	0	0	0	1
Sept 24	@ Cle	L	IA																Dec 31	@Hou																	
Oct 1	Cin	W	p	0	0	0	0.0	0.0	0	0	0	0	0	0	0	0	0	0	Jan 6/7	Jax																	
Oct 8	@ Ind	L	IA																Totals		5-10	2/0	0	0	0	0.0	0.0	0	0	0	0	0	0	0	0	0	1
Oct 15	Bal	L	IA																																		
Oct 29	Atl	W	IA																																		
Nov 2	@ Pit	L	IA																																		
Nov 12	@ TB	L	IA																																		
Nov 19	@ Jax	L	IA																																		
Nov 26	Car	W	IA																																		
																			I																		

						EB M	URI	PHY	'S N	FL S									
REGU	LAR SEASON			TAC	KLES						INT	ERCE	PTIOI	NS		FUN	IBLES	3	
Year	Team	GP	GS	Tot	Solo	Asst	Sk	Yds	QBP	TFL	No	Yds	Lg	TD	PD	FF	FR	Yds	SpT
2023	Tennessee	2	0	0	0	0	0.0	0.0	0	0	0	0	0	0	0	0	0	0	1
NFL T	otals	2	0	0	0	0	0.0	0.0	0	0	0	0	0	0	0	0	0	0	1
	e-Game Highs al Teams Tackle	es - 1	vs. S	eattle	(12/24	J/23)													



SEAN MURPHY-BUNTING

CORNERBACK • 6'0" • 195 LBS • COLLEGE: CENTRAL MICHIGAN ACQUIRED: UNRESTRICTED FREE AGENT - 2023 (TB)
NFL EXPERIENCE (NFL/TITANS): 5/1 • HOMETOWN: MACOMB, MICH.
GAMES PLAYED/GAMES STARTED: 65/48 (PLAYOFFS: 6/5)

Super Bowl: 2020

PRO: The Titans entered the 2023 offseason looking to add an experienced piece to their secondary. The club found just that when it signed Super Bowl Champion Sean Murphy-Bunting as an unrestricted free agent on March 21, 2023. The 6-foot, 195-pounder arrived in Tennessee having collected nine total interceptions, including three in the postseason, and 21 passes defensed in four seasons (2019-22) with the Tampa Bay Buccaneers. Murphy-Bunting originally entered the league as a second-round pick of the Buccaneers out of Central Michigan.

CAREER HIGHLIGHTS:

- In 2020, Murphy-Bunting won Super Bowl LV after starting all four postseason contests and collecting 19 tackles and a team-high three interceptions. He also set a career-high with 66 tackles in the regular season.
- Murphy-Bunting recorded an interception in each of his first three career playoff contests, joining Hall of Famers Aeneas Williams (four-consecutive games) and Ed Reed, as well as Jason Sehorn as the only four players in the Super Bowl era with an interception in each of their first three career postseason games.
- In 2019, Murphy-Bunting was selected to the PFWA All-Rookie team after tying for the lead among NFL rookies with three interceptions.

TITANS TIDBITS:

- In 2022, Murphy-Bunting hosted his SMB Champ Camp back home at Chippewa Valley High School. When greeting campers at midfield, Scott Merchant, the head coach at Chippewa Valley, surprised him by retiring his No. 1 jersey. It was the first number to be retired in the school's history.
- Murphy-Bunting attended Central Michigan on a grayshirt offer after receiving zero Division I offers. He made that offer pay off by shining on the field and being named All-Mid-American Conference first team and Central Michigan's Defensive Player of the Year in 2018.
- Murphy-Bunting teamed up with his mother, Kim Murphy, to found Successful Jocks, a non-profit organization dedicated to making a difference in the lives of student-athletes. In 2020, the organization donated \$20,000 in scholarships to two recipients in Michigan and two in the Tampa area. Murphy-Bunting also pledged to donate money back to Successful Jocks for every interception and pass deflection during the 2020 season, and the Buccaneers matched his donation.

CAREER TRANSACTIONS:

- The Macomb, Mich., native was selected by the Tampa Bay Buccaneers in the second round (39th overall) of the 2019 NFL Draft.
- Signed by the Titans as an unrestricted free agent on March 21, 2023.

SEASON RECAPS:

2023 (12/12 - Tennessee): Ranks second on the team lead with six passes defensed. Has led or tied for the team lead in passes defensed four times in 2023 (vs. LAC, vs. BAL, vs. CAR, at MIA). Posted a career-high three passes defensed against the L.A. Chargers (9/17/23).

- At New Orleans (9/10), started at cornerback and notched six tackles and a forced fumble in his Titans debut. Forced a Jamaal Williams fumble that was recovered by the running back late in the fourth quarter.
- Against L.A. Chargers (9/17), started at cornerback and collected five tackles. Led the team with a career-best three passes defensed. Broke up a pass intended for Keenan Allen in the end zone in the first quarter. Defended a pass intended for Mike Williams in the fourth stanza. Batted down a pass intended for Mike Williams on the first play of overtime.
- At Cleveland (9/24), tallied six tackles, a forced fumble and a fumble

recovery. Forced an Elijah Moore fumble, recovered it and returned it five yards to the Browns' 17-yard line late in the first quarter.

- Against Cincinnati (10/1), posted five tackles.
- At Indianapolis (10/8), recorded four tackles and a quarterback pressure.
- In London, against Baltimore (10/15), registered three tackles with an interception. Picked off a Lamar Jackson pass intended to Rashod Bateman and returned it 10 yards to set up a Titans' touchdown in the third quarter.
- Against Atlanta (10/29), notched two tackles.
- At Pittsburgh (11/2), started at cornerback and tallied a tackle before leaving the game in the first quarter with an injury.
- At Tampa Bay (11/12), was inactive.
- At Jacksonville (11/19), was inactive.
- Against Carolina (11/26), returned to the lineup as a starter at cornerback and posted three tackles with a pass defensed and a quarterback pressure.
 Teamed with Jack Gibbens to break up a pass intended for Adam Thielen in the second quarter.
- Against Indianapolis (12/3), registered five tackles and a quarterback pressure.
- At Miami (12/11), notched seven tackles, including two stops for loss and a pass defensed. Helped limit the NFL's top-ranked passing offense to 208 net yards. Stuffed Tyreek Hill for a six-yard loss on a short pass in the first quarter. Stonewalled Raheem Mostert for a three-yard loss on a rush off right end in the third stanza. Forced the Dolphins to settle for a field goal by breaking up a pass intended for Cedrick Wilson Jr. in the end zone on third-and-two midway through the third quarter.
- Against Houston (12/17), tallied a tackle before leaving the game midway through the third quarter with an injury.
- Against Seattle (12/24), was inactive.

2022 (12/5, 1/1 - Tampa Bay): Saw action in 12 games with five starts at cornerback and posted 27 tackles, two interceptions, a forced fumble and seven passes defensed. Was inactive for five contests. Started the postseason contest and recorded six tackles.

- Against Kansas City (10/2), intercepted a Patrick Mahomes pass intended for JuJu Smith-Schuster and returned it 33 yards in the fourth quarter.
- Against L.A. Rams (11/6), produced a season-high six tackles, including a stop for loss.
- Against Carolina (1/1), posted three tackles and intercepted a Sam Darnold pass in the third stanza.
- Against Dallas (1/16), tied a career-best with six tackles in the Wild Card matchup.

2021 (9/8, 1/0 - Tampa Bay): Played in nine games with eight starts at cornerback and notched 42 tackles, three passes defensed and a forced fumble. Placed on injured reserve on Sept. 13 and missed eight games before being designated to return on Nov. 22. Played as a reserve in a Divisional postseason contest and posted four tackles and a fumble recovery. Was inactive for the Wild Card round.

- Against N.Y. Giants (11/22), returned to the lineup and registered seven tackles and a forced fumble.
- At Indianapolis (11/28), notched five tackles and two passes defensed.
- Against Buffalo (12/12), tallied eight tackles in overtime win.
- Against L.A. Rams (1/23), returned to action in Divisional Round matchup, notching four tackles and recovering a fumble to help set up a Buccaneers' touchdown.

2020 (16/13, 4/4 - Tampa Bay): Saw action in all 16 games with 13

starts at cornerback and recorded 66 tackles, three passes defensed, an interception, three stops for loss, a forced fumble and a fumble recovery. Started his first four postseason contests and notched 19 tackles, a teambest three interceptions, a stop for loss and five passes defensed.

- Against Green Bay (10/18), recorded four tackles and a quarterback hit.
 Was a part of a defense that limited the Packers to just 201 net yards, the fewest allowed by a Buccaneers defense since 2010. Aaron Rodgers posted a quarterback rating of 35.4, the third-lowest single-game mark of his career.
- At N.Y. Giants (11/2), posted his first interception of the season, intercepting a pass from Daniel Jones to help set up a Buccaneers' scoring drive. Also had four tackles and two special teams tackles on Monday Night Football.
- Against L.A. Rams (11/23), tallied a career-high 10 tackles, including a career-best two for loss.
- Against Atlanta (1/3), in the fourth quarter, forced a Calvin Ridley fumble and recovered it, helping set up a Buccaneers' touchdown. Also added six tackles and a pass defensed.
- At Washington (1/9), recorded two tackles and intercepted a pass that was deflected by Kevin Minter, helping set up a Buccaneers' touchdown drive in the Wild Card matchup.
- At New Orleans (1/17), intercepted a pass from Drew Brees in the second quarter, returning it to the New Orleans' three-yard line, helping set up Tampa Bay's first touchdown of the day. Finished Divisional playoff game with five tackles, including a stop for loss and two passes defensed. Joined Ronde Barber as the only players in Bucs franchise history to record postseason interceptions in consecutive contests.
- At Green Bay (1/24/21), intercepted a pass from Aaron Rodgers with 34 seconds remaining in the first half, helping set up Tom Brady's touchdown pass to Scotty Miller. Finished the NFC Championship Game with six tackles.
- Against Kansas City in Super Bowl LV (2/7), recorded six tackles and one pass defensed. Part of a defense that forced Patrick Mahomes into a 52.3 passer rating - the lowest of any game in his career (regular season or postseason) - while holding the Chiefs to just nine points.

2019 (16/10 - Tampa Bay): Named to the Pro Football Writers of America All-Rookie team. Played in all 16 games with 10 starts as a rookie and recorded 43 tackles, including a stop for loss, a sack, a team-leading three interceptions (one returned for touchdown), eight passes defensed and a forced fumble. Also added a tackle on special teams. His three interceptions tied for the most among NFL rookies.

- At New Orleans (10/6), registered his first career interception by picking off Teddy Bridgewater. Added four tackles.
- Against New Orleans (11/17), recorded five tackles and one pass defensed.
- At Atlanta (11/24), led the team with nine tackles.
- At Jacksonville (12/1), ended a fourth-quarter Jaguars' drive by intercepting Gardner Minshew II in the end zone to help preserve win.

- At Detroit (12/15), led the team with eight tackles and recorded his first career touchdown when he returned an interception 70 yards for a score in the fourth guarter.
- Against Houston (12/21), recorded his first career sack by dropping Deshaun Watson for a seven-yard loss and his first career forced fumble to go along with four tackles and a pass defensed.

COLLEGE:

- Played in 38 career games with 25 starts at Central Michigan (2016-18), totaling 104 tackles, 15 passes defensed, nine interceptions, four forced fumbles, 3.5 stops for loss and a fumble recovery.
- As a junior (2018), named first-team All-Mid-American Conference and Chippewas' Defensive Player of the Year after starting 11 of 12 games and recording 37 tackles, five passes defensed, three stops for loss, two forced fumbles and a team-leading two interceptions.
- As a sophomore (2017), started all 13 games and registered 49 tackles, five passes defensed, five interceptions, two forced fumbles and a fumble recovery. His five interceptions tied for the second-most in the MAC, trailing only teammate Josh Cox.
- As a true freshman (2016), played in all 13 games with one start, notching 18 tackles, five passes defensed and two interceptions.

- Attended Chippewa Valley (Macomb, Mich.) High School.
- As a senior at Chippewa Valley, he became a two-way football standout as a receiver and defensive back.
- Also played basketball and baseball. Murphy-Bunting initially thought his future as a college athlete would be in baseball.
- Murphy-Bunting grew up in a home with five brothers.
- Follow Murphy-Bunting on Twitter at @seanbunting_.
- · Follow Murphy-Bunting on Instagram at @seanmurphybunting.
- Born Sean Bunting on June 19, 1997 in Macomb Township, Mich.

SEAN MURPHY-BUNTI	NG'S GAME-BY-GAME
2019 Tampa Bay Buccaneers	2022 Tampa Bay Buccaneers
Date Opp W/L P/S Tot Solo Asst Sk - Yds QBP TFL Int - Yds -TD PD FF FR - Yds SpT	Date Opp W/L P/S Tot Solo Asst Sk - Yds QBP TFL Int - Yds -TD PD FF FR - Yds SpT
Sept 8 SF L p 0 0 0 0.0 0.0 0 0 0 0 0 0 0 0 0	Sept 11 @ Dal W p 0 0 0 0 0 0 0 0 0 0 0 0 0
Sept 12 @ Car W p 0 <th< td=""><td>Sept 18 @ NO W p 0 0 0 0 0 0 0 0 0 0 0 0 0 1 Sept 25 GB L p 0 0 0 0 0 0 0 0 0 0 0 0 0 0 0</td></th<>	Sept 18 @ NO W p 0 0 0 0 0 0 0 0 0 0 0 0 0 1 Sept 25 GB L p 0 0 0 0 0 0 0 0 0 0 0 0 0 0 0
Sept 22 NYG L p 1 1 0 0.0 0.0 0 0 0 0 0 0 0 0 0 0 0 0 Sept 29 @ LAR W p 0 0 0 0.0 0.0 0 0 0 0 0 0 1 0 0 0 0	Sept 25 GB L p 0<
Oct 6 @ NO L p 4 3 1 0.0 0.0 0 0 1 14 0 1 0 0 0	Oct 9 Atl W p 2 1 1 0 0 1 0 0 0 0 0 0 0 0
Oct 13 Car L S 0 0 0 0.0 0.0 0 0 0 0 0 0 0 0 0 0	Oct 16 @ Pit W IA
Oct 27 @ Ten L p 2 2 0 0.0 0.0 0 0 0 0 0 1 0 0 0 0 Nov 3 @ Sea L S 3 2 1 0.0 0.0 0 0 0 0 0 0 0 0 0 0 0 0	Oct 23 @ Car W IA Oct 27 Bal L IA
Nov 10 Ari W S 3 2 1 0.0 0.0 0 0 0 0 0 0 0 0 0 0	Nov 6 LAR W S 6 4 2 0 0 0 1 0 0 0 0 0 0
Nov 17 NO L S 5 5 0 0.0 0.0 0 0 0 1 1 0 0 0 0	Nov 13 Sea W p 3 3 0 0 0 0 0 0 0 0 0 0 0
Nov 24 @ Atl W S 9 7 2 0.0 0.0 0 0 0 0 0 0 0 0 0 0	Nov 27 @ Cle L p 2 2 0 0 0 0 0 0 0 0 0 0 0 0
Dec1 @ Jax W S 0 0 0 0.0 0.0 0 0 1 4 0 2 0 0 0 0 0 0 0 0 0 0 0 0 0 0 0 0 0	Dec 5 NO W IA Dec 11 @ SF W IA
Dec 15 @ Det W S 8 8 0 0.0 0.0 0 0 1 70 1 1 0 0 0 0	Dec 18 Cin L S 2 0 2 0 0 0 0 0 0 1 0 0 0 1
Dec 21 Hou L S 4 4 0 1.0 7.0 1 0 1 0 0 1 1 0 0 0	Dec 25 @ Ari W S 4 3 1 0 0 0 0 0 0 2 0 0 0 0
Dec 29 Atl L S 2 1 1 0.0 0.0 0 0 0 0 0 0 0 0 0 0 0 0 Totals 7-9 16/10 43 36 7 1.0 7.0 1 0 3 88 1 8 1 0 0 1	Jan 1 Car W S 3 2 1 0 0 0 0 1 0 0 2 1 0 0 0 Jan 8 @ Atl L S 4 2 2 0 0 0 0 0 0 0 1 0 0 0 0
Totals 1-9 10/10 43 50 7 1.0 7.0 1 0 3 00 1 0 1 0 0 1	Totals 11-6 12/5 27 17 10 0.0 0.0 1 1 2 33 0 7 1 0 0 4
2020 Tampa Bay Buccaneers	Playoffs
Date Opp W/L P/S Tot Solo Asst Sk -Yds QBP TFL Int-Yds -TD PD FF FR-Yds SpT Sept 13 @NO L S 5 4 1 0 0 1 0	Jan 16 Dal L S 6 4 2 0.0 0.0 0 0 0 0 0 0 0 0 0 0 0 0 0 0 0
Sept 13 @NO L S 5 4 1 0 0 0 1 0 0 0 0 0 0 0 0 Sept 20 Car W S 4 3 1 0 0 0 0 0 0 0 0 0 0 0 0	Totals 0-1 1/1 6 4 2 0.0 0.0 0 0 0 0 0 0 0 0 0
Sept 27 @Den W S 0 0 0 0 0 0 0 0 1 0 0 0	2023 Tennessee Titans
Oct 4 LAC W S 2 2 0 0 0 0 0 0 0 0 0 0 0 0 0	Date Opp W/L P/S Tot Solo Asst Sk - Yds QBP TFL Int- Yds -TD PD FF FR- Yds SpT
Oct 8 @Chi L S 6 5 1 0 0 0 0 0 0 0 0 0 0 0 1 Oct 18 GB W S 4 3 1 0 0 1 0 0 0 0 0 0 0 0	Sept 10 @ NO L S 6 4 2 0.0 0.0 0 0 0 0 0 0 1 0 0 0 Sept 17 LAC W S 5 2 3 0.0 0.0 0 0 0 0 0 3 0 0 0 0
Oct 25 @LV W S 2 2 0 0 0 2 0 0 0 0 0 0 0 0	Sept 24 @ Cle L S 6 6 0 0.0 0.0 0 0 0 0 0 1 1 5 0
Nov 2 @NYG W p 4 3 1 0 0 1 0 1 0 0 1 0 0 2	Oct 1 Cin W S 5 3 2 0.0 0.0 0 0 0 0 0 0 0 0 0
Nov 8 NO L p 4 2 2 0 0 1 0 0 0 0 0 0 0 0 0 0 0 0 0 0 0	Oct 8 @ Ind L S 4 3 1 0.0 0.0 1 0 0 0 0 0 0 0 0
Nov15 @Car W S 2 2 0 0 0 0 0 0 0 0 0 0 0 0 1 Nov23 LAR L p 10 5 5 0 0 0 2 0 0 0 0 0 0 0 0	Oct 15 Bal L S 3 3 0 0.0 0.0 0 0 1 10 0 1 0 0 0 0 Oct 29 Atl W S 2 0 2 0.0 0.0 0 0 0 0 0 0 0 0 0 0
Nov 29 KC L S 5 5 0 0 0 0 0 0 0 0 0 0 0 0	Nov 2 @ Pit L S 1 0 1 0.0 0.0 0 0 0 0 0 0 0 0 0
Dec 13 Min W S 5 4 1 0 0 0 0 0 0 0 0 0 0 0	Nov 12 @ TB L IA
Dec 20 @Atl W S 5 4 1 0 0 0 0 0 0 0 0 0 0 0 0 0 0 0 Dec 26 @Det W S 2 2 0 0 0 0 0 0 0 0 0 0 0 0 0 0	Nov 19 @ Jax L IA Nov 26 Car W S 3 2 1 0.0 0.0 1 0 0 0 1 0 0 0 0
Dec 26 @Det W S 2 2 0 0 0 0 0 0 0 0 0 0 0 0 0 0 0 0 0	Nov 26 Car W S 3 2 1 0.0 0.0 1 0 0 0 1 0 0 0 0 0 0 0 0 0 0
Totals 11-5 16/13 66 51 15 0.0 0.0 5 3 1 0 0 3 1 1 3 4	Dec11 @ Mia W S 7 7 0 0.0 0.0 0 2 0 0 1 0 0 0
Playoffs Jan 9 @ Was W S 2 1 1 0.0 0.0 0 0 1 0 0 1 0 0 0	Dec 17 Hou L S 1 0 1 0.0 0.0 0 0 0 0 0 0 0 0 0 0 0 0 0
Jan 9 @ Was W S 2 1 1 0.0 0.0 0 0 1 0 0 1 0 0 0 0 Jan 17 @ NO W S 5 5 0 0.0 0.0 0 1 1 36 0 2 0 0 0 0	Dec 24 Sea L IA Dec 31 @Hou
Jan 24 @ GB W S 6 6 0 0.0 0.0 0 0 1 0 0 1 0 0 0	Jan 6/7 Jax
Feb 7 KC W S 6 3 3 0.0 0.0 0 0 0 0 1 0 0 0 0	Totals 5-10 12/12 48 35 13 0.0 0.0 3 2 1 10 0 6 2 1 5 0
Totals 4-0 4/4 19 15 4 0.0 0.0 0 1 3 36 0 5 0 0 0	
2021 Tampa Bay Buccaneers	
Date Opp W/L P/S Tot Solo Asst Sk -Yds QBP TFL Int-Yds -TD PD FF FR-Yds SpT Sept 9 Dal W S 2 1 1 0.0 0	
Sept 19 Atl W IR	
Sept 26 @ LAR L IR	
Oct 3 @ NE W IR	
Oct 10 Mia W IR Oct 14 @ Phi W IR	
Oct 24 Chi W IR	
Oct 31 @ NO L IR	
Nov 14 @ WAS L IR Nov 22 NYG W S 7 7 0 0.0 0.0 0 0 0 0 0 1 0 0 0	
Nov 28 @ Ind W S 5 2 3 0.0 0.0 0 0 0 0 0 0 2 0 0 0 0	
Dec 5 @ Atl W S 5 3 2 0.0 0.0 0 0 0 0 0 0 0 0 1	
Dec 12 Buf W S 8 7 1 0.0 0.0 0 0 0 0 0 0 0 0 0 0 0 0 0 0 0	
Dec 19 NO L S 5 3 2 0.0 0.0 0 0 0 0 0 0 0 0 0 0 0 0 Dec 26 @ Car W S 4 2 2 0.0 0.0 0 1 0 0 0 1 0 0 0 0	
Jan 2 @ NYJ W p 2 2 0 0.0 0.0 0 0 0 0 0 0 0 0 0 0	
Jan 9 Car W S 4 2 2 0.0 0.0 0 0 0 0 0 0 0 0 0	
Totals 13-4 9/8 42 29 13 0.0 0.0 0 1 0 0 3 1 0 0 1 Playoffs	
Jan 23 LAR L p 4 2 2 0.0 0.0 0 0 0 0 0 0 1 10 0	
Totals 0-1 1/0 4 2 2 0.0 0.0 0 0 0 0 0 0 1 10 0	

				SEA	N M	URPI	HY-E	BUN	ΓING	'S N	IFL S	STAT	rist	ICS					
REGU	LAR SEASON			TAC	KLES						INT	ERCE	PTIOI	NS		FUN	IBLE:	S	
Year	Team	GP	GS	Tot	Solo	Asst	Sk	Yds	QBP	TFL	No	Yds	Lg	TD	PD	FF	FR	Yds	SpT
2019	Tampa Bay	16	10	43	36	7	1.0	7.0	1	1	3	88	70t	1	8	1	0	0	1
2020	Tampa Bay	16	13	66	51	15	0.0	0.0	5	3	1	0	0	0	3	1	1	3	4
2021	Tampa Bay	9	8	42	29	13	0.0	0.0	0	1	0	0	0	0	3	1	0	0	1
2022	Tampa Bay	12	5	27	17	10	0.0	0.0	1	1	2	33	33	0	7	1	0	0	4
2023	Tennessee	12	12	48	35	13	0.0	0.0	3	2	1	10	10	0	6	2	1	5	0
NFL T	otals	65	48	226	168	58	1.0	7.0	10	8	7	131	70t	1	27	6	2	8	10
PLAY	DFFS			TAC	KLES						INT	ERCE	PTIOI	NS		FUN	IBLE:	S	
<u>Year</u>	Team	GP	GS	Tot	Solo	Asst	Sk	Yds	QBP	TFL	No	Yds	Lg	TD	PD	FF	FR	Yds	SpT
2020	Tampa Bay	4	4	19	15	4	0.0	0.0	0	1	3	36	36	0	5	0	0	0	0
2021	Tampa Bay	1	0	4	2	2	0.0	0.0	0	0	0	0	0	0	0	0	1	0	0
2022	Tampa Bay	1	1	6	4	2	0.0	0.0	0	0	0	0	0	0	0	0	0	0	0

0.0

8 0.0

Single-Game Highs

NFL Totals

Tackles - 10 vs. L.A. Rams (11/23/20)

Interceptions - 1 (Seven times, last vs. Baltimore 10/15/23)

5

29

21

Passes Defensed - 3 vs. L.A. Chargers (9/17/23)

Quarterback Pressures - 2 at Las Vegas (10/25/20)

Forced Fumble - 1 (Six times, last at Cleveland 9/24/23)

Fumble Recovery - 1 (Twice, last at Cleveland 9/24/23)

Playoff Single-Game Highs

1 3

Tackles - 6 (Three times, last vs. Dallas 1/16/23)

Interceptions - 1 (Three times, last at Green Bay 1/24/21)

0

5 0


0

Passes Defensed - 2 at New Orleans (1/17/21)

36 36

Additional Statistics

Touchdowns - 1 (70-yard interception return at Detroit, 12/15/19)



61 JOHN OJUKWU

OFFENSIVE LINEMAN • 6'5" • 309 LBS • COLLEGE: BOISE STATE ACQUIRED: FREE AGENT 2023 • NFL EXPERIENCE (NFL/TITANS): ROOKIE

HOMETOWN: BOISE, IDAHO

GAMES PLAYED/GAMES STARTED: 1/0 (PLAYOFFS: 0/0)

PRO: The Titans signed John Ojukwu as a rookie free agent following the 2023 NFL Draft. The 6-foot-5-inch, 309-pound offensive lineman brings size and power to the position. The Boise, Idaho, native played in 56 games with 51 starts, including 18 at right tackle and 33 at left tackle, over six seasons at Boise State.

CAREER HIGHLIGHTS:

 Ojukwu ended his Boise State career with 43 consecutive starts. He was named a team captain and All-Mountain West first team selection his senior year.

TITANS TIDBITS:

- As a junior in high school, Ojukwu weighed only 185 pounds. Knowing that he needed to gain weight to have a chance in college, he ate large amounts of food and constantly worked out. He gained close to 100 pounds in nine months with a diet that included a daily gallon of milk and sometimes whole pizzas.
- In high school, Ojukwu interned for Boise State University's sports performance department.

CAREER TRANSACTIONS:

- The Boise, Idaho, native was signed by the Titans as a rookie free agent on May 12, 2023.
- Waived by the Titans on Aug. 29, 2023 and signed to the team's practice squad the next day.
- Signed by the Titans to the active roster from the practice squad on Dec. 23, 2023.

SEASON RECAPS:

2023 (1/0): Made his NFL debut and his first career start against Seattle (12/24/23)

 Against Seattle (12/24), started as a jumbo tight end in his first career NFL contest.

COLLEGE:

- Played in 56 games with 51 starts over six seasons (2017-22) at Boise State. He made 18 starts as a right tackle during his first two seasons before transitioning to left tackle to start 33 games in his final three seasons. Ended his career with 43 consecutive starts.
- As a graduate (2022), Ojukwu was the only Bronco to start all 14 games on offense. He allowed zero sacks, had zero false starts and zero holding penalties. Was named a team captain and selected to the All-Mountain West first team.
- As a senior (2021), started all 12 games at left tackle. Was named to the All-Mountain West first team.
- As a junior (2020), started all seven games at left tackle. Was named to the All-Mountain West second team.
- As a sophomore (2019), started all 11 games at right tackle. Provided protection for a Bronco offense that ranked 14th in the country in scoring (36.8 ppg).
- As a redshirt freshman (2018), appeared in 12 games, making seven starts at right tackle. Part of a Bronco line that produced a 1,000-yard rusher for the 10th-straight season. Provided protection at right tackle for Mountain West Player of the Year Brett Rypien, as the Bronco passing offense ranked 18th in the country (292.0 ypg).
- As a freshman (2017), redshirted.
- Graduated with a degree in kinesiology from Boise State in December 2022.

PERSONAL:

- Attended Boise State (Idaho) High School and became a varsity starter as a sophomore, playing both ways as an offensive tackle and defensive lineman. Also lettered in wrestling and track.
- Earned first-team All-State and All-Conference honors as a senior in 2016. Rated a three-star recruit according to Scout and 247sports.
- Played in the East-West Shrine All-Star game following his senior season.
- · Siblings are Elizabeth and Robbie.
- Follow Ojukwu on Twitter at @ojukwu1john and at @ojukwujohn on Instagram
- Born John Francis Chudi Ojukwu on Jan. 9, 1999 in Atlanta, Ga.


JOHN OJUKWU'S NFL STATISTICS

REGULAR SEASON

Year	Team	GP	GS
2023	Tennessee	1	1
NFL T	otals	1	1

Starts Breakdown:

2023 - TE 1



85 CHIG OKONKWO

TIGHT END • 6'3" • 238 LBS • COLLEGE: MARYLAND

ACQUIRED: 4TH ROUND - 2022 • NFL EXPERIENCE (NFL/TITANS): 2/2

HOMETOWN: POWDER SPRINGS, GA.

GAMES PLAYED/GAMES STARTED: 32/18 (PLAYOFFS: 0/0)

PRO: The Titans selected Chig Okonkwo ("CHIGG oh-KAHN-kwoh") in the fourth round (143rd overall) of the 2022 NFL Draft to bring both receiving athleticism and blocking ability to the tight ends unit. During his rookie season, the 6-foot-3-inch, 238-pounder appeared in all 17 games with eight starts and totaled 32 receptions for 450 yards and three touchdowns. His yardage total ranked second on the team and established a new record for franchise rookie tight ends. He was named to the Pro Football Writers of America All-Rookie team. The Powder Springs, Ga., native appeared in 37 games with 20 starts over four seasons (2018-21) at Maryland and caught 77 passes for 717 yards and eight touchdowns. Okonkwo also added three carries for 72 yards and three touchdowns, including a career-long rush of 54 yards.

CAREER HIGHLIGHTS:

- As a rookie in 2022, Okwonko was named to the Pro Football Writers of America All-Rookie team. He saw action in all 17 games and totaled 32 receptions for 450 yards with three touchdowns. His yardage total ranked second on the team and established a new record for franchise rookie tight ends.
- In 2021, Okonkwo's 52 receptions ranked second-most by a tight end in a single season in Maryland history, behind only Frank Wycheck (58; 1990).
 Okonkwo's 447 receiving yards were the most by a Terps tight end since Vernon Davis (871; 2005).

TITANS TIDBITS:

- Okonkwo's father, Charlton, passed away of a heart attack when Okonkwo was 15. According to his mother, Isioma, who emigrated from Nigeria, "In our culture, the boys, even if they're young or not, they're always considered more important. When my husband passed, the people who came let him know that he's the man and now he has the responsibility to take care of his mom and his sisters." According to Okonkwo, "In our culture, [being] the man in the house is a really big deal. As the only male, I was the one giving my mom support."
- Okonkwo sat out the 2020 season with myocarditis due to COVID.
- · Okonkwo is a cat lover and has a feline named Sage.
- Okonkwo and his two sisters played tennis growing up at the encouragement of their father. Okonkwo played from the time he was five or six until he was 12.
- He was a member of the Big Ten's Anti-Hate and Anti-Racism Coalition.
- In his free time, Okonkwo enjoys watching anime.

CAREER TRANSACTIONS:

• The Powder Springs, Ga., native was selected by the Titans in the fourth round (143rd overall) of the 2022 NFL Draft.

SEASON RECAPS:

2023 (15/10): Ranks second on the team with 49 receptions and 458 receiving yards. Has led or tied for the team lead in receptions four times in 2023 (vs. LAC, vs. ATL, vs. CAR, vs. SEA). Has led the team in receiving yards once in 2023 (vs. SEA).

- At New Orleans (9/10), started at tight end.
- Against L.A. Chargers (9/17), tied for the team lead with four catches for 35 yards. Snared a 20-yard reception during the Titans' second touchdown drive in the third quarter.
- At Cleveland (9/24), started at tight end and caught three passes for seven yards.
- Against Cincinnati (10/1), played as a reserve at tight end and collected three receptions for 29 yards.

- At Indianapolis (10/8), started at tight end and hauled in five passes for 33 yards. Hauled in a six-yard pass on third-and-two during the Titans' opening scoring drive in the first guarter.
- In London, against Baltimore (10/15), played as a reserve at tight end and caught two passes for 18 yards.
- Against Atlanta (10/29), started at tight end and tied for the team lead with four receptions for 23 yards. Kept the Titans' second touchdown drive alive with a four-yard catch on third-and-one in the second stanza. Took a handoff and rushed for four yards and a first down on third-and-one in the second quarter. Extended the Titans' final touchdown drive with a 10-yard grab on third-and-four in the final stanza.
- At Pittsburgh (11/2), started at tight end and snared three receptions for 28 yards.
- At Tampa Bay (11/12), started at tight end and caught three passes for 27 yards. Kept the Titans' second scoring drive alive with a 15-yard reception on third-and-four early in the final stanza.
- At Jacksonville (11/19), played as a reserve at tight end and hauled in one pass for six yards.
- Against Carolina (11/26), saw action as a reserve at tight end and tied for the team lead with four receptions for 45 yards. Posted a special teams tackle on coverage units. Helped set up the Titans' first touchdown with a 25-yard grab down to the Panthers' one-yard line.
- Against Indianapolis (12/3), started at tight end and caught three passes for 62 yards. Set up the Titans first touchdown of the afternoon with a 39-yard catch to the Colts' 22-yard line in the opening quarter.
- At Miami (12/11), snared five passes for 46 yards. Converted a third-andfour with a seven-yard catch during a Titans' touchdown drive in the fourth quarter. Helped set up the Titans' game-winning touchdown with a 16-yard reception late in the final stanza.
- Against Houston (12/17), started at tight end and collected three receptions for 36 yards.
- Against Seattle (12/24), led the team with a career-high-tying six receptions and 63 receiving yards with his first touchdown of the season. Gave the Titans a 7-0 lead with a 12-yard touchdown catch from Derrick Henry early in the second quarter.

2022 (17/8): Named to the Pro Football Writers of America All-Rookie team. Played in all 17 games with eight starts and set a franchise rookie tight end record and ranked second on the team with 450 receiving yards. Ranked fifth on the squad with 32 receptions. Added three receiving touchdowns. Tied for fifth on the team with seven special teams tackles. Rushed three times for two yards. Okonkwo was one of the NFL's most productive tight ends during the second half of his rookie season. From Week 9 through the end of the season, his 398 receiving yards ranked fifth in the NFL. Led or tied for the team lead in receptions three times in 2022 (at PHI, vs. JAX, at LAC). Led the team in receiving yards four times in 2022 (at IND, at KC, at PHI, at JAX). Led or tied for the team lead in special teams tackles twice in 2022 (at PHI, vs. HOU).

- Against N.Y. Giants (9/11), made his NFL debut as a reserve at tight end and registered his first career reception for 11 yards in the fourth quarter.
- At Indianapolis (10/2), made his first career start at tight end and led the team with 38 receiving yards on three catches, including his first career touchdown grab. Set up the Titans' second touchdown with a 23-yard grab down the left sideline. Increased the Titans' lead to 24-3 with an eight-yard touchdown grab over the middle in the second quarter. Sealed the victory with a seven-yard grab on third-and-four late in the fourth quarter allowing the Titans to run out the clock.
- At Kansas City (11/6), started at tight end and led the team with 48 receiving yards. Snared a reception on a tight end screen and raced 48

yards on the Titans' first play from scrimmage. Helped flip field position by keeping a 57-yard punt out of the end zone that was then downed at the Kansas City three-yard line late in the second quarter.

- Against Denver (11/13), started at tight end and snared a 41-yard reception. Extended the Titans' final scoring drive with a 41-yard catchand-run reception to the Broncos' 20-yard line on third-and-four in the fourth quarter.
- At Philadelphia (12/4), led the team with four receptions and 68 receiving yards. Tied for the team lead with two special teams tackles on coverage units. Set up a Titans' field goal with a 41-yard catch-and-run reception in the second quarter.
- Against Jacksonville (12/11), played as a reserve at tight end and led the team with six catches for 45 yards with a touchdown. Gave the Titans' a 14-7 lead with a 10-yard touchdown reception late in the first quarter.
 Snared a two-point conversion in the fourth quarter.
- At L.A. Chargers (12/18), started at tight end and tied for the team lead with four receptions for 54 yards. Registered a special teams tackle. Set up the Titans' final touchdown with a 28-yard reception down to the Chargers' 21-yard line in the fourth quarter.
- At Jacksonville (1/7), started at tight end and tied for the team lead with four catches for a team-best 42 receiving yards with a touchdown. Extended the Titans' opening scoring drive with a 10-yard grab on thirdand-two in the first stanza. Gave the Titans a 10-0 advantage with a 21-yard touchdown with an over-the-shoulder grab in the end zone in the second quarter.

COLLEGE:

- In four seasons at Maryland (2018-21), Okonkwo appeared in 37 games with 20 starts and tallied 77 receptions for 717 yards and eight touchdowns, and added three carries for 72 yards and three scores, including a careerlong rush of 54 yards. Did not play during the 2020 season because of myocarditis due to COVID.
- As a senior (2021), started all 13 games and posted career-high marks with 52 catches for 447 yards and a team-leading five touchdowns. His 52 receptions ranked second-most by a tight end in a single season in Maryland history behind only Frank Wycheck (58; 1990), and his 447 receiving yards were the most by a Terps tight end since Vernon Davis (871; 2005).
- As a junior (2020), sat out the season with myocarditis due to COVID.
- As a sophomore (2019), appeared in all 12 games with three starts and

- tallied 19 catches for 201 yards and two touchdowns. Ranked second on the squad in receptions and third on the team in receiving yards.
- As a freshman (2018), saw action in 12 contests and made four starts.
 Amassed six catches for 69 yards and a score, and rushed three times for 72 yards and three touchdowns, including a career-long rush of 54 yards.
- Graduated from Maryland in May 2021 with a degree in kinesiology and also pursued a graduate degree in technology entrepreneurship.

- Attended Hillgrove (Ga.) High School where he was a consensus threestar recruit.
- Also competed in basketball and track and field (triple jump).
- · He has two older sisters.
- · Son of the late Charlton and Isioma Okonkwo.
- Follow Okonkwo on Instagram at @Chiq and on Twitter at @ChiqTweets.
- Born Chigoziem Charlton Okonkwo on Sept. 8, 1999 in Powder Springs, Ga.

2022 Ten	nesse	e Titans			RE	CEIVING				2023 Teni	nesse	e Titans			RE	CEIVING			
Date		Орр.	W/L	P/S	No	Yds	Avg	Lg	TD	Date		Орр.	W/L	P/S	No	Yds	Avg	Lg	TD
Sept 11		NYG	L	р	1	11	11.0	11	0	Sept 10	@	NO	L	S	0	0	-	0	0
Sept 19	@	Buf	L	р	0	0	-	0	0	Sept 17		LAC	W	S	4	35	8.8	20	0
Sept 25		LV	W	p	0	0	-	0	0	Sept 24	@	Cle	L	S	3	7	2.3	6	0
Oct 2	@	Ind	W	S	3	38	12.7	23	1	Oct 1		Cin	W	р	3	29	9.7	13	0
Oct 9	@	Was	W	р	0	0	-	0	0	Oct 8	@	Ind	L	S	5	33	6.6	11	0
Oct 23		Ind	W	S	0	0	-	0	0	Oct 15		Bal	L	р	2	18	9.0	11	0
Oct 30	@	Hou	W	р	1	3	3.0	3	0	Oct 29		Atl	W	S	4	23	5.8	12	0
Nov 6	@	KC	L	S	1	48	48.0	48	0	Nov 2	@	Pit	L	S	3	28	9.3	12	0
Nov 13		Den	W	S	1	41	41.0	41	0	Nov 12	@	TB	L	S	3	27	9.0	15	0
Nov 17	@	GB	W	S	1	31	31.0	31	0	Nov 19	@	Jax	L	р	1	6	6.0	6	0
Nov 27		Cin	L	р	3	35	11.7	17	0	Nov 26		Car	W	р	4	45	11.3	25	0
Dec 4	@	Phi	L	р	4	68	17.0	41	0	Dec 3		Ind	L	S	3	62	20.7	39	0
Dec 11		Jax	L	p	6	45	7.5	15	1	Dec 11	@	Mia	W	р	5	46	9.2	16	0
Dec 18	@	LAC	L	S	4	54	13.5	28	0	Dec 17		Hou	L	S	3	36	12.0	22	0
Dec 24		Hou	L	р	1	10	10.0	10	0	Dec 24		Sea	L	S	6	63	10.5	17	1
Dec 29		Dal	L	S	3	24	8.0	12	0	Dec 31	@	Hou							
Jan 7	@	Jax	L	S	3	42	14.0	21t	11	Jan 6/7		Jax							
Totals			7-10	17/8	32	450	14.1	48	3	Totals			5-10	15/10	49	458	9.3	39	1

				CHIG	UKU	NKWC	'5 NF	LSIA		•				
REGU	LAR SEASON				REC	EIVING				RUSH	ING			
Year	Team	GP	GS	No	Yds	Avg	Lg	TD	Att	Yds	Avg	Lg	TD	
2022	Tennessee	17	8	32	450	14.1	48	3	3	2	0.7	6	0	
2023	Tennessee	15	10	49	458	9.3	39	1	2	6	3.0	4	0	
NFL T	otals	32	18	81	908	11.2	48	4	5	8	1.6	6	0	


Single-Game Highs

Receptions - 6 (Twice, last vs. Seattle 12/24/23) Receiving Yards - 68 at Philadelphia (12/4/22) Long Reception - 48 at Kansas City (11/6/22) Receiving Touchdowns - 1 (Four times, last vs. Seattle

12/24/23)

Additional Statistics

Special Teams Tackles - 7 (2022); 1 (2023) Fumble Recoveries - 1 (2023)



18 KYLE PHILIPS

WIDE RECEIVER • 5'11" • 189 LBS • COLLEGE: UCLA

ACQUIRED: 5TH ROUND - 2022 • HOMETOWN: SAN MARCOS, CALIF.

NFL EXPERIENCE (NFL/TITANS): 2/2

GAMES PLAYED/GAMES STARTED: 12/0 (PLAYOFFS: 0/0)

PRO: The Titans selected Kyle Philips in the fifth round (163rd overall) of the 2022 NFL Draft to bring quickness, sure hands and precision route running to the wide receiving corps. The 5-foot-11-inch, 189-pounder possesses the abilities to contribute heavily as a slot receiver and in the return game. As a rookie, he posted eight receptions for 78 yards and averaged 12.4 yards on five punt returns in four games before ending the season on injured reserve. A native of San Marcos, Calif., Philips spent four seasons at UCLA, where he played in 34 games with 23 starts.

CAREER HIGHLIGHTS:

- As a junior at UCLA in 2021, Philips led the Bruins in receptions (59), receiving yards (739) and receiving touchdowns (10). He also led the team in punt returns (nine) and punt return average (22.6).
- As a redshirt freshman in 2019, he posted a career-high 60 receptions for 681 yards and five touchdowns.

TITANS TIDBITS:

- Philips' maternal grandfather was Japanese. His family was placed in the Japanese internment camps during World War II.
- His best friend is Terrell Burgess, a teammate at San Marcos (Calif.) High School and safety with the Los Angeles Rams.
- Philips claims one of his hidden talents is badminton, and he also considers himself an excellent barbecue grillmaster.
- He lists "The Office" as his favorite TV show to binge and "Step Brothers" as his favorite movie.

CAREER TRANSACTIONS:

• The San Marcos, Calif., native was selected by the Titans in the fifth round (163rd overall) of the 2022 NFL Draft.

SEASON RECAPS:

2023 (8/0): Has tied for the team lead in receptions once in 2023 (at PIT). Has led the team in receiving yards twice in 2023 (at PIT, at TB). Placed on injured reserve on Aug. 31 and missed the first four games of the regular season.

- At Indianapolis (10/8), made his season debut as a reserve at wide receiver and punt returner. Returned one punt for 12 yards in the first stanza.
- In London, against Baltimore (10/15), played as a reserve at wide receiver and punt returner. Hauled in one pass for six yards. Returned three punts for 11 yards.
- Against Atlanta (10/29), saw action as a reserve at wide receiver and caught three passes for 24 yards. Returned a kickoff for 13 yards on a squib kick late in the fourth quarter.
- At Pittsburgh (11/2), played as a reserve at wide receiver and led the team with a career-best 68 receiving yards on a team-high-tying four catches.
 Hauled in two receptions for 45 yards during the Titans' scoring drive just before halftime.
- At Tampa Bay (11/12), saw action as a reserve at wide receiver and led the team with 61 receiving yards on three receptions.
- At Jacksonville (11/19), played as a reserve at wide receiver and caught one pass for 10 yards.
- Against Carolina (11/26), saw action as a reserve at wide receiver and caught one pass.
- Against Indianapolis (12/3), was inactive.
- At Miami (12/11), saw limited action as a reserve at wide receiver.
- Against Houston (12/17), was inactive.
- Against Seattle (12/24), was inactive.

2022 (4/0): Saw action as a reserve in four games during his rookie campaign and caught eight passes for 78 yards. Returned five punts for 62 yards with a long return of 46 yards. Was inactive for two contests. Placed on injured reserve on Oct. 25 and missed the final 11 games. Led the team in receptions once in 2022 (vs. NYG). Led the team in receiving yards once in 2022 (vs. NYG).

- Against N.Y. Giants (9/11), made his NFL debut as a reserve at wide receiver and led the team with six receptions and 66 receiving yards. Returned four punts for 62 yards with a long return of 46 yards. Fielded his first career punt and raced up the left sideline for a 46-yard return to the Giants 45-yard line setting up the Titans' first scoring drive. Kept the Titans' second touchdown drive alive with a five-yard grab on third-and-five in the third quarter. Got the Titans in field goal range with a 21-yard catch along the sideline late in the fourth quarter.
- At Buffalo (9/19), played as a reserve at wide receiver and on special teams. Snared a five-yard reception.
- At Washington (10/9), played as a reserve at wide receiver and caught one pass for seven yards.

COLLEGE:

- In four years at UCLA, he started 23 of his 34 games and totaled 163 receptions for 1,821 yards and 17 touchdowns. Added 25 punt returns for 496 yards (19.8 avg.) with two touchdowns. Posted at least one reception in 32 of his 34 career games, including a reception streak of 29 games to end his career. Finished his career fourth on the all-time UCLA career receptions list. Became the first Bruin to lead the team in receptions in three straight seasons since Craig Bragg from 2001 to 2004.
- As a junior (2021), started nine of his 11 games played and caught 59 passes for 739 yards and 10 touchdowns. Led Pac-12 receivers with 10 touchdown catches. Ranked second in the Pac-12 in receiving yards per game (67.18) and third in the league in receptions per game average (5.36). Averaged 22.6 yards per punt return, including an 82-yard touchdown to help UCLA rate No. 1 in the NCAA in punt returns as a team. Named first-team All-Pac-12 by the league coaches and Phil Steele. Selected to the second-team All-Pac-12 team as a kick returner by league coaches and Phil Steele. Named second-team All-Pac-12 as a receiver/returner by Associated Press and PFF.
- As a sophomore (2020), saw action in all seven games, with six starts during a season that was shortened due to the COVID-19 pandemic. His 38 catches led the team and pushed him over the 100-career catch mark (27th Bruin to do so). Returned six punts for 77 yards (12.8 avg.). Named honorable mention All-Pac-12 by the league coaches and second-team All-Pac-12 by PFF and Phil Steele.
- As a redshirt freshman (2019), saw action in all 12 games, with eight starts. Totaled a career-high 60 receptions for 681 yards and five touchdowns. His 60 catches were the most ever by a freshman player at UCLA (redshirt or true). Became the first Bruin redshirt freshman to lead the team in receptions since 2001 (Craig Bragg). Totaled three or more catches in nine games. Had 10 catches at Stanford and his two 10-plus catch efforts rank tied for third on the all-time UCLA list (behind only J.J. Stokes and Jordan Lasley, who each had three). Helped UCLA rate second in the nation in punt return average with a 22.5 yards per return mark.
- As a freshman (2018), redshirted after seeing action as a reserve receiver and special teams performer in the first four games of the season.
- Graduated from UCLA in 2021 with a degree in political science.

PERSONAL:

· Married to Sierra.

- Attended San Marcos (Calif.) High School, where he was as a four-star recruit by ESPN.com and 247 Sports. He was rated 247's No. 43 recruit in the state of California and No. 208 in the nation, while rising to No. 263 on the ESPN 300 national list.
- As a high school senior in 2017, he produced 59 receptions for 1,318 yards and 10 touchdowns, and he was credited with 26 tackles and a pair of interceptions on defense.
- As a high school junior, he caught 65 passes for 909 yards and 11 touchdowns.
- Also participated on his high school's track and field team.
- The son of Michael and Christie Philips, he has an older sister (McKenzie) and a brother-in-law (Trevor).
- Follow Philips on Twitter at @kylephilips17.
- · Follow Philips on Instagram at @kylephilips.
- Born Kyle Michael Philips on June 17, 1999 in Las Vegas, Nev.

2022 Ten	nesse	e Titans			RE	CEIVING				2023 Ten	nesse	e Titans			RE	CEIVING			
Date		Орр.	W/L	P/S	No	Yds	Avg	Lg	TD	Date		Орр.	W/L	P/S	No	Yds	Avg	Lg	TD
Sept 11		NYG	L	р	6	66	11.0	21	0	Sept 10	@	NO	L	IR					
Sept 19	@	Buf	L	р	1	5	5.0	5	0	Sept 17		LAC	W	IR					
Sept 25		LV	W	IA						Sept 24	@	Cle	L	IR					
Oct 2	@	Ind	W	р	0	0	-	0	0	Oct 1		Cin	W	IR					
Oct 9	@	Was	W	р	1	7	7.0	7	0	Oct 8	@	Ind	L	р	0	0	-	0	0
Oct 23		Ind	W	IA						Oct 15		Bal	L	р	1	6	6.0	6	0
Oct 30	@	Hou			ed on injured	reserve on C	Oct. 25			Oct 29		Atl	W	р	3	24	8.0	10	0
Totals			4-2	4/0	8	78	9.8	21	0	Nov 2	@	Pit	L	р	4	68	17.0	24	0
										Nov 12	@	TB	L	р	3	61	20.3	29	0
										Nov 19	@	Jax	L	р	1	10	10.0	10	0
										Nov 26		Car	W	р	1	-3	-3.0	-3	0
										Dec 3		Ind	L	IA					
										Dec 11	@	Mia	W	р	0	0	-	0	0
										Dec 17		Hou	L	IA					
										Dec 24		Sea	L	IA					
										Dec 31	@	Hou							
										Jan 6/7		Jax							
										Totals			5-10	8/0	13	166	12.8	29	0


2022 Tenr	nessee Tita	ins		P	UNT F	RETURN	NS			KI	CKOF	F RETUR	RNS		2023 Tenn	essee Tita	ans		P	UNT F	RETURI	NS			KI	CKOF	F RETU	RNS	
Date	Орр	W-L	P/S	No	FC	Yds	Avg	Lg	TD	No	Yds	Avg	Lg	TD	Date	Орр	W-L	P/S	No	FC	Yds	Avg	Lg	TD	No	Yds	Avg	Lg	TI
Sept 11	NYG	L	р	4	2	62	15.5	46	0	0	0	-	0	0	Sept 10	@ NO	L	IR				_	_						
Sept 19	@ Buf	L	р	1	0	0	0.0	0	0	0	0	-	0	0	Sept 17	LAC	W	IR											
Sept 25	LV	W	IA												Sept 24	@ Cle	L	IR											
Oct 2	@ Ind	W	р	0	0	0	0.0	0	0	0	0	-	0	0	Oct 1	Cin	W	IR											
Oct 9	@ Was	W	р	0	0	0	0.0	0	0	0	0	-	0	0	Oct 8	@ Ind	L	р	1	0	12	12.0	12	0	0	0	-	0	1
Oct 23	Ind	W	IA												Oct 15	Bal	L	p	3	0	11	3.7	11	0	0	0	-	0	,
Oct 30	@ Hou			ed on in	jured		on Oct.								Oct 29	Atl	W	p	0	0	0	-	0	0	1	13	13.0	13	
Totals		4-2	4/0	5	2	62	12.4	46	0	0	0	•	0	0	Nov 2	@ Pit	L	p	0	0	0	-	0	0	0	0	-	0	,
															Nov 12	@ TB	L	p	0	0	0	-	0	0	0	0	-	0	
															Nov 19	@ Jax	L	р	0	0	0	-	0	0	0	0	-	0	-
															Nov 26	Car	W	р	0	0	0	-	0	0	0	0	-	0	
															Dec 3	Ind	L	IA											
															Dec 11	@ Mia	W	p	0	0	0	-	0	0	0	0	-	0	
															Dec 17	Hou	L	IA											
															Dec 24	Sea	L	IA											
															Dec 31	@ Hou													
															Jan 6/7	Jax													
															Totals		5-10	8/0	4	0	23	5.8	12	0	1	13	13.0	13	

				MI		ILIFS	MFL	SIAIR						
REGU	LAR SEASON				REC	EIVING				RUSH	ING			
Year	Team	GP	GS	No	Yds	Avg	Lg	TD	Att	Yds	Avg	Lg	TD	
2022	Tennessee	4	0	8	78	9.8	21	0	0	0	-	0	0	
2023	Tennesee	8	0	13	166	12.8	29	0	0	0	-	0	0	
NFL T	otals	12	0	21	244	11.6	29	0	0	0	-	0	0	

REGU	LAR SEASON		Pl	JNT RET	URNS			KIC	CKOFF RE	TURNS			
Year	Team	No	FC	Yds	Avg	Lg	TD	No	Yds	Avg	Lg	TD	
2022	Tennessee	5	2	62	12.4	46	0	0	0	-	0	0	
2023	Tennessee	4	0	23	5.8	12	0	1	13	13.0	13	0	
NFL T	otals	9	2	85	9.4	46	0	1	13	13.0	13	0	

<u>Single-Game Highs</u> Receptions - 6 vs. N.Y. Giants (9/11/22) Receiving Yards - 68 at Pittsburgh (11/2/23) Long Reception - 29 at Tampa Bay (11/12/23)

Punt Returns - 4 vs. N.Y. Giants (9/11/22) Punt Return Yards - 62 vs. N.Y. Giants (9/11/22) Punt Return Long - 46 vs. N.Y. Giants (9/11/22)



86 KEVIN RADER

TIGHT END • 6'4" • 250 LBS • COLLEGE: YOUNGSTOWN STATE

ACQUIRED: FREE AGENT - 2022 • NFL EXPERIENCE (NFL/TITANS): 3/2

HOMETOWN: PITTSBURGH, PA.

GAMES PLAYED/GAMES STARTED: 33/4 (PLAYOFFS: 2/0)

PRO: The Titans signed Kevin Rader to their practice squad just before the start of the 2022 regular season and elevated him to the active roster prior to Week 3. Prior to his arrival in Tennessee, the 6-foot-4-inch, 250-pounder played in seven games with two starts and amassed two receptions for eight yards with the Pittsburgh Steelers. Rader was originally signed by the Green Bay Packers as an undrafted free agent following the 2018 NFL Draft. The Pittsburgh, Pa., native spent the last two campaigns with the Steelers.

CAREER HIGHLIGHTS:

- In 2022, Rader established career-best totals with 14 games played, two starts and nine special teams tackles.
- In 2021, Rader set career-high marks with two receptions for eight yards in six games.

TITANS TIDBITS:

- Rader went on an 8,000-calorie-a-day diet one offseason in college in order to try to add 50 extra pounds and bulk up for the following season.
- As a senior, Rader was the recipient of the William Wallace Watson Scholarship which is given to a passionate Youngstown State student-athlete for whom it will make a difference in their life.

CAREER TRANSACTIONS:

- The Pittsburgh, Pa., native was signed by the Green Bay Packers as an undrafted free agent on May 4, 2018.
- Waived by the Packers on Sept. 1, 2018.
- Signed by the Pittsburgh Steelers to a reserve/futures contract on Jan. 9, 2019
- Waived by the Steelers on Aug. 31, 2019 and signed to the team's practice squad a day later.
- Waived by the Steelers on Sept. 5, 2020 and signed to the team's practice squad a day later.
- Signed by the Steelers to their active roster from the practice squad on Nov. 24, 2020.
- Waived by the Steelers on Aug. 31, 2021 and signed to the team's practice squad a day later.
- Signed by the Steelers to their active roster from the practice squad on Nov. 8, 2021.
- Waived by the Steelers on Aug. 30, 2022.
- Signed by the Titans to the team's practice squad on Sept. 1, 2022.
- Signed by the Titans to the team's active roster off of the practice squad on Sept. 22, 2022.
- Released by the Titans on Aug. 29, 2023 and signed to the team's practice squad a day later.
- Activated from the practice squad to the active roster standard elevation on Sept. 30, 2023.
- Signed by the Titans to their active roster from the practice squad on Oct. 4, 2023.

SEASON RECAPS:

2023 (12/0 - Tennessee): Tied for the fourth on the squad with four special teams tackles. Has tied for the team lead in special teams tackles three times in 2023 (at IND, vs. BAL, vs. ATL).

- Against Cincinnati (10/1), made his season debut as a reserve at tight end and on special teams.
- At Indianapolis (10/8), tied for the team lead with a special teams stop on coverage units.
- In London, against Baltimore (10/15), played as a reserve at tight end.

Registered a special teams tackle on coverage units.

- Against Atlanta (10/29), notched a special teams tackle on coverage units.
- At Pittsburgh (11/2), posted a special teams tackle on coverage units.
 Saw action as a reserve at tight end.
- At Tampa Bay (11/12), played as a reserve at tight end and on special teams
- At Jacksonville (11/19), played as a reserve on special teams and at tight end
- Against Carolina (11/26), saw action as a reserve on special teams and at tight end.
- Against Indianapolis (12/3), played as a resreve at tight end and on special teams.
- At Miami (12/11), saw action as a reserve at tight end and on special teams.
- Against Houston (12/17), played as a reserve at tight end and on special teams
- Against Seattle (12/24), saw action as a reserve at tight end and on special teams.

2022 (14/2 - Tennessee): Saw action in 14 games with two starts at tight end in his first season with the Titans. Ranked fourth on the team with nine special teams tackles. Was inactive for one contest. Spent the first two games on the Titans' practice squad. Led or tied for the team lead in special teams tackles three times (at WAS, vs. JAX, at LAC).

- Against Las Vegas (9/25), made his Titans debut as a reserve at tight end and on special teams.
- At Washington (10/9), led the team with a career-high three special teams tackles on coverage units.
- At Houston (10/30), played as a reserve at tight end and helped open holes for Titans' ball carriers to gain 314 rushing yards, the second-highest total in franchise history, including a 219-yard, two-touchdown performance by Derrick Henry.
- Against Cincinnati (11/27), made his first start at tight end with the Titans.
- At Philadelphia (12/4), played as a reserve at tight end and on special teams. Collected a special teams tackle on coverage units.
- Against Jacksonville (12/11), started at tight end and posted a special teams tackle on coverage units.
- At L.A. Chargers (12/18), tied for the team lead with two special teams tackles on coverage units.

2021 (6/1, 1/0 - Pittsburgh): Saw action in six games with one start and caught two passes for eight yards, all of which set career-high marks. Spent nine weeks on the Steelers' practice squad. Was inactive for two contests.

- Against Chicago (11/8), tallied one-yard reception in his season debut.
- At Kansas City (12/26), notched one reception for a career-long seven yards.

2020 (1/1, 1/0 - Pittsburgh): Made his NFL debut and started in one game on the season. Was inactive for three contests. Spent 10 weeks on the Steelers' practice squad.

• At Cleveland (1/3/), made his first career start in his NFL debut.

2019 (0/0 - Pittsburgh): Spent 15 weeks on the Steelers' practice squad.

COLLEGE:

- Played in 45 games over four seasons at Youngstown State (2014-17) and caught 41 passes for 601 yards and four touchdowns during his career.
- As a senior (2017), started in 11 games and tallied 22 receptions for 272

yards and two touchdowns.

- As a junior (2016), played in a career-high 16 games with 13 starts and tallied 17 receptions for 285 yards and two touchdowns.
- As a sophomore (2015), saw action in 11 games with two starts, recording two catches for 44 yards in his first season playing tight end.
- As a redshirt freshman (2014), played in five games as a reserve on the defensive line and recorded one tackle.
- Redshirted in 2013.
- Majored in management at Youngstown State.

PERSONAL:

- Attended Pine Richland (Pa.) High School and was an all-conference selection as a defensive end.
- Son of Janet and Eric Rader.
- Has one brother and one sister.

Born Kevin Charles Rader on April 26, 1995 in Pittsburgh, Pa.

2022 Ten	nesse	e Titans			RE	CEIVING				2023 Ten	nesse	e Titans			RE	CEIVING			
Date		Opp.	W/L	P/S	No	Yds	Avg	Lg	TD	Date		Opp.	W/L	P/S	No	Yds	Avg	Lg	TD
Sept 11		NYG	L	PS				_		Sept 10	@	NO	L	PS			_	_	
Sept 19	@	Buf	L	PS						Sept 17		LAC	W	PS					
Sept 25		LV	W	р	0	0	-	0	0	Sept 24	@	Cle	L	PS					
Oct 2	@	Ind	W	р	0	0	-	0	0	Oct 1		Cin	W	р	0	0	-	0	(
Oct 9	@	Was	W	p	0	0	-	0	0	Oct 8	@	Ind	L	р	0	0	-	0	(
Oct 23		Ind	W	p	0	0	-	0	0	Oct 15		Bal	L	р	0	0	-	0	(
Oct 30	@	Hou	W	p	0	0	-	0	0	Oct 29		Atl	W	р	0	0	-	0	
Nov 6	@	KC	L	p	0	0	-	0	0	Nov 2	@	Pit	L	р	0	0	-	0	(
Nov 13		Den	W	p	0	0	-	0	0	Nov 12	@	TB	L	р	0	0	-	0	(
Nov 17	@	GB	W	IA						Nov 19	@	Jax	L	р	0	0	-	0	(
Nov 27		Cin	L	S	0	0	-	0	0	Nov 26		Car	W	р	0	0	-	0	(
Dec 4	@	Phi	L	р	0	0	-	0	0	Dec 3		Ind	L	р	0	0	-	0	(
Dec 11		Jax	L	S	0	0	-	0	0	Dec 11	@	Mia	W	р	0	0	-	0	(
Dec 18	@	LAC	L	р	0	0	-	0	0	Dec 17		Hou	L	р	0	0	-	0	(
Dec 24		Hou	L	р	0	0	-	0	0	Dec 24		Sea	L	р	0	0	-	0	(
Dec 29		Dal	L	p	0	0	-	0	0	Dec 31	@	Hou							
Jan 7	@	Jax	L	р	0	0	-	0	0	Jan 6/7		Jax							
Totals			7-10	14/2	0	0		0	0	Totals			5-10	12/0	0	0		0	(

KEVIN RADER'S NFL STATISTICS														
REGULAR SEASON RECEIVING RUSHING														
Year	Team	GP	GS	No	Yds	Avg	Lg	TD	Att	Yds	Avg	Lg	TD	
2020	Pittsburgh	1	1	0	0	-	0	0	0	0	-	0	0	
2021	Pittsburgh	6	1	2	8	4.0	7	0	0	0	-	0	0	
2022	Tennessee	14	2	0	0	-	0	0	0	0	-	0	0	
2023	Tennessee	12	0	0	0	-	0	0	0	0	-	0	0	
NFL T	otals	33	4	2	8	4.0	7	0	0	0	-	0	0	
PLAY	OFFS				RECI	EIVING				RUSH	IING			
Year	Team	GP	GS	No	Yds	Avg	Lg	TD	Att	Yds	Avg	Lg	TD	
2020	Pittsburgh	1	0	0	0	-	0	0	0	0	-	Ō	0	
2021	Pittsburgh	1	0	0	0	-	0	0	0	0	-	0	0	
Playof	f Totals	2	0	0	0	-	0	0	0	0	-	0	0	
_														

Single-Game Highs

Receptions - 1 (Twice, last at Kansas City 12/26/21) Receiving Yards - 7 at Kansas City (12/26/21)

Long Reception - 7 at Kansas City (12/26/21)

Additional Statistics

Special Teams Tackles - 9 (2022), 4 (2023)



75 DILLON RADUNZ

OFFENSIVE LINEMAN • 6'6" • 301 LBS • COLLEGE: NORTH DAKOTA STATE ACQUIRED: 2ND ROUND - 2021 • NFL EXPERIENCE (NFL/TITANS): 3/3

HOMETOWN: BECKER, MINN.

GAMES PLAYED/GAMES STARTED: 37/14 (PLAYOFFS: 0/0)

PRO: The Titans used their second-round selection in the 2021 NFL Draft on offensive lineman Dillon Radunz (pronounced "RAY-dinz"), who brings athleticism and versatility to the position group. During his first two seasons, the 6-foot-6-inch, 301-pounder appeared in 23 games with five starts. A native of Becker, Minn., Radunz declared for the NFL Draft after North Dakota State's lone fall game his senior season, choosing to forego the Bisons' spring football schedule. He started 32 collegiate games at NDSU and was a member of four Missouri Valley Football Conference championship teams and three NCAA Division I football national championships.

CAREER HIGHLIGHTS:

- In 2022, Radunz set a career high with four starts, including two starts at right guard and two starts at left guard.
- In 2021, Radunz logged his first career NFL start at left tackle on Thursday Night Football against San Francisco (12/23).

TITANS TIDBITS:

- Radunz has a long history with the jersey number 75. At Becker (Minn.) High School, No. 75 was passed down from the previous player of the year to him. After he won the player of the year award, he passed it on to the next winner. Then he was issued the number at North Dakota State and later passed it on to his younger brother, Nick.
- The community fellowship program Alcoholics Anonymous has a special place in Radunz's life due to his father's struggles with alcoholism. His father, Jeff, passed away at the age of 45 in an alcohol-related incident when Dillon was 12.
- During the COVID-19 pandemic in 2020-21, Radunz took up golfing and went hog hunting for the first time in Oklahoma. He is also trying to learn how to play the guitar.

CAREER TRANSACTIONS:

• The Becker, Minn., native was selected by the Titans in the second round (53rd overall) of the 2021 NFL Draft.

SEASON RECAPS:

2023 (14/9):

- At New Orleans (9/10), was inactive.
- Against L.A. Chargers (9/17), returned to the lineup and saw significant action as a reserve at left guard and was a part of an offensive front that blocked for a unit that amassed 341 total yards, including 141 yards on the ground.
- At Cleveland (9/24), started at left guard.
- Against Cincinnati (10/1), started at left guard and was a member of an offensive line that protected for a group that accumulated 400 total yards, including 173 yards on the ground.
- At Indianapolis (10/8), saw limited action as a reserve on special teams.
- In London, against Baltimore (10/15), played as a reserve on special teams.
- Against Atlanta (10/29), played as a reserve on special teams.
- At Pittsburgh (11/2), saw significant action as a reserve at right tackle after Nicholas Petit-Frere left the game with an injury early in the second quarter. Also saw a snap at right guard when Daniel Brunskill missed a play because of injury.
- At Tampa Bay (11/12), started at right guard. Moved to left tackle in the second quarter after Andre Dillard left the game with an injury.
- At Jacksonville (11/19), started at left tackle.
- Against Carolina (11/26), started at right tackle.

- Against Indianapolis (12/3), started at right tackle and helped open holes for Titans' ball carriers to gain 177 yards on the ground, including 102 yards and two rushing scores from Derrick Henry.
- At Miami (12/11), started at right tackle and protected for an offense that amassed a season-best 403 total yards, including a career-high 327 passing yards for Will Levis.
- Against Houston (12/17), started at right tackle.
- Against Seattle (12/24), started at right tackle and helped open holes for Titans' rushers to gain 162 yards on the ground.

2022 (11/4): Saw action in 11 games with four starts, two at left guard and two at right guard. Also saw action as a reserve at left tackle. Did not play in three games. Placed on injured reserve on Dec. 21 and missed the final three contests.

- At Washington (10/9), made his first start of the season at right guard and helped create running lanes for Derrick Henry to post 102 yards on the ground with two rushing scores.
- Against Indianapolis (10/23), started at right guard and blocked for Derrick Henry to collect 128 yards on the ground.
- At Green Bay (11/17), made his first career start at left guard and blocked for an offense that amassed 408 total yards with four touchdowns.
- Against Cincinnati (11/27), started at left guard.
- At Philadelphia (12/4), played as a reserve at right guard late in the fourth quarter.
- At L.A. Chargers (12/18), played as a reserve at left tackle before leaving the game in the second quarter with an injury.

2021 (12/1, 0/0): Played in 12 games with one start at left tackle during his rookie campaign. Was inactive for five regular season games and the postseason contest. Made his NFL debut at Seattle (9/19/21). Made his first career NFL start against San Francisco (12/23/21).

- At Seattle (9/19), saw action in his first NFL contest on special teams.
- Against Kansas City (10/24), saw significant action at left guard after Rodger Saffold III left the game with an injury. Played limited snaps at right guard after Nate Davis left the game briefly with an injury. Helped block for an offense that registered 369 total yards while only allowing one sack on 28 pass attempts.
- At Indianapolis (10/31), entered the game at right guard late in the third quarter after Nate Davis left with an injury.
- At L.A. Rams (11/7), saw action on special teams and as an extra tight end in jumbo sets.
- At New England (11/28), played as a reserve at left guard for the final series.
- Against San Francisco (12/23), made his first career NFL start at left tackle. Helped the Titans convert a season-high nine third downs on 16 attempts in the game, while scoring on four of its five possessions in the second half.
- Against Miami (1/2), played as a reserve at left guard late in the fourth quarter.

COLLEGE

- Played parts of four seasons at North Dakota State and saw action in 33 career games with 32 starts. Was a member of four Missouri Valley Football Conference championship teams and three NCAA Division I football national championships. Selected as a two-time FCS All-American and 2019 consensus first-team pick.
- As a senior (2020), made his 32nd consecutive and final start at left tackle for the Bison in the Oct. 3 season opener. Participated in the 2021 Reese's Senior Bowl.

- As a junior (2019), was a consensus first team All-American by the Associated Press, AFCA, STATS, HERO Sports, FCS Athletic Directors Association, Walter Camp Football Foundation, Phil Steele and Athlon Sports. Named All-Missouri Valley Football Conference first team after starting all 16 games at left tackle. NDSU rushed for a school-record 4,601 vards and ranked fourth in the FCS with 287.6 rushing vards per game.
- As a sophomore (2018), named All-Missouri Valley Football Conference second team after starting all 15 games at left tackle. Selected HERO Sports FCS sophomore All-American.
- As a redshirt freshman (2017), suffered a season-ending injury in the season opener.
- As a true freshman (2016), redshirted.
- Graduated in December 2020 with a bachelor's degree in industrial engineering and management from North Dakota State.

PERSONAL:

- · Married to Abbi.
- Attended Becker (Minn.) High School and was a two-year starting left tackle for the back-to-back Minnesota Class 4A state champions in 2014 and 2015. His team went 25-1 over the two title-winning seasons.
- As a senior (2015), was a Top 10 finalist for Mr. Football in Minnesota while helping pave the way for a team that rushed for 3,091 yards and passed for 2,251 yards with 77 touchdowns.
- In 2015, was a team captain and district MVP who earned all-state recognition from the Associated Press, KARE-11 TV and Minnesota Vikings along with all-conference and all-metro honors.
- As a defensive lineman, finished his high school career with 99 solo tackles and 64 assisted tackles, including 14 quarterback sacks.
- Was named all-conference in basketball, where he was a three-year starter.
- Also competed in track and field and was a sixth-place finisher in the shot put at the 2015 Class 2A state meet.
- Has an older sister, Danielle, and a younger brother, Nick, who is an offensive lineman who joined the North Dakota State football program in spring 2020.
- Last name is pronounced RAY-dinz.
- Follow Radunz on Twitter at @DillonRadunz.
- Follow Radunz on Instagram at @dillon.radunz.
- Born Dillon Jeffrey Radunz on March 28, 1998 in St. Cloud, Minn.

DILLON RADUNZ'S NFL STATISTICS

REGU	LAR SEASON			
Year	Team	GP	GS	
2021	Tennessee	12	1	
2022	Tennessee	11	4	
2023	Tennessee	14	9	_
NFI T	otals	37	14	

PLAYOFFS


Year	Team	GP	GS	
2021	Tennessee	0	0	
NFL T	otals	0	0	

Starts Breakdown:

2021 - LT 1; 2022 - RG - 2, LG - 2; **2023 - LG 2**, R**G 1**, L**T 1**, R**T 5**

Additional Career Statistics

Misc. Tackles - 1 (2021), 1 (2023)



41 OTIS REESE IV

LINEBACKER • 6'3" • 214 LBS • COLLEGE: MISSISSIPPI

ACQUIRED: FREE AGENT - 2023 • NFL EXPERIENCE (NFL/TITANS): ROOKIE

HOMETOWN: LEESBURG, GA.

GAMES PLAYED/GAMES STARTED: 4/1 (PLAYOFFS: 0/0)

PRO: The Titans signed Otis Reese IV as a rookie free agent after the 2023 NFL Draft. The 6-foot-3-inch, 214-pounder made the 53-man roster out of training camp and brings a versatile skill set as a defender and also adds value on special teams. The Leesburg, Ga., native played in 25 games with one start over two seasons at Georgia before transferring to Mississippi where he recorded 198 tackles, 10 tackles for loss, 4.5 sacks, two interceptions, eight passes defensed, a forced fumble and a fumble recovery in 29 games over three seasons at Mississippi.

TITANS TIDBITS:

• Played safety during his college career, but made the transition to linebacker once he arrived with the Titans.

CAREER TRANSACTIONS:

- The Leesburg, Ga., native was signed by the Titans as an undrafted free agent on May 12, 2023.
- Waived by the Titans on Sept. 22, 2023 and signed to the team's practice squad four days later.
- Signed by the Titans to their active roster from the practice squad on Dec. 6, 2023.

SEASON RECAPS:

2023 (4/1): Has tied for the team lead in special teams tackles once in 2023 (vs. SEA). Made his NFL debut at New Orleans (9/10/23). Posted his first career NFL start against Seattle (12/24/23).

- At New Orleans (9/10), played as a reserve on special teams and notched a special teams stop in his first career NFL contest.
- Against L.A. Chargers (9/17), saw action as a reserve on special teams.
- At Miami (12/11), played as a reserve on special teams.
- Against Houston (12/17), saw action as a reserve on special teams.
- Against Seattle (12/24), made his first career NFL start at linebacker and produced three tackles. Registered a special teams tackle on coverage units

COLLEGE:

- Played in 29 games with 27 starts over three seasons at Mississippi and recorded 198 tackles, 10 tackles for loss, 4.5 sacks, two interceptions, eight passes defensed, a forced fumble and a fumble recovery. Transferred to Mississippi from Georgia following the 2019 season. Saw action in 25 games with one start over two seasons at Georgia and recorded 16 tackles.
- As a graduate (2022), started all 11 games and finished second on the team with 84 total tackles, with eight coming for a loss. Added three sacks, one interception, one fumble recovery and four passes defensed.
- As a senior (2021), started in all 13 games in the secondary. Recorded 90 tackles, two tackles for loss, 1.5 sacks and one forced fumble. Helped Ole Miss defese hold eight opponents to 21 points or less.
- As a junior (2020), was ineligible to play due to transfer rules until the final three games of the season. Started at the star position in all three games he was eligible and finished with 24 tackles, an interception and two passes defensed. Transferred to Mississippi from Georgia following the 2019 season.
- As a sophomore (2019), appeared in 14 games for the Bulldogs and recorded three tackles.
- As a freshman (2018), played in 11 games with one start and recorded 13 tackles at Georgia.
- Graduated with a degree in multi-disciplinary studies from Mississippi in May 2023.

- Was a consensus 4-star prospect coming out of Lee County (Ga.) High School and was ranked as the No. 5 outside linebacker nationally, No. 87 overall prospect nationally and the No. 12 prospect in Georgia by 247Sports.
- Helped lead Lee County to a 14-1 season and the GHSA Class 6A Title as a senior in 2017. Named to the USA Today 2017 All-USA Georgia first team defense
- Honored as the 2017 Class 6A Defensive Player of the Year by both the Atlanta Journal-Constitution and the Georgia Sports Writers Association, in addition to being named a member of the 2017 All-State Class 6A first team defense by both the AJC and GSWA
- Played a wide range of defensive positions.
- Named an all-state first team defensive back by both the AP and AJC in 2016. Recorded 65 tackles, 10 stops for loss, as well as five sacks and three interceptions as a junior.
- · Son of Otis Reese and Tonya Jamison.
- Follow Reese on Instagram at @otreese.
- Born Otis Sylvester Reese IV on July 2, 1998 in Leesburg, Ga.

OTIS REESE IV'	S GAME-BY-GAME
2023 Tennessee Titans	Dec 3 Ind L PS Dec 11 @ Mia W p 0

	OTIS REESE IV'S NFL STATISTICS																		
REGUI	REGULAR SEASON TACKLES INTERCEPTIONS FUMBLES																		
Year	Team	GP	GS	Tot	Solo	Asst	Sk	Yds	QBP	TFL	No	Yds	Lg	TD	PD	FF	FR	Yds	SpT
2023	Tennessee	5	1	3	2	1	0.0	0.0	0	0	0	0	0	0	0	0	0	0	2
NFL To	otals	5	1	3	2	1	0.0	0.0	0	0	0	0	0	0	0	0	0	0	2
Single-	Single-Game Highs																		
Tackles	s - 3 vs. Seatt	le (12	2/24/2:	3)															

Special Teams Tackles - 1 (Twice, last vs. Seattle 12/24/23)



76 ANDREW RUPCICH

TACKLE • 6'6" • 318 LBS • COLLEGE: CULVER-STOCKTON

ACQUIRED: FREE AGENT - 2022 • NFL EXPERIENCE (NFL/TITANS): 1/1

HOMETOWN: WONDER LAKE, ILL.

GAMES PLAYED/GAMES STARTED: 3/1 (PLAYOFFS: 0/0)

PRO: The Titans signed Andrew Rupcich (RUP-sitch) as an undrafted free agent following the 2022 NFL Draft. The 6-foot-6-inch, 318-pounder appeared in 48 games and made 48 consecutive starts at left tackle over five seasons at Culver-Stockton (2017-21). He became the first three-time All-American at the same position in the NAIA. The Wonder Lake, Ill., native spent the 2022 season on the practice squad.

TITANS TIDBITS:

 Rupcich was the only NAIA player to play in the 2022 NFLPA Collegiate Bowl Game. The game was held at the Rose Bowl, which holds a very special place in his heart because it was where he "watched his first-ever live football game... so it was amazing to see it come full circle." Rupcich was also the only NAIA player to participate in the NFL Combine that year.

CAREER TRANSACTIONS:

- The Wonder Lake, Ill., native was originally signed by the Titans as an undrafted free agent on May 13, 2022.
- Waived by the Titans on Aug. 30, 2022 and signed to the team's practice squad a day later.
- Activated from the practice squad to the active roster standard elevation on Nov. 11, 2023.
- Activated from the practice squad to the active roster standard elevation on Nov. 18, 2023.
- Signed by the Titans to the active roster from the practice squad on Dec. 23, 2023.

SEASON RECAPS:

2023 (3/1): Made his NFL debut at Tampa Bay (11/12/23). Registered his first career NFL start against Seattle (12/24/23).

- At Tampa Bay (11/12), saw significant action as a reserve at right guard in his first career NFL contest. Entered the game in the second quarter after Andre Dillard left the contest with an injury.
- At Jacksonville (11/19), played as a reserve on special teams.
- Against Seattle (12/24), made his first career NFL start as the right guard and helped open holes for Titans' rushers to gain 162 yards on the ground.

2022 (0/0): Spent the season on the Tennessee Titans' practice squad.

COLLEGE:

- In five seasons at Culver-Stockton, Rupcich appeared in 48 games and made 48 consecutive starts at left tackle. He became the first three-time All-American at the same position in the NAIA.
- As a fifth-year senior (2021), started all 11 games at left tackle. Earned first-team All-American honors from the Associated Press, NAIA, and the American Football Coaches Association. Was a first-team Heart of America Athletic Conference North Division selection
- · As a senior (2020), started all four games at left tackle. Awarded first-

team All-American honors from the AFCA and earned first-team Heart of America Athletic Conference North Division recognition.

- As a junior (2019), started all 11 games at tackle. Earned first-team All-American recognition from the AFCA and second-team All-American honors from the Associated Press. Aso was a first-team Heart of America Athletic Conference North Division selection.
- As a sophomore (2018), started all 11 games at left tackle. Was a first team Heart of America Athletic Conference North Division selection.
- As a freshman (2017), started all 11 games at left tackle.
- Graduated in December 2021 with a degree in physical education from Culver-Stockton.

PERSONAL:

- Attended McHenry (III.) High School where he played both football and basketball.
- Was the only NAIA player invited to the NFL Combine.
- Son of Candace Compton and William and Bernadetter Rupcich.
- Follow Andrew on Twitter at @rupcich_andrew and Instagram at @andrew rupcich.
- Born Andrew Rupcich on April 1, 1998 in Wonder Lake, Ill.

ANDREW RUPCICH'S NFL STATISTICS

REGULAR SEASON

Year	Team	GP	GS	
2023	Tennessee	3	1	
NFL T	otals	3	1	

Starts Breakdown:

2023 - RG 1



PETER SKORONSKI

OFFENSIVE LINEMAN • 6'4" • 313 LBS • COLLEGE: NORTHWESTERN ACQUIRED: 1ST ROUND - 2023 • NFL EXPERIENCE (NFL/TITANS): ROOKIE

HOMETOWN: PARK RIDGE, ILL.

GAMES PLAYED/GAMES STARTED: 12/12 (PLAYOFFS: 0/0)

PRO: The Titans selected Northwestern's Peter Skoronski with the 11th overall pick in the 2023 NFL Draft. The 6-foot-4-inch, 313-pound offensive lineman brings outstanding technique, athleticism and physicality to his position. While he was a three-year starter at left tackle, he possesses the versatility to move inside to guard. A native of Park Ridge, III., Skoronski did not miss a game or a start in his three seasons at Northwestern, appearing in 33 contests at left tackle. Among all offensive linemen at the 2023 NFL Scouting Combine, he placed second in the vertical jump (34.50 inches), second in the broad jump (9 feet 7 inches), fifth in the bench press (30 reps) and ninth in the 10-yard split (1.75 seconds). He became Northwestern's highest draft selection since guard Chris Hinton went to Denver with the fourth pick in 1983, and he was the 11th player in program history to be picked in the first round.

CAREER HIGHLIGHTS:

• In 2022, Skoronski's third and final season at Northwestern, he became the first unanimous first-team All-American in program history after starting all 12 games at left tackle.

TITANS TIDBITS:

- · His grandfather, Bob Skoronski, was a left tackle for the Green Bay Packers, playing nine total seasons with the franchise. He missed two seasons while serving in the U.S. Air Force. He was a permanent offensive captain for the Packers under Vince Lombardi from 1964 to 1968 and played on five NFL championship teams. In 1976, he was inducted into the Packers Hall of Fame.
- · Has a black lab named Slim.
- · Minored in history in college and considers himself a "history nerd."
- · Enjoys country music and names Luke Combs, Tim McGraw and Darius Rucker among his favorites.
- Fan of the TV show "The Office."

CAREER TRANSACTIONS:

. The Park Ridge, III., native was selected by the Titans in the first round (11th overall) of the 2023 NFL Draft.

SEASON RECAPS:

2023 (12/12): Made his NFL debut and his first career start at New Orleans (9/10/23).

- At New Orleans (9/10), started at left guard in his first career NFL contest.
- Against L.A. Chargers (9/17), was inactive.
- At Cleveland (9/24), was inactive.
- Against Cincinnati (10/1), was inactive.
- At Indianapolis (10/8), returned to the lineup as a starter at left guard and was a part of an offensive line that allowed just one sack on 35 pass attempts.
- In London, against Baltimore (10/15), started at left guard.
- Against Atlanta (10/29), started at left guard and protected for an offensive unit that accumulated 375 total yards, including a 101-yard rushing performance by Derrick Henry. Help give rookie quarterback Will Levis time to amass 238 passing yards with four touchdown tosses in his first career start.
- At Pittsburgh (11/2), started at left guard.
- At Tampa Bay (11/12), started at left guard.
- At Jacksonville (11/19), started at left guard.

- Against Carolina (11/26), started at left guard.
- Against Indianapolis (12/3), started at left guard and helped open holes for Titans' ball carriers to gain 177 yards on the ground, including 102 yards and two rushing scores from Derrick Henry.
- At Miami (12/11), started at left guard and protected for an offense that amassed a season-best 403 total yards, including a career-high 327 passing yards for Will Levis.
- Against Houston (12/17), started at left guard.
- Against Seattle (12/24), started at left guard and helped open holes for Titans' rushers to gain 162 yards on the ground.

COLLEGE:

· Skoronski started all 33 games at left tackle during his career at Northwestern without missing a game. He earned second-team All-Big Ten honors as a freshman and first-team recognition in each of the next two seasons. He became the first offensive lineman in program history to earn two All-Big Ten first-team awards.

AS A JUNIOR (2022), named the Rimington-Pace Big Ten Offensive Lineman of the Year-the first ever by a Northwestern lineman-after starting all 12 games at left tackle. He was the first player in school history to become a unanimous first-team All-American and was named first-team All-Big Ten by coaches and media. He finished as a finalist for the 2022 Outland Trophy, recognizing nation's best college interior lineman on both offense and defense. He finished the season with PFF's highest passblocking grade in the country at 93.0 after allowing six pressures on 480 pass-blocking snaps. His 79.1 PFF run-blocking grade placed fifth among all qualifying Power 5 tackles.

AS A SOPHOMORE (2021), started all 12 games at left tackle and helped pave the way for Evan Hull's 1,000-yard rushing season. He was named first-team All-Big Ten by the league's coaches and second-team All-Big Ten by the media.

AS A TRUE FRESHMAN (2020), started all nine contests during a COVID-19 shortened campaign and anchored the left side of a line that helped the Wildcats make a 2020 Big Ten Championship Game appearance. He was named second-team All-Big Ten. Additionally, he earned True Freshman All-American recognition by 247Sports as the highest-graded true first-year performer in the Big Ten among all positions. He helped pave the way for 16 rushing touchdowns and a 162.8 rushing yards per game average and helped the offensive line allow only 1.29 sacks per game in the Big Ten regular season, the third fewest in the conference.

· Majored in economics at Northwestern.

- · Attended Maine South (Park Ridge, III.) High School, where he was a four-star prospect, the No. 4 center nationally and the No. 2 player in Illinois, according to 247Sports. He was a three-year letter winner and 2019 team captain who recorded 173 pancakes in three seasons with the Hawks.
- · Earned All-State honors in 2018 and 2019 and was a three-time All-Conference and All-Area selection.
- Led Maine South to back-to-back-to-back CSL conference championships and was a member of the 2016 state champion team.
- Lettered three times in basketball and three times in track and field (shot put and discus) and was a National Honor Society member.

- Parents are Anne and Bob.
- Siblings are Elizabeth and Robbie.
- Follow Skoronski on Twitter at @pskoronski.
- Follow Skoronski on Instagram at @peterskoronski.
- Born Peter Joseph Skoronski on July 31, 2001 in Chicago, Ill.

PETER SKORONSKI'S COLLEGE STATISTICS

REGU	LAR SEASON			
Year	Team	GP	GS	
2020	Northwestern	9	9	
2021	Northwestern	12	12	
2022	Northwestern	12	12	
Colleg	e Totals	33	33	

Starts Breakdown:

2020 - LT 9; 2021 - LT 12; 2022 - LT 12

PETER SKORONSKI'S NFL STATISTICS

REGU	LAR SEASON			
Year	Team	GP	GS	
2023	Tennessee	12	12	
NEI T	otale	12	12	_

Starts Breakdown:

2023 - LG 12



32 TYJAE SPEARS

RUNNING BACK • 5'11" • 195 LBS • COLLEGE: TULANE

ACQUIRED: 3RD ROUND - 2023 • NFL EXPERIENCE: ROOKIE

HOMETOWN: PONCHATOULA, LA.

GAMES PLAYED/GAMES STARTED: 15/0 (PLAYOFFS: 0/0)



PRO: The Titans selected Tyjae Spears in the third round of the 2023 NFL Draft. The 5-foot-11-inch, 195-pounder is a dynamic and explosive running back with superb instincts and the ability to play on all downs on offense and contribute in the return game. The Ponchatoula, La., native spent four years at Tulane (2019-22) prior to entering the NFL. His collegiate rushing totals included 2,910 yards and 31 touchdowns, and his 6.8 yards per carry from 2019 to 2022 ranked second in the nation behind only Alabama-Birmingham's DeWayne McBride (minimum 400 attempts). Chosen by the Titans with the 81st overall draft pick, Spears became the highest pick from Tulane since running back Matt Forte in 2008 (44th overall by Chicago).

CAREER HIGHLIGHTS:

- In 2022, Spears ranked fifth in the FBS with 1,581 rushing yards, and his 21 total touchdowns (19 rushing, two receiving) tied for the most in the nation. His 19 rushing touchdowns tied for third in the country. He was named the American Athletic Conference Offensive Player of the Year.
- In Tulane's Cotton Bowl victory over Southern California on Jan. 2, 2023, Spears rushed for 205 yards and a career-high four touchdowns, winning Most Outstanding Offensive Player honors.

TITANS TIDBITS:

- Spears has worked with a non-profit organization in New Orleans called Son of a Saint, which provides "mentorship, education, recreation, camaraderie, cultural enrichment, emotional support and helping to fill the void for dozens of fatherless young men."
- Growing up on the New Orleans area, his favorite player was former Saints running back Reggie Bush.
- Spears is one of nine children in his family (five brothers and three sisters).
- · His first job as a teenager was working at Walmart.

CAREER TRANSACTIONS:

• The Ponchatoula, La., native was selected by the Titans in the third round (81st overall) of the 2023 NFL Draft.

SEASON RECAPS:

2023 (15/0): Ranks third on the squad with 45 receptions. Has led the team in rushing yards once in 2023 (vs. HOU). Has led or tied for the team lead in receptions three times in 2023 (at CLE, at PIT, at TB). Has led the team in receiving yards once in 2023 (vs. BAL). Made his NFL debut at New Orleans (9/10/23).

- At New Orleans (9/10), played as a reserve and carried the ball three times for 27 yards in his first career NFL contest. Caught one pass for one yard.
- Against L.A. Chargers (9/17), saw action as a reserve at running back and rushed eight times for 49 yards. Caught two passes for six yards. Extended the Titans' second scoring drive with an eight-yard run on thirdand-two late in the second quarter.
- At Cleveland (9/24), played as a reserve at running back and led the team with four receptions for three yards. Rushed four times for six yards. Returned his first career kickoff for 21 yards.
- Against Cincinnati (10/1), saw action as a reserve at running back and rushed five times for 40 yards. Hauled in three receptions for 18 yards. Returned one kickoff for 16 yards. Extended the Titans' opening scoring drive with a three-yard catch on fourth-and-two in the first quarter.
- At Indianapolis (10/8), played as a reserve at running back and carried the ball seven times for 34 yards with his first career touchdown. Caught four passes for 35 yards. Gave the Titans a 13-10 advantage with a 19-yard jaunt on an end-around for his first career score in the third quarter.

- In London, against Baltimore (10/15), played as a reserve at running back and rushed four times for 15 yards. Hauled in a game-long 48-yard reception. Set up the Titans' final field goal of the afternoon with a shifty 48-yard catch-and-run reception down to the Ravens' six-yard line in the fourth quarter.
- Against Atlanta (10/29), saw action as a reserve at running back and posted three rushes for 27 yards. Caught three passes for nine yards. Set up the Titans' final touchdown of the afternoon with a 23-yard scamper in the fourth quarter.
- At Pittsburgh (11/2), played as a reserve at running back and rushed five times for 18 yards. Tied for the team lead with four receptions for four yards. Recorded two kickoff returns for 46 yards, including a 29-yard return in the fourth quarter.
- At Tampa Bay (11/12), saw action as a reserve at running back and led the team with four receptions for 42 yards. Rushed five times for 18 yards. Extended the Titans' second scoring drive with a 13-yard catch-and-run on third-and-two late in the third quarter.
- At Jacksonville (11/19), played as a reserve at running back and rushed four times for 14 yards. Caught two passes for 12 yards out of the backfield. Returned a season-high four kickoffs for 81 yards.
- Against Carolina (11/26), saw action as a reserve at running back and rushed twice for six yards. Snared a reception for one yard and returned two kickoffs for 54 yards.
- Against Indianapolis (12/3), set season-highs with 16 carries for 75 rushing yards. Caught four passes out of the backfield for 13 yards. Returned two kickoffs for 40 yards. Extended the Titans' final touchdown drive with a pair of third-down conversions in the fourth quarter: a two-yard run on third-andone and a seven-yard grab on third-and-six. Kept the Titans' final scoring drive alive with a six-yard run on third-and-two in overtime.
- At Miami (12/11), played as a reserve at running back and notched career-highs with six receptions and 89 receiving yards. Rushed seven times for 29 yards. Finished with 118 scrimmage yards—the first game of his career with at least 100 scrimmage yards. Extended the Titans' opening touchdown drive with a 10-yard grab on third-and-seven in the second quarter. Kept the Titans' third-quarter scoring drive alive with a pair of third-down conversions: an eight-yard run on third-an-five and a 30-yard reception on third-and-six in the third stanza.
- Against Houston (12/17), carried the ball nine times for a team-best 30 rushing yards. Caught one pass for seven yards.
- Against Seattle (12/24), rushed nine times for 40 yards and caught five passes for 27 yards out of the backfield. Extended the Titans' opening touchdown drive with a seven-yard run off right guard on third-and-two late in the first quarter. Kept the Titans' second touchdown drive alive with a pair of conversions: a four-yard reception on third-and-three and a two-yard run on fourth-and-one in the final stanza.

COLLEGE

• Spears appeared in 33 games with 20 starts at running back during his career at Tulane. He totaled 2,910 yards and 31 touchdowns on 427 carries and added 48 receptions for 564 yards and three scores. He ended his career as the school's all-time leader in yards per carry (6.8), tied for second in 100-yard rushing games (15), tied for third in rushing touchdowns (31), fourth in rushing yards per game (85.6) and sixth in rushing yards (2,910) and total touchdowns (34). His 6.8 yards per carry from 2019 to 2022 ranked second in the FBS behind only Alabama-Birmingham running back DeWayne McBride's 7.3-yard average (minimum 400 attempts).

AS A JUNIOR (2022), started all 14 games for the Green Wave, totaling 1,581 yards and 19 touchdowns on 229 rushing attempts and adding 22

receptions for 256 yards and two touchdowns. Named Honorable Mention All-American by Phil Steele, American Athletic Conference Offensive Player of the Year and First-Team All-AAC. Tied for the national lead with 21 total touchdowns and tied for third in the country with 19 rushing touchdowns, a total that ranked second in Tulane single-season history. His 1,581 rushing yards led the conference and made up the Green Wave's all-time second-highest single-season total. Tallied nine 100-yard rushing games, including eight consecutive such efforts to finish the season. Helped the Olive and Blue earn a 12-2 record and win an American Athletic Conference title. The team's ninth-overall ranking was the second-best finish in program history.

- Against Massachusetts (9/3), opened the season with 12 carries for 57 yards and three touchdowns and added two receptions for 32 yards.
- At South Florida (10/15), rushed for 151 yards and two touchdowns, including a career-long 75-yarder.
- At Cincinnati (11/25), set a career mark with 35 carries, rushing for 181 yards and a pair of touchdowns.
- Against Central Florida (12/3), helped deliver a 45-28 AAC Championship victory with a Yulman Stadium-record 199 rushing yards and a touchdown.
- Against Southern California in the Cotton Bowl (1/2/23), rushed 17 times for 205 yards and a career-high four touchdowns, winning Most Outstanding Offensive Player in Tulane's 46-45 victory.
- **AS A SOPHOMORE (2021),** appeared in 12 games with three starts. Led the team in rushing with 129 carries for 863 yards and nine touchdowns in addition to 19 catches for 145 yards. Rushed for over 100 yards in four of the last five games of the season.
- At Memphis (11/27), closed out the season with a career-high 264 rushing yards with two touchdowns. His 264 rushing yards tied for the fifth-highest total by a player in the nation in 2021. It was the fourth most in school history and the most by any player other than Matt Forte.

AS A REDSHIRT FRESHMAN (2020), saw action in three games (three starts) before he suffered a season-ending injury. Finished fourth on the

team in rushing with 274 yards and averaged 7.4 yards per carry.

- Against South Alabama (9/12), opened the year with 105 yards on only 11 carries.
- Against Southern Miss (9/26), rushed for 50 yards on eight carries and had two touchdowns before exiting with a season-ending injury.
- **AS A TRUE FRESHMAN (2019),** totaled 192 yards rushing, 133 yards receiving and finished with a pair of touchdowns in four games. Used a redshirt to retain eligibility.
- Against Missouri State (9/14), had a career-best 88-yard touchdown reception to go along with eight rushes for 89 yards and a score.
- Graduated from Tulane in December 2022 with a degree in health and wellness.

PERSONAL:

- Attended Ponchatoula (La.) High School, where he earned three-star ratings from 247Sports.com and Rivals.com.
- As a senior at Ponchatoula, recorded 920 rushing yards and 880 receiving yards with 18 total touchdowns.
- · Also participated on the track and field team in high school.
- Follow Spears on Twitter at @tyjae22, on Instagram at @twotwo4six and on TikTok at @tyjaespears.
- Son of Margene Spears & Nicole Hart.
- Born Tyjae Armon Spears on June 15, 2001 in Hammond, La.

				TYJAE	SPEA	RS' C	OLLE	GE STA	ATISTIC	CS				
RUSHING RECEIVING														
Year	Team	GP	GS	Att	Yds	Avg	Lg	TD	. No	Yds	Avg	Lg	TD	
2019	Tulane	4	0	32	192	6.0	52t	1	5	133	26.6	88t	1	
2020	Tulane	3	3	37	274	7.4	42	2	2	30	15.0	16	0	
2021	Tulane	12	3	129	863	6.7	69t	9	19	145	7.6	44	0	
2022	Tulane	14	14	229	1,581	6.9	75t	19	22	256	11.6	30	2	
Collec	ge Totals	33	20	427	2,910	6.8	75t	31	48	564	11.8	88t	3	

Single-Game Highs

Rushes - 35 at Cincinnati (11/25/22)

Rushing Yards - 264 at Memphis (11/27/21)

Long Rush - 75t at South Florida (10/15/22)

Rushing Touchdowns - 4 vs. Southern California (1/2/23)

Receptions - 6 at Houston (9/30/22)

Receiving Yards - 88 vs. Missouri State (9/14/19)

Receiving Touchdowns - 1 (three times, last vs. Southern Methodist 11/17/22)

Long Reception - 88t vs. Missouri State (9/14/19)

Additional Statistics

Kickoff Returns - 2 for 36 yards (2021)

	TYJAE SPEARS' GAME-BY-GAME																												
2023 Tennessee Titans RUSHING RECEIVING Dec 3 Ind L p 16 75 4.7 19 0 4 13 3.3 7 0															0														
Date		Opp	W/L	P/S	Att	Yds	Avg	Lg	TD	No	Yds	Avg	Lg	TD	Dec 11	@	Mia	W	p p	7	29	4.1	8	0	6	89	14.8	30	0
Sept 10	@	NO	L	р	3	27	9.0	17	0	1	1	1.0	1	0	Dec 17		Hou	L	p p	9	30	3.3	9	0	1	7	7.0	7	0
Sept 17		LAC	W	p	8	49	6.1	14	0	2	6	3.0	4	0	Dec 24		Sea	L	p	9	40	4.4	11	0	5	27	5.4	13	0
Sept 24	@	Cle	L	p	4	6	1.5	5	0	4	3	0.8	5	0	Dec 31	@	Hou												
Oct 1		Cin	W	p p	5	40	8.0	22	0	3	18	6.0	9	0	Jan 6/7		Jax												
Oct 8	@	Ind	L	p	7	34	4.9	19t	1	4	35	8.8	14	0	Totals			5-10	15/0	91	428	4.7	23	1	45	315	7.0	48	0
Oct 15		Bal	L	p p	4	15	3.8	12	0	1	48	48.0	48	0											'				
Oct 29		Atl	W	p	3	27	9.0	23	0	3	9	3.0	5	0															
Nov 2	@	Pit	L	p p	5	18	3.6	8	0	4	4	1.0	8	0															
Nov 12	@	TB	L	p p	5	18	3.6	15	0	4	42	10.5	15	0															
Nov 19	@	Jax	L	p p	4	14	3.5	5	0	2	12	6.0	6	0															
Nov 26		Car	W	p p	2	6	3.0	8	0	1	1	1.0	1	0															
															ı														

				TYJ	AE SF	PEARS	' NFL	STATIS	STICS						
REGU	REGULAR SEASON RUSHING RECEIVING														
Year	Team	GP	GS	No	Yds	Avg	Lg	TD	Att	Yds	Avg	Lg	TD		
2023	Tennessee	15	0	91	428	4.7	23	1	45	315	7.0	48	0		
NFL T	NFL Totals 15 0 91 428 4.7 23 1 45 315 7.0 48 0														

REGU	LAR SEASON		PI	JNT RET	URNS			KIC	CKOFF RE	TURNS			
Year	Team	No	FC	Yds	Avg	Lg	TD	No	Yds	Avg	Lg	TD	
2023	Tennessee	0	0	0	-	0	0	13	270	20.8	33	0	
NFI T	otals	0	0	0	-	0	0	13	270	20.8	33	0	

Single-Game Highs

Rushes - 16 vs. Indianapolis (12/3/23)

Rushing Yards - 75 vs. Indianapolis (12/3/23)

Long Rush - 23 vs. Atlanta (10/29/23)

Rushing Touchdowns - 1 at Indianapolis (10/8/23)

Receptions - 6 at Miami (12/11/23)

Receiving Yards - 89 at Miami (12/11/23)

Long Reception - 48 vs. Baltimore (10/15/23)

Kickoff Returns - 4 at Jacksonville (11/19/23)


Kickoff Return Yards - 81 at Jacksonville (11/19/23)

Kickoff Return Long - 33 vs. Carolina (11/26/23)

Additional Statistics

Fumble Recoveries - 1 (2023)

Misc Tackles - 2 (2023)



7 RYAN TANNEHILL

QUARTERBACK • 6'4" • 217 LBS • COLLEGE: TEXAS A&M

ACQUIRED: TRADE (MIA) - 2019

NFL EXPERIENCE (NFL/TITANS): 12/5 • HOMETOWN: BIG SPRING, TEXAS

GAMES PLAYED/GAMES STARTED: 153/150 (PLAYOFFS: 5/5)

O Pro

Pro Bowl: 2019



Captain: 2020, 2021, 2022, 2023

PRO: The Titans traded for Ryan Tannehill in the 2019 offseason, bringing an experienced, veteran leader to the team. He took control as the team's starting guarterback by midseason and subsequently led the Titans to the playoffs and an AFC championship game appearance. In the process, he set single-season franchise records and led the NFL with a 117.5 passer rating and a passing average of 9.6 yards per attempt. His play led to his first career Pro Bowl appearance. He was rewarded with a multi-year contract extension in March 2020. Tannehill excelled again in his second season with the club, registering a career-best 33 touchdown passes while leading the Titans to a second consecutive postseason appearance. In 2021, he passed for 3,734 yards while leading the club to the best record in the AFC and a third straight playoff berth. Tannehill spent his first seven seasons as a member of the Miami Dolphins after being selected in the first round of the 2012 NFL Draft. He started 88 games over six seasons in South Florida and accumulated 20,434 passing yards and 123 touchdown passes. The Texas A&M product has also shown mobility as a signal caller, having rushed for 1,931 career yards and 24 touchdowns through 2021.

CAREER HIGHLIGHTS:

- Entering the 2023 campaign, Tannehill ranked among the franchise career leaders in several categories: first in passer rating (100.5), first in completion percentage (66.9), sixth in passing yards (12,831), fifth in passing touchdowns (89), sixth in passing attempts (1,623) and sixth in completions (1,085).
- In 2022, Tannehill started 12 games and ranked sixth in the AFC with a 94.6 passer rating. He completed 212 of 325 passes for 2,536 yards with 13 touchdowns and six interceptions.
- In 2021, Tannehill notched 3,734 passing yards, 21 passing touchdowns and seven rushing scores while leading the Titans to their second consecutive AFC South division title.
- In 2020, Tannehill finished fifth in the NFL with a 106.5 passer rating and tied for seventh in the NFL with a career-high 33 touchdown tosses. He passed for 3,819 yards and rushed for 266 yards with a career-high seven rushing touchdowns. In the process, he set a franchise record with 40 combined touchdowns in a season.
- In his first season in Tennessee, Tannehill led the Titans to a 9-4 combined record as a starter in the regular season and playoffs and won the NFL Comeback Player of the Year Award. He earned his first Pro Bowl invitation after leading the NFL in passer rating (117.5) and passing average (9.6 yards per attempt) and ranking third in completion percentage (70.3). He set club records in all three categories.
- He was named AFC Offensive Player of the Month for December 2019 after completing 90 of 132 passes for 1,322 yards with 12 touchdowns and two interceptions. His passer rating for the calendar month was 124.6, which led the AFC.
- Tannehill made his first career playoff appearance at the conclusion of the 2019 campaign and helped lead the Titans to a wild card win at New England and a divisional round victory at Baltimore.
- During his seven seasons (2012-18) in Miami, Tannehill passed for at least 3,000 yards four times and more than 4,000 yards twice. He totaled 16 career 300-yard passing games, which is the second-most in Dolphins history.
- Tannehill engineered 17 career fourth-quarter comebacks during the first eight seasons of his career.
- In 2015, Tannehill posted 4,208 passing yards with 24 touchdowns and set a then-NFL record with 25 consecutive completions. His 4,208 passing yards was the fifth-highest single-season total in Dolphins history and most by a Dolphins quarterback other than Dan Marino.
- In 2014, Tannehill passed for 4,045 yards with 27 touchdowns for a

92.8 passer rating. He registered a career-best 311 rushing yards with a touchdown. His 392 completions were the most in Dolphins history.

TITANS TIDBITS:

- During the 2023 offseason, Tannehill received his pilot's license. He says, "it's something I have to be totally focused on, be present in the moment, but at the same time it's an escape for me. A lot of hard work went into it, but I'm thankful I was able to get that and excited to be a pilot."
- Ryan founded the Tannehill's A.C.E.S. (Achieving Community Educations Success) program with wife, Lauren, which consisted of 17 sophomores from American Senior High School and is focused on awarding scholarships to the participating students who strive for good grades and took on an active role in their community by hosting monthly events to reward the students and help them give back to the community.
- Ryan enjoys deep-sea fishing off the coast of South Florida in his free time.
- Ryan's father, Tim, played wide receiver at Texas Tech from 1985-87.

CAREER TRANSACTIONS:

- The Big Spring, Texas, native was originally selected by the Miami Dolphins in the first round (eighth overall) of the 2012 NFL Draft.
- Traded by the Dolphins to the Titans along with a 2019 sixth-round pick for a 2019 seventh-round draft pick and a 2020 fourth-round draft choice on March 15, 2019.

SEASON RECAPS:

- **2023 (8/7 Tennessee):** Has posted 51 career games with a 100.0 or better passer rating, including one in 2023 (vs. LAC). Has engineered 27 career game-winning drives (including the playoffs), defined as when the team trailed or was tied in the fourth quarter or overtime, including one in 2023 (vs. LAC). Set a single-game career high by completing 83.3 percent of his passes on 20 of 24 passing against L.A. Chargers (9/17/23).
- At New Orleans (9/10), started at quarterback and completed 16 of 34 passes for 198 yards with three interceptions. Rushed three times for five yards. Extended the Titans' fourth scoring drive with a 16-yard pass to DeAndre Hopkins on third-and-10 in the final quarter. Extended the Titans' final scoring drive with a 21-yard pass to Nick Westbrook-Ikhine on third-and-two in the fourth quarter.
- Against L.A. Chargers (9/17), completed 20 of 24 passes for 246 yards with a touchdown for a 123.3 passer rating. Set a career-high by completing 83.3 percent of his passes. Rushed for a 12-yard score. Kickstarted the Titans' opening touchdown drive with a 70-yard bomb to Treylon Burks to the Chargers' five-yard line in the second quarter. Kept the Titans' second scoring drive alive with a nine-yard connection to DeAndre Hopkins on third-and-four in the third quarter. Gave the Titans a 17-14 advantage with a 12-yard touchdown run on an option play in the third quarter. Got the Titans' final touchdown drive started with a 49-yard strike to Chris Moore in the fourth quarter. Extended the Titans' final touchdown drive with a 14-yard pass to Hopkins on third-and-four in the fourth stanza. Found Nick Westbrook-Ikhine in the end zone for a four-yard touchdown and a 24-21 lead with 2:25 remaining in regulation.
- At Cleveland (9/24), completed 13 of 25 passes for 104 yards.
- Against Cincinnati (10/1), connected on 18 of 25 passes for 240 yards with a touchdown and an interception for a 98.8 passer rating. Rushed six times for 11 yards. Extended the Titans' opening scoring drive with a three-yard pass to Tyjae Spears on fourth-and-two in the first quarter. Kept the Titans' first touchdown drive alive with a 38-yard connection to DeAndre Hopkins on third-and-seven in the second stanza. Gave the Titans a 10-3 lead with a 13-yard touchdown pass to Nick Westbrook-Ikhine in the second quarter.

Set up the Titans' third touchdown of the afternoon with a 44-yard bomb to Chris Moore down the right sideline late in the first half. Converted a pair of third downs during the Titans' final scoring march: a six-yard pass to Hopkins on third-and-five and a 12-yard hookup with Hopkins on third-and-five in the third stanza.

- At Indianapolis (10/8), started at quarterback in his 150th career regular season game and completed 23 of 34 passes for 264 yards with an interception. Rushed twice for 12 yards. Became the seventh active NFL quarterback to reach 3,000 career completions. Posted three third-down conversions during the Titans' opening scoring drive: a 21-yard pass to Trevon Wesco on third-and-one, a six-yard toss to Chig Okonkwo on third-and-two and a 11-yard connection to DeAndre Hopkins on third-and-six in the first quarter. Extended the Titans' second scoring drive with a 14-yard pass to Tyjae Spears on third-and-eight in the second stanza. Set up the Titans first touchdown with a pair of passes to Hopkins for 52 yards in the third quarter.
- In London, against Baltimore (10/15), completed eight of 16 passes for 76 yards with an interception before leaving the game late in the third quarter with an injury.
- · Against Atlanta (10/29), was inactive.
- At Pittsburgh (11/2), was inactive.
- At Tampa Bay (11/12), was inactive as the third quarterback.
- At Jacksonville (11/19), did not play as the backup quarterback.
- Against Carolina (11/26), did not play as the backup quarterback.
- Against Indianapolis (12/3), saw action as the team's holder after Ryan Stonehouse left the game in the fourth quarter with an injury.
- At Miami (12/11), did not play as the backup quarterback.
- Against Houston (12/17), did not play as the backup quarterback.
- Against Seattle (12/24), made his 150th career regular season start and completed 18 of 26 passes for 152 yards. Rushed twice for 37 yards.
 Kept the Titans' second scoring drive alive with a 23-yard scramble on third-and-11 in the second quarter. Kept the Titans' second touchdown drive alive with a four-yard pass to Tyjae Spears on third-and-three in the final stanza.
- 2022 (12/12 Tennessee): Started 12 games at quarterback and ranked sixth in the AFC with a 94.6 passer rating. Completed 212 of 325 passes for 2,536 yards with 13 touchdowns and six interceptions. Rushed 34 times for 98 yards with two touchdowns. Was inactive for three contests. Placed on injured reserve on Dec. 29 and missed the final two games. Selected as a captain by his teammates. Has posted 50 career games with a 100.0 or better passer rating, including three in 2022 (vs. NYG, at IND, at GB). Has registered 25 career games with at least 300 passing yards, including one in 2022 (at GB). Posted his 200th career touchdown pass against N.Y. Giants (9/11/22). Led the team in rushing yards once in 2022 (at PHI).
- Against N.Y. Giants (9/11), completed 20 of 33 passes for 266 yards with two touchdowns for a 106.4 passer rating. Rushed twice for seven yards. By starting his 44th consecutive game with the club, he passed Steve McNair for the most consecutive starts in Titans/Oilers history by a quarterback. Found Dontrell Hilliard for a seven-yard touchdown to give the Titans an early 7-0 lead in the opening stanza. It was the 200th touchdown pass of his career, making him the 47th player in NFL history to reach the plateau. Gave the Titans a 20-13 lead with a 23-yard touchdown pass in the third quarter. Got the Titans in field goal range with a 21-yard pass to Philips along the sideline late in the fourth quarter.
- Against Las Vegas (9/25), completed 19 of 27 passes for 264 yards with a touchdown and an interception. Rushed four times for two yards with a score. Notched his 15th NFL game and his 13th game with the Titans in which he passed for at least one touchdown and rushed for at least one touchdown. Gave the Titans an early 7-0 lead with a two-yard touchdown pass to Geoff Swaim on third-and-one. Got the Titans' second touchdown drive going with a 41-yard bomb to Robert Woods on the final play of the opening stanza. Increased the Titans' lead to 21-10 with a one-yard touchdown plunge in the second quarter.
- At Indianapolis (10/2), set a then single-game career high by completing 81 percent of his passes on 17 of 21 passing for 137 yards with two touchdowns for a 125.6 passer rating. Rushed five times for nine yards. Gave the Titans an early 7-0 lead with a seven-yard touchdown pass to Robert Woods in the first quarter. Increased the Titans' lead to 24-3 with an eight-yard touchdown dart to Chig Okonkwo in the second quarter. Sealed the victory with a seven-yard toss to Okonkwo on third-and-four late in the fourth quarter allowing the Titans to run out the clock.
- At Washington (10/9), in his 50th game as a member of the Titans, completed 15 of 25 passes for 181 yards with a touchdown for a 95.6

- passer rating. Gave the Titans a 7-0 lead with a 13-yard touchdown pass to Dontrell Hilliard in the opening quarter. Set up the Titans' gamewinning touchdown with a 61-yard strike to Nick Westbrook-Ikhine to the Washington 12-yard line in the third quarter. Kept the Titans' game-winning touchdown drive alive with a seven-yard toss to Austin Hooper down to the Commanders' two-yard line on third-and-seven late in the third quarter.
- At Houston (10/30), was inactive ending his streak of 49 consecutive starts. It was the longest consecutive starting streak by a quarterback in franchise history.
- Against Denver (11/13), returned to the lineup and completed 19 of 36 passes for 255 yards with two touchdowns for a 94.1 passer rating. Rushed twice for 12 yards. With the victory, he set the record for the most wins by a Titans/Oilers starting quarterback in the first four seasons of a player's career with the organization. Cut the Broncos' lead to 10-7 with a nine-yard touchdown strike to Nick Westbrook-Ikhine on third-and-goal with 12 seconds remaining in the first half. Gave the Titans a 14-10 advantage with a 63-yard touchdown toss to Nick Westbrook-Ikhine on a flea flicker in the third quarter.
- At Green Bay (11/17), set a career-high with an 81.5 percent completion percentage on 22 of 27 passing for 333 yards with a touchdown and an interception for a 127.3 passer rating. Kickstarted the Titans' opening touchdown drive with a 43-yard bomb to Treylon Burks on third-and-seven in the first quarter. Gave the Titans an early 7-0 lead with a 14-yard touchdown pass to Dontrell Hilliard in the opening stanza. Gave the Titans a 27-17 advantage with a 16-yard touchdown strike to Austin Hooper on the first play of the fourth quarter.
- Against Cincinnati (11/27), completed 22 of 34 passes for 291 yards for a 91.7 passer rating. Rushed twice for nine yards. Extended the Titans' initial scoring drive with a pair of conversions: an eight-yard pass to Austin Hooper on third-and-five and a 25-yard connection to Nick Westbrook-lkhine on third-and-10 late in the first quarter. Set up the Titans' second field goal with a 51-yard bomb to Treylon Burks to the Bengals' 24-yard line in the third quarter. Kept the Titans' final scoring drive alive with a pair of conversions: a four-yard run on third-and-four and a 17-yard pass to Chig Okonkwo on third-and-one in the final stanza.
- Against Jacksonville (12/11), completed 25 of 38 passes for 254 yards with two touchdowns and an interception for a 91.3 passer rating. Rushed twice for 16 yards. Extended the Titans' opening touchdown drive with a 13-yard connection to Nick Westbrook-Ikhine on third-and-five in the opening quarter. Gave the Titans' a 14-7 lead with a 10-yard touchdown toss to Chig Okonkwo late in the first quarter. Found Westbrook-Ikhine in the corner of the end zone for a two-yard touchdown in the fourth quarter. Connected with Okonkwo for the ensuing two-point conversion.
- 2021 (17/17, 1/1 Tennessee): Started all 17 games at quarterback and became the only quarterback other than Warren Moon (1989-1991) to record multiple seasons with at least 3,500 passing yards with the franchise. Finished the season with 3,734 yards, 21 touchdowns and 14 interceptions, completing 357 of his 531 passes (89.6 passer rating). His passing yardage total ranked fourth in franchise history. Posted 55 carries for 270 yards with a career-high-tying seven rushing touchdowns. Started the postseason contest and completed 15 of 24 passes for 220 yards with one touchdown and three interceptions. Rushed three times for 12 yards. Selected as a captain by his teammates. Has engineered 26 career gamewinning drives (including the playoffs), defined as when the team trailed or was tied in the fourth quarter or overtime, including four in 2021 (at SEA, vs. BUF, at IND, vs. SF). Has registered 14 career games with at least one passing touchdown and at least one rushing touchdown, including four in 2021 (vs. ARI, vs. KC, at LAR, vs. NO). Eclipsed 30,000 career passing yards, becoming the 51st player in NFL history to reach the mark at Pittsburgh (12/19/21). Named AFC Offensive Player of the Week after completing 23 of 32 passes for 287 yards with a career-high-tying four touchdowns for a season-best 138.9 passer rating at Houston (1/9/22).
- At Seattle (9/19), completed 27 of 40 passes for 347 yards for a 94.5 passer rating. Rushed four times for 27 yards. Recorded his 23rd career game-winning drive. It was his 10th game-winning drive since joining the Titans in 2019, which led all NFL quarterbacks during the past three seasons. Kickstarted the Titans' second scoring drive with a 51-yard bomb to Jones to the Seattle 25-yard line in the second stanza.
- Against Indianapolis (9/26), connected on 18 of 27 passes for 197 yards with three touchdowns and two interceptions for a 94.2 passer rating. Tied a career-high with 56 rushing yards on five carries. Gave the Titans an early 7-0 lead with a six-yard touchdown strike to Chester Rogers on third-and-

goal. Found Nick Westbrook-Ikhine for an 18-yard touchdown pass and a 14-7 lead in the second quarter. Increased the Titans' advantage to 22-13 with a 10-yard touchdown toss to Jeremy McNichols on third-and-goal early in the fourth quarter.

- At Jacksonville (10/10), connected on 14 of 22 passes for 197 yards with a touchdown pass for a 107.6 passer rating. Rushed three times for 21 yards. Increased the Titans' advantage to 21-13 with a 14-yard touchdown toss to MyCole Pruitt in the second quarter.
- Against Kansas City (10/24), completed 21 of 27 passes for 270 yards with a touchdown and an interception for a 105.2 passer rating. Rushed twice for six yards with a score. Registered his second game of 2021 and his 12th career game in which he had at least one passing touchdown and at least one rushing touchdown. Set up the Titans' second touchdown with a 46-yard bomb to A.J. Brown down the left sideline. Increased the Titans' lead to 14-0 with 24-yard touchdown strike to Brown on third-and-seven late in the first stanza. Gave the Titans a 24-0 advantage with a two-yard touchdown run in the second quarter.
- At Indianapolis (10/31), completed 23 of 33 passes for 265 yards with three touchdowns and two interceptions for a 98.7 passer rating. Registered his second game of 2021 with three (or more) touchdown passes and the 24th such performance of his career. Rushed twice for 26 yards. Cut the Colts' lead to 14-7 with a six-yard touchdown toss to Geoff Swaim on third-and-three in the second stanza. Evened the score at 14-14 with a 57-yard touchdown pass to A.J. Brown in the second quarter. Gave the Titans a 21-17 lead with a five-yard touchdown connection with Nick Westbrook-Ikhine on third-and-four in the third stanza.
- Against New Orleans (11/14), connected on 19 of 27 passes for 213 yards with a touchdown for a 105.9 passer rating. Posted a rushing touchdown. Posted a one-yard touchdown run on a quarterback sneak to give the Titans a 13-6 lead late in the first half. Found MyCole Pruitt for a two-yard touchdown toss and a 20-6 lead early in the third stanza.
- Against San Francisco (12/23), completed 22 of 29 passes for 209 yards with a touchdown for a 106.8 passer rating. Rushed three times for 22 yards. Credited with the 26th game-winning drive of his career, including a league-high 13 game-winning drives since joining the Titans in 2019. On third down, was 11 of 13 passing (84.6 percent) for 149 yards with a passer rating of 114.4. Converted a career-high nine third downs on passing attempts. Gave the Titans a 17-10 lead with an 18-yard touchdown strike to Brown early in the fourth quarter. Set up the game-winning field goal with a 23-yard scamper to the 49ers' 31-yard line late in the final quarter.
- Against Miami (1/2), completed 13 of 18 passes for 120 yards with two touchdowns for a 127.1 passer rating against his former team. He now has more regular season wins—29—than any other starting signal caller in franchise history over the player's first three years with the club. Gave the Titans a 7-0 lead with a one-yard touchdown toss to Geoff Swaim late in the first quarter. Found Anthony Firkser for a 15-yard touchdown and a 24-3 lead midway through the fourth quarter.
- At Houston (1/9), named AFC Offensive Player of the Week after completing 23 of 32 passes for 287 yards with a career-high-tying four touchdowns for a season-best 138.9 passer rating. Gave the Titans a 7-0 lead with a five-yard touchdown toss to Firkser on third-and-five in the second stanza. Increased the Titans lead to 14-0 with a 14-yard touchdown pass to A.J. Brown late in the second stanza. Found Nick Westbrook-lkhine for a four-yard touchdown toss with 11 seconds remaining in the first half. Somehow eluded a sack and scrambled out of the pocket to find Westbrook-lkhine for a 36-yard completion on third-and-five in the fourth quarter. Connected with Julio Jones for a three-yard touchdown and a 28-18 lead midway through the fourth stanza.
- Against Cincinnati (1/22), completed 15 of 24 passes for 220 yards with a touchdown and three interceptions. Set up a Titans' field goal with a 40-yard bomb to Brown down to the Bengals' 22-yard line in the third quarter. Evened the score at 16-16 with a 33-yard touchdown pass to Brown down the right sideline late in the third quarter. With his seventh career postseason touchdown pass with the Titans, he passed Steve McNair (six) for sole possession of second place on the franchise's postseason list.

2020 (16/16, 1/1 - Tennessee): Started all 16 games at quarterback and finished fifth in the NFL with a 106.5 passer rating and tied for seventh in the NFL with a career-high 33 touchdown passes. Completed 315 of 481 passes for 3,819 yards. Rushed 43 times for 266 yards and set a career-high with seven rushing touchdowns. Set a franchise record with 40 combined touchdowns (33 passing and seven rushing) in a season. With 3,819 passing yards in 2020, he moved into third place on the franchise single-season passing list. Started the postseason contest and completed

- 18 of 26 passes for 165 yards with a touchdown. Selected as a captain by his teammates. Registered five games with three or more touchdown passes in 2020 (vs. JAX, vs. BUF, vs. HOU, vs. CLE, vs. DET). Became the third player in franchise history to pass for 30 touchdowns in a season. Set a franchise record with his fifth consecutive game with a passer rating of at least 100.0 (11/22-12/20), breaking the record he established in 2019. • Against Jacksonville (9/20), made his 100th career regular season start at quarterback and completed 18 of 24 passes for 239 yards with a careerhigh tying four touchdown passes for a 145.7 passer rating. Marked his second-highest career passer rating in a game with a minimum of 20 attempts. Gave the Titans an early 7-0 lead with a 13-yard touchdown pass to Smith early in the first stanza. Increased the lead to 14-0 with a nine-yard touchdown pass to Corey Davis in the first stanza. Found Smith for a four-yard touchdown connection on third-and-four late in the second quarter. Reached 150 career touchdown passes on his third touchdown pass of the day. Stood in the pocket and took a hit to deliver an 18-yard touchdown pass to Adam Humphries on third-and-nine late in the third
- Against Buffalo (10/13), started at quarterback and completed 21 of 28 passes for 195 yards with three touchdowns for a 129.3 passer rating. Rushed four times for 42 yards with a score on the ground. Recorded the second game of his career with at least three passing touchdowns and at least one rushing touchdown. Got the Titans on the board early in the first quarter with a 16-yard touchdown strike to A.J. Brown. Gave the Titans a 21-10 halftime lead with a 10-yard touchdown run with 16 seconds left in the second quarter. Extended the Titans' lead to 28-10 with a four-yard touchdown pass to Jonnu Smith late in the third quarter. Capped the scoring with a seven-yard touchdown toss to Smith to make the score 42-16 late in the final quarter.
- Against Houston (10/18), started at quarterback and completed 30 of 41 passes for 366 yards with four touchdowns and one interception for a passer rating of 122.6. His yardage total was the fifth-highest number of his career and his second-highest figure in a Titans uniform. Registered his 20th career game-winning drive and his seventh in a Titans uniform. It was his fourth game-winning drive of 2020. Completed his final 10 passes of the game in the fourth quarter and overtime. Gave the Titans a 7-0 lead with a seven-yard touchdown pass to Anthony Firkser in the opening stanza. Increased the Titans lead to 14-0 with a six-yard touchdown toss to A.J. Brown late in the opening quarter. Found Humphries down the left sideline for a 22-yard touchdown and a 21-7 lead. Increased the Titans' lead to 29-23 with a two-point conversion pass to Nick Westbrook-Ikhine in the back of the end zone in the fourth quarter. Sent the game to overtime with a seven-yard touchdown pass to Brown with four seconds left to play in regulation. Kickstarted the Titans' game-winnng drive with a 53-yard catch-and-run pass to Derrick Henry down the right sideline in overtime.
- Against Pittsburgh (10/25), started at quarterback and completed 18 of 30 passes for 220 yards with two touchdowns for a 104.9 passer rating. Got the Titans on the scoreboard with a four-yard touchdown pass to Corey Davis on third-and-goal in the second quarter. Found A.J. Brown for a 73-yard catch-and-run touchdown in the third quarter.
- Against Chicago (11/8), started at quarterback and completed 10 of 21 passes for 158 yards with two touchdowns for a 104.9 passer rating. Reached the 25,000-yard career passing mark during the first quarter. Found A.J. Brown down the left sideline for a 40-yard touchdown strike and a 10-0 advantage in the second stanza. Increased the Titans lead to 24-3 with a two-yard touchdown toss to Jonnu Smith in the fourth quarter.
- At Baltimore (11/22), connected on 22 of 31 passes for 259 yards with two touchdowns and an interception for a 104.1 passer rating. Gave the Titans an early 7-0 lead with a one-yard touchdown toss to Jonnu Smith in the first quarter. Found A.J. Brown for a 14-yard touchdown on third-and-10 with 2:26 remaining in the fourth quarter. Made the Titans' lead 24-21 with a two-point conversion run.
- At Indianapolis (11/29), completed 13 of 22 passes for 221 yards with a touchdown for a 108.3 passer rating. Rushed twice for three yards with a rushing score. Extended the Titans' opening touchdown drive with an eight-yard pass to Geoff Swaim on third-and-one in the first quarter. Gave the Titans a 14-7 advantage by finding A.J. Brown over the middle for a 69-yard catch-and-run touchdown late in the opening stanza. Set up the Titans' fifth and final touchdown of the first half with a 37-yard strike to Corey Davis down to the Colts' one-yard line late in the second quarter. Extended the Titans' lead to 35-14 with a one-yard touchdown run on a zone read with 20 seconds remaining in the first half.
- Against Cleveland (12/6), completed 29 of 45 passes for 389 yards with three touchdowns and an interception for a 104.8 passer rating. Got the Titans on the scoreboard with a 17-yard touchdown toss to Corey Davis

in the second stanza. Found MyCole Pruitt for a 22-yard touchdown pass early in the third quarter. Connected with Cameron Batson for an eight-yard touchdown pass with less than a minute remaining in the contest.

- At Jacksonville (12/13), completed 19 of 24 passes for 212 yards with two touchdowns for a 131.2 passer rating. On his first pass of the game, a 13-yard completion to tight end Geoff Swaim, he passed the 3,000-yard passing mark for the fifth time in his career and for the first time since 2015. Gave the Titans an early 7-0 lead with a 37-yard touchdown connection to A.J. Brown on a flea-flicker in the first quarter. Found Geoff Swaim for a five-yard touchdown toss and a 24-3 advantage early in the third quarter.
- Against Detroit (12/20), completed 21 of 27 passes for 273 yards with three touchdowns for a 145.8 passer rating. Rushed three times for 21 yards with two touchdowns on the ground. Registered the first game of his career with five combined passing and rushing touchdowns. His 145.8 passer rating was the second best of his career in a qualifying game (min. 20 attempts) and his best in a Titans uniform. Joined Michael Vick (Nov. 15, 2010) and Jack Kemp (Dec. 4, 1960) as the only players in NFL history with at least three passing touchdowns, at least two rushing touchdowns and a 145.8 or higher passer rating in a single game. Answered the Lions' opening touchdown in the first stanza with a 75-yard touchdown pass to Corey Davis on the first play from scrimmage following the Detroit score. Gave the Titans a 21-7 advantage with a 17-yard touchdown scamper in which he dove for the left pylon in the second quarter. Increased the Titans' lead to 32-18 with a three-yard touchdown run early in the fourth quarter. Found Brown for a two-yard touchdown pass and a 39-18 lead in the fourth quarter. Gave the Titans a 46-25 lead with a three-yard pass to Darrynton Evans late in the final stanza.
- At Houston (1/3), connected on 18 of 27 passes for 216 yards with a touchdown for a 103.3 passer rating in the Titans' division-clinching victory. Rushed seven times for 38 yards with two touchdowns on the ground. Increased the Titans lead to 17-6 with a four-yard touchdown toss to A.J. Brown in the second quarter. Gave the Titans a 31-15 lead with a five-yard touchdown scramble in the third quarter. Helped the Titans regain the lead at 38-35 with a five-yard touchdown run on a zone read in the fourth quarter. Set up the Titans' game-winning field goal with a 52-yard deep bomb to A.J. Brown down to the Texans' 23-yard line with 10 seconds remaining in the game.
- Against Baltimore (1/10), completed 18 of 26 passes for 165 yards with a touchdown and an interception. Rushed twice for six yards. Gave the Titans an early 7-0 lead with a 10-yard touchdown pass to A.J. Brown in the opening quarter.

2019 (12/10, 3/3 - Tennessee): Named to his first career Pro Bowl. Named the NFL's Comeback Player of the Year. Played in 12 games with 10 starts at quarterback and led the NFL with a 117.5 passer rating and ranked third in the NFL with a 70.3 completion percentage. Established the fourth-highest single-season passer rating in NFL history. Completed 201 of 286 passes for 2,742 yards with 22 touchdowns and six interceptions. Became the third qualifying passer in NFL history to have a season with at least a 70.0 completion percentage and an average of at least 9.0 yards per attempt, joining Sammy Baugh and Joe Montana. Established new franchise singleseason records for completion percentage (70.7) and yards per attempt (9.6). Rushed 43 times for 185 yards with four rushing touchdowns. Did not play in four games. Started all three postseason contests and connected on 36 of 60 passes for 369 yards with fve touchdowns and an interception for a 98.5 passer rating. Rushed 13 times for 35 yards with a rushing score. Named the AFC Offensive Player of the Month for December, after completing 90 of 132 passes for 1,322 yards with 12 touchdowns and two interceptions. His passer rating for the calendar month was 124.6, which

- At Denver (10/13), entered the game in the third quarter and completed 13 of 16 passes for 144 yards with an interception. Rushed once for six yards.
- Against L.A. Chargers (10/20), started at quarterback and completed 23 of 29 passes for 312 yards with two touchdowns and an interception for a 120.1 passer rating. Rushed five times for seven yards. Set a new career-high by completing 79.3 percent of his passes. Evened the score at 10-10 with an eight-yard touchdown strike to Corey Davis late in the second quarter. Gave the Titans a 16-10 lead with a five-yard touchdown pass to Tajaé Sharpe in the back of the end zone on third-and-goal early in the fourth quarter.
- Against Tampa Bay (10/27), connected on 21 of 33 passes for 193 yards with three touchdowns for a 109.8 passer rating. Gave the Titans a 7-3 lead with a five-yard touchdown strike to Jonnu Smith in the first quarter. Increased the Titans lead to 14-3 with a six-yard touchdown pass to Tajaé Sharpe on third-and-goal late in the first stanza. Gave the Titans a 27-23

lead with an eight-yard touchdown strike to A.J. Brown on third-and-eight midway through the fourth quarter.

- At Carolina (11/3), completed 27 of 39 passes for 331 yards with a touchdown and two interceptions. Rushed four times for 38 yards with a score. Found Derrick Henry for a 23-yard touchdown reception on a screen in the fourth quarter. Cut the Panthers' lead to 30-20 with a 10-yard touchdown run with less than three minutes remaining in the game.
- Against Kansas City (11/10), completed 13 of 19 passes for 181 yards with two touchdowns for a 133.9 passer rating. Rushed three times for 37 yards. Added a two-point conversion rushing score. Found Anthony Firkser for a nine-yard touchdown pass in the second quarter. Gave the Titans the lead by finding Adam Humphries for a 23-yard touchdown strike with 23 seconds remaining in the fourth quarter. Increased the lead to 35-32 with an extra effort, two-point conversion run.
- Against Jacksonville (11/24), completed 14 of 18 passes for 259 yards with two touchdowns for a 155.8 passer rating. Rushed seven times for 40 yards with a career-best two rushing scores. Gave the Titans a 7-0 lead with a 21-yard touchdown run on a bootleg in the second stanza. Increased the Titans lead to 35-3 with a 65-yard touchdown strike to Brown in the third stanza. Collected his career-best second rushing touchdown with a three-yard score on third-and-one in the fourth quarter.
- At Indianapolis (12/1), completed 17 of 22 passes for 182 yards with two touchdowns for a 131.2 passer rating. Evened the score at 7-7 with a 13-yard touchdown pass to Adam Humphries on third-and-eight in the opening stanza. Sealed the victory with a 40-yard touchdown strike to Kalif Raymond on third-and-six late in the fourth quarter.
- At Oakland (12/8), named AFC Offensive Player of the Week after completing 21 of 27 passes for 391 yards with three touchdowns and an interception for a 140.4 passer rating. His passer rating of 140.4 was the second-best single-game mark of his career in a contest in which he attempted at least 20 passes. Gave the Titans a 14-7 advantage with a career-long 91-yard touchdown bomb to A.J. Brown early in the second quarter. Gave the Titans a 21-14 lead with a 16-yard touchdown pass to Brown on third-and-13 in the second quarter. Found Jonnu Smith in the back of the end zone for a 17-yard touchdown and a 35-21 lead early in the fourth quarter.
- Against Houston (12/15), completed 22 of 36 passes for 279 yards with two touchdowns and an interception. Rushed three times for 10 yards with a score. Connected with A.J. Brown for a 60-yard reception down the right sideline in the opening quarter. Cut the Texans' lead to 14-7 with a one-yard touchdown run on fourth-and-goal in the third quarter. Evened the score at 14-14 with a five-yard touchdown strike to Brown early in the fourth quarter. Found Dion Lewis for an 11-yard touchdown toss late in the final stanza.
- Against New Orleans (12/22), completed 17 of 27 passes for 272 yards with three touchdowns for a 133.6 passer rating. Gave the Titans a 7-0 lead with a 41-yard touchdown strike to Jonnu Smith in the first quarter. Cut the Saints lead to 24-21 with a 36-yard touchdown pass to Tajaé Sharpe on third-and-one in the third quarter. Found Sharpe in the back of the end zone for a seven-yard touchdown on third-and-two midway through the fourth quarter.
- At Houston (12/29), started at quarterback in his 100th career game and completed 13 of 20 passes for 198 yards with two touchdowns for a 130.8 passer rating. Registered his seventh consecutive game with at least two touchdown passes, the best streak of his career. Evened the score at 7-7 with a 51-yard touchdown toss to A.J. Brown on third-and-five in the opening quarter. Gave the Titans a 14-7 lead with a one-yard touchdown pass to MyCole Pruitt early in the second quarter. Set up the Titans' fourth touchdown with a 47-yard bomb to Brown down to the Houston one-yard line early in the fourth quarter.
- At New England (1/4), started at quarterback in his postseason debut and completed eight of 15 passes for 72 yards with a touchdown and an interception. Gave the Titans a 7-3 lead with a 12-yard touchdown strike to Anthony Firkser on third-and-10 in the first quarter. Converted a key third-and-eight with an 11-yard toss to Firkser along the sideline allowing the offense to run more clock late in the fourth quarter.
- At Baltimore (1/11), connected on seven of 14 passes for 88 yards with two touchdowns for a 109.5 passer rating. Rushed six times for 13 yards with a score. Gave the Titans a 7-0 lead with a 12-yard touchdown connection to Jonnu Smith in the corner of the end zone on third-and-12 in the first quarter. Increased the Titans lead to 14-0 with a 45-yard touchdown bomb to Kalif Raymond early in the second quarter. Found the end zone for a one-yard touchdown run on an option play in the third stanza.
- At Kansas City (1/19), started at quarterback and completed 21 of 31

passes for 209 yards with two touchdowns for a 108.1 passer rating. Kickstarted the Titans' first scoring drive with a 37-yard connection to A.J. Brown on the second play from scrimmage. Increased the Titans lead to 17-7 with a one-yard touchdown toss to Dennis Kelly in the second stanza. Cut the Chiefs' lead to 35-24 with a 22-yard scoring connection to Anthony Firkser in the final guarter.

2018 (10/10 - Miami): Started 10 games and completed 158 of 243 passes for 1,832 yards with 17 touchdowns. Tallied 30 carries for 136 yards. Was inactive for five games. Served as a season-long team captain.

- Against Tennessee (9/9), connected on 20 of 28 passes for 230 yards with two touchdowns. Completed a 75-yard pass to Kenny Stills in the fourth quarter to give Miami a 24-10 lead. It was the second-longest completion of his career.
- Against Oakland (9/23), completed 17 of 23 passes for 289 yards with three touchdowns for a 155.3 passer rating.
- Against New England (12/2), completed 14 of 19 passes for 265 yards with three touchdowns for a 155.2 passer rating. Eclipsed 20,000 career passing yards, becoming the third quarterback in Dolphins history to accomplish the feat. Led his 14th career fourth quarter comeback, connecting on a 69-yard pass that was double-lateraled to Kenyan Drake for a game-winning touchdown on the final play of the game known as "The Miami Miracle."

2017 (0/0 - Miami): Missed the entire season after being placed on injured reserve on Aug. 12.

2016 (13/13 - Miami): Started 13 games and completed 261 of 389 passes for 2,995 yards with 19 touchdowns. Produced 39 carries for 164 yards with a touchdown. Was inactive for three games. His 67.1 completion percentage was the second-highest single-season completion percentage in franchise history.

- Against Buffalo (10/23), made good on 15 of 25 passes for 204 yards with a touchdown. Completed a 66-yard touchdown pass to Kenny Stills with 2:24 left to give Miami a two-score lead.
- At Los Angeles Rams (11/20), completed 24 of 34 passes for 172 yards with two touchdowns. Registered two carries for 19 yards. Hit DeVante Parker for a nine-yard touchdown pass to give Miami the lead with 36 seconds left. Marked the 13th come-from-behind win of his career. In Miami's final two drives, completed 12 of 13 passes for 115 yards and two scores. Became the franchise's all-time leading rusher as a quarterback, surpassing Hall of Fame quarterback Bob Griese (994).
- Against San Francisco (11/27), connected on 20 of 30 passes for 285 yards with three touchdowns for a 130.6 passer rating.
- At Pittsburgh (1/8), was inactive for the Wild Card matchup.

2015 (16/16 - Miami): Started all 16 games and completed 363 of 586 passes for 4,208 yards with 24 touchdowns. Set a then NFL record with 25 consecutive completions on Oct. 18 (at Tennessee) and Oct. 25 (vs. Houston). His 4,208 passing yards was the fifth-highest single-season total in team history and most by a Dolphins quarterback other than Dan Marino. His 24 touchdown passes marked the third straight season he passed for 20 or more touchdowns, joining Marino as the only Dolphins quarterback to accomplish the feat.

- At Jacksonville (9/20), connected on 30 of 44 passes for 359 yards with two touchdowns for a 108.0 passer rating.
- Against Buffalo (9/27), completed 26 of 49 passes for 297 yards and two touchdowns. Set a team record with 160 consecutive passes without an interception, breaking Dan Marino's mark.
- Against Houston (10/25), named AFC Offensive Player of the Week and FedEx Air NFL Player of the Week by completing 18 of 19 passes for 282 yards with four touchdowns for a perfect 158.3 passer rating. His 94.7 completion percentage was a single-game team record. Became the first NFL quarterback since Randall Cunningham in 1998 to complete three 50-yard touchdown passes in the first half of a game.

2014 (16/16 - Miami): Started all 16 games and completed 392 of 590 passes for 4,045 yards with 27 touchdowns for a 92.8 passer rating. Registered 56 carries for 311 yards with a touchdown. His 392 completions were the most in team history and his 590 pass attempts were the fourthmost in team history. Completed 70 percent of passes in five consecutive games (Nov. 2 to Dec. 1), setting a team record. His 27 touchdown passes were the sixth-most in team history and the most by anyone other than Dan Marino.

Against San Diego (11/2), connected on 24 of 34 passes for 288 yards

with three touchdowns for a season-high 125.6 passer rating.

- At N.Y. Jets (12/1), completed 25 of 35 passes for 235 yards. Engineered a game-winning drive that led to a 26-yard field goal with 1:57 left to give Miami the 16-13 victory.
- Against Minnesota (12/21), connected on 35 of 47 passes for 396 yards with four touchdowns for a 118.8 passer rating. His 396 passing yards marked the eighth 300-yard game of his career, moving him into second place in team history in the category.

2013 (16/16 - Miami): Started all 16 games and completed 355 of 588 passes for 3,913 yards with 24 touchdowns for an 81.7 passer rating. Tallied 40 carries for 238 yards with a touchdown.

- At Atlanta (9/22), completed 24 of 35 passes for 236 yards with two touchdowns. Led the team on a 13-play, 75-yard drive that culminated in a one-yard touchdown pass to Dion Sims with 38 seconds left to win the game. Completed nine of 12 passes for 69 yards with a touchdown on the game-winning drive.
- At N.Y. Jets (12/1), connected on 28 of 43 passes for 331 yards with two touchdowns. Marked his second consecutive 300-yard passing game, the first back-to-back 300-yard games of his career.
- Against New England (12/15), completed 25 of 37 passes for 312 yards with three touchdowns for a 120.6 passer rating. It was his second straight three plus touchdown performance as he became the first Dolphins quarterback since Dan Marino in 1994 to accomplish the feat. Led the team on a nine-play, 60-yard drive capped off by a 14-yard touchdown pass to Marcus Thigpen with 1:15 left to win the game.

2012 (16/16 - Miami): Started all 16 games as a rookie and completed 282 of 484 passes for 3,294 yards with 12 touchdowns for a 76.1 passer rating. Carried the ball 49 times for 211 yards and two touchdowns. Set franchise rookie records in completions (282), attempts (484) and passing yards (3,294). His 58.3 completion percentage was second-best among rookies in team history.

- At Houston (9/9), made his NFL debut and his first NFL start and completed 20 of 36 passes for 219 yards. Became the first rookie quarterback in team history to start a season opener.
- Against Oakland (9/16), collected his first win by completing 18 of 30 passes for 200 yards and a touchdown. Scored his first NFL rushing touchdown with a two-yard run in the first quarter. Threw his first NFL touchdown with a 14-yard pass to Anthony Fasano in the fourth quarter.
- At Arizona (9/30), connected on 26 of 41 passes for 431 yards with a touchdown. His 26 completions were the most in team history by a rookie and his 431 passing yards was the third-highest single-game total by a rookie in NFL history, the most by a rookie in Dolphins history and tied for the sixth-most in any game in team history.

COLLEGE:

- Was a four-year letterman (2008-11) and two-year starter as a quarterback and wide receiver at Texas A&M.
- Played in 50 games with 25 starts and completed 484 of 774 passes for 5,450 yards with 42 touchdowns. Hauled in 112 receptions for 1,596 yards with 10 touchdowns. Rushed 115 times for 369 yards with five touchdowns.
- Started 19 games at quarterback and six contests at wide receiver, while playing both quarterback and wide receiver in five games.
- As a senior (2011), started all 13 games and completed 327 of 531 passes for 3,744 yards and 29 touchdowns. Notched 58 carries for 306 yards and four touchdowns.
- In his final collegiate campaign, was named honorable mention All-American, a finalist for the Johnny Unitas Golden Arm Award (nation's top quarterback), a semifinalist for the Davey O'Brien Award (nation's top quarterback) and a finalist for the William V. Campbell Trophy (nation's best scholar-athlete).
- As a junior (2010), played in all 13 games with six starts at quarterback and connected on 152 of 234 passes for 1,638 yards and 13 touchdowns.
 As a wide receiver registered 11 receptions for 143 yards with a touchdown.
 Rushed 51 times for 76 yards and a score. Saw action at wide receiver for the first seven games of the season. Took over starting quarterback duties for the final six games and posted a 5-1 record.
- As a sophomore (2009), played in all 13 games and was named honorable mention All-Big 12. Collected 46 receptions for 609 yards and four touchdowns. Completed four of eight passes for 60 yards. Notched four carries for minus five yards.
- As a redshirt freshman (2008), played in 11 games with six starts at wide receiver. Battled for the starting quarterback spot in camp but moved to receiver at the start of the season. Tallied 55 receptions for 844 yards

with five touchdowns. Completed his only pass for eight yards. Notched • Follow Tannehill on Instagram at @rtannehill17. two carries for minus eight yards. His 55 receptions, 844 receiving yards and five receiving touchdowns were school freshman records. Received honorable mention Freshman All-American honors and was voted school's offensive MVP by his teammates.

- Redshirted in 2007.
- Majored in biology at Texas A&M.

- Married to Lauren and the couple has two children.
- Attended Big Spring (Texas) High School and played defensive back, punter, wide receiver and quarterback.
- As a senior (2006), passed for 1,258 yards and rushed for 617 yards. Hauled in three receptions for 62 yards. Posted a 39.2-yard punt return average. Received first-team All-CIF honors.
- As a junior (2005), notched 62 receptions for 1,500 yards and 17 touchdowns.
- · Also lettered in basketball, baseball, golf and track and field.
- Follow Tannehill on Twitter at @ryantannehill1.

- Born Ryan Timothy Tannehill on July 27, 1988 in Lubbock, Texas.

	RYAN TANNEHILL'S GAME-BY-GAME																					
2012 Mia	mi Do	olphins					Р	ASSING									RI	JSHING			COMBINI	ED RUSH + PASS
Date		Opp	W/L	P/S	Att	Cmp	Pct	Yds Y	ds/Att	TD	Int	Lq	Sk	Lst	Rating	Att	Yds	Avg	Lq	TD	Yards	Touchdowns
Sept 9	@	Hou	L	S	36	20	55.6	219	6.1	0	3	34	2	20	39.0	3	-4	-1.3	0	0	215	
Sept 16		Oak	W	S	30	18	60.0	200	6.7	1	0	25	1	11	91.0	3	14	4.7	13	1	214	2r, 14
Sept 23		NYJ	L	S	36	16	44.4	196	5.4	0	1	41	0	0	50.2	3	3	1.0	5	0	199	
Sept 30	@	Ari	L	S	41	26	63.4	431	10.5	1	2	80t	4	37	86.5	1	0	0.0	0	0	431	80
Oct 7	@	Cin	W	S	26	17	65.4	223	8.6	0	0	30	2	12	92.3	4	-4	-1.0	-1	0	219	
Oct 14		StL	W	S	29	21	72.4	185	6.4	2	0	29t	3	29	112.0	4	16	4.0	10	0	201	29, 1
Oct 28	@	NYJ	W	S	5	2	40.0	18	3.6	0	0	12	1	9	50.4	0	0	0.0	-	0	18	
Nov 4	@	Ind	L	S	38	22	57.9	290	7.6	1	0	35	2	9	90.9	1	-1	-1.0	-1	0	289	31
Nov 11		Ten	L	S	39	23	59.0	217	5.6	0	3	17	1	8	42.4	1	-1	-1.0	-1	0	216	
Nov 15	@	Buf	L	S	28	14	50.0	141	5.0	1	2	19	3	17	46.9	1	7	7.0	7	0	148	2
Nov 25		Sea	W	S	26	18	69.2	253	9.7	1	1	39	1	7	97.1	4	33	8.3	19	0	286	29
Dec 2		NE	L	S	29	13	44.8	186	6.4	0	0	28	3	10	66.2	5	19	3.8	9	1	205	2r
Dec 9	@	SF	L	S	33	17	51.5	150	4.5	1	0	28	2	17	74.1	3	25	8.3	20	0	175	3
Dec 16		Jax	W	S	28	22	78.6	220	7.9	2	0	37	1	11	123.2	8	52	6.5	30	0	272	4, 2
Dec 23		Buf	W	S	25	13	52.0	130	5.2	2	0	30	2	11	93.8	6	44	7.3	31	0	174	17, 12
Dec 30	@	NE	L	S	35	20	57.1	235	6.7	0	1	22	7	26	65.8	2	8	4.0	8	0	243	
Totals			7-9	16/16	484	282	58.3	3,294	6.8	12	13	80t	35	234	76.1	49	211	4.3	31	2	3,505	
2013 Mia	mi Da	olnhine					р	ASSING														
Date	IIII D							AUUIIIU									RI	ISHING			COMBINI	ED BIICH + DACC
		Onn	W/L	P/S	Att	Cmp	Pct	Yds Y	ds/Att	TD	Int	La	Sk	Lst	Rating	Att		JSHING Ava	La	TD	COMBINI Yards	
	@	Opp Cle	W/L W	P/S S	Att 38	Cmp 24	Pct 63.2		ds/Att	TD 1	Int 1	Lg 34t	Sk 4	Lst	Rating 82.3	Att 5	Yds	Avg	Lg 3	TD	Yards	Touchdowns
Sept 8	@	Cle	W/L W W	S	38	24	63.2	272	7.2			34t	Sk 4 5	17 22	82.3	Att 5 4		Avg 0.6	3	0	Yards 275	Touchdowns 34
Sept 8 Sept 15	@	Cle Ind	W	S S	38 34	24 23	63.2 67.6	272 319	7.2 9.4	1	1	34t 67	4	17	82.3 107.4	5	Yds 3	0.6 0.3			Yards 275 320	Touchdowns 34 18
Sept 8 Sept 15 Sept 22		Cle Ind Atl	W	S S S	38 34 35	24 23 24	63.2 67.6 68.6	272 319 236	7.2	1	1 0 1	34t	4 5	17 22 41	82.3 107.4 94.5	5 4	7ds 3 1 7	0.6 0.3 3.5	3 2 8	0	Yards 275 320 243	Touchdowns 34
Sept 8 Sept 15	@	Cle Ind	W	S S	38 34	24 23	63.2 67.6	272 319	7.2 9.4 6.7	1 1 2	1	34t 67 21	4 5 5	17 22	82.3 107.4	5 4 2	Yds 3 1	0.6 0.3	3	0 0 0	Yards 275 320	Touchdowns 34 18 18, 1
Sept 8 Sept 15 Sept 22 Sept 30	@	Cle Ind Atl NO	W	\$ \$ \$ \$	38 34 35 35	24 23 24 22	63.2 67.6 68.6 62.9	272 319 236 249	7.2 9.4 6.7 7.1	1 1 2 1	1 0 1 3	34t 67 21 50	4 5 5 4	17 22 41 33	82.3 107.4 94.5 57.9	5 4 2 4	Yds 3 1 7 48	0.6 0.3 3.5 12.0	3 2 8 26	0 0 0 0	Yards 275 320 243 297	Touchdowns 34 18 18, 1 3
Sept 8 Sept 15 Sept 22 Sept 30 Oct 6	@	Cle Ind Atl NO Bal	W	\$ \$ \$ \$ \$	38 34 35 35 40	24 23 24 22 21	63.2 67.6 68.6 62.9 52.5	272 319 236 249 307	7.2 9.4 6.7 7.1 7.7	1 1 2 1	1 0 1 3 0	34t 67 21 50 49	4 5 5 4 6	17 22 41 33 35	82.3 107.4 94.5 57.9 86.1	5 4 2 4 2	3 1 7 48 6	0.6 0.3 3.5 12.0 3.0	3 2 8 26 6	0 0 0 0	Yards 275 320 243 297 313	Touchdowns 34 18 18, 1 3 9
Sept 8 Sept 15 Sept 22 Sept 30 Oct 6 Oct 20	@	Cle Ind Atl NO Bal Buf	W	\$ \$ \$ \$ \$ \$	38 34 35 35 40 37	24 23 24 22 21 19	63.2 67.6 68.6 62.9 52.5 51.4	272 319 236 249 307 194	7.2 9.4 6.7 7.1 7.7 5.2	1 1 2 1 1 3	1 0 1 3 0 2	34t 67 21 50 49 46	4 5 5 4 6 2	17 22 41 33 35 21	82.3 107.4 94.5 57.9 86.1 71.2	5 4 2 4 2 3	Yds 3 1 7 48 6 5	0.6 0.3 3.5 12.0 3.0 1.7	3 2 8 26 6 3	0 0 0 0 0	Yards 275 320 243 297 313 199	Touchdowns 34 18 18,1 3 9 7, 13, 4
Sept 8 Sept 15 Sept 22 Sept 30 Oct 6 Oct 20 Oct 27	@	Cle Ind Atl NO Bal Buf NE	W W W L L	S S S S S	38 34 35 35 40 37 42	24 23 24 22 21 19 22	63.2 67.6 68.6 62.9 52.5 51.4 52.4	272 319 236 249 307 194 192	7.2 9.4 6.7 7.1 7.7 5.2 4.6	1 1 2 1 1 3 2	1 0 1 3 0 2 2	34t 67 21 50 49 46 25	4 5 5 4 6 2	17 22 41 33 35 21 47	82.3 107.4 94.5 57.9 86.1 71.2 60.8	5 4 2 4 2 3 1	Yds 3 1 7 48 6 5 12	0.6 0.3 3.5 12.0 3.0 1.7 12.0	3 2 8 26 6 3 12	0 0 0 0 0	Yards 275 320 243 297 313 199 204	Touchdowns 34 18 18,1 3 9 7,13,4 4,5
Sept 8 Sept 15 Sept 22 Sept 30 Oct 6 Oct 20 Oct 27 Oct 31	@ @ @	Cle Ind Atl NO Bal Buf NE Cin	W W W L L	S S S S S S S S S	38 34 35 35 40 37 42 28	24 23 24 22 21 19 22 20	63.2 67.6 68.6 62.9 52.5 51.4 52.4 71.4	272 319 236 249 307 194 192 208	7.2 9.4 6.7 7.1 7.7 5.2 4.6 7.4	1 1 2 1 1 3 2 0	1 0 1 3 0 2 2	34t 67 21 50 49 46 25 40	4 5 5 4 6 2 6 3	17 22 41 33 35 21 47 20	82.3 107.4 94.5 57.9 86.1 71.2 60.8 92.6	5 4 2 4 2 3 1	7 48 6 5 12 1	0.6 0.3 3.5 12.0 3.0 1.7 12.0 1.0	3 2 8 26 6 3 12	0 0 0 0 0 0	Yards 275 320 243 297 313 199 204 209	Touchdowns 34 18 18,1 3 9 7,13,4 4,5 1r
Sept 8 Sept 15 Sept 22 Sept 30 Oct 6 Oct 20 Oct 27 Oct 31 Nov 11	@ @ @	Cle Ind Atl NO Bal Buf NE Cin TB	W W W L L L	S S S S S S S S S S S	38 34 35 35 40 37 42 28 42	24 23 24 22 21 19 22 20 27	63.2 67.6 68.6 62.9 52.5 51.4 52.4 71.4 64.3	272 319 236 249 307 194 192 208 229	7.2 9.4 6.7 7.1 7.7 5.2 4.6 7.4 5.5	1 1 2 1 1 3 2 0 2	1 0 1 3 0 2 2	34t 67 21 50 49 46 25 40	4 5 5 4 6 2 6 3 2	17 22 41 33 35 21 47 20 18	82.3 107.4 94.5 57.9 86.1 71.2 60.8 92.6 84.3	5 4 2 4 2 3 1 1	Yds 3 1 7 48 6 5 12 1 2	0.6 0.3 3.5 12.0 3.0 1.7 12.0 1.0 2.0	3 2 8 26 6 3 12 1 2	0 0 0 0 0 0 0	Yards 275 320 243 297 313 199 204 209 231	Touchdowns 34 18 18,1 3 9 7,13,4 4,5 1r 6,19
Sept 8 Sept 15 Sept 22 Sept 30 Oct 6 Oct 20 Oct 27 Oct 31 Nov 11 Nov 17	@ @ @	Cle Ind Atl NO Bal Buf NE Cin TB SD	W W W L L L	\$ \$ \$ \$ \$ \$ \$ \$ \$ \$ \$ \$	38 34 35 35 40 37 42 28 42 35	24 23 24 22 21 19 22 20 27 22	63.2 67.6 68.6 62.9 52.5 51.4 52.4 71.4 64.3 62.9	272 319 236 249 307 194 192 208 229 268	7.2 9.4 6.7 7.1 7.7 5.2 4.6 7.4 5.5 7.7	1 1 2 1 1 3 2 0 2	1 0 1 3 0 2 2	34t 67 21 50 49 46 25 40 19t 39t	4 5 5 4 6 2 6 3 2 4	17 22 41 33 35 21 47 20 18 29	82.3 107.4 94.5 57.9 86.1 71.2 60.8 92.6 84.3 84.0	5 4 2 4 2 3 1 1 1 4	Yds 3 1 7 48 6 5 12 1 2 21	Avg 0.6 0.3 3.5 12.0 3.0 1.7 12.0 1.0 2.0 5.3	3 2 8 26 6 3 12 1 2	0 0 0 0 0 0 0 0	Yards 275 320 243 297 313 199 204 209 231 289	Touchdowns 34 18 18,1 3 9 7,13,4 4,5 1r 6,19 39
Sept 8 Sept 15 Sept 22 Sept 30 Oct 6 Oct 20 Oct 27 Oct 31 Nov 11 Nov 17 Nov 24	@ @ @	Cle Ind Atl NO Bal Buf NE Cin TB SD Car	W W W L L L W L	\$ \$ \$ \$ \$ \$ \$ \$ \$ \$ \$ \$ \$	38 34 35 35 40 37 42 28 42 35 42	24 23 24 22 21 19 22 20 27 22 28	63.2 67.6 68.6 62.9 52.5 51.4 52.4 71.4 64.3 62.9 66.7	272 319 236 249 307 194 192 208 229 268 310	7.2 9.4 6.7 7.1 7.7 5.2 4.6 7.4 5.5 7.7 7.4	1 1 2 1 1 3 2 0 2	1 0 1 3 0 2 2	34t 67 21 50 49 46 25 40 19t 39t 57	4 5 5 4 6 2 6 3 2 4 3	17 22 41 33 35 21 47 20 18 29 30	82.3 107.4 94.5 57.9 86.1 71.2 60.8 92.6 84.3 84.0 86.4	5 4 2 4 2 3 1 1 1 4 4	Yds 3 1 7 48 6 5 12 1 2 21 36	0.6 0.3 3.5 12.0 3.0 1.7 12.0 1.0 2.0 5.3 9.0	3 2 8 26 6 3 12 1 2 10	0 0 0 0 0 0 0 0	Yards 275 320 243 297 313 199 204 209 231 289 346	Touchdowns 34 18 18,1 3 9 7,13,4 4,5 1r 6,19 39 53
Sept 8 Sept 15 Sept 22 Sept 30 Oct 20 Oct 27 Oct 31 Nov 11 Nov 17 Nov 24 Dec 1		Cle Ind Atl NO Bal Buf NE Cin TB SD Car NYJ	W W W L L W L W	\$ \$ \$ \$ \$ \$ \$ \$ \$ \$ \$ \$ \$ \$ \$	38 34 35 35 40 37 42 28 42 35 42 43	24 23 24 22 21 19 22 20 27 22 28 28	63.2 67.6 68.6 62.9 52.5 51.4 52.4 71.4 64.3 62.9 66.7 65.1	272 319 236 249 307 194 192 208 229 268 310 331	7.2 9.4 6.7 7.1 7.7 5.2 4.6 7.4 5.5 7.7 7.4	1 1 2 1 1 3 2 0 2 1 1 1 2	1 0 1 3 0 2 2 2 0 1 1 1	34t 67 21 50 49 46 25 40 19t 39t 57 31t	4 5 5 4 6 2 6 3 2 4 3 1	17 22 41 33 35 21 47 20 18 29 30 3	82.3 107.4 94.5 57.9 86.1 71.2 60.8 92.6 84.3 84.0 86.4 94.2	5 4 2 4 2 3 1 1 1 4 4 3	Yds 3 1 7 48 6 5 12 1 2 21 36 22	0.6 0.3 3.5 12.0 3.0 1.7 12.0 1.0 2.0 5.3 9.0 7.3	3 2 8 26 6 3 12 1 2 10 19 18	0 0 0 0 0 0 0 0 1 0 0	Yards 275 320 243 297 313 199 204 209 231 289 346 353	Touchdowns 34 18 18,1 3 9 7,13,4 4,5 1r 6,19 39 53 31,28
Sept 8 Sept 15 Sept 22 Sept 30 Oct 6 Oct 20 Oct 27 Oct 31 Nov 11 Nov 17 Nov 24 Dec 1 Dec 8		Cle Ind Atl NO Bal Buf NE Cin TB SD Car NYJ Pit	W W W L L W L W W	\$ \$ \$ \$ \$ \$ \$ \$ \$ \$ \$ \$ \$ \$ \$	38 34 35 35 40 37 42 28 42 35 42 43 33	24 23 24 22 21 19 22 20 27 22 28 28 28	63.2 67.6 68.6 62.9 52.5 51.4 52.4 71.4 64.3 62.9 66.7 65.1 60.6	272 319 236 249 307 194 192 208 229 268 310 331 200	7.2 9.4 6.7 7.1 7.7 5.2 4.6 7.4 5.5 7.7 7.4 7.7 6.1	1 1 2 1 1 3 2 0 2 1 1 1 2 3 2	1 0 1 3 0 2 2 2 0 1 1 1	34t 67 21 50 49 46 25 40 19t 39t 57 31t 40	4 5 5 4 6 2 6 3 2 4 3 1 2	17 22 41 33 35 21 47 20 18 29 30 3	82.3 107.4 94.5 57.9 86.1 71.2 60.8 92.6 84.3 84.0 86.4 94.2 95.5	5 4 2 4 2 3 1 1 1 4 4 4 3 3	Yds 3 1 7 48 6 5 12 1 2 21 36 22 56	Avg 0.6 0.3 3.5 12.0 3.0 1.7 12.0 1.0 2.0 5.3 9.0 7.3 18.7	3 2 8 26 6 3 12 1 2 10 19 18 48	0 0 0 0 0 0 0 1 0 0 0	Yards 275 320 243 297 313 199 204 209 231 289 346 353 256	Touchdowns 34 18 18,1 3 9 7,13,4 4,5 1r 6,19 39 53 31,28 6,4,12
Sept 8 Sept 15 Sept 22 Sept 30 Oct 6 Oct 20 Oct 27 Oct 31 Nov 11 Nov 17 Nov 24 Dec 1 Dec 8		Cle Ind Atl NO Bal Buf NE Cin TB SD Car NYJ Pit NE	W W W L L W L W W		38 34 35 35 40 37 42 28 42 35 42 43 33 37	24 23 24 22 21 19 22 20 27 22 28 28 20 25	63.2 67.6 68.6 62.9 52.5 51.4 52.4 71.4 64.3 62.9 66.7 65.1 60.6 67.6	272 319 236 249 307 194 192 208 229 268 310 331 200 312	7.2 9.4 6.7 7.1 7.7 5.2 4.6 7.4 5.5 7.7 7.4 7.7 6.1 8.4	1 1 2 1 1 3 2 0 2 1 1 1 2 3 3 3 3 3	1 0 1 3 0 2 2 2 0 1 1 1 1	34t 67 21 50 49 46 25 40 19t 39t 57 31t 40 39t	4 5 5 4 6 2 6 3 2 4 3 1 2 4	17 22 41 33 35 21 47 20 18 29 30 3 14 23	82.3 107.4 94.5 57.9 86.1 71.2 60.8 92.6 84.3 84.0 86.4 94.2 95.5 120.6	5 4 2 4 2 3 1 1 1 4 4 3 3 1	Yds 3 1 7 48 6 5 12 1 2 21 36 22 56 -1	Avg 0.6 0.3 3.5 12.0 3.0 1.7 12.0 1.0 2.0 5.3 9.0 7.3 18.7 -1.0	3 2 8 26 6 3 12 1 2 10 19 18 48 -1	0 0 0 0 0 0 0 0 1 0 0 0	Yards 275 320 243 297 313 199 204 209 231 289 346 353 256 311	Touchdowns 34 18 18,1 3 9 7,13,4 4,5 1r 6,19 39 53 31,28 6,4,12
Sept 8 Sept 15 Sept 22 Sept 30 Oct 6 Oct 20 Oct 27 Oct 31 Nov 11 Nov 17 Nov 24 Dec 1 Dec 8 Dec 15		Cle Ind Atl NO Bal Buf NE Cin TB SD Car NYJ Pit NE Buf	W W W L L W L W W		38 34 35 35 40 37 42 28 42 35 42 43 33 37 27	24 23 24 22 21 19 22 20 27 22 28 28 20 25 10	63.2 67.6 68.6 62.9 52.5 51.4 52.4 71.4 64.3 62.9 66.7 65.1 60.6 67.6 37.0	272 319 236 249 307 194 192 208 229 268 310 331 200 312 82	7.2 9.4 6.7 7.1 7.7 5.2 4.6 7.4 5.5 7.7 7.4 7.7 6.1 8.4 3.0	1 1 2 1 1 3 2 0 2 1 1 1 2 3 3 3 3 0	1 0 1 3 0 2 2 0 1 1 1 1 1 0 0	34t 67 21 50 49 46 25 40 19t 39t 57 31t 40 39t 13	4 5 5 4 6 2 6 3 2 4 3 1 2 4 7	17 22 41 33 35 21 47 20 18 29 30 3 14 23 46	82.3 107.4 94.5 57.9 86.1 71.2 60.8 92.6 84.3 84.0 86.4 94.2 95.5 120.6 45.6	5 4 2 4 2 3 1 1 1 4 4 3 3 1 0	Yds 3 1 7 48 6 5 12 1 2 21 36 22 56 -1 0	Avg 0.6 0.3 3.5 12.0 3.0 1.7 12.0 1.0 2.0 5.3 9.0 7.3 18.7 -1.0 0.0	3 2 8 26 6 3 12 1 2 10 19 18 48 -1	0 0 0 0 0 0 0 1 0 0 0 0	Yards 275 320 243 297 313 199 204 209 231 289 346 353 256 311 82	Touchdowns 34 18 18,1 3 9 7,13,4 4,5 1r 6,19 39 53 31,28 6,4,12 39,2,14

RYAN TANNEHILL'S GAME-BY-GAME CONT.																				
2014 Miami Dolphins PASSING RUSHING														COMBINED	RUSH + PASS					
Date Opp	W/L	P/S	Att	Cmp	Pct		/ds/Att	TD	Int	Lg	Sk	Lst	Rating	Att	Yds	Avg	Lg	TD	Yards	Touchdowns
Sept 7 NE Sept 14 @ Buf	W L	S S	32 49	18 31	56.3 63.3	178 241	5.6 4.9	2	1	24 18	1 4	9 31	79.9 73.6	3 4	-2 11	-0.7 2.8	0 6	0	176 252	4, 14 7
Sept 21 KC	Ĺ	S	43	21	48.8	205	4.8	1	0	30	4	14	70.4	1	9	9.0	9	0	214	1
Sept 28 @ Oak	W	S	31	23	74.2	278	9.0	2	1	35	0	0	109.3	5	35	7.0	18	0	313	13, 18
Oct 12 GB	L	S	31	20	64.5	244	7.9	2	2	25	1	7	83.3	3	49	16.3	40	0	293	11, 5
Oct 19 @ Chi Oct 26 @ Jax	W	S S	32 29	25 16	78.1 55.2	277 196	8.7 6.8	2	0 1	26 50	4	21 18	123.6 73.3	6 5	48 48	8.0 9.6	30 30	0	325 244	13, 10 3
Nov 2 SD	W	S	34	24	70.6	288	8.5	3	0	38	0	0	125.6	4	47	11.8	22	0	335	6, 21, 14
Nov 9 @ Det	L	S	38	27	71.1	207	5.4	1	1	20	3	29	81.8	2	0	0.0	3	0	207	3
Nov 13 Buf	W	S S	34	26	76.5	240	7.1	2	0	32 21	5 1	35	114.8	4	16	4.0	15	0 1	256	7, 8
Nov 23 @ Den Dec 1 @ NYJ	W	S	36 35	26 25	72.2 71.4	228 235	6.3 6.7	0	1	25	2	12 18	104.9 77.7	4	15 13	3.8 3.3	8 10	0	243 248	1r, 10, 5, 1
Dec 7 Bal	Ľ	S	33	23	69.7	227	6.9	1	0	27	6	41	98.9	2	6	3.0	7	0	233	3
Dec 14 @ NE	L	S	47	29	61.7	346	7.4	1	2	50	4	38	73.5	3	21	7.0	15	0	367	32
Dec 21 Min	W	S S	47 39	35	74.5	396	8.4	4	1 0	41	1 7	13	118.8	6	-5 0	-0.8	5	0	391	14, 16, 7, 3
Dec 28 NYJ Totals	8-8	16/16	590	23 392	59.0 66.4	259 4,045	6.6 6.9	27	12	33 50	46	51 337	87.4 92.8	56	311	0.0 5.6	40	1	259 4,356	23
0045 Mi						,													,	DUOU DAGO
2015 Miami Dolphins Date Opp	W/L	P/S	Att	Cmp	P. Pct	ASSING Yds \	/ds/Att	TD	Int	Lg	Sk	Lst	Rating	Att	R! Yds	USHING Avg	Lg	TD	COMBINED Yards	RUSH + PASS Touchdowns
Sept 13 @ Was	W	S	34	22	64.7	226	6.6	1	0	27	3	44	93.5	3	7	2.3	5	0	233	3
Sept 20 @ Jax	L	S	44	30	68.2	359	8.2	2	0	48	2	15	108.0	3	17	5.7	9	0	376	10, 5
Sept 27 Buf Oct 4 NYJ	L	S S	49 44	26 19	53.1 43.2	297 198	6.1 4.5	2	3 2	46t 42	2	8 31	59.7 53.0	1 1	-1 4	-1.0 4.0	-1 4	0	296 202	21, 46 8, 10
Oct 18 @ Ten	W	S	29	22	75.9	266	9.2	2	2	38	2	12	97.8	2	14	7.0	10	0	280	2, 12
Oct 25 Hou	W	S	19	18	94.7	282	14.8	4	0	54t	4	41	158.3	1	3	3.0	3	0	285	53, 50, 10, 54
Oct 29 @ NE	L	S	44	28	63.6	300	6.8	0	2	29	5	45	64.6	2	-1	-0.5	0	0	299	
Nov 8 @ Buf Nov 15 @ Phi	L W	S S	35 36	26 21	74.3 58.3	307 217	8.8 6.0	0 2	0	46 43	2 4	27 27	100.5 94.3	2 2	3 -2	1.5 -1.0	3 -1	0	310 215	13, 4
Nov 22 Dal	L	S	24	13	54.2	188	7.8	2	1	47	3	48	90.3	3	13	4.3	7	0	201	12, 29
Nov 29 @ NYJ	L	S	58	33	56.9	351	6.1	3	1	40	3	30	84.8	0	0	0.0	-	0	351	5, 5, 33
Dec 6 Bal	W	S	19	9	47.4	86	4.5	1	0	38t	1	4	78.0	1	11	11.0	11	0	97	38
Dec 14 NYG Dec 20 @ SD	L	S S	41 34	25 20	61.0 58.8	236 216	5.8 6.4	1	0	47t 35	1	1 29	85.0 77.6	3	24 4	6.0 1.3	12 2	0 1	260 220	47 1r
Dec 27 Ind	Ĺ	S	38	26	68.4	329	8.7	0	1	49	6	50	84.2	1	28	28.0	28	0	357	"
Jan 3 NE	W	S	38	25	65.8	350	9.2	2	0	46	1	8	112.8	3	17	5.7	19	0	367	15, 2
Totals	6-10	16/16	586	363	61.9	4,208	7.2	24	12	54t	45	420	88.7	32	141	4.4	28	1	4,349	
2016 Miami Dolphins	14/0	D/0		•		ASSING							D 41	ييد ا		USHING				RUSH + PASS
Date Opp Sept 11 Sea	W/L	P/S S	Att 29	Cmp 16	Pct 55.2	186	/ds/Att 6.4	TD 0	Int 0	Lg 50	Sk 5	Lst 36	Rating 74.8	Att 5	Yds 17	Avg 3.4	Lg 11	TD	Yards 203	Touchdowns 2r
Sept 18 NE	Ĺ	S	45	32	71.1	387	8.6	2	2	33	0	0	93.5	6	35	5.8	17	0	422	24,12
Sept 25 Cle	W	S	39	25	64.1	319	8.2	3	2	42t	1	8	93.9	1	2	2.0	2	0	321	26, 42, 10
Sept 29 Cin	L	S	25	15	60.0	189	7.6	1	1	74t	5	29	80.3	0	0	0.0	-	0	189	74
Oct 9 Ten Oct 16 Pit	W	S S	18 32	12 24	66.7 75.0	191 252	10.6 7.9	0	2	58 53	6 0	42 0	62.3 97.4	0 2	0	0.0 1.5	4	0	191 255	
Oct 23 Buf	W	S	25	15	60.0	204	8.2	1	0	66t	1	6	99.4	6	21	3.5	13	0	225	66
Nov 6 NYJ	W	S	28	17	60.7	149	5.3	1	0	24	1	12	86.8	2	-3	-1.5	-1	0	146	1
Nov 13 SD Nov 20 LAR	W	S S	24 34	17 24	70.8 70.6	240 172	10.0 5.1	2	0 1	56 15	1 4	9 30	130.6 89.3	3 2	16 19	5.3 9.5	18 10	0	256 191	39, 18
Nov 20 LAR Nov 27 SF	W	S	30	20	70.6 66.7	285	9.5	3	0	46	2	30 22	130.6	6	34	9.5 5.7	17	0	319	10, 9 16, 43, 15
Dec 4 Bal	L	S	40	29	72.5	226	5.7	1	3	26	2	11	63.1	1	0	0.0	0	0	226	8
Dec 11 Ari	W	S	20	15	75.0	195	9.8	3	1	71	1	11	124.0	5	20	4.0	12	0	215	28, 7, 3
Dec 17 @ NYJ Dec 24 @ Buf	W	IA IA																		
Jan 1 NE	L	IA																		
Totals	10-6	13/13	389	261	67.1	2,995	7.7	19	12	74t	29	216	93.5	39	164	4.2	18	1	3,159	
Playoffs Jan 8 @ Pit	L	IA																		
Totals	0-1	0/0	0	0	0.0	0	0.0	0	0	0	0	0	0.0	0	0	0.0	0	0	0	
2017 Miami Dolphins					P	ASSING									R	USHING			COMBINED	RUSH + PASS
Date Opp	W/L	P/S	Att	Cmp	Pct	Yds \	ds/Att	TD jured Re	Int	Lg	Sk	Lst	Rating	Att	Yds	Avg	Lg	TD	Yards	Touchdowns
Totals	0-0	0/0	0	0	0.0	0	0.0	0	0	0	0	0	0.0	0	0	0.0	0	0	0	

	RYAN TANNEHILL'S GAME-BY-GAME CONT. PASSING PRINCIPLE COMPINED BUSH - BASS																					
2018 Miami	i Dolp	ohins					Р	ASSING									RI	USHING			COMBINED	RUSH + PASS
Date		Орр	W/L	P/S	Att	Cmp	Pct		/ds/Att	TD	Int	Lg	Sk	Lst	Rating	Att	Yds	Avg	Lg	TD	Yards	Touchdowns
Sept 9		Ten	W	S	28	20	71.4	230	8.2	2	2	75t	1	8	89.9	4	4	1.0	4	0	234	10, 75
Sept 16		NYJ	W	S	23	17	73.9	168	7.3	2	0	29t	4	46	123.1	8	44	5.5	20	0	212	29, 19
Sept 23 Sept 30		Oak NE	W L	S S	23 20	17 11	73.9 55.0	289 100	12.6 5.0	3	0 1	74t 22	1 2	9 19	155.3 47.9	3	26 0	8.7 0.0	18 0	0	315 100	34, 18, 74
Oct 7		Cin	L	S	35	20	57.1	185	5.3	1	2	22t	3	16	57.4	3	17	5.7	9	0	202	22
Oct 14		Chi	W	IA	00		01.1	100	0.0		-		·	10	01.1	ľ		0.1	·	·	202	
Oct 21		Det	L	IA																		
	@	Hou	L	IA																		
Nov 4		NYJ	W	IA																		
Nov 11 @ Nov 25	@	GB Ind	L L	IA S	25	17	68.0	204	8.2	2	0	74	1	3	119.4	3	14	4.7	9	0	218	33, 74
Dec 2		Buf	W	S	23	16	66.7	137	5.7	3	1	18	3	22	103.6	3	-5	-1.7	-1	0	132	18, 3, 13
Dec 9		NE	W	S	19	14	73.7	265	13.9	3	0	69	4	36	155.2	1	13	13.0	13	0	278	7, 23, 69
Dec 16		Min	L	S	24	11	45.8	108	4.5	0	0	18	9	71	59.0	1	1	1.0	1	0	109	, ,, ,,
Dec 23		Jax	L	S	22	15	68.2	146	6.6	1	1	31	3	25	82.8	3	22	7.3	12	0	168	4
Dec 30		Buf	L	S	31	18	58.1	147	4.7	0	2	19	4	24	43.3	2	9	4.5	12	0	156	
Totals			7-9	11/11	274	176	64.2	1,979	7.2	17	9	75t	35	279	92.7	32	145	4.5	20	0	2,124	
2019 Tenne	essee			D/C	A	C		ASSING	/da/A··	TD	Jt	Le	CI-	1 - 4	Detin ::	A,,		USHING	Le	TO	I.	RUSH + PASS
Date Sept 8	@	Opp Cle	W/L W	P/S	Att 0	Cmp 0	Pct	Yds Y	/ds/Att	TD 0	Int 0	Lg 0	Sk 0	Lst 0	Rating -	Att 2	Yds -2	Avg -1.0	Lg -1	TD 0	Yards -2	Touchdowns
Sept 15	_	Ind	L	DNP	U	U		U		J	J	J	J	U	-		_	1.0	'	J	-	
	@	Jax	L	DNP																		
	@	Atl	W	DNP																		
Oct 6	_	Buf	L	DNP	40	40	04.0			•		0.5		0.5	70.4	١,	•		•		450	
	@	Den	L	p	16	13	81.3	144	9.0	0	1	25	4	35	78.1	1	6	6.0	6	0	150	0.5
Oct 20 Oct 27		LAC TB	W	S S	29 33	23 21	79.3 63.6	312 193	10.8 5.8	2	1 0	38 26	2	17 19	120.1 109.8	5 4	7 -3	1.4 -0.8	6 1	0	319 190	8, 5 5, 6, 8
	@	Car	Ľ	S	39	27	69.2	331	8.5	1	2	35	4	21	82.3	4	38	9.5	25	1	369	23, 10r
Nov 10	0	KC	W	S	19	13	68.4	181	9.5	2	0	52	4	35	133.9	3	37	12.3	18	0	218	9, 23
Nov 24		Jax	W	S	18	14	77.8	259	14.4	2	0	65t	1	7	155.8	7	40	5.7	21t	2	299	21r, 1, 65, 3r
	@	Ind	W	S	22	17	77.3	182	8.3	2	0	40t	6	44	131.3	4	5	1.3	8	0	187	13, 40
	@	Oak	W	S	27	21	77.8	391	14.5	3	1	91t	0	0	140.4	4	19	4.8	10	0	410	91, 16, 17
Dec 15 Dec 22		Hou NO	L L	S S	36 27	22 17	61.1 63.0	279 272	7.8 10.1	2	1 0	60 41t	2 5	10 24	92.2 133.6	3	10 8	3.3 8.0	10 8	1	289 280	1r, 5
	@	Hou	W	S	20	13	65.0	198	9.9	2	0	51t	0	0	130.8	5	20	4.0	19	0	218	41, 36, 7 51, 1
Totals			9-7	12/10	286	201	70.3	2,742	9.6	22	6	91t	31	212	117.5	43	185	4.3	25	4	2,927	
Playoffs	a	NE	1/1/	c	4 E	0	E0 0	70	/I O	4	4	22	4	E	64.0		4.4	2.0	E	٥	02	40
	@ @	NE Bal	W	S S	15 14	8 7	53.3 50.0	72 88	4.8 6.3	1 2	1 0	22 45t	1	5 8	61.0 109.5	6	11 13	2.8 2.2	5 9	0 1	83	12 12, 45, 1r
	œ @	KC	L	S	31	21	67.7	209	6.7	2	0	37	3	27	108.1	3	11	3.7	6	0	220	1, 22
Totals			2-1	3/3	60	36	60.0	369	6.2	5	1	45t	5	40	98.5	13	35	2.7	9	1	404	,
2020 Tenne	essee	Titans					Р	ASSING									R	USHING			COMBINED	RUSH + PASS
Date		Орр	W/L	P/S	Att	Cmp	Pct		/ds/Att	TD	Int	Lg	Sk	Lst	Rating	Att	Yds	Avg	Lg	TD	Yards	Touchdowns
	@	Den	W	S	43	29	67.4	249	5.8	2	0	23	1	2	97.9	3	14	4.7	11	0	263	1, 1
Sept 20	@	Jax Min	W	S S	24 37	18 23	75.0 62.2	239 321	10.0	4 0	0 1	63 61	1 1	8 11	145.7 78.8	4 4	12 9	3.0 2.3	8 10	0	251 330	13, 9, 4, 18
Sept 27 @ Oct 13	٣	Buf	W	S	37 28	23 21	75.0	195	8.7 7.0	3	0	20	0	0	129.3	4	9 42	2.3 10.5	23	1	237	16, 10r, 4, 7
Oct 18		Hou	W	S	41	30	73.2	366	8.9	4	1	53	2	22	122.6	0	0	-	0	0	366	7, 6, 22, 7
Oct 25		Pit	L	S	30	18	60.0	220	7.3	2	0	73t	2	10	104.9	2	5	2.5	4	0	225	4,73
	@	Cin	L	S	30	18	60.0	233	7.8	2	1	27	1	10	92.8	2	20	10.0	15	0	253	9, 12
Nov 8		Chi	W	S	21	10	47.6	158	7.5	2	0	40	3	22	104.9	3	3	1.0	5	0	161	40, 2
Nov 12 Nov 22 @	@	Ind Bal	L W	S S	27 31	15 22	55.6 71.0	147 259	5.4 8.4	1 2	0	21 50	1 2	10 16	83.4 104.1	2 4	9 35	4.5 8.8	5 21	0	156 294	5 1 14
		Ind	W	S	22	13	59.1	259 221	10.0	1	0	50 69t	1	16	104.1	2	35 3	8.8 1.5	21	1	294	1, 14 69, 1r
Dec 6	_	Cle	Ľ	S	45	29	64.4	389	8.6	3	1	43	3	20	104.8	0	0	-	0	0	389	17, 22, 8
	@	Jax	W	S	24	19	79.2	212	8.8	2	0	37t	1	7	131.3	0	0	-	0	0	212	37, 5
Dec 20	_	Det	W	S	27	21	77.8	273	10.1	3	0	75t	1	5	145.8	3	21	7.0	17t	2	294	75, 17r, 3r, 2, 3
	@ @	GB	L	S	24	11	45.8	121	5.0	1	2	19	2	17	40.5	3	55	18.3	45t	1	176	12, 45r
Jan 3 @ Totals	@	Hou	W 11-5	S 16/16	27 481	18 315	66.7 65.5	216 3,819	8.0 7.9	1 33	<u> </u>	52 75t	2 24	12 173	103.3 106.5	7 43	38 266	5.4 6.2	11 45 t	2 7	254 4,085	4, 5r, 5r
Playoffs			11-0	10/10	4 0 I	313	00.0	3,019	1.9	აა	ı	151	24	113	100.3	43	200	0.2	4J[ı	4,000	
Jan 10		Bal	L	S	26	18	69.2	165	6.3	1	1	35	1	7	83.0	2	6	3.0	4	0	171	
Totals			0-1	1/1	26	18	69.2	165	6.3	1	1	35	1	7	83.0	2	6	3.0	4	0	171	

						RY	ΆN	TAN	INE	HIL	L'S	GA	ME	-BY	-GAI	ИΕ	CO	NT.				
2021 Ten	ness	ee Titans	;				Р	ASSING									R	USHING			COMBINED	RUSH + PASS
Date		Орр	W/L	P/S	Att	Cmp	Pct		/ds/Att	TD	Int	Lg	Sk	Lst	Rating	Att	Yds	Avg	Lg	TD	Yards	Touchdowns
Sept 12		Ari	L	S	35	21	60.0	212	6.1	1	1	39	6	56	74.9	2	17	8.5	16	1	229	1r, 13
Sept 19	@	Sea	W W	S S	40 27	27 18	67.5 66.7	347 197	8.7 7.3	0 3	0 2	51 26	3 1	27 9	94.5 94.2	5	27 56	6.8 11.2	19 28	0	374 253	6 19 10
Sept 26 Oct 3	@	Ind NYJ	L	S	49	30	61.2	298	6.1	ა 1	0	27	7	9 45	85.2	3	9	3.0	20 7	0	307	6, 18, 10 2
Oct 10	@	Jax	W	S	22	14	63.6	197	9.0	1	0	26	3	13	107.6	3	21	7.0	8	0	218	14
Oct 18	•	Buf	W	S	29	18	62.1	216	7.4	0	1	48	0	0	70.5	2	3	1.5	4t	1	219	4r
Oct 24		KC	W	S	27	21	77.8	270	10.0	1	1	46	1	9	105.2	2	6	3.0	4	1	276	24, 2r
Oct 31	@	Ind	W	S	33	23	69.7	265	8.0	3	2	57t	3	18	98.7	2	26	13.0	13	0	291	6, 57, 5
Nov 7	@	LAR	W	S	27	19	70.4	143	5.3	1	1	16	3	18	79.7	2	3	1.5	2	1	146	2, 1r
Nov 14		NO	W	S	27	19	70.4	213	7.9	1	0	50	2	15	105.9	5	1	0.2	2	1	214	1r, 2
Nov 21	@	Hou NE	L L	S S	52 21	35 11	67.3	323 93	6.2	1	4	46	2	6 8	58.4	2 5	3 24	1.5	3	0	326 117	18 1
Nov 28 Dec 12	w	Jax	W	S	31	20	52.4 64.5	191	4.4 6.2	0	0	24 24	4	30	60.2 81.5	4	29	4.8 7.3	11 17	1	220	5r
Dec 19	@	Pit	Ľ	S	32	23	71.9	153	4.8	0	1	18	4	36	68.9	5	18	3.6	11	1	171	1r
Dec 23	•	SF	W	S	29	22	75.9	209	7.2	1	0	42	4	21	106.8	3	22	7.3	23	0	231	18
Jan 2		Mia	W	S	18	13	72.2	120	6.7	2	0	28	1	10	127.1	4	7	1.8	5	0	127	1, 15
Jan 9	@	Hou	W	S	32	23	71.9	287	9.0	4	0	36	1	6	138.9	2	-2	-1.0	-1	0	285	5, 14, 4, 3
Totals			12-5	17/17	531	357	67.2	3,734	7.0	21	14	57t	47	327	89.6	55	270	4.9	28	7	4,004	
Playoffs Jan 22		Cin	1	S	24	15	62.5	220	9.2	1	3	41	1	7	66.7	3	12	4.0	8	0	232	33
Totals		0	0-1	1/1	24	15	62.5	220	9.2	1	3	41	1	7	66.7	3	12	4.0	8	0	232	33
2022 Ten	nacc	oo Titono					ь	ASSING									DI	USHING			COMPINED	RUSH + PASS
Date	mess	ee mans	W/L	P/S	Att	Cmp	Pct		/ds/Att	TD	Int	Lg	Sk	Lst	Rating	Att	Yds	Avq	Lg	TD	Yards	Touchdowns
Sept 11		NYG	L	S	33	20	60.6	266	8.1	2	0	31	1	0	106.4	2	7	3.5	9	0	273	7, 23
Sept 19	@	Buf	L	S	20	11	55.0	117	5.9	0	2	19	2	16	32.7	1	2	2.0	2	0	119	·
Sept 25		LV	W	S	27	19	70.4	264	9.8	1	1	41	1	12	98.4	4	2	0.5	3	1	266	2, 1r
Oct 2	@	Ind	W	S	21	17	81.0	137	6.5	2	0	23	3	21	125.6	5	9	1.8	9	0	146	7, 8
Oct 9	@	Was	W	S	25	15	60.0	181	7.2	1	0	61	5	45	95.6	3	3	1.0	2	0	184	13
Oct 23	⋒	Ind	W W	S	20	13	65.0	132	6.6	0	0	27	2	16	83.8	4	6	1.5	8	0	138	
Oct 30 Nov 6	@ @	Hou KC	L VV	IA IA																		
Nov 13	w.	Den	W	S	36	19	52.8	255	7.1	2	0	63t	1	11	94.1	2	12	6.0	11	0	267	9, 63
Nov 17	@	GB	W	S	27	22	81.5	333	12.3	2	1	51	3	17	127.3	3	-3	-1.0	-1	0	330	14, 16
Nov 27	_	Cin	L	S	34	22	64.7	291	8.6	0	0	69	1	10	91.7	2	9	4.5	5	0	300	, -
Dec 4	@	Phi	L	S	22	14	63.6	141	6.4	1	0	41	6	35	97.0	3	34	11.3	17	0	175	25
Dec 11		Jax	L	S	38	25	65.8	254	6.7	2	1	27	4	27	91.3	2	16	8.0	8	0	270	10, 2
Dec 18	@	LAC	L	S	22	15	68.2	165	7.5	0	1	37	4	28	71.2	3	1	0.3	1t	1	166	1r
Dec 24		Hou	L	IA																		
Dec 29 Jan 7	@	Dal Jax	L	IR IR																		
Totals	0	Jun	7-10	12/12	325	212	65.2	2,536	7.8	13	6	69	33	238	94.6	34	98	2.9	17	2	2,634	
2023 Ten	nacc	oo Titono					ь	ASSING									DI	USHING			COMPINED	RUSH + PASS
Date		Opp	W/L	P/S	Att	Cmp	Pct		/ds/Att	TD	Int	Lg	Sk	Lst	Rating	Att	Yds	Avg	Lg	TD	Yards	Touchdowns
Sept 10	@	NO	L	S	34	16	47.1	198	5.8	0	3	46	3	17	28.8	3	5	1.7	2	0	203	
Sept 17		LAC	W	S	24	20	83.3	246	10.3	1	0	70	5	46	123.3	1	12	12.0	12t	1	258	12r, 4
Sept 24	@	Cle	L	S	25	13	52.0	104	4.2	0	0	33	5	36	62.8	0	0	-	0	0	104	
Oct 1	@	Cin	W	S	25	18	72.0	240	9.6	1	1	44	3	15	98.8	6	11	1.8	7	0	251	13
Oct 8 Oct 15	@	Ind Bal	L L	S S	34 16	23 8	67.6 50.0	264 76	7.8 4.8	0	1	36 20	1 2	5 16	78.6 37.5	2 0	12 0	6.0	13 0	0	276 76	
Oct 13		Atl	W	IA	10	0	30.0	70	4.0	U	'	20	2	10	31.3	"	U	•	U	U	10	
Nov 2	@	Pit	Ľ	ΙA																		
Nov 12	@	TB	L	IA																		
Nov 19	@	Jax	L	DNP																		
Nov 26		Car	W	DNP																		
Dec 3	_	Ind	L	р	0	0	-	0	-	0	0	0	0	0	-	0	0	-	0	0	0	
Dec 11	@	Mia	W	DNP																		
Dec 17 Dec 24		Hou Sea	L L	DNP S	26	18	69.2	152	5.8	0	0	17	6	39	84.1	2	37	18.5	23	0	189	
Dec 24 Dec 31	@	Hou	_	J	20	10	03.2	102	5.0	U	U	11	U	JJ	UT. I		Ji	10.0	20	U	100	
Jan 6/7		Jax												_								
Totals			5-10	8/7	184	116	63.0	1,280	7.0	2	6	70	25	174	73.6	14	77	5.5	23	1	1,357	

	RYAN TANNEHILL'S NFL STATISTICS																	
REGU	JLAR S	EASON				PASSI	NG								RUS	SHING		
Year	Team	GP/GS	Att	Cmp	Pct	Yds	Yd/Att	TD	INT	Lg	Sk	Yds	Rat	Att	Yds	Avg	Lg	TD
2012	MIA	16/16	484	282	58.3	3,294	6.8	12	13	80t	35	234	76.1	49	211	4.3	31	2
2013	MIA	16/16	588	355	60.4	3,913	6.7	24	17	67	58	399	81.7	40	238	6.0	48	1
2014	MIA	16/16	590	392	66.4	4,045	6.9	27	12	50	46	337	92.8	56	311	5.6	40	1
2015	MIA	16/16	586	363	61.9	4,208	7.2	24	12	54t	45	420	88.7	32	141	4.4	28	1
2016	MIA	13/13	389	261	67.1	2,995	7.7	19	12	74t	29	216	93.5	39	164	4.2	18	1
2017	MIA	0/0					lı	njured	Reser	ve								
2018	MIA	11/11	274	176	64.2	1,979	7.2	17	9	75t	35	279	92.7	32	145	4.5	20	0
2019	TEN	12/10	286	201	70.3	2,742	9.6	22	6	91t	31	212	117.5	43	185	4.3	25	4
2020	TEN	16/16	481	315	65.5	3,819	7.9	33	7	75t	24	173	106.5	43	266	6.2	45t	7
2021	TEN	17/17	531	357	67.2	3,734	7.0	21	14	57t	47	327	89.6	55	270	4.9	28	7
2022	TEN	12/12	325	212	65.2	2,536	7.8	13	6	69	33	238	94.6	34	98	2.9	17	2
2023	TEN	8/7	184	116	63.0	1,280	7.0	2	6	70	25	174	73.6	14	77	5.5	23	1_
NFL 1	Totals	153/150	4,718	3,030	64.2	34,545	7.3	214	114	91t	408	3,009	91.2	437	2,106	4.8	48	27
Regu	lar Seas	son Care	er reco	ord as s	tarter:	80-70 (.5	33); Pla	yoffs:	2-3 (.4	100)								

PLAY	OFFS		PASSING												RUSHING							
Year	Team	GP/GS	Att	Cmp	Pct	Yds	Yd/Att	TD	INT	Lg	Sk	Yds	Rat	Att	Yds	Avg	Lg	TD				
2019	TEN	3/3	60	36	60.0	369	6.2	5	1	45t	5	40	98.5	13	35	2.7	9	1				
2020	TEN	1/1	26	18	69.2	165	6.3	1	1	35	1	7	83.0	2	6	3.0	4	0				
2021	TEN	1/1	24	15	62.5	220	9.2	1	3	41	1	7	66.7	3	12	4.0	8	0				
NFL 1	Totals	5/5	110	69	62.7	754	6.9	7	5	45t	7	54	85.2	18	53	2.9	9	1				

Single-Game Highs

Attempts - 58 at N.Y. Jets (11/29/15)

Completions - 35 (Twice, last vs. Houston 11/21/21)

Passing Yards - 431 at Arizona (9/30/12)

Touchdown Passes - 4 (Five times, last at Houston 1/9/22)

Long Completion - 91t at Oakland (12/8/19)

Completion Percentage - 83.3 vs. L.A. Chargers (9/17/23)

Passer Rating - 155.3 - vs. Oakland (9/23/18)

Rushes - 8 (Twice, last at N.Y. Jets 9/16/18)

Rushing Yards - 56 (Twice, last vs. Indianapolis 9/26/21)

Long Rush - 48 at Pittsburgh (12/8/13)

Rushing Touchdowns - 2 (Three times, last at Houston 1/3/21)

Additional Statistics

Receptions - 1 for -4 yards (2014), 1 for 9 yards (2015), 1 for 3 yards with 1 touchdown (2018), 1 for 0 yards (2020)

Misc. Tackles - 1 (2012), 2 (2013), 3 (2014), 4 (2015), 1 (2018), 2 (2019), 3 (2021), 2 (2022)

Fumble Recoveries - 1 (2012), 3 (2013), 4 (2014), 5 (2015), 3 (2016), 1 (2019), 3 (2020), 1 (2021), 2 (2023)

Two-Point Conversions - 1 rush (2019), 1 pass, 1 rush (2020)

Playoff Single-Game Highs

Attempts - 31 at Kansas City (1/19/20)

Completions - 21 at Kansas City (1/19/20)

Passing Yards - 220 vs. Cincinnati (1/22/22)

Touchdown Passes - 2 (Twice, last at Kansas City 1/19/20)

Long Completion - 45t at Baltimore (1/11/20)

Rushes - 6 at Baltimore (1/11/20)

Rushing Yards - 13 at Baltimore (1/11/20)


Long Rush - 9 at Baltimore (1/11/20)

Rushing Touchdowns - 1 at Baltimore (1/11/20)

Additional Career Playoff Statistics

Fumble Recoveries - 1 (2019)

Misc. Tackles - 1 (2021)



72 CALVIN THROCKMORTON

OFFENSIVE LINEMAN • 6'5" • 311 LBS • COLLEGE: OREGON

ACQUIRED: WAIVERS (CAR) - 2023

NFL EXPERIENCE (NFL/TITANS): 3/1 • HOMETOWN: BELLEVUE, WASH.

GAMES PLAYED/GAMES STARTED: 45/27 (PLAYOFFS: 0/0)

PRO: The Titans acquired Calvin Throckmorton off waivers midway through the 2023 season to provide depth and versatility to the offensive front. The 6-foot-5-inch, 311-pounder originally entered the NFL as an undrafted free agent with the New Orleans Saints in 2020. The University of Oregon product spent his entire rookie season on the Saints' practice squad before playing in 31 games with 20 starts at three different positions on the New Orleans offensive line during the 2021-22 seasons. In 2023, Throckmorton joined the Carolina Panthers and saw action in nine games with seven starts before arriving in Tennessee.

TITANS TIDBITS:

 Throckmorton has proved to be a versatile player during his football career. He has primarily played both guard spots in the NFL, but was a chess piece during his collegiate career at Oregon. He made 52 consecutive starts for the Ducks, including at right tackle, left tackle, center and right guard.

CAREER TRANSACTIONS:

- The Bellevue, Wash., native was originally signed by the New Orleans Saints as a rookie free agent on April 27, 2020.
- Waived by the Saints on Sept. 5, 2020 and signed to the team's practice squad a day later.
- Signed by the Saints' to a future's contract on Jan. 18, 2021.
- · Waived by the Saints on Aug. 29, 2023.
- Claimed off waivers by the Carolina Panthers on Aug. 30, 2023.
- Waived by the Panthers on Nov. 14, 2023.
- Claimed off waivers by the Titans on Nov. 15, 2023.

SEASON RECAPS:

2023 (9/7 - Carolina; 5/0 - Tennessee): Played in nine games with seven starts for the Panthers after being claimed off waivers on Aug. 30. Started four games at right guard and three contests at left guard in Carolina.

- At Jacksonville (11/19), was inactive.
- Against Carolina (11/26), made his Titans debut as a reserve on special teams.
- Against Indianapolis (12/3), saw action as a reserve on special teams.
- At Miami (12/11), saw significant action as a reserve at right guard and protected for an offense that amassed a season-best 403 total yards, including a career-high 327 passing yards for Will Levis.
- Against Houston (12/17), played limited snaps as a reserve at left guard after Peter Skoronski left the game briefly with an injury.
- Against Seattle (12/24), saw limited action as a reserve on special teams.

2022 (14/6 - New Orleans): Played in 14 games with six starts at both guard positions. Was inactive for two contests and did not play in the regular season finale.

- Against Minnesota (10/2), received his first start of season at left guard and played on special teams.
- At Arizona (10/20), started at left guard and saw action on special teams, blocking for a unit that gained 494 yards and did not give up a sack.
- At Cleveland (12/24), started at right guard and blocked for a run game that gained 152 yards and two touchdownss. Part of an offensive front that didn't surrender a sack.

2021 (17/14 - New Orleans): Played in all 17 games with 14 starts at three

different positions, opening nine at left guard, four at right guard and one as a jumbo tackle. Was one of only three Saints linemen to play in all 17 contests.

- Against N.Y Giants (10/3), started at right guard and blocked for an offense that totaled a season-high 405 total yards.
- Against Tampa Bay (10/31), blocked for an offense that gained 152 yards rushing, helping earn a 36-27 win over defending Super Bowl champions.
- At Tennessee (11/14), started at left guard and blocked for a passing offense that posted a season-high 287 yards through the air.
- At N.Y. Jets (12/12), started at left guard for the Saints' highest team rushing output of the season with 203 yards and three touchdowns, propelling New Orleans to a 30-9 victory.

2020 (0/0 - New Orleans): Spent his entire rookie season as a member of the Saints' practice squad.

COLLEGE:

- Attended Oregon and made 52 consecutive starts (right tackle-41, left tackle-5, right guard-3, center-3) for the Ducks and allowed just one sack over his final 3,224 snaps (45 contests).
- As a senior (2019), named second-team All-American after starting all 14 games to extend his streak to 52 consecutive starts. Made 12 starts at right tackle and two at center. Did not allow a sack over 935 snaps played. Finished third in the Pac-12 with a 90.2 pass-blocking grade and did not allow a pressure, hurry or quarterback hit in seven games.
- As a junior (2018), was named a consensus second-team All-American and first-team All-Pac 12, as the only FBS player to start at four different offensive line positions. Made six starts at right tackle, five at left tackle, one at center and one at right guard. Played the fifth-most snaps (926) by a lineman in the nation without committing a penalty.
- As a sophomore (2017), named Phil Steele Pac-12 All-Conference thirdteam and Pac-12 All-Academic first-team. Started all 13 games with the first 10 at right tackle and the final three at right guard. The position switch ended a streak of 22 consecutive starts at right tackle. Did not allow a sack and extended his streak of consecutive games without a sack allowed to 18 contests.
- As a redshirt freshman (2016), named Coaches Pac-12 All-Conference honorable mention and Pac-12 All-Academic. Started all 12 games at right tackle. Played in a team-high 91 percent of the offensive snaps (853) while committing just one penalty and allowing two sacks.
- Redshirted for the 2015 season.
- Graduated with a degree in human physiology, while also serving as a peer advisor to other undergraduate students within the major his last two years

- Married to Hannah.
- Attended Newport (Bellevue, Wash.) High School and was a consensus three-star and top 10 prospect in Washington. Was a four-year defensive line starter as well as two-time KingCo 4A Lineman of the Year and first-team All-League pick. Named to the Tacoma News Tribune's 2015 Northwest Nuggets honor roll and PrepStar All-West Region elite.
- As a senior (2014), selected to the Associated Press 2014 4A All-State first-team and Seattle Times All-Area. Was credited with 13 pancake blocks in addition to 61 tackles and nine stops for loss.
- As a junior (2013), posted 46 tackles (39 solo) and recovered two

fumbles.


- As a sophomore (2012), contributed 33 tackles and three forced fumbles.
- Follow Throckmorton on Instagram and Twitter at @calthrock_54.
- Born Calvin Throckmorton on Aug. 16, 1996 in Bellevue, Wash.

CALVIN THROCKMORTON'S NFL STATISTICS

REGU	LAR SEASON			
Year	Team	GP	GS	
2021	New Orleans	17	14	
2022	New Orleans	14	6	
2023	Carolina	9	7	
2023	Tennessee	5	0	
NFL T	otals	45	27	

Starts Breakdown:

2021 - LG 9, RG 4, TE 1; 2022 - LG - 3, RG - 3; **2023 - RG** 4, LG 3



35 K'VON WALLACE

SAFETY • 5'11" • 205 LBS • COLLEGE: CLEMSON

ACQUIRED: WAIVERS (ARI) - 2023 • NFL EXPERIENCE (NFL/TITANS): 4/1

HOMETOWN: HIGHLAND SPRINGS, VA.

GAMES PLAYED/GAMES STARTED: 60/17 (PLAYOFFS: 4/0)

PRO: The Titans claimed K'Von Wallace off waivers from the Arizona Cardinals in the middle of the 2023 season to add depth to the safety room after long-time safety Kevin Byard was traded to the Philadelphia Eagles. The 5-foot-11-inch, 205-pounder was originally drafted by the Philadelphia Eagles in the fourth round (127th overall) of the 2020 NFL Draft. The Clemson product joined the Arizona Cardinals for the 2023 campaign and played in seven games with five starts before joining the Titans

CAREER HIGHLIGHTS:

- In 2022, Wallace played in every game during the Eagles' run to Super Bowl I VII.
- Wallace was a key contributor on two CFP National Championship teams while at Clemson.

TITANS TIDBITS:

- Wallace credits his work ethic to his mother, Roxanne Barnes, who juggled two jobs and attended classes to earn her associate's degree while raising K'Von and his two sisters in their government-housing community. The family struggled financially and would stock up on candles and heat buckets of water in the oven when bills were past due. During the 2022 offseason, K'Von purchased his mother a new home.
- Wallace did not meet his biological father, Kevin Wallace, until he visited him in prison at age six. He considers his high school coach, Loren Johnson, whom he calls "Pops," the father figure in his life.

CAREER TRANSACTIONS:

- The Highland Springs, Va., native was originally selected by the Philadelphia Eagles in the fourth round (127th overall) in the 2020 NFL Draft.
- Waived by the Eagles on Aug. 29, 2023.
- Claimed off waivers by the Arizona Cardinals on Aug. 30, 2023.
- Waived by the Cardinals on Oct. 24 2023.
- Claimed off waivers by the Titans on Oct. 25, 2023.

SEASON RECAPS:

2023 (7/5 - Arizona; 8/5 - Tennessee): Has tied for the Titans team lead in passes defensed once in 2023 (vs. HOU). Has tied for the Titans team lead in special teams tackles once in 2023 (vs. ATL). Played in seven games with five starts for the Arizona Cardinals before being waived and claimed by the Titans on Oct. 25. Recorded career highs with 43 tackles, an interception, a tackle for loss and four passes defensed.

- At Washington (9/10), played as a reserve at safety and recorded seven tackles and a career-high two passes defensed.
- Against Dallas (9/24), started at safety and had seven tackles and one pass defensed.
- Against Cincinnati (10/8), started at safety and tallied 10 tackles, including one for a loss. It was his first career game with double-digit tackles. Also recorded an interception. Intercepted a pass by Joe Burrow and returned it two yards to the Arizona 34-yard line.
- Against Atlanta (10/29), made his Titans debut as a reserve on special teams and collected a stop on coverage units.
- At Pittsburgh (11/2), saw action as a reserve on special teams.
- At Tampa Bay (11/12), played as a reserve on special teams.
- At Jacksonville (11/19), made his first start with the Titans at safety and recorded six tackles.
- Against Carolina (11/26), started at safety and posted eight tackles. Notched a special teams tackle on coverage units. Stuffed Chuba Hubbard for no gain on a short pass late in the second quarter.
- Against Indianapolis (12/3), started at safety and registered two tackles.

- At Miami (12/11), started at safety and notched seven tackles. Helped limit the NFL's top-ranked passing offense to 208 net yards.
- Against Houston (12/17), started at safety and tallied four tackles with two passes defensed. Forced the Texans to settle for a field goal by breaking up a pass intended for Dalton Schultz in the end zone on third-and-six in the third quarter. Defended a pass intended for Devin Singletary in the fourth quarter.
- Against Seattle (12/24), was inactive.

2022 (17/1, 3/0 - Philadelphia): Played in 17 games with one start and produced 22 tackles, two passes defensed and a tackle for loss. Played the third most special teams snaps on the Eagles and collected six special teams stops. Appeared in all three playoff games, including Super Bowl LVII, tallying four special teams tackles and a pass defensed.

2021 (13/3, 1/0 - Philadelphia): Played in 13 games with three starts and recorded 14 tackles and a special teams tackle.

- At Denver (11/14), blocked a 22-yard field goal attempt by Bandon McManus on the opening drive of the second half. It was the shortest field goal attempt blocked by the Eagles since Oct. 2014 at San Diego.
- Against Dallas (1/8), led the team with a then career-high eight tackles.

2020 (15/3 - Philadelphia): Saw action in 15 games and made three starts as a rookie. Tallied 16 tackles, a fumble recovery and five special teams tackles. Made his NFL debut at Washington (9/13/20).

- At Washington (9/13), saw action as a reserve at defensive back and on special teams in his first NFL contest.
- Against L.A. Rams (9/20), recorded his first career fumble recovery.
 Recovered a fumble by Cooper Kupp after he fielded a punt and T.J.
 Edward forced it out, on the Los Angeles 11-yard line. The Eagles scored a touchdown two plays later.
- At San Francisco (10/4), made his first career start at safety and tallied two tackles.

COLLEGE:

- During a four-year career at Clemson, he appeared in 59 games with 36 starts. Was a key contributor on two CFP National Championship Teams. Was a two-time All-ACC selection and team captain. Finished his career with 178 tackles, 21 passes defensed, five interceptions returned for 180 yards, including one for a touchdown, two sacks and two forced fumbles. Tied for the most games played in program history when he graduated.
- As a senior (2019), started all 15 games and recorded 81 tackles, three tackles for loss, 12 passes defensed, two interceptions including one returned for a touchdown. Was named third-team All-ACC and All-ACC Academic selection. Voted as a permanent team captain.
- As a junior (2018), started all 15 games and credited with 55 tackles,
 1.5 tackles for loss, two forced fumbles, four passes defensed and one interception. Named honorable mention All-ACC. Made five tackles in the National Championship win against Alabama.
- As a sophomore (2017), played in 14 games with six starts. Had 36 tackles, four passes defensed and one interception. Was an All-ACC academic selection.
- As a freshman (2016), saw action in all 15 games. Had six tackles including one for a loss. Also had one interception. Named to the All-ACC academic team.
- · Graduated in December 2019 with a degree in communications.

PERSONAL

• Attended Highland Springs High School. Was named first team all-state

selection on both sides of the football by Virginia High School Sports League as a wide receiver and defensive back his senior year.

- Was the No. 4 overall player in Richmond area by Richmond Times Dispatch. His team was ranked No. 43 in the nation and No. 1 in Virginia by Max Preps in 2015.
- Had five receptions for 99 yards and two touchdowns on offense and an interception in the endzone on defense in the state championship game. His team finished 14-1 and won the state championship, the first for his school since 1961.
- As a senior, had 718 receiving yards and 376 rushing yards with 14 total touchdowns. Did most of his rushing as a Wildcat quarterback.
- Also outstanding at track. He competed in the New Balance National High School Championship in 2015.
- Follow Wallace on Twitter and Instagram at @KVonWallace.
- Born K'Von Wallace on July 25, 1997 in Highland Springs, Va.

										K"	VC	N	V	VA	L	LA(E'S	S GA	ME	- E	Y-	GA	M	Ξ												
2020 Ph	iladalah	io Eog	loo																																	
Date	Opp		P/S	Tot S	Solo A	leet	Sk	- Yds	QBP	TFL	Int.	Yds -	י חד	D F	F FR	- Yds S	SnT	Date	iladelphia Opp			Tot S	olo Ac	-+	Sk	- Yds	QBP	TFL	Int - '	Vdc -	ם חד	ו חפ	CC C	D _ V	ds Sp	т
Sept 13			D D	0	0	0	0.0	0.0	0	0	0	0	0) 0	0	Sept 11	@Det	W	D D	0		0	0.0	0.0	0	0	0	0	0	0	0	0	_	0
Sept 20		L	p	0	0	0	0.0	0.0	0	0	0	0	0		0 1		0	Sept 19	Min	W	D	0		0	0.0	0.0	0	0	0	0	0	0		0		1
Sept 27	Cin	T	p	0	0	0	0.0	0.0	0	0	0	0	0		0 (1	Sept 25	@Was	W	D	0		0	0.0	0.0	0	0	0	0	0	0	0	0		0
Oct 4	@SF	W	S	2	2	0	0.0	0.0	0	0	0	0	0	0	0 (0 (0	Oct 2	Jax	W	D	0		0	0.0	0.0	0	0	0	0	0	0	0	0		0
Oct 11	@Pit	L	р	3	2	1	0.0	0.0	0	0	0	0	0	0	0 (0 (0	Oct 9	@Ari	W	p	0		0	0.0	0.0	0	0	0	0	0	0	0	0	0	0
Oct 18	Bal	L	p	0	0	0	0.0	0.0	0	0	0	0	0	0	0 (0 (1	Oct 16	Dal	W	p	4	2	2	0.0	0.0	0	0	0	0	0	0	0	0	0	0
Oct 22	Dal	W	IA															Oct 30	Pit	W	p	0	0	0	0.0	0.0	0	0	0	0	0	0	0	0	0	0
Nov 1	Dal	W	p	0	0	0	0.0	0.0	0	0	0	0	0	0	0 (0	0	Nov 3	@Hou	W	p	3	2	1	0.0	0.0	0	0	0	0	0	0	0	0	0	0
Nov 15	@NYC	3 L	p	0	0	0	0.0	0.0	0	0	0	0	0	0	0 (0	1	Nov 14	Was	L	р	1	1	0	0.0	0.0	0	0	0	0	0	0	0	0	0	0
Nov 22	@Cle	L	p	0	0	0	0.0	0.0	0	0	0	0	0	-	0 (0	Nov 20	@Ind	W	p	0	0	0	0.0	0.0	0	0	0	0	0	0	0	0	0	0
Nov 30	Sea	L	p	0	0	0	0.0	0.0	0	0	0	0	0	-	0 (0	Nov 27	GB	W	p	0	0	0	0.0	0.0	0	0	0	0	0	1	0	0	0	2
Dec 6	@GB	L	p	1	1	0	0.0	0.0	0	0	0	0	0		0 (2	Dec 4	Ten	W	p	1		0	0.0	0.0	0	0	0	0	0	0	0	0		0
Dec 13	NO	W	p	0	0	0	0.0	0.0	0	0	0	0	0		0 (0	Dec 11	@NYG	W	p	5		0	0.0	0.0	0	0	0	0		0	0	0		0
Dec 20	@Ari	L	S	1	1	0	0.0	0.0	0	0	0	0	0	-	0 (0	Dec 18	@Chi	W	S	8	,	1	0.0	0.0	0	1	0	0	0	0	0	0	•	1
Dec 27	@Dal	L L	p	3	2	1	0.0	0.0	1	0	0	0	0	-	0 (0	Dec 24	@Dal	L	p	0		0	0.0	0.0	0	0	0	0	0	0	•	0	•	0
Jan 3	Was		S	6	5	1	0.0	0.0	0 1	0	0	0	0		0 (5	Jan 1	NO	L	p	0	-	0	0.0	0.0	0	0	0	0	0	1	0	0	-	0
Totals		4-11-1	15/3	16	13	3	0.0	0.0	1	0	U	0	0	0	0 1	l 0	9	Jan 8	NYG	W	p	0		0 4	0.0	0.0	0	0 1	0	0	0	0	0	0		2_ 6
2021 Ph	iladalah	ia Eag	loc															Totals		14-3	1//1	22	18	4	0.0	0.0	0	1	U	U	U	2	U	U	0	ь
Date	Opp		P/S	Tot S	Solo A	leet	Sk	- Yds	QBP	TFL	Int.	Yds -	י חד	ח ד	F FR	- Yds S	SnT	Playoffs Jan 21	NYG	W		0	0	0	0.0	0.0	0	0	0	0	0	1	0	0	0	3
Sept 12		W	p	2	0	2	0.0	0.0	0	0	0	0	0		0 (0	Jan 29	SF	W		0		0	0.0	0.0	0	0	0	0	0	0		0		3 1
Sept 19		L	S	3	3	0	0.0	0.0	0	0	0	0	0	-) 0	0	Feb 12	KC	W		0		0	0.0	0.0	0	0	0	0	0	0		0		0
Sept 27		Ĺ	S	1	0	1	0.0	0.0	0	0	0	0	0		0 (0	Totals	NO	3-0	3/0	0		0	0.0	0.0	0	0	0	0		1		0		4
Oct 3	KC	Ĺ	IR	·	•	·	0.0	0.0	·	·	·	·	·	•	•	, ,	ĭ	Totals		00	5/0	٠	٠	٠	0.0	0.0	٠	٠	۰	٠	٠	•	٠	•	•	7
Oct 10	@Car	W	IR																	مادماد																
																		2023 Ari	zona car	umais	•															
Oct 14	TB	L	IR															2023 Ari Date	zona Car Opp	W/L		Tot S	olo Ass	st	Sk	- Yds	QBP	TFL	Int-	Yds -	TD P	ו סי	FF F	R - Yo	ds Sp	Т
Oct 14 Oct 24	TB @LV	L L	IR IR																			Tot S		st 4	Sk	- Yds 0.0	QBP 0	TFL 0	Int - '	Yds -	TD P	2 D		R - Y o	_	T0
				0	0	0	0.0	0.0	0	0	0	0	0	0	0 () 0	0	Date	Орр	W/L	P/S		3										0		0	
Oct 24 Oct 31 Nov 7	@LV @Det LAC	L W L	IR	0	0	0	0.0	0.0	0	0	0	0	0	0	0 (0	0	Date Sept 10	Opp @Was	W/L L	P/S	7	3 5	4	0.0	0.0	0	0	0	0	0	2	0	0	0	0
Oct 24 Oct 31 Nov 7 Nov 14	@LV @Det LAC @Den	L W L W	IR p p	0	0	0	0.0	0.0	0	0	0	0	0	0	0 (0 0		Date Sept 10 Sept 17	Opp @Was NYG	W/L L L	P/S p S	7 8	3 5 4 4	4 3 3 4	0.0	0.0	0	0	0	0	0	2	0	0 0	0 0 0	0
Oct 24 Oct 31 Nov 7 Nov 14 Nov 21	@LV @Det LAC @Den NO	L W L W	IR p p p	0 0 0	0 0	0 0	0.0 0.0 0.0	0.0 0.0 0.0	0 0	0 0	0 0 0	0 0 0	0 0	0 0 0	0 (0 0 0 0	0 0 1	Date Sept 10 Sept 17 Sept 24 Oct 1 Oct 8	Opp @Was NYG Dal @SF Cin	W/L L W L L	P/S P S S S S	7 8 7 8 10	3 5 4 4 7	4 3 3 4 3	0.0 0.0 0.0 0.0 0.0	0.0 0.0 0.0 0.0 0.0	0 1 0 0	0 0 0 0	0 0 0 0	0 0 0	0 0 0	2 0 1	0 0 0	0 0 0	0 0 0 0 0	0 0 0 0
Oct 24 Oct 31 Nov 7 Nov 14 Nov 21 Nov 28	@LV @Det LAC @Den NO @NYC	L W L W W	IR p p p	0 0 0 0	0 0 0	0 0 0 0	0.0 0.0 0.0 0.0	0.0 0.0 0.0 0.0	0 0 0 0	0 0 0 0	0 0 0 0	0 0 0 0	0 0 0	0 0 0 0	0 (0 (0 (0 0 0 0 0 0	0 0 1 0	Date Sept 10 Sept 17 Sept 24 Oct 1 Oct 8 Oct 15	Opp @Was NYG Dal @SF Cin @LAR	W/L L W L L	P/S P S S S	7 8 7 8 10 3	3 5 4 4 7 3	4 3 3 4 3 0	0.0 0.0 0.0 0.0 0.0	0.0 0.0 0.0 0.0 0.0 0.0	0 1 0 0 0	0 0 0 0 1	0 0 0 0 1	0 0 0 0 2	0 0 0 0 0	2 0 1 0 1	0 0 0 0 0	0 0 0 0 0	0 0 0 0 0	0 0 0 0 0
Oct 24 Oct 31 Nov 7 Nov 14 Nov 21 Nov 28 Dec 5	@LV @Det LAC @Den NO @NYO @NYO	L W L W W	IR P P P P P	0 0 0 0	0 0 0 0	0 0 0 0	0.0 0.0 0.0 0.0 0.0	0.0 0.0 0.0 0.0 0.0	0 0 0 0	0 0 0 0	0 0 0 0	0 0 0 0	0 0 0 0 0	0 0 0 0	0 (0 0 (0 0 (0 0 (0	0 0 0 0 0 0 0 0 0	0 0 1 0 0	Sept 10 Sept 17 Sept 24 Oct 1 Oct 8 Oct 15 Oct 22	Opp @Was NYG Dal @SF Cin	W/L L W L L L	P/S P S S S S P	7 8 7 8 10 3 0	3 5 4 4 7 3 0	4 3 4 3 0 0	0.0 0.0 0.0 0.0 0.0 0.0 0.0	0.0 0.0 0.0 0.0 0.0 0.0	0 1 0 0 0 0	0 0 0 0 1 0	0 0 0 0 1 0	0 0 0 0 2 0	0 0 0 0 0 0	2 0 1 0 1 0 0	0 0 0 0 0 0	0 0 0 0 0 0	0 0 0 0 0 0	0 0 0 0 0 0
Oct 24 Oct 31 Nov 7 Nov 14 Nov 21 Nov 28 Dec 5 Dec 21	@LV @Det LAC @Den NO @NYO @NYJ Was	L W L W W E L	IR P P P P P P P P	0 0 0 0 0	0 0 0 0 0	0 0 0 0 0	0.0 0.0 0.0 0.0 0.0 0.0	0.0 0.0 0.0 0.0 0.0 0.0	0 0 0 0 0	0 0 0 0 0	0 0 0 0 0 0	0 0 0 0 0	0 0 0 0 0 0	0 0 0 0 0	0 (0 0 (0 0 (0 0 (0 0 (0	0 0 0 0 0 0 0 0 0 0 0	0 0 1 0 0	Date Sept 10 Sept 17 Sept 24 Oct 1 Oct 8 Oct 15	Opp @Was NYG Dal @SF Cin @LAR	W/L L W L L	P/S P S S S S S	7 8 7 8 10 3 0	3 5 4 4 7 3	4 3 4 3 0 0	0.0 0.0 0.0 0.0 0.0	0.0 0.0 0.0 0.0 0.0 0.0	0 1 0 0 0	0 0 0 0 1	0 0 0 0 1	0 0 0 0 2	0 0 0 0 0	2 0 1 0 1	0 0 0 0 0 0	0 0 0 0 0 0	0 0 0 0 0 0	0 0 0 0 0
Oct 24 Oct 31 Nov 7 Nov 14 Nov 21 Nov 28 Dec 5 Dec 21 Dec 26	@LV @Det LAC @Den NO @NYO @NYJ Was NYG	L W W W W W W	IR P P P P P P P	0 0 0 0 0	0 0 0 0 0	0 0 0 0 0	0.0 0.0 0.0 0.0 0.0 0.0 0.0	0.0 0.0 0.0 0.0 0.0 0.0	0 0 0 0 0 0	0 0 0 0 0 0 0	0 0 0 0 0	0 0 0 0 0	0 0 0 0 0	0 0 0 0 0 0	0 (0 0 (0 0 (0 0 (0 0 (0	0 0 0 0 0 0 0 0 0 0 0 0 0 0	0 0 1 0 0 0	Date Sept 10 Sept 17 Sept 24 Oct 1 Oct 8 Oct 15 Oct 22 Totals	@Was NYG Dal @SF Cin @LAR @Sea	W/L L W L L L L	P/S P S S S S P 7/5	7 8 7 8 10 3 0	3 5 4 4 7 3 0	4 3 4 3 0 0	0.0 0.0 0.0 0.0 0.0 0.0 0.0	0.0 0.0 0.0 0.0 0.0 0.0	0 1 0 0 0 0	0 0 0 0 1 0	0 0 0 0 1 0	0 0 0 0 2 0	0 0 0 0 0 0	2 0 1 0 1 0 0	0 0 0 0 0 0	0 0 0 0 0 0	0 0 0 0 0 0	0 0 0 0 0 0
Oct 24 Oct 31 Nov 7 Nov 14 Nov 21 Nov 28 Dec 5 Dec 21 Dec 26 Jan 2	@LV @Det LAC @Den NO @NYO @NYJ Was NYG @Was	L W L W W W W W	IR P P P P P P P P	0 0 0 0 0 0	0 0 0 0 0 0	0 0 0 0 0 0	0.0 0.0 0.0 0.0 0.0 0.0 0.0	0.0 0.0 0.0 0.0 0.0 0.0 0.0	0 0 0 0 0 0	0 0 0 0 0 0 0	0 0 0 0 0 0	0 0 0 0 0 0	0 0 0 0 0 0	0 0 0 0 0 0	0 (0 0 (0 0 (0 0 (0 0 (0 0 (0	0 0 0 0 0 0 0 0 0 0 0 0 0 0 0 0	0 0 1 0 0 0 0	Date Sept 10 Sept 17 Sept 24 Oct 1 Oct 8 Oct 15 Oct 22 Totals	@Was NYG Dal @SF Cin @LAR @Sea	W/L L U L L L Titans	P/S	7 8 7 8 10 3 0 43	3 5 4 4 7 3 0 26 1	4 3 3 4 3 0 0	0.0 0.0 0.0 0.0 0.0 0.0 0.0	0.0 0.0 0.0 0.0 0.0 0.0 0.0	0 1 0 0 0 0 0	0 0 0 0 1 0 0	0 0 0 0 1 0 0	0 0 0 0 2 0 0	0 0 0 0 0 0	2 0 1 0 1 0 0 4	0 0 0 0 0 0	0 0 0 0 0 0 0	0 0 0 0 0 0 0	0 0 0 0 0 0 0
Oct 24 Oct 31 Nov 7 Nov 14 Nov 21 Nov 28 Dec 5 Dec 21 Dec 26 Jan 2 Jan 8	@LV @Det LAC @Den NO @NYO @NYJ Was NYG	L W L W W W W W W	IR P P P P P P S	0 0 0 0 0 0 0	0 0 0 0 0 0 0	0 0 0 0 0 0	0.0 0.0 0.0 0.0 0.0 0.0 0.0 0.0 0.0	0.0 0.0 0.0 0.0 0.0 0.0 0.0 0.0	0 0 0 0 0 0	0 0 0 0 0 0	0 0 0 0 0	0 0 0 0 0 0 0	0 0 0 0 0 0 0	0 0 0 0 0 0 0 0	0 (0 0 (0 0 (0 0 (0 0 (0 0 (0	0 0 0 0 0 0 0 0 0 0 0 0 0 0 0 0 0 0 0	0 0 1 0 0 0 0	Sept 10 Sept 17 Sept 24 Oct 1 Oct 8 Oct 15 Oct 22 Totals 2023 Tei Date	Opp @Was NYG Dal @SF Cin @LAR @Sea	W/L L L L L 1-6 Titans	P/S P S S S S P 7/5	7 8 7 8 10 3 0 43	3 5 4 4 7 3 0 26 1	4 3 3 4 3 0 0 17	0.0 0.0 0.0 0.0 0.0 0.0 0.0 0.0	0.0 0.0 0.0 0.0 0.0 0.0 0.0 0.0	0 1 0 0 0 0 0	0 0 0 1 0 0 1	0 0 0 1 0 0 1	0 0 0 2 0 0 2	0 0 0 0 0 0 0	2 0 1 0 1 0 0 4	0 0 0 0 0 0 0	0 0 0 0 0 0 0	0 0 0 0 0 0 0	0 0 0 0 0 0 0 0 0
Oct 24 Oct 31 Nov 7 Nov 14 Nov 21 Nov 28 Dec 5 Dec 21 Dec 26 Jan 2 Jan 8 Totals	@LV @Det LAC @Den NO @NYJ Was NYG @Was Dal	L W L W W W W W W	IR P P P P P P P P	0 0 0 0 0 0	0 0 0 0 0 0	0 0 0 0 0 0	0.0 0.0 0.0 0.0 0.0 0.0 0.0	0.0 0.0 0.0 0.0 0.0 0.0 0.0	0 0 0 0 0 0	0 0 0 0 0 0 0	0 0 0 0 0 0	0 0 0 0 0 0	0 0 0 0 0 0	0 0 0 0 0 0 0 0	0 (0 0 (0 0 (0 0 (0 0 (0 0 (0	0 0 0 0 0 0 0 0 0 0 0 0 0 0 0 0 0 0 0	0 0 1 0 0 0 0	Sept 10 Sept 17 Sept 24 Oct 1 Oct 8 Oct 15 Oct 22 Totals 2023 Tet Date Oct 29	@Was NYG Dal @SF Cin @LAR @Sea	W/L L L L L 1-6 Titans W/L W	P/S	7 8 7 8 10 3 0 43 Tot S	3 5 4 4 7 3 0 26 1	4 3 3 4 3 0 0 0 7	0.0 0.0 0.0 0.0 0.0 0.0 0.0 0.0	0.0 0.0 0.0 0.0 0.0 0.0 0.0 0.0 0.0	0 1 0 0 0 0 0 1	0 0 0 1 0 0 1 TFL	0 0 0 1 0 0 1	0 0 0 2 0 0 2 2	0 0 0 0 0 0 0	2 0 1 0 1 0 0 4	0 0 0 0 0 0 0	0 0 0 0 0 0 0	0 0 0 0 0 0 0 0	0 0 0 0 0 0 0 0 0 0
Oct 24 Oct 31 Nov 7 Nov 14 Nov 21 Nov 28 Dec 5 Dec 21 Dec 26 Jan 2 Jan 8 Totals Playoffs	@LV @Det LAC @Den NO @NYO Was NYG @Was Dal	L W W W W W W W U 9-8	IR	0 0 0 0 0 0 0 0 0 8	0 0 0 0 0 0 0 0 8	0 0 0 0 0 0 0 0	0.0 0.0 0.0 0.0 0.0 0.0 0.0 0.0 0.0	0.0 0.0 0.0 0.0 0.0 0.0 0.0 0.0 0.0	0 0 0 0 0 0 0 0	0 0 0 0 0 0 0	0 0 0 0 0 0	0 0 0 0 0 0 0	0 0 0 0 0 0 0	0 0 0 0 0 0 0 0	0 (0 0 (0 0 (0 0 (0 0 (0 0 (0	0 0 0 0 0 0 0 0 0 0 0 0 0 0 0 0 0 0 0 0	0 0 1 0 0 0 0 0 0	Sept 10 Sept 17 Sept 24 Oct 1 Oct 8 Oct 15 Oct 22 Totals 2023 Ter Date Oct 29 Nov 2	@Was NYG Dal @SF Cin @LAR @Sea	W/L L L L L 1-6 Titans W/L W	P/S P S S S S P 7/5 P/S	7 8 7 8 10 3 0 43 Tot S	3 5 4 4 7 3 0 26 1	4 3 3 4 3 0 0 0 17	0.0 0.0 0.0 0.0 0.0 0.0 0.0 0.0 0.0 0.0	0.0 0.0 0.0 0.0 0.0 0.0 0.0 0.0 - Yds 0.0	0 1 0 0 0 0 0 1	0 0 0 1 0 0 1 TFL	0 0 0 0 1 0 0 1	0 0 0 0 2 0 0 2 2 2 2	0 0 0 0 0 0 0 0	2 0 1 0 1 0 0 4	0 0 0 0 0 0 0	0 0 0 0 0 0 0	0 0 0 0 0 0 0 0	0 0 0 0 0 0 0 0 0 0 0
Oct 24 Oct 31 Nov 7 Nov 14 Nov 21 Nov 28 Dec 5 Dec 21 Dec 26 Jan 2 Jan 8 Totals Playoffs Jan 16	@LV @Det LAC @Den NO @NYJ Was NYG @Was Dal	L W W W W W W U 9-8	IR	0 0 0 0 0 0 0 0 0 8 14	0 0 0 0 0 0 0	0 0 0 0 0 0 0 0 0 0	0.0 0.0 0.0 0.0 0.0 0.0 0.0 0.0 0.0	0.0 0.0 0.0 0.0 0.0 0.0 0.0 0.0 0.0	0 0 0 0 0 0	0 0 0 0 0 0	0 0 0 0 0 0 0	0 0 0 0 0 0 0 0	0 0 0 0 0 0 0	0 0 0 0 0 0 0 0 0	0 (0 0 (0 0 (0 0 (0 0 (0 0 (0	0 0 0 0 0 0 0 0 0 0 0 0 0 0 0 0 0 0 0	0 0 1 0 0 0 0	Sept 10 Sept 17 Sept 24 Oct 1 Oct 8 Oct 22 Totals 2023 Tel Date Oct 29 Nov 2 Nov 12	@Was NYG Dal @SF Cin @LAR @Sea nnessee Opp Atl @ Pit @ TB	\(\begin{align*} \be	P/S	7 8 7 8 10 3 0 43 Tot S 0	3 5 4 4 7 3 0 26 1	4 3 3 4 3 0 0 0 17	0.0 0.0 0.0 0.0 0.0 0.0 0.0 0.0 Sk 0.0 0.0	0.0 0.0 0.0 0.0 0.0 0.0 0.0 - Yds 0.0 0.0	0 1 0 0 0 0 0 1	0 0 0 1 0 0 1 TFL 0 0	0 0 0 0 1 0 0 1 1	0 0 0 0 2 0 0 2 2 7 2 7	0 0 0 0 0 0 0 0	2 0 1 0 1 0 0 4	0 0 0 0 0 0 0 0	0 0 0 0 0 0 0 0 0	0 0 0 0 0 0 0 0 0	0 0 0 0 0 0 0 0 0 0 0
Oct 24 Oct 31 Nov 7 Nov 14 Nov 21 Nov 28 Dec 5 Dec 21 Dec 26 Jan 2 Jan 8 Totals Playoffs	@LV @Det LAC @Den NO @NYO Was NYG @Was Dal	L W W W W W W W U 9-8	IR	0 0 0 0 0 0 0 0 0 8	0 0 0 0 0 0 0 0 8 11	0 0 0 0 0 0 0 0	0.0 0.0 0.0 0.0 0.0 0.0 0.0 0.0 0.0	0.0 0.0 0.0 0.0 0.0 0.0 0.0 0.0 0.0	0 0 0 0 0 0 0 0 0	0 0 0 0 0 0 0 0	0 0 0 0 0 0 0 0	0 0 0 0 0 0 0	0 0 0 0 0 0 0 0 0 0	0 0 0 0 0 0 0 0 0	0 (0 (0 (0 (0 (0 (0 (0 (0 (0 (0 (0 (0 (0	0 0 0 0 0 0 0 0 0 0 0 0 0 0 0 0 0 0 0	0 0 1 0 0 0 0 0 0 0	Sept 10 Sept 17 Sept 24 Oct 1 Oct 8 Oct 25 Totals 2023 Tel Date Oct 29 Nov 2 Nov 12 Nov 19	@Was NYG Dal @SF Cin @LAR @Sea nnessee Opp Atl @ Pit @ TB @ Jax	\(\begin{align*} \be	P/S P S S S S P 7/5 P/S P S	7 8 7 8 10 3 0 43 Tot S 0 0	3 5 4 4 7 3 0 26 1	4 3 3 4 3 0 0 0 17	0.0 0.0 0.0 0.0 0.0 0.0 0.0 0.0 0.0 0.0 0.0 0.0	0.0 0.0 0.0 0.0 0.0 0.0 0.0 - Yds 0.0 0.0 0.0	0 1 0 0 0 0 0 1 1 QBP 0 0	0 0 0 1 0 0 1 TFL	0 0 0 0 1 0 0 1	0 0 0 0 2 0 0 2 2 2 2	0 0 0 0 0 0 0 0	2 0 1 0 1 0 0 4	0 0 0 0 0 0 0 0	0 0 0 0 0 0 0	0 0 0 0 0 0 0 0 0 0	0 0 0 0 0 0 0 0 0 0 0
Oct 24 Oct 31 Nov 7 Nov 14 Nov 21 Nov 28 Dec 5 Dec 21 Dec 26 Jan 2 Jan 8 Totals Playoffs Jan 16	@LV @Det LAC @Den NO @NYO Was NYG @Was Dal	L W W W W W W U 9-8	IR	0 0 0 0 0 0 0 0 0 8 14	0 0 0 0 0 0 0 0 8 11	0 0 0 0 0 0 0 0 0 0	0.0 0.0 0.0 0.0 0.0 0.0 0.0 0.0 0.0	0.0 0.0 0.0 0.0 0.0 0.0 0.0 0.0 0.0	0 0 0 0 0 0 0 0 0	0 0 0 0 0 0 0 0	0 0 0 0 0 0 0 0	0 0 0 0 0 0 0 0	0 0 0 0 0 0 0 0 0 0	0 0 0 0 0 0 0 0 0	0 (0 (0 (0 (0 (0 (0 (0 (0 (0 (0 (0 (0 (0	0 0 0 0 0 0 0 0 0 0 0 0 0 0 0 0 0 0 0	0 0 1 0 0 0 0 0 0 0	Sept 10 Sept 17 Sept 24 Oct 1 Oct 8 Oct 22 Totals 2023 Tel Date Oct 29 Nov 2 Nov 12	@Was NYG Dal @SF Cin @LAR @Sea nnessee Opp Atl @ Pit @ TB	\(\begin{align*} \be	P/S	7 8 7 8 10 3 0 43 Tot S 0	3 5 4 4 7 3 0 26 1 26 1 0 0 0 6 7	4 3 3 4 3 0 0 0 17	0.0 0.0 0.0 0.0 0.0 0.0 0.0 0.0 Sk 0.0 0.0	0.0 0.0 0.0 0.0 0.0 0.0 0.0 - Yds 0.0 0.0	0 1 0 0 0 0 0 1	0 0 0 1 0 0 1 TFL 0 0	0 0 0 0 1 0 0 1 1	0 0 0 2 0 0 2 2 2 Yds -	0 0 0 0 0 0 0 0	2 0 1 0 1 0 0 4	0 0 0 0 0 0 0 0	0 0 0 0 0 0 0 0 0 0	0 0 0 0 0 0 0 0 0 0 0 0 0 0 0 0 0 0 0	0 0 0 0 0 0 0 0 0 0 0 0
Oct 24 Oct 31 Nov 7 Nov 14 Nov 21 Nov 28 Dec 5 Dec 21 Dec 26 Jan 2 Jan 8 Totals Playoffs Jan 16	@LV @Det LAC @Den NO @NYO Was NYG @Was Dal	L W W W W W W U 9-8	IR	0 0 0 0 0 0 0 0 0 8 14	0 0 0 0 0 0 0 0 8 11	0 0 0 0 0 0 0 0 0 0	0.0 0.0 0.0 0.0 0.0 0.0 0.0 0.0 0.0	0.0 0.0 0.0 0.0 0.0 0.0 0.0 0.0 0.0	0 0 0 0 0 0 0 0 0	0 0 0 0 0 0 0 0	0 0 0 0 0 0 0 0	0 0 0 0 0 0 0 0	0 0 0 0 0 0 0 0 0 0	0 0 0 0 0 0 0 0 0	0 (0 (0 (0 (0 (0 (0 (0 (0 (0 (0 (0 (0 (0	0 0 0 0 0 0 0 0 0 0 0 0 0 0 0 0 0 0 0	0 0 1 0 0 0 0 0 0 0	Sept 10 Sept 17 Sept 24 Oct 1 Oct 8 Oct 22 Totals 2023 Tet Date Oct 29 Nov 2 Nov 12 Nov 19 Nov 26 Dec 3	Opp @Was NYG Dal @SF Cin @LAR @Sea nnessee Opp Atl @ Pit @ TB @ Jax Car	\(\begin{align*} \be	P/S	7 8 7 8 10 3 0 43 Tot S	3 5 4 4 7 7 3 0 26 1 1 26 1 0 0 0 6 7 1	4 3 3 4 3 0 0 0 17	0.0 0.0 0.0 0.0 0.0 0.0 0.0 0.0 0.0 0.0	0.0 0.0 0.0 0.0 0.0 0.0 0.0 - Yds 0.0 0.0 0.0	0 1 0 0 0 0 0 1 1 QBP 0 0 0	0 0 0 1 0 0 1 1 TFL 0 0 0	0 0 0 1 0 0 1 1 Int-'	0 0 0 0 2 0 0 2 2 0 0 0 2 2 0 0 0 0	0 0 0 0 0 0 0 0 0	2 0 1 0 1 0 0 4	0 0 0 0 0 0 0 0	0 0 0 0 0 0 0 0 0 0	0 0 0 0 0 0 0 0 0 0 0 0 0 0 0 0 0 0 0	0 0 0 0 0 0 0 0 0 0 0 0
Oct 24 Oct 31 Nov 7 Nov 14 Nov 21 Nov 28 Dec 5 Dec 21 Dec 26 Jan 2 Jan 8 Totals Playoffs Jan 16	@LV @Det LAC @Den NO @NYO Was NYG @Was Dal	L W W W W W W U 9-8	IR	0 0 0 0 0 0 0 0 0 8 14	0 0 0 0 0 0 0 0 8 11	0 0 0 0 0 0 0 0 0 0	0.0 0.0 0.0 0.0 0.0 0.0 0.0 0.0 0.0	0.0 0.0 0.0 0.0 0.0 0.0 0.0 0.0 0.0	0 0 0 0 0 0 0 0 0	0 0 0 0 0 0 0 0	0 0 0 0 0 0 0 0	0 0 0 0 0 0 0 0	0 0 0 0 0 0 0 0 0 0	0 0 0 0 0 0 0 0 0	0 (0 (0 (0 (0 (0 (0 (0 (0 (0 (0 (0 (0 (0	0 0 0 0 0 0 0 0 0 0 0 0 0 0 0 0 0 0 0	0 0 1 0 0 0 0 0 0 0	Sept 10 Sept 17 Sept 24 Oct 1 Oct 8 Oct 22 Totals 2023 Tel Date Oct 29 Nov 2 Nov 12 Nov 19 Nov 26 Dec 3 Dec 11	@Was NYG Dal @SF Cin @LAR @Sea nnessee Opp Atl @ Pit @ TB @ Jax Car Ind	\(\begin{align*} \be	P/S S S S S P 7/5 P P P S S S S S S S S S S S S S S S S	7 8 7 8 10 3 0 43 Tot S 0 0 0 6 8 2	3 5 4 4 7 7 3 0 0 26 1 1 1 1 1 1 1 1 1 1 1 1 1 1 1 1 1 1	4 3 3 4 3 0 0 0 17	0.0 0.0 0.0 0.0 0.0 0.0 0.0 0.0 0.0 0.0	0.0 0.0 0.0 0.0 0.0 0.0 0.0 0.0 0.0 0.0	0 1 0 0 0 0 0 1 1 QBP 0 0 0 0	0 0 0 1 0 0 1 1 TFL 0 0 0 0 0	0 0 0 1 0 0 1 1 Int-'	0 0 0 2 0 0 2 2 7ds -	0 0 0 0 0 0 0 0 0	2 0 1 0 1 0 0 4 4 7 0 0 0 0 0 0 0 0 0 0 0 0 0 0 0	0 0 0 0 0 0 0 0 0	0 0 0 0 0 0 0 0 0 0 0 0 0 0	0 0 0 0 0 0 0 0 0 0 0 0 0 0 0 0 0 0 0	0 0 0 0 0 0 0 0 0 0 0 0 0 0 0 0
Oct 24 Oct 31 Nov 7 Nov 14 Nov 21 Nov 28 Dec 5 Dec 21 Dec 26 Jan 2 Jan 8 Totals Playoffs Jan 16	@LV @Det LAC @Den NO @NYO Was NYG @Was Dal	L W W W W W W U 9-8	IR	0 0 0 0 0 0 0 0 0 8 14	0 0 0 0 0 0 0 0 8 11	0 0 0 0 0 0 0 0 0 0	0.0 0.0 0.0 0.0 0.0 0.0 0.0 0.0 0.0	0.0 0.0 0.0 0.0 0.0 0.0 0.0 0.0 0.0	0 0 0 0 0 0 0 0 0	0 0 0 0 0 0 0 0	0 0 0 0 0 0 0 0	0 0 0 0 0 0 0 0	0 0 0 0 0 0 0 0 0 0	0 0 0 0 0 0 0 0 0	0 (0 (0 (0 (0 (0 (0 (0 (0 (0 (0 (0 (0 (0	0 0 0 0 0 0 0 0 0 0 0 0 0 0 0 0 0 0 0	0 0 1 0 0 0 0 0 0 0	Sept 10 Sept 17 Sept 24 Oct 1 Oct 8 Oct 22 Totals 2023 Tet Date Oct 29 Nov 2 Nov 12 Nov 19 Nov 26 Dec 3	Opp @Was NYG Dal @SF Cin @LAR @Sea nnessee Opp Atl @ Pit @ TB @ Jax Car Ind @ Mia	\(\begin{align*} \be	P/S P S S S S P 7/5 P P P P S S S S S S S S S S S S S S S	7 8 7 8 10 3 0 43	3 5 4 4 7 7 3 0 0 26 1 1 1 1 1 1 1 1 1 1 1 1 1 1 1 1 1 1	4 3 3 4 3 0 0 0 17	0.0 0.0 0.0 0.0 0.0 0.0 0.0 0.0 0.0 0.0	0.0 0.0 0.0 0.0 0.0 0.0 0.0 0.0 0.0 0.0	0 1 0 0 0 0 1 1 QBP 0 0 0 0	0 0 0 1 0 0 1 1 TFL 0 0 0 0 0 0 0 0 0 0 0 0 0 0 0 0 0 0 0	0 0 0 1 0 0 1 1 Int-'	0 0 0 2 0 0 2 2 7 2 7 0 0 0 0 0 0 0 0 0	0 0 0 0 0 0 0 0 0 0	2 0 1 0 1 0 0 4	0 0 0 0 0 0 0 0 0	0 0 0 0 0 0 0 0 0 0 0 0 0 0 0 0 0 0 0	0 0 0 0 0 0 0 0 0 0 0 0 0 0 0 0 0 0 0	0 0 0 0 0 0 0 0 0 0 0 0 0 0 0 0 0 0 0
Oct 24 Oct 31 Nov 7 Nov 14 Nov 21 Nov 28 Dec 5 Dec 21 Dec 26 Jan 2 Jan 8 Totals Playoffs Jan 16	@LV @Det LAC @Den NO @NYO Was NYG @Was Dal	L W W W W W W U 9-8	IR	0 0 0 0 0 0 0 0 0 8 14	0 0 0 0 0 0 0 0 8 11	0 0 0 0 0 0 0 0 0 0	0.0 0.0 0.0 0.0 0.0 0.0 0.0 0.0 0.0	0.0 0.0 0.0 0.0 0.0 0.0 0.0 0.0 0.0	0 0 0 0 0 0 0 0 0	0 0 0 0 0 0 0 0	0 0 0 0 0 0 0 0	0 0 0 0 0 0 0 0	0 0 0 0 0 0 0 0 0 0	0 0 0 0 0 0 0 0 0	0 (0 (0 (0 (0 (0 (0 (0 (0 (0 (0 (0 (0 (0	0 0 0 0 0 0 0 0 0 0 0 0 0 0 0 0 0 0 0	0 0 1 0 0 0 0 0 0 0	Sept 10 Sept 17 Sept 24 Oct 1 Oct 8 Oct 15 Oct 22 Totals 2023 Tet Date Oct 29 Nov 2 Nov 12 Nov 19 Nov 26 Dec 3 Dec 11 Dec 17	@Was NYG Dal @SF Cin @LAR @Sea nnessee Opp Atl @ Pit @ Tib @ Jax Car Ind @ Mia Hou	\(\begin{align*} \begin{align*} \ \ \ \ \ \ \ \ \ \ \ \ \ \ \ \ \ \ \	P/S S S S S P/S P/S S S S S S S S S S S	7 8 7 8 10 3 0 43	3 5 4 4 7 7 3 0 0 26 1 1 1 1 1 1 1 1 1 1 1 1 1 1 1 1 1 1	4 3 3 4 3 0 0 0 17	0.0 0.0 0.0 0.0 0.0 0.0 0.0 0.0 0.0 0.0	0.0 0.0 0.0 0.0 0.0 0.0 0.0 0.0 0.0 0.0	0 1 0 0 0 0 0 1	0 0 0 1 0 0 1 1 TFL 0 0 0 0 0 0 0 0 0 0 0 0 0 0 0 0 0 0 0	0 0 0 1 0 0 1 1 Int-'	0 0 0 2 0 0 2 2 7 2 7 0 0 0 0 0 0 0 0 0	0 0 0 0 0 0 0 0 0	2 0 1 0 1 0 0 4	0 0 0 0 0 0 0 0 0	0 0 0 0 0 0 0 0 0 0 0 0 0 0 0 0 0 0 0	0 0 0 0 0 0 0 0 0 0 0 0 0 0 0 0 0 0 0	0 0 0 0 0 0 0 0 0 0 0 0 0 0 0 0 0 0 0
Oct 24 Oct 31 Nov 7 Nov 14 Nov 21 Nov 28 Dec 5 Dec 21 Dec 26 Jan 2 Jan 8 Totals Playoffs Jan 16	@LV @Det LAC @Den NO @NYO Was NYG @Was Dal	L W W W W W W U 9-8	IR	0 0 0 0 0 0 0 0 0 8 14	0 0 0 0 0 0 0 0 8 11	0 0 0 0 0 0 0 0 0 0	0.0 0.0 0.0 0.0 0.0 0.0 0.0 0.0 0.0	0.0 0.0 0.0 0.0 0.0 0.0 0.0 0.0 0.0	0 0 0 0 0 0 0 0 0	0 0 0 0 0 0 0 0	0 0 0 0 0 0 0 0	0 0 0 0 0 0 0 0	0 0 0 0 0 0 0 0 0 0	0 0 0 0 0 0 0 0 0	0 (0 (0 (0 (0 (0 (0 (0 (0 (0 (0 (0 (0 (0	0 0 0 0 0 0 0 0 0 0 0 0 0 0 0 0 0 0 0	0 0 1 0 0 0 0 0 0 0	Date Sept 10 Sept 17 Sept 24 Oct 1 Oct 8 Oct 15 Oct 22 Totals 2023 Tet Date Oct 29 Nov 2 Nov 12 Nov 19 Nov 2 Dec 21 Dec 11 Dec 17 Dec 24	Opp @Was NYG Dal @SF Cin @LAR @Sea nnessee Opp Atl @ Pit @ TB @ Jax Car Ind @ Mia Hou Sea	\(\begin{align*} \begin{align*} \ \ \ \ \ \ \ \ \ \ \ \ \ \ \ \ \ \ \	P/S S S S S P/S P/S S S S S S S S S S S	7 8 7 8 10 3 0 43	3 5 4 4 7 7 3 0 0 26 1 1 1 1 1 1 1 1 1 1 1 1 1 1 1 1 1 1	4 3 3 4 3 0 0 0 17	0.0 0.0 0.0 0.0 0.0 0.0 0.0 0.0 0.0 0.0	0.0 0.0 0.0 0.0 0.0 0.0 0.0 0.0 0.0 0.0	0 1 0 0 0 0 0 1	0 0 0 1 0 0 1 1 TFL 0 0 0 0 0 0 0 0 0 0 0 0 0 0 0 0 0 0 0	0 0 0 1 0 0 1 1 Int-'	0 0 0 2 0 0 2 2 7 2 7 0 0 0 0 0 0 0 0 0	0 0 0 0 0 0 0 0 0	2 0 1 0 1 0 0 4	0 0 0 0 0 0 0 0 0	0 0 0 0 0 0 0 0 0 0 0 0 0 0 0 0 0 0 0	0 0 0 0 0 0 0 0 0 0 0 0 0 0 0 0 0 0 0	0 0 0 0 0 0 0 0 0 0 0 0 0 0 0 0 0 0 0
Oct 24 Oct 31 Nov 7 Nov 14 Nov 21 Nov 28 Dec 5 Dec 21 Dec 26 Jan 2 Jan 8 Totals Playoffs Jan 16	@LV @Det LAC @Den NO @NYO Was NYG @Was Dal	L W W W W W W U 9-8	IR	0 0 0 0 0 0 0 0 0 8 14	0 0 0 0 0 0 0 0 8 11	0 0 0 0 0 0 0 0 0 0	0.0 0.0 0.0 0.0 0.0 0.0 0.0 0.0 0.0	0.0 0.0 0.0 0.0 0.0 0.0 0.0 0.0 0.0	0 0 0 0 0 0 0 0 0	0 0 0 0 0 0 0 0	0 0 0 0 0 0 0 0	0 0 0 0 0 0 0 0	0 0 0 0 0 0 0 0 0 0	0 0 0 0 0 0 0 0 0	0 (0 (0 (0 (0 (0 (0 (0 (0 (0 (0 (0 (0 (0	0 0 0 0 0 0 0 0 0 0 0 0 0 0 0 0 0 0 0	0 0 1 0 0 0 0 0 0 0	Sept 10 Sept 17 Sept 24 Oct 15 Oct 22 Totals 2023 Ter Date Ovy 2 Nov 12 Nov 19 Nov 26 Dec 3 Dec 11 Dec 17 Dec 24 Dec 31	Opp @Was NYG Dal @SF Cin @LAR @Sea Opp Atl @ Pit @ TB @ Jax Car Ind @ Mia Pour Mou Sea @Hou	\(\begin{align*} \begin{align*} \ \ \ \ \ \ \ \ \ \ \ \ \ \ \ \ \ \ \	P/S S S S S P/S P/S S S S S S S S S S S	7 8 7 8 10 3 0 43 Tot S 0 0 0 6 8 2 7 4	3 5 4 4 7 3 0 26 1 0 0 0 0 0 0 6 7 1 1 6 4	4 3 3 4 3 0 0 0 17	0.0 0.0 0.0 0.0 0.0 0.0 0.0 0.0 0.0 0.0	0.0 0.0 0.0 0.0 0.0 0.0 0.0 0.0 0.0 0.0	0 1 0 0 0 0 0 1	0 0 0 1 0 0 1 1 TFL 0 0 0 0 0 0 0 0 0 0 0 0 0 0 0 0 0 0 0	0 0 0 1 0 0 1 1 Int-'	0 0 0 2 0 0 2 2 7 2 7 0 0 0 0 0 0 0 0 0	0 0 0 0 0 0 0 0 0 0 0 0 0 0 0 0 0 0 0	2 0 1 0 1 0 0 4	0 0 0 0 0 0 0 0 0 0 0 0 0 0 0 0 0 0 0	0 0 0 0 0 0 0 0 0 0 0 0 0 0 0 0 0 0 0	0 0 0 0 0 0 0 0 0 0 0 0 0 0 0 0 0 0 0	0 0 0 0 0 0 0 0 0 0 0 0 0 0 0 0 0 0 0
Oct 24 Oct 31 Nov 7 Nov 14 Nov 21 Nov 28 Dec 5 Dec 21 Dec 26 Jan 2 Jan 8 Totals Playoffs Jan 16	@LV @Det LAC @Den NO @NYO Was NYG @Was Dal	L W W W W W W U 9-8	IR	0 0 0 0 0 0 0 0 0 8 14	0 0 0 0 0 0 0 0 8 11	0 0 0 0 0 0 0 0 0 0	0.0 0.0 0.0 0.0 0.0 0.0 0.0 0.0 0.0	0.0 0.0 0.0 0.0 0.0 0.0 0.0 0.0 0.0	0 0 0 0 0 0 0 0 0	0 0 0 0 0 0 0 0	0 0 0 0 0 0 0 0	0 0 0 0 0 0 0 0	0 0 0 0 0 0 0 0 0 0	0 0 0 0 0 0 0 0 0	0 (0 (0 (0 (0 (0 (0 (0 (0 (0 (0 (0 (0 (0	0 0 0 0 0 0 0 0 0 0 0 0 0 0 0 0 0 0 0	0 0 1 0 0 0 0 0 0 0	Sept 10 Sept 17 Sept 24 Oct 15 Oct 22 Totals 2023 Tel Date Oct 29 Nov 2 Nov 19 Nov 26 Dec 3 Dec 11 Dec 17 Dec 24 Dec 31 Jan 6/7	Opp @Was NYG Dal @SF Cin @LAR @Sea Opp Atl @ Pit @ TB @ Jax Car Ind @ Mia Pour Mou Sea @Hou	W/L L L L L L L L L L	P/S S S S P P/S P P S S S S S S S S S S	7 8 7 8 10 3 0 43 Tot S 0 0 0 6 8 2 7 4	3 5 4 4 7 3 0 26 1 0 0 0 0 0 0 6 7 1 1 6 4	4 3 3 4 3 0 0 0 7 7 8 8 8 9 0 0 0 0 0 0 0 0 0 0 0 0 0 0 0 0	0.0 0.0 0.0 0.0 0.0 0.0 0.0 0.0	0.0 0.0 0.0 0.0 0.0 0.0 0.0 0.0 0.0 0.0	0 1 0 0 0 0 0 0 1 1 QBP 0 0 0 0 0 0 0 0 0 0 0 0 0 0 0 0 0 0 0	0 0 0 0 1 1 0 0 0 0 0 0 0 0 0 0 0	0 0 0 0 1 1 0 0 0 0 0 0 0 0 0 0 0 0 0 0	0 0 0 0 2 0 0 2 2 7 0 0 0 0 0 0 0 0 0 0	0 0 0 0 0 0 0 0 0 0 0 0 0 0 0 0 0 0 0	2 0 1 0 1 0 0 4 2 0 0 0 0 0 0 0 0 0 0 0 0 0 0 0 0	0 0 0 0 0 0 0 0 0 0 0 0 0 0 0 0 0 0 0	0 0 0 0 0 0 0 0 0 0 0 0 0 0 0 0 0 0 0	0 0 0 0 0 0 0 0 0 0 0 0 0 0 0 0 0 0 0	0 0 0 0 0 0 0 0 0 0 0 0 0 0 0 0 0 0 0
Oct 24 Oct 31 Nov 7 Nov 14 Nov 21 Nov 28 Dec 5 Dec 21 Dec 26 Jan 2 Jan 8 Totals Playoffs Jan 16	@LV @Det LAC @Den NO @NYO Was NYG @Was Dal	L W W W W W W U 9-8	IR	0 0 0 0 0 0 0 0 0 8 14	0 0 0 0 0 0 0 0 8 11	0 0 0 0 0 0 0 0 0 0	0.0 0.0 0.0 0.0 0.0 0.0 0.0 0.0 0.0	0.0 0.0 0.0 0.0 0.0 0.0 0.0 0.0 0.0	0 0 0 0 0 0 0 0 0	0 0 0 0 0 0 0 0	0 0 0 0 0 0 0 0	0 0 0 0 0 0 0 0	0 0 0 0 0 0 0 0 0 0	0 0 0 0 0 0 0 0 0	0 (0 (0 (0 (0 (0 (0 (0 (0 (0 (0 (0 (0 (0	0 0 0 0 0 0 0 0 0 0 0 0 0 0 0 0 0 0 0	0 0 1 0 0 0 0 0 0 0	Sept 10 Sept 17 Sept 24 Oct 15 Oct 22 Totals 2023 Tel Date Oct 29 Nov 2 Nov 19 Nov 26 Dec 3 Dec 11 Dec 17 Dec 24 Dec 31 Jan 6/7	Opp @Was NYG Dal @SF Cin @LAR @Sea Opp Atl @ Pit @ TB @ Jax Car Ind @ Mia Pour Mou Sea @Hou	W/L L L L L L L L L L	P/S S S S P P/S P P S S S S S S S S S S	7 8 7 8 10 3 0 43 Tot S 0 0 0 6 8 2 7 4	3 5 4 4 7 3 0 26 1 0 0 0 0 0 0 6 7 1 1 6 4	4 3 3 4 3 0 0 0 7 7 8 8 8 9 0 0 0 0 0 0 0 0 0 0 0 0 0 0 0 0	0.0 0.0 0.0 0.0 0.0 0.0 0.0 0.0	0.0 0.0 0.0 0.0 0.0 0.0 0.0 0.0 0.0 0.0	0 1 0 0 0 0 0 0 1 1 QBP 0 0 0 0 0 0 0 0 0 0 0 0 0 0 0 0 0 0 0	0 0 0 0 1 1 0 0 0 0 0 0 0 0 0 0 0	0 0 0 0 1 1 0 0 0 0 0 0 0 0 0 0 0 0 0 0	0 0 0 0 2 0 0 2 2 7 0 0 0 0 0 0 0 0 0 0	0 0 0 0 0 0 0 0 0 0 0 0 0 0 0 0 0 0 0	2 0 1 0 1 0 0 4 2 0 0 0 0 0 0 0 0 0 0 0 0 0 0 0 0	0 0 0 0 0 0 0 0 0 0 0 0 0 0 0 0 0 0 0	0 0 0 0 0 0 0 0 0 0 0 0 0 0 0 0 0 0 0	0 0 0 0 0 0 0 0 0 0 0 0 0 0 0 0 0 0 0	0 0 0 0 0 0 0 0 0 0 0 0 0 0 0 0 0 0 0
Oct 24 Oct 31 Nov 7 Nov 14 Nov 21 Nov 28 Dec 5 Dec 21 Dec 26 Jan 2 Jan 8 Totals Playoffs Jan 16	@LV @Det LAC @Den NO @NYO Was NYG @Was Dal	L W W W W W W U 9-8	IR	0 0 0 0 0 0 0 0 0 8 14	0 0 0 0 0 0 0 0 8 11	0 0 0 0 0 0 0 0 0 0	0.0 0.0 0.0 0.0 0.0 0.0 0.0 0.0 0.0	0.0 0.0 0.0 0.0 0.0 0.0 0.0 0.0 0.0	0 0 0 0 0 0 0 0 0	0 0 0 0 0 0 0 0	0 0 0 0 0 0 0 0	0 0 0 0 0 0 0 0	0 0 0 0 0 0 0 0 0 0	0 0 0 0 0 0 0 0 0	0 (0 (0 (0 (0 (0 (0 (0 (0 (0 (0 (0 (0 (0	0 0 0 0 0 0 0 0 0 0 0 0 0 0 0 0 0 0 0	0 0 1 0 0 0 0 0 0 0	Sept 10 Sept 17 Sept 24 Oct 15 Oct 22 Totals 2023 Tel Date Oct 29 Nov 2 Nov 19 Nov 26 Dec 3 Dec 11 Dec 17 Dec 24 Dec 31 Jan 6/7	Opp @Was NYG Dal @SF Cin @LAR @Sea Opp Atl @ Pit @ TB @ Jax Car Ind @ Mia Pour Mou Sea @Hou	W/L L L L L L L L L L	P/S S S S P P/S P P S S S S S S S S S S	7 8 7 8 10 3 0 43 Tot S 0 0 0 6 8 2 7 4	3 5 4 4 7 3 0 26 1 0 0 0 0 0 0 6 7 1 1 6 4	4 3 3 4 3 0 0 0 7 7 8 8 8 9 0 0 0 0 0 0 0 0 0 0 0 0 0 0 0 0	0.0 0.0 0.0 0.0 0.0 0.0 0.0 0.0	0.0 0.0 0.0 0.0 0.0 0.0 0.0 0.0 0.0 0.0	0 1 0 0 0 0 0 0 1 1 QBP 0 0 0 0 0 0 0 0 0 0 0 0 0 0 0 0 0 0 0	0 0 0 0 1 1 0 0 0 0 0 0 0 0 0 0 0	0 0 0 0 1 1 0 0 0 0 0 0 0 0 0 0 0 0 0 0	0 0 0 0 2 0 0 2 2 7 0 0 0 0 0 0 0 0 0 0	0 0 0 0 0 0 0 0 0 0 0 0 0 0 0 0 0 0 0	2 0 1 0 1 0 0 4 2 0 0 0 0 0 0 0 0 0 0 0 0 0 0 0 0	0 0 0 0 0 0 0 0 0 0 0 0 0 0 0 0 0 0 0	0 0 0 0 0 0 0 0 0 0 0 0 0 0 0 0 0 0 0	0 0 0 0 0 0 0 0 0 0 0 0 0 0 0 0 0 0 0	0 0 0 0 0 0 0 0 0 0 0 0 0 0 0 0 0 0 0

					('VO	N W	ALL	ACE	'S N	FL S	TAT	ISTI	CS						
REGU	LAR SEASON			TAC	KLES						INT	ERCE	PTIOI	NS		FUN	/IBLE	S	
Year	Team	GP	GS	Tot	Solo	Asst	Sk	Yds	QBP	TFL	No	Yds	Lg	TD	PD	FF	FR	Yds	SpT
2020	Philadelphia	15	3	16	13	3	0.0	0.0	1	0	0	0	0	0	0	0	1	0	5
2021	Philadelphia	13	3	14	11	3	0.0	0.0	0	0	0	0	0	0	0	0	0	0	1
2022	Philadelphia	17	1	22	18	4	0.0	0.0	0	1	0	0	0	0	2	0	0	0	6
2023	Arizona	7	5	43	26	17	0.0	0.0	1	1	1	2	2	0	4	0	0	0	0
2023	Tennessee	8	5	27	24	3	0.0	0.0	0	0	0	0	0	0	2	0	0	0	2
NFL T	otals	60	17	122	92	30	0.0	0.0	2	2	1	2	2	0	8	0	1	0	15

PLAY	OFFS	TACKLES GP GS Tot Solo Asst 1									INT	ERCE	PTIO	NS		FUN	/IBLE	S	
Year	Team	GP	GS	Tot	Solo	Asst	Sk	Yds	QBP	TFL	No	Yds	Lg	TD	PD	FF	FR	Yds	SpT
2020	Philadelphia	1	0	0	0	0	0.0	0.0	0	0	0	0	0	0	0	0	0	0	0
2022	Philadelphia	3	0	0	0	0	0.0	0.0	0	0	0	0	0	0	1	0	0	0	4
NFL T	otals	4	0	0	0	0	0.0	0.0	0	0	0	0	0	0	1	0	0	0	4

Single-Game Highs

Tackles - 10 vs. Cincinnati (10/8/23)

Interceptions - 1 vs. Cincinnati (10/8/23)

Tackles for Loss - 1 (Twice, last vs. Cincinnati 10/8/23)

Quarterback Pressures - 1 (Twice, last vs. N.Y. Giants 9/17/23)

Fumble Recovery - 1 vs. L.A. Rams (9/20/20)

Passes Defensed - 2 (Twice, last vs. Houston 12/17/23)


Special Teams Tackles - 2 (Three times, last vs. N.Y. Giants 1/8/23)

Playoff Single-Game Highs

Passes Defensed - 1 vs. N.Y. Giants (1/21/23) Special Teams Tackles - 3 vs. N.Y. Giants (1/21/23)

Additional Statistics

Blocked Extra Point - 1 at Denver (11/14/21)



54 GARRET WALLOW

LINEBACKER • 6'2" • 230 LBS • COLLEGE: TEXAS CHRISTIAN

ACQUIRED: FREE AGENT - 2023

NFL EXPERIENCE (NFL/TITANS): 3/1 • HOMETOWN: NEW ORLEANS, LA.

GAMES PLAYED/GAMES STARTED: 33/5 (PLAYOFFS: 0/0)

PRO: The Titans signed Garret Wallow late in the 2023 campaign to add depth and experience to both the linebacker room and the special teams unit. The 6-foot-2-inch, 230-pounder was originally drafted by the Houston Texans in 2021 and spent his first three seasons with the club before joining the Titans in late December of 2023. Prior to arriving in Tennessee, the Texas Christian product appeared in 32 NFL contests with five starts and recorded 30 tackles.

TITANS TIDBITS:

 Wallow hosted a free youth football camp in his hometown of New Orleans during the summer of 2023.

CAREER TRANSACTIONS:

- The New Orleans, La., native was selected by the Houston Texans in the fifth round (170th overall) of the 2021 NFL Draft.
- Released by the Texans on Aug. 29, 2023 and signed to the team's practice squad two days later.
- Activated from the practice squad to the active roster standard elevation on Oct. 7, 2023.
- Signed by the Texans to their active roster from the practice squad on Nov. 18, 2023.
- Waived by the Texans on Nov. 25, 2023 and signed to the team's practice squad four days later.
- Activated from the practice squad to the active roster standard elevation
- Signed by the Titans to their active roster from the Texans' practice squad on Dec. 20, 2023.

SEASON RECAPS:

2023 (2/0 - Houston; 1/0 - Tennessee): Saw action as a reserve in two games with the Texans. Was inactive for one contest. Spent 11 weeks on the Texans' practice squad.

 Against Seattle (12/24), made his Titans debut as a reserve at linebacker and produced a tackle.

2022 (13/3 - Houston): Appeared in 13 games with three starts and amassed 10 tackles, a tackle for loss, a pass defensed and three special teams tackles. Was inactive for four contests.

 At Jacksonville (10/9), recorded his first career pass defensed and three tackles.

2021 (17/2 - Houston): Played in all 17 games with two starts as a rookie and totaled 20 tackles, two stops for loss, a sack and three special teams tackles.

- Against Jacksonville (9/12), made his NFL debut appearing on special teams in the season opener.
- Against Seattle (12/12), tallied two tackles and his first career tackle for loss.
- At Jacksonville (12/19), made his first career start and tied for the team lead with a career-high 11 tackles while also notching a sack. Dropped Trevor Lawrence for a one-yard sack in the fourth quarter.

COLLEGE

- Played four seasons (2017-20) at Texas Christian University where he appeared in 49 games over his collegiate career and totaled 295 tackles, 32.5 tackles for loss, 9.5 sacks, five passes defensed, three forced fumbles and an interception.
- As a senior (2020), earned first team All-Big 12 honors after logging 90 total tackles, which was the second-most in the Big 12 on the year. Also

contributed nine tackles for loss, three sacks, three forced fumbles and five quarterback hits.

- As a junior (2019), led the Big 12 with 125 tackles and ranked tied for ninth nationally at 10.4 tackles per game. Had a team-best 18 tackles for loss and the 1.5 stop for loss per game placed third in the Big 12 and tied for ninth in the country. Topped the Horned Frogs in tackles in 10 of 12 games.
- As a sophomore (2018), made seven starts while seeing action in all 13 contests and placed third on the team with 72 tackles.
- As a true freshman (2017), appeared in all 14 games and recorded eight total tackles on defense while leading the team with seven special teams stops.

PERSONAL:

- Attended John Curtis Christian (New Orleans, La.) School.
- As a senior, totaled 67 stops, including a sack, with an interception and forced fumble while being named first team All-State as a safety.
- Lettered in basketball and also ran track as a senior, clocking personal bests in the 100 meters (11.30) and 400 meters (52.36).
- Follow Wallow on Instagram at @gwallow40.
- Born Garret Wallow on Jan. 25, 1999 in New Orleans, La.

GARRET WALLOW'S TITANS GAME-BY-GAME

2023 Ter	nessee	Titans																
Date	Opp	W/L	P/S	Tot S	olo A	sst	Sk	- Yds	QBP	TFL	Int-	Yds -	TD	PD	FF	FR-	Yds	SpT
Dec 24	Sea	L	р	1	1	0	0.0	0.0	0	0	0	0	0	0	0	0	0	0
Dec 31	@Hou																	
Jan 6/7	Jax																	
Totals		0-1	1/0	1	1	0	0.0	0.0	0	0	0	0	0	0	0	0	0	0

				G	ARF	SET /	NAL	LOV.	V'S 1	NFL S	STA	TIST	ICS						
REGU	LAR SEASON			TAC	KLES						INT	ERCE	PTIOI	NS		FUN	/IBLE	S	
Year	Team	GP	GS	Tot	Solo	Asst	Sk	Yds	QBP	TFL	No	Yds	Lg	TD	PD	FF	FR	Yds	SpT
2021	Houston	17	2	20	13	7	1.0	1.0	1	2	0	0	0	0	0	0	0	0	3
2022	Houston	13	3	10	4	6	0.0	0.0	0	1	0	0	0	0	1	0	0	0	3
2023	Houston	2	0	0	0	0	0.0	0.0	0	0	0	0	0	0	0	0	0	0	0
2023	Tennessee	1	0	1	1	0	0.0	0.0	0	0	0	0	0	0	0	0	0	0	0_
NFL T	otals	33	5	31	18	13	1.0	1.0	1	3	0	0	0	0	1	0	0	0	6

Single-Game Highs

Tackles - 11 at Jacksonville (12/19/21)

Sacks - 1 at Jacksonville (12/19/21)

Tackles for Loss - 1 (Three times, last at Jacksonville 10/9/22)

Pass Defensed - 1 at Jacksonville (10/9/22)

Special Teams Tackles - 1 (Six times, last vs. Tennessee

10/30/22)



20 JONATHAN WARD

RUNNING BACK • 6'0" • 202 LBS • COLLEGE: CENTRAL MICHIGAN ACQUIRED: FREE AGENT - 2022 • NFL EXPERIENCE (NFL/TITANS): 4/2

HOMETOWN: KANKAKEE, ILL.

GAMES PLAYED/GAMES STARTED: 41/0 (PLAYOFFS: 0/0)

PRO: The Titans signed Jonathan Ward to the practice squad on Dec. 14, 2022 to help bolster the depth and experience of the running backs group and to contribute on special teams. He was quickly promoted to the 53-man roster and ended the 2022 campaign with appearances in each of the last three games of the season. Prior to arriving in Tennessee, the 6-foot, 202-pounder appeared in 32 games over parts of three seasons with the Arizona Cardinals (2020-22). The Central Michigan product was originally signed by the Cardinals as a rookie free agent following the 2020 NFL Draft.

TITANS TIDBITS:

- Ward placed second in Illinois state high school track meet in the long jump in 2015.
- Ward faced an uphill climb to get his opportunity in the NFL. Coming
 out of Central Michigan, he was not invited to the 2020 NFL Combine
 but hoped to impress scouts during the school's pro day. However, that
 never happened because the pro day, scheduled for March 14, 2020, was
 canceled in the initial days of the COVID-19 outbreak. Ward and his agent,
 Orlando Arnold, produced their own workout tape, and eventually he was
 signed by the Cardinals as an undrafted free agent.

CAREER TRANSACTIONS:

- The Kankakee, Ill., native was originally signed by the Arizona Cardinals as an undrafted free agent on April 27, 2020.
- Waived by the Cardinals on Sept. 5, 2020 and signed to the team's practice squad a day later.
- Activated from the practice squad to the active roster standard elevation on Sept. 26, 2020.
- Activated from the practice squad to the active roster standard elevation on Oct. 3, 2020.
- Signed by the Cardinals to their active roster from the practice squad on Oct. 6, 2020.
- Released by the Cardinals on Nov. 22, 2022.
- Signed by the N.Y. Jets to their practice squad on Nov. 29, 2022.
- Released by the Jets from their practice squad on Dec. 6, 2022.
- Signed by the Titans to their practice squad on Dec. 14, 2022.
- Activated from the practice squad to the active roster standard elevation on Dec. 23, 2022.
- Signed by the Titans to the active roster from the practice squad on Dec. 29, 2022.
- Waived injured by the Titans on Aug. 28, 2023.
- Waived with an injury settlement on Aug. 30, 2023.
- Signed by the Titans to the team's practice squad on Oct. 24, 2023.
- Activated from the practice squad to the active roster standard elevation on Oct. 28, 2023.
- Activated from the practice squad to the active roster standard elevation on Nov. 1, 2023.
- Signed by the Titans to the active roster from the practice squad on Nov. 11, 2023.
- Waived by the Titans on Nov. 18, 2023 and signed to the team's practice squad two days later.
- Signed by the Titans to the active roster from the practice squad on Dec. 11, 2023.

SEASON RECAPS:

2023 (6/0 - Tennessee): Has tied for the team lead in special teams tackles once in 2023 (vs. SEA).

- Against Atlanta (10/29), made his season debut as a reserve on special teams.
- At Pittsburgh (11/2), saw action as a reserve on special teams.
- At Tampa Bay (11/12), played as a reserve on special teams.
- At Miami (12/11), saw action as a reserve on special teams.
- Against Houston (12/17), played as a reserve on special teams.
- Against Seattle (12/24), registered a special teams tackle on coverage units.

2022 (5/0 - Arizona; 3/0 - Tennessee): Played in three games as a reserve with the Titans and rushed five times for 25 yards. Caught two passes for seven yards. Returned one kickoff for 25 yards and registered two special teams stops on coverage units. Spent one game on the Titans' practice squad. Saw action as a reserve in five games with the Cardinals and collected a special teams tackle on coverage units. Placed on injured reserve by Arizona on Oct. 12 and missed six games before being released by the Cardinals on Nov. 22.

- Against Houston (12/24), made his Titans debut as a reserve on special teams.
- Against Dallas (12/29), rushed four times for 26 yards and caught one pass for four yards out of the backfield.
- At Jacksonville (1/7), played as a reserve at running back and caught one pass for three yards. Rushed once for minus-one yard. Collected a special teams tackle on coverage units.

2021 (13/0 - Arizona): Saw action as a reserve in 13 games and contributed 33 yards on nine carries while adding 34 yards on three receptions out of the backfield. Posted six special teams tackles and recorded a forced fumble on coverage units. Was inactive for three games and missed one contest while on the reserve/COVID-19 list.

- At Cleveland (10/17), registered his first NFL rushing statistics garnering 14 yards on four attempts.
- At Dallas (1/2), caught a 23-yard pass from safety Chris Banjo on a fake punt to extend an Arizona drive that ended in the first touchdown of the game.

2020 (14/0 - Arizona): Played in 14 games as a reserve during his rookie campaign and posted eight special teams tackles. Spent the first two weeks on the team's practice squad before being elevated to the active roster on Oct. 6.

- Against Detroit (9/27), saw action on special teams in his NFL debut.
- At L.A. Rams (1/3), recorded his first career touchdown with an 11-yard reception on his only offensive play from scrimmage. Also tallied a special teams tackle.

COLLEGE:

- Played in 41 games at Central Michigan and rushed for 2,539 yards and 28 touchdowns on 473 carries. Also caught 98 passes for 909 yards and four scores. Ran for more than 1,000 yards twice in his career.
- As a senior team captain (2019), started all 12 games and ran for a career-high 1,108 yards and 15 touchdowns. Earned third-team All-MAC honors.
- As a junior (2018), appeared in nine games with six starts and had 212 rushing yards on 76 carries.
- •As a sophomore (2017), appeared in 12 games with eight starts and rushed for 1,019 yards and 10 touchdowns on 178 carries. Selected second-team All-MAC after leading the team in rushing yards, attempts and touchdowns.

• As a freshman (2016), appeared in eight games and had 200 rushing yards and two touchdowns on 36 carries.

PERSONAL:

- Attended Bishop McNamara (Kankakee, III.) High School and competed in football and track.
- Was as a three-year starter at running back and set school career records with 83 touchdowns and 5,689 rushing yards and single-season records with 2,400 rushing yards and 36 touchdowns.
- As a senior, earned All-State honors and led the team to a 13-1 finish and Class 3A state title.
- Follow Ward on Twitter at @Almighty_jward.
- Born Jonathan Ward on Sept. 30, 1997 in Kankakee, Ill.

							JO	NA	TH	A	W M	AR	D'	S T		TANS	5 (GAI	ИE	-BY	'-G/	AM	Ε							
2022	Ten	nessee Ti	tans			RUS	SHING				R	ECEIVI	NG		ī	2023 Ter	nne	ssee Tit	ans			RUS	HING				R	ECEIVII	NG	
Date		Opp	W/L	P/S	Att	Yds	Avg	Lg	TD	No	Yds	Avg	Lg	TD	1	Date		Орр	W/L	P/S	Att	Yds	Avq	Lq	TD	No	Yds	Avq	Lq	TD
Dec 2	4	Hou	L	р	0	0	-	0	0	0	0	-	0	0	1	Oct 29		Atl	W	р	0	0		0	0	0	0	-	0	0
Dec 2	9	Dal	L	p p	4	26	6.5	12	0	1	4	4.0	4	0	1	Nov 2	@	Pit	L	p	0	0	-	0	0	0	0		0	0
Jan 7		@ Jax	L	p p	1	-1	-1.0	-1	0	1	3	3.0	3	0	1	Nov 12	@	ТВ	L	D	0	0	-	0	0	0	0		0	0
Totals	3		0-3	3/0	5	25	5.0	12	0	2	7	3.5	4	0	1	Nov 19	@	Jax	L	PS										
															1	Nov 26	_	Car	W	PS										
															1	Dec 3		Ind	Ĺ	PS										
															1	Dec 11	@	Mia	W	D	0	0	-	0	0	0	0		0	0
															1	Dec 17	_	Hou	ï	D	0	0	-	0	0	0	0		0	0
															1	Dec 24		Sea	ī	D	0	0	_	0	0	0	0	_	0	0
															1	Dec 31	@	Hou	_	۲	U	U		O	U	ľ	U		O	Ü
															1	Jan 6/7	<u>@</u>	Jax												
															1	Totals		Jax	3-6	6/0	0	0		0	0	0	0		0	0
															1	iolais			J - 0	0/0	U	U	•	U	U	· U	U	•	U	v

	JONATHAN WARD'S NFL STATISTICS													
REGU	LAR SEASON				RUSI	HING				RECE	IVING			
Year	Team	GP	GS	No	Yds	Avg	Lg	TD	Att	Yds	Avg	Lg	TD	
2020	Arizona	14	0	0	0	-	0	0	1	11	11.0	11t	1	
2021	Arizona	13	0	9	33	3.7	7	0	3	34	11.3	23	0	
2022	Arizona	5	0	0	0	-	0	0	0	0	-	0	0	
2022	Tennessee	3	0	5	25	5.0	12	0	2	7	3.5	4	0	
2023	Tennessee	6	0	0	0	-	0	0	0	0	-	0	0	
NFL T	otals	41	0	14	58	4.1	12	0	6	52	8.7	23	1	

Single-Game Highs

Rushes - 4 (Twice, last vs. Dallas 12/29/22)

Rushing Yards - 26 vs. Dallas (12/29/22)

Long Rush - 12 vs. Dallas (12/29/22)

Receptions - 1 (Six times, last at Jacksonville 1/7/23)


Receiving Yards - 23 at Dallas (1/2/22)

Long Reception - 23 at Dallas (1/2/22)

Receiving Touchdowns - 1 at L.A. Rams (1/3/21)

Additional Statistics

Kickoff Returns - 1 for 16 yards (2021), 1 for 25 yards (2022) Special Teams Tackles - 8 (2020), 6 (2021), 3 (2022), 1 (2023) Special Teams Forced Fumble - 1 (2021)



99 RASHAD WEAVER

OUTSIDE LINEBACKER • 6'4" • 259 LBS • COLLEGE: PITTSBURGH ACQUIRED: 4TH ROUND - 2021 • NFL EXPERIENCE (NFL/TITANS): 3/3

HOMETOWN: FORT LAUDERDALE, FLA.

GAMES PLAYED/GAMES STARTED: 31/4 (PLAYOFFS: 0/0)

PRO: The Titans selected Rashad Weaver in the fourth round of the 2021 NFL Draft. The 6-foot-4-inch, 259-pound defender missed the majority of his rookie campaign after suffering a season-ending injury in the third game of the season. He bounced back in 2022, playing in 16 games and ranking third on the squad with 39 quarterback pressures and fourth on the club with 5.5 sacks. The University of Pittsburgh product is capable of causing disruption in both the run and pass game, and displays a high motor and good length at the position. The Fort Lauderdale, Fla., native was a consensus All-American, a Bednarik Award semifinalist, and earned first-team All-ACC honors as a senior with the Panthers in 2020 after totaling 35 tackles, 14.5 tackles for loss, 7.5 sacks, 12 quarterback pressures, three forced fumbles and a fumble recovery in nine games.

CAREER HIGHLIGHTS:

- In 2022, Weaver appeared in 16 games with four starts. His 5.5 sacks ranked fourth on the team, while his 39 quarterback pressures ranked third.
- In 2020, Weaver was named a consensus All-American after garnering first-team All-America honors from four of the NCAA's recognized selectors: Associated Press, American Football Coaches Association, Football Writers Association of America and Walter Camp Football Foundation. He was the 52nd consensus All-American in school history and the first Pitt defensive player to earn that distinction since Aaron Donald in 2013.

TITANS TIDBITS:

- Weaver lists rehabbing a torn ACL during the pandemic as the biggest challenge he has had to overcome in his football career. He worked on 'staying focused even not knowing if there was going to be a season and even just finding locations to do my rehab work when everything shut down.'
- He was a member of Pitt's prestigious Blue & Gold Society, an undergraduate organization composed of top students who serve as ambassadors for the university and Pitt Alumni Association.
- Prior to the NFL Draft, Weaver trained in the martial art of Krav Maga.
- Weaver's grandmother has battled multiple sclerosis since he was in a middle school.
- While at Pitt, Weaver participated in the Leukemia & Lymphoma Society's Race to Anyplace Fundraiser with the same girl, Lili, for three consecutive years. Weaver and Lili struck up a friendship and are frequently in touch.
- Weaver and his best friend started a clothing line called Dreams to Reality which can be found on Instagram @d2r.shop.
- Weaver grew up in Indiana but moved to Florida prior to his sophomore year of high school. He wore No. 17 because he played quarterback and wanted a number right before Peyton Manning's No. 18. Weaver circled back to No. 17 in college, and 'I thought it was a cool number for an edge rusher.'

CAREER TRANSACTIONS:

• The Fort Lauderdale, Fla., native was selected by the Titans in the fourth round (135th overall) of the 2021 NFL Draft.

SEASON RECAPS:

2023 (13/0): Has led the team in special teams tackles once in 2023 (vs. HOLI).

- At New Orleans (9/10), played as a reserve at outside linebacker and notched a quarterback pressure.
- Against L.A. Chargers (9/17), saw action as a reserve at outside linebacker and collected a tackle. Registered a special teams stop on coverage units.
- At Cleveland (9/24), played as a reserve at outside linebacker and tallied

two tackles.

- Against Cincinnati (10/1), played as a reserve at outside linebacker and posted a tackle for loss. Teamed with Harold Landry III to stuff Joe Mixon for a two-yard loss on a rush off left end in the second quarter.
- At Indianapolis (10/8), saw action as a reserve at outside linebacker.
- In London, against Baltimore (10/15), played as a reserve at outside linebacker and registered a tackle.
- Against Atlanta (10/29), was inactive.
- At Pittsburgh (11/2), saw action as a reserve at outside linebacker and on special teams.
- At Tampa Bay (11/12), was inactive.
- At Jacksonville (11/19), played as a reserve at outside linebacker and recorded two tackles, including a stop for loss, a pass defensed and two quarterback pressures. Batted down a pass intended for Christian Kirk in the second quarter. Stonewalled Tank Bigsby for a three-yard loss on a rush off left tackle late in the fourth quarter. Combined with Harold Landry III to stuff Bigsby for no gain on a rush off left guard late in the final stanza.
- Against Carolina (11/26), saw action as a reserve at outside linebacker and tied a career-high with four tackles, including a stop for loss and two quarterback pressures. Shot through the line and stonewalled Chuba Hubbard for a four-yard loss on a rush off right guard in the third quarter.
 Teamed with Monty Rice to stuff Hubbard for no gain on a rush up the middle in the third quarter.
- Against Indianapolis (12/3), played as a reserve at outside linebacker and registered a tackle.
- At Miami (12/11), saw action as a reserve at outside linebacker and notched a quarterback pressure. Posted a special teams tackle on coverage units.
- Against Houston (12/17), played as a reserve at outside linebacker and tallied three tackles, including a stop for loss. Led the team with two special teams tackles on coverage units. Stuffed Devin Singletary for no gain on a rush up the middle in the third quarter.
- Against Seattle (12/24), saw action as a reserve at outside linebacker and on special teams.

2022 (16/4): Saw action in 16 games with four starts at outside linebacker. Ranked third on the squad with 39 quarterback pressures and fourth on the club with 5.5 sacks. Registered 27 tackles, including seven stops for loss, six passes defensed, two forced fumbles and a fumble recovery. Was inactive for one contest. Led or tied for the team lead in sacks three times in 2022 (vs. NYG, vs. LV, vs. DEN). Led or tied for the team lead in quarterback pressures four times in 2022 (at KC, vs. DEN, at GB, at LAC). Tied for the team lead in passes defensed twice in 2022 (vs. JAX, at JAX).

- Against N.Y. Giants (9/11), played as a reserve at outside linebacker and posted four tackles, including two sacks and three quarterback pressures.
 Registered his first career sack by dropping Daniel Jones for a five-yard loss in the opening stanza. Ended a Giants' drive by sacking Jones for a two-yard loss on third-and-five in the third quarter.
- Against Las Vegas (9/25), made his first career start at outside linebacker and notched two tackles, including a sack and a then career-best four quarterback pressures. Dipped around the edge and dropped Derek Carr for a seven-yard sack on third-and-four late in the second quarter.
- At Indianapolis (10/2), saw action as a reserve at outside linebacker and tallied two tackles, including a sack, another tackle for loss, a forced fumble and three quarterback pressures. Helped limit Jonathan Taylor to just 42 rushing yards on 20 carries in the victory. Pounced on Matt Ryan for a sixyard loss after a bobbled snap in the second quarter. Strip-sacked Ryan for a six-yard loss but the loose ball was recovered by the Colts late in the third quarter.

- At Kansas City (11/6), played as a reserve at outside linebacker and tied for the team lead with five quarterback pressures.
- Against Denver (11/13), saw action as a reserve at outside linebacker and posted two tackles, including 1.5 sacks and a team-best eight quarterback pressures. Batted down a pass intended for Chase Edmonds late in the third quarter. Combined with DeMarcus Walker to sack Russell Wilson for a two-yard loss late in the final stanza. Came off the edge and strip-sacked Wilson on third-and-four late in the fourth quarter.
- At Green Bay (11/17), played as a reserve at outside linebacker and led the team with three quarterback pressures.
- At Philadelphia (12/4), played as a reserve at outside linebacker and produced three tackles, including a stop for loss and a quarterback pressure. Stonewalled Miles Sanders for a two-yard loss on a rush off right tackle in the third quarter.
- At L.A. Chargers (12/18), played as a reserve at outside linebacker and recorded two tackles with a team-high five quarterback pressures.
- At Jacksonville (1/7), started at outside linebacker and totaled a quarterback pressure, a pass defensed and a fumble recovery. Pounced on a Trevor Lawrence fumble at the Titans' 33-yard line in the second quarter. Ended a Jaguars' drive by batting down a third-and-seven pass at the line of scrimmage in the final stanza.

2021 (2/0): Played in two games as a reserve as a rookie and collected two tackles. Placed on injured reserve on Sept. 28 and missed the final 14 regular season games and the postseason contest. Was inactive for the season opener. Made his NFL debut at Seattle (9/19/21).

- Against Arizona (9/12), was inactive.
- At Seattle (9/19), saw action in his first NFL contest as a reserve on special teams and limited snaps at outside linebacker.
- Against Indianapolis (9/26), played as a reserve at outside linebacker and tallied two tackles before leaving the game late in the third quarter with an injury. Combined with Rashaan Evans to stonewall Jonathan Taylor for a one-yard loss on a rush off left guard late in the first quarter.

COLLEGE:

- In four seasons at Pittsburgh (2017-20), Weaver appeared in 35 games with 28 starts. He tallied 110 tackles, 34.5 tackles for loss, 17.0 sacks, nine passes defensed, 28 quarterback pressures, five forced fumbles and four fumble recoveries.
- As a senior (2020), started nine games and totaled 35 tackles, 14.5 tackles for loss, 7.5 sacks, 12 quarterback pressures, two passes defensed, three forced fumbles and one fumble recovery. Named a consensus All-American after garnering first-team All-America honors from four of the NCAA's recognized selectors: Associated Press, American Football

Coaches Association, Football Writers Association of America and Walter Camp Football Foundation. Also earned first-team All-America recognition by CBS Sports, ESPN, Phil Steele and Pro Football Focus. Awarded first team All-ACC honors and was a semifinalist for the Bednarik Award.

- As a junior (2019), suffered a season-ending injury during training camp.
- As a sophomore (2018), started all 14 games at defensive end and amassed 47 tackles, 14.0 tackles for loss, 6.5 sacks, 10 quarterback pressures, four passes defensed, two forced fumbles and three fumble recoveries. Led the team in tackles for loss, sacks, and fumble recoveries.
 Tied for the ACC lead and ranked sixth nationally in fumble recoveries.
- As a redshirt freshman (2017), saw action in all 12 games and made five starts. Tallied 28 tackles, six tackles for loss, three sacks, six quarterback pressures and three passes defensed.
- · Redshirted in 2016.
- Graduated from Pittsburgh in 2020 with a degree in finance and business information systems.

PERSONAL:

- Attended Cooper City (Fla.) High School where he was a two-way player at defensive end and tight end and an all-county selection. Compiled 65 tackles, seven sacks, one pick-six, six passes defensed, two forced fumbles, two blocked field goals and two blocked punts.
- Selected to play in the Broward County All-Star Classic and the Florida Athletic Coaches Association North vs. South All-Star Classic.
- Also participated in basketball and was a three-year starter. He played center and power forward.
- Son of Autumn DeLaPorte and Nevin Weaver.
- · Has two sisters.

R'S GAME-BY-GAME

- Follow Weaver on Twitter and Instagram @RashadWeaver.
- Born Rashad Capone Weaver on Nov. 10, 1997 in Marion, Ind.

									I	RA	SI	H A	\D		W	E	AV	E
2021 Ter	nessee 1	Titans	;															
Date	Opp	W/L	P/S	Tot S	Solo A	sst	Sk	- Yds	QBP	TFL	Int-	Yds	-TD	PD	FF	FR-	Yds	SpT
Sept 12	Ari	L	IA															
Sept 19	@ Sea	W	р	0	0	0	0.0	0.0	0	0	0	0	0	0	0	0	0	0
Sept 26	Ind	W	р	2	0	2	0.0	0.0	0	0	0	0	0	0	0	0	0	0
Oct 3	@ NYJ							on injur	ed rese	erve or	Sep	t. 28,	2021					
Totals		2-1	2/0	2	0	2	0.0	0.0	0	0	0	0	0	0	0	0	0	0
	nessee 1																	
Date	Орр	W/L	P/S	Tot S	Solo A	sst		- Yds	QBP	TFL		Yds		PD	FF		Yds	SpT
Sept 11	NYG	L	р	4	3	1	2.0	7.0	3	2	0	0	0	0	0	0	0	0
Sept 19	@ Buf	L	р	0	0	0	0.0	0.0	1	0	0	0	0	0	0	0	0	0
Sept 25	LV	W	S	2	2	0	1.0	7.0	4	1	0	0	0	0	0	0	0	0
Oct 2	@ Ind	W	р	2	2	0	1.0	4.0	3	1	0	0	0	0	1	0	0	0
Oct 9	@ Was	W	S	1	1	0	0.0	0.0	1	0	0	0	0	1	0	0	0	0
Oct 23	Ind	W	р	1	0	1	0.0	0.0	1	0	0	0	0	0	0	0	0	0
Oct 30	@ Hou	W	IA															
Nov 6	@ KC	L	р	0	0	0	0.0	0.0	5	0	0	0	0	0	0	0	0	0
Nov 13	Den	W	р	2	1	1	1.5	9.0	8	0	0	0	0	1	1	0	0	0
Nov 17	@ GB	W	р	0	0	0	0.0	0.0	3	0	0	0	0	0	0	0	0	0
Nov 27	Cin	L	р	3	1	2	0.0	0.0	1	0	0	0	0	0	0	0	0	0
Dec 4	@ Phi	L	р	3	2	1	0.0	0.0	1	1	0	0	0	0	0	0	0	0
Dec 11	Jax	L	р	1	1	0	0.0	0.0	0	1	0	0	0	2	0	0	0	0
Dec 18	@ LAC	L	р	2	1	1	0.0	0.0	5	0	0	0	0	0	0	0	0	0
Dec 24	Hou	L	р	3	2	1	0.0	0.0	2	1	0	0	0	0	0	0	0	0
Dec 29	Dal	L	S	3	2	1	0.0	0.0	0	0	0	0	0	1	0	0	0	0
Jan 7	@ Jax	_ L	S	0	0	0	0.0	0.0	1	0	0	0	0	1_	0	1	0	0
Totals		7-10	16/4	27	18	9	5.5	27.0	39	7	0	0	0	6	2	1	0	0

2023 Ter	nessee	Titans	5															
Date	Орр	W/L	P/S	Tot S	iolo A	sst	Sk	- Yds	QBP	TFL	Int-	Yds -T	D F	PD	FF	FR-	Yds	SpT
Sept 10	@ NO	L	р	0	0	0	0.0	0.0	1	0	0	0	0	0	0	0	0	0
Sept 17	LAC	W	p	1	0	1	0.0	0.0	0	0	0	0	0	0	0	0	0	1
Sept 24	@ Cle	L	p	2	0	2	0.0	0.0	0	0	0	0	0	0	0	0	0	0
Oct 1	Cin	W	р	1	1	0	0.0	0.0	0	1	0	0	0	0	0	0	0	0
Oct 8	@ Ind	L	p	0	0	0	0.0	0.0	0	0	0	0	0	0	0	0	0	0
Oct 15	Bal	L	p	1	1	0	0.0	0.0	0	0	0	0	0	0	0	0	0	0
Oct 29	Atl	W	ΙÀ															
Nov 2	@ Pit	L	р	0	0	0	0.0	0.0	0	0	0	0	0	0	0	0	0	0
Nov 12	@ TB	L	ΙÀ															
Nov 19	@ Jax	L	р	2	1	1	0.0	0.0	2	1	0	0	0	1	0	0	0	0
Nov 26	Car	W	p	4	2	2	0.0	0.0	2	1	0	0	0	0	0	0	0	0
Dec 3	Ind	L	p	1	1	0	0.0	0.0	0	0	0	0	0	0	0	0	0	0
Dec 11	@ Mia	W	p	0	0	0	0.0	0.0	1	0	0	0	0	0	0	0	0	1
Dec 17	Hou	L	р	3	2	1	0.0	0.0	0	1	0	0	0	0	0	0	0	2
Dec 24	Sea	L	p	0	0	0	0.0	0.0	0	0	0	0	0	0	0	0	0	0
Dec 31	@Hou																	
Jan 6/7	Jax																	
Totals		5-10	13/0	15	8	7	0.0	0.0	6	4	0	0	0	1	0	0	0	4

				, i	ASH	IAD	WE/	AVE	('5 I	MFL:	SIA	1151							
REGU	LAR SEASON	l		TAC	KLES						INT	ERCE	PTIO	NS		FUN	/IBLE	S	
Year	Team	GP	GS	Tot	Solo	Asst	Sk	Yds	QBP	TFL	No	Yds	Lg	TD	PD	FF	FR	Yds	SpT
2021	Tennessee	2	0	2	0	2	0.0	0.0	0	0	0	0	0	0	0	0	0	0	0
2022	Tennessee	16	4	27	18	9	5.5	27.0	39	7	0	0	0	0	6	2	1	0	0
2023	Tennessee	13	0	15	8	7	0.0	0.0	6	4	0	0	0	0	1	0	0	0	4
NFL T	otals	31	4	44	26	18	5.5	27.0	45	11	0	0	0	0	7	2	1	0	4

Single-Game Highs

Tackles - 4 (Twice, last vs. Carolina 11/26/23)

Sacks - 2 vs. N.Y. Giants (9/11/22)

Tackles for Loss - 2 vs. N.Y. Giants (9/11/22) Quarterback Pressures - 8 vs. Denver (11/13/22) Forced Fumbles - 1 (Twice, last vs. Denver 11/13/22) Fumble Recoveries - 1 at Jacksonville (1/7/23)
Passes Defensed - 2 vs. Jacksonville (12/11/22)
Special Teams Tackles - 2 vs. Houston (12/17/23)



TREVON WESCO

TIGHT END • 6'3" • 267 LBS • COLLEGE: WEST VIRGINIA ACQUIRED: UNRESTRICTED FREE AGENT (CHI) - 2023 NFL EXPERIENCE (NFL/TITANS): 5/1 • HOMETOWN: MARTINSBURG, W.VA. GAMES PLAYED/GAMES STARTED: 68/23 (PLAYOFFS: 0/0)

PRO: The Titans signed unrestricted free agent Trevon Wesco during the 2023 offseason to add depth and a strong blocking ability to the tight end room. Prior to his arrival in Tennessee, Wesco spent the 2022 season with the Chicago Bears. The 6-foot-3-inch, 267-pounder was originally selected by the New York Jets in the fourth round (121st overall) of the 2019 NFL Draft and spent his first three seasons with the club.

TITANS TIDBITS:

- · Wesco earned a pair of awards as a senior at West Virginia. He was named by the team's coaches as the recipient of the Ed Pastilong Captain's Award, which recognizes two players who excel on the field, in the classroom and as men. He was also selected as the team's Curtis Jones Jr. Achievement Award recipient. The award is presented annually to a student-athlete that performs admirably on the field and in the classroom.
- · Wesco will reunite with Titans tight ends coach Tony Dews, who coached at West Virginia for a season while Wesco was a Mountaineer.

CAREER TRANSACTIONS:

- The Martinsburgh W.Va., native was selected by the New York Jets in the fourth round (121st overall) of the 2019 NFL Draft.
- · Waived by the Jets on Aug. 30, 2022.
- Claimed off waivers by the Chicago Bears on Aug. 31, 2022.
- Signed by the Titans as an unrestricted free agent on March 31, 2023.

SEASON RECAPS:

2023 (14/10 - Tennessee):

- At New Orleans (9/10), started at tight end in his Titans debut.
- Against L.A. Chargers (9/17), played as a reserve at tight end and helped block for Titans' rushers gain 141 yards on the ground.
- At Cleveland (9/24), started at tight end.
- Against Cincinnati (10/1), started at tight end and helped block for Titans' ball carriers to accumulate 173 yards on the ground.
- At Indianapolis (10/8), played as a reserve at tight end and hauled in a 21-yard reception on third-and-one during the Titans' opening scoring drive.
- In London, against Baltimore (10/15), started at tight end.
- Against Atlanta (10/29), started at tight end and protected for an offensive unit that accumulated 375 total yards, including a 101-yard rushing performance by Derrick Henry.
- At Pittsburgh (11/2), started at tight end.
- At Tampa Bay (11/12), started at tight end.
- At Jacksonville (11/19), started at tight end.
- Against Carolina (11/26), started at tight end.
- Against Indianapolis (12/3), played as a reserve at tight end.
- At Miami (12/11), started at tight end.
- Against Houston (12/17), saw action as a reserve at tight end.
- Against Seattle (12/24), was inactive.

2022 (14/1 - Chicago): Played in 14 games with one start at tight end and totaled two receptions for 26 yards. Was inactive for three contests.

• At N.Y. Giants (10/2), made his first and only start of the season and recorded one reception for 23 yards.

2021 (12/7 - N.Y. Jets): Appeared in 12 games with seven starts at tight end and collected three receptions for 35 yards. Was inactive for three games. Placed on injured reserve on Dec. 27 and missed the final two contests.

- At Indianapolis (11/4), had his first multi-reception game with two receptions for 16 yards.
- At Miami (11/21), recorded a season-long 19 yard reception.

2020 (12/4 - N.Y. Jets): Played in 12 games with four starts and tallied one reception for five yards. Placed on injured reserve on Nov. 9 and missed four contests before being designed to return on Dec. 12.

2019 (16/1 - N.Y. Jets): Saw action in all 16 games with one start as a rookie and notched two receptions for 47 yards.

· Against Pittsburgh (12/22), recorded one reception for a career-long 32 yards.

COLLEGE:

- Played in 35 games with 10 starts for West Virginia and finished his three-year Mountaineer career with 28 receptions for 373 yards and two touchdowns. Spent his first two years at Lackawanna College in Pennsylvania where he was recognized as a top 50 junior college player before an injury caused him to redshirt his sophomore year.
- As a senior (2018), played in 12 games with 10 starts and recorded 26 receptions for 366 yards with a touchdown. Was named All-Big 12 first team and was the fifth-leading receiver for the season.
- As a junior (2017), played in 13 games as a tight end recording one reception for one yard and caught a two-point conversion against Utah.
- As a redshirt sophomore (2016), appeared in 10 games while adding depth at tight end and on special teams. Had a six-yard touchdown catch at Iowa State for his first catch and touchdown for the Mountaineers.
- As a sophomore (2015), missed the season at Lackawanna College due to injury and redshirted.
- As a freshman (2014), finished the season with five receptions for 47 yards at Lackawanna College.
- · Graduated in 2018 with his bachelor's degree in multidisciplinary studies.

PERSONAL:

- · Attended Musselman (Inwood, W.Va.) High School and was an all-state football and basketball player.
- Finished his prep career as the Applemen's all-time leading scorer on the basketball court, while also turning in a record-breaking career as a receiver and quarterback.
- · Was a three-star recruit according to ESPN, Rivals, 247Sports and
- Son of Christie Linaburg and is one of two children.
- Follow Trevon on Twitter @twesco12 and on Instagram @wesco88
- · Born Trevon Wesco on Sept. 12, 1995 in Martinsburg, W.Va.


						TRE	VON	WE	SCO'	S GAI	ИE	-BY	-GA	ME					
2019 New	/ Yorl	Jets			RE	CEIVING				Nov 28	@	Hou	W	р	0	0	-	0	0
Date		Орр.	W/L	P/S	No	Yds	Avg	Lg	TD	Dec 5	0	Phi	Ĺ	ΙÄ	v	v			ŭ
Sept 8		Buf	L	р	0	0	-	0	0	Dec 12		NO	L	IA					
Sept 16		Cle	L	p p	0	0	-	0	0	Dec 19	@	Mia	L	S	1	19	19.0	19	0
Sept 22	@	NE	L	p	0	0	-	0	0	Dec 26		Jax	W	S	0	0	-	0	0
Oct 6	@	Phi	L	S	0	0	-	0	0	Jan 2		TB	L	IR					
Oct 13		Dal	W	р	0	0	-	0	0	Jan 9	@	Buf	L	IR					
Oct 21		NE	L	р	0	0	-	0	0	Totals			13-4	12/7	3	35	11.7	19	0
Oct 27	@	Jax	L	р	0	0	-	0	0										
Nov 3	@	Mia	L	p	0	0	-	0	0	2022 Chi	cago l					CEIVING			
Nov 10		NYG	W	р	1	15	15.0	15	0	Date		Орр.	W/L	P/S	No	Yds	Avg	Lg	TD
Nov 17	@	Was	W	р	0	0	-	0	0	Sept 11	_	SF	W	IA					
Nov 24	_	Oak	W	р	0	0	-	0	0	Sept 18	@	GB	L	р	0	0	-	0	0
Dec 1	@	Cin	L	р	0	0	-	0	0	Sept 25	_	Hou	W	p	0	0	-	0	0
Dec 8	_	Mia	W	р	0	0	-	0	0	Oct 2	@	NYG	L	S	1	23	23.0	23	0
Dec 12	@	Bal	L	р	0	0	-	0	0	Oct 9	@	Min	L	р	0	0	-	0	0
Dec 22	_	Pit	W	р	1	32	32	32	0	Oct 13	_	Was	L	р	0	0	-	0	0
Dec 29	@	Buf	W	p	0	0	-	0	0	Oct 24	@	NE	W	р	0	0	-	0	0
Totals			7-9	16/1	2	47	23.5	32	0	Oct 30	@	Dal	L	р	0	0	-	0	0
0000 N		. 1.4.				050/010				Nov 6		Mia	L	р	0	0	-	0	0
2020 New	/ York		14//1	D/O		CEIVING	A	1	TD	Nov 13		Det	L	р	0	0	-	0	0
Date	_	Opp.	W/L	P/S	No	Yds	Avg	Lg	TD	Nov 20	@	Atl	L	р	0	0	-	0	0
Sept 13	@	Buf	L	p	0	0	-	0	0	Nov 27	@	NYJ	L	р	1	3	3.0	3	0
Sept 20		SF	L	S	0	0	-	0	0	Dec 4		GB	L	р	0	0	-	0	0
Sept 27	@	Ind	L	р	0	0	-	0	0	Dec 18		Phi	L	IA					
Oct 1		Den	L	р	1	0 5	-	5	0	Dec 24	@	Buf Det	L	IA	0	0		0	0
Oct 11	@	Ari	L	р	0		5.0	0	0	Jan 1 Jan 8	w	Min	L	р		0	0-	0	
Oct 18 Oct 25	@	Mia Buf	L	р	0	0	-	0	0	Totals		IVIIII	14-3	14/1	0 2	26	13.0	23	0 0
Nov 1	@	KC	L	p S	0	0	-	0	0	Totals			14-3	14/1	2	20	13.0	23	U
Nov 9	w	NE	L I	IR	U	U	-	U	U	2023 Ten	nassa	ο Titans			RF	CEIVING			
Nov 22	@	LAC	Ī	IR						Date	110330	Opp.	W/L	P/S	No	Yds	Avg	Lg	TD
Nov 29	•	Mia	Ĺ	IR						Sept 10	@	NO	L	S	0	0	Arg -	0	0
Dec 6		LV	Ĺ	IR						Sept 17	0	LAC	W	р	Ő	0	_	0	0
Dec 13	@	Sea	Ĺ	S	0	0	-	0	0	Sept 24	@	Cle	Ľ	S	0	0	-	0	0
Dec 20	@	LAR	W	р	0	0	-	0	0	Oct 1		Cin	W	S	0	0	-	0	0
Dec 27	_	Cle	W	p	0	0	-	0	0	Oct 8	@	Ind	Ľ	р	1	21	21.0	21	0
Jan 3	@	NE	L	S	0	0	-	0	0	Oct 15	-	Bal	Ĺ	S	0	0		0	0
Totals			2-14	12/4	1	5	5.0	5	0	Oct 29		Atl	W	S	0	0	-	0	0
										Nov 2	@	Pit	L	S	0	0	-	0	0
2021 New	/ York	(Jets			RE	CEIVING				Nov 12	@	TB	L	S	0	0	-	0	0
Date		Орр.	W/L	P/S	No	Yds	Avg	Lg	TD	Nov 19	@	Jax	L	S	0	0	-	0	0
Sept 12	@	Car	L	S	0	0	-	0	0	Nov 26		Car	W	S	0	0	-	0	0
Sept 19		NE	L	р	0	0	-	0	0	Dec 3		Ind	L	р	0	0	-	0	0
Sept 26	@	Den	L	p	0	0	-	0	0	Dec 11	@	Mia	W	S	0	0	-	0	0
Oct 3		Ten	W	S	0	0	-	0	0	Dec 17		Hou	L	р	0	0	-	0	0
Oct 10	@	Atl	L	S	0	0	-	0	0	Dec 24		Sea	L	IA					
Oct 24	@	NE	L	S	0	0	-	0	0	Dec 31	@	Hou							
Oct 31		Cin	W	IA						Jan 6/7		Jax							
Nov 4	@	Ind	L	р	2	16	8.0	10	0	Totals			5-10	14/10	1	21	21.0	21	0
Nov 14		Buf	L	p	0	0	-	0	0										
Nov 21		Mia	L	S	0	0	-	0	0	l									

				TRE\	ON W	/ESCO	'S NF	L STAT	ISTIC:	5				
REGU	LAR SEASON				REC	EIVING				RUSH	ING			
Year	Team	GP	GS	No	Yds	Avg	Lg	TD	Att	Yds	Avg	Lg	TD	
2019	New York Jets	16	1	2	47	23.5	32	0	1	2	2.0	2	0	
2020	New York Jets	12	4	1	5	5.0	5	0	1	0	0.0	0	0	
2021	New York Jets	12	7	3	35	11.7	19	0	0	0	-	0	0	
2022	Chicago	14	1	2	26	13.0	23	0	0	0	-	0	0	
2023	Tennessee	14	10	1	21	21.0	21	0	0	0	-	0	0	
NFL T	otals	68	23	9	134	14.9	32	0	2	2	1.0	2	0	
				•					•					

<u>Single-Game Highs</u> Receptions - 2 at Indianapolis (11/4/21) Receiving Yards - 32 vs. Pittsburgh (12/22/19) Long Reception - 32 vs. Pittsburgh (12/22/19)

Additional Statistics

Special Teams Tackles - 2 (2019), 3 (2021), 1 (2022) Fumble Recoveries - 1 (2019), 1 (2021)



81 Josh Whyle

TIGHT END • 6'7" • 248 LBS • COLLEGE: CINCINNATI

ACQUIRED: 5TH ROUND - 2023 • NFL EXPERIENCE (NFL/TITANS): ROOKIE

HOMETOWN: CINCINNATI, OHIO

GAMES PLAYED/GAMES STARTED: 11/3 (PLAYOFFS: 0/0)

PRO: The Titans selected Josh Whyle in the fifth round (147th overall) of the 2023 NFL Draft to bring youth and receiving ability to the tight end corps. The 6-foot-7-inch, 248-pounder appeared in 52 games with 20 starts over five seasons (2018-22) at Cincinnati and caught 88 passes for 1,062 yards with 15 touchdowns. In his final campaign with the Bearcats, Whyle earned first-team All-ACC honors after registering 32 receptions for 326 yards and three touchdowns.

CAREER HIGHLIGHTS:

 Whyle was a three-time All-AAC selection who set the Bearcats' school record for most career receiving touchdowns by a tight end with 15 scoring grabs.

TITANS TIDBITS:

- Whyle had the chance to meet Titans great Delanie Walker at the 2023 NFL Combine and the two tight ends enjoyed dinner together one evening.
- Whyle loves country music and his all-time favorite artists are Johnny Cash, Luke Combs and Kenny Chesney.
- In his free time, Whyle enjoys being outdoors and likes to golf and fish.
- Whyle is a cat lover and has two named Boots and Georgie.

CAREER TRANSACTIONS:

 The Cincinnati, Ohio, native was selected by the Titans in the fifth round (147th overall) of the 2023 NFL Draft.

SEASON RECAPS:

2023 (11/3): Has tied for the team lead in special teams tackles once in 2023 (at IND). Made his NFL debut at New Orleans (9/10/23).

- At New Orleans (9/10), played as a reserve on special teams and saw limited snaps at tight end in his first career NFL contest.
- Against L.A. Chargers (9/17), saw action as a reserve at tight end and on special teams.
- At Cleveland (9/24), played as a reserve at tight end and on special teams.
- Against Cincinnati (10/1), saw action as a reserve at tight end and caught two passes for 26 yards with his first career touchdown. Hauled in his first career catch, a 24-yarder down the seam, during the Titans' first touchdown drive in the second quarter. Got open in the back of the end zone and secured his first career touchdown on a two-yard pass from Derrick Henry late in the second stanza.
- At Indianapolis (10/8), made his first career NFL start at tight end and caught one pass for seven yards. Tied for the team lead with a special teams stop on coverage units.
- In London, against Baltimore (10/15), played as a reserve at tight end and caught one pass for 11 yards before leaving the game with an injury midway through the opening quarter.
- Against Atlanta (10/29), was inactive.
- At Pittsburgh (11/2), saw limited action as a reserve at tight end.
- At Tampa Bay (11/12), started at tight end and caught two passes for 16 vards
- At Jacksonville (11/19), started at tight end and hauled in one pass for seven yards.
- Against Carolina (11/26), saw action as a reserve at tight end and snared one reception for 11 yards.
- Against Indianapolis (12/3), played as a reserve at tight end and caught one pass for 16 yards.
- At Miami (12/11), was inactive.
- Against Houston (12/17), was inactive.
- · Against Seattle (12/24), dressed but did not play.

COLLEGE:

• In five seasons at Cincinnati (2018-22), Whyle appeared in 52 games with 20 starts and tallied 88 receptions for 1,062 yards with 15 touchdowns with all but two catches coming in his final three seasons. Collected All-AAC first-team accolades as a senior in 2022, solidifying himself as one of the nation's top all-around tight ends. Set the Cincinnati school record for career touchdown receptions by a tight end (15), breaking Brent Celek's mark.

AS A SENIOR (2022), Appeared in 12 games with 10 starts and collected All-AAC first-team honors. Selected as a team captain and hauled in 32 receptions for 326 yards with three touchdowns.

- At Arkansas (9/3), caught five passes for 38 yards.
- At Southern Methodist (10/22), brought in four receptions for 53 yards in a 29-27 victory.
- At Temple (11/19), tallied a career-high seven receptions for 70 in a 23-3 victory.

AS A JUNIOR (2021), played in 14 games with eight starts and earned All-AAC honorable mention accolades. Ranked second on the squad with six touchdowns to go along with his 332 receiving yards on 26 catches. Scored five touchdowns in four weeks from Oct. 23 to Nov. 12.

- Against Miami (Ohio) (9/4), opened the season with two catches for 32 yards with a touchdown in the win.
- Against Central Florida (10/16), named the Bearcats' Special Teams Player of the Week after blocking his first career punt.
- At Navy (10/23), notched four catches for 60 yards and two touchdowns.
- At Tulane (10/30), named Cincinnati's Offensive Player of the Week after registering four catches for 79 yards and another two touchdowns.
- At South Florida (11/12), tied his then career-high with five catches for 61 yards in the win.

AS A SOPHOMORE (2020), played in 10 games with two starts at tight end and led the team with 353 receiving yards on 28 catches with six touchdowns. Earned third-team All-America honors from Pro Football Focus and second-team All-AAC accolades. According to Pro Football Focus, he generated a 92.9 receiving grade and 2.94 yards per route run avg., both of which trailed only Kyle Pitts for the best among NCAA FBS tight ends.

- Against Austin Peay (9/19), posted three receptions for 61 yards and his first career touchdown in the season opener.
- Against Houston (11/7), snared a season-high five catches for 38 yards with a four-yard touchdown grab.
- At Central Florida (10/29), posted a career-high 81 yards and a 29-yard receiving score in a win.

AS A REDSHIRT FRESHMAN (2019), appeared in all 12 games as a reserve and made a pair of catches for 51 yards. Named to the 2019 AAC All-Academic Team.

- Against UCLA (8/29), notched his first career reception, hauling in a 19-yard pass.
- Against Connecticut (11/9), set a then career-best with a 32-yard catch.

AS A FRESHMAN (2018), redshirted after suffering a preseason injury in training camp which limited his availability early in the season. Utilized a new NCAA rule which allowed him to play in four games as a true freshman.

• Graduated from Cincinnati in the Fall of 2021 with a degree in criminal justice.

PERSONAL:

- Attended La Salle (Cincinnati, Ohio) High School and helped lead the program to a 50-8 record with three Ohio High School Athletic Association Division II titles.
- As a senior (2017), led the Lancers and ranked fourth in the GCL South with 37 receptions for 442 yards and three touchdowns. Received first-Team Division II All-Ohio and first-team All-Southwest District Division II honors by the Ohio Prep Sportswriters Association. Also earned first-team All-GCL South honors.
- As a junior (2016), caught 40 passes for 546 yards and six touchdowns as he helped the Lancers capture their third-consecutive state title. Earned first-team All-GCL South honors.
- Also competed in basketball.
- Son of Tim and Christine Whyle and has an older brother, Jacob.
- · Follow Whyle on Instagram at @joshwhyle.

- Follow Whyle on Twitter at @JoshWhyle81.
- Born Joshua James Whyle on Sept. 8, 1999 in Cincinnati, Ohio.

				JOSH	WHYL	.E'S C	OLLE	GE STA	ATISTIC	cs				
REGU	LAR SEASON				RECI	EIVING				RUSH	IING			
Year	Team	GP	GS	No	Yds	Avg	Lg	TD	Att	Yds	Avg	Lg	TD	
2018	Cincinnati	4	0	0	0	-	0	0	0	0	-	Ō	0	
2019	Cincinnati	12	0	2	51	25.5	32	0	0	0	-	0	0	
2020	Cincinnati	10	2	28	353	12.6	30	6	0	0	-	0	0	
2021	Cincinnati	14	8	26	332	12.8	31t	6	0	0	-	0	0	
2022	Cincinnati	12	10	32	326	10.2	35	3	0	0	-	0	0	
NFL T	otals	52	20	88	1,062	12.1	35	15	0	0	-	0	0	

Single-Game Highs

Receptions - 7 at Temple (11/19/22)

Receiving Yards - 81 at Central Florida (11/21/20)

Long Reception - 35 at Southern Methodist (10/22/22)

Touchdowns - 2 (Twice, last at Tulane 10/30/21)

						JO	SH V	VHY	LE'S	GAM	E- 8	Y-G	AM	Ε					
2023 Ten	nesse	ee Titans			RE	CEIVING				Dec 3		Ind	L	р	1	16	16.0	16	0
Date		Opp.	W/L	P/S	No	Yds	Avg	Lg	TD	Dec 11	@	Mia	W	IA					
Sept 10	@	NO	L	р	0	0	-	0	0	Dec 17		Hou	L	IA					
Sept 17		LAC	W	p	0	0	-	0	0	Dec 24		Sea	L	DNP					
Sept 24	@	Cle	L	p	0	0	-	0	0	Dec 31	@	Hou							
Oct 1		Cin	W	p	2	26	13.0	24	1	Jan 6/7		Jax							
Oct 8	@	Ind	L	S	1	7	7.0	7	0	Totals			5-10	11/3	9	94	10.4	24	1
Oct 15		Bal	L	р	1	11	11.0	11	0										
Oct 29		Atl	W	IA															
Nov 2	@	Pit	L	р	0	0	-	0	0										
Nov 12	@	TB	L	Š	2	16	8.0	10	0										
Nov 19	@	Jax	L	S	1	7	7.0	7	0										
Nov 26		Car	W	p	1	11	11.0	11	0	1									

				10	SH WH	IYLE'S	S NFL	STATIS	STICS					
REGU	LAR SEASON				RECI	EIVING				RUSH	IING			
Year	Team	GP	GS	No	Yds	Avg	Lg	TD	Att	Yds	Avg	Lg	TD	
2023	Tennessee	11	3	9	94	10.4	24	1	0	0	-	0	0	
NFL To	otals	11	3	9	94	10.4	24	1	0	0	-	0	0	

Single-Game Highs

Receptions - 2 (Twice, last at Tampa Bay 11/12/23)


Receiving Yards - 26 vs. Cincinnati (10/1/23)

Long Reception - 24 vs. Cincinnati (10/1/23)

Receiving Touchdowns - 1 vs. Cincinnati (10/1/23)

Additional Statistics

Special Teams Tackles - 1 (2023)



MALIK WILLIS

QUARTERBACK • 6'1" • 219 LBS • COLLEGE: LIBERTY

ACQUIRED: 3RD ROUND - 2022

NFL EXPERIENCE (NFL/TITANS): 2/2 • HOMETOWN: ATLANTA, GA. GAMES PLAYED/GAMES STARTED: 10/3 (PLAYOFFS: 0/0)

PRO: The Titans selected Malik Willis in the third round (86th overall) of the 2022 NFL Draft. During his first NFL season, he appeared in eight games with three starts at quarterback, totaling 276 passing yards, 123 rushing yards and one rushing score. The 6-foot-1-inch, 219-pound signal caller possesses a dynamic skill set that includes a strong, accurate arm and elusiveness as a runner. A native of Atlanta, Ga., he spent three total years at Liberty, including a 2019 redshirt campaign, after transferring from Auburn. During his two seasons as Liberty's starting signal caller, he directed the Flames to two bowl victories and led the FBS with 74 total passing (47) and rushing (27) touchdowns. He was the third quarterback drafted in 2022 after the Titans traded up four spots in the third round to select him.

CAREER HIGHLIGHTS:

- As a rookie in 2022, Willis saw action in eight games and recorded three starts. He won his first NFL start on Oct. 30, 2022 at Houston.
- In his final season at Liberty in 2021, Willis led the Flames to an 8-5 record and a bowl win. He completed 207 of 339 passes for 2,857 yards and 27 touchdowns to go along with 197 rushing attempts for 878 yards and 13 touchdowns.

TITANS TIDBITS:

- In recognition of his stellar play on the field and outstanding character off the gridiron, Willis was named the 2021 Bobby Bowden Trophy winner. The award is presented annually to "a college football player who epitomizes a student-athlete of faith and conducts himself as an exemplary model in the classroom, on the field, on the campus and in the community." The other two finalists for the 2021 award were Georgia kicker/punter Jake Camarda and Michigan defensive end Aidan Hutchinson.
- Willis' uncle James Anderson was a linebacker who played 10 seasons in the NFL, including time in 2014 with the Titans. Anderson also played with the Panthers (2006-12), Bears (2013) and Saints (2015). Willis' cousin Nigel Warrior was a defensive back at the University of Tennessee (2016-19) before playing in the NFL for the Ravens (2020) and Seahawks (2021).
- Willis says that one of his bucket list goals is to one day win the Walter Payton NFL Man of the Year Award.
- Off the field, Willis enjoys playing video games and lists Call of Duty, Madden NFL, NBA2K and FIFA as his favorites.

CAREER TRANSACTIONS:

• The Atlanta, Ga., native was selected by the Titans in the third round (86th overall) of the 2022 NFL Draft.

SEASON RECAPS:

2023 (2/0):

- At New Orleans (9/10), did not play as the backup quarterback.
- Against L.A. Chargers (9/17), did not play as the backup quarterback.
- At Cleveland (9/24), did not play as the backup quarterback.
- Against Cincinnati (10/1), did not play as the backup quarterback.
- At Indianapolis (10/8), did not play as the backup quarterback.
- In London, against Baltimore (10/15), entered the game early in the fourth quarter after Ryan Tannehill left the contest with an injury. Completed four of five passes for 74 yards. Rushed three times for 17 yards.
- Against Atlanta (10/29), saw limited action as a reserve under center and rushed twice for four yards.
- At Pittsburgh (11/2), did not play as the backup quarterback.
- At Tampa Bay (11/12), did not play as the backup quarterback.
- At Jacksonville (11/19), was inactive as the third quarterback.

- Against Carolina (11/26), was inactive as the third quarterback.
- Against Indianapolis (12/3), was inactive as the third quarterback.
- At Miami (12/11), was inactive as the third quarterback.
- Against Houston (12/17), was inactive as the third quarterback.
- Against Seattle (12/24), did not play as the backup quarterback.

2022 (8/3): Saw action in eight games with three starts at quarterback during his rookie campaign. Completed 31 of 61 passes for 276 yards with three interceptions. Carried the ball 27 times for 123 yards with a rushing score. Did not play as the backup quarterback in nine contests.

- At Buffalo (9/19), entered the game at quarterback late in the third quarter and completed one of four passes for six yards. Rushed four times for 16 yards.
- Against Indianapolis (10/23), saw limited action as a reserve at quarterback.
- At Houston (10/30), made his first career start and earned his first career victory. Completed six of 10 passes for 55 yards with an interception. Rushed five times for 12 yards. Became the sixth rookie quarterback in franchise history and the first since Marcus Mariota in 2015 to win his first NEL start
- At Kansas City (11/6), started at quarterback and completed five of 16 passes for 80 yards. Rushed eight times for 40 yards. Kickstarted the Titans' first touchdown drive with a 16-yard pass to Austin Hooper along the sideline in the second quarter. Set up the Titans' second touchdown with an 18-yard, back-shoulder throw to Hooper to the Chiefs' two-yard line in the second stanza.
- At Philadelphia (12/4), played as a reserve late in the fourth quarter and completed two of four passes for 16 yards. Rushed once for eight yards.
- At L.A. Chargers (12/18), played a series as a reserve in the second quarter after Ryan Tannehill left the game with an injury. Completed three of four passes for 20 yards. Rushed once for eight yards.
- Against Houston (12/24), started at quarterback and completed 14 of 23 passes for 99 yards with two interceptions. Rushed seven times for 43 yards with his first career rushing touchdown. Extended the Titans' first touchdown drive with a three-yard sneak on fourth-and-one in the first quarter. Gave the Titans a 14-10 lead with a 14-yard touchdown run off left tackle in the third quarter.

COLLEGE:

- Played two seasons at Liberty after spending his first two collegiate seasons at Auburn. In four total seasons, he appeared in 38 games with 23 starts, completing 388 of 618 passes for 5,186 yards and 48 touchdowns with 18 interceptions. He also rushed for 2,131 yards and 29 touchdowns on 366 career rushing attempts. His 74 total passing and rushing touchdowns from 2020 to 2021 ranked first among all FBS players. His record in 23 career starts was 17-6, all with Liberty, including two bowl victories.
- As a senior at Liberty in 2021, started all 13 games at quarterback. Completed 207 of 339 passing attempts for 2,857 yards and 27 touchdowns, and he also led Liberty in rushing with 878 yards and 13 touchdowns on 197 carries. Honors included Bobby Bowden Trophy, Davey O'Brien National Quarterback Award semifinalist, Maxwell Award semifinalist, Phil Steele Postseason All-Independent first team and 2022 Reese's Senior Bowl invitation. His 3,736 total offensive yards ranked second in program history for a single season. Broke his own single-season school record with 40 total touchdowns. Ranked eighth in the country in points responsible for (242/18.6 per game), 18th in passing touchdowns, 20th in total offense (287.7 yards per game) and 20th in passing yards per completion (13.83).

- As a junior at Liberty in 2020, started all 10 games in which he played in his first season as Liberty's quarterback after sitting out 2019 due to transfer rules. Won each of his first seven career starts. Completed 170 of 265 passes for 2,260 yards, 20 touchdowns and six interceptions. Added 141 rushing attempts for 944 yards and 14 touchdowns. Had at least one rushing touchdown in eight of his 10 games. Led all FBS quarterbacks in rushing yards and touchdowns. Other national rankings included eighth in points responsible for (204) and points responsible for per game (20.4); ninth in total offense (320.4 yards per game); 11th in total touchdowns (14); 17th in passing efficiency (156.2); and 16th in passing touchdowns.
- Redshirted under transfer rules during his first year at Liberty in 2019.
- As a sophomore in 2018, appeared in eight games at Auburn, completing five of his seven pass attempts for 24 yards. Added 12 rushing attempts for 88 yards and one touchdown.
- As a freshman in 2017, saw action in seven games at Auburn, completing six of his seven pass attempts for 45 yards and one touchdown. Added 16 rushing attempts for 221 yards and a score.
- Graduated from Liberty in December 2020 with a degree in interdisciplinary studies with a focus in business and sports management. He entered the NFL in 2022 three classes from receiving an MBA.

PERSONAL:

- Attended Roswell (Atlanta, Ga.) High School as a senior after transferring from Westlake (Atlanta, Ga.) High School.
- Led the Roswell Hornets to the Class 7A state title game as a senior.
 Passed for 2,562 yards, rushed for 1,033 yards, and accounted for 37 total touchdowns.
 Named Class 7A AJC offensive player of the year and first-team All-State.

- Also played high school baseball as a shortstop, third baseman, catcher and pitcher.
- Son of Shastca Grier and Harold Willis with one brother and one sister.
- Follow Willis on Twitter and Instagram at @malikwillis.
- Follow Willis on Tiktok at @malikwillisQB.
- Born Malik Antonio Willis on May 25, 1999 in College Park, Ga.

					ge- 1 1									MAL								
RUSH + PASS				ISHING			D 41		01					ASSING		•		D/0		ee Titans	ness	
Touchdowns	Yards	TD	Lg	Avg	Yds	Att	Rating	Lst	Sk	Lg	Int	TD	ds/Att	Yds Y	Pct	Cmp	Att	P/S	W/L	Opp		Date
	00		•	4.0	40		00.0	•	•	•	•		4.5	•	05.0			DNP	L	NYG	_	Sept 11
	22	0	8	4.0	16	4	39.6	0	0	6	0	0	1.5	6	25.0	1	4	р	L	Buf	@	Sept 19
																		DNP	W	LV	_	Sept 25
																		DNP	W	Ind	@	Oct 2
																		DNP	W	Was	@	Oct 9
	0	0	0	-	0	0	-	0	0	0	0	0	-	0	-	0	0	р	W	Ind		Oct 23
	67	0	6	2.4	12	5	35.4	15	3	16	1	0	5.5	55	60.0	6	10	S	W	Hou	@	Oct 30
	120	0	17	5.0	40	8	49.0	23	3	48	0	0	5.0	80	31.3	5	16	S	L	KC	@	Nov 6
	-4	0	-4	-4.0	-4	1	-	0	0	0	0	0	-	0	-	0	0	р	W	Den		Nov 13
																		DNP	W	GB	@	Nov 17
																		DNP	L	Cin		Nov 27
	24	0	8	8.0	8	1	60.4	0	0	10	0	0	4.0	16	50.0	2	4	р	L	Phi	@	Dec 4
		-					-											DNP	Ĺ	Jax	-	Dec 11
	28	0	8	8.0	8	1	85.4	0	0	7	0	0	5.0	20	75.0	3	4	р	Ĺ	LAC	@	Dec 18
14r	142	1	14t	6.1	43	7	34.5	11	4	15	2	0	4.3	99	60.9	14	23	S	Ĺ	Hou	_	Dec 24
1-11		.		0.1	10	'	0 1.0			10	-	v	1.0	00	00.0			DNP	Ĺ	Dal		Dec 29
																		DNP	Ī	Jax	@	Jan 7
	399	1	17	4.6	123	27	42.8	49	10	48	3	0	4.5	276	50.8	31	61	8/3	7-10	υαλ	&	Totals
	333	'	"	7.0	120	21	72.0	70	10	70	J	v	7.0	210	30.0	31	01	0/3	1-10			lotais
RUSH + PASS	COMBINED			ISHING	RU	ı								ASSING	P				S	ee Titans	ness	2023 Ter
Touchdowns	Yards	TD	Lg	Avg	Yds	Att	Rating	Lst	Sk	Lg	Int	TD	ds/Att	Yds Y	Pct	Cmp	Att	P/S	W/L	Opp		Date
			Ī	_			_									·		DNP	L	NO	@	Sept 10
																		DNP	W	LAC		Sept 17
																		DNP	L	Cle	@	Sept 24
																		DNP	W	Cin		Oct 1
																		DNP	Ĺ	Ind	@	Oct 8
	91	0	11	5.7	17	3	118.8	30	4	48	0	0	14.8	74	80.0	4	5	р	Ĺ	Bal	-	Oct 15
	4	0	4	2.0	4	2		0	0	0	0	0		0	-	0	0	р	W	Atl		Oct 29
		١	7	0	7	_		U	v	v	U	U		U		U	U	DNP	Ľ	Pit	@	Nov 2
																		DNP	Ĺ	TB	@	Nov 12
	1																	IA	L	Jax	@	Nov 12
																		IA	_		w	
																			\/\/	Car		
																			W	Car		Nov 26
																		IA	L	Ind		Dec 3
																		IA IA	L W	Ind Mia	@	Dec 3 Dec 11
																		IA IA IA	L W L	Ind Mia Hou	@	Dec 3 Dec 11 Dec 17
																		IA IA	L W	Ind Mia Hou Sea	-	Dec 3 Dec 11 Dec 17 Dec 24
																		IA IA IA	L W L	Ind Mia Hou Sea Hou	@	Dec 3 Dec 11 Dec 17 Dec 24 Dec 31
	95	0	11	4.2	21	5	118.8	30	4	48	0	0	14.8	74	80.0	4	5	IA IA IA	L W L	Ind Mia Hou Sea	-	Dec 3 Dec 11 Dec 17 Dec 24

MALIK WILLIS' NFL STATISTICS REGULAR SEASON PASSING RUSHING Year Team GP/GS Att Cmp Pct Yds Yd/Att INT Yds TD TD Lg Sk Rat Att Yds Avg Lg 2022 TEN 8/3 61 31 50.8 276 4.5 0 3 48 10 49 42.8 27 123 4.6 17 1 2023 TEN 2/0 5 4 80.0 74 14.8 0 0 48 4 30 118.8 5 21 4.2 0 11 **NFL Totals** 10/3 66 35 53.0 350 5.3 0 3 48 14 79 49.4 32 144 4.5 17 1

Regular Season Career record as starter: 1-2 (.333)

Single-Game Highs

Attempts - 23 vs. Houston (12/24/22) Completions - 14 vs. Houston (12/24/22) Passing Yards - 99 vs. Houston (12/24/22)

Touchdown Passes -

Long Completion - 48 at Kansas City (11/6/22) Completion Percentage - 60.9 vs. Houston (12/24/22) Rushes - 8 at Kansas City (11/6/22) Rushing Yards - 43 vs. Houston (12/24/22) Long Rush - 17 at Kansas City (11/6/22) Rushing Touchdowns - 1 vs. Houston (12/24/22)

Additional Statistics

Misc. Tackles - 1 (2022) Fumble Recoveries - 1 (2022)



13 TY ZENTNER

PUNTER • 6'2" • 199 LBS • COLLEGE: KANSAS STATE

ACQUIRED: FREE AGENT - 2023

NFL EXPERIENCE (NFL/TITANS): ROOKIE • HOMETOWN: TOPEKA, KAN.

GAMES PLAYED/GAMES STARTED: 7/0 (PLAYOFFS: 0/0)

PRO: The Titans signed Ty Zentner to the practice squad during the 2023 season following the season-ending injury to Ryan Stonehouse. The 6-foot-2-inch, 199-pounder originally entered the NFL as an undrafted rookie with the Philadelphia Eagles before being signed by the Houston Texans. The Kansas State product appeared in four games with the Texans earlier in 2023, punting 14 times for 590 yards.

CAREER HIGHLIGHTS:

Zentner ade the game-winning 31-yard overtime field goal during the Big
 12 Championship against Texas Christian.

TITANS TIDBITS:

- Zentner is one of four FBS player and the only one from a Power 5 school to handle a majority of their team's punting, kickoffs, and field goals and extra points attempts in 2022.
- Zentner did not start playing football until he was a senior in high school
 after playing soccer his entire life. Earned three letters in soccer and two
 in basketball in high school. As a goalkeeper, he received multiple all-state
 honors. He also won a state championship in basketball while making the
 all-state team.

CAREER TRANSACTIONS:

- The Topeka, Kan., native was originally signed by the Philadelphia Eagles as a rookie free agent on May 5, 2022.
- · Waived by the Eagles on Aug. 19, 2023.
- Signed by the Houston Texans on Aug. 25, 2023.
- Waived by the Texans on Aug. 29 2023 and signed to the team's practice squad two days later.
- Activated from the Texans practice squad to the active roster standard elevation on Sept. 9, 2023.
- Signed to the Texans active roster from the practice squad on Sept. 13, 2023.
- Waived by the Texans on Oct. 2, 2023.
- Signed by the Titans to the team's practice squad on Dec. 6, 2023.
- Signed by the Titans to the active roster from the practice squad on Dec. 11, 2023.

SEASON RECAPS:

2023 (4/0 - Houston; 3/0 - Tennessee): Played in four games for the Houston Texans and recorded 14 punts for 590 yards with two touchbacks and two inside of the 20-yard line for a gross average of 42.1 and net average of 38.6 yards per punt. Made his NFL debut against Baltimore with the Texans (9/10/23).

- At Baltimore (9/10), punted four times for 176 yards (44.0 avg.).
- At Jacksonville (9/24), punted four times for 173 yards (43.3 avg.) with a long of 54 yards and placed one inside the 20-yard line.
- At Miami (12/11), made his Titans debut and punted five times for 244 yards (48.8 avg.) with two kicks placed inside the 20-yard line. Flipped field position with a 53-yard punt that was fair caught at the Dolphins' 12-yard line in the first quarter. Pinned Miami deep in their own territory with a 50-yard punt that was fair caught at the Dolphins' nine-yard line.
- Against Houston (12/17), punted a career-high eight times for 362 yards (45.3 avg.) with one kick placed inside the 20-yard line. Pinned the Texans deep in their own territory with a 47-yard punt that was downed at the Houston three-yard line late in the third quarter. Launched a 58-yard punt in the final minute of the fourth quarter.

• Against Seattle (12/24), punted three times for 117 yards (39.0 avg.) with two kicks placed inside the 20-yard line. Handled kickoff duties for the first time in his NFL career. Kicked off four times with two reaching the end zone and one resulting in a touchback. Pinned Seattle deep in their own territory with a 36-yard punt that was downed at the Seahawks' six-yard line in the opening stanza. Placed a 34-yard punt that was fair caught at the Seattle eight-yard line in the third quarter.

COLLEGE:

- Appeared in 41 games over four seasons at Kansas State (2019-22). Served as the primary kickoff man each of the last three season, the primary punter the final two seasons and field goal kicker during the second half of his final campaign. Finished second in school history in career punting average (43.37). He earned All-Big 12 honors in two of his seasons: second team (2022) and honorable mention (2021). Started his career at Butler Community College.
- As a graduate (2022), earned All-Big 12 Second Team honors as a punter after averaging 44.5 yards on 59 punts with 27 punts landing inside the opponent's 20-yard line, a career best, and 22 traveling at least 50 yards. His season average ranked second in school history, 18th nationally and second in the Big 12. Set the school's single-season record for field goal percentage (min. 10 attempts) as he was true on all 11 tries after taking over place kicking duties prior to the Oklahoma State game. Also connected on all 31 extra points attempts, the 13th perfect season in school history (min. 20 attempts). Totaled 51 touchbacks on 86 kickoffs (59.3 percent) during the season. One of four FBS players and the only one at a Power 5 school to handle a majority of the team's punting, kickoffs and field goals/extra points during the 2022 season.
- As a senior (2021), served as the primary punter and kickoff specialist for all 13 games en route to Honorable Mention All-Big 12 accolades. Finished the year with a 43.7-yard punting average to tie for fifth in school history. His average would have ranked second in the Big 12 had he punted eight more times to reach the required minimum. Average was buoyed by 16 punts that traveled 50 or more yards, while he only had four touchbacks. Filled in as placekicker in the Wildcats' win over Louisiana State in the Texas Bowl, connecting on all six extra-point attempts.
- As a junior (2020), served as the primary kickoff man and split punting duties throughout all 10 games. Punted 28 times for a 40.8-yard average with 14 punts landing inside the opponents' 20-yard line and none of his attempts going for touchbacks. Ranked third in the Big 12 in average. Also kicked off 47 times for a 60.1-yard average and 29 touchbacks. Earned First Team Academic All-Big 12 honors.
- As a redshirt junior (2019), transferred to Kansas State after the 2018 season. Served as a kickoff specialist in four games as he retained his redshirt. Held a 60.3-yard average and had 14 touchbacks on 18 kickoffs.
- As a sophomore (2018), held a 39.5-yard average on 64 punts as a sophomore at Butler Community College, landing 28 inside the 20-yard line. Was nine of 16 on field goal attempts and 31 of 37 on extra point attempts. Rated the best junior college kicker in the Class of 2019 by ESPN. Earned first team all-conference as a punter, helping Butler Community College to an 8-4 record that included a a win in the Midwest Classic Bowl.
- Graduated from Kansas State in May 2022 with a degree in physical education/health.

PERSONAL:

• Attended Shawnee Heights (Kan.) High School where he earned honorable mention all-state honors from the Topeka Capital-Journal and

Wichita Eagle as a senior in 2016.

- Lettered three years in soccer and two years in basketball. Was a goalkeeper for the Thunderbirds, earning two all-state honors. Was a starter on the basketball team that captured the Class 5A state championship his senior year when he was named to the all-state tournament team.
- Son of Arlen and Sunni Zentner. Has one brother, Aaron.
- Follow Zentner on Twitter and Instagram at @tyxzentner
- Born Ty Zentner on June 7, 1998 in Topeka, Kan.

						ı	TY 2	ZENI	ME	R'S	GAM	E-B	Y-G/	ME							
2023 Hou	ston Texa	ns									2023 Ten	nessee Tit	ans								
Date	Орр	W/L	No	Yds	Avg	Net	TB	In 20	Lg	Blk	Date	Opp	W/L	No	Yds	Avg	Net	TB	In 20	Lq	Blk
Sept 10	@ Bal	L	4	176	44.0	39.0	1	0	48	0	Dec 11	@ Mia	W	5	244	48.8	44.8	1	2	53	0
Sept 17	Ind	L	3	127	42.3	35.7	1	0	51	0	Dec 17	Hou	L	8	362	45.3	38.6	1	1	58	0
Sept 24	@Jax	W	4	173	43.3	43.3	0	1	54	0	Dec 24	Sea	L	3	117	39.0	39.0	0	2	47	0
Oct 1	Pit	W	3	114	38.0	35.0	0	1	42	0	Dec 31	@ Hou									
Totals		2-2	14	590	42.1	38.6	2	2	54	0	Jan 6/7	Jax									
											Totals		1-2	16	723	45.2	40.6	2	5	58	0
											l										

			TY Z	ENTNE	R'S N	FL ST/	ATISTIC	CS				
REGUI	LAR SEASON			P	UNTING							
Year	Team	GP	No.	Yds	Avg	Ret	Yds	TB	In	Lg	Blk	Net
2023	Houston	4	14	590	42.1	3	9	2	2	54	0	38.6
2023	Tennessee	3	16	723	45.2	2	33	2	5	58	0	40.6
NFL To	otals	7	30	1,313	43.8	5	42	4	7	58	0	39.7

Additional Statistics

Single-Game Highs

Punts - 8 vs. Houston (12/17/23)

Yards - 362 vs. Houston (12/17/23)

Gross Avg. - 48.8 at Miami (12/11/23)

Net Avg. - 44.8 at Miami (12/11/23)

Long Punt - 58 vs. Houston (12/17/23)

In20 - 2 (Twice, last vs. Seattle 12/24/23)



TENNESSEE TITANS NESSEE TITANS SECTION 1997 SECTION 199

WEEK 16 / THROUGH MONDAY, DECEMBER 25, 2023

OFFENSE	NY-J	Clev.	Det.	Dal.	Ariz.	Phil.	Atl.	Chi.
GAMES (Won-Lost)	6-9	10-5	11-4	10-5	3-12	11-4	7-8	6-9
FIRST DOWNS	230 62	292 107	335	337	274	341 135	297 110	287 123
Rushing Passing	143	156	112 201	103 194	100 146	135 177	110 165	149
Penalty	25	29	22	40	28	29	22	15
YDS GAINED (tot)	3952	5038	5911	5493	4594	5450	4987	4871
Avg per Game	263.5	335.9	394.1	366.2	306.3	363.3	332.5	324.7
RUSHING (net)	1355	1786	2116	1728	1938	1966	1947	2132
Avg per Game	90.3	119.1	141.1	115.2	129.2	131.1	129.8	142.1
Rushes Yards per Rush	325 4.2	466 3.8	446 4.7	418 4.1	393 4.9	463 4.2	473 4.1	472 4.5
PASSING (net)	2597	3252	3795	3765	2656	3484	3040	2739
Avg per Game	173.1	216.8	253.0	251.0	177.1	232.3	202.7	182.6
Passes Att.	536	569	539	536	494	503	463	465
Completed	316	323	365	368	308	330	289	290
Pct Completed	59.0	56.8	67.7	68.7	62.3	65.6	62.4	62.4
Yards Gained Sacked	3042 61	3536 41	3984 29	4006 37	2936 40	3680 34	3277 37	3005 42
Yards Lost	445	284	189	241	280	196	237	266
Had intercepted		20	10	8	11	13	11	15
Yards Opp Ret	278	375	166	107	120	183	141	137
Opp TDs on Int	1	3	2	0	2	2	1	2
PUNTS	87	80	48	40	61	46	67	60
Avg Yards	49.4	49.5	45.5	52.0	49.5	48.2	46.9	45.9
PUNT RETURNS Avg Return	25 9.6	40 8.4	22 9.4	17 5.5	26 9.0	28 14.6	29 6.9	21 8.0
Returned for TD	1	0.4	0	0	0	0	0.9	0
KICKOFF RETURNS	18	10	18	17	14	11	14	17
Avg Return	22.7	24.2	21.9	21.4	20.8	19.6	16.9	22.1
Returned for TD	0	0	0	0	0	0	0	0
PENALTIES	111	104	87	108	91	89	75	93
Yards Penalized FUMBLES BY	866 28	836 23	788 18	910 11	807 20	726 20	653 22	788 23
Fumbles Lost	28 16	23 12	18	5	20 6	10	10	23 10
Opp Fumbles	26	19	14	18	9	20	21	17
Opp Fum Lost	8	9	6	8	6	9	8	5
POSS. TIME (avg)	28:31	33:08	31:41	31:49	28:09	31:39	29:47	31:50
TOUCHDOWNS	19	35	52	50	30	44	28	33
Rushing	6	14	24	13	15	22	13	13
Passing Returns	10 3	19 2	27 1	30 7	14 1	20 2	14 1	18 2
EXTRA-PT KICKS	3 14/15	24/26	44/47	42/45	17/18	40/41	23/24	27/29
2-PT CONVERSIONS	2/3	6/9	3/5	4/5	3/12	1/2	2/4	1/4
FIELD GOALS/FGA	31/32	33/36	16/18	33/33	24/27	28/30	30/33	29/31
POINTS SCORED	231	345	412	451	275	392	287	314
DEFENCE	MV_ T	Clore	Dot	Do I	Ami =	Dh:1	λ - 1	Chi.
DEFENSE POINTS ALLOWED	NY-J 315	Clev. 311	Det. 355	Dal. 286	Ariz. 403	Phil. 366	Atl. 288	345
OPP FIRST DOWNS	272	214	298	278	334	310	271	268
Rushing	99	71	81	98	127	88	83	70
Passing	138	116	182	143	179	193	158	177
Penalty	35	27	35	37	28	29	30	21
OPP YARDS GAINED	4422	3905	4882	4495	5445	5190	4626	4772
Avg per Game OPP RUSHING(net)	294.8 1893	260.3 1503	325.5 1359	299.7 1735	363.0 2205	346.0 1428	308.4 1663	318.1 1210
Avg per Game	126.2		90.6	115.7	147.0	95.2	110.9	80.7
Rushes	468	369	365	411	473	340	427	337
Yards per Rush	4.0	4.1	3.7	4.2	4.7	4.2	3.9	3.6
OPP PASSING(net)	2529	2402	3523	2760	3240	3762	2963	3562
Avg per Game	168.6	160.1	234.9	184.0	216.0	250.8	197.5	237.5
Passes Att. Completed	463 282	462 254	506 315	446 268	454 312	587 375	489 298	552 370
Pct Completed	60.9	55.0	62.3	60.1	68.7	63.9	60.9	67.0
Sacked	40	44	34	41	33	40	36	27
Yards Lost	256	310	298	262	233	246	212	187
INTERCEPTED BY	14	16	13	13	10	7	8	18
Yards Returned	161	104	162	249	98	108	124	236
Returned for TD	1	1	1	5	0	1	1	2
OPP PUNT RETURNS Avg return	45 11.2	40 9.8	20 7.8	21 10.1	35 10.0	27 8.1	27 11.7	28 12.6
OPP KICKOFF RET	6	24	25	5	6	14	9	14
Avg return	14.7	20.7	20.5	24.2	22.2	29.8	23.0	25.0
OPP TOUCHDOWNS	31	38	42	33	48	44	26	40
Rushing	13	14	15	13	19	10	6	7
Passing	16	19	24	19	27	31	19	28
Returns	2	5	3	1	2	3	1	5

WEEK 16 / THROUGH MONDAY, DECEMBER 25, 2023

OFFENSE	Car.	Jax	L.V.	Ind.	LA-R	NY-G	Miami	Balt.
GAMES (Won-Lost)	2-13	8-7	7-8	8-7	8-7	5-10	11-4	12-3
FIRST DOWNS	279	300	244	287	310	228	324	322
Rushing Passing	101 143	87 178	69 151	94 165	96 181	81 120	102 201	132 156
Penalty	35	35	24	28	33	27	21	34
YDS GAINED (tot)	4187	5093	4193	5016	5459	3956	6172	5581
Avg per Game	279.1		279.5	334.4	363.9	263.7	411.5	372.1
RUSHING (net)	1581	1409	1329	1698	1831	1660	2046	2395
Avg per Game Rushes	105.4 401	93.9 395	88.6 357	113.2 413	122.1 418	110.7 404	136.4 411	159.7 484
Yards per Rush	3.9	3.6	3.7	4.1	4.4	4.1	5.0	4.9
PASSING (net)	2606	3684	2864	3318	3628	2296	4126	3186
Avg per Game	173.7	245.6	190.9	221.2	241.9	153.1	275.1	212.4
Passes Att.	536	553	478	527	525	443	501	444
Completed Pct Completed	320 59.7	366 66.2	298 62.3	327 62.0	320 61.0	286 64.6	354 70.7	294 66.2
Yards Gained	3039	3919	3123	3517	3820	2721	4288	3395
Sacked	56	38	35	39	28	77	27	36
Yards Lost	433	235	259	199	192	425	162	209
Had intercepted	9	12	18	10	10	10	11	7
Yards Opp Ret Opp TDs on Int	165 3	110 0	88 1	101 0	93 1	233 2	263 3	89 1
PUNTS	70	57	66	62	57	85	45	58
Avg Yards	47.1	47.5	50.9	47.0	47.7	46.1	45.0	46.7
PUNT RETURNS	32	25	23	26	26	28	27	28
Avg Return	8.2	10.4	10.5	9.3	6.8	6.2	9.8	14.7
Returned for TD KICKOFF RETURNS	1 22	0 24	0 10	0 7	0 9	0 13	0 15	1 11
Avg Return	27.2	23.6	23.6	24.4	16.1	19.2	24.5	19.8
Returned for TD	0	0	0	0	0	0	0	0
PENALTIES	97	76	68	87	84	79	88	92
Yards Penalized FUMBLES BY	801 22	589 28	575 14	619 19	684 9	625 22	701 23	884 20
Fumbles Lost	8	16	6	11	4	7	23 9	9
Opp Fumbles	9	17	15	23	11	22	17	18
Opp Fum Lost	3	11	9	9	4	10	10	10
POSS. TIME (avg)	31:35	30:22	28:05	28:56	30:37	29:11	30:46	31:17
TOUCHDOWNS	23	37 1 E	31	39 17	37 1 <i>4</i>	23	57 26	46
Rushing Passing	7 13	15 20	10 16	17 17	14 23	7 13	26 27	24 20
Returns	3	2	5	5	0	3	4	2
EXTRA-PT KICKS	17/20	31/31	27/27	33/34	29/31	20/20	55/56	42/43
2-PT CONVERSIONS		3/6	2/4	3/4	3/5	1/3	0/1	2/2
FIELD GOALS/FGA POINTS SCORED	25/29 236	24/31 331	22/26 285	27/34 354	32/43 357	18/25 214	22/26 463	31/36 417
TOTNID BCOKED	250	331	203	551	337	211	103	117
DEFENSE	Car.	Jax	L.V.	Ind.	LA-R	NY-G	Miami	Balt.
POINTS ALLOWED	381	343	294	372	332	371	314	244
OPP FIRST DOWNS Rushing	281 108	288 89	297 104	304 114	292 92	311 118	271 90	270 82
Passing	147	183	168	163	175	168	157	154
Penalty	26	16	25	27	25	25	24	34
OPP YARDS GAINED	4452	5377	4990	5271	5055	5459	4447	4459
Avg per Game OPP RUSHING(net)	296.8 1813	358.5 1520	332.7 1833	351.4 1961	337.0 1586	363.9 2013	296.5 1362	297.3 1551
Avg per Game	120.9	101.3	122.2	130.7	105.7	134.2	90.8	103.4
Rushes	444	380	430	465	384	428	365	351
Yards per Rush	4.1	4.0	4.3	4.2	4.1	4.7	3.7	4.4
OPP PASSING(net)	2639	3857	3157	3310	3469	3446	3085	2908
Avg per Game Passes Att.	175.9 425	257.1 558	210.5 507	220.7 495	231.3 537	229.7 512	205.7 508	193.9 576
Completed	272	368	341	320	324	327	331	344
Pct Completed	64.0	65.9	67.3	64.6	60.3	63.9	65.2	59.7
Sacked	21	32	40	47	32	25	52	54
Yards Lost	155	218	247	284	218	191	348	420
INTERCEPTED BY Yards Returned	8 203	14 208	12 268	15 256	9 100	14 378	13 262	16 224
Returned for TD	203	2	3	3	0	3	4	1
OPP PUNT RETURNS	29	20	28	34	26	38	15	27
Avg return	6.7	6.7	8.9	9.3	14.2	6.9	7.0	12.6
OPP KICKOFF RET	19 24.0	14 25.4	26 22.4	14 25.8	11 26.9	14 24.2	13 27.4	17 22.6
Avg return OPP TOUCHDOWNS	24.0 47	25.4 40	33	25.8 39	26.9 35	24.2 43	27.4 37	22.6 22
Rushing	23	13	13	21	11	21	13	5
Passing	19	25	19	17	22	19	19	15
Returns	5	2	1	1	2	3	5	2

OFFENSE	N.E.	Buff.	N.O.	T.B.	S.F.	Wash.	Tenn.	Hou.
GAMES (Won-Lost)	4-11	9-6	7-8	8-7	11-4	4-11	5-10	8-7
FIRST DOWNS	239	336	290	273	335	297	268	293
Rushing	83	137	94	70	126	91	92	72
Passing	142	177	173	172	183	175	141	193
Penalty	14	22	23	31	26	31	35	28
YDS GAINED (tot)	4283	5612	5022	4744	6065	4912	4399	5202
Avg per Game	285.5	374.1	334.8	316.3	404.3	327.5	293.3	346.8
RUSHING (net)	1436	1957	1480	1339	2080	1480	1618	1476
Avg per Game	95.7	130.5	98.7	89.3	138.7	98.7	107.9	98.4
Rushes	370	439	410	395	431	328	397	388
Yards per Rush	3.9	4.5	3.6	3.4	4.8	4.5	4.1	3.8
PASSING (net)	2847	3655	3542	3405	3985	3432	2781	3726
Avg per Game	189.8	243.7	236.1	227.0	265.7	228.8	185.4	248.4
Passes Att.	501	511	544	503	437	580	441	534
Completed	323	340	359	322	298	370	269	328
Pct Completed	64.5	66.5	66.0	64.0	68.2	63.8	61.0	61.4
Yards Gained	3095	3778	3753	3598	4158	3848	3160	4101
Sacked	38	20	31	35	30	60	56	44
Yards Lost	248	123	211	193	173	416	379	375
Had intercepted	16	15	11	8	12	17	10	8
Yards Opp Ret	371	75	181	28	111	249	72	139
Opp TDs on Int	3	0	2	0	1	4	1	1
PUNTS	85	44	65	66	47	70	72	71
Avg Yards	47.1	45.5	42.7	50.3	48.1	45.1	50.2	46.2
PUNT RETURNS	29	28	28	23	30	34	40	25
Avg Return	6.1	8.8	12.4	9.3	8.0	8.1	7.7	8.8
Returned for TD	0	0	1	0	0	0	0	0
KICKOFF RETURNS	14	15	20	16	19	21	18	21
Avg Return	22.6	20.5	21.3	20.4	21.5	25.0	20.7	26.8
Returned for TD	0	0	0	0	0	0	0	2
PENALTIES	83	96	88	92	93	78	102	102
Yards Penalized	621	810	800	698	835	622	838	862
FUMBLES BY	17	17	11	18	13	19	17	16
Fumbles Lost	7	9 20	7 13	6 24	5 16	10	8 18	6 17
Opp Fumbles	19 7	20 11	8	2 4 11	16	15 10	18	8
Opp Fum Lost POSS. TIME (avg)	28:13	31:17	30:38	29:42	30:48	30:12	29:29	29:14
TOUCHDOWNS	24	48	36	35	55	30.12	29.29	35
Rushing	7	20	11	8	24	14	14	9
Passing	16	27	22	26	30	22	12	24
Returns	1	1	3	1	1	1	1	2
EXTRA-PT KICKS	21/22	43/44	32/32	32/32	55/55	30/33	24/26	27/28
2-PT CONVERSIONS	0/2	3/4	4/4	2/3	0/0	3/4	1/1	2/7
FIELD GOALS/FGA	15/23	22/27	25/32	26/28	19/22	17/22	28/29	29/33
POINTS SCORED	212	403	331	326	444	309	274	328
DEFENSE	N.E.	Buff.	N.O.	T.B.	S.F.	Wash.	Tenn.	Hou.
POINTS ALLOWED	322	276	297	302	267	453	321	331
OPP FIRST DOWNS	273	281	273	306	288	305	294	300
Rushing	81	84	96	87	85	103	91	96
Passing	170	166	146	198	173	181	165	172
Penalty	22	31	31	21	30	21	38	32
OPP YARDS GAINED	4592	4653	4824	5343	4684	5764	5023	5075
Avg per Game	306.1	310.2	321.6	356.2	312.3	384.3	334.9	338.3
OPP RUSHING(net)	1272	1669	1903	1381	1354	1840	1638	1363
Avg per Game	84.8	111.3	126.9	92.1	90.3	122.7	109.2	90.9
Rushes	401	365	422	358	319	412	429	410
Yards per Rush	3.2	4.6	4.5	3.9	4.2	4.5	3.8	3.3
OPP PASSING(net)	3320	2984	2921	3962	3330	3924	3385	3712
Avg per Game	221.3	198.9	194.7	264.1	222.0	261.6	225.7	247.5
Passes Att.	525	499	491	559	569	530	496	515
Completed	347	330 66.1	286 58.2	368 65.8	376	340	334 67.3	351 68.2
Pct Completed Sacked	66.1 34	50	58.∠ 31	44	66.1 45	64.2 38	67.3	68.∠ 39
Yards Lost	232	310	220	304	287	164	303	297
INTERCEPTED BY	434 9	13	220 14	13	287 19	16 4 7	303 4	297 14
Yards Returned	96	98	95	93	306	78	82	63
Returned for TD	0	1	1	1	1	0	1	0
OPP PUNT RETURNS	36	18	25	33	19	31	25	24
Avg return	10.4	13.1	5.2	11.4	10.1	8.1	11.2	6.0
OPP KICKOFF RET	17	27	12	22	32	3	30	24
Avg return	20.7	19.6	18.8	18.7	23.3	27.3	23.2	22.5
OPP TOUCHDOWNS	34	29	30	32	27	51	29	36
Rushing	11	11	10	11	9	13	10	18
Passing	19	17	18	21	17	33	17	17
Returns	4	1	2	0	1	5	2	1

WEEK 16 / THROUGH MONDAY, DECEMBER 25, 2023

		_				_		
OFFENSE GAMES (Won-Lost)	Pitt. 8-7	Sea. 8-7	Cin. 8-7	K.C. 9-6	LA-C 5-10	Denv. 7-8	G.B. 7-8	Minn. 7-8
FIRST DOWNS	246	282	287	323	280	268	286	303
Rushing	93	80	73	97	75	103	82	72
Passing	134	168	187	200	182	135	180	195
Penalty	19	34	27	26	23	30	24	36
YDS GAINED (tot)	4416	4794	4831	5331	4945	4473	4971	5253
Avg per Game RUSHING (net)	294.4 1653	319.6 1354	322.1 1240	355.4 1529	329.7 1438	298.2 1661	331.4 1604	350.2 1397
Avg per Game	110.2	90.3	82.7	101.9	95.9	110.7	106.9	93.1
Rushes	402	342	321	367	377	398	375	355
Yards per Rush	4.1	4.0	3.9	4.2	3.8	4.2	4.3	3.9
PASSING (net)	2763	3440	3591	3802	3507	2812	3367	3856
Avg per Game Passes Att.	184.2 462	229.3 514	239.4 554	253.5 576	233.8 547	187.5 447	224.5 515	257.1 555
Completed	287	332	380	385	357	297	322	376
Pct Completed	62.1	64.6	68.6	66.8	65.3	66.4	62.5	67.7
Yards Gained	2995	3688	3884	3984	3834	3070	3601	4124
Sacked	32	37	41	25	39	45	29	39
Yards Lost Had intercepted	232 9	248 12	293 13	182 16	327 8	258 8	234 11	268 16
Yards Opp Ret	168	39	127	200	49	23	202	221
Opp TDs on Int	0	0	1	2	1	0	0	1
PUNTS	82	58	66	52	66	69	55	52
Avg Yards	44.1	49.8	44.0	47.0	46.6	45.5	46.1	47.3
PUNT RETURNS Avg Return	24 6.6	24 10.4	30 10.6	36 8.9	23 16.2	16 17.4	25 7.6	34 8.0
Returned for TD	0	0	1	0	1	0	0	0
KICKOFF RETURNS	22	23	15	10	16	14	29	11
Avg Return	23.1	26.0	22.9	21.8	20.1	24.5	25.5	23.6
Returned for TD	0	0	0	0	0	1	0	0
PENALTIES Yards Penalized	80 718	107 929	72 584	90 749	75 672	88 665	100 819	75 566
FUMBLES BY	13	6	9	18	21	20	21	25
Fumbles Lost	5	4	2	10	11	13	5	14
Opp Fumbles	22	15	17	21	22	30	14	24
Opp Fum Lost	8	8	8	8	12	14	10	10
POSS. TIME (avg) TOUCHDOWNS	28:46	27:16 33	29:54 35	31:01 37	28:42 36	29:14 35	29:05 38	29:07 36
Rushing	12	10	10	9	11	7	9	7
Passing	12	20	23	27	24	26	27	27
Returns								
	2	3	2	1	1	2	2	2
EXTRA-PT KICKS	22/23	30/30	34/34	36/36	35/35	26/28	29/33	33/35
EXTRA-PT KICKS 2-PT CONVERSIONS	22/23 1/3	30/30 1/2	34/34 1/1	36/36 0/1	35/35 1/1	26/28 4/7	29/33 2/5	33/35 1/1
EXTRA-PT KICKS	22/23	30/30	34/34	36/36	35/35	26/28	29/33	33/35
EXTRA-PT KICKS 2-PT CONVERSIONS FIELD GOALS/FGA POINTS SCORED	22/23 1/3 25/27 257	30/30 1/2 30/37 320	34/34 1/1 24/29 318	36/36 0/1 25/27 333	35/35 1/1 24/25 325	26/28 4/7 27/30	29/33 2/5 24/29 333	33/35 1/1 21/27 314
EXTRA-PT KICKS 2-PT CONVERSIONS FIELD GOALS/FGA POINTS SCORED DEFENSE	22/23 1/3 25/27 257 Pitt.	30/30 1/2 30/37 320 Sea.	34/34 1/1 24/29 318	36/36 0/1 25/27 333 K.C.	35/35 1/1 24/25 325 LA-C	26/28 4/7 27/30 327 Denv.	29/33 2/5 24/29 333 G.B.	33/35 1/1 21/27 314 Minn.
EXTRA-PT KICKS 2-PT CONVERSIONS FIELD GOALS/FGA POINTS SCORED DEFENSE POINTS ALLOWED	22/23 1/3 25/27 257 Pitt. 291	30/30 1/2 30/37 320 Sea. 352	34/34 1/1 24/29 318 Cin. 345	36/36 0/1 25/27 333 K.C. 265	35/35 1/1 24/25 325 LA-C 369	26/28 4/7 27/30 327 Denv. 377	29/33 2/5 24/29 333 G.B. 331	33/35 1/1 21/27 314 Minn. 299
EXTRA-PT KICKS 2-PT CONVERSIONS FIELD GOALS/FGA POINTS SCORED DEFENSE POINTS ALLOWED OPP FIRST DOWNS	22/23 1/3 25/27 257 Pitt. 291 281	30/30 1/2 30/37 320 Sea. 352 331	34/34 1/1 24/29 318 Cin. 345 323	36/36 0/1 25/27 333 K.C. 265 258	35/35 1/1 24/25 325 LA-C 369 316	26/28 4/7 27/30 327 Denv. 377 310	29/33 2/5 24/29 333 G.B. 331 314	33/35 1/1 21/27 314 Minn. 299 281
EXTRA-PT KICKS 2-PT CONVERSIONS FIELD GOALS/FGA POINTS SCORED DEFENSE POINTS ALLOWED	22/23 1/3 25/27 257 Pitt. 291	30/30 1/2 30/37 320 Sea. 352	34/34 1/1 24/29 318 Cin. 345	36/36 0/1 25/27 333 K.C. 265	35/35 1/1 24/25 325 LA-C 369	26/28 4/7 27/30 327 Denv. 377	29/33 2/5 24/29 333 G.B. 331	33/35 1/1 21/27 314 Minn. 299
EXTRA-PT KICKS 2-PT CONVERSIONS FIELD GOALS/FGA POINTS SCORED DEFENSE POINTS ALLOWED OPP FIRST DOWNS Rushing Passing Penalty	22/23 1/3 25/27 257 Pitt. 291 281 87 164 30	30/30 1/2 30/37 320 Sea. 352 331 116 180 35	34/34 1/1 24/29 318 Cin. 345 323 118 183 22	36/36 0/1 25/27 333 K.C. 265 258 92 146 20	35/35 1/1 24/25 325 LA-C 369 316 96 190 30	26/28 4/7 27/30 327 Denv. 377 310 103 179 28	29/33 2/5 24/29 333 G.B. 331 314 115 171 28	33/35 1/1 21/27 314 Minn. 299 281 90 178 13
EXTRA-PT KICKS 2-PT CONVERSIONS FIELD GOALS/FGA POINTS SCORED DEFENSE POINTS ALLOWED OPP FIRST DOWNS Rushing Passing Penalty OPP YARDS GAINED	22/23 1/3 25/27 257 Pitt. 291 281 87 164 30 5223	30/30 1/2 30/37 320 Sea. 352 331 116 180 35 5379	34/34 1/1 24/29 318 Cin. 345 323 118 183 22 5751	36/36 0/1 25/27 333 K.C. 265 258 92 146 20 4310	35/35 1/1 24/25 325 LA-C 369 316 96 190 30 5589	26/28 4/7 27/30 327 Denv. 377 310 103 179 28 5643	29/33 2/5 24/29 333 G.B. 331 314 115 171 28 5293	33/35 1/1 21/27 314 Minn. 299 281 90 178 13 4813
EXTRA-PT KICKS 2-PT CONVERSIONS FIELD GOALS/FGA POINTS SCORED DEFENSE POINTS ALLOWED OPP FIRST DOWNS Rushing Passing Penalty OPP YARDS GAINED Avg per Game	22/23 1/3 25/27 257 Pitt. 291 281 87 164 30 5223 348.2	30/30 1/2 30/37 320 Sea. 352 331 116 180 35 5379 358.6	34/34 1/1 24/29 318 Cin. 345 323 118 183 22 5751 383.4	36/36 0/1 25/27 333 K.C. 265 258 92 146 20 4310 287.3	35/35 1/1 24/25 325 LA-C 369 316 96 190 30 5589 372.6	26/28 4/7 27/30 327 Denv. 377 310 103 179 28 5643 376.2	29/33 2/5 24/29 333 G.B. 331 314 115 171 28 5293 352.9	33/35 1/1 21/27 314 Minn. 299 281 90 178 13 4813 320.9
EXTRA-PT KICKS 2-PT CONVERSIONS FIELD GOALS/FGA POINTS SCORED DEFENSE POINTS ALLOWED OPP FIRST DOWNS Rushing Passing Penalty OPP YARDS GAINED	22/23 1/3 25/27 257 Pitt. 291 281 87 164 30 5223	30/30 1/2 30/37 320 Sea. 352 331 116 180 35 5379	34/34 1/1 24/29 318 Cin. 345 323 118 183 22 5751	36/36 0/1 25/27 333 K.C. 265 258 92 146 20 4310	35/35 1/1 24/25 325 LA-C 369 316 96 190 30 5589	26/28 4/7 27/30 327 Denv. 377 310 103 179 28 5643	29/33 2/5 24/29 333 G.B. 331 314 115 171 28 5293	33/35 1/1 21/27 314 Minn. 299 281 90 178 13 4813
EXTRA-PT KICKS 2-PT CONVERSIONS FIELD GOALS/FGA POINTS SCORED DEFENSE POINTS ALLOWED OPP FIRST DOWNS Rushing Passing Penalty OPP YARDS GAINED AVG PET Game OPP RUSHING(net) Avg per Game Rushes	22/23 1/3 25/27 257 Pitt. 291 281 87 164 30 5223 348.2 1762 117.5 414	30/30 1/2 30/37 320 Sea. 352 331 116 180 35 5379 358.6 1944 129.6 431	34/34 1/1 24/29 318 Cin. 345 323 118 183 22 5751 383.4 1909 127.3 410	36/36 0/1 25/27 333 K.C. 265 258 92 146 20 4310 287.3 1703	35/35 1/1 24/25 325 LA-C 369 316 96 190 30 5589 372.6 1700 113.3 406	26/28 4/7 27/30 327 Denv. 377 310 103 179 28 5643 376.2 2116 141.1 414	29/33 2/5 24/29 333 G.B. 331 314 115 171 28 5293 352.9 2039 135.9 452	33/35 1/1 21/27 314 Minn. 299 281 90 178 13 4813 320.9 1431 95.4 384
EXTRA-PT KICKS 2-PT CONVERSIONS FIELD GOALS/FGA POINTS SCORED DEFENSE POINTS ALLOWED OPP FIRST DOWNS Rushing Passing Penalty OPP YARDS GAINED AVG PER Game OPP RUSHING(net) Avg per Game Rushes Yards per Rush	22/23 1/3 25/27 257 Pitt. 291 281 87 164 30 5223 348.2 1762 117.5 414 4.3	30/30 1/2 30/37 320 Sea. 352 331 116 180 35 5379 358.6 1944 129.6 431 4.5	34/34 1/1 24/29 318 Cin. 345 323 118 183 22 5751 383.4 1909 127.3 410 4.7	36/36 0/1 25/27 333 K.C. 265 258 92 146 20 4310 287.3 1703 113.5 370 4.6	35/35 1/1 24/25 325 LA-C 369 316 96 190 30 5589 372.6 1700 113.3 406 4.2	26/28 4/7 27/30 327 Denv. 377 310 103 179 28 5643 376.2 2116 141.1 414 5.1	29/33 2/5 24/29 333 G.B. 331 314 115 171 28 5293 352.9 2039 135.9 452 4.5	33/35 1/1 21/27 314 Minn. 299 281 90 178 13 4813 320.9 1431 95.4 384 3.7
EXTRA-PT KICKS 2-PT CONVERSIONS FIELD GOALS/FGA POINTS SCORED DEFENSE POINTS ALLOWED OPP FIRST DOWNS Rushing Passing Penalty OPP YARDS GAINED AVG PER Game OPP RUSHING(net) Avg per Game Rushes Yards per Rush OPP PASSING(net)	22/23 1/3 25/27 257 Pitt. 291 281 87 164 30 5223 348.2 1762 117.5 414 4.3 3461	30/30 1/2 30/37 320 Sea. 352 331 116 180 35 5379 358.6 1944 129.6 431 4.5 3435	34/34 1/1 24/29 318 Cin. 345 323 118 183 22 5751 383.4 1909 127.3 410 4.7 3842	36/36 0/1 25/27 333 K.C. 265 258 92 146 20 4310 287.3 1703 113.5 370 4.6 2607	35/35 1/1 24/25 325 LA-C 369 316 96 190 30 5589 372.6 1700 113.3 406 4.2 3889	26/28 4/7 27/30 327 Denv. 377 310 103 179 28 5643 376.2 2116 141.1 414 5.1 3527	29/33 2/5 24/29 333 G.B. 331 314 115 171 28 5293 352.9 2039 135.9 452 4.5 3254	33/35 1/1 21/27 314 Minn. 299 281 90 178 13 4813 320.9 1431 95.4 384 3.7 3382
EXTRA-PT KICKS 2-PT CONVERSIONS FIELD GOALS/FGA POINTS SCORED DEFENSE POINTS ALLOWED OPP FIRST DOWNS Rushing Passing Penalty OPP YARDS GAINED AVG per Game OPP RUSHING(net) Avg per Game Rushes Yards per Rush OPP PASSING(net) Avg per Game	22/23 1/3 25/27 257 Pitt. 291 281 87 164 30 5223 348.2 1762 117.5 414 4.3 3461 230.7	30/30 1/2 30/37 320 Sea. 352 331 116 180 35 5379 358.6 1944 129.6 431 4.5 3435 229.0	34/34 1/1 24/29 318 Cin. 345 323 118 183 22 5751 383.4 1909 127.3 410 4.7 3842 256.1	36/36 0/1 25/27 333 K.C. 265 258 92 146 20 4310 287.3 1703 113.5 370 4.6 2607 173.8	35/35 1/1 24/25 325 LA-C 369 316 96 190 30 5589 372.6 1700 113.3 406 4.2 3889 259.3	26/28 4/7 27/30 327 Denv. 377 310 103 179 28 5643 376.2 2116 141.1 414 5.1 3527 235.1	29/33 2/5 24/29 333 G.B. 331 314 115 171 28 5293 352.9 2039 135.9 452 4.5 3254 216.9	33/35 1/1 21/27 314 Minn. 299 281 90 178 13 4813 320.9 1431 95.4 384 3.7 3382 225.5
EXTRA-PT KICKS 2-PT CONVERSIONS FIELD GOALS/FGA POINTS SCORED DEFENSE POINTS ALLOWED OPP FIRST DOWNS Rushing Passing Penalty OPP YARDS GAINED AVG PER Game OPP RUSHING(net) Avg per Game Rushes Yards per Rush OPP PASSING(net)	22/23 1/3 25/27 257 Pitt. 291 281 87 164 30 5223 348.2 1762 117.5 414 4.3 3461	30/30 1/2 30/37 320 Sea. 352 331 116 180 35 5379 358.6 1944 129.6 431 4.5 3435	34/34 1/1 24/29 318 Cin. 345 323 118 183 22 5751 383.4 1909 127.3 410 4.7 3842	36/36 0/1 25/27 333 K.C. 265 258 92 146 20 4310 287.3 1703 113.5 370 4.6 2607	35/35 1/1 24/25 325 LA-C 369 316 96 190 30 5589 372.6 1700 113.3 406 4.2 3889	26/28 4/7 27/30 327 Denv. 377 310 103 179 28 5643 376.2 2116 141.1 414 5.1 3527	29/33 2/5 24/29 333 G.B. 331 314 115 171 28 5293 352.9 2039 135.9 452 4.5 3254	33/35 1/1 21/27 314 Minn. 299 281 90 178 13 4813 320.9 1431 95.4 384 3.7 3382
EXTRA-PT KICKS 2-PT CONVERSIONS FIELD GOALS/FGA POINTS SCORED DEFENSE POINTS ALLOWED OPP FIRST DOWNS Rushing Passing Penalty OPP YARDS GAINED Avg per Game OPP RUSHING(net) Avg per Game Rushes Yards per Rush OPP PASSING(net) Avg per Game Passes Att. Completed Pct Completed	22/23 1/3 25/27 257 Pitt. 291 281 87 164 30 5223 348.2 1762 117.5 414 4.3 3461 230.7 512 310 60.5	30/30 1/2 30/37 320 Sea. 352 331 116 180 35 5379 358.6 1944 129.6 431 4.5 3435 229.0 531 350 65.9	34/34 1/1 24/29 318 Cin. 345 323 118 183 22 5751 383.4 1909 127.3 410 4.7 3842 256.1 500 330 66.0	36/36 0/1 25/27 333 K.C. 265 258 92 146 20 4310 287.3 1703 113.5 370 4.6 2607 173.8 476 293 61.6	35/35 1/1 24/25 325 LA-C 369 316 96 190 30 5589 372.6 1700 113.3 406 4.2 3889 259.3 536 354 66.0	26/28 4/7 27/30 327 Denv. 377 310 103 179 28 5643 376.2 2116 141.1 414 5.1 3527 235.1 502 338 67.3	29/33 2/5 24/29 333 G.B. 331 314 115 171 28 5293 352.9 2039 135.9 452 4.5 3254 216.9 475 313 65.9	33/35 1/1 21/27 314 Minn. 299 281 90 178 13 4813 320.9 1431 95.4 384 3.7 3382 225.5 540 378 70.0
EXTRA-PT KICKS 2-PT CONVERSIONS FIELD GOALS/FGA POINTS SCORED DEFENSE POINTS ALLOWED OPP FIRST DOWNS Rushing Passing Penalty OPP YARDS GAINED Avg per Game OPP RUSHING(net) Avg per Game Rushes Yards per Rush OPP PASSING(net) Avg per Game Passes Att. Completed Pct Completed Sacked	22/23 1/3 25/27 257 Pitt. 291 281 87 164 30 5223 348.2 1762 117.5 414 4.3 3461 230.7 512 310 60.5 42	30/30 1/2 30/37 320 Sea. 352 331 116 180 35 5379 358.6 1944 129.6 431 4.5 3435 229.0 531 350 65.9 45	34/34 1/1 24/29 318 Cin. 345 323 118 183 22 5751 383.4 1909 127.3 410 4.7 3842 256.1 500 330 66.0 39	36/36 0/1 25/27 333 K.C. 265 258 92 146 20 4310 287.3 1703 113.5 370 4.6 2607 173.8 476 293 61.6	35/35 1/1 24/25 325 LA-C 369 316 96 190 30 5589 372.6 1700 113.3 406 4.2 3889 259.3 536 354 66.0 45	26/28 4/7 27/30 327 Denv. 377 310 103 179 28 5643 376.2 2116 141.1 414 5.1 3527 235.1 502 338 67.3 38	29/33 2/5 24/29 333 G.B. 331 314 115 171 28 5293 352.9 2039 135.9 452 4.5 3254 216.9 475 313 65.9 36	33/35 1/1 21/27 314 Minn. 299 281 90 178 13 4813 320.9 1431 95.4 384 3.7 3382 225.5 540 378 70.0 42
EXTRA-PT KICKS 2-PT CONVERSIONS FIELD GOALS/FGA POINTS SCORED DEFENSE POINTS ALLOWED OPP FIRST DOWNS Rushing Passing Penalty OPP YARDS GAINED Avg per Game OPP RUSHING(net) Avg per Game Rushes Yards per Rush OPP PASSING(net) Avg per Game Passes Att. Completed Pct Completed Sacked Yards Lost	22/23 1/3 25/27 257 Pitt. 291 281 87 164 30 5223 348.2 1762 117.5 414 4.3 3461 230.7 512 310 60.5 42 267	30/30 1/2 30/37 320 Sea. 352 331 116 180 35 5379 358.6 1944 129.6 431 4.5 3435 229.0 531 350 65.9 45 288	34/34 1/1 24/29 318 Cin. 345 323 118 183 22 5751 383.4 1909 127.3 410 4.7 3842 256.1 500 330 66.0 39 227	36/36 0/1 25/27 333 K.C. 265 258 92 146 20 4310 287.3 1703 113.5 370 4.6 2607 173.8 476 293 61.6 48 290	35/35 1/1 24/25 325 LA-C 369 316 96 190 30 5589 372.6 1700 113.3 406 4.2 3889 259.3 536 354 66.0 45	26/28 4/7 27/30 327 Denv. 377 310 103 179 28 5643 376.2 2116 141.1 414 5.1 3527 235.1 502 338 67.3 38 311	29/33 2/5 24/29 333 G.B. 331 314 115 171 28 5293 352.9 2039 135.9 452 4.5 3254 216.9 475 313 65.9 36	33/35 1/1 21/27 314 Minn. 299 281 90 178 13 4813 320.9 1431 95.4 384 3.7 382 225.5 540 378 70.0 42 293
EXTRA-PT KICKS 2-PT CONVERSIONS FIELD GOALS/FGA POINTS SCORED DEFENSE POINTS ALLOWED OPP FIRST DOWNS Rushing Passing Penalty OPP YARDS GAINED Avg per Game OPP RUSHING(net) Avg per Game Rushes Yards per Rush OPP PASSING(net) Avg per Game Passes Att. Completed Pct Completed Sacked	22/23 1/3 25/27 257 Pitt. 291 281 87 164 30 5223 348.2 1762 117.5 414 4.3 3461 230.7 512 310 60.5 42 267 16	30/30 1/2 30/37 320 Sea. 352 331 116 180 35 5379 358.6 1944 129.6 431 4.5 3435 229.0 531 350 65.9 45 288 11	34/34 1/1 24/29 318 Cin. 345 323 118 183 22 5751 383.4 1909 127.3 410 4.7 3842 256.1 500 330 66.0 39 227 15	36/36 0/1 25/27 333 K.C. 265 258 92 146 20 4310 287.3 1703 113.5 370 4.6 2607 173.8 476 293 61.6 48 290 8	35/35 1/1 24/25 325 LA-C 369 316 96 190 30 5589 372.6 1700 113.3 406 4.2 3889 259.3 536 354 66.0 45 313	26/28 4/7 27/30 327 Denv. 377 310 103 179 28 5643 376.2 2116 141.1 414 5.1 3527 235.1 502 338 67.3 38 311 11	29/33 2/5 24/29 333 G.B. 331 314 115 171 28 5293 352.9 2039 135.9 452 4.5 3254 216.9 475 313 65.9 36 221 6	33/35 1/1 21/27 314 Minn. 299 281 90 178 13 4813 320.9 1431 95.4 384 3.7 382 225.5 540 378 70.0 42 293 11
EXTRA-PT KICKS 2-PT CONVERSIONS FIELD GOALS/FGA POINTS SCORED DEFENSE POINTS ALLOWED OPP FIRST DOWNS Rushing Passing Penalty OPP YARDS GAINED AVG PER Game OPP RUSHING(net) Avg per Game Rushes Yards per Rush OPP PASSING(net) Avg per Game Passes Att. Completed Pct Completed Sacked Yards Lost INTERCEPTED BY Yards Returned Returned for TD	22/23 1/3 25/27 257 Pitt. 291 281 87 164 30 5223 348.2 1762 117.5 414 4.3 3461 230.7 512 310 60.5 42 267	30/30 1/2 30/37 320 Sea. 352 331 116 180 35 5379 358.6 1944 129.6 431 4.5 3435 229.0 531 350 65.9 45 288	34/34 1/1 24/29 318 Cin. 345 323 118 183 22 5751 383.4 1909 127.3 410 4.7 3842 256.1 500 330 66.0 39 227	36/36 0/1 25/27 333 K.C. 265 258 92 146 20 4310 287.3 1703 113.5 370 4.6 2607 173.8 476 293 61.6 48 290	35/35 1/1 24/25 325 LA-C 369 316 96 190 30 5589 372.6 1700 113.3 406 4.2 3889 259.3 536 354 66.0 45	26/28 4/7 27/30 327 Denv. 377 310 103 179 28 5643 376.2 2116 141.1 414 5.1 3527 235.1 502 338 67.3 38 311	29/33 2/5 24/29 333 G.B. 331 314 115 171 28 5293 352.9 2039 135.9 452 4.5 3254 216.9 475 313 65.9 36	33/35 1/1 21/27 314 Minn. 299 281 90 178 13 4813 320.9 1431 95.4 384 3.7 382 225.5 540 378 70.0 42 293
EXTRA-PT KICKS 2-PT CONVERSIONS FIELD GOALS/FGA POINTS SCORED DEFENSE POINTS ALLOWED OPP FIRST DOWNS Rushing Passing Penalty OPP YARDS GAINED AVG per Game OPP RUSHING(net) Avg per Game Rushes Yards per Rush OPP PASSING(net) Avg per Game Passes Att. Completed Pct Completed Sacked Yards Lost INTERCEPTED BY Yards Returned Returned for TD OPP PUNT RETURNS	22/23 1/3 25/27 257 Pitt. 291 281 87 164 30 5223 348.2 1762 117.5 414 4.3 3461 230.7 512 310 60.5 42 267 16 184 1	30/30 1/2 30/37 320 Sea. 352 331 116 180 35 5379 358.6 1944 129.6 431 4.5 3435 229.0 531 350 65.9 45 288 11 177 3	34/34 1/1 24/29 318 Cin. 345 323 118 183 22 5751 383.4 1909 127.3 410 4.7 3842 256.1 500 330 66.0 39 227 15 126 1 26	36/36 0/1 25/27 333 K.C. 265 258 92 146 20 4310 287.3 1703 113.5 370 4.6 2607 173.8 476 293 61.6 48 290 8 69 0 19	35/35 1/1 24/25 325 LA-C 369 316 96 190 30 5589 372.6 1700 113.3 406 4.2 3889 259.3 536 354 66.0 45 313 8 31 0 24	26/28 4/7 27/30 327 Denv. 377 310 103 179 28 5643 376.2 2116 141.1 414 5.1 3527 235.1 502 338 67.3 38 311 11 85 0	29/33 2/5 24/29 333 G.B. 331 314 115 171 28 5293 352.9 2039 135.9 4.5 3254 216.9 475 313 65.9 36 221 6	33/35 1/1 21/27 314 Minn. 299 281 90 178 13 4813 320.9 1431 95.4 384 3.7 3382 225.5 540 378 70.0 42 293 11 112 0 23
EXTRA-PT KICKS 2-PT CONVERSIONS FIELD GOALS/FGA POINTS SCORED DEFENSE POINTS ALLOWED OPP FIRST DOWNS Rushing Passing Penalty OPP YARDS GAINED AVG per Game OPP RUSHING(net) Avg per Game Rushes Yards per Rush OPP PASSING(net) Avg per Game Passes Att. Completed Pct Completed Sacked Yards Lost INTERCEPTED BY Yards Returned Returned for TD OPP PUNT RETURNS Avg return	22/23 1/3 25/27 257 Pitt. 291 281 87 164 30 5223 348.2 1762 117.5 414 4.3 3461 230.7 512 310 60.5 42 267 16 184 1 29 9.3	30/30 1/2 30/37 320 Sea. 352 331 116 180 35 5379 358.6 1944 129.6 431 4.5 3435 229.0 531 350 65.9 45 288 11 177 3	34/34 1/1 24/29 318 Cin. 345 323 118 183 22 5751 383.4 1909 127.3 410 4.7 3842 256.1 500 330 66.0 39 227 15 126 1 26 6.2	36/36 0/1 25/27 333 K.C. 265 258 92 146 20 4310 287.3 1703 113.5 370 4.6 2607 173.8 476 293 61.6 48 290 8 69 0	35/35 1/1 24/25 325 LA-C 369 316 96 190 30 5589 372.6 1700 113.3 406 4.2 3889 259.3 536 354 66.0 45 313 8 31 0 24 7.6	26/28 4/7 27/30 327 Denv. 377 310 103 179 28 5643 376.2 2116 141.1 414 5.1 3527 235.1 502 338 67.3 38 311 11 85 0 29 6.2	29/33 2/5 24/29 333 G.B. 331 314 115 171 28 5293 352.9 2039 135.9 4.5 3254 216.9 475 313 65.9 36 221 6 68 1 21 12.7	33/35 1/1 21/27 314 Minn. 299 281 90 178 13 4813 320.9 1431 95.4 384 3.7 3382 225.5 540 378 70.0 42 293 11 112 0 23 8.2
EXTRA-PT KICKS 2-PT CONVERSIONS FIELD GOALS/FGA POINTS SCORED DEFENSE POINTS ALLOWED OPP FIRST DOWNS Rushing Passing Penalty OPP YARDS GAINED AVG PER Game OPP RUSHING(net) Avg per Game Rushes Yards per Rush OPP PASSING(net) Avg per Game Passes Att. Completed Pct Completed Sacked Yards Lost INTERCEPTED BY Yards Returned Returned for TD OPP PUNT RETURNS Avg return OPP KICKOFF RET	22/23 1/3 25/27 257 Pitt. 291 281 87 164 30 5223 348.2 1762 117.5 414 4.3 3461 230.7 512 310 60.5 42 267 16 184 1 29 9.3 15	30/30 1/2 30/37 320 Sea. 352 331 116 180 35 5379 358.6 1944 129.6 431 4.5 3435 229.0 531 350 65.9 45 288 11 177 3 3 0 6.8	34/34 1/1 24/29 318 Cin. 345 323 118 183 22 5751 383.4 1909 127.3 410 4.7 3842 256.1 500 330 66.0 39 227 15 126 6.2 11	36/36 0/1 25/27 333 K.C. 265 258 92 146 20 4310 287.3 1703 113.5 370 4.6 2607 173.8 476 293 61.6 48 290 8 69 0	35/35 1/1 24/25 325 LA-C 369 316 96 190 30 5589 372.6 1700 113.3 406 4.2 3889 259.3 536 354 66.0 45 313 8 31 0 24 7.6 10	26/28 4/7 27/30 327 Denv. 377 310 103 179 28 5643 376.2 2116 141.1 414 5.1 3527 235.1 502 338 67.3 38 311 11 85 0 29 6.2 7	29/33 2/5 24/29 333 G.B. 331 314 115 171 28 5293 352.9 2039 135.9 452 4.5 3254 216.9 475 313 65.9 36 221 6 68 1 12.7 30	33/35 1/1 21/27 314 Minn. 299 281 90 178 13 4813 320.9 1431 95.4 384 3.7 3382 225.5 540 378 70.0 42 293 11 112 0 23 8.2 15
EXTRA-PT KICKS 2-PT CONVERSIONS FIELD GOALS/FGA POINTS SCORED DEFENSE POINTS ALLOWED OPP FIRST DOWNS Rushing Passing Penalty OPP YARDS GAINED AVG per Game OPP RUSHING(net) Avg per Game Rushes Yards per Rush OPP PASSING(net) Avg per Game Passes Att. Completed Pct Completed Sacked Yards Lost INTERCEPTED BY Yards Returned Returned for TD OPP PUNT RETURNS Avg return	22/23 1/3 25/27 257 Pitt. 291 281 87 164 30 5223 348.2 1762 117.5 414 4.3 3461 230.7 512 310 60.5 42 267 16 184 1 29 9.3	30/30 1/2 30/37 320 Sea. 352 331 116 180 35 5379 358.6 1944 129.6 431 4.5 3435 229.0 531 350 65.9 45 288 11 177 3	34/34 1/1 24/29 318 Cin. 345 323 118 183 22 5751 383.4 1909 127.3 410 4.7 3842 256.1 500 330 66.0 39 227 15 126 1 26 6.2	36/36 0/1 25/27 333 K.C. 265 258 92 146 20 4310 287.3 1703 113.5 370 4.6 2607 173.8 476 293 61.6 48 290 8 69 0	35/35 1/1 24/25 325 LA-C 369 316 96 190 30 5589 372.6 1700 113.3 406 4.2 3889 259.3 536 354 66.0 45 313 8 31 0 24 7.6	26/28 4/7 27/30 327 Denv. 377 310 103 179 28 5643 376.2 2116 141.1 414 5.1 3527 235.1 502 338 67.3 38 311 11 85 0 29 6.2	29/33 2/5 24/29 333 G.B. 331 314 115 171 28 5293 352.9 2039 135.9 4.5 3254 216.9 475 313 65.9 36 221 6 68 1 21 12.7	33/35 1/1 21/27 314 Minn. 299 281 90 178 13 4813 320.9 1431 95.4 384 3.7 3382 225.5 540 378 70.0 42 293 11 112 0 23 8.2
EXTRA-PT KICKS 2-PT CONVERSIONS FIELD GOALS/FGA POINTS SCORED DEFENSE POINTS ALLOWED OPP FIRST DOWNS Rushing Passing Penalty OPP YARDS GAINED Avg per Game OPP RUSHING(net) Avg per Game Rushes Yards per Rush OPP PASSING(net) Avg per Game Passes Att. Completed Pct Completed Sacked Yards Lost INTERCEPTED BY Yards Returned Returned for TD OPP PUNT RETURNS Avg return OPP KICKOFF RET Avg return	22/23 1/3 25/27 257 Pitt. 291 281 87 164 30 5223 348.2 1762 117.5 414 4.3 3461 230.7 512 310 60.5 42 267 16 184 1 29 9.3 15 26.3	30/30 1/2 30/37 320 Sea. 352 331 116 180 35 5379 358.6 1944 129.6 431 4.5 3435 229.0 531 350 65.9 45 288 11 177 3 3 6.8 19 21.8	34/34 1/1 24/29 318 Cin. 345 323 118 183 22 5751 383.4 1909 127.3 410 4.7 3842 256.1 500 330 66.0 39 227 15 126 1 26 6.2 11 18.4	36/36 0/1 25/27 333 K.C. 265 258 92 146 20 4310 287.3 1703 113.5 370 4.6 2607 173.8 476 293 61.6 48 290 8 69 0 19 10.8 9	35/35 1/1 24/25 325 LA-C 369 316 96 190 30 5589 372.6 1700 113.3 406 4.2 3889 259.3 536 354 66.0 45 313 8 31 0 24 7.6 10 19.0	26/28 4/7 27/30 327 Denv. 377 310 103 179 28 5643 376.2 2116 141.1 414 5.1 3527 235.1 502 338 67.3 38 311 11 85 0 29 6.2 7 20.9	29/33 2/5 24/29 333 G.B. 331 314 115 171 28 5293 352.9 2039 135.9 452 4.5 3254 216.9 475 313 65.9 36 221 6 68 1 12.7 30 22.4	33/35 1/1 21/27 314 Minn. 299 281 90 178 13 4813 320.9 1431 95.4 384 3.7 3882 225.5 540 378 70.0 42 293 11 112 0 23 8.2 15 23.7 30 11
EXTRA-PT KICKS 2-PT CONVERSIONS FIELD GOALS/FGA POINTS SCORED DEFENSE POINTS ALLOWED OPP FIRST DOWNS Rushing Passing Penalty OPP YARDS GAINED Avg per Game OPP RUSHING(net) Avg per Game Rushes Yards per Rush OPP PASSING(net) Avg per Game Passes Att. Completed Pct Completed Sacked Yards Lost INTERCEPTED BY Yards Returned Returned for TD OPP PUNT RETURNS Avg return OPP KICKOFF RET Avg return	22/23 1/3 25/27 257 Pitt. 291 281 87 164 30 5223 348.2 1762 117.5 414 4.3 3461 230.7 512 310 60.5 42 267 16 184 1 29 9.3 15 26.3 29	30/30 1/2 30/37 320 Sea. 352 331 116 180 35 5379 358.6 1944 129.6 431 4.5 3435 229.0 531 350 65.9 45 288 11 177 3 3 0 6.8 19 21.8	34/34 1/1 24/29 318 Cin. 345 323 118 183 22 5751 383.4 1909 127.3 410 4.7 3842 256.1 500 330 66.0 39 227 15 126 1 26 6.2 11 18.4 38	36/36 0/1 25/27 333 K.C. 265 258 92 146 20 4310 287.3 1703 113.5 370 4.6 2607 173.8 476 293 61.6 48 290 8 69 0 19 10.8 9 26.9 30	35/35 1/1 24/25 325 LA-C 369 316 96 190 30 5589 372.6 1700 113.3 406 4.2 3889 259.3 536 354 66.0 45 313 8 31 0 24 7.6 10 19.0 45	26/28 4/7 27/30 327 Denv. 377 310 103 179 28 5643 376.2 2116 141.1 414 5.1 3527 235.1 502 338 67.3 38 311 11 85 0 29 6.2 7 20.9 43	29/33 2/5 24/29 333 G.B. 331 314 115 171 28 5293 352.9 2039 135.9 452 4.5 3254 216.9 475 313 65.9 36 221 6 68 1 12.7 30 22.4 36	33/35 1/1 21/27 314 Minn. 299 281 90 178 13 4813 320.9 1431 95.4 384 3.7 3882 225.5 540 378 70.0 42 293 11 112 0 23 8.2 15 23.7 30

OFFENSE	NFL/Avg
GAMES (Won-Lost)	
FIRST DOWNS Rushing	290.4 95.4
Passing	167.6
Penalty YDS GAINED (tot)	27.4 4975.2
Avg per Game	331.7
RUSHING (net) Avg per Game	1676.8 111.8
Rushes	401.1
Yards per Rush	4.2
PASSING (net) Avg per Game	3298.3 219.9
Passes Att.	510.4
Completed Pct Completed	328.1 64.3
Yards Gained	3561.2
Sacked Yards Lost	39.3 262.9
Had intercepted	11.8
Yards Opp Ret Opp TDs on Int	153.3 1.3
PUNTS	62.8
Avg Yards	47.2
PUNT RETURNS Avg Return	27.3 9.3
Returned for TD	0.2
KICKOFF RETURNS Avg Return	16.1 22.7
Returned for TD	0.1
PENALTIES Yards Penalized	89.1 738.8
FUMBLES BY	18.2
Fumbles Lost	8.5
Opp Fumbles Opp Fum Lost	18.2 8.5
POSS. TIME (avg)	30:00
TOUCHDOWNS Rushing	36.2 13.2
Passing	20.8
Returns EXTRA POINTS(tot)	2.2 96%
Kicks Made/2Pt	55%
FIELD GOALS/FGA POINTS SCORED	25/29 328.7
POINTS SCORED	320.7
DEFENSE POINTS ALLOWED	NFL/Avg 328.7
OPP FIRST DOWNS	290.4
Rushing	95.4 167.6
Passing Penalty	27.4
OPP YARDS GAINED	4975.2
Avg per Game OPP RUSHING(net)	331.7 1676.8
Avg per Game	111.8
Rushes Yards per Rush	401.1 4.2
OPP PASSING(net)	3298.3
Avg per Game Passes Att.	219.9 510.4
Completed	328.1
Pct Completed Sacked	64.3 39.3
Yards Lost	262.9
INTERCEPTED BY	11.8
Yards Returned Returned for TD	153.3 1.3
OPP PUNT RETURNS	27.3
Avg return OPP KICKOFF RET	9.3 16.1
Avg return	22.7
OPP TOUCHDOWNS Rushing	36.2 13.2
Passing	20.8
Returns	2.2

WEEK 16 / THROUGH MONDAY, DECEMBER 25, 2023

TEAM RANKINGS
American Football Conference

American Football Conference									
	Of	fense		Det	Eense				
	Total	Rush	Pass	Total	Rush	Pass			
Balt.	3	*1	10	5	6	4			
Buff.	2	3	5	7	8	5			
Cin.	10	16	6	16	14	14			
Cleve.	7	4	9	*1	4	*1			
Denver	11	6	13	15	16	12			
Hou.	5	10	3	10	3	13			
Ind.	8	5	8	12	15	8			
Jax	6	13	4	13	5	15			
K.C.	4	9	2	2	10	3			
L.V.	15	15	11	8	12	7			
L.AC	9	11	7	14	9	16			
Miami	*1	2	*1	4	2	6			
N.E.	14	12	12	6	1	9			
Jets	16	14	16	3	13	2			
Pitt.	12	7	15	11	11	11			

Tenn. 13 8 14 9 7 10 National Football Conference Offense Defense

Total	Rush	Pass	Total	Rush	Pass
14	6	14	14	16	5
8	5	12	3	8	4
15	11	15	1	10	1
11	1	13	5	*1	13
3	8	4	2	9	2
2	2	3	8	3	12
9	10	11	11	15	6
4	7	5	9	7	11
6	14	2	6	6	8
7	12T	6	7	12	3
s 16	9	16	15	14	10
5	4	7	10	5	14
1	3	1	4	2	7
12	15	8	13	13	9
13	16	10	12	4	16
10	12T	9	16	11	15
	14 8 15 11 3 2 9 4 6 7 5 16 5 1 12 13	14 6 8 5 15 11 11 1 18 3 8 2 2 9 10 4 7 6 14 7 12T 8 16 9 5 4 1 3 12 15 13 16	14 6 14 8 5 12 15 11 15 11 1 13 8 3 8 4 2 2 3 9 10 11 4 7 5 6 14 2 7 12T 6 8 16 9 16 5 4 7 1 3 1 12 15 8 13 16 10	14 6 14 14 8 5 12 3 15 11 15 1 11 1 13 5 8 3 8 4 2 2 2 3 8 9 10 11 11 4 7 5 9 6 14 2 6 7 12T 6 7 8 16 9 16 15 5 4 7 10 1 3 1 4 12 15 8 13 13 16 10 12	8 5 12 3 8 15 11 15 1 10 11 1 13 5 *1 3 8 4 2 9 2 2 3 8 3 9 10 11 11 15 4 7 5 9 7 6 14 2 6 6 7 12T 6 7 12 8 16 9 16 15 14 5 4 7 10 5 1 3 1 4 2 12 15 8 13 13 13 16 10 12 4

National Football League

	Of	fense		De	fense	
	Total	Rush	Pass	Total	Rush	Pass
Ariz.	24	9	29	27	32	12
Atl.	16	8	22	9	15	8
Balt.	5	*1	21	6	12	6
Buff.	4	7	9	10	16	9
Car.	30	19	30	5	21	4
Chi.	20	2	28	12	*1	25
Cin.	21	32	11	31	26	28
Cleve.	13	11	20	*1	10	*1
Dallas	6	12	6	7	19	5
Denver	25	14	25	30	31	24
Det.	3	3	5	15	4	23
G.B.	17	18	18	23	30	13
Hou.	11	23	7	19	6	26
Ind.	15	13	19	22	28	14
Jax	12	26	8	25	11	29
K.C.	9	20	4	2	18	3
L.V.	29	31	23	16	22	11
L.AC	18	24	13	29	17	30
Rams	7	10	10	18	13	22
Miami	*1	5	*1	4	5	10
Minn.	10	27	3	13	9	17
N.E.	28	25	24	8	2	15
N.O.	14	21T	12	14	25	7
Giants	31	15	32	28	29	20
Jets	32	28	31	3	24	2
Phil.	8	6	14	20	8	27
Pitt.	26	16	27	21	20	21
S.F.	2	4	2	11	3	16
Sea.	22	29	15	26	27	19
T.B.	23	30	17	24	7	32
Tenn.	27	17	26	17	14	18
Wash.	19	21T	16	32	23	31
T *		ed for ague I	-	ition :		

AFC / TEAM/OFFENSE RANK

(A) (B) (C) (D) (E) (F) (G) (H) (I) (J) (K) (L) (M) (N) (O) (P) (Q) Tm BAL 3 7t BUF 2 2t 12 CIN 10 8t CLE DEN 11 11t HOU 5 2. IND 8t 10 7t 9 JAC 6 11t 10 KC 4t LV 10t LAC 9 11t 2 8 11 15 10 MIA 1 10t NE 14 NYJ 16 16 16 2t 8 1.0 PIT 12 5 13 11 13 15 8 15 15 14 4t TEN 13 11t 13 4 14

AFC / OPPONENT/DEFENSE RANK

(F) (G) (H) (I) (J) (K) (L) (M) (N) (O) (P) (Q) (R)Tm (A) (B) (C) (D) (E) (S) 3 15 BAL 5 10 11 7t BUF CIN 16 1t CLE 1 1t 10 **DEN 15** 2. 2. HOU 10 13t IND 12 10 15 JAC 13 11 12 7 7 KC LV LAC 14 3 13 13 12 MIA 4 NF. 5 12 NYJ 3 3 13 13t 14 10 15 PIT 11 12 11 7t 14 16 13 4 10 7 10 TEN 9

- (A) Total Yards per Game
- (B) Yards per Play
- (C) Rushing Yards per Game
- (D) Rushing Yards per Attempt
- (E) Passing Net Yards per Game
- (F) Passing Net Yards per Play
- (G) Passing, Percent Had Intercepted
- (H) Sacks per Pass Play
- (I) First Downs per Game
- (J) Third Down Efficiency
- (K) Fourth Down Efficiency
- (L) Punt Return Average
- (M) Kickoff Return Average
- (N) Gross Punting Average
- (0) Net Punting Average
- (P) Points per Game
- (Q) Field Goal Percentage

Combined Offense/Defense Rank

- (R) Points per Game Differential
- (S) Net Yards per Game Differential

NFC / TEAM/OFFENSE RANK

(A) (B) (C) (D) (E) (F) (G) (H) (I) (J) (K) (L) (M) (N) (O) (P) (Q) Tm ARI 14 6t ATL 8 7t CAR 15 CHI 11 10t 2. 5t 16 DAL DET 2. 2. 3t 1.0 2. 2. 2. 6t GB LAR 3t 14 3t 10 10t 13 MIN 6 12t NO NYG 16 PHI 5 3t 5t 11 SF SEA 12 12 15 2. TB 13 16 16 8 15 5 12 WAS 10 12t 5 7t 14

NFC / OPPONENT/DEFENSE RANK

(F) (G) (H) (I) (J) (K) (L) (M) (N) (O) (P) (Q) (R) (S) Tm (A) (B) (C) (D) (E) ARI 14 2t 15 16 ATL CAR б 5t CHI 2. DAT 2. DET GB 11 12 15 8 7 LAR 9 5t MIN 6 12 NO NYG 15 14 14 15 13 PHI 10 SF 2. 8 11 1.0 SEA 13 2t 3 TB 12 WAS 16 16 11 14 14

- (A) Total Yards per Game
- (B) Yards per Play
- (C) Rushing Yards per Game
- (D) Rushing Yards per Attempt
- (E) Passing Net Yards per Game
- (F) Passing Net Yards per Play
- (G) Passing, Percent Had Intercepted
- (H) Sacks per Pass Play
- (I) First Downs per Game
- (J) Third Down Efficiency
- (K) Fourth Down Efficiency
- (L) Punt Return Average
- (M) Kickoff Return Average
- (N) Gross Punting Average
- (0) Net Punting Average
- (P) Points per Game
- (Q) Field Goal Percentage

Combined Offense/Defense Rank

- (R) Points per Game Differential
- (S) Net Yards per Game Differential

NFL / TEAM/OFFENSE RANK

(A) (B) (C) (D) (E) (F) (G) (H) (I) (J) (K) (L) (M) (N) (O) (P) (Q) Tm BAL 15t 3 BUF 4 6t 18 CTN 21 2.5 2.0 2.0 17t 21t 2.0 21t CLE 13 DEN 25 26t 20 3t 1 3.0 2. 2.1 **HOU 11** 2.3 2.8 IND 15 17t 24 15t 13 JAC 12 13t 28 24t 16 KC 11t 8t LV 19t LAC 18 24t 2 MIA 28 10 19t NE 28 NYJ 32 6t 11 2.8 2.3 2. PIT 26 8t TEN 27 26t 28 ARI 24 13t ATL 16 12t 13 21t 27 31 18 CAR 30 CHI 20 17t 11 21t 11t 32 DAL 6 DET 3 4 t. 18 12 2.1 13t GB 17 11t 21t 3t 28 LAR 3t 23 2.3 1.0 MIN 10 2.7 2.2 21t 27 21t 24t 13t NO NYG 31 15t 30 PHI 8 4t 11t 24 SF SEA 22 TB 23 2 14 WAS 19 21t 12t 22 2.1 2.4

Team/Offense Rank

- (A) Total Yards per Game
- (B) Yards per Play
- (C) Rushing Yards per Game
- (D) Rushing Yards per Attempt
- (E) Passing Net Yards per Game
- (F) Passing Net Yards per Play
- (G) Passing, Percent Had Intercepted
- (H) Sacks per Pass Play
- (I) First Downs per Game
- (J) Third Down Efficiency
- (K) Fourth Down Efficiency
- (L) Punt Return Average
- (M) Kickoff Return Average(N) Gross Punting Average
- (O) Net Punting Average
- (P) Points per Game
- (Q) Field Goal Percentage

NFL / OPPONENT/DEFENSE RANK

(A) (B) (C) (D) (E) (F) (G) (H) (I) (J) (K) (L) (M) (N) (O) (P) (Q) (R) (S) Tm BAL 6 BUF 10 11t 1t CIN 31 2. 21t 24 2.0 8t CLE 2. 1t DEN 30 25t **HOU 19** 2.6 25t 17t. 13 2. IND 22 29 16 JAC 25 15t 10 10t 23 KC LV LAC 29 25t 24 5t 7 8t 8 MIA 17t NE 7t 28 2.4 7 17 25t 25 2.0 2.7 2.1 NYJ 2. PIT 21 11t 22 4 17 TEN 17 30t 24 ARI 27 6t 19 ATL 9 5t 3 30t CAR 11t 12 10t 29 CHI 12 21t DAL 7 DET 15 2.0 2.7 2.8 2.4 2.2 2.3 2.4 2.3 GB 17t LAR 18 11t 24 MIN 13 2.2 2.0 2.2 2.3 8t 8t NO NYG 28 27 11 25t 30 PHI 20 25t 10 15t 21 SF SEA 26 6t 7 17t 22 TB 24 8 26 7t 12 WAS 32 2.3 2.3 2.3 28 30

Opponent/Defense Rank

- (A) Total Yards per Game
- (B) Yards per Play
- (C) Rushing Yards per Game
- (D) Rushing Yards per Attempt
- (E) Passing Net Yards per Game
- (F) Passing Net Yards per Play
- (G) Passing, Percent Had Intercepted
- (H) Sacks per Pass Play
- (I) First Downs per Game
- (J) Third Down Efficiency
- (K) Fourth Down Efficiency
- (L) Punt Return Average
- (M) Kickoff Return Average
- (N) Gross Punting Average (0) Net Punting Average
- (P) Points per Game
- (Q) Field Goal Percentage

Combined Offense/Defense Rank

- (R) Points per Game Differential
- (S) Net Yards per Game Differential

AFC / TOTAL OFFENSE

Rank	Team	Total	Rushing	Passing	Total	Rushing	Passing
1)	Miami	6172	2046	4126	411.5	136.4	275.1
2)	Buffalo	5612	1957	3655	374.1	130.5	243.7
3)	Baltimore	5581	2395	3186	372.1	159.7	212.4
4)	Kansas City	5331	1529	3802	355.4	101.9	253.5
5)	Houston	5202	1476	3726	346.8	98.4	248.4
6)	Jacksonville	5093	1409	3684	339.5	93.9	245.6
7)	Cleveland	5038	1786	3252	335.9	119.1	216.8
8)	Indianapolis	5016	1698	3318	334.4	113.2	221.2
9)	L.A. Chargers	4945	1438	3507	329.7	95.9	233.8
10)	Cincinnati	4831	1240	3591	322.1	82.7	239.4
11)	Denver	4473	1661	2812	298.2	110.7	187.5
12)	Pittsburgh	4416	1653	2763	294.4	110.2	184.2
13)	Tennessee	4399	1618	2781	293.3	107.9	185.4
14)	New England	4283	1436	2847	285.5	95.7	189.8
15)	Las Vegas	4193	1329	2864	279.5	88.6	190.9
16)	N.Y. Jets	3952	1355	2597	263.5	90.3	173.1

AFC / TOTAL DEFENSE

Rank	Team	Total	Rushing	Passing	Total	Rushing	Passing
1)	Cleveland	3905	1503	2402	260.3	100.2	160.1
2)	Kansas City	4310	1703	2607	287.3	113.5	173.8
3)	N.Y. Jets	4422	1893	2529	294.8	126.2	168.6
4)	Miami	4447	1362	3085	296.5	90.8	205.7
5)	Baltimore	4459	1551	2908	297.3	103.4	193.9
6)	New England	4592	1272	3320	306.1	84.8	221.3
7)	Buffalo	4653	1669	2984	310.2	111.3	198.9
8)	Las Vegas	4990	1833	3157	332.7	122.2	210.5
9)	Tennessee	5023	1638	3385	334.9	109.2	225.7
10)	Houston	5075	1363	3712	338.3	90.9	247.5
11)	Pittsburgh	5223	1762	3461	348.2	117.5	230.7
12)	Indianapolis	5271	1961	3310	351.4	130.7	220.7
13)	Jacksonville	5377	1520	3857	358.5	101.3	257.1
14)	L.A. Chargers	5589	1700	3889	372.6	113.3	259.3
15)	Denver	5643	2116	3527	376.2	141.1	235.1
16)	Cincinnati	5751	1909	3842	383.4	127.3	256.1

NFC / TOTAL OFFENSE

Rank	Team	Total	Rushing	Passing	Total	Rushing	Passing
1)	San Francisco	6065	2080	3985	404.3	138.7	265.7
2)	Detroit	5911	2116	3795	394.1	141.1	253.0
3)	Dallas	5493	1728	3765	366.2	115.2	251.0
4)	L.A. Rams	5459	1831	3628	363.9	122.1	241.9
5)	Philadelphia	5450	1966	3484	363.3	131.1	232.3
6)	Minnesota	5253	1397	3856	350.2	93.1	257.1
7)	New Orleans	5022	1480	3542	334.8	98.7	236.1
8)	Atlanta	4987	1947	3040	332.5	129.8	202.7
9)	Green Bay	4971	1604	3367	331.4	106.9	224.5
10)	Washington	4912	1480	3432	327.5	98.7	228.8
11)	Chicago	4871	2132	2739	324.7	142.1	182.6
12)	Seattle	4794	1354	3440	319.6	90.3	229.3
13)	Tampa Bay	4744	1339	3405	316.3	89.3	227.0
14)	Arizona	4594	1938	2656	306.3	129.2	177.1
15)	Carolina	4187	1581	2606	279.1	105.4	173.7
16)	N.Y. Giants	3956	1660	2296	263.7	110.7	153.1

NFC / TOTAL DEFENSE

Rank	Team	Total	Rushing	Passing	Total	Rushing	Passing
1)	Carolina	4452	1813	2639	296.8	120.9	175.9
,		_					
2)	Dallas	4495	1735	2760	299.7	115.7	184.0
3)	Atlanta	4626	1663	2963	308.4	110.9	197.5
4)	San Francisco	4684	1354	3330	312.3	90.3	222.0
5)	Chicago	4772	1210	3562	318.1	80.7	237.5
6)	Minnesota	4813	1431	3382	320.9	95.4	225.5
7)	New Orleans	4824	1903	2921	321.6	126.9	194.7
8)	Detroit	4882	1359	3523	325.5	90.6	234.9
9)	L.A. Rams	5055	1586	3469	337.0	105.7	231.3
10)	Philadelphia	5190	1428	3762	346.0	95.2	250.8
11)	Green Bay	5293	2039	3254	352.9	135.9	216.9
12)	Tampa Bay	5343	1381	3962	356.2	92.1	264.1
13)	Seattle	5379	1944	3435	358.6	129.6	229.0
14)	Arizona	5445	2205	3240	363.0	147.0	216.0
15)	N.Y. Giants	5459	2013	3446	363.9	134.2	229.7
16)	Washington	5764	1840	3924	384.3	122.7	261.6

NFL / TOTAL OFFENSE

Rank	Team		_	Passing		Rushing	_
1)	Miami	6172	2046	4126	411.5	136.4	275.1
2)	San Francisco	6065	2080	3985	404.3	138.7	265.7
3)	Detroit	5911	2116	3795	394.1	141.1	253.0
4)	Buffalo	5612	1957	3655	374.1	130.5	243.7
5)	Baltimore	5581	2395	3186	372.1	159.7	212.4
6)	Dallas	5493	1728	3765	366.2	115.2	251.0
7)	L.A. Rams	5459	1831	3628	363.9	122.1	241.9
8)	Philadelphia	5450	1966	3484	363.3	131.1	232.3
9)	Kansas City	5331	1529	3802	355.4	101.9	253.5
10)	Minnesota	5253	1397	3856	350.2	93.1	257.1
11)	Houston	5202	1476	3726	346.8	98.4	248.4
12)	Jacksonville	5093	1409	3684	339.5	93.9	245.6
13)	Cleveland	5038	1786	3252	335.9	119.1	216.8
14)	New Orleans	5022	1480	3542	334.8	98.7	236.1
15)	Indianapolis	5016	1698	3318	334.4	113.2	221.2
16)	Atlanta	4987	1947	3040	332.5	129.8	202.7
17)	Green Bay	4971	1604	3367	331.4	106.9	224.5
18)	L.A. Chargers	4945	1438	3507	329.7	95.9	233.8
19)	Washington	4912	1480	3432	327.5	98.7	228.8
20)	Chicago	4871	2132	2739	324.7	142.1	182.6
21)	Cincinnati	4831	1240	3591	322.1	82.7	239.4
22)	Seattle	4794	1354	3440	319.6	90.3	229.3
23)	Tampa Bay	4744	1339	3405	316.3	89.3	227.0
24)	Arizona	4594	1938	2656	306.3	129.2	177.1
25)	Denver	4473	1661	2812	298.2	110.7	187.5
26)	Pittsburgh	4416	1653	2763	294.4	110.2	184.2
27)	Tennessee	4399	1618	2781	293.3	107.9	185.4
28)	New England	4283	1436	2847	285.5	95.7	189.8
29)	Las Vegas	4193	1329	2864	279.5	88.6	190.9
30)	Carolina	4187	1581	2606	279.1	105.4	173.7
31)	N.Y. Giants	3956	1660	2296	263.7	110.7	153.1
32)	N.Y. Jets	3952	1355	2597	263.5	90.3	173.1
NFL	/ TOTAL DEFENSE						
D 1-	M	m - + - 1	D	D	m-+-1	D	D

D = == l=	Team	ma± = 1	Decabeles a	D	ma+ - 1	Decabeles a	Dagaina
1)	Cleveland	3905	Rushing 1503	2402	260.3	Rushing 100.2	160.1
•			1703		287.3	113.5	
2)	Kansas City	4310		2607			173.8
3)	N.Y. Jets	4422	1893	2529	294.8	126.2	168.6
4)	Miami	4447	1362	3085	296.5	90.8	205.7
5)	Carolina	4452	1813	2639	296.8	120.9	175.9
6)	Baltimore	4459	1551	2908	297.3	103.4	193.9
7)	Dallas	4495	1735	2760	299.7	115.7	184.0
8)	New England	4592	1272	3320	306.1	84.8	221.3
9)	Atlanta	4626	1663	2963	308.4	110.9	197.5
10)	Buffalo	4653	1669	2984	310.2	111.3	198.9
11)	San Francisco	4684	1354	3330	312.3	90.3	222.0
12)	Chicago	4772	1210	3562	318.1	80.7	237.5
13)	Minnesota	4813	1431	3382	320.9	95.4	225.5
14)	New Orleans	4824	1903	2921	321.6	126.9	194.7
15)	Detroit	4882	1359	3523	325.5	90.6	234.9
16)	Las Vegas	4990	1833	3157	332.7	122.2	210.5
17)	Tennessee	5023	1638	3385	334.9	109.2	225.7
18)	L.A. Rams	5055	1586	3469	337.0	105.7	231.3
19)	Houston	5075	1363	3712	338.3	90.9	247.5
20)	Philadelphia	5190	1428	3762	346.0	95.2	250.8
21)	Pittsburgh	5223	1762	3461	348.2	117.5	230.7
22)	Indianapolis	5271	1961	3310	351.4	130.7	220.7
23)	Green Bay	5293	2039	3254	352.9	135.9	216.9
24)	Tampa Bay	5343	1381	3962	356.2	92.1	264.1
25)	Jacksonville	5377	1520	3857	358.5	101.3	257.1
26)	Seattle	5379	1944	3435	358.6	129.6	229.0
27)	Arizona	5445	2205	3240	363.0	147.0	216.0
28)	N.Y. Giants	5459	2013	3446	363.9	134.2	229.7
29)	L.A. Chargers	5589	1700	3889	372.6	113.3	259.3
30)	Denver	5643	2116	3527	376.2	141.1	235.1
31)	Cincinnati	5751	1909	3842	383.4	127.3	256.1
32)	Washington	5764	1840	3924	384.3	122.7	261.6
0-,		5.51	_010	3,21	551.5	,	

AFC .	/ TAKEAWAYS, GIVEAWA	AYS							
		TAI	KEAW	AYS	G:	CVEAV	VAYS	N	īet
Rank	Team	Int 1	Fum :	rotal	Int	Fum	Total	Ι	iff
1t)	Baltimore	16	10	26	7	9	16	=	+10
1t)	Pittsburgh	16	8	24	9	5	14	=	+10
3t)	Cincinnati	15	8	23	13	2	15	=	+8
3t)	Houston	14	8	22	8	6	14	=	+8
5)	Denver	11	14	25	8	13	21	=	+4
6t)	Indianapolis	15	9	24	10	11	21	=	+3
6t)	Miami	13	10	23	11	9	20	=	+3
8)	L.A. Chargers	8	12	20	8	11	19	=	+1
9)	Buffalo	13	11	24	15	9	24	=	0
10t)	Jacksonville	14	11	25	12	16	28	=	-3
10t)	Las Vegas	12	9	21	18	6	24	=	-3
12)	Tennessee	4	8	12	10	8	18	=	-6
13t)	Cleveland	16	9	25	20	12	32	=	-7
13t)	New England	9	7	16	16	7	23	=	-7
15)	N.Y. Jets	14	8	22	14	16	30	=	-8
16)	Kansas City	8	8	16	16	10	26	=	-10
	Totals	198	150	348	195	150	345	=	+3

NFC / TAKEAWAYS, GIVEAWAYS

		TAKEAWAYS			GIVEAWAYS				et
Rank	Team	Int I	Fum :	Total	Int	Fum	Total	D.	iff
1)	Tampa Bay	13	11	24	8	6	14	= -	+10
2t)	Dallas	13	8	21	8	5	13	=	+8
2t)	San Francisco	19	6	25	12	5	17	=	+8
4)	N.Y. Giants	14	10	24	10	7	17	=	+7
5)	New Orleans	14	8	22	11	7	18	=	+4
6)	Seattle	11	8	19	12	4	16	=	+3
7)	Green Bay	6	10	16	11	5	16	=	0
8t)	Arizona	10	6	16	11	6	17	=	-1
8t)	L.A. Rams	9	4	13	10	4	14	=	-1
10t)	Chicago	18	5	23	15	10	25	=	-2
10t)	Detroit	13	6	19	10	11	21	=	-2
12)	Atlanta	8	8	16	11	10	21	=	-5
13)	Carolina	8	3	11	9	8	17	=	-6
14)	Philadelphia	7	9	16	13	10	23	=	-7
15)	Minnesota	11	10	21	16	14	30	=	-9
16)	Washington	7	10	17	17	10	27	= -	-10
	Totals	181	122	303	184	122	306	=	-3

NFL .	/ TAKEAWAYS, GIVEAW	AYS							
			KEAW			LVEAV			īet
Rank				rotal			Total	Ε	iff
1t)	Baltimore	16	10	26	7	9	16	=	
1t)	Pittsburgh	16	8	24	9	5	14	=	+10
1t)	Tampa Bay	13	11	24	8	6	14	=	+10
4t)	Cincinnati	15	8	23	13	2	15	=	+8
4t)	Houston	14	8	22	8	6	14	=	+8
4t)	Dallas	13	8	21	8	5	13	=	+8
4t)	San Francisco	19	6	25	12	5	17	=	+8
8)	N.Y. Giants	14	10	24	10	7	17	=	+7
9t)	Denver	11	14	25	8	13	21	=	+4
9t)	New Orleans	14	8	22	11	7	18	=	+4
11t)	-	15	9	24	10	11	21	=	+3
11t)	Miami	13	10	23	11	9	20	=	+3
11t)		11	8	19	12	4	16	=	+3
14)	L.A. Chargers	8	12	20	8	11	19	=	+1
15t)		13	11	24	15	9	24	=	0
15t)		6	10	16	11	5	16	=	0
17t)	Arizona	10	6	16	11	6	17	=	-1
17t)	L.A. Rams	9	4	13	10	4	14	=	-1
19t)	Chicago	18	5	23	15	10	25	=	-2
19t)	Detroit	13	6	19	10	11	21	=	-2
21t)	Jacksonville	14	11	25	12	16	28	=	-3
21t)	Las Vegas	12	9	21	18	6	24	=	-3
23)	Atlanta	8	8	16	11	10	21	=	-5
24t)	Tennessee	4	8	12	10	8	18	=	-6
24t)	Carolina	8	3	11	9	8	17	=	-6
26t)	Cleveland	16	9	25	20	12	32	=	-7
26t)	New England	9	7	16	16	7	23	=	-7
26t)	Philadelphia	7	9	16	13	10	23	=	-7
29)	N.Y. Jets	14	8	22	14	16	30	=	-8
30)	Minnesota	11	10	21	16	14	30	=	-9
31t)	Kansas City	8	8	16	16	10	26	=	-10
31t)	Washington	7	10	17	17	10	27	=	-10
	Totals	379	272	651	379	272	651	=	0

AFC / TEAM/OFFENSE INSIDE THE 20

Rank	Team	Poss	Pts	TD	TD%	FG	Score	Score%
1)	Buffalo	55	302	37	67.3	14	51	92.7
2)	Miami	54	276	35	64.8	11	46	85.2
3)	L.A. Chargers	43	223	27	62.8	11	38	88.4
4)	Baltimore	62	326	37	59.7	22	59	95.2
5)	New England	33	154	19	57.6	8	27	81.8
6)	Cincinnati	44	211	25	56.8	12	37	84.1
7)	Kansas City	57	268	32	56.1	15	47	82.5
8)	Cleveland	45	225	25	55.6	16	41	91.1
9)	Jacksonville	44	191	24	54.5	8	32	72.7
10)	Houston	48	231	26	54.2	17	43	89.6
11)	Indianapolis	51	236	27	52.9	16	43	84.3
12)	Denver	54	258	28	51.9	21	49	90.7
13)	Pittsburgh	33	151	16	48.5	13	29	87.9
14)	Las Vegas	41	175	19	46.3	14	33	80.5
15)	Tennessee	44	199	20	45.5	20	40	90.9
16)	N.Y. Jets	34	139	12	35.3	18	30	88.2

AFC / OPPONENTS/DEFENSE INSIDE THE 20

Rank	Team	Poss	Pts	TD	$\mathtt{TD}\%$	FG	Score	Score%
1)	Tennessee	55	236	21	38.2	30	51	92.7
2)	Baltimore	44	173	17	38.6	18	35	79.5
3)	Pittsburgh	46	193	21	45.7	14	35	76.1
4)	N.Y. Jets	43	202	21	48.8	18	39	90.7
5)	New England	45	201	22	48.9	15	37	82.2
6)	Cincinnati	57	255	30	52.6	15	45	78.9
7)	Jacksonville	49	227	26	53.1	15	41	83.7
8)	Indianapolis	47	226	25	53.2	18	43	91.5
9)	Buffalo	45	202	24	53.3	13	37	82.2
10)	Kansas City	43	199	23	53.5	12	35	81.4
11)	Houston	50	236	28	56.0	13	41	82.0
12)	L.A. Chargers	48	222	27	56.3	12	39	81.3
13)	Denver	55	270	32	58.2	16	48	87.3
14)	Las Vegas	43	217	27	62.8	10	37	86.0
15)	Miami	44	231	28	63.6	11	39	88.6
16)	Cleveland	37	209	26	70.3	9	35	94.6

NFC / TEAM/OFFENSE INSIDE THE 20

Rank	Team	Poss	Pts	TD	TD%	FG	Score	Score%
1)	San Francisco	58	312	39	67.2	13	52	89.7
2)	Arizona	34	174	22	64.7	8	30	88.2
3)	Washington	45	230	29	64.4	9	38	84.4
4)	Detroit	56	287	36	64.3	12	48	85.7
5)	L.A. Rams	49	259	29	59.2	19	48	98.0
6)	Philadelphia	56	273	33	58.9	15	48	85.7
7)	Chicago	42	210	24	57.1	15	39	92.9
8)	Dallas	62	299	34	54.8	20	54	87.1
9)	New Orleans	51	234	27	52.9	14	41	80.4
10)	Green Bay	56	251	29	51.8	17	46	82.1
11)	Carolina	36	165	18	50.0	13	31	86.1
12)	Minnesota	47	209	23	48.9	16	39	83.0
13)	Tampa Bay	45	205	22	48.9	17	39	86.7
14)	Atlanta	43	191	21	48.8	15	36	83.7
15)	Seattle	48	215	23	47.9	18	41	85.4
16)	N.Y. Giants	35	140	16	45.7	10	26	74.3

NFC / OPPONENTS/DEFENSE INSIDE THE 20

Rank	Team	Poss	Pts	TD	TD%	FG	Score	Score%
1)	Atlanta	42	175	16	38.1	21	37	88.1
2)	Tampa Bay	51	214	22	43.1	20	42	82.4
3)	San Francisco	39	176	20	51.3	13	33	84.6
4)	New Orleans	44	209	23	52.3	16	39	88.6
5)	Minnesota	42	199	22	52.4	15	37	88.1
6)	L.A. Rams	43	206	23	53.5	15	38	88.4
7)	Green Bay	52	250	28	53.8	19	47	90.4
8)	Washington	47	229	26	55.3	16	42	89.4
9)	Dallas	42	199	24	57.1	11	35	83.3
10)	N.Y. Giants	54	265	32	59.3	14	46	85.2
11)	Arizona	66	327	40	60.6	16	56	84.8
12)	Seattle	46	247	30	65.2	12	42	91.3
13)	Detroit	50	277	34	68.0	14	48	96.0
14)	Philadelphia	47	248	32	68.1	8	40	85.1
15)	Carolina	49	274	35	71.4	10	45	91.8
16)	Chicago	40	225	29	72.5	8	37	92.5

NFL / TEAM/OFFENSE INSIDE THE 20

Rank	Team	Poss	Pts	TD	TD%	FG	Score	Score%
1)	Buffalo	55	302	37	67.3	14	51	92.7
2)	San Francisco	58	312	39	67.2	13	52	89.7
3)	Miami	54	276	35	64.8	11	46	85.2
4)	Arizona	34	174	22	64.7	8	30	88.2
5)	Washington	45	230	29	64.4	9	38	84.4
6)	Detroit	56	287	36	64.3	12	48	85.7
7)	L.A. Chargers	43	223	27	62.8	11	38	88.4
8)	Baltimore	62	326	37	59.7	22	59	95.2
9)	L.A. Rams	49	259	29	59.2	19	48	98.0
10)	Philadelphia	56	273	33	58.9	15	48	85.7
11)	New England	33	154	19	57.6	8	27	81.8
12)	Chicago	42	210	24	57.1	15	39	92.9
13)	Cincinnati	44	211	25	56.8	12	37	84.1
14)	Kansas City	57	268	32	56.1	15	47	82.5
15)	Cleveland	45	225	25	55.6	16	41	91.1
16)	Dallas	62	299	34	54.8	20	54	87.1
17)	Jacksonville	44	191	24	54.5	8	32	72.7
18)	Houston	48	231	26	54.2	17	43	89.6
19t)	Indianapolis	51	236	27	52.9	16	43	84.3
19t)	New Orleans	51	234	27	52.9	14	41	80.4
21)	Denver	54	258	28	51.9	21	49	90.7
22)	Green Bay	56	251	29	51.8	17	46	82.1
23)	Carolina	36	165	18	50.0	13	31	86.1
24)	Minnesota	47	209	23	48.9	16	39	83.0
25)	Tampa Bay	45	205	22	48.9	17	39	86.7
26)	Atlanta	43	191	21	48.8	15	36	83.7
27)	Pittsburgh	33	151	16	48.5	13	29	87.9
28)	Seattle	48	215	23	47.9	18	41	85.4
29)	Las Vegas	41	175	19	46.3	14	33	80.5
30)	N.Y. Giants	35	140	16	45.7	10	26	74.3
31)	Tennessee	44	199	20	45.5	20	40	90.9
32)	N.Y. Jets	34	139	12	35.3	18	30	88.2

NFL / OPPONENTS/DEFENSE INSIDE THE 20

	Team	Poss	Pts	TD	TD%			Score%
1)	Atlanta	42	175	16	38.1	21	37	88.1
2)	Tennessee	55	236	21	38.2	30	51	92.7
3)	Baltimore	44	173	17	38.6	18	35	79.5
4)	Tampa Bay	51	214	22	43.1	20	42	82.4
5)	Pittsburgh	46	193	21	45.7	14	35	76.1
6)	N.Y. Jets	43	202	21	48.8	18	39	90.7
7)	New England	45	201	22	48.9	15	37	82.2
8)	San Francisco	39	176	20	51.3	13	33	84.6
9)	New Orleans	44	209	23	52.3	16	39	88.6
10)	Minnesota	42	199	22	52.4	15	37	88.1
11)	Cincinnati	57	255	30	52.6	15	45	78.9
12)	Jacksonville	49	227	26	53.1	15	41	83.7
13)	Indianapolis	47	226	25	53.2	18	43	91.5
14)	Buffalo	45	202	24	53.3	13	37	82.2
15t)	Kansas City	43	199	23	53.5	12	35	81.4
15t)	L.A. Rams	43	206	23	53.5	15	38	88.4
17)	Green Bay	52	250	28	53.8	19	47	90.4
18)	Washington	47	229	26	55.3	16	42	89.4
19)	Houston	50	236	28	56.0	13	41	82.0
20)	L.A. Chargers	48	222	27	56.3	12	39	81.3
21)	Dallas	42	199	24	57.1	11	35	83.3
22)	Denver	55	270	32	58.2	16	48	87.3
23)	N.Y. Giants	54	265	32	59.3	14	46	85.2
24)	Arizona	66	327	40	60.6	16	56	84.8
25)	Las Vegas	43	217	27	62.8	10	37	86.0
26)	Miami	44	231	28	63.6	11	39	88.6
27)	Seattle	46	247	30	65.2	12	42	91.3
28)	Detroit	50	277	34	68.0	14	48	96.0
29)	Philadelphia	47	248	32	68.1	8	40	85.1
30)	Cleveland	37	209	26	70.3	9	35	94.6
31)	Carolina	49	274	35	71.4	10	45	91.8
32)	Chicago	40	225	29	72.5	8	37	92.5

AFC / OFFENSE/TEAMS: FIRST DOWNS, THIRD DOWNS, FOURTH DOWNS

		F	FIRST DOWNS			THIRD DOWNS			FOURTH DOWNS		
Rank	Team	Total	Rush	Pass	Pen	Made	Att	Pct	Made	Att	Pct
1)	Buffalo	336	137	177	22	93	189	49.2	8	13	61.5
2)	Miami	324	102	201	21	75	177	42.4	9	21	42.9
3)	Kansas City	323	97	200	26	87	192	45.3	8	18	44.4
4)	Baltimore	322	132	156	34	79	187	42.2	6	12	50.0
5)	Jacksonville	300	87	178	35	72	198	36.4	12	25	48.0
6)	Houston	293	72	193	28	80	208	38.5	8	20	40.0
7)	Cleveland	292	107	156	29	73	232	31.5	17	30	56.7
8t)	Cincinnati	287	73	187	27	71	190	37.4	8	17	47.1
8t)	Indianapolis	287	94	165	28	75	208	36.1	15	30	50.0
10)	L.A. Chargers	280	75	182	23	82	207	39.6	12	27	44.4
11t)	Denver	268	103	135	30	70	191	36.6	10	16	62.5
11t)	Tennessee	268	92	141	35	64	189	33.9	9	15	60.0
13)	Pittsburgh	246	93	134	19	73	204	35.8	7	16	43.8
14)	Las Vegas	244	69	151	24	65	188	34.6	12	21	57.1
15)	New England	239	83	142	14	62	198	31.3	9	22	40.9
16)	N.Y. Jets	230	62	143	25	52	204	25.5	16	26	61.5
	Totals	4539	1478	2641	420	1173	3162	37.1	166	329	50.5

AFC / DEFENSE/OPPONENTS: FIRST DOWNS, THIRD DOWNS, FOURTH DOWNS

		FIRST DOWNS		TH	THIRD DOWNS			FOURTH DOWNS			
Rank	Team	Total	Rush	Pass	Pen	Made	Att	Pct	Made	Att	Pct
1)	Cleveland	214	71	116	27	58	202	28.7	5	13	38.5
2)	Kansas City	258	92	146	20	68	189	36.0	10	22	45.5
3)	Baltimore	270	82	154	34	79	220	35.9	11	28	39.3
4)	Miami	271	90	157	24	71	194	36.6	12	26	46.2
5)	N.Y. Jets	272	99	138	35	84	218	38.5	7	12	58.3
6)	New England	273	81	170	22	76	207	36.7	10	18	55.6
7t)	Buffalo	281	84	166	31	75	195	38.5	10	19	52.6
7t)	Pittsburgh	281	87	164	30	84	211	39.8	7	17	41.2
9)	Jacksonville	288	89	183	16	77	206	37.4	18	34	52.9
10)	Tennessee	294	91	165	38	78	206	37.9	12	18	66.7
11)	Las Vegas	297	104	168	25	84	202	41.6	11	22	50.0
12)	Houston	300	96	172	32	79	204	38.7	14	24	58.3
13)	Indianapolis	304	114	163	27	79	212	37.3	15	23	65.2
14)	Denver	310	103	179	28	58	178	32.6	15	32	46.9
15)	L.A. Chargers	316	96	190	30	76	199	38.2	17	30	56.7
16)	Cincinnati	323	118	183	22	82	190	43.2	5	13	38.5
	Totals	4552	1497	2614	441	1208	3233	37.4	179	351	51.0

NFC / OFFENSE/TEAMS: FIRST DOWNS, THIRD DOWNS, FOURTH DOWNS

		FIRST DOWNS			THIRD DOWNS			FOURTH DOWNS			
Rank	Team	Total	Rush	Pass	Pen	Made	Att	Pct	Made	Att	Pct
1)	Philadelphia	341	135	177	29	99	203	48.8	18	24	75.0
2)	Dallas	337	103	194	40	98	206	47.6	12	22	54.5
3t)	Detroit	335	112	201	22	88	202	43.6	17	35	48.6
3t)	San Francisco	335	126	183	26	76	160	47.5	6	11	54.5
5)	L.A. Rams	310	96	181	33	84	203	41.4	10	16	62.5
6)	Minnesota	303	72	195	36	80	200	40.0	15	24	62.5
7t)	Atlanta	297	110	165	22	82	201	40.8	8	17	47.1
7t)	Washington	297	91	175	31	72	197	36.5	13	24	54.2
9)	New Orleans	290	94	173	23	80	207	38.6	8	18	44.4
10)	Chicago	287	123	149	15	89	211	42.2	11	23	47.8
11)	Green Bay	286	82	180	24	89	199	44.7	12	23	52.2
12)	Seattle	282	80	168	34	66	186	35.5	6	16	37.5
13)	Carolina	279	101	143	35	82	224	36.6	18	40	45.0
14)	Arizona	274	100	146	28	78	202	38.6	11	30	36.7
15)	Tampa Bay	273	70	172	31	90	212	42.5	11	17	64.7
16)	N.Y. Giants	228	81	120	27	64	218	29.4	17	34	50.0
	Totals	4754	1576	2722	456	1317	3231	40.8	193	374	51.6

NFC / DEFENSE/OPPONENTS: FIRST DOWNS, THIRD DOWNS, FOURTH DOWNS

		FIRST DOWNS		TH	THIRD DOWNS			FOURTH DOWNS			
Rank	Team	Total	Rush	Pass	Pen	Made	Att	Pct	Made	Att	Pct
1)	Chicago	268	70	177	21	87	199	43.7	10	22	45.5
2)	Atlanta	271	83	158	30	68	202	33.7	9	20	45.0
3)	New Orleans	273	96	146	31	72	207	34.8	10	24	41.7
4)	Dallas	278	98	143	37	73	188	38.8	14	30	46.7
5t)	Carolina	281	108	147	26	71	189	37.6	6	9	66.7
5t)	Minnesota	281	90	178	13	86	209	41.1	16	22	72.7
7)	San Francisco	288	85	173	30	76	191	39.8	11	23	47.8
8)	L.A. Rams	292	92	175	25	78	202	38.6	14	26	53.8
9)	Detroit	298	81	182	35	66	175	37.7	13	23	56.5
10)	Washington	305	103	181	21	84	207	40.6	12	19	63.2
11)	Tampa Bay	306	87	198	21	82	195	42.1	10	23	43.5
12)	Philadelphia	310	88	193	29	97	209	46.4	17	32	53.1
13)	N.Y. Giants	311	118	168	25	73	195	37.4	10	17	58.8
14)	Green Bay	314	115	171	28	86	203	42.4	13	27	48.1
15)	Seattle	331	116	180	35	96	205	46.8	9	21	42.9
16)	Arizona	334	127	179	28	87	184	47.3	6	14	42.9
	Totals	4741	1557	2749	435	1282	3160	40.6	180	352	51.1

NFL / OFFENSE/TEAMS: FIRST DOWNS, THIRD DOWNS, FOURTH DOWNS

		FIRST DOWNS		TH	THIRD DOWNS			FOURTH DOWNS			
Rank	Team	Total	Rush	Pass	Pen	Made	Att	Pct	Made	Att	Pct
1)	Philadelphia	341	135	177	29	99	203	48.8	18	24	75.0
2)	Dallas	337	103	194	40	98	206	47.6	12	22	54.5
3)	Buffalo	336	137	177	22	93	189	49.2	8	13	61.5
4t)	Detroit	335	112	201	22	88	202	43.6	17	35	48.6
4t)	San Francisco	335	126	183	26	76	160	47.5	6	11	54.5
6)	Miami	324	102	201	21	75	177	42.4	9	21	42.9
7)	Kansas City	323	97	200	26	87	192	45.3	8	18	44.4
8)	Baltimore	322	132	156	34	79	187	42.2	6	12	50.0
9)	L.A. Rams	310	96	181	33	84	203	41.4	10	16	62.5
10)	Minnesota	303	72	195	36	80	200	40.0	15	24	62.5
11)	Jacksonville	300	87	178	35	72	198	36.4	12	25	48.0
12t)	Atlanta	297	110	165	22	82	201	40.8	8	17	47.1
12t)	Washington	297	91	175	31	72	197	36.5	13	24	54.2
14)	Houston	293	72	193	28	80	208	38.5	8	20	40.0
15)	Cleveland	292	107	156	29	73	232	31.5	17	30	56.7
16)	New Orleans	290	94	173	23	80	207	38.6	8	18	44.4
17t)		287	73	187	27	71	190	37.4	8	17	47.1
17t)	Indianapolis	287	94	165	28	75	208	36.1	15	30	50.0
17t)	Chicago	287	123	149	15	89	211	42.2	11	23	47.8
20)	Green Bay	286	82	180	24	89	199	44.7	12	23	52.2
21)	Seattle	282	80	168	34	66	186	35.5	6	16	37.5
22)	L.A. Chargers	280	75	182	23	82	207	39.6	12	27	44.4
23)	Carolina	279	101	143	35	82	224	36.6	18	40	45.0
24)	Arizona	274	100	146	28	78	202	38.6	11	30	36.7
25)	Tampa Bay	273	70	172	31	90	212	42.5	11	17	64.7
26t)	Denver	268	103	135	30	70	191	36.6	10	16	62.5
26t)	Tennessee	268	92	141	35	64	189	33.9	9	15	60.0
28)	Pittsburgh	246	93	134	19	73	204	35.8	7	16	43.8
29)	Las Vegas	244	69	151	24	65	188	34.6	12	21	57.1
30)	New England	239	83	142	14	62	198	31.3	9	22	40.9
31)	N.Y. Jets	230	62	143	25	52	204	25.5	16	26	61.5
32)	N.Y. Giants	228	81	120	27	64	218	29.4	17	34	50.0
	Totals	9293	3054	5363	876	2490	6393	38.9	359	703	51.1

NFL / DEFENSE/OPPONENTS: FIRST DOWNS, THIRD DOWNS, FOURTH DOWNS

		FIRST DOWNS		TH	THIRD DOWNS			FOURTH DOWNS			
Rank	Team	Total	Rush	Pass	Pen	Made	Att	Pct	Made	Att	Pct
1)	Cleveland	214	71	116	27	58	202	28.7	5	13	38.5
2)	Kansas City	258	92	146	20	68	189	36.0	10	22	45.5
3)	Chicago	268	70	177	21	87	199	43.7	10	22	45.5
4)	Baltimore	270	82	154	34	79	220	35.9	11	28	39.3
5t)	Miami	271	90	157	24	71	194	36.6	12	26	46.2
5t)	Atlanta	271	83	158	30	68	202	33.7	9	20	45.0
7)	N.Y. Jets	272	99	138	35	84	218	38.5	7	12	58.3
8t)	New England	273	81	170	22	76	207	36.7	10	18	55.6
8t)	New Orleans	273	96	146	31	72	207	34.8	10	24	41.7
10)	Dallas	278	98	143	37	73	188	38.8	14	30	46.7
11t)	Buffalo	281	84	166	31	75	195	38.5	10	19	52.6
11t)	Pittsburgh	281	87	164	30	84	211	39.8	7	17	41.2
11t)	Carolina	281	108	147	26	71	189	37.6	6	9	66.7
11t)	Minnesota	281	90	178	13	86	209	41.1	16	22	72.7
15t)	Jacksonville	288	89	183	16	77	206	37.4	18	34	52.9
15t)	San Francisco	288	85	173	30	76	191	39.8	11	23	47.8
17)	L.A. Rams	292	92	175	25	78	202	38.6	14	26	53.8
18)	Tennessee	294	91	165	38	78	206	37.9	12	18	66.7
19)	Las Vegas	297	104	168	25	84	202	41.6	11	22	50.0
20)	Detroit	298	81	182	35	66	175	37.7	13	23	56.5
21)	Houston	300	96	172	32	79	204	38.7	14	24	58.3
22)	Indianapolis	304	114	163	27	79	212	37.3	15	23	65.2
23)	Washington	305	103	181	21	84	207	40.6	12	19	63.2
24)	Tampa Bay	306	87	198	21	82	195	42.1	10	23	43.5
25t)	Denver	310	103	179	28	58	178	32.6	15	32	46.9
25t)	Philadelphia	310	88	193	29	97	209	46.4	17	32	53.1
27)	N.Y. Giants	311	118	168	25	73	195	37.4	10	17	58.8
28)	Green Bay	314	115	171	28	86	203	42.4	13	27	48.1
29)	L.A. Chargers	316	96	190	30	76	199	38.2	17	30	56.7
30)	Cincinnati	323	118	183	22	82	190	43.2	5	13	38.5
31)	Seattle	331	116	180	35	96	205	46.8	9	21	42.9
32)	Arizona	334	127	179	28	87	184	47.3	6	14	42.9
	Totals	9293	3054	5363	876	2490	6393	38.9	359	703	51.1

AFC / FIRST-DOWN PLAYS BY TEAMS

Rank	Team	Yds/Play	Plays	Yards
1)	Miami	6.63	433	2869
2)	Buffalo	5.97	442	2637
3)	Baltimore	5.90	440	2597
4)	Denver	5.88	393	2312
5)	Tennessee	5.83	397	2315
6)	Cincinnati	5.53	411	2274
7)	Houston	5.34	421	2249
8)	N.Y. Jets	5.30	396	2097
9)	Kansas City	5.23	437	2287
10)	New England	5.23	383	2002
11)	Jacksonville	5.20	435	2261
12)	L.A. Chargers	5.00	409	2044
13)	Las Vegas	4.88	372	1817
14)	Indianapolis	4.88	416	2030
15)	Pittsburgh	4.79	386	1850
16)	Cleveland	4.79	450	2154
	TOTAL	5.41	6621	35795

AFC / FIRST-DOWN PLAYS BY OPPONENTS

Rank	Team	Yds/Play	Plays	Yards
1)	N.Y. Jets	4.19	411	1722
2)	Cleveland	4.30	376	1618
3)	Baltimore	4.63	412	1906
4)	New England	4.86	413	2006
5)	Miami	4.98	397	1976
6)	Tennessee	5.07	416	2111
7)	Pittsburgh	5.14	413	2121
8)	Indianapolis	5.22	441	2302
9)	Las Vegas	5.22	425	2220
10)	Kansas City	5.39	385	2075
11)	Houston	5.43	423	2296
12)	Jacksonville	5.72	421	2408
13)	Buffalo	5.78	403	2329
14)	Denver	6.00	427	2561
15)	Cincinnati	6.55	444	2909
16)	L.A. Chargers	6.57	434	2850
	TOTAL	5.33	6641	35410

NFC / FIRST-DOWN PLAYS BY TEAMS

Rank	Team	Yds/Play	Plays	Yards
1)	San Francisco	7.12	435	3096
2)	Detroit	6.63	443	2936
3)	L.A. Rams	5.99	430	2576
4)	Green Bay	5.85	391	2288
5)	Seattle	5.79	402	2326
6)	Dallas	5.20	434	2255
7)	Atlanta	5.19	432	2244
8)	Arizona	5.08	400	2031
9)	New Orleans	5.06	424	2146
10)	Minnesota	5.04	412	2077
11)	Chicago	5.02	421	2115
12)	Philadelphia	4.99	443	2210
13)	Tampa Bay	4.91	397	1948
14)	Washington	4.83	424	2050
15)	N.Y. Giants	4.55	375	1706
16)	Carolina	4.55	410	1864
	TOTAL	5.38	6673	35868

NFC / FIRST-DOWN PLAYS BY OPPONENTS

Rank	Team	Yds/Play	Plays	Yards
1)	Atlanta	4.78	410	1961
2)	Chicago	4.89	391	1912
3)	Seattle	5.03	446	2242
4)	Philadelphia	5.03	410	2062
5)	San Francisco	5.13	414	2122
6)	Minnesota	5.30	415	2198
7)	Dallas	5.33	394	2099
8)	New Orleans	5.37	406	2180
9)	L.A. Rams	5.41	411	2223
10)	Tampa Bay	5.58	426	2379
11)	Detroit	5.59	408	2282
12)	Carolina	5.67	395	2238
13)	Green Bay	5.85	427	2499
14)	Washington	5.89	426	2508
15)	Arizona	6.02	437	2632
16)	N.Y. Giants	6.22	437	2716
	TOTAL	5.45	6653	36253

NFL / FIRST-DOWN PLAYS BY TEAMS

Rank	Team	Yds/Play	Plays	Yards
1)	San Francisco	7.12	435	3096
2)	Detroit	6.63	443	2936
3)	Miami	6.63	433	2869
4)	L.A. Rams	5.99	430	2576
5)	Buffalo	5.97	442	2637
6)	Baltimore	5.90	440	2597
7)	Denver	5.88	393	2312
8)	Green Bay	5.85	391	2288
9)	Tennessee	5.83	397	2315
10)	Seattle	5.79	402	2326
11)	Cincinnati	5.53	411	2274
12)	Houston	5.34	421	2249
13)	N.Y. Jets	5.30	396	2097
14)	Kansas City	5.23	437	2287
15)	New England	5.23	383	2002
16)	Jacksonville	5.20	435	2261
17)	Dallas	5.20	434	2255
18)	Atlanta	5.19	432	2244
19)	Arizona	5.08	400	2031
20)	New Orleans	5.06	424	2146
21)	Minnesota	5.04	412	2077
22)	Chicago	5.02	421	2115
23)	L.A. Chargers	5.00	409	2044
24)	Philadelphia	4.99	443	2210
25)	Tampa Bay	4.91	397	1948
26)	Las Vegas	4.88	372	1817
27)	Indianapolis	4.88	416	2030
28)	Washington	4.83	424	2050
29)	Pittsburgh	4.79	386	1850
30)	Cleveland	4.79	450	2154
31)	N.Y. Giants	4.55	375	1706
32)	Carolina	4.55	410	1864
	TOTAL	5.39	13294	71663

NFL / FIRST-DOWN PLAYS BY OPPONENTS

Rank	Team	Yds/Play	Plays	Yards
1)	N.Y. Jets	4.19	411	1722
2)	Cleveland	4.30	376	1618
3)	Baltimore	4.63	412	1906
4)	Atlanta	4.78	410	1961
5)	New England	4.86	413	2006
6)	Chicago	4.89	391	1912
7)	Miami	4.98	397	1976
8)	Seattle	5.03	446	2242
9)	Philadelphia	5.03	410	2062
10)	Tennessee	5.07	416	2111
11)	San Francisco	5.13	414	2122
12)	Pittsburgh	5.14	413	2121
13)	Indianapolis	5.22	441	2302
14)	Las Vegas	5.22	425	2220
15)	Minnesota	5.30	415	2198
16)	Dallas	5.33	394	2099
17)	New Orleans	5.37	406	2180
18)	Kansas City	5.39	385	2075
19)	L.A. Rams	5.41	411	2223
20)	Houston	5.43	423	2296
21)	Tampa Bay	5.58	426	2379
22)	Detroit	5.59	408	2282
23)	Carolina	5.67	395	2238
24)	Jacksonville	5.72	421	2408
25)	Buffalo	5.78	403	2329
26)	Green Bay	5.85	427	2499
27)	Washington	5.89	426	2508
28)	Denver	6.00	427	2561
29)	Arizona	6.02	437	2632
30)	N.Y. Giants	6.22	437	2716
31)	Cincinnati	6.55	444	2909
32)	L.A. Chargers	6.57	434	2850
	TOTAL	5.39	13294	71663

AFC / KICKOFFS (Receiving Team)

Rank	Team	TotKO	AdjKO	TB	TB%	ΕZ	EZ%	ОВ	I20	Avg.Start
1)	Houston	75	75	53	70.7	62	82.7	0	6	26.3
2)	Denver	81	80	65	81.3	73	90.1	0	3	25.6
3)	Indianapolis	86	86	72	83.7	72	83.7	0	0	25.4
4)	Pittsburgh	71	70	46	65.7	56	78.9	1	6	25.4
5)	Miami	69	67	52	77.6	56	81.2	0	1	25.3
6)	Jacksonville	74	72	48	66.7	59	79.7	1	6	25.3
7)	Cincinnati	77	76	61	80.3	62	80.5	0	4	25.2
8)	Tennessee	81	81	50	61.7	58	71.6	0	4	25.1
9)	Kansas City	61	61	45	73.8	47	77.0	0	2	25.1
10)	N.Y. Jets	77	76	58	76.3	67	87.0	0	2	25.0
11)	Cleveland	66	63	52	82.5	57	86.4	0	2	25.0
12)	Las Vegas	71	69	59	85.5	65	91.5	0	1	24.8
13)	Buffalo	68	68	49	72.1	54	79.4	0	5	24.6
14)	Baltimore	65	60	45	75.0	50	76.9	0	3	24.5
15)	New England	76	76	60	78.9	69	90.8	1	6	24.5
16)	L.A. Chargers	75	73	56	76.7	61	81.3	0	3	24.5
	Totals	1173	1153	871	75.5	968	84.0	3	54	25.1

AFC / KICKOFFS (Kicking Team)

Rank	Team	TotKO	AdjKO	TB	TB%	ΕZ	EZ%	ОВ	I20	Avg.Start
1)	Cincinnati	72	70	56	80.0	61	84.7	0	5	24.2
2)	Buffalo	85	83	45	54.2	53	62.4	1	8	24.3
3)	N.Y. Jets	64	63	55	87.3	57	89.1	0	3	24.4
4)	L.A. Chargers	73	73	62	84.9	66	90.4	0	4	24.4
5)	Houston	74	71	45	63.4	54	73.0	0	8	24.6
6)	Denver	74	70	64	91.4	70	94.6	0	3	24.7
7)	Las Vegas	67	66	41	62.1	53	79.1	0	5	24.8
8)	Kansas City	73	73	64	87.7	70	95.9	0	1	25.0
9)	Tennessee	66	63	33	52.4	44	66.7	0	4	25.1
10)	Baltimore	92	91	74	81.3	83	90.2	0	4	25.3
11)	New England	55	53	37	69.8	43	78.2	0	3	25.5
12)	Jacksonville	75	73	55	75.3	61	81.3	0	4	25.6
13)	Cleveland	82	82	50	61.0	54	65.9	0	5	25.8
13t)	Indianapolis	82	82	62	75.6	66	80.5	0	3	25.8
15)	Miami	90	90	77	85.6	81	90.0	0	1	26.1
16)	Pittsburgh	65	65	47	72.3	51	78.5	0	3	26.1
	Totals	1189	1168	867	74.2	967	82.8	1	64	25.1

Note: Average team drive start DOES NOT include onside kicks or kickoffs at the end of a half unless either kickoff is returned for a touchdown. All other kickoffs (returned kickoffs, fair catches, touchback and kickoffs out of bounds) are included. Kickoffs resulting in the kicking team retaining possession are not included.

NFC / KICKOFFS (Receiving Team)

Rank	Team	TotKO	AdjKO	TB	TB%	ΕZ	EZ%	OB	I20	Avg.Start
1)	Seattle	79	77	55	71.4	61	77.2	0	1	26.5
2)	Dallas	66	64	48	75.0	53	80.3	1	3	26.2
3)	Philadelphia	76	72	53	73.6	57	75.0	1	3	25.7
4)	Carolina	78	78	55	70.5	65	83.3	1	4	25.7
5)	Detroit	79	75	56	74.7	62	78.5	0	2	25.5
6)	Washington	95	92	73	79.3	84	88.4	0	4	25.3
7)	L.A. Rams	77	74	55	74.3	57	74.0	2	2	25.2
8)	Arizona	84	84	67	79.8	70	83.3	2	5	25.1
9)	Green Bay	77	75	45	60.0	64	83.1	1	10	25.0
10)	Chicago	73	73	54	74.0	63	86.3	0	3	24.9
11)	San Francisco	69	67	48	71.6	60	87.0	0	5	24.8
12)	Atlanta	74	73	60	82.2	63	85.1	0	4	24.7
13)	New Orleans	73	71	51	71.8	58	79.5	0	5	24.6
14)	N.Y. Giants	79	78	63	80.8	67	84.8	0	5	24.4
15)	Tampa Bay	72	71	50	70.4	55	76.4	0	6	24.3
16)	Minnesota	68	68	56	82.4	61	89.7	0	7	24.1
	Totals	1219	1192	889	74.61	000	83.9	8	69	25.1

NFC / KICKOFFS (Kicking Team)

Rank	Team	TotKO	AdjKO	TB	TB%	EZ	EZ%	ОВ	I20	Avg.Start
1)	Detroit	82	80	52	65.0	62	75.6	0	9	23.6
2)	New Orleans	76	75	61	81.3	67	88.2	0	6	24.0
3)	Green Bay	75	74	36	48.6	49	65.3	1	10	24.4
4)	Tampa Bay	76	76	51	67.1	57	75.0	0	4	24.6
5)	Arizona	67	63	55	87.3	60	89.6	0	2	24.9
6)	Seattle	76	75	49	65.3	54	71.1	1	4	25.0
7)	Washington	66	63	60	95.2	63	95.5	1	0	25.0
8)	Atlanta	72	72	61	84.7	65	90.3	1	2	25.2
9)	Dallas	97	97	90	92.8	93	95.9	1	1	25.3
10)	Minnesota	73	72	56	77.8	64	87.7	1	4	25.3
11)	N.Y. Giants	54	52	36	69.2	44	81.5	1	2	25.3
12)	Carolina	60	56	36	64.3	46	76.7	1	2	25.5
13)	Chicago	77	74	60	81.1	68	88.3	0	2	25.6
14)	San Francisco	87	87	52	59.8	60	69.0	2	8	25.9
15)	L.A. Rams	83	80	71	88.8	77	92.8	0	3	26.0
16)	Philadelphia	82	81	67	82.7	72	87.8	0	0	26.0
	Totals	1203	1177	893	75.91	001	85.0	10	59	25.1

Note: Average team drive start DOES NOT include onside kicks or kickoffs at the end of a half unless either kickoff is returned for a touchdown. All other kickoffs (returned kickoffs, fair catches, touchback and kickoffs out of bounds) are included. Kickoffs resulting in the kicking team retaining possession are not included.

NFL / KICKOFFS (Receiving Team)

Rank	Team	TotKO	AdjKO	тв	TB%	ΕZ	EZ%	ОВ	I20	Avg.Start
1)	Seattle	79	77	55	71.4	61	77.2	0	1	26.5
2)	Houston	75	75	53	70.7	62	82.7	0	6	26.3
3)	Dallas	66	64	48	75.0	53	80.3	1	3	26.2
4)	Philadelphia	76	72	53	73.6	57	75.0	1	3	25.7
5)	Carolina	78	78	55	70.5	65	83.3	1	4	25.7
6)	Denver	81	80	65	81.3	73	90.1	0	3	25.6
7)	Detroit	79	75	56	74.7	62	78.5	0	2	25.5
8)	Indianapolis	86	86	72	83.7	72	83.7	0	0	25.4
9)	Pittsburgh	71	70	46	65.7	56	78.9	1	6	25.4
10)	Washington	95	92	73	79.3	84	88.4	0	4	25.3
11)	Miami	69	67	52	77.6	56	81.2	0	1	25.3
12)	Jacksonville	74	72	48	66.7	59	79.7	1	6	25.3
13)	Cincinnati	77	76	61	80.3	62	80.5	0	4	25.2
14)	L.A. Rams	77	74	55	74.3	57	74.0	2	2	25.2
15)	Tennessee	81	81	50	61.7	58	71.6	0	4	25.1
16)	Kansas City	61	61	45	73.8	47	77.0	0	2	25.1
17)	Arizona	84	84	67	79.8	70	83.3	2	5	25.1
18)	N.Y. Jets	77	76	58	76.3	67	87.0	0	2	25.0
19)	Cleveland	66	63	52	82.5	57	86.4	0	2	25.0
20)	Green Bay	77	75	45	60.0	64	83.1	1	10	25.0
21)	Chicago	73	73	54	74.0	63	86.3	0	3	24.9
22)	Las Vegas	71	69	59	85.5	65	91.5	0	1	24.8
23)	San Francisco	69	67	48	71.6	60	87.0	0	5	24.8
24)	Atlanta	74	73	60	82.2	63	85.1	0	4	24.7
25)	New Orleans	73	71	51	71.8	58	79.5	0	5	24.6
26)	Buffalo	68	68	49	72.1	54	79.4	0	5	24.6
27)	Baltimore	65	60	45	75.0	50	76.9	0	3	24.5
28)	New England	76	76	60	78.9	69	90.8	1	6	24.5
29)	L.A. Chargers	75	73	56	76.7	61	81.3	0	3	24.5
30)	N.Y. Giants	79	78	63	80.8	67	84.8	0	5	24.4
31)	Tampa Bay	72	71	50	70.4	55	76.4	0	6	24.3
32)	Minnesota	68	68	56	82.4	61	89.7	0	7	24.1
	Totals	2392	23451	760	75.11	968	83.9	11	123	25.1

Note: Average opponent drive start DOES NOT include onside kicks or kickoffs at the end of a half unless either kickoff is returned for a touchdown. All other kickoffs (returned kickoffs, fair catches, touchback and kickoffs out of bounds) are included. Kickoffs resulting in the kicking team retaining possession are not included.

NFL / KICKOFFS (Kicking Team)

Rank	Team	TotKO	AdjKO	тв	TB%	ΕZ	EZ%	ОВ	I20	Avg.Start
1)	Detroit	82	80	52	65.0	62	75.6	0	9	23.6
2)	New Orleans	76	75	61	81.3	67	88.2	0	6	24.0
3)	Cincinnati	72	70	56	80.0	61	84.7	0	5	24.2
4)	Buffalo	85	83	45	54.2	53	62.4	1	8	24.3
5)	Green Bay	75	74	36	48.6	49	65.3	1	10	24.4
6)	N.Y. Jets	64	63	55	87.3	57	89.1	0	3	24.4
7)	L.A. Chargers	73	73	62	84.9	66	90.4	0	4	24.4
8)	Tampa Bay	76	76	51	67.1	57	75.0	0	4	24.6
9)	Houston	74	71	45	63.4	54	73.0	0	8	24.6
10)	Denver	74	70	64	91.4	70	94.6	0	3	24.7
11)	Las Vegas	67	66	41	62.1	53	79.1	0	5	24.8
12)	Arizona	67	63	55	87.3	60	89.6	0	2	24.9
13)	Kansas City	73	73	64	87.7	70	95.9	0	1	25.0
14)	Seattle	76	75	49	65.3	54	71.1	1	4	25.0
15)	Washington	66	63	60	95.2	63	95.5	1	0	25.0
16)	Tennessee	66	63	33	52.4	44	66.7	0	4	25.1
17)	Atlanta	72	72	61	84.7	65	90.3	1	2	25.2
18)	Dallas	97	97	90	92.8	93	95.9	1	1	25.3
19)	Minnesota	73	72	56	77.8	64	87.7	1	4	25.3
20)	Baltimore	92	91	74	81.3	83	90.2	0	4	25.3
21)	N.Y. Giants	54	52	36	69.2	44	81.5	1	2	25.3
22)	Carolina	60	56	36	64.3	46	76.7	1	2	25.5
23)	New England	55	53	37	69.8	43	78.2	0	3	25.5
24)	Chicago	77	74	60	81.1	68	88.3	0	2	25.6
25)	Jacksonville	75	73	55	75.3	61	81.3	0	4	25.6
26)	Cleveland	82	82	50	61.0	54	65.9	0	5	25.8
26t)	Indianapolis	82	82	62	75.6	66	80.5	0	3	25.8
28)	San Francisco	87	87	52	59.8	60	69.0	2	8	25.9
29)	L.A. Rams	83	80	71	88.8	77	92.8	0	3	26.0
30)	Philadelphia	82	81	67	82.7	72	87.8	0	0	26.0
31)	Miami	90	90	77	85.6	81	90.0	0	1	26.1
32)	Pittsburgh	65	65	47	72.3	51	78.5	0	3	26.1
	Totals	2392	23451	760	75.11	968	83.9	11	123	25.1

Note: Average team drive start DOES NOT include onside kicks or kickoffs at the end of a half unless either kickoff is returned for a touchdown. All other kickoffs (returned kickoffs, fair catches, touchback and kickoffs out of bounds) are included. Kickoffs resulting in the kicking team retaining possession are not included.

AFC / SINGLE-GAME HIGHS / PLAYERS

```
Most Points-- 24, Achane, Miami vs. Denv., 9/24, (4 td, 0 fg, 0 xp, 0 2pt)
Most Points-- 24, Mostert, Miami vs. Denv., 9/24, (4 td, 0 fg, 0 xp, 0 2pt)
Passing Yards-- 470, Stroud, Hou. vs. T.B., 11/5, (30-42, 470, 5 td, 0 int)
Longest Pass -- 86, Rudolph, Pitt. vs. Cin., 12/23, (to Pickens, George, td)
Passing Touchdowns-- 5, Stroud, Hou. vs. T.B., 11/5, (30-42, 470, 5 td, 0 int)
Rushing Yards-- 203, Achane, Miami vs. Denv., 9/24, (18-203, 2 td)
Rushing Attempts-- 30, Moss, Ind. at Balt., 9/24 (OT), (30-122, 0 td) Rushing Attempts-- 30, Singletary, Hou. at Cin., 11/12, (30-150, 1 td)
Longest Rush-- 83, Bre. Hall, NY-J vs. Buff., 9/11 (OT)
Longest Rush-- 76, Achane, Miami vs. NY-G, 10/8, td
Receptions-- 18, K. Allen, LA-C at Minn., 9/24, (18-215, 0 td)
Receiving Yards-- 265, Cooper, Clev. at Hou., 12/24, (11-265, 2 td)
Kickoff Return Yards-- 174, Pierce, Hou. vs. Clev., 12/24, (5-174, 1 td)
Kickoff Returns-- 5, (3 times in Non-Overtime Games)
Longest Kickoff Return-- 99, Mims, Denv. at Miami, 9/24, td
Punt Return Yards-- 104, D. Davis, LA-C at NY-J, 11/6, (3-104, 4 fc, 1 td)
Punt Returns-- 6, Proche, Clev. vs. Ariz., 11/5, (6-55, 2 fc, 0 td)
Punt Returns-- 6, Toney, K.C. vs. Phil., 11/20, (6-58, 0 fc, 0 td)
Longest Punt Return-- 87, D. Davis, LA-C at NY-J, 11/6, td
Interceptions-- 3, Whitehead, NY-J vs. Buff., 9/11 (OT), (3-0, 0 td)
Interceptions-- 2, (10 times in Non-Overtime Games)
Longest Interception Return-- 99, Holland, Miami at NY-J, 11/24, td
Sacks-- 6.0, Mack, LA-C vs. L.V., 10/1
Scrimmage Yards -- 265, Cooper, Clev. at Hou., 12/24, (Rush 0-0, Rec 11-265)
Longest Punt-- 83, A. Cole, L.V. vs. Minn., 12/10
Longest Punt-- 83, Scott, LA-C vs. Denv., 12/10
Punts-- 11, Morstead, NY-J at NY-G, 10/29 (OT), (11-529, 48.1)
Punts-- 10, Robbins, Cin. at Clev., 9/10, (10-409, 40.9)
Field Goals Made-- 6, Tucker, Balt. at Tenn., 10/15, (6-6, 41 lg)
Longest Field Goal-- 60, Butker, K.C. vs. Denv., 10/12
NFC / SINGLE-GAME HIGHS / PLAYERS
```

```
Most Points-- 24, McCaffrey, S.F. vs. Ariz., 10/1, (4 td, 0 fg, 0 xp, 0 2pt)
Passing Yards-- 411, Mullens, Minn. vs. Det., 12/24, (22-36, 411, 2 td, 4 int)
Longest Pass-- 77, Love, G.B. at L.V., 10/9, (to Watson, Christian)
Passing Touchdowns-- 5, Goff, Det. vs. Denv., 12/16, (24-34, 278, 5 td, 0 int)
Rushing Yards-- 175, Swift, Phil. vs. Minn., 9/14, (28-175, 1 td)
Rushing Attempts-- 36, S. Barkley, NY-G vs. NY-J, 10/29 (OT), (36-128, 0 td)
Rushing Attempts-- 32, Montgomery, Det. at G.B., 9/28, (32-121, 3 td)
Longest Rush-- 75, Montgomery, Det. at LA-C, 11/12, td
Receptions-- 15, Nacua, LA-R vs. S.F., 9/17, (15-147, 0 td)
Receiving Yards-- 230, Moore, Chi. at Wash., 10/5, (8-230, 3 td)
Kickoff Return Yards-- 140, Eskridge, Sea. vs. S.F., 11/23, (4-140, 0 td)
Kickoff Returns-- 5, (6 times in Non-Overtime Games)
Longest Kickoff Return-- 66, Eskridge, Sea. vs. S.F., 11/23
Punt Return Yards-- 81, Covey, Phil. at T.B., 9/25, (3-81, 1 fc, 0 td)
Punt Returns-- 6, Olszewski, NY-G vs. NY-J, 10/29 (OT), (6-56, 2 fc, 0 td)
Punt Returns-- 6, Crowder, Wash. at NY-G, 10/22, (6-33, 1 fc, 0 td)
Longest Punt Return-- 79, Smith-Marsette, Car. at Chi., 11/9, td
Interceptions -- 2, (10 times in Non-Overtime Games)
Longest Interception Return -- 102, Pinnock, NY-G at Miami, 10/8, td
           3.0, Morrow, Phil. vs. Wash., 10/1 (OT)
Sacks--
Sacks-- 3.0, Thibodeaux, NY-G vs. NY-J, 10/29 (OT)
Sacks-- 3.0, (6 times in Non-Overtime Games)
Scrimmage Yards-- 230, Moore, Chi. at Wash., 10/5, (Rush 0-0, Rec 8-230)
Longest Punt-- 77, Gillikin, Ariz. at Chi., 12/24
Punts-- 13, Gillan, NY-G vs. NY-J, 10/29 (OT), (13-549,
                                                                             42.2)
Punts-- 10, Way, Wash. at NY-G, 10/22, (10-513, 51.3)
Punts-- 10, Gill, Chi. at Clev., 12/17, (10-448, 44.8)
Field Goals Made-- 5, (5 times in Non-Overtime Games)
Longest Field Goal-- 62, Prater, Ariz. vs. Dal., 9/24
```

NFL / SINGLE-GAME HIGHS / PLAYERS

```
Most Points-- 24, (3 times in Non-Overtime Games)
Passing Yards-- 470, Stroud, Hou. vs. T.B., 11/5, (30-42, 470, 5 td, 0 int)
Longest Pass-- 86, Rudolph, Pitt. vs. Cin., 12/23, (to Pickens, George, td)
Passing Touchdowns-- 5, Stroud, Hou. vs. T.B., 11/5, (30-42, 470, 5 td, 0 int)
Passing Touchdowns-- 5, Goff, Det. vs. Denv., 12/16, (24-34, 278, 5 td, 0 int)
Rushing Yards-- 203, Achane, Miami vs. Denv., 9/24, (18-203, 2 td)
Rushing Attempts-- 36, S. Barkley, NY-G vs. NY-J, 10/29 (OT), (36-128, 0 td) Rushing Attempts-- 32, Montgomery, Det. at G.B., 9/28, (32-121, 3 td)
Longest Rush-- 83, Bre. Hall, NY-J vs. Buff., 9/11 (OT)
Longest Rush-- 76, Achane, Miami vs. NY-G, 10/8, td
Receptions-- 18, K. Allen, LA-C at Minn., 9/24, (18-215, 0 td)
Receiving Yards-- 265, Cooper, Clev. at Hou., 12/24, (11-265, 2 td)
Kickoff Return Yards-- 174, Pierce, Hou. vs. Clev., 12/24, (5-174, 1 td)
Kickoff Returns-- 5, (9 times in Non-Overtime Games)
Longest Kickoff Return-- 99, Mims, Denv. at Miami, 9/24, td
Punt Return Yards-- 104, D. Davis, LA-C at NY-J, 11/6, (3-104, 4 fc, 1 td)
Punt Returns-- 6, Olszewski, NY-G vs. NY-J, 10/29 (OT), (6-56, 2 fc, 0 td)
Punt Returns-- 6, (3 times in Non-Overtime Games)
Longest Punt Return-- 87, D. Davis, LA-C at NY-J, 11/6, td
Interceptions-- 3, Whitehead, NY-J vs. Buff., 9/11 (OT), (3-0, 0 td)
Interceptions-- 2, (20 times in Non-Overtime Games)
Longest Interception Return-- 102, Pinnock, NY-G at Miami, 10/8, td
Sacks-- 6.0, Mack, LA-C vs. L.V., 10/1
Scrimmage Yards -- 265, Cooper, Clev. at Hou., 12/24, (Rush 0-0, Rec 11-265)
Longest Punt-- 83, A. Cole, L.V. vs. Minn., 12/10
Longest Punt-- 83, Scott, LA-C vs. Denv., 12/10
Punts-- 13, Gillan, NY-G vs. NY-J, 10/29 (OT), (13-549, 42.2)
Punts-- 10, (3 times in Non-Overtime Games)
Field Goals Made-- 6, Tucker, Balt. at Tenn., 10/15, (6-6, 41 lg)
Longest Field Goal-- 62, Prater, Ariz. vs. Dal., 9/24
```

```
300-Yard Passing Games
470, Stroud, HOU vs. TB 11/05 (30-42, 5 TD)
466, Tagovailoa, MIA at LAC 09/10 (28-45, 3 TD)
424, Mahomes, KC vs. LAC 10/22 (32-42, 4 TD)
411, Mullens, MIN vs. DET 12/24 (22-36, 2 TD)
405, Herbert, LAC at MIN 09/24 (40-47, 3 TD)
404, Prescott, DAL vs. NYG 11/12 (26-35, 4 TD)
397, Howell, WAS vs. PHI 10/29 (39-52, 4 TD) 388, Howell, WAS vs. CHI 10/05 (37-51, 2 TD)
384, Stroud, HOU vs. IND 09/17 (30-47, 2 TD)
381, Mayfield, TB at GB 12/17 (22-28, 4 TD)
378, Cousins, MIN vs. SF 10/23 (35-45, 2 TD)
374, Prescott, DAL at PHI 11/05 (29-44, 3 TD)
374, Flacco, CLE vs. CHI 12/17 (28-44, 2 TD)
369, G. Smith, SEA vs. WAS 11/12 (31-47, 2 TD)
368, Purdy, SF vs. SEA 12/10 (19-27, 2 TD)
368, Flacco, CLE at HOU 12/24 (27-42, 3 TD)
367, Cousins, MIN vs. LAC 09/24 (32-50, 3 TD)
365, Purdy, SF vs. CIN 10/29 (22-31, 1 TD)
364, Lawrence, JAX at HOU 11/26 (23-38, 1 TD)
364, Cousins, MIN at PHI 09/14 (31-44, 4 TD)
361, Dalton, CAR at SEA 09/24 (34-58, 2 TD)
359, J. Allen, BUF vs. JAX 10/08 (27-40, 2 TD)
357, Jackson, BAL vs. DET 10/22 (21-27, 3 TD)
356, Stroud, HOU at CIN 11/12 (23-39, 1 TD)
354, Browning, CIN at JAX 12/04 (ot) (32-37, 1 TD)
353, Goff, DET at TB 10/15 (30-44, 2 TD)
353, Carr, NO at HOU 10/15 (32-50, 1 TD)
348, Burrow, CIN vs. BUF 11/05 (31-44, 2 TD)
347, Burrow, CIN vs. HOU 11/12 (27-40, 2 TD)
347, Ridder, ATL vs. TB 12/10 (26-40, 1 TD)
344, Cousins, MIN vs. TB 09/10 (33-44, 2 TD)
339, J. Allen, BUF at PHI 11/26 (ot) (29-51, 2 TD)
336, Stroud, HOU vs. ARI 11/19 (27-37, 2 TD)
335, Browning, CIN at PIT 12/23 (28-42, 1 TD)
335, Fields, CHI vs. DEN 10/01 (28-35, 4 TD)
334, G. Smith, SEA at DAL 11/30 (23-41, 3 TD) 334, Stafford, LAR at SEA 09/10 (24-38, 0 TD)
333, Goff, DET at LAC 11/12 (23-33, 2 TD)
333, Purdy, SF vs. TB 11/19 (21-25, 3 TD)
332, Goff, DET vs. GB 11/23 (29-44, 2 TD)
331, Prescott, DAL vs. WAS 11/23 (22-32, 4 TD)
329, Minshew, IND at JAX 10/15 (33-55, 1 TD)
329, Ridder, ATL vs. HOU 10/08 (28-37,
                                         1 TD)
328, G. Smith, SEA at DET 09/17 (ot) (32-41, 2 TD)
328, Stafford, LAR vs. NO 12/21 (24-34, 2 TD)
327, Levis, TEN at MIA 12/11 (23-38, 1 TD)
326, G. Smith, SEA at CIN 10/15 (27-41, 0 TD)
325, Howell, WAS at NE 11/05 (29-45, 1 TD)
325, Tagovailoa, MIA vs. LV 11/19 (28-39, 2 TD)
324, Garoppolo, LV vs. PIT 09/24 (28-44, 2 TD)
324, Tagovailoa, MIA vs. NE 10/29 (30-45, 3 TD)
324, Browning, CIN vs. MIN 12/16 (ot) (29-42, 2 \text{ TD}) 324, J. Allen, BUF vs. TB 10/26 (31-40, 2 TD)
323, Herbert, LAC vs. DET 11/12 (27-40, 4 TD)
323, Goff, DET vs. SEA 09/17 (ot) (28-35, 3 TD)
322, Love, GB vs. LAC 11/19 (27-40, 2 TD)
321, D. Jones, NYG at ARI 09/17 (26-37, 2 TD)
320, J. Allen, BUF vs. MIA 10/01 (21-25, 4 TD)
319, Hurts, PHI at WAS 10/29 (29-38, 4 TD)
319, Stafford, LAR at IND 10/01 (ot) (27-40, 1 \text{ TD})
319, Carr, NO at LAR 12/21 (27-40, 3 TD)
319, Hurts, PHI vs. WAS 10/01 (ot) (25-37, 2 TD)
317, Burrow, CIN at ARI 10/08 (36-46, 3 TD)
317, Mayfield, TB vs. CHI 09/17 (26-34, 1 TD)
316, Jackson, BAL vs. LAR 12/10 (ot) (24-43, 3 TD)
316, Mac Jones, NE vs. PHI 09/10 (35-54, 3 TD)
315, Lawrence, JAX at BUF 10/08 (25-37, 1 TD)
314, Purdy, SF at PHI 12/03 (19-27, 4 TD)
312, Howell, WAS at SEA 11/12 (29-44, 3 TD)
312, Minshew, IND at TEN 12/03 (ot) (26-42, 2 \text{ TD})
312, Young, CAR vs. GB 12/24 (23-36, 2 TD)
311, Flacco, CLE vs. JAX 12/10 (26-45, 3 TD)
310, Purdy, SF vs. NYG 09/21 (25-37, 2 TD)
310, Carr, NO at IND 10/29 (19-27, 2 TD)
309, Tagovailoa, MIA vs. DEN 09/24 (23-26, 4 TD)
```

308, Tagovailoa, MIA vs. NYG 10/08 (22-30, 2 TD) 308, R. Wilson, DEN vs. WAS 09/17 (18-32, 3 TD) 307, Stafford, LAR vs. SF 09/17 (34-55, 1 TD) 307, Ridder, ATL vs. WAS 10/15 (28-47, 2 TD)

- 306, Stroud, HOU vs. PIT 10/01 (16-30, 2 TD)
- 306, R. Wilson, DEN at MIA 09/24 (23-38, 1 TD)
- 306, Mahomes, KC vs. DEN 10/12 (30-40, 1 TD) 305, Mahomes, KC at JAX 09/17 (29-41, 2 TD) 305, Minshew, IND vs. CLE 10/22 (15-23, 2 TD)
- 305, Herbert, LAC at TEN 09/17 (ot) (27-41, 2 TD) 305, Mahomes, KC at NE 12/17 (27-37, 2 TD) 305, Carr, NO vs. TEN 09/10 (23-33, 1 TD)

- 304, Prescott, DAL vs. LAR 10/29 (25-31, 4 TD)
- 304, Stroud, HOU vs. JAX 11/26 (26-36, 2 TD)
- 304, Carr, NO at ATL 11/26 (24-38, 0 TD)
- 303, Mullens, MIN at CIN 12/16 (ot) (26-33, 2 TD)
- 303, Hurts, PHI at LAR 10/08 (25-38, 1 TD)
- 301, Carr, NO vs. JAX 10/19 (33-55, 1 TD)
- 301, Hurts, PHI vs. NYG 12/25 (24-38, 1 TD)
- 301, Z. Wilson, NYJ vs. HOU 12/10 (27-36, 2 TD)
- 300, Howell, WAS at DAL 11/23 (28-44, 0 TD)

```
100-Yard Receiving Games
265, Cooper, CLE at HOU 12/24 (11 rec., 2 TD)
230, Moore, CHI at WAS 10/05 (8 rec., 3 TD)
215, T. Hill, MIA at LAC 09/10 (11 rec., 2 TD)
215, K. Allen, LAC at MIN 09/24 (18 rec., 0 TD)
195, Pickens, PIT vs. CIN 12/23 (4 rec., 2 TD)
192, Chase, CIN at ARI 10/08 (15 rec., 3 TD)
191, N. Collins, HOU vs. DEN 12/03 (9 rec., 1 TD)
191, Lamb, DAL at PHI 11/05 (11 rec., 0 TD)
181, T. Hill, MIA vs. NYG 10/08 (8 rec., 1 TD)
179, Kelce, KC vs. LAC 10/22 (12 rec., 1 TD)
175, A. Brown, PHI vs. WAS 10/01 (ot) (9 rec., 2 TD) 175, K. Allen, LAC vs. DET 11/12 (11 rec., 2 TD)
173, Cooks, DAL vs. NYG 11/12 (9 rec., 1 TD)
172, Brown, HOU at CIN 11/12 (7 rec., 0 TD)
172, D. London, ATL vs. TB 12/10 (10 rec., 0 TD)
172, Adams, LV vs. PIT 09/24 (13 rec., 2 TD)
171, Evans, TB vs. CHI 09/17 (6 rec., 1 TD)
168, N. Collins, HOU vs. PIT 10/01 (7 rec., 2 TD)
164, Nacua, LAR vs. NO 12/21 (9 rec., 1 TD)
163, T. Hill, MIA vs. CAR 10/15 (6 rec., 1 TD)
163, Nacua, LAR at IND 10/01 (ot) (9 rec., 1 TD)
162, Evans, TB vs. CAR 12/03 (7 rec., 1 TD)
159, Jefferson, MIN at PHI 09/14 (11 rec., 0 TD)
158, Lamb, DAL vs. LAR 10/29 (12 rec., 2 TD)
157, T. Hill, MIA at WAS 12/03 (5 rec., 2 TD)
157, T. Hill, MIA vs. DEN 09/24 (9 rec., 1 TD)
156, Aiyuk, SF vs. TB 11/19 (5 rec., 1 TD)
156, St. Brown, DET at LAC 11/12 (8 rec., 1 TD)
155, Godwin, TB at GB 12/17 (10 rec., 0 TD)
154, Nacua, LAR vs. PIT 10/22 (8 rec., 0 TD)
153, Brown, HOU vs. TB 11/05 (6 rec., 1 TD)
153, Shaheed, NO at IND 10/29 (3 rec., 1 TD)
151, Lamb, DAL vs. NYG 11/12 (11 rec., 1 TD)
150, Jefferson, MIN vs. TB 09/10 (9 rec., 0 TD)
149, Dell, HOU vs. ARI 11/19 (8 rec., 1 TD)
149, Samuel, SF vs. SEA 12/10 (7 rec., 1 TD)
149, Jefferson, MIN vs. LAC 09/24 (7 rec., 1 TD)
149, Kittle, SF vs. CIN 10/29 (9 rec., 0 TD)
149, Chase, CIN at JAX 12/04 (ot) (11 rec., 1 TD)
148, Kupp, LAR vs. ARI 10/15 (7 rec., 1 TD)
148, Aiyuk, SF vs. ARI 10/01 (6 rec., 0 TD)
147, Nacua, LAR vs. SF 09/17 (15 rec., 0 TD)
146, N. Collins, HOU vs. IND 09/17 (7 rec., 1 TD)
146, T. Hill, MIA vs. LV 11/19 (10 rec., 1 TD)
145, Thielen, CAR at SEA 09/24 (11 rec., 1 TD)
145, Dell, HOU at JAX 09/24 (5 rec., 1 TD)
143, Evans, TB vs. TEN 11/12 (6 rec., 1 TD)
143, Lamb, DAL vs. NYJ 09/17 (11 rec., 0 TD)
142, Waddle, MIA vs. NYJ 12/17 (8 rec., 1 TD)
141, Jefferson, MIN vs. DET 12/24 (6 rec., 1 TD)
141, McLaurin, WAS at LAR 12/17 (6 rec., 1 TD)
141, Chase, CIN vs. LAR 09/25 (12 rec., 0 TD)
140, Hopkins, TEN at IND 10/08 (8 rec., 0 TD)
140, LaPorta, DET at NO 12/03 (9 rec., 1 TD)
140, Higgins, CIN at PIT 12/23 (5 rec., 1 TD)
139, Cooper, CLE vs. ARI 11/05 (5 rec., 1 TD)
137, A. Brown, PHI vs. MIA 10/22 (10 rec., 1 TD)
134, Metcalf, SEA at DAL 11/30 (6 rec., 3 TD)
134, Hockenson, MIN vs. NO 11/12 (11 rec., 1 TD)
133, Palmer, LAC at KC 10/22 (5 rec., 0 TD)
131, McBride, ARI vs. ATL 11/12 (8 rec., 0 TD)
131, A. Brown, PHI at NYJ 10/15 (7 rec., 0 TD)
131, D. Smith, PHI vs. MIN 09/14 (4 rec., 1 TD)
131, A. Brown, PHI at TB 09/25 (9 rec., 0 TD)
131, Moore, CHI vs. DEN 10/01 (8 rec., 1 TD)
130, Davis, BUF at LAC 12/23 (4 rec., 1 TD)
130, A. Brown, PHI at WAS 10/29 (8 rec., 2 TD)
130, Schultz, HOU vs. TB 11/05 (10 rec., 1 TD) 130, Pickens, PIT vs. BAL 10/08 (6 rec., 1 TD)
129, Samuel, SF vs. NYG 09/21 (6 rec., 1 TD)
129, Aiyuk, SF at PIT 09/10 (8 rec., 2 TD)
128, Hopkins, TEN vs. ATL 10/29 (4 rec., 3 TD)
127, Pickens, PIT vs. CLE 09/18 (4 rec., 1 TD)
127, A. Brown, PHI at LAR 10/08 (6 rec., 0 TD)
126, Kittle, SF vs. BAL 12/25 (7 rec., 0 TD)
126, Aiyuk, SF vs. SEA 12/10 (6 rec., 0 TD)
125, Downs, IND vs. CLE 10/22 (5 rec., 1 TD)
```

125, D. London, ATL vs. WAS 10/15 (9 rec., 0 TD) 124, Hopkins, TEN at MIA 12/11 (7 rec., 1 TD)

```
124, St. Brown, DET at TB 10/15 (12 rec., 1 TD)
124, Chase, CIN vs. HOU 11/12 (5 rec., 1 TD)
124, Kelce, KC vs. DEN 10/12 (9 rec., 0 TD)
123, Olave, NO at LAR 12/21 (9 rec., 0 TD)
123, Addison, MIN vs. SF 10/23 (7 rec., 2 TD)
122, Ridley, JAX at BUF 10/08 (7 rec., 0 TD)
121, Waddle, MIA vs. NE 10/29 (7 rec., 1 TD)
121, M. Williams, LAC at MIN 09/24 (7 rec., 1 TD)
121, Diggs, BUF vs. JAX 10/08 (8 rec., 1 TD)
120, Diggs, BUF vs. MIA 10/01 (6 rec., 3 TD)
120, Freiermuth, PIT at CIN 11/26 (9 rec., 0 TD)
119, Robinson, WAS at SEA 11/12 (6 rec., 1 TD)
119, Olave, NO vs. DET 12/03 (5 rec., 0 TD)
119, Atwell, LAR at SEA 09/10 (6 rec., 0 TD)
119, Nacua, LAR at SEA 09/10 (10 rec., 0 TD)
118, Kupp, LAR vs. PHI 10/08 (8 rec., 0 TD)
118, Lamb, DAL at MIA 12/24 (6 rec., 1 TD)
117, Goedert, PHI at LAR 10/08 (8 rec., 1 TD)
117, Boyd, CIN vs. HOU 11/12 (8 rec., 0 TD)
117, Lamb, DAL at LAC 10/16 (7 rec., 0 TD)
116, Cooper, CLE vs. TEN 09/24 (7 rec., 1 TD)
116, Samuel, SF at PHI 12/03 (4 rec., 2 TD)
116, Kittle, SF at JAX 11/12 (3 rec., 1 TD)
116, Lamb, DAL vs. SEA 11/30 (12 rec., 1 TD)
116, K. Allen, LAC at GB 11/19 (10 rec., 1 TD)
116, Beckham, BAL vs. CIN 11/16 (4 rec., 0 TD)
115, Shakir, BUF vs. NYJ 11/19 (3 rec., 1 TD)
115, Kupp, LAR at BAL 12/10 (ot) (8 rec., 1 TD)
115, Thielen, CAR at MIA 10/15 (11 rec., 1 TD) 114, Godwin, TB at NO 10/01 (8 rec., 0 TD) \,
114, A. Brown, PHI vs. SF 12/03 (8 rec., 0 TD)
114, Dell, HOU vs. TB 11/05 (6 rec., 2 TD)
114, Olave, NO at ATL 11/26 (7 rec., 0 TD)
114, Waddle, MIA at NYJ 11/24 (8 rec., 0 TD)
114, Moore, CHI at MIN 11/27 (11 rec., 0 TD) 113, Aiyuk, SF vs. BAL 12/25 (6 rec., 0 TD) \,
113, Palmer, LAC at LV 12/14 (4 rec., 1 TD)
113, Mims, DEN vs. WAS 09/17 (2 rec., 1 TD)
112, Metcalf, SEA vs. CAR 09/24 (6 rec., 0 TD)
112, St. Brown, DET vs. DEN 12/16 (7 rec., 1 TD)
112, Olave, NO vs. TEN 09/10 (8 rec., 0 TD)
112, T. Hill, MIA vs. NE 10/29 (8 rec., 1 TD)
111, Kupp, LAR vs. WAS 12/17 (8 rec., 1 TD)
111, K. Allen, LAC at TEN 09/17 (ot) (8 rec., 2 TD)
111, Addison, MIN at CIN 12/16 (ot) (6 rec., 2 TD)
111, Diggs, BUF at WAS 09/24 (8 rec., 0 TD)
110, Kirk, JAX vs. KC 09/17 (11 rec., 0 TD)
110, Higgins, CIN vs. BUF 11/05 (8 rec., 0 TD)
109, Hyatt, NYG vs. NE 11/26 (5 rec., 0 TD)
109, Aiyuk, SF vs. CIN 10/29 (5 rec., 0 TD)
109, Pittman, IND at JAX 10/15 (9 rec., 0 TD)
109, Cooper, CLE vs. CHI 12/17 (4 rec., 1 TD)
108, Dotson, WAS vs. PHI 10/29 (8 rec., 1 TD)
108, St. Brown, DET vs. LV 10/30 (6 rec., 0 TD)
108, Cooper, CLE vs. SF 10/15 (4 rec., 0 TD) 108, G. Wilson, NYJ vs. HOU 12/10 (9 rec., 0 TD)
107, Rice, KC at LV 11/26 (8 rec., 1 TD)
107, Thielen, CAR at DET 10/08 (11 rec., 1 TD) 107, Pickens, PIT at LAR 10/22 (5 rec., 0 TD)
107, Kmet, CHI vs. ARI 12/24 (4 rec., 0 TD)
107, Pittman, IND vs. TB 11/26 (10 rec., 0 TD)
106, K. Allen, LAC vs. BAL 11/26 (14 rec., 0 TD)
106, St. Brown, DET at MIN 12/24 (12 rec., 1 TD)
106, D. Smith, PHI vs. BUF 11/26 (ot) (7 rec., 1 TD)
105, Nacua, LAR vs. CLE 12/03 (4 rec., 1 TD)
105, Davis, BUF at PHI 11/26 (ot) (6 rec., 1 TD)
105, Pittman, IND at TEN 12/03 (ot) (11 rec., 1 TD)
104, Njoku, CLE vs. CHI 12/17 (10 rec., 1 TD)
104, Kirk, JAX vs. SF 11/12 (6 rec., 0 TD)
104, Moore, CHI at TB 09/17 (6 rec., 0 TD)
104, N. Collins, HOU vs. JAX 11/26 (7 rec., 1 TD)
104, Olave, NO at GB 09/24 (8 rec., 0 TD)
103, Ridley, JAX vs. TEN 11/19 (7 rec., 2 TD)
102, St. Brown, DET vs. SEA 09/17 (ot) (6 rec., 0 TD) 102, St. Brown, DET vs. ATL 09/24 (9 rec., 0 TD)
102, Diggs, BUF at NYJ 09/11 (ot) (10 rec., 1 TD)
102, St. Brown, DET at BAL 10/22 (13 rec., 0 TD)
102, T. Hill, MIA at NYJ 11/24 (9 rec., 1 TD)
102, McBride, ARI vs. SF 12/17 (10 rec., 0 TD)
101, Ridley, JAX at IND 09/10 (8 rec., 1 TD)
101, Adams, LV vs. LAC 12/14 (8 rec., 1 TD)
100, G. Wilson, NYJ at NYG 10/29 (ot) (7 rec., 0 TD)
100, Davis, BUF vs. JAX 10/08 (6 rec., 1 TD)
100, J. Smith, ATL vs. MIN 11/05 (5 rec., 1 TD)
100, Pierce, IND at TEN 12/03 (ot) (3 rec., 1 TD)
```

- 100, Samuel, WAS at DAL 11/23 (9 rec., 0 TD) 100, Diggs, BUF vs. NYG 10/15 (10 rec., 0 TD) 100, Chase, CIN at SF 10/29 (10 rec., 1 TD)

100-Yard Rushing Games

```
203, Achane, MIA vs. DEN 09/24 (18 att., 2 TD)
179, Cook, BUF vs. DAL 12/17 (25 att., 1 TD)
177, Bre. Hall, NYJ at DEN 10/08 (22 att., 1 TD)
175, Swift, PHI vs. MIN 09/14 (28 att., 1 TD)
165, Moss, IND vs. TEN 10/08 (23 att., 2 TD)
158, K. Williams, LAR vs. ARI 10/15 (20 att., 1 TD)
152, K. Williams, LAR vs. WAS 12/17 (27 att., 1 TD)
152, Gibbs, DET vs. LV 10/30 (26 att., 1 TD)
152, McCaffrey, SF at PIT 09/10 (22 att., 1 TD)
151, Achane, MIA vs. NYG 10/08 (11 att., 1 TD)
150, Singletary, HOU at CIN 11/12 (30 att., 1 TD)
145, McCaffrey, SF vs. SEA 12/10 (16 att., 0 TD)
145, White, LV at KC 12/25 (22 att., 0 TD)
143, K. Williams, LAR at ARI 11/26 (16 att., 0 TD)
138, Mitchell, BAL vs. SEA 11/05 (9 att., 1 TD)
136, Etienne, JAX at BUF 10/08 (26 att., 2 TD)
132, Chandler, MIN at CIN 12/16 (ot) (23 att., 1 TD)
130, Swift, PHI at TB 09/25 (16 att., 0 TD)
129, Warren, PIT at CLE 11/19 (9 att., 1 TD)
128, S. Barkley, NYG vs. NYJ 10/29 (ot) (36 att., 0 TD)
127, Bre. Hall, NYJ vs. BUF 09/11 (ot) (10 att., 0 TD)
127, A. Jones, GB at CAR 12/24 (21 att., 0 TD)
124, Robinson, ATL vs. GB 09/17 (19 att., 0 TD)
123, Cook, BUF vs. LV 09/17 (17 att., 0 TD)
122, Henry, TEN vs. CIN 10/01 (22 att., 1 TD)
122, Moss, IND at BAL 09/24 (ot) (30 att., 0 TD)
122, Pollard, DAL at ARI 09/24 (23 att., 0 TD)
121, Mostert, MIA at NE 09/17 (18 att., 2 TD)
121, Singletary, HOU at TEN 12/17 (ot) (26 att., 0 TD)
121, Montgomery, DET at GB 09/28 (32 att., 3 TD) 117, Ekeler, LAC vs. MIA 09/10 (16 att., 1 TD)
116, McCaffrey, SF at LAR 09/17 (20 att., 1 TD)
116, Jacobs, LV vs. NYJ 11/12 (27 att., 0 TD)
116, Montgomery, DET at LAC 11/12 (12 att., 1 TD)
115, Mostert, MIA vs. CAR 10/15 (17 att., 2 TD)
115, McCaffrey, SF at ARI 12/17 (18 att., 1 TD)
115, Pacheco, KC at NYJ 10/01 (20 att., 1 TD)
114, McCaffrey, SF at SEA 11/23 (19 att., 2 TD)
114, K. Williams, LAR at BAL 12/10 (ot) (25 att., 0 TD)
112, Herbert, CHI vs. ARI 12/24 (20 att., 1 TD)
112, Singletary, HOU vs. ARI 11/19 (22 att., 1 TD)
110, Jacobs, LV vs. KC 11/26 (20 att., 1 TD)
110, Pacheco, KC at GB 12/03 (18 att., 1 TD)
109, Montgomery, DET vs. CAR 10/08 (19 att., 1 TD)
109, Cook, BUF vs. DEN 11/13 (12 att., 0 TD)
107, J. Ford, CLE at BAL 11/12 (17 att., 0 TD)
106, Conner, ARI vs. NYG 09/17 (23 att., 1 TD)
106, McCaffrey, SF vs. ARI 10/01 (20 att., 3 TD)
106, J. Ford, CLE at PIT 09/18 (16 att., 0 TD)
106, Chubb, CLE vs. CIN 09/10 (18 att., 0 TD)
105, Walker, SEA vs. ARI 10/22 (26 att., 0 TD)
105, Conner, ARI at PIT 12/03 (25 att., 2 TD)
105, Robinson, ATL at JAX 10/01 (14 att., 0 TD)
104, Hubbard, CAR at TB 12/03 (25 att., 2 TD)
104, K. Williams, LAR vs. NO 12/21 (22 att., 1 TD)
104, Fields, CHI at DET 11/19 (18 att., 0 TD)
103, K. Williams, LAR at IND 10/01 (ot) (25 att., 2 TD)
103, Herbert, CHI vs. DEN 10/01 (18 att., 0 TD)
103, McCaffrey, SF vs. BAL 12/25 (14 att., 1 TD)
102, R. White, TB at ATL 12/10 (25 att., 0 TD)
102, Henry, TEN vs. IND 12/03 (ot) (21 att., 2 TD)
101, Jackson, BAL vs. IND 09/24 (ot) (14 att., 2 TD)
101, Warren, PIT vs. GB 11/12 (15 att., 1 TD)
101, Achane, MIA at BUF 10/01 (8 att., 2 TD)
101, Henry, TEN vs. ATL 10/29 (22 att., 0 TD) 100, Gibbs, DET vs. DEN 12/16 (11 att., 1 TD)
```

100, R. White, TB at IND 11/26 (15 att., 0 TD)

AFC / LEADING PASSERS

			Pct		Avg	Pct	Pct	Rating
Player, Team	Att	Comp	Comp	Yds	Gain TD	TD Long Int	Int	Points
Tagovailoa, Mia.	495	349	70.5	4214	8.51 26	5.3 78t 10	2.0	105.4
*Stroud, Hou.	441	275	62.4	3631	8.23 20	4.5 75t 5	1.1	98.7
R. Wilson, Den.	447	297	66.4	3070	6.87 26	5.8 60t 8	1.8	98.0
Jackson, Bal.	436	289	66.3	3357	7.70 19	4.4 80 7	1.6	97.2
J. Allen, Buf.	511	340	66.5	3778	7.39 27	5.3 81t 15	2.9	93.7
Herbert, LA-C	456	297	65.1	3134	6.87 20	4.4 60 7	1.5	93.2
Mahomes, K.C.	568	380	66.9	3938	6.93 26	4.6 54 14	2.5	91.7
Burrow, Cin.	365	244	66.8	2309	6.33 15	4.1 64t 6	1.6	91.0
Lawrence, Jac.	521	341	65.5	3736	7.17 19	3.6 65t 12	2.3	89.1
*Levis, Ten.	249	147	59.0	1792	7.20 8	3.2 61t 4	1.6	85.3
Minshew, Ind.	443	277	62.5	2940	6.64 14	3.2 75t 9	2.0	83.9
Pickett, Pit.	324	201	62.0	2070	6.39 6	1.9 72t 4	1.2	81.4
*O'Connell, L.V.	265	163	61.5	1675	6.32 8	3.0 50 7	2.6	78.7
Z. Wilson, NY-J	368	221	60.1	2271	6.17 8	2.2 68t 7	1.9	77.2
Mac Jones, N.E.	345	224	64.9	2120	6.14 10	2.9 58t 12	3.5	77.0

AFC / LEADING PASSERS, RANKS

			Pct		Avg		Pct		Pct	Rating
Player, Team	Att	Comp	Comp	Yds	Gain	TD	TD I	ong Int	Int	Points
Tagovailoa, Mia.	4	2	1	1	1	2t	3	11	9	1
*Stroud, Hou.	8	9	11	5	2	5t	5	3	1	2
R. Wilson, Den.	6	5t	5	8	9	2t	1	9	7	3
Jackson, Bal.	9	7	6	6	3	7t	7	5t	4	4
J. Allen, Buf.	3	4	4	3	4	1	2	15	14	5
Herbert, LA-C	5	5t	8	7	8	5t	6	5t	3	6
Mahomes, K.C.	1	1	2	2	7	2t	4	14	12	7
Burrow, Cin.	11	10	3	10	12	9	8	4	6	8
Lawrence, Jac.	2	3	7	4	6	7t	9	12t	11	9
*Levis, Ten.	15	15	15	14	5	13t	10	1t	5	10
Minshew, Ind.	7	8	10	9	10	10	11	10	10	11
Pickett, Pit.	13	13	12	13	11	19t	15	1t	2	12
*O'Connell, L.V.	14	14	13	15	13	13t	12	5t	13	13
Z. Wilson, NY-J	10	12	14	11	14	13t	14	5t	8	14
Mac Jones, N.E.	12	11	9	12	15	11t	13	12t	15	15

AFC / FOURTH-QUARTER PASSI	NG LEAD	ERS								
Rank Player, Team			Comp%	Yards	YPA	TD	TD%	Int	Int%	Rating
1) Browning, Cin.	44	33	75.0	330	7.50	3	6.8	1		109.1
2) R. Wilson, Den.	143	88	61.5	1045	7.31	11	7.7	2		103.6
3) Herbert, LA-C	108	70	64.8	808	7.48	7	6.5	2		101.2
4) Garoppolo, L.V.	38	27	71.1	303	7.97	2	5.3	1		101.1
5) Flacco, Cle.	40	24	60.0	329	8.23	3	7.5	1		100.9
6) *Stroud, Hou.	111	66	59.5	946	8.52	8	7.2	3	2.7	99.9
7) J. Allen, Buf.	100	70	70.0	756	7.56	6	6.0	3	3.0	99.4
8) Pickett, Pit.	69	47	68.1	563	8.16	2	2.9	1	1.4	
9) Mac Jones, N.E.	102	68	66.7	654	6.41	5	4.9	2	2.0	
10) Jackson, Bal.	70	45	64.3	479	6.84	3	4.3	2	2.9	
11) Tagovailoa, Mia.	82	52	63.4	491	5.99	3	3.7	2	2.4	
12) *Levis, Ten.	83	44	53.0	572	6.89	4	4.8	2	2.4	
13) Tannehill, Ten.	44	29	65.9	322	7.32	1	2.3	2	4.5	76.1
14) Mills, Hou.	37	16	43.2	166	4.49	2	5.4	0	0.0	74.8
15) Burrow, Cin.	89	51	57.3	583	6.55	3	3.4	3	3.4	
16) Minshew, Ind.	111	64	57.7	704	6.34	3	2.7	3	2.7	74.3
17) Lawrence, Jac.	119	68	57.1	681	5.72	4	3.4	3	2.5	74.2
18) Mahomes, K.C.	137	75	54.7	756	5.52	4	2.9	3	2.2	
19) Z. Wilson, NY-J	106	64	60.4	727	6.86	2	1.9	5	4.7	67.6
20) Trubisky, Pit.	52	34	65.4	296	5.69	1	1.9	3	5.8	62.7
21) Boyle, NY-J-Hou.	38	24	63.2	160	4.21	1	2.6	2	5.3	59.1
22) *O'Connell, L.V.	83	45	54.2	427	5.14	2	2.4	5	6.0	51.6
23) Siemian, NY-J	44	21	47.7	188	4.27	0	0.0	1	2.3	50.2
24) Zappe, N.E.	55	27	49.1	206	3.75	0	0.0	2	3.6	43.4
25) P. Walker, Cle.	48	20	41.7	197	4.10	0	0.0	3	6.3	27.9
AFC / THIRD-DOWN PASSING I	EADERS									
Rank Player, Team		comp	Comp%	Yards	YPA	TD	TD%	Int	Int%	Rating
1) Mahomes, K.C.	138	88	63.8	1064	7.71		10.1	3		112.1
2) R. Wilson, Den.	105	69	65.7	775	7.38	9	8.6	2		108.2
3) Tagovailoa, Mia.	134	86	64.2	1288	9.61	10	7.5	6		101.8
4) *Stroud, Hou.	139	81	58.3	1150	8.27	8	5.8	1	0.7	101.3
5) Jackson, Bal.	107	61	57.0	749	7.00	9	8.4	2	1.9	99.0
6) Burrow, Cin.	90	61	67.8	550	6.11	5	5.6	1	1.1	
7) *O'Connell, L.V.	73	44	60.3	454	6.22	3	4.1	0	0.0	
8) Lawrence, Jac.	128	82	64.1	835	6.52	9	7.0	5	3.9	89.8
9) Herbert, LA-C	121	66	54.5	865	7.15	8	6.6	4	3.3	85.6
10) J. Allen, Buf.	120	69	57.5	789	6.58	7	5.8	6	5.0	76.0
11) Minshew, Ind.	111	66	59.5	786	7.08	2	1.8	3	2.7	75.9
12) Z. Wilson, NY-J	96	54	56.3	547	5.70	2	2.1	1	1.0	75.3
13) Pickett, Pit.	112	59	52.7	839	7.49	1	0.9	2	1.8	72.7
14) Mac Jones, N.E.	94	50	53.2	561	5.97	1	1.1	3	3.2	61.5
15) *Levis, Ten.	71	39	54.9	375	5.28	0	0.0	2	2.8	58.1

AFC	/ LEADING RUSHERS					
	Player, Team	Att	Yards	Ava	Long	TD
	Cook, Buf.	208				2
2)	Mostert, Mia.	209				18
3)	Henry, Ten.		972		63	
4)	Mixon, Cin.		858			
	Etienne, Jac.	235		3.6		
	Jacobs, L.V.	233		3.5		
	Pacheco, K.C.	187		4.3		
8)		202		4.0		
9)		142				
10)	·-	177				5
11)		176		4.3		3
	J. Ford, Cle.	189	743			4
	Bre. Hall, NY-J	173		4.2		
14)	J. Williams, Den.	193				
15)		172		4.0		12
16)	Warren, Pit.	127				3
	*Achane, Mia.	79				
18)		156				
19)	Stevenson, N.E. Ekeler, LA-C	156				
20)	Elliott, N.E.	157	549			2
21)	Taylor, Ind.	118	457	3.9		
	*Spears, Ten.	91		4.7		
23)	J. Allen, Buf. (QB)	85		4.7		
,	· ·	103		3.9		13
24)	Kelley, LA-C Pierce, Hou.	137		2.9		2
25) 26)	*Mitchell, Bal.	47				2
27)		71		5.5		
28)	Mahomes, K.C. (QB)	125				0
	Hunt, Cle.	64				8 1
29) 30)	*McLaughlin, Den. R. Wilson, Den. (QB)	80	360 341			3
31)	Hill, Bal.	81		4.2		3
32)	Lawrence, Jac. (QB)	67		4.9		4
33)	Murray, Buf.	78				4
34)	White, L.V.	76 59		4.5		1
	Herbert, LA-C (QB)	52		4.4		3
36)		68				1
37)	Perine, Den.	46	222	4.8		1
38)	Cook, NY-J	67	214			0
39)	Z. Wilson, NY-J (QB)	36	211			0
40)	Strong, Cle.	45				1
41)	Chubb, Cle.	28		6.1		0
42)	*Stroud, Hou. (QB)	35		4.1	16	3
43)	D. Watson, Cle. (QB)	26			16	1
44)	*Richardson, Ind. (QB)	25	136		23	4
	*C. Brown, Cin.					
45)		30	131			0
46) 47)	Sermon, PhiInd. J. Wilson, Mia.	30 29	128 122			0
48)		32				0
		37		2.9		1
49) 50)	D. Johnson, Jac. Ty Johnson, Buf.	24	109			0
(۵۷	ry oumbon, bul.	24	103	4.4	Τ2	0
7 EC	/ THIRD-AND-ONE DISCHING	r expepe				

AFC / THIRD-AND-ONE RUSHING LEADERS Rank Player, Team Att FD Pct

Rank	Player, Team	Att	FD	Pct
1t)	J. Allen, Buf.	11	11	100.0
1t)	Henry, Ten.	4	4	100.0
1t)	McKinnon, K.C.	4	4	100.0
4)	R. Wilson, Den.	15	13	86.7
5t)	Stevenson, N.E.	7	6	85.7
5t)	*Stroud, Hou.	7	6	85.7
7t)	Harris, Pit.	5	4	80.0
7t)	Mostert, Mia.	5	4	80.0
9)	Moss, Ind.	14	11	78.6
10)	Edwards, Bal.	8	6	75.0
11t)	Jackson, Bal.	7	5	71.4
11t)	Murray, Buf.	7	5	71.4
11t)	Pickett, Pit.	7	5	71.4
11t)	Taylor, Ind.	7	5	71.4
15)	Pacheco, K.C.	9	6	66.7
16)	Hunt, Cle.	7	4	57.1
17t)	Ekeler, LA-C	11	6	54.5
17t)	Mixon, Cin.	11	6	54.5
19)	Jacobs, L.V.	8	4	50.0
20)	Etienne, Jac.	10	4	40.0

AFC / LEADERS IN RECEPTIONS

AFC / L	EADERS IN RECEPTIONS					
	ayer, Team	Rec	Yards			
1) K.	Allen, LA-C	108			42	
2) T.	Hill, Mia.	106	1641	15.5	78t	12
3) Pi	ttman, Ind.	99			75t	
	gram, Jac. (TE)	98	824	8.4	34	3
5) Di	ggs, Buf.	96	1070	11.1	55t	8
6) Ch	ase, Cin.	93	1156	12.4	76t	7
7) Ke	lce, K.C. (TE)	90	968	10.8	53	5
	Wilson, NY-J	88	958	10.9	68t	3
	ams, L.V.	85		11.4	46t	5
	oku, Cle. (TE)	75	748	10.0	41	6
	ice, K.C.	74		11.0	39t	7
	lowers, Bal.	74	752	10.2	52	4
	oper, Cle.		1250			
	ddle, Mia.	72			60t	
	dley, Jac.		871			
	e. Hall, NY-J (RB)	65				
	Collins, Hou.	64	1022	16.0	59	
	yd, Cin.	64		9.9	64	
	owns, Ind.	63	670	10.6	59t	
	yers, L.V.	62		11 1	33	
	incaid, Buf. (TE)			8 1	22±	
	pkins, Ten.					
	tton, Den.		770			
	rk, Jac.		787			
	ckens, Pit.	56			86t	
	ore, Cle.					
	nklin, NY-J (TE)	54				0
	hultz, Hou. (TE)	52		11.0	31	5
	rren, Pit. (RB)	52		6.3		0
	ienne, Jac. (RB)	51			56t	
	onkwo, Ten. (TE)	49		9.3		
	udy, Den.		625			
	ell, Hou.		709			
		47		7.4		
	xon, Cin. (RB)	46				
	erett, LA-C (TE)			8.2	3.0 3.T	2
	drews, Bal. (TE) rine, Den. (RB)	45	2 44	12.1 9.2		6
		45		9.∠ 7.0		
	pears, Ten. (RB) liott, N.E. (RB)	45				0
		45		6.2	23	2
	ouglas, N.E.	44		11.8	42	0
	vis, Buf.	43		16.9		7
	Johnson, Pit.	43		12.8	39	4
	eler, LA-C (RB)	43	394		39t	1
	nry, N.E. (TE)	42		10.0	24t	6
	ggins, Cin.	41		15.5	80t	5
	ok, Buf. (RB)	40		10.8	48	4
	Ford, Cle. (RB)	40		5.9	24t	3
	evenson, N.E. (RB)	38		6.3	34	0
	urne, N.E.	37		11.0	36	4
	cobs, L.V. (RB)	37		8.0	21	0
	checo, K.C. (RB)	37		5.6		1
49t) J.	Williams, Den. (RB)	37	168	4.5	18	2

AFC / RECEIVING YARDAGE LEADERS

AFC	/ RECEIVING YARDAGE LEADERS					
Rank	Player, Team	Yards	Rec	Avg	Long	TD
1)	T. Hill, Mia.	1641	106	15.5	78t	12
2)	Cooper, Cle.	1250	72	17.4	75t	5
3)	K. Allen, LA-C			11.5		7
4)	Chase, Cin.			12.4		7
5)	Diggs, Buf.	1070	96	11.1	55t	
6)	Pittman, Ind.	1062	99	10.7	75t	
7)	N. Collins, Hou.			16.0		
8)	Waddle, Mia.			14.1		
9)		1009		18.0		
10)	· · · · · · · · · · · · · · · · · · ·	972		11.4		5
11)		968		10.8		5
		958				3
12)				10.9		
13)		939		15.4		6
14)		871		13.2		
15)		824		8.4		
16)	*Rice, K.C.	811		11.0		
17)		787		13.8		
18)	•	770			46t	10
-	*Flowers, Bal.	752		10.2		4
20)	-	748		10.0		6
21)	Davis, Buf.	725	43	16.9	57t	7
22)	*Dell, Hou.	709		15.1		7
23)	Meyers, L.V.	690		11.1		7
24)	*Downs, Ind.	670		10.6	59t	2
25)	Higgins, Cin.	637	41	15.5	80t	5
26)	Boyd, Cin.	634	64	9.9	64	2
27)	Jeudy, Den.	625	48	13.0	46	1
28)		579		10.7	42	1
29)		574		11.0	31	5
30)		560		10.4		0
31)	Brown, Hou.	559		17.5		2
32)		552		12.8		4
33)		544		12.1		6
	Bre. Hall, NY-J (RB)	537		8.3		3
	Palmer, LA-C	537		16.8		
36)	•	532		15.6		
,	*Douglas, N.E.	517		11.8		
38)	*Kincaid, Buf. (TE)	502	62	8.1	22t	2
39)	Shakir, Buf.	467		16.1	81t	2
40)	Okonkwo, Ten. (TE)			9.3	39	
-		458				1
41)	Pierce, Ind.	456		14.7	55 40	1
42)	Cook, Buf. (RB)	433		10.8	48	4
43)	Etienne, Jac. (RB)	430		8.4	56t	1
44t)	- ·	419		10.0	24t	6
44t)	Ju. Watson, K.C.	419		16.1	37	3
46)	Perine, Den. (RB)	416	45		29	0
47)	Bourne, N.E.	406		11.0	36	4
48)	Ekeler, LA-C (RB)	394		9.2	39t	1
49)	*Johnston, LA-C	385		11.7	57	2
50)	Everett, LA-C (TE)	376	46	8.2	31	3

AFC / THIRD-DOWN RECEIVING LEADERS

AFC ,	/ THIRD-DOWN RECEIVING	LEADERS				
	Player, Team	Rec	Yards			'D
1)	T. Hill, Mia.	28	563	20.1	78t	6
2t)	N. Collins, Hou.	27	490			4
2t)	K. Allen, LA-C	27	321	11.9	28	3
4)	Njoku, Cle. (TE)	25	229	9.2	34t	2
5)	Diggs, Buf.	23	234	10.2	30	3
6)	Pittman, Ind.	22	222	10.1	42	0
7t)	Conklin, NY-J (TE)	21	243	11.6	37	0
7t)	Meyers, L.V.	21	226	10.8	33	3
	Engram, Jac. (TE)	21	145	6.9	14	1
10t)	Chase, Cin.	20	252	12.6	76t	2
10t)	*Spears, Ten. (RB)	20	195	9.8	48	0
	Warren, Pit. (RB)	20	165	8.3	30	0
13)	*Downs, Ind.	19				1
	Waddle, Mia.	18				1
	Boyd, Cin.	18				0
	G. Wilson, NY-J	18		10.3		
	Cooper, Cle.	17	299			0
	Schultz, Hou. (TE)	17	208			2
	*Rice, K.C.	1.7	202			4
	Sutton, Den.	16	238			3
	Adams, L.V.	16	209	13.1		
	*Flowers, Bal.	16		11.6		
	Ridley, Jac.	16		11.1		
	Okonkwo, Ten. (TE)	16		6.7		
	Kirk, Jac.	15		17.1		
	Kelce, K.C. (TE)	15	191	12.7		3
	Woods, Hou.	15	136	9.1		1
	McKinnon, K.C. (RB)	15	120	8 N	17+	1
	Bre. Hall, NY-J (RB)	15			10	1
	Pickens, Pit.	14		24.5	66±	1
	D. Johnson, Pit.	14				0
	Moore, Cle.	14				
	Ju. Watson, K.C.	13				
	*Douglas, N.E.	13				0
	Perine, Den. (RB)	1.0	110	8.7		0
	*Dell, Hou.	12	210			1
	Hopkins, Ten.	13 12 12	159	13.3		
	Higgins, Cin.	12			23	2
	Jeudy, Den.	12	137	11.4	25	0
	Berrios, Mia.	12	136	11.3	22	1
	*Kincaid, Buf. (TE)	12			22 22t	1
	*Mayer, L.V. (TE)	11			32	1
42) 42+)	Beckham, Bal.	10			32 40t	2
			180			
	Brown, Hou.	10	135	13.5	29 27-	1
	Agholor, Bal.	10		13.0	37t	3
	Henry, N.E. (TE)	10		10.9	21 10+	0
	Andrews, Bal. (TE)	10		10.4	18t	3
	Hudson, Cin. (TE)	10		9.8	21	0
	Freiermuth, Pit. (TE)	10			29	0
	Everett, LA-C (TE)	10			31	2
	Granson, Ind. (TE)	10			15	0
43C)	Abdullah, L.V. (RB)	10	61	6.1	13	0

AFC / LEADING SCORERS, NONKICKERS

AFC / LEADING SCOR	ERS, NONKICKE	ERS					
Rank Player, Team		TD	Rush	Rec	Ret	X2	Pts
1) Mostert, Mia.	(RB)	21	18	3	0	0	126
2) J. Allen, Buf		13	13	0	0	0	78
3) Edwards, Bal.		12	12	0	0	1	74
4) T. Hill, Mia.		12	0	12	0	0	72
		11	11			0	
-				0	0		66
6) Etienne, Jac.		10	9	1	0	2	64
7) Sutton, Den.		10	0	10	0	0	60
8) Mixon, Cin. (9	8	1	0	1	56
9) *Achane, Mia.	(RB)	9	7	2	0	0	54
10) Diggs, Buf. (WR)	8	0	8	0	1	50
11t) Hunt, Cle. (R	B)	8	8	0	0	0	48
11t) Meyers, L.V.	(WR)	8	1	7	0	0	48
11t) Pacheco, K.C.		8	7	1	0	0	48
14t) N. Collins, H		7	0	7	0	1	44
14t) Davis, Buf. (7	0	7	0	1	44
14t) J. Ford, Cle.		7	4	3	0	1	44
14t) Moss, Ind. (R		7	5	2	0	1	44
		7	0	7	0	1	44
14t) Ridley, Jac.							
19t) K. Allen, LA-		7	0	7	0	0	42
19t) Chase, Cin. (7	0	7	0	0	42
19t) *Dell, Hou. (7	0	7	0	0	42
19t) Bre. Hall, NY		7	4	3	0	0	42
19t) *Rice, K.C. (WR)	7	0	7	0	0	42
24t) Andrews, Bal.	(TE)	6	0	6	0	0	36
24t) Cook, Buf. (R	В)	6	2	4	0	0	36
24t) Ekeler, LA-C	(RB)	6	5	1	0	0	36
24t) Henry, N.E. (6	0	6	0	0	36
24t) Hopkins, Ten.		6	0	6	0	0	36
24t) Jacobs, L.V.		6	6	0	0	0	36
24t) Njoku, Cle. (6	0	6	0	0	36
24t) Taylor, Ind.		6	5	1	0	0	36
		5	0	5		1	
32t) Cooper, Cle.					0		32
32t) *Flowers, Bal		5	1	4	0	1	32
34t) Adams, L.V. (5	0	5	0	0	30
34t) Harris, Pit.		5	5	0	0	0	30
34t) Higgins, Cin.		5	0	5	0	0	30
34t) Jackson, Bal.		5	5	0	0	0	30
34t) Kelce, K.C. (TE)	5	0	5	0	0	30
34t) McKinnon, K.C	. (RB)	5	1	4	0	0	30
34t) Pickens, Pit.	(WR)	5	0	5	0	0	30
34t) Schultz, Hou.	(TE)	5	0	5	0	0	30
42t) Pittman, Ind.	(WR)	4	0	4	0	2	28
42t) J. Williams,		4	2	2	0	2	28
44) Johnson, Den.		4	0	4	0	1	26
45t) Agholor, Bal.		4	0	4	0	0	24
45t) Bourne, N.E.		4	0	4	0	0	24
		4				0	
45t) Elliott, N.E.			2	2	0		24
45t) D. Johnson, P		4	0	4	0	0	24
45t) Lawrence, Jac		4	4	0	0	0	24
45t) Murray, Buf.		4	4	0	0	0	24
45t) Parham, LA-C		4	0	4	0	0	24
45t) *Richardson,	Ind. (QB)	4	4	0	0	0	24
45t) Stevenson, N.	E. (RB)	4	4	0	0	0	24
45t) Waddle, Mia.	(WR)	4	0	4	0	0	24

AFC .	/ LEADIN	G SCORERS,	KICKERS
Dank	Dlarror	Toom	-

Rank	Player, Team	PAT	FG	Pct	Long	Pts
1)	Tucker, Bal.	42/43	31/36	.861	50	135
2)	Hopkins, Cle.	24/26	33/36	.917	58	123
3)	J. Sanders, Mia.	55/56	22/26	.846	57	121
4)	Gay, Ind.	33/34	27/34	.794	57	114
5)	Butker, K.C.	36/36	25/27	.926	60	111
6)	Bass, Buf.	43/44	22/27	.815	54	109
7)	Folk, Ten.	24/26	28/29	.966	53	108
8t)	Dicker, LA-C	35/35	24/25	.960	55	107
8t)	Lutz, Den.	26/28	27/30	.900	52	107
10)	McPherson, Cin.	34/34	24/29	.828	56	106
11t)	McManus, Jac.	31/31	24/31	.774	56	103
11t)	Zuerlein, NY-J	13/14	30/31	.968	55	103
13)	Boswell, Pit.	22/23	25/27	.926	57	97
14)	Carlson, L.V.	27/27	22/26	.846	54	93
15)	Fairbairn, Hou.	17/17	22/23	.957	54	83
16)	*Ryland, N.E.	21/22	15/23	.652	56	66
17)	Ammendola, Hou.	10/11	6/9	.667	45	28
18)	Ogunbowale, Hou.	0/0	1/ 1	1.000	29	3

AFC / TOUCHBACKS ON KICKOFFS

	1000112110112 011 1120110112	
Rank	Player, Team	TB
1)	Tucker, Bal.	74
2)	J. Sanders, Mia.	69
3)	Lutz, Den.	64
4)	Butker, K.C.	63
5t)	Dicker, LA-C	62
5t)	Gay, Ind.	62
7)	McPherson, Cin.	56
8)	McManus, Jac.	55
9)	Zuerlein, NY-J	51
10)	Hopkins, Cle.	50
11)	Boswell, Pit.	47
12)	Bass, Buf.	45
13)	Carlson, L.V.	41
14)	*Ryland, N.E.	37
15)	Folk, Ten.	32
16)	Fairbairn, Hou.	26
17)	Ammendola, Hou.	16
18)	Bailey, Mia.	8
19)	Ogunbowale, Hou.	3
20)	Morstead, NY-J	2
21t)	Townsend, K.C.	1
21t)	*Zentner, HouTen.	1

AFC / MOST YARDS FROM SCRIMMAGE

AFC / MOST YARDS FROM SCRIMMAGE									
		Total			shing			eivir	
Rank Player, Team		Att+Rec	_	Yards	Att	_	Yards		_
1) T. Hill, Mia. (WR)	1656		14.9	15	5	3.0	1641		
2) Cook, Buf. (RB)	1471	248	5.9	1038		5.0	433		10.8
3) Etienne, Jac. (RB)	1279	286	4.5		235	3.6	430	51	8.4
4) Bre. Hall, NY-J (RB)	1269	238	5.3	732	173	4.2	537	65	8.3
5) Cooper, Cle. (WR)	1250	72	17.4	0	0		1250	72	17.4
6) K. Allen, LA-C (WR)	1249	110	11.4	6	2	3.0	1243	108	11.5
7) Mixon, Cin. (RB)	1206	269	4.5	858	222	3.9	348	47	7.4
8) Mostert, Mia. (RB)	1187	234	5.1	1012	209	4.8	175	25	7.0
9) Henry, Ten. (RB)	1186	277	4.3	972	249	3.9	214	28	7.6
10) Chase, Cin. (WR)	1150	96	12.0	-6		-2.0	1156	93	12.4
11) Jacobs, L.V. (RB)	1101	270	4.1	805	233	3.5	296	37	8.0
12) Diggs, Buf. (WR)	1070		11.1	0	0		1070		11.1
13) Pittman, Ind. (WR)	1062		10.7	0	0		1062		10.7
14) Waddle, Mia. (WR)	1026	75	13.7	12	3	4.0	1014	72	14.1
15) Pickens, Pit. (WR)	1024		17.7	15	2	7.5	1009		18.0
16) N. Collins, Hou. (WR)	1022	64	16.0	0	0		1022	64	16.0
17) Pacheco, K.C. (RB)	1014	224	4.5	805	187	4.3	209	37	5.6
18) Warren, Pit. (RB)	1006	179	5.6	676	127	5.3	330	52	6.3
19) J. Ford, Cle. (RB)	979	229	4.3	743	189	3.9	236	40	5.9
20) Adams, L.V. (WR)	972	85	11.4	0	0		972	85	11.4
21) Kelce, K.C. (TE)	968	90	10.8	0	0		968	90	10.8
22) Ekeler, LA-C (RB)	965	199	4.8	571	156	3.7	394	43	9.2
23) G. Wilson, NY-J (WR)	959	91	10.5	1	3	0.3	958	88	10.9
24) Moss, Ind. (RB)	956	204	4.7	764	177	4.3	192	27	7.1
25) Harris, Pit. (RB)	950	226	4.2	801	202	4.0	149	24	6.2
26) Hopkins, Ten. (WR)	948	63	15.0	9	2	4.5	939	61	15.4
27) Singletary, Hou. (RB)	940	202	4.7	755	176	4.3	185	26	7.1
28) Ridley, Jac. (WR)	894	75	11.9	23	9	2.6	871	66	13.2
29) Edwards, Bal. (RB)	874	184	4.8	694	172	4.0	180	12	15.0
30) J. Williams, Den. (RB)	869	230	3.8	701	193	3.6	168	37	4.5
31) Stevenson, N.E. (RB)	857	194	4.4	619	156	4.0	238	38	6.3
32) Elliott, N.E. (RB)	829	202	4.1	549	157	3.5	280	45	6.2
33) Engram, Jac. (TE)	824	98	8.4	0	0		824	98	8.4
34t) *Flowers, Bal. (WR)	808	82	9.9	56	8	7.0	752	74	10.2
34t) *Rice, K.C. (WR)	808	75	10.8	-3	1	-3.0	811	74	11.0
36) *Achane, Mia. (RB)	799	101	7.9	637	79	8.1	162	22	7.4
37) Kirk, Jac. (WR)	793	58	13.7	6	1	6.0	787	57	13.8
38) Jackson, Bal. (QB)	786	142	5.5	786	142	5.5	0	0	
39) Sutton, Den. (WR)	770	58	13.3	0	0		770	58	13.3
40) *Dell, Hou. (WR)	760	58	13.1	51	11	4.6	709		15.1
41) Njoku, Cle. (TE)	748	75	10.0	0	0		748	75	10.0
42) *Spears, Ten. (RB)	743	136	5.5	428	91	4.7	315	45	7.0
43) Davis, Buf. (WR)	723	44	16.4	-2	1	-2.0	725	43	16.9
44) Meyers, L.V. (WR)	709	65	10.9	19	3	6.3	690	62	11.1
45) *Downs, Ind. (WR)	670	63	10.6	0	0		670	63	10.6
46) Boyd, Cin. (WR)	645	66	9.8	11	2	5.5	634	64	9.9
47t) Higgins, Cin. (WR)	637	41	15.5	0	0		637	41	15.5
47t) Perine, Den. (RB)	637	91	7.0	221	46	4.8	416	45	9.2
49) Jeudy, Den. (WR)	625	48	13.0	0	0		625	48	13.0
50) Taylor, Ind. (RB)	594	134	4.4	457	118	3.9	137	16	8.6

AFC / LEADERS IN FIRST DOWNS

AFC /	LEADERS IN FIRST DOWNS			
Rank P	layer, Team	Rush	Rec	Tot
1) T	. Hill, Mia. (WR)	2	75	77
2) E	tienne, Jac. (RB)	46	21	67
	ook, Buf. (RB)		16	
4) M	ostert, Mia. (RB)	59		
5t) H	ostert, Mia. (RB) enry, Ten. (RB) ixon, Cin. (RB)	55	7	
5t) M	ixon, Cin. (RB)	51	11	62
7t) C	hase, Cin. (WR)			60
	acheco, K.C. (RB)			60
	. Allen, LA-C (WR)			57
	iggs, Buf. (WR)			54
	re. Hall, NY-J (RB)	28		54
	oss, Ind. (RB)	41		51
13) C	ooper, Cle. (WR)	0		
	dwards, Bal. (RB)		5	
	keler, LA-C (RB)			49
	acobs, L.V. (RB)			49
	elce, K.C. (TE)			49
	ittman, Ind. (WR)			49
	addle, Mia. (WR)			48
	arren, Pit. (RB)			48
	dams, L.V. (WR)	2 T	47	47
		47		47
	ackson, Bal. (QB) idley, Jac. (WR)	4/	42	
			42 7	
	arris, Pit. (RB)		8	
	tevenson, N.E. (RB)			
	. Wilson, NY-J (WR)		43	
	opkins, Ten. (WR)		43	
	. Allen, Buf. (QB)		0	
	. Collins, Hou. (WR)	0		
	. Ford, Cle. (RB)	29		
	eyers, L.V. (WR)	2		
	. Williams, Den. (RB)	33		
	Flowers, Bal. (WR)	1		
	unt, Cle. (RB)		5	
	Rice, K.C. (WR)			40
	lliott, N.E. (RB)			39
	ngram, Jac. (TE)			38
	. Wilson, Den. (QB)	38	0	38
	Dell, Hou. (WR)	3	34	37
	ickens, Pit. (WR)	1	-	37
	ingletary, Hou. (RB)	30		37
	Spears, Ten. (RB)	22		36
	utton, Den. (WR)	0	36	36
	irk, Jac. (WR)	0	34	34
	urray, Buf. (RB)	27	7	34
	avis, Buf. (WR)	0	33	33
47t) H	iggins, Cin. (WR)	0	32	32
	joku, Cle. (TE)	0	32	32
47t) P	erine, Den. (RB)	12	20	32
50t) D	. Johnson, Pit. (WR)	0	31	31
50t) S	chultz, Hou. (TE)	0	31	31
50t) T	aylor, Ind. (RB)	26	5	31

AFC / LEADING PUNTERS

/ LEADING PUNIERS												
									Opp	Ret	In	Net
Player, Team	No	Yards	Lg	Avg	TB	Blk	Dwn	OB	Ret	Yds	20	Avg
Stonehouse, Ten.	53	2812	74	53.1	10	1	6	8	22	243	28	43.9
A. Cole, L.V.	66	3362	83	50.9	6	0	2	12	28	250	29	45.3
Bojorquez, Cle.	80	3959	73	49.5	9	0	5	12	40	393	27	42.3
Morstead, NY-J	87	4296	62	49.4	7	0	6	5	45	505	30	42.0
Sanchez, Ind.	61	2916	69	47.8	0	1	10	7	34	315	21	42.0
Cooke, Jac.	57	2710	65	47.5	4	0	4	8	20	134	28	43.8
Stout, Bal.	57	2710	67	47.5	4	1	3	7	27	341	27	39.5
Johnston, Hou.	57	2692	74	47.2	3	0	8	2	21	136	25	43.8
*Baringer, N.E.	85	4000	79	47.1	7	0	7	14	36	373	35	41.0
Townsend, K.C.	52	2445	68	47.0	3	0	10	4	19	206	17	41.9
Scott, LA-C	66	3073	83	46.6	4	0	7	4	24	183	26	42.6
Martin, Buf.	44	2004	70	45.5	3	0	4	5	18	235	17	38.8
Dixon, Den.	69	3138	68	45.5	4	0	6	4	29	179	23	41.7
Bailey, Mia.	45	2027	66	45.0	2	0	7	5	15	105	18	41.8
*Robbins, Cin.	66	2905	62	44.0	5	0	6	7	26	160	18	40.1
Harvin, Pit.	71	3123	63	44.0	5	0	10	9	25	242	27	39.2
	Player, Team Stonehouse, Ten. A. Cole, L.V. Bojorquez, Cle. Morstead, NY-J Sanchez, Ind. Cooke, Jac. Stout, Bal. Johnston, Hou. *Baringer, N.E. Townsend, K.C. Scott, LA-C Martin, Buf. Dixon, Den. Bailey, Mia. *Robbins, Cin.	Player, Team No Stonehouse, Ten. 53 A. Cole, L.V. 66 Bojorquez, Cle. 80 Morstead, NY-J 87 Sanchez, Ind. 61 Cooke, Jac. 57 Stout, Bal. 57 Johnston, Hou. 57 *Baringer, N.E. 85 Townsend, K.C. 52 Scott, LA-C 66 Martin, Buf. 44 Dixon, Den. 69 Bailey, Mia. 45 *Robbins, Cin. 66	Player, Team No Yards Stonehouse, Ten. 53 2812 A. Cole, L.V. 66 3362 Bojorquez, Cle. 80 3959 Morstead, NY-J 87 4296 Sanchez, Ind. 61 2916 Cooke, Jac. 57 2710 Stout, Bal. 57 2710 Johnston, Hou. 57 2692 *Baringer, N.E. 85 4000 Townsend, K.C. 52 2445 Scott, LA-C 66 3073 Martin, Buf. 44 2004 Dixon, Den. 69 3138 Bailey, Mia. 45 2027 *Robbins, Cin. 66 2905	Player, Team No Yards Lg Stonehouse, Ten. 53 2812 74 A. Cole, L.V. 66 3362 83 Bojorquez, Cle. 80 3959 73 Morstead, NY-J 87 4296 62 Sanchez, Ind. 61 2916 69 Cooke, Jac. 57 2710 65 Stout, Bal. 57 2710 67 Johnston, Hou. 57 2692 74 *Baringer, N.E. 85 4000 79 Townsend, K.C. 52 2445 68 Scott, LA-C 66 3073 83 Martin, Buf. 44 2004 70 Dixon, Den. 69 3138 68 Bailey, Mia. 45 2027 66 *Robbins, Cin.	Player, Team No Yards Lg Avg Stonehouse, Ten. 53 2812 74 53.1 A. Cole, L.V. 66 3362 83 50.9 Bojorquez, Cle. 80 3959 73 49.5 Morstead, NY-J 87 4296 62 49.4 Sanchez, Ind. 61 2916 69 47.8 Cooke, Jac. 57 2710 65 47.5 Stout, Bal. 57 2710 67 47.5 Johnston, Hou. 57 2692 74 47.2 *Baringer, N.E. 85 4000 79 47.1 Townsend, K.C. 52 2445 68 47.0 Scott, LA-C 66 3073 83 46.6 Martin, Buf. 44 2004 70 45.5 Dixon, Den. 69 3138 68 45.5 Bailey, Mia. 45 2027 66 45.0 *Robbins, Cin.	Player, Team No Yards Lg Avg TB Stonehouse, Ten. 53 2812 74 53.1 10 A. Cole, L.V. 66 3362 83 50.9 6 Bojorquez, Cle. 80 3959 73 49.5 9 Morstead, NY-J 87 4296 62 49.4 7 Sanchez, Ind. 61 2916 69 47.8 0 Cooke, Jac. 57 2710 65 47.5 4 Stout, Bal. 57 2710 67 47.5 4 Johnston, Hou. 57 2692 74 47.2 3 *Baringer, N.E. 85 4000 79 47.1 7 Townsend, K.C. 52 2445 68 47.0 3 Scott, LA-C 66 3073 83 46.6 4 Martin, Buf. 44 2004 70 45.5 3 Dixon, Den. 69 3138 68 45.5 4 Bailey, Mia. 45 2027 66 45.0 2 *Robbins, Cin.	Player, Team No Yards Lg Avg TB Blk Stonehouse, Ten. A. Cole, L.V. 66 3362 83 50.9 6 0 Bojorquez, Cle. 80 3959 73 49.5 9 0 Morstead, NY-J Sanchez, Ind. Cooke, Jac. Stout, Bal. Johnston, Hou. *Baringer, N.E. Townsend, K.C. Scott, LA-C Martin, Buf. Bailey, Mia. *Robbins, Cin. *83 2812 74 53.1 10 1 1 Avg TB Blk Avg TB Blk Stout, 53.1 10 1 1 281. 10 1 10 1 10 1 11 1 11 1 12 1 11 1 12 1 12	Player, Team Stonehouse, Ten. A. Cole, L.V. Bojorquez, Cle. Morstead, NY-J Stout, Bal. Johnston, Hou. *Baringer, N.E. *Baringe	Player, Team No Yards Lg Avg TB Blk Dwn OB Stonehouse, Ten. A. Cole, L.V. 66 3362 83 50.9 6 0 2 12 Bojorquez, Cle. 80 3959 73 49.5 9 0 5 12 Morstead, NY-J 87 4296 62 49.4 7 0 6 5 Sanchez, Ind. 61 2916 69 47.8 0 1 10 7 Cooke, Jac. Stout, Bal. 57 2710 65 47.5 4 0 4 8 Stout, Bal. 57 2710 67 47.5 4 1 3 7 Johnston, Hou. 57 2692 74 47.2 3 0 8 2 **Baringer, N.E. 85 4000 79 47.1 7 0 7 14 Townsend, K.C. 52 2445 68 47.0 3 0 10 4 Scott, LA-C Martin, Buf. 44 2004 70 45.5 3 0 4 5 Dixon, Den. 69 3138 68 45.5 4 0 6 4 Bailey, Mia. 45 2027 66 45.0 2 0 7 5 **Robbins, Cin.	Player, Team No Yards Lg Avg TB Blk Dwn OB Ret Stonehouse, Ten. 53 2812 74 53.1 10 1 6 8 22 A. Cole, L.V. 66 3362 83 50.9 6 0 2 12 28 Bojorquez, Cle. 80 3959 73 49.5 9 0 5 12 40 Morstead, NY-J 87 4296 62 49.4 7 0 6 5 45 Sanchez, Ind. 61 2916 69 47.8 0 1 10 7 34 Cooke, Jac. 57 2710 65 47.5 4 0 4 8 20 Stout, Bal. 57 2710 67 47.5 4 1 3 7 27 Johnston, Hou. 57 2692 74 47.2 3 0 8 2 21 *Baringer, N.E. 85 4000 79 47.1 7 0 7 14 36 Townsend, K.C. 52 2445 68 47.0 3 0 10 4 19 Scott, LA-C Martin, Buf. 66 3073 83 46.6 4 0 7 4 24 Martin, Buf. 69 3138 68 45.5 4 0 6 4 29 Bailey, Mia. 45 2027 66 45.0 2 0 7 5 15 *Robbins, Cin.	Player, Team	Player, Team

AFC / LEADING PUNTERS, NET AVERAGE

										0pp	Ret	In	Net
Rank	Player, Team	No	Yards	Lg	Avg	TB	Blk	Dwn	OB	Ret	Yds	20	Avg
1)	A. Cole, L.V.	66	3362	83	50.9	6	0	2	12	28	250	29	45.3
2)	Stonehouse, Ten.	53	2812	74	53.1	10	1	6	8	22	243	28	43.9
3t)	Cooke, Jac.	57	2710	65	47.5	4	0	4	8	20	134	28	43.8
3t)	Johnston, Hou.	57	2692	74	47.2	3	0	8	2	21	136	25	43.8
5)	Scott, LA-C	66	3073	83	46.6	4	0	7	4	24	183	26	42.6
6)	Bojorquez, Cle.	80	3959	73	49.5	9	0	5	12	40	393	27	42.3
7)	Morstead, NY-J	87	4296	62	49.4	7	0	6	5	45	505	30	42.0
8)	Sanchez, Ind.	61	2916	69	47.8	0	1	10	7	34	315	21	42.0
9)	Townsend, K.C.	52	2445	68	47.0	3	0	10	4	19	206	17	41.9
10)	Bailey, Mia.	45	2027	66	45.0	2	0	7	5	15	105	18	41.8
11)	Dixon, Den.	69	3138	68	45.5	4	0	6	4	29	179	23	41.7
12)	*Baringer, N.E.	85	4000	79	47.1	7	0	7	14	36	373	35	41.0
13)	*Robbins, Cin.	66	2905	62	44.0	5	0	6	7	26	160	18	40.1
14)	Stout, Bal.	57	2710	67	47.5	4	1	3	7	27	341	27	39.5
15)	Harvin, Pit.	71	3123	63	44.0	5	0	10	9	25	242	27	39.2
16)	Martin, Buf.	44	2004	70	45.5	3	0	4	5	18	235	17	38.8

AFC / PUNT RETURN LEADERS

Rank	Player, Team	Ret	FC	Yards	Avg	Long	TD
1)	*D. Davis, LA-C	23	24	373	16.2	87t	1
2)	Duvernay, Bal.	23	20	290	12.6	70	0
3)	*C. Jones, Cin.	19	9	220	11.6	81t	1
4)	Carter, L.V.	22	16	225	10.2	32	0
5)	Berrios, Mia.	23	23	235	10.2	19	0
6)	*Gipson, NY-J	25	29	241	9.6	65t	1
7)	Proche, Cle.	21	20	191	9.1	21	0
8)	Harty, Buf.	23	21	209	9.1	24	0
9)	McKenzie, Ind.	23	16	204	8.9	32	0
10)	*Garror, Ten.	21	5	159	7.6	15	0
11)	Austin, Pit.	23	11	151	6.6	21	0

AFC / KICKOFF RETURN LEADERS
Rank Player, Team Ret Yards Avg Long TD

AFC / LEADERS IN INTERCEPTIONS

AFC / LEADERS IN INTERCEPTIONS					
Rank Player, Team	Int	Yards			TD
1) Stone, Bal.	6	97	16.2	36	0
2) Stingley, Hou.	5	17	3.4	14	0
3t) Dari. Williams, Jac.	4	72	18.0	61t	1
3t) Taylor-Britt, Cin.	4		16.3		1
3t) Blackmon, Ind.	4	39	9.8	25	0
3t) St. Nelson, Hou.	4	33	8.3	33	
3t) Emerson, Cle.	4		6.3		
3t) Hamilton, Bal.	4		6.3		
3t) Whitehead, NY-J	4			6	
10t) Moore, Ind.	3		38.3		2
10t) Spillane, L.V.	3		17.7		0
10t) Ramsey, Mia.	3		17.3		0
	3		13.0		
10t) Cisco, Jac.					0
10t) Simmons, Den.	3	1.0	13.0	33	0
10t) L. Wilson, Cin.	3		5.3		
10t) Douglas, G.BBuf.	3		2.0	8	0
10t) Bernard, Buf.	3		0.7		0
18t) Stephens, Bal.	2		28.0		0
18t) Davis, NY-J	2		26.0		0
18t) Adams, NY-J	2	50	25.0	45	0
18t) J. Jones, N.EL.V.	2	49	24.5	33t	2
18t) Harrison, Ind.	2	45	22.5	36t	1
18t) Jenkins, Jac.	2	42	21.0	24	0
18t) Moehrig, L.V.	2	41	20.5	25	0
18t) B. Jones, Mia.	2	40	20.0	40	0
18t) Robertson, L.V.	2	40	20.0	40	0
18t) Epenesa, Buf.	2	38	19.0	32t	1
18t) Kazee, Pit.	2	37	18.5	30	0
18t) Dugger, N.E.	2		17.5		0
18t) Newsome II, Cle.	2		17.0		1
18t) Peppers, N.E.	2		16.5		0
18t) Highsmith, Pit.	2		15.0		1
18t) Hyde, Buf.	2		12.0		0
18t) Baker, Mia.	2		11.5		
18t) D. Hill, Cin.	2		10.0		
18t) Ward, Cle.	2		10.0		
18t) Hilton, Cin.	2		8.0	16	
18t) Milano, Buf.	2	16	8.0	13	0
18t) McMillian, Den.	2	14		9	0
	2	13	6.5	13	
18t) Houston-Carson, ALL tota	2	9	4.5		0
18t) Pratt, Cin.				9	0
18t) Owusu-Koramoah, Cle.	2	8	4.0	8	0
18t) Samuel Jr., LA-C	2	8	4.0	8	0
18t) K. Jackson, Den.	2	5	2.5	5	0
18t) Thomas, Ind.	2	5	2.5	5	0
18t) Sneed, K.C.	2	4	2.0	4	0
18t) Ja. Tavai, N.E.	2	2	1.0	2	0
18t) B. Hill, Cin.	2	0	0.0	0	0
18t) Peterson, Pit.	2	0	0.0	0	0
18t) Wallace, Pit.	2	0	0.0	0	0

AFC / LEADERS IN SACKS

AFC /	LEADERS IN SACKS	
Rank	Player, Team	Sacks
	T. Watt, Pit. (LB)	17.0
	Hendrickson, Cin. (DE)	16.0
3)	Mack. LA-C (LB)	15.0
4+1	Mack, LA-C (LB) Allen, Jac. (LB) Crosby, L.V. (DE)	13.5
16)	Crosby I W (DE)	13.5
4C)	Crosby, E.V. (DE)	
6)	Garrett, Cle. (DE)	13.0
	Greenard, Hou. (DE)	12.5
	Madubuike, Bal. (DT)	12.0
	Autry, Ten. (DT)	11.5
10)	Chubb, Mia. (LB)	11.0
11)	Floyd, Buf. (DE)	10.5
12t)	Ebukam, Ind. (DE)	9.5
12t)	Landry, Ten. (LB)	9.5
	Karlaftis, K.C. (DE)	9.0
	Barmore, N.E. (DT)	8.5
15t)	Clowney, Bal. (LB)	8.5
	Ch. Jones, K.C. (DE)	8.5
	Oliver, Buf. (DT)	8.5
	Paye, Ind. (DE)	8.5
	Sieler, Mia. (DE)	8.5
		8.0
21L)	Huff, NY-J (DE) Odeyingbo, Ind. (DE)	
		8.0
	Wilkins, Mia. (DT)	8.0
	Cooper, Den. (LB)	7.5
	Bonitto, Den. (LB)	7.0
	Highsmith, Pit. (LB)	7.0
	Koonce, L.V. (DE)	7.0
25t)	-	7.0
	Walker, Jac. (LB)	7.0
30t)	Bosa, LA-C (LB)	6.5
30t)	Danna, K.C. (DE)	6.5
30t)	Epenesa, Buf. (DE)	6.5
30t)	J. Johnson, NY-J (LB)	6.5
30t)	Phillips, Mia. (LB)	6.5
	Buckner, Ind. (DT)	6.0
	Jefferson, NY-J (DE)	6.0
	Key, Ten. (LB)	6.0
	Van Ginkel, Mia. (LB)	6.0
	Fox, LA-C (DE)	5.5
	Omenihu, K.C. (DE)	5.5
	J. Simmons, Ten. (DT)	5.5
	Smith, Cle. (DE)	5.5
	Z. Allen, Den. (DE)	5.0
	*Anderson, Hou. (DE)	5.0
	M. Collins, Hou. (DT)	5.0
	Hubbard, Cin. (DE)	5.0
43t)	Ogbah, Mia. (DE)	5.0
43t)	Rankins, Hou. (DT)	5.0
	Rousseau, Buf. (DE)	5.0
43t)	Thomas, NY-J (DE)	5.0

TotRec	OffRec	DefRec
9	9	0
4	4	0
4	4	0
3	0	3
3	0	3
3	0	3
3	0	3
	0	3
3	3	0
		0
		0
		2
		3
		0
		2
		0
		2
		2
		2
		0
		0
		2
		2
		2
		2
		2
	1	1
	0	2
		2
		0
	2	0
2	0	2
2	0	2
2	0	2
2	2	0
2	0	2
2	1	1
2	0	2
		2
		0
		0
		2
		0
		2
		0
۷	۷	U
	9 4 4 3 3 3 3 3 3 3 3 3 2 2 2 2 2 2 2 2 2	4 4 4 4 3 0 0 3 0 0 3 0 0 3 0 0 3 0 0 3 0 0 3 3 0 0 3 3 0 0 3

AFC	/	OFFENSIVE	FIIMBLE	RECOVERIES

Rank	Player, Team	Ret	Yards	Avg	Long	TD
1)	Tagovailoa, Mia.	9	0	0.0	0	0
2t)	Jackson, Bal.	4	0	0.0	0	0
2t)	Mahomes, K.C.	4	0	0.0	0	0
4t)	Bre. Hall, NY-J	3	0	0.0	0	0
4t)	Herbert, LA-C	3	0	0.0	0	0
4t)	Lawrence, Jac.	3	0	0.0	0	0
7t)	Berrios, Mia.	2	0	0.0	0	0
7t)	Carter, L.V.	2	0	0.0	0	0
7t)	*D. Davis, LA-C	2	0	0.0	0	0
7t)	*Dell, Hou.	2	0	0.0	0	0
7t)	Minshew, Ind.	2	0	0.0	0	0
7t)	*O'Connell, L.V.	2	0	0.0	0	0
7t)	Pickett, Pit.	2	0	0.0	0	0
7t)	Tannehill, Ten.	2	0	0.0	0	0
7t)	Tomlinson, NY-J	2	0	0.0	0	0
7t)	R. Wilson, Den.	2	0	0.0	0	0
7t)	*Washington, Jac.	2	-1	-0.5	0	0

AFC / DEFENSIVE FUMBLE RECOVERIES

Rank	Player, Team	Ret	Yards	Avg	Long	TD
1t)	T. Watt, Pit.	3	34	11.3	18	1
1t)	Douglas, G.BBuf.	3	2	0.7	2	0
1t)	Gay, K.C.	3	1	0.3	1	0
1t)	Blackson, Jac.	3	0	0.0	0	0
1t)	Davis, NY-J	3	0	0.0	0	0
1t)	Bernard, Buf.	3	-1	-0.3	0	0
7t)	Cook, K.C.	2	59	29.5	59t	1
7t)	Gilman, LA-C	2	52	26.0	48	0
7t)	Cooper, Den.	2	35	17.5	35t	1
7t)	Lloyd, Jac.	2	13	6.5	13	0
7t)	Jewell, Den.	2	10	5.0	10	0
7t)	McMillian, Den.	2	5	2.5	5	0
7t)	D. Jones, Den.	2		1.5		
7t)	Sieler, Mia.	2		1.5		0
7t)	Blackmon, Ind.	2	2	1.0		
7t)	Kazee, Pit.	2	1	0.5	1	0
7t)	Chubb, Mia.	2	0	0.0	0	0
7t)	James, LA-C	2	0	0.0	0	0
7t)	Odeyingbo, Ind.	2	0	0.0	0	0
7t)	Ogbongbemiga, LA-C	2	0	0.0	0	0
7t)	Oluokun, Jac.	2	0	0.0	0	0
7t)	Paye, Ind.	2	0	0.0	0	0
7t)	Pierce, Bal.	2	0	0.0	0	0
7t)	Singleton, Den.	2	0	0.0	0	0
7t)	A. Walker, Cle.	2	0	0.0	0	0
7t)	N. Williams, LA-C	2	0	0.0	0	0

NFC / LEADING PASSERS

NEC / DEADING PASSERS									
			Pct		Avg	Pct		Pct	Rating
Player, Team	Att	Comp	Comp	Yds	Gain TD	TD Long	Int	Int	Points
Purdy, S.F.	416	286	68.8	4050	9.74 29	7.0 76t	11	2.6	112.2
Prescott, Dal.	516	353	68.4	3892	7.54 30	5.8 60	7	1.4	104.2
Cousins, Min.	311	216	69.5	2331	7.50 18	5.8 62t	5	1.6	103.8
Goff, Det.	539	365	67.7	3984	7.39 27	5.0 48	10	1.9	98.3
Mayfield, T.B.	501	322	64.3	3598	7.18 26	5.2 75t	8	1.6	96.2
Carr, N.O.	488	329	67.4	3417	7.00 19	3.9 58t	8	1.6	93.6
Stafford, LA-R	487	302	62.0	3648	7.49 23	4.7 70t	9	1.8	93.0
Love, G.B.	514	321	62.5	3587	6.98 27	5.3 77	11	2.1	91.8
G. Smith, Sea.	438	284	64.8	3145	7.18 17	3.9 73t	9	2.1	90.4
Hurts, Phi.	499	327	65.5	3636	7.29 20	4.0 63t	13	2.6	89.6
Fields, Chi.	322	196	60.9	2146	6.66 15	4.7 58	9	2.8	84.5
Ridder, Atl.	354	224	63.3	2528	7.14 10	2.8 56	10	2.8	82.2
Howell, Was.	557	352	63.2	3624	6.51 19	3.4 51t	17	3.1	80.5
Dobbs, Ariz-Min.	417	262	62.8	2464	5.91 13	3.1 69	10	2.4	79.5
*Young, Car.	477	285	59.7	2671	5.60 11	2.3 48	9	1.9	75.0

NFC / LEADING PASSERS, RANKS

			Pct		Avg	Pct		Pct	Rating
Player, Team	Att	Comp	Comp	Yds	Gain TD	TD Long	g Int	Int	Points
Purdy, S.F.	12	9	2	1	1 2	1	12t	12	1
Prescott, Dal.	3	2	3	3	2 1	2	2	1	2
Cousins, Min.	15	14	1	14	3 10	3	1	3	3
Goff, Det.	2	1	4	2	5 3t	6	9t	6	4
Mayfield, T.B.	5	6	8	7	7 5	5	3t	2	5
Carr, N.O.	7	4	5	9	10 8t	10	3t	4	6
Stafford, LA-R	8	8	13	4	4 6	7	5t	5	7
Love, G.B.	4	7	12	8	11 3t	4	12t	9	8
G. Smith, Sea.	10	11	7	10	8 11	11	5t	8	9
Hurts, Phi.	6	5	6	5	6 7	9	14	11	10
Fields, Chi.	14	15	14	15	12 12	8	5t	13	11
Ridder, Atl.	13	13	9	12	9 15	14	9t	14	12
Howell, Was.	1	3	10	6	13 8t	12	15	15	13
Dobbs, Ariz-Min.	11	12	11	13	14 13	13	9t	10	14
*Young, Car.	9	10	15	11	15 14	15	5t	7	15

NFC / FOURTH-QUARTER PASSING LEADERS											
	Player, Team			Comp%	Yards	YPA	TD	TD%	Int	Int% Rating	
1)	Purdy, S.F.	83	54	65.1		10.23	9	10.8	3	3.6 120.0	
2)	Carr, N.O.	112	78	69.6	816	7.29	7	6.3	1	0.9 107.6	
3)	*DeVito, NY-G	59	41	69.5	367	6.22	3	5.1	0	0.0 102.9	
4)	Goff, Det.	137	100	73.0	971	7.09	5	3.6	2	1.5 98.5	
5)	G. Smith, Sea.	115	74	64.3	701	6.10	7	6.1	1	0.9 97.8	
6)	Ridder, Atl.	98	65	66.3	962	9.82	3	3.1	3	3.1 95.7	
7)	Murray, Ariz	74	50	67.6	486	6.57	3	4.1	1	1.4 93.6	
8)	Cousins, Min.	87	54	62.1	529	6.08	5	5.7	1	1.1 93.5	
9)	Mayfield, T.B.	150	94	62.7	1031	6.87	7	4.7	2	1.3 92.9	
10)	Prescott, Dal.	116	77	66.4	828	7.14	7	6.0	4	3.4 92.9	
11)	D. Jones, NY-G	43	32	74.4	271	6.30	2	4.7	2	4.7 86.5	
12)	Hurts, Phi.	114	66	57.9	854	7.49	6	5.3	4	3.5 84.5	
13)	Taylor, NY-G	48	30	62.5	323	6.73	1	2.1	1	2.1 80.5	
14)	Stafford, LA-R	122	66	54.1	758	6.21	5	4.1	2	1.6 79.9	
15)	*Young, Car.	163	103	63.2	970	5.95	5	3.1	4	2.5 79.5	
16)	Howell, Was.	156	94	60.3	984	6.31	7	4.5	6	3.8 77.5	
17)	Dobbs, Ariz-Min.	143	82	57.3	819	5.73	5	3.5	4	2.8 73.7	
18)	Love, G.B.	160	83	51.9	1056	6.60	7	4.4	6	3.8 71.8	
19)	Fields, Chi.	80	41	51.2	463	5.79	3	3.8	6	7.5 50.2	
20)	Winston, N.O.	38	21	55.3	225	5.92	1	2.6	3	7.9 48.7	
21)	*Bagent, Chi.	41	23	56.1	190	4.63	0	0.0	4	9.8 28.6	
MEC	/ WILLDO DOUBL DAGGING I		.								
	/ THIRD-DOWN PASSING I		_	Comp%	Varda	YPA	תידי	TD%	Tnt	Int% Rating	
1)	Prescott, Dal.	126	86	68.3	1162	9.22	9	7.1	2	1.6 114.6	
2)	Cousins, Min.	84		65.5	726	8.64	6	7.1	1	1.2 111.5	
3)	Stafford, LA-R	128	80	62.5	951	7.43		8.6	1	0.8 110.5	
4)	Goff, Det.	135	92	68.1	1017	7.53	9	6.7	3	2.2 103.2	
5)	Mayfield, T.B.	153	99	64.7	1224	8.00	9	5.9	3	2.0 100.8	
6)	Purdy, S.F.	101	62	61.4	900	8.91	5	5.0	2	2.0 98.6	
7)	Hurts, Phi.	116	78	67.2	1017	8.77	5	4.3	3	2.6 98.2	
8)	Love, G.B.	145	84	57.9	974	6.72	_	7.6	4	2.8 92.1	
9)	Dobbs, Ariz-Min.	116	71	61.2	738	6.36	5	4.3	1	0.9 90.4	
10)	*Young, Car.	129	76	58.9	744	5.77	4	3.1	1	0.8 82.3	
11)	Howell, Was.	128	77	60.2	929	7.26	4	3.1	4	3.1 79.9	
12)	Carr, N.O.	137	77	56.2	929	6.78	7	5.1	5	3.6 79.0	
13)	Fields, Chi.	93	54	58.1	563	6.05	7	7.5	5	5.4 78.4	
14)	Ridder, Atl.	98	58	59.2	715	7.30	2	2.0	3	3.1 75.9	
15)	G. Smith, Sea.	122	69	56.6	762	6.25	4	3.3	5	4.1 69.1	
/	2. 2			20.0		0.20	-	5.5	_	0,	

NFC	/ LEADING RUSHERS					
Rank	Player, Team	Att	Yards	Avg	Long	TD
1)	McCaffrey, S.F.	258	1395	5.4	72	14
2)	K. Williams, LA-R	208	1057	5.1	56	9
3)	Swift, Phi.		988			5
4)	Montgomery, Det.	195	910	4.7	75t	11
5)	Montgomery, Det. Pollard, Dal.	219	886	4.0	31	5
6)	S. Barkley, NY-G	217	877	4.0	36	4
7t)	*Robinson, Atl.	188	873	4.6	38	4
7t)	R. White, T.B.	242	873	3.6	38	6
9)	*Gibbs, Det.	154	872	5.7	36	9
10t)	Hubbard, Car.	204	774	3.8	22	5
	Walker, Sea.	192	774	4.0	45	
	Conner, Ariz	155	762	4.9		5
13)	Robinson, Was.	160	664	4.2	29	5
14)	Mattison, Min.	170	659	3.9	21	0
15)	Kamara, N.O.		649			5
	Allgeier, Atl.		646			
	Dillon, G.B.		586			
	Fields, Chi. (QB)		585			3
	Hurts, Phi. (QB)		576			15
	Herbert, Chi.		459			1
	*Charbonnet, Sea.	101				1
	Foreman, Chi.	109		3.9	22	4
	A. Jones, G.B.	100		4.3	39	2
	Dobbs, Ariz-Min. (QB)	77		5.5		6
	Sanders, Car.	124		3.3		
	Chandler, Min.		352			
	Hill, N.O. (QB)	73				
	Freeman, LA-R	73	317			
29)	Dowdle, Dal.	80		3.9		2
30)	*R. Johnson, Chi.	69	311	4.5	29	
31)	Gainwell, Phi.	75	297	4.0	23	2
	*Demercado, Ariz	58		4.9		
33)		43				
	*Rodriguez, Was.	51				
	Love, G.B. (QB)		246			
	Gibson, Was.	59	238	4.0		
	Prescott, Dal. (QB)	53		4.5		2
	*Young, Car. (QB)	36			26	0
	Williams, N.O.	73		3.0		0
	D. Jones, NY-G (QB)	40	206	5 2		1
	*DeVito, NY-G (QB)	36	195	5.4		1
42)	Ridder, Atl. (QB)	51	193	3.8		5
	Murray, Ariz (QB)	34		5.5		
	C. Reynolds, Det.	41		4.4		
	Samuel, S.F. (WR)	33		5.4		
	Akers, LA-R-Min.	60		2.8		2
	Mason, S.F.	32		5.2		3
	Moore, Ariz (WR)	25		6.6		1
	Patterson, Atl.	45		3.6		0
	Mayfield, T.B. (QB)	56		2.8		1
•						
NFC	/ THIRD-AND-ONE RUSHING	LEADERS				

NFC / THIRD-AND-ONE RUSHING LEADERS

Rank	Player, Team	Att	FD	Pct
1t)	K. Williams, LA-R	12	12	100.0
1t)	Love, G.B.	5	5	100.0
1t)	Prescott, Dal.	5	5	100.0
1t)	*Charbonnet, Sea.	4	4	100.0
1t)	*Luepke, Dal.	4	4	100.0
6)	Hurts, Phi.	15	14	93.3
7)	McCaffrey, S.F.	11	10	90.9
8t)	Montgomery, Det.	10	8	80.0
8t)	Fields, Chi.	5	4	80.0
8t)	Walker, Sea.	5	4	80.0
11)	Williams, N.O.	7	5	71.4
12)	Pollard, Dal.	10	7	70.0
13)	Hubbard, Car.	13	9	69.2
14t)	Allgeier, Atl.	9	6	66.7
14t)	S. Barkley, NY-G	6	4	66.7
14t)	A. Jones, G.B.	6	4	66.7
17)	Dobbs, Ariz-Min.	8	5	62.5
18t)	Dillon, G.B.	9	5	55.6
18t)	R. White, T.B.	9	5	55.6

NFC / LEADERS IN RECEPTIONS

	LEADERS IN RECEPTIONS					
Rank	Player, Team	Rec	Yards	Avg	Long	TD
1)	Lamb, Dal.		1424			
2)	St. Brown, Det.	106	1281	12.1	46	8
3)	A. Brown, Phi.	101	1394	13.8	59t	7
4)	*Nacua, LA-R		1327			
	Thielen, Car.		964			
	Hockenson, Min. (TE)		960			
	Moore, Chi.	83			58	
	Olave, N.O.	81		12.9		
9)	D. Smith, Phi.	78			63t	
10)	Lockett, Sea.		813			
	Godwin, T.B.	74		10.7	42	1
	*LaPorta, Det. (TE)		776	10 5	10	9
					75t	
	Evans, T.B.	73				
	Kamara, N.O. (RB)		462			1
	McBride, Ariz (TE)		743			
	Kmet, Chi. (TE)	70				
	McLaurin, Was.		885	12.8	48	
	Aiyuk, S.F.	65		18.5	76t	
	*Addison, Min.	63	826	13.1	62t	9
	McCaffrey, S.F. (RB)	63		8.5	41t	7
21)	Kittle, S.F. (TE)	62	991	16.0	66t	6
22t)	D. London, Atl.	61	808	13.2	45	2
22t)	Ferguson, Dal. (TE)	61	659	10.8	40	5
24)	Metcalf, Sea.	60	998	16.6	73t	8
25)	*Smith-Njigba, Sea.	59	602	10.2	35	3
	Samuel, Was.	57		9.9		4
	Doubs, G.B.	56	646	11.5	36	8
	R. White, T.B. (RB)	56			43t	
	Kupp, LA-R	55		12.9		
	*Reed, G.B.	54			46	
	Samuel, S.F.	53			54t	
	Goedert, Phi. (TE)	53		10.2		
	Pollard, Dal. (RB)	52			60	
	Jefferson, Min.	51				
	Brown, Ariz	51		11.3		
	Thomas, Was. (TE)	51	167	9.2		4
	*Gibbs, Det. (RB)	51	316		27	1
	Pitts, Atl. (TE)	51	635	12 7	24 39	3
	W. Robinson, NY-G					
		49	385		32	1
	*Robinson, Atl. (RB)	48	373		33	3
	J. Smith, Atl. (TE)	47		11.8	60t	2
	Dotson, Was.	47		10.7	33t	4
	Osborn, Min.	46		11.5	47	3
	Cooks, Dal.	43		13.0	37	6
	Otton, T.B. (TE)	43		9.7	27	4
	Gibson, Was. (RB)	43		8.0	41	2
	Waller, NY-G (TE)	42		10.9	29	1
	Shaheed, N.O.	41		15.6	58t	4
48t)	Slayton, NY-G	41	602	14.7	69t	2
48t)	Higbee, LA-R (TE)	41	433	10.6	33	2
48t)	*Mingo, Car.	41	418	10.2	40	0

NFC / RECEIVING YARDAGE LEADERS

NFC .	/ RECEIVING YARDAGE LEADERS					
Rank	Player, Team	Yards	Rec	Avg	Long	TD
1)	Lamb, Dal.	1424	109	13.1	49t	9
2)	A. Brown, Phi.				59t	
3)	*Nacua, LA-R	1327	96	13.8	70t	5
4)	St Brown Det	1281	106	12.1	46	8
5)	Aiyuk, S.F.	1203	65	18.5	76t	6
6)	Evans, T.B.				75t	
7)				13.7		
8)				12.9		
9)					63t	
10)				16.6		
	Kittle, S.F. (TE)			16.0		
12)	Thielen, Car.			10.1		
13)	Hockenson, Min. (TE)			10.1		5
14)	Godwin, T.B.	892	74	12 1	42	1
	McLaurin, Was.		69	12.1	48	3
	Samuel, S.F.				54t	
	*Addison, Min.				62t	
	Jefferson, Min.				52t	
	Lockett, Sea.			10.7		
				13.2	4 E	
	D. London, Atl.					9
	*LaPorta, Det. (TE)	7/0	74	10.5	48 38	
22)		743	/ 2	10.3	38 62t	2
23)		/10	55			
	Kmet, Chi. (TE)			9.7		
	Ferguson, Dal. (TE)			10.8		
	Doubs, G.B.				36	
	Shaheed, N.O.				58t	
	Pitts, Atl. (TE)			12.7		
	Slayton, NY-G			14.7		2
	*Smith-Njigba, Sea.			10.2		3
31)				11.0	46	6
32)				11.3		4
	Samuel, Was.			9.9		
	Cooks, Dal.			13.0		
	J. Smith, Atl. (TE)				60t	
	J. Reynolds, Det.			16.2		
	Goedert, Phi. (TE)				49	
38)	McCaffrey, S.F. (RB)	537	63	8.5	41t	7
39)	Osborn, Min.	531		11.5	47	3
40)	*Wicks, G.B.	520	33	15.8	35	2
41)	R. White, T.B. (RB)	507	56	9.1	43t	3
42)	Dotson, Was.	501	47	10.7	33t	4
43)	Atwell, LA-R	476	37	12.9	44	3
44)	Thomas, Was. (TE)	467	51	9.2	29	4
45)	Kamara, N.O. (RB)	462	73	6.3	25	1
46)	Chark, Car.	461	32	14.4	47t	5
47)	Waller, NY-G (TE)	456	42	10.9	29	1
48)	Thomas, N.O.	448		11.5	31	1
49)	*Mi. Wilson, Ariz	435		15.5	69	2
50)	Higbee, LA-R (TE)	433		10.6	33	2
/	J /					_

NFC / THIRD-DOWN RECEIVING LEADERS

	/ IHIRD-DOWN RECEIVING 1					
	Player, Team		Yards	_	_	
	Lamb, Dal.	29				4
1t)	A. Brown, Phi.	29	428	14.8	38	1
1t)	Godwin, T.B.	29	415	14.3	42	0
1t)	Hockenson, Min. (TE)	29	324	11.2	29	1
1t)	St. Brown, Det.	29	320	11.0	33	4
1t)		29	318			
7)	Moore, Chi.	27	434			
8)	*Nacua, LA-R	26				
	*LaPorta, Det. (TE)	23				
	Evans, T.B.	22				
	Olave, N.O.	22				
	*Smith-Njigba, Sea.	22				
	Lockett, Sea.	20				
	*Addison, Min.	19				
	D. Smith, Phi.	18	238			
	D. London, Atl.	17				
	Pitts, Atl. (TE)	17	218			
	Kupp, LA-R	17	214			
	*Reed, G.B.	17				
	Brown, Ariz	17				
	McBride, Ariz (TE)	17		10.6	27	
16t)	*Robinson, Atl. (RB)	17		8.6	33	1
23t)	R. White, T.B. (RB)	16	125	7.8	31t	1
23t)	Kamara, N.O. (RB)	16	115	7.2	17	0
23t)	Kmet, Chi. (TE)	16	115			1
	Aiyuk, S.F.	15	228	15.2	25	1
26t)	Ferguson, Dal. (TE)	15	225	15.0	40	1
26t)	Doubs, G.B.	15	170	11.3	36	4
29t)	Metcalf, Sea.	14	271	19.4	73t	1
29t)	Waller, NY-G (TE)	14	158	11.3	29	1
29t)	Gibson, Was. (RB)	14	90	6.4	12	0
29t)	*R. Johnson, Chi. (RB)	14	74	5.3	12	0
33t)	Cooks, Dal.	13	168	12.9	32	1
33t)	Samuel, Was.	13	155	11.9	33	2
	Osborn, Min.	13	150	11.5	32	0
33t)	Thomas, Was. (TE)	13	122	9.4	17	2
37t)	Samuel, S.F.	12	217	18.1	54t	1
	Kittle, S.F. (TE)	12	198	16.5	58	1
	Slayton, NY-G	12	196			1
	McLaurin, Was.	12	184		31	0
	*Wicks, G.B.	12		14.7	32	1
	*Palmer, T.B.	12		10.7	21	1
	Pollard, Dal. (RB)	12		10.5	60	0
	S. Barkley, NY-G (RB)	12		4.8	21	2
	Chark, Car.	11		16.0	47t	
	J. Reynolds, Det.	11	146	13.3	23	0
	Goedert, Phi. (TE)	11			22	1
	*Mingo, Car.	11		10.5	24	0
	*Musgrave, G.B. (TE)	11		10.5	36	0
	Higbee, LA-R (TE)	11	112	10.2	21	0
	Moore, Ariz	11	97	8.8	20	0
	Otton, T.B. (TE)	11	97	8.8	24	1
	Powell, Min.	11	97	8.8	18	1
	W. Robinson, NY-G	11	84	7.6	12	0
	Hubbard, Car. (RB)	11	70		10	0
	Carter, NY-J-Ariz (RB)	11	46		10	0
-50)			10			U

NFC / LEADING SCORERS, NONKICKERS

NFC / LEADING SCORERS, NONKICKER	RS					
Rank Player, Team	TD	Rush	Rec	Ret	X2	Pts
 McCaffrey, S.F. (RB) 	21	14	7	0	0	126
2) Hurts, Phi. (QB)	15	15	0	0	0	90
3) Evans, T.B. (WR)	13	0	13	0	0	78
4) K. Williams, LA-R (RB)	12	9	3	0	1	74
5t) Lamb, Dal. (WR)	11	2	9	0	1	68
5t) Montgomery, Det. (RB)	11	11	0	0	1	68
7) Samuel, S.F. (WR)	11	5	6	0	0	66
8) *Gibbs, Det. (RB)	10	9	1	0	0	60
9) *LaPorta, Det. (TE)	9	0	9	0	2	58
10t) *Addison, Min. (WR)	9	0	9	0	0	54
10t) R. White, T.B. (RB)	9	6	3	0	0	54
12t) S. Barkley, NY-G (RB)	8	4	4	0	1	50
12t) *Reed, G.B. (WR)	8	2	6	0	1	50
12t) Robinson, Was. (RB)	8	5	3	0	1	50
15t) Doubs, G.B. (WR)	8	0	8	0	0	48
15t) Metcalf, Sea. (WR)	8	0	8	0	0	48
15t) Moore, Chi. (WR)	8	1	7	0	0	48
15t) St. Brown, Det. (WR)	8	0	8	0	0	48
15t) Walker, Sea. (RB)	8	7	1	0	0	48
20t) A. Brown, Phi. (WR)	7	0	7	0	0	42
20t) Kamara, N.O. (RB)	6	5	1	0	3	42
20t) *Robinson, Atl. (RB)	7	4	3	0	0	42
20t) D. Smith, Phi. (WR)	7	0	3 7	0		
	6	6	0		0 2	42
24) Dobbs, Ariz-Min. (QB)	6	0		0	1	40
25) Cooks, Dal. (WR)			6			38
26t) Aiyuk, S.F. (WR)	6	0	6	0	0	36
26t) Conner, Ariz (RB)	6	5	1	0	0	36
26t) Kittle, S.F. (TE)	6	0	6	0	0	36
26t) Kmet, Chi. (TE)	6	0	6	0	0	36
26t) Swift, Phi. (RB)	6	5	1	0	0	36
31t) Howell, Was. (QB)	5	5	0	0	1	32
31t) Pollard, Dal. (RB)	5	5	0	0	1	32
33t) Bland, Dal. (DB)	5	0	0	5	0	30
33t) Chark, Car. (WR)	5	0	5	0	0	30
33t) Ferguson, Dal. (TE)	5	0	5	0	0	30
33t) Foreman, Chi. (RB)	5	4	1	0	0	30
33t) Hill, N.O. (QB)	5	4	1	0	0	30
33t) Hockenson, Min. (TE)	5	0	5	0	0	30
33t) Hubbard, Car. (RB)	5	5	0	0	0	30
33t) *Nacua, LA-R (WR)	5	0	5	0	0	30
33t) J. Reynolds, Det. (WR)	5	0	5	0	0	30
33t) Ridder, Atl. (QB)	5	5	0	0	0	30
33t) Samuel, Was. (WR)	5	1	4	0	0	30
33t) Shaheed, N.O. (WR)	5	0	4	1	0	30
33t) Watson, G.B. (WR)	5	0	5	0	0	30
46t) Allgeier, Atl. (RB)	4	4	0	0	1	26
46t) Kupp, LA-R (WR)	4	0	4	0	1	26
46t) Lockett, Sea. (WR)	4	0	4	0	1	26
46t) Olave, N.O. (WR)	4	0	4	0	1	26
46t) Otton, T.B. (TE)	4	0	4	0	1	26
46t) Thielen, Car. (WR)	4	0	4	0	1	26
46t) Thomas, Was. (TE)	4	0	4	0	1	26

NFC	/ LEADING SCORERS, KICKERS					
Rank	Player, Team	PAT	FG	Pct	Long	Pts
1)	Aubrey, Dal.	42/45	33/33	1.000	60	141
2)	Elliott, Phi.	40/41	28/30	.933	61	124
3)	Myers, Sea.	30/30	30/37	.811	55	120
4)	Santos, Chi.	27/29	29/31	.935	55	114
5)	Koo, Atl.	23/24	30/33	.909	54	113
6)	*Moody, S.F.	55/55	19/22	.864	57	112
7)	McLaughlin, T.B.	32/32	26/28	.929	57	110
8)	*Grupe, N.O.	32/32	25/32	.781	55	107
9)	*Carlson, G.B.	29/33	24/29	.828	53	101
10)	Joseph, Min.	33/35	21/27	.778	54	96
11)	Pineiro, Car.	17/20	25/29	.862	56	92
12)	Prater, Ariz	17/18	24/27	.889	62	89
13)	Slye, Was.	30/33	17/22	.773	61	81
14)	Patterson, Det.	35/37	15/17	.882	52	80
15)	Maher, LA-R	12/13	17/23	.739	54	63
16)	Havrisik, CleLA-R	17/18	15/20	.750	52	62
17)	Gano, NY-G	8/8	11/17	.647	57	41
18)	Bullock, NY-G	10/10	5/6	.833	56	25
19)	Badgley, Det.	9/10	1/ 1	1.000	37	12
20)	Crosby, LA-R-NY-G	2/ 2	1/ 1	1.000	52	5
21)	Seibert, NY-J-N.O.	1/ 1	1/ 1	1.000	34	4
22)	Gillan, NY-G	0/ 0	1/ 1	1.000	40	3

NFC / TOUCHBACKS ON KICKOFFS

MFC /	TOUCHDACKS ON KICKOFFS	
Rank	Player, Team	TB
1)	Aubrey, Dal.	90
2)	*E. Evans, LA-R	69
3)	Elliott, Phi.	67
4t)	*Grupe, N.O.	61
4t)	Pinion, Atl.	61
6t)	Santos, Chi.	60
6t)	Slye, Was.	60
8)	Joseph, Min.	56
9)	Prater, Ariz	55
10)	Camarda, T.B.	51
11t)	Fox, Det.	49
11t)	Myers, Sea.	49
13)	*Moody, S.F.	48
14t)	*Carlson, G.B.	36
14t)	Pineiro, Car.	36
16)	Gano, NY-G	23
17)	Bullock, NY-G	13
18)	Wishnowsky, S.F.	4
19)	Patterson, Det.	3
20t)	Havrisik, CleLA-R	2
20t)	Seibert, NY-J-N.O.	2

NFC / MOST YARDS FROM SCRIMMAGE

			Total		Rushing			Receiving		
Rank	Player, Team	Yards	Att+Rec	Avg	Yards	Att	Avg	Yards	Rec	Avg
1)	McCaffrey, S.F. (RB)	1932	321	6.0	1395	258	5.4	537	63	8.5
2)	Lamb, Dal. (WR)	1525	121	12.6	101	12	8.4	1424	109	13.1
3)	*Nacua, LA-R (WR)	1397	106	13.2	70	10	7.0	1327		13.8
4)	A. Brown, Phi. (WR)	1394		13.8	0	0		1394		
5)	R. White, T.B. (RB)	1380	298	4.6	873	242	3.6	507	56	9.1
6)	St. Brown, Det. (WR)	1294		11.9	13	3	4.3	1281		
7)	K. Williams, LA-R (RB)	1249	238	5.2	1057	208	5.1	192	30	6.4
8)	*Robinson, Atl. (RB)	1246	236			188	4.6	373	48	7.8
9)	Aiyuk, S.F. (WR)	1203		18.5	0	0		1203		18.5
10)	Swift, Phi. (RB)	1197	254			216	4.6	209	38	5.5
11)	*Gibbs, Det. (RB)	1188	205			154	5.7	316	51	6.2
12)	Pollard, Dal. (RB)	1181	271			219	4.0	295	52	5.7
13)	Evans, T.B. (WR)	1163		15.9	0	0		1163		15.9
14)	Moore, Chi. (WR)	1162		13.4	21	4	5.3	1141		13.7
15)	Kamara, N.O. (RB)	1111	243	4.6		170	3.8	462	73	6.3
16)	S. Barkley, NY-G (RB)	1087	253			217	4.0	210	36	5.8
17)	Olave, N.O. (WR)	1041		12.9	0	0		1041		12.9
18)	D. Smith, Phi. (WR)	1036		13.3	0	0		1036		13.3
19)	Montgomery, Det. (RB)	1027	211	4.9		195	4.7	117	16	7.3
20)	Samuel, S.F. (WR)	1013		11.8	179	33	5.4	834		15.7
21)	Walker, Sea. (RB)	1008	217	4.6		192	4.0	234	25	9.4
22)	Metcalf, Sea. (WR)	998		16.6	0	0		998		16.6
23)	Kittle, S.F. (TE)	993		15.8	2	1	2.0	991		16.0
24)	Robinson, Was. (RB)	990	189	5.2		160	4.2	326		11.2
25)	Hubbard, Car. (RB)	972	237			204	3.8	198	33	6.0
26)	Thielen, Car. (WR)	970		10.1	6	1	6.0	964		10.1
27)	Hockenson, Min. (TE)	960		10.1	0	0		960		10.1
28)	Godwin, T.B. (WR)	926		12.0	34			892		12.1
29)	McLaurin, Was. (WR)	885		12.8	0	0		885		12.8
30)	Conner, Ariz (RB)	868	177			155	4.9	106	22	4.8
31)	Mattison, Min. (RB)	833	197			170	3.9	174	27	6.4
32)	*Addison, Min. (WR)	828		12.9	2	1	2.0	826		13.1
33)	Jefferson, Min. (WR)	823		16.1	0	0		823		16.1
34)	Lockett, Sea. (WR)	813		10.7	0	0		813		10.7
35)	Dillon, G.B. (RB)	809	193	4.2		171	3.4	223		10.7
36)	D. London, Atl. (WR)	808		13.2	0	0	J. I	808		13.2
37)	*LaPorta, Det. (TE)	780		10.4	4		4.0	776		10.5
	Allgeier, Atl. (RB)	754		4.0		175		108		7.7
39)		743		10.3	040	1/3		743		10.3
40)	McBride, Ariz (TE) *Reed, G.B. (WR)	743		10.3	119		10.8	592		11.0
		707		12.6	-3		-3.0	710		12.9
41)	<pre>Kupp, LA-R (WR) Kmet, Chi. (TE)</pre>									
42)		680	73	9.3	2	3	0.7	678	70	9.7
43)	Shaheed, N.O. (WR)	677		14.1	37	7	5.3	640		15.6
44)	Ferguson, Dal. (TE)	659		10.8	0	0		659		10.8
45)	Doubs, G.B. (WR)	646		11.5	0	0	4 0	646		11.5
46)	Pitts, Atl. (TE)	631		12.4	-4		-4.0	635		12.7
47)	A. Jones, G.B. (RB)	618	124	5.0		100	4.3	193	24	8.0
48t)	-	602		14.7	0	0		602		14.7
48t)	*Smith-Njigba, Sea. (WR)	602		10.2	0	0	11 5	602		10.2
50)	Brown, Ariz (WR)	597	53	11.3	23	۷	11.5	574	эΤ	11.3

NFC / LEADERS IN FIRST DOWNS

NFC .	/ LEADERS IN FIRST DOWNS			
Rank	Player, Team	Rush	Rec	Tot
1)	McCaffrey, S.F. (RB)	78	28	106
2)	Lamb, Dal. (WR)		66	72
3t)	A. Brown, Phi. (WR)	0	66	66
3t)	*Nacua, LA-R (WR)	4		
3t)	St. Brown, Det. (WR)	1	65	66
	Hurts, Phi. (QB)	65	0	65
	*Robinson, Atl. (RB)	44	21	65
	K. Williams, LA-R (RB)		9	
	R. White, T.B. (RB)	42	22	64
10)	Kamara, N.O. (RB)	39	23	
-	Montgomery, Det. (RB)	53	7	60
	Hubbard, Car. (RB)		8	59
	Pollard, Dal. (RB)	48		
	*Gibbs, Det. (RB)	37		
	S. Barkley, NY-G (RB)	41		
	Swift, Phi. (RB)		8	
	Aiyuk, S.F. (WR)	0		
	Moore, Chi. (WR)	1	53	
		0		
	Thielen, Car. (WR)			
20) 21)	Robinson, Was. (RB) Olave, N.O. (WR)	41	12 52	
		0		
	Evans, T.B. (WR)	0		
	Godwin, T.B. (WR)	2		
	Hockenson, Min. (TE)	0		
	Conner, Ariz (RB)		8	
	Metcalf, Sea. (WR)	0		
	D. Smith, Phi. (WR)	0	46	
	Walker, Sea. (RB)	38	8	46
	Lockett, Sea. (WR)	0	45	45
	Kittle, S.F. (TE)	1	41	
	D. London, Atl. (WR)	0		
	Samuel, S.F. (WR)	10	32	42
	Allgeier, Atl. (RB)		4	41
33t)	Dillon, G.B. (RB)	31		41
33t)	McLaurin, Was. (WR)	0	41	41
36t)	Jefferson, Min. (WR)	0	40	40
36t)	*LaPorta, Det. (TE)	0	40	40
	Doubs, G.B. (WR)	0	38	38
38t)	McBride, Ariz (TE)	0	38	38
40)	Kmet, Chi. (TE)	2	35	37
	*Addison, Min. (WR)	0	35	35
41t)	Ferguson, Dal. (TE)	0	35	35
	Fields, Chi. (QB)	35	0	35
	Pitts, Atl. (TE)	0	34	34
	Brown, Ariz (WR)	1	32	33
	*Charbonnet, Sea. (RB)	30	3	33
47t)		27	5	32
	*Reed, G.B. (WR)	6	26	32
	Dobbs, Ariz-Min. (QB)	31	0	31
	Hill, N.O. (QB)	23		31
	Kupp, LA-R (WR)	0	31	31
		9	31	31

NFC / LEADING PUNTERS

										Opp	Ret	In	Net
Rank	Player, Team	No	Yards	Lg	Avg	TB	Blk	Dwn	OB	Ret	Yds	20	Avg
1)	Anger, Dal.	40	2081	63	52.0	2	0	3	2	21	212	16	45.7
2)	Gillikin, Ariz	48	2428	77	50.6	2	0	7	2	28	303	9	43.4
3)	Camarda, T.B.	66	3317	74	50.3	7	0	7	9	33	377	25	42.4
4)	Dickson, Sea.	58	2886	73	49.8	6	0	8	3	30	204	23	44.2
5)	Mann, Phi.	38	1872	63	49.3	1	0	8	2	22	179	14	44.0
6)	*E. Evans, LA-R	56	2718	72	48.5	6	1	5	7	26	370	17	39.1
7)	Wishnowsky, S.F.	47	2260	67	48.1	2	0	11	3	19	192	23	43.1
8)	Wright, Min.	51	2444	63	47.9	6	0	2	6	22	171	14	42.2
9)	Hekker, Car.	70	3295	69	47.1	4	0	12	3	29	193	23	43.2
10)	Pinion, Atl.	67	3141	62	46.9	2	0	5	11	27	316	26	41.6
11)	Gillan, NY-G	85	3922	74	46.1	4	0	8	6	38	262	31	42.1
12)	Whelan, G.B.	55	2535	68	46.1	5	0	5	2	21	266	18	39.4
13)	Gill, Chi.	60	2756	76	45.9	6	0	10	5	28	354	16	38.0
14)	Way, Was.	69	3155	66	45.7	2	1	10	1	31	250	29	40.9
15)	Fox, Det.	48	2183	62	45.5	2	0	6	3	20	155	22	41.4
16)	*Hedley, N.O.	65	2773	62	42.7	4	0	8	6	25	130	27	39.4

NFC / LEADING PUNTERS, NET AVERAGE

										Opp	Ret	In	Net
Rank	Player, Team	No	Yards	Lg	Avg	TB	Blk	Dwn	OB	Ret	Yds	20	Avg
1)	Anger, Dal.	40	2081	63	52.0	2	0	3	2	21	212	16	45.7
2)	Dickson, Sea.	58	2886	73	49.8	6	0	8	3	30	204	23	44.2
3)	Mann, Phi.	38	1872	63	49.3	1	0	8	2	22	179	14	44.0
4)	Gillikin, Ariz	48	2428	77	50.6	2	0	7	2	28	303	9	43.4
5)	Hekker, Car.	70	3295	69	47.1	4	0	12	3	29	193	23	43.2
6)	Wishnowsky, S.F.	47	2260	67	48.1	2	0	11	3	19	192	23	43.1
7)	Camarda, T.B.	66	3317	74	50.3	7	0	7	9	33	377	25	42.4
8)	Wright, Min.	51	2444	63	47.9	6	0	2	6	22	171	14	42.2
9)	Gillan, NY-G	85	3922	74	46.1	4	0	8	6	38	262	31	42.1
10)	Pinion, Atl.	67	3141	62	46.9	2	0	5	11	27	316	26	41.6
11)	Fox, Det.	48	2183	62	45.5	2	0	6	3	20	155	22	41.4
12)	Way, Was.	69	3155	66	45.7	2	1	10	1	31	250	29	40.9
13)	Whelan, G.B.	55	2535	68	46.1	5	0	5	2	21	266	18	39.4
14)	*Hedley, N.O.	65	2773	62	42.7	4	0	8	6	25	130	27	39.4
15)	*E. Evans, LA-R	56	2718	72	48.5	6	1	5	7	26	370	17	39.1
16)	Gill, Chi.	60	2756	76	45.9	6	0	10	5	28	354	16	38.0

NFC / PUNT RETURN LEADERS

/							
Rank	Player, Team	Ret	FC	Yards	Avg	Long	TD
1)	Covey, Phi.	28	15	409	14.6	54	0
2)	Shaheed, N.O.	21	22	294	14.0	76t	1
3)	Dallas, Sea.	24	15	250	10.4	32	0
4)	Raymond, Det.	22	22	207	9.4	24	0
5)	Dortch, Ariz	24	7	224	9.3	49	0
6)	Thompkins, T.B.	23	14	213	9.3	51	0
7)	McCloud, S.F.	22	9	186	8.5	19	0
8)	Smith-Marsette, Car.	32	20	262	8.2	79t	1
9)	Crowder, Was.	34	13	276	8.1	61	0
10)	T. Taylor, Chi.	21	20	169	8.0	31	0
11)	Powell, Min.	34	14	272	8.0	25	0
12)	Trammell, LA-R	23	15	157	6.8	29	0

NFC / KICKOFF RETURN LEADERS
Rank Player, Team
1) Nixon, G.B. Ret Yards Avg Long TD 28 738 26.4 51 0

NFC / LEADERS IN INTERCEPTIONS

NFC ,	/ LEADERS IN INTERCEPTIONS					
Rank	Player, Team	Int	Yards	Avg	Long	TD
1)	Bland, Dal.	8	209	26.1	63t	5
2)	Bates, Atl.	6	95	15.8	92t	1
3t)	Ward, S.F.	4	88	22.0	66t	1
3t)	J. Johnson, Chi.	4	65	16.3	39t	1
3t)	Warner, S.F.	4		15.8		0
3t)	Edmunds, Chi.	4	61	15.3	45t	1
3t)	Thompson, Ariz	4		12.3		0
3t)	K. Joseph, Det.	4	37	9.3	22	0
	Adebo, N.O.	4	32	8.0	27	0
	Love, Sea.	4	7	1.8	7	0
	*Branch, Det.	3	63	21.0	50t	1
	Murphy, Min.	3	59	19.7	37	0
	Hufanga, S.F.	3	48	16.0	28	0
	Mathieu, N.O.	3		16.0		1
	Jacobs, Det.	3		15.0		0
	Winfield, T.B.	3	28	9.3	28	0
	Witherspoon, LA-R	3	17	5.7	17	0
	Pinnock, NY-G	2			102t	
	Slay, Phi.	2		43.0		1
	Okereke, NY-G	2		31.0		0
	Lenoir, S.F.	2		24.5		0
	J. Johnson, LA-R	2		22.0		0
	T. Brown, Sea.	2		20.0		1
	Fuller, LA-R	2		19.5		0
	*Stevenson, Chi.	2		19.5		0
	D. White, T.B.	2		18.0		
	R. Ford, G.B.	2		15.0		0
	Fuller, Was.	2		11.5		0
	*Izien, T.B.	2		9.0		0
	Blankenship, Phi.	2		8.5		0
	Holmes, NY-G	2		6.5		0
	*Banks, NY-G	2		3.0		0
	Maye, N.O.	2		2.5		0
	Delaney, T.B.	2	4			0
	Davis, T.B.	2	3			0
	Edwards, Chi.	2	2			0
	Woods, Car.	2		-0.5	2	0
	*J. Brown, S.F.	2	0		0	0
	Bynum, Min.	2	0			0
	Gilmore, Dal.	2	0			0
	Woolen, Sea.	2	0		0	0
100)	Dea.		3	5.5	J	U

NFC	/ LEADERS IN SACKS	
Rank	Player, Team	Sacks
1)	Hunter, Min. (LB)	15.5
2)	Parsons, Dal. (LB) Sweat, WasChi. (DE)	13.0
3)	Sweat, WasChi. (DE)	12.5
4)	Thibodeaux, NY-G (LB)	11.5
5)	Thibodeaux, NY-G (LB) Reddick, Phi. (LB) Bosa, S.F. (DE)	11.0
6)	Bosa, S.F. (DE)	10.5
7t)	Gary, G.B. (LB)	9.0
7t)	Mafe, Sea. (LB)	9.0
9)	Granderson, N.O. (DE)	8.5
10)	Wonnum, Min. (LB)	8.0
11)	Young, WasS.F. (DE) Hargrave, S.F. (NT)	7.5
12t)	Hargrave, S.F. (NT)	7.0
12t)	Ja. Reed, Sea. (DE)	7.0
12t)	Smith, G.B. (LB)	7.0
15t)	Clark, G.B. (NT)	6.5
15t)	D. Davis, N.O. (LB)	6.5
15t)	*Diaby, T.B. (LB)	6.5
15t)	Hutchinson, Det. (DE)	6.5
	Sweat, Phi. (DE)	6.5
	*Turner, LA-R (DT)	6.5
21t)	Burns, Car. (LB)	6.0
21t)	Donald, LA-R (DL)	6.0
21t)	Ebiketie, Atl. (LB)	6.0
21t)	Gardeck, Ariz (LB)	6.0
21t)	*Young, LA-R (LB)	6.0
26t)	J. Allen, Was. (DE)	5.5
26t)	Armstrong, Dal. (DE)	5.5
26t)	Campbell, Atl. (DE)	5.5
	Luvu, Car. (LB)	5.5
	Vea, T.B. (DT)	5.5
	Armstead, S.F. (DE)	5.0
	*Carter, Phi. (DT)	5.0
	Cox, Phi. (DT)	5.0
	Dupree, Atl. (LB)	5.0
	McNeill, Det. (DT)	5.0
	Toohill, Was. (DE)	5.0
	Winfield, T.B. (DB)	5.0
	Barrett, T.B. (LB)	4.5
	Brooks, Sea. (LB)	4.5
	David, T.B. (LB)	4.5
	Hoecht, LA-R (LB)	4.5
	D. Jones, Sea. (DE)	4.5
	E. Jones, LA-R (LB)	4.5
	Ju. Jones, Chi. (DT)	4.5
	Lawrence, NY-G (DT)	4.5
	Taylor, Sea. (LB)	4.5
	Williams, NY-G-Sea. (DE)	4.5
48t)		4.0
	*Ojulari, Ariz (LB)	4.0 4.0
	Payne, Was. (NT) Tryon-Shoyinka, T.B. (LB)	4.0
	Williams, Dal. (DE)	4.0
	Wyatt, G.B. (DT)	4.0
100)	., 400, 0.5. (51)	1.0

NFC / FUMBLE RECOVERIES			
Rank Player, Team	TotRec	OffRec	DefRec
1) Dobbs, Ariz-Min.	7	7	0
2t) Hurts, Phi.	4	4	0
2t) Purdy, S.F.	4	4	0
2t) Winfield, T.B.	4	0	4
2t) *Young, Car.	4	4	0
6t) Love, G.B.	3	3	0
6t) Mayfield, T.B.	3	3	0
6t) McCloud, NY-G	3	3	0
6t) McFadden, NY-G	3	0	3
6t) Ridder, Atl.	3	3	0
6t) R. White, T.B.	3	3	0
12t) Adebo, N.O.	2	0	2
12t) Alford, Atl.	2	1	1
12t) Biadasz, Dal.	2	2	0
12t) Carter, Atl.	2	0	2
12t) Conner, Ariz	2	2	0
12t) Cousins, Min.	2	2	0
12t) *Diaby, T.B.	2	0	2
12t) Edwards, Chi.	2	0	2
12t) Ezeudu, NY-G	2	2	0
12t) Fuller, Was.	2	0	2
12t) Gary, G.B.	2	0	2
12t) Gibson, Was.	2	2	0
12t) Goff, Det.	2	2	0
12t) Hall, T.B.	2	0	2
12t) Hicks, Min.	2	0	2
12t) Hodge, Atl.	2	2	0
12t) Hutchinson, Det.	2	0	2
12t) D. Jones, NY-G	2	2	0
12t) Mafe, Sea.	2	0	2
12t) McKinney, NY-G	2	0	2
12t) Moore, Ariz	2	2	0
12t) Morrow, Phi.	2	0	2
12t) Nixon, G.B.	2	2	0
12t) Patrick, Chi.	2	2	0
12t) Payne, Was.	2	0	2
12t) K. Smith, Atl.	2	2	0
12t) G. Smith, Sea.	2	2	0
12t) Smith-Marsette, Car.	2	2	0
12t) Taylor, NY-G	2	2	0
12t) Tom, G.B.	2	2	0
12t) Trammell, LA-R	2	2	0
12t) Werner, N.O.	2	0	2
12t) Wilson, Dal.	2	0	2
12t) Witherspoon, LA-R	2	0	2
12t) Woolen, Sea.	2	0	2
12t) Wylie, Was.	2	2	0

NFC	/	OFFENSIVE	FUMBLE	RECOVERIES
-----	---	-----------	--------	------------

Rank	Player, Team	Ret	Yards	Avg	Long	TD
1)	Dobbs, Ariz-Min.	7	2	0.3	5	0
2t)	Hurts, Phi.	4	0	0.0	0	0
2t)	Purdy, S.F.	4	0	0.0	0	0
2t)	*Young, Car.	4	0	0.0	0	0
5t)	R. White, T.B.	3	3	1.0		0
5t)	McCloud, NY-G	3	1	0.3	1	0
5t)	Love, G.B.	3	0	0.0	0	0
5t)	Mayfield, T.B.	3	0	0.0	0	0
5t)	Ridder, Atl.	3	0	0.0	0	0
10t)	K. Smith, Atl.	2	1	0.5	1	0
10t)	Biadasz, Dal.	2	0	0.0	0	0
-	Conner, Ariz	2	0	0.0	0	0
10t)	Cousins, Min.	2	0	0.0	0	0
	Ezeudu, NY-G	2	0	0.0	0	0
10t)	Gibson, Was.	2	0	0.0	0	0
10t)	Goff, Det.	2	0	0.0	0	0
10t)	Hodge, Atl.	2	0	0.0	0	0
10t)	D. Jones, NY-G	2	0	0.0	0	0
10t)	Moore, Ariz	2	0	0.0	0	0
10t)	Nixon, G.B.	2	0	0.0	0	0
10t)	Patrick, Chi.	2	0	0.0	0	0
10t)	G. Smith, Sea.	2	0	0.0	0	0
10t)	Smith-Marsette, Car.	2	0	0.0	0	0
10t)	Taylor, NY-G	2	0	0.0	0	0
10t)	Tom, G.B.	2	0	0.0	0	0
10t)	Trammell, LA-R	2	0	0.0	0	0
10t)	Wylie, Was.	2	0	0.0	0	0

NFC / DEFENSIVE FUMBLE RECOVERIES

Rank	Player, Team	Ret	Yards	Avg	Long	TD	
1)	Winfield, T.B.	4	0	0.0	0	0	
2)	McFadden, NY-G	3	0	0.0	0	0	
3t)	Hicks, Min.	2	42	21.0	42t	1	
3t)	Carter, Atl.	2	19	9.5	19	0	
3t)	Mafe, Sea.	2	3	1.5	3	0	
3t)	Werner, N.O.	2	3	1.5	2	0	
3t)	Woolen, Sea.	2	1	0.5	1	0	
3t)	Adebo, N.O.	2	0	0.0	0	0	
3t)	*Diaby, T.B.	2	0	0.0	0	0	
3t)	Edwards, Chi.	2	0	0.0	0	0	
3t)	Fuller, Was.	2	0	0.0	0	0	
3t)	Gary, G.B.	2	0	0.0	0	0	
3t)	Hall, T.B.	2	0	0.0	0	0	
3t)	Hutchinson, Det.	2	0	0.0	0	0	
3t)	McKinney, NY-G	2	0	0.0	0	0	
3t)	Morrow, Phi.	2	0	0.0	0	0	
3t)	Payne, Was.	2	0	0.0	0	0	
3t)	Wilson, Dal.	2	0	0.0	0	0	
3t)	Witherspoon, LA-R	2	0	0.0	0	0	

NFL / LEADING PASSERS

NFL / LEADING PASSERS								
			Pct		Avg	Pct	Pct	Rating
Player, Team	Att	Comp	Comp	Yds	Gain TD	TD Long Int	Int	Points
Purdy, S.F.	416	286	68.8	4050	9.74 29	7.0 76t 11	2.6	112.2
Tagovailoa, Mia.	495	349	70.5	4214	8.51 26	5.3 78t 10	2.0	105.4
Prescott, Dal.	516	353	68.4	3892	7.54 30	5.8 60 7	1.4	104.2
Cousins, Min.	311	216	69.5	2331	7.50 18	5.8 62t 5	1.6	103.8
*Stroud, Hou.	441	275	62.4	3631	8.23 20	4.5 75t 5	1.1	98.7
Goff, Det.	539	365	67.7	3984	7.39 27	5.0 48 10	1.9	98.3
R. Wilson, Den.	447	297	66.4	3070	6.87 26	5.8 60t 8	1.8	98.0
Jackson, Bal.	436	289	66.3	3357	7.70 19	4.4 80 7	1.6	97.2
Mayfield, T.B.	501	322	64.3	3598	7.18 26	5.2 75t 8	1.6	96.2
J. Allen, Buf.	511	340	66.5	3778	7.39 27	5.3 81t 15	2.9	93.7
Carr, N.O.	488	329	67.4	3417	7.00 19	3.9 58t 8	1.6	93.6
Herbert, LA-C	456	297	65.1	3134	6.87 20	4.4 60 7	1.5	93.2
Stafford, LA-R	487	302	62.0	3648	7.49 23	4.7 70t 9	1.8	93.0
Love, G.B.	514	321	62.5	3587	6.98 27	5.3 77 11	2.1	91.8
Mahomes, K.C.	568	380	66.9	3938	6.93 26	4.6 54 14	2.5	91.7
Burrow, Cin.	365	244	66.8	2309	6.33 15	4.1 64t 6	1.6	91.0
G. Smith, Sea.	438	284	64.8	3145	7.18 17	3.9 73t 9	2.1	90.4
Hurts, Phi.	499	327	65.5	3636	7.29 20	4.0 63t 13	2.6	89.6
Lawrence, Jac.	521	341	65.5	3736	7.17 19	3.6 65t 12	2.3	89.1
*Levis, Ten.	249	147	59.0	1792	7.20 8	3.2 61t 4	1.6	85.3
Fields, Chi.	322	196	60.9	2146	6.66 15	4.7 58 9	2.8	84.5
Minshew, Ind.	443	277	62.5	2940	6.64 14	3.2 75t 9	2.0	83.9
Ridder, Atl.	354	224	63.3	2528	7.14 10	2.8 56 10	2.8	82.2
Pickett, Pit.	324	201	62.0	2070	6.39 6	1.9 72t 4	1.2	81.4
Howell, Was.	557	352	63.2	3624	6.51 19	3.4 51t 17	3.1	80.5
Dobbs, Ariz-Min.	417	262	62.8	2464	5.91 13	3.1 69 10	2.4	79.5
*O'Connell, L.V.	265	163	61.5	1675	6.32 8	3.0 50 7	2.6	78.7
Z. Wilson, NY-J	368	221	60.1	2271	6.17 8	2.2 68t 7	1.9	77.2
Mac Jones, N.E.	345	224	64.9	2120	6.14 10	2.9 58t 12	3.5	77.0
*Young, Car.	477	285	59.7	2671	5.60 11	2.3 48 9	1.9	75.0

NFL / LEADING PASSERS, RANKS

			Pct		Avg	Pct		Pct	Rating
Player, Team	Att	Comp	Comp	Yds	Gain TD	TD Long	, Int	Int	Points
Purdy, S.F.	21	16	3	2	1 2	1	23t	25	1
Tagovailoa, Mia.	10	5	1	1	2 6t	7	19t	16	2
Prescott, Dal.	5	3	4	5	5 1	3	6t	3	3
Cousins, Min.	28	26	2	23	6 18	4	3t	8	4
*Stroud, Hou.	17	20	23	10	3 11t	13	3t	1	5
Goff, Det.	3	2	5	3	9 3t	9	19t	13	6
R. Wilson, Den.	15	13t	10	18	20 6t	2	11t	11	7
Jackson, Bal.	19	15	11	15	4 14t	15	6t	6	8
Mayfield, T.B.	8	10	17	12	12 6t	8	11t	5	9
J. Allen, Buf.	7	7	9	6	8 3t	5	29	28	10
Carr, N.O.	11	8	6	14	16 14t	18	11t	9	11
Herbert, LA-C	14	13t	14	17	19 11t	14	6t	4	12
Stafford, LA-R	12	12	25	8	7 10	10	14t	12	13
Love, G.B.	6	11	22	13	17 3t	6	23t	19	14
Mahomes, K.C.	1	1	7	4	18 6t	12	28	22	15
Burrow, Cin.	23	22	8	24	25 20t	16	5	10	16
G. Smith, Sea.	18	18	16	16	13 19	19	14t	18	17
Hurts, Phi.	9	9	12	9	10 11t	17	27	23	18
Lawrence, Jac.	4	6	13	7	14 14t	20	25t	20	19
*Levis, Ten.	30	30	30	29	11 28t	22	1t	7	20
Fields, Chi.	27	28	27	26	21 20t	11	14t	26	21
Minshew, Ind.	16	19	21	19	22 22	23	14t	17	22
Ridder, Atl.	24	23t	18	21	15 25t	27	19t	27	23
Pickett, Pit.	26	27	24	28	24 35t	30	1t	2	24
Howell, Was.	2	4	19	11	23 14t	21	30	29	25
Dobbs, Ariz-Min.	20	21	20	22	29 23	24	19t	21	26
*O'Connell, L.V.	29	29	26	30	26 28t	25	6t	24	27
Z. Wilson, NY-J	22	25	28	25	27 28t	29	6t	15	28
Mac Jones, N.E.	25	23t	15	27	28 25t	26	25t	30	29
*Young, Car.	13	17	29	20	30 24	28	14t	14	30

NET.	/ FOURTH-QUARTER PAS	STNG T.FZ	בפשתע							
	Player, Team			Comp%	Yards	YPA	TD	TD% I	nt	Int% Rating
1)	Purdy, S.F.	83	54			10.23	9	10.8	3	3.6 120.0
2)	Browning, Cin.	44	33	75.0	330	7.50	3	6.8	1	2.3 109.1
3)	Carr, N.O.	112	78	69.6	816	7.29	7	6.3	1	0.9 107.6
4)	R. Wilson, Den.	143	88	61.5	1045	7.31		7.7	2	1.4 103.6
5)	*DeVito, NY-G	59	41		367	6.22	3	5.1	0	0.0 102.9
6)	Herbert, LA-C	108	70	64.8	808	7.48	7	6.5	2	1.9 101.2
7) 8)	Garoppolo, L.V. Flacco, Cle.	38 40	27 24		303 329	7.97 8.23	2	5.3 7.5	1 1	2.6 101.1 2.5 100.9
9)	*Stroud, Hou.	111	66	59.5		8.52	8	7.3	3	2.7 99.9
10)	J. Allen, Buf.	100	70		756	7.56	6	6.0	3	3.0 99.4
11)	Goff, Det.	137	100	73.0	971	7.09	5	3.6	2	1.5 98.5
12)	G. Smith, Sea.	115	74	64.3		6.10	7	6.1	1	0.9 97.8
13)	Pickett, Pit.	69	47		563	8.16	2	2.9	1	1.4 96.5
14)	Ridder, Atl.	98	65	66.3	962	9.82	3	3.1	3	3.1 95.7
15) 16)	Murray, Ariz Cousins, Min.	74 87	50 54		486 529	6.57	3 5	4.1 5.7	1 1	1.4 93.6 1.1 93.5
17)	Mayfield, T.B.	150	94		1031	6.08 6.87	5 7	4.7	2	1.1 93.5 1.3 92.9
18)	Prescott, Dal.	116	77			7.14		6.0	4	3.4 92.9
19)	Mac Jones, N.E.	102	68	66.7		6.41	5	4.9	2	2.0 92.5
20)	Jackson, Bal.	70	45	64.3	479	6.84	3	4.3	2	2.9 86.5
21)	D. Jones, NY-G	43	32			6.30	2	4.7	2	4.7 86.5
22)	Hurts, Phi.	114	66	57.9	854	7.49	6	5.3	4	3.5 84.5
23)	Tagovailoa, Mia.	82	52		491	5.99	3	3.7	2	2.4 81.9
24) 25)	*Levis, Ten. Taylor, NY-G	83 48	44 30	53.0 62.5	572 323	6.89 6.73	4 1	4.8 2.1	2 1	2.4 81.0 2.1 80.5
25) 26)	Stafford, LA-R	122	66		758	6.21	5	4.1	2	1.6 79.9
27)	*Young, Car.	163	103		970	5.95	5	3.1	4	2.5 79.5
28)	Howell, Was.	156	94			6.31	7	4.5	6	3.8 77.5
29)	Tannehill, Ten.	44	29	65.9	322	7.32	1	2.3	2	4.5 76.1
30)	Mills, Hou.	37	16	43.2	166	4.49	2	5.4	0	0.0 74.8
31)	Burrow, Cin.	89	51			6.55	3	3.4	3	3.4 74.3
32) 33)	Minshew, Ind. Lawrence, Jac.	111 119	64 68			6.34 5.72	3 4	2.7 3.4	3 3	2.7 74.3 2.5 74.2
34)	Dobbs, Ariz-Min.	143	82		819	5.72	5	3.4	4	2.8 73.7
35)	Love, G.B.	160	83		1056	6.60	7	4.4	6	3.8 71.8
36)	Mahomes, K.C.	137	75	54.7	756	5.52	4	2.9	3	2.2 71.3
37)	Z. Wilson, NY-J	106	64	60.4	727	6.86	2	1.9	5	4.7 67.6
38)	Trubisky, Pit.	52	34			5.69		1.9	3	5.8 62.7
39)	Boyle, NY-J-Hou.	38	24			4.21		2.6	2	5.3 59.1
40) 41)	*O'Connell, L.V. Siemian, NY-J	83 44	45 21	54.2 47.7		5.14 4.27		2.4 0.0	5 1	6.0 51.6 2.3 50.2
42)	Fields, Chi.	80	41			5.79		3.8	6	7.5 50.2
43)	Winston, N.O.	38	21			5.92	1	2.6	3	7.9 48.7
44)	Zappe, N.E.	55	27			3.75	0	0.0	2	3.6 43.4
45)	*Bagent, Chi.	41	23			4.63		0.0	4	9.8 28.6
46)	P. Walker, Cle.	48	20	41.7	197	4.10	0	0.0	3	6.3 27.9
NFL	/ THIRD-DOWN PASSING		_							
	Player, Team				Yards			TD% I		Int% Rating
1)	Prescott, Dal.	126	86	68.3	1162	9.22	9	7.1	2	1.6 114.6
2) 3)	Mahomes, K.C. Cousins, Min.	138 84	88 55		1064 726	7.71 8.64	14 6	10.1 7.1	3 1	2.2 112.1 1.2 111.5
4)	Stafford, LA-R	128	80			7.43		8.6	1	0.8 110.5
5)	R. Wilson, Den.	105	69			7.38	9	8.6	2	1.9 108.2
6)	Goff, Det.	135	92			7.53	9	6.7	3	2.2 103.2
7)	Tagovailoa, Mia.	134	86	64.2		9.61	10	7.5	6	4.5 101.8
8)	*Stroud, Hou.	139	81			8.27	8	5.8	1	0.7 101.3
9)	Mayfield, T.B.	153	99		1224	8.00	9	5.9	3	2.0 100.8
10) 11)	Jackson, Bal. Purdy, S.F.	107 101	61 62		749 900	7.00 8.91	9 5	8.4 5.0	2 2	1.9 99.0 2.0 98.6
12)	Hurts, Phi.	116	78		1017	8.77	5	4.3	3	2.6 98.2
13)	Burrow, Cin.	90	61		550	6.11	5	5.6	1	1.1 97.9
14)	Love, G.B.	145	84			6.72		7.6	4	2.8 92.1
15)	*O'Connell, L.V.	73	44			6.22	3	4.1	0	0.0 91.9
16)	Dobbs, Ariz-Min.	116	71			6.36	5	4.3	1	0.9 90.4
17)	Lawrence, Jac.	128	82		835	6.52	9	7.0	5	3.9 89.8
18)	Herbert, LA-C	121	66 76		865	7.15	8	6.6	4	3.3 85.6
19) 20)	*Young, Car. Howell, Was.	129 128	76 77	58.9 60.2	744 929	5.77 7.26	4 4	3.1 3.1	1 4	0.8 82.3 3.1 79.9
20)	Carr, N.O.	128	77			6.78	7	5.1	4 5	3.6 79.0
22)	Fields, Chi.	93	54			6.05	7	7.5	5	5.4 78.4
23)	J. Allen, Buf.	120	69			6.58	7	5.8	6	5.0 76.0
24)	Minshew, Ind.	111	66	59.5	786	7.08	2	1.8	3	2.7 75.9
25)	Ridder, Atl.	98	58			7.30		2.0	3	3.1 75.9
26)	Z. Wilson, NY-J	96	54			5.70		2.1	1	1.0 75.3
27) 28)	Pickett, Pit. G. Smith, Sea.	112 122	59 69			7.49 6.25	1	0.9 3.3	2	1.8 72.7 4.1 69.1
28) 29)	Mac Jones, N.E.	94	50	53.2	561	5.97	1	1.1	3	3.2 61.5
30)	*Levis, Ten.	71	39	54.9	375	5.28	0	0.0	2	2.8 58.1
,	·		-		=	=-				•

NFL	/ LEADING RUSHERS				
Rank	Player, Team	Att	Yards	Avg	Long TD
1)	McCaffrey, S.F.	258	1395	5.4	72 14
2)	K. Williams, LA-R	208	1057	5.1	56 9
3)	Cook, Buf.		1038		
4)	Mostert, Mia.	209	1012	4.8	49 18
5)	Mostert, Mia. Swift, Phi. Henry, Ten.	216			
6)	Henry, Ten.		972	3.9	
7)	Montgomery, Det.		910		
8)			886		
	S. Barkley, NY-G		877		
	*Robinson, Atl.	188		4.6	
	R. White, T.B.	242			
	*Gibbs, Det.	154			
	Mixon, Cin.	222			
14)	Etienne, Jac.	235	849	3.6	
	Jacobs, L.V.	233	805	3.5	63t 6
	Pacheco, K.C.		805		
	Harris, Pit.		801		
-	Jackson, Bal. (QB)	142			
	Hubbard, Car.	204			
	Walker, Sea.	192	774		
	Moss, Ind.	177	764		
-	Conner, Ariz	155		4.9	
23)	Singletary, Hou.	176		4.3	
24)	J. Ford, Cle.	189			69t 4
	Bre. Hall, NY-J	173		4.2	
26)		193		3.6	
	Edwards, Bal.	172		4.0	
28)		127			
29)	Robinson, Was.	160			
30)	Mattison, Min.	170			
31)	Kamara, N.O.	170			
	Allgeier, Atl.	175	646	3.7	
	*Achane, Mia.		637		76t 7
34)			619		
	Dillon, G.B.		586		
	Fields, Chi. (QB)		585		
37)		147	576		
	Ekeler, LA-C	156			55 5
39)	Elliott, N.E.	157			
40)	Herbert, Chi.	102			34 1
41)		118	457		
	*Charbonnet, Sea.	101	428		23 1
	*Spears, Ten.	91	428		23 1
44t)		109	425		22 4
44t)		100	425		39 2
46)	Dobbs, Ariz-Min. (QB)	77	421		44 6
47)	J. Allen, Buf. (QB)	85	413	4.9	
48)	Sanders, Car.	124	404		48 1
49)	Kelley, LA-C	103	402		
50)	Pierce, Hou.	137	400		22 2
/	•				_

NFL / THIRD-AND-ONE RUSHING	LEADERS		
Rank Player, Team	Att	FD	Pct
lt) K. Williams, LA-R	12	12	100.0
<pre>1t) J. Allen, Buf.</pre>	11	11	100.0
1t) Love, G.B.	5	5	100.0
<pre>1t) Prescott, Dal.</pre>	5	5	100.0
<pre>1t) *Charbonnet, Sea.</pre>	4	4	100.0
lt) Henry, Ten.	4	4	100.0
<pre>1t) *Luepke, Dal.</pre>	4	4	100.0
<pre>1t) McKinnon, K.C.</pre>	4	4	100.0
9) Hurts, Phi.	15	14	93.3
10) McCaffrey, S.F.	11	10	90.9
11) R. Wilson, Den.	15	13	86.7
12t) Stevenson, N.E.	7	6	85.7
12t) *Stroud, Hou.	7	6	85.7
14t) Montgomery, Det.	10	8	80.0
14t) Fields, Chi.	5	4	
14t) Harris, Pit.	5	4	80.0
14t) Mostert, Mia.	5	4	80.0
14t) Walker, Sea.	5	4	80.0
19) Moss, Ind.	14	11	78.6
20) Edwards, Bal.	8	6	75.0
21t) Jackson, Bal.	7	5	71.4
21t) Murray, Buf.	7	5	71.4
21t) Pickett, Pit.	7	5	71.4
21t) Taylor, Ind.	7	5	71.4
21t) Williams, N.O.	7	5	71.4
26) Pollard, Dal.	10	7	70.0
27) Hubbard, Car.	13	9	69.2
28t) Allgeier, Atl.	9	6	66.7
28t) Pacheco, K.C.	9	6	66.7
28t) S. Barkley, NY-G	6	4	66.7
28t) A. Jones, G.B.	6	4	66.7
32) Dobbs, Ariz-Min.	8	5	62.5
33) Hunt, Cle.	7	4	57.1
34t) Dillon, G.B.	9	5	55.6
34t) R. White, T.B.	9	5	55.6
36t) Ekeler, LA-C	11	6	54.5
36t) Mixon, Cin.	11	6	54.5
38) Jacobs, L.V.	8	4	
39) Etienne, Jac.	10	4	40.0

NFL / LEADERS IN RECEPTIONS

NFL / LEADERS IN RECEPTIONS				
Rank Player, Team	Rec	Yards	Avg	Long TD
1) Lamb, Dal.	109	1424	13.1	49t 9
2) K. Allen, LA-C				42 7
3t) T. Hill, Mia.	106	1641	15.5	78t 12
3t) St. Brown, Det.	106	1281	12.1	78t 12 46 8
3t) St. Brown, Det.5) A. Brown, Phi.	101	1394	13.8	59t 7
6) Pittman, Ind.	99	1062	10.7	75t 4
7) Engram, Jac. (TE)				34 3
8t) *Nacua, LA-R				70t 5
8t) Diggs, Buf.	96			55t 8
10t) Thielen, Car.	95			
10t) Hockenson, Min. (TE)		960		
	93			
12) Chase, Cin.	90		10 0	
13) Kelce, K.C. (TE) 14) G. Wilson, NY-J	88		10.0	68t 3
15) Adams, L.V.	00	972	10.9	46t 5
	83		13.7	
16) Moore, Chi.				
17) Olave, N.O.	81			51 4
18) D. Smith, Phi.	78			63t 7
19) Lockett, Sea.		813		
20) Njoku, Cle. (TE)	/5	748	10.0	41 6
21t) Godwin, T.B.	74	892	12.1	42 1
21t) *Rice, K.C.	74	811	11.0	39t 7
21t) *LaPorta, Det. (TE)	74	776	10.5	48 9
21t) *Flowers, Bal.				52 4
25t) Evans, T.B.				75t 13
25t) Kamara, N.O. (RB)				25 1
27t) Cooper, Cle.				75t 5
27t) Waddle, Mia.	72			60t 4
27t) McBride, Ariz (TE)	72	743	10.3	38 2
30) Kmet, Chi. (TE) 31) McLaurin, Was.	70		9.7	53 6
31) McLaurin, Was.	69	885	12.8	48 3
32) Ridley, Jac.	66		13.2	45 7
33t) Aiyuk, S.F.	65			76t 6
33t) Bre. Hall, NY-J (RB)	65			50t 3
35t) N. Collins, Hou.	64			59 7
35t) Boyd, Cin.				64 2
37t) *Addison, Min.				62t 9
37t) *Downs, Ind.	63		10.6	
37t) McCaffrey, S.F. (RB)	63		8.5	41t 7
40t) Kittle, S.F. (TE)	62		16.0	66t 6
40t) Meyers, L.V.	62		11.1	33 7
40t) *Kincaid, Buf. (TE)	62	502	8.1	22t 2
43t) Hopkins, Ten.	61	939	15.4	61t 6
43t) D. London, Atl.	61	808	13.2	45 2
43t) Ferguson, Dal. (TE)	61	659	10.8	40 5
46) Metcalf, Sea.	60		16.6	73t 8
47) *Smith-Njigba, Sea.	59		10.2	35 3
48) Sutton, Den.	58	770	13.3	46t 10
49t) Kirk, Jac.	57		13.8	57 3
49t) Samuel, Was.	57	565	9.9	37 4

NFL / RECEIVING YARDAGE LEADERS

NFL	/ RECEIVING YARDAGE LEADERS					
Rank	Player, Team	Yards				
1)	T. Hill, Mia.	1641	106	15.5	78t	12
2)	Lamb, Dal.	1424	109	13.1	49t	9
3)	A. Brown, Phi.	1394	101	13.8	59t	7
4)	*Nacua, LA-R				70t	5
4) 5)	St. Brown, Det.	1281	106	12.1	46	8
6)	Cooper, Cle.	1250	72	17.4	75t	5
7)	K. Allen, LA-C	1243	108	11.5	42	7
8)	Aiyuk, S.F.	1203	65	18.5	76t	6
9)	Evans, T.B.	1163	73	15.9	75t	13
10)	Chase, Cin.	1156	93	12.4	76t	7
	Moore, Chi.			13.7		7
	Diggs, Buf.			11.1		8
	Pittman, Ind.	1062		10.7		4
	Olave, N.O.			12.9		
	D. Smith, Phi.	1036	78	13.3		7
	N. Collins, Hou.			16.0		
	Waddle, Mia.				60t	
	Pickens, Pit.	1009			86t	
	Metcalf, Sea.	998		16.6		8
	Kittle, S.F. (TE)	991		16.0		6
	Adams, L.V.	972		11.4		5
22)	Kelce, K.C. (TE)	968		10.8		5
	Thielen, Car.	964		10.1	32	4
	Hockenson, Min. (TE)	960	95	10.1	29	
	G. Wilson, NY-J	958			68t	
	Hopkins, Ten.				61t	
	Godwin, T.B.	892			42	
	McLaurin, Was.	885		12.8		
	Ridley, Jac.	871		13.2		
	Samuel, S.F.	834		15.7		6
	*Addison, Min.	826		13.1		9
	Engram, Jac. (TE)	824		8.4		3
	Jefferson, Min.	823		16.1		4
	Lockett, Sea.	813		10.7		
	*Rice, K.C.	811		11.0		
					45	
	D. London, Atl. Kirk, Jac.			13.2		
		787		10.5	5 / 48	9
38)	*LaPorta, Det. (TE)					
39)	Sutton, Den.	770		13.3	46t	10
40)	*Flowers, Bal.	752		10.2	52	4
41)	Njoku, Cle. (TE)	748		10.0	41	6
42)	McBride, Ariz (TE)	743		10.3	38	2
43)	Davis, Buf.	725	43		57t	7
44)	Kupp, LA-R	710		12.9	62t	4
45)	*Dell, Hou.	709	47		68t	7
46)	Meyers, L.V.	690	62	11.1	33	7
	Kmet, Chi. (TE)	678	70	9.7	53	6
48)	*Downs, Ind.	670	63	10.6	59t	2
47) 48) 49) 50)			63 61			2 5 8

NFL / THIRD-DOWN RECEIVING LEADERS

NFL /	/ THIRD-DOWN RECEIVING	LEADERS				
Rank	Player, Team	Rec	Yards	Ava L	ong	TD
	Lamb, Dal.	29	448			
		29				
11)	A. Brown, Phi.					
lt)	Godwin, T.B.	29				
	Hockenson, Min. (TE)	29	324	11.2	29	1
1t)	St. Brown, Det.	29	320	11.0	33	4
	Thielen, Car.	29				
	T. Hill, Mia.	28				
	N. Collins, Hou.	27				
8t)	Moore, Chi.	27	434	16.1	58	4
8t)	K. Allen, LA-C	27	321	11.9	28	3
	*Nacua, LA-R	26	368	14.2	36	3
	Njoku, Cle. (TE)	25	229			
	Diggs, Buf.	23	234		30	
	*LaPorta, Det. (TE)	23	231			
	Evans, T.B.	22			43	
15t)	Olave, N.O.	22	334	15.2	45	1
15t)	*Smith-Njigba, Sea.	22	280	12.7	34	1
	Pittman, Ind.	22	222			
	Conklin, NY-J (TE)	21				
	Meyers, L.V.	21				
19t)	Engram, Jac. (TE)	21	145	6.9	14	
22t)	Chase, Cin.	20	252	12.6	76t	. 2
22t)	Lockett, Sea.	20	202	10.1	23	2
	*Spears, Ten. (RB)	20		9.8		
	Warren, Pit. (RB)	20		8.3		
	*Addison, Min.	19		19.7		
	*Downs, Ind.	19		16.2	59t	
28t)	Waddle, Mia.	18	325	18.1	50	1
28t)	D. Smith, Phi.	18	238	13.2	63t	. 1
28t)	Boyd, Cin.	18	189	10.5	44	0
	G. Wilson, NY-J	18		10.3		
		17				
	Cooper, Cle.				49	
	D. London, Atl.	17				
	Pitts, Atl. (TE)	17		12.8	27	
32t)	Kupp, LA-R	17	214	12.6	34	3
32t)	*Reed, G.B.	17	214	12.6	35t	2
	Brown, Ariz	17				
	Schultz, Hou. (TE)	17	208	12.2	26	2
-						
	*Rice, K.C.	17	202	11.9	39t	
	McBride, Ariz (TE)	17	181	10.6	27	
32t)	*Robinson, Atl. (RB)	17	147	8.6	33	1
42t)	Sutton, Den.	16	238	14.9	33	3
	Adams, L.V.	16	209		33	
	*Flowers, Bal.	16	186	11.6	29	1
				11.1		
	Ridley, Jac.	16	177		32	3
	R. White, T.B. (RB)	16	125	7.8	31t	
42t)	Kamara, N.O. (RB)	16	115	7.2	17	0
42t)	Kmet, Chi. (TE)	16	115	7.2	13	1
42t)	Okonkwo, Ten. (TE)	16	107	6.7	15	0
	Kirk, Jac.	15	257	17.1	57	1
	Aiyuk, S.F.	15	228	15.2	25	1
	Ferguson, Dal. (TE)	15	225	15.0	40	1
	Kelce, K.C. (TE)	15	191	12.7	28	3
50t)	Doubs, G.B.	15	170	11.3	36	4
	Woods, Hou.	15	136	9.1	19	
	McKinnon, K.C. (RB)	15	120	8.0	17t	
	Bre. Hall, NY-J (RB)	15	58	3.9	10	1
500)	DIC. HAII, NI-U (NB)	13	20	5.5	Τ0	

NFL / LEADING SCORERS, NONKICKERS

NFL	/ LEADING SCORERS, NONKICKE						
Rank	Player, Team	TD	Rush	Rec	Ret	X2	Pts
1t)	McCaffrey, S.F. (RB)	21	14	7	0	0	126
1t)	Mostert, Mia. (RB)	21	18	3	0	0	126
3)	Hurts, Phi. (QB)	15	15	0	0	0	90
4t)	J. Allen, Buf. (QB)	13	13	0	0	0	78
4t)	Evans, T.B. (WR)	13	0	13	0	0	78
6t)	Edwards, Bal. (RB)	12	12	0	0	1	74
6t)	K. Williams, LA-R (RB)	12	9	3	0	1	74
		12		12		0	72
8)	T. Hill, Mia. (WR)		0		0		
9t)	Lamb, Dal. (WR)	11	2	9	0	1	68
9t)	Montgomery, Det. (RB)	11	11	0	0	1	68
11 +)	Henry, Ten. (RB)	11	11	0	0	0	66
		11				0	
	Samuel, S.F. (WR)		5	6	0		66
13)	Etienne, Jac. (RB)	10	9	1	0	2	64
14t)	*Gibbs, Det. (RB)	10	9	1	0	0	60
14t)	Sutton, Den. (WR)	10	0	10	0	0	60
16)	*LaPorta, Det. (TE)	9	0	9	0	2	58
17)	Mixon, Cin. (RB)	9	8	1	0	1	56
18t)	*Achane, Mia. (RB)	9	7	2	0	0	54
18t)	*Addison, Min. (WR)	9	0	9	0	0	54
	R. White, T.B. (RB)	9	6	3	0	0	54
	S. Barkley, NY-G (RB)	8	4	4	0	1	50
21t)	Diggs, Buf. (WR)	8	0	8	0	1	50
21t)	*Reed, G.B. (WR)	8	2	6	0	1	50
	Robinson, Was. (RB)	8	5	3	0	1	50
	Doubs, G.B. (WR)	8	0	8	0	0	48
25t)	Hunt, Cle. (RB)	8	8	0	0	0	48
25t)	Metcalf, Sea. (WR)	8	0	8	0	0	48
	Meyers, L.V. (WR)	8	1	7	0	0	48
	Moore, Chi. (WR)	8	1	7	0	0	48
25t)	Pacheco, K.C. (RB)	8	7	1	0	0	48
25t)	St. Brown, Det. (WR)	8	0	8	0	0	48
	Walker, Sea. (RB)	8	7	1	0	0	48
	N. Collins, Hou. (WR)	7	0	7	0	1	44
	Davis, Buf. (WR)	7	0	7	0	1	44
33t)	J. Ford, Cle. (RB)	7	4	3	0	1	44
	Moss, Ind. (RB)	7	5	2	0	1	44
		7	0	7	0	1	44
	Ridley, Jac. (WR)						
38t)	K. Allen, LA-C (WR)	7	0	7	0	0	42
38t)	A. Brown, Phi. (WR)	7	0	7	0	0	42
38t.)	Chase, Cin. (WR)	7	0	7	0	0	42
	*Dell, Hou. (WR)	7	0	7	0	0	42
	Bre. Hall, NY-J (RB)	7	4	3	0	0	42
38t)	Kamara, N.O. (RB)	6	5	1	0	3	42
38t)	*Rice, K.C. (WR)	7	0	7	0	0	42
	*Robinson, Atl. (RB)	7	4	3	0	0	42
38t)		7	0	7	0	0	42
47)	Dobbs, Ariz-Min. (QB)	6	6	0	0	2	40
48)	Cooks, Dal. (WR)	6	0	6	0	1	38
	Aiyuk, S.F. (WR)	6	0	6	0	0	36
	-						
	Andrews, Bal. (TE)	6	0	6	0	0	36
49t)	Conner, Ariz (RB)	6	5	1	0	0	36
49t)	Cook, Buf. (RB)	6	2	4	0	0	36
	Ekeler, LA-C (RB)	6	5	1	0	0	36
	Henry, N.E. (TE)	6	0	6	0	0	36
	Hopkins, Ten. (WR)	6	0	6	0	0	36
49t)	Jacobs, L.V. (RB)	6	6	0	0	0	36
	Kittle, S.F. (TE)	6	0	6	0	0	36
	Kmet, Chi. (TE)	6	0	6	0	0	
							36
	Njoku, Cle. (TE)	6	0	6	0	0	36
49t)	Swift, Phi. (RB)	6	5	1	0	0	36
	Taylor, Ind. (RB)	6	5	1	0	0	36
/		J	•	_	J	•	20

Rank	Player, Team	PAT			Long	Pts
1)	Aubrey, Dal.			1.000		141
2)	Tucker, Bal.			.861		
3)	Elliott, Phi.			.933		124
4)	Hopkins, Cle.	24/26	33/36	.917	58	123
5)	J. Sanders, Mia.	55/56	22/26	.846	57	
6)	Myers, Sea.	30/30	30/37	.811	55	120
7t)	Gay, Ind.		27/34			114
7t)	Santos, Chi.	27/29	29/31	.935	55	114
9)	Koo, Atl.	23/24	30/33	.909	54	113
10)	*Moody, S.F.	55/55	19/22	.864	57	112
11)	Butker, K.C.		25/27			111
12)	McLaughlin, T.B.	32/32	26/28	.929	57	110
13)	Bass, Buf.	43/44	22/27	.815	54	109
14)	Folk, Ten.	24/26	28/29	.966	53	108
15t)	Dicker, LA-C	35/35	24/25	.960	55	107
15t)	*Grupe, N.O.	32/32	25/32	.781	55	107
15t)	Lutz, Den.	26/28	27/30	.900	52	107
18)			24/29			106
19t)	McManus, Jac.	31/31	24/31	.774	56	103
	Zuerlein, NY-J	13/14	30/31	.968	55	103
21)	*Carlson, G.B.	29/33	24/29	.828		101
22)	Boswell, Pit.	22/23	25/27	.926	57	97
23)	Joseph, Min.	33/35	21/27	.778	54	96
24)	Carlson, L.V.	27/27	22/26	.846	54	93
25)			25/29			92
26)	Prater, Ariz	17/18	24/27	.889	62	89
27)	Fairbairn, Hou.			.957		83
28)	Slye, Was.		17/22			81
29)	Patterson, Det.	35/37	15/17	.882	52	80
30)	*Ryland, N.E.			.652		66
31)	Maher, LA-R	12/13	17/23	.739	54	63
32)	Havrisik, CleLA-R		15/20			62
33)	Gano, NY-G			.647		
34)	Ammendola, Hou.			.667		28
35)		10/10		.833		25
36)		9/10		1.000		
37)	5 1 .	2/2		1.000		5
38)	Seibert, NY-J-N.O.			1.000		
	Gillan, NY-G	0/0		1.000		3
	Ogunbowale, Hou.	0/ 0		1.000	29	3

NFL	/ TOUCHBACKS ON KICKOFFS	
Rank	Player, Team	TB
1)	Aubrey, Dal.	90
2)	Tucker, Bal.	74
3t)	*E. Evans, LA-R	69
3t)	J. Sanders, Mia.	69
5)		67
6)	Elliott, Phi. Lutz, Den. Butker, K C	64
7)	Butker, K.C.	63
8t)	Dicker, LA-C	62
8t)	Gay, Ind.	62
	*Grupe, N.O.	61
	Pinion, Atl.	61
	Santos, Chi.	60
	Slye, Was.	60
	Joseph, Min.	56
	McPherson, Cin.	56
	McManus, Jac.	55
16t)	Prater, Ariz	55
18t)	Camarda, T.B.	51
	Zuerlein, NY-J	51
	Hopkins, Cle.	50
	Fox, Det.	49
	Myers, Sea.	49
	*Moody, S.F.	48
24)	Boswell, Pit. Bass, Buf.	47
		45
	Carlson, L.V.	41
	*Ryland, N.E.	37
	*Carlson, G.B.	36
	Pineiro, Car.	36
	Folk, Ten.	32
	Fairbairn, Hou.	26
32)	Gano, NY-G Ammendola, Hou.	23
33)	Ammendola, Hou.	16
	Bullock, NY-G	13
35)	Bailey, Mia. Wishnowsky, S.F.	8
		4
	Ogunbowale, Hou. Patterson, Det.	3 3
	Havrisik, CleLA-R	3 2
	Morstead, NY-J	2
	Seibert, NY-J-N.O.	2
	Townsend, K.C.	1
	*Zentner, HouTen.	1
/	,	_

NFL / MOST YARDS FROM SCRIMMAGE

		= Total			Rushing			Receiving		
Rank	Player, Team	Yards	Att+Rec	Avq	Yards	_		Yards		Avq
1)	McCaffrey, S.F. (RB)	1932	321		1395		5.4	537	63	8.5
2)	T. Hill, Mia. (WR)	1656		14.9	15	5	3.0	1641	106	15.5
3)	Lamb, Dal. (WR)	1525		12.6	101	12	8.4	1424		
4)	Cook, Buf. (RB)	1471	248	5.9	1038	208	5.0	433		10.8
5)	*Nacua, LA-R (WR)	1397	106	13.2	70	10	7.0	1327		13.8
6)	A. Brown, Phi. (WR)	1394		13.8	0	0				13.8
7)	R. White, T.B. (RB)	1380	298	4.6	873	242	3.6	507	56	9.1
8)	St. Brown, Det. (WR)	1294		11.9	13	3	4.3	1281		
9)	Etienne, Jac. (RB)	1279	286	4.5		235	3.6	430	51	8.4
10)	Bre. Hall, NY-J (RB)	1269	238	5.3		173	4.2	537		8.3
11)	Cooper, Cle. (WR)	1250		17.4	0	0		1250		17.4
	K. Allen, LA-C (WR)	1249		11.4	6	2	3.0	1243		
	K. Williams, LA-R (RB)	1249	238	5.2	1057		5.1	192		6.4
14)	*Robinson, Atl. (RB)	1246	236			188	4.6	373	48	7.8
15)	Mixon, Cin. (RB)	1206	269	4.5		222	3.9	348	47	7.4
16)	Aiyuk, S.F. (WR)	1203		18.5	0	0		1203		18.5
17)	Swift, Phi. (RB)	1197	254	4.7		216	4.6	209	38	5.5
18)	*Gibbs, Det. (RB)	1188	205	5.8		154	5.7	316	51	6.2
19)	Mostert, Mia. (RB)	1187	234		1012		4.8	175	25	7.0
20)	Henry, Ten. (RB)	1186	277			249	3.9	214	28	7.6
21)	Pollard, Dal. (RB)	1181	271	4.4		219	4.0	295	52	5.7
22)	Evans, T.B. (WR)	1163		15.9	0	0		1163		15.9
23)	Moore, Chi. (WR)	1162		13.4	21	4	5.3	1141		13.7
24)	Chase, Cin. (WR)	1150		12.0	-6		-2.0	1156		12.4
25)	Kamara, N.O. (RB)	1111	243			170	3.8	462	73	6.3
26)	Jacobs, L.V. (RB)	1101	270			233	3.5	296	37	8.0
27)	S. Barkley, NY-G (RB)	1087	253			217	4.0	210	36	5.8
28)	Diggs, Buf. (WR)	1070		11.1	0	0		1070		11.1
29)	Pittman, Ind. (WR)	1062		10.7	0	0		1070		10.7
30)	Olave, N.O. (WR)	1041		12.9	0	0		1041		12.9
31)	D. Smith, Phi. (WR)	1036		13.3	0	0		1036		13.3
32)	Montgomery, Det. (RB)	1030	211	4.9		195	4.7	117		7.3
33)	Waddle, Mia. (WR)	1027		13.7	12	3	4.0	1014		14.1
34)	Pickens, Pit. (WR)	1020		17.7	15	2	7.5	1014		18.0
35)	N. Collins, Hou. (WR)	1024		16.0	0	0		1009		16.0
36)		1014	224	4.5		187	4.3	209		5.6
37)	Pacheco, K.C. (RB) Samuel, S.F. (WR)	1014		11.8	179	33	5.4	834		15.7
	Walker, Sea. (RB)	1013		4.6		192				9.4
39) 40)	Warren, Pit. (RB)	1006	179	5.6		127	5.3	330	52	6.3
40)	Metcalf, Sea. (WR)	998		16.6	0	0		998		16.6
41)	Kittle, S.F. (TE)	993		15.8	2	1	2.0	991		16.0
42)	Robinson, Was. (RB)	990	189	5.2		160	4.2	326		11.2
43)	J. Ford, Cle. (RB)	979	229	4.3		189	3.9	236	40	5.9
44t)		972		11.4	0	0		972		11.4
44t)	Hubbard, Car. (RB)	972	237	4.1		204	3.8	198	33	6.0
46)	Thielen, Car. (WR)	970		10.1	6	1	6.0	964		10.1
47)	Kelce, K.C. (TE)	968		10.8	0	156		968		10.8
48)	Ekeler, LA-C (RB)	965	199	4.8		156	3.7	394	43	9.2
49)	Hockenson, Min. (TE)	960		10.1	0	0		960		10.1
50)	G. Wilson, NY-J (WR)	959	91	10.5	1	3	0.3	958	88	10.9

NFL / LEADERS IN FIRST DOWNS

NFL /	LEADERS IN FIRST DOWNS			
Rank	Player, Team	Rush	Rec	Tot
1)	McCaffrey, S.F. (RB)	78	28	106
	T. Hill, Mia. (WR)	2	75	77
	Lamb, Dal. (WR)	6	66	72
4)	Etienne Jac (RB)	46	21	67
5t)	A. Brown, Phi. (WR)	0	66	66
5t)	Cook, Buf. (RB)	50	16	66
	*Nacua, LA-R (WR)			66
	St. Brown, Det. (WR)			66
	Hurts, Phi. (QB)		0	
	Mostert, Mia. (RB)			65
	*Robinson, Atl. (RB)	44	21	65
9+)	K. Williams, LA-R (RB)	56	9	
13)	R. White, T.B. (RB)	42	22	64
	Henry, Ten. (RB)	55	7	62
	Kamara, N.O. (RB)			62
	Mixon, Cin. (RB)	51		62
	Chase, Cin. (WR)			60
	Montgomery, Det. (RB)		7	
				60
	Pacheco, K.C. (RB) Hubbard, Car. (RB)			
	Pollard, Dal. (RB)	70	8 11	59
		1		
	<pre>K. Allen, LA-C (WR) *Gibbs, Det. (RB)</pre>	37	20	5/
	S. Barkley, NY-G (RB)	3 / // 1	∠U 1 E	57 56
	Swift, Phi. (RB)			55
	Aiyuk, S.F. (WR)			54
	Diggs, Buf. (WR)			54
	Bre. Hall, NY-J (RB)		∠6 53	54
	Moore, Chi. (WR)	1		54
	Thielen, Car. (WR)	0		54
31)	Robinson, Was. (RB) Olave, N.O. (WR)	41	12	53
		0		52
	Evans, T.B. (WR)	0		51
	Moss, Ind. (RB)	41		51
	Cooper, Cle. (WR)			50
	Godwin, T.B. (WR)			50
	Edwards, Bal. (RB)			49
	Ekeler, LA-C (RB)	29		49
	Jacobs, L.V. (RB)	34		49
-	Kelce, K.C. (TE)	0	49	49
	Pittman, Ind. (WR)	0	49	
	Hockenson, Min. (TE)	0	48	48
	Waddle, Mia. (WR)	1	47	
-	Warren, Pit. (RB)	31	17	
	Adams, L.V. (WR)	0	47	
	Conner, Ariz (RB)	39	8	47
	Jackson, Bal. (QB)	47		47
	Metcalf, Sea. (WR)	0	47	47
	D. Smith, Phi. (WR)	0	46	46
49t)	Walker, Sea. (RB)	38	8	46

NFL / LEADING PUNTERS

MEL	/ LEADING TONIERS									0	D - +	Т	NT ~ L
Pank	Player, Team	No	Yards	T.α	Δνα	TВ	Blk	Dwn	ΛR		Ret		Net Ava
1)	Stonehouse, Ten.	53		_	53.1		1	6 6	8				43.9
2)	Anger, Dal.	40			52.0	2	0	3	2				45.7
3)	A. Cole, L.V.	66			50.9	6	0	2					45.3
4)	Gillikin, Ariz	48	2428		50.6	2	0	7	2		303		43.4
5)	Camarda, T.B.	66			50.3	7	0	7	9				42.4
6)	Dickson, Sea.	58	2886		49.8	6	0	8	3				44.2
7)	Bojorquez, Cle.	80	3959	73	49.5	9	0	5	12	40	393	27	42.3
8)	Morstead, NY-J	87	4296	62	49.4	7	0	6	5	45	505	30	42.0
9)	Mann, Phi.	38	1872	63	49.3	1	0	8	2	22	179	14	44.0
10)	*E. Evans, LA-R	56	2718	72	48.5	6	1	5	7	26	370	17	39.1
11)	Wishnowsky, S.F.	47	2260	67	48.1	2	0	11	3	19	192	23	43.1
12)	Wright, Min.	51	2444	63	47.9	6	0	2	6	22	171	14	42.2
13)	Sanchez, Ind.	61	2916	69	47.8	0	1	10	7	34	315	21	42.0
14t)	Cooke, Jac.	57	2710	65	47.5	4	0	4	8	20	134	28	43.8
14t)	Stout, Bal.	57	2710	67	47.5	4	1	3	7	27	341	27	39.5
16)	Johnston, Hou.	57	2692	74	47.2	3	0	8	2	21	136	25	43.8
17)	Hekker, Car.	70	3295	69	47.1	4	0	12	3	29	193	23	43.2
18)	*Baringer, N.E.	85	4000	79	47.1	7	0	7	14	36	373	35	41.0
19)	Townsend, K.C.	52	2445	68	47.0	3	0	10	4	19	206	17	41.9
20)	Pinion, Atl.	67	3141	62	46.9	2	0	5	11	27	316	26	41.6
21)	Scott, LA-C	66	3073	83	46.6	4	0	7	4	24	183	26	42.6
22)	Gillan, NY-G	85	3922	74	46.1	4	0	8	6	38	262	31	42.1
23)	Whelan, G.B.	55	2535	68	46.1	5	0	5	2	21	266	18	39.4
24)	Gill, Chi.	60	2756	76	45.9	6	0	10	5	28	354	16	38.0
25)	Way, Was.	69	3155	66	45.7	2	1	10	1	31	250	29	40.9
26)	Martin, Buf.	44	2004	70	45.5	3	0	4	5	18	235	17	38.8
27)	Fox, Det.	48	2183	62	45.5	2	0	6	3	20	155	22	41.4
28)	Dixon, Den.	69	3138	68	45.5	4	0	6	4	29	179	23	41.7
29)	Bailey, Mia.	45	2027	66	45.0	2	0	7	5	15			41.8
30)	*Robbins, Cin.	66	2905	62	44.0	5	0	6	7	26			40.1
31)	Harvin, Pit.	71	3123	63	44.0	5	0	10	9	25	242	27	39.2
32)	*Hedley, N.O.	65	2773	62	42.7	4	0	8	6	25	130	27	39.4

NFL / LEADING PUNTERS, NET AVERAGE

NFL .	$^{\prime}$ LEADING PUNTERS, N	\mathbf{ET}	AVER	AGE										
											Opp	Ret	In	Net
Rank	Player, Team		No	Yards	_	_	TB	Blk	Dwn					Avg
1)	Anger, Dal.		40			52.0	2	0	3	2				45.7
2)	A. Cole, L.V.		66	3362	83	50.9	6	0	2	12	28	250	29	45.3
3)	Dickson, Sea.		58	2886	73	49.8	6	0	8	3	30	204	23	44.2
4)	Mann, Phi.		38	1872	63	49.3	1	0	8	2	22	179	14	44.0
5)	Stonehouse, Ten.		53	2812	74	53.1	10	1	6	8				43.9
6t)	Cooke, Jac.		57	2710	65	47.5	4	0	4	8	20	134	28	43.8
6t)	Johnston, Hou.		57	2692	74	47.2	3	0	8	2	21	136	25	43.8
8)	Gillikin, Ariz		48	2428	77	50.6	2	0	7	2		303		43.4
9)	Hekker, Car.		70	3295	69	47.1	4	0	12	3				43.2
10)	Wishnowsky, S.F.		47	2260	67	48.1	2	0	11	3	19	192	23	43.1
11)	Scott, LA-C		66	3073	83	46.6	4	0	7	4	24	183	26	42.6
12)	Camarda, T.B.		66	3317	74	50.3	7	0	7	9	33	377	25	42.4
13)	Bojorquez, Cle.		80	3959	73	49.5	9	0	5	12	40	393	27	42.3
14)	Wright, Min.		51	2444	63	47.9	6	0	2	6	22	171	14	42.2
15)	Gillan, NY-G		85	3922		46.1	4	0	8	6	38	262	31	42.1
16)	Morstead, NY-J		87	4296	62	49.4	7	0	6	5	45	505	30	42.0
17)	Sanchez, Ind.		61	2916	69	47.8	0	1	10	7	34	315	21	42.0
18)	Townsend, K.C.		52	2445	68	47.0	3	0	10	4	19	206	17	41.9
19)	Bailey, Mia.		45	2027	66	45.0	2	0	7	5	15	105	18	41.8
20)	Dixon, Den.		69	3138	68	45.5	4	0	6	4	29	179	23	41.7
21)	Pinion, Atl.		67	_		46.9	2	0	5	11	27	316	26	41.6
22)	Fox, Det.		48	2183	62	45.5	2	0	6	3				41.4
23)	*Baringer, N.E.		85	4000	79	47.1	7	0	7	14	36	373	35	41.0
24)	Way, Was.		69	3155	66	45.7	2	1	10	1	31	250	29	40.9
25)	*Robbins, Cin.		66	2905	62	44.0	5	0	6	7	26	160	18	40.1
26)	Stout, Bal.		57	2710	67	47.5	4	1	3	7	27			39.5
27)	Whelan, G.B.		55	2535	68	46.1	5	0	5	2	21	266	18	39.4
28)	*Hedley, N.O.		65	2773	62	42.7	4	0	8	6	25	130	27	39.4
29)	Harvin, Pit.		71	3123	63	44.0	5	0	10	9	25	242	27	39.2
30)	*E. Evans, LA-R		56	2718	72	48.5	6	1	5	7	26	370	17	39.1
31)	Martin, Buf.		44	2004	70	45.5	3	0	4	5	18	235	17	38.8
32)	Gill, Chi.		60	2756	76	45.9	6	0	10	5	28	354	16	38.0

NFL / PUNT RETURN LEADERS

Rank	Player, Team	Ret	FC	Yards	Avg	Long	TD
1)	*D. Davis, LA-C	23	24	373	16.2	87t	1
2)	Covey, Phi.	28	15	409	14.6	54	0
3)	Shaheed, N.O.	21	22	294	14.0	76t	1
4)	Duvernay, Bal.	23	20	290	12.6	70	0
5)	*C. Jones, Cin.	19	9	220	11.6	81t	1
6)	Dallas, Sea.	24	15	250	10.4	32	0
7)	Carter, L.V.	22	16	225	10.2	32	0
8)	Berrios, Mia.	23	23	235	10.2	19	0
9)	*Gipson, NY-J	25	29	241	9.6	65t	1
10)	Raymond, Det.	22	22	207	9.4	24	0
11)	Dortch, Ariz	24	7	224	9.3	49	0
12)	Thompkins, T.B.	23	14	213	9.3	51	0
13)	Proche, Cle.	21	20	191	9.1	21	0
14)	Harty, Buf.	23	21	209	9.1	24	0
15)	McKenzie, Ind.	23	16	204	8.9	32	0
16)	McCloud, S.F.	22	9	186	8.5	19	0
17)	Smith-Marsette, Car.	32	20	262	8.2	79t	1
18)	Crowder, Was.	34	13	276	8.1	61	0
19)	T. Taylor, Chi.	21	20	169	8.0	31	0
20)	Powell, Min.	34	14	272	8.0	25	0
21)	*Garror, Ten.	21	5	159	7.6	15	0
22)	Trammell, LA-R	23	15	157	6.8	29	0
23)	Austin, Pit.	23	11	151	6.6	21	0

NFL / KICKOFF RETURN LEADERS
Rank Player, Team
1) Nixon, G.B. Ret Yards Avg Long TD 28 738 26.4 51 0

NFL / LEADERS IN INTERCEPTIONS

	DEED IN INTERCEPTIONS					
Rank	Player, Team	Int	Yards	Avg	Long	TD
	Bland, Dal.	8			63t	
	Stone, Bal.	6	97	16.2	36	
2t)	Bates, Atl.	6	95	15.8	92t	1
4)	Stingley, Hou.	5	17	3.4	14	0
5t)	Ward, S.F.	4	88	22.0	66t	1
5t)	Dari. Williams, Jac.	4	72	18.0	61t	1
5t)	J. Johnson, Chi.	4	65	16.3	39t	1
5t)	Taylor-Britt, Cin.	4	65	16.3	30	1
5t)	Warner, S.F.	4	63	15.8	32	0
5t)	Edmunds, Chi.	4	61	15.3	45t	1
5t)	Thompson, Ariz	4	49	12.3	35	0
5t)	Blackmon, Ind.	4	39	9.8	25	0
5t)	K. Joseph, Det.	4	37	9.3	22	0
5t)	St. Nelson, Hou.	4	33	8.3	33	0
5t)	Adebo, N.O.	4	32	8.0	27	0
5t)	Emerson, Cle.	4	25	6.3	14	0
5t)	Hamilton, Bal.	4	25	6.3	18t	1
5t)	Love, Sea.	4	7	1.8	7	0
5t)	Whitehead, NY-J	4	6	1.5	6	0
20t)	Moore, Ind.	3	115	38.3	66t	2
20t)	*Branch, Det.	3	63	21.0	50t	1
20t)	Murphy, Min.	3	59	19.7	37	0
20t)	Spillane, L.V.	3	53	17.7	25	0
20t)	Ramsey, Mia.	3	52	17.3	49	0
20t)	Hufanga, S.F.	3	48	16.0	28	0
20t)	Mathieu, N.O.	3	48	16.0	27t	1
20t)	Jacobs, Det.	3	45	15.0	20	0
20t)	Cisco, Jac.	3	39	13.0	21	0
20t)	Simmons, Den.	3	39	13.0	33	0
20t)	Winfield, T.B.	3	28	9.3	28	0
20t)	Witherspoon, LA-R	3	17	5.7	17	0
20t)	L. Wilson, Cin.	3	16	5.3	16	0
20t)	Douglas, G.BBuf.	3	6	2.0	8	0
	Bernard, Buf.	3	2	0.7	2	0

NFL / LEADERS IN SACKS

NFL /	/ LEADERS IN SACKS	
Rank	Player, Team	Sacks
1)	T. Watt, Pit. (LB)	17.0
	Hendrickson, Cin. (DE)	16.0
	Hunter, Min. (LB)	15.5
4)	Mack LA-C (LB)	15.0
5+)	Mack, LA-C (LB) Allen, Jac. (LB) Crosby, L.V. (DE)	13.5
5t)	Crosby L V (DE)	13.5
7+)	Garrett, Cle. (DE)	13.0
	Parsons, Dal. (LB)	13.0
	Greenard, Hou. (DE)	12.5
	Sweat, WasChi. (DE)	12.5
	Madubuike, Bal. (DT)	12.0
		11.5
124)	Autry, Ten. (DT)	11.5
14+\	Thibodeaux, NY-G (LB) Chubb, Mia. (LB)	11.0
140)	Reddick, Phi. (LB)	
		11.0
	Bosa, S.F. (DE)	10.5
	Floyd, Buf. (DE)	10.5
	Ebukam, Ind. (DE)	9.5
	Landry, Ten. (LB)	9.5
	Gary, G.B. (LB)	9.0
	Karlaftis, K.C. (DE)	9.0
	Mafe, Sea. (LB)	9.0
23t)	Barmore, N.E. (DT)	8.5
	Clowney, Bal. (LB)	8.5
	Granderson, N.O. (DE)	8.5
	Ch. Jones, K.C. (DE)	8.5
	Oliver, Buf. (DT)	8.5
	Paye, Ind. (DE)	8.5
	Sieler, Mia. (DE)	8.5
30t)	Huff, NY-J (DE)	8.0
30t)	Odeyingbo, Ind. (DE)	8.0
	Wilkins, Mia. (DT)	8.0
	Wonnum, Min. (LB)	8.0
	Cooper, Den. (LB)	7.5
	Young, WasS.F. (DE)	7.5
36t)	Bonitto, Den. (LB)	7.0
36t)	Hargrave, S.F. (NT)	7.0
36t)	Highsmith, Pit. (LB)	7.0
36t)	Koonce, L.V. (DE)	7.0
36t)	Ja. Reed, Sea. (DE)	7.0
36t)	Smith, G.B. (LB)	7.0
36t)	Van Noy, Bal. (LB)	7.0
36t)	Walker, Jac. (LB)	7.0
44t)	Bosa, LA-C (LB)	6.5
44t)	Clark, G.B. (NT)	6.5
44t)	Danna, K.C. (DE)	6.5
44t)	D. Davis, N.O. (LB)	6.5
	*Diaby, T.B. (LB)	6.5
	Epenesa, Buf. (DE)	6.5
	Hutchinson, Det. (DE)	6.5
44t)	J. Johnson, NY-J (LB)	6.5
	Phillips, Mia. (LB)	6.5
	Sweat, Phi. (DE)	6.5
	*Turner, LA-R (DT)	6.5
/	- , (/	•

NFL	/ FUMBLE RECOVERIES			
Rank	Player, Team	TotRec	OffRec	DefRec
1)	Tagovailoa, Mia.	9	9	0
2)	Dobbs, Ariz-Min.	7	7	0
3t)	Hurts, Phi.	4	4	0
3t)	Jackson, Bal.	4	4	0
3t)	Mahomes, K.C.	4	4	0
3t)	Purdy, S.F.	4	4	0
3t)	Winfield, T.B.	4	0	4
3t)	*Young, Car.	4	4	0
9t)	Bernard, Buf.	3	0	3
9t)	Blackson, Jac.	3	0	3
9t)	Davis, NY-J	3	0	3
9t)	Douglas, G.BBuf.	3	0	3
9t)	Gay, K.C.	3	0	3
9t)	Bre. Hall, NY-J	3	3	0
9t)	Herbert, LA-C	3	3	0
9t)	Lawrence, Jac.	3	3	0
9t)	Love, G.B.	3	3	0
9t)	Mayfield, T.B.	3	3	0
9t)	McCloud, NY-G	3	3	0
9t)	McFadden, NY-G	3	0	3
9t)	Oluokun, Jac.	3	1	2
9t)	Ridder, Atl.	3	3	0
9t)	T. Watt, Pit.	3	0	3
9t)	R. White, T.B.	3	3	0

NFL / OFFENSIVE FUMBLE RECOVERIES

Rank	Player, Team	Ret	Yards	Avg	Long	TD
1)	Tagovailoa, Mia.	9	0	0.0	0	0
2)	Dobbs, Ariz-Min.	7	2	0.3	5	0
3t)	Hurts, Phi.	4	0	0.0	0	0
3t)	Jackson, Bal.	4	0	0.0	0	0
3t)	Mahomes, K.C.	4	0	0.0	0	0
3t)	Purdy, S.F.	4	0	0.0	0	0
3t)	*Young, Car.	4	0	0.0	0	0
8t)	R. White, T.B.	3	3	1.0	3	0
8t)	McCloud, NY-G	3	1	0.3	1	0
8t)	Bre. Hall, NY-J	3	0	0.0	0	0
8t)	Herbert, LA-C	3	0	0.0	0	0
8t)	Lawrence, Jac.	3	0	0.0	0	0
8t)	Love, G.B.	3	0	0.0	0	0
8t)	Mayfield, T.B.	3	0	0.0	0	0
8t)	Ridder, Atl.	3	0	0.0	0	0

NFL / DEFENSIVE FUMBLE RECOVERIES

NFL	/ DEFENSIVE FUMBLE RECOVER:	IES				
Rank	Player, Team	Ret	Yards	Avg	Long	TD
1)	Winfield, T.B.	4	0	0.0	0	0
2t)	T. Watt, Pit.	3	34	11.3	18	1
2t)	Douglas, G.BBuf.	3	2	0.7	2	0
2t)	Gay, K.C.	3	1	0.3	1	0
2t)	Blackson, Jac.	3		0.0	0	0
2t)	Davis, NY-J	3	0	0.0	0	0
2t)		3		0.0	0	0
2t)		3	-1	-0.3	0	0
9t)		2	59	29.5	59t	1
9t)		2		26.0	48	0
9t)		2		21.0		1
9t)	Cooper, Den.	2		17.5	35t	1
9t)	Carter, Atl.	2		9.5	19	
9t)	Lloyd, Jac.	2		6.5	13	0
9t)	Jewell, Den.	2		5.0	10	0
9t)		2		2.5	5	0
9t)		2	3	1.5	3	0
9t)		2	3	1.5	3	0
9t)		2	3	1.5	3	0
9t)	Werner, N.O.	2	3	1.5	2	0
9t)	Blackmon, Ind.	2	2	1.0	2	0
9t)	Kazee, Pit.	2	1		1	
9t)	Woolen, Sea.	2	1		1	
9t)		2	0	0.0	0	0
9t)		2	0		0	0
9t)		2	0		0	0
9t)		2	0		0	0
9t)		2	0	0.0	0	0
9t)	Gary, G.B.	2	0	0.0	0	0
9t)	Hall, T.B.	2	0	0.0	0	0
9t)	Hutchinson, Det.	2	0	0.0	0	0
9t)	James, LA-C	2	0	0.0	0	0
9t)	McKinney, NY-G	2	0	0.0	0	0
9t)	Morrow, Phi.	2	0	0.0	0	0
9t)	-	2	0	0.0	0	0
9t)		2	0	0.0	0	0
9t)	Oluokun, Jac.	2	0	0.0	0	0
9t)	Paye, Ind.	2	0	0.0	0	0
9t)	Payne, Was.	2	0	0.0	0	0
9t)	Pierce, Bal.	2	0	0.0	0	0
9t)	Singleton, Den.	2	0	0.0	0	0
9t)	A. Walker, Cle.	2	0	0.0	0	0
9t)	N. Williams, LA-C	2	0	0.0	0	0
9t)	Wilson, Dal.	2	0	0.0	0	0
9t)	Witherspoon, LA-R	2	0	0.0	0	0
, ,			O	0.0	O	J

Team/Offense Rank (Within League)

BAL	BUF	CIN	CLE	DEN	HOU	IND	JAX	KC	LV	LAC	MIA	NE	NYJ	PIT	TEN		ARI	ATL	CAR	CHI	DAL	DET	GB	LAR	MIN	NO	NYG	PHI	SF	SEA	TB	WAS
5	4	21	13	25	11	15	12	9	29	18	1	28	32	26	27	TYds/G	24	16	30	20	6	3	17	7	10	14	31	8	2	22	23	19
4	5	14	29	22	12	18	15	9	27	16	2	28	30	25	26	TYds/P	24	17	32	23	7	3	11	6	8	19	31	10	1	13	20	21
1	7	32	11	14	23	13	26	20	31	24	5	25	28	16	17	RYds/G	9	8	19	2	12	3	18	10	27	21t	15	6	4	29	30	21t
2	8	25	26	12	28	18	31	14	29	27	1	24	13	17	20	RshAvg	3	16	22	6	15	5	10	9	23	30	19	11	4	21	32	7
21	9	11	20	25	7	19	8	4	23	13	1	24	31	27	26	PsYd/G	29	22	30	28	6	5	18	10	3	12	32	14	2	15	17	16
5	3	18	27	21	10	20	14	12	24	19	2	28	32	23	22	PasAvg	29	17	31	25	6	4	15	7	8	16	30	9	1	13	11	26
4	28	20	31	7	3	9	14	25	32	1	15	29	23	11	18	%HdInt	16	21	6	30	2	8	13	10	26	12	17	22	24	19	5	27
24	1	20	17	27	25	19	10	2	18	15	5	21	30	12	31	Sac/PP	23	22	29	26	11	4	6	3	14	7	32	8	9	16	13	28
8	3	17t	15	26t	14	17t	11	7	29	22	6	30	31	28	26t	1D/Gm	24	12t	23	17t	2	4t	20	9	10	16	32	1	4t	21	25	12t
10	1	19	29	20	18	24	23	5	27	15	9	30	32	25	28	3D Eff	17	13	21	11	3	7	6	12	14	16	31	2	4	26	8	22
15t	6t	21t	10	3t	30	15t	19	24t	9	24t	28	29	6t	27	8	4D Eff	32	21t	23	20	11t	18	14	3t	3t	24t	15t	1	11t	31	2	13
3	18	6	19	1	17	13	8	16	7	2	10	31	11	29	25	PR Avg	15	27	20	22	32	12	26	28	23	5	30	4	24	9	14	21
28	25	14	9	6	2	8	11	19	12	27	7	16	15	13	24	KR Avg	23	31	1	17	21	18	4	32	10	22	30	29	20	3	26	5
19	25	31	7	27	21	16	12	17	2	20	29	15	8	30	4	GPntAv	6	18	14	24	1	26	23	11	13	32	22	9	10	5	3	28
26	31	25	13	19	9	16	4	17	2	11	18	23	15	29	8	NPntAv	10	20	5	32	1	21	27	30	22	28	14	7	6	3	12	24
4	6	20	10	16	15	9	13t	11t	25	18	1	32	30	28	27	Pts/Gm	26	24	29	21t	2	5	11t	8	21t	13t	31	7	3	19	17	23
18	23	21t	10	12	15	25	28	8t	19t	4	19t	32	2	8t	3	FG%	13t	11	17	5	1	13t	21t	30	27	26	31	6	16	24	7	29

Opponent/Defense Rank (Within League)

BAL	BUF	CIN	CLE	DEN	HOU	IND	JAX	KC	LV	LAC	MIA	NE	NYJ	PIT	TEN		ARI	ATL	CAR	CHI	DAL	DET	GB	LAR	MIN	NO	NYG	PHI	SF	SEA	тв	WAS
6	10	31	1	30	19	22	25	2	16	29	4	8	3	21	17	TYds/G	27	9	5	12	7	15	23	18	13	14	28	20	11	26	24	32
2	12	32	1	31	18	17	25	6	13	28	5	4	3	23	15	TYds/P	29	7	9	16	10	22	24	19	8	14	27	21	11	20	26	30
12	16	26	10	31	6	28	11	18	22	17	5	2	24	20	14	RYds/G	32	15	21	1	19	4	30	13	9	25	29	8	3	27	7	23
22	27	29	12	32	2	17	10	28	21	15	6	1	11	20	7	RshAvg	30	9	13	3	18	4	26	14	5	24	31	16	19	25	8	23
6	9	28	1	24	26	14	29	3	11	30	10	15	2	21	18	PsYd/G	12	8	4	25	5	23	13	22	17	7	20	27	16	19	32	31
1	6	32	2	25	30	18	26	3	11	29	7	14	4	20	21	PasAvg	28	9	13	19	10	24	22	17	12	8	23	16	5	15	27	31
10	13	7	1	20	12	5	16	25	17	28	15	24	6	4	32	%HdInt	19	27	23	3	8	14	30	26	22	9	11	31	2	21	18	29
6	3	16	4	20	19	5	29	2	14	11	1	26	9	12	8	Sac/PP	22	21	30	31	7	25	18	28	17	27	32	24	13	10	15	23
4	11t	30	1	25t	21	22	15t	2	19	29	5t	8t	7	11t	18	1D/Gm	32	5t	11t	3	10	20	28	17	11t	8t	27	25t	15t	31	24	23
5	16	28	1	2	19	9	10	6	25	15	7	8	17	22	14	3D Eff	32	3	12	29	20	13	27	18	24	4	11	30	21	31	26	23
3	18	1t	1t	14	25t	29	19	10t	17	24	12	22	25t	4	30t	4D Eff	6t	9	30t	10t	13	23	16	21	32	5	27	20	15	6t	8	28
28	31	3	18	4	2	16	6	23	15	10	9	22	25	17	24	PR Avg	19	27	5	29	20	11	30	32	14	1	8	13	21	7	26	12
16	6	2	9	10	15	26	25	28	14	5	31	8	1	27	18	KR Avg	12	17	21	24	22	7	13	29	20	4	23	32	19	11	3	30
16	29	8	19	30	12	6	11	4	14	28	32	15	1	3	10	${\tt GPntAv}$	25	26	17	13	9	27	5	7	22	2	24	18	31	21	20	23
6	27	3	21	4	16	7	17	10	18	15	31	23	8	5	11	${\tt NPntAv}$	12	32	19	22	29	28	20	14	9	2	30	1	26	24	25	13
1	4	21t	12	29	17t	28	20	2	8	26	13	16	14	7	15	Pts/Gm	31	6	30	21t	5	24	17t	19	10	9	27	25	3	23	11	32
27	30	24	1	19	13	21	5	6	9	25t	17t	7t	20	15	32	FG%	10	31	29	3	12	14	4	11	23	16	2	25t	22	17t	7t	28



TENNESSEETITANS ELLI DE CLE PS

AMY ADAMS STRUNK

THE DEAL BEHIND THE DOME: AMY ADAMS STRUNK AND HER STADIUM-WINNING DRIVE

BY JULIA MASTERS NASHVILLE BUSINESS JOURNAL AUGUST 24, 2023

According to those who know her, Amy Adams Strunk takes a smallbusiness leader's approach to her role as controlling owner of the Tennessee Titans. She asks questions, identifies strong leaders and loves hanging out with fans enjoying a hot dog at a tailgate.

Since becoming controlling owner in 2015, her leadership style has seen six winning seasons, an AFC Championship appearance and contributed to Nashville playing host to the 2019 NFL Draft. In what may be the biggest accomplishment of her tenure, state and city leaders, after protracted debate, this year approved a \$2.1 billion domed stadium for the team, which is expected to be completed in 2027.

Set to anchor Nashville's reimagined East Bank, the stadium is poised to become one of Music City's most transformative projects — prospects that are as concerning to some residents as they are exciting to others.

Adams Strunk made few public remarks throughout the approval process, allowing Titans president and CEO Burke Nihill to be the primary face of the project. Now, she shares her behind the scenes view of the deal in an email interview with the Business Journal. The following has been edited for length and clarity.

When the deal got approved, what was that feeling like, and where were you? Who was the first person you called? I was with my family, and Burke was keeping me updated throughout the evening. My first feeling when the stadium was approved was overwhelming gratitude. We moved here in the

mid-1990s, and we're so humbled by the support this city and state has showed our team since day one. It's such a great feeling to know the Titans will be a part of this incredible community for another generation.

What excites you the most about bringing this deal to Nashville and Titans fans? What does it mean to the city? I'm thrilled that Titans fans will have a new home with the great fan experience they deserve. I'm also excited to see the biggest events world pass through in the Nashville's new stadium. But it has always been hard for me to think about this project without being most excited about what it means for Nashville as a whole. We've been a part of the conversations about the future of the East Bank for the past several years. While it won't be without its challenges, I've always supported the city's vision to transform the stadium property into something truly special for the city. Having seen the planning work, I truly believe the East Bank will be a celebrated area of Nashville for generations to come. To think the city's beautiful stadium building will be a part of that neighborhood ... it's all so exciting.

How will you evaluate the success of the new stadium? How should the public evaluate its success? There will be things we will track that I'm excited to see, like the success of our events and how many new jobs and opportunities the stadium will bring. But I'm also the kind of person who likes to go directly to the fans and hear what they think. I like visiting with them before our events and listening to their real, direct feedback. We've engaged a lot with fans during this process and are continuing to do that now, and their feedback has been really helpful in shaping our vision for the new stadium.

What do you hope the East Bank looks like in five years? The future of the East Bank makes me so excited for Nashville. I love that we'll have large, beautiful parks, especially on the riverfront. I love the idea that the former stadium site

will be used for transportation. From everything I've seen, I think the East Bank will be a place where everyone in Nashville will want to spend time. We've said before that we want the area around the stadium to feel like a neighborhood with a stadium in it, and not a stadium with a neighborhood built around it, and we look forward to being partners in that vision.

Initial renderings for a proposed Tennessee Titans stadium show outdoor terraces.

What was the most important thing to you during this process? The most important thing to me during the process was finding a long-term answer, and not dedicate resources to a short-term one that we'd just have to address again in a few years.

Was there something you did compromise on? All of the groups involved — the mayor's office, the state of Tennessee and so many others — were such great partners through this whole process. Negotiating a 30-year agreement takes a lot of time, and there was compromise during negotiation from everyone. I'm so glad we landed on a solution that resulted in a winfor all involved.

How do you see your job differently now? Did the process reveal anything or teach you anything new about the Titans' business? I'm focused on helping our football team and organization perform at our best, and that will never change. That's the great thing about our mission statement, "Win, Serve, Entertain," because it's our North Star regardless of what's right in front of us at the time. Stadium construction is new to most of us in the organization, but we have a great team of people with a lot of experience working to make sure we get it right.

What lesson from your dad [Bud Adams, the team's late founder] stuck with you throughout this process? My dad loved this city, and I thought about him often throughout this process. I know he would be proud to know the team he

founded so many years ago will be a part of this community for decades to come. I want to honor his legacy and make this city proud.

What does it mean to you to be a female owner in the NFL, and how have you navigated that space? I talk with other female owners about how it would be amazing one day to have two female NFL owners playing against each other in the Super Bowl. At the end of the day, it's the same for any team owner, male or female — we just want to beat each other. It's important to me to support other women who are interested in getting involved in the NFL. We started the Amy Adams Strunk Women in Football internship a few years back, which is a program aimed at recruiting more women in sports operations roles. Our first two interns were so outstanding that we extended their time with us, then we eventually hired Mical Johnson fulltime as a scouting assistant. We've also grown girls flag football here in several counties around Middle Tennessee, and this year the athletes from [Metro Nashville Public Schools] participated in a panel where they got to talk directly with some of our female leaders about different career paths in sports. We have nine women in vice president roles in our organization across a variety of departments, and I'm very proud of our progress in that area.

At what point did you feel the most confident in the deal? When were you most worried? Getting to a final agreement was a long, diligent process, but it needed to be to make sure we came to the right solution. We certainly encountered challenges along the way, but everyone involved recognized that old deal didn't make sense anymore and that we needed a new, long-term deal that made sense for all parties.

If you encounter a skeptic of the stadium, what is your message to them? I'm looking forward to making them proud of how we serve this community over the next 30 years and beyond. Again, this has always been bigger than just building a stadium. The new agreement secures our home in

Nashville for the next several decades, and we take that commitment very seriously. We understand we have a platform here, and we're going to use it to make our community a better place and we're all partners in that.

###

AMY ADAMS STRUNK

THE STORY BEHIND THE TITANS UNVEILING OILERS THROWBACK UNIFORMS

BY JIM WYATT TENNESSEETITANS.COM JULY 23, 2023

NASHVILLE – "Oilers history is Titans history."

Those are the words of Titans controlling owner Amy Adams Strunk from a year ago, when the organization was exploring the possibility of wearing Oilers throwback uniforms, with the classic oil derrick logo on the helmets.

The possibility has turned into reality, and now fans of the organization can see them for themselves.

The Titans will wear the same uniforms the Houston Oilers wore for nearly two decades in Houston, until 1998, when the franchise also wore them as the Tennessee Oilers. The uniforms represent the longest span of Oilers uniforms in franchise history, and arguably the most beloved uniform.

The uniforms will pay homage to the Luv Ya' Blue era.

"It allows us to honor as many players as we can, because it covers so much time," said Surf Melendez, Vice President and Executive Creative Director for the Titans. "It also represented our transition to Tennessee, because we wore these uniforms in Tennessee as well."

The Titans will wear the uniforms in two games this fall, both at home. The organization inquired about wearing them for a road game in Miami as well, but it doesn't appear that will come to fruition.

The light blue Oilers throwbacks will replace the light blue "Titans" jerseys as the third jersey, joining the navy and the white uniforms.

Amy Adams Strunk said last year the team wanted to continue paying homage to the franchise's history. The organization has honored Houston Oilers players at alumni events in years past, and a number of Oilers are in the franchise's Ring of Honor.

The Oilers left Houston for Tennessee after the 1996 season and played a year in Memphis, in 1997, before playing in Nashville at Vanderbilt Stadium in 1998. The Tennessee Oilers became the Tennessee Titans in time for the 1999 season.

"Oilers history is Titans history," Strunk said last year. "We know our fans feel passionately about showcasing that legacy on game day, and we're actively working on making throwback jerseys possible in the near future. Stay tuned!"

Those who stay tuned will see this:

- -"Columbia Blue" jerseys with red around white on the numbers, and names on the back, with a red, white and light blue band on the sleeves.
- -White helmets, with the famed oil derrick, with red facemasks and red stripes outside of a thicker light blue stripe on the top.
- -White pants, or britches, with red stripes on each side of a thicker light blue stripe down the side.
- -Red and white stripes on light blue and white socks.

The words 'Luv Ya Blue" will be on the back neckline of the jerseys.

Players will have the option of wearing red sleeves, red gloves, and red cleats to add to the look.

Current Titans Derrick Henry, safety Kevin Byard, defensive lineman Jeffery Simmons and quarterback Ryan Tannehill have already worn them – they took part in a photo shoot earlier this offseason.

"They loved them," Melendez said of the current Titans. "They really loved them."

Former Oilers have also seen them – Warren Moon, Robert Brazile and Elvin Bethea were given a sneak peek when they were in Nashville for an alumni event last year.

"They looooved them, and it took them back," Melendez said of the former Oilers. "The guys who wore the uniform, it took them back. And they were able to speak to the significance of wearing that uniform. This was an original AFL team, so there's a rich tradition there and now people are going to see this, and they are going to be reminded of this rich history."

Melendez knows fans are excited. The team has had Oilers merchandise available for two seasons and there has been an increased demand over the years.

Oilers jerseys are now on sale, and new merchandise will be available in the team store at Nissan Stadium.

"Amy is passionate about this, and we are lucky," Melendez said. "She loves Nashville, she loves Houston, and she loves those people. She lived it, and she's passionate about the Oilers history."

'EVERY DETAIL MATTERS': HOW AMY ADAMS STRUNK REINVENTED THE TENNESSEE TITANS

BY DENNIS FERRIER FOX 17 FEBRUARY 1, 2022

NASHVILLE, Tenn. (WZTV) — When we think of what makes a pro football team great, we always talk about star players and coaches. But when it comes to the Tennessee Titans and their remarkable six-year streak of excellence, you have to leave the field to understand what has happened here.

It's 2015. The Tennessee Titans are the worst team in football. Their organization is small and, let's be nice here, not admired.

In walks Amy Adams Strunk—a woman with no experience in the NFL. The daughter of an eccentric billionaire. What are the chances she would be anything but more of the same old, same old?

"She took the first six months that she was in charge and just stayed in the back," said Titans announcer Mike Keith. "She wouldn't do interviews. She didn't get out in front with anything. She wanted to learn as much as she possibly could."

When she was ready, it was nothing short of a reinvention of the entire organization.

"Strip it down, challenge everything we value that just overhauled the culture both on the football team and on the business side of the organization," said Titans president Burke Nihill.

Nihill was one of her outside-of-thebox hires. A lawyer in retail and tech with no NFL background.

"I do think that professional sports lends itself to a wash, rinse, repeat cycle," said Nihill. "Every season you can kind of do the same things for a while and get away with it. And her mentality is 'Let's act like a start up, let's challenge everything, let's expect our best in every category of the business."

Although he won't take credit, Nihill was the one who decided to let Waverly High School play at Nissan Stadium after devastated floods gripped the community. That was a decision beyond inconvenient—a bold, impulsive act of service.

"When do we do it, it's the weekend after the first game," Keith said. "We played the home opener, we are going to Seattle the next weekend so everybody is going to travel. You've got the home opener and then you are going to the west coast and the organization does this on that Thursday night, Waverly is playing at Nissan stadium and we are going to make it happen. And I don't know anybody in the organization that just didn't pitch it. It was just one of the proudest moments that I've ever had of this entire organization."

Keep in mind this would have been unthinkable in the old days, you would have been laughed right out of the meeting.

"The service piece is really what has increasingly defined the people who work in this organization," said Nihill. "It's our heartbeat. It may sound cheesy, but the people who have come to our doors for whatever reason, it matters to them on a deeper level. We have paid a lot more attention to how we can leverage our platform, our resources to make Nashville a better place to live," said Nihill.

There's a famous story told around here. At a big staff meeting, Amy Adams Strunk said, "We have ugly tickets, and we will never go to the Super Bowl with ugly tickets." It was dead quiet in the room, maybe some skepticism. But now they believe everything matters.

Of course, none of it matters if you don't win football games. If you lose, you are viewed as a failure whatever you do for the community.

That might not be fair, but it is an ugly truth.

Adams' first big hire was General Manager John Robinson. You know the winning streak started the same day as that hire.

And while it's pretty obvious he is a good judge of football players, their potential, what they have left in the tank, their value as a piece of the puzzle. What you don't know is his complete buy-in to the Titans culture.

"Everything matters, it's one of our mantras: everything matters," said Nihill. "Every bit of design around the stadium, our tickets, every detail matters. It also carries over to the football team. I have watched him walk around our practice field and pick up little pieces of athletic tape to make it so everything about everything we do is first class."

Even with the crushing loss to the Bengals. Even with a Super Bowl goal defeated for another year. The Titans will be back. Because it's just what they do.

"I tell people all the time, these are the good old days," added Keith. "Enjoy this because what you are seeing on and off the field from our organization, this is the best we have ever been in 23 years."

MEET TENNESSEE TITANS OWNER AMY ADAMS STRUNK—AND NINE OTHER WOMEN CHANGING THE GAME IN THE NFL

BY AMY FELDMAN FORBES SEPTEMBER 23, 2022

Most female owners inherit a team from a father, husband or brother. Now some are buying their way into football. The Titans' titan goes deep on what it all means for the league.

Before the Tennessee Titans kicked off their NFL season with a home game against the New York Giants on September 11, team owner Amy Adams Strunk spent nearly two hours with tailgaters outside Nashville's Nissan Stadium. "Omigod, it's her," one young woman shouted, before asking for the requisite photos.

The fans, Adams Strunk says, are her favorite part of owning the team, which her late father Bud Adams founded (as the Houston Oilers in 1960) and of which she has been the controlling shareholder since 2015. "Our fans, to me, are not a statistic," she says. "I'm going to be the owner that comes up to you and thanks you."

At 66, Adams Strunk is worth \$1.6 billion from her 50% stake in the Titans and is one of a growing number of women who own NFL teams: 18 of the league's 32 franchises are at least partially female-owned, with 10 listing women as majority owners or coowners. Most inherited teams from brothers their fathers. husbands-or, like the Buffalo Bills' Kim Pegula and the Cleveland Browns' Dee Haslam, bought into them with their husbands.

But there are signs of change—this summer, Ariel Investments' Mellody Hobson bought a 5.5% stake in the Denver Broncos for

\$245 million as part of the Waltons' ownership group that also brought in Carrie Walton Penner, granddaughter of Walmart founder Sam Walton, with a 30% stake.

"Fifty percent of our fans are women," says Adams Strunk, who is known as "Mom" to the Titans' faithful. "Even though we've never played the game, that doesn't mean we don't know the game. And we have some unique perspectives on reaching women that we can bring to the table."

While some female owners who inherited NFL teams are hands-off, Adams Strunk not only runs the Titans but has also delivered a stunning turnaround. Since 2016, the squad has had six winning seasons. More important, she helped bring the NFL draft to Nashville three years ago and has high hopes for the city to host a Super Bowl.

It's a vision her father could not have foreseen. Bud Adams, who died in 2013 at age 90, was a legend in professional football. A member of the Cherokee nation who made his fortune in oil, he was instrumental in founding the American Football League and started the Oilers for just \$25,000. In 1997, when Houston wouldn't pony up cash to replace the aging Astrodome, he relocated the team to Nashville and its new 69,000-seat stadium.

"It was a game-changing moment for this city," recalls Butch Spyridon, CEO of the Nashville Convention & Visitors Corp. "It shocked the entire sports world, and Nashville started to believe in itself a little more."

But Bud Adams' death also led to a leadership struggle for the Titans as the team's losses piled up. Its ownership was split between his two daughters, Adams Strunk and Susie Adams Smith, and the wife and children of their brother, Kenneth Adams III, who died of suicide at 29 in 1987.

After a family scrum—which saw the ousting of her brother-in-law as CEO—Adams Strunk and her nephews wrested control of the team in 2015. "It was a hard decision," she says, "but my dad's legacy was very important to me and the boys."

Adams Strunk had grown up in football, but her father had never wanted his daughters working for the team. She had spent time as owner of a few of the family's car dealerships and oil interests, and raising horses (she still has a few dozen on the family ranch in Texas, along with plenty of rescue dogs). "I never thought—ever—that I would be running the football team," she says.

After she took over the Titans, she worked closely with her nephew, Kenneth Adams IV, who had worked for the team under her father since 2007, as well as with Steve Underwood, who she brought back from retirement as the team's top executive. Kenneth Adams, who is 38 and a Titans board member, says that having his aunt and other female owners running NFL teams makes a difference: "I think it's good for the NFL and we need it. It was a long time coming."

Adams Strunk brought in a new general manager, Jon Robinson, who was blunt about the team's problems on the field, and spent money on new facilities (including a new indoor training center) and new uniforms. "When you know you need to fix something you want someone telling you the brutal honest truth," Adams Strunk says. "Nothing is going to get solved if you don't know what needs to be done."

The willingness to spend money differentiated Adams Strunk from her frugal father. And while she could be tough when fixing problems, Jevon Kearse, the Titans' former defensive end, says it is her warmth that makes her a different kind of owner. "She's one of the first people to come up and give me a hug," he says. "Some of the owners come around for the

money. She gives it a little bit more love."

And all of that love has paid off. The value of the Titans' has more than doubled since 2015, to \$3.5 billion from \$1.5 billion, as revenue reached \$481 million, according to Forbes' estimates. Even so, with the average NFL team now worth \$4.5 billion and the Dallas Cowboys reaching a record \$8 billion this year, the Titans remain No. 27 (of 32) on the list of most valuable NFL franchises.

Adams Strunk credits her success to having no preconceived notions about how to run a team. "Just because something has been done a certain way forever doesn't make it the right way anymore," she says, adding that it's often easier to come in with big ideas as an outsider. "We talk a lot about being a 60year-old startup," says the team's CEO, Burke Nihill, who took over "Amy has two years ago. encouraged us to challenge everything."

Next up is the issue that vexed her father: a new stadium. While it is expected to cost more than \$2 billion and the city has yet to sign off amid questions over taxpayer funding, Forbes has estimated that it could increase the Titans' value by \$300 million. To pay for their share of the new stadium—the team ownership and an NFL loan are expected to cover at least \$700 million—the family will sell some of its other assets. Adams Strunk believes a new stadium, which would be fully enclosed, could host not only the Titans but also concerts and, yes, that big game with the \$7 million commercials.

Super Bowl aside, Adams Strunk thinks her father would be a fan of the job she's done. "I think if he was looking down now," she says, "he'd be super proud."

AZEEZ AL-SHAAIR, THE TENNESSEE TITANS' 'UNCONQUERABLE SOUL,' NO LONGER HAS TO LIVE IN FEAR

BY PAUL SKRBINA NASHVILLE TENNESSEAN NOVEMBER 21, 2023

The tone of her voice alarmed the 9-year-old boy.

Azeez Al-Shaair's mother, Naadhirah Lennon, was spitting mad, yelling at every child in sight. And within earshot.

Lennon doesn't remember what she was yelling about. She doesn't remember who she was yelling at.

She remembers her son Azeez coming to a halt in the middle of the family's living room, though, momentarily paralyzed.

"I'm like, 'Boy, what are you doing?'
" Lennon said to Al-Shaair, who 17
years later is a 26-year-old
linebacker with the Tennessee
Titans. "He's like, 'I'm being still.'

But why? Why was he being still?

"Because if I'm still, then you don't see me," Al-Shaair said. "I'm invisible. I won't get in trouble."

Still.

Invisible.

Those two words struck Lennon hard, stuck with her. The son she called "goofy," the "class clown," the second oldest of her eight children who was "always smiling," was telling his mother something.

Tennessee Titans linebacker Azeez Al-Shaair (2) show his tongue as he warms up before an NFL football game against the Baltimore Ravens, Sunday, Oct. 15, 2023, at the Tottenham Hotspur stadium in London.

"It's funny on the surface," she said of his reasoning. "At the same time, if you look into it, it's kind of sad." Still.

Invisible.

"That was kind of how he felt," Lennon said.

"He was overlooked."

Mostly because he was low maintenance, and the low-maintenance doesn't usually get a lot of attention on a daily basis.

'It's a smell you never forget'

The sound of a smoke detector startled the 15-year-old high school sophomore from his sleep.

Azeez Al-Shaair awoke around 6 that summer morning in 2012. An "orange and black glow" was overwhelming the narrow hallway outside the tiny bedroom where he and some of his brothers slept on the floor. There was no room — or money — for beds.

Al-Shaair crawled down the hallway into the living room. Through the smoke, he could see into the kitchen. Orange flames swallowed the stove. Two of his younger brothers and his infant niece were the only other people in the house.

Al-Shaair tried putting out the fire. He couldn't.

"The flames were just so big," he said. "Everything just started to fall down on the cabinets."

Al-Shaair turned his attention to his brothers and his niece. Rushed them to safety outside and then saw his own life flash before his eyes.

"I was just like, 'I have literally zero,' " Al-Shaair said. "I couldn't see past that."

One of Al-Shaair's sisters had been cooking chicken in a frying pan. She'd accidentally left the stove on when she left for work that morning.

The two-bedroom home in Tampa where the electricity was sometimes

cut off and food often was scarce, was owned by Al-Shaair's grandmother.

Nonetheless, it was a home for Al-Shaair, his seven siblings and his mother.

Now it was gone. Now they had no home. Spent seemingly endless nights on friends' couches, in extended-stay motels.

The smell, the sights, they aren't gone. Never will be.

"I'm terrified of fire to this day," Al-Shaair said.

Eventually, Al-Shaair gathered some of his ash-encrusted hand-medowns that had been spared.

"I remember washing them off, 30 to 40 times," he said. "The smell would literally not go away. It's a smell you never forget.

"Any time I smell it, even just a little bit, like when someone is cooking, I freak out."

'You don't need that much toothpaste'

A brush with a toothbrush is an everyday reminder Ruqayyah Al-Shaair Bragg has of her older brother.

She was 7 years old when 9-year-old Azeez happened into the bathroom one morning.

"I was over-squeezing, overloading toothpaste on my toothbrush," she said. "He popped me upside the head. 'You don't need that much toothpaste. There are people right now who don't have toothpaste and you're out here wasting all this toothpaste.'

"He probably would be like, 'What? I don't remember that.' I think about that every single time I brush my teeth, like not to waste toothpaste."

On the morning of the same day she shared that story, Ruqayyah swore she scolded her husband for doing the very same thing while he was brushing their 2-year-old son's teeth.

"I literally went in there and took some toothpaste off," she said.

Her brother would have been proud.

'I lived a lot of my life in fear'

Azeez Al-Shaair is not much for wasting.

Not time.

Not money.

After he signed his first NFL contract as an undrafted free agent with the San Francisco 49ers in 2019 — three years, \$1.77 million — Al-Shaair bought a silver bicycle.

He rode it to practice every day. He did most of his shopping at Walmart and Target. Not until his second season in the NFL did Al-Shaair buy his first car — a Jeep Grand Cherokee, which he had wrapped in matte black.

He has made nearly \$9 million since his bicycle-riding days. He sometimes still shops at Walmart and Target.

"As a child I lived a lot of my life in fear," Al-Shaair said. "That was one of the biggest emotions I remember, is being afraid."

He has since been able to help his family. Help strangers. He doesn't worry as much about where tomorrow will take him, or if tomorrow will come.

Today he lives in the today.

His biggest vice, if he has one, is his game-day wardrobe collection. He doesn't skimp on that.

"The rest of time he's in sweatpants, stuff the team gave him," Lennon said. "He and I kind of had, I call it 'Broke B Syndrome,' and the B stands for not a nice word.

"You're still living your life like you don't have resources. I tried to

encourage him to not always do that."

'Losing this attachment to being attached'

Azeez Al-Shaair doesn't ride a bike to work these days.

More than happiness, money has bought him peace of mind.

"I can make \$100 million and one day I will die," he said. "Whether I kept the \$100 million for myself or not is not the point."

It goes back to his Muslim faith.

"If I have to meet my maker, have to stand in front of God and say, 'Hey, you blessed me with \$100 million and I put all of it in a savings account to save up for a moment I don't even know if I'm going to have.'

"I might die tomorrow, after this conversation. I have no clue what's going to happen five minutes from now. If I gave away \$100,000, or a million dollars, nothing is being taken from me."

His faith has led him to believe in fate. That everything is predestined. Happens for a reason.

He appreciates the value of money but doesn't want it to define him.

"It's like losing this attachment to being attached to things," he said.

'Took me so long to remember'

The name Al-Shaair means "son of a poet" in Arabic.

When Al-Shaair's parents converted to Islam before he was born, they took on that name.

Al-Shaair's grandfather, James Tokley Sr., was the first poet laureate of Tampa and Hillsborough County, a position he has held for more than 30 years.

He befriended famed author, poet and civil rights activist Maya Angelou. His words appear on landmarks throughout Tampa, including atop the Hillsborough County Courthouse.

He was something of an inspiration to Al-Shaair. He tried be a male presence after Al-Shaair's father left. He'd encourage his grandson to recite "Invictus," a poem penned by William Ernest Henley. He'd give him \$5 every time he did.

Out of the night that covers me, it begins.

Black as the pit from pole to pole,

I thank whatever gods may be

For my unconquerable soul.

"It took me so long to remember," Al-Shaair said.

It's something he'll never forget.

'It was very easy to connect with him'

Al-Shaair's parents divorced when he was in second grade.

His father was an English instructor whose job took the family to Jeddah, a city in Saudi Arabia, for two years. Al-Shaair said he hasn't talked to his dad, James Tokley Jr., since he was 13.

Still, he has remained a proud, accepting, sometimes outspoken Muslim who sometimes attends mosque with Nashville SC star Hany Mukhtar.

They met through a mutual friend.

"I know how it is to come to a new city, don't have friends here," Mukhtar said. "It was very easy to connect with him."

Al-Shaair's teammates feel the same way.

Tennessee Titans linebacker Azeez Al-Shaair (2) takes a selfie with fans as the team gets ready to face the Cleveland Browns in Cleveland, Ohio, Sunday, Sept. 24, 2023.

'I have no clue what somebody else is going through'

Embarrassment routinely startled the budding teenage football star.

Al-Shaair often wore dirty clothes to school. He didn't have many friends. He'd steal hot fries and Cheetos and Kit Kats from Dollar Tree "for dinner."

"I would be like, 'Well, I don't have anything and these big old companies have all this money,' " he said. " 'Walmart will be OK.' But it's the principle. Who am I to say that?

"Who am I to say that, 'Oh, this person whose car I'm breaking into, they have a car, they have a house, they'll be OK?' I have no clue what somebody else is going through."

He knew what he and his family were going through. He was trying to survive, he told himself.

"Stealing bikes. Selling them to pawn shops," he said. "Stealing phones, whatever it might have been."

Sometimes he and his cousin would put on their football pads, stand in front of a local business and hold their helmets out for donations, as if they were raising money for the team.

"They really were raising money for themselves," Lennon said.

Before long he wanted to right his wrongs. Or at least stop excusing them.

The kid who felt "still" and "invisible" strived to be a man who is anything but.

He's in his fifth season in the NFL. He has played 2,000-plus more snaps there than he ever could have imagined. He's in the top 10 in the league in tackles.

He was a part of the 49ers team that made the Super Bowl in 2019.

All of that, after a torn ACL during his senior year at Florida Atlantic left him wondering whether the NFL would ever call.

That call never came.

Al-Shaair wept in his mother's arms. He apologized and thanked everyone who attended his draft party.

"He thought he had failed his family," Lennon said.

'My mom once told me something'

Every last 6 feet, 2 inches and 228 pounds of Azeez Al-Shaair overwhelmed a black, patterned chair inside a meeting room at the Titans' practice facility on a September midafternoon.

A torn-off-sleeves, ripped-down-tohis-stomach, Titans-blue tank top was draped over his neck. A matching bandana covered his head. Al-Shaair interlocked his fingers when he talked. He leaned forward. He was vulnerable. He was at ease.

The man who was undrafted out of Florida Atlantic, the man who rode a bicycle to practice his rookie year, was talking about what had shaped him.

The fire.

Saudi Arabia.

Friends' couches.

Extended-stay motels.

His grandmother's living room.

His mother and his brothers and sisters and his grandfather.

All of it.

"My mom once told me something," Al-Shaair said. "That which is for you shall not pass you by, and that which passes you by is not for you."

'Flash back to being 12'

Naadhirah Lennon grew up a dancer. Dreamed of being the next

Debbie Allen. Attended the Dance Theatre of Harlem and Alvin Ailey American Dance Theater in New York

That dream passed her by.

So when a teary Azeez begged her to let him play football when he was 12, told her it was his dream, she relented. Even though she was dead set against the idea.

"I flash back to being 12," said Lennon, who works overnight shifts verifying identities for the IRS. "To my dream of being the next Debbie Allen . . . my parents didn't necessarily support that goal.

"I was like, 'I can't do that to him.' So I told him, 'I'll let you play, but if you get hurt I'm going to pull you out.' "

'He cares about everybody in the locker room'

Al-Shaair couldn't have in-home visits with college coaches because he didn't have a permanent home.

He was invisible to schools such as Alabama and Michigan and Notre Dame.

He became a legal guardian of two of his younger brothers, Abdul-Lateef and Abdur-Rahmaan, when he was at Florida Atlantic, moved them in with him and supported them with cost-of-attendance checks.

He turned into a man who was voted to be a Titans captain before he'd played a snap for the franchise.

That was no fluke. No coincidence. That goes beyond being a good football player.

"It shows everything you need to know about him, that he came in and was voted a captain in his first year," Titans linebacker Jack Gibbens said. "That speaks for itself."

"I think of someone who's very thoughtful, has a lot of wisdom," Titans linebacker and Al-Shaair's locker neighbor Luke Gifford said. "He cares about everybody in the locker room. When you back that up with actions and the things you do on the field, it goes a long way."

Football fields are where Azeez Al-Shaair makes his living. Life is good.

Azeez Al-Shaair is no longer invisible. He's no longer still.

TITANS LINED UP FOR SPEED AT ILB WITH AZEEZ AL-SHAAIR

BY PAUL KUHARSKY PAULKUHARSKY.COM MARCH 15, 2023

NASHVILLE, Tenn. – David Long was replaced within 24 hours as the Titans agreed to terms with their first Ran Carthon connection, Azeez Al-Shaair, the inside linebacker who's been a piece of the 49ers' strong defense.

Dianna Russini reported the agreement.

Al-Shaair will bring excellent speed to Nashville – something Mike Vrabel has emphasized he wants upgraded throughout the roster. The new inside linebacker will be 26 this season. The 6-foot-2, 228-pounder was undrafted out of Florida Atlantic in 2019.

He should help the team cover tight ends and running backs. He could be paired with Monty Rice or the two could be mixed and matched with a player deemed more of a run-down player. Others on the roster now are Chance Campbell, Jack Gibbens and Luke Gifford another played they agreed to terms with Tuesday.

Pro Football Focus rated Long 14th among inside backers last season with Al-Shaair 18th. They were both weakest in coverage where Long graded out at 62.9 and Al-Shaair at 61.

In his final year with the 49ers, he only played 143 coverage snaps (compared to 446 for Long) but per Sports Info Solutions he allowed two completions on four targets for 18 yards.

Al-Shaair missed five games in 2022 with an MCL injury. Over four seasons he's played in 56 games and started 31.

"He has some upside to his game because of his limited starts," Blake Beddingfield said. Al-Shaair overcame quite a bit to make it to the NFL and earn a second contract, the financial details of which remain unreported.

He's got seven siblings, and they all moved in with their grandmother in Tampa, Fla. in 2012 because of financial struggles. He led his family to safety one night after smelling smoke and they watched the house burn down. After shuffling around they wound up housed in a long-term motel, and he spent two hours a day on a bus to get to school and football practice, often eating just once a day.

The Titans are also in line to add Gifford, another inside linebacker who's got great athleticism.

DENICO AUTRY

TITANS DL DENICO AUTRY PLANS TO ATTACK WITH A "BULLDOG MENTALITY"

BY JIM WYATT TENNESSEE TITANS AUGUST 10, 2021

NASHVILLE – Kevin Byard has noticed teammate Denico Autry's hands, the same hands responsible for blocking eight kicks in his NFL career.

"The guy's hands are huge," Byard said on Tuesday while discussing the big defensive lineman, who spent four years with the Raiders and three with the Colts before signing with the Titans back in March.

"He was in Indy, always being disruptive, always in the backfield making plays," Byard continued. "Obviously watching a guy like him, a guy who has so much length. ... He is just a big guy, and I think he is going to be really disruptive up front with Jeff (Simmons) and those guys. I am excited to see him come out here and make some plays for us."

The 6-foot-5, 285-pound Autry has played in 96 games, with 56 starts, since entering the league as an undrafted free agent with the Raiders in 2014. In seven seasons, he's recorded 182 tackles and 30.5 sacks.

In 2020, while lining up primarily at defensive end, Autry tallied 33 tackles (20 solo), 9 tackles for loss, 7.5 sacks, and 35 total QB pressures during 14 games, with 13 starts, with the Colts.

Now, he's ready to create havoc with the Titans.

And he's fired up about the opportunity in Tennessee.

"If you come after me," Autry said of the Titans signing him, "I'm going to give you all I've got. I appreciate those guys for that, and I want to prove them right."

Autry plans to do it using a "Bulldog mentality," which he didn't hesitate to describe when asked what that meant after Tuesdays' practice.

Like Simmons, Autry played in college at Mississippi State.

As a senior for the Bulldogs in 2013, Autry started in all 13 games and collected 31 tackles (14 solo), 6.5 tackles for loss, 2.0 sacks, three passes defensed and one forced fumble

"With Jeff, that Bulldog mentality goes a long way," Autry said. "Rugged, tough, hard-nosed, going to get after you every play, relentless. (It's) just a way of life."

Autry was a force all over the defensive line for the Colts, where he registered 20 sacks in 40 games over the past three seasons. Autry posted nine sacks in 2018, 3.5 sacks in 2019 and 7.5 sacks in 2020.

Autry's 20 sacks during the last three seasons ranks in the top 15 in the NFL for defensive linemen. Autry has also appeared in four career playoff games with three starts and collected 12 tackles, 2.5 sacks, five quarterback hits and a forced fumble in the postseason.

Titans defensive coordinator Shane Bowen is excited about the possibilities with Autry.

"He has a lot of versatility for us," Bowen said. "He can play inside or outside, and he is able to go in there on third down and do some things, he is able to go outside on third down and do some things. His multiplicity and his alignments – obviously being a bigger guy, which we really haven't had in there on third down at times. A bigger, longer, more powerful dude that will be able to just push the pocket a little bit, too, and keep those edges a little bit shorter for our guys."

Autry said he's felt good in camp, and he attributes it to his training this offseason.

Leading up to camp, Autry said he focused on building endurance and strength while doing more CrossFit training.

In Tennessee, he's already enjoying his time – and he's ready to make an impact on the field.

"I like everything about it here," Autry said. "(When I was in Indy), I saw where (the Titans) had good parts and pieces, and I wanted to be a part of it."

AS TENNESSEE TITANS' DENICO AUTRY RETURNS TO INDY, DON'T FORGET THE SMALL TOWN THAT MADE HIM

BY BEN ARTHUR THE TENNESSEAN OCTOBER 29, 2021

Denico Autry made Patrick Mahomes feel him.

Facing a third-and-long deep in Tennessee Titans territory late in the third quarter last Sunday, and looking at a 24-point deficit, the Chiefs needed a touchdown to keep any hope of a comeback alive. But Autry ruined the chance. Mahomes dropped back and Autry, beating rookie right guard Trey Smith on the inside, wrapped him up for a sack before he could step up in the pocket.

Autry wasn't done, either.

In the fourth quarter, Kansas City was again deep in Tennessee territory, facing a third-and-long. And Autry again sacked Mahomes, wrapping him by the legs.

It was the punctuation to a thorough beating of the 2018 MVP by the Titans' pass rush.

At the heart of it was Autry.

"That was the number one key (against Kansas City), put pressure on the quarterback," Autry said postgame.

The 6-foot-5, 285-pound Autry, one of the Titans' marquee free-agent signings to fix a defense had been one of the league's worst, has been as advertised for Tennessee (5-2) entering its Week 8 showdown Sunday (noon CT, CBS) against Autry's former team: the rival Indianapolis Colts (3-4).

Autry leads the Titans in quarterback knockdowns (7) and ranks second in sacks (3.5), tackles for loss (5), hurries (8) and pressures (19).

He had his best game of the season in the signature victory over the Chiefs, with a team-leading two sacks and four quarterback hits.

"We're asking him to do some things and learn terminology and now you can see him kind of hit his comfort zone," said Titans defensive line coach Terrell Williams.

Autry's early years

Autry grew up an hour east of Charlotte in Albemarle, North Carolina, a small town of about 16,000 people. He lived in the neighborhood of Amhurst on the southeast part of town, a violent area during Autry's youth. There were drugs and gang violence. Gunshots were common at night.

Autry's mother, LaSonya, kept him off the streets. His football coaches at Albemarle High School and volunteer policemen who worked with the program kept an eye on him, too.

Anytime Autry – and his teammates – did anything outside of the house, they knew about it within 15 minutes. If Autry was hanging out on the corner at night, they'd pick him up and take him to get a burger. Whatever it took to keep him out of trouble.

"He probably had every opportunity in the world to go down the wrong road. And he ended up making right turns all the time," recalled Baxter Morris, Autry's football coach in high school. "You had to keep an eye because there was a lot of influence out there that they could fall victim to. He never did. He was always pretty much in the straight and narrow. He was never in trouble in school.

"He pulled back away from even some people that he always considered his friends in elementary school, middle school and stuff. He just didn't run with them in high school because some of them didn't make it. Some of them went the other way." Sports kept Autry busy.

In addition to football, he played basketball and ran track all four years of high school. At 6-foot-5 and around 220 pounds, Autry did the 300-meter hurdles and 400-meter races in track. He had hands so big he could palm a basketball in both hands and wave them around. On the gridiron, he played defensive end, tight end, receiver and played on special teams.

"He could fly," recalled Morris. "He was a rocket ship."

Autry drew inspiration to commit to football from the Albemarle community.

"It's a big football town," said Autry. "Watching the guys before me coming up and seeing how they were doing things, where they were going to school. It made me want to be like those guys and go farther."

Versatility helps Autry

Autry's versatility translated as he climbed the football ranks.

Autry is officially listed as a defensive lineman for the Titans, but he plays outside linebacker too. He rushes inside and out. He can win with "multiple different moves," according to coach Mike Vrabel.

The 31-year-old veteran has averaged half a sack per game since 2018.

"It wasn't a hard decision for us to find a way for him to fit into our game," said outside linebackers coach Ryan Crow. "He showed up and we knew kind of knew what he was."

The Titans produced a stinker in their Week 4 loss to the Jets, but Autry gave them a chance to win in overtime, when he pushed Zach Wilson out of bounds on third-andgoal, forcing a field goal and giving the offense the ball back. In the Week 6 thriller against the Bills, it was Autry's hit on Josh Allen in the second quarter that led to a

momentum-changing interception by safety Kevin Byard.

The Titans' four-man front of Autry, Jeffery Simmons, Harold Landry and a healthier Bud Dupree has flashed brilliance the last couple weeks.

"I think he's a big, long body in there who's able to get some push in the middle of the pocket," said defensive coordinator Shane Bowen. "You're not seeing quarterbacks being able to step up a lot. A lot of the sacks are happening pretty deep, right? So guys aren't really able to step up, which kind of bodes well for us.

"Then he's athletic for a big dude. He's quick, he's able to get on edges. He's got some quick twitch to him, where he's able to work side to side and find ways off of blockers late in the down to get to the quarterback."

Facing the Colts, his old team

Autry won't forget the Colts let him walk.

That's what he made clear at his Titans introductory press conference in March. The soft-spoken Autry recorded 20 sacks in three seasons with Indianapolis (2018-20), including a team-high nine in 2018.

"That makes it real personal," Autry said at the time. "They knew what they had. It is what it is."

Autry on Sunday will face the Colts for the second time this season, but for the first time Indianapolis, a critical game for the Titans to gain separation in the AFC South standings.

Vrabel acknowledged that players going up against their former team can be emotional games, but expressed confidence in Autry's ability to deliver.

"I trust that Denico and everybody else for that matter, I think everybody is going to be pretty tuned up whether they played for the Colts previously or not," said Vrabel. "Denico has done everything we have asked him to do, and I am excited to watch him prepare this week and ultimately play on Sunday."

Perform is what he's always done.

Autry had poor grades coming out of high school, but he attended East Mississippi Community College, where he was an NJCAA All-American and helped lead the school to a state and national title at the JUCO level.

He went undrafted out of Mississippi State, but he's had a productive NFL career, with 34 sacks and 55 tackles for loss across seven seasons and counting with the Raiders, Colts and Titans.

Tennessee appreciates Autry's approach to the game.

"He's a business guy," said Crow. "He brings his lunch pail. Goes really, really hard. If he needs to lead, he'll lead.

"That's what guys look up to: guys who've done it and can lead by example, but also speak up when they have to."

A DAY TRE AVERY WON'T FORGET

BY JOHN GLENNON SI.COM AUGUST 31, 2022

NASHVILLE – In the midst of spending time with his one-day-old son on Tuesday, Tre Avery got a phone call that made him a little nervous.

Tennessee Titans general manager Jon Robinson and coach Mike Vrabel were on the other end of the line, and this was the day NFL teams were cutting rosters from 80 to 53 players.

Who could blame Avery, an undrafted free-agent cornerback out of Rutgers, for thinking his time with the team might be up?

"When they called me, I was kind of shook," Avery said Wednesday. "But then they said, `Congratulations."

It was actually a double dose of congratulations. Robinson and Vrabel first acknowledged the birth of Avery's baby boy – Riley – and then delivered the news he'd made the team's 53-man roster.

In so doing, he beat out a pair of more experienced cornerbacks, Chris Jackson and Greg Mabin, among other competitors. A seventh-round draft pick of the Titans in 2020, Jackson had played 23 games for the team and made six starts. Mabin had played 39 NFL games and started seven, including two for the Titans last season.

Who would have guessed Avery would eventually emerge the winner in that group?

"As far as my odds coming into camp, I didn't really think about it," Avery said. "I just wanted a chance. I was grateful for the opportunity.

"Every time I got to step on the field, I just (thought) it could be my last game. So I just wanted to play, have fun. I love playing football, so I just wanted to enjoy it. That's all."

Avery first piqued the interest of NFL teams at Rutgers' Pro Day last March, when he put up some impressive numbers. The 5-foot-11, 181-pounder ran a 4.43 40-yard dash, posted a 38-inch vertical jump and ran the 20-yard shuttle in a swift 3.95 seconds.

Just over a month later, the Titans signed Avery.

He was more steady than spectacular during training camp, but Avery took advantage of the growing opportunity. In the Titans' preseason finale against Arizona, he played all 71 defensive snaps, recording five tackles. Avery finished the preseason with eight tackles (one for loss) and one pass defensed.

"He was kind of seventh or eighth in the race (at cornerback) about midway through camp," Titans general manager Jon Robinson said. "(But) it seemed like once he got to turn four, he just hitched up and kept running, kept passing guys up.

"He's competitive at the line of scrimmage. He's really sticky in coverage. He's got play speed. He's got good instincts. He doesn't play the position like a rookie. He's not intimidated. He gets up there and lines up on his guy, and he's reactive. He's really done a nice job."

The birth of his first child one day. A berth on the 53-man roster the next

It's been a pretty good week for Avery.

"I just tried to do whatever they asked of me, the best I could," Avery said. "I just tried to have fun, fly around, go as hard as I could. I guess it worked."

SHANE BOWEN

BOWEN SEES MANY BENEFITS TO BEING COORDINATOR

BY DAVID BOCLAIR SI.COM AUGUST 4, 2021

NASHVILLE – The questions were raised often throughout the 2020 season.

Who is in charge of the Tennessee Titans defense? Was it coach Mike Vrabel? Was it outside linebackers coach Shane Bowen, who was designated the in-game play caller? Was anyone actually in command?

That is not problem in 2021. Bowen was promoted to defensive coordinator early in the offseason, and despite the many denials about any confusion that came in response to those questions last year, he now says clarity has made things better.

"I think it has helped with everybody, with the coaching staff, the players," Bowen, a 34-year-old, first-time coordinator said Tuesday. "I think that it has been good up to this point. (The players) kind of understand where the bus stops and it is what it is.

"I am excited for the opportunity, I really am. I am excited for the ways these guys are going about working right now and kind of what we are trying to get accomplished on defense."

The issues began a day after the Titans lost to the Kansas City Chiefs in the AFC Championship game ahead of Super Bowl LIV. That is when Dean Pees, a long-time defensive coordinator who directed Tennessee's unit for two seasons retired.

Head coach Mike Vrabel ultimately chose not to hire a replacement. Instead, he said he planned to be more involved with the defense (he has one season of experience as a coordinator) and said Bowen, a position coach, would call the plays.

Over the course of 16 games in the regular season that defense struggled to find any consistency or productivity. It allowed opponents to convert more third-down opportunities (113) than it stopped (111). Seven teams scored 30 or more points against the Titans, who ranked near the bottom of the league in sacks, first downs allowed and yards allowed.

With the title of defensive coordinator, Bowen says he has more freedom to choose where he wants to be when, whether it is during meetings or during practice. That ability to move around apparently has created a greater focus among the various entities that make up the defense.

"Now, if the (defensive backs) see something one way, I can immediately walk into the linebacker room and say, 'Hey man, this is what we are thinking, this is how they see it,'" Bowen said. "That way everybody sees things the same way, we are communicating things the same way. I think that has been a tremendous asset, being able to bounce room to room."

It also has allowed all of the players on that side of the ball to get to know him in a way only the outside linebackers did previously. No longer is he just one of the coaches who happens to call the plays. He is the guy in the front of the room during defense meetings. He is the guy in an office who is available to safeties and linemen cornerbacks, if they want to talk. And he is the one who will get the blame or the credit this season, based on how things go.

"I have enjoyed it and I think it goes back to building relationships too," Bowen said. "Making sure they see me, see me watching them, seeing me out there and it is not just me in a meeting room telling them, 'Hey, on this play you do this.' There is a lot more that goes into it.

"... I think building the relationships with the guys, that is a big part of it. That last year I don't think was there, whereas this year it

is growing, and it is becoming a bigger piece for me."

SHANE BOWEN WITH 'FINAL VOICE' OF TENNESSEE TITANS' DEFENSE AS DEFENSIVE COORDINATOR

BY BEN ARTHUR THE TENNESSEAN JUNE 2, 2021

Tennessee Titans defensive coordinator Shane Bowen said there's definitely change that has come with his offseason promotion from outside linebackers.

"Having control of the whole unit," Bowen explained to reporters. "My perspective on everything. Making sure we're all on the same page, seeing things the same way. Ultimately, being a final voice, right? So (my responsibility) has changed in that regard."

Bowen spoke to local media Wednesday for the first time since being given the title of defensive coordinator in January, after serving in that role in a de facto capacity last season.

Titans coach Mike Vrabel didn't name a defensive coordinator for 2020 after Dean Pees' retirement following the 2019 season. As the outside linebackers coach last season, Bowen led the defensive meetings during the week and was the play caller on game days.

But Bowen's formal promotion this offseason symbolized a vote of confidence from Vrabel, even after the Titans' defensive struggles last season. Tennessee allowed a leagueworst 51.9% conversion rate of third down last season and ranked thirdworst in sacks (19) and red zone conversion rate allowed (69.2%). It's why Vrabel's decision to elevate Bowen didn't resonate well with some fans.

"I think he's kind of coached me in this deal," Bowen said of Vrabel. "He's brought me up through this profession in some regard. I think just looking back at the position groups, when I had them, what I realized is that some of the things we've done in the past here – last year, some of the good and some of the bad stuff – there's stuff obviously we've got to get corrected. But I appreciate (Vrabel's) confidence in me.

Bowen enters the 2021 season with clarity on his role, new personnel and a traditional offseason program – OTAs and minicamp – to install his defense after a season rattled by COVID-19 and the departures of free-agent busts Jadeveon Clowney and Vic Beasley.

"We're all in this together to do whatever we see fit and whatever is needed to find ways to win games in whatever fashion we got to do it," he said. "We've got to play better defensively. We do. I'm excited. I'm encouraged about where this thing is going right now."

To improve the defense in 2021, Bowen said the Titans are looking to put their personnel in better positions to be successful.

Tennessee will have many of the same schematic principles, but he stressed there's "a lot of ways to skin the cat" with their players, many of whom are new after the defensive overhaul this offseason.

"We're trying new things," Bowen said. "Like a lot of the same scheme stuff, don't get me wrong. But there's a lot of ways to skin a cat. You can do things a lot of different ways. Just trying to find what fits with these players and what they most relate to. That's the beauty of bringing guys in from other teams."

Despite the defensive woes, the Titans last season ranked eighth in the NFL with 23 takeaways. Bowen said that's something to build upon as they put their 2020 struggles behind them.

"I think that's a foundation piece for us," Bowen said. "Finding ways to turn the ball over and give the ball back to our offense has got to continue. We can't let that waver with any of the other stuff. It's still going to be a core belief that we have."

As far as that abysmal pass rush from a year ago, Bowen is confident it will improve. He is excited about the additions of outside linebacker Bud Dupree and defensive lineman Denico Autry, to pair with returning starters Jeffery Simmons and Harold Landry. The Titans are banking on developing a few more players, too.

Bowen is eager for the pass rush – like the rest of the defense – to show its worth when the season starts.

"I can't speak for anybody outside of this building, but I got confidence in them," Bowen said. "I do. I can't wait until we get to the fall and get to kind of put this thing together and see what it looks like."

BOWEN SEES MANY BENEFITS TO BEING COORDINATOR

BY DAVID BOCLAIR SI.COM AUGUST 4, 2021

NASHVILLE – The questions were raised often throughout the 2020 season.

Who is in charge of the Tennessee Titans defense? Was it coach Mike Vrabel? Was it outside linebackers coach Shane Bowen, who was designated the in-game play caller? Was anyone actually in command?

That is not problem in 2021. Bowen was promoted to defensive coordinator early in the offseason, and despite the many denials about any confusion that came in response to those questions last year, he now says clarity has made things better.

"I think it has helped with everybody, with the coaching staff, the players," Bowen, a 34-year-old, first-time coordinator said Tuesday. "I think that it has been good up to this point. (The players) kind of understand where the bus stops and it is what it is.

"I am excited for the opportunity, I really am. I am excited for the ways these guys are going about working right now and kind of what we are trying to get accomplished on defense."

The issues began a day after the Titans lost to the Kansas City Chiefs in the AFC Championship game ahead of Super Bowl LIV. That is when Dean Pees, a long-time defensive coordinator who directed Tennessee's unit for two seasons retired.

Head coach Mike Vrabel ultimately chose not to hire a replacement. Instead, he said he planned to be more involved with the defense (he has one season of experience as a coordinator) and said Bowen, a position coach, would call the plays.

Over the course of 16 games in the regular season that defense struggled to find any consistency or productivity. It allowed opponents to convert more third-down opportunities (113) than it stopped (111). Seven teams scored 30 or more points against the Titans, who ranked near the bottom of the league in sacks, first downs allowed and yards allowed.

With the title of defensive coordinator, Bowen says he has more freedom to choose where he wants to be when, whether it is during meetings or during practice. That ability to move around apparently has created a greater focus among the various entities that make up the defense.

"Now, if the (defensive backs) see something one way, I can immediately walk into the linebacker room and say, 'Hey man, this is what we are thinking, this is how they see it,'" Bowen said. "That way everybody sees things the same way, we are communicating things the same way. I think that has been a tremendous asset, being able to bounce room to room."

It also has allowed all of the players on that side of the ball to get to know him in a way only the outside linebackers did previously. No longer is he just one of the coaches who happens to call the plays. He is the guy in the front of the room during defense meetings. He is the guy in an office who is available to safeties and linemen cornerbacks, if they want to talk. And he is the one who will get the blame or the credit this season, based on how things go.

"I have enjoyed it and I think it goes back to building relationships too," Bowen said. "Making sure they see me, see me watching them, seeing me out there and it is not just me in a meeting room telling them, 'Hey, on this play you do this.' There is a lot more that goes into it.

"... I think building the relationships with the guys, that is a big part of it. That last year I don't think was there, whereas this year it

is growing, and it is becoming a bigger piece for me."

was a daily sight. Folks in the organization who paid close attention were impressed by Brewer's ability to hang. Including Simmons.

"Their mindset is the same," Simmons said of Brewer and Saffold. "And when I say that, I really mean it. He has that mindset like a bigger guy, no matter how small he is. We had some great battles this camp. He got me some days, especially one-on-one blocking. And I got him some days. That's just props to him. He came each and every day to want to get better. I'd beat him and he'd say, 'Jeff, I want another rep.' That's what we look for from guys on our team, guys who want to compete."

He'll get his chance now, each week in this league, after encountering no serious threat to his starting position in camp. Brewer has done mostly good things with the Titans, but he has not yet been through a full-season rotation of dominant defensive tackles in this league nor worked to keep his weight up and his health strong amid that weekly grind. If he is what the Titans think he is, a brighter outlook for this offense line can at least be argued.

Rookie and third-round pick Nicholas Petit-Frere will still be a question at starting right tackle, but David Quessenberry gave up 11 sacks at that spot last season, per Pro Football Focus, the most among offensive tackles. Right guard Nate Davis has declared better health and expectations of a return to his 2020 form. Ben Jones keeps on trucking and leading the offense. Lewan is coming off a healthy offseason of work, not an offseason of ACL rehabilitation like a year ago, and he and Brewer can both move like few offensive linemen.

"We both have a lot of the same skill traits — both athletic, both twitchy — so us working together and putting it together, it's poetry," Brewer said. "It's gonna work every time. This whole camp, getting together and getting on the same page, when it's on all cylinders, it's teach tape."

It may not be must-see TV for Titans fans. But it's important. And if the Titans happen to score a touchdown or two Sunday, that's when fans should find No. 55. He said he is still completing the trick that got him noticed, with ease, in full pads.

"You might see something," Brewer said. "And you might be a little surprised."

AARON BREWER

AARON BREWER PREPARING TO ANCHOR THE TITANS OFFENSIVE LINE IN 2023

BY JIM WYATT TITANS ONLINE MAY 5, 2023

NASHVILLE – Since 2016 – Marcus Mariota's second year in the NFL – one man has been a fixture in the middle of the Titans offensive line.

The gritty and durable Ben Jones anchored the line at center the last seven years, rarely missing a game.

Jones, however, is no longer with the team.

Aaron Brewer knows what that means for him.

"I have been working at center right now," Brewer said this week. "And I would say that is the goal for the team right now – for me to move into the center spot and take over that role."

Brewer, who started 17 games for the Titans in 2023, said he's up for the challenge after playing guard last season.

"Center fits me well, because I'm in the middle and I'm facing those big noses, and I'm quick and I'm athletic and have natural leverage, so that's a good spot for me.

"Since I've been here, I've been in that guard/center role. In my second year, I came in a couple of games at center. Ben has just been that certified center, but I've been for sure next up at that spot."

Brewer said he learned a lot from watching Jones, a Pro Bowler in 2022 who was waived earlier this offseason.

From 2016 through 2021 with the Titans, Jones was one of one of only eight offensive linemen to start at least 96 of a possible 97 games. Jones missed five games a year ago because of a pair of concussions.

"I learned a lot from Ben," Brewer said. "Ben, he's been in the league 10-plus years, so his knowledge of the game is on another level, just going into practice, going into games. He sees defenses, and defensive coordinator's schemes – everything from pre-snap to the snap. His whole mentality about everything, how he goes about things, how he prepares, I took all that in."

Brewer, who initially joined the Titans as an undrafted free agent in 2020, has plenty of experience. Over the past three seasons, Brewer has played in 41 games, with 23 starts. In 2022, Brewer started 15 games at left guard and two at center in place of Jones.

Since 2020, Brewer has started 18 games at left guard, three games at right guard, and two games at center.

Brewer believes he's sturdy enough to anchor the line.

"I am pretty sure I'll be playing around the same weight I've been – I'm now really too light," Brewer said with a smile. "I know the media would probably say I'm about 240, 250. But I've been this weight for a minute now – 290."

The Titans will have a new-look offensive line in 2023.

Not only is Jones gone, but tackle Taylor Lewan and guard Nate Davis are no longer with the team either.

The Titans signed tackle Andre Dillard and guard Daniel Brunskill in free agency, and then drafted offensive linemen Peter Skoronski and Jaelyn Duncan last weekend.

Brewer said he's ready to do his part on the field, and as a leader.

"I was a leader coming out of college," Brewer said. "I, myself, I lead by example. So, I am going to work hard, I am going to put in the work, and if something needs to be said I'm going to be saying it.

"The culture is going to be the culture – we are built on effort and finish. That's us, and that's not going to change."

THE TITANS NEW NOT AWFUL OFFENSIVE LINE AND THE BACK FLIP THAT HELPED REBUILD IT

BY JOE REXRODE THE ATHLETIC SEPTEMBER 8, 2022

Just five teams gave up fewer than the 25 sacks the Titans allowed in 2020. Just six teams gave up more than the 47 they allowed in 2021. And just about everyone who thinks this team won't make the postseason in 2022 points to that troubled group up front.

The Titans were sacked 8.79 percent of the time they dropped back last season, which also ranked 26th in the NFL, and that's right around where you'll find them in your favorite football site's preseason offensive line rankings for 2022. Pick an advanced stat, any advanced stat — how about an average of 2.59 seconds to throw in 2021, per TruMedia, which ranked 30th in the NFL? — and the conclusion is the same. The Titans addressed this issue by swapping out a veteran for a rookie at right tackle and one of the best run blockers in the game for an undersized, undrafted 2020 free agent out of Texas State at left guard.

That last point is the external assessment of Aaron Brewer, anyway. Internally, he's part of the case for a better offensive line in 2022, a surprisingly effective offense, the avoidance of the plummet most of the NFL seems to expect from the Titans after they earned the AFC's No. 1 seed last season. Left guard play may not be top of mind for fans when Tennessee hosts the Giants in Sunday's season opener, but it's a big deal. And this is the first opportunity for Brewer to really start validating the murmurs that have been coming out of Titans headquarters for a while.

As tough as anyone we've got ...

Incredible quickness ...

He and Taylor Lewan are going to be lethal together ...

This guy's our center of the future ...

I don't care how big he is ...

For as long as Brewer starts in the NFL, be it a fraction of this season or the next 10 with some Pro Bowls sprinkled in, that's going to come up. He's listed at 6-foot-1, 295, or 21 pounds more than when the Titans signed him after the 2020 draft. It almost kept him out of the NFL. It made him consider trying to be a tight end in the NFL. It almost cost him an opportunity to play in the FBS. It kept Power 5 programs from paying any mind to him amid all the superstars at Dallas Skyline High. And if it wasn't for an eyepopping stunt he performed as a high school senior shortly before signing day in 2016, he probably wouldn't be a Tennessee Titan

Left guard Aaron Brewer is one of the Titans' most important players. (George Walker IV / USA Today)

Brewer was committed to Sam Houston State, an FCS program that will transition to FBS starting in 2023. He was known for his athletic feats, including the ability to pull off a standing back flip — impressive for anyone that size, let alone someone that size in full pads. One of Brewer's teammates took a video of him doing a flip. Brewer shared it on social media.

"I wasn't even thinking about doing anything like that, but I did it, I posted it and it just blew up," Brewer said. "Like 30 minutes later, Texas State called."

Texas State offensive line coach Adrian Mayes, in particular. He had been on the job a few days, hired by new head coach Everett Withers. Withers was brought in after a successful head coaching tenure at James Madison, which followed up his stint as Urban Meyer's codefensive coordinator at Ohio State — sharing that title with Luke

Fickell, working closely with defensive line coach Mike Vrabel.

Withers' staff had missed some official visit weekends and was scrambling to put together any kind of 2016 recruiting class. The flip wasn't the only endorsement of Brewer. Withers interviewed a student intern at Sam Houston State named Clayton Barnes for an offensive intern position with the Bobcats and asked if any of the committed Sam Houston State players might be worth a look. Barnes mentioned Brewer right away - very athletic, undersized, but also under-recruited because an injury caused him to miss the camp circuit in the summer before his senior season. Texas State got Brewer in on the last weekend for official visits before signing day.

"He did a back flip for us in the end zone," said John "Stretch" Streicher, then Withers' director of football operations and now the Titans' football development coordinator.

And pretty much from the start, Brewer was one of Texas State's best players. He started at all five offensive line positions in his four-year career — he was far better-suited to work on the interior, but he also happened to be the Bobcats' best tackle.

"Nasty disposition, phenomenal athlete, can bend, can move, can run, it was really shocking he was available to us at Texas State," said Withers, who is now chief of staff for Temple head coach Stan Drayton, another member of that Ohio State staff under Meyer. "His explosive power is as good as any big man I've ever been around. And he was just one of those guvs there wasn't a defensive lineman in the country he thought could whup his ass. Playing Arkansas, Houston, didn't matter, his competitive spirit was unquestionable. I'm trying to remember how many times I watched the tape and he actually just got beat."

Withers was fired after three seasons with a 7-28 record, though

Brewer credited him in those three years with doing exactly what a coach is supposed to do from an individual development standpoint.

"His mentality and his foundation on everything he had done and been through, it was really good for me as a young man," Brewer said of Withers. "He helped me grow as a man and as a player in every aspect of the game. That respect, that discipline he taught me, that has taken me very far."

When it was time to find out how far that might be in football, Brewer knew he probably wouldn't be chosen in the 2020 NFL Draft. He had three opportunities as an undrafted free agent. The Titans, Patriots and Falcons had done homework on him and wanted to sign him.

"Stretch having been there with Everett and those coaches that we knew, it was a no-brainer really for us, to try to add him to our roster after the draft," Vrabel said of Brewer.

The Titans and Patriots were interested in Brewer as an interior offensive lineman. The Falcons told him they wanted to look at him as a tight end after he ran a 4.79 at the Texas State pro day. And this admittedly intrigued him.

"I was real close to going there," Brewer said of the Falcons, whose new tight end coach at the time, Ben Steele, told Brewer he thought he could make the transition to that position.

And this is where Streicher — whom Vrabel had hired away from Texas State when he got the Titans job in 2018 — gave the Titans an edge.

"Stretch's relationship with Aaron was key," Titans GM Jon Robinson told The Athletic. "That always helps when the draft is over and you're in the recruiting process of trying to get guys to come here. In this case, it was advantageous to us."

Streicher talked up the organization, the opportunity at hand and Vrabel — whom Brewer now says reminds him a lot of Withers as a head coach. Streicher also told Brewer he believed offensive line was his best bet in the NFL and that perhaps he could be a starting center in the league someday.

So the Titans got him. Withers texted Vrabel this message: "You've got yourself a tough son of a bitch."

"Yeah, we think he's our kind of guy," Vrabel texted back.

Now the Titans will find out how much that means.

"In terms of the projection of where we thought he could be, I will say that when he first got here his actual play strength was better than I gave him credit for," Robinson said. "Once he grips a guy, he has the ability to control him. You never know what trajectory, what path a player will take. But he was a guy who really took to heart all the things we thought were important from a technique standpoint. He's worked on them. He's a good teammate. He's smart, all of that."

Brewer, 24, has seen action in 24 games in his first two seasons, including six starts — three at left guard and three at right guard. He has acquitted himself well as a quality backup. That alone makes the finding and landing of him in the spring of 2020 a success. And the possibility that he could eventually succeed Ben Jones at center, whenever the 33-year-old Jones decides to hang it up, means this could be one of the memorable recruitments of Robinson's tenure.

"When he lines up at center, you get a different look," Titans defensive tackle Naquan Jones said of Brewer. "He's able to put a lot of different things into his game, add a new speed aspect. He's very quick off the ball, very good leverage, and he just makes sure everything is polished as far as technique and fundamentals. Being so quick off the ball, being so powerful with it, he's not one of those guys you can just bull rush, just because he has a very strong lower body. It forces you to come off the ball and think quick, because he's gonna get on you pretty fast."

But the question right now is what Brewer can be to the 2022 team, trying for its third straight AFC South title, at left guard. He's replacing an elite NFL run blocker, the 6-5, 325-pound Rodger Saffold, which is like a scatback replacing Derrick Henry. For as bad as the Titans were at pass blocking last season, they continued to mash in the run-blocking department, even when Henry wasn't running the ball.

The preseason is a time for accolades, especially for new players or new starters whose play can't yet contradict such accolades. Brewer has received plenty, including from the compliment-stingy Vrabel, who called him "tougher than a \$2 steak."

"That's exactly what he is," Lewan said of the new guy to his right, after three strong seasons of partnering with Saffold. "The guy comes to practice every single day, gives 100 percent effort and goes. He and Rodger have a lot of similarities in their game. Obviously their sizes are different, but Brew does a lot of great things, and I'm excited to play next to him."

Brewer is also bendy like one would assume a steak at that price would be, Ben Jones saying of him: "He's by far our most athletic guy. He's special."

"He's a dog," said Titans inside linebacker David Long Jr., another undersized find who has ascended to starting status for the Titans. "He has that mentality."

Perhaps the strongest endorsement comes from the star player who battled Brewer all through camp. Jeffery Simmons and Saffold had some legendary encounters in preseasons past, some of them resulting in lost tempers. That wasn't the dynamic with Simmons and Brewer, but heated competition

TITANS BECOMING 49ERS SOUTHEAST? ARDEN KEY, DANIEL BRUNSKILL CONTINUE RAN'S RUN

BY JOE REXRODE THE ATHLETIC MARCH 16, 2023

The Titans are going for it in 2023. "It" can only realistically be considered the AFC South, but if you win that you get a home playoff game and then who knows?

You don't have to beat all the teams in the AFC with better quarterbacks than you. You have to be good good enough around your quarterback to beat three of them. Based on how the Titans have approached free agency this week, that's what they're thinking. Based on their actions in the first offseason for new GM Ran Carthon, that good quarterback, Ryan Tannehill, will be back playing out the final year of his deal. Same thing for the great running back, Derrick Henry.

(Unless the Titans trade Tannehill and move up from No. 11 to grab Kentucky's Will Levis, though it's hard anymore to find Tannehill trade partners who make sense).

Speaking of the AFC South, I doubt Duval County is fretting that edge Arden Key has moved on from the defending champion Jaguars to the Titans. But there was another Titans signing a few years ago from a divisional rival, of a guy who could outside linebacker and defensive end, that didn't get a ton of attention at the time but has had a not insignificant impact on the Titans' handling of the Indianapolis Colts since then. Key is not Denico Autry. But Key with Autry, Harold Landry and Jeffery Simmons? It's intriguing.

Agreements with Key — who was with the 49ers in 2021 — and 49ers offensive guard Daniel Brunskill, both confirmed by a team source to The Athletic, continue the run on guys who have history with Carthon. And bolster the Titans in their area of biggest need (offensive

line) and potential area of biggest strength (pass rush).

How they fit: Key is a situational pass rusher and should be the same with the Titans unless he can carve out a bigger role than that. But that's his value and that is what Bud Dupree was supposed to be for the Titans — and was at times, especially in 2021, when Dupree, Landry, Simmons and Autry overwhelmed quarterbacks for stretches like few groups in the league. The Titans needed an add like this after losing DeMarcus Walker, who signed with the Bears. The 6-5, 240-pound Key had 4 1/2 sacks in his season with the Jaguars, but he also had a pressure rate of 14.4 percent, 20th in the NFL among players with 200 or more snaps. That rate was 15 percent in 2021 with the 49ers.

Brunskill has played all over the offensive line but is a right guard by trade and figures to step in there and replace Nate Davis, who also signed with the Bears. He was the 49ers' backup center, though, and the Titans cut longtime center Ben Jones, so that's also a possibility.

2023 impact: Landry is coming off a torn ACL. Rashad Weaver will be a third-year pro and is a solid player, but the Titans need more across from Landry. Autry is in the final year of his deal and Simmons should be getting a massive extension before the season. If Key can mesh with that group and be a force in the Titans' sub package and those other guys can maintain or elevate their impact — this could be terrific signing. Brunskill, meanwhile, is going to have an opportunity to start somewhere for the Titans on their rebuilt offensive line.

If he does work out at right guard and Nicholas Petit-Frere can take a step in his second season at right tackle, and if Aaron Brewer is ready to take over at center (his ideal position), and Andre Dillard is up to his potential opportunity as the starting left tackle ... well, things are starting to look less grim. But that's a lot of uncertainty. And the

Titans would still need to draft another tackle, possibly at No. 11, and a left guard.

History: A key part of the history of both players, of course, is that Carthon knows them well. The new GM is putting his stamp on this team immediately with players he believes can add to the Titans' talent and chemistry. A bigger part of the history of both players is that they've been relatively healthy. Key, a 2018 third-round pick of the Raiders out of LSU, played in all 17 games the past two seasons. Brunskill, an undrafted player out of San Diego State who originally signed with the Falcons in 2017, did miss the first three games last season with a hamstring injury but played in all 17 in 2021.

Cap update: Key signed a threeyear, \$21 million deal with \$13 million guaranteed, according to NFL Network. That's a significant investment in a player who has bounced around, but if he works out as hoped, that's strong value, especially relative to the contract former GM Jon Robinson gave Dupree. Brunskill's contract details are not yet available.

Outlook: Will the Titans significantly revamp the offensive line after a terrible 2022? That remains a huge question. But the vision is coming into focus. The Niners and Eagles were loaded, and now some of their depth guys are getting bigger opportunities. The Titans have bolstered what could be another salty defense in 2023 without spending a ton. Now, the next question: What are they going to do at receiver?

TREYLON BURKS

TITANS' TREYLON BURKS STARTING 2023 WITH NEWFOUND CONFIDENCE AND JOYFUL APPROACH. HERE'S WHY

BY JULIAN BASENA NASHVILLE TENNESSEAN JUNE 8, 2023

Treylon Burks is having fun playing football again. Growing into his role in year two with the Tennessee Titans, Burks is focusing more on enjoying himself and playing confidently after an upand-down rookie season.

"I'm out there just having fun, playing with my teammates, just doing my job," Burks said after Wednesday's minicamp practice.

According to Burks, Rob Moore, the Titans wide receiver coach, has been key to his shift in attitude. Out of everything he's learned from the former All-Pro wideout, Burks said Moore has improved his confidence most.

Playing fast, having fun and worrying less about mistakes are areas Burks has seen significant growth. In his rookie year, Burks said he never truly grasped the approach until the end of the season.

"I was just like, 'if it happens, it happens — just move on,'" Burks said.

To start 2023, Burks has recaptured a more aggressive style of play, hunting for contested passes under duress. He's shown some of his ability during minicamp this week.

"That's just stuff that I've grown up (doing) before getting here," Burks said. "It just took time for me to relax and get back to myself and now I'm able to do that."

"It comes from confidence," Burks said, " ... me having confidence going up making those balls and not thinking too much during the route. Just running the route,

having fun, going up and making a play for the team."

His early improvements in 2023 are in contrast to his struggles throughout his rookie season.

Burks, a first-round draft selection in 2022, was thrust into a major receiving role at the start of his career and endured several setbacks. Billed as the replacement for A.J. Brown, Burks missed the majority of his first minicamp and OTAs because of asthma-induced breathing issues.

Due to other ailments, Burks appeared in 11 games (six starts) and recorded 33 catches for 444 yards. He suffered a toe injury that sidelined him for multiple weeks and was also subject to the Titans' quarterback turnover after Ryan Tannehill went down with injury.

Burks' best performances came when quarterback play and attitude were at their best. With Tannehill healthy in Week 11, Burks caught seven balls for 111 yards.

Burks believes Tannehill and additional veteran guidance can build his confidence further.

"That helps out a lot just because (Tannehill) knows what he's talking about so I listen." Burks said. "I haven't been in the league as long as he has just hearing from him and hearing from all the older guys has helped me."

TITANS WR TREYLON BURKS ARRIVES TO OTAS AFTER 'CRAZY' FLIGHT, IMPRESSES QB RYAN TANNEHILL WITH IMPROVEMENT

BY GRANT GORDON NFL.COM JUNE 1, 2023

Whether it was by land, air or sea, Treylon Burks was going to arrive on time for Tennessee Titans organized team activities earlier this week.

Due to the domino effect of a delayed flight, Burks was forced to make alternate arrangements in the form of flying into Tennessee via a small Cessna.

It was an example of Burks' dedication, but an uneasy journey nonetheless for the 2022 first-round pick who has arrived at OTAs ahead of a season in which he aims to arrive as a viable No. 1 WR for Tennessee.

"That was kind of crazy though," Burks said, via PaulKuharsky.com. "It was real crazy. But I mean, you got to do what you got to do."

The 6-foot-3, 225-pound Burks had his flight from Dallas to Arkansas delayed, thereby meaning his connection to Nashville would be missed, Kuharsky reported. So, after much ado attempting to find a private pilot, Burks landed with Zach Davis. However, it was a tight squeeze of a flight for the bigbodied wideout.

"It was actually the day before where my agent called the guy, but I didn't know the plane was that little," Burks said. "I just thought it was maybe like a little jet or something. Then when we get there, it's just crazy, you know? Everything was alright."

All's well that lands safely, though, and Burks has hit the OTA practice field running ahead of a pivotal season.

Tennessee has a dearth of talent in the WR corps and Burks will need to make some strides in Year 2 after a disappointing rookie campaign.

Though it's merely the spring, so far so optimistic for Burks in the eyes of his quarterback Ryan Tannehill.

"Treylon's grown a lot," Tannehill said this week. "I'm really excited about what I've seen from him. He's flying around."

There was no pun intended by Tannehill, but flying around has been a theme for Burks so far, and that's promising for the Titans.

Burks was selected by the Titans after they traded A.J. Brown to the Philadelphia Eagles.

Following a trade that was largely panned and hoisted undo pressure upon Burks' shoulders, the Arkansas product struggled along with the rest of the 2022 Titans offense. Burks, who deals with asthma and was sidelined with a concussion last year, played in 11 games as a rookie and finished with just one touchdown off 33 catches for 444 yards.

With a year under his belt, though, Burks is impressing early in the offseason.

"He's moving fast," Tannehill said.
"He's moving efficiently. He's coming out and he's working. He's in shape. All great things obviously. He's been able to catch the ball and get open his whole time here, but all the little things that go along with playing the position, being able to see the field, understand the full concept, as opposed to just a route. How he fits in the whole picture. All those things.

"I think he's playing with a lot of confidence right now. So, just want to keep him going, keep him growing. He's doing a lot of really, really good things right now. I'm really happy with his growth and want to keep pushing forward."

Burks is flying high so far in 2023, but just how high won't be seen until the season kicks off in September.

NEW TITANS WR TREYLON BURKS PUTS HIS BOOTS ON THE GROUND IN NASHVILLE, READY TO WORK

BY JIM WYATT TENNESSEETITANS.COM APRIL 29, 2022

NASHVILLE – Decked out in cowboy boots, jeans and a dapper white sports coat, new Titans receiver Treylon Burks stepped off the team's private jet on Friday looking – and sounding – the part.

The boots, by the way, weren't just for show for his trip to Music City. Burks, in fact, has several pairs, including ostrich, lizard and snake skin boots.

"I'm just a boots guy," a smiling Burks, who likes to hunt hogs as a hobby, said as he walked through the Titans locker room. "I like my boots."

After being drafted 18th overall by the Titans in Thursday night's NFL Draft, the former Arkansas receiver arrived in town today and said ready to get to work.

"Honestly, words can't explain the feeling I have right now," Burks said. "I am thankful to be here, and for having the chance to live my dream. I just want to do everything God has put in front of me, and attack it like I am.

"I'm happy to be here. I knew that (the Titans) liked me, just from the one-on-one visit that I had with them. But I just played it as: I am just going to let God take care of everything and wherever I go, I am going to be blessed to go there. Now, I feel like I'm blessed to be here, and I'm ready to get to work."

A 6-foot-3, 225-pounder, Burks caught 66 passes for 1,104 yards and 11 touchdowns for the Razorbacks in 2021 to earn first-team All-SEC honors – and get the attention of NFL teams.

During the pre-draft process, Burks said he visited 14 different teams, including the Titans.

"I went three weeks straight flying," Burks said. "I was all over the place, going from one place to the next. I racked up a lot of flying hours."

Burks felt like there was something special in Tennessee, who traded up from the 26th pick – while dealing receiver A.J. Brown to the Eagles in the process – to get him.

As Burks walked the hallways at Saint Thomas Sports Park on Friday, he said he felt comfortable. He was on his way to Nissan Stadium, set to return to the facility for a press conference later today.

"Just how Coach (Mike) Vrabel runs things, and everybody else in the organization, the mentality in the locker room and on the field and practices, I like it," Burks said. "It's about business, going about your business the right way and everything else will take care of itself.

"Just walking around the facility today, being a part of it now, it is a lot different. I am not uptight, all of that. I am comfortable that I am finally here, and I'm ready to get to work."

Titans controlling owner Amy Adams Strunk sent the team's private jet – complete with a Titans logo – to Searcy, Arkansas, this morning to pick up Burks at 11 a.m.

He landed in Nashville around 11:45.

"Just being on that jet, and coming here, that was pretty cool," Burks said. "I am so thankful.

"I am going to go to work every day and take care of my business. I am going to be that team player that is going to motivate everyone around me, that's just who've I've always been. As a young boy playing peewee ball, I feel like I tried to establish myself as a hard worker." Before heading to Nissan Stadium, Burks tackled one more topic during a quick interview on Friday: Hog hunting, as mentioned previously.

Yes, it's true.

"My favorite hobby is hog hunting," Burks said with a smile. "When I was like six years old, we would go out and hunt hogs with my uncle's friends and I just fell in love with it and have been doing it ever since.

"We use dogs, and a knife," Burks continued. "The dogs go out there and bait them, and we come in behind them and catch the hog – and depending on how big it is – we decide whether we kill it or not."

Burks smiled when asked the size of the biggest hog he's ever battled.

"450 (pounds)," he said.

"There was one time when (a hog came after us), but we got up the tree, so it couldn't get us," Burks said, smiling bigger. "It was an adrenaline rush for sure."

Kind of like landing in the NFL.

TREYLON BURKS

TITANS WR TREYLON BURKS ARRIVES TO OTAS AFTER 'CRAZY' FLIGHT, IMPRESSES QB RYAN TANNEHILL WITH IMPROVEMENT

BY GRANT GORDON

NFL.COM

JUNE 1, 2023

Whether it was by land, air or sea, Treylon Burks was going to arrive on time for Tennessee Titans organized team activities earlier this week.

Due to the domino effect of a delayed flight, Burks was forced to make alternate arrangements in the form of flying into Tennessee via a small Cessna.

It was an example of Burks' dedication, but an uneasy journey nonetheless for the 2022 first-round pick who has arrived at OTAs ahead of a season in which he aims to arrive as a viable No. 1 WR for Tennessee.

"That was kind of crazy though," Burks said, via PaulKuharsky.com. "It was real crazy. But I mean, you got to do what you got to do."

The 6-foot-3, 225-pound Burks had his flight from Dallas to Arkansas delayed, thereby meaning his connection to Nashville would be missed, Kuharsky reported. So, after much ado attempting to find a private pilot, Burks landed with Zach Davis. However, it was a tight squeeze of a flight for the bigbodied wideout.

"It was actually the day before where my agent called the guy, but I didn't know the plane was that little," Burks said. "I just thought it was maybe like a little jet or something. Then when we get there, it's just crazy, you know? Everything was alright."

All's well that lands safely, though, and Burks has hit the OTA practice field running ahead of a pivotal season.

Tennessee has a dearth of talent in the WR corps and Burks will need to make some strides in Year 2 after a disappointing rookie campaign.

Though it's merely the spring, so far so optimistic for Burks in the eyes of his quarterback Ryan Tannehill.

"Treylon's grown a lot," Tannehill said this week. "I'm really excited about what I've seen from him. He's flying around."

There was no pun intended by Tannehill, but flying around has been a theme for Burks so far, and that's promising for the Titans.

Burks was selected by the Titans after they traded A.J. Brown to the Philadelphia Eagles.

Following a trade that was largely panned and hoisted undo pressure upon Burks' shoulders, the Arkansas product struggled along with the rest of the 2022 Titans offense. Burks, who deals with asthma and was sidelined with a concussion last year, played in 11 games as a rookie and finished with just one touchdown off 33 catches for 444 yards.

With a year under his belt, though, Burks is impressing early in the offseason.

"He's moving fast," Tannehill said.
"He's moving efficiently. He's coming out and he's working. He's in shape. All great things obviously. He's been able to catch the ball and get open his whole time here, but all the little things that go along with playing the position, being able to see the field, understand the full concept, as opposed to just a route. How he fits in the whole picture. All those things.

"I think he's playing with a lot of confidence right now. So, just want to keep him going, keep him growing. He's doing a lot of really, really good things right now. I'm really happy with his growth and want to keep pushing forward."

Burks is flying high so far in 2023, but just how high won't be seen until the season kicks off in September.

HOW TITANS GM RAN CARTHON GOT HIS DREAM JOB

BY TURRON DAVENPORT ESPN SEPTEMBER 4, 2023

NASHVILLE, Tenn. -- As Ran Carthon was being introduced as Tennessee Titans general manager in January, his mind flashed back to 2003.

The thought brought a smile to his face. Carthon was a senior at Florida when his then-girlfriend, Heaven, asked him what he wanted to do for a living.

"I told her, 'One day I want to be a GM of an NFL football team,'" Carthon said. "She later told me that she almost stopped dating me because she never met somebody that lived in la-la land."

Carthon thanked myriad people during his speech before he smiled at Heaven, who's now his wife, and said "Honey, today that dream comes true."

Carthon became the fifth GM of the Titans since the franchise moved to Nashville in 1997, achieving a goal dating back to childhood. It was an arduous process. He employed unconventional methods to get his foot in the door after spending 2004 to 2006 as a running back with the Indianapolis Colts before finishing the second half of his third and final season with the Detroit Lions.

"He can connect with anyone," Houston Texans coach DeMeco Ryans said of Carthon, whom he worked with in San Francisco. "Everybody is Ran's best friend. He's ... very relatable, very personable."

Former Colts running back Ran Carthon rushes for a game-winning touchdown in the fourth quarter against the Jacksonville Jaguars in 2005. John Harrell/AP

CARTHON'S PASSION FOR scouting started in 1995, when he

was 14 years old and studying draft previews. When draft day came, he and his younger brother would record the all-day event on their VCR. Carthon watched each selection, rewinding and scribbling the picks on his "little legal pad."

That passion only grew in Indianapolis.

Future Hall of Famers like quarterback Peyton Manning and running back Edgerrin James were pivotal for his development on and off the field. He had to be ready for Manning's famous "Omaha" calls at the line of scrimmage, constant audibling and knowing everyone's job on any given play.

"You can't just know your spot when playing with a guy like that," Carthon said. "You have to know what everybody is doing.

"It opens up your eyes from the vantage point of being a talent evaluator, being able to understand who is making the mistake, who is right, who is wrong."

Even as a player, he scoured advanced scouting reports. James was impressed with the way Carthon read every report and evaluated film, calling his former teammate "a student of the game."

"Ran, he was going a little bit deeper," James said. "He's studying the sheets and really knew everything when he didn't have to."

Carthon was first exposed to the NFL personnel world when he was in college. The New York Jets staff visited Florida for pro days, and his father, Maurice -- a former NFL fullback -- was a member of the Jets' coaching staff. They ended up putting Ran to work as he timed the 40-yard dash and tabulated results. He also would meet with the coaches and watch film.

"That was my introduction to the business side of it and not just be a fan of the draft," Carthon said.

As Carthon's playing career was ending, he knew he had to create

connections that would help him take steps toward becoming a GM - including taking workouts to network to set -- but little did he know, it would be the key to his future.

THE WORKOUT CARTHON took with the Atlanta Falcons might have been the most valuable. He was able to establish a relationship with thengeneral manager Thomas Dimitroff, and that led to a scouting job in 2008.

He spent four seasons attending games, practice sessions and studying prospects' tapes.

Carthon's next job was director of player personnel with the Rams from 2012 to 2016. He was still a scout, but he was also in charge of pulling together reports from other scouts and coaches to present to the general manager and head coach.

The most pivotal move came in 2017 after he joined the San Francisco 49ers as director of propersonnel. Carthon was required to have extensive knowledge of all 32 NFL rosters.

"I came from a good situation in San Francisco," Carthon said. "It was a really great building with a lot of strong relationships there."

Carthon went on to become the director of player personnel in 2021, a move that put him on track to become a GM.

"Ran's had a tremendous amount of experience in a variety of roles," 49ers general manager John Lynch said. "He did a tremendous job in our pro department. Then we wanted him involved in more than just the pro department because he was worthy of that. So Ran got involved in our college process."

The 49ers selected former Louisiana running back Elijah Mitchell in the sixth round of the 2021 draft, in part, because Carthon pushed for it. The football research and development manager, Demetrius Washington, came to Carthon saying his numbers were telling him Mitchell was the

best outside zone running back in the draft, but he wanted Carthon to watch the game film.

Carthon agreed with Washington, and they took their findings to 49ers coach Kyle Shanahan. DeMeco Ryans, who was the defensive coordinator at the time, agreed as well, and the 49ers selected Mitchell instead of a linebacker they originally focused on selecting.

Injuries to running backs Raheem Mostert and Jeff Wilson Jr. thrust Mitchell into duty in 2021, where he rushed for 963 yards and five touchdowns as a rookie in 11 games and helped push the 49ers to the NFC Championship Game.

San Francisco's success in the draft and free agency led to a Super Bowl appearance in 2019 and back-to-back NFC Championship Game appearances in 2021 and 2022. The 49ers' winning ways landed Carthon in the conversation for multiple general manager roles.

CARTHON INTERVIEWED FOR the general manager position with the Chicago Bears, New York Giants and Pittsburgh Steelers in 2022.

The opportunity to become the Titans' general manager may not have been possible if Carthon didn't attend. The NFL Front Office Accelerator program in December. The program is designed to enhance opportunities for diverse front office prospects to strengthen relationships with club ownership and executives.

"The goal of our accelerator program is to foster relationships between owners and potential candidates for front office positions," said Steelers president Art Rooney II, chairman of the NFL Diversity, Equity and Inclusion Committee. "Both the clubs and the accelerator participants understand the importance of the exposure, professional development and networking opportunities."

The accelerator program put candidates like Carthon in a meet-

and-greet setting with NFL team leadership groups.

"I am extremely appreciative to commissioner [Roger] Goodell, [NFL chief diversity and inclusion officer] Jonathan Beane and all those beautiful people at the league office there that spearheaded the program," Carthon said.

"It works. I'm here in part because of it, so it works."

During the program, Carthon was encouraged to meet with the Titans leadership panel that included controlling owner Amy Adams-Strunk, president/CEO Burk Nihill and chief external and league affairs officer Adolpho Birch III.

"What impressed me the most was his growth mindset and clear vision," Adams-Strunk said of Carthon.

Adams-Strunk was also struck by Carthon's "ability to connect" with the Titans' leadership group.

Developing relationships has always been one of Carthon's strengths, going all the way back to his time in Gainesville, Florida, where he was nicknamed, "The Mayor."

"He gets to know people in a really authentic way," Lynch said. "I can't tell you how many times I was like, 'Ran, I need you to go find this out.' He'd always deliver because people connect with Ran."

When Carthon landed his first scouting job, there were three Black general managers (Ozzie Newsome, Baltimore Ravens; Rick Smith, Texans; Jerry Reese, Giants) in NFL history.

Now he's one of eight in the NFL.

"There have been plenty of men that have come before me that have laid this foundation," Carthon said. "It is paramount in my mind to do the work and be successful in order to leave the door open for other young Black men that are coming behind me."

Titans general manager Ran Carthon has made several key additions in Tennessee since taking over the role in January. George Walker IV/USA TODAY Network

CARTHON WAS TESTED immediately in his new role. The Titans entered the offseason with multiple holes to fill -- including retooling the offensive line, adding playmakers to an anemic offense and replacing free agents that went on to other teams -- with limited cap space.

Under Carthon's leadership, the Titans added low-cost starters for a franchise with approximately \$14.4 million left of a possible \$224.8 million salary cap for 2023.

"He's a guy that's motivated for the right reasons to do what he does best, evaluate football players," Miami Dolphins coach Mike McDaniel said of Carthon, who he knows from his days as 49ers offensive coordinator. "He has a great scope of what it takes for a team to win and all the different variables that are encompassed in that."

Carthon opened the line of communication with defensive tackle Jeffery Simmons' agent, Paul DeRousselle, about a contract extension soon after he got the job. Simmons had already made it clear after the 2022 season finale that he wanted a new deal to stay with the Titans and didn't want to play on the franchise tag.

"When I first met Ran, he told me I would be here in Tennessee," Simmons said. "I would say Ran kept his word."

The two parties kept the communication going through free agency and brokered a deal that made Simmons the highest-paid player at his position at the time with a four-year, \$96 million extension through the 2027 season.

"[Negotiations were] collaborative and never combative," DeRousselle said. "We never got away from the purpose. We didn't negotiate through the media. We just did good, clean business."

Then the focus turned to the draft in April where the Titans held the No. 11 pick. Carthon said he woke up at 3 a.m. and struggled to go back to sleep one of the nights leading up to the draft because he wondered who would be there when the Titans were on the clock.

That No. 11 pick ended up being Northwestern offensive lineman Peter Skoronski, a player they thought would be gone.

Carthon was excited when they were put on the clock. He likened the moment to when a player scores their first touchdown and does a dance to celebrate before the coach tells him to act like he's been there before.

"I told Ran, you never forget your first [pick]," Titans coach Mike Vrabel said.

The Titans still needed to address the wide receiver position after finishing 30th in receiving yards last season. Carthon decided to play the long game, trusting his belief an option would open as teams continued to churn their rosters.

Then the Arizona Cardinals released two-time All-Pro receiver DeAndre Hopkins in late May. Tennessee moved in quickly by hosting Hopkins on his first free agent visit in June. As Hopkins waited to make his decision, Carthon had to free up cash.

Five-time captain Kevin Byard was asked to take a pay cut earlier in the offseason but he refused. Carthon and the Titans went back to Byard in July about restructuring his deal.

This time it was a success.

The Titans were able to sign Hopkins to a two-year deal worth \$26 million a little over a month after they first brought him to Nashville.

Carthon breathed a sigh of relief before speaking to the media on Day 1 of training camp. He called the process of signing Hopkins "a long date."

The ever evolving roster construction process came to an end as the Titans released their initial 53-man roster. There's still more work to be done but after seven months into the job, Carthon is comfortable with the group he has in place.

"I'm in a lucky spot to come into a place that's pretty much established and has a culture." Carthon said. "Myself, [assistant general managers] Chad [Brinker] and [Anthony Robinson], we get to come in and add our flavor, bring it all together. It's a collaborative effort."

RAN CARTHON

RAN CARTHON SHARES WHAT HE'S THINKING ABOUT FUTURE FOOTBALL PLANS AND THE MUSIC CITY

BY JULIE BROWN PATTON CITY LIFESTYLE MAY 30, 2023

Ran Carthon became the Tennessee Titan franchise's 14th general manager in January.

Previously, he served for two seasons as director of player personnel with the 49ers after handling five seasons as the director of pro personnel in San Francisco.

Ran, 42, was one of seven candidates to interview for the position with the Titans. "I want us to build the best team possible – a competitive, sound football team that Nashville and other surrounding areas are proud of," he says.

"We're excited to add Ran to our organization," Titans Controlling Owner Amy Adams Strunk states. "He brings a variety of valuable experiences to our team. I was impressed with his natural leadership qualities and ability to connect with people. With talent evaluation being critical to this role, the roster they've built in San Francisco stands out. He played an important role there constructing one of our league's best teams."

Ran's father, Maurice, also played in the NFL with the New York Giants and Indianapolis Colts.

Ran himself played running back for University of Florida and signed as an undrafted free agent with the Indianapolis Colts in 2004. He played for three NFL seasons with the Colts and Detroit Lions.

This new Titans' leader says he doesn't miss playing as much as he misses locker room camaraderie. "In my new role, I have to leave the locker room more to the guys and let it be their personal space."

So far, he says one of the toughest parts of his new job is being away from his family. "In terms of the job, I've been doing this for a while, but I knew things would come up that I had no experience with. In those cases, you lean on your mentors and people who've been there."

Football executives and former players Martin Mayhew and John Lynch Jr. are a couple of the advisers with whom Ran says he's fortunately collaborated.

Regarding Ran's main considerations heading into the NFL draft as a first-year general manager, he says, "The cool thing about this experience was having a partner in Mike Vrabel. He's done it all before. Of course, there was pressure because this was my first time facilitating an NFL Draft as a general manager, but I had a lot of experience around me to lean on and bounce ideas off of.

We also had to just trust our board, and not allow outside circumstances dictate our plan. I think we did that well."

Ran says he's looking forward to exploring Nashville. "I've found a few places I already frequent, so I'm excited to keep growing that list."

Regarding hobbies, Ran quips, "If you ask my wife, she'll tell you I have no hobbies. I have no life outside of my family and football. I do like music, though. I'm not musically inclined myself, but I appreciate it."

He says he relishes being around creators, so when he goes to Miami in the summers, he joins studio artists to just watch them create their music. "I'm looking for a studio in Nashville to engage with and spend time drawing inspiration from artists and musicians," he announces.

Ran's charitable interests lie in taking action on things that touch his heart. "I always want to lend a

hand and show up for things that make an impact," he adds.

A good example of Ran's idea of support is the "Fatherhood Ticket Program" he created in Atlanta, which gives two tickets and two sideline passes to a deserving father.

"Usually kids write-in and tell us why their dad deserves it. We hear those stories about single parent households where dad wasn't really involved, but you rarely hear the stories about where dad was involved and played a big role. It's a great way to celebrate the men who are stepping up to fill such an important role in a kid's life. I definitely want to bring the Fatherhood Ticket Program to Nashville. I think the community will love it," he says.

Regarding how his family's brood is getting acclimated, he says, "Our daughter is going off to college this year. I also have an assistant general manager in my house. My oldest son, at 6 years old, critiques every signing we do and every draft pick. My kids are amazing. I love spending time with them. Our house is always busy, and no one is short on opinions."

He shares that he met his wife, Heaven, during college in a Haitian-Creole class.

Ran's Father's Day tradition? "It's the best. I like to just chill out for the day. The kids will bring me breakfast and then I just have a relaxing day for myself."

FROM THE SENIOR BOWL: TITANS GM RAN CARTHON LIVING HIS CHILDHOOD DREAM WHILE KEEPING HIS FOCUS ON THE "MAIN THING"

BY JIM WYATT TENNESSEETITANS.COM JANUARY 31, 2023

MOBILE, Ala. – Way back in middle school, Ran Carthon did his homework leading up to NFL drafts.

The son of an NFL player, Carthon used to go to the local convenience stores and buy all the magazines – Athlon Sports, Street & Smith, etc. He researched the prospects, and the teams.

And then on draft nights, he'd get out a legal pad and try to predict the NFL landing spots for players.

"I didn't know what I was doing at the time," a smiling Carthon said from the Senior Bowl on Tuesday. "I didn't realize there was a career based on this when I was doing it. Back then, it was just something I liked doing. I think I recorded every draft from '95 or '96 up until the year I came out in '04."

Later, after his own college and NFL playing career, Carthon began taking things even more seriously. When he went back to the University of Florida to get his degree, he got his big break.

He credits former Gators coach Urban Meyer for giving him a chance to help out with the staff, and after one Florida Pro Day, he met with some NFL scouts, and he began to make connections.

All of that helped lead Carthon to where he is today – general manager of the Tennessee Titans.

On Tuesday, Carthon was on hand for his first Senior Bowl as a GM.

The Titans hire Carthon, who spent the previous six seasons with the 49ers and prior to that worked with the Rams and Falcons, two weeks ago.

His world has been a whirlwind since.

Here at the Mobile Convention Center and at Hancock Whitney Stadium on the campus at the University of South Alabama, it's included a lot of handshakes and hugs from those wishing him congratulations.

"I think it goes back to the moment the news broke," Carthon said. "From the moment the news broke to the time I boarded my flight back to San Jose – a matter of maybe an hour-and-a-half – when I got on the plane, I had 600 text messages. It's just a testament to the relationships I've build around the league. Everyone knows my nature is to be low-key, off the grid. One of my buddies from another team told me: Those days are over. But I know it's coming from a good place. People are generally happy for me and happy for me to get this opportunity and it's been coming from guys I look up to in the industry to guys I have mentored.

"It has been great, but you'll hear me say constantly: I just want to keep the main thing the main thing. So being out here on the football field, being around talent, being around the staff, that is getting back to the main thing for me."

Carthon, who spent the previous two seasons as Director of Player Personnel for the 49ers, had traveled to Mobile in the past to scout players.

On Tuesday, Carthon said he feels like he's made great progress in getting more familiar and comfortable, and on the same page, with those he's now working with, from head coach Mike Vrabel and members of the team's scouting staff, who also made the trip here from Nashville.

He's also learning the prospects better as well.

So, what's Carthon looking for in future Titans?

"From a physical attributes standpoint, you want guys that are tough and physical," Carthon said. "But more than anything you want guys that love football. You want guys who are passionate about it, that football is life, and that is what they live for – they live to play this game.

"I'll give you an example: Fred Warner, who is one of the elite players in our league, he is never not in the building. And even after he got paid, he is never not in the (49ers) building. We have guys like that who are currently on our team. We just want to add more guys like that."

Carthon, who has spent time with prospects in interviews, is quick to point out he's just part of the team, despite his big title.

He's made that clear at Saint Thomas Sports Park from the day controlling owner Amy Adams Strunk hired him to replace Jon Robinson.

"One of the young guys in the office said to me: I'm excited to work for you," Carthon said. "And I stopped him and said, "No, work with.' We are in this together. I am in this position, yes, and I embrace it. But this is a collective thing. I don't have all the answers and I am not going to always be right just because of the title I have. It is going to be collaborative - I want to hear what the scouts have to say. They have the most exposure to (the players), so I want these guys to feel very much a part of it. We're going to be a partnership."

After this week's Senior Bowl, the Titans will continue the work leading up to April's NFL Draft. The NFL Combine in Indianapolis is a month away, and Pro Days are on the horizon.

The team has some tough decisions to make regarding current players, and new additions, in free agency. Carthon wants to do his part to help take the Titans to the next level.

"It has been a good team here, a competitive team, a winning team," Carthon said. "I have been brought in to help elevate that and bring another component to it. So, I am here to partner with Mike and partner with Ms. Amy and work with these scouts and do our part in taking the Tennessee Titans to the next step."

TITANS' 1ST BLACK GM SAYS HE STANDS ON 'SHOULDERS OF GIANTS'

BY TERESA M. WALKER ASSOCIATED PRESS JANUARY 20, 2023

NASHVILLE, Tenn. (AP) — Ran Carthon looked up, pausing before answering a question his aunt warned would come.

He is the first Black general manager in the history of the Tennessee Titans, a franchise founded in 1960 as the then-Houston Oilers in the original American Football League.

"I understand I'm standing on the shoulders of giants, and there have been plenty of men that have come before me that have laid this foundation that allowed me to be in this spot," Carthon said Friday at his introductory news conference.

Carthon, who turns 42 in February, has been too busy putting himself in this position and hadn't had time to contemplate the history of the moment. Not after a whirlwind week of interviews, a wild-card playoff victory with the San Francisco 49ers and accepting his new job.

Becoming an NFL GM had been Carthon's only goal after he went from undrafted rookie running back out of Florida to a brief playing career before front-office jobs in Atlanta and with the Rams and the 49ers.

"It's paramount in my mind to do the work and be successful to leave the door open for other Black men that are coming behind me because there are a lot of talented young Black men who can do the job," Carthon said. "They just need the opportunity."

The Titans made Carthon the sixth person of color among the past eight GMs hired, and he now is the NFL's eighth Black general manager and ninth person of color overall.

The NFL has held two accelerator programs since late May to promote more minority candidates for front-office jobs. Carthon said he met Titans controlling owner Amy Adams Strunk and Burke Nihill, the team's president and CEO, during the owners' winter meetings in December.

For Strunk, the hiring moved quickly starting Jan. 12. The Titans interviewed two internal candidates, and Arizona hired their director of player personnel, Monti Ossenfort, on Monday.

Carthon interviewed with the Titans on Jan. 13 in Nashville, flew back for the 49ers' wild-card win over Seattle, then returned to Nashville for a second interview Tuesday. He learned he was being offered the job while at the airport.

He replaces Jon Robinson, fired Dec. 6 in his seventh season in the midst of what wound up a sevengame skid as Tennessee finished 7-10. The Titans missed a third straight AFC South title with a loss in the regular season finale in Jacksonville.

Strunk said Carthon stood out as the clear choice with his background as a former player who grew up around the game. Carthon's father, Maurice, not only played in the NFL but also coached with seven different teams.

The Titans also liked Carthon's record of success evaluating talent as a pro scout for the Atlanta Falcons starting in 2008, as director of pro personnel for the Rams between 2012 and 2016 and his last six seasons with the 49ers, the last two as director of player personnel.

"We called as many potential references as we could find to learn more about Ran as a person, talent evaluator and leader," Strunk said. "Whether current and former colleagues, the scouting community, the former teammates, the feedback was unanimous. Ran is exceptional."

Carthon, who also interviewed last year for general manager jobs with Chicago and the New York Giants, said his vision for the franchise includes lifting trophies and holding parades in Nashville. Strunk said she has those same high expectations despite how this last season ended.

"We have some big questions to answer offseason, but I'm excited for what the future brings," she said.

The Titans are projected to be \$23.3 million over the 2023 salary cap by Spotrac.com. Both quarterback Ryan Tannehill and two-time NFL rushing champ Derrick Henry, who finished second in the league in rushing in 2022, are going into the final seasons of their current contracts.

Two-time Pro Bowl defensive lineman Jeffery Simmons has made clear he wants an extension. The Titans also hold the No. 11 overall pick in the April draft.

Carthon and coach Mike Vrabel, 48-34 in his five seasons in Tennessee, both emphasized their plans to collaborate on roster building down to position coaches working with scouts to identify talent.

"We got a lot of work to do," Vrabel said. "We're excited to get to work on that."

AFTER A GRAND ENTRANCE, NEW TITANS GM RAN CARTHON READY TO GET TO WORK

BY JIM WYATT TENNESSEETITANS.COM JANUARY 19, 2023

NASHVILLE — Ran Carthon made a memorable entrance on his first day on the job.

After being named general manager of the Titans earlier in the week, Carthon received a rousing, celebratory welcome to Saint Thomas Sports Park when he walked through the doors on Thursday afternoon.

"I've never had a party this big," Carthon said as he flashed a big smile.

Titans controlling owner Amy Adams Strunk then officially introduced Carthon, formerly director of player personnel with the San Francisco 49ers, to employees of the team.

Carthon, accompanied by his wife and children, seemed to be taken by surprise by the gathering, as members of the organization filled the lobby and lined the staircases of the recently renovated MetroCenter facility.

Carthon then addressed the crowd, and said he's ready to get to work.

"We are all here, rowing in the same direction," Carthon said, "and we all want to hoist the Lombardi (Trophy) one day. All of us play a part in that. So, I am here to do the work. I am willing to do the work. And I look forward to working with everybody."

Strunk, who led interviews with seven candidates since the end of the 2022 season, informed Carthon earlier this week he'd been chosen as the team's next GM.

"How do you feel about being the Titans general manager?," Strunk asked Carthon when delivering the news. "Well, we'd love to have you."

Carlton flew to California after his second interview in Nashville, and he returned with his family on Thursday.

After making a grand entrance, Carthon made the rounds in the building, going from the locker room to the team's indoor practice facility to the C.O. Brocato Draft room to his new office.

"The welcome, walking in," Carthon said. "It just makes everything that I thought when I met (for the interview) real, and it confirms this is a great place, and we're going to do some great things together here. I am excited."

Carthon will be introduced to Nashville media at his introductory press conference at noon Friday at STSP.

SHYHEIM CARTER

PERSEVERANCE PAYS
OFF: TITANS DB SHYHEIM
CARTER SHED TEARS OF
JOY AFTER MAKING HIS
LONG-AWAITED NFL
DEBUT

BY JIM WYATT TENNESSEETITANS.COM OCTOBER 5, 2023

NASHVILLE – Shyheim Carter admits his emotions got the best of him on Sunday.

But who could blame him?

After four teams, after three seasons on and off practice squads, and after being waived eight times in his career, the Titans defensive back made his NFL debut on Sunday at Nissan Stadium against the Bengals.

Carter took a moment to let it soak in.

"A few tears were shed," Carter said with a smile. "It was so surreal. ... Honestly, just watching God work, seeing Him unfold everything. It was able to bring me tears of joy and put a big smile on my face."

Carter played 11 snaps at safety against the Bengals, and 11 more on special teams, where he was credited with a tackle.

Carter is currently a member of the team's practice squad, but he was a gameday elevation for the Cincinnati game.

Carter initially joined the NFL in 2020 as an undrafted free agent with the New York Jets. He's spent time on practice squads with the Jets, Falcons, Texans and Titans over the past four seasons. He's been with the Titans since the end of the 2021 season, but he's been on and off the practice squad during that stretch.

Carter never gave up, which is why his coaches and teammates were so happy for him on Sunday.

"All the credit goes to him, the time and perseverance," Titans safeties coach Scott Booker said of Carter.

"He's a guy who is always very positive in meetings, a professional as far as coming and working and learning multiple positions. Myself, his teammates, everybody was really happy to see him out there. It was a very big deal for him, personally, to be out there, and it was great to see as his coach."

Titans cornerback Sean Murphy-Bunting said he talked to Carter about his accomplishment before the game. Carter was officially elevated on Saturday, and he reverted to the practice squad after the game.

"I didn't realize the journey he went through," Murphy-Bunting said. "He showed me all the teams (he's been with). ... I felt excited for him, because I know how hard he works day in and day out. ... He shows up to work like he's starting every day. It's definitely a great feeling, a grateful feeling."

Carter was a star in both high school and college.

At Kentwood (La.) High School, where he played both quarterback and cornerback, he was named class 1A Offensive MVP by the Louisiana Sports Writers Association and the Louisiana Football Coaches Association in 2014 and 2015. As a senior, recorded 57 tackles and five interceptions, while adding 2,443 passing yards, 1,648 rushing yards and 30 total touchdowns on offense.

In four seasons at the University of Alabama, Carter appeared in 50 games with 23 starts and tallied 101 tackles, six tackles for loss, three interceptions with two returned for touchdowns, 21 passes defensed and two forced fumbles.

Prior to being signed by the Texans in 2021, after previous practice squad stints with the Jets and Falcons, Carter spent the spring working as a graduate assistant at Alabama under his former head coach, Nick Saban.

"I think Shyheim Carter would fit in probably one of the top two or three players on the team from a knowledge standpoint," Saban said prior to Carter's last season at Alabama. "He can answer every question in a meeting about every position...I think that's what creates a lot of diversity for him as a player, to be able to play multiple positions because he's very smart and it means something to him."

Carter has proven that with the Titans.

After getting his first taste of regular season action on Sunday – before then his game action came in the preseason – Carter is as hungry as ever.

His plan: Keep working.

"I come in (every day) not knowing if I'm going to be elevated, if I'm going to be on the practice squad, or if I'm going to be released," Carter said. "I come in with the mindset that I'm going to be evaluated every day, in everything I do. I just keep my head down and work.

"It was a great experience (on Sunday), a great opportunity. For it to be my NFL debut, it was fun. ... I just want to do whatever I can to create a role, and keep going."

TITANS LONG SNAPPER MORGAN COX NOMINATED FOR ART ROONEY SPORTSMANSHIP AWARD

BY JIM WYATT TENNESSEETITANS.COM NOVEMBER 22, 2023

NASHVILLE – Titans long snapper Morgan Cox has been nominated for the Art Rooney Sportsmanship Award.

The award is presented each year to an NFL player who best demonstrates the qualities of onfield sportsmanship, including fair play, respect for the game and opponents, and integrity in competition.

On Wednesday, the NFL announced the 32 player nominees for the ninth annual award. Each NFL team nominated one of its players for the award, which recognizes players around the league who exemplify outstanding sportsmanship on the field.

Created in 2014, the award honors the late founding owner of the Pittsburgh Steelers and Pro Football Hall of Famer Art Rooney Sr.

Cox, who played at the University of Tennessee, joined the Titans in 2021 after playing 11 seasons with the Baltimore Ravens. The Collierville, Tenn., native has been named to five Pro Bowls, and he's one of the team's captains this season.

After every game, Cox identifies a player or two from the opposing team's special teams unit, and he offers words of encouragement and support, while praising them for their work and commitment.

Cox also regularly brings together the two teams in postgame for an on-field prayer.

"I could not be more excited and prouder to hear that Morgan has been nominated for the Art Rooney award," Titans special teams coordinator Craig Aukerman said.
"Morgan has demonstrated excellence in competition and sportsmanship both on and off the field. His respect of the game and to his opponents is second to none. As a team captain, Morgan's leadership qualities and willingness to mentor younger players have helped them achieve a high level of integrity to succeed in the National Football League."

A panel of former players from the NFL Legends Community — Warrick Dunn, 2014 Art Rooney Sportsmanship Award recipient Larry Fitzgerald, Pro Football Hall of Famer Curtis Martin and Leonard Wheeler — will select eight finalists (four in the AFC and four in the NFC) from the 32 nominees.

The eight finalists will be listed on the Pro Bowl ballot under the NFL Sportsmanship Award category when players vote in December.

"Sportsmanship is the core of the game, the vanguard of public confidence, the keeper of game integrity," said Troy Vincent, NFL executive vice president of football operations. "These Rooney Sportsmanship Award nominees exemplify the spirit of fair play and the values of respect, integrity, commitment to team and resiliency at the highest level of competition."

The winner of the Art Rooney Sportsmanship Award is determined by a vote of current NFL players. From the eight finalists, each team's players will submit a consensus vote of their choice for the winner. As in Pro Bowl voting, a team cannot vote for its own player.

The winner will be announced as part of NFL Honors. He will receive a \$25,000 donation from the NFL Foundation to a charity of his choice.

FROM THE PRO BOWL: LONG SNAPPER MORGAN COX REFLECTS ON LIFE'S BLESSINGS, AND HIS JOURNEY TO THE TITANS

BY JIM WYATT

TENNESSEETITANS.COM

FEBRUARY 2, 2023

LAS VEGAS – Morgan Cox has experienced a lot during his 13-year playing career.

The Titans long snapper has played in a Super Bowl and been named to five Pro Bowls. He's played in over 200 career games, in stadiums all over the country. He's made lifelong friends, and countless memories.

As Cox took a helicopter ride on Thursday morning into the Grand Canyon, over Lake Mead and the Hoover Dam, and then over the Las Vegas strip, Cox reflected on his journey, and the blessings that have come with it.

"I've seen God's hands on a lot of things as I kind of reflect on my career," Cox said. "I am grateful for the opportunities I have been given, and the unique experiences I have gotten to have because of this game."

Cox is in Las Vegas for the 2023 Pro Bowl Games. It's his first trip as a Titan after being named a Pro Bowler on four earlier occasions during his playing days with the Ravens, where he won a Super Bowl ring during the 2012 season.

Cox, who just finished his second season in Tennessee, admits this one is special. A Collierville native who played at the University of Tennessee, Cox is representing his home state – and the team he grew up cheering for as a youngster.

While overlooking the Las Vegas Strip on Thursday, Cox told a story about the time he traveled to a Titans game his senior year in high school with his buddies.

They took his mom's Suburban, and they painted "Titans" on it. They also painted letters on their chests, spelling out T-I-T-A-N-S.

"It was a memorable trip," Cox said with a smile.

Long before that, Cox remembers watching the Titans play in Super Bowl XXXIV, at his aunt and uncle's house in Memphis. The Titans-Rams game was projected on a bed sheet.

"I remember (Kevin) Dyson stretching out the ball," Cox said, "and being heartbroken."

Cox never dreamed he'd end up playing in the NFL himself.

It started with a childhood competition, and it's continued because of a lot of hard work.

As an 11-year-old, Cox went out for a football team called the 'Buccaneers' in the Collierville Youth Athletic Association. The coach was his dentist, Bill Burriss.

On the first day of practice, Burris brought all the players up and said they needed to fill the position of 'long snapper'. Everyone got in line, and they all got a chance to snap.

"My first shot at it was really pretty bad," Cox recalled. "So, they moved onto the next person."

But Cox said his father, who happened to be at practice that day, encouraged him to try it again, so he went to the side and practiced. He started to get the hang of it, and he got back in line.

The following year he was back in the mix, as a seventh grader, for the long snapping position at Evangelical Christian School.

"Over time," Cox said, "I got better and better."

Cox played in high school at ECS, got recruited by the University of Tennessee, and after paying his dues for a few years at the school – and

learning from FG snapper Adam Miles and punt snapper Ryan West – he got his chance.

Cox ended up playing in 38 games in three seasons at Tennessee, and was then signed by the Ravens as an undrafted free agent in 2010.

As they say, the rest is history.

Cox is humbled to be at the Pro Bowl again.

"It's an honor for me to be here, being a part of the Titans now," Cox said. "To be in my 13th year and to be able to experience the Pro Bowl again, it is truly an amazing honor and tough to put into words what it means to me."

Along the way, Cox said the backing from family and friends has made it even more special.

"The support from my home state has been amazing," he said. "No shortage of ticket requests, but that's been great as well. It's awesome to be able to play in front of people I've been around my whole life. I grew up in Memphis, went to school in Knoxville and everybody converging in Nashville is pretty cool."

Cox plans to enjoy the events surrounding the Pro Bowl Games this week.

He's scheduled to take part in a "Kick-Tac-Toe" event, and has other things planned as well.

"This isn't my kind of town to be honest," he said. "I'm a big saver, not much of a spender."

As he looks ahead, Cox plans to keep working to sharpen his craft.

Even after 13 years, he believes there's always room for improvement.

"I've put in a lot of time and work in kind of honing the craft," he said. "I can never say I have perfected it. I don't think there is such a thing. You're constantly want to chase perfection and find ways to improve

your game, whether it be snapping, blocking, covering. I can always improve."

Cox is already looking forward to Year 14.

He's hoping it will be with the Titans.

"God has a plan, and I certainly hope to be back with the Titans next year," he said. "I am going to play as long as I possibly can. I love what I get to do, and I am grateful. I feel like I am still playing at a high level, and I am going to keep playing as long as I can."

TITANS AGREE TO TERMS WITH FORMER EAGLES TACKLE ANDRE DILLARD

BY JIM WYATT TENNESSEETITANS.COM MARCH 20, 2023

NASHVILLE – The Titans have officially agreed to terms with former Eagles tackle Andre Dillard.

Dillard, selected with the 22nd overall pick in the 2019 NFL Draft, joins an offensive line in Tennessee that's currently under construction.

Dillard (6-5, 315) has played in 43 games over four seasons with the Eagles, with nine starts. Dillard started four games in 2019 and five games in 2021, but he was sidelined for all of the 2020 season because of a biceps tear.

In college, Dillard appeared in 42 career games at Washington State, including starts at left tackle in each of his last 39 contests. He was a two-time All-Pac-12 honoree who started all 13 games as a senior in 2018, when he allowed just one sack and 13 pressures in 722 pass-blocking snaps while receiving All-America honors as well as first-team All-Pac-12 recognition.

The Titans recently released left tackle Taylor Lewan and center Ben Jones, and guard Nate Davis reached a deal with the Chicago Bears.

LEBANON'S COLTON
DOWELL ALL SMILES AS HE
BEGINS HIS NFL JOURNEY
WITH THE TITANS

BY JIM WYATT TENNESSEETITANS.COM

MAY 16, 2023

NASHVILLE – Colton Dowell took his rookie mishap in stride.

While working on a footwork drill over the weekend, the Titans receiver stumbled and fell to the ground during the team's rookie minicamp.

It happened right in front of a big group of reporters on hand to cover the debut of the team's first-year players – and also, directly in front of Titans coach Mike Vrabel.

"My body was moving faster than my mind," Dowell said with a smile. "I had a lot of adrenalin going. ... I'd be lying if I said that was the first time I've ever done that, and I'm sure that's not going to be the last time.

"But it's a great thing I can look at it and know I'm not where I need to be at yet. And I can just keep getting better."

So, what did his new head coach say?

"Coach Vrabel, he just kind of looked at me and just moved on," Dowell said, smiling even bigger. "He knows it happens – I am a rookie. So, it is what it is."

Dowell, a seventh-round draft pick of the team, settled in and made some plays – including some nice catches – over the weekend.

The 6-foot-3, 212-pounder sure looked the part as he lined up across from defenders, and in a group of other receivers added by the team since the draft. Two others in his position group over the weekend were undrafted free agents, while two others were in town for a tryout.

The Titans saw something in Dowell that led the team to pick him in the draft, and on Monday he'll join the veterans on the field for the first time in the offseason program. Organized team activities start next week.

This start of this experience is special for Dowell, who grew up in Lebanon, Tennessee, attended Wilson Central High School, and played at Tennessee-Martin.

Growing up, Dowell attended training camp practices at Ascension Saint Thomas Sports Park, and he went to Titans games at Nissan Stadium.

Over the weekend he put in a Titans helmet for the first time.

"I'd like to say he'd be happy," Dowell responded when asked what a younger version of himself would be thinking right now. "And he'd realize this is a dream come true. This is just the start, and I want to continue to make that younger self happy as I keep going."

Dowell said the support from those back home has been great.

"It's been awesome," he said. "I've said it a couple of times, but when you are wanted and you are supported by people you don't even know, it is really great, and I cherish that. It is really a blessing to have that in my life right now because I know as quick as it came it can leave, so I am thankful for that and really enjoying it."

Dowell smiled when asked if he was able to commute from home.

He's actually staying at a nearby hotel with the team's other rookies, rooming with quarterback Will Levis.

Dowell is beginning his new life, as a pro.

"It's been awesome," Dowell said.
"I've had a really good time being able to dive completely into football, and not have to worry

about classes or anything else coming up. I don't even have to worry about where I am going to eat at — we eat right in there (pointing inside), so it is really awesome to see the level of professionalism that can come with playing this game. I've had a great time."

JAELYN DUNCAN

UNPACKING THE 'UPSIDE' TENNESSEE TITANS HOPE TO FIND IN DRAFT PICK JAELYN DUNCAN

BY PAUL SKRBINA THE TENNESSEAN APRIL 30, 2023

The weight of the wait didn't weigh Jaelyn Duncan down.

Duncan, the Tennessee Titans' sixth-round pick in the 2023 NFL Draft, has a history of waiting.

Duncan didn't start playing football until he was 14 years old.

For the next four of five years, the 6-foot-6, 306-pound tackle who played at the University of Maryland, had little idea about what he was doing.

"It probably took me until my redshirt freshman year, maybe even a year after that," Duncan said. "Throughout high school I was just out there moving people and just being a bigger body, not really using a lot of techniques. So when I got to college, that was one of the main focuses.

"It probably took me until my redshirt freshman year, maybe even a year after that."

Duncan was a three-time All-Big Ten honorable mention selection in five seasons with Maryland, where he allowed 58 quarterback hurries, 15 quarterback hits and 19 sacks in 2,551 snaps spanning 43 games, including 39 starts. He also was selected to play in the East-West Shrine Bowl.

He knows the learning will be accelerated come training camp.

"Just technique things, hand timing, punch timing, hand placement, just keeping great balance, stuff like that," Duncan said of areas where he needs to improve. "You don't want to lean and stuff. Just being more consistent and finishing, just continuing to drive and get it done every play."

Duncan's relationship with football began late, he said, because "some life stuff was going on. It wasn't the right circumstances at a young age."

Duncan won't be walking into completely unfamiliar company when he joins the Titans. He and Titans first-round pick Peter Skoronski, who faced off in the Big Ten, worked out together and shared the same trainer. He also will reconnect with Titans tight end Chigoziem Okonkwo and defensive tackle Sam Okuayinonu, with whom he played at Maryland.

"He's a guy we envision having a ton of upside," Titans general manager Ran Carthon said. "He's really, really athletic. He has some highend traits we'd love to work with and develop. We look forward to working with him."

The weight of the wait of being picked didn't discourage Duncan, even though he said he thought he would have been picked Friday during the second or third round.

"You just sit around the house, wait for your phone to ring," he said. "I've been a little bit anxious and a little bit nervous, but God has a plan, so I've just been waiting."

He had three meetings with the Titans before the draft, including one at the combine and one at the Senior Bowl.

His next stop will be rookie minicamp, which for Duncan, can't come soon enough.

CALEB FARLEY

DOUBT TENNESSEE TITANS' CALEB FARLEY AT YOUR OWN RISK. HIS MOTIVATION COMES FROM LATE MOTHER

BY GEORGE ROBINSON THE TENNESSEAN APRIL 30, 2021

It doesn't take long to realize the kind of player the Tennessee Titans selected with the 22nd pick in the 2021 NFL Draft on Thursday.

Caleb Farley isn't interested in talking about the injuries he has suffered, including his two back surgeries and a knee injury before college. His recent positive COVID-19 test result is of no mind, and his decision to opt out of the 2020 college football season at Virginia Tech has already been discussed ad nauseam.

Farley is a Titan. And that's enough for him.

Would have been enough for his late mother, too.

"I was telling my mother I was going to be a first-round draft pick when I was like 7 years old," he said. "I hope she's smiling down on me from the sky."

Any physical obstacles Farley has faced through football pale in comparison to the loss of his mother, Robin, to breast cancer in 2018.

The memories of conversations he had with her as a child are still fresh, and his thoughts drifted to her when the Hickory, North Carolina, native heard his name called Thursday.

"She always believed in me," he said.

Robin was diagnosed with cancer in 2009 and endured two years of chemotherapy and radiation. For a while it looked like she had beaten the disease. But the cancer returned aggressively and invaded her bones.

"After some time it started to wear on her," Caleb's father, Robert Farley, told The Tennessean. "I think Caleb accepted what happened because he knew that his mother had faithfully lived the life she wanted to live. She didn't die in regret."

Robin died without seeing her son play college football.

She attended every game from the time he began playing little league at 7 through his high school career at Maiden High School in North Carolina, where he starred as a quarterback.

Caleb tore the ACL and MCL ligaments in one of his knees prior to arriving at Virginia Tech in 2017. He took a redshirt his first year on campus, and was moved to wide receiver. Months later, in January 2018, Robin died with her family, including Caleb, by her side.

"He never once thought about not playing football after his mother's death," Robert said. "He's always been committed to it. His mom encouraged that commitment. I mean it was difficult on all of us and it took some time to adjust but Caleb pours himself into football. He loves it that much."

Football is Caleb's love, but family has been the foundation. It's the reason why he decided to opt out last fall despite coming off a 2019 year in which he led the ACC in passes defended (16) and finished with four interceptions as a converted cornerback.

It was a risky move. He was the first high-profile college football player to make that decision, and some questioned whether it would hurt his rising draft stock.

"Yeah, it's just frustrating," Farley said about having to answer questions about his health. "It gets to the point where you want a team to draft you, that believes in you, and if you don't believe in me, then play against me."

"Caleb opted out because of his concern with COVID," Robert said. "It was as simple as that. It had nothing to do with his injuries. He wasn't hurt. You have to understand, we were still learning about the short- and long-term effects of this virus. He didn't want to risk his health or possibly the health of his family members."

Virginia defensive back Caleb Farley, right, intercepts a pass intended for Miami wide receiver Dee Wiggins during the first half of an NCAA college football game, Saturday, Oct. 5, 2019, in Miami Gardens, Fla. (AP Photo/Lynne Sladky)

Caleb maintained a strength and conditioning schedule last fall. Despite not seeing the field in 2020, his instincts and ability in man coverage were enough to convince NFL scouts. The Titans felt his 6-foot-2, 207-pound frame and athletic skillset at cornerback — a position of need — were too good to pass up.

"He's long and I think (man coverage) is something they did a lot of at Virginia Tech," Titans coach Mike Vrabel said. "Those guys were manned up outside without a whole lot of help. He's coming from a very aggressive scheme that puts a lot of pressure on those guys on the outside."

Farley was invited to attend the draft in Cleveland on Thursday, but a positive COVID-19 test result earlier in the week prevented him from attending.

Farley was tested again Thursday and that result came back negative, he said. But the questions about his health remain. And so will the memories of his late mother, and the motivation she gave him to overcome any obstacles en route to the NFL.

"When coach called me to tell me I was going to be a Tennessee Titans, the first thing out of my mouth was 'When can I get the playbook?'," Caleb said. "I'm extremely excited

to get back on the field and rep these colors."

BY PETER KING NBC SPORTS NOVEMBER 12, 2023

Tennessee kicker Nick Folk, 39, is on an all-time streak for aging kickers—for all kickers, really. Since his age-36 season in 2020, Folk has made 91.3 percent of his field goals (115 of 126), including all 65 from inside of 40 yards. The one recent kicker in the Hall of Fame, Morten Anderson, made 79 percent of his field goals from age 36 to 39; the one looming Hall of Famer, Adam Vinatieri, hit 85.4 percent of his kicks in the same fouryear span. Only three much younger kickers—Younghoe Koo, Matt Gay and Daniel Carlson-have been more accurate, and none by more than a percentage point, since 2020.

Folk's a fascinating story—out of football as recently as 2018—and when you understand his family background, you can better understand why he can step up to big kicks and be a relative flat-liner. What Nick Folk has learned about how to succeed as an NFL kicker:

"I think the biggest thing is perseverance. You look at my career and it's full of ups and downs. Keep focusing on the journey and persevere through the journey. Results come with the work. How much work are you willing to put in? Good example is what happened in New England. I had an appendectomy Thanksgiving week in 2019, then got re-signed. Next year they draft a kicker and I get COVID. I'm on the COVID practice squad, but I end up winning the job. On the practice squad again to start '21, kick that season. I signed a twoyear deal in March of '22. They draft a kicker in April of '23. I get traded here to Tennessee. The whole time, all I can control is my kicking. That's what I do-focus on the journey. Perseverance is what I'd tell any young kicker.

"So many people in my family were in the medical field. They dealt with high levels of pressure. My mom, Dr. Lorraine Stiles, was a

pediatrician. My grandfather, Dr. Quentin Stiles, was a cardiac surgeon, and he and his team pioneered a lot of the bypass stuff way back. He used to tell me stories of holding beating hearts in his hands. He's dealing with life and death on a daily basis. My grandmother, Dr. Claire Stiles, was an anesthesiologist, in the first or second class with women at Harvard Medical School. My aunt, Lorraine Stiles, was a high-risk OB-GYN. She told us a story once of a woman who wasn't feeling well and she examined her and figured out they had almost no time to save the baby and the mom, and they got rushed into surgery and it was almost bite down on a stick and here we go. They both made it, I believe.

"Pressure was part of their daily lives. I would say that's part of how I was raised by my family all the way from my parents to grandparents and everyone in between. They understood what life really is about. One of the things I've learned in my job is there's a lot greater things happening in the world. We're playing a game. It's very serious to everyone in the locker room, everyone on each team, but at the end of the day, there's a lot more important things out there.

"I just try to live in the moment with everything I do. When I'm out there trying to make a kick, the reality is we're just a big team and my job happens to be the guy kicking. I just try to do my job the same way the other 10 guys out there try to do their jobs. There's not really what I would call extra pressure on it. I've kicked a million footballs in my life. What's one more?

"[Kicking so well now], I think a lot of it is experience. You're able to glean information from good years, good kicks and bad years, bad kicks. I think my teammates know I've done everything I can to prepare so that I can perform at the best level for them.

"One other thing: The most important kick is the next kick."

NICK FOLK

WHAT TO KNOW ABOUT TENNESSEE TITANS KICKER NICK FOLK

BY NICK GRAY NASHVILLE TENNESSEAN SEPTEMBER 17, 2023

Nick Folk began Year 16 of his NFL career on Sept. 10 when the Tennessee Titans faced the New Orleans Saints in Week 1.

Folk, 38, was acquired by the Titans from the New England Patriots for a 2025 seventh-round pick after the team ran through three kickers in the preseason and was looking for stability.

The ex-Arizona Wildcats player has stayed in the NFL with his dependability and consistency inside 50 yards.

Here's what to know about the Titans' new kicker:

Nick Folk goes from Dallas to the New York Jets

The Dallas Cowboys took Folk in the sixth round of the 2007 NFL Draft. He earned a Pro Bowl nod after a good rookie season (26 of 31 field goals made) that included the winning 53-yard field goal against the Buffalo Bills on Oct. 8 on "Monday Night Football."

Folk was even better the next season, making 20-of-22 field goals, including both attempts from more than 50 yards., but he missed 10 attempts in 2009. He was released before the end of the season, and signed with the Jets in 2010.

During the next seven seasons, Folk was good enough (making 82.2% of his field goal tries) to entrench himself as the Jets kicker. He is second on the Jets' all-time points scored list and is the most accurate kicker in team history (minimum 100 field goal attempts). He was released in a salary-cap move after the 2016 season.

Tampa Bay struggles

The lowest point of Folk's career came with Tampa Bay in 2017 — specifically, in a 19-14 loss to New England on "Thursday Night Football" on Oct. 5.

Folk replaced the struggling Roberto Aguayo to start the season but missed five field goals and two extra points in the first four games. Against the Patriots, Folk missed from 56, 49 and 31 yards in the five-point loss. He was placed on injured reserve shortly after the game, ending his season. The Bucs released Folk in the offseason.

Nick Folk's revival with the New England Patriots

Folk did not kick in the 2018 NFL season, spending time in the Alliance of American Football league in spring 2019.

He was not on any NFL team to start the 2019 season until October, when the Patriots signed him to replace the injured Stephen Gostkowski.

Folk kicked well enough: 14 of 17 on field goals and 12-for-12 on extra points, even after missing a week because of an appendectomy. The Patriots attempted to replace him with a younger option in Justin Rohrwasser, but re-signed Folk before the 2020 season.

He was a consistent and accurate kicker for the Patriots during the next three seasons, making 89.3% of his field goal attempts and 91.3% of his extra point tries.

Nick Folk off to good start with Tennessee Titans

Folk was 5-for-5 on field goals, accounting for all of the Titans' points, in the 16-15 loss to the Saints. He already has gained the trust of the Titans coaching staff, as evidenced by a decision to attempt a 29-yard field goal with 2:20 left and Tennessee down by four points.

"Find a way to get (the ball) inside the 40 and kick a field goal to win the game, that's what I believed," Titans coach Mike Vrabel said about the decision to kick at that point. Not the biggest leg at this stage of his career

Folk made a 50-yard field goal in Week 1, which may be toward the edge of his range at this point of his career.

He career long is 55 yards, made with the Jets in 2015. As accurate as he has been from inside 50 yards, don't expect the Titans to try many 60 yarders in 2023.

Folk also had one touchback in six kickoffs against the Saints, which is in line with his recent history. Last season with New England, he had three touchbacks on 33 kickoffs. He was never the full-time kickoff player for the Patriots, with 49 in four seasons.

JACK GIBBENS

STARTING ILB JACK GIBBENS MAKING THE MOST OF HIS SECOND CHANCE WITH THE TITANS

BY JIM WYATT TENNESSEETITANS.COM SEPTEMBER 21, 2023

NASHVILLE – Jack Gibbens put in the work last offseason, doing everything he could to make the Titans roster out of training camp.

Yet when the Titans made their cuts at the end of last August, the Titans rookie linebacker was informed he was being waived by the team.

"After training camp, I got sent home," Gibbens, who initially joined the team as an undrafted free agent in May 2022, recalled earlier this week. "So, I drove back to Texas."

A week later, however, Gibbens got another call from the Titans.

The team wanted to sign him back to the practice squad, and that's where he spent most of the 2022 season, before ending the year on the team's 53-man roster.

"When I got back out here, I just kind of said: I am going to make the most of this opportunity," Gibbens said. "They gave me a second chance and I just kind of took the mindset of: 'I have to get better every day. I have to fight to earn every day.' And that's the same mindset I am trying to have right now.

"Everybody is trying to earn their job every day; nothing is guaranteed in this league. So, just make the most of every opportunity you get every time you get to step on the field."

A year later, things are much different for Gibbens.

Gibbens isn't just on the team – he's one of the team's starters, at inside linebacker, next to Azeez Al-Shaair.

Gibbens has recorded 11 tackles in the first two games, including a tackle for a loss. Gibbens played in 45 of the team's 68 defensive snaps (66%) against the Chargers, along with 12 snaps on special teams.

Titans Coach Mike Vrabel, who nicknamed Gibbens "Dr. Gibby" last year because of his smarts, said the inside backer has improved over the past year.

"I just think he's a tall, linear, lengthy player," Vrabel said of Gibbens. "And I think he worked extremely hard to improve his lower body strength. (Gibbens) was running just as well (this year), was running better than he ran last year. Just from a tracking standpoint. Not that that's the end all, be all. But, he knows what to do. He communicates. He's a good communicator and he's where he's supposed to be."

The 6-foot-3, 242-pound Gibbens didn't take the easy path to the NFL.

Gibbens played four seasons at Abilene Christian (2017-2020) before transferring to Minnesota, where he played his final college season in 2021. Gibbens spent time working as a financial analysis intern while also serving as a teaching and research assistant in college.

But he never stopped chasing his NFL dream, even after going undrafted.

Gibbens ended up appearing in five games with two starts a year ago for the Titans, registering 27 tackles, an interception, and a special teams stop. He spent 11 games on the team's practice squad in 2022.

Now, he wants to keep doing his part on the Titans.

"Coach Vrabel always preaches: It doesn't matter how you got here, it's just what you do when you get here," Gibbens said. "It's been a journey, obviously last year getting cut, being on the practice squad and then finally getting an opportunity

to play, and this year in a completely different role.

"I'm just trying to keep the same process that I've had since I got here: Just get better every day, keep my head down and keep working."

HOW TITANS HUBBARD DEALT WITH MONEY ISSUES MENTAL HEALTH AND LOSING LOVED ONES

BY TURRON DAVENPORT ESPN.COM SEPTEMBER 30, 2023

NASHVILLE, Tenn. -- For players in the NFL, signing a multimillion-dollar contract is one of the marquee signs of success. For Tennessee Titans right tackle Chris Hubbard, that moment finally came in 2018, when he signed a five-year, \$36.5 million deal with the Cleveland Browns at the age of 26.

But the pressure he experienced off the football field because of it was nothing he had anticipated.

"I'm from the east side of Columbus, Georgia, man," Hubbard said. "I ain't never experienced that amount of pressure, never seen that type of money ever in my life. We lived check to check [growing up], tried to scrape up whatever we could to make ends meet."

With his new contract, Hubbard felt the need to help everyone, and he was soon fielding requests to help relatives, some he had never met, with money.

"They were coming out of the woodworks," he said.

The pressure of dealing with the responsibilities that came with financial success was so overwhelming that he contemplated quitting football.

As a result, Hubbard was "all over the place mentally." He lost 20 pounds. His calm, welcoming demeanor soured, causing him to have a different attitude toward people.

Hubbard started going to counseling to learn coping mechanisms that would help him get back on track. He also talked to his uncles, Ed King, who played for the New Orleans Saints, and Brentson Buckner, who played for the Carolina Panthers and Pittsburgh Steelers, to try to figure things out.

Buckner praised his nephew and told him how others could look at him for motivation to do the same.

"You're not doing it for yourself, you're doing it for somebody after you," Buckner told him.

That was the direction Hubbard needed as he dealt with all the financial requests he was fielding.

"A lot of trials and tribulation, man," Hubbard said. "It took me probably like two years after all that stuff happened, I started to seek therapy and everything, and I started to feel like myself again."

Hubbard met with a counselor on the Browns' staff to help with the pressure he felt from signing the high-value contract. Cleveland was ahead of the curve in that it employed a team therapist before the NFL instituted a support system in 2019 for players to seek help with their mental health.

"Back then when I was playing, it was almost taboo to speak of [mental health issues] because we was considered these big, physical human beings and nothing can hurt us," Buckner said. "Now guys are more open to speaking about it and realizing it is a problem for anybody whether you're an athlete or not."

Hubbard's first recognized the importance of mental health in high school. One of his close friends died by suicide, which later inspired him to use his platform to advocate for mental health.

"He felt like he couldn't handle everything ... by himself," Hubbard said. "So that's one of my reasons why I wanted to bring awareness towards it."

Hubbard used his personal experience and platform to promote mental health awareness, especially during September, which is National Suicide Prevention Month.

During his freshman year in 2009 at UAB, tragedy struck again when he received a call one month into the season telling him his best friend, his grandfather, had died from prostate cancer.

"I struggled really hard, man, with that because he really taught me a lot about life and how to carry myself as a man and what I should stand on," Hubbard said.

Hubbard found himself in a dark place. He wasn't paying attention in class and ended up on academic probation. He wasn't getting enough sleep, and he turned to alcohol to cope with the pain.

During that time, Hubbard decided to take a short break and went back to Columbus to be around family. That was when Hubbard was first exposed to the value of talking through things instead of trying to work through them on his own.

"I now know who I need to talk to," Hubbard said. "To somebody like a therapist or just talk to someone to get it off my chest, man."

In this case, Hubbard turned to his mother, Angela Jones, who reminded him that UAB gave him a scholarship because the program believed in him.

"I told him he had a choice," Jones said. "Either come back where there was nothing for him in Columbus or change his mindset and make a name for himself."

She also stressed that Hubbard needed to get himself together and go back to school to serve his purpose.

"That just motivated me to take it to the next level, dive deep," Hubbard said. "To really just push myself to the limits."

Hubbard is now in his 11th season in the NFL with 52 starts under his belt -- including three with Tennessee (1-2).

Hubbard signed a one-year deal with the Titans three days after

training camp started as a free agent and has become the veteran in the offensive line room. Coach Mike Vrabel called Hubbard a "great addition" and said he has "great respect for how he came in and earned a position."

Hubbard now also works with the National Alliance on Mental Illness, which raises awareness and provides support and education to communities across the country.

He has spoken to students at his former school (George Washington Carver High School) in Columbus, done many interviews on the topic and used the NFL's "My Cause, My Cleats" initiative to call attention to mental health.

"Chris always has great energy," right guard Daniel Brunskill said. "Always helping out young guys. He's a great leader and does a great job of bringing the same energy every day. He always comes into the building with a smile, and it starts there."

TITANS AGREE TO TERMS WITH VETERAN OL CHRIS HUBBARD

BY JIM WYATT TENNESSEETITANS.COM JULY 28, 2023

NASHVILLE – The Titans have agreed to terms with veteran offensive lineman Chris Hubbard.

Also, the Titans have waived offensive lineman James Empey.

Hubbard adds to the competition at right tackle, where the team is looking for depth and a starter to at least begin the season following Nicholas Petit-Frere's six-game suspension. Petit-Frere started 16 games for the Titans at right tackle in 2022.

A nine-year veteran, Hubbard has played in 85 career games, with 49 starts, while playing for the Steelers and Browns.

A 6-foot-4, 295-pounder, Hubbard has played the past five seasons in Cleveland. He played in four games in 2022, with one start. Hubbard played in college at Alabama-Birmingham, and he was signed as an undrafted free agent by the Steelers in 2014. Hubbard started 16 games at right tackle for the Browns in 2018, and he started 13 games at right tackle in 2019.

During the course of his career, Hubbard has started games at guard and tackle.

The Titans are back on the field Friday morning at Ascension Saint Thomas Sports Park for another training camp practice.

KRISTIAN FULTON

TITANS' FULTON HOPES CHANGE IN TRAINING MAKES SIGNIFICANT DIFFERENCE

BY JOHN GLENNON NASHVILLE POST

AUGUST 8, 2023

Not long after suffering a major groin injury in last season's loss to Philadelphia, Titans cornerback Kristian Fulton made a decision: It was time to make a training change.

Instead of spending 2023 offseason Nashville, in going through and workouts voluntary OTAs with many of his teammates. Fulton would follow a more solitary path, grinding through individual workouts with a hand-picked personal trainer in Miami.

It was a move that came with some risk: Titans coaches typically want as many players as possible especially younger players — to train with the team during the offseason. Second. Fulton heading into a contract year in 2023, meaning every decision made would impact his future finances.

The full results of Fulton's decision won't be evident until later this season, when we see how many games that Fulton — who's missed 20 of a possible 50 regular-season games over his three-year career — is able to play in 2023, not to mention how well he performs.

But the early returns in training camp are promising for Fulton, a second-round pick in the 2020 NFL Draft and a starter when healthy.

"I think he came back [for training camp] ready to go," Titans defensive coordinator Shane Bowen said. "I think this is probably the best shape he's been in since he's been here. He looks stronger, looks more physical, looks in condition.

"He's off to a great start right now. It's a big year for him. He knows

that. We know that. So hopefully it continues."

The groin injury Fulton suffered last year, on a play that wound up being a touchdown pass to former Titans wide receiver A.J. Brown, kept him out of the team's next four games. He'd already missed two contests in 2022 with a hamstring injury. It was also a hamstring injury that sidelined him for four games in 2021, a knee injury that knocked him out of all but six games during his rookie season of 2020.

Throw in a shoulder surgery following the 2022 season and it's easy to see why Fulton figured it couldn't hurt to change his offseason approach heading into 2023. He added some muscle weight in the offseason — he's now up to 195 pounds — and said he began this year's camp feeling far better than he had heading into the 2022 camp.

"Yeah, I mean it was a lot, a big difference," Fulton, 24, said. "I came off surgery for my shoulder last year, so I wasn't really able to do anything physically on the field. I was able to do a little footwork, but I was still limited. Even when I was at OTAs, I was getting my weight back up from being sick last offseason.

"So that was the difference from last year to this year. Once you [find] the right trainer, you feel great. You come into confident and knowing your body, and the work you put in from your reps."

A healthy, confident Fulton could be a significant difference maker for the Titans.

The former LSU standout showed some signs of being a shutdown corner in 2021, when he made two interceptions, posted 11 pass breakups and held opposing quarterbacks to a rating of 67.8 when throwing in his direction, per Pro Football Focus.

But Fulton took a step back in 2022, when he surrendered five touchdown passes and allowed opposing quarterbacks to post a 102.4 rating when throwing in his direction.

Bowen said one of the keys to Fulton regaining his previous level is maintaining more consistency — keeping his focus, execution and competitive level high on every play.

"I can't skip days," Fulton said. "I can't take a week off. I gotta do what I gotta do day to day to make sure I'm ready. That's just my mentality, focusing on the day I'm in. Being present ... just so I can be as detailed as I can."

The Titans' offseason addition of wide receiver DeAndre Hopkins should help Fulton maintain that focus, as Fulton hasn't faced a player with such a decorated passcatching resume in the past at practice.

"He has so much experience, and I know he's playing the game within the game — pre-snap, during the snap," Fulton said. "We have some of those conversations where [he'll tell me] what he's seeing from me, and I get to ask him what he's seeing. He's an All Pro veteran, so he knows what he's doing out there. It's good to get those looks day in and day out."

Those are just the kind of on-field challenges Fulton hopes to embrace this season, in a year so critical to his future.

DERRICK HENRY

TITANS RB DERRICK HENRY INSPIRED BY COURAGEOUS CANCER FIGHT OF TEENAGER FROM HIS HOMETOWN

BY JIM WYATT TENNESSEETITANS.COM NOVEMBER 23, 2023

NASHVILLE – Derrick Henry hasn't forgotten where he came from.

During Thanksgiving Week, the Titans running back has provided yet another example of his desire to lift the spirits of others with a good deed for a high school junior in his hometown of Yulee, Florida.

Henry recently ran across the story of 16-year-old Sammy Macaulay, who was diagnosed with Ewing sarcoma, a rare form of cancer last October.

Since her diagnosis, Macaulay has gone through 14 rounds of chemotherapy, and 36 rounds of radiation for a tumor that formed on her pelvic bone. A Jacksonville television station did a story on a fundraiser on the softball player, called "Strike Out for Sammy", during her cancer fight.

It prompted Henry to reach out to the 16-year-old Macaulay. He was able to get her contact information, and he first sent her a video, encouraging her.

"It was so nice to see the smile that brought to her face," said Kellie Macauley, Sammy's mom.

Henry, a prep star at Yulee High before playing at the University of Alabama, didn't stop there. He wanted to do more, and the second part comes this weekend when the Titans face the Carolina Panthers at Nissan Stadium.

Henry has invited Sammy, along with her mom, dad and sister, to Nashville for Sunday's game. He's paying for their airfare and lodging, along with their tickets. The family will get sideline passes for the game,

and they'll get a chance to meet Henry in pregame.

"For somebody who grew up in the same hometown, who left and became such a beast," Sammy Macaulay said of Henry, "for him to reach out to me when I'm going through a hard time, to try to lift up my spirits, it means a lot.

"Our whole school is Derrick Henry. Everything is Derrick Henry around here."

Henry said it will bring him joy to meet Macaulay.

"I saw her story, and I was inspired by it," Henry said. "I just wanted to shed any light on her situation in any way possible. I'm glad I was able to get in touch with her to get something worked out.

"Somebody that is going through that and living life to the fullest. Her courage, fighting, I just think it is something special. I want to let her know I am praying for her, thinking about her, and I'm looking forward to meeting her."

Kellie Macauley said her daughter's attitude has been great during the past year, through the treatments, her hair loss, and the uncertainty.

The family is thankful for all the support it has received, from fundraisers to friends helping out in the community. Sammy's most recent tests have given the family optimism – she had her last round of chemotherapy in July, and scans taken during two follow-up visits have been clean.

Maccauley is now dealing with a fracture in her back, which presumably happened when she returned to sports too quickly.

"She's had her up and down days, but her attitude has been great," Kellie said of her daughter. "She's definitely my hero, that's for sure. ... And all the amazing support she has received, including Derrick, it's been great."

With a smile, Sammy admits she's grown up a Jaguars fan, which is understandable, considering Yulee is located just 24 miles north of Jacksonville. Her parents are originally from Knoxville, and Tennessee Vols fans, so Henry has always played on the rival team in their minds.

"I'll always cheer for Derrick Henry," Sammy said.

Henry is hoping he can convince her to change her AFC South allegiances when the two meet on Sunday.

"Hopefully we put on a good show for her, and she switches to the twotone blue," Henry said with a smile. "But hopefully she has great memories, and it will give her something she can remember me by.

"I want to be a blessing any way I can."

BIJAN ROBINSON AND DERRICK HENRYS RACE TO THE HALL OF FAME

BY TURRON DAVENPORT ESPN.COM OCTOBER 28, 2023

NASHVILLE, Tenn. -- From 2019 to 2021, Derrick Henry's run with the Tennessee Titans put him firmly in the Pro Football Hall of Fame discussion.

Henry was first in rushing yards (4,504), rushing touchdowns (59) and carries of 40 or more yards (14) over that span.

This year, Henry's 425 yards in six games is below his typical pace, but he's one of the league's few remaining feature backs, like rookie Bijan Robinson, who will be on the field Sunday with Henry when the Atlanta Falcons travel to the Titans (1 p.m. ET, CBS) at Nissan Stadium. While Henry is in the back end of an illustrious career, could Robinson be the next great candidate to make a run at the Hall of Fame in Canton, Ohio, and be a perennial threat to win the rushing crown?

"What he's done on the field, that dude has been one of the top five most dominant running backs in the decade," Robinson told ESPN. "Ever since I was in middle school, high school, he's been the guy."

In Year 4, Henry led the NFL in rushing for the first time when he gained 1,540 yards in 2019. He followed that up with 2,025 yards in 2020, the fifth-best single-season rushing total ever.

Henry's contract with Tennessee expires after the season. His 8,574 yards ranks behind Eddie George's franchise-leading 10,009 and makes him the leading active rusher in the league. If Henry continues at his current pace next season, he could be the 32nd running back to reach 10,000 rushing yards and become Tennessee's all-time leading rusher - if he reaches a deal to remain with the Titans.

DERRICK HENRY

	YDS	YPC	TDS	YRS	
Fred Taylor	11,695	4.6	66	1998-2010	
Steven Jackson	11,438	4.1	69	2004-2015	
Corey Dillon	11,241	4.3	82	1997-2006	
Warrick Dunn	10,967	4.1	49	1997-2008	
Ricky Watters	10,643	4.1	78	1992-2001	
A ativa I andi	na Duo	havo			
Active Lead		hers		DRAFTED	
Active Leadi		YPC	TDS	DRAFTED 2016	
	YDS	YPC 4.7	TDS 81	2016	
Derrick Henry	YDS 8,760	4.7 4.4	TDS 81 70	71027-0	
Derrick Henry Ezeklel Elliott Melvin Gordon	YDS 8,760 8,486 6,515	4.7 4.4	TDS 81 70 55	2016 2016 2015	
Derrick Henry Ezekiel Elliott	YDS 8,760 8,486 6,515 6,511	YPC 4.7 4.4 4.1 5.3	TDS 81 70 55 48	2016 2016 2015 2018	

George, who is now the coach at nearby Tennessee State, was one of 26 semifinalists in 2022 to be inducted into the Hall of Fame. He has 10,441 career rushing yards and ranks 28th all time.

The 1995 Heisman Trophy winner first met Henry when he won the Heisman in 2015 at Alabama. The two remained in contact when Henry was drafted by the Titans with the No. 45 pick in 2016. Henry credits a conversation with George in 2018 as a catalyst for his career takeoff.

George said that stretch has led to a Hall of Fame-worthy career.

"Look at his body of work," George said. "He's an ambassador of the league, led the NFL in rushing. In a passing league, he's had an impact. It's not a running back league anymore, but the Titans' offense ran through him. When you think about his era, who else can you say from his era belongs in the conversation?"

HEADING INTO THE draft, Robinson was considered a generational talent because of his ability to impact games by more than just running the ball.

"Robinson does everything," ESPN senior draft analyst Mel Kiper Jr. said before the draft. "He runs inside, he runs outside, he catches passes and scores a lot of touchdowns."

The Falcons selected Robinson with the No. 8 pick and immediately made him the focal point of the rushing attack despite Tyler Allgeier's emergence as a rookie last season. Robinson was the highest running back selection since 2018, when the New York Giants picked Saquon Barkley at No. 2.

Through the first six games, Robinson had 401 rushing yards and was averaging 5.0 yards per carry. In Week 7, he was suffering from headaches and was limited to 11 snaps and one touch -- a 3-yard run.

The Falcons have taken advantage of Robinson's versatility by getting him the ball in the passing game. Robinson has caught 26 passes, including two touchdown receptions, this season.

"God willing, I can be in the Hall of Fame one day," Robinson told ESPN. "You got to be in the right system and they got to use you the right way to be in those talks and those categories, and your team has to trust you to do a lot of different things in order to be in that caliber."

The Atlanta Falcons made Bijan Robinson the highest running back selected (No. 8) since 2018, when the New York Giants picked Saquon Barkley with the No. 2 pick. Todd Kirkland/Getty Images

Robinson has a coach in Arthur Smith, who was offensive coordinator for the Titans during Henry's run to dominance, who can help his cause.

"He's a special running back that can do it all," Henry said Tuesday. "He was a great player in college. He's as good as advertised, if not even better."

As for Henry, he has led the NFL in rushing attempts in three of the past four seasons, but he has had 20 rushing attempts just twice this season and ranks eighth overall, as the Titans are searching for ways to also get rookie Tyjae Spears touches.

"We have to continue to work Tyjae in there," coach Mike Vrabel said, "and he has to have touches because when he gets it and catches it or we hand it to him, he's been able to do some really good things with it."

DESPITE 3,095 YARDS after contact, the most among running backs since 2019 according to ESPN Stats & Information, Henry doesn't like to shine light on himself; instead, he deflects all credit for his accomplishments to the offensive line.

"They're the reason why I have success," Henry said. "Without them, we don't get the play started - those guys up front with the tight ends, fullbacks and receivers blocking -- and I have no success."

Former Titans center Ben Jones called Henry the nucleus of the teams that won AFC South division titles in 2020 and 2021.

"Everyone knew we wanted to run the ball," Jones told ESPN. "We got him to the second level and he did the rest. He is the best back in the NFL, especially in the latter part of the season. He wants to be perfect on everything. He cares so much. When you have a running back who cares that much, you do everything possible. It makes you better as an offensive lineman."

In 2021, Henry was on pace to win a third consecutive rushing title and record his second 2,000-yard season, but he suffered a Jones fracture in his right foot that forced him to miss the last nine games of the regular season. Henry's 937 yards still ranked ninth for the season, and he bounced back by finishing second last season with 1,538 rushing yards.

Gaining 2,000 or more rushing yards in one season would seem like it's a qualifier for the Hall of Fame, and no one has done it more than once. Only eight running backs have hit that mark, but is that enough to get voted in?

Of the eight, O.J. Simpson, Eric Dickerson, Barry Sanders and

Terrell Davis have been inducted. Chris Johnson and Jamal Lewis are eligible but have yet to make it. Henry and Adrian Peterson are the other two, but they won't be eligible until they are five years removed from playing.

	YDS	YR	GMS	TDS
Eric Dickerson	2,105	1984	16	14
Adrian Peterson	2,097	2012	16	12
Jamal Lewis	2,066	2003	16	14
Barry Sanders	2,035	1997	16	11
Derrick Henry	2.027	2020	10	17
Terrell Davis	2,008	1998	16	21
Chris Johnson	2,006	2009	16	(4
O.J. Simpson	2,003	1973	14	12

When asked which active running back has the best chance to make the Hall of Fame, Lewis -- who played for the Cleveland Browns and Baltimore Ravens -- acknowledged Henry. But he pointed out that Spears' increasing role this season, especially on third downs, could continue to cut into Henry's production.

San Francisco 49ers running back Christian McCaffrey, who leads the NFL in rushing with 598 yards, is another player Lewis pointed to.

"There's more opportunity for him to make plays," Lewis told ESPN. "He's not coming off for third down. He's still going to be in the game for first, second down. The Hall of Fame is all about a person that changes the game, and I think that McCaffrey is one of those gamechangers in just his style and how he operates."

At 27 years old, McCaffrey hasn't shown any signs of slowing down outside of injuries. In 2019, McCaffrey joined former 49ers running back Roger Craig and Rams Hall of Famer Marshall Faulk as the only running backs to post 1,000-yard receiving seasons. But despite how dynamic he is in the passing game (3,984 receiving yards), he has only 5,324 rushing yards.

When asked about Robinson, Lewis described him as a "very elusive back" who could have opportunities

in Atlanta if the Falcons continue to feature him.

"He's going to be a force to be reckoned with," Lewis told ESPN. "One of those guys that I look at and say, 'He's a game-changer, and he'll have a bright future."

Vrabel praised Robinson's receiving ability and has taken notice of how the Falcons have built in concepts to showcase his talent.

"Sometimes he'll run a one-step dart route and run through the catch and keep going," Vrabel said. "That isn't easy for anybody, let alone a running back. He's really explosive and smooth, got great balance and good vision."

Tennessee Titans running back Derrick Henry is currently the NFL's active rushing leader with 8,760 yards since entering the league in 2016. Peter van den Berg/USA TODAY Sports

HENRY TURNS 30 during the final week of the season in January, but when given the opportunity he still has shown flashes of dominance.

At 6-foot-3, 247 pounds, Henry has reached 20 mph when running the ball this season, including during a 63-yard run against the Ravens on which he almost hit 21 mph.

According to ESPN Stats & Information, there are 52 players in the Hall of Fame listed as halfback, fullback, tailback or running back. Of those players, 16 have rushed for 10,000 or more yards -- which includes all four 2,000-yard rushers -- and the average career yardage for Hall of Fame running backs is 10,991 yards.

Henry is tied for 19th all-time in rushing touchdowns at 81, and the average for Hall of Fame running backs is 86. At his current pace (three touchdowns in six games), he would finish the season ranked 15th with 87.

Seattle Seahawks running back Shaun Alexander's 100 rushing touchdowns leads all running backs who are not in the Hall of Fame and are eligible. Given Henry's pace, he could eclipse that, but he knows there's more to accomplish.

He said it's a blessing to be considered one of the best running backs of his era and flashed a big smile Tuesday when told Robinson thinks he's one the game's best.

"I want to be the greatest ever to play my position," Henry said during training camp. "One of the best to ever play the game, hopefully, a Hall of Famer."

SHOCKA? TRACTORCITO? HERE'S WHY TENNESSEE TITANS' DERRICK HENRY REALLY IS 'KING HENRY'

BY NICK SUSS NASHVILLE TENNESSEAN OCTOBER 11, 2023

With all due respect to Charles III, he won't be the longest tenured King in England this week. Not even close.

Tennessee Titans running back Derrick Henry's "King Henry" nickname predates Charles' coronation by more than a decade. It predates his two All-Pro honors, three Pro Bowl nods, the 2020 NFL Offensive Player of the Year award and the 2,000-yard season with the Titans, not to mention his Heisman Trophy and national championship at Alabama — even before he set the national high school record for rushing yards in 2012.

The nickname shouldn't require explanation. His surname is Henry. England had a few famous kings named Henry. Word association does its job.

But there's more to this story. Quite a bit more, actually. As Henry's Titans (2-3) get ready to face the Baltimore Ravens (3-2) at 8:30 a.m. CT Sunday at Tottenham Hotspur Stadium in London, it's time to tell the story of why Derrick Henry is the King.

Mufasa . . . Simba . . . Derrick?

Parade Magazine named Henry its high school football player of the year in 2013. At the time, he told Parade the nickname sprouted from his love of "The Lion King," the Disney animated classic released in 1994, about six months after Henry was born.

That story has never been disputed. Bobby Ramsay, Henry's coach at Yulee High School in Florida, told The Tennessean he remembers Henry making references to characters like Mufasa and Simba all the time, and Henry told Parade it still made him sad every time he saw Mufasa die.

Well, a decade later, it might be time to retire that story to the night sky with Mufasa and all of the great kings of the past. The Tennessean recently asked Henry if this story was true.

Not only did he say no, he doesn't even remember telling it.

Still, like Simba, Henry couldn't outrun becoming king. The title was always going to find him eventually.

A brief history of Derrick Henry's nicknames

Before Henry was King Henry, he was Shocka. Henry's grandmother Gladys coined the nickname because her grandson's birth was a shock to the whole family. Zac Camp, one of Henry's close friends and high school teammates, says pretty much everyone in Nassau County, Florida, knows who Shocka is, and that's what close friends and family still call him.

The King Henry moniker started gaining traction about the time he started chasing the high school rushing record. Ramsay said he remembers the name on banners and signs in the students' section at home games. It was used in local TV news graphics. By the time national media outlets started covering Henry's chase to break Ken Hall's 59-year-old record, the name had stuck.

And somewhere in the middle of the hullabaloo, Henry embraced it.

When he first joined Twitter, now known as X, in 2010, his account name was @ShockaFlocka. Shortly thereafter, he changed it to @ShockaFlocka_2, getting his jersey number in there. But sometime between March and April 2012, in his junior year, he rebranded the account to @KingHenry_2, the online alias he still holds today.

Titans supporters know Henry today as a quiet, humble, workmanlike figure. Not exactly the kind of personality who would brand himself The King. But according to Ramsay, Henry was a talkative, outgoing kid. The first time he won a local award as a ninth grader, Ramsay remembers, Henry went up on stage to give a speech and "you couldn't shut him up."

"He used to have a lot of fun with those things," Ramsay said. "And then over time, by the time he was at the end of high school, he had been interviewed so much that he kind of changed a little bit. And then he went to Alabama where they teach you to hate the media. But when you'd see him in the locker room, he really was just one of the guys."

Henry briefly added a third nickname while at Alabama. At the 2014 Sugar Bowl, Spanishlanguage commentator Pablo dubbed Viruega Henry Tractorcito," meaning "the little tractor." That followed him for a little while, especially on his quest for the 2015 Heisman Trophy.

But when he emerged as one of the best running backs in the NFL, King Henry eclipsed El Tractorcito.

The gravity of the nickname

People don't get royal nicknames just because they share a name with a royal. No one remembers Titans legend Eddie George as "King George." Hall of Famer Earl Campbell was nicknamed The Tyler Rose, not "The Duke of Earl."

There's a small collection of kings who've survived the nickname in American sports: LeBron James, Richard Petty and Felix Hernandez come to mind. You have to be larger than life for people to call you The King and for them to mean it.

However prematurely the nickname was deployed, Henry has backed it up. No one has more rushing yards or touchdowns than Henry since he got to the NFL, and he's also the NFL's leader in playoff carries and rushing yards in that span.

There's no reason for him not to be called The King. With every one of the 3,905 carries he has since the start of high school, Henry has justified his throne.

TITANS RB DERRICK HENRY COUNTING HIS BLESSINGS AT THE START OF HIS EIGHTH NFL SEASON

BY JIM WYATT TENNESSEETITANS.COM SEPTEMBER 7, 2023

NASHVILLE – Titans running back Derrick Henry is fired up about the start of a new season.

Again.

"I love football – I have been playing since I was five years old," Henry said. "Any time you are getting ready for a game, it's always exciting.

"It's game week – football is back. I'm looking forward to it."

Henry, heading into his eighth NFL season, ranked 2nd in NFL with 1,936 scrimmage yards and 1,538 rush yards in 2022. He also ranked tied-2nd with 13 rushing touchdowns, becoming 5th player all-time with 10-plus rushing touchdowns in five straight seasons.

Henry had 125-plus scrimmage yards in each of final four games of season.

On Sunday, he'll be facing the Saints for the first time in his career.

"The big thing is about watching film on (the Saints), seeing the things they like to do," said Henry, who leads active players with 8,335 rush yards and 78 rushing touchdowns. "But it is Week One – they are going to run stuff we haven't seen, and that's how it goes in the league. But they are a great defense — they have great experience over there, they're disruptive, they have guys that fly around and get to the ball."

Henry, who is headed into the final year of his contract, was asked if this could be his "last hurrah" with the Titans.

DERRICK HENRY

Henry playfully laughed at the topic, before turning more serious.

"I am just taking it one day at a time, and not getting too caught up in it," Henry said. "I'm thankful that I am able to make it to Year 8, and be playing for this organization as long as I have. I'm just trying to be the best player I can be each and every week, and come out here and be a great leader for this team, and try and help everybody get better in any way possible.

"I am just taking it one game at a time. Fortunately, I am living my dream playing in the NFL. I am not trying to get too caught up in that – I'm just being thankful for what I have right now."

DERRICK HENRY'S 'TRAVELING ROAD SHOW' AND THE GREATEST HIGH SCHOOL FOOTBALL SEASON EVER

BY CHAD GRAFF

THE ATHLETIC

JUNE 15, 2023

Bobby Ramsey was 28 when he was hired as the high school football coach in Yulee, Fla., a town of 36,000 people that sits 25 miles north of Jacksonville and 15 miles south of the Georgia state line. Yulee High wanted a young, energetic guy. They knew how tough the job would be.

The Hornets were upstarts, a new school with just one year as a varsity team in a state that churns out some of the nation's top players. They were ill-prepared. The facilities were tiny. The players were, too.

"I'll never forget meeting the team at the time and walking into the room and looking at the kids like, 'Where are the real players?" Ramsey said. "After a couple weeks, I was like, 'I want to call my old school and see if they still have my old teaching job. I don't know if I want to do this.'

"There was not an area of the program that didn't need work. It was just ... a lot."

In spring 2008, as Ramsey scrambled to field enough players, build a playbook and instill a culture in his team, he was visited by Pat Dunlap, one of the town's middle school football coaches. Dunlap was an institution in Yulee, had been there for decades. He saw an overwhelmed Ramsey and told him to relax.

"You know, Coach, in a year we'll get Derrick Henry up here and we'll be fine," Ramsey recalled Dunlap telling him in his deep, gruff voice.

"Sure, there's some seventh-grader who you think is pretty good,"

Ramsey thought. "Look at this team right now. We're going to go 0-10 next year."

A few days later, Ramsey was leading one of his first spring practices at the high school, which borders the middle school field. "We looked horrible," Ramsey recalled. "We were soft. I'm just really down." As he walked off the field, he looked over at the middle school football practice. Players were lined up at the 25-yard line, standing shoulder to shoulder. The kids mostly looked the same: 5-foot-5, 5-foot-7, 5-foot-6, all in a row.

"Then it was, boom, 6-foot-2," Ramsey said. "I was like, Ohhhh, that's Derrick. Yeah, let's get through Year 1, then we've got a shot."

"He was about the same size in middle school as he is now," said assistant Charles Richards.

Prior to winning a Heisman Trophy and a national championship, two NFL rushing titles and the league's Offensive Player of the Year award in 2020, the legend of Derrick Henry began even before he played his first high school game. But it was what he did as a Yulee High School Hornet that still has locals sharing stories.

The high school coaches knew all about Henry well before their first preseason together — the 14-year-old Henry was so dominant the county instituted a new policy: "When it got to a 28-point lead, they had to take him out," Ramsey said — but it's still a big jump from middle school to high school, from towering over opponents to facing five-star linebacker recruits.

At Henry's first practice with varsity, he ran an iso — "and we didn't block a soul on this play," Ramsey said. Henry was crushed at the line of scrimmage. "I always remember it looked like Optimus Prime falling down."

Coaches looked at each other nervously. Henry never got hit like that in middle school. How would he react? Would he yell at the offensive line? Storm off and transfer to a school with a more established football program?

"He went back to the huddle, and I took a deep breath," Ramsey said. "And then we ran the same play again, and this time he busted right through the middle for a 75-yard touchdown. ... So it took two plays until we were like, 'Yep, he's gonna start."

As a freshman, Henry ran for 2,465 yards (224.1 per game) and 26 touchdowns. The next year, coaches started using him sporadically on defense as a pass rusher. He was only allowed to do it if the game was close late, but if they needed a sack, Henry went in as a blitzing outside linebacker.

In Henry's sophomore season, Yulee had a chance to clinch its first-ever playoff berth in a late-October game against University Christian. But the Hornets played their worst first half of the season and trailed 21-3 at the break. "Coach Ramsey came into halftime and chewed us out," said Zac Camp, a wide receiver and defensive back.

The coach changed the plan. Henry was to barely leave the field. He carried the ball 33 times. He played defense. And for the first time, he played special teams, too.

In the 38-34 come-from-behind win that sent the Hornets into the playoffs, Henry ran for 288 yards and three touchdowns, sacked the opposing quarterback and blocked a punt. "I'm not sure that he ever practiced it," assistant Scott Jones said of Henry's punt block. "Before that or since."

"The second half of that game was the closest you'd see to a basketball player taking a game over," Ramsey said.

It didn't matter that teams knew Henry was the star. They still couldn't stop him.

Henry's defensive prowess had college scouts fascinated. Many

thought Henry projected better on that side of the ball, or maybe at tight end. "They said at the college level he was going to be an easy target as a running back since he's so big," said Larry Blustein, a recruiting expert in Florida for the last five decades.

Ramsey met with Henry after his sophomore year to discuss his recruitment. Henry was adamant that he was a running back. He told Ramsey he didn't want to talk to any colleges that were considering moving him to a different position.

"Some schools would giggle when I would say he wanted to play running back," Ramsey said. They would tell Ramsey that players who look like Henry needed to rush the passer. "And I get all that," Ramsey said. "But there are always outliers. I would always compare it to Magic Johnson. Magic was 6-foot-9 and played point guard."

After that season, Ramsey put assistant Bryan Libby in charge of putting together the team's schedule for the next season, but when Libby called coaches to set up games, their only question was about Henry.

"They were like, 'Yeah, man, that's great, when's your running back graduate?" I was like, 'In two years," Libby said. "They said, 'Great, call us back once he leaves."

"You try to schedule games with Derrick Henry on your team," Ramsey said. "It was like we were selling cancer."

Yulee had to schedule games against far superior teams, and Henry's junior season was a gauntlet. Gainesville, a powerhouse with several Division I recruits on its roster, beat Yulee in the season opener. But afterward. discussion was about how Henry ran for 181 yards and two touchdowns against arguably the best defense in the state with an undermanned offensive line and few rushing lanes. "Coming off the field, everyone was like, 'This dude is for real," Ramsey said. "It was weird because we lost this game by 15, but everyone was just caught up in him."

Over the team's final 10 games, Henry averaged 231 rushing yards and three touchdowns per game. "At that point, it became a traveling road show," Libby said. "The circus was coming to town."

In some ways, Henry made play calling difficult. You can't give him the ball every play. Or can you?

"It was kind of a joke being the offensive coordinator," Jones said. "Like, 'Gee, what play am I going to call now? Oh, give it to Derrick."

In Henry's junior year, Jones learned the hard way what happens when you didn't give him the ball. On a second-and-long, he called for a play-action pass, hoping to take a shot down the field. Instead, it ended with a sack. Yulee now faced third-and-39.

"Ramsey is chewing me out after that. He's yelling at me like, 'Don't overcoach it!" Jones said. "And I was like, 'Damn it, Ramsey. Fine, here you go. Blast left, Derrick. Go ahead, see if you can get us 39.'

"And sure enough, he gets us 40 yards."

Henry ran for 2,610 rushing yards and 34 touchdowns his junior year, prompting what felt like daily offseason visits from college coaches. No school, Yulee coaches said, recruited Henry harder than Tennessee. One day in the spring before Henry's senior season, Vols running backs coach Jay Graham came to visit Henry at 9 a.m.—even though Henry wouldn't get out of classes until 3. So he sat in the coaches' office for six hours waiting.

Graham told Ramsey about working with Jim Harbaugh at the University of San Diego in 2007, using the power offense that Harbaugh loved and running the same play out of dozens of formations. They started watching film of Harbaugh's games at Stanford. Before Andrew Luck arrived, the Cardinal had a good

offensive line, a great running back and a struggling quarterback. They used a lot of power running and wildcat formations.

"And I was like, this is us!" Ramsey said. "This was what we have."

Ramsey had his assistants study Harbaugh's offense. They loved that Harbaugh ran the same plays and didn't care if the opponent knew what was coming. Make them stop it. "We were like, hey let's adopt that philosophy," said Libby, who had become the offensive coordinator that season. The change in offensive scheme set the stage for arguably the greatest individual high school football season of all time.

In the fourth game of that 2012 season, Henry broke the national single-game rushing record, piling up 510 yards and six touchdowns. He carried the ball 45 times that night, one of six games that season where he touched it at least 40 times.

"I remember the first time he had more than 40. I was like, oh man, I'm gonna get arrested for child endangerment or something," Ramsey said. "I always tell people who get so caught up in his carries, well, when we were in the middle of it, we were just trying to win games. And that's how we were going to win. And he didn't really get fatigued. And he never got hurt."

Yulee coaches heard some opponents knock their system for leaning on Henry so much.

"A lot of people were like, 'The offense is dependent on Derrick," Libby said. "Well, duh. We've got a kid in the backfield that you're never going to see again."

The Henry experience peaked after that record-breaking game. ESPN came to town the following week to broadcast a matchup against Glades Day — with Fred Taylor's son, Kelvin at running back — in what had been billed as a showdown between the best backs in the nation. Scouts were split on who was the better prospect. The younger Taylor

had already broken Emmitt Smith's Florida rushing record, and ESPN ranked Taylor higher than Henry.

Henry announced his commitment to Alabama the day of the game. The stadium was full two hours before kickoff. Fred Taylor stood in a roped-off section behind one of the end zones with some players from the Jacksonville Jaguars. Kelvin had 34 carries, while Henry had 35. Kelvin finished with 222 yards and a touchdown.

Henry finished with 362 yards and six touchdowns.

"That was a good situation for him because it pitted him up against another guy," said Camp, his teammate. "They always talk about how Michael Jordan played better whenever someone talked trash to him. Derrick did that, too."

After that game, Henry set his sights on chasing down Taylor's state rushing record, even with Taylor still playing. Kelvin had played varsity since eighth grade, so Henry figured he needed about 2,000 yards in the final six games to break the record. He totaled 455 yards and five touchdowns against West Nassau, then 404 yards and six touchdowns (on 21 carries) two weeks later.

"People thought we were running the score up, but when you have the ball on your own 13-yard line and he breaks into the open field on a run play, what do you expect him to do?" Ramsey asked.

Henry had at least three touchdowns in all but one game his senior season, including six games with five touchdowns. He ran for 200 yards or more in 12 of 13 games. Before the regular-season finale, with Henry averaging 33 carries a game, Ramsey told him to get some rest. Henry initially pushed back, but Ramsey said it wasn't an option. Henry would only watch at practice that Monday.

"So he's out there in street clothes," Ramsey said. "We split up into offense-defense. I ran the defense, so I'm down on the other end of the field. About 45 minutes later, I look over and he's in shells taking reps.

"I run over and I'm like, 'What are you doing?' And he's like, 'Man, I got bored."

Yulee entered the first-round playoff matchup against the Taylor County Bulldogs with Henry roughly 180 yards from the all-time national rushing record. Ryan Smith, then the head coach at Taylor County, called a friend who had already coached against Yulee for a scouting report. Smith was determined that one player wasn't going to beat him — "and (my friend) was like, 'Yeah, this one man is," Smith said.

Yulee knew Taylor County was going to sell out to stop the run, so Libby walked his young quarterback through a play-action pass in that week's game plan. During the game, the Bulldogs' defense showed the perfect look for the play, but the Hornets' quarterback held onto the ball too long and threw an interception. Taylor County scored on the next play.

"(Ramsey) wasn't happy about the play call," Libby said. "We went back and forth on that deal. And I said, 'Fine, we're not going to throw it the rest of the night, I promise you that.'

"We get the ball back after that, put Derrick in the wildcat, and said, 'This is you now. Go. You better be ready to carry the load.' He said, 'OK."

There was no limit to Henry's workload. He broke the all-time national high school rushing record in the first half. Ramsey even put him back as the team's kick and punt returner. When Smith saw that, he sprinted down the field to get his kicker's attention.

"Don't even think about kicking it to him," Smith told him. "And he looked at me like, 'Yeah, no sh-, Coach." Yulee threw two passes that night. Both were interceptions. Henry carried the ball 57 times, finishing with 485 yards and six touchdowns in the 41-26 victory. "And the crazy thing about that was we didn't have the ball for most of the fourth quarter," Libby said. "He could've gotten 600 yards that night."

"He was the greatest high school player I've ever seen," Smith said. "My D-coordinator was all upset. And I was like, 'What are you mad about? There wasn't anything you could do about that.' We knew when he walked out to warm up pregame."

"We watched it the whole next day over and over and over on 'SportsCenter," Smith said. "And I wasn't even mad about it. He was pretty unbelievable."

Smith later coached at Alabama when Henry was there, and the two joked about that game and how Henry never seemed to tire. After Henry won the Heisman in 2015, Smith said he realized why. "The day after he won the Heisman," Smith said, "he was back in the weight room doing squats."

In the next round of the playoffs, the Yulee coaches knew they were going to be outmanned. Their opponent, Gadsden County, was bigger, faster and stronger, one of the few teams capable of slowing Henry. So Yulee installed a running back pass. Henry faked a sweep to the outside, then pulled up and threw it 30 yards for a touchdown. Henry's total of 189 rushing yards was his lowest in a full calendar year and he still did enough to help Yulee notch the upset, 16-13.

"The newspaper had a headline the next day that Derrick was slowed down," Libby said. "And he still almost had 200 yards."

Yulee's dream run ended the next week, but not before Henry added another 317 rushing yards and four touchdowns. He finished his career with 12,124 yards and 153 touchdowns. He never had a game with fewer than 100 yards. In his

senior season alone, Henry ran for 4,261 yards — averaging 9.2 yards per carry — and 55 touchdowns in 13 games.

"You'll never see a season like that again," Libby said. "I mean, who does that?"

DERRICK HENRY HELPS SEND VETERAN TO SUPER BOWL LVII

BY DAVID BOCLAIR TENNESSEETITANS.COM JANUARY 26, 2023

Derrick Henry is sending a military veteran to the Super Bowl.

The Tennessee Titans running back is one of several NFL players who teamed up with USAA and the Veterans of Foreign Wars to honor those who have served across the globe.

John Lambert, a native and resident of Fairview, Tenn., and his wife Patricia will be in Glendale, Ariz. On Feb. 12. The two are long-time Titans fans, and Lambert's military career was recognized by Henry via Twitter on Thursday.

"Men and women who bravely serve our country at sea like Navy veteran and Titans fan John Lambert allow Americans like me to keep my feet on solid ground," Henry said in a release. "Working with USAA and the VFW to send John Lambert to the Super Bowl is just a small way say thank you for his service and I look forward to meeting him in Phoenix."

Lambert spent six years in active duty (2006-08) with the United States Navy and three more in the Naval Reserves (2006-08). During that time, he earned three Navy Achievement Medals, a National Defense Medal, a Global War on Terrorism Expeditionary Medal, a Global War on Terrorism Service Medal. two Sea Service Deployment Ribbons, and an Expert Pistol Medal. He was twice deployed to the Persian Gulf, where he was involved counterterrorism, piracy and drug operations, as an Aegis Fire Controlman aboard the USS Philippine Sea.

He currently works as a technical sales manager.

Super Bowl LVII will take place at State Farm Stadium, home of the Arizona Cardinals. Participating teams will be determined Sunday when the Philadelphia Eagles host the San Francisco 49ers, and the Kansas City Chiefs host the Cincinnati Bengals in the conference championship games.

TITANS' DERRICK HENRY TIES RECORD WITH 6TH 200-YARD RUSHING GAME

TURRON DAVENPORT ESPN OCTOBER 31, 2022

HOUSTON -- Tennessee Titans running back Derrick Henry continued his dominance against the Houston Texans in a 17-10 win Sunday and in doing so tied a record held by O.J. Simpson and Adrian Peterson.

Henry carried the ball 32 times for 219 yards and two touchdowns. He has now rushed for 200 or more yards in six games, tying him with Simpson and Peterson for the most career 200-yard rushing performances.

It was also Henry's fourth consecutive 200-yard rushing game against the Texans, setting a record for the most such games against a single team in NFL history.

Henry's second score of the day gave him 75 touchdowns for his career, breaking a tie with Eddie George for the most TDs scored in Titans/Oilers franchise history. Henry reached that mark in 93 games, with George doing so in 128

Henry was the one toting the football, but he was sure to point to the offensive line as the reason for his success.

Most Games With 200 Rushing Yards & 2 Rushing TDs

- 6 Derrick Henry
- 4 Derrick Henry only against the Texans
- 3 Jim Brown
- 3 Barry Sanders
- 3 LaDainian Tomlinson
- -- ESPN Stats & Information

"I give all the credit to them," Henry said. "They were the ones that made it happen. Without them, I wouldn't have half the success that I've had."

Henry has now posted four consecutive 100-yard rushing performances for Tennessee this season. The Titans have leaned heavily on Henry during their fivegame win streak, with Henry leading the league in carries (132) and rushing yards (654) while tying for the most rushing touchdowns (6) over that span.

FUELED BY HIGH SCHOOL HATERS, TITANS' DERRICK HENRY BACK AMONG RUSHING LEADERS

BY TURRON DAVENPORT ESPN NOVEMBER 16, 2022

NASHVILLE, Tenn. -- A quick search can yield viral footage of Tennessee Titans running back Derrick Henry from his Yulee High School days, running through defenders like the Incredible Hulk plowing through bad guys.

Despite rushing for more yards (12,124) than any other high school football player to that point, Henry remembers something most people would want to forget.

"I still get motivated from stuff back in high school," Henry said. "They said I wouldn't make it this far at this position. Usually, guys who are big and play running back in high school turn into edge rushers or get put on defense."

But not the 6-foot-3, 247 pound Henry.

That's what makes 28-year-old so great. He's always looking for something to give him that extra motivation.

It's also a big reason he has made a tremendous comeback from a Jones fracture in his right foot that caused him to miss the final nine regularseason games last year.

Henry was leading the NFL with 937 rushing yards when he suffered the injury in a Week 8 road win over the Indianapolis Colts. He made it back for the divisional playoff loss to the Cincinnati Bengals -- when he rushed for 62 yards on 20 carries.

Entering the season, there were doubts that Henry could return to his league-leading form. And Henry, who won the rushing title in 2019 (1,540 yards) and 2020 (2,027

yards), normally doesn't bother with outside noise.

But this time it was different, as Henry reported to training camp with a chip on his shoulder.

"Someone could motivate me and wouldn't even know it," Henry said at the start of camp. "The doubters, whatever they want to be, I am definitely motivated. I'm ready to go. So we going to see."

Henry and the Titans (6-3) will get their next test on the road against the Green Bay Packers (4-6) on Thursday (8:15 p.m. ET, Prime Video) at Lambeau Field.

Tennessee Titans running back Derrick Henry is second in the league in rushing and has nine touchdowns so far this season. (Photo by Cooper Neill/Getty Images)

If Henry can have the rushing success others have against the Packers' defense, whose 140.6 yards allowed per game on the ground ranks 27th, it could help the AFC South-leading Titans win their seventh out of the past eight games.

"You just don't find guys that are that big and that fast, and if he gets going, it's going to be a long day," said Packers coach Matt LaFleur, who worked with Henry as the Titans offensive coordinator in 2018 before taking over in Green Bay in 2019. "Derrick is one of a kind. He is a guy that can wear you down, and a lot of times. he gets stronger as the game goes on."

Given the results Henry has generated this season, he should have old-school hip-hop artist Kool Moe Dee's "How Ya Like Me Now" playing whenever he takes the field.

Despite a slow start, where Henry rushed for 107 yards in the Titans' 0-2 start to open the season, Henry's 923 total rushing yards are second to New York Giants running back Saquon Barkley's 931 heading into Week 11, and his nine rushing touchdowns are tied for

second with Jamaal Williams behind Nick Chubb's 11.

Henry turned back the clock in Week 8 when he rushed for 219 yards against the Houston Texans. It was the fourth consecutive game in which he rushed for 200 or more yards against Houston, setting an NFL record for most 200-yard rushing games by one player against a single team.

The Houston game was a classic heavy-workload performance by Henry. Veteran quarterback Ryan Tannehill injured his ankle the week before, so rookie backup Malik Willis was thrust into the starting role. Willis attempted 10 passes while Henry carried the ball a season-high 32 times.

Henry already has 202 carries and is on pace for his third 300-plus carry season in the last four years.

"His physical stature probably helps," Titans coach Mike Vrabel said. "He works extremely hard. He trains hard and prepares. Mentally he is ready for it as well. He wants it. [Running backs coach] Tony [Dews] does a good job of trying to manage him and where he is at. He is an important part of what we do. He knows that going in. He gets himself ready to go."

Granted, Henry got caught from behind by Texans cornerback Steven Nelson on a 41-yard run, and Kansas City Chiefs defensive backs L'Jarius Sneed and Trent McDuffie tracked him down on a 56-yard run two weeks ago.

"In Houston I got caught because he tapped my foot and that broke my stride," Henry explained. "In Kansas City, I had to re-catch my balance. Me getting caught, don't worry about that. I'm fine."

It should be noted that Henry reached 20.6 mph, according to NFL Next Gen Stats, on the 56-yard run and 20.1 mph on the 41-yarder.

Last week saw a different formula in a 17-10 win over the Denver

Broncos, as Tannehill had a season high in passing attempts (36), while Henry's eight carries in the first half marked the second time he had eight or fewer carries in a half this season.

"The first-down production wasn't [there like it had been] in the previous weeks -- which caused us to be in more throwing situations," offensive coordinator Todd Downing said. "Not converting some of those early third downs took away from getting into a rhythm in those drives.

"The more carries you give him in a drive, the stronger he gets. So that's why it's more important to pick up those third downs to get him more opportunities within those drives."

Although Henry was fueled by the doubters in the offseason, he is not concerned with personal statistics. His 53 yards rushing yards against the Broncos were the fewest he's gained in a win in the last four seasons.

"Me playing at a high level and having efficiency affecting the game the way I play -- [whether] I have the ball or I don't have the ball -- [it's about] being the best teammate I can be," Henry said last week. "It's about us being just tied together, having the will and wanting to dominate in each game."

That team mindset is one of the things that Vrabel loves about Henry.

"The difference between this league and our team is we got Derrick Henry," Vrabel said in his postgame locker speech after beating the Texans.

Every team isn't lucky enough to have a team player in Year 7 still motivating himself in a Marvel superhero-like fashion with hate from high school.

HOW MANY 5-YEAR-OLDS WOULD IT TAKE TO TACKLE THE TITANS' DERRICK HENRY?

BY PAUL KUHARSKY PAULKUHARSY.COM JULY 31, 2023

NASHVILLE, Tenn. – The premise began with a recent mailbag question and sent me on an early training camp quest.



There are many variables at play here, of course.

Is Henry at full speed? Is he angry or is he worried about hurting 5-year-olds? How eager are the 5-year-olds?

But as I asked around, I left these constraints to the people answering the question.

How many Mike Vrabel?

"A shit ton," he said.

"I don't even know if they could. How many kids would die in the process? Do I need to give you a number, like a legitimate number?

I said it would be good if he did.

"What's the area? Is it confined space?"

Maybe standing, starting to move, you create the parameters.

"Ok, so let's say he's got a 10-yard wide space. It would probably take 35. You want to try it? Test it out."

He said we could as long as I was one of the 5-year-olds.

The trouble is, I weigh about 185 and according to CDC growth charts, 5-year-olds should weigh between 34 and 52 pounds.

(Also I'm unavailable.)

I called on another high-ranking Titans official, Ran Carthon, but he pointed me to his wife, Heaven Carthon who was visiting training camp with her kids, one of whom happened to be 5-year-old Reese. Heaven Carthon has first-hand, daily insight into what sort of damage a 5-year-old can do.

She looked at Ran, who's listed as 6 feet tall and 208 pounds on the Pro Football Reference page connected to his 2005-06 seasons as a running back with the Colts, and then converted him up to Henry's 6-3, 247 in her head.

"He can fling 10 5-year-olds," she said of Henry. "If 32 worked together, they could probably take him down.

Rhea Carthon, 15, said that it would take 55 Reeses.

Roman, Reese's older brother said he could coach up Reese on the proper technique.

"Go for his legs!" he said.

Azeez Al-Shaair, the inside linebacker the Titans imported from the 49ers, set aside the specific age requirement but said he'd bet on his 14 little rug-rat nieces and nephews to get the job done.

"They do it to me, so they'll get him down," he said.

Arden Key went even lower than that.

"I mean if two of them get the ankles, then he's going down," he said, laughing. "He can't move without his legs."

I really liked guard Jordan Roos' thinking as he considered the equation.

"I think the problem is, Derrick's going to make an example of the first one and just deter all the rest of them," Roos said. "I think he makes a real example of the first one and

it's just over after that. There is not a number.

Said Elijah Molden: "I saw some number in the thousands, I saw 75. Realistically, I'll probably say 60. Wait, hold on. Yeah, I'm going to stick with 60. I think they build a wall and then go after his legs."

I found an online, clickbait quiz titled "How many five year olds can you fight?"

It's not tackling Derrick Henry, but it's not too far off.

I answered for Henry, saying he had long arms, was gigantic, had the balance of a slackliner, had won 100 percent of his fights and is highly skilled in self-defense.

Asked if he'd stay calm and let them attack him first or be aggressive and terminate them one by one, I said it'd be a mix of both.

Given a choice between fighting clean or doing anything in his power to win, I said he'd fight a little bit dirty.

And the quiz said 44 5-yard-olds would beat him in a fight.

Tackling him is less than beating him in a fight and I think Heaven Carthon is in the suitable range. I go a bit higher than she did and say 36.

"I don't know if there is enough," Daniel Brunskill said. "I mean they might get lucky, he trips over one. But it'd take a lot. I'd say at least a few hundred."

TENNESSEE TITANS'
DEANDRE HOPKINS HAS
POST-NFL PLAN, AND IT'S
ALL ABOUT COUNTRY
MUSIC

BY NICK SUSS NASHVILLE TENNESSEAN OCTOBER 5, 2023

DeAndre Hopkins' plan in life means going from 'Put me in, Coach' to Coachella, from being pressed to CMA Fest.

Hopkins, the Tennessee Titans' star receiver, re-enrolled this semester at Clemson, taking online classes to pursue a degree in parks, recreation and tourism management. He wants to organize country music festivals once his playing days are done — a fitting desire for a South Carolina boy who calls Nashville home.

More importantly, he says, he wants to get his degree to fulfill a promise to his parents.

"My father died when I was 6 months," he said. "When I went to school, it was kind of something that I promised my mom. My mom and obviously my father, I kind of vowed that I would make both of them proud and graduate."

Juggling a college course load with an NFL schedule isn't easy. But neither is Hopkins' profession of choice after he's done with football.

DeAndre Hopkins the country music fan

Music festivals are integral to why Hopkins signed with the Titans in the first place. Titans general manager Ran Carthon took Hopkins and his girlfriend to CMA Fest in June when the veteran receiver was a free agent the team was wooing. As part of the visit, the Titans had country superstar Tim McGraw reach out and send Hopkins a personalized message.

"Believe it or not, he's a big Tim McGraw fan," Carthon said. "I'm thankful to Tim and his team because they reached out and let him know that we wanted him here in this city."

Hopkins told The Tennessean he grew up listening to stars like McGraw and Kenny Chesney. He's a lifelong fan who took a class on country music history during his first stint at Clemson from 2010 to 2012. His passions have converged since coming to Nashville; just last week, he posted a TikTok video featuring a cameo from country star Kane Brown.

Hearing from McGraw during CMA Fest was a big deal for Hopkins. They mostly talked business, Hopkins says, which isn't much of a surprise given what McGraw's responsibilities were that weekend.

So you want to organize music festivals?

Tiffany Kerns is the senior vice president of industry relations and philanthropy for the Country Music Association. One of her responsibilities is overseeing CMA Fest, which she says she has to work on and think about year-round.

It's not just booking talent and locations. It's communicating with managers and publicists. concocting weather contingency plans and making deals with vendors and ensuring large crowds can stay safe in crowded spaces. It's understanding the difference between how to court an emerging artist with three people in her camp and how to approach a legacy act with 30 or 40 employees on the bankroll. It's about being intimately familiar with every corner and crevasse of the music industry and structuring a four-day event so that the only people who feel any burden or stress are those planning everything.

Her best example actually relates back to McGraw. At about the same time McGraw was palling around with Hopkins, he also was preparing to sing "Humble and Kind" with a chorus of schoolchildren on the final day of the festival. During rehearsals, one of the children passed out from low blood sugar. Staff had to find a way to cool him down in the sweltering Nashville summer, get some food in his system and make sure he was able to perform without scaring the other kids.

The boy rebounded and sang that night. McGraw went off-book and started talking about the CMA Foundation "as if he were a staff member," Kerns said, as he went beyond what anyone behind the scenes could have imagined to help raise awareness for the organization's charitable causes.

"I got to see both the, 'Oh man, we couldn't have expected that' and the, 'Man, it couldn't have been planned better,' "Kerns said. "It all happened in the same day in the same performance."

Student life and festival life

Prior to the Titans' Week 3 game against the Cleveland Browns, a clip of Hopkins walking around the Titans' practice facility while attending a Zoom class went viral on social media. His classmates were just as gobsmacked to see him as the general public.

According to Mack, the class is a junior-level parks, recreation and management tourism course. undergraduate Between and graduate students, Clemson has about 600 people pursuing PRTM degrees. Mack says a lot of class time is spent on perfecting résumés and giving students tools to be able to succeed in their chosen field. It's not exactly a group project kind of class, so Hopkins shouldn't have to worry about skipping practice to help his classmates design PowerPoint slides.

"It was kind of crazy," said R.J. Mack, one of Hopkins' classmates. "I'm just used to having all the football players in my class. That's nothing out of the normal. But seeing him in my class, it was like, 'Oh, snap.' He's doing the same thing I'm doing but he's already made it in life."

When asked about the rigors of going back to college in the middle of an NFL season, Hopkins pointed out it's not like he's going to law school. His professor understands his schedule and Hopkins says his grasp of the playbook is strong enough now that he isn't splitting his study time between football and school.

Festival season mainly lives in the summer. Kerns says the best way to crack into the music festival industry is to observe and learn as much as one can about what's going on behind the scenes, so he'll have opportunities to do that once the season is done.

Kerns is quick to warn, however, that the job isn't for everyone.

"The first thing that I say to anyone is let's make sure that there's due diligence in finding out what programs that are out there that pour into you as you go on this journey," she said. "Don't try to figure this out on your own."

Hopkins probably doesn't need to worry about that part. He's already hanging out with Brown and talking shop with McGraw. Nashville is his playground and he's taking advantage of it to get closer to pursuing another passion of his.

But he's not losing sight of his promises, either.

"I don't think I do it for the support or the validation of anyone but myself and my father and my mom," he said.

TITANS WR DEANDRE HOPKINS VOWS TO KEEP COLLEGE GRADUATION PROMISE TO HIS MOM

BY JIM WYATT TENNESSEETITANS.COM SEPTEMBER 22, 2023

NASHVILLE – Receiver DeAndre Hopkins is committed to winning, and doing his part to help the Titans win in any way possible.

But the 11-year pro also made a commitment to his mother years ago, and he plans to follow through on that promise as well.

Hopkins is attending online, and virtual, classes at Clemson University after he recently reenrolled in school as a student.

"It's important because I come from a family where not a lot of people graduated," Hopkins said on Friday. "My father died when I was six months (old), and when I went to school that is something I promised my mom. ... I vowed that I'd make both of them proud, and graduate, and that's something I promised my mom that I would do, knowing that my father would want me to graduate college."

Hopkins left Clemson after the 2012 season to enter the NFL, and he was a first-round pick of the Houston Texans in the 2013 NFL Draft.

Recently, Hopkins decided to pick up where he left off.

Hopkins is working toward a degree in parks, recreation and tourism management.

"I always was interested in managing facilities," Hopkins said. "Before I came to Nashville, I always wanted to put on music festivals and country music festivals, growing up on country music. That was my interest, going into that degree."

Hopkins said his teacher is very understanding of his NFL schedule, so that helps. A five-time Pro Bowler, Hopkins also has a pretty understanding NFL coach in Mike Vrabel.

Titans coaches and trainers are working with Hopkins as he does his best to recover from the ankle injury he suffered in the season opener at New Orleans.

Hopkins didn't practice on Friday after being limited in Thursday's practice. Hopkins was a full participant in Wednesday's practice.

Hopkins didn't practice at all last week, but he ended up playing against the Chargers.

The Titans face the Browns in Cleveland on Sunday.

"I feel good," Hopkins said. "I feel good about everything going into this week. ... Me being, as you guys say, an old veteran player, I am just taking some time to kind of get healthy all the way. I wouldn't say it's the same as last week. I would just say Vrabel, (I'm) just trusting in Vrabel's plan."

Hopkins said the plan is for him to make the trip to Cleveland.

His status for Sunday is to be determined. Hopkins is officially listed as QUESTIONABLE for Sunday's game.

In two games this season, Hopkins has 11 catches for 105 yards.

"I've played a lot of ball, and missed very few games," Hopkins said. "I'm just trusting the plan, and just be ready to go out when my number is called."

DEANDRE HOPKINS WILL LET HIS HANDS DO THE TALKING

BY CLAY SKIPPER GQ.COM SEPTEMBER 7, 2023

It's just past 8:00 AM on a Sunday in August when DeAndre Hopkins glides into a meeting room at the Tennessee Titans' practice facility. He's cheerful, if a bit tired: the star wide receiver and his new teammates were in Minnesota last night for a preseason game, and didn't get back to Nashville until 2:30 AM. Coffee is summoned. along with cinnamon and honey. The honey comes in one of those adorable bear-shaped bottles, and all but disappears into the 10-inch vacuums that are Hopkins's hands. Once caffeinated, he ties his dreadlocks back behind his head, and begins to talk about the last several months. "This is probably one of the more exciting offseasons I've had," he says.

It has certainly been eventful, and for good reason: Entering his 11th season, Hopkins finds himself at perhaps the most critical point in his career. In May, the Arizona Cardinals, his former team, released him. He hit the NFL job market with one of the league's most dazzling LinkedIn pages: first among all active receivers in yards and receptions, and third in touchdowns. And there are those hands, hoovering up anything that gets even remotely close. Over the last three seasons, he has dropped just three of the 315 balls fired his way.

And yet, finding his next team was a protracted process. Hopkins is 31 now, entering his second decade in a league where the average career lasts about three years. On top of that, he's spent a good chunk of the last two seasons on the sideline, for injuries and for a suspension after failing a test for performance enhancing drugs. That left some teams a bit lukewarm on the idea of signing a free agent that, just a couple years ago, was one of the hottest receivers in the NFL. "There

were some teams that I had on my list that I gave them calls and they didn't give a call back," he says.

Don't get him wrong, he's happy to be in Tennessee—he just landed with a bit of extra motivation. "I'm very grateful for where I am, I think I made the best decision," he says. "But when you're a player and some people feel like they're great without you, and then you see what they have on paper, or you see what they do, you mark those games down, as a competitor. I can't wait to play' em and, honestly, try my best to crush they ass."

I ask if he'd like to be a bit more specific which teams he's talking about. He takes a long pause and a sip of his honeyed coffee, before repeating the question—as if he doesn't have the list memorized, or perhaps weighing whether or not he wants to stir things up.

"Detroit Lions, they didn't want me," he says, finally. "Dallas Cowboys didn't want me. Giants didn't want me. Shit. Who else ain't want me? San Fran ain't want me."

He relays this with a chuckle that carries more equanimity than bitterness. His words come low and slow in a slightly Southern lilt from his days growing up in the South Carolina country. Maybe it's because he's dressed down-white T-shirt, bright Titan-blue shorts, black socks, and navy blue slidesand a bit underslept, but Hopkins exudes calm. It's been hard-earned. His father died in a car accident when Hopkins was a baby. About ten years later, his mom was attacked by a woman who threw acid on her, an assault that put her in a coma and ultimately left her blind. That's always provided him a measure of perspective. Now he's rounding it out with experience. He has the benefit of having already played with something to prove after years spent already proving it. In 2020, he was traded by the Houston Texans, the team that drafted him in 2013. He was one of the best receivers in the NFL, and still seemed to be on his way up. The Texans sent him to the Cardinals

anyway, in exchange for a running back most considered to be on his way down. "It didn't hurt me, as much as it hurt them," Hopkins says, when I ask if that stung. (He's not wrong: the Texans have failed to win more than four games in any of the three seasons since they've traded Hopkins away.)

So today, he comes off as a guy not easily bothered, even in the midst of what was an uncertain—or, as he says, exciting—offseason. "I've never really been a person who got up or down too much about what's going on around me, like with football, because I know once I get on the field, my play is going to speak for itself," he says.

Be that as it may, sitting here, before the season, he has some things he'd like to say anyway: about what went wrong in Arizona, why he decided to join the Titans, and a message for the teams that he can't seem to reach by phone.

"I don't look at age, but it's some of the reason some teams might've passed up on me. Their #1 DB would have a hard time against me on the island," he says. What teams might've seen as age, Hopkins sees as experience, a backlog of routes run and balls caught that has him feeling pretty good about what he still has left in the tank: "It ain't too many people out there that can say honestly that they can lock me down, guard me for a full four quarters."

DeAndre Hopkins's hands have always stood out. As a kid, when people would shake his hand, they would comment on how big it was. In fifth or sixth grade, his aunt had to explain to him that he needed to be a bit gentler with the passes he was throwing to his rec basketball teammates—he had such a strong grip on the ball that his teammates couldn't catch the frozen ropes he was whipping their way. Eventually, of course, he turned to catching instead of throwing. Rob Moore, his new wide receivers coach at the Titans, said the first thing he noticed about him was how those hands "attack the football," giving

Hopkins a much larger range of reception than is available to most other people. "You see why he's a security blanket for a lot of quarterbacks," says Moore. "Because he has that knack for getting his hands on the football and completing the catch. Some guys can get to it but can't finish it."

That Hopkins does finish it is not just because of the whirlpools on the end of his arms. It's knowing how to properly deploy them, combining deft timing, elite body control, and fearless competitiveness. always felt like the tighter the coverage, the more open he was," says Mike Vrabel, who, in addition to being Hopkins's new coach at the Tennessee Titans, was defensive coordinator for the Houston Texans in 2017 and 2018, and so faced Hopkins in practice. "That didn't bother him. Guys on body, just hanging on him or close to him, is something that he would almost rather have. He would rather feel and know where they were, it felt like." Ryan Tannehill, the Titans quarterback, says the first pass he threw to his new teammate was a go-ball down the sideline in tight coverage. "I put the ball kind of high so he can go up and get it, and sure enough, he goes up and makes the play," he says. "He's a guy who can always create a little bit of space."

One of the other major attributes that helped separate Hopkins from more mortal receivers was his durability: he played in 132 of his first 134 career games. But in 2021, his second year in Arizona, that changed. First, an aggravated hamstring forced him to sit out three games in the middle of the season. In his second game back, he tore his MCL and missed the rest of the year. They were the first significant injuries of Hopkins's career. Then, ahead of last season, the league announced that Hopkins failed a test for performance enhancing drugs, which resulted in him being suspended for the first six games of 2022. (Hopkins maintains that he has no idea how ostarine, the substance he says he tested positive for, got into his system. "I didn't take the shit," he tells me.)

When he returned in the middle of last year, he played the remainder of the year and averaged nearly 80 yards per game, making him, once again, one of the top 10 receivers, production-wise. But all the time missed had done damage to Hopkins's reputation. Was his body breaking down? In 2021's annual NFL Top 100 preseason poll, a ranking of the top 100 players as voted on by fellow players, Hopkins was number eight, and the second receiver on the list. Ahead of this season, he had fallen to number ninety.

Hopkins has heard this talk, particularly with regard to his torn MCL. He points out that the tear happened not because his knee gave out, but because two guys landed on his leg. A "freakish accident," he calls it. "Of course you hear all the rumors, like, Oh, he's getting old, and stuff like that, but those injuries happen to people who are 20 or 21." Of course, it's easier to bounce back when you're 21 than when you're 31. Which is why Hopkins has grown newly obsessed with taking care of his body. In fact, he goes as far as calling his injuries a blessing. "I don't look at anything as a mistake," he says. "Obviously, God is telling me I need to do something different. That's just how I look at stuff, on a spiritual level." In this case, what God was telling him was that he needed to supplement what partially God-given—his was hands, his durability—with a better fitness and nutrition plan. For instance, he says it wasn't until Arizona that he got a chef, who started helping him rethink a pregame meal routine that, back when he was with the Texans, was not always as stellar as his play.

"Being in Houston, there's so much food and it's so accessible," he says. "If you don't really have a strong will, or a chef, how would you know not to go to Mastro's and get you whatever steak you wanted?" He remembers one game day morning in particular when, feeling like shit after taking down a Texas-sized serving of red meat the night before, he went to stadium early to try and

sweat it out in the steam room. All that did was give him cramps when the game started. "I didn't understand you can't just drink water when you get out of the steam, you gotta drink salt and potassium," he says. Though he laughs at the memory, his point is a powerful one: Hopkins has always been elite because of his in-game ability to control his body in tight spaces, but he's learning more and more about how to take care of it before he even puts on his pads.

So he applied the same logic to his training. After his MCL surgery, he looked for the best trainer he could find, and got connected to Nicholas Hill at Exos, a strength and speed coach who has worked closely with other NFL stars like Odell Beckham, Jr., and Saguon Barkley. Up until then, Hopkins says he relied mostly on his natural athleticism. "I'm from the country, so I go run some hills and lift some weights, and I'm good, you know?" he says. Hill introduced him to track-based work, incorporating exercises that taught Hopkins new about acceleration, things mechanics, and body positions and angles. Think about that for a second: Hopkins racked up more than 11,000 receiving yards before he knew how to train for speed. "He's building strength that he didn't have before," says Hill. "He's getting better at 31 years old, which is a scary thought."

Hopkins agrees. "This is probably the best shape I've been in physically since I've been playing, since I came into the NFL from college," he says, before acknowledging that most older players tend to say that. "But I feel like my training and my body hasnot changed, but adjusted to my training routine and my eating habits. I feel healthier after practice." On top of that, he has the type of veteran savvy that only comes through experience. Last year, he performed well in a rather disappointing situation in Arizona, playing for a team that cycled through four quarterbacks, and finished the season on a serious losing skid. "I still thrived in the

offense with a lot going on outside the game of football," he says. "That's not just being smart or good. That's being mentally strong as well."

A testament to this mental strength: Hopkins's NFL-topping 11,298 career receiving yards have come while playing for thirteen different starting quarterbacks. The fact that he has thrived in an 11-year game of quarterback musical chairs speaks to Hopkins's mindset, a balance of acceptance and positivity, and an ability to find opportunity no matter the external circumstance. It's something Hill saw early on during his work with Hopkins, when the PED suspension came down. "He was like. I want to use this time. I don't want to waste it," he remembers. "He was very positive about it: It is what it is, there's nothing we can do about it, let's take advantage of this additional time." It's that type of ease that anchored Hopkins during a chaotic offseason, and that has him feeling confident in learning yet another offensive system. "I didn't mind not knowing where I would land up," he says. "To me, I was like, that's longer I can be in the gym. That's longer I can go work and craft. I don't mind at all, cause I know the work I put in the offseason, it'll show anywhere I go."

When Hopkins was released by the Cardinals, he immediately became one of the more intriguing stories of the NFL offseason. Because he had been stuck on those mostly underperforming teams with that carousel of mediocre quarterbacks, people couldn't help but wonder: Would we see an all-time receiver land at a place where he might run down a Super Bowl ring before his career is over?

Hopkins believes that the 2021 Cardinals team he was on, during the season he got injured, had a shot, referring to that year as "our Super Bowl year in Arizona." They were 7-1 when the hamstring first sidelined him. They lost five of their next nine games, and then lost in the first round of the playoffs. Then came the 4-13 finish last year and

Hopkins's release from the team. I ask him what went wrong. He takes a long pause, considering. "I feel like we stopped having faith in each other, as a team," he says. "I feel like if the trust isn't there, it's hard to win games."

Hopkins says that as soon as he saw the Titans practice, he recognized a different kind of work ethic, one he hadn't seen on past teams. "I wouldn't say it's because of Arizona, the reason I came here, to have that 360 switch, but I would say it was definitely part of my decision to be somewhere that did have a winning culture, or a fighting culture."

One of the big reasons for that type of culture is head coach Mike Vrabel, who spent eight of his 14 NFL seasons playing linebacker at the New England Patriots for the ultimate culture-builder Bill Belichick (the two won three Super Bowls together).

"What I love about Vrabel is that he keeps it real with you," Hopkins says. "He doesn't care who you are."

Case in point: After Vrabel left his defensive coordinator position at the Texans to take the Titans head coaching job after the 2018 season, he saw a clip of Hopkins dropping a pass against the Colts. Hopkins received a postgame text from his former coach. Why didn't you catch that? That ain't you, Hopkins remembers it saying. Or take a more recent example. "From the second day I got here, he called me out in a team meeting about a play that I fucked up on," says Hopkins. "I was like, damn, it's only been one day. I'm over here thinking I'm good, I made a couple plays. We get in the team meeting, and he called me out." Hopkins can't remember that happening since the very beginning of his career. "I was like, okay, this is a different standard of football, and I like this," he says. "This is how you win."

Except, last year, the Titans struggled to win, losing their last seven games to finish 7-10. If his motivation was only about winning,

it might've made more sense for Hopkins to sign with the Kansas City Chiefs or the Buffalo Bills, two of the other three teams (along with the New England Patriots) that he says did call him. The Chiefs won the Super Bowl last year, the Bills are a serious threat to make it there this year, and both teams have generationally good quarterbacks.

But those teams wouldn't pay Hopkins what he thought he was worth. "You have to know your value and have some level of respect for who you are as a human being," he says. "Is the possibility of you going somewhere who is a Super Bowl-caliber team, on paper, is that worth you being paid minimum? It doesn't add up."

So he signed a two-year, \$26 million deal with a team that he feels is, like him, being overlooked. He points to the fact that the Titans, reduced to using their third-string quarterback, were still one game away from making the playoffs last year. Plus, every other year during Vrabel's five-year tenure has been a winning one, and includes two division titles and one AFC championship appearance. "I feel like the Titans have a chance to win the Super Bowl, and they've shown that, over the past couple years," he says. "There's not many teams that can say that they just ran over the Titans." Though, as Hopkins has learned, NFL fans tend to have a short memory, particularly when recent struggles cloud past success. "A lot of people have written them off, like they've written me off," he

If Hopkins has played long enough to know his worth, he's also played long enough to know not to tie all of it up in football. "You cannot just try to be a football player," says Hopkins. "You can't let that consume who you are, because you'll get lost."

Look no further than the ink on his body to spot the symbols for some of the other things he cares about deeply: a peace symbol on the back of his left hand; a Buddha on the inside of his right forearm; the hieroglyphic symbols for "family" on the side of his head; a portrait of his mom and dad on the inside of his biceps. His family and his spirituality have managed to give him a measure of peace: "I do understand that life is like a cycle, and you choose your happiness," he says. "Even as a kid, I always took a positive aspect to certain negative things."

He points to his father's death and his mom's assault.

"Was I mad before? As a kid? Yeah, I used to be very angry, because I used to be very confused about not having a father," he says. He used to struggle with the fact that other kids would have their mom and dad at their games, and Hopkins might only have an aunt. "As I got older, I just realized my mom is working two jobs, trying to take care of four kids. What happened to my dad, it's like, shit, I can't do nothing about it. I can only try to, as I got older, be the man in the household that he'd want me to be."

This is the mentality that allows Hopkins to see his injuries as a blessing, his suspension as an opportunity, and, this offseason, to let go of any grudges. "My mom forgave the woman who threw acid on her and left her blind. Me seeing that and having someone like that in my life, it's hard for me to sit there and be mad about a football team trading me, or someone not wanting me for my abilities. It's like, do I care? Yeah. But, shit is that like the end-all, be-all? No, life goes on."

The next big chapter of that life officially starts this weekend, in New Orleans, when Hopkins will first take the field as a Titan and answer the questions that have been following him the last couple of years. The league will be paying close attention, especially, perhaps, those teams that weren't sure if he still has the juice. I ask Hopkins what the teams that passed on him should know. What did the Titans get that they all missed out on?

"Man, shit, you ask the people around this building, since I been

here, what they got?" he says. "That's a wolf. Not a dog. Wolves eat dogs. You feel me? They got a wolf."

DEANDRE HOPKINS

DEANDRE HOPKINS IS HAPPY TO MAKE THE SPECTACULAR FEEL NORMAL FOR TENNESSEE TITANS FOOTBALL

BY NICK SUSS

NASHVILLE TENNESSEAN

JULY 29, 2023

Just because it's new for the Tennessee Titans doesn't mean it's new for DeAndre Hopkins.

Hopkins generated headlines and fanfare with a highlight catch over cornerback Kristian Fulton at Titans training camp Friday, picking a contested ball out of the air and muscling his way to the ground through Fulton. To Titans fans, it's the kind of play that energizes an offense that desperately needed a top-tier pass catching threat.

To Hopkins, it's a weekday.

"I've been doing that since I've been at Clemson, so obviously now you guys get to see it," Hopkins said Saturday. "It's what I've been doing since I've been playing football. Obviously Ryan (Tannehill) trusts me to just put the ball up in the air and for me to come down with it. Hopefully we can keep doing that to build that rapport."

Hopkins said he hasn't had a problem feeling like himself through three days of practice, even after a bizarre offseason that saw him released by the Arizona Cardinals in May and unsigned into July. He didn't officially sign with the Titans until two days before training camp opened, but that didn't stop him from staying in shape and honing his skills; Titans coach Mike Vrabel said he has been pleased with Hopkins' conditioning.

Heading into his 11th year as a pro, Hopkins is once again adjusting to life with a new quarterback. He said he and Tannehill still have things to work on but they have been able to "put a lot together" in their quest to build chemistry. That manifested early, with Tannehill completing passes to Hopkins in team periods on both of the first two practice days.

Hopkins has been impressed with second-year receiver Treylon Burks, complimenting him for his willingness to seek out and even demand extra practice reps to work specific routes. And he said he thinks backup quarterbacks Malik Willis and Will Levis are getting better and putting the work in to be NFL passers.

But mostly, Hopkins is just sliding into his new role. He's wearing No. 10, just as he did in Houston and Arizona. Not that there was any conflict about that. He said he didn't have to petition or give any huge payout to get the number, which he says he has always worn in honor of an unlikely idol of his.

"(Lionel) Messi was one of my favorite athletes," Hopkins said. "Just being a soccer fan, I always felt like if I had a chance, I wanted to put some respect to Messi."

HOPKINS SAYS HENRY PLAYED BIG FACTOR IN CHOOSING TITANS

BY JOHN GLENNON NASHVILLE POST

JULY 25, 2023

The value of an NFL running back may be falling these days.

But Titans wide receiver DeAndre Hopkins said the team's prized back, Derrick Henry, proved quite a draw in Hopkins' decision to sign with Tennessee.

Hopkins envisions his role in the passing game, combined with the threat of Henry on the ground, as playing complementary roles in helping to improve a Titans offense that finished 30th in average yards per game and 28th in average points per game last season.

"Derrick played a big factor in me coming here," said Hopkins, who signed a two-year, \$26 million deal with the team. "I always wanted to be part of an offense that had a great run game. I know that helps my job, and I know it's going to help his job having someone like me out there, I think. We'll see."

Arizona had a top-10 run offense in each of Hopkins' first two seasons there, but the Cardinals tailed off in 2022, finishing 22nd at just 110.2 yards per contest.

The Titans, of course, have been one of the NFL's most run-heavy teams under Titans coach Mike Vrabel, who has made extensive use of Henry. The three-time Pro Bowl back has totaled 4,657 yards and 56 touchdowns over the past four seasons.

Henry's topped 1,000 yards in four of his last five seasons, falling just 63 yards short of the mark in 2021 when he played only eight games.

Hopkins has played on the same team as three runners, all in Houston, who've topped 1,000 yards in the past — Carlos Hyde (1,070 yards in 2019), Lamar Miller (1,073 yards in 2016) and Arian Foster (1,246 in 2014).

He spoke of Henry in a different light.

"I've played with Arian Foster," Hopkins said. "I've played with some great running backs, but Derrick Henry is definitely by far one of the best running backs that I will be able to have a chance to play with. I think that won't just help us, but the team as well. So Derrick Henry being here played a very big part in me coming here."

The value of an NFL running back is a hot topic these days.

One of the league's top backs, Dalvin Cook, was cut by Minnesota during the offseason. Another, Cincinnati's Joe Mixon, took a pay cut. Three other high-quality backs — the New York Giants' Saquon Barkley, Dallas' Tony Pollard and Las Vegas' Josh Jacobs — were stymied in their efforts to get long-term deals.

Hopkins doesn't agree with the trend, which could affect Henry, who is going into the final year of his contract.

"Without a great running back, or without a good running back, the pass game is very hard to establish," Hopkins said. "I've played a lot of football. You've got to establish the run first. I think those guys are very important to the game of football.

"Obviously I see what's going on, not a fan of it. But you know, that's not my decision. Only thing I can do is go out there and do my job. But having a good running back on the team, it definitely helps win games, for sure."

"That's one of the guys that I'm excited to work with and to see and know how he plays."

As he prepares for his fourth NFL season, Adoreé Jackson remains connected to track and field. He said he is disappointed that he won't get to see some of his former teammates compete at the Olympics this summer (in March, the 2020 Games were postponed a year due to the COVID-19 pandemic).

But he knows he has at least one new teammate with whom he can commiserate, and about whom he already has drawn conclusions.

"I know it's not easy to run track," Adoreé Jackson said. "So, for him to do that and play football, I understand what type of player and where he is."

AMANI HOOKER

TITANS SAFETY AMANI HOOKER THANKFUL FOR CONTRACT EXTENSION WITH THE TEAM

BY JIM WYATT TENNESSEETITANS.COM SEPTEMBER 9, 2022

NASHVILLE – The Titans on Friday agreed to terms on a multiyear contract extension with safety Amani Hooker.

After practice on Friday, Hooker said he's thankful for several reasons.

"It means a lot," Hooker said. "It shows how much the Titans believe in me and trust me, and I have that same trust and confidence in them. I am just going to do my job to make sure I can help this team win and help them win a Super Bowl."

Hooker said he called his parents when the deal became official.

Growing up, Hooker recalled cutting grass, walking dogs, and working a construction job to make money. Hooker said he knew after two days the construction job wasn't for him.

The NFL has worked out well for Hooker and his family.

"My parents, they were with me when I was in little league and they knew my dream when I was in kindergarten," Hooker said. "For them to see where I am at today, I know they are very proud of me, and I wouldn't be here without them.

"Growing up, the dream was for me to get to the NFL, and it was also my dream to stay in the NFL and be able to provide for my family. Being able to do that is a blessing from God."

Hooker, heading into his fourth season, has played in 44 games, with 15 starts, for the Titans since being picked in the fourth round of the 2019 NFL Draft.

Over the years, Hooker has developed into a key player on the team's defense.

In 2021, Hooker started 12 games and finished the year with 62 tackles, and an interception. Hooker also added an interception on the team's playoff contest against the Bengals.

Hooker had a team-high four interceptions in 2020.

In three seasons, Hooker has recorded 119 tackles, five interceptions, 12 passes defensed and a forced fumble.

With five career interceptions, Hooker is tied with Juan Thornhill for the third-most among safeties from the 2019 draft class, behind only Darnell Savage Jr. (eight) and Taylor Rapp (seven). From 2020 to 2021, only 11 NFL safeties had more interceptions than Hooker.

Hooker, whose contract was set to expire after the 2022 season before the extension, said the thought of playing alongside veteran safety Kevin Byard long-term is key.

"It is definitely a blessing," Hooker said of Byard. "Watching KB and how he is around the building, I wanted to mimic that because I've seen the success that he had off the field, and on the field as well.

"We have been together for four years, and we're about to be together for another four right now. So we're going to be able to be on the same page and be able to make plays and we'll be the best we can be."

The Titans kick off the 2022 season against the New York Giants on Sunday at Nissan Stadium.

BYARD SAYS HOOKER HAS FOLLOWED PROPER PATH TO LEADERSHIP

BY MICHAEL HOGAN SI.COM JUNE 3, 2021

Amani Hooker figures to make a bigger impact in more than one way this season.

First, the Tennessee Titans safety figures to be a full-time starter for the first time in his career after the team released veteran Kenny Vaccaro as part of a secondary overhaul in March.

He also hopes to be more of a leader for the defensive unit.

And nobody knows how to properly establish leadership than the man he will be playing beside in the defensive backfield this season, Kevin Byard, who has been a team captain in each of the past two seasons.

In order to become a good leader, Byard said, one must first be a good follower. And Hooker has done that well over his first two NFL seasons.

"I think Amani has been a great follower since he's been here," Byard said. "Watching me and (Vaccaro), or just watching any of the veteran guys and learning from them, learning how to be a pro."

A third-round pick out of Middle Tennessee State in 2016, that's exactly how Byard became one of the Titans' most prominent voices in the locker room, for both on and off-field matters.

The Pro Bowler and All-Pro observed and learned from the likes of defensive back Jason McCourty and linebacker Brian Orapko.

Not only would Byard listen to what veterans had to say on a daily basis, but he paid close attention to the smallest of details. In the NFL, of course, doing the "little things" matters most.

"One thing that I did when I first got into the league was I looked at the parking lot," Byard said. "When I got there in the morning, I was looking at cars ... what car is here early in the morning? Okay, this guy here. I was asking Jason, 'Hey, what time are you getting here in the morning? Why are you coming here so early?' They were getting rehab or doing the little things."

A fourth-round pick out of Iowa in 2019, Hooker's ascension to a more significant role on the defense started last season. His snaps with the defense increased, and when Vaccaro missed three games due to a lingering concussion, Hooker was called upon to start.

He finished tied for the team lead in interceptions with four and second in passes defended eight while also making 51 total tackles. All of those marks are career-highs.

Entering the 2021 season, Hooker is in a position to evolve as a leader for many reasons. Many younger players will fill the secondary after numerous moves in free agency and the NFL Draft.

But most importantly, he's taken after many veterans over his first two seasons, including Byard.

"He's into that role where he's out there playing, he's out there being more vocal, making calls and checks. That's the start of it," Byard said. "Going out there being sure of yourself, knowing what you need to do. When you assure yourself and know what you need to do, you can coach another guy up. I think he's been doing pretty great at that.

"I think we're going to be pretty good running mates this year."

TIM KELLY IS TITANS' HOPE FOR A BETTER 2023, BUT IT'S KATIE KELLY WHO IS 'TOUGH AS HELL'

BY JOE REXRODE THE ATHLETIC SEPTEMBER 7, 2023

NASHVILLE, Tenn. — Tim Kelly's office at Tennessee Titans headquarters is one big dry-erase board, a multi-wall collection of scribbled plays in various colors of marker, as expected as telescopes in the office of an astronomer.

Most of those doodles will come and go, but one will remain untouched. It's to the far left, by the window that looks onto the practice fields at St. Thomas Sports Park. "One In Take A Win" is the name of this play, and the squiggly lines indicate an inside run. The key to success, though, is rooted in something any offensive coordinator will tell you: This is a numbers game.

Aspiring OC Norah Kelly, age 8, made a salient point to her father as she was putting it on the board. If you can smuggle one extra player onto the field than your opponent has, how can you be stopped? When Norah watches the sport, as she does voraciously, and a team gets a penalty for too many men on the field ...

"She says, 'They're trying my play but they aren't sneaky enough,'" said Kelly, whose family includes wife Katie and 6-year-old daughter Ouinn.

Quinn is the art enthusiast, an intricate Titans helmet among her contributions to Dad's dry-erase board. The Kelly girls are all over this workspace. And a big part of why it's in Nashville.

The Titans are counting on the 37-year-old Kelly to revive what was one of the worst offenses in the NFL in 2022. If he does, this could be a surprise team in 2023. He might have taken the controls much earlier, but the Houston Texans

blocked Mike Vrabel's attempt to interview Kelly for the OC job in January of 2021 after Arthur Smith left Tennessee to become head coach of the Atlanta Falcons.

Read: Jalen Hurts, Bijan Robinson and creamsicles highlight our NFL staff poll

The Texans wanted to keep Kelly even though they were between head coaches. They fired the next head coach, David Culley, Kelly and the rest of the staff after the 4-13 season of 2021. Kelly soon had job offers, including one to be the Titans' pass game coordinator under OC Todd Downing. And this is where family dictated a football decision.

"Two other teams were on the table and I was like, 'No, I want to go be with Vrabel,'" Katie said. "This was very intentional, to be around people you trust and care about year-round. This is a bottom-line business, but at the end of the day, it's about who you're battling with. And these people, they know our story. They know my issues."

The Vrabels were right there with the Kellys in 2017 in Houston.

"The year I almost died," Katie said.

'This offense gives you the answers'

Shane McGregor had seen Bill O'Brien once, on TV, engaged in a screaming match with Tom Brady. That was a few weeks before Penn State announced O'Brien as its head football coach in January of 2012, replacing Joe Paterno, who was fired amid the Jerry Sandusky child sex abuse scandal. McGregor and his Penn State teammates who remained with the program were about to transition from months of unrest to an immersive football education.

The Patriots offense, even the scaled-down version O'Brien was installing, was a revelation.

"I mean, that spring we learned an offense by watching Tom Brady and the Pats," said McGregor, a senior walk-on and third-string quarterback for those Nittany Lions. "Football had been a game I played, but that made it more like an art or science to study. It was almost, like, liberating. It was fascinating, especially for a quarterback. Realizing how you can use your mind to control a game."

O'Brien liked to tell his players that he was "addicted to football" — that while they were home playing video games or out with their friends or girlfriends, he was home thinking about what to dial up on a third-and-8

"That happened for me," said McGregor, to the point that he was hired as head football coach of his high school alma mater, Central Cambria High in Ebensburg, Pa., at age 27.

It happened for Charles London, who had worked with O'Brien at Duke, coached running backs for him at Penn State and with the Houston Texans, and is now Titans pass game coordinator/quarterbacks coach.

"This offense gives you the answers," London said.

It happened for Kelly, too. His arrival in State College in 2012 as a 25-year-old grad assistant for the defensive line transformed his career.

"A football addict? Yeah," Kelly said. "That would be accurate. It's a gift and a curse."

He grew up in Chicago Heights, Ill., about 30 miles south of Chicago. Younger brother Dennis, an 11-year NFL offensive tackle — including a stint with the Titans from 2016 to 2020 — recalled Tim's initiative (cold-calling a travel baseball coach to get a tryout at age 10) and extreme competitiveness (turning off video games and running upstairs if he was losing).

Mike and Geri Kelly had four kids, one girl and three boys, with Tim and Dennis in the middle. This was a football family with big gatherings on Sundays for Bears games. Mike painted the field — he once tried the Vols checkerboard look in the end zones — and worked the chains for the boys' little league games. All excelled in high school.

Tim Kelly did not have NFL talent, but he was a four-year starter at defensive tackle. two-time academic all-district honoree and senior captain for the Eastern Illinois Panthers. He volunteered as a coach during the spring of his senior year, loved it and went from there to a GA post at Illinois Wesleyan. Then he got a paying gig, in 2010 as defensive coordinator at Division II Minnesota State Moorhead.

It did not go well.

"We were awful," Kelly said, but that's where he met Katie Anderson.

A nursing student at the University of North Dakota, Katie had played volleyball at Minnesota State Moorhead. Her brother was the football team's strength coach and her mother was an assistant athletic director. Katie had also worked as a nanny for one of the coaches and wondered how his wife tolerated the hours of a football coach.

She would soon know that life. She dated Kelly long distance after the staff was let go — he still likes to joke that his mother-in-law fired him — and he moved on to be a GA at Ball State. Ball State's offensive line coach was John Strollo. He had worked with O'Brien years earlier at Duke, was hired by O'Brien to be Penn State's tight ends coach after the 2011 season, and recommended Kelly to O'Brien as a GA candidate.

ADVERTISEMENT

Ball State offensive coordinator Joey Lynch, now Vanderbilt's offensive coordinator, did an all-night cram session with Kelly on offensive line and tight end techniques before his interview at Penn State, because Kelly thought he was going to be on the offensive side of the ball. When he found out

he'd be a GA for defensive line coach Larry Johnson, he sighed in relief

But after two seasons of those crazy GA hours and a small stipend in return — living with Katie, who was supporting the couple with her nursing job — Kelly got his break, on the other side of the ball. He had become fascinated with an offense that was dictated by the skills of the players running it and gave those players more control on the field than any other he had seen.

O'Brien was leaving for the Houston Texans. He was putting together a staff that would include Vrabel as linebackers coach. He wanted Kelly to come along as an offensive quality control coach. O'Brien told Kelly that, the way he saw the game, he had a future on offense. This meant a salary of six figures. And crazier hours.

"I walked in and there was a playbook and it was about this big," Kelly said, holding his hands apart to suggest a publication right around a foot thick. "And it was like, 'Good luck.' It sucked. It was the hardest thing I've ever done. But it kind of Mr. Miyagi'd you. You're sitting there and have to go back and see what that run concept is, see what that run is, that protection. By the end of the season, you're like, 'Oh. I know this entire offense."

He and Katie also were married in 2014, though the new gig did not leave him much time to help with that.

As Kelly sat in his office Friday afternoon, reflecting on those times, Vrabel walked in and said: "Let's wrap it up."

He was talking about the workday for Titans coaches, and in Vrabel's terms, Kelly is the head coach of the offense. Kelly sent texts to the offensive coaches telling them to head home to their families.

Football coaching is an enemy of work/life balance — McGregor resigned after last season, he said, because he still wants to travel and

have time for other things in his life — but Vrabel tries to find some. His offensive coordinator's family helps illustrate why.

A turn for the worse

The inherent absence of balance in this world explains why so many people were downplaying the way Katie was feeling in 2017. Of course, she was exhausted. She had baby Quinn and 2-year-old Norah at home.

Quinn had been born prematurely and had underdeveloped lungs, so she was in intensive care for a week after birth. O'Brien sent Kelly — who had moved up to Texans tight ends coach by then — away from work and to the hospital until she was able to come home. Mike and Jen Vrabel watched Norah. That meant a lot to the family.

Quinn got stronger quickly. Katie kept feeling worse. This was a college athlete, a runner — London recalled running a half-marathon with Katie and Tim in Beaumont, Texas, and Katie "kicking our butts" — who had no energy.

But that can be the life of a coach's spouse with young kids. Even the bloody stools could be explained away by post-partum hemorrhoids.

"Everyone had an answer of why this was normal," she said. "So I just kept going. You tell yourself, 'This is just what we do, keep going, keep going."

The exhaustion, headaches and weight loss were concerning. The bloody stools got thicker while the family was in Fargo, N.D., visiting her parents. Tim insisted they go to an urgent care facility. She was told she had "something major going on," and colon cancer was feared initially.

Weeks later, in August back in Houston, she finally got a diagnosis of severe ulcerative colitis, a bowel disease that causes inflammation and ulcers in the digestive tract. There was no telling if it was newly developed or had just been dormant in Katie. There's no cure, but it can be managed with treatment.

That got started in tandem with the 2017 football season. Katie would need to remove gluten and alcohol from her diet. She would need a regular concoction of medicine. There was comfort in a diagnosis and plan as the grind of fall got going.

But Katie wasn't feeling better. She was so visibly miserable one day that two of her friends insisted on taking her to an urgent care in Houston. She resisted at first, then relented. Moments after arriving, she was being rushed by ambulance to the hospital. Tim raced from the Texans facility to join her.

"They couldn't break her fever," he said.

"I had no blood pressure," Katie said. "I was given epinephrine in the ambulance to keep me alive."

She had experienced a "cytokine storm," doctors would tell her later, the result of her immune system responding too aggressively to her condition. Weeks in the hospital and a stool transplant would follow. One medication gave her drug-induced Lupus and had to be discontinued. The trial and error perpetuated the exhaustion.

"She's tough as hell," Kelly said of his wife.

"It was all very scary," Geri Kelly said. "But Katie, she dealt with it like a champ."

Infusions of Entyvio, an antibody medication, started to restore Katie's health. That's a permanent solution, every six weeks, with a couple of days of fatigue after each infusion as the primary drawback. The Kellys got through the crisis OK, with help from their football family. Then came another.

In August of 2018, Mike Kelly went in for a knee replacement and was given a clean bill of health otherwise. In October, he wasn't feeling well and went in. A scan showed cancer spreading aggressively in his bones, liver and lungs. He had weeks to live. He was 68

Those were the years of the boys opposing each other as AFC South rivals. Mike and Gerry just rooted for each team's offense when the Texans and Titans played. Tim had his usual postgame FaceTime call with his dad after a Dec. 9 loss to the Colts, knowing his father wasn't doing well.

He got a call around 11 p.m. that an ambulance had taken Mike to the hospital. He got a call around 3 a.m. that he had passed away. He walked into the Texans facility at 5 a.m., as usual on a Monday.

"If you're here this afternoon," O'Brien said to Kelly, "I'm going to fire you."

Vrabel dispatched Dennis to Chicago as well, and the brothers and their families were on hand for Mike's wake and funeral. Then it was back to Houston and Nashville to prepare for the Jets and Giants, respectively. Both teams played in New Jersey that weekend. Both won.

"Right back to work for both of them," Geri said. "That's exactly what Mike would have wanted."

A few weeks later, O'Brien promoted Kelly to offensive coordinator, making him one of the youngest in the league at 33. O'Brien told reporters of the move: "Timmy's had a lot of input into what we do. He's had a big part of the process and he's ready for the challenge."

Family time

Grandpa Mike's spaghetti is the favorite dish in the Kelly household these days, and it has undergone changes since Mike Kelly used to make it for his kids — amid jokes about an Irish family going with spaghetti as a staple. Tim weaved in mushrooms to the recipe at some point, despite complaints from his

father about "adding a fungus." And it is, of course, gluten-free now.

"Take some yellow onions and dice them, chop the mushrooms, add butter, olive oil, tomato paste, tomato puree," Kelly said. "Salt, pepper, fresh green peppers. Simmer that. Then the meatballs. Then the Italian sausage. And then we're rolling."

It's a tribute to a man Norah has some very early memories of, and it's far from the only play in Kelly's playbook. Cooking is something he loves and has embraced as a family duty, especially because he likes to find new things that Katie can eat and actually likes. He won't be making any of Norah's softball games this fall. But it's about being "totally present" when he is home, a common refrain among coaches.

"I know coaches work," he said, "but ... what about how much she works? When does she get to turn it off?"

Starting Sunday at New Orleans, Kelly will try to fry up some offense for a team that finished 28th in scoring and 30th in total offense last season, firing Downing when it was over. That led to the promotion of Kelly, with Vrabel calling him "the perfect fit" and saying of an offense that was fourth in scoring and second in total offense in 2020 under Smith: "I don't think everything is broken."

It's different now, though. This is the Erhardt-Perkins offense, named after Ron Erhardt and Ray Perkins from when they were offensive assistants with the Patriots in the 1970s. But the only thing that's passed down from that time is the nomenclature. Kelly pointed to the Bill Belichick era, transitioning to a three-wide offense with Air Raid concepts and Randy Moss at receiver, then to a two-tight end base when Rob Gronkowski and Aaron Hernandez were added. That's the point.

One of the most impactful football meetings of Kelly's career was early in his time at Penn State when O'Brien said it's not about plugging players into specific plays, it's about figuring out what your specific guys do well and designing to that.

"That was the first time it was like, 'Oh,'" Kelly said.

More than the modern West Coast offense that was in place in Vrabel's first five seasons, this offense is "totally quarterback-driven," London said. The quarterback, not the center, calls protections. The quarterback doesn't just have one alternative play he can check into, he has a large menu.

"Some new concepts, new protections, new ideas we haven't had in the past," Tannehill said Wednesday.

"It's more players' decisions, we're getting to react to defenses and make high-speed decisions on the field," said receiver Chris Moore, who was with Kelly in Houston in 2021. "Whereas some offenses I've been in, like, you just run the route, run it the way it is on paper. This is much more reacting to what you see."

Kelly said he has changed, too. His largely successful tenure in Houston saw O'Brien give him play-calling duties in 2020, and he said a 42-36 overtime loss at Tennessee — with Jeff Simmons batting away a two-point pass that would have sealed the game — gave him confidence. He's better at not letting bad plays fester, he said. And at delegating.

"Hands down the biggest change I've made over the past couple years is, like, it's OK to let guys do their jobs," Kelly said. "They don't need me in front of the room every single day, talking about every single subject. I presented everything in '21, and I'm not doing that this year."

London has third downs. Tight ends coach Tony Dews has the red zone. Run game coordinator/running backs coach Justin Outten — Denver's OC last season — has added run concepts to Kelly's scheme. Between that and last

season working in the previous offense, Kelly said it's fair to call this a "hybrid offense." He wanted to retain the physical, Derrick Henry-led identity that he saw beat the Texans so many times.

Titans center Aaron Brewer said Kelly is "like a guru back there" calling plays. Right guard Daniel Brunskill called him "Kyle-esque" — as in, Kyle Shanahan, playcalling whiz and coach of the 49ers teams that included Brunskill from 2019-22. By that, he meant Kelly's ability to explain plays to the Titans from a global perspective. And his work ethic.

"That's what makes Kyle a genius," Brunskill said. "The hard work."

That eats at the time in a day. But Kelly finds it when he can. The whole family attended the preseason game at Minnesota, and Vrabel came to the sideline and found Norah and Quinn.

Titans coach Mike Vrabel has a big hug for Quinn Kelly at the Aug. 19 preseason game in Minnesota. (Courtesy of the Kelly family)

"He made Norah feel like she's seen, like she's a part of it," Katie said. "I can't tell you how much of a difference that makes."

It doesn't mean Vrabel will be approving "One In Take A Win" anytime soon. But there's a comfort, a history, that made Nashville the right choice for the Kellys. That matters. As does the first thing Norah told Grandma Geri about Vrabel when she found out she'd be rejoining him: "Coach Mike, he gives out the big candy bars on Halloween."

TITANS ELEVATE TIM KELLY TO OFFENSIVE COORDINATOR WHILE MAKING SEVERAL NEW ADDITIONS, AND CHANGES

BY JIM WYATT TITANS ONLINE FEBRUARY 8, 2023

Titans head coach Mike Vrabel has made a number of moves on his coaching staff, including promotions and new hires.

Among them: Tim Kelly has been elevated to Offensive Coordinator, a year after joining the staff as the team's Passing Game Coordinator.

Also on Tuesday, the team announced these additions to the coaching staff:

- -Charles London has been hired as Pass Game Coordinator/Quarterbacks.
- -Chris Harris has been hired as Defensive Pass Game Coordinator/Cornerbacks.
- -Lori Locust has been hired as Defensive Quality Control.
- -Justin Hamilton has been hired as Defensive Quality Control.

The following coaches remain on the staff with new responsibilities:

- -Jason Houghtaling is now the team's new offensive line coach. He replaces Keith Carter, who was not retained.
- -Luke Steckel is now the team's Run Game Analyst. Steckel previously served as tight ends coach.
- -Pat O'Hara is now the team's Pass Game Analyst. O'Hara previously served as quarterbacks coach.
- -Tony Dews is now the team's Tight Ends coach. Dews served previously as Running Backs coach, and that position still needs to be filled.

Vrabel is expected to be available via zoom later today to discuss the new additions/changes on his staff.

The most notable one is Vrabel's decision to promote Kelly to offensive coordinator, where he replaces Todd Downing, who was not retained after last season.

Prior to joining the Titans as Passing Game Coordinator last year, Kelly spent eight seasons (2014-21) with the Houston Texans in a variety of roles, including Offensive Coordinator (2019-21), Tight Ends (2017-18), Assistant Offensive Line (2016) and Offensive Quality Control (2014-16).

Offensive As the Texans Coordinator in 2021, Kelly guided quarterback Davis Mills to a franchise rookie record for passing yards, ranked second among NFL rookies in passer rating and led all NFL quarterbacks in red zone passer rating (116.8). Wide receiver Brandon Cooks also set a career high with 90 receptions. In 2020, quarterback Deshaun Watson led the NFL in passing yards (4,823) and yards per attempt (8.9), while ranking second in passer rating (112.4) and third in completion percentage (70.2%). While with the Texans, the team captured four AFC South division titles.

London joins the Titans after two seasons (2021-22) with the Falcons as their Quarterback coach. Last year, London worked with rookie quarterback Desmond Ridder, who started the final four games of the season and posted a quarterback rating of 86.4 with each game seeing a higher rating than the previous game. As an offense, the Falcons ranked 10th on third down and 14th in the red zone.

Prior to joining the Falcons, London spent three seasons (2018-20) as the Running Backs Coach for Chicago. During his time with the Bears, he worked with a trio of running backs who reached 1,000 scrimmage yards in at least one season – Jordan Howard (2018), Tarik Cohen (2018) and David Montgomery (2019 and 2020). Cohen and Montgomery

posted career-high rushing totals under his tutelage. London spent four seasons (2014-17) with Houston as their Running Backs Coach.

London spent two season (2012-13) the Running coach/Recruiting Coordinator at Penn State under Head Coach Bill O'Brien. In 2011, London served as an Offensive Assistant/Quality Control coach for the Titans in Mike Munchak's first season as head coach. He was a pro scout for Philadelphia in 2010 and was a Quality Control coach on offense for Chicago from 2007-09. He entered the coaching profession as a graduate assistant (2004-05) and then running back coach (2006) at his alma mater, Duke.

Harris brings 17 years of NFL experience, nine as a coach and eight as a player, to the Titans. He joins the team after spending three seasons (2020-22) as the Defensive Backs coach for the Washington Commanders. Anthony Midget previously served as secondary coach with the Titans, but he was not retained after last season.

At Washington, Harris contributed to one of the best defenses in the NFL over the last three seasons. The Commanders ended the 2022 season in the top ten in a number of categories, including total defense (third), passing yards allowed (fourth), points allowed (seventh), 3rd down defense (first) and red zone defense (eighth). From 2020-22, the Commanders defense ranked eighth in the NFL in passing yards allowed (213.1 yards per game) and fourth in total yards allowed (323.4 yards per game).

Prior to joining Washington, Harris spent four seasons (2016-19) with the Los Angeles Chargers as the assistant defensive backs coach. In his final season with the Chargers, the defense ranked fifth in the NFL in passing yards allowed (200.3) and sixth in total yards (313.1). Harris began his coaching career as a quality control coach on defense with Chicago for two seasons 2013-14.

As an NFL player, Harris played eight seasons at safety with Chicago (2005-06, 10-11), Carolina (2007-08), Detroit (2011) and Jacksonville (2012). He earned second-team All-Pro honors by The Associated Press in 2010 with the Bears. Over his NFL career, he totaled 439 tackles, 16 interceptions, 14 forced fumbles, nine fumble recoveries and one sack in 101 games (88 starts).

Locust becomes the first female to join the coaching staff on a full-time basis. Locust served the past four seasons (2019-22) as the Assistant Defensive Line coach for Tampa Bay.

During her tenure with the Bucs, they led the NFL in rushing defense, allowing only 92.3 yards per game. Additionally, the team ranked fifth in sacks (187), third in tackles for loss (348), first in quarterback hits (452) and fifth in takeaways (102). Nose tackle Vita Vea earned his first Pro Bowl selection, while totaling 15 sacks between 2019 and 2022, a total that led all nose tackles. Locust joined fellow Buccaneers assistant Maral Javadifar in becoming the first women on an NFL coaching staff to win a Super Bowl (LV).

Prior to joining Tampa Bay, Locust was the assistant defensive line coach for the Birmingham Iron of the Alliance of American Football and served as a coaching intern with the Baltimore Ravens during their 2018 training camp.

Locust held a variety of coaching roles leading up to her entry into the NFL coaching ranks, including time with the Lehigh Valley Steelhawks (National Arena League), Central Penn Capitals (NAL) and the York Capitals (American Indoor Football). She also served as a coach for the Central Penn Pairanha (semiprofessional) and her high school alma mater, Susquehanna Township H.S. She attended Temple University and also played football (2004-08) for the Central Penn Vipers in the Independent Women's Football League.

Hamilton joins the Titans after 11 seasons coaching in the college ranks, including two seasons (2020-21) as the Defensive Coordinator at Virginia Tech. He joined Virginia Tech in 2018, as Director of Player Development - Defense and was promoted to Safeties coach in 2019. Prior to his time in Blacksburg, he coached for four seasons at VMI. first as outside linebackers/cospecial teams (2014-16) and one season (2017)as inside linebackers/co-special teams coach. He started his coaching career Virginia – Wise for three seasons (2011-13).

Info on the returning coaches with new roles:

Tony Dews, Tight Ends

Dews joined the Titans coaching staff in 2018, as the running back coach. He guided running back Derrick Henry to four 1,000-yard seasons, including a career-high 2,027 yards in 2020. Over the past five seasons, Henry leads all NFL running backs with 7,101 yards and 68 touchdowns. Prior to joining the Titans, Dews spent 20 seasons coaching in the college ranks, including 10 seasons coaching wide receivers or tight ends.

Jason Houghtaling, Offensive Line

Houghtaling joined the Titans in 2021 as Offensive Line Assistant. Prior to his time in Tennessee, he spent 14 seasons in college coaching, including five years as the Head Coach at Wagner. The majority of coaching experience on the collegiate level was on the offensive line or as offensive coordinator.

Pat O'Hara, Passing Game Analyst

O'Hara joined the Titans coaching staff in 2018 as the Quarterback coach. During his time with the Titans, quarterback Ryan Tannehill has become the franchise's leader in passer rating (100.5), career completion percentage (66.9%) and sixth in passing yards (12,831). He joined the team after three seasons (2015-17) with the Houston Texans.

Prior to Texans, O'Hara spent many years in the Arena Football League as a player, assistant coach and head coach.

Luke Steckel, Run Game Analyst

Steckel has been with the Titans since 2013 in a variety of roles, including tight ends coach for the last two seasons (2021-22). Last season, the Titans tight ends accounted for 85 receptions and rookie Chig Okonkwo led all NFL rookie tight ends with 450 receiving yards. Over the last two years, the Titans have ranked fifth (2021) and 13th (2022) in rushing offense in the NFL.

TIM KELLY

3 THINGS TO KNOW ABOUT TENNESSEE TITANS OFFENSIVE COORDINATOR TIM KELLY

BY DANI MOHR THE TENNESSEAN FEBRUARY 8, 2023

The Tennessee Titans officially hired Tim Kelly as the team's new offensive coordinator Tuesday.

Kelly, 36, takes over the position in Nashville after spending 2022 as the Titans' passing game coordinator. He was promoted along with several other coaching changes that the Titans announced Tuesday. He'll replace former offensive coordinator Todd Downing, who was fired after Tennessee missed the playoffs this season.

Here's everything to know about the Titans' new offensive coordinator.

Before spending a year with the Titans as the passing game coordinator, Kelly came to Nashville after spending eight years in Houston.

Kelly previously worked in quality control with the Houston Texans, and assisted with the offensive line and coaching tight ends. After about four seasons, he got promoted as the offensive coordinator in 2019 and was credited with Deshaun Watson's success.

However, he was also credited with the Texans' offensive downfall in 2021 when Tyrod Taylor and Davis Mills took over as quarterbacks. Kelly was fired after leading Houston to a losing record (4-14) with no hope in sight.

Kelly's brother is a former Tennessee Titan

Kelly's brother Dennis, who is currently an offensive tackle for the Indianapolis Colts, played for the Titans from 2016-2020.

College coaching experience

Before following former Texans and Penn State coach Bill O'Brien to Houston, Kelly jumped around the Midwest as a college coaching assistant.

He played in college at Eastern Illinois at defensive tackle and went into coaching as an assistant graduate at Illinois Wesleyan in 2008. He was a graduate assistant in 2010 at Minnesota State-Moorhead and moved on to Ball State in 2011.

Kelly worked under O'Brien from 2012-2013 at Penn State in the same role, and followed him to coach the Texans in 2014. They spent another several years together in Houston before O'Brien was fired in 2020.

ARDEN KEY IS SET TO PLAY CRITICAL ROLE FOR TITANS' DEFENSE, WRITES MIKE HERNDON

BY MIKE HERNDON, COLUMNIST PAULKUHARSKY.COM AUGUST 2, 2023

NASHVILLE, Tenn. -- It has been impossible not to notice Arden Key early in Titans' training camp.

When the free agent addition isn't popping up in the backfield again... and again, he's – loudly – rooting on his defensive teammates and chirping at the offense. His energy level is intense and unrivaled among players on both the current Titans squad and any other version of the team that I've covered over the past six years.

Key brings an easy smile, a big personality, and a loud voice to a team that has sometimes lacked that type of presence. Defensive coordinator Shane Bowen talked on Tuesday about him being able to bring some teammates along, which can be an asset for a team over the grind of a 17-game season.

Of course, being loud and energetic means nothing if there isn't production to go along with it. Practice sacks don't count, but if they did, Key would probably already be ready to renegotiate his contract. His current running total – as estimated by Key and Austin Stanley of AtoZ Sports – is now at 14 through his first five training camp practices in Tennessee, including a seven-sack day last Friday.

Speaking of Key's contract, it's worth noting that he received the most guaranteed money (\$13 million) of any of the Titans' veteran additions this offseason, including DeAndre Hopkins (\$10.98 million) and the man often tasked with blocking him in camp, Andre Dillard (\$10 million). That's a pretty clear indication of how Ran Carthon and Mike Vrabel viewed

him as a free agent and it makes him one of a very short list of Titans players who are virtually guaranteed to be on the roster in 2024.

Key was the first name I mentioned back in February when I previewed the market for edge rushers. As I wrote then:

"The best options aren't big names, but could be good investments, starting with Arden Key, who saw his career get revived in San Francisco in 2021 and then provided good value as a rotational rusher for the Jaguars last season.

His 18.1 percent win rate was 15th among 49 edge rushers with at least 325 pass rush snaps last season, sandwiched between Montez Sweat and teammate Josh Allen. He'll be 27 next season and seems to still be ascending as a player at the NFL level after a slow start to his career."

Key's career has become quite a redemption story. After breaking out with 11 sacks as a sophomore at LSU, he was largely viewed as a future first-round pick. Injuries and off-field issues, which included him checking into rehab for marijuana addiction, dropped his draft stock in 2017, leading to him being selected by the Raiders in the third round with the 87th overall pick.

In Oakland, he was thrown directly into the fire, playing more than 50 percent of snaps in 13 of 16 games as a rookie for the league's worst defense. Key struggled to produce, notching just one sack despite heavy playing time.

He was reduced to a rotational role in 2019 and had his season ended early by a foot fracture, producing no sacks and just 12 total pressures by PFF charting. After getting healthy before the start of the 2020 season, Key remained in a depth role, contributing two sacks in over 14 games. Before the start of the 2021 NFL draft, Key was released by the Raiders.

Key's time with the Raiders was clearly a failure, but there are some advanced numbers that suggested the career rebirth that we've seen over the past two years was coming. His pass rush win rate, again as charted by PFF, went from 9.1 percent in 2018 (60th among 109 qualified edge rushers) to 11.2 percent in 2019 (38th out of 118) to 11.6 percent in 2020 (36th out of 117).

Next came an extremely smart move by Key.

He signed a one-year, \$1 million contract to go play under defensive line guru Kris Kocurek in San Francisco, a man widely viewed as the best in the business at developing young pass rushers. Despite playing just 35 percent of defensive snaps on a loaded defensive line that also featured Nick Bosa, Arik Armstead, Samson Ebukam, and D.J. Jones, Key produced career highs in sacks (6.5), total pressures (39), QB hits (14), and pass rush win rate (11.8 percent) while lining up all over the 49ers' defensive front.

That breakout season earned him a pay raise, and he signed a one-year, \$4 million contract in Jacksonville, where again, he found himself in a rotational role behind Josh Allen and first overall pick Travon Walker. Like in San Francisco, Jaguars defensive coordinator Mike Caldwell deployed Key all over the defensive line, giving him almost 100 snaps as an interior rusher as well as his rotational spot on the edge. Key's performance continued to improve, setting yet another career-best mark in pass rush win rate at 13.8 percent to go along with 51 total pressures and 13 QB hits.

While in Jacksonville, Key also produced the highest PFF run defense grade that he's earned in his career at 75.1, good for 17th among edge rushers, something that the Titans will want to see expanded as he transitions into more of a full-time role.

There is good reason to believe that Key's best football may be ahead of him as well. He's still just 27 years old, and by his own self-admission, has grown a lot over the course of his five-year NFL career.



While talking to the media – and teammate Azeez Al-Shaair – on Tuesday, Key claimed that he "used to be fat" during his time in San Francisco, something he's focused on during training over the last two offseasons. His performance in training camp to this point indicates that the increased focus on conditioning has paid off for the talented edge rusher.

What will be fascinating to watch as the season begins is how the Titans choose to deploy their pass rush pieces. Both Denico Autry and Key have inside-outside versatility from a rush standpoint as Key has primarily lined up as a defensive tackle on third downs for both the 49ers and Jaguars the last two seasons. That's something Autry has done frequently since signing with Tennessee in 2021. In fact, Key mentioned Autry last week as a guy who he's studied and modeled some of his game after even before joining him with the Titans.

That versatility should allow Bowen to hunt matchups throughout the season and keep defenses from knowing where any of the Titans' top pass rushers might be lining up consistently.

To get a feel for Key as a player, let's look at some snaps from last season in Jacksonville, starting with his usage as an interior pass rusher. This first clip features Key lined up in as a three-technique in the gap between the left guard and left tackle. He uses an impressive chopswim combo to beat Dalton Risner and sack Russell Wilson.

Here is another similar rep.

Key's positioning is even wider here as he's lined up outside of Titans' right tackle Nicholas Petit-Frere, but he quickly jumps inside and uses another swim move to beat Jordan Roos and flush Josh Dobbs from the pocket. Key was a menace in both matchups against Tennessee last year.

While I think he's most effective rushing from inside, Key can also create pressure as a traditional edge rusher. Here, he beats Broncos left tackle Calvin Anderson with a nice cross-chop move, forcing a rushed throw from Wilson.

And here, he uses his hands to get inside leverage against Cowboys left tackle Tyler Smith and pushes his way all the way to a sack of Dak Prescott.

As I mentioned above, Key scored highly as a run defender last season and the tape backs it up. He only played limited snaps on early downs, but when he was out there, he was effective at setting the edge as he does here against Tyler Smith. This is textbook from Key here.

I'll finish with something that was a bit of a surprise for me when I really cut on the Key tape... his motor and instincts are outstanding. Here, he flashes high-level awareness as he notices the back leaking out for a screen during his pass rush, redirects, and breaks up the play, nearly grabbing a one-handed interception in the process.

Key's motor was non-stop on tape, constantly making plays like the one below where he chases down a screen from the backside of the play and puts a massive hit on Chargers running back Joshua Kelly.

Key's fit into this defense is excellent, especially from a passrush standpoint. No team likes to use games and stunts up front more than the Titans and Key should thrive in that scheme with his athleticism benefitting from playing with two of the best "pickers" in the NFL in Jeffery Simmons and Autry.

I'd describe Key's game as a mashup of Landry and Autry, bringing some elements of Landry's athleticism and Autry's length and power to the table for a unique blend of skills. The Titans' ability to mix and match where Simmons, Autry, Landry, and Key all line up along with the talent level of those four players give Mike Vrabel's defense one of the best fronts in the NFL heading into 2023, and early returns on Key suggest that we all may be underrating what this group could be.

KINSEY SET TO MAKE NFL DEBUT

BY DAVID BOCLAIR SI.COM OCTOBER 23, 2021

NASHVILLE – Mason Kinsey is in line make his NFL debut Sunday.

The Tennessee Titans designated the groundbreaking wide receiver as a standard elevation to the active roster off their practice squad Saturday, one day before they face the Kansas City Chiefs at Nissan Stadium.

"A lot of early mornings and late nights for this," he wrote on Twitter. "I trusted his plan. Thank you God."

The move means he will automatically revert to the practice squad on Monday, but he should get the chance to show what he can do on Sunday.

Cornerback Chris Jones also was named a standard elevation from the practice squad.

It is likely that Kinsey's primary responsibility will be as punt returner given that Chester Rogers has been ruled out for the game with a groin injury. Rogers is the only player who has returned punts for the Titans this season, and he ranks fourth in the league with an average of 12.0 yards per return.

However, there also should be plenty of opportunity for Kinsey, 23, to play on offense as well. Rogers and Cameron Batson, who was placed on injured reserve Monday with a season-ending knee injury, have been the Titans' primary slot receivers this season, and that is a position at which Kinsey got plenty of work during the preseason.

Kinsey was the first player from Division III Berry College to sign an NFL contract when he joined the Titans as an undrafted free agent in 2020. He did two stints on New England's practice squad during that season before he returned to Tennessee during the offseason.

He was the Titans' leading receiver in the preseason with 14 catches for 131 yards and one touchdown (no one else caught more than six passes). He also returned one punt for 11 yards.

"I never really lost focus. I knew I was at a D-III school and it was going to take a lot," Kinsey said during the preseason. "I just stayed laser-focused on that. I knew what it was going to take, and I knew kind of how I had to approach it. That was my mindset.

"... I've grown a lot. It's been exciting, man. It's been everything I've dreamed of. I love this place. I love this team."

HAROLD LANDRY "ECSTATIC" TO BE BACK ON THE FIELD FOR TITANS

BY JIM WYATT TENNESSEETITANS.COM JULY 28, 2023

NASHVILLE – Harold Landry stepped up to the podium on Friday after practice, and the big smile on his face said it all.

"I'm excited to be here for sure," the Titans edge rusher said. "It's been awesome. Being away from the game as long as I have, missing all of last year, obviously you miss making plays in front of fans at the games because, you know, that feeling is euphoric.

"But honestly, being away for that long, you start to appreciate it and miss it even more, just like coming out on the practice field and hearing Jeff (Simmons) talk (trash), or just hearing your guys joking around. But everybody is just out here grinding and having a good time. ... I'm ecstatic to be back."

Landry, who tore his ACL leading up to last season, didn't take part in OTAs or the minicamp during the offseason.

But on the first day of training camp, Landry was on the field with his teammates, without a knee brace.

And, he feels great.

"What happened was I tore it a while ago," Landry said of the knee. "And now it's damn near perfect."

A second-round pick of the Titans in the 2018 NFL Draft out of Boston College, Landry made it to his first Pro Bowl in 2021 after racking up 12 sacks and 49 quarterback pressures.

The sack total ranked 10th in the NFL and led the team, and it finished off a four-year stretch in which Landry accumulated a teamhigh 31 sacks, the second-highest total by a Titans/Oilers player in his

first four NFL seasons since 1982, when individual sacks became an official NFL statistic 1982 (37 by Jevon Kearse).

He was looking forward to picking up where he left off before the injury.

A year later, he's champing at the bit for the 2023 season to begin.

Landry still has time to work, but the worst is behind him.

"It's a long process, and throughout it you're definitely frustrated a little bit because there's times you're doing everything you can and you feel like you're kind of staying the same," Landry said. "Then out of nowhere, you just stick to the plan, trust the people you're working with and you make those jumps.

"Now, being where I'm at, it feels great. I don't even think about it when I'm out on the field. It's awesome, so kudos to all the people I've been working with and all the time and energy because it feels great."

Is there a chance he could come back better than ever?

Landry said he's been motivated by seeing others return in grand fashion after an ACL injury.

"I'm definitely stronger, more explosive for sure, faster," Landry said. "I mean, I would say I'm most definitely just more strict on my diet because I'm into that stuff and I was doing everything possible to make my knee feel better the next day.

"... Expectations are high, you know what I am saying? I worked my ass off to get to this point, and the people here have helped me so much. I feel great."

ON THE DAY HAROLD LANDRY SIGNED HIS LUCRATIVE NEW CONTRACT, THE TITANS OLB SAID HE'S INDEBTED TO THOSE WHO HELPED HIM REACH SUCCESS

BY JIM WYATT TENNESSEETITANS.COM MARCH 10, 2022

NASHVILLE – Harold Landry III strolled down the hallway at Saint Thomas Sports Park on Thursday, his two young boys on the move in front of him, his wife doing her best to keep them under control, and happy.

Landry, on the day he signed his lucrative contract extension with the Titans, had plenty of reasons to be thankful.

He started with his wife, Danielle, for helping him reach success.

"I wouldn't be here signing this contract today without her," Landry said of his wife. "Everything she does for me, it is incredible, really, how she raises our kids, how she makes sacrifice after sacrifice to make sure I am able to handle my business with football. I am extremely thankful for her, and what she has done for me.

"She deserves so much credit for me being here today."

Landry, a second-round pick of the Titans in the 2018 NFL Draft out of Boston College, inked his new deal on Thursday before holding a press conference at the team's training facility. The outside linebacker earned his new deal with the team after racking up 12 sacks and 49 quarterback pressures in 2021.

The sack total ranked 10th in the NFL and led the team, and it finished off a four-year stretch in which Landry accumulated a teamhigh 31 sacks, the second-highest total by a Titans/Oilers player in his first four NFL seasons since 1982, when individual sacks became an

official NFL statistic 1982 (37 by Jevon Kearse).

On the day he signed his contract, Landry reflected on his path to the NFL, while thanking those around him.

Born and raised in Spring Lake, N.C., just down the road from Fort Bragg U.S. Army military base, Landry said his parents, Doreen and Harold Landry, sacrificed back then just like his wife does now to give him a chance to be successful.

Landry's dad was a FexEx driver, his mother worked in IT support. Landry said his parents sometimes worked multiple jobs so he and his sister had everything they needed.

"I'll be honest: I've never had a job my whole life besides football," Landry said with a smile. "I am so grateful to the parents that I have, because they did everything they had to do to make sure I could just focus on sports and football.

"As a kid growing up, every day, as soon as the sun came up, we were outside playing sports, and we didn't come home until the street lights came on. It was sports, sports, sports."

Landry's goal back then?

"I always wanted to make my parents proud, whether it was football, baseball or basketball," Landry said. "I just always wanted to put smiles on their faces. As I got older and got to high school it was the same thing.

"My motivation, it was simple: I wanted to be the best."

Landry earned All-America and allstate honors at Pine Forest (Fayetteville, N.C.) High School, and he also earned a scholarship to Boston College.

Once there, Landry said he got really serious about putting himself in a position to have an NFL career.

Landry recorded 26 sacks while at Boston College, which put him on

the radar of NFL teams. The Titans picked him 41st overall in 2018.

And then, over the past four years with the Titans, Landry has emerged as one of the NFL's best pass rushers. At the same time, his family has grown as well. Harold and Danielle, who met while at Boston College, have two sons – Greyson (4) and Ollie (2).

"I feel like these past four years, they have been amazing, to be honest," Landry said. "Obviously there's ups and downs – you play this game long enough you are going to experience a whole bunch of different things. And I feel like I have experienced a lot in my four years here, and it's done nothing but take me to the next level, and make me a better player for it.

"I feel like I have grown so much as a player, and as a man, the past four years."

From 2018 to 2021, Landry joined Pittsburgh's Cameron Heyward as the NFL's only players to be credited with at least 250 tackles, 30 sacks and two interceptions. His 12sack season in 2021 was the highest total by a Titans player since Jason Babin reached 12.5 sacks in 2010. Landry also tied for second on the squad with 75 tackles, ranked second with a career-high 49 quarterback pressures, led the team with 14 tackles for loss, and added a forced fumble. He joined Micah Parsons. Aaron Donald Heyward as the only NFL players in 2021 to post at least 75 tackles and 10 sacks.

Landry said he won't let up now.

Money, he said, won't change him.

He's thrilled to remain in Nashville, because he said it's where is family is happy.

The Titans, of course, are sure happy to have him.

"My motivation," Landry said, "is when I step on the field, I want to be considered the best player on the field. So, that is the motivation. The money, I am extremely blessed and grateful that this organization believes in me, and gave me this contract. But I feel like the money is a byproduct of the work that I put in to achieve the goal of being considered one of the best players in the NFL.

"All of this, I am just feeling so blessed and grateful and thankful for the life that I get to live and experience, with the awesome family that I have. ... And I am so thankful that this organization has the faith and trust they have in me. I am just extremely grateful and thankful for all of this."

TITANS AGREE TO TERMS WITH OL COREY LEVIN ON A ONE-YEAR DEAL

BY JIM WYATT TENNESSEETITANS.COM MARCH 31, 2023

NASHVILLE – The Titans have agreed to terms with versatile offensive lineman Corey Levin on a one-year deal.

Levin, originally selected by the Titans in the sixth round of the 2017 NFL Draft from Chattanooga, has played in 45 games, with four starts, in his NFL career.

Levin played in all 17 games for the Titans in 2022 while starting the final three contests at center.

Levin, who has also spent time with the Broncos, Bears, Jets and Patriots in the NFL, has also started at game at left guard. He's been a contributor on special teams as well.

Earlier this offseason the team released center Ben Jones, while guard Nate Davis signed with the Bears.

Meanwhile, the Titans tendered center/guard Aaron Brewer, a restricted free agent, while signing former 49ers lineman Daniel Brunskill, who is expected to compete for a starting spot on the team's interior line as well.

Levin's return will add to the competition, and it gives the team more quality depth.

HOW WILL LEVIS
EARNED LIFETIME
SUPPLY OF HELLMANN'S,
AND HOW THE 'MAYO
MOCHA' RECIPE WAS
BORN

BY NICK SUSS NASHVILLE TENNESSEAN NOVEMBER 22, 2023

The leaves are changing. There's a chill in the air. Every day gets dark a little earlier. And there's a creamy dollop of Hellmann's mayonnaise plopped in your coffee mug.

You know, football weather.

Long before rookie Will Levis was the Tennessee Titans' quarterback of the future, he was the man who drank coffee with mayonnaise in it. Now he has the pleasure of being both. Back in August, Levis secured a lifetime endorsement deal with Hellmann's, America's biggest mayo brand, to be the condiment's athletic spokesperson. Hellmann's announced the partnership with a faux press conference, in which Levis proudly advocated on behalf of the Mayo Mocha, sipped his signature drink and even ate a mayotopped muffin for good measure.

"It's hard to articulate, but people love talking about him," said Chris Symmes, director of marketing for Hellmann's. "He has this charisma that I don't think you see too often with athletes. He's clearly very comfortable in front of a camera. He likes to have fun. He's clearly a very gifted athlete. And people love talking about him. He does stuff that makes people want to talk about him."

The story behind Will Levis' lifetime mayonnaise endorsement

Levis had been on Hellmann's radar as a potential spokesperson since his culinary quirk started going viral on social media when he was still in college at Kentucky. In addition to his coffee experiment, he also gained notoriety for eating bananas, peel and all. The stunts were what they were: stunts. He's since said he

doesn't actually drink coffee with mayonnaise on the regular (he's a one-cream, one-sugar guy), but he knows gimmicks attract attention and get people talking.

Brands salivate at the value of charismatic athletes who are game to get silly. Hellmann's sent Levis a care package in February complete with a Letterman's jacket and bucket hat to rep the brand as well as a panini maker and recipes. Still, in the process of preparing for the NFL draft with a cadre of aspiring quarterbacks, Levis said the care package provided him, Max Duggan, Clayton Tune and Dorian Thompson-Robinson roughly a week's worth of meals.

Levis took to TikTok to thank Hellmann's for the haul. Symmes' courtship only intensified from there, culminating in the press conference ad in August.

"I think there's always some doubts like 'mayonnaise and coffee, it's a little peculiar,'" Symmes said. "But that wasn't really the intent. The key part of this was how Hellmann's can be used as a versatile ingredient."

Titans quarterback Will Levis squirts mayo onto a muffin in an advertisement for Hellmann's, the company he's a spokesman for.

Versatile for Will Levis, and for Nashville

Ahead of Levis' NFL debut in October, Hellmann's partnered with Humphrey's Street, a nonprofit South Nashville coffee shop with two locations, to make the Mayo Mocha available to curious Titans fans with adventurous palates. Humphrey's Street's baristas competed to perfect the recipe, going through several rounds of drink creation and taste testing, before landing on a concoction that's been described as having a brownie batter or chocolate ganache taste.

The drink was only supposed to be available from Oct. 25-31, but thanks to Levis' four-touchdown debut; positive press for Humphrey's Street's business model

of providing job training for teenagers in national outlets such as Axios and Buzzfeed; and customers actually liking the product, the Mayo Mocha has twice returned to menus.

"I personally wish we had done a blind taste test with customers so they didn't know," said Camille Cannada, senior director of development for Harvest Hands CDC, the nonprofit arm of Humphrey's Street. "Because I don't think they would've known."

For enterprising roasters, Hellmann's recipe for an at-home Mayo Mocha is simple to replicate:

Pour 1 ¼ cups of hot milk into a bowl and whisk vigorously for 1-2 minutes until frothy.

Pour two hot espresso shots into another bowl. Whisk in one tablespoon of Hellmann's REAL mayonnaise and one tablespoon of chocolate or mocha flavored syrup until smooth and well-blended.

Pour into a large coffee mug and top with frothed milk. If desired, add a sprinkle of cinnamon.

'It Must Be The Mayo'

As part of his sponsorship deal, Levis gets a "lifetime supply" of Hellmann's. The average consumer, Hellmann's says, goes through three 30-ounce jars per year. Since Levis' passion for the product outpaces the average consumer, Hellmann's is starting him off with six jars per year and he can request more whenever he's running low.

Levis says he's already on his second shipment.

After Levis threw for 238 yards and four touchdowns in his NFL debut, Titans fans online started rallying together with the cry "it must be the mayo." Symmes jokes that he didn't coin the phrase but he supports the idea.

Hellmann's can't comment on whether there are more projects planned with Levis or how the partnership has helped sales or boosted their profile. But Symmes says the goal is to get people to use more mayonnaise, and targeting tailgaters and Super Bowl party hosts is part of the plan.

"As a marketer, it's fantastic to have an athlete/celebrity that is game to do fun stuff," Symmes said. "I think that was evident before he even joined the NFL or the Titans. So I think it gives us, as we think about what the future holds, I think it gives us a lot of freedom to think about ways to partner with him in the future. It's fun to have different ideas floating around given his willingness to not take himself too seriously and also just have a good time with things."

TO UNDERSTAND HOW WILL LEVIS' DRAFT SLIDE COULD TURN INTO ROCKET FUEL, START IN HIGH SCHOOL

BY NICK SUSS THE TENNESSEAN MAY 10, 2023

Will Levis has a big mouth.

That's not a figure of speech.

When it comes to food, the Tennessee Titans' second-round pick and potential quarterback of the future is less Julia Child and more a child dipping his hot dog in chocolate milk to test his mom's patience.

Culinary experiments made Levis famous on social media. Long before he was the lightning-rod prospect NFL draft pundits compared to everyone from Josh Allen to Blake Bortles, he was the Kentucky passer who went viral for stirring mayonnaise into his coffee and eating bananas without peeling them.

He doesn't do these things because he likes the taste. He does them because he can. It's audacious. And people react to his audacity.

Like when Levis was at Xavier High School in Middletown, Connecticut. He and some teammates were eating McDonald's. Levis told his friends he could down a Big Mac in five seconds. No one dared him. He just wanted to do it.

So he did.

"A lot of people wouldn't do that because it's weird," said Kyle MacGillis, Levis' high school receiver and close friend. "But he's funny like that. He doesn't really care what a lot of people actually do think about him. He's genuine. I think he's just like 'I bet I can do this.' And then he goes and does it. It's not like he's trying to prove anyone wrong or something."

Now Levis actually does have people to prove wrong. Twenty-six NFL teams passed on Levis before the Titans traded up to pick him 33rd in the 2023 NFL Draft. Levis languished backstage for 31 picks across the four-hour first round, drawing sympathy from some and mockery from others.

Levis has never much cared about being laughed at, though. He's the mayonnaise-in-his-coffee guy. He's the don't-peel-your-bananas guy. He's the guy who doesn't mind swallowing two all-beef patties, special sauce, lettuce, cheese, pickles, onion and three sesame seed buns whole.

A few draft-night memes won't hurt him

"Regardless of where I got picked I feel like it's not going to change my work ethic," Levis said. "Regardless of if I went first overall or 33rd. You can't let the circumstances dictate your preparation and the level of intensity you bring every day."

Meet Will Levis

The first impression of Levis often elicits the same reaction: That guy looks like a quarterback.

He's 6-foot-4 and 229 pounds with biceps that look like they belong in a 1980s action movie. Every time he throws, he flashes the tattoo on his billboard of a right arm. It reads "2nd Chronicles 15:7" a verse seemingly written for a quarterback: Be strong and do not give up, for your work will be rewarded.

Levis' work wasn't instantly rewarded. Because of injuries, he didn't emerge as a star high school talent until his junior year. He went to Penn State and backed up Trace McSorley and Sean Clifford for three years before transferring to Kentucky. He led the Wildcats to a 10-3 season his first year as a starter but regressed as a senior.

Still, Levis arrived at the NFL Scouting Combine in February a projected top-10 pick. Along with quarterbacks Bryce Young, C.J.

Stroud and Anthony Richardson, Levis was in the conversation to go first overall.

Former Titans quarterback Matt Hasselbeck was one of Levis' league-assigned mentors at the combine and was instantly impressed.

"They said, 'What does Will Levis look like,' and I said 'He looks like a create-a-player on Madden,'" Hasselbeck said. "He's got everything you'd be looking for physically."

But Levis' self-described cannon arm wasn't what stuck with Hasselbeck. The subtle and not-so-subtle quirks of Levis' personality impressed the retired 18-year NFL veteran. Like the way Levis was always the guy who broke down the huddle before and after drills. And how Levis was vocally and emphatically cheering on receivers he'd just met doing their bench presses as if he was, as Hasselbeck puts it, "a tag-team partner at WWE WrestleMania."

The morning of the quarterback and receiver workouts, the NFL tweaked what brand of shoes players were allowed to wear because of a partnership with apparel brand NOBULL. Hours before the biggest workouts of their lives, players were told they couldn't wear the cleats they'd brought.

"Guys freaked out," Hasselbeck remembered. "A lot of guys really freaked out. Will, he didn't even blink. He was like 'Alright, no problem.' He was kind of like 'Can I just put tape on it? Let's find solutions. Let's not gripe.' That was probably the first time I noticed him other than his physical stature."

The joker becomes the butt of the joke

Food-based material isn't the only way Levis knows how to provoke a laugh.

"He does a great Borat imitation. He'll probably kill me for saying that," said Andy Guyon, Levis' coach at Xavier. "That would always make us laugh."

"Me and him actually quote a lot of different comedy movies together," MacGillis added. "Like 'Step Brothers' all the time. Borat I think is honestly his favorite. But he knows a lot of funny movies."

Levis was 7 when Borat hit theaters. He wasn't exactly doing timely material in high school.

But it's obvious something Levis did in high school resonated with his peers, because he wasn't the only one who weathered four hours of NFL draft coverage on what was supposed to be a celebratory night.

MacGillis and some of Levis' teammates watched at a nearby house. Guyon hosted a draft party at Xavier that began with around 150 people in the building. Instead of showcasing celebrations, a local news station ran footage of Guyon sitting by himself, dejectedly watching the draft on his phone.

"If you looked at NFL Memes on Twitter and stuff they were getting him pretty good," Guyon said. "It hurt a little bit. I definitely felt for the family. But they're strong people. They're good people. That which doesn't kill you makes you stronger."

Why Will Levis?

The Titans were cagey on draft night about why they drafted Levis. Coach Mike Vrabel and general manager Ran Carthon labeled Levis the Titans' third-string quarterback behind Ryan Tannehill and Malik Willis. When asked who Levis reminds him of, Carthon said the only player he wants to compare Levis to is Levis.

Discussions about Levis' talent and projectability divide football experts. Some point to Levis' impressive stature, bountiful physical tools and experience in pro-style offenses as a reason why he should've been a top-five pick. Others saw Levis as a Day 2 prospect because his Kentucky tape

leaves much to be desired. He's been erratic, inconsistent and turnover-prone, and his play was significantly worse against Power Five competition than it was against softer opponents.

One of the common criticisms hurled Levis' way is he played a lot worse in 2022 than in 2021. The numbers don't exactly bear that out (he averaged more yards per attempt and had a better passer efficiency rating as a senior while his completion percentage, touchdown percentage and interception percentage all essentially stayed the same), but something was different.

His Pro Football Focus grade dipped from 90.6 to 68.6. His passer rating on throws targeted 20 yards downfield or longer fell by nearly 12 points. Adjusting for sacks, he went from averaging 5.98 yards per carry with nine rushing touchdowns to averaging 4.24 yards per carry with two rushing touchdowns while battling a toe injury.

Everyone from Levis to Vrabel to Hasselbeck tells the same story on why Levis regressed. A new offensive coordinator changed the playbook to an offense less suited for Levis' strengths, particularly one that de-emphasized play-action passes, and two of the Wildcats' starting offensive lineman and Levis' favorite receiver turned pro.

"It's kind of tough for all 11 guys to be on that same page," former Kentucky cornerback Keidron Smith said. "Not everybody's maturity level is at the same point and not everybody's able to comprehend the playbook at the same time. It's difficulties when it comes to playing offense, having a new offense and having the expectations of doing well and the season that we had. It was a lot of built-up things that people had on their shoulders."

Smith said Levis wore the pressure well. Levis battled through injuries when he could've packed up and prepared for the draft. He describes Levis as the kind of person who leads without needing a push.

"For him, it comes easy," Smith said. "Him being comfortable up there and speaking in front of a whole bunch of guys and reaching them, that's one thing. And he knows how to speak to people. He's not going to cuss anybody out or anything. He finds a way to reach his players and his teammates and the coaches really like that about him."

Levis and the Titans: A perfect match?

The Titans called Levis to tell him they were picking him as he was walking through the door into his family home in Connecticut. He left Kansas City after his long wait on Day 1, but travel holdups meant the family barely made it home to hear his name called.

Levis couldn't control his tears when Carthon, Vrabel and Titans controlling owner Amy Adams Strunk called with the news.

The next night, Levis' loved ones gathered for a proper party. Friends, family, coaches and teammates celebrated Levis, and he responded with a speech thanking everyone for standing by him.

"His underlying message was his journey wasn't easy," MacGillis said. "A lot of weird stuff happened. So obviously why would the draft be any easier? But he ended up exactly where he knew he needed to be."

Being an NFL quarterback means weaponizing adversity into triumph. Hasselbeck was a sixth-round pick who worked his way up from a practice squad to starting in a Super Bowl. Tom Brady, Levis' childhood hero, also was a sixth-round pick. NFL MVPs Aaron Rodgers and Lamar Jackson had to withstand similar long waits backstage at the draft before hearing their names called.

Hasselbeck brings up another example of a quarterback he feels is analogous to Levis: Donovan McNabb, the Philadelphia Eagles' all-time leader in passing yards, touchdowns and wins, who was booed relentlessly by Eagles fans on draft night.

"The reaction Eagles fans had when he got drafted, they didn't trust Andy Reid," Hasselbeck said. "Sorry, I think they were wrong. In this case, if anyone's not trusting Ran Carthon and Mike Vrabel, you probably know how I feel."

TITANS AGREE TO TERMS WITH QB WILL LEVIS

BY JIM WYATT TENNESSEETITANS.COM JULY 22, 2023

NASHVILLE – The Titans have agreed to terms with quarterback Will Levis on his rookie deal.

All of the team's 2023 draft picks are now under contract.

The Titans traded up to get Levis in the second round of the NFL Draft, with the 33rd overall selection.

Levis (6-4, 229) played in 24 games over two seasons at Kentucky, starting all 24 games. In 2022, Levis threw for 2,406 yards and 19 touchdowns, with 10 interceptions, as the Wildcats finished 7-4.

Levis threw for 2,827 yards and 24 touchdowns in 2021 for Kentucky, with 13 interceptions, as the Wildcats finished 10-3.

In four college seasons, Levis threw for 5,877 yards and 46 touchdowns, with 25 interceptions. Levis began his collegiate career at Penn State, and he played in 15 games in two seasons at the school.

With the Titans, Levis worked with the team in offseason workouts along with fellow quarterbacks Ryan Tannehill and Malik Willis.

The Titans kick off training camp with a practice on July 26.

TK MCLENDON MAKING IMPACT AS TITANS UNDRAFTED FREE AGENT, TIGHT END TO DEFENSIVE LINE CONVERT

BY BLAINE KELLAR TITANS INSIDER DECEMBER 5, 2023

Azeez Al-Shaair celebrates a defensive play with rookie defensive end TK McLendon. By Angie Flatt

The last five years of TK McLendon's football career took him through three different colleges, an offense-to-defense position change and an undrafted rookie contract with the Tennessee Titans.

It also offered him his first NFL start last week.

Four years removed from catching gauntlets at tight end for Copiah-Lincoln Community College and LSU, McLendon is making his impact on defense for the Titans.

"I'm just here to do whatever I can," McLendon said after Sunday's overtime loss to the Colts. "Starting off on the practice squad to making the active roster, it's a hard job. But I'm just here to do whatever they want me to do."

McLendon has played in every game since being elevated to the 53-man roster in early November. He logged 15 defensive end snaps at Tampa Bay and Jacksonville before picking up his first career start against Carolina.

But coming out of junior college in 2018 as one of the nation's top transfer tight ends – and far before that, growing up playing the position – McLendon likened himself to NFL stars Antonio Gates and Travis Kelce.

He signed and transferred to LSU as a junior, appearing in three games and catching one ball against Georgia Southern during the Tigers' national championship season. McLendon made the switch from tight end to defensive line one year after LSU's title run. A few months following a redshirt season he entered the transfer portal and landed at FCS Eastern Kentucky.

"Here's a guy who's played tight end his whole life," EKU head coach and Nashville native Walt Wells said. "In high school everybody plays everything, but if you're playing everything you're not learning anything."

The Colonels targeted him through defensive line coach Jeremy Hawkins, who recruited McLendon to LSU when serving as assistant director of player personnel.

McLendon said Hawkins was one of the first people to call once he hit the transfer portal, and the two created a plan for his success at a still-new position.

"We were looking for transfer defensive linemen, so (Hawkins) brought the film in," said Wells, who took a chance on the 6-foot-3, 270-pound project.

"Because of (Hawkins') connections we were able to get practice film, which was huge because he didn't have any game film from playing on the defensive line."

Wells said the position change wasn't much of a challenge once McLendon arrived in Richmond – the staff saw pro potential through his size, movement and power at the line of scrimmage.

McLendon grew an inch and gained 30 pounds to start his first season at EKU.

"When you watch him just naturally run, obviously he was a tight end so he's a gifted athlete," Wells said. "Probably not just flat-line fast that you want in a tight end, which makes him fast for a defensive lineman."

As a senior McLendon racked up a team-leading 11.5 tackles for loss

and six sacks, five of which came in five different games.

"I just stuck with the plan," he said, "and look where I'm at now."

Those figures – plus some of Hawkins and EKU's coaching connections with the Titans – helped garner NFL interest for him and fellow undrafted free agent Matthew Jackson, a Hillsboro High School alum and Colonels teammate.

Hawkins was part of the Titans' Bill Walsh Diversity Coaching Fellowship in training camp last season. Wells worked alongside recently fired special teams coordinator Craig Aukerman at Western Kentucky in the early 2000s.

Jackson underwent a position change at the pro level too, moving from linebacker to safety. He's played in over half of Tennessee's special-teams snaps in seven of his nine appearances this season.

McLendon, who signed with the Titans over Kansas City as a UDFA, may see his ever-increasing role grow with two-time All-Pro Jeffery Simmons sidelined. He recorded two tackles and played a career-high 21 snaps (11 defense, 10 special teams) against Indianapolis.

"They continue to grow and take pride in the fact that the Titans took a chance on them, both as undrafted free agents," Wells said of McLendon and Jackson. "And they continue to be thankful and work their tails off to be the best player they can be for them."

TO UNDERSTAND ROGER MCCREARY'S PATH TO TENNESSEE TITANS, START WITH THE STERN WORDS OF A COACH

BY BEN ARTHUR THE TENNESSEAN JUNE 12, 2022

In 2017, at a Williamson High School football practice in Mobile, Alabama, Antonio Coleman chewed out Roger McCreary.

The defensive coordinator, Coleman felt his star senior was going through the motions. McCreary's activity level looked lackadaisical, so Coleman reminded him that next for him was Power Five football, where lagging could cost his team a touchdown. Lagging in the NFL could cost him his job.

"Do it right all the time!" Coleman told McCreary. "Do it right every time!"

McCreary didn't talk back or pout.

He cried.

"Coach, I apologize," he said through tears. "I get exactly what you're saying."

As Coleman tells it now, "That really let me know that the game of football and what I was saying to him really meant something to him."

Nearly five years later, McCreary is beginning his NFL career with the Tennessee Titans. A second-round draft pick, he'll compete for starting snaps at cornerback and nickelback during his rookie season.

In the offseason program, McCreary already is impressing his new coaches with his mindset.

"He wants to have the right answers all the time and that's unrealistic as a rookie," defensive coordinator Shane Bowen said.

It's an approach molded by his upbringing.

'We often said he had ice water in his veins'

Felicia James, McCreary's mother, ingrained a routine in her son from the time he was a toddler.

She had delivered him before starting 10th grade. By 2 years old, he accompanied her to her high school basketball practices and games, and they always went outside. A single mother, she taught him how to catch a football and baseball. How to dribble and shoot a basketball. He played soccer, too.

James shuttled him between practices and the park as he grew older. If work kept her from taking him to the next sport or activity, she had somebody waiting to do it for her.

Keeping McCreary busy and his mind focused was a priority for James. Free time increased his chances of drifting into the streets of their Mobile neighborhood, where shootings and stabbings were commonplace. The bad influences landed a nephew who grew up with McCreary in jail.

So she automated her son's schedule. If he wasn't at school or playing sports, he was at home getting ready for bed or waking up getting ready for the day.

"Just trying to keep his head going right instead of going left," James said.

Tennessee Titans cornerback Roger McCreary tracks down wide receiver Kyle Phillips (18) during practice at Saint Thomas Sports Park Tuesday, May 24, 2022, in Nashville, Tenn.

James played football growing up. She was a nose tackle and linebacker, playing on organized teams in Mobile with boys. She built a reputation as hard hitter, according to Coleman.

A strict disciplinarian, a vocal James could speak with authority on football, where her son starred at multiple positions in all three phases for Williamson.

"She was one of those parents who'd cuss me out if I didn't do (well) in the game. She would cuss the coach out," McCreary said. "That's the kind of strong, tough love she would always give."

It fueled his drive.

Since high school, he's made off days work days. At Williamson, McCreary called Coleman to open the weight room on Saturdays and Sundays. On Mondays at Auburn, McCreary came to the football offices eager to find a competitive advantage against the elite receivers the Tigers faced weekly in the SEC.

McCreary could take a piece of information once and be able to absorb and apply it, Auburn defensive backs coach Zac Etheridge said. If there's something he's unsure about, he'll ask about it, preferring to pull the coach off to the side for a one-on-one conversation.

"He understands formations and splits and alignment on the field and what that tells him is coming," said Miami defensive coordinator Kevin Steele, McCreary's defensive coordinator at Auburn from 2018-20. "He's not just out there covering routes and guarding people. He's a smart guy that studies the game, that understands concepts and what people are trying to do to him."

Despite his smaller frame — the Titans list him at 5-foot-11 and 190 pounds — McCreary excelled as an outside cornerback at Auburn, where he led the SEC and tied for seventh in the FBS in passes defended last season. His former coaches point to his strength being a key part of his success in single coverage.

Coleman recalled McCreary benching 355 pounds when he weighed around 170 pounds in high school.

"I wasn't benching that much and I was a defensive lineman," said Coleman, who played two NFL

seasons after a career of his own at Auburn. "So you could tell there was something special about him."

McCreary's demeanor is unwavering on the field, according to his former coaches. He stays emotionally neutral after good or bad plays.

"We often said he had ice water in his veins," Steele said. "Nothing bothered him."

'I always tell him to stay in the moment'

At the end of every season, on the Friday night before the final game, Etheridge honors his senior defensive backs departing the program. They go bowling. Expectations for the final game are discussed.

For the 2021 rendition, at the team hotel, McCreary got up to speak. The clarity and delivery of his message about the next day's Iron Bowl against Alabama floored Etheridge. It fired up the entire room, he said. McCreary had never talked like that before.

He proceeded to have perhaps the best game of his career in the quadruple overtime thriller, a loss for Auburn. McCreary posted four of the Tigers' seven pass breakups. He locked up future first-rounder Jameson Williams and second-rounder John Metchie III.

The performance cemented his status as a top cornerback in the 2022 draft.

"Everything that (we had) worked on since the time I got (to Auburn) to one of the biggest games of his career and facing those top receivers, he was just in a different mode and you could just tell that it paid off in that game," Etheridge said.

It meant Coleman's message four years prior – when he ripped into McCreary at practice – had paid off.

He took nothing for granted before and during the game of his life.

"Our relationship will always be great because it's about Roger succeeding at whatever he wants to do at the highest level and enjoying life and working hard because he earned every moment that he's having right now," Coleman said.

"I always tell him to stay in the moment."

TENNESSEE TITANS'
ROGER MCCREARY
WILLING TO SACRIFICE
BAKED BEANS TO
IMPROVE

BY MARK INABINETT AL.COM MAY 5, 2023

During his rookie season, Tennessee Titans cornerback Roger McCreary played more defensive snaps than any player in the NFL. Despite his ironman status, the former Auburn All-American wants to go into the 2023 campaign even better prepared physically for the rigors of an NFL season.

"You can't get much faster than what you are now, really," McCreary said on Wednesday, "so really I was just focusing more on my body – being more professional, being more healthy, and all that stuff because the season is long and I learned that guys are just going down, so I feel like that's what I need to focus on, just being more healthy and just trying to focus more on my body."

How serious is McCreary about his preparation? A player whose scouting report said "likes cereal and bologna sandwiches and baked beans" made changes to his diet.

"I'll admit diet, I still need to work on that," McCreary said. "That's something I still need to work on. I'm getting better. ...

"I've been trying. I've been doing good. I haven't had baked beans in a while."

While at Auburn, McCreary ate a bowl of baked beans topped with sugar for his Friday night meal before games.

McCreary is hoping the changes lead to improved performance on the field.

Among the NFL's cornerbacks in 2022, McCreary ranked fifth in total tackles and second in solo tackles. But only one defensive player was

thrown at more by opposing quarterbacks, and he gave up six touchdowns in coverage last season as he spent much of 2022 as the nickel or slot corner for the Titans.

"I spent a lot on just watching over the last games – the bad plays, the good plays," McCreary said. "First starting out with the bad plays. I pay attention mostly to that. Playing that slot, that was something different for me, so I feel like that was something I needed to focus on and look to see what I need to improve on the most, and I noticed what I needed to work on in the offseason.

"I feel like I wasn't at the top of my game at the nickel, so I feel like it would be great just to get back from Day 1 to how they want me to play the nickel, literally everything from off to press to knowing the plays to better reaction to knowing how the game speed goes and everything, so I felt it was just great seeing myself on tape."

The Titans have started their offseason program after posting a 7-10 record in 2022. Seven consecutive losses to close the season ended a three-year playoff streak for Tennessee that included the AFC South title the previous two seasons.

McCreary is experiencing his first full NFL offseason.

"It's been great just to have that little down time just to get your body back right after a long season, after the rookie season and everything," the former Williamson High School star said. "It was all great, and coming back here, meeting the new people that have come on the team, new coaches and stuff, it's just great, again, how we've started to find a foundation here, and I feel like the stuff we got going on now in the offseason is going to be great. ...

"Last year, I did a lot. I feel like I did a lot. Now I feel like I know a lot. I feel like I know what's coming at me now, so just coming out there, going over the plays, I just feel confident, I just feel comfortable that I know what I'm doing. I did it before."

ELIJAH MOLDEN

TITANS ROOKIE ELIJAH MOLDEN'S GOAL? PROVE HIS NFL VETERAN DAD'S HARD WORK PAID OFF

TURRON DAVENPORT ESPN JUNE 20, 2021

NASHVILLE, Tenn. -- Elijah Molden was still in high school when then-University of Washington defensive coordinator Jimmy Lake started teaching him the Huskies' scheme. Lake received a call from Molden's mother, Christin, saying the young defensive back had sketched out pictures of the defense he had learned and covered his bedroom wall with them like posters.

"This guy means business," Lake thought to himself.

That's the impression Elijah, who was taken by the Tennessee Titans in the third round of the 2021 NFL draft, often leaves on those when talking about football. After all, playing cornerback is the family business. His father, Alex, was selected by the New Orleans Saints with the 11th pick in the 1996 draft and went on to play eight seasons with the San Diego Chargers and Detroit Lions.

"It wasn't like, 'You're going to get to the NFL or else.' But it was kind of just assumed that I would get here," Elijah said.

Elijah's path to the NFL was created in part by a great understanding of football passed along from his dad, who spent countless hours breaking down film and coaching his son from a young age.

Growing up Molden

Elijah is the second oldest of Alex and Christin's eight children. Each of them was given a development plan. It started with gymnastics to learn balance. Then they transitioned to soccer to work on foot quickness and changing speeds. After that, the Molden kids were allowed to play whatever they wanted -- not just football.

"Just because Daddy played doesn't mean you have to," Alex told his children. "But if you do, I got the playbook."

Elijah's love for football was sparked early when he was able to go into the Chargers' locker room with his dad. He got to hang out with greats such as running back LaDainian Tomlinson, linebacker Junior Seau and safety Rodney Harrison.

Watching his father run out of the tunnel before games to blaring hype music made Elijah want to follow in Alex's footsteps.

"There wasn't a day where I woke up and didn't want to be a football player," Elijah said.

He started asking detailed questions about football in the fourth grade. Alex wasn't surprised because he could see Elijah's passion and competitive spirit growing.

The next year, Alex and Christin allowed Elijah to play tackle football a year earlier than they had planned because Elijah needed that physical aspect of the game. His speed and strength stood out.

"I would get giddy," Alex said.
"[Elijah] was using stiff-arms, blowing kids up. He was having so much fun. When he put on the pads, it was just like me when I played. It gave him so much freedom."

Breaking down film with Dad

Elijah initially wanted to play running back because he loved Adrian Peterson. But Alex encouraged him to play defensive back once he got to the eighth grade, knowing he could begin to share his knowledge and experience.

"I had to approach him," Elijah said of Alex. "He'd never just show me. He was hands-off until I showed him I wanted to know."

Alex wanted his son to think like an eight-year NFL veteran rather than an eighth-grader. Unlike typical fans, the two didn't take in a football game in a few hours. Watching games turned into a four- or five-hour session.

"I would pause it after a big play and ask him if he knew why it happened," Alex said of their film study. "I'd explain to him what the DB's read was. You have to learn the reads and the keys. I would break things down like route patterns.

"When [opposing offenses] get to the 50-yard line, what are you thinking? I'm telling him, 'They're going to take their shot.' When you get 3-on-1, what are you thinking depending on what receiver is on the field side? They're trying to isolate. That really helped with football IQ, having him watch film and break down what the receiver or offensive coordinator was thinking. It's all about tendencies."

This is where the foundation of Elijah's football knowledge was built, which impressed the Titans in pre-draft interviews.

"I think he's been raised well. He was just really intelligent," GM Jon Robinson said after the Titans selected Elijah in the draft. "He knew about our football team. He had prepared for the interview by watching our football team. He spoke highly of how we played and the effort and the finish with which we play."

How Elijah ended up in Lake's hands

Alex got to coach Elijah as his position coach at West Linn High School in Oregon. One of his proudest memories came when Elijah was only 14 and locked down an opposing team's wide receiver who had been offered a scholarship to Arizona. When Elijah was a freshman, he got his own scholarship offer from Oregon, his father's alma mater, after attending one of the school's football camps.

Other offers followed.

When he was a junior, Elijah was offered a chance to visit the University of Washington and watch spring ball on an unofficial visit. Alex didn't think the long drive to the Seattle area was worth it -- especially since the school was a Pac-12 rival of Oregon's. So Elijah and his mother took the three-hour drive without him.

They were blown away by the campus and the program, so they arranged another visit, with Alex this time. Everything changed for Alex after he met Lake. Suddenly, the idea of turning over the keys to Elijah's success to his alma mater's rival wasn't such a bad idea.

"[Lake] broke down film, and the attention to detail was on another level," Alex said. "Also, the success he had with defensive backs made me realize this was the perfect breeding ground. He coached in the NFL. That set off bells with me. Yeah, I would have loved for [Elijah] to be a Duck, but it was a perfect scenario for him to go there."

Lake, who coached defensive backs in the NFL for the Tampa Bay Buccaneers (2006-07, 2010-11) and Detroit (2008), sold them on Washington's track record with defensive backs, such as NFL first-rounders Kevin King and Desmond Trufant.

"There was already proof in how we developed those guys, how they moved on and were successful in the NFL," Lake said. "Alex knew a lot of the guys that I had coached in the NFL and those guys being All-Pros, one of which was a future Hall of Famer in Ronde Barber, so he respected the process."

Lake, who's now the head coach at Washington, said Elijah was one of his favorite recruits to watch on film. He loved Elijah's physical ability and leadership, noting how the team would "sway with however Elijah was playing."

Elijah's inquisitive side came out as well. He asked detailed questions

about the Huskies' techniques and scheme. Lake was impressed that Elijah wanted to know what everyone around him was doing in addition to what his own duties were.

"He prides himself on learning every detail of the defense," Lake said. "You could see that he was a football junkie. When you got him on the phone, you could tell that he had a passion for playing."

Another Molden's NFL journey begins

Elijah developed into a top NFL prospect, finishing with 153 tackles (seven for a loss), five interceptions, 19 passes defended and four forced fumbles in 36 games at Washington.

"With what I taught him and what Coach Lake taught him at UW, he was seeing things at a totally different rate of speed," Alex said.

NFL scouts saw Elijah as one of the best nickel defenders in the 2021 draft class.

ESPN NFL analyst Louis Riddick jokingly referred to Elijah as the "Jedi of the slot" because of how well he played the nickel position.

"It's Luke Skywalker-type stuff. He can see all of these things, but there's never any panic," Riddick said. "There's a lot of chaos around him, but he's in control. That to me signifies a guy who's really dialed in to the game at another level. He comes from great bloodlines, and that stuff transfers. He'll quickly adapt to the pro game."

Making it to the NFL was always Elijah's goal, but the rookie said he isn't satisfied. For him, it's time to make sure all of the hard work his father poured into him pays off.

Elijah's message to his dad for Father's Day shows how much all of the lessons mean to him.

"Thank you for letting me live out my dreams and always giving me advice, keeping things in perspective," Elijah said. "When I step on the field, I can do what I do because of you, and when I'm off the field too. I appreciate that, and I love you!"

HEADING INTO YEAR THREE, VERSATILE TITANS DB ELIJAH MOLDEN READY TO DO MORE

BY JIM WYATT TENNESSEETITANS.COM JUNE 22, 2023

NASHVILLE – Elijah Molden first walked in the doors at Ascension Saint Thomas Sports Park in 2021 as a third-round draft pick of the team.

In a snap, the Titans defensive back is already in year three, and he can hardly believe it.

"It doesn't feel it," said Molden, shaking his head.

With the experience, Molden has a better understanding of what to expect heading into the 2023 season.

But he's hardly comfortable, and he doesn't want to be.

"There is (a comfort level), but at the same time I am trying to elevate my game," Molden said. "I don't ever really want to come in and be lackadaisical or too comfortable. So, what that means to me is learning a new position and testing the limits every day."

The versatile Molden has worked at a number of spots during his first few years with the team on defense and on special teams, and when he's played, he's performed well.

Unfortunately, Molden has also dealt with injuries, including a persistent groin injury that nearly sidelined him for all of the 2022 season. A year ago, Molden played in just two games, with one start, playing in 16 games, with seven starts, in his rookie season in 2021.

Molden said he's feeling better physically, but he admitted it's been tough mentally with the adversity, and setbacks. "It's been really tough," said Molden, who tallied 60 tackles and an interception as a rookie. "It's hard to explain. I feel like my family and a couple of other people really know what was going in and the deal behind everything. I just want to put it behind me, really. I am feeling a lot better now and I am definitely on the up-and-coming, and the Titans have been really helpful in the transition from rehab to action and now back on the field practicing."

This offseason, Molden has worked some at safety.

It's something Molden's coaches spoke to him about at the end of last season, and head coach Mike Vrabel discussed it with reporters during OTAs.

"We've actually played him in the back part of the field a little bit," Vrabel said of Molden. "I think that will be good for him. It will help him expand that role and expand his versatility. So, he can easily come down and play nickel. He was our [punt protector] on the punt team (in OTAs). So those are three valuable roles for a young defensive player. We need every player we can get out there healthy and being able to use that versatility.

"We talked about it in the offseason and just where we may need some depth," Vrabel continued when discussing giving Molden some experience at safety. "It's more or less to try and give guys another role outside of just a nickel, or maybe we're in a game and we're playing a lot of defense and you need a safety. So instead of having him always just being a corner conversation, [we] figured it would translate from the nickel back to safety."

Molden said he's willing to do whatever is asked of him.

Molden ended the offseason work on a high note, making an interception on the final day of OTAs.

"In this league," Molden said, "it's like the more versatile you are, the

more you're able to help out and be able to play anywhere."

The countdown to year three is ticking.

"I'm just really happy to be out here and have some fun again," Molden said. "Starting to feel healthy and all those things ... I'm starting to come back and feel like myself again."

TITANS WR CHRIS MOORE AIMS TO HELP OTHER FAMILIES WHO'VE LOST A CHILD TO STILLBIRTH WITH MY CAUSE, MY CLEATS CAMPAIGN

TENNESSEETITANS.COM NOVEMBER 30, 2023

NASHVILLE – Titans receiver Chris Moore and his wife, Toria, have a growing family.

Daughter Nyla Ann is now 2 ½ years old, and she now has a baby sister, Mia, who is a month old.

"It's fun," Moore said in the locker room on Wednesday. "The wife is not getting much sleep, but it's all been a blessing."

During the NFL's My Cause My Cleats campaign, Moore is sharing the story of his late son, CJ, who was lost to stillbirth in July 2020.

And he's chosen "Now I Lay Me Down to Sleep" as his cause. The organization takes remembrance photographs for families as part of their healing journey following their loss.

Moore will wear special cleats this Sunday against the Colts.

"I just want to bring awareness, and continue to help fund a program like that," said Moore, an eight-year veteran who is in his first year with the Titans. "During that time (when we lost our son to stillbirth), the last thing you are thinking about is encapsulating that memory and getting a picture of your child. The fact that they come in there and do it for you, it makes it easier."

Moore was with the Ravens back in July 2020 when his son was born.

Looking back, he still admires his wife's strength through the heartbreaking experience.

"My wife, she is amazing," Moore said. "She had to give birth, and to go through that situation as a

mother, and it is tough. She was very strong."

The Moore family, however, keeps CJ's memory alive.

In fact, Moore's background on his phone is the "Now I Lay Me Down to Sleep" portrait of his son.

Moore said CJ remains a part of the family.

"We usually tell people we have three (children)," Moore said. "It is our way of honoring him. Even sharing it with people. Any way I can, to keep that memory going.

"There's not a day that goes by when we don't think about him, or remember him."

NFL players reveal their passions beyond the game and wear their hearts on their feet through My Cause My Cleats.

Players have the opportunity to pick a cause that is important to them and represent their chosen organization on custom designed cleats.

See below for the list of Tennessee Titans players participating in this year's My Cause My Cleats initiative.

#2 LB AZEEZ AL-SHAAIR

Palestine Children's Relief Fund "Given the recent events in Israel and Gaza, this nonprofit provides medical aid and essential supplies to children injured and left homeless by the bombings in Gaza."

#36 RB JULIUS CHESTNUT

Breast Cancer

"My Mother fights breast cancer and my aunt has passed away from breast cancer. I have seen what they have been through and you have to be so strong."

#22 RB DERRICK HENRY

Two All Foundation

"Two All Foundation is my foundation that exists to level the playing field for today's youth so that their future success is not limited by the circumstances of their upbringing, background, disability, or influence."

#39 MATTHEW JACKSON

Youth Education

"II have two daughters and there isn't anything like youth development and seeing them grow up. So I want to promote more youth education and development!"

#11 WR CHRIS MOORE

Now I lay me down to sleep

"My wife and I lost our son to stillbirth."

#45 LB CHANCE CAMPBELL

Uplifting Athletes

"I worked with them in college and really enjoy the work that they do."

#6 K NICK FOLK

Children's Tumor Foundation

"My cousin Blake Robinson was diagnosed with Neurofibromatosis (NF)

at 18 months. He has been fighting this disease for 23 years and Children's Tumor Foundation raises money and

awareness for NF. "

#10 WR DeANDRE HOPKINS

S.M.O.O.T.H.

"S.M.O.O.T.H. is my mother's organization to support Domestic Violence and I want to always support her and bring light to the amazing things she is doing."

#40 ANTHONY KENDALL

American Cancer Society

"My Nana and Papa are both cancer survivors."

#0 CB SEAN MURPHY-BUNTING

Successful Jocks

"Successful Jocks' aim is to be active and visible in the community, spreading So Many Blessing to children and families, children living in foster or adoptive homes, and student athletes. Our goal is to help children in a variety of ways through sports participation, providing necessities, mentoring, and lending moral support to their families."

#28 DB SHYHEIM CARTER

Coach Frank Ortega Foundation

"It allows an opportunity for young student athletes to pursue their dreams after high school by giving scholarships to students with hardships."

#51 OLB TREVIS GIPSON

Nashville Humane Society

#66 OL CHRIS HUBBARD

Overcoming Together Foundation

"I choose this specific cause because I knew someone who struggled with mental health and I just want to

express the importance of mental health!"

#24 DB ELIJAH MOLDEN

Dyspraxia Foundation USA

Dyspraxia is a neurotypical disorder that affects the firing of neurons, resulting in motor, memory, judgment, processing, and other cognitive skills. It is a disability that is often overlooked, and having a younger brother with the condition, I have witnessed first hand."

#95 DT KYLE PEKO

Leukemia and lymphoma society

"I chose LLS for My wife who is a survivor of Hodgkins lymphoma."

#86 KEVIN RADER

JDFR DIABETES

"I was diagnosed in 9th grade and want to help the younger generation with awareness that you can play sports at a high level with diabetes and raise money for research"

#99 RASHAD WEAVER

Sickle Cell Association

"I have had sickle cell trait my whole life, and have only known the surface level of what it is and what the actual disease is. I wanna learn more about what it is how it affect you over your lifetime. How it impacts my future partner choices as if they have the trait I will pass it on to my children and much more. But mainly bring awareness."

#98 JEFFERY SIMMONS

Give 'Em a Reason

"I have chosen this Foundation because it is my foundation. Through my foundation I am trying to help build self-esteem and create more opportunities for our youth."

#15 NICK WESTBROOK-IKHINE

Destiny Rescue

"Over 1 million children are trafficked and exploited every day. Every single one of them deserves to have someone fighting for their rescue and preserving their freedom. That's what Destiny Rescue is all about."

GM RAN CARTHON

Joe Beretta Foundation

"The Joe Beretta Foundation provides emergency housing, emotional support, holiday outreach, short-term financial assistance, and more for patients in four hospitals in two cities (Nashville, TN, and Pittsburgh, PA)."

#17 RYAN TANNEHILL

A21 and WaterWalkers

"A21 is an anti-trafficking organization that helps save people all over the world. WaterWalkers is an organization based in Nashville that works to get kids outdoor opportunities they wouldn't normally get while helping to supplement their education and basic needs."

#81 JOSH WHYLE

S.W.A.P

Sharing with Appalachia People

"Did a service immersion trip in high school and helped the less fortunate. It was an eye-opening experience."

CHRIS MOORE

VETERAN WR CHRIS MOORE READY TO DO HIS PART – IN NO. 11 – WITH THE TITANS

BY JIM WYATT TENNESSEETITANS.COM MAY 24, 2023

NASHVILLE – Chris Moore had a lot on his mind when he signed with the Titans last month.

The veteran receiver was on a new team, with new coaches and teammates around him.

It was time to learn a new playbook, and city.

Picking a jersey number wasn't something he'd thought a lot about.

So, he picked No.11 after previously wearing No.15 with the Texans.

"I'm not going to lie – at first, I didn't even think about that," Moore said with a smile. "Nick Westbrook-Ikhine had No.15, and I (thought), 'I need another number' and 11 looked smooth on me. So, I was like, that's what I am going to pick.

"And then I realized after, what I did..."

What Moore did, of course, was pick the number that was once worn in Tennessee by A.J. Brown, a fan favorite who was traded from the Titans to the Eagles during the 2022 NFL Draft. Others have also worn the number, of course, but Brown has worn in better than anyone with the Titans.

"I still like it," a smiling Moore said.
"It is what it is."

Moore wasn't signed to take Brown's place, and he wasn't signed to replace veteran Robert Woods either. In the offseason, Woods was waived – and he's since signed with the Texans, Moore's old club.

Chris Moore knows his role with the Titans is to do his part to help the

team win, and that's what he plans to do.

He's coming off the best season of his NFL career.

"I can do whatever they need me to do," Moore said. "First, I am a football player, and then I'm a receiver. Whatever they want me to do, I'm going to do it."

A fourth-round pick of the Baltimore Ravens in 2016, Moore spent the past two seasons with the Texans after spending his first five seasons in Baltimore.

In 2022, the 6-foot-1, 200-pound Moore hauled in 48 catches for 548 yards and two touchdowns while playing in 16 games, with seven starts.

In a Week 14 game at Dallas, Moore caught 10 passes for 124 yards. Moore also had a 100-yard game in 2021 against the Patriots, when he caught five passes for 109 yards, including a 67-yard touchdown pass from quarterback Davis Mills.

In six NFL seasons, Moore has 116 catches for 1,286 yards and eight touchdowns. Moore also has experience on special teams, including work as a kick returner. Moore has returned 46 kickoffs for a 23.5-yard average in his career.

Moore, who spent a year with new Titans OC Tim Kelly in Houston, said he feels comfortable in Tennessee and thinks he's found a good fit.

And, we're not just talking about his uniform.

"I just want my teammates to know that they can rely on me on the field," Moore said. "I'm going to be out there doing whatever they need me to do to help them win. It is always fun going into a new building, learning new faces. This is actually a very welcoming organization, people really get to know you, they are interested in who you are as a person. So, it has been a great time.

"At the end of the day personally, it is not really about the numbers, but it's about being with an organization that (wants) to win games. I just love the game of football and that's what I want to do."

DEANDRE HOPKINS IS NOT THE ONLY NEW SOURCE OF WISDOM FOR YOUNG TITANS' RECEIVERS

BY PAUL KUHARSKY PAULKUHARSKY.COM AUGUST 6, 2023

NASHVILLE, Tenn. – Young Titans' receivers will undoubtedly learn a lot watching and listening to DeAndre Hopkins, who ranks seventh all-time in yards per game with 77.9.

But they've also got a more relatable veteran resource who's new to the locker room, who's earned rave reviews from Mike Vrabel. Chris Moore came into the league as a fourth-round pick by Baltimore in 2016 and made his way as a special teamer who maxed out with 21 catches through his first six seasons.

Only in Year 7, last year with the Texans, did he post notable numbers on offense, with 48 catches for 548 yards to go with two scores. That receiving yardage would have led the anemic 2022 Titans offense.

Vrabel said Moore carries himself "very, very professionally."

"I haven't been doing this so long, but you always kind of look at guys on other teams or you coach against them, watch them," Vrabel said. "I would have loved to have him a few years ago. I'm glad that we got him now. Professional, knows a bunch of spots. He's always over there on special teams, he runs, doesn't appear to get tired, jumps in there every opportunity and just a real professional and somebody that I've enjoyed coaching and having around here."

Said seventh-rounder Colton Dowell: He's been a tremendous influence to me personally. (In his early years) he's been a special teams guy who helps out on offense and that's how I kind of see myself. His wisdom is invaluable cause he's been there and he's done that and he's stuck around in the league and

he's been a great mentor for all of us."

Perhaps the most distinct of the compliments that Vrabel gave Moore was about not getting tired.

I'd imagine that would be an expectation for most receivers. But set one free on a couple long routes in a row and he generally gets a play off. It seems Moore doesn't require such rest.

He ran a 4.53 at his scouting combine – not the 4.4 that is the mark that generally earns a guy a "fast receiver" label, though there have been plenty of wideouts around his number who have played fast and had good success.

He certainly regards himself as having good speed.

"I'm fast, I would say I run every play, I don't get tired, I'm running full speed every play," he said when I asked about strengths and weaknesses. "I'm strong, I'm big (6-foot-1, 200 pounds), I don't know too many weaknesses that I can tell you. I just continue to train every day.

"I love to run, that's one of my favorite things, I ran track growing up. I take great care of my body."

Said Ryan Tannehill: "Chris is the Energizer Bunny, he just keeps going all day."

During the time between OTAs and the start of training camp, he said his workouts included shuttle runs: 5 yards and back, 10 yards and back, 15 yards and back, as many as six at a time. However long that took, he'd never rest for longer than twice that time.

As he's grown up in the game he's become a far better eater. He used to drink a lot of Mountain Dew. Now he doesn't eat sugar and tries to eat clean. He relies on meals – Pasta Bolognese is a favorite – and hardly snacks.

Right now I'd guess that after Hopkins and Treylon Burks, Kyle Philips will be the primary option in the slot, but Moore is in line as the fourth option and Nick Westbrook-Ikhine the fifth, though he's a lot like Moore.

Racey McMath and Reggie Roberson would be next in a fight for a sixth spot.

Like NWI, Moore is a devout special teamer. He's been working as a gunner on the punt coverage unit, a position of great value. That can chop into the value of a player like McMath.

"He's been a great influence," Westbrook-Ikhine said. "He's got a lot of speed, people have seen him make plays. He's a veteran who knows how to operate as a pro and I feel like it's been huge for a lot of the young guys and me, just watching him work, take care of his body and come out every day with energy and focus.

"He's always rolling, always running and he's fast. He's a good guy to try to compete with and stay up there with."

CALEB MURPHY

TITANS ROOKIE EDGE RUSHER CALEB MURPHY WORKING TO MAKE A NAME FOR HIMSELF IN THE NFL

BY JIM WYATT TENNESSEETITANS.COM JUNE 26, 2023

NASHVILLE – Caleb Murphy wasn't drafted, but the edge rusher arrived in the NFL after a decorated collegiate career which saw him post some pretty mind-boggling stats

Murphy, who played at Ferris State, set the single-season sacks record for all NCAA divisions with 25.5 in 2022, one year after tallying 14.5 sacks at the school.

Murphy also led all divisions a year ago with 39 tackles for loss, which matched the all-time, single-season record at any NCAA level.

Yet with the Titans, where he signed as an undrafted free agent after the NFL Draft, Murphy is just another rookie trying to make a name for himself.

Case in point: After offseason practices, Murphy could oftentimes be seen carrying extra helmets and gear of his veteran teammates.

"You have to do rookie duties," Murphy said with a smile. "You have get them things they need in the meeting rooms, making sure we're on top of our jobs and they lead us the right way. Little things like that, carrying helmets, it's not a problem at all."

Murphy, who received interest from a number of teams leading up to the draft, said he's doing everything he can to stick out for teammates and coaches in Tennessee.

"I felt like Tennessee was a good spot for me – they work hard, and I think there's an opportunity for me here," Murphy said. "I have to do my part which is to work hard myself – Coach (Mike) Vrabel

prides himself in working hard, so that is what I am going to do.

"It is definitely different coming in as a rookie, and you have to stay in the books."

A 6-foot-3, 254-pounder, Murphy looks the part in practices.

He's also done his part to put in extra work, and his teammates are noticing.

"I love Caleb," veteran Arden Key said. "He's a young guy who is willing to learn. He is always asking questions, coming up to me or Harold (Landry). He is a guy who is seeking knowledge. He is doing what coaches ask of him, and he is taking what he learned off the field and putting it to use on the field."

Titans outside linebackers coach Ryan Crow said Murphy just needs to keep working.

"Like all rookies, the first thing is he has to learn what to do, and be able to do it at a high level, and execute at a high level," Crow said. "I think for Caleb, special teams is important as well – find a way to get on special teams and continue to earn more roles as we continue to develop.

"The thing I love about Caleb is he came from a place where they won two national championships, and regardless of the level that's an awesome thing to have is a winning background. I am excited that he is here, and I'm excited to see him grow."

Murphy said he's working daily to improve his technique so he can add to his craft, and ability.

Murphy, who transferred to Ferris State from Grand Valley State, was an All-America performer in college. Nearly half of Murphy's tackles last season were for negative yards as Ferris State dominated their opponents on the way to their second consecutive NCAA Division II championship.

Murphy said it's too early to even start thinking about what he needs to

do to stick on the team's active roster for the 2023 season.

Right now, he focused on one thing.

"For me, myself, I just have to work hard, and worry about myself, and do what I can to help the team," Murphy said. "I've been watching the veterans – Harold Landry, Arden Key, Rashad Weaver, Sam (Okuayinonu), too. Watching those guys work, I'm hoping that makes me better and helps me craft myself into what I need to be to be a Titan.

"I just have to push myself as hard as I can."

SEAN MURPHY-BUNTING EXCITED ABOUT HIS NEW JOURNEY WITH THE TITANS

BY JIM WYATT TITANS ONLINE MAY 17, 2023

NASHVILLE – Sean Murphy-Bunting is preparing for his fifth NFL season.

He has a Super Bowl ring and 53 games of experience, not counting postseason play.

When the veteran cornerback joined the Titans earlier this offseason, however, he wanted to create a clean slate.

It started by picking a new number – No. 0.

"I wouldn't even say it was as important being No. 0," Murphy-Bunting said. "I think more so for me is just a new opportunity, to have a different journey. I've been through a lot throughout my years, and I've only been in the league for four full seasons.

"It was just a different journey for me, and a different opportunity. So, I just wanted a fresh start."

A second-round pick in the 2019 NFL Draft by Tampa Bay, Murphy-Bunting signed with the Titans back in March.

He's been working with his new teammates during the offseason program, practicing alongside a lot of younger teammates he's looking forward to mentoring while on the team.

Murphy-Bunting has plenty of moxie – he's started 36 of his 53 games in the NFL, all four years with the Buccaneers. He's been credited with 139 tackles, six interceptions, and 21 passes defensed in his career, along with four forced fumbles.

He's also proven to be a gamer. In 2020, Murphy-Bunting became the

first player with an interception in each of his first three playoff games since Hall of Famer Ed Reed while playing a key role in Tampa Bay's run to winning a Super Bowl trophy.

He thinks his versatility made him attractive to the Titans.

"I'm an athlete," he said. "I feel like I can honestly play any position in the secondary. I know pretty much every position in the secondary, and that's pretty much how I've always been. ... I've never looked at football as just knowing one thing, because at the end of the game you can be put in different situations, different positions and it doesn't really matter how you look at it. And the end of the day you have to do your job, or whatever coach needs of you."

Murphy-Bunting (6-0, 195) played in 12 games in 2022, with five starts, and he intercepted a pair of passes while tallying 27 tackles, one tackle for a loss, seven passes defensed and one forced fumble. He was one of eight Tampa Bay defenders to log at least 400 defensive snaps last season. He also played 120 snaps on special teams and made four kick-coverage stops.

His season was cut short in 2021 because of a dislocated elbow.

With the Titans, Murphy-Bunting said he's doing his best to fit in.

He likes the culture he's seen so far.

"I think it's more so being myself," he said. "I show up every day ready to work. If (teammates) have any questions for me, I am free to answer them. If there's anything they want to know from the past, what I have been through, how I have dealt with certain situations, I am always there to lend advice.

"I just want to build relationship with guys."

THOMAS ODUKOYA

TITANS ADD TE THOMAS ODUKOYA OF THE NETHERLANDS AS PART OF THE 2022 INTERNATIONAL PLAYER PATHWAY PROGRAM

BY JIM WYATT TENNESSEETITANS.COM MAY 3, 2022

NASHVILLE – The Titans have added tight end Thomas Odukoya to the team's roster as part of the 2022 International Player Pathway program.

Odukoya, who is from the Netherlands, is one of four players league-wide to join an NFL club through the program, which is part of the league's efforts to strengthen the pipeline of international players while aiming to provide elite international athletes the opportunity to compete at the NFL level, improve their skills, and ultimately earn a spot on an NFL roster.

Titans GM Jon Robinson informed Odukoya of the news during a Zoom call. He's expected to be in Nashville next weekend for the team's rookie minicamp.

Odukoya, who played college football at Eastern Michigan University, started playing football at age 16 in the Netherlands where he was named the Dutch National MVP. He was a team captain for two seasons and received Academic All-MAC.

Odukoya (6-6, 263) played in 40 career games at Eastern Michigan, where he caught 21 passes for 194 yards and four touchdowns. Odukoya played in 13 games in 2021, when he tallied 13 catches for 130 yards and two scores.

In addition to Odukoya, three other players joined AFC South clubs as part of the program.

This year's participants are:

Player/Position/Country/NFL Club

Marcel
Dabo/DB/Germany/Indianapolis
Colts

Adedayo Odeleye/DL/United Kingdom/Houston Texans

Thomas Odukoya/TE/Netherlands/Tennesse e Titans

Ayo Oyelola/DB/United Kingdom/Jacksonville Jaguars

The four AFC South clubs will carry these players on their roster until the end of training camp. At that time, the players are eligible for an international player practice squad exemption, granting the team an extra practice squad member. Clubs have the opportunity to elevate the player to the active roster during the season.

'JUST A FINAL SHOVE, MAN.' A DAY IN THE TRAINING CAMP LIFE OF TITANS TE CHIG OKONKWO

BY JOE REXRODE THE ATHLETIC AUGUST 2, 2023

NASHVILLE, Tenn. — Chig Okonkwo emerged from the Tennessee Titans locker room at 9:25 a.m. Tuesday, the second day in full pads for a team and player pursuing the same objective — block better.

Okonkwo showed as a rookie fourth-round pick out of Maryland last season that he can run, change speeds, nail routes, win downfield and make plays in the passing game. Fellow second-year pro Treylon Burks has been the early standout of camp, and that in tandem with the addition of DeAndre Hopkins makes the Titans look a lot more dangerous on the outside than anyone would have guessed as of mid-July. Add Okonkwo and healthy second-year slot receiver Kyle Philips to the equation and Ryan Tannehill has intriguing options at hand when he's not handing to Derrick Henry.

And when he has enough time to throw behind a highly unproven offensive line. One thing that can help this offense is Okonkwo getting to the point where he can more effectively help that front when needed, which will also get him on the field more often. Which will remove his presence as any sort of tell for defenses. The Athletic watched Tuesday's practice from the perspective of Okonkwo as he continues to work on blocking, special teams and the skills that should allow him to improve on last year's 32 catches for 450 yards and three touchdowns - 24 of those catches, 278 yards and two touchdowns in the final seven games.

Titans tight end Chig Okonkwo celebrates after scoring against

Indianapolis last season. (Jenna Watson / IndyStar / USA Today)

Okonkwo guzzled a bottled water and started jogging toward Field 3, the most distant of three grass practice fields at St. Thomas Sports Park. He gave a "Shhhh" sign with his right index finger into the filming camera of social media coordinator Katie Moseley, then did some head bobs into the filming camera of social video producer Troy Wisneski. Team stretch ended at 9:40, at which point Vrabel gathered the entire team close for a few words that could not be picked up by observing media or fans.

Then it was time for individual drills. The first two for Okonkwo were special teams drills on Field 2, and Vrabel was front and center for the first, stopping it often to give technique instructions as would-be blockers tried to hold up would-be tacklers. Most of the participants were receivers, but Okonkwo, rookie tight end Josh Whyle and rookie linebacker Thomas Rush took turns engaging each other.

Then it was a kickoff return drill for Okonkwo, with special teams coordinator Craig Aukerman running the show. The point was to "flatten your guy out so he can't cut across your face and make the tackle," Okonkwo said later, and he did his best to stay in front of receiver Nick Westbrook-Ikhine and redirect him. Then Rush did the same with Okonkwo sprinting toward him.

At 9:51, it was time for Okonkwo to leave the skill group on Field 2 and get with the big uglies on Field 1. Combination blocks were the order of the day. Okonkwo and Jamarco Jones — who is trying to earn the starting right tackle spot for the first six games while Nicholas Petit-Frere sits out a gambling suspension — lined up next to each other and fired forward when offensive line coach Jason Houghtaling barked, "Turbo!"

Petit-Frere was waiting for them with a blocking pad, and they combined to drive him backward.

Players rotated spots often, Okonkwo holding the pad for a rep and combining on another rep with Chris Hubbard, the primary competitor with Jones to fill Petit-Frere's spot.

"Pad level! Pad level!" Houghtaling reminded one and all, and it's leverage and precision that have occupied Okonkwo's focus in an offseason of trying to become a more well-rounded player.

"And you can feel it too, when you're going, if you can stick a guy versus not quite getting it right," he said. "Technique is a lot more important than strength. Strength doesn't matter. Everybody's strong."

At 9:57, Okonkwo got back into skill mode on Field 1. A Titans practice tradition is a gathering of the entire team and Vrabel in the center. An offensive player and defensive player face each other. At Vrabel's whistle, the offensive player circles back and is flipped the football, the defensive player circles back the other way, and they meet in the middle to see if the ball carrier can elude the defender. There's no tackling to the ground, but there's an "Oooooohhhhhh!" every time a defender is juked and left grasping air.

Okonkwo elicited no such reaction, but he made a nice move on linebacker Chance Campbell, getting past him going left with Campbell getting a touch on Okonkwo. The 6-3, 238-pound Okonkwo got a defensive rep too—he may not play as much on special teams this season, but he has to be ready— and that was more impressive. He was all over one of the shiftiest players in camp, 5-11, 196-pound rookie receiver Kearis Jackson.

At 10:04, it was time for a 25-minute team period on Field 3. The closest thing the Titans have to real football in practice. No tackling to the ground. No hitting quarterbacks. But serious hitting all the same. And the first play of the team period

illustrated the work Okonkwo is trying to get done.

He lined up as an in-line tight end, on the left side of the line. In front of him was new outside linebacker Arden Key, whose energy, voice and playmaking have been constants throughout camp. Key has been trouble at times for new left tackle Andre Dillard. On this play, it was Okonkwo who engaged him with a big pop on a handoff to Derrick Henry, and Henry cut left off the block to reach the second level.

To the naked eye, it also looked like Okonkwo may have given Key's jersey a tug. Key said later it was not holding, and Okonkwo said of the finish to the block: "A shove. Just a final shove, man."

But the fact that it looked like it might have been speaks to the details Okonkwo and the Titans are pursuing.

"I think the biggest thing for Chig is going to continue to be his hand placement," Vrabel said. "I don't think we're going to make him any bigger, he's not going to be a 260-pound player. But I think we have to just continue to focus on his hands and making sure that they're inside, that they're strong and they're powerful. (He's) not going to be able to sustain against Arden or any player with your hands outside. You just don't have enough power. He's willing. I just think that the technique has to improve."

So ... holding then?

"No, I felt like on the first glance ... like he let go when Arden broke the framework of his body, and tried to give him a shove, as what we coached to," Vrabel said. "I looked at it with a critical eye and I didn't see restriction at the point of attack. But again, I'm not an official. I just try to look and see what they call. I felt like he did let go and he did try to give him a shove. Then we'll see if that guy, in that case, Arden, can tackle Derrick. So again, I think it could have been better. I thought that it was smart not to grab him and

tug him. It was smart to give him a shove at the end like we teach. So started off not so well and probably then finished OK."

That's the level of analysis that can go into one rep. For the rest of the team period when the first-team offense was on the field, Okonkwo was in the lineup more often than not. He moved all around, did some more blocking — including a good pass protection rep on a completion to Hopkins — and ran several types of routes downfield. Tannehill targeted him on a short pass over the middle, but Amani Hooker read it perfectly and broke up the pass.

Okonkwo got open with sharp routes against Kristian Fulton, Sean Murphy-Bunting and Kevin Byard, but the ball went elsewhere each time. When the twos and threes hit the field, he mostly stood close to Tony Dews, who has switched this season from running backs coach to tight ends coach. Dews' instruction, for Okonkwo and other tight ends, was frequent.

More special teams drills followed the team period, with Okonkwo and others getting low to bat a large blue ball back toward Dews three times while shuffling from left to right—a drill designed to work on lateral quickness. After that, Okonkwo and Whyle were back at each other, one trying to block and the other trying to slip past. At 10:47, it was time for another long team drill. But this time, as planned before practice, just the twos and threes would go.

Okonkwo and other starters ran 10 sprints on Field 2 while it got started. Then they jogged over and cheered on their teammates. The horn sounded at 11:12 after a series of plays run by Malik Willis and Will Levis. Vrabel gathered the team close in the middle of Field 3. And at 11:16, it was time to break some players heading to fans to sign autographs, some doing media interviews, some getting individual work such as catching passes from the Jugs machines.

Okonkwo and Dews stood by those machines for several minutes, Dews

grabbing Okonkwo's arms and getting into some technique intricacies. Reporters gathered around Okonkwo a few minutes later and he was asked about playing for Dews.

"It's been fun, it's been interesting," Okonkwo said. "The man's loud. A loud guy, man, he likes to coach you really hard. It's a different coaching style, you just have to understand it, and you just have to get used to it. He just coaches you hard and that's how I wanted to be coached."

And that was after a light day. Heavier ones are on the way.

TITANS TE CHIG OKONKWO, P RYAN STONEHOUSE NAMED TO PFWA'S ALL-ROOKIE TEAM

BY JIM WYATT TENNESSEETITANS.COM JANUARY 24, 2023

NASHVILLE – A pair of Titans have been named to the Pro Football Writers Association's All-Rookie team – tight end Chig Okonkwo and punter Ryan Stonehouse.

Okonkwo, a fourth round draft pick of the team from Maryland, finished the 2022 season with 32 catches for 450 yards and three touchdowns.

Stonehouse, signed as an undrafted free agent from Colorado State, finished the 2022 season with a gross average of 53.10 yards per punt (90 punts for 4,779 yards). Stonehouse broke Sammy Baugh's single-season NFL record of 51.40 yards per punt, which was established in 1940 and was never matched among qualifiers (2.5 punts per team game) until Stonehouse's rookie campaign.

The rookie team was chosen in voting conducted by the Professional Football Writers of America (PFWA).

CHIG OKONKWO'S CREW: TITANS REMIND HIM OF HOME, REFLECT NFL'S AFRICA PUSH

BY JOE REXRODE THE ATHLETIC AUGUST 22, 2022

Titans rookie tight end Chigoziem Okonkwo got the football bug in second grade, his first year of playing and the first year he realized he could make some money off it.

So obsessed was young Okonkwo with the sport that he made sure it was on any TV he was around in his hometown of Powder Springs, Ga. He read whatever he could read, memorized every stat, every player, every bit of analysis he could find. He so impressed his classmates at the lunch table that he started charging them \$1 apiece — or an ice cream cup, their choice — for his commentary. They paid it, until the principal found out, halted the operation and called Okonkwo's parents.

"I told (the principal) it would never happen again," Okonkwo's mother, Isioma, recalled of a conversation from 15 years ago. "But I was so proud of that boy. He came home and thought he was in trouble, but I said, 'That's a very, very good thought, that is our culture, and maybe some time in the future you can bring that out. For now, allow your friends to come listen to you talk about the football for free."

Entrepreneurship is a staple of the Igbo people of Nigeria, Isioma said, and that's the first thing that came to mind for her and her husband, Charlton, when they heard of their youngest child's exploits. Nigerian culture is something they talked about throughout the raising of Okonkwo and his two older sisters. It is something Okonkwo became more aware of at 15 when his father tragically passed away of a heart attack while out to dinner with his mother. And it is something he celebrates daily now.

Saturday, a night that saw Okonkwo catch a touchdown pass from Malik Willis in a 13-3 preseason win over Tampa Bay at Nissan Stadium, could be the last time a group of Titans who have bonded over their shared heritage are all in uniform together. Tuesday is another roster cut day, to get it down to 80. The Titans waived four players Monday, so one more must go. Okonkwo and four Nigerian teammates have very different stories and football trajectories.

Okonkwo, a promising fourth-round tight end out of Maryland, will be on the team and potentially a handy addition to the passing game. Ola Adeniyi, born in Nigeria, raised mostly in Houston and a Nashville revelation last season, should again provide quality outside linebacker depth. David Anenih, born in Dallas to parents who had recently moved from Nigeria, has been a passrushing standout in two preseason games, and the rookie looks like a practice squad candidate at least. Rookie tight end Thomas Odukova, born in Amsterdam to a Dutch mother and Nigerian father, can occupy that practice squad without costing the Titans a spot — that's the advantage of the NFL's Player Pathway International program, which got Odukoya to Nashville.

"But I feel like I've got to come out every day and prove I deserve that spot," said the 6-foot-6, 253-pound Odukoya, who dominated club football in the Netherlands, sent highlight tapes to coaches all over the United States, played for two junior colleges and finally found success at Eastern Michigan.

The guy to watch Tuesday is defensive tackle Sam Okuayinonu. "Sam O.," as they call him around Titans camp, is a popular figure around the team. He's close with Okonkwo, his Maryland teammate, and that relationship is part of why Okuayinonu signed with the Titans after going undrafted. He was a captain at Maryland and he's doing all he can to add his name to an NFL trend and pursuit — the league is pouring resources into outreach

efforts in Africa. Last season it reported more than 100 players on active rosters who were either born in Africa or whose parents were born in Africa.

Okuayinonu also is quite undersized for an NFL defensive tackle at 6-1, 269, and based on his opportunities and play in camp he's an active roster long shot, a practice squad hopeful and a Tuesday cut candidate. Ask Okonkwo about Okuayinonu and he'll tell you he's "an inspiration to me" and someone who shouldn't be underestimated. He's certainly been through more than most, seeing things as a young child that no one should have to see.

Born in Monrovia, Liberia, to a Liberian mother and Nigerian father, Okuayinonu was raised there by his mother, Clara, and was attending her college graduation party as a 5-year-old in 2003 when gunfire turned the celebration into chaos. The Second Liberian Civil War, which had been raging since 1999, had reached the doorstep of Monrovia. He ended up separated from his mother, fleeing with his aunt and cousin.

"The gunfire was so heavy, we couldn't turn around," said Okuayinonu, who ended up south of a primary bridge near the city, hiding in an uncle's house, protected from becoming a child soldier but not from seeing dead bodies floating in the water or starving people resorting to cannibalism.

He found out his mother was still alive when her first shipment of food — delivered by clandestine kayak — arrived. They could not speak or communicate for months, until the August 2003 ceasefire resulted in the reopening of the bridge and thousands of people streaming across to find their loved ones. That's a memory seared into Okuayinonu's brain.

"An incredible moment, a blessing," he said. "My mom's my everything. I got to reunite with her, and a lot of kids didn't get that privilege."

They moved together a few years later to Lowell, Mass., where some of their family members had already relocated. That's where he fell in love with American football. That's how it usually goes for kids from other parts of the world with a sport that dominates American culture but does not have the global pull of sports such as soccer or basketball, and that's what the NFL wants to change. That's how it went for Chic Ejiasi, too.

Ejiasi was born in Houston to parents who had recently emigrated from Nigeria. The family moved a few years later to Iowa, where Ejiasi's parents worked as nurses and he became an Iowa Hawkeyes enthusiast. He eventually walked on to Kirk Ferentz's program, lettering all four seasons as a defensive back and contributing to Big Ten championship teams in 2002 and 2004. He graduated with a health and sports studies degree in 2005, tried coaching briefly but ultimately returned as the program's first director of player development helping players transition from high school to college, helping them excel in college, helping them find internships and employment.

The Titans hired him away from Iowa in 2016 to be their director of player engagement. He has been with the franchise since and he and his wife, Ellie, have a 2-year-old son named Obi — officially Miles Obioma, Obioma translating to "kind hearted." Ejiasi's job is much the same, helping Titans transition to this life. He loves serving and seeing young professionals benefit from and give to their community. He might be having as much fun during this preseason camp as he's had in this job.

"Taking over the league," Ejiasi said with a smile of the increase of African players in the league and with the Titans, which has meant in recent weeks a lot of sharing of stories, conversations about culture and even discovering others on the team with African heritage — such as receiver Nick Westbrook-Ikhine and safety Josh Kalu.

"It's like we kind of all have that understanding of how we grew up," Ejiasi said, and they all have strong feelings on how that culture led them here.

Ejiasi: "For me it was, we were very academically focused in our family. All about giving our best and trying and being the best we could be, especially academically."

Anenih: "I would say it's a pretty big difference from American culture. In terms of how to live, maturity. Like my parents, they've done a really good job of teaching me how to live and good habits to have. ... Respect. Respect for your elders, that's probably the biggest thing I would say."

Adeniyi: "We see our elderly, we respect them. We respect everybody we come around. Coaches, custodians, cafeteria ladies. That's what it is."

Okuayinonu: "To me it's like there's a little bit more pressure to go harder, knowing the sacrifices my mom made to make this possible for me."

Odukoya: "Obviously there's the genetic component of being big and strong, and I'm proud of that, but I also think Nigerians are known for their hard work and work ethic, which you need in the NFL. That shared culture, we definitely take pride in that."

Okonkwo: "Relentless hard work. That's the only way you're going to get anything in life."

Okonkwo also realized he had misperceptions of Nigeria until he visited for the first time. This was in 2017, three years after the tragic passing of his father, to visit extended family and celebrate the life of his father with them.

"People obviously have a negative perception of Africa. They think it's like dirt, everything is poor. That's not the case. It's literally like anywhere else," Okonkwo said. "If you see my uncles' houses over there, they're bigger than multimillion dollar houses here. That's a big thing I took away, the perception and reality. Everything isn't dirt and poverty."

Okonkwo would like to go back soon to get involved in outreach efforts, NFL-devised or otherwise. Adenivi is committed to doing so next offseason, as part of NFL Africa. Former Giants star defensive end Osi Umenyiora, who was born in London to Nigerian parents, idea brought the to NFL commissioner Roger Goodell years ago and led in June in Ghana an event called NFL Africa: The Touchdown.

combine-like included development camp, a flag football clinic and fan events. The idea is to find and develop talent but also to increase international exposure to the game. The Philadelphia Eagles, for example, are marketing in Ghana as part of an effort to create regional fandom for various teams in different parts of the continent. This had to make business sense for the league to happen. The NFL reports 85 foreign-born players took at least one snap in the 2021 season — compared with 62 in 2014 — and that Nigeria, Canada and Australia are driving the growth.

But for Umenyiora and others with African roots who took part and will continue to take part, it's personal and about providing opportunities. The NFL isn't the only pathway for football to change a life. College football can open many more doors for kids with ability. Foreign-born FBS players more than doubled from 2014 to 2020, from 162 to 325. Roman Oben, the NFL's vice president of football development and the first Cameroon-born player drafted into the NFL, said he got emotional on the trip to Ghana.

"The school kids, the genuine passion and excitement they had, the appreciation, it takes you back," said Oben, a 12-year offensive tackle who won a Super Bowl with the Bucs. "It makes you think about where you came from."

And sometimes that's best explained with a story. Second-grade Okonkwo was surprised that day he came home from school and his parents weren't mad about his entrepreneurial efforts. A couple years later, he came home proudly showing them a 93 he got on a math test.

"A 93?" Isioma Okonkwo said to her son. "Did somebody get 100? Why weren't you the one who got 100?"

CONNECTED BY THEIR
WEST AFRICAN LINEAGE,
TITANS TEAMMATES
CHIG OKONKWO AND
SAM OKUAYINONU
DISCUSS THEIR JOURNEY
TO THE NFL IN MUSIC
CITY FOOTBALL, TRACK
2

BY JIM WYATT TENNESSEETITANS.COM AUGUST 4, 2023

NASHVILLE – The second edition of Music City Football takes a look into the NFL journey for second-year Titans teammates Chig Okonkwo and Sam Okuayinonu, two players with African lineage.

The 11-minute feature, titled "Afrobeat", went live on Thursday night on Tennessee Titans YouTube channel.

WATCH IT: HERE.

There are more than 125 Africanborn or first-generation players in the NFL, including Okonkwo and Okuayinonu.

At the start of the episode, Okonkwo and Okuayinonu sit down with Director of Player Engagement Chic Ejiasi, whose parents are from Nigeria, for a dinner, and it spawns into a deeper dive into the personal lives of the two Titans.

Okonkwo, a tight end, discussed the impact his father's death had on him at a young age. Okonkwo was just 15 when his father died of a heart attack.

"In the Nigerian culture, I became the man of the house right then, at 15," Okonkwo said. "All I wanted to do was make sure my family was straight. ... When my dad died, it opened my eyes to, Man, the world is real."

Okuayinonu, a native of Liberia, lived in the country until he was 12 years old, when he escaped the country's civil war.

"Growing up in Liberia, it was great," Okuayinonu said. "My mom and my grandmom, my grandmom worked really hard to get us into a comfortable place in Liberia. (Then) in 2003, the civil work broke out in my country, and it was a really tough time. A lot of kids didn't get to see their parents again.

"Me and my mom ended up getting separated during the war, and that was a tough time for me, because my mom is my best friend. She's my everything."

Okuayononu and his mom reunited after the war. Okuayinonu returned to Liberia in 2021.

Music City Football, which will air exclusively on YouTube, will include roughly four to six stories that will air into the fall.

The premier episode, which debuted in May, featured new Titans General Manager Ran Carthon.

"We have incredible access, and we feel like with that access, there's another level to the layer we can tell," said Surf Melendez, Vice President and Executive Creative Director for the Titans. "We're trying to create a closer connection with our fans, with our team, so they see things they don't normally get to see. We want to be close with our fans."

Also in the works:

-A feature on new Titans linebacker Azeez Al-Shaair and his road to the NFL. A crew went to Tampa, Fla., to visit with Al-Shaair and his mother, showing his long journey, which included a time when he was homeless.

-A feature on Titans fan Colin Jones, a drummer in Circa Waves with a Middle Tennessee connection. Jones, who lives in London, is a big Titans fans who even named his son "Tennessee."

All the episodes will be roughly eight to 12 minutes.

"Every episode has its own story," said Michael Fertig, Producer, Video Content with the Titans. "We're trying to humanize our players, coaches, and members of the organization. We're trying to go beyond the podium, beyond what people see on a Sunday. We're trying to show these are real people with real lives, and they struggle with real things just like everybody else, but they're a part of this great organization."

Subscribe to the Tennessee Titans YouTube and never miss and episode of the Music City Football, presented by SeatGeek.

KYLE PEKO

TITANS DL KYLE PEKO DRAWS INSPIRATION FROM WIFE'S COURAGEOUS CANCER FIGHT

BY JIM WYATT TENNESSEETITANS.COM SEPTEMBER 28, 2023

NASHVILLE – Before the start of the 2019 season, the countdown was on for defensive lineman Kyle Peko.

Two big events were on the horizon:

-The start of Peko's fourth NFL season, and the birth of Peko's second child.

Then came some sobering news: Peko's wife, Giuliana, had been diagnosed with Hodgkin's Lymphoma.

The cancer diagnosis came not long after daughter Evangeline was born.

"It was a lot for our family," said Peko, who was with the Buffalo Bills at the time. "A lot was weighing on our hearts as far as me going back (to play football) or not."

Doctors discovered two lumps on Giuliana's neck, and she decided to get it checked out. Since her earlier cancer symptoms mirrored those of pregnancy, doctors said Giuliani had been dealing with the cancer in her body for a while without even knowing it. At her diagnosis, she had Stage 3 Hodgkin's Lymphoma, type of cancer that affects the lymphatic system.

The Bills gave Peko some time at the start of training camp to spend time with his wife as she began chemotherapy.

The plan was for 12 rounds of treatments in all.

While Peko questioned whether he should return to football, his wife gave him a pep talk he'll never forget.

"She basically told me: Go and make the team. Go kick ass in camp,

and I'll hold it down here and kick ass during treatments," Peko said with a smile. "And that's what she did."

This week, as players across the NFL pay tribute to those affected by cancer, Peko will have his wife on his mind, as always.

Entering its 15th season, the NFL's Crucial Catch initiative supports the American Cancer Society (ACS) and addresses early detection and risk reduction for multiple types of cancers.

After the 12 rounds of chemotherapy, Giuliana Peko said is wife is now four years cancer-free.

"God is good," he said. "Five years is the official remission time, so praying and hoping to get to that fifth year."

Now in his eighth NFL season, after spending time with the Broncos, Bills, Raiders and Titans, Kyle Peko is still representing his family on football fields. He's paid his dues and stuck with it, despite dealing with adversity along the way, bouncing on and off rosters, and practice squads.

Peko, promoted to the Titans' active roster earlier this month, has played in all three games for the team in 2023. Since initially entering the NFL as an undrafted free agent in 2016, Peko has been waived 15 times in his career.

It turns out perseverance runs in the family.

"People ask, Why do you play?," Peko said. "(My wife) is one of the main reasons, and obviously my kids.

"It's a special week for the league (with Crucial Catch). It is awesome the NFL highlights this weekend for those (who've battled cancer)."

3 THINGS TO KNOW ABOUT OHIO STATE OL NICHOLAS PETIT-FRERE, A TENNESSEE TITANS THIRD-ROUND PICK

BY MIKE ORGAN THE TENNESSEAN APRIL 29, 2022

Ohio State offensive tackle Nicholas Petit-Frere was taken by the Tennessee Titans in the third round with the No. 69 pick of the 2022 NFL Draft on Friday.

Petit-Frere comes from Titans coach Mike Vrabel's alma mater where he got a wealth of experience in his college career.

Here's what to know about Petit-Frere:

As versatile as he is large

Ohio State's Nicholas Petit-Frere addresses media before Maryland game

Petit-Frere is huge at 6-foot-5, 316 pounds and he's also flexible with the ability to play either tackle position on the offensive line.

His wide base gives allows him to cover a lot of space when he moves laterally.

Petit-Frere's footwork is exceptional for his size and the main reason he was used at right and left tackle. He is better at right tackle, which is where he is expected to begin his NFL career.

Lofty expectations

Petit-Frere grew up in grew up in Tampa, Florida, and played football and basketball at Berkeley Preparatory School.

He quickly became a better football player than basketball and developed into one of the nation's top offensive line prospects by the time he was a senior. He was a consensus five-star recruit who also received offers from Alabama, Florida and several other Power

Five programs before choosing Ohio State.

After redshirting his freshman year at Ohio State, Petit-Frere earned the starting right tackle position heading into the 2020 season. He played in 35 games between 2018-21 and started in 20.

Petit-Frere earned All-America first-team honors in 2021 by the Football Writers Association of America and CBS Sports. He was also on the 2021 Outland Trophy Watch List.

Improvement needed

Quarterback Ryan Tannehill was sacked 47 times last season so it's easy to see why the Titans went after an offensive lineman.

The problem, however, is that Petit-Frere was a better run blocker in college than pass protector.

He'll need to work on his pass blocking to become the valuable asset the Titans hope he will become.

KYLE PHILIPS

PHILIPS EAGER TO RETURN AFTER FRUSTRATING ROOKIE SEASON

BY TERRY MCCORMICK TITANINSIDER.COM JULY 29, 2023

Kyle Philips' rookie season was derailed by a shoulder injury. TERRY MCCORMICK

Kyle Philips' rookie season didn't go exactly as planned.

The slot receiver started out strong, catching six passes for 66 yards, including one that set up a last-second field goal (missed by Randy Bullock) in the season opener against the New York Giants.

He even added a 46-yard punt return in that game to provide plenty of excitement and hope for Titans fans for the fifth-round pick from UCLA.

From there, Philips' train derailed. He had just two more catches for 12 yards and even muffed a couple of punts before landing on injured reserve after week five with a AC joint problem in his shoulder.

"It was real frustrating. You want to be a part of the team and help the team out. It sucks," Philips said of missing three-fourths of the season." You see your guys going in every day and putting in a lot of work and not being able to do that with them. It kind of eats at you a little bit."

Like so many others on the 2022 Titans, his season was lost to rehab in the trainers room. Philips kept working each week to get back to finish his rookie year, but it didn't happen.

"I didn't really (know I couldn't get back) until the end of the season. Each week I was coming in, trying to get better, trying to get back and I really didn't know until the last game and season was over at that point," he said.. While Philips didn't actually play much as a rookie, it doesn't mean he still feelsl like one in this camp.

"I wasn't able to play, but I was still able to meet with the coaches, learn offenses, learn defenses, watch a lot of film and seeing how guys run certain routes, certain stems they make and all that stuff, I was able to learn a lot." he said.

Healthy again, and having added a few pounds, Philips is excited for what could be for him this season. He figures to be the team's slot receiver, serving as a chains mover and complment to DeAndre Hopkins and Treylon Burks..

"It feels night and day. Coming in as a rookie, you never know how things are going to go. Having that year under me, knowing what to expect, what these practices are going to be like, it gives me a lot of confidence going into it," Philips said.

He also figures to be a good fit for Tim Kelly's up-tempo offense that features a lot more shorter, quicker throws...

"I feel like Tim has done a great job implementing this offense, putting it in in very great details, so we know what to do and can go out there and play fast," he said.

Saturday's camp action

Quarterback Malik Willis continues to learn and Saturday was no exception. Willis had a pass picked off in team drills when outside linebacker Rashad Weaver dipped back into the passing lanes and corralled the ball well before it reached its intended target.

But Willis showed his growth on the next play. He dialed up a perfect strike about 50 yards downfield to Chris Moore for a touchdown.

"I think that's the life of any player. As an o-lineman, if you lose a rep to a great defensive lineman, you can't come back the next play and not play as hard as you can," Willis said of his redemption.

Willis later had an even better throw to Colton Dowell deep on the left sideline. The ball hit Dowell in the hands, but safety Mike Brown raked it out for an incompletion before he could put it away.

Play of the day

In one-on-ones, Kristian Fulton was draped all over Treylon Burks on a go route, but Ryan Tannehill put the ball in a perfect spot and Burks made a diving catch in the end zone. Also in contention, was Weaver's interception off Willis. Also, had Dowell been able to hold on to WIllis' sideline throw in the bucket, that might have been a winner.

Right tackle revolving door

Jamarco Jones and Chris Hubbard alternated reps at right tackle on Saturday, after Jones was out on Friday. Rookie Jaelyn Duncan, who got the first-team reps on Friday, worked with the second team on Saturday.

Inside linebacker battle

The Titans have a battle at inside linebacker to play opposite Azeez Al-Shaair between Monty Rice and Jack Gibbens. Rice got the first-team work on Wednesday and Saturday, while Gibbens worked with the first unit on Friday.

Out of practice

Tight end Josh Whyle has not done anything much beyond stretch the past two days. He was not on the field at all in Wednesday's work.

HOW TITANS ROOKIE WR EARNED THE NICKNAME 'THE PROFESSOR'

BY MICHAEL GALLAGHER THE NASHVILLE POST AUGUST 15, 2022

Thirteen practices into his rookie season, and Tennessee Titans receiver Kyle Philips has already earned a reputation for being deceptively difficult to cover.

But Philips' uncanny ability to seemingly always have the right answer during team meetings has also earned him a nickname from the Titans coaching staff.

"He's a bit of a know-it-all, but that's why I call him 'The Professor' because there's nothing he doesn't know," Titans wide receivers coach Rob Moore said on Monday. "His passion for the game shows up a lot. When you talk to him about it, he really does have a good mind for the game. You can make adjustments [for him] in a quick moment, and he can adjust to it."

Added Philips: "It definitely makes me feel good. But it also puts a little bit of a target on my back. He'll throw some trick questions out there to try and catch me. When he does, he doesn't let me live it down. So, it goes both ways."

From terminology to route running, Philips spends most of his free time breaking down film — of himself, of his teammates and of any receiver who happens to have a highlight reel on YouTube.

"I started [studying receivers] in middle school," Philips admitted, adding he will watch a video on YouTube and say to himself, "I want to try and add that to my game."

Although Tennessee's WR group is relatively young and inexperienced, Robert Woods notwithstanding, Philips disclosed there is plenty to learn from the group of fellow pass catchers.

The Titans have a solid mix of physical, speed and possession receivers. That eclectic mix of size, quickness, strength, route running and elusiveness is what Philips credits for helping him round out his skillset.

"I study every receiver I can," Philips said. "Just being out here, I'd say [I study] a lot of Robert Woods, Mason Kinsey and Nick Westbrook-Ikhine. I like to take an aspect of every little bit of their game — with Robert just how good he is with his hands, Nick his releases, and Mason just how explosive he is in and out of his cuts."

WHO IS DILLON RADUNZ AND WHY DID THE TITANS DRAFT HIM IN ROUND 2?

BY MICHAEL HOGAN SI.COM MAY 2, 2021

The right tackle competition for the Tennessee Titans got much more interesting on day two of the NFL Draft.

A few weeks ago, coach Mike Vrabel, when asked about the position, said there was no predetermined depth chart. Those with a chance to end up on top include free agent Kendall Lamm, the recently re-signed Ty Sambrailo and David Quessenberry.

Dillon Radunz, Tennessee's second-round pick, will add some youth to the battle. While the 6-foot-6, 298-pound North Dakota State product knows he will be the least experienced player compared to the three veterans, but he also has every intention of winning the job. Because that's just who he is.

"I'm always going to want to start. I'm not going to speak it into existence that I won't be (the starter), if that for some reason happens," Radunz said. "I'm always going to be competitive. I'm always going to want teams to win. I'm always going to want my team to win, so I'll push the guys in front of me and make sure they're on their P's and Q's about that. It's going to be a competitive atmosphere."

What to know about the newest candidate to be the Titans' right tackle:

He prides himself on versatility. A few days before the NFL Draft, ESPN's Jeremy Fowler reported that Radunz's stock was rising because some people around the league believed he could play all five offensive line spots.

Radunz said he focused on making himself versatile throughout the draft process. That will be important because he primarily played left tackle in college. He will be shuffling over to the other side in the NFL, at least early on, and may also be expected to play other positions.

"I've been working on it in the offseason, doing drills and stuff with the right tackle if that is the position they want me to be at," he said. "So, I've been working on both sides of the ball, switching up my stance like that, so that is probably the biggest challenge and then making sure everything you're dotting your I's and crossing your T's when you switch over."

He has plenty of experience with NFL players and coaches. Leading up to the NFL Draft, Radunz trained with one of the best offensive tackles in recent league history, Joe Staley, the former San Francisco 49er who made six Pro Bowl appearances and made the Pro Football Hall of Fame All-2010s team. He has also worked with former NFL offensive line coach Paul Alexander.

"I flew out to California immediately after that game, went to train with Joe Staley, ex-49er, future Hall of Famer, so he was super good in my development," Radunz said "He was a huge testament to that, so shout out to him. I did that a lot with previous NFL players. I worked out with Paul Alexander. He was a previous NFL coach."

And of course, he has played with some NFL players at NDSU, including the No. 3 overall pick in this year's draft, quarterback Trey Lance, and 2016 No. 1 overall pick, quarterback Carson Wentz.

He feels like his stock rose at Senior Bowl. Radunz played in just two games in the past several months due to COVID-19, and only one of those was for the NDSU Bison due to COVID-19. The other was at the Reese's Senior Bowl, where he was named player of the week after a strong showing throughout.

"You can always lift weights, stuff like that, but there's something different about hitting guys," he said. "So, being able to just hit pads, being able to train with other offensive linemen, they understand the physicality of the game, so having them hold pads for you and stuff. It's been difficult, but at the same time, I think I did a good job at it. Things showed at the Senior Bowl, and we'll continue to do that through OTAs and rookie minicamp."

Titans general manager Jon Robinson agreed.

"Their season was shortened obviously. That Senior Bowl exposure was really good for him to go against some of the best of the best in college football," Robinson said. "Got a chance to spend some time down there with him, get to know him. He's about what we're about, you know, football-wise and makeup and commitment to being a good football player."

He's durable. After redshirting as a freshman, he entered the 2017 season with a much large role. However, he tore his ACL after playing 15 snaps in NDSU's season-opener the following season and went on to miss the entire season.

After that, though, he went on to start 32 consecutive games for the Bison. He enters the NFL about as healthy as could be.

"My body is super fresh," he said. "I literally have no injuries at all, no nicks and bruises. I was able to gain a lot of strength too through that because I wasn't playing in the season, so my body's in tip-top shape. It's just a matter of getting back into or I should say coasting into that football shape that I was talking about since I haven't played football, but I'd say there's a lot of positives about only playing one game."

TITANS TE KEVIN RADER MANAGES DIABETES LIKE A PRO, AND HE HOPES TO INSPIRE OTHERS WHILE BRINGING ATTENTION TO JDRF AS PART OF 'MY CAUSE, MY CLEATS' CAMPAIGN

BY JIM WYATT TENNESSEETITANS.COM DECEMBER 01, 2022

NASHVILLE – Kevin Rader was a freshman in high school when he was first diagnosed with Type 1 diabetes.

It was a shock to the system, leaving him with many unknowns.

Reality hit when doctors checked his blood sugar, and it was 786.

"I lost 30 pounds in 3 or 4 days," said the Titans tight end. "No one in my family ever had diabetes, so no one knew what was wrong with me. It wasn't easy at first – it was definitely a learning curve for me. But you adjust. And now, I think I manage it great."

Rader, in his first season with the Titans after playing the previous two seasons with the Steelers, now wants to do his part to help bring awareness to the disease while encouraging others.

As part of the NFL's 'My Cause, My Cleats' campaign, Rader plans to wear cleats that bring attention to JDRF (Juvenile Diabetes Research Foundation). The words "Improving Lives Curing Type 1 Diabetes" also decorate the colorful shoes.

The annual 'My Cause, My Cleats' initiative empowers players to showcase their commitment to the causes they support through creative artwork and custom designs on their game cleats.

Rader is among a group of roughly 16-18 Titans who plan to take part in the initiative, starting on Sunday against the Eagles and then again next week against the Jaguars.

Rader said he plans to auction off the cleats at some point to raise money for JDRF.

"I want to bring awareness," said Rader, who has played in eight of the team's 11 games this season after being promoted from the practice squad in September. "The biggest thing (I tell young people) is: "Don't take no for an answer. Some people think when you get diabetes you can't do things, but it's like any other adversity, you can overcome it."

Type 1 diabetes is often diagnosed in children and young adults but can occur at any age. Since the immune system destroys the body's ability to produce insulin, those with the disease are required to take shots or use an insulin pump, in addition to regularly monitoring their blood sugar.

Rader, who is 27, regularly takes shots to keep his blood sugars in check.

Rader, who has worked at tight end, fullback and on special teams this season, said he takes six to eight injections of insulin a day, depending on his activity. He wears a FreeStyle Libre glucose monitoring system on his upper leg that lets him know his blood sugars, and it helps him deal with the highs and lows.

Rader said he also leans on Titans nutrition coordinator Lauren Silvio to help him with his blood sugars, and his diet is important, he said.

"In games (my blood sugar) goes high because the adrenalin spikes the sugars," Rader said. "(As for my diet), it was a learning curve at first, but once you understand carbs, and what foods make you spike quick vs. late, like pasta versus a normal chicken dish, things like that, it's pretty easy to manage."

Rader said teammates are sometimes curious when they see him checking his blood sugars or taking injections.

"Usually when someone finds out they are shocked I'm a diabetic," he said. "And then I tell them, and they're like, What? And they'll see the sensor on my leg and it will start a conversation."

Rader, a Pittsburgh native who played in college at Youngstown State and initially signed with the Packers as an undrafted free agent back in 2018, is happy to spread the word about how he deals with diabetes because it allows him to encourage others.

When Rader was with the Steelers, he talked with kids through JDRF about his personal experiences with diabetes

"I was a walk-on in college, and I had to overcome that," Rader said at the time. "Same thing, undrafted going into the NFL. Really diabetes, as long as you manage it, take ownership and make it part of your lifestyle, it won't hold you back at all."

TITANS DL JEFFERY SIMMONS NAMED WEEK 12 NFLPA COMMUNITY MVP

BY JIM WYATT TENNESSEETITANS.COM NOVEMBER 24, 2023

NASHVILLE – Titans defensive lineman Jeffery Simmons has been named the Week 12 NFLPA Community MVP after providing turkeys to more than 500 Nashville families for the Thanksgiving holiday.

"The Bible says in Luke 12:48 that 'To whom much is given, much will be required.' Growing up in Noxubee County, Mississippi, I watched my mother make countless sacrifices for me and my four siblings, especially during the holidays," Simmons said in a release provided by NFLPA. "Knowing that God has put me in a position to be a blessing to others means the world to me, and I realize there is still so much work for me to do in the community. I want to sincerely thank everyone for helping with the Give Em A Reason Foundation Turkey Distribution."

Coach Mike Vrabel gave Simmons permission to leave Tuesday's walkthrough early so he could attend an event for his Give Em A Reason Foundation, and cars lined up outside of Nissan Stadium for the drive-thru turkey delivery.

Simmons partnered with Kroger to help feed families for the holidays.

"Being able to give back to the community means so much to me," Simmons said earlier this week. "This is a time of giving, and being in the position I am today ... I always think about how I am thankful to play the game of football. I'm thankful to be able to give back to the community. I think, around this time, maybe someone didn't have the money, or whatever it might be, to buy a turkey? I think about those things."

Following the event, Second Harvest Food Bank of Middle Tennessee, FrankTown Open Hearts, and other local nonprofit organizations were able to use and distribute the remaining turkeys to additional recipients who were unable to attend.

"Just the excitement on their faces," Simmons said. "All the 'thank yous', the 'thank you for what you do for the community.' That's what it is all about. I don't look for the publicity on the outside, I do it because that is my heart. I do it for my community. ... It meant a lot to be out there."

In honor of Simmons being named this week's Community MVP, the NFLPA is making a \$10,000 contribution to his foundation or charity of choice. In turn, Simmons will take part in a virtual or inperson visit to a school or children's hospital. Along with the other 2023-24 Community MVPs, he will also become eligible for this year's Alan Page Community Award, which is the highest honor that the NFLPA can bestow upon a player.

Now in its 10th season, the Community MVP campaign is part of the NFLPA's continued efforts to support the year-round, civic outreach and engagement of its player members. Please visit the NFLPA Community MVP website to learn more about the program.

2023-24 NFLPA Community MVP winners:

Week 1: Alexander Mattison, Minnesota Vikings

Week 2: Bijan Robinson, Atlanta Falcons

Week 3: Justin Hardee, New York Jets

Week 4. Frank Ragnow, Detroit Lions

Week 5: Arik Armstead, San Francisco 49ers

Week 6: Emmanuel Ogbah, Miami Dolphins

Week 7: Calais Campbell, Atlanta Falcons

Week 8: Cam Heyward, Pittsburgh Steelers

Week 9: Kayvon Thibodeaux, New York Giants

Week 10: Saquon Barkley, New York Giants

Week 11: Jalen Pitre, Houston Texans

Week 12: Jeffery Simmons, Tennessee Titans

Coach Mike Vrabel gave Simmons permission to leave Tuesday's walkthrough early so he could attend an event for his Give Em A Reason Foundation.

Cars lined up outside of Nissan Stadium for the drive-thru event.

Simmons partnered with Kroger to help feed families for the holidays.

"Being able to give back to the community means so much to me," Simmons said earlier this week. "This is a time of giving, and being in the position I am today ... I always think about how I am thankful to play the game of football. I'm thankful to be able to give back to the community. I think, around this time, maybe someone didn't have the money, or whatever it might be, to buy a turkey? I think about those things."

Following the event, Second Harvest Food Bank of Middle Tennessee, FrankTown Open Hearts, and other local nonprofit organizations were able to use and distribute the remaining turkeys to additional recipients who were unable to attend.

"Just the excitement on their faces," Simmons said. "All the 'thank yous', the 'thank you for what you do for the community.' That's what it is all about. I don't look for the publicity on the outside, I do it because that is my heart. I do it for my community. ... It meant a lot to be out there."

In honor of Simmons being named this week's Community MVP, the NFLPA is making a \$10,000 contribution to his foundation or charity of choice. In turn, Simmons will take part in a virtual or inperson visit to a school or children's hospital. Along with the other 2023-24 Community MVPs, he will also become eligible for this year's Alan Page Community Award, which is the highest honor that the NFLPA can bestow upon a player.

Now in its 10th season, the Community MVP campaign is part of the NFLPA's continued efforts to support the year-round, civic outreach and engagement of its player members. Please visit the NFLPA Community MVP website to learn more about the program.

2023-24 NFLPA Community MVP winners:

Week 1: Alexander Mattison, Minnesota Vikings

Week 2: Bijan Robinson, Atlanta Falcons

Week 3: Justin Hardee, New York Jets

Week 4. Frank Ragnow, Detroit Lions

Week 5: Arik Armstead, San Francisco 49ers

Week 6: Emmanuel Ogbah, Miami Dolphins

Week 7: Calais Campbell, Atlanta Falcons

Week 8: Cam Heyward, Pittsburgh Steelers

Week 9: Kayvon Thibodeaux, New York Giants

Week 10: Saquon Barkley, New York Giants

Week 11: Jalen Pitre, Houston Texans

Week 12: Jeffery Simmons, Tennessee Titans

HOW TITANS' SIMMONS SAW FOOTBALL AS LIFE-CHANGING OPPORTUNITY

BY TURRON DAVENPORT ESPN.COM OCTOBER 18, 2023

NASHVILLE, Tenn. -- The bye week couldn't have come at a better time for the Tennessee Titans.

A frustrating 24-16 loss to the Baltimore Ravens pushed the Titans (2-4) to the bottom of the division, causing team captain Jeffery Simmons to suggest his teammates do some soul-searching.

"We need to figure out the guys that want to be out there," the defensive tackle said. "We need to reevaluate our team and figure out who wants to play football for the Titans."

The pain shows on Simmons' face after every loss.

It's from the competitive spirit he developed from going against his older brother, Dylan Bradley, whose NFL aspirations were cut short due to injuries. They competed in everything from tackling drills to video games and more.

"He used to be so competitive," Simmons said. "I used to be mad at him. We used to fight each other every time he beat me."

During position meetings, Titans defensive line coach Terrell Williams pulls up clips of Simmons hustling to the football even when the play isn't near him as an example of how he wants the other players to compete.

"There's nothing better than showing guys that are at [Simmons'] status and still play hard," Williams said. "Not every Pro Bowler is running to the ball the way he is. If Jeff Simmons can run to the ball, the rest of the guys better get going, too."

Simmons and Bradley are only two years apart, so Simmons had to wait

his turn to start playing when he was watching his big brother play at 5. The two used to practice tackling by putting their pads on so they could hit each other and by hitting a tree in their backyard.

"Tough" is how Simmons described it.

Bradley said he knew his little brother was built different when he had tightrope ankle surgery during his senior year in high school. The procedure normally has a four-tosix-week recovery time, but Simmons came back to play two weeks later.

As the oldest of five siblings (three sisters and Simmons), Bradley had to be "the man of the house." He quickly saw football as a way that he could make things better.

"Football gave me the opportunity to change my life and my family's life," Bradley said. "So, I had to put all my energy into football."

Simmons took on the same belief from a young age. Growing up they always talked about being able to make things better for the family.

That's why Simmons was emotional during his press conference after he signed a four-year, \$94 million contract extension, making Simmons the second-highest paid defensive tackle in the NFL --behind only the Los Angeles Rams' Aaron Donald. Simmons came a long way from when he had to share the bed with his brother.

"Every day I wake up and think about those hard times and how my mother didn't feel like it," Simmons said as he fought through tears. "Sometimes, I'll be like 'I'm hurt' and think about my mom. My family, that's my motivation."

Tennessee Titans defensive tackle Jeffery Simmons is hoping for a reset after the team's bye in Week 7. Peter van den Berg/USA TODAY Sports

Their uncle, Jason Hatcher, played defensive line for the Dallas

Cowboys. Having played the same position, Simmons and Bradley wanted to follow in their uncle's footsteps.

Simmons remembers going to his uncle's house in Dallas and seeing the things that football provided.

"It was like me being around that made me love the game more because I know my uncle also came from a small town [in Louisiana]," Simmons said. "That motivated me, just knowing that I could do the same thing."

Meeting his uncle's teammate, Hall of Famer Demarcus Ware, was a huge moment for Bradley to push for the NFL.

Simmons was a freshman on the football team at Noxubee County High School in Mississippi when Bradley was starring on the team as a senior.

Ole Miss and Mississippi State recruited Bradley in high school, but he chose to play at Southern Miss from 2013 to 2016.

Bradley signed with the Minnesota Vikings as an undrafted free agent in 2017, but he was waived during the final roster cuts and re-signed to the practice squad. He had a good chance to make the roster in 2018, but an ankle and knee injury ended his dreams.

As for Simmons, he would also become a standout for Noxubee County before suiting up for Mississippi State, where he'd go on to be an All-American from 2016 to 2018.

Although it wasn't career-ending, Simmons had a devastating injury in February 2019 before the scouting combine. He thought he just hyperextended his knee, but Hatcher, who served as a pre-draft mentor, had to break the news he got from Simmons' trainer, Tony Villani of XPE Sports, that the injury was actually a torn ACL, according to Simmons.

Simmons told ESPN he called Bradley in tears and told him he considered going back to Mississippi State. Before the injury, Simmons was projected to be a top-10 pick.

But Bradley promised things would work out.

"You're the best defensive tackle in the draft," Bradley said. "You'll get picked in the first round."

The injury gave the brothers the opportunity to lean on one another as the draft approached and spend some time together.

Simmons almost joined the Vikings like his brother, as Minnesota considered taking him at No. 18. but they took center Garrett Bradbury instead.

The Titans gave Simmons the call of his life when they were on the clock at No. 19. The two brothers, who were wearing matching outfits, embraced as soon as Simmons got off the phone. They were on their way to Nashville.

Bradley worked for a framing company when he first got to the city. He got into training when the COVID-19 pandemic hit in 2020, first by helping his sister lose a significant amount of weight through workouts they did in Simmons' garage.

Bradley got the certification to be a trainer soon after that, which led to an offer to work at a sports training facility called D1 that opened in Spring Hill, Tennessee -- where he is now the head strength and conditioning coach.

Simmons approached Bradley last winter about being his trainer after he decided to stay in Nashville to train during the offseason. Bradley was honored to train his younger brother along with former Titans' and current Buffalo Bills defensive lineman DaQuan Jones.

"I could tell training is his passion," Simmons said. "This past offseason, I'm like, 'I'm going to give you a chance.' He did a hell of a job with that, helped me get stronger as well."

He was coming off a season where he had to push through an ankle injury for most of it. Simmons told ESPN he had to get shots in the ankle over the last eight weeks just to be able to play.

The emotions came spilling out after a loss to the Jacksonville Jaguars in Week 18, which made the Titans miss the playoffs, when Simmons was asked about playing through his injuries.

That loss also marked the first time that Simmons would miss the playoffs.

"As his older brother, I was like, 'Don't let them see you cry,'" Bradley said. "But that's him allowing himself to be vulnerable and showing his passion. If everyone on a given team had that much passion about football that team wouldn't lose."

With Simmons' passion comes belief. In himself and his team, and though the Titans haven't gotten off to the start they would have wanted, Simmons believes things can turn around.

"We have a long season ahead," Simmons said. "We have a bye week, and hopefully guys get healthy, hit that reset button and come back ready to roll."

Their next shot to start to turn the season around comes Week 8 when they host the Atlanta Falcons on Oct. 29 (1 p.m. ET, CBS).

KEY TO CITY PRESENTED JEFFERY SIMMONS DURING FUN DAY

BY GRANT MCLAUGHLIN DISPATCH JULY 5, 2023

Key to city presented Jeffery Simmons during 'fun day'

Mayor of Macon Buz McGuire hands Tennessee Titans and former Noxubee County High school football player Jeffery Simmons the key to the city Saturday at the Jeffery Simmons Fun Day celebration at the Noxubee County Sportsplex. Since joining the Titans in 2019, Simmons has donated free meals to electrical workers after a severe storm in 2021 and donated \$50,000 to renovate athletic facilities at NCHS in 2022. Simmons said he put on the event to continue giving back to his hometown. (Grant McLaughlin/Dispatch Staff)

MACON – When Macon resident William Mitchell was looking for something to do with his daughter, Rachel, this weekend, he wasn't sure what would shake out.

After hearing that Tennessee Titan Defensive End and former Noxubee County High School football player Jeffery Simmons was hosting a community fun day, he knew just what to do.

"I watched (Simmons) play all four years of high school football," Mitchell said. "We were just at home and I really wanted to bring her out to this, and because she loves water games."

William and Rachel Mitchell, 6, eat snow cones Saturday at the Jeffery Simmons Fun Day celebration at the Noxubee County Sportsplex. Mitchell was one of about 3,000 to attend the Tennessee Titan's holiday celebration, featuring local food vendors, music and games for kids. At the event, Macon Mayor Buz McGuire presented Simmons with a key to the city to thank him for his philanthropic efforts in the

area since joining the NFL in 2019. (Grant McLaughlin/Dispatch Staff)

Mitchell was one of around 3,000 people who signed up to attend the Jeffery Simmons Fun Day event at the Noxubee County Sportsplex, featuring local food vendors, music and games for children, as well as a firework show that evening, Simmons said.

Simmons told The Dispatch he wanted to come home and host an event to pay homage to his hometown of Macon and bring people out for the Fourth of July holiday.

"(Events like this) motivate me," Simmons said. "This is where I started from. I am going to help people from all over, but right here in Noxubee County is what made me. I wanted to bring something back to where I came from."

Mayor of Macon, Buz McGuire, said the city provided fireworks for the event, and also presented Simmons a key to the city for his philanthropic efforts in Noxubee County.

"For me, the most important thing is he's willing to give back to his community," McGuire said. "I know he's done some work at (Noxubee County High School), and now he's putting on this day. I'm sure there'll be other things in the future too."

In 2021, Simmons provided free meals to Macon Electric workers and 4-County Electric Power Association linemen for their work following a severe winter storm, and funded a \$50,000 renovation project for NCHS to revitalize its field house and weight room in 2022.

Simmons also donated \$75,000 to the Starkville Parks and Recreation Department that same year to build a turf field at the Starkville Sportsplex.

Simmons said he plans to continue making trips back home to work with local high school students and put on more events, but could not comment on the nature of those future endeavors.

"Everything is not set in stone," he said. "I don't want to speak on anything just yet right now. But we want to grow this city. We don't have a lot here. So, I think that's where it starts."

Another attendee, Johnathan Morris, said he brought his whole family out to the event to support Simmons, but also to see the firework show and enjoy the holiday as a family.

"I'm a big fan of Tennessee Titan Jeffery Simmons, and we came out to support (him)," Morris said. "But it's also pretty nice because it has a lot of stuff for the kids."

FOUR YEARS LATER, TITANS DT JEFFERY SIMMONS STILL BUOYED BY CONTROLLING OWNER AMY ADAMS STRUNK'S TRUST IN HIM

BY JIM WYATT TITANS ONLINE APRIL 14, 2023

NASHVILLE – Four years ago, after being selected by the Titans in the first round of the 2019 NFL Draft, an emotional Jeffery Simmons vowed to reward controlling owner Amy Adams Strunk for having faith in him.

Simmons, sitting two seats down from Strunk at his introductory press conference, tucked his head and shed tears when Strunk spoke about her trust in him while welcoming him into the organization.

Simmons, who was recovering from an ACL injury at the time, had faced questions following an off-field incident he was involved in back in high school. The well-publicized incident resulted in heavy scrutiny over the pick, but Strunk spoke about second chances, and her faith in Simmons.

"Coming from a woman," Simmons, fighting back tears, said of Strunk at the time. "I'll tell her in front of you guys that she can trust me. I won't let her down."

Strunk was involved in the process that led to the Titans selecting Simmons.

"We are getting a great football player, that goes without saying, but we are getting a great man," Strunk said in April of 2019. "We are a nation that gives second chances, and this young man, Jeffery Simmons, he deserved that second chance."

On Wednesday, the Titans officially awarded Simmons with a second contract.

The big defensive lineman signed his long-term contract extension before another emotional press conference when he once again thanked Strunk for believing in him.

Simmons said he exchanged texts with Strunk after the two sides agreed to terms.

"From day one I told Miss Amy that I would never let her down," Simmons said. "I texted Miss Amy after we came to an agreement, and I told her how much I appreciated her trusting in me from day one. What she sent back to me, she told me: 'You promised me that you would never let me down and you haven't.' And that right there, it hit something inside.

"To have a female owner, a lady owner, in the NFL to trust in you so much, from the adversity I went through on my journey to get here, it means so much to me. Miss Amy, I appreciate you so much."

Simmons has held up his end of the bargain since the Titans selected him with the 19th overall pick on the 2019 NFL Draft out of Mississippi State.

Simmons has been named to two Pro Bowls in four years, and since joining the Titans he ranks second on the team with 21 sacks, trailing only outside linebacker Harold Landry III (26.5). His career totals also include 196 tackles, 19 passes defensed, two forced fumbles and three fumble recoveries.

After missing the first six games of his rookie season due to a pre-draft injury, Simmons played in 56 of the team's last 60 games (54 starts). He was a team captain in each of the last two campaigns.

Simmons said he's grown on and off the field over the past four years.

"I know for a fact I have grown," Simmons said. "If you don't grow, especially as a player in this league. From year one, I am going into year five now, I don't think I'd be standing at this podium right now.

"As a man, I try to be better than I was. That's been my motto forever: Be better than I was yesterday, on the field and off the field. Of course, I feel like I have grown as a man, and as a player."

ON HIS BIG DAY, TITANS DT JEFFERY SIMMONS IS SMILING THROUGH THE TEARS

BY JIM WYATT TITANS ONLINE APRIL 13, 2023

NASHVILLE – Jeffery Simmons had a lot of things on his mind when he stepped up to the podium on Wednesday.

Among his thoughts: "I'm going to try not to cry today."

Then the big defensive lineman looked at his mother, and the tears started streaming down his cheeks. At one point he paused for 12 seconds before gathering himself.

"My mom, single parent," Simmons said. "Just to see the journey we have been on as a family. It's crazy," Simmons said. "I think, man, from house to house, apartment to apartment. Sharing a bed with my brother. Now, we're good. ... It's generational wealth, as we call it. It's who I do it for. Every day I wake up, I think about those hard times where I know my mom didn't feel like it. Sometimes I am hurting, but I think about my mom, having raised five kids on her own. For me to say, I don't want to do this. That's my motivation, my family."

Titans General Manager Ran Carthon, Coach Mike Vrabel and a big group of family members were on hand at Ascension Saint Thomas Sports Park on Wednesday for a press conference celebrating the long-term contract extension Simmons signed earlier in the day.

At the conclusion of the press conference, Simmons talked more about his mother, Brenda Bradley, and his upbringing.

Simmons said his mission since first stepping on the football field as a five-year-old – when he used to put on his shoulder pads and hit a big pear tree in the backyard – has always been to make his family proud.

And give them a better life.

"I didn't want to make too much eye contact with my mom today because I knew she'd be there crying, and then I'd cry, too," Simmons said with a smile. "But to think about that upbringing, and all the adversity we've been through. ... I know she is proud of me."

Simmons said the family moved six or seven times when he was younger, including a move from Louisiana to Mississippi.

At most places, Simmons shared room with brother, and his two sisters also shared room. Simmons said his mom adopted his uncle's daughter, a cousin, who he also calls a sister.

With a household of five kids, Brenda Bradley had to work all kinds of jobs, from working at a convenience store to working at a prison. She did everything she could to make ends meet, Simmons said.

"But she never missed a birthday," Simmons said.

Simmons said he pulled weeds as a kid to make extra money, to keep her from having to pay for his football uniforms.

Not too long after signing his first NFL contract with the Titans in 2019, Simmons bought his mom a house in Spring Hill, Tennessee, so she could be close.

Now, after signing a mammoth deal with the Titans, the two-time Pro Bowler knows his family will be taken care of for years and years and years to come.

He's also now finally ready to reward himself – he plans to buy a new home, perhaps with a pool.

"I never picture myself wearing another color than two-tone blue, other than a gold jacket," Simmons said. "This is a great day. I hope I retire here, and I hope I can make this franchise happy."

IT'S BIGGER THAN FOOTBALL': TITANS' JEFFERY SIMMONS SPENDS WEEK GIVING BACK IN MISSISSIPPI

BY STEFAN KRAJISNIK THE TENNESSEEAN -MISSISSIPPI CLARION LEDGER JULY 9, 2022

STARKVILLE – Before he was an All-Pro and All-SEC defensive tackle, Tennessee Titans star Jeffery Simmons was a manager for his high school football team.

Simmons was in middle school but served as a varsity football manager when he walked through the weight room at Noxubee County High School and saw the rusty weights and bent bars.

It's a sight that stuck with him, particularly as he saw opponents such as West Point with better equipment to help build a "winning culture."

So Simmons made a promise. He wasn't a 6-foot-4, 300-pound menace yet, but his potential had always been apparent as a five-star prospect. Once he made it to the NFL, Simmons said, he'd ensure future Noxubee County athletes had access to better equipment.

The former Mississippi State standout fulfilled the promise Thursday as he stood outside newly named and renovated Jeffery B. Simmons Field House. The only thing more eye-popping than the shiny oversized scissors used in the ribbon cutting was his neon yellow shorts suit.

"I cannot really show my appreciation for Noxubee County enough," Simmons said.

Simmons' time in high school wasn't always as successful as his football career. As a senior in 2016, he was found guilty of malicious mischief and pleaded no contest to a simple assault charge. It came after he was helping break up a fight

between his sister and another woman. Simmons was shown on video striking the woman before walking away.

Simmons said the donations and work he does for his high school are not an attempt to cover up for what happened.

"I moved on from all that," Simmons said. "I don't even talk about it anymore. I don't live in the past. My thing is, what I'm doing now is to make sure my name, my brand — the Jeffery Simmons brand — will leave a legacy not just for me but for my kids and their future.

"That's my biggest thing. I have nephews, nieces. What can I do to make sure they're good in their future and make sure they don't have to live off that – live off something that happened 20 years ago, 30 years ago."

NCHS athletics director Karen Dixon — who has known Simmons since he was in her fourth-grade class — says once the school was informed of Simmons' plan with the weight room, it was their idea to name the field house after him.

The unveiling in Macon, Mississippi, was only the start of an eventful week back home for Simmons. He made the short trek Friday to Starkville, where he signed a \$75,000 check for Starkville Parks and Recreation toward a new turf field at the Starkville Sportsplex.

The field was also named in his honor and was used through the weekend for his third annual youth camp.

"It's bigger than football," Simmons said Saturday. "It's not all about just these young kids seeing us play on Thursdays, Monday nights and Sundays. These kids matter. The town of Starkville matters."

Tennessee Titans defensive lineman Jeffery Simmons reacts after a play in the first half against the Cincinnati Bengals at Nissan Stadium.

Simmons was joined at his camp by NFL players Elgton Jenkins, Tyre Phillips, J.T. Gray and Gerri Green, among others. The group remains tight-knit as their careers have shifted away from Mississippi, and Simmons says there is never hesitation when they ask each other to help with events such as youth camps.

Mississippi State quarterback Will Rogers also received an invitation from Simmons. He remembers the angst of being a kid at a youth camp with successful football players around. Now he notes the commitment that comes with being on the adult side.

"They're pros, for sure," Rogers said. "The way they conduct themselves — not only on the field but also coming back and doing things like this for the community. Helping people that don't have as much ... It's humbling to see and definitely something I'm going to learn from."

PETER SKORONSKI

TENNESSEE TITANS
DRAFT PICK PETER
SKORONSKI'S
GRANDFATHER PLAYED
FOR VINCE LOMBARDI:
WHAT ELSE TO KNOW

BY MIKE ORGAN THE TENNESSEAN APRIL 28, 2023

The Tennessee Titans selected former Northwestern offensive tackle Peter Skoronski with the 11th pick in the first round of the 2023 NFL Draft Thursday.

Skronski was the third offensive lineman taken in the draft behind Ohio State's Paris Johnson Jr. to Arizona and Tennessee's Darnell Wright to Chicago.

Here are three things to know about Skoronski:

Grandfather played for Vince Lombardi

Skoronski's grandfather Bob Skoronski was an offensive tackle for the Green Bay Packers when Vince Lombardi was building a dynasty. He spent nine seasons with the franchise.

He was a rookie in 1956, spent two years in the U.S. Air Force, and returned to Green Bay from 1959-68

Bob Skoronski, 84, played in two Super Bowls, was an All-Pro in 1966 and is in the Green Bay Packers Hall of Fame.

Peter Skoronski tweeted earlier Thursday that his grandfather served as his inspiration to make it to the NFL.

Nation's best pass blocker

Skoronski finished the 2022 season with Pro Football Focus' highest pass-blocking grade in the country at 93.0. That also is one of the highest ratings of all time.

The 6-foot-4, 315 pounder allowed only six pressures on 480 pass-blocking snaps.

Skoronski posted a 79.1 runblocking grade, which was fifth among Power 5 offensive tackles.

Skoronski was Northwestern's first offensive lineman to earn the Rimington-Pace Big Ten Offensive Lineman of the Year. He also became only the third Wildcat offensive lineman to earn two All-Big Ten first team awards under Pat Fitzgerald.

He was a finalist for the 2022 Outland Trophy.

Didn't translate

Even with Skoronski anchoring the line, Northwestern was not among the top offensive teams in the Big

The Wildcats finished 10th in the Big Ten and 94th nationally in passing (210.3 yards) and ninth in the Big Ten and 98th nationally in rushing (125.1 yards).

Northwestern scored only 10 passing touchdowns and 11 rushing.

FOR TENNESSEE TITANS 1ST-ROUNDER PETER SKORONSKI, CHICAGO HOMECOMING COMES WITH BIG CHANGE

BY NICK SUSS NASHVILLE TENNESSEAN AUGUST 11, 2023

Peter Skoronski isn't at the position he's used to, and isn't in the position to complain about it.

Skoronski's been starting at left guard for the Tennessee Titans since the day he arrived in Nashville after the Titans made him the No. 11 pick in the 2023 NFL Draft. The only problem? Skoronski isn't a guard. Never has been. He was an All-America left tackle at Northwestern and a five-star recruit as a left tackle before that.

He's always played the most premium position on the offensive line and he's always done it well. But now, in the days before his preseason debut as an NFL guard, Skoronski isn't caught up in where he's playing so long as he is, in fact, playing.

"My real goal is just to be a great NFL player," Skoronski said. "I'd love to just be on the field if at all. Beggars can't be choosers I guess in that sense."

The Titans' preseason opener against the Chicago Bears on Saturday (noon, News Channel 2) represents a big moment for Skoronski for a few reasons. One, it's his first opportunity to play in the NFL. Two, it's his first opportunity to play guard in the NFL. And three, he's playing in friendly confines. Skoronski grew up and played high school and college football in the Chicago area and says he's been coordinating ticket requests with friends and family for months.

It's hard to call this a grand homecoming for Skoronski. He hasn't been in Nashville long enough to miss a Windy City winter. He's only been with the Titans for about as long as a college freshman would spend in the dorms before packing a few loads of laundry in the car and heading home for Thanksgiving dinner.

Instead of laundry, Skoronski's bringing a bus-load of offensive linemen home with him. Skoronski says he's in charge of sating their Thanksgiving-sized appetites by picking the restaurant for the linemen dinner Friday night.

Whether it's picking the perfect eatery or sliding inside to guard for the first time in his life, Skoronski has the same mission.

"I'm trying to be a great teammate," Skoronski said.

Why guard matters

Titans offensive line coach Jason Houghtaling says it wasn't hard to project Skoronski's skills at guard.

"You watch that tape from his college days at Northwestern," Houghtaling said. "When he gets his hands on people he can control them. That's the name of the game there. Just his physicality. Any of their in-the-box runs, he looked really comfortable climbing to second-level defenders, redirecting and all those things."

There's a stigma in football circles that guards are less important than tackles. And it's not hard to see why. Defensive ends and outside linebackers have always been the biggest threats to quarterbacks. So tackles, naturally, are most important for protecting passers. This is especially true of left tackles, since most quarterbacks are right handed and left tackles are tasked with preventing rushers from sneaking up on quarterbacks from behind.

From 2000-20, there were 76 tackles picked in the first round versus 35 guards and centers combined. Six guards and centers make at least \$15 million per year compared to 22 tackles. If an offensive lineman wants to be picked higher or paid more, he's better off on the outside.

But times are changing. For nearly a decade, the league's most fearsome pass rusher has been Aaron Donald, a defensive tackle. And as a new generation of interior pass rushers like the Titans' Jeffery Simmons, the New York Jets' Quinnen Williams, the Washington Commanders' Daron Payne and the New York Giants' Dexter Lawrence are approaching their prime and earning big pay days, guards are only going to become more vital.

"Guys like Jeff are some of the best in the league at getting to the quarterback and stopping the pass game," Skoronski said. "That makes your job important. If they're paying the guy across from you, you better be good at it too."

Making the most of the preseason

The Titans' other guard, Daniel Brunskill, knows a thing or two about changing positions. He was a tight end until his senior year of college when he moved to tackle, and he's played center, guard and tackle as a pro. Unlike Skoronski, Brunskill was undrafted. He made his pro debut as an Atlanta Falcon in a preseason game against the Miami Dolphins in 2017, mostly playing as a reserve tackle.

To Brunskill, the challenge of playing your first preseason game is the immediacy of it all.

"They had told us the ones were going to go a certain amount and then all of the sudden the ones went like one drive and it was like 'Hey, go!'" Brunskill remembers. "You've got to go from zero to 100 right now and just kind of go out there and perform."

That type of urgency is what Brunskill is telling Skoronski and the other rookies to be prepared for. Football moves fast. One second you're on the bench. Another there's been a turnover so you're scrambling to find your mouthpiece before running out onto the field. Preseason simulates that at warp speed, with units cycling through

and players trying new positions on nearly every drive.

Not that Skoronski's teammates are concerned about the first-rounder acclimating. Titans tackle Nicholas Petit-Frere, who is suspended the first six games of 2023 for violating the NFL's gambling policy, was in Skoronski's position last year: a former five-star recruit from the Big Ten thrust into starting as a rookie Day 1.

But Petit-Frere doesn't consider his situation and Skoronski's equal.

"Peter's in an even better position than me," Petit-Frere said. "He's coming in and he's really come out running."

HOW TYJAE SPEARS, REPAIRED KNEE AND ALL, IS SPRINTING TO STARDOM WITH TENNESSEE TITANS | ESTES

BY GENTRY ESTES NASHVILLE TENNESSEAN SEPTEMBER 7, 2023

When the topic comes up, rookie running back Tyjae Spears extends his right leg instinctively, stretching out across the steps on which he's seated. As he does, a large scar becomes visible.

"Some dark times," he says, thinking back. "... I've been through a lot."

That scar says more than Spears will — or needs to — about his knee.

It's a part of his story that's already well-known. It's why some NFL teams reportedly removed him from their draft boards. It's why Spears felt the need to warn attendees at his event on Day 2 of the draft: "Pump the brakes. I don't want to see long faces at the end of the night if I don't get picked."

The knee is also why Spears once considered giving up football, the sport in which he's so immensely gifted that the Tennessee Titans took him in the third round anyway, turning Spears' draft gathering into a party that the bayou town of Ponchatoula, Louisiana (population just shy of 8,000) won't soon forget.

Now that Spears has made it out, he doesn't plan on going back.

"I guess what people consider their chip (on their shoulder), my chip is where I come from," Spears says. "I just can't go back to it."

He doesn't mean that as a slight on his upbringing or where he's from. He speaks with pride about his family, his eight siblings — five brothers, three sisters — and his parents who worked hard to make ends meet. And also about his hometown. Did you know, for instance, that Ponchatoula is the Strawberry Capital of the World? "We got the best strawberries in the world, man," Spears says.

It's not just the small town or "humble" beginnings (an adjective that can be a cliché, though Spears agrees with it). His ambition runs a lot deeper than that. Through the parts of his story that aren't as well-known, ones that collectively molded him into someone who understands how special the opportunity he has.

But, yeah, it's the knee, too.

"I didn't come from the worst place," Spears says, "but I didn't come from the best place. There's a lot of things that I went without. I just don't want to have those same feelings recycled again. As I get older in my life, I just don't want to go without anymore, and I don't want my kids to go without. ... I'm depending on myself, and I've got a dad and a mom depending on me, too. Also nephews and little cousins and nieces and all looking up to me.

"So if I stop now, if I quit now, I'm quitting not just on myself. I'm quitting on all of them."

Early steps with Tennessee Titans, Derrick Henry

Two ACL surgeries. Arthritis. After the Titans took Spears, NFL Network's Ian Rapoport told viewers that Spears lacked an ACL, leaving questions about whether he'd last past his first NFL contract. Colleague Daniel Jeremiah echoed, "He was not on every draft board, but nobody disputes how talented he is."

You can imagine, of course, how this struck Titans fans. A running back with a bum knee? In the third round? For the Titans? Who already had Derrick Henry? Who badly needed a wide receiver or tight end? And who, above all, had their roster obliterated by injuries for two seasons in a row?

The Titans did draft Spears out of Tulane as a complement to Henry –

for now. Long-term, it's not reaching to believe that Spears is earmarked as Henry's replacement.

"Oh, he's a three-down runner," Titans general manager Ran Carthon assured during the draft. "He can run between the tackles. He's elusive. He can make guys miss as well as contribute in the passing game."

It's not unprecedented for a running back to excel with knee trouble. In 1991, the great Peter King documented for Sports Illustrated how most teams were scared of drafting Thurman Thomas before the Buffalo Bills took the risk in the second round, their owner Ralph Wilson telling GM Bill Polian, "Life's a gamble. Go ahead."

Thomas ran for 12,074 yards, caught 472 passes and totaled 88 touchdowns in 13 NFL regular seasons, and he did it – he said years later – with a torn ACL, according to NewYorkUpstate.com.

Obviously, it's way too early to compare Spears with a legend like Thomas. But this preseason showed Carthon's initial assessment to be correct, just as it has replaced concern about Spears' knee with anticipation for the explosiveness he'll add to the Titans' offense.

Spears ran for 117 yards on 22 carries (5.32 average) in three preseason games. That included an impressive 33-yard touchdown against the Vikings in which he leaped over a defender near the line of scrimmage and somehow never broke stride, sprinting untouched into the end zone.

"I know I can't do nothing like that," Henry said. "It's great to have a change-up and have a back that can be explosive. I know when he hit the ground, he took off."

After offseason practices this summer, Spears could often be seen catching passes from a machine.

He proved his toughness, too, with his willingness to pick up blocks in pass protection. "A lot of times these fast, speed backs don't want to really stick their face up in there on pass protection," Titans quarterback Ryan Tannehill said, "and he's proven on multiple occasions that he's willing and able to step up in there against a linebacker. ... I love Tyjae, man. I'm excited to have him on our team."

That job at Wal-Mart

Tennessee Titans running back Tyjae Spears (32) chat with teammates during a joint practice with the Minnesota Vikings in Eagan, Minn., Thursday, Aug. 17, 2023.

The first time Spears hurt his knee was in high school. The second time, it was while scoring a touchdown early in the 2020 season for Tulane. And he realized it instantly. NOLA.com wrote that he crawled and tossed "his helmet off in frustration" before trainers made it to him.

Facing another lengthy ACL recovery, Spears started wondering whether he'd make it back to football.

"It was very difficult for him. It was difficult for all of us," said Nicole Hart, Spears' mother.

About that time, during the COVID-19 pandemic, he worked at Wal-Mart to make some extra money. The job entailed unloading delivery trucks. An 18-wheeler would arrive with, say, up to 3,000 items and "we had to take off every single piece," he remembers. "That humbled me so much. I said, 'Man, I'm going to do whatever I've got to do in football, because I do not want to work a real job.""

"I think that job may have lasted a week, a week-and-a-half," said Hart with a laugh.

"We don't really realize that a lot of things really do happen for a reason," she added. "In the midst of him going to get a job at Wal-Mart, maybe that was during a time when he was battling with, 'Do I really want to play football? I just want to give up. I want to quit.' Maybe he had to have that moment to see, 'Man, this is not what I really want to do.'"

Spears made it back and rushed for 863 yards in 2021. Then in 2022, he had 1,581 rushing yards and 19 touchdowns in his final 14 games for the Green Wave, who went 12-2.

A stellar season for Spears was punctuated by an MVP performance in a Cotton Bowl victory over Southern Cal. He ran for 205 yards against the Trojans, making eight consecutive 100-yard performances for a player who'd jumped well on the radar entering the NFL draft.

There was one team in particular that Spears hoped was interested in him

Back home for Titans-Saints

As fortune has it, Spears' first regular-season game for the Titans will be Sunday against the New Orleans Saints.

In the Superdome. About 45 minutes from his hometown.

Yes, Spears grew up a Saints fan.

That made for a punch in the gut when, during the draft's third round, the Saints had the No. 71 pick and used it to take a running back: Kendre Miller from TCU.

Spears had held up well in public all night. But after that, he went off to collect himself, and "in the middle of that is when he actually got the call" 10 picks later from the Titans, said Hart.

"The whole world could have put two and two together and figured out I wanted to go to the Saints," Spears says. "I'm here in Tennessee, and I love it. I feel like things happen for a reason."

Plenty of friends and family from Ponchatoula will be on hand for Sunday's opener, but it still probably won't be enough. So many want to be there that Spears jokes, "I'm putting a limit on it. I'm buying 10 tickets. That's all I'm buying. If I'm feeling good, I might get 15."

It's the first real taste of NFL stardom for Spears. There hasn't been much to this point. Spears says he's still able to go around Nashville without being bothered or noticed — and he knows enough to appreciate that. He once went to an event with Henry and saw how many people approached the Titans' star for pictures and autographs. "Man, how do you do it?" Spears asked him. "That's just what comes with it," replied Henry.

"People still don't know who I am," Spears says. "So I can go and have fun with my family and friends and whoever else I want to take out, because nobody knows me. But is it going to be the same in six, seven months or a year?

"I don't think it's going to be the same."

ROOKIE RB TYJAE SPEARS THANKFUL FOR HIS NFL OPPORTUNITY WITH THE TITANS

BY JIM WYATT TITANS ONLINE MAY 22, 2023

NASHVILLE – The day after the NFL Draft, Tyjae Spears drove through the streets of New Orleans looking for Titans jerseys.

Spears had been selected by the team less than 24 hours earlier, and he wanted to represent his new squad at a party celebrating the development.

This week, Spears had his own team-issued jersey.

The former Tulane running back took part in rookie minicamp last weekend before joining veterans in the offseason program this week.

The Titans are scheduled to begin OTAs next week.

The 5-foot-11, 195-pound Spears looked good in the open rookie minicamp, catching a number of balls out of the backfield, and then showing off his speed – and moves – in space. He also had some nice runs after taking handoffs.

"It felt good," Spears said. "It's just a blessing to be a part of the team. It feels good, coming from where I came from. I am on an NFL team, and I am super-excited.

"All the guys I've encountered, they've been great. Every coach, they demand a lot out of you. It's a great organization, great people."

Spears, selected in the third round of the NFL Draft, ran for 1,581 yards and 19 touchdowns in 2022 for the Green Wave, averaging 6.9 yards per carry. He also caught 22 passes for 256 yards and two touchdowns. Spears had a big game in the Cotton Bowl against USC, when he ran for 202 yards and four touchdowns. He was named the Cotton Bowl MVP after the team's win.

In four college seasons, Spears ran for 2,910 yards and 31 touchdowns while also catching 48 passes for 564 yards and three scores. Spears was the 2022 American Athletic Conference Offensive Player of the Year, when he tied for the FBS lead with 21 scrimmage touchdowns.

Spears, whose locker is located right next to veteran running back Derrick Henry's locker, brushed off a number of questions about his health, specifically one his knees.

He made one thing clear:

"I feel perfectly fine – there ain't nothing wrong with me," Spears said. "I am healthy.

"I guess (my health) is a question that's always going to pop up, but I am here. And (the Titans) had a lot of faith in me to get me where they got me at. So, I am healthy and they know I am healthy."

Spears, who is from Ponchatoula, La., is fully aware he'll get to head back home to Louisiana when the Titans open the season on September 10 against the Saints.

He also knows a lot of work needs to be down between now and then, and he's just getting started.

"That is so far away," Spears said with a smile. "I am just taking it one day at a time."

Spears also knows he's thankful for the opportunity.

"Lately, I have been praying a lot," Spears added. "And the main thing I try to start and finish with is how thankful I am for being here, being a part of an NFL organization. Because I think back, and only two or three people where I am from got that opportunity. So, I am super blessed, and super appreciative."

RYAN STONEHOUSE

TITANS PUNTER RYAN STONEHOUSE'S JERSEY AND CLEATS HEADED TO THE PRO FOOTBALL HALL OF FAME AFTER RECORD-BREAKING ROOKIE SEASON

BY JIM WYATT TENNESSEETITANS.COM JANUARY 10, 2023

NASHVILLE – Titans punter Ryan Stonehouse set records during his rookie season.

Now, his jersey and cleats are set to make their way to the Pro Football Hall of Fame.

The Titans on Tuesday are in the process of mailing memorabilia to Canton, Ohio, for a display after Stonehouse finished the 2022 season with a gross average of 53.10 yards per punt (90 punts for 4,779 yards). Stonehouse broke Sammy Baugh's single-season NFL record of 51.40 yards per punt, which was established in 1940 and was never matched among qualifiers (2.5 punts per team game) until Stonehouse's rookie campaign.

The Pro Football Hall of Fame contacted the Titans requesting items to commemorate his recordbreaking season.

"It's surreal, honestly," Stonehouse said on Tuesday. "It's the last thing I was expecting. But it's such a cool honor. Going undrafted, and kind of having the odds against you, to be able to do something that hasn't been done for 80-something years, it is such a big honor to me. And to break it from a guy like Sammy Baugh, it's special."

Stonehouse, who made the team as an undrafted free agent from Colorado State, finished the 2022 season with a net punting average of 44.03 yards per punt, establishing a new NFL record for the highest net average by a rookie punter. He broke the record set by Indianapolis' Rigoberto Sanchez, who averaged 42.64 net yards per punt as a rookie in 2017.

Stonehouse said he'll work this offseason to be even better in 2023.

"It think this season had some highs, and I think managing those highs and trying to remain consistent was my main goal the whole time," Stonehouse said. "I felt like I did that a lot with my gross. Heading into next year I want to improve on some of the things I need to keep up in those highs, like the inside the 20 or the net average. Similarly, with how the gross went this year, I'd love to build that consistency.

"I think overall it was such a long rookie year for me, with the draft prep, and competing with Brett (Kern) in the preseason games. It flew by so quick, now that you reminisce on it. But it was such a cool way to start my career."

HOW TITANS QB RYAN TANNEHILL CONQUERED THE SKIES, FOUND SERENITY IN SUMMER FLIGHT SCHOOL

BY NICK SUSS NASHVILLE TENNESSEAN SEPTEMBER 6, 2023

Titans QB Ryan Tannehill poses in front of plane in summer 2023, the summer he earned his private pilot's license.

Nick Retterer needed an excuse.

It didn't have to be believable. He could've said he had a charley horse or remembered he left the stove on or had just gotten the shocking news he'd been cast as Marvel's next Spiderman. Whatever it was, he knew Ryan Tannehill was going to see through it.

So Retterer settled on a classic: From 1,000 feet in the sky in a low pattern over Nashville, Retterer told Tannehill he needed a bathroom break. So they descended from the heavens to the boring, old ground.

They landed. Retterer, Tannehill's flight instructor at Harmony Air, got out of the plane. His not-so-subtle ruse was a success.

"I say, 'You know what you're doing,' "Retterer recalled to The Tennessean. "'Watch your crosswind. Watch your traffic. I'm going to be up in the tower with you.'"

Thus began Tennessee Titans quarterback Ryan Tannehill's first solo flight.

He sat on the runway for "probably like 20 minutes" before being cleared for takeoff. "You're kind of anxious at that point," Tannehill said. Retterer climbed the control tower, put on his headset and assumed the role of Tannehill's air traffic offensive coordinator. With his instructor in his ear, Tannehill soared.

It was just a couple of laps in a standard flight pattern. But for a veteran NFL quarterback trying to recapture prominence in 2023 — starting with Sunday's season-opener at the New Orleans Saints — Tannehill's first solo flight represented much more than a chance to see the earth from the perspective of the stars.

There, Tannehill found serenity.

How he became Flyin' Ryan Tannehill

Up, up the long, delirious burning blue

I've topped the wind-swept heights with easy grace

Where never lark or even eagle flew

And, while with silent lifting mind I've trod

The untresspassed sanctity of space

- Put out my hand, and touched the face of God

In those six lines from his 1941 poem "High Flight," Royal Canadian Air Force fighter pilot and poet John Gillespie Magee captured the exhilaration and peace of flying.

"You're enjoying beautiful scenery but at the same time you're kind of locked in on the task at hand," Tannehill explains. "So it's an escape in that regard. And I think an escape is important. Whether it's golf or flying or driving, everybody has something different. Especially if you want to be high-functioning at something, you have to have some sort of an escape to allow you to get away."

Ryan Tannehill poses with flight instructor Nick Retterer, who helped him earn his private pilot's license this summer.

Tannehill says he's always been interested in flight. For practical reasons. He and his wife Lauren like whisking their kids, Steele and Stella, on memorable vacations to

remote locations. Flying to isolated Bahamian islands on small, so-called "puddle jumper" planes helped pique Tannehill's interest. So did a long conversation with the pilot who flew him to his surgery last winter.

Getting a private pilot's license became Tannehill's offseason project. Pro Football Hall of Famer and one-time Tennessee Titans offensive lineman Steve Hutchinson connected Tannehill with Retterer, who had handled Hutchinson's instrument training, an aviation certification that goes a step beyond getting a private license.

And in Tannehill, Retterer found the most willing and participative student he's ever taught.

"When this guy came in, he had an iPad with an Apple pencil, probably similar to what he's used to when he's playing, and he's just writing notes," Retterer said.

Retterer, who studied aviation at Middle Tennessee State, estimates it takes four hours of studying per night to zoom through flight school as quickly as Tannehill did.

The way Tannehill tells it, his first few months of 2023 were wall-to-wall booked. He'd go to the Titans facility in the mornings for rehab and physical therapy, followed by a weightlifting session. After that he'd head to John C. Tune Airport in Nashville and fly for a few hours, only to head home and hit the books again.

Coming off offseason ankle surgery — an injury had cut his 2022 season short — Tannehill had to pass a physical before he could start flying. Once he passed and got up in the air with Retterer in his SR22 Turbo Cirrus aircraft, though, he was gobsmacked.

"We get up in the air, a couple thousand feet off the ground, and he looks out the window and he said, 'Man, this is awesome!' "Retterer said. "He just started grinning and laughing like he just had a little kid get a toy or something like that."

The similarities are obvious

If anyone understands the similarities between football and flight, it's Chad Hennings. In the 1990s, Hennings won three Super Bowls as a defensive tackle for the Dallas Cowboys. Before that, he was a fighter pilot in the U.S. Air Force.

"Preparing for a mission, I would sit down with my wingmen," Hennings explained. "We would brief particular areas where we were going to deploy to. We would brief overall communications. We would brief how we were going to execute our specific mission which we were tasked with. What would happen if were under emergency procedure? What our divert bases were. If the weather was bad. What if we had a mechanical malfunction, were we going communicate?

"We would execute the mission and then when we would get back we would evaluate our bomb film or our film when we would be in the target area when we were executing and we would brief 'Hey, what did we do well, what did we not do well, how can we improve upon the mission?""

The parallels between mission planning and game planning are so obvious they shouldn't need further explanation. It's teamwork. It's communication. It's being coachable and it's remembering your coaching. It's being so prepared for a pressure-packed situation that when the situation arrives the pressure doesn't even register.

Then there's the control tower aspect of it all. Tannehill likens the experience of talking to air traffic control to communicating with coaches, mixed with the added comfort of getting guidance from a trusted family member.

"I feel like sometimes you get on the tower at airports and it's kind of like the wild, wild west," Tannehill says. "You've got crop-dusters buzzing the tower and cutting the line and all that. But when you have ATC you feel kind of like you have a big brother looking out for you."

Retterer was happy to be Tannehill's play-caller, coach, big brother or whatever Tannehill needed. He's not a big sports fan himself. He knew who Tannehill was before they met but always looked at him like another student. Now he looks up at Tannehill's jerseys hanging in bars around town and casually tells his friends, "I know that guy." And his family.

Retterer was flying with Lauren, Tannehill's wife, recently. She described her husband as a beast. She said people like her husband don't get where they are by "going with the flow." His success is a product of his competitiveness, his drive, his precision. That's why Retterer says he has students who have spent 90% more time in the air than Tannehill who still haven't mastered flying the aircrafts Tannehill has.

And it's why Retterer says he thinks there's more to Tannehill's mastery of the skies than the similarities between flight and football let on.

"Aviation is a really rewarding experience because it's individual," Retterer says. "It's not a team experience. He's got that team experience and success. But (it's) the individual experience of when he gets up in the air he says, 'I can leave all that stuff behind and focus on the task at hand.""

The quarterback in the skies

Derrick Henry might be Tannehill's wingman in the Titans' backfield. But he'll never be Tannehill's literal wingman.

"Oh no, I'm not going up there," Henry said. "I pray for him. I pray that he's safe. I feel like things are going well. But I won't be up there."

Titans quarterbacks coach Charles London has a little bit more of an open mind. "He's supposed to be really good at it," London said. "He told me some of the flights that he's made. But I'm more of a ground guy."

Tannehill is decidedly not a ground guy. Not anymore. His longest voyage so far was a flight to Fort Lauderdale, Florida in a singleengine prop plane with an instructor at his side.

When it comes to speed, single-engine planes are more Tom Brady than Lamar Jackson. The flight spanned four-and-a-half hours. That's a long time for Tannehill to shrink his 6-foot-4 frame into a pilot's seat.

And an even longer time for something else.

"Kind of the limit is the bladder at that point," Tannehill said. "It's four-and-a-half hours. You can't stand up. You can't move. And there's no bathroom. So I was glad to finally land."

But what's a little bladder discomfort when Tannehill's achieved his goal? He was able to take Steele and Stella out on a few flights this summer. One trek was all it took for the kids to be as hooked as their old man.

Pilots-in-training are often taught a maneuver called the "steep turn." It goes like it sounds. In order to test how well a pilot can handle his or her plane in an emergency, steep turns involve turning the plane around at a 45-degree angle, often flipping the plane upside down like a loop-de-loop on a roller coaster so passengers can see straight down to the ground.

The Tannehill kids weren't fazed.

"I thought they might be a little scared of that, but they actually loved it," Tannehill said. "They were like, 'Do more steep turns! Do more steep turns!"

The kids woke up the next morning with a simple request: "Daddy, can we go flying again?"

So the Tannehills kept adventuring. They went back out to The Bahamas this summer, this time with Tannehill able to fly to some of the remote islands himself. Retterer says he expects Tannehill to begin instrument training as soon as he has the time.

Tannehill has the bug. There's no cure for passion.

"He's out there now. He's got his license. He's flying places he probably never would've thought he would've flown in the beginning," Retterer said. "I think it's just as every pilot does. I don't look out and say, 'Man this is awesome,' just like I did the first time, but I'll tell you it never gets old. You're not supposed to be there. Human beings were never meant to fly. So I don't think it ever gets old."

RYAN TANNEHILL

RYAN TANNEHILL IS OLDEST OF FOOTBALL TENNESSEE TITANS, BUT HE 'DOESN'T HAVE A CANE YET'

BY JULIAN BASENA NASHVILLE TENNESSEAN AUGUST 3, 2023

In spite of his age and whatever concerns that came with his seasonending ankle injury in 2022, Ryan Tannehill feels great. In fact, he still feels young.

"I'm young at heart, I feel young and I don't have a cane yet," Tannehill said after Thursday's Titans practice — exactly a week after his 35th birthday.

For Tannehill, the Titans' oldest player, a youthful aura can be beneficial. The starting quarterback has reached a critical juncture in his career. Entering the final year of the four-year deal that brought him to Tennessee, he is at a point where his long-term future is in question.

While he is the presumptive starter for 2023, Tannehill is coming off a 2022 season that showed just how finite his time is as a Titan.

In just the second week of regularseason play, he threw two interceptions and was benched in favor of Malik Willis in the third quarter of a blowout against the Bills. Weeks later, he was sidelined again with an ankle injury that forced him to miss two consecutive games and the final three of the season.

When he was available, Tannehill didn't look his best, either, wavering through the season for a second straight year after resounding success in 2019 and 2020.

For the first time, age seemingly caught up to him, and it showed in his first losing season in Tennessee.

Willis and now Will Levis, who the Titans selected in April's draft, are poised to thrive as backups, but surely have their eyes on the starting spot if Tannehill regresses significantly or loses more time to injury.

Still, right now, Tannehill feels good. With a healthy body and a youthful spirit, he also seems self-assured that he will put together a strong contract year that will allow him to play beyond 2023.

"I feel really good," he said. "I'm thankful that I feel really good coming off of surgery last year ... I'm excited where I'm at physically."

DON'T LET THE SMILE FOOL YOU, TANNEHILL A SERIOUS COMPETITOR

THE TITANS
QUARTERBACK LED THE
NFL IN GAME-WINNING
DRIVES AND FOURTHQUARTER COMEBACKS
DURING THE 2020
REGULAR SEASON.

BY IAN KAYANJA SPORTS ILLUSTRATED JANUARY 5, 2021

Don't be fooled by quarterback Ryan Tannehill's even-keeled demeanor.

He's one of the fiercest competitors on any football field. Or so says his position coach.

"Make no mistake, he is ultracompetitive," Tennessee Titans quarterback coach Pat O'Hara said Tuesday. "Don't ever excuse his calm demeanor on the outside from being a fierce competitor. That is something about him that is very evident to me and his teammates."

Tannehill's competitive streak was on full display Sunday against the Houston Texans. With a division title at stake, he threw for 216 yards and tallied three touchdowns, two rushing and one passing.

With the game on the line, he connected with wide receiver A.J. Brown on a 51-yard pass that set up Sam Sloman's game-winning field goal as times expired.

"(It's) his calm demeanor on the outside and being a fierce competitor," O'Hara said. "He maintains that even-keel demeanor and that helps him in pressure situations like (Sunday)."

Tannehill is no stranger to the big moment. The events of this season leading up to the matchup with the Texans prepared him for his latest fourth-quarter flurry.

In the just-completed regular season, he led the NFL with five

fourth-quarter comebacks and six game-winning drives in the fourth-quarter or overtime. In games decided by one possession, the Titans went 7-2.

The only Tennessee quarterback who has approached that level of late-game production was Vince Young. As a rookie in 2006, he led four fourth-quarter comebacks and five game-winning drives, both of which led the NFL that season.

Dating back to when Tannehill first took over as the starter, the Titans are 11-3 in games decided by one possession.

He's a closer. And much like a star relief pitcher in baseball, Tannehill looks forward to the high stakes moment where he can get his team out of a tight jam.

"I think it's fun," Tannehill said. "I get to do what I dreamed of doing as a kid. I love going out there on a Sunday and competing with guys that I love playing with. I love the competition of it

"... I love the game, all of it."

Tannehill's success can be attributed to his ability to avoid the emotional roller coaster that some ride throughout a game. He remains focused on the current task at hand, staying competitive.

And because of that, the Titans found ways to win in close games, in which the outcomes could have varied drastically.

"At the end of games, it's maintaining that calm demeanor, while also being ultra-competitive," O'Hara said.

With Tannehill under center last year, the Titans offense found a new life.

That unit went from being shut out by the Denver Broncos on Oct. 13, 2019 to scoring at least 20 points in the next 10 games and more than 30 in five of the final seven. That momentum carried over into the 2020 NFL season, which saw Tannehill throw for 3,819 yards and a career-high 33 touchdowns.

Tannehill and the Titans finished second in the NFL in average yards per game (396.4) and fourth in points per game average (30.7).

He's found freedom within Arthur Smith's system, and he's been seen smiling more on the field because of it.

"I've loved playing the game," Tannehill said. "I think about what I went through (with) injury, and then through what I went last year, I think I've grown a bigger appreciation for enjoying the moment."

A quarterback who isn't afraid of the big moments is a tremendous advantage in the NFL playoffs. Tannehill's late-game record proves that he can rise to the occasion, courtesy of an outsized competitive streak.

REXRODE: RYAN
TANNEHILL SHOWS
HIMSELF TO BE AN NFL
LEADER IN MORE THAN
OB RATING

BY JOE REXRODE THE ATHLETIC JUNE 11, 2020

Ryan Tannehill talks and two notions cross the mind, first that there can't be many quarterbacks in the NFL talking about racism in America like this, and second that Tannehill must be elevating himself as a leader in the Tennessee Titans locker room.

Oh, and a third: Where's this guy when we ask about football?

They're all artificial and miss the point, of course. We don't need to rank NFL quarterback social commentary, though it is nice to hear declarations stronger than "I stand with my teammates" in this time. Leadership is a day-to-day thing that Tannehill demonstrated deftly last season — even with Marcus Mariota still in the room and yes, reactions from some of his teammates indicate his voice is appreciated. But this dwarfs that. And Tannehill has earned the right to an eyeroll-free press corps every time he utters "control what we can control" or "it's about improving every day in practice" during the 2020 season because of the way he has stepped up to the 2020 story.

This is the white, professional quarterback in Nashville, Tennessee, and he has the ability to reach a lot of people and the conviction to try even though he knows he'll lose some.

"I think the unfortunate thing about it is, if you're a white person you don't have to deal with (racism) on a daily basis and you're not put in those situations," Tannehill said in a Zoom call Wednesday with reporters, the first scheduled interviews with Titans players since the May 25 death of George Floyd at the hands of a Minneapolis Police officer inspired worldwide protests.

"It's easy to just go about your life and not recognize it and not realize how big of a deal it is, how many people it affects on a daily basis. I think with this push, I think more and more people are having an awakening to the reality of the situation and how deep it really is, how many layers of injustice there are to it with the court system, and policing, and just on a day-to-day basis. Like I said, there's so many layers to it. I think that just this push was kind of like the straw that broke the camel's back, right? It's been happening for far too long and finally got to the point where enough is enough."

And as for those who don't like what he has to say: "If there's people that want to push back and go the other direction, that's on them. I'm going to fight for what I believe is right and whatever else happens, happens."

And as for Roger Goodell's improved response to the powerful "Black Lives Matter" video involving several NFL stars and some NFL employees: "I don't know. We'll see where it really goes once this fall starts and things are a little bit different. I hope to think that things are different this time, that guys are going to be heard, that the movement is going to be continued and supported and helped out, but only time will tell."

And as for the league's history on this matter: "Just going back to (2016), the league tried to shut it down because it's trying to protect itself. I think it's to the point where, this time there's so much support that they couldn't do anything from it. The fact that they weren't proactive is disappointing, that they didn't jump on board initially is disappointing, just because, like I said, it's a universal thing that so many guys are affected by. Seems to be there's so much momentum going that millions of people want change and want it now. A little disappointing that it took that, but I guess better late than never, and hopefully that it can continue when games kick off."

OK, so Tannehill's still polite in ripping the league. But how many guys with his job are doing that at all? These aren't "let's stick together while I dodge discomfort as much as possible" responses. These are things Tannehill would not have said a few years ago. He admitted that Wednesday, too.

"I feel like if I would have known now what I knew back then, I probably would have been more vocal and supportive back then," he said. "Do I feel great about that, that I didn't jump fully on board and support initially? No. Do I wish I would have known more and been more supportive back in 2016? Yes, 100 percent, but we all make mistakes. We all have to live and learn and experience to grow, and I feel like I've done a lot of growing over the past four or five years."

So let's go back there, to 2016. Colin Kaepernick is in San Francisco, creating a movement and the backlash that will push him out of the NFL by kneeling during the national anthem to protest social injustice and police brutality. Tannehill is in Miami, throwing to Kenny Stills. Talking to him, too. These are conversations that someone like, say ... let's pick a random NFL quarterback ... Drew Brees may have benefited from having.

Stills, now with the Texans, has been living this, outspoken about it, though he's the son of a retired Marine who asked him not to protest. He told The Undefeated of kneeling in 2016 and through the Donald Trump-inflamed 2017 responses and beyond: "I decided if the league has an issue with us speaking up for our people, it's not a brand I want to be a part of. I had conversations with my agents that said I should wait (to protest). I said if I can't express myself, then I'm OK with not playing."

Here's what should happen before games in 2020: Players who feel compelled to protest should do so, and people should respect it, and the NFL should back off and live with angry fans and consider the possibility of new ones, and the discussion around all of it from media and others should not overshadow the issues that inspired the protests. The only thing we can count on is that Stills will kneel. He's also likely to continue serving extensively in the community, going on police ride-alongs and educating white teammates who seek him. Tannehill said Stills told him of an incident in which Stills and his father were pulled over by police and had "everything stripped out of the car for no reason" and strewn along the road.

"I can't imagine being put in that situation and having to deal with that," Tannehill said. "You hear stories like that and then (Stills) gave me a bunch of resources, books that were written, "(The) New Jim systematic oppression, Crow," systematic injustices. Then I just started digging more and more into it as time went on. You go from kind of being naïve to the situation because of the privilege, and my eyes kind of got opened to it. It was really kind of a shock for me. ... A protest has to be able to get attention, spark conversation and inspire change. I had to get past the fact that it wasn't about the flag, it wasn't about the anthem, it wasn't about our country. It was about the injustice and raising awareness and getting people's attention."

He got there. Maybe he can help get others there. It's good to see more white athletes stepping out on this. It's also worth pointing out, not that it should be necessary, that black athletes don't all relish participation at the same level.

The Titans made Kevin Byard and Rashaan Evans available Wednesday as well, and Byard said he supports the protests; doesn't want the message hijacked by more obsession with kneeling; looks forward to a conversation some day with his daughter and hopes "whether it's police brutality or just growing up being black in America, that conversation is a lot better than what it is right now."

Byard also said he's "not trying to run for office, just playing football" when asked about Goodell's response and future decisions, and when he was asked about Tannehill's willingness to speak out, he said: "I've always respected him since I first met him. That's one thing about me, I don't look at guys as race and all that stuff. ... The fact that he's speaking and using his voice to uplift others, black, white or different, whatever, it speaks volumes for his character."

Byard talked about empathy and education, too, and the melting pot "beauty of sports." At the core of this conversation, there's right and there's wrong, but everyone doesn't have to have the same tone or say the exact same things. Tannehill and Byard shared realness Wednesday, and that's as important as anything when you're trying to lead 50 people or maybe a whole bunch more than that.

WHO'S NEXT UP IN THE TENNESSEE TITANS' QUEST TO FIX THE O-LINE? MEET 'DOC THROCK.'

BY NICK SUSS NASHVILLE TENNESSEAN NOVEMBER 16, 2023

The next man up in the Tennessee Titans' continuing quest for consistency on the offensive line is "Doc Throck."

Remembering the name of every offensive lineman the Titans have signed or promoted from the practice squad since the start of training camp is a nearly impossible task. Chris Hubbard. Jimmy Murray. Justin Murray. Corey Levin. Justin Murray again. Lachavious Simmons. Andrew now And Rupcich. Calvin Throckmorton, whom the Titans added off waivers from the Carolina Panthers on Wednesday and who practiced with the Titans for the first time Thursday.

"I got here at 9:30 last night," he said. "Rolled in. Got a good night's sleep and came here ready to roll this morning. It's just kind of been the avalanche of things, trying to keep my head on straight and trying to stay locked into everything you're doing while at the same time trying to prepare for a game on Sunday."

Throckmorton, who earned the nickname "Doc Throck" in college because he was a human physiology major on a pre-med track, started seven games at guard for the Panthers this season before being waived. He started 20 games with the New Orleans Saints in the two years prior, all at guard as well.

At worst, he is an experienced depth piece on an offensive line struggling with numbers because of injuries to Nicholas Petit-Frere and Andre Dillard. At best, he's yet another blocker who has been brought in to help an offensive line that for the second straight year is one of the league's worst.

Heading into their game against the Jacksonville Jaguars (6-3) on Sunday (noon, CBS), the Titans are allowing quarterback pressures at the league's third-highest rate; are allowing sacks at the league's second-highest rate; and have allowed the second-most quarterback hits and fourth-most sacks despite ranking 30th in pass attempts.

Pass blocking was a huge issue last year, too, so the Titans (3-6) spent the offseason rebuilding the front. Taylor Lewan, Nate Davis, Ben Jones and Dennis Daley were replaced with Dillard, Daniel Brunskill, Peter Skoronski and Hubbard. Aaron Brewer popped inside from guard to center. Dillon Radunz returned from a knee injury and Petit-Frere came back from suspension.

There've been new faces everywhere, but the results have been arguably worse. The Titans allowed 2.9 sacks and 3.1 quarterback hits per game last year but are allowing 3.7 sacks and five hits per game in 2023. Overall pressure rate is down just 0.7% and sack rate is up 1.4%. And the run holes aren't all that much bigger either, with the Titans' rushing yards gained before contact up only 1/10th of a yard per carry.

Offensive coordinator Tim Kelly says he doesn't have much of an idea of how he'll deploy Throckmorton yet. Throckmorton said he thinks the Titans signed him because of his versatility and ability to play on the left and right sides. He didn't allow a sack and surrendered just three pressures across his seven starts in Carolina, but he did give up 12 quarterback hurries. Per Pro Football Focus, he is graded as the fourth-worst run blocking guard in the NFL this season.

Throckmorton says he was surprised to be released, but his only choice is to move forward. That means figuring out how to contribute in the Titans' offense, a project he began first thing Thursday morning.

"Thankfully football is football, for the most part," he said. "You know how to run outside zone, inside zone, gap stuff, power stuff. That's all the same. It's just learning the verbiage and making sure that you're speaking the same language as everyone else in the building."

BLOODY NOSE, BROKEN BACK: MIKE VRABEL BRINGS TOUGHNESS TO HALLS OF FAME, BROWNS VS. TITANS

BY NATE ULRICH AKRON BEACON JOURNAL SEPTEMBER 20, 2023

Mike Vrabel shares memories of a back injury creating a "pretty traumatic" experience and a proverbial fork in the road during his Walsh Jesuit High School football days

What is work like for members of the Tennessee Titans who play for Vrabel? Two guys with Browns connections, Jack Conklin and Joshua Dobbs, share insight about the NFL coach who was born in Akron

Former Walsh coach Gerry Rardin and former NFL defensive coordinator Dean Pees remember Vrabel as a player and how his behavior back then foreshadowed a future in coaching

Mike Vrabel jumped into a scuffle among Tennessee Titans players, pushing and shoving to prove a point as the franchise's new head coach.

"He's yelling at the same time, teaching them, 'You do this in the game, it's a penalty!' And as he's doing it, he's knocking them around. He's right in the middle of it," said Gerry Rardin, Vrabel's former Walsh Jesuit High School football coach.

"I'm thinking, 'Holy cow! He's not only teaching the lesson, but he's teaching them the lesson physically.' That's just the way he does it. He's going to be hands on. He's going to walk the walk."

The scene Rardin recalled from his visit to Titans organized team activities in 2018 wasn't a rare instance of Vrabel mixing it up with players as if he were still a famed New England Patriots defender,

special teamer and part-time tight

"I remember from the first day of OTAs him coming in and jacking offensive linemen," said Browns right tackle Jack Conklin, a member of the Titans during Vrabel's first two seasons at the helm in Tennessee. "We're doing drills, and he's in there as the defender trying to give looks and in the middle of it all. I remember him getting bloody noses and him getting hit in the face."

Tennessee Titans coach Mike Vrabel tries to punch the ball out the hands of running back Hassan Haskins during the team's OTA practices May 23 in Nashville, Tenn.

It's not like Vrabel borrows a helmet when he does this.

"No, he'd just jump in there, flip his hat backwards and take a shot in the face," Conklin said. "But he didn't care. He'd tell you, 'Good."

This fall, Vrabel will bring his intense brand of toughness to two halls of fames and a matchup with the Browns.

The former NFL linebacker who's in his sixth season as Titans coach will be inducted into the Summit County Sports Hall of Fame on Oct. 3 and the Patriots Hall of Fame on Oct. 21.

"A lot of great people from Northeast Ohio, a lot of great athletes, so it's pretty cool," Vrabel told the Beacon Journal by phone last month.

Before Vrabel is honored, his Titans (1-1) will face the Browns (1-1) on Sunday in Cleveland.

Tennessee Titans coach Mike Vrabel attended last Cleveland Browns game before the team moved to Baltimore and became the Ravens

Vrabel's all-time record against the Browns is 9-4, including 4-1 in Cleveland. As a player, he went 6-3, including 2-1 at Cleveland Browns Stadium. As a coach, he's 3-1 versus the Browns, including 1-1 as Titans

boss and 2-0 on Cleveland's lakefront.

Unlike some coaches who downplay the personal significance of a homecoming game, Vrabel said clashing with the Browns is indeed special to him.

"Yeah, I grew up a Browns fan," Vrabel said. "My first NFL game with my dad was in the Dawg Pound and was at Municipal Stadium for the last game [in 1995 before the team moved to Baltimore].

"[Fans] were taking the rows of chairs off and throwing them onto the field. ... I grew up wearing the dog bones and all that other stuff, just because football was popular and important where I grew up."

Walsh Jesuit High School graduate Mike Vrabel holds up a name tag as he poses for a portrait on June 3, 1992.

Vrabel, 48, was born at Akron City Hospital and said he lived in Springfield Township until he moved in middle school to Stow with his parents, Chuck and Elaine.

At Walsh, Vrabel became a standout in football, basketball and track and field — he threw shot put and discus — before starring as a two-time All-America defensive end at Ohio State and playing 14 NFL seasons for the Pittsburgh Steelers (1997-2000), Patriots (2001-08) and Kansas City Chiefs (2009-10).

Ohio State defensive end Mike Vrabel (left) celebrates after sacking Wisconsin quarterback Darrell Bevell.

How a back injury Mike Vrabel suffered as a student at Walsh Jesuit High School threatened his football career

The journey wasn't always smooth. Vrabel encountered a proverbial fork in the road the summer before his junior year of high school.

Excruciating back pain sent Vrabel to two doctors who said his football career should have ended.

Determined to exhaust all options, Vrabel went to a third doctor, a back specialist at the Cleveland Clinic, who concluded he could continue to play if he wore a brace and rehabilitated the injury.

"I was like, 'Thank God!' Finally, I went to enough doctors," Vrabel said.

What was the issue? Vrabel said he had suffered "stress fractures in the fourth and fifth lumbar." He conceded the experience was "pretty traumatic" until the back specialist cleared him to play again.

"Then it was like, 'OK. It's not going to be the end of the world. This is what we're going to do — get fitted for a brace, go from there," Vrabel said. "The brace was crazy. It was from my upper chest down below my waistline, so they kept me literally straight up and down."

As a Walsh junior, Vrabel played defensive end, linebacker and tight end standing up. As a senior, he shed the brace and returned to a three-point stance.

"It just kind of shows the perseverance this guy has," Rardin said. "I think a lot of people could have given up at that time. But that [third] doctor gave him hope, and he said, 'I'm taking it.' He ran with it."

Vrabel's version of how he initially detected the back problem provides a glimpse into his ruthless sense of humor. The discovery occurred while he ran laps as punishment for arriving late to two-a-day practices with some of his teammates.

"Did Gerry tell you when he made me run around, made me run laps when I was like, 'My back's killing me?" Vrabel said. "He was like, 'Keep running.'

"Then I found out I had stress fractures, and poor Gerry wanted to, like, you know, kill himself because he felt terrible. I always hold it over his head. I was like, 'Remember when you tried to ruin my career by making me run for 40 minutes around the fields?""

New England Patriots coach Bill Belichick isn't immune to Mike Vrabel jokes

Vrabel is almost always busting someone's chops. His players are frequent targets, and even Bill Belichick is not safe, according to a tale Rardin said he has heard about Vrabel unveiling an impersonation of Belichick during a Patriots practice and drawing laughter from the stern coaching legend.

"It's like cynical humor," said Arizona Cardinals quarterback Joshua Dobbs, a former member of the Browns who started two games for the Titans last season. "He's going to throw some jabs, but he expects you to throw some jabs back."

With Vrabel, Conklin said "you've got to be on your game" when it comes to trash talk.

"He'll either hit you with something you've got to improve on for practice and be all in your face, or it's a joke," Conklin added. "So you never know what you're going to get, but you've always got to be on guard because he's just full energy."

Conklin can't help but chuckle about Vrabel's wife, Jennifer, catching the youngest of the couple's two sons, Carter, chewing tobacco and then punishing the family patriarch because his habit had set the example.

"Vrabes had to quit chewing tobacco," Conklin said. "So he started smoking cigarettes outside the [Titans] training room every morning — every morning."

Rardin accepted an invitation from Vrabel to hang out at Titans headquarters shortly after the latter had secured his first head coaching job. Rardin observed Vrabel's knack for being personable but simultaneously commanding respect.

"He doesn't have to act like the hard ass every second, but everybody knows he is," Rardin said.

On another serious note, Vrabel revealed the back discomfort caused by the stress fractures he suffered in high school never vanished.

"It bothered me throughout my career," he said.

Mike Vrabel had the traits of a perfect NFL defender, former New England Patriots assistant coach Dean Pees says

Adversity shaping Vrabel as a teenager in Summit County is fitting because of what the area represents to many who hail from it.

"There's an importance on, I think, some toughness and hard work," Vrabel said.

Former Patriots assistant Dean Pees said Vrabel "was a perfect defensive player" because he possessed loads of the four ingredients Pees seeks in defenders: Physical toughness, mental toughness, intelligence and work ethic.

Those traits allowed Vrabel to become a three-time Super Bowl champion (2001, 2003, 2004 seasons) and a Pro Bowl and first-team All-Pro selection (2007) with the Patriots after he spent his first four professional seasons as a backup with the Steelers, who drafted him in the third round (91st overall) out of Ohio State in 1997.

Vrabel started 140 of his 206 career regular-season games and compiled 762 tackles with 57 sacks, 11 interceptions, 19 forced fumbles and nine fumble recoveries. He started 18 of his 20 playoff games, registering 88 tackles with nine sacks, three forced fumbles and two fumble recoveries.

As a tight end in goal-line situations, Vrabel established himself as a goto target of former Patriots quarterback Tom Brady. In the regular season and postseason combined, Vrabel caught 12 passes — all for touchdowns. Ten were with the Patriots (he had TD receptions in back-to-back Super

Bowl victories) and two others with the Chiefs.

"There is nobody that is better than Mike Vrabel," Pees said. "He was tough — physically tough — and he was mentally tough. And the thing is, he was as hard a worker as I've ever seen. He's in the top shelf of smartest players I have ever, ever coached."

How Mike Vrabel playing with Ohio State Buckeyes, New England Patriots, Pittsburgh Steelers, Kansas City Chiefs translated to coaching

Pees has a long history with Vrabel. After serving as the head coach at Kent State University for six seasons, Pees entered the NFL in 2004 as a linebackers coach with the Patriots and became their defensive coordinator two years later.

Pees reunited with Vrabel by working for his former pupil as the Titans' defensive coordinator from 2018-19. In the second of those two seasons, the Titans advanced to the AFC Championship Game.

Former Ohio State defensive end Mike Vrabel hits the sled one last time during the annual Senior Tackle pep rally on the eve of the Buckeye's game against Michigan.

At the time, Vrabel was a secondyear head coach who had ascended from an Ohio State assistant (2011-13) to a Houston Texans linebackers coach (2014-16) to the Texans' defensive coordinator (2017).

From Pees' vantage point, increased power and pressure didn't affect Vrabel. Pees said he's seen other coaches undergo personality changes with promotions.

"He's the same guy, and so, to me, that's what makes head coaches successful," Pees said. "They are who they are. Belichick, [Steelers coach Mike] Tomlin, those guys are the same guys all the time."

The leadership abilities Vrabel demonstrated as a player, Pees said, foreshadowed the coach he would become.

Pees explained Vrabel policed New England's linebacking corps after a highly touted rookie repeatedly ignored a coaching tip and acted as if "he had a little bit of an attitude" during position group meetings.

"I'm ready to go after this guy, and so bottom line is I start in on him," Pees said. "Vrabel stands up and says, 'Coach, don't worry about it. Go on with the meeting. Teach us what you need to teach us. We'll take care of it.'

"I don't know what all the linebackers did, but that kid was a different kid after that day. I know they didn't do anything physically to him, but I think they told him, 'This is not how we're going to do things here.' But that told you right there about Mike Vrabel's leadership."

Rardin was stunned when former Ohio State assistant Fred Pagac visited a Walsh practice before Vrabel's sophomore season and predicted he would become an NFL player. The declaration didn't seem as bold by the time Vrabel was named the Beacon Journal Player of the Year after his senior season in 1992.

There was another notable revelation during Vrabel's high school days. When Vrabel would sit in Rardin's office with his feet atop a desk and discuss strategy for an upcoming game, everyone knew he was coaching material. Rardin visited Ohio State during Vrabel's freshman season and saw the same routine unfold in coach John Cooper's office.

Vrabel's parents were administrators at several local schools. His father played basketball at Copley and the University of Akron before coaching hoops at Norton.

"I was always around the team," Vrabel said. "I was an only child. I will always say this: When you're an only child and your parents both work, you end up being spoiled — you had nice things. But I also was taught what the value of hard work

was and also how important it was to be a part of a team."

This is how Mike Vrabel has fared while coaching the Tennessee Titans against his hometown Cleveland Browns

As coach of the Titans, Vrabel's record is 51-38, including 2-3 in the playoffs. He was voted the 2021 Associated Press NFL Coach of the Year a season after the Browns' Kevin Stefanski received the same award. The last time the Titans and Browns met, Cleveland prevailed 41-35 on Dec. 6, 2020, in Nashville.

The previous season, the Titans had wrecked the head coaching debut of Freddie Kitchens by rolling to a 43-13 win on Sept. 8, 2019, in Cleveland. The Browns finished with 18 penalties for 182 yards and could have used a coach who would blast them with the dangers of lacking discipline.

The Titans meet during the season for what they call "mental Thursday," Dobbs said. Vrabel calls out individuals from every part of the depth chart and quizzes them about their responsibilities on a given play.

Vrabel holds players accountable and dishes out tough love, but he celebrates and encourages them, too.

"He'll be that guy in the middle of the circle hyping guys up, outside the locker room congratulating guys or picking up guys for support after a tough loss, which is very unique to see," Dobbs said. "But I think it goes back to he's been in those moments as a player."

"Through all of his antics and everything, I think that's just his way of showing that he does care about you," Conklin added. "He wants to get the most out of guys, and he's going to push you. But in his heart, it's 'cause he cares about you and he wants you to do well."

Vrabel also wants his players to talk about being "great" when they are in the Titans' training facility, no matter how they're feeling in the moment.

"There's something about speaking it into existence," Conklin said.

Vrabel's greatness has granted him entry this year into two halls of fame, including one in a community where he was steeled for life in the NFL.

Here is ticket information for the Summit County Sports Hall of Fame's upcoming induction ceremony and banquet

The 65th Summit County Sports Hall of Fame induction ceremony and banquet will be held Oct. 3 at the Annunciation Greek Orthodox Church, 129 S. Union Street, in Akron. A social/cocktail hour is scheduled to run from 5:30-6:30 p.m. The program and dinner will start at 6:30 p.m.

Tickets can be bought online at akronroundtable.org. Tickets for adults are \$55. Tickets for children 12 and younger are \$25. Patron tickets, which include dinner and the purchaser's name listed in the banquet program, are \$80.

In addition to Vrabel, Jim Braccio, Andy Daniels, Jessica Jenson Starcher, Mike Morrow, Sean Robbins, Stan Stammen, Mark Steinkerchner and Mary Varga Stupczy will be inducted.

The Rev. Ronald Fowler will receive the Andy Palich Memorial Service Award. Glenda Buchanan will receive the Ed Kalail Volunteer Award.

MIKE VRABEL IS BECOMING A COACHING LEGEND—THROUGH HIS YELLS AND HIS HUGS

BY KEVIN CLARK THE RINGER AUGUST 31, 2023

In 2020, Ben Jones, the Tennessee Titans' longtime center, would wake up at 5:30 in the morning with a text already waiting for him. It'd be a screen grab of Peloton cycling stats and a message saying, "Beat that, fat boy."

There are hundreds of little reasons why players buy into Tennessee head coach Mike Vrabel-that's why I went to Nashville this summer to do a story on him. Jones, for instance, told me that Vrabel has long trusted him to be a leader in the locker room, challenging and empowering him to be one; that the veteran coach taught him that a nose tackle playing with more width can be a tell that the defense is in zone coverage. And also that Vrabel occasionally sends texts like "Beat that, fat boy." You can't tell one part of the story without the other. It's all connected. "You always have to make sure you are on top of your game, because he's an asshole," Rodney Harrison, Vrabel's former teammate and now an analyst at NBC, said. "He's a good asshole. I love him. He is one of the best assholes I know."

Vrabel is a 48-year-old former All-Pro defender who's entering his sixth season coaching in Tennessee. He has snagged an NFL Coach of the Year award, won nearly 60 percent of his games, and made the playoffs three times in five seasons—once getting all the way to the AFC championship—despite never having what most would consider an elite roster. He has traversed multiple eras of football from brutal Steelers and Patriots training camps as a player in the late '90s and early 2000s, to more modern practice setups—and has blended that wide-ranging football education together to create his own style. He is equal parts hardass and

empath. He cares deeply about his players, but he also cares deeply about getting his point across.

Longtime Titans tight end Delanie Walker played against Vrabel in 2010, during the then-linebacker's last year in the league, and he noticed something strange. Vrabel was coaching Walker—or some version of coaching. "He'd help you out," Walker said. "He'd say, 'You better change that stance up, I know it's a pass. You're giving away your technique,' or [talk about] the way I was looking at the line." So eight years later, Walker immediately bought in when Vrabel became his head coach on the Titans.

What Walker noticed first was that Vrabel would air him out in a way most coaches wouldn't to an established veteran. Walker dropped a pass in practice early into Vrabel's tenure and the video was replayed during a meeting. "We don't pay you that much money to drop passes, do we?" Vrabel said. This type of biting sarcasm propels most Vrabel meetings. Harrison remembers Vrabel deadpanning things like, "Still didn't know it was Cover 3, Asante? Still messing up that call, Willie?" to bust chops during Patriots defensive meetings, and he has not changed his approach in the two decades since. Walker learned to love this. "If a coach cusses you out, vells at you, that means he likes you. He wants you to be great," Walker said. "If you can't take coaching to be great, we don't need vou."

Vrabel's lack of filter when it comes to football, and his habit of jumping into drills himself, creates a physical, intense practice where you can find basically the entire gamut of human emotions. "Mike is the guy manning a .50 caliber on top of a Humvee or a Bradley and still barking out competent orders," Falcons head coach Arthur Smith, a former Titans offensive coordinator, said of those practices. "That's what I love about him. There is no gray area. If you're sensitive, it is not for you."

I'd thought about doing a Vrabel story ever since I saw a clip from a Raw Room podcast in which Walker and former teammate Daren Bates told a story about ex-defensive lineman Kevin Dodd getting kicked out of a team meeting, and eventually off the team altogether, after an exchange with Vrabel. Walker's summary of Vrabel's intense approach to coaching his players was, it appears, spot-on: "Vrabes is the type of dude to be like, 'I'll fight you, I don't care if you play football; let's go. And I'll coach you right after I fight you."

Now let's be clear, Vrabel is not literally fighting players. It just seems like it at times because, well, things can get heated in practice. Then things calm down. "There are no fucking grudges," Vrabel told me. "There's a mistake, an argument, a disagreement, whatever happens. In relationships that I have, I'm moving on. We don't have time to sit there and dwell on what happened. I gotta do my job."

Vrabel believes that in order to get through to players, he needs to do two things: teach them correctly, and show them that what he's holding them accountable for is worth it. "Help them become a better player, which in turn is going to help their family make more money," Vrabel told me of his philosophy. "This is professional sports. We can all say we want to do it for the love of the game. But we also do it to support our families. It's a tough road to playing professional sports, especially football, so there's got to be some of that."

Vrabel said he'll get through to some players by reminding them that if they take care of their body, they'll have a better chance to eventually reach free agency and get a payday. The instructions are simple: This will be hard, but "Work lucrative. on your conditioning, which means you can play for snaps, and then make more plays, which in turn is going to mean someone—whether it's us or somebody else—is going compensate you accordingly," Vrabel said.

Safety Amani Hooker said Vrabel will explain in granular detail how one shift in technique can change a career. "Everyone is athletic and can jump," Hooker said of one of Vrabel's lessons. "The difference between making a play and missing a play is, 'Are you going to stab when the ball is coming, or are you going to swat and miss the ball?""

Offensive lineman Aaron Brewer said he was struggling with the two-hand punch technique and driving down on opponents as a rookie, and that Vrabel practiced it with him, hand in the dirt, in the trenches, "many, many times. He got after my ass," Brewer said. That's his way, Brewer explained, of showing love.

Wide receiver Nick Westbrook-Ikhine said he was surprised the first time Vrabel jumped into a drill—a punt-block drill, to be exact. "He's still got it," Westbrook-Ikhine said. Westbrook-Ikhine was rushing off the edge. Vrabel was in protection. "I was not expecting that stout of a figure. I almost slipped," Westbrook-Ikhine said.

Defensive tackle Teair Tart said that after his first Vrabel practice he felt: "Horrified." Actually, maybe horrified isn't the right word. "But it just felt intense. Direct. He knew what he wanted," Tart said. Eventually Vrabel was in drills with Tart teaching him how to match his hands with the pad level or pushing from the inside out. Vrabel won him over, Tart said, by "being himself. Period." That seems to be the whole point.

There is a cliché that great players do not become great coaches, that they lack the ability to teach what was innate to them. Vrabel cuts me off before I can even get the question out. "I don't think I was a great player," Vrabel said. "I think I was an above-average player that figured it out. I wasn't a great, great player." There is some evidence of this. The stories of future Hall of tackle Orlando Fame Pace dominating Vrabel during their Ohio State practices are legendary. "It was a fucking joke. There's nobody

been ever better than that guy. Fucking joke," Vrabel said of those matchups. "I mean, just crazy."

But the truth of the matter is Vrabel was an NFL All-Pro selection in 2007 and an anchor of some of the most successful defenses of all time in New England. His friend, Wisconsin head coach Luke Fickell. said he recently talked to his team about a "buddy who was not a great athlete but he was a great player." Fickell believes there's a threshold of talent needed for football intellect and preparation to be able to thrive on the biggest stage, and that Vrabel passed it. Then Vrabel took it from there. "I always say, God is fair, and when he gives you one thing he doesn't give you the other," Fickell said. "He made the ultimate balance when he gave Mike enough ability but with these unique attributes that will make you incredibly successful in whatever you do." Vrabel has said that as a coach he doesn't want to rely on talent, even if his teams have it—he wants to rely fundamentals and technique to raise the team's floor, which feels like an on-the-nose assessment of how his career played out.

Fickell said Vrabel has had the same ethos for at least three decades. "He was 18 years old and you'd say, 'What did you think of that?' and he'd say, 'I think it sucks." This, Fickell said, was rare at an age when most people just agreed with their friends. "It wasn't always popular, that's why he wasn't elected captain [at Ohio State]. But if you looked at it, he was the leader. If a guy couldn't make his runs it wasn't like, 'Hey are you OK?' It's like, 'No man, we're counting on you, your ass is going.""

Fickell believes we're in an age when a lot of leaders just sort of steal the style of others. For instance, a lot of people watch The Last Dance and might say of Michael Jordan, "Oh, he was a leader and he was a prick and he would call people out and that's what I'm gonna be," Fickell says. "But no. You have to be yourself." That, of course, is what's happening in Tennessee.

ItIt started with Jadeveon Clowney. Vrabel started coaching under Fickell at Ohio State in 2011. And there Vrabel figured out quickly that he needed to dramatically improve his teaching skills, doing less telling-look at how Tedy Bruschi or Tamba Hali played this, etc. and doing more actual coaching. Then, when he started as the linebackers coach for the Texans in 2014, working with then-rookie pass rusher Clowney, he figured out that there are multiple ways to connect with players. "My first [camp] in New England, we did 10 straight two-a-days," Vrabel said. "You didn't have to have a week off, you didnt have to have a day off of after the fucking fifth or sixth day. Two guys quit. Two starting guards quit on that Super Bowl team. It was different. That's not a complaint. I'm trying to always adapt and adjust."

When he started to coach Clowney, he realized Clowney wanted to be coached from home, and that Vrabel could coach from his office. "You wanted him to respond to a text message, send him a video clip and start explaining and coaching him whether it was good or bad or a little detail that needed to get fixed or he did something we had been working on," Vrabel said. "You'd get an immediate response and it's, 'OK, this is what these guys like, they like to see themselves, they like to watch it on their phone or whatever it may be." This, along with having two young sons at the time, got the coach to adjust even more.

Vrabel starts his sixth, and perhaps his most interesting, season as a head coach in less than two weeks. So all of these adjustments and adaptations will be crucial. The Titans are working to develop new quarterbacks like 2023 second-round pick Will Levis and 2022 third-round pick Malik Willis. The team also has a younger than normal roster, and a new general manager in Ran Carthon. Vrabel will need every trick he's ever learned.

Fortunately, one thing that comes up when you talk to players about

Vrabel is his command of every position. He does not limit himself to one position of expertise or even one side of the ball. "He knows their checks and our checks," safety Kevin Byard said of practices. Ben Jones said Vrabel has meetings on Fridays where he teaches football at large, maybe even a little history, instead of one scheme or focus. What Vrabel wants is the ability to have a functional conversation with every player on his team about what that player's being taught. "So I can go into a receiver room and talk about a release or talk about a coverage from a defensive standpoint, or settling down versus a trap corner," Vrabel said. "It's about easy connections. I cannot have a 30-minute conversation with 90 guys in camp right now, right? But I can go into every meeting room, be seen and I can talk in front of the team meeting about all the plays that come up and some of the details that our position coaches are teaching."

Vrabel's journey to understand as many schemes as he could started by playing many roles and in many complicated defenses. As a rookie in Pittsburgh, "3-4, blitzing fucking everywhere," Vrabel said. Defensive coordinator Jim Haslett would introduce a blitz and they'd be out practicing it two hours later. His time with Bill Belichick only accelerated that. Hell, Vrabel caught 10 touchdowns as a spare tight end with the Patriots. In New England. he also learned about preparation, and size and speed requirements at different positions. Because of his varied football education, he does not exclusively subscribe to any particular scheme. Smith said this is one of the major things he loved about working for Vrabel-how flexible his mind is.

Vrabel told me he believes there are a few non-negotiables to winning: You have to protect the football, affect the other team's quarterback, and be efficient throwing the football. And be great in situational football: Almost 60 percent of games are decided by eight points or less, and a similar number are won in the last two minutes of the fourth

quarter or in overtime. Beyond that, he's up for more or less anything.

He also believes, Jones said, in individually motivating players. "I came to work every single day and being on that field, being in that locker room, being in a meeting meant something to me," Jones explained. "So he knew all he had to say is, 'Hey, you're not in it, what's going on?' He's questioning my allin, where my mind was, [why] you're not bringing the juice,' because he knew how bad I wanted to win that championship." All Vrabel needed to tell Jones—and he often did-was it was hot and Jones should pack it up as an old man. Jones was locked in from there.

"And once you're one of his guys, he trusts you and then you can bring other guys along with you," Jones said. "As a leader you had to earn it every day. We have a unique relationship. We would be in each other's face because I don't want to come out for a rep, then I'd hit him with a pie for his birthday."

Jones told me the story behind a now-viral clip of a tunnel hug between the two last year in which Vrabel can be heard saying, "I've never seen anything like it," while getting emotional. Jones said Vrabel knew how hurt Jones was-in that game alone he was battling a stomach flu, torn MCL, and a high ankle sprain. Jones badly wanted to stay in the game and let Derrick Henry finish things off by running out the clock in a four-minute drill. His reasoning was simple: Jones was in Year 11 and "the next oldest guy was in like Year 4. So I wanted to make sure those guys knew I wasn't going to leave them out to dry. I'm here for you. So I was just trying to be that guy for him. And Mike knew how bad I was hurting and what I was going through that day. He was just-it's just one of those moments where everything happened."

But crying is the exception for Vrabel, not the norm. Normally, he's talking shit to everyone on the practice field. "Saying, 'We did this when we won a Super Bowl,'" Jones said to describe Vrabel's mixture of humble brags and just outright brags. "He'll say, 'Oh I used to take all the defensive reps, then turn around and play scout team safety," and I'd say, 'Did you take 100 snaps a day, old man? There's no way you took all those reps."

Unfortunately for Jones and the other players who like to needle Vrabel back, his stories are mostly true. "He loved practicing on the scout team. He loved it. Loved it!" Harrison said. "He didn't care if he had to be Ed Reed, the free safety, Ray Lewis, middle linebacker, or one of the great defensive ends, he would play that role. I was a great practice player and I'm like, 'Look at this dude. He's out running special teams, starting defense, nickel, goal line and he's playing scout team defense. That is phenomenal." This simply didn't happen in the NFL, Harrison said. "He's running R3 [position] on kickoff running down and it's 90 degrees, full speed, juking guys, tagging off on the runner inside the 20, and he's celebrating like he had three sacks. It was just so important to him."

It is still important to Vrabel, of course. But this season, he's once again looking for the thing he's always looking for. One time, he said, an opposing coach told him after a game that his team played their asses off. "It was the greatest feeling in the world," Vrabel said. "It'll be the best compliment I ever get. Not that we had a good play or a cool blitz. That we played our asses off. That's all I need." That and some Peloton wins, I guess

TITANS COACH MIKE VRABEL VOTED INTO PATRIOTS HALL OF FAME

BY JIM WYATT TENNESSEETITANS.COM MAY 4, 2023

NASHVILLE – Titans head coach Mike Vrabel has earned some pretty nice recognition for his playing career – on Wednesday, Vrabel was voted into the Patriots Hall of Fame.

A three-time Super Bowl champion with the Patriots, Vrabel was voted by fans as the franchise's 34th inductee. Vrabel joins Troy Brown (2012), Tedy Bruschi (2013), Kevin Faulk (2016), Ty Law (2014), Matt Light (2018), Willie McGinest (2015) and Richard Seymour (2022) as the eighth player to enter the Patriots Hall of Fame as a three-time Super Bowl Champion with the team.

The date and time for the 2023 Patriots Hall of Fame induction ceremony will be announced at a later date.

"It's my pleasure to announce Mike Vrabel as this year's selection to the Patriots Hall of Fame," Patriots Chairman and CEO Robert Kraft said. "Mike's leadership and versatility were principal to one of the most successful eras in franchise history, propelling the Patriots to three Super Bowl titles in four years and establishing multiple NFL records for consecutive-game win streaks. Many Patriots players have made contributions in all three phases of the game, but none more significantly than Mike. He was an eight-year starter on defense who also regularly contributed on special teams and is the only player in NFL history to score touchdowns on his first 10 career receptions, including touchdowns in back-to-back Super Bowl victories. He was respected for his football intellect and was destined to become a head coach in this league. I look forward to welcoming him back to New England, where his induction will preserve his legacy as one of the

greatest players in franchise history."

Vrabel, who took over as head coach of the Titans in 2018, joined the Patriots before the 2001 season, following a four-year career with the Pittsburgh Steelers.

During his eight seasons in New England, Vrabel played a key role on defense on three Super Bowl championship teams (2001, 2003 and 2004). He also caught eight regular season passes and two more in the playoffs. All 10 of his receptions were for touchdowns, including receptions in back-to-back Super Bowl wins over the Carolina Panthers in Super Bowl XXXVIII and Philadelphia Eagles in Super Bowl XXXIX.

Vrabel earned Pro Bowl and firstteam Associated Press All-Pro honors following the 2007 season.

Beginning in 2007, the Patriots started a new tradition, inducting one player or head coach into the team's Hall of Fame each year. The process for induction involves a panel of media, alumni and staff who collectively nominate the players or head coaches most deserving of induction. After the nominations are made. committee votes and the top three tallies become that year's finalists. The Patriots then give fans the opportunity to vote online to select each year's hall of fame inductee. The Patriots are the only team in the NFL that allows their fans to make the final selection for enshrinement into the franchise's highest honor.

THERE'S ANOTHER SIDE OF TENNESSEE TITANS COACH MIKE VRABEL-JUST ASK LUKE FICKELL

BY GENTRY ESTES THE TENNESSEAN AUGUST 24, 2022

He was ready to roll. He'd found tickets. He'd be off work for once, and some of his kids could accompany him.

Luke Fickell was excited. So much so that he was set to throw on a little two-toned Tennessee Titans gear and cheer like any other home fan in Nissan Stadium during January's big playoff game against the Cincinnati Bengals.

But then, Fickell said, "It really started to hit me."

How would that look? Would people understand why?

The University of Cincinnati's celebrated football coach, after all, couldn't be like any other fan, and certainly not for that game. "Thank goodness," Fickell said, a basketball tournament with his kids kept him home and away from Nashville that day.

"I didn't want someone to see me and think, 'Whoa now, you're supposed to be a Cincinnati guy," Fickell said.

"But the roots are a little bit deeper than that."

Titans coach Mike Vrabel (left) and University of Cincinnati coach Luke Fickell catch up during the Bearcats' pro day in 2022. The two successful coaches have remained close friends since their days as roommates at Ohio State.

The idea that Fickell – who lives across the street, by the way, from the Brown family that owns the Bengals – would root against Cincy's other football team shows how close his friendship is with Titans coach Mike Vrabel.

And for how long it has lasted, two decades and counting.

A famous football friendship

They started as college roommates and teammates at Ohio State, became coaching colleagues there years later and have remained supportive sounding boards for each other – to talk football, family, whatever – as each has neared the pinnacle of a cutthroat profession.

Vrabel was the NFL's coach of the year last season for leading the Titans to a 12-5 record and the AFC's No. 1 seed.

Fickell, meanwhile, won at least eight different national coach of the year awards, taking the 2021 Bearcats to 13 wins and a spot in the College Football Playoff.

In the past four seasons, Fickell has gone 44-7 with a Cincy program that went 4-8 in 2017, his first season. Soon after, Vrabel took over the Titans in 2018, beginning his own run of four consecutive winning seasons.

It's tempting to think these two could become a more contemporary version of Bill Belichick and Nick Saban, football's greatest procollege coaching friendship, with each having enjoyed historic success after working together previously.

But with Fickell and Vrabel, it's different. They are closer. They were friends first.

Fickell was the best man at Vrabel's wedding.

"I don't even look at us as head coaches," Vrabel said. "Like, I have a conversation with other head coaches and then I have a conversation with Luke, and it's far different."

As I'm witnessing the two coaches catch up on an early morning Zoom call between Nashville and Cincinnati, I quickly realize what Vrabel meant by that.

Cincinnati coach Luke Fickell looks over a play during a spring practice at Nippert Stadium in Cincinnati on March 24, 2022.

I sense that I'm privy to something most won't see. Once together, two famous coaches are oddly at ease. They'd just be normal buddies and dads – talking families, bringing up memories, ribbing each other – if the conversation didn't also delve into red-zone offense and how it differs in college and the pros.

Or how Fickell didn't make it to the start of the Titans' training camp as planned, because his wife showed up in his office with plane tickets to Marco Island, Florida.

"He called from the beach as the waves were crashing," says Vrabel.

"And he said, 'Good decision,'" Fickell adds.

Back at Ohio State

Of the two, Vrabel was the one who always saw himself coaching. Fickell used to want to be an eye doctor after he was done being a defensive lineman.

They met in the mid-1990s on Vrabel's recruiting visit to Ohio State. Fickell – who is a year older – hosted. Vrabel had previously visited Michigan and was leaning toward going there, he said, but ultimately "just felt much more comfortable with the players at Ohio State."

Ohio State's Mike Vrabel, left, sacks Indiana quarterback Jay Rodgers, center, with help from teammate Luke Fickell during the first half of a game in Bloomington, Indiana, on Nov. 16, 1996.

After Vrabel's first year, they ended up sharing an apartment. Fickell did most of the cleaning. Vrabel took care of the cooking, as he knew how

"I didn't have a choice," Vrabel said. "I was an only child. I was fat and I wanted to eat, so I had to cook."

Fickell's brief try at the NFL was spoiled by a knee injury, leading him into college coaching – rather than optometry. Vrabel became a 14-year NFL veteran, and with each of his new contracts, Fickell would kid him about not needing to coach after all. Vrabel insisted anyway, and Fickell eventually took him up on it.

In May 2011, with Vrabel at the end of his playing career, Ohio State coach Jim Tressel resigned amid an NCAA infractions scandal. Fickell, a long-time Tressel assistant, became the Buckeyes' interim coach for the 2011 season, which was rapidly approaching. He reached out to Vrabel to join his coaching staff.

"If you're going to hire somebody for a unique situation like that," Fickell said, "you want to hire somebody that you trust and believe and is going to have your back. It was a no-brainer. I just didn't know if it was really something that he really, really wanted to do or he just wanted to help out."

The perception was that Fickell talked Vrabel into retiring as a player, but that wasn't necessarily the case, Vrabel said. Given that he wasn't under contract at the time, Vrabel said he had pretty much made up his mind already. He'd stopped training. Then came "a great opportunity" at his old college.

The 2011 season was rough for anyone associated with the Buckeyes, especially Fickell and Vrabel. They lost their final four games, including a bowl – all by one score or less –to finish with a 6-7 record. It remains Ohio State's only sub-.500 season since 1988.

"I remember how awful '11 was and how much Luke wanted to do well for Ohio State, for the kids," Vrabel said. "The program was just kind of in turmoil. I didn't know how to help him. I mean, I tried to listen a lot."

"It was unique," Fickell said. "There was only one guy who was probably

there every night, whether it was 10:30, 11, 12 o'clock at night, to be able to sit and just kind of decompress and talk to about it. And it was him."

Ohio State defensive line coach Mike Vrabel and defensive coordinator Luke Fickell discuss strategy during the Big Ten Championship Game between Ohio State and the Michigan State at Lucas Oil Stadium on Dec. 7, 2013.

When Urban Meyer was hired by Ohio State after the season, he ended up retaining Fickell and Vrabel – which is rare in coaching. Fickell coached the Buckeyes' defense up until he took the Cincinnati job before the 2017 season.

Vrabel coached the D-Line for a couple of years before opting to leave for the NFL's Houston Texans.

"It was like, 'OK, I felt like I've learned enough,' and I wanted to move on," Vrabel said.

"After being down there at one OTA," Fickell said. "I kind of looked at him and said, 'I think you are in the right spot. If you want to do this and continue to move forward, I think that you can be a head coach in five years.' That was just my opinion just by watching his presence and how people reacted to him."

Friends first, coaches second

For what it's worth, Fickell believes Vrabel could have "no doubt" been successful in college, too.

Vrabel feels the same about his friend and the NFL.

"Yeah, Luke could coach in this league," Vrabel said. "We've talked about it. But the thing that I always respect about Luke is that whether he had opportunities to go to other places or not, he did what was best for him and his family — and not just chase every job that came up or that somebody called him about. I always respected that."

Fickell, who has six children, has been linked before to pro opportunities. NFL.com reported in December that he had spoken to the Detroit Lions the year before "and the expectation within the league is Fickell will be in the mix for NFL jobs again in the upcoming hiring cycle, if he's interested."

If he's interested.

That could be a big 'if,' sounds like.

"(Vrabel) talked to me when he was down in Houston about, 'Hey, you need to get in the NFL. You need to come do this,'" Fickell said. "I don't know. I don't see myself being able to maybe transition as well as he did. ... The ability to have that presence – because he played 14 years and because he has three Super Bowl rings – I think as an outsider sometimes that becomes a little bit more difficult."

When it comes to Vrabel, Fickell kept going back to that word: "Presence."

Mike Vrabel, the reigning NFL Coach of the Year, has guided the Tennessee Titans to four straight winning seasons, including a 12-5 finish and No. 1 seed in the AFC playoffs in 2021.

He always had that, Fickell said. It's why he says his pal has become one of the most respected coaches in the NFL.

But Vrabel is still his friend. So while he'll tell me those kind words, he's not saying them once Vrabel joins the Zoom call.

I ask, do they brag on each other?

"I try to help Luke recruit. I try to praise that program as much as I can," said Vrabel, joking that he'll listen to interviews and Fickell doesn't do the same.

He's wrong about that, though. I'd just heard it.

"There's not as many tight connections that are going to truly last in a lifetime," Fickell said. "... I cherish the unique ones that you know won't change no matter what, whether it's 15, 20 years down the road.

"For me, he's one of those guys."

TITANS HC MIKE VRABEL NAMED AP 2021 NFL COACH OF THE YEAR AT NFL HONORS BEFORE SUPER BOWL LVI

BY JIM WYATT TENNESSEETITANS.COM FEBRUARY 10, 2022

LOS ANGELES – Titans head coach Mike Vrabel on Thursday night was named 2021 NFL Coach of the Year by the Associated Press.

Vrabel was recognized at the NFL Honors here in Los Angeles just three days before Super Bowl LVI.

"It is an honor and a privilege to play and coach in this league," Vrabel said on stage. "And having coached in the Pro Bowl (last week), I know our game is in good hands. My job and every coach's job is to teach, develop and to make a connection, and to make an impact.

"I want to thank our owner, Amy Adams Strunk, and I want to thank my family. I want to thank my sons Tyler and Carter. I want to thank my best friend — I want to thank (John Streicher) 'Stretch' (the team's Coordinator of Football Development). This is a reflection of our 91 players that helped us win 12 games, and our coaching staff. Thank you, and this is a pleasure."

Last month, Vrabel was also named 2021 Coach of the Year by the Professional Football Writers of America (PFWA).

Vrabel guided the Titans to a record of 12-5 during the regular season. Vrabel's Titans captured the AFC's No.1 seed for the first time since the 2008 season. The 12 wins in the regular season were the most for the franchise since 2008, when the Titans finished 13-3.

During a zoom interview after the presentation, Vrabel discussed the strong culture in Tennessee while working alongside General Manager Jon Robinson. The Titans announced on Tuesday they'd

agreed to a contract extensions with Vrabel, who was hired before the 2018 season, and Robinson, the team's GM since 2016.

"I think it is about the people that we bring in, and it is also about our leaders," Vrabel said. "Everybody talks about culture, and the thing that I tell our football team is we are going to define our culture by what we look like when we are at our worst. Because it is easy to say everybody has a great culture when you are winning. But when you go through struggles and maybe you lose a couple of games in a row, that is maybe when I take a peek and see what our culture looks like. I am excited about it because we have had adversity and we've been able to persevere through that."

Vrabel said Amy Adams Strunk "demands the best of Jon and myself, but she let's us do our jobs."

"If there's things that she wants, she will tell us, and obviously we do it," Vrabel said. "But she allows Jon and I to do our jobs, she trusts us to work through things, to have conversations about personnel, and about the direction of the team. ... She's given us the resources to continue to build meeting rooms and classrooms (at the facility) to help team our players. I can't say enough about her and her family."

Vrabel's Titans won the AFC South for the second straight season in 2021, and the organization made its third consecutive postseason appearance in his four seasons as head coach.

The Titans used 91 players during the 2021 season, an NFL record for a non-strike season.

Vrabel's overall record since taking over as coach of the Titans is 44-27, including regular season and playoffs. In 2021, Vrabel tied Jack Pardee for the most total wins by a head coach in his first four seasons with the organization. In Pardee's first four seasons as head coach from 1990 through 1993, the Oilers were 43-26, including playoffs. Of all Titans/Oilers head coaches with

at least four seasons with the franchise, Vrabel's career winning percentage ranks the highest.

On several occasions Thursday night, Vrabel thanked those around him.

He said coaching – and playing – is a commitment from everyone, so everyone shares in success.

"That goes for the coaching staff, and their families," Vrabel said. "And I always tell our players: Go back and look when we lost to the Jets, the number of people that texted you after that game. Because everybody texts you when you win, but nobody texts you when you lose and says, 'Hey, hang in there. You'll get them next week.' But that's what our families do, and that's what our kids do.

"So, I am always reminding that to our players: Not too many people remember you when you lose, or text you when you lose, and (the families) are in it for the long haul."

RASHAD WEAVER

BIGGER STRONGER OLB RASHAD WEAVER ANXIOUS TO SEE HIS HARD WORK PAY OFF ON FIELD FOR TITANS

BY JIM WYATT TENNESSEETITANS.COM JULY 5, 2023

NASHVILLE – Rashad Weaver chuckled when asked what he sees when he looks at his rookie photos.

"The boy looks a little frail," Weaver said with a smile. "He looks a little slender."

The Titans outside linebacker doesn't look that way now.

With some hard work – he spent a good chunk of his offseason working with a trainer known as "Monster Maker" – Weaver feels bigger and stronger than ever.

But it didn't come easy.

"That entails workouts for three hours in the weight room, where you lay on the ground and say: 'I hate this' every day," Weaver said. "And on the off days you go run hills, 50-yard sprints up the hills that's working your speed and your leg strength and your drive.

"But I know it's working, because I can feel the difference. And, the easiest way to know something is working is when you see the difference or other people see the difference in you and they make remarks about you.

"For someone like me, it just makes me want to keep going."

Weaver, a fourth-round draft pick by the Titans in 2021 who is now heading into his third NFL season, is looking to make a bigger difference for the team in 2023.

He plans to do it by taking advantage of the work he's put in away from the facility, combined with the work during the team's offseason program, including OTAs and minicamp.

A 6-foot-4, 259-pounder, Weaver played in 16 games for the Titans in 2022, and he totaled 5.5 sacks, 39 quarterback pressures, and 27 tackles. It came one season after his rookie year was cut short after just two regular season games because of a broken leg that had him getting around on a scooter for a long stretch.

When last season ended, Weaver said he went into "hibernation mode," sleeping for nearly two weeks to let his exhausted body recover.

He then went to work.

Weaver said most of his focus this offseason has been on his lower body strength, although he'd packed some muscle mass on his upper body as well while working at an old gym in Fort Lauderdale, Florida, before returning to Nashville to work at Ascension Saint Thomas Sports Park.

And when he watched film of himself this offseason, he took notes.

What he saw was a guy who wasn't always able to finish because of what he felt was a lack of lower body strength. Surgeries in recent years to repair a torn ACL and then the broken leg proved to be big hurdles.

"The biggest thing for me (to focus on) was strength, and that's where I put a lot of work in this offseason," Weaver said. "I'd never been a huge weight room guy, but coming off leg injuries in the past, those are things that knock your leg strength back.

"So now I can go out here and really bully guys and have play strength and play through contact and finish a lot of things that were really just right there last year, and really be better overall. ... These are grown men out there."

Weaver now feels like he's one of those grown men.

Heading into Year 3, he looks and feels more explosive.

He wants to see it play out on the field.

"I made it here for a reason," Weaver said. "So, it's up to me to do what I do with the opportunity."

TITANS AGREE TO TERMS WITH TE TREVON WESCO ON A ONE-YEAR DEAL

BY JIM WYATT TENNESSEETITANS.COM MARCH 31, 2023

NASHVILLE – The Titans have agreed to terms with veteran tight end Trevon Wesco on a one-year deal.

Wesco, drafted in the fourth round of the 2019 NFL Draft by the Jets, has played in 54 games over the past four seasons, with 13 starts.

The 6-foot-3, 267-pounder played in 2022 for the Chicago Bears after playing his first three NFL seasons with the Jets.

Wesco, who played college football at Lackawanna College and West Virginia, has caught eight passes for 113 yards in the NFL. He caught two passes for 26 yards while playing in 14 games, with one start, last year with Chicago.

Wesco, regarded as a sturdy blocker, also has experience as a fullback.

During his final season as West Virginia, Wesco was an all-Big 12 first team selection after making 26 catches for 366 yards, averaging 14.1 yards per catch, and one touchdown. He overlapped with Titans assistant Tony Dews at West Virginia for a season. Dews is now tights ends coach with the Titans after previously serving as running backs coach under head coach Mike Vrabel.

THIS RECEIVER TOOK A DIFFERENT ROUTE

BY DAVID BOCLAIR SI.COM JANUARY 19, 2022

NASHVILLE – Nick Westbrook-Ikhine readily admits it. He had a Plan B.

His first choice was to play football for a living, but he was not convinced it would happen. It did not help that he was not selected in the 2020 NFL Draft following a productive career at Indiana University.

"There was a time I was interviewing for jobs while finishing up my senior year at IU where [I thought] I just have to have that backup," he said. "You never know what is going to happen. But I knew I was going to have an opportunity and just figured I would make the best of what I have. That's really all I could ask for – to have this opportunity."

To say that he has made the most of it would be an understatement.

There were 35 wide receivers selected in the 2020 NFL Draft, and the Titans did not take any of them. Instead, franchise officials covered their bases with four undrafted players at that spot (they did not sign more than two at any other position). Krisitian Wilkerson (Southeast Missouri State) has appeared in four games with the New England Patriots, and Mason Kinsey (Berry College) made his NFL debut with the Titans this season but has not seen the field since. Kyle Williams (Arizona State) has never played in a game.

Westbrook-Ikhine, on the other hand, has played 30 out of a possible 33 games and has progressed from a special teams performer to a role player on offense to his current role as a significant contributor in the passing game. He was the Titans' second-leading receiver this season with 38 receptions for 476 yards and four touchdowns. In the three games A.J. Brown spent on injured reserve,

NICK WESTBROOK-IKHINE

it was Westbrook-Ikhine who played more snaps than any of the team's other wide receivers.

Only 19 of wide receivers drafted in 2020 have caught more passes through their first two seasons than Westbrook-Ikhine, who has 41 for 509 yards and four touchdowns. Just 14 have more touchdown passes.

"There's definitely times I'm sitting at the house and I kind of realize the position I'm at and the blessing I have to be on this team (and) have a role – a solid role – on this team," Westbrook-Ikhine said. "Yeah, I'm definitely proud of what I've been able to accomplish."

That road from obscurity to importance makes Westbrook-Ikhine the exception Saturday when the Titans host the Cincinnati Bengals in a matchup that features a handful of sure-things – or as close to it as you can get.

Combined, the offenses include two wide receivers who were top 10 overall picks – Tennessee's Julio Jones (sixth, 2011) and Cincinnati's Ja'Marr Chase (fifth, 2021) – and three others who were second-round selections – Tennessee's A.J. Brown (2019) and Cincinnati's Tee Higgins (2020) and Tyler Boyd (2016).

All of them have lived up to expectations. Jones, Brown and Boyd have multiple 1,000-yard seasons to their credit, and Jones is one of the NFL's all-time leading receivers. Higgins topped 1,000 receiving yards for the first time this year, and Chase set an NFL rookie record with 1,455 this season.

Westbrook-Ikhine won't be mentioned in the same breath as any of them anytime soon, but – in the most literal sense – he absolutely is in their league.

"We have always had confidence in (Westbrook-Ikhine)," coach Mike Vrabel said. "I think he has developed. ... He blocks for us. He plays on special teams. He knows multiple positions. Those types of players are very valuable to a team."

Even if they are not obvious choices from the outset.

Or, if they question whether they belong every now and then. Westbrook-Ikhine, for example, admits to occasional insecurity about his career choice.

"I feel like that's just a natural human thing," he said. "Doubt creeps in at times. I feel like it kind of shows its head when you play poorly because there's doubt in your mind. I just have to kind of roll with those punches and realize what God put me on this earth to do – this gift and talent he gave me – and try to use it to the best of my ability."

JOSH WHYLE

TITANS SELECT CINCINNATI TE JOSH WHYLE IN FIFTH ROUND OF SATURDAY'S NFL DRAFT

BY JIM WYATT TITANS ONLINE APRIL 30, 2023

NASHVILLE – The Titans selected Cincinnati tight end Josh Whyle in the fifth round of Saturday's NFL Draft.

Whyle, selected with the 147th overall pick, is an athletic big man who proved in college he can make plays, scoring 15 touchdowns.

Whyle said he met Titans head coach Mike Vrabel several times in the past year, as Whyle's former college coach, Luke Fickell, was roommates with Vrabel at Ohio State.

"It was a good conversation (with Coach Vrabel)," Whyle said of his draft day call. "When that call came, I don't even know if he could understand what I was saying. My heart was pounding. It was a pretty cool moment. ... We're both just excited for me to get down there and contribute any way I can to the team.

"(The Titans) like the idea that I can do a little bit of both – I can be an in-line blocker, and they can spread me out to be able to catch the ball. Not only that, but I think I have good special teams value."

Whyle (6-6 ½, 248), a former receiver who switched to tight end, caught 32 passes for 326 yards and three touchdowns last season for the Bearcats. He caught 88 passes for 1,062 yards for 15 touchdowns in his college career. He was a first-team All-American Athletic Conference performer in 2022, when he played in 12 games, with 10 starts.

Whyle caught six touchdowns in both 2020 and 2021.

Whyle ranked 78th on Bruce Feldman's 2022 Freaks List for The

Athletic (4.65 in the 40, 35.5" vertical, 10'3" broad, 20 mph on GPS, 16 reps of 225).

"I'm 6-6, 250 and I think I can move really well," Whyle said. "Growing up I played every sport you can imagine. My parents started me out in gymnastics when I was young, but I played basketball and football throughout high school. Football is something that I've always been good at, and it's something I've always found fun, which I think is really important.

"If you are going to play this game and make a career out of it, you have to have fun with it."

MALIK WILLIS

TO UNDERSTAND TENNESSEE TITANS' MALIK WILLIS, START WITH HUGH FREEZE'S 'OH MY GOSH' MOMENT

BY BEN ARTHUR THE TENNESSEAN MAY 22, 2022

Hugh Freeze wanted to pull his hair out.

The Liberty Flames football coach watched his team go through a redzone drill during practice. That's when his star quarterback, Malik Willis, threw an interception. A defensive lineman tipped the pass and a defensive back scooped it up.

Freeze, fuming, saw Willis go over to the defense and congratulate the two players responsible for the turnover. He told them how great of a job they just did.

Then Willis came over to his frustrated coach. And like the countless other times Freeze has been angry, his quarterback just placed his arm around him:

We'll make the next one, coach. Well make the next one.

"While it may drive me crazy, it made everybody in that locker room want to follow him and want to be around him," Freeze said. "He has this attractive humility about him to where it was never really about him. It doesn't mean he's not competitive. ... He's just got that rare quality in today's time where he's not seeking others' approval."

Willis' former coaches and trainers who spoke to The Tennessean described the Tennessee Titans third-round rookie as joyful with a magnetic aura.

It offered a glimpse into the personality of the man the Titans drafted as their potential quarterback of the future. Willis will sit behind veteran incumbent Ryan Tannehill for at least a season.

'He sets the temperature for the room'

John Ford recalled the mornings during the 2016 high school football season.

The coach at Roswell High School in Georgia at the time, Ford and his staff would hold meetings, watch film and plan practice at the field house. And every day, no matter what, Willis stuck his head through the door, smiling and grinning earto-ear:

Hey, coaches. How are you doing?

"He had such a great demeanor at all times," said Ford. "Always smiling. Always connecting with others. Making others around him feel better.

"He's not a thermometer. He's a thermostat," added Ford. "He sets the temperature for the room and always does it with tremendous joy. ... If you have a bad day around Malik Willis, there's something wrong with you."

In college, Willis went on quarterback retreats during spring break. The group – which featured future first-round draft picks Dwayne Haskins, Justin Fields and Trey Lance – would spend a week in Los Angeles or Miami to train daily.

"Even amongst a group of peer, elite quarterbacks, he was always the one people gravitated to," said Sean McEvoy, a private quarterback coach who has worked with Willis since he was a junior in high school.

Willis is "mild-mannered" until you get him talking about something he's passionate about, McEvoy explained. Football, golf, music and video games are some of those passions.

On those topics, he'll go from just hanging out to leading the conversation.

"Very much likes to think through things," McEvoy said. "He likes to process. I think he's very thoughtful in opinions he expresses. Like he wants to feel he's wrapped his head around (a concept) before he'll give an opinion on a topic.

"I think it's very similar to the way he processes things on the football field."

Developing as a quarterback

When Willis arrived at Liberty in 2019, the NFL was the furthest thing from Freeze's mind when assessing his new quarterback.

The Flames knew he could run. They felt confident they could win games with him. But he attempted just 14 passes in two years before transferring from Auburn. His limited snaps focused on his running skills. The biggest unknown was whether Willis could be a functional passer.

He was on the scout team his first year at Liberty, ineligible to play as a transfer. By spring 2020, Willis was an "average" practice player still learning the offense and honing his mechanics, according to Freeze.

Then came the following season.

"We get to the fall and turn the lights on and five games in you're thinking, 'Oh my gosh,'" Freeze said. "He's got something to him."

Freeze, a college coach for 13 years, including five seasons at Ole Miss in which he beat Alabama twice, said Willis can make "every throw" and has the best arm strength of any player he's ever coached. Coupled with his running ability, he said Willis has a skillset similar to Lamar Jackson and Josh Allen, though he prefaced with, "I'm certainly not saying he's ready to be in a sentence with those guys."

In two seasons at Liberty, Willis completed 62.4% of his passes for 5,117 yards, 47 touchdowns with 18 interceptions. He also had 338 carries for 1,822 yards and 27 TDs for the Flames.

"His arm is dynamic," said Quincy Avery, a top quarterback trainer who works with Willis. "He has an ability to extend plays and do so much with his legs that, as a young quarterback trying to figure things out, he's going to have the ability to do some things that are going to allow him to be successful, even if he doesn't understand every single defense you're throwing at him."

There's the potential that made Willis a potential first-round pick – and there's the concerns that caused him to fall to the Titans in the third round.

He took a lot of sacks at Liberty, finishing No. 1 in the FBS with 51 in 2021. The 18 interceptions came in 23 starts for the Flames.

Freeze said the sacks weren't Willis' fault, proclaiming his team "just didn't protect well" and if not for Willis, the sack numbers would've been "double."

As for the interceptions, Freeze said there were some "bad ones." But there were too many good reads and throws to be overly concerned, Freeze explained.

"You can take a cut-up of his two years (at Liberty) and you can pull those and certainly make your case to be negative with him," said Freeze, "but I guarantee you I can pull 10 times that many where you say, 'Oh, wow. What a throw."

Freeze described Willis' growth as a passer at Liberty "transformational." But his journey started at home in the Atlanta area, where he's worked with McEvoy since transferring from Westlake High School – where Cam Newton attended – to Roswell ahead of his senior year. Avery entered the picture early in his college career.

In high school, building consistency in Willis' throwing mechanics took priority. It was tightening up his upper-body arm motion. Tweaking his arm path to make it more efficient and free flowing. Making sure his full cleats were in the ground so he had a good base to generate consistent power.

In the pre-draft process, McEvoy and Avery built on the things he wasn't asked to do at Liberty. They dove into NFL concepts, studying coverages he'd face at the next level.

Avery said the knock on Willis for playing in Freeze's run-pass-option scheme is "overblown."

"There aren't a lot of guys in college who do necessarily the same things that they're going to be doing in the NFL," said Avery. "It's just, 'How quickly are they going to pick up the playbook?' And I think he is really smart and will be fine."

Liberty head coach Hugh Freeze looks towards his team during the second half of an NCAA college football game against Mississippi in Oxford, Miss., Saturday, Nov. 6, 2021. Mississippi won 27-14. (AP Photo/Rogelio V. Solis)

But Freeze said he'll need to speed up his reads, as he'll face faster and more athletic defenders at the NFL level. McEvoy wants to see his consistency as a pocket passer improve; knowing when to use his athleticism versus when to just check the ball down and take the yards he can get.

After operating primarily out of the shotgun at Liberty, Willis will play more under center for the Titans. He had exchange issues on the first day of rookie minicamp earlier this month, though it was clean the following day.

"I just expect myself to come to work every day as long as God wakes me up," Willis said at rookie minicamp. "Just come out here and enjoy myself and try to be the best player I can be. Fight through the mistakes, fight through the successes.

"Either way it goes, you got to stay calm, cool and collected."

'It's a game at the end of the day'

Willis backed up Jarrett Stidham for two seasons at Auburn. Then he was the odd-man out in the competition to replace him in spring 2019, leading him to the transfer portal.

A three-star recruit in the 2017 class, Willis was listed as an "athlete" by major recruiting sites. Virginia Tech, where he initially committed, wouldn't give him a chance to play quarterback, according to Ford. People constantly told him to try receiver and defensive back. He wasn't a quarterback full-time until his senior year of high school.

But Willis always knew he was a quarterback.

"You got somebody who plays receiver or plays safety or plays something (else) that you could put at quarterback and win. But I was the opposite," explained Willis. "I was a quarterback that could play (other positions). ... So it wasn't really a conviction. It's an identity. It's what I am."

What he is, too, is a "kid at heart," Freeze said.

Like how he maneuvered the question about his relationship with Tannehill, who had made headlines saying it's not his job to mentor Willis.

When first asked about Tannehill's comments, Willis said "what comment?" before laughing and saying "everything's cool," diffusing what had become a hotbutton narrative in the NFL.

"It's a game at the end of the day," said Willis. "I mean, it's a very important game to a lot of people, but it's a game at the end of the day. You go through way worse stuff in life. You have to understand that and be resilient as a person outside of football. I feel like when it comes to football, you just have to be strong minded and understand it's not your identity.

"I feel like you're supposed to use this platform for something," he continued. "I use it for God."



TENNESSEETITANS A BRIDGED HISTORY

UPDATED THROUGH DEC. 24, 2023
THE NON-ABRIDGED HISTORY IS AVAILABLE
IN THE 2023 TITANS MEDIA GUIDE

E AFC SOUTH

DATE	OPPONENT	SCORE	W/L	ATT
Sept. 11	N.Y. GIANTS	20-21	L	67,805
Sept. 19	at Buffalo	7-41	L	70,683
Sept. 25	LAS VEGAS	24-22	W	68,649
Oct. 2	at Indianapolis	24-17	W	65,781
Oct. 9	at Washington	21-17	W	51,836
Oct. 23	INDIANAPOLIS	19-10	W	69,459
Oct. 30	at Houston	17-10	W	68,467
Nov. 6	at Kansas City	17-20	L (OT)	73,475
Nov. 13	DENVER	17-10	W	69,240
Nov. 17	at Green Bay	27-17	W	77,506
Nov. 27	CINCINNATI	16-20	L	69,441
Dec. 4	at Philadelphia	10-35	L	69,879
Dec. 11	JACKSONVILLE	22-36	L	68,409
Dec. 18	at L.A. Chargers	14-17	L	70,240
Dec. 24	HOUSTON	14-19	L	66,634
Dec. 29	DALLAS	13-27	L	69,292
Jan. 7	at Jacksonville	16-20	L	70,050
		TITAI	NS	OPP

	TITANS	OPF
Total First Downs	277	339
Rushing	104	93
Passing	153	215
Penalty	20	31
3rd Down: Made/Att	80/219	77/225
3rd Down Pct.	36.5	34.2
4th Down: Made/Att	9/17	19/26
4th Down Pct.	52.9	73.1
Possession Avg.	29:16	30:44
Total Net Yards	5045	5978
Avg. Per Game	296.8	351.6
Total Plays	992	1100
Avg. Per Play	5.1	5.4
Net Yards Rushing	2131	1307
Avg. Per Game	125.4	76.9
Total Rushes	487	390
Net Yards Passing	2914	467
Avg. Per Game	171.4	274.8
Sacked/Yards Lost	49/313	39/26
Gross Yards	3227	493
Att./Completions	456/285	671/439
Completion Pct.	62.5	65.4
Had Intercepted	11	14
Punts/Average	90/53.1	84/45.
Net Punting Avg.	90/44.0	84/40.
Penalties/Yards	111/956	115/83
Fumbles/Ball Lost	23/12	19/0
Touchdowns	34	4
Rushing	16	9
Passing	16	29
Returns	2	

BY PERIODS Team Opponents		83 57	121 103		7 3		T 0 3	298 359
SCORING	TD	RU	PA	RT	PAT	FG	s	TP
Bullock	0	0	0	0	28/28	17/20	0	79
Henry	13	13	0	0			0	78
Hilliard	4	0	4	0			0	24
Okonkwo	3	0	3	0			0	20
Westbrook-Ikhine	3	0	3	0			0	18
Burks	2	0	1	1			0	12
Hooper	2	0	2	0			0	12
Tannehill	2	2	0	0			0	12
Woods	2	0	2	0			0	12
Shudak	0	0	0	0	1/1	3/4	0	10
Adams	1	0	0	1			0	6
Swaim	1	0	1	0			0	6
Willis	1	1	0	0			0	6
Lambo	0	0	0	0	3/4	0/0	0	3
Team	34	16	16	2	32/33	20/24	0	298

2-Pt Conversions: Okonkwo, TM 1-1, OPP 3-7

FUM/Lost: Henry 6/3, Dobbs 4/2, Tannehill 3/2, Willis 3/2, Philips 2/2, Board 1/0, Hooker 1/0, Kinsey 1/0, Thompson 1/0, Woods 1/1

RUSHING	No	Yds	Avg	Lg	TD
Henry	349	1538	4.4	56	13
Hilliard	22	145	6.6	30	0
Willis	27	123	4.6	17	1
Tannehill	34	98	2.9	17	2
Haskins	25	93	3.7	12	0
Burks	4	47	11.8	20	0
Dobbs	8	44	5.5	11	0
Ward	5	25	5.0	12	0
Chestnut	9	12	1.3	5	0
McMath	1	4	4.0	4	0
Okonkwo	3	2	0.7	6	0
Team	487	2131	4.4	56	16
Opponents	390	1307	3.4	68	9

ASUN (7-	10	REGU	LAR	SEAS	ON) •	2ND	PLAC
RECEIVING			No	Yds	Avg	Lg	TD
Woods			53	527	9.9	41	2
Hooper			41	444	10.8	24	2
Burks			33	444	13.5	51	1
Henry			33	398	12.1	69	0
Okonkwo			32	450	14.1	48	3
Westbrook-Ikhir	ne		25	397	15.9	63t	3
Hilliard	-		21	177	8.4	31	4
Swaim			12	58	4.8	13	1
Haskins			11	57	5.2	10	0
Philips			8	78	9.8	21	0
Conley			4	46	11.5	27	0
Hollister			3	54	18.0	27	0
Chestnut			3	41	13.7	33	0
McMath			2	40	20.0	39	0
Ward			2	7	3.5	4	0
Board			1	6	6.0	6	0
Kinsey			1	3	3.0	3	0
			285	3227	11.3	69	16
Team			439	4935	11.2	75t	29
Opponents			433	4333	11.2	750	29
INTERCEPTIO	NS		No	Yds	Avg	Lg	TD
Byard			4	57	14.3	28	0
Long			2	4	2.0	4	0
Adams			1	76	76.0	76t	1
Gibbens			1	7	7.0	7	0
McCreary			1	4	4.0	4	0
Mitchell			1	1	1.0	1	0
Fulton			1	0	0.0	0	0
Hooker			1	0	0.0	0	0
Kalu			1	0	0.0	0	0
Tart			11	0	0.0	0	0
Team			14	149	10.6	76t	1
Opponents			11	179	16.3	43t	1
PUNTING	No	Yds	Avg		ТВ	In	Lg B
Stonehouse	90	4779	53.1	44.0	9	30	74 0
Team	90	4779	53.1	44.0	9	30	74 0
Opponents	84	3789	45.1	40.5	4	32	69 0
PUNT RETURN	IS	No	FC	Yds	Avg	Lg	TD
Board		14	5	147	10.5	19	0
Woods		11	14	90	8.2	21	0
Philips		5	2	62	12.4	46	0
Hilliard		2	0	4	2.0	4	0
Kinsey		2	3	0	0.0	0	0
Hooker		1	0	0	0.0	0	0
Thompson		1	0	0	0.0	0	0
Team		36	24	303	8.4	46	0
Opponents		59	11	636	10.8	27	0
KICKOFF RET	URN	s	No	Yds	Avg	Lg	TD
Haskins			19	414	21.8	37	0
Chestnut			10	215	21.5	33	0
Board			4	82	20.5	22	0
Cannon			2	33	16.5	19	0
					23.0	23	0
			1	23			
Hilliard			1 1	23 25			
Hilliard Ward			1	25	25.0	25	0
Hilliard							
Hilliard Ward Team Opponents			37 32	792 648	25.0 21.4 20.3	25 37 54	0 0 0
Hilliard Ward Team Opponents FIELD GOALS			1 37 32 1-19	25 792 648 20-29	25.0 21.4 20.3 30-39	25 37 54 40-49	0 0 0
Hilliard Ward Team Opponents			37 32	792 648	25.0 21.4 20.3	25 37 54	0 0 0

Chestnut	10	215	21.5	33	0
Board	4	82	20.5	22	0
Cannon	2	33	16.5	19	0
Hilliard	1	23	23.0	23	0
Ward	1	25	25.0	25	0
Team	37	792	21.4	37	0
Opponents	32	648	20.3	54	0
FIELD GOALS	1-19	20-29	30-39	40-49	50+
Bullock	0/0	5/5	5/5	6/8	1/2
Shudak	0/0	1/1	2/3	0/0	0/0
Team	0/0	6/6	7/8	6/8	1/2

Jiluuak	0/0	1/ 1	2/3	0/0	
Team	0/0	6/6	7/8	6/8	
Opponents	0/0	7/7	10/10	6/7	
Bullock: (46G.23G.47N) () (48G) (4	4G) () (27G.28G.	38G.48G)

2/3

(48N,29G) (44G) (35G) () () (36G) () (51N) () (37G,29G) (51G,39G,41G)

(\$16,395,416) \$Mudak: () () () () () () () () () () (33G,35N,24G,38G) () () () () () () () OPP: () (49G,37G) (21G,32G,35G) (27G,51N) (50G) (50G) (43G) (23G,47N,28G) (39G) (39G) (47G,38G) () (37G,43G,33G) (43G) (25G,22G) (36G,45G) (26G,36G)

Autry 8, Simmons 7.5, Walker 7, Weaver 5.5, Dupree 4, Edwards 3, Tart 1.5, Cole 1, N. Jones 1, Okuayinonu 0.5 TM 39, OPP 49

TACKLES (Total-Assists-Solo)

Byard (106-69-37), Long Jr. (86-52-34), McCreary (85-70-15), Rice (63-36-27), Adams (60-42-18), Simmons (53-25-28), Cole (51-34-17), Fulton (48-35-13), Hooker (46-39-7), Mitchell (39-31-8), Kalu (38-20-18), Tart (34-20-14), Walker (32-23-9), Weaver (27-18-9), Autry (27-17-10), Gibbens (27-16-11), Avery (23-20-3), Cunningham (23-14-9), Strong (23-14-9), Dupree (18-14-4), Edwards Jr. (17-11-6), Schobert (16-12-4), Jones, N. (16-6-10), Mabin (13-10-3), Okuayinonu (11-3-8), Farley (10-9-1), Johnson Jr. (97-2), Reid (5-5-0), Amadi (5-4-1), Molden (5-4-1), Basham (5-1-4), Adeniyi (3-2-1), Jones, J. (2-2-0), Murchison (2-1-1), Tuszka (2-1-1), Jackson (1-1-0), Ray (1-1-0)

PASSING	Att	Cmp	Pct	Yards	Yds/Att	TD	Int	Lg	Sk/Yds	Rating
Tannehill	325	212	65.2	2536	7.80	13	6	69	33/238	94.6
Dobbs	68	40	58.8	411	6.04	2	2	39	6/26	73.8
Willis	61	31	50.8	276	4.52	0	3	48	10/49	42.8
Henry	2	2	100.0	4	2.00	1	0	3t	0/0	118.8
Team	456	285	62.5	3227	7.08	16	11	69	49/313	85.3
Opponents	671	439	65.4	4935	7.35	29	14	75t	39/264	93.0

USUAL STARTING LINEUP

Treylon Burks (16) Austin Hooper (81) WR Dennis Daley (71) Aaron Brewer (55) LG C Ben Jones (60) Nate Davis (64) Nicholas Petit-Frere (78) RG RT TE WR Chig Okonkwo (85) Robert Woods (2)

Ryan Tannehill (17) Derrick Henry (22)

DF DeMarcus Walker (95) Teair Tart (93) DT Jeffery Simmons (98) Bud Dupree (48) OLB ILB David Long Jr. (51) Zach Cunningham (41) Denico Autry (96) Roger McCreary (21) OLB СВ Kevin Byard (31) Amani Hooker (37) Kristian Fulton (26)

SPECIALISTS

Randy Bullock (14) Ryan Stonehouse (4) Robert Woods (2) Julius Chestnut (36)

Pro Bowl

GM: Jon Robinson (first 12 games); Interim GM: Ryan Cowden (last 5 games): Head Coach: Mike Vrabel

games); Head Coach: Mike Vrapel
Asst. Coaches: SHANE BOWEN (def. coordinator), TODD DOWNING (off.
coordinator), CRAIG AUKERMAN (ST), BRIAN BELL (sports performance
coordinator), CHASE BLACKBURN (assist. ST), SCOTT BOOKER
(safeties), KYLAN BUTLER (off. assistant); KEITH CARTER (OL), RYAN (safetes), KYLAN BUTLER (off. assistant); KEITH CARTER (OL), RYAN CROW (OLB), TONY DEWS (RB), ERIK FRAZIER (off. skill assist.), JASON HOUGHTALING (OL assist.), TIM KELLY (passing game coord.), BOBBY KING (ILB), ZAK KUHR (ILB assist.), CLINTON McMILLAN (DL assist.); ANTHONY MIDGET (secondary), ROB MOORE (WR), PAT O'HARA (OB), FRANK PIRAINO (director of sports performance), TYLER ROUSE (sports performance assist.), JIM SCHWARTZ (senior def. assist.), LUKE STECKEL (TE), JOHN STREICHER (coord. of football development), MIKE SILLI (JAM (assist.)) A TREFILLI WILLIAMS (DL). SULLIVAN (assist. OL), TERRELL WILLIAMS (DL)

AMERICAN FOOTBALL CONFERENCE STANDINGS

	AFC EAST	W	L	T	Pct
ı	Buffalo	13	3	0	.813
ı	* Miami	9	8	0	.529
ı	New England	8	9	0	.471
ı	New York Jets	7	10	0	.412
	AFC NORTH	W	L	T	Pct
ı	Cincinnati	12	4	0	.750
	* Baltimore	10	7	0	.588
ı	Pittsburgh	9	8	0	.529
	Cleveland	7	10	0	.412
ı	AFC SOUTH	W	L	T	Pct
	Jacksonville	9	8	0	.529
ı	Tennessee	7	10	0	.412
	Indianapolis	4	12	1	.265
	Houston	3	13	1	.206
ı	AFC WEST	W	L	T	Pct
	Kansas City	14	3	0	.824
ı	 Los Angeles Chargers 	10	7	0	.588
	Las Vegas	6	11	0	.353
	Denver	5	12	0	.294

NATIONAL FOOTBALL CONFERENCE STANDINGS

NFC EAST	W	L	Т	Pct
Philadelphia	14	3	0	.824
* Dallas	12	5	0	.706
* New York Giants	9	7	1	.559
Washington	8	8	1	.500
NFC NORTH	w	L	T	Pct
Minnesota	13	4	0	.765
Detroit	9	8	0	.529
Green Bay	8	9	0	.471
Chicago	3	14	0	.176
NFC SOUTH	W	L	Т	Pct
Tampa Bay	8	9	0	.471
Carolina	7	10	0	.412
New Orleans	7	10	0	.412
Atlanta	7	10	0	.412
NFC WEST	w	L	T	Pct
San Francisco	13	4	0	.765
* Seattle	9	8	0	.529
Los Angeles Rams	5	12	0	.294
Arizona	4	13	0	.235

2021 SEASON (12-5 REGULAR SEASON, O-1 PLAYOFFS) • IST PLACE AFC SOUTH

5.0 9.0

3.5

0

0

0

14

TD

2

0

0

3

0

0

Ω

0

0

0

22

TD

0

Ω

Ω 0

0

TD

0

0

TD 0

0

0

0

0

0/0

1/1

3/9

63 63 0

66 0

5

A.J. Brown

D. Evans

Opponents

Badgley

Opponents

FIELD GOALS Bullock

DATE	OPPONENT	SCORE	W/L	ATT
Sept. 12	ARIZONA	13-38	L	67,216
Sept. 19	at Seattle	33-30	W (OT)	68,585
Sept. 26	INDIANAPOLIS	25-16	W	67,914
Oct. 3	at N.Y. Jets	24-27	L (OT)	70,232
Oct. 10	at Jacksonville	37-19	W	58,282
Oct. 18	BUFFALO	34-31	W	69,419
Oct. 24	KANSAS CITY	27-3	W	69,484
Oct. 31	at Indianapolis	34-31	W (OT)	59,175
Nov. 7	at L.A. Rams	28-16	W	71,785
Nov. 14	NEW ORLEANS	23-21	W	69,414
Nov. 21	HOUSTON	13-22	L	67,395
Nov. 28	at New England	13-36	L	65,878
Dec. 12	JACKSONVILLE	20-0	W	67,808
Dec. 19	at Pittsburgh	13-19	L	59,521
Dec. 23	SAN FRANCISCO	20-17	W	69,361
Jan. 2	MIAMI	34-3	W	69,091
Jan. 9	at Houston	28-25	W	66,722
Jan. 22	Cincinnati	16-19	L	69,242

	TITANS	OPP
Total First Downs	362	331
Rushing	134	90
Passing	194	204
Penalty	34	37
3rd Down: Made/Att	103/236	77/210
3rd Down Pct.	43.6	36.7
4th Down: Made/Att	15/24	14/24
4th Down Pct.	62.5	58.3
Possession Avg.	32:40	27:20
Total Net Yards	5,822	5,607
Avg. Per Game	342.5	329.8
Total Plays	1133	1039
Avg. Per Play	5.1	5.4
Net Yards Rushing	2,404	1,438
Avg. Per Game	141.4	84.6
Total Rushes	551	368
Net Yards Passing	3,418	4,169
Avg. Per Game	201.1	245.2
Sacked/Yards Lost	47/327	43/316
Gross Yards	3745	4485
Att./Completions	535/359	628/395
Completion Pct.	67.1	62.9
Had Intercepted	14	16
Punts/Average	58/44.3	67/44.6
Net Punting Avg.	58/39.8	67/38.7
Penalties/Yards	103/973	118/1,070
Fumbles/Ball Lost	25/11	21/6
Touchdowns	49	38
Rushing	23	14
Passing	22	24
Returns	4	0

BY PERIODS		1	2		3		<u>T</u>	PTS
Team		61	167	6	5 12	0	6	419
Opponents		56	112	8	4 9	9	3	354
SCORING	TD	RU	PA	RT	PAT	FG	S	TP
Bullock	0	0	0	0	42/45	26/31	0	120
Henry	10	10	0	0			0	62
Tannehill	7	7	0	0			0	42
A.J. Brown	5	0	5	0			0	30
Westbrook-Ikhine	4	0	4	0			0	24
Pruitt	3	0	3	0			0	20
Firkser	3	0	2	1			0	18
Foreman	3	3	0	0			0	18
Swaim	3	0	3	0			0	18
Byard	2	0	0	2			0	12
Hilliard	2	2	0	0			0	12
Batson	1	0	1	0			0	6
Fitzpatrick	1	0	1	0			0	6
Ju. Jones	1	0	1	0			0	6
McNichols	1	0	1	0			0	6
Molden	1	0	0	1			0	6
Peterson	1	1	0	0			0	6
Rogers	1	0	1	0			0	6
Badgley	0	0	0	0	1/2	0/1	0	1
Team	49	23	22	4	43/47	26/32	0	419
Opponents	38	14	24	0	29/34	31/38	0	354

2-Pt Conversions: Henry, Pruitt, TM 2-2; OP 2-4

FUM/Lost: Tannehill 10/4, Rogers 4/1, Firkser 2/1, Foreman 2/1, Hilliard 2/1, Blasingame 1/1, Brewer 1/0, Henry 1/0, McMath 1/1, Westbrook-Ikhine 1/1

RUSHING	No	Yds	Avg	Lg	TD
Henry	219	937	4.3	76t	10
Foreman	133	566	4.3	35	3
Hilliard	56	350	6.3	68t	2
Tannehill	55	270	4.9	28	7
McNichols	41	156	3.8	14	0
Peterson	27	82	3.0	16	1
Batson	2	15	7.5	11	0

Riggingama			2	7	3.5	5	
Blasingame			3	6	2.0	3	
Sargent			2	4	2.0	2	
M. Johnson			2	-2	-1.0	5	
Woodside			6	-6	-1.0	-1	
Team			551	2,404	4.4	76t	
Opponents			368	1,438	3.9	58	
• •							
RECEIVING			No	Yds	Avg	Lg	
A.J. Brown			63	869	13.8	57t	
Westbrook-lkh	nine		38	476	12.5	46	i
Firkser			34	291	8.6	24	
Ju. Jones			31	434	14.0	51	
Swaim			31	210	6.8	26	
Rogers			30	301	10.0	39	
McNichols			28	240	8.6	27	
Hilliard			19	87	4.6	28	
Henry			18	154	8.6	16	
Pruitt			14	145	10.4	22	
Reynolds			10	90	9.0	12	
M. Johnson			9	160	17.8	50	
Foreman			9	123	13.7	39	
Fitzpatrick			5	49	9.8	18t	
Hollister			4	33	8.3	14	
Peterson			4	8	2.0	5	
Hudson			3	31	10.3	14	
Batson			2	15	7.5	13	
D. Evans			2	11	5.5	6	
McMath			2	8	4.0	9	
			2	4		5	
Blasingame				6	2.0	6	
Hooker			1 359 :		6.0		
Team				3,745	10.4	57t	
Opponents			395	4,485	11.4	68t	
INTERCEPTION	ONS		No	Yds	Avg	Lg	
Byard	UNS		5	66	13.2	24t	
			2				
Fulton			2	13	6.5	13	
Fulton Long			2	13 6	6.5 3.0	13 6	
Fulton Long R. Evans			2	13 6 1	6.5 3.0 0.5	13 6 1	
Fulton Long R. Evans Hooker			2 2 1	13 6 1 21	6.5 3.0 0.5 21.0	13 6 1 21	i
Fulton Long R. Evans Hooker Skrine			2 2 1 1	13 6 1 21 17	6.5 3.0 0.5 21.0 17.0	13 6 1 21 17	
Fulton Long R. Evans Hooker Skrine J. Brown			2 2 1 1	13 6 1 21 17 2	6.5 3.0 0.5 21.0 17.0 2.0	13 6 1 21 17 2	;
Fulton Long R. Evans Hooker Skrine J. Brown Molden			2 2 1 1 1	13 6 1 21 17 2	6.5 3.0 0.5 21.0 17.0 2.0 2.0	13 6 1 21 17 2 2t	: :
Fulton Long R. Evans Hooker Skrine J. Brown Molden Jenkins			2 2 1 1 1 1	13 6 1 21 17 2 2 0	6.5 3.0 0.5 21.0 17.0 2.0 2.0 0.0	13 6 1 21 17 2 2t	
Fulton Long R. Evans Hooker Skrine J. Brown Molden Jenkins Team			2 1 1 1 1 1 1	13 6 1 21 17 2 2 0	6.5 3.0 0.5 21.0 17.0 2.0 2.0 0.0	13 6 1 21 17 2 2t 0	
Fulton Long R. Evans Hooker Skrine J. Brown Molden Jenkins			2 2 1 1 1 1	13 6 1 21 17 2 2 0	6.5 3.0 0.5 21.0 17.0 2.0 2.0 0.0	13 6 1 21 17 2 2t	
Fulton Long R. Evans Hooker Skrine J. Brown Molden Jenkins Team Opponents	No	Vde	2 2 1 1 1 1 1 1 16 14	13 6 1 21 17 2 2 2 0 128 252	6.5 3.0 0.5 21.0 17.0 2.0 2.0 0.0 8.0 18.0	13 6 1 21 17 2 2 2 0 24 82	
Fulton Long R. Evans Hooker Skrine J. Brown Molden Jenkins Team Opponents PUNTING	No 47	Yds 2 105	2 2 1 1 1 1 1 1 1 16 14	13 6 1 21 17 2 2 0 128 252	6.5 3.0 0.5 21.0 17.0 2.0 2.0 0.0 8.0 18.0	13 6 1 21 17 2 20 0 24t 82	Lg
Fulton Long R. Evans Hooker Skrine J. Brown Molden Jenkins Team Opponents PUNTING Kern	47	2,105	2 2 1 1 1 1 1 1 16 14 Avg	13 6 1 21 17 2 2 0 128 252 Net	6.5 3.0 0.5 21.0 17.0 2.0 2.0 0.0 8.0 18.0	13 6 1 21 17 2 21 0 24 82	Lg 59
Fulton Long R. Evans Hooker Skrine J. Brown Molden Jenkins Team Opponents PUNTING Kern Townsend	47 11	2,105 465	2 2 1 1 1 1 1 1 16 14 Avg 44.8 42.3	13 6 1 21 17 2 2 0 128 252 Net 40.4 37.0	6.5 3.0 0.5 21.0 17.0 2.0 2.0 0.0 8.0 18.0 TB	133 66 11 211 177 22 210 241 82 In	Lg 59 63
Fulton Long R. Evans Hooker Skrine J. Brown Molden Jenkins Team Opponents PUNTING Kern Townsend Team	47 11 58	2,105 465 2,570	2 2 1 1 1 1 1 16 14 Avg 44.8 42.3	13 6 1 21 17 2 2 0 128 252 Net 40.4 37.0 39.8	6.5 3.0 0.5 21.0 17.0 2.0 2.0 0.0 8.0 18.0 TB	133 66 11 211 177 22 20 24t 82 In 18 2	Lg 59
Fulton Long R. Evans Hooker Skrine J. Brown Molden Jenkins Team Opponents PUNTING Kern Townsend	47 11	2,105 465	2 2 1 1 1 1 1 1 16 14 Avg 44.8 42.3	13 6 1 21 17 2 2 0 128 252 Net 40.4 37.0	6.5 3.0 0.5 21.0 17.0 2.0 2.0 0.0 8.0 18.0 TB	133 66 11 211 177 22 210 241 82 In	Lg 59 63 63
Fulton Long R. Evans Hooker Skrine J. Brown Molden Jenkins Team Opponents PUNTING Kern Townsend Team Opponents	47 11 58 67	2,105 465 2,570 2,986	2 2 1 1 1 1 1 16 14 Avg 44.8 42.3	13 6 1 21 17 2 2 0 128 252 Net 40.4 37.0 39.8 38.7	6.5 3.0 0.5 21.0 17.0 2.0 2.0 0.0 8.0 18.0 TB	133 66 11 21 17 22 21 00 24t 82 In 18 2 20 27	Lg 59 63 63 66
Fulton Long R. Evans Hooker Skrine J. Brown Molden Jenkins Team Opponents PUNTING Kern Townsend Team Opponents PUNT RETUE	47 11 58 67	2,105 465 2,570	2 2 1 1 1 1 1 16 14 Avg 44.8 42.3 44.6	13 6 1 21 17 2 2 0 128 252 Net 40.4 37.0 39.8	6.5 3.0 0.5 21.0 17.0 2.0 0.0 8.0 18.0 TB 1 1 2 5	133 66 11 211 177 221 00 241 82 In 18 2 20 27	Lg 59 63 66
Fulton Long R. Evans Hooker Skrine J. Brown Molden Jenkins Team Opponents PUNTING Kern Townsend Team Opponents PUNT RETUE Rogers	47 11 58 67	2,105 465 2,570 2,986 No	2 2 1 1 1 1 1 16 14 Avg 44.8 42.3 44.6 FC	13 6 1 21 17 2 2 0 128 252 Net 40.4 37.0 39.8 38.7 Yds 293	6.5 3.0 0.5 21.0 17.0 2.0 2.0 0.0 8.0 18.0 TB	133 66 11 21 17 22 21 00 24t 82 In 18 2 20 27	Lg 59 63 66
Fulton Long R. Evans Hooker Skrine J. Brown Molden Jenkins Team Opponents PUNTING Kern Townsend Team Opponents PUNT RETUE	47 11 58 67	2,105 465 2,570 2,986	2 2 1 1 1 1 1 16 14 Avg 44.8 42.3 44.6	13 6 1 21 17 2 2 0 128 252 Net 40.4 37.0 39.8 38.7	6.5 3.0 0.5 21.0 17.0 2.0 0.0 8.0 18.0 TB 1 1 2 5	133 66 11 211 177 221 00 241 82 In 18 2 20 27	Lg 59 63 63 66
Fulton Long R. Evans Hooker Skrine J. Brown Molden Jenkins Team Opponents PUNTING Kern Townsend Team Opponents PUNT RETUR Rogers Kinsey Team	47 11 58 67	2,105 465 2,570 2,986 No 30 0	2 2 1 1 1 1 1 16 14 44.8 42.3 44.6 FC 20 1	13 6 121 17 2 0 128 252 Net 40.4 37.0 39.8 38.7 Yds 293 0	6.5 3.0 0.5 21.0 17.0 2.0 2.0 0.0 8.0 18.0 TB 1 1 2 5	133 66 1 1 21 1 17 2 1 1 2 1 1 2 1 1 2 1 1 2 1 1 2 1 1 2 1 1 2 1 1 2 1 1 2 1 1 2 1 1 2 1 1 2 1	Lg 59 63 63 66
Fulton Long R. Evans Hooker Skrine J. Brown Molden Jenkins Team Opponents PUNTING Kern Townsend Team Opponents PUNT RETUR Rogers Kinsey	47 11 58 67	2,105 465 2,570 2,986 No 30 0	2 2 1 1 1 1 1 16 14 Avg 44.8 42.3 44.6 FC 20 1	13 6 1 21 17 2 2 0 128 252 Net 40.4 37.0 39.8 38.7 Yds 293 0	6.5 3.0 0.5 21.0 17.0 2.0 2.0 0.0 8.0 18.0 TB 1 1 2 5	133 66 1 1 21 1 17 21 20 24 82 20 27 Lg	Lg 59 63 63 66
Fulton Long R. Evans Hooker Skrine J. Brown Molden Jenkins Team Opponents PUNTING Kern Townsend Team Opponents PUNT RETUR Rogers Kinsey Team Opponents	47 11 58 67	2,105 465 2,570 2,986 No 30 0	2 2 1 1 1 1 1 16 14 42.3 44.8 42.3 44.6 FC 20 1 16	13 6 1 21 17 2 2 0 128 252 Net 40.4 37.0 39.8 38.7 Yds 293 0 292 223	6.5 3.0 0.5 21.0 17.0 2.0 2.0 8.0 18.0 TB 1 1 2 5 Avg 9.8 9.8 10.1	13 6 1 21 17 2 21 0 24 82 1n 18 2 20 27	Lg 59 63 66 66
Fulton Long R. Evans Hooker Skrine J. Brown Molden Jenkins Team Opponents PUNTING Kern Townsend Team Opponents PUNT RETUR Rogers Kinsey Team Opponents KICKOFF RE	47 11 58 67	2,105 465 2,570 2,986 No 30 0	2 2 1 1 1 1 1 16 14 44.8 42.3 44.6 FC 20 1	13 6 121 17 2 0 128 252 Net 40.4 37.0 39.8 38.7 Yds 293 0	6.5 3.0 0.5 21.0 17.0 2.0 2.0 0.0 8.0 18.0 TB 1 1 2 5	133 66 1 1 21 1 17 2 1 1 2 1 1 2 1 1 2 1 1 2 1 1 2 1 1 2 1 1 2 1 1 2 1 1 2 1 1 2 1 1 2 1 1 2 1	Lg 59 63 66
Fulton Long R. Evans Hooker Skrine J. Brown Molden Jenkins Team Opponents PUNTING Kern Townsend Team Opponents PUNT RETUR Rogers Kinsey Team Opponents	47 11 58 67	2,105 465 2,570 2,986 No 30 0	2 2 1 1 1 1 1 1 1 1 1 1 1 1 1 1 1 1 1 1	13 6 1 21 17 2 2 0 128 252 Net 40.4 37.0 39.8 38.7 Yds 292 223 Yds	6.5 3.0 0.5 21.0 17.0 2.0 2.0 0.0 18.0 18.0 TB 1 1 2 5 Avg 9.8 9.8 10.1 Avg	133 6 6 1 1 2 2 1 1 1 7 2 2 2 1 2 2 1 2 2 1 1 8 2 2 2 2 7 2 5 5 5 1 8 1 2 2 2 1 8 2 2	Lg 59 63 66
Fulton Long R. Evans Hooker Skrine J. Brown Molden Jenkins Team Opponents PUNTING Kern Townsend Team Opponents PUNT RETUR Rogers Kinsey Team Opponents KickOff RE Rogers Rogers	47 11 58 67	2,105 465 2,570 2,986 No 30 0	2 2 1 1 1 1 1 16 14 Avg 44.8 42.3 44.3 44.6 FC 20 1 1 16 No 14	13 6 1 21 17 2 2 0 128 252 Net 40.4 37.0 39.8 38.7 Yds 293 0 292 223 Yds 282	6.5 3.0 0.5 21.0 17.0 2.0 0.0 8.0 18.0 TB 1 1 2 5 Avg 9.8 10.1 Avg 20.1	133 6 6 1 1 2 1 1 7 2 2 2 2 1 1 8 2 2 2 2 2 1 1 8 2 2 2 2 7 5 5 5 1 8 4 1 2 2 3 7 3 7 3 7 3 7 5 1 8 1 1 1 1 1 1 1 1 1 1 1 1 1 1 1 1 1	Lg 59 63 63 66
Fulton Long R. Evans Hooker Skrine J. Brown Molden Jenkins Team Opponents PUNTING Kern Townsend Team Opponents PUNT RETUR Rogers Kinsey Team Opponents KICKOFF RE Rogers N. Johnson	47 11 58 67	2,105 465 2,570 2,986 No 30 0	2 2 1 1 1 1 1 1 16 14 Avg 44.8 42.3 44.6 FC 20 1 16 16 10 10 10 10 10 10 10 10 10 10 10 10 10	13 6 1 21 17 2 2 0 128 252 Net 40.4 37.0 39.8 38.7 293 0 292 223 Yds 282 179	6.5 3.0 0.5 21.0 17.0 2.0 0.0 8.0 18.0 TB 1 1 2 5 Avg 9.8 9.8 10.1 19.9	133 6 6 1 1 1 2 1 1 1 7 1 2 2 2 1 1 1 7 1 2 2 2 1 1 1 7 1 2 2 2 1 1 1 1	Lg 59 63 63 66
Fulton Long R. Evans Hooker Skrine J. Brown Molden Jenkins Team Opponents PUNTING Kern Townsend Team Opponents PUNT RETUR Rogers Kinsey Team Opponents KICKOFF RE Rogers M. Johnson Hilliard	47 11 58 67	2,105 465 2,570 2,986 No 30 0	2 2 1 1 1 1 1 1 1 1 1 1 1 1 1 1 1 1 1 1	13 6 1 21 17 2 2 2 0 128 252 Net 40.4 37.0 39.8 38.7 Yds 293 0 292 223 Yds 282 179 177	6.5 3.0 0.5 21.0 17.0 2.0 0.0 8.0 18.0 1 1 2 5 Avg 9.8 10.1 Avg 22.1	133 6 6 1 1 1 2 1 1 1 7 1 2 2 2 1 1 1 7 1 2 2 2 1 1 1 1	Lg 59 63 63 66
Fulton Long R. Evans Hooker Skrine J. Brown Molden Jenkins Team Opponents PUNTING Kern Townsend Team Opponents PUNT RETUF Rogers Kinsey Team Opponents KICKOFF RE Rogers M. Johnson Hilliard Batson McNichols	47 11 58 67	2,105 465 2,570 2,986 No 30 0	2 2 1 1 1 1 1 1 1 1 1 1 1 1 1 1 1 1 1 1	13 6 1 21 17 2 2 0 128 252 Net 40.4 37.0 39.8 38.7 Yds 292 223 Yds 282 277 80 31	6.5 3.0 0.5 21.0 17.0 2.0 2.0 0.0 8.0 18.0 1 1 1 2 5 Avg 9.8 10.1 19.9 22.1 16.0 15.5	133 6 6 1 1 2 1 1 7 2 2 1 2 1 2 2 1 2 2 2 2 2 2	Lg 59 63 63 66
Fulton Long R. Evans Hooker Skrine J. Brown Molden Jenkins Team Opponents PUNTING Kern Townsend Team Opponents PUNT RETUR Rogers Kinsey Team Opponents KICKOFF RE Rogers M. Johnson Hillilard Batson McNichols Blasingame	47 11 58 67	2,105 465 2,570 2,986 No 30 0	2 2 1 1 1 1 1 1 1 1 1 1 1 1 1 1 1 1 1 1	13 6 1 21 17 2 2 2 0 128 252 Net 40.4 37.0 39.8 38.7 Yds 293 0 292 223 Yds 282 179 80 31 12	6.5 3.0 0.5 21.0 17.0 2.0 0.0 18.0 18.0 1 1 2 5 5 4vg 9.8 10.1 4vg 22.1 16.0 15.5 15.5	133 6 6 1 1 1 1 1 1 1 1 1 1 1 1 1 1 1 1	Lg 59 63 63 66
Fulton Long R. Evans Hooker Skrine J. Brown Molden Jenkins Team Opponents PUNTING Kern Townsend Team Opponents PUNT RETUF Rogers Kinsey Team Opponents KICKOFF RE Rogers M. Johnson Hilliard Batson McNichols	47 11 58 67	2,105 465 2,570 2,986 No 30 0	2 2 1 1 1 1 1 1 1 1 1 1 1 1 1 1 1 1 1 1	13 6 1 21 17 2 2 0 128 252 Net 40.4 37.0 39.8 38.7 Yds 292 223 Yds 282 277 80 31	6.5 3.0 0.5 21.0 17.0 2.0 2.0 0.0 8.0 18.0 1 1 1 2 5 Avg 9.8 10.1 19.9 22.1 16.0 15.5	133 6 6 1 1 2 1 1 7 2 2 1 2 1 2 2 1 2 2 2 2 2 2	Lg 59 63 63 66

Bullock: () (33G.30G.24G.44N.36G) (32G) (44G.46G.36G.49N) (34G) (43G,38G) (34G,51G) (46G,44G) () (28G,36G,36G) () (44N) (47N,44G,29G) (26G,32G) (38G,44G) (23G,44G) (42N) TM: (46N) (33G,30G,24G,44N,36G) (32G) (44G,46G,36G,49N) (34G) (43G,38G) (34G,51G) (46G,44G) () (28G,36G, 36G) () (44N) (47N,44G,29G) (26G,32G) (38G,44G) (23G, 44G) (42N) **OPP:** (34G,43N) (31G) (43G,28G,24G,51N) (27G,22G) (53N) (24G,28G,52G) (42G,57N) (34G) (34G,22G,54G) (20G) (43G,24G,37G) (22G,37G,44G,53N,28G,52G) () (36G,56N,28G,46G,48G) (48G)(39G,53N) (31G)

40

0/0

በ/በ

812

5/5 12/12

12/12 0/0

20.3

12/12

9/9

37

8/13

8/14

7/8

Landry 12, Autry 9, Simmons 8.5, Dupree 3, Adeniyi 2.5, N. Jones 2.5, Peko 2, Roberson 1.5, Byard 1, (group) 1 TM 43, OPP 47

PASSING	Att	Cmp	Pct	Yards	Yds/Att	TD	Int	Lg	Sk/Yds	Rating
Tannehill	531	357	67.2	3,734	7.03	21	14	57t	47/327	89.6
A.J. Brown	2	0	0.0	0	0.00	0	0		0/0	39.6
M. Farley	1	1	100.0	6	6.00	0	0	6	0/0	91.7
Henry	1	1	100.0	5	5.00	1	0	5t	0/0	127.1
Team	535	359	67.1	3,745	7.00	22	14	57t	47/327	90.0
Opponents	628	395	62.9	4.485	7.14	24	16	68t	43/316	86.4

TACKLES (Total-Assists-Solo)

Byard (88-57-31), Landry (75-52-23), Long (75-46-29), Hooker (62-38-24), Molden (60-42-18), R. Evans (57-35-22), Jenkins (55-39-16), J. Brown (55-36-19), Simmons (54-42-12), Fulton (40-30-10), Cruikshank (38-27-11), Jackson (33-28-5), Autry (32-25-7), Rice (30-15-15), N. Jones (29-18-11), Cunningham (25-18-7), Dupree (17-13-4), Skrine (17-11-6), Tart (16-10-6), Adeniyi (11-8-3), Mabin (10-9-1), Peko (10-7-3), Roberson (10-6-4), Murchison (8-4-4), C. Jones (6-5-1), Simon (6-4-2), Cole (6-2-4), M. Farley (5-4-1), C. Farley (4-4-0), Borders (4-3-1), Dzubnar (4-1-3), McDougald (3-3-0), Strong (3-1-2), Ankou (3-3-0), Weaver (2-0-2), Bledsoe (1-1-0), A.J. Brown (1-1-0), Jo. Jones (1-0-1)

USUAL STARTING LINEUP

OFFENSE
WR A.J. Brown (11)
TE Geoff Swaim (87) Taylor Lewan (77) LG Rodger Saffold III (76) C RG Ben Jones (60) Nate Davis (64) David Quessenberry (72) RT WR Nick Westbrook-Ikhine (15) WR Julio Jones (2) Rvan Tannehill (17) QB Derrick Henry (22)

DEFENSE

Denico Autry (96) DE Teair Tart (93)

Jeffery Simmons (98) OLB ILB Bud Dupree (48) David Long Jr. (51) ΠR Rashaan Evans (54) Harold Landry III (58) Jackrabbit Jenkins (20) Amani Hooker (36) CB FS CB Kevin Byard (31) Kristian Fulton (26)

SPECIALISTS
K Randy Bullock (14)
P Brett Kern (6) PR Chester Rogers (80) Chester Rogers (80)

Pro Bowl All-Pro

GM: Jon Robinson; Head Coach: Mike Vrabel

Asst. Coaches: Shane Bowen (def. coordinator), Todd Downing (off. coordinator), Craig Aukerman (ST), Brian Bell (strength and conditioning assist.), Scott Booker (safeties), Keith Carter (OL), Ryan Crow (OLB), Tony Dews (RB), Matt Edwards (assist. ST), Erik Frazier (off. skill assist.), Mondray Gee (strength and conditioning assist.), Jim Haslett (ILB), Jason Houghtaling (assist. CJ., Zak Kuhr (assist. ILB), Anthony Migdy (secondary), Rob Moore (WR), Pat O'Hara (QB), Frank Piraino (strength and conditioning), Jim Schwartz (senior def, assist), Luke Steckel (TE), John Streicher (coordinator of football development), Mike Sullivan (assist. OL), Kenechi Udeze (assist. DL), Terrell Williams (DL)

AMERICAN FOOTBALL CONFERENCE STANDINGS

AFC EAST	w	L	Т	Pct
Buffalo	11	6	0	.647
* New England	10	7	0	.588
Miami	9	8	0	.529
New York Jets	4	13	0	.235
AFC NORTH	W	L	T	Pct
Cincinnati	10	7	0	.588
* Pittsburgh	9	7	1	.559
Cleveland	8	9	0	.471
Baltimore	8	9	0	.471
AFC SOUTH	W	L	T	Pct
Tennessee	12	5	0	.706
Indianapolis	9	8	0	.529
Houston	4	13	0	.235
Jacksonville	3	14	0	.176
AFC WEST	W	L	T	Pct
Kansas City	12	5	0	.706
* Las Vegas	10	7	0	.588
Los Angeles Chargers	9	8	0	.529
Denver	7	10	0	.412

NATIONAL FOOTBALL CONFERENCE STANDINGS

NFC EAST	W	L	Т	Pct
Dallas	12	5	0	.706
* Philadelphia	9	8	0	.529
Washington	7	10	0	.412
New York Giants	4	13	0	.235
NFC NORTH	W	L	Т	Pct
Green Bay	13	4	0	.765
Minnesota	8	9	0	.471
Chicago	6	11	0	.353
Detroit	3	13	1	.206
NFC SOUTH	W	L	T	Pct
Tampa Bay	13	4	0	.765
New Orleans	9	8	0	.529
Atlanta	7	10	0	.412
Carolina	5	12	0	.294
NFC WEST	W	L	T	Pct
Los Angeles Rams	12	5	0	.706
* Arizona	11	6	0	.647
* San Francisco	10	7	0	.588
Seattle	7	10	0	.412

2020 SEASON (II-5 REGULAR SEASON, O-1 PLAYOFFS) · IST PLACE AFC SOUTH

DATE	OPPONENT	SCORE	W/L	ATT
Sept. 14	at Denver	16-14	W	
Sept. 20	Jacksonville	33-30	W	
Sept. 27	at Minnesota	31-30	W	
Oct. 13	Buffalo	42-16	W	8,403
Oct. 18	Houston	42-36	W (OT)	10,166
Oct. 25	Pittsburgh	24-27	Ĺ	10,355
Nov. 1	at Cincinnati	20-31	L	9,712
Nov. 8	Chicago	24-17	W	13,871
Nov. 12	Indianapolis	17-34	L	13,949
Nov. 22	at Baltimore	30-24	W (OT)	
Nov. 29	at Indianapolis	45-26	W	12,464
Dec. 6	Cleveland	35-41	L	13,986
Dec. 13	at Jacksonville	31-10	W	15,896
Dec. 20	Detroit	46-25	W	13,797
Dec. 27	at Green Bay	14-40	L	
Jan. 3	at Houston	41-38	W	12,504
Jan. 10	Baltimore	13-20	L	14,029

	TITANS	OPP
Total First Downs	381	391
Rushing	142	113
Passing	203	247
Penalty	36	31
3rd Down: Made/Att	84/182	111/214
3rd Down Pct.	46.2	51.9
4th Down: Made/Att	10/16	15/26
4th Down Pct.	62.5	57.7
Possession Avg.	28:28	31:32
Total Net Yards	6343	6372
Avg. Per Game	396.4	398.3
Total Plays	1031	1076
Avg. Per Play	6.2	5.9
Net Yards Rushing	2690	1933
Avg. Per Game	168.1	120.8
Total Rushes	521	427
Net Yards Passing	3653	4439
Avg. Per Game	228.3	277.4
Sacked/Yards Lost	25/173	19/154
Gross Yards	3826	4593
Att./Completions	485/316	630/423
Completion Pct.	65.2	67.1
Had Intercepted	7	15
Punts/Average	50/45.1	45/47.7
Net Punting Avg.	50/40.1	45/41.8
Penalties/Yards	86/783	103/840
Fumbles/Ball Lost	15/5	21/8
Touchdowns	62	55
Rushing	26	18
Passing	33	36
Returns	3	1
DV DEDIODS 4	2 2 4	OT DTS

BY PERIODS Team Opponents		96 77	144 143	10			2	PTS 491 439
SCORING	TD	RU	PA	RT	PAT	FG	S	TP
Henry	17	17	0	0			0	104
Gostkowski	0	0	0	0	46/48	18/26	0	100
A. Brown	12	0	11	1			0	72
J. Smith	9	1	8	0			0	54
Sloman	0	0	0	0	5/5	2/2	0	11
Tannehill	7	7	0	0			0	46
C. Davis	5	0	5	0			0	30
Pruitt	3	0	2	1			0	18
Humphries	2	0	2	0			0	12
Batson	1	0	1	0			0	6
D. Evans	1	0	1	0			0	6
Firkser	1	0	1	0			0	6
Foreman	1	0	1	0			0	6
King	1	0	0	1			0	6
McNichols	1	1	0	0			0	6
Swaim	1	0	1	0			0	6
Westbrook-Ikhi	ine 0	0	0	0			0	2
Team	62	26	33	3	51/53	20/28	0	491
Opponents	55	18	36	1	42/47	21/23	1	439

2-Pt Conversions: Tannehill 2, Henry, Westbrook-Ikhine, TM 4-7,

FUM/Lost: Tannehill 6/1, Henry 3/2, A. Brown 2/1, Batson 1/0, Brinkley 1/0, C. Davis 1/1, Douglas 1/0

RUSHING	No	Yds	Avg	Lg	TD
Henry	378	2027	5.4	94t	17
Tannehill	43	266	6.2	45t	7
McNichols	47	204	4.3	20	1
Foreman	22	95	4.3	15	0
D. Evans	14	54	3.9	9	0
Batson	4	20	5.0	11	0
Woodside	7	10	1.4	18	0
Perry	2	9	4.5	6	0
Hooker	1	4	4.0	4	0
J. Smith	2	4	2.0	3	1
Humphries	0	0			0

I III-3 KEU	UL	AK DE	45JUI	I, UTI	PLA	410	ii . 12
Raymond			1	-3	-3.0	-3	0
Team				2690	5.2	94t	26
Opponents			427	1933	4.5	59	18
- - - - - - - - - - - - - -							
RECEIVING			No	Yds	Avg	Lg	TD
A. Brown			70	1075	15.4	73t	11
C. Davis			65	984	15.1	75t	5
J. Smith			41	448	10.9	63	8
Firkser			39	387	9.9	45	1
Humphries			23	228	9.9	23	2
Henry			19	114	6.0	53	0
Batson			12	100	8.3	18	1
McNichols			12	55	4.6	9	0
Raymond			9	187	20.8	61	0
Swaim			9	83	9.2	16	1
Pruitt			5	49	9.8	22t	2
Blasingame			4	39	9.8	16	0
Westbrook-lkh	ino		3	33	11.0	19	0
D. Evans	IIIC		2	27	13.5	24	1
Hollister			1	12	12.0	12	0
			1	5		12 5t	1
Foreman					5.0		
Tannehill			1 316	0 3826	0.0	75t	0 33
Team				3826 4593	12.1 10.9	75t 75t	33 36
Opponents			423	4593	10.9	751	36
INTERCEPTIO	NS		No	Yds	Avg	Lg	TD
Butler			4	111	27.8	68	0
Hooker			4	11	2.8	6	0
Fulton			1	44	44.0	44	0
Cruikshank			1	13	13.0	13	0
Joseph			1	5	5.0	5	0
Borders			1	0	0.0	0	0
J. Brown			1	0	0.0	0	0
Byard			1	0	0.0	0	0
Landry			1	0	0.0	0	0
T. Smith			0	5		5	0
Team			15	189	12.6	68	0
Opponents			7	81	11.6	25	0
PUNTING	No	Yds	Avg	Net	тв	In	Lg B
Kern	37	1695	45.8	41.5	3	22	66 0
Allen	8	404	50.5	40.0	1	0	65 0
Daniel	4	157	39.3	30.0	0	0	52 1
Team	50	2256	45.1	40.1	4	22	66 1
Opponents	45	2147	47.7	41.8	3	19	71 0
Opponents	43	2141	41.1	41.0	3	19	71 0
PUNT RETUR	NS	No	FC	Yds	Avg	Lg	TD
Raymond		23	11	208	9.0	40	0
Batson		0	11	0			0
Team		23	12	208	9.0	40	0
Opponents		20	13	171	8.6	57	0

Raymond	23	11	208	9.0	40	0
Batson	0	1	0			0
Team	23	12	208	9.0	40	0
Opponents	20	13	171	8.6	57	0
KICKOFF RETU	RNS	No	Yds	Avg	Lg	TD
Raymond		15	275	18.3	30	0
Batson		11	231	21.0	35	0
D. Evans		9	206	22.9	31	0
Blasingame		1	11	11.0	11	0
A. Brown		1	42	42.0	42t	1
Kalu		1	2	2.0	2	0
Team		38	767	20.2	42t	1
Opponents		37	823	22.2	49	0
FIELD GOALS		1-19	20-29	30-39	40-49	50+
Gostkowski		0/0	2/3	4/5	5/10	7/8
Sloman		0/0	0/0	1/1	1/1	0/0
Team		0/0	2/3	5/6	6/11	7/8

Gostkowski: (47N,44B,42N,25G)(51G,49G)(39G,31G, 30G,51G,54G,55G)()(27B,37N)(51G,45N)(53N)(40G) (50G,44N) (40G,40G,22G)(49G)()(53G)(38G)()()

7/7

Sloman, Ten.: ()()()()()()()()()()()()()()()(47G,37G)

TM: (47N,44B,42N,25G)(51G,49G)(39G,31G,30G,51G, 54G,55G)() (27B,37N)(51G,45N)(53N)(40G)(50G,44N) (40G,40G,22G)(49G)() (53G)(38G)()(47G,37G)

OPP: ()(35G)(41G,49N)(43G)(38G)(38G,30G)(33G) (22G)(24G,43G) (30G,27G,29G)()(27G,43G)(53B,53G) (53G)()(24G,43G,28G,51G)

Opponents

Landry 5.5, Simmons 3, Crawford 2, D. Jones 2, King 1, J. Brown 1, Fulton 1, Ray 1, Reed 1, Vaccaro 1, R. Evans 0.5

TM 19, OPP 25

TACKLES (Solo-Assists-Total)
Byard (111-79-32), Butler (100-86-14), R. Evans (96-59-37), Vaccaro (83-62-21), Brown (76-45-31), Landry III (69-46-23), Long Jr. (50-28-22), Jones (49-29-20), Simmons (49-24-25), Hooker (44-30-14), King II (31-21-10), Joseph (29-25-4), Crawford (28-20-8), Borders (27-22-5), C. Jackson (21-12-9), Clowney (19-14-5), Fulton (16-14-2), T. Smith (14-10-4), Compton (14-8-6), A. Jackson (12-9-3), Dickerson (10-4-6), (14-10-4), Comping (14-0-4), Comping (15-0-4), Skipper (5-4-1), Tart (5-2-3), Murchison (5-1-4), Beasley Jr. (3-2-1), Reed (3-2-1), Correa (2-1-1), Mack (2-1-1), Dzubnar (1-1-0), Ray (1-1-0), Raymond (1-1-0)

PASSING	Att	Cmp	Pct	Yards	Yds/Att	TD	Int	Lg	Sk/Yds	Rating
Tannehill	481	315	65.5	3,819	7.94	33	7	75t	24/173	106.5
Woodside	3	1	33.3	7	2.33	0	0	7	0/0	42.4
Kern	1	0	0.0	0	0.0	0	0	0	0/0	39.6
Humphries	0	0		0		0	0		1/0	
Team	485	316	65.2	3,826	7.89	33	7	75t	25/173	105.9
Opponents	630	423	67.1	4,593	7.29	36	15	75t	19/154	97.5

USUAL STARTING LINEUP

OFFENSE WR Corey Davis (84)

TF Jonnu Smith (81)

Taylor Lewan (77)/Ty Sambrailo (70)/David Quessenberry (72)

Rodger Saffold III (76)

C RG Ben Jones (60) Nate Davis (64) Dennis Kelly (70) RT

TF Geoff Swaim (87) WR A.J. Brown (11)

Ryan Tannehill (17) RB Derrick Henry (22)

DE Jack Crawford (94) NT DaQuan Jones (90) Jeffery Simmons (98) DT

OLB Jadeveon Clowney (99)

ILB Rashaan Evans (54) Jayon Brown (55) ILB

OLB Harold Landry III (58) CB Malcolm Butler (21) Kenny Vaccaro (24)

SS Kevin Byard (31)

Desmond King II (33)/Adoree' Jackson (25)

SPECIALISTS

AFC EAST

3/4

Stephen Gostkowski (3) Brett Kern (6) Kalif Raymond (14) Kalif Raymond (14)

Pro Bowl All-Pro

GM: Jon Robinson; **Head Coach:** Mike Vrabel **Asst. Coaches:** Arthur Smith (off. coordinator), Craig Aukerman (ST), Brian Bell (strength and conditioning assist.), Scott Booker (safeties), Shane Bowen (OLB), Keith Carter (OL), Ryan Crow (assist. ST), Tony Dews (RB), Todd Downing (TE), Matt Edwards (def. assist.), Mondray Gee (strength and conditioning assist.), Jim Haslett (ILB), Chandler Henley (quality control), Zak Kuhr (def. quality control), Anthony Midget (secondary), Rob Moore (WR), Pat O'Hara (QB), Frank Piraino (strength and conditioning), Luke Steckel (off. assist.), John Streicher (coordinator of football development), Mike Sullivan (assist. OL), Terrell Williams (DL)

AMERICAN FOOTBALL CONFERENCE STANDINGS

Pct

W

Buffalo	13	3	0	.813
Miami	10	6	0	.625
New England	7	9	0	.438
New York Jets	2	14	0	.125
AFC NORTH	W	L	Т	Pct
Pittsburgh	12	4	0	.750
* Baltimore	11	5	0	.688
* Cleveland	11	5	0	.688
Cincinnati	4	11	1	.281
AFC SOUTH	W	L	Т	Pct
Tennessee	11	5	0	.688
* Indianapolis	11	5	0	.688
Houston	4	12	0	.250
Jacksonville	1	15	0	.063
AFC WEST	W	L	Т	Pct
Kansas City	14	2	0	.875
Las Vegas	8	8	0	.500
Los Angeles Char	gers 7	9	0	.438
Denver	5	11	0	.313

NATIONAL FOOTBALL CONFERENCE STANDINGS

NFC EAST	W	L	Т	Pct
Washington	7	9	0	.438
New York Giants	6	10	0	.375
Dallas	6	10	0	.375
Philadelphia	4	11	1	.281
NFC NORTH	W	L	Т	Pct
Green Bay	13	3	0	.813
* Chicago	8	8	0	.500
Minnesota	7	9	0	.438
Detroit	5	11	0	.313
NFC SOUTH	W	L	Т	Pct
New Orleans	12	4	0	.750
* Tampa Bay	11	5	0	.688
Carolina	5	11	0	.313
Atlanta	4	12	0	.250
NFC WEST	W	L	Т	Pct
Seattle	12	4	0	.750
* Los Angeles Rams	10	6	0	.625
Arizona	8	8	0	.500
San Francisco	6	10	0	.375

SEASON (9-7 REGULAR SEASON, 2-1 PLAYOFFS) • **2ND PLACE AFC SOUTH**

Sep. 15	INDIANAPOLIS	17-19	L		62,849
Sep. 19	at Jacksonville	7-20	L		58,613
Sep. 29	at Atlanta	24-10	W		72,108
Oct. 6	BUFFALO	7-14	L		66,910
Oct. 13	at Denver	0-16	L		75,815
Oct. 20	L.A. CHARGERS	23-20	W		62,431
Oct. 27	TAMPA BAY	27-23	W		62,073
Nov. 3	at Carolina	20-30	L		72,540
Nov. 10	KANSAS CITY	35-32	W		68,864
Nov. 24	JACKSONVILLE	42-20	W		60,926
Dec. 1	at Indianapolis	31-17	W		60,361
Dec. 8	at Oakland	42-21	W		52,760
Dec. 15	HOUSTON	21-24	Ľ		65,265
Dec. 22	NEW ORLEANS	28-38	Ē		66,756
Dec. 29	at Houston	35-14	w		71,794
Jan. 4	at New England	20-13	w		65,878
Jan. 11	at Baltimore	28-12	w		71,254
Jan. 19	at Kansas City	24-35	ï		73,656
Jan. 19	at Natisas City	24-33	_		73,030
		TITANS			OPP
Total First	Downs	317			335
Rushir	ng	104			95
Passin	ıg	177			213
Penalt	y	36			27
3rd Do	wn: Made/Att	70/185			74/204
3rd Do	wn Pct.	37.8			36.3
4th Do	wn: Made/Att	4/14			10/25
4th Do	wn Pct.	28.6			40.0
Possessio	n Avg.	28:31			31:29
Total Net Y	ards	5,805			5,752
Ava. P	er Game	362.8			359.5
Total F		949			1056
	er Play	6.1			5.4
Net Yards		2.223			1.672
	er Game	138.9			104.5
Total F		445			415
Net Yards		3,582			4,080
	er Game	223.9			255.0
	d/Yards Lost	56/374			43/276
Gross		3956			4356
	mpletions	448/297		5	98/386
	etion Pct.	66.3			64.5
	tercepted	8			14
Punts/Ave		78/47.1			71/46.5
	inting Avg.	78/43.1			71/42.7
Penalties/\		99/932		12	5/1025
Fumbles/B		21/9			16/9
Touchdow		54			39
Rushir		21			14
Passin		29			25
Return	IS	4			0
BY PERIO	DS 1 2	! 3 4	ı	от	PTS

DATE

Sep. 8

Sen 15

OPPONENT

at Cleveland

INDIANAPOLIS

SCORE

17-19

67,431

62 849

BY PERIODS		1	2			<u> 4 </u>	<u> </u>	PIS
Team		69	77	11	0 14	6	0	402
Opponents		74	99	8	37 7	1	0	331
SCORING	TD	RU	PA	RT	PAT	FG	S	TP
Henry	18	16	2	0			0	108
A. Brown	9	1	8	0			0	54
Succop	0	0	0	0	24/25	1/6	0	27
Tannehill	4	4	0	0			0	26
Santos	0	0	0	0	12/12	4/9	0	24
Sharpe	4	0	4	0			0	24
Jon. Smith	3	0	3	0			0	18
Parkey	0	0	0	0	5/6	3/3	0	14
C. Davis	2	0	2	0			0	12
Humphries	2	0	2	0			0	12
De. Walker	2	0	2	0			0	12
Joseph	0	0	0	0	9/9	0/0	0	9
J. Brown	1	0	0	1			0	6
Butler	1	0	0	1			0	6
Evans	1	0	0	1			0	6
Firkser	1	0	1	0			0	6
Kelly	1	0	1	0			0	6
D. Lewis	1	0	1	0			0	6
Pruitt	1	0	1	0			0	6
Quessenberry	1	0	1	0			0	6
Raymond	1	0	1	0			0	6
T. Smith	1	0	0	1			0	6
Wake	0	0	0	0			1	2
Team	54	21	29	4	50/52	8/18	1	402
Opponents	39	14	25	0	30/35	21/27	0	331

2-Pt Conversions: Tannehill. TM 1-2. OPP 2-4

PHISHING

FUM/Lost: Tannehill 6/3, Henry 5/3, Mariota 3/0, A. Brown 1/0, C. Davis 1/0, Humphries 1/0, Jackson 1/1, D. Lewis 1/1, Raymond 1/1, De. Walker 1/0

11001III10	140		719	-9	
Henry	303	1,540	5.1	74t	16
D. Lewis	54	209	3.9	17	0
Tannehill	43	185	4.3	25	4
Mariota	24	129	5.4	15	0

PASSING	Att	Cmp	Pct	Yards	Yds/Att	TD	Int	Lg	Sk/Yds	Rating
Tannehill	286	201	2,742	70.3	9.59	22	6	91t	31/212	117.5
Mariota	160	95	1,203	59.4	7.52	7	2	75t	25/162	92.3
Kern	2	1	11	50.0	5.50	0	0	11	0/0	66.7
Team	448	297	3,956	66.3	8.83	29	8	91t	56/374	108.3
Opponents	598	386	4,356	64.5	7.28	25	14	63t	43/276	90.4

(9-7 REGL	JLA	R SEA	KOZ	, 2-11	PLAYO	JFFS		<u> 2NL</u>
Jon, Smith			4	78	19.5	57		0
A. Brown			3	60	20.0	49t		1
			ა 11			49t 14		
Dawkins				26	2.4			0
Humphries			1	1	1.0	1		0
Kern			1	0	0.0	0		0
Raymond			1	-5	-5.0	-5		0
Team			445	2,223	5.0	74t		21
Opponents			415	1,672	4.0	69		14
RECEIVING			No	Yds	Avg	Lg		TD
A. Brown			52	1,051	20.2	91t		8
C. Davis			43	601	14.0	38		2
Humphries			37	374	10.1	30		2
Jon. Smith			35	439	12.5	57		3
Sharpe			25	329	13.2	47		4
D. Lewis			25	164	6.6	24		1
De. Walker			21	215	10.2	29		2
Henry			18	206	11.4	75t		2
Firkser			14	204	14.6	39		1
Raymond			9	170	18.9	52		1
Pruitt			6	90	15.0	42		1
Blasingame			4	54	13.5	24		0
Jennings			2	17	8.5	11		0
Hollister			2	13	6.5	11		0
R. Davis			1	16	16.0	16		0
Byard			1	11	11.0	11		0
Kelly			1	1	1.0	1t		1
Quessenberry			1	1	1.0	1t		1
Team			297	3,956	13.3	91t		29
Opponents			386	4,356	11.3	63t		25
INTERCEPTIO	NIC		No	Yds	Aum	1		TD
Byard	NO		5	79	Avg 15.8	Lg 28		0
Ryan			4	16	4.0	16		0
Butler			2	61	30.5	38t		1
Vaccaro			1	2	2.0	2		0
J. Brown			1	0	0.0	0		0
Landry			1	0	0.0	0		0
Team			14	158	11.3	38t		1
Opponents			8	204	25.5	86		0
Opponents			0	204	25.5	00		U
PUNTING	No	Yds	Avg			In	Lg	В
Kern	78	3,672	47.1			37	70	0
Team	78	3,672	47.1			37	70	0
Opponents	71	3,300	46.5	42.7	5	32	64	0
PUNT RETURI	NS	No	FC	Yds	Avg	Lg		TD
Humphries		12	19	78	6.5	21		0
Raymond		4	7	45	11.3	14		0
Jackson		3	1	26	8.7	17		0
R. Davis		2	3	9	4.5	10		0
Sims		1	0	11	11.0	11		0
Team		22	30	169	7.7	21		
Opponents		30	19	269	9.0	42		0

Sims	1	U	11	11.0	11	U
Team	22	30	169	7.7	21	0
Opponents	30	19	269	9.0	42	0
KICKOFF RETU	RNS	No	Yds	Avg	Lg	TD
Raymond		18	403	22.4	45	0
Jennings		9	196	21.8	26	0
Jackson		2	23	11.5	23	0
Jon. Smith		1	16	16.0	16	0
Team		30	638	21.3	45	0
Opponents		37	877	23.7	47	0
FIELD GOALS		1-19	20-29	30-39	40-49	50+
Santos		0/0	0/0	1/3	2/3	1/3
Succop		0/0	0/0	1/1	0/4	0/1
Parkey		0/0	0/0	0/0	2/2	1/1
Team		0/0	0/0	2/4	4/9	2/5
Opponents		0/0	5/5	4/5	9/11	3/6

TEAM/Santos: (37G,53G) (49G,45N) () (45G) (50N,36N, 33B, 53N) 000000000000

OPP: () () (40G,48G) (32N,42G) () (31G,53G,48G) (29G, 50G) (22G,48G,24G) (35G,49N) (30G,41G,43G,39G,52B) (49G,50G) (55N,53B,28G,46B) () (29G) (47G) ()

Landry 9, Casey 5, Correa 5, Ryan 4.5, Roberson 3, Evans 2.5, Wake 2.5, Finch 2, Simmons 2, Mack 1.5, J. Brown 1, Gilbert 1, D. Jones 1, Vaccaro 1, Woodyard 1, (group) 1, Titans 43, Opponents 56

TACKLES (Solo-Assists-Total)

Evans (139-84-55), Ryan (120-76-44), Brown (117-89-28), Vaccaro (104-62-42), Byard (91-57-34), Landry III (81-56-25), Casey (61-41-20), Jones (50-34-16), Woodyard (46-32-14), Jackson (40-36-4), Simmons (40-25-15), Correa (37-23-14), Sims (31-23-8), Butler (30-23-7), Johnson (29-16-13), Smith (24-19-5), Gilbert (24-15-9), Long Jr. (15-8-7), Brock Sr. (13-10-3), Finch (13-10-3), Hooker (13-8-5), Mack (11-6-5), Orr (9-7-2), Wake (5-3-2), Roberson (4-4-0), Urban (4-2-2), Dickerson (2-2-0), Kalu (2-2-0), Bates (1-1-0), Ivie (1-0-1)

	USUAL STARTING LINEUP
OFFENSE	

WR	Corey Davis (84)
TE	Jonnu Smith (81)
LT	Taylor Lewan (77)
LG	Rodger Saffold III (76)
С	Ben Jones (60)
RG	Nate Davis (64)
RT	Jack Conklin (78)
TE	MyCole Pruitt (85)
WR	A.J. Brown (11)
QB	Ryan Tannehill (17)
RB	Derrick Henry (22)

DEFENSE

DE Jeffery Simmons (98) NT DaQuan Jones (90) Jurrell Casey (99) DT Kamalei Correa (44)/Reggie Gilbert (93) OLB ILB Rashaan Evans (54) Jayon Brown (55) Harold Landry III (58) II B OLB Malcolm Butler (21)/Adoree' Jackson (25) SS Kenny Vaccaro (24) FS Kevin Byard (31) СВ Logan Ryan (26)

SPECIALISTS

KR

Cairo Santos (7)/Cody Parkey (3)/Ryan Succop (4)/ Greg Joseph (7)

Brett Kern (6)
Adam Humphries (10) Kalif Raymond (14)

Pro Bowl All-Pro

GM: Jon Robinson; **Head Coach:** Mike Vrabel **Asst. Coaches:** Dean Pees (def. coordinator), Arthur Smith (off. coordinator), Craig Aukerman (ST), Brian Bell (strength and conditioning assist.), Scott Booker (def. assist.), Shane Bowen (OLB), Keith Carter (OL), Kerry Coombs (secondary), Ryan Crow (def. assist.), Tony Dews (RB), Todd Downing (TE), Matt Edwards (assist. ST), Mondray Gee (strength and conditioning assist.), Chandler Henley (quality control), Tyrone McKenzie (ILB), Rob Moore (WR), Pat O'Hara (QB), Matt Pees (quality control), Frank Piraino (strength and conditioning), Luke Steckel (off. assist.), John Streicher (Assistant to Head Coach), Mike Sullivan (off. assist.), Terrell Williams (DL)

AMERICAN FOOTBALL CONFERENCE STANDINGS AFC EAST w New England 12 0 .750

Buffalo 0 .625 10 New York Jets 0 .438 Miami 5 11 0 313 AFC NORTH w Pct Baltimore .875 Pittsburgh 8 8 0 .500 Cleveland Ö .375 10 Cincinnati 14 0 .125 AFC SOUTH w т Pct 0 Houston 10 .625 6 Tennessee .563 Indianapolis 9 0 438 Jacksonville 0 .375 6 10 AFC WEST Pct Kansas City 12 0 .750 Denver 9 0 .438 Oakland 0 .438 Los Angeles Chargers 5 .313

NATIONAL FOOTBALL CONFERENCE STANDINGS

...

....

NFC EAST	W	L	Т	Pct
Philadelphia	9	7	0	.563
Dallas	8	8	0	.500
New York Giants	4	12	0	.250
Washington	3	13	0	.188
NFC NORTH	W	L	Т	Pct
Green Bay	13	3	0	.813
* Minnesota	10	6	0	.625
Chicago	8	8	0	.500
Detroit	3	12	1	.219
NFC SOUTH	W	L	Т	Pct
New Orleans	13	3	0	.813
Atlanta	7	9	0	.438
Tampa Bay	7	9	0	.438
Carolina	5	11	0	.313
NFC WEST	W	L	Т	Pct
San Francisco	13	3	0	.813
* Seattle	11	5	0	.688
Los Angeles Rams	9	7	0	.563
Arizona	5	10	1	.344
* Wild Card for Playor	fs			

2018 SEASON (9-7 REGULAR SEASON, O-O PLAYOFFS) · 3RD PLACE AFC SOUTH

DATE	OPPONENT	SCORE	W/L	ATT
Sep. 9	at Miami	20-27	L	65,184
Sep. 16	HOUSTON	20-17	W	62,372
Sep. 23	at Jacksonville	9-6	W	64,015
Sep. 30	PHILADELPHIA	26-23*	W	69,013
Oct. 7	at Buffalo	12-13	L	68,202
Oct. 14	BALTIMORE	0-21	L	64,441
Oct. 21	at L.A. Chargers	19-20	L	84,301
Nov. 5	at Dallas	28-14	W	90,466
Nov. 11	NEW ENGLAND	34-10	W	69,363
Nov. 18	at Indianapolis	10-38	L	57,401
Nov. 26	at Houston	17-34	L	71,826
Dec. 2	N.Y. JETS	26-22	W	60,904
Dec. 6	JACKSONVILLE	30-9	W	60,344
Dec. 16	at N.Y. Giants	17-0	W	74,538
Dec. 22	WASHINGTON	25-16	W	60,746
Dec. 30	INDIANAPOLIS	17-33	L	68,978

*	O١	er	tin	ne

		TITAN	S		OPP
Total First Downs		28	9		298
Rushing		10	6		98
Passing		15	6		182
Penalty		2	7		18
3rd Down: Made/Att		82/20	5		75/205
3rd Down Pct.		40.	0		36.6
4th Down: Made/Att		7/1	2		11/20
4th Down Pct.		58.	3		55.0
Possession Avg.		29:2	8		30:02
Total Net Yards		4,99	8		5,334
Avg. Per Game		312.	4		333.4
Total Plays		93	8		1001
Avg. Per Play		5.	3		5.3
Net Yards Rushing		2,02	3		1,863
Avg. Per Game		126.	4		116.4
Total Rushes		45	4		429
Net Yards Passing		2,97	5		3,471
Avg. Per Game		185.	9		216.9
Sacked/Yards Lost		47/28	0		39/248
Gross Yards		325	5		3719
Att./Completions		437/29	3	5	33/337
Completion Pct.		67.	0		63.2
Had Intercepted		1	2		11
Punts/Average		75/46.	4		71/46.1
Net Punting Avg.		75/41.	7		71/39.4
Penalties/Yards		82/72	7	1	20/984
Fumbles/Ball Lost		18/	6		14/6
Touchdowns		3	4		32
Rushing		1	5		9
Passing		1	6		21
Returns			3		2
BY PERIODS 1	2	3	4	ОТ	PTS

BY PERIODS		1	2		3	4 0	Т	PTS
Team		76	58	6	9 10	1	6	310
Opponents		70	105	6	3 6	2	3	303
							_	
SCORING	TD	RU	PA	RT	PAT	FG	S	TP
Succop	0	0	0	0	28/31	26/30	0	106
Henry	12	12	0	0			0	72
C. Davis	4	0	4	0			0	24
J. Smith	3	0	3	0			0	18
D. Lewis	2	1	1	0			0	12
Mariota	2	2	0	0			0	12
Sharpe	2	0	2	0			0	12
Stocker	2	0	2	0			0	12
Brown	1	0	0	1			0	6
Butler	1	0	0	1			0	6
Cruikshank	1	0	1	0			0	6
Firkser	1	0	1	0			0	6
Jennings	1	0	0	1			0	6
Pruitt LG	1	0	1	0			0	6
Pruitt TM	1	0	1	0			0	6
Taylor	1	0	1	0			0	6
Team	34	15	16	3	28/31	26/30	0	310
Opponents	32	9	21	2	31/32	26/29	1	303

2-Pt Conversions: TM 0-1, OPP 0-0

FUM/Lost: Mariota 9/2, Jackson 3/1, Batson 1/0, C. Davis 1/0, Henry 1/1, D. Lewis 1/1, J. Smith 1/0, Taylor 1/1

RUSHING	No	Yds	Avg	Lg	TD
Henry	215	1,059	4.9	99t	12
D. Lewis	155	517	3.3	36	1
Mariota	64	357	5.6	27	2
Davis	6	55	9.2	39	0

	19-7 KEUU	LA	K SEA	SUN,	U-U	PLAY	0112	•	3K
Ī	Fluellen			4	16	4.0	13		0
	Sharpe			1	16	16.0	16		0
	Jennings			1	2	2.0	2		0
	Batson			1	1	1.0	1		0
	Gabbert			6	0	0.0	1		0
	Stocker			1	0	0.0	0		0
	Team				2,023	4.5	99t		15
	Opponents				1,863	4.3	97t		9
	RECEIVING			No	Yds	Avg	Lg		TD
	C. Davis			65	891	13.7	51		4
	D. Lewis			59	400	6.8	37		1
	Taylor			37 26	466	12.6	55		1
	Sharpe J. Smith			20	316 258	12.2 12.9	28 61t		2
	Firkser			19	225	11.8	28		1
	Stocker			15	165	11.0	31		2
	Henry			15	99	6.6	21		0
	Jennings			11	101	9.2	36		0
	Pruitt			9	102	11.3	27		1
	Batson			8	82	10.3	26		0
	Walker			4	52	13.0	16		0
	Matthews			3	11	3.7	4		0
	Cruikshank			1	66	66.0	66t		1
	Mariota			1	21	21.0	21		0
	Team				3,255	11.1	66t		16
	Opponents			337	3,719	11.0	75t		21
	INTERCEPTI	ONS		No	Yds	Avg	Lg		TD
	Byard			4	1	0.3	1		0
	Butler			3	90	30.0	56t		1
	Jackson			2	7	3.5	7		0
	Brown			1	22	22.0	22t		1
	Vaccaro			1	0	0.0	0		0
	Team			11	120	10.9	56t		2
	Opponents			12	219	18.3	54		1
	PUNTING	No	Yds	Avg	. Net	тв	In	La	В
	Kern	74	3483	47.1				62	1
	Team	75	3483	46.4				62	1
	Opponents	71	3275	46.1	39.4	12	27	68	0
	PUNT RETUR	RNS	No	FC	Yds	Avg	Lg		TD
	Jackson		16	9	148	9.3	26		0

Opponents 1	1 32/3	40.1	39.4	12	21 00	·
PUNT RETURNS	No	FC	Yds	Avg	Lg	TD
Jackson	16	9	148	9.3	26	0
Matthews	4	0	38	9.5	18	0
Williams	4	1	47	11.8	38	0
Batson	3	1	4	1.3	5	0
Team	27	11	237	8.8	38	0
Opponents	33	16	296	9.0	51	0
KICKOFF RETU	RNS	No	Yds	Avg	Lg	TD
Jennings		22	698	31.7	94t	1
Cruikshank		1	39	39.0	39	0
Team		23	737	32.0	94t	1
Opponents		25	696	27.8	102t	1

FIELD GOALS	1-19	20-29	30-39	40-49	50+
Succop	0/0	5/6	13/13	5/7	3/4
Team Opponents	0/0 0/0	5/6 6/6	13/13 8/9	5/7 8/8	3/4 4/6

TEAM/Succop: (47G,53G)(42G,31G)(39G,48N,36G,28G)(42G, 33G)(25G,54G,39G,50G)()(28G,33G,51N)(28N)(33G, 31G) (42G)(31G)(24G,33G)(33G)(48N,22G)(42G,33G) (38G) **OPP:** (27G,30G)(54N,34G)(46G,38G)(27G,30G,37G) (40G,46G)()(29G,28G)(38N)(52G,52N)(22G)(43G,47G) (54G,34G,43G,39G,39G)()()(50G,40G,46G)(53G,25G)

Casey 7, Brown 6, Landry 4.5, Woodyard 4.5, Ryan 4, Correa 3.5, Byard 2, Vaccaro 2, Finch 1.5, Orakpo 1.5, Butler 1, Johnson 1, D. Morgan 0.5 Titans 39, Opponents 47

TACKLES (Solo-Assists-Total)
Woodyard (124-85-39), Brown (107-76-31), Byard (96-64-32), Ryan (85-54-31), Casey (72-46-26), Vaccaro (70-45-25), Jackson (69-62-7), Evans (63-42-21), Butler (56-49-7), Landry (46-26-20), Orakpo (40-24-16), Jones (39-19-20), Morgan (37-25-12), Lewis (28-19-9), Correa (27-17-10), Johnson (25-16-9), Finch (22-16-6), Sims (21-15-6), Logan (16-8-8), Compton (11-7-4), Bates (6-3-3), Kilgo (5-3-2), Dickerson (3-2-1), Cruikshank (2-2-0), Wallace (1-0-1)

PASSING	Att	Cmp	Pct	Yards	Yds/Att	TD	Int	Lg	Sk/Yds	Rating
Mariota	331	228	68.9	2,528	7.64	11	8	61t	42/243	92.3
Gabbert	101	61	60.4	626	6.20	4	4	35	5/37	74.9
Henry	3	2	66.7	14	4.67	0	0	8	0/0	77.1
Byard	1	1	100.0	66	66.00	1	0	66t	0/0	158.3
Jennings	1	1	100.0	21	21.00	0	0	21	0/0	118.8
Team	437	293	67.0	3,255	7.45	16	12	66t	47/280	89.8
Opponents	533	337	63.2	3,719	6.98	21	11	75t	39/248	88.4

USUAL STARTING LINEUP

	OOOAL OTAKTI
OFFENS	SE
WR	Corey Davis (84)
TE	Jonnu Smith (81)
LT	Taylor Lewan (77)
LG	Quinton Spain (67)
С	Ben Jones (60)
RG	Josh Kline (64)
RT	Jack Conklin (78)
TE	Luke Stocker (88)
WR	Tajaé Sharpe (19)
QB	Marcus Mariota (8)

Derrick Henry (22)

DEFENSE

DE	DaQuan Jones (90)
NT	Austin Johnson (94)
DT	Jurrell Casey (99)
OLB	Derrick Morgan (91)
ILB	Wesley Woodyard (59)
ILB	Jayon Brown (55)/Rashaan Evans (54)
OLB	Brian Orakpo (98)
CB	Logan Ryan (26)/Adoree' Jackson (25)
SS	Kenny Vaccaro (24)
FS	Kevin Byard (31)
CB	Malcolm Butler (21)

SPECIALISTS

K	Ryan Succop (4)
Р	Brett Kern (6)
PR	Adoree' Jackson (25)
KR	Darius Jennings (15)

Pro Bowl All-Pro

GM: Jon Robinson; Head Coach: Mike Vrabel Asst. Coaches: Matt LaFleur (off. coordinator), Dean Pees (def. coordinator), Craig Aukerman (ST), Brian Bell (strength det. cooldinator, Clarg Auternant (37), Brian bein (sterigui and conditioning assist.), Scott Booker (def. assist.), Shane Bowen (OLB), Keith Carter (OL), Kerry Coombs (secondary), Ryan Crow (def. assist.), Tony Dews (RB), Matt Edwards (assist. ST), Chandler Henley (quality control), Tom Kanavy (strength and conditioning), Tyrone McKenzie (ILB), Rob Moore (WR), Pat O'Hara (QB), Matt Pees (quality control). trol), Taylor Porter (strength and conditioning assist.), Arthur Smith (TE), Luke Steckel (off. assist.), Mike Sullivan (off. assist.), Terrell Williams (DL)

AMERICAN FOOTBALL CONFERENCE STANDINGS

AFC EAST	w	L	т	Pct
New England	11	5	0	.688
Miami	7	9	0	.438
Buffalo	6	10	0	.375
New York Jets	4	12	0	.250
AFC NORTH	W	L	Т	Pct
Baltimore	10	6	0	.625
Pittsburgh	9	6	1	.594
Cleveland	7	8	1	.469
Cincinnati	6	10	0	.375
AFC SOUTH	W	L	Т	Pct
Houston	11	5	0	.688
* Indianapolis	10	6	0	.625
Tennessee	9	7	0	.563
Jacksonville	5	11	0	.313
AFC WEST	W	L	Т	Pct
Kansas City	12	4	0	.750
 Los Angeles Charg 	ers 12	4	0	.750
Denver	6	10	0	.375
Oakland	4	12	0	.250

NATIONAL FOOTBALL CONFERENCE STANDINGS

			_	_
NFC EAST	W	L	Т	Pct
Dallas	10	6	0	.625
* Philadelphia	9	7	0	.563
Washington	7	9	0	.438
New York Giants	5	11	0	.313
NFC NORTH	W	L	Т	Pct
Chicago	12	4	0	.750
Minnesota	8	7	1	.531
Green Bay	6	9	1	.406
Detroit	6	10	0	.375
NFC SOUTH	W	L	Т	Pct
New Orleans	13	3	0	.813
Atlanta	7	9	0	.438
Carolina	7	9	0	.438
Tampa Bay	5	11	0	.313
NFC WEST	W	L	Т	Pct
Los Angeles Rams	13	3	0	.813
* Seattle	10	6	0	.625
San Francisco	4	12	0	.250
Arizona	3	13	0	.188
* Wild Card for Playof	fs			

2017 SEASON (9-7 REGULAR SEASON, 1-1 PLAYOFFS) · 2ND PLACE AFC SOUTH

DATE	OPPONENT	SCORE	W/L	ATT
Sep. 10	OAKLAND	16-26	L	69,089
Sep. 17	at Jacksonville	37-16	W	61,709
Sep. 24	SEATTLE	33-27	W	69,127
Oct. 1	at Houston	14-57	L	71,804
Oct. 8	at Miami	10-16	L	65,135
Oct. 16	INDIANAPOLIS	36-22	W	63,888
Oct. 22	at Cleveland	12-9*	W	59,061
Nov. 5	BALTIMORE	23-20	W	67,322
Nov. 12	CINCINNATI	24-20	W	67,432
Nov. 16	at Pittsburgh	17-40	L	60,703
Nov. 26	at Indianapolis	20-16	W	62,207
Dec. 3	HOUSTON	24-13	W	62,758
Dec. 10	at Arizona	7-12	L	64,153
Dec. 17	at San Francisco	23-25	L	70,133
Dec. 24	L.A. RAMS	23-27	L	60,097
Dec. 31	JACKSONVILLE	15-10	W	65,501
Jan. 6	at Kansas City	22-21	W	73,319
Jan. 13	at New England	14-35	L	65,878

* Overtime

BY PERIODS Team

Opponents

	TITANS	OPP
Total First Downs	290	323
Rushing	97	68
Passing	157	231
Penalty	36	24
3rd Down: Made/Att	71/202	78/214
3rd Down Pct.	35.1	36.4
4th Down: Made/Att	5/10	10/16
4th Down Pct.	50.0	62.5
Possession Avg.	29:51	30:09
Total Net Yards	5024	5248
Avg. Per Game	314.0	328.0
Total Plays	974	1046
Avg. Per Play	5.2	5.0
Net Yards Rushing	1833	1420
Avg. Per Game	114.6	88.8
Total Rushes	443	398
Net Yards Passing	3191	3828
Avg. Per Game	199.4	239.3
Sacked/Yards Lost	35/203	43/272
Gross Yards	3394	4100
Att./Completions	496/306	605/369
Completion Pct.	61.7	61.0
Had Intercepted	17	12
Punts/Average	75/49.7	75/48.2
Net Punting Avg.	75/44.6	75/42.8
Penalties/Yards	85/785	119/942
Fumbles/Ball Lost	10/8	23/9
Touchdowns	33	36
Rushing	18	5
Passing	14	27
Returns	1	4

Opponents		, ,	30	-	3 13		•	330
SCORING	TD	RU	PA	RT	PAT	FG	s	TP
Succop	0	0	0	0	31/33	35/42	0	136
Murray	7	6	1	0			0	42
Henry	6	5	1	0			0	36
Mariota	5	5	0	0			0	30
Matthews	4	0	4	0			0	24
Walker	4	1	3	0			0	24
J. Smith	2	0	2	0			0	12
Decker	1	0	1	0			0	6
Fowler	1	1	0	0			0	6
Supernaw	1	0	1	0			0	6
Taylor	1	0	1	0			0	6
Woodyard	1	0	0	1			0	6
Team	33	18	14	1	31/33	35/42	0	334

103

138

37/41 0

36 2-Pt Conversions: TM 0-0, OPP 0-2

FUM/Lost: Cassel 2/2, Walker 2/2, Mariota 2/1, Davis 1/1, Jackson 1/1, Murray 1/1, Henry 1/0

RUSHING	No	Yds	Avg	Lg	TD
Henry	176	744	4.2	75t	5
Murray	184	659	3.6	75t	6
Mariota	60	312	5.2	34t	5
Jackson	5	55	11.0	20	0
Taylor	8	43	5.4	17	0

(3-7 KEU)	JLAR	P) 4:	וושפו	, 1511			M (41111
Fluellen			4	21	5.3	10		0
Fowler			2	4	2.0	3t		1
			1	0	0.0	0		0
Weems			2			-		1
Walker			1	-2	-1.0	1t		
Matthews			443	-3	-3.0	-3		0
Team				1833	4.1	75t		18 5
Opponents			398	1420	3.6	34		5
RECEIVING			No	Yds	Avg	Lg		TD
Walker			74	807	10.9	42		3
Decker			54	563	10.4	29		1
Matthews			53	795	15.0	75t		4
Murray			39	266	6.8	18		1
Davis			34	375	11.0	37		0
J. Smith			18	157	8.7	32t		2
Taylor			16	231	14.4	53t		1
Henry			11	136	12.4	66t		1
Supernaw			4	39	9.8	20		1
Stocker			1	12	12.0	12		0
Douglas			1	8	8.0	8		0
Weems			1	5	5.0	5		0
Team			306	3394	11.1	75t		14
Opponents			369	4100	11.1	80t		27
INTERCEPTION	ONS		No	Yds	Avg	Lg		TD
Byard			8	130	16.3	33		0
T. Smith			1	14	14.0	14		0
Searcy			1	8	8.0	8		0
Riley			1	2	2.0	2		0
Sims			1	0	0.0	0		0
Team			12	154	12.8	33		0
Opponents			17	262	15.4	41		2
PUNTING	No	Yds	Avg	Ne	t TB	In	Lg	В
Kern	75	3728	49.7			28	74	0
Team	75	3728	49.7			28	74	

Team	75	3728	49.7	44.6	5	28	74	0
Opponents	75	3617	48.2	42.8	3 5	21	64	0
PUNT RETUR	RNS	No	FC	Yds	Avg	Lg		TD
Jackson		34	9	290	8.5	46		0
Weems		2	0	15	7.5	13		0
Team		36	9	305	8.5	46		0
Opponents		41	9	286	7.0	23		0
KICKOFF RE	TUR	NS	No	Yds	Avg	Lg		TD
Jackson			25	578	23.1	57		0
Weems			2	18	9.0	18		0
Decker			1	22	22.0	22		0
Team			28	618	22.1	57		0
Opponents			32	750	23.4	60		0
FIELD GOAL	S		1-19	20-29	30-39	40-49		50+
Succop			0/0	10/10	7/7	16/20		2/5
Team			0/0	10/10	7/7	16/20		2/5

TEAM/Succop: (23G,26G,52G,52N) (40G,41G,26G)
(24G,37G,47G,35G) () (45G)(48G,32G,40G,48G,23G)
(43G,23G,46G,53N,47G) (48G) (48N,44G) (48B,44G)(29G,45G
(40N,43G) (58N) (40G,31G,50G) (25G,37G,45N,27G)
(25G 39G 38G)

0/0 9/10 7/8 14/16 7/7

OPP: (20G,52G,52G,43G) (43G) () (50G,40G,33G) (41G) (36G,25G,52G)(31G,47G,54G) (30G,49G) () (41G,28G,50G,26G) (26G,28G,42G)(23G,48N,27N,42G) (47G,23G,40N,32G,35G) (38G,48G,28G,50G,48G,45G) (36N)

SACKS

Opponents

Morgan 7.5, Orakpo 7, Casey 6, Woodyard 5, Walden 4, D. Jones 3.5, Williamson 3, Brown 1.5, Klug 1.5, Cyprien 1, A.

Johnson 1, King 1, (group) 1 Titans 43, Opponents 35

TACKLES (Solo-Assists-Total)
Woodyard (104-68-172), Williamson (70-55-125), Byard (64-23-87), Ryan (54-19-73), Casey (60-12-72), Jackson (58-9-67), Brown (42-25-67), Cyprien (46-19-65), Orakpo (39-21-60), Walden (29-15-44), Morgan (23-17-40), Jones (24-12-36), Sims (28-5-33), Johnson (20-12-32), Searcy (22-5-27), Williams (16-10-26), Klug (15-11-26), Riley (8-5-13), Smith (10-1-11), Dodd (7-4-11), McCain (7-4-11), King (3-1-4), Palmer (1-2-3)
Team Totals: 750-355-1,105

PASSING	Att	Cmp	Pct	Yards	Yds/Att	TD	Int	Lg	Sk/Yds	Rating
Mariota	453	281	62.0	3232	7.13	13	15	75t	27/173	79.3
Cassel	42	25	59.5	162	3.86	1	2	17	8/30	55.9
Decker	1	0	0.0	0	0.00	0	0		0/0	39.6
Team	496	306	61.7	3394	6.84	14	17	75t	35/203	77.1
Opponents	605	369	61.0	4100	6.78	27	12	80t	43/272	87.8

USUAL STARTING LINEUP

OFFERS	DE
WR	Rishard Matthews (18)
TE	Delanie Walker (82)
LT	Taylor Lewan (77)
LG	Quinton Spain (67)
С	Ben Jones (60)
RG	Josh Kline (64)
RT	Jack Conklin (78)

Jonnu Smith (81) ΤE WR Corey Davis (84)/Eric Decker (87)

QB Marcus Mariota (8) DeMarco Murray (29)

DEFENSE

DE DaQuan Jones (90) Sylvester Williams (96) Jurrell Casey (99) Derrick Morgan (91) NT DT OLB Wesley Woodyard (59) II B Avery Williamson (54) Brian Orakpo (98) OLB Logan Ryan (26) SS Johnathan Cyprien (37)/Da'Norris Searcy (21) FS CB Kevin Byard (31) Adoree' Jackson (25)

SPECIALISTS

Ryan Succop (4) Brett Kern (6) KR/PR Adoree' Jackson (25) Brynden Trawick (41)

Pro Bowl All-Pro

GM: Jon Robinson; Head Coach: Mike Mularkey

Asst. Coaches: Dick LeBeau (asst. HC/def. coord.), Terry Robiskie (off. coord.), Craig Aukerman (asst. ST), Brandon Blaney (def. asst.), Sylvester Croom (RB), Nick Eason (DL), Russ Grimm (OL), Steve Hoffman (ST), Frisman Jackson (WR), Steve Jackson (asst. secondary), Tom Kanavy (asst. strength and cond.), Jason Michael (QB), Taylor Porter (strength and cond. asst.), Arthur Smith (TE), Lou Spanos (LB), Luke Steckel (asst. WR), Mike Sullivan (asst. OL), Deshea Townsend (secondary), Steve Watterson (asst. HC/ strength and cond.), Keith Willis (asst. DL)

AMERICAN FOOTBALL CONFERENCE STANDINGS

AFC EAST	w	L	Т	Pct
New England	13	3	0	.813
* Buffalo	9	7	0	.563
Miami	6	10	0	.375
New York Jets	5	11	0	.313
AFC NORTH	W	L	Т	Pct
Pittsburgh	13	3	0	.813
Baltimore	9	7	0	.563
Cincinnati	7	9	0	.438
Cleveland	0	16	0	.000
AFC SOUTH	W	L	Т	Pct
Jacksonville	10	6	0	.625
* Tennessee	9	7	0	.563
Indianapolis	4	12	0	.250
Houston	4	12	0	.250
AFC WEST	W	L	Т	Pct
Kansas City	10	6	0	.625
Los Angeles Chargers	9	7	0	.563
Oakland	6	10	0	.375

NATIONAL FOOTBALL CONFERENCE STANDINGS

NFC EAST	W	L	Т	Pct
Philadelphia	13	3	0	.813
Dallas	9	7	0	.563
Washington	7	9	0	.438
New York Giants	3	13	0	.188
NFC NORTH	W	L	Т	Pct
Minnesota	13	3	0	.813
Detroit	9	7	0	.563
Green Bay	7	9	0	.438
Chicago	5	11	0	.313
NFC SOUTH	W	L	Т	Pct
New Orleans	11	5	0	.688
* Carolina	11	5	0	.688
* Atlanta	10	6	0	.625
Tampa Bay	5	11	0	.313
NFC WEST	W	L	Т	Pct
Los Angeles Rams	11	5	0	.688
Seattle	9	7	0	.563
Arizona	8	8	0	.500
San Francisco	6	10	0	.375
* Wild Card for Playof	fs			

2016 SEASON (9-7 REGULAR SEASON, O-O PLAYOFFS) · 2ND PLACE AFC SOUTH

DATE	OPPONENT	SCORE	W/L	ATT
Sep. 11	MINNESOTA	16-25	L	63,816
Sep. 18	at Detroit	16-15	W	58,466
Sep. 25	OAKLAND	10-17	L	62,370
Oct. 2	at Houston	20-27	L	71,815
Oct. 9	at Miami	30-17	W	64,425
Oct. 16	CLEVELAND	28-26	W	60,897
Oct. 23	INDIANAPOLIS	26-34	L	65,470
Oct. 27	JACKSONVILLE	36-22	W	61,619
Nov. 6	at San Diego	35-43	L	52,281
Nov. 13	GREEN BAY	47-25	W	69,116
Nov. 20	at Indianapolis	17-24	L	65,048
Nov. 27	at Chicago	27-21	W	59,494
Dec. 11	DENVER	13-10	W	68,780
Dec. 18	at Kansas City	19-17	W	68,084
Dec. 24	at Jacksonville	17-38	L	59,621
Jan. 1	HOUSTON	24-17	W	65,205

	TITANS	OPP
Total First Downs	322	324
Rushing	115	70
Passing	175	227
Penalty	32	27
3rd Down: Made/Att	100/217	77/210
3rd Down Pct.	46.1	36.7
4th Down: Made/Att	4/11	12/22
4th Down Pct	36.4	54.5
Possession Avg.	30:32	29:28
Total Net Yards	5728	5720
Avg. Per Game	358.0	357.5
Total Plays	1008	1031
Avg. Per Play	5.7	5.5
Net Yards Rushing	2187	1413
	136.7	88.3
Avg. Per Game Total Rushes	476	356
Net Yards Passing	3541	4307
Avg. Per Game	221.3	269.2
Sacked/Yards Lost	28/179	40/278
Gross Yards	3720	4585
Att./Completions	504/307	635/388
Completion Pct.	60.9	61.1
Had Intercepted	11	12
Punts/Average	77/44.2	72/46.7
Net Punting Avg.	77/38.6	72/40.9
Penalties/Yards	110/1012	137/1191
Fumbles/Ball Lost	17/7	12/6
Touchdowns	46	43
Rushing	16	10
Passing	29	25
Returns	1	8

BY PERIODS		1	2			4 01		PTS
Team		77	149		9 9		•	381
Opponents		97	95	7	5 11	1 ()	378
SCORING	TD	RU	PA	RT	PAT	FG	s	TP
Succop	0	0	0	0	39/41	22/24	0	105
Murray	12	9	3	0			0	72
Matthews	9	0	9	0			0	54
Walker	7	0	7	0			0	42
Henry	5	5	0	0			0	30
Wright	3	0	3	0			0	18
Fasano	2	0	2	0			0	12
An. Johnson	2	0	2	0			0	12
Mariota	2	2	0	0			0	12
Sharpe	2	0	2	0			0	12
D. Jones	1	0	0	1			0	6
Lewan	1	0	1	0			0	6
Team	46	16	29	1	39/41	22/24	0	381
Opponents	43	10	25	8	35/40	27/32	1	378

2-Pt Conversions: TM 0-5, OPP 1-3

FUM/Lost: Mariota 9/5, Murray 3/1, Mariani 2/0, Cassel 1/0, Matthews 1/1, Walker 1/0

RUSHING	No	Yds	Avg	Lg	TD
Murray	293	1287	4.4	75t	9
Henry	110	490	4.5	22	5
Mariota	60	349	5.8	41	2
Andrews	2	15	7.5	9	0
Mariani	1	15	15.0	15	0
Wright	1	15	15.0	15	0
Walker	2	11	5.5	8	0
Cassel	4	3	8.0	3	0
Fowler	1	3	3.0	3	0
Sharpe	1	1	1.0	1	0
Blake	1	-2	-2.0	-2	0
Team	476	2187	4.6	75t	16
Opponents	356	1413	4.0	68t	10

RECEIVING	No	Yds	Avg	Lg	TD
Matthews	65	945	14.5	60	9
Walker	65	800	12.3	47	7
Murray	53	377	7.1	35	3
Sharpe	41	522	12.7	34t	2
Wright	29	416	14.3	48t	3
Douglas	15	210	14.0	35	0
Henry	13	137	10.5	29	0
An. Johnson	9	85	9.4	20	2
Fasano	8	83	10.4	17	2
Supernaw	4	62	15.5	30	0
Amaro	3	59	19.7	26	0
Fowler	1	14	14.0	14	0
Lewan	1	10	10.0	10t	1
Team	307	3720	12.1	60	29
Opponents	388	4585	11.8	58	25
INTERCEPTIONS	No	Yds	Avg	Lg	TD
Cox	3	3	1.0	3	0
MaCain	2	22	10 E	22	0

INTERCEPTIONS	No	Yds	Avg	Lg	TD
Cox	3	3	1.0	3	0
McCain	2	33	16.5	33	0
McCourty	2	7	3.5	6	0
Woodyard	1	21	21.0	21	0
Stafford	1	4	4.0	4	0
Searcy	1	0	0.0	0	0
Sims	1	0	0.0	0	0
Williamson	1	0	0.0	0	0
Team	12	68	5.7	33	0
Opponents	11	203	18.5	77t	3

PUNTING	No	Yds	Avg	Net	TB	In	Lg	В
Kern	77	3402	44.2	38.6	4	32	71	0
Team	77	3402	44.2	38.6	4	32	71	0
Opponents	72	3360	46.7	40.9	9	22	72	0

PUNT RETURNS	S No	FC	Yds	Avg	Lg	TD
Mariani	29	22	235	8.1	18	0
Blake	1	0	1	1.0	1	0
Team	30	22	236	7.9	18	0
Opponents	36	27	347	9.6	74t	2
KICKOFF RETU	RNS	No	Yds	Avg	Lg	TD
Mariani		26	560	21.5	37	0
Androuso		4	27	0.2	17	0

Andrews	4	37	9.3	17	0
Wright	3	32	10.7	15	0
Team	33	629	19.1	37	0
Opponents	21	462	22.0	61	0
FIELD GOALS	1-19	20-29	30-39	40-49	50+

FIELD GOALS	1-19	20-29	30-39	40-49	50+
Succop	1/1	4/4	6/6	8/8	3/5
Team	1/1	4/4	6/6	8/8	3/5
Opponents	0/0	7/7	9/10	6/9	5/6

TEAM/Succop: (28G) (51N,46G) (34G) (48G,26G) (40G) (58N)

(48G,446) (32G,22G,33G) () (51G,23G) (47G) (19G,31G) (53G,41G) (39G,53G) (42G) (35G) (9F) (37N,56N,50G,33G,45G,30G) (42G,27G) (52G,27G) (52G,38G) (42G) (42G,37G) (28G,33G) () (32G,23G,36G) (29G,38G) (42N,49G) () (34G) (34G) (29G,48G,56G,50G) (45N,26G)

SACKS

Orakpo 10.5, Morgan 9, Casey 5, Spence 3, Williamson 2, Woodyard 2, D. Jones 1.5, Klug 1.5, Byard 1, Dodd 1, Stafford 1, Wallace 1, (team) 1, Au. Johnson 0.5

Titans 40, Opponents 28

TACKLES (Solo-Assists-Total)Williamson (76-73-149), Woodyard (52-36-88), Spence (41-36-77), McCourty (56-8-64), Byard (42-21-63), Stafford (42-16-58), Orakpo (40-15-55), Searcy (39-12-51), Casey (38-13-51), Morgan (29-21-50), R. Johnson (33-15-48), McCain (37-7-44), Blake gan (29-21-50), K. Johnson (33-15-48), McCalli (37-1-44), Blake (32-5-37), Cox (33-3-36), Jones (18-11-29), Klug (14-11-25), Sims (17-1-18), Woods (11-6-17), Bass (8-8-16), Au. Johnson (13-2-15), Wallace (9-6-15), Blackson (7-7-14), Dodd (6-3-9), Palmer (2-0-2), An. Woods (2-0-2), Abdesmad (1-0-1), Reed (1-0-17), Reed (0-1), Team (1-0-1) Team Totals: 700-336-1.036

USUAL STARTING LINEUP

3 E
Rishard Matthews (18)
Delanie Walker (82)
Taylor Lewan (77)
Quinton Spain (67)
Ben Jones (60)
Josh Kline (64)
Jack Conklin (78)
Anthony Fasano (80)
Tajaé Sharpe (19)
Marcus Mariota (8)
DeMarco Murray (29)

DaQuan Jones (90)

DEFENSE

DE

NT Al Woods (96) Jurrell Casey (99) DT Derrick Morgan (91)/David Bass (51) OLB Wesley Woodyard (59)/Sean Spence (55) II B Avery Williamson (54) Brian Orakpo (98) OLB

Jason McCourty (30) SS FS Da'Norris Searcy (21) Rashad Johnson (25)/Kevin Byard (31)/Daimion

Stafford (24) СВ

Brice McCain (23)/Perrish Cox (20)

SPECIALISTS

Ryan Succop (4) Brett Kern (6) KR/PR Marc Mariani (87)

Pro Bowl All-Pro

GM: Jon Robinson; Head Coach: Mike Mularkey

Asst. Coaches: Dick LeBeau (asst. HC/def. coord.), Terry Robiskie (off. coord.), Bobby April (ST coord.*), Brandon Blaney (def. asst.), Bob Bratkowski (WR), Sylvester Croom (RB), Nick Eason (DL), Russ Grimm (OL), Steve Hoffman (ST asst.*), Steve Jackson (asst. secondary), Jason Michael (QB), Arthur Smith (TE), Lou Spanos (LB), Luke Steckel (off. asst.), Mike Sullivan (asst. OL), Deshea Townsend (secondary), Jason Tucker (asst. WR), Steve Watterson (asst. HC/strength and cond.), Keith Willis (asst. DL)

* April - special teams coordinator first four games; Hoffman - special teams assistant first four games, special teams coordinator final 12 games

AMERICAN FOOTBALL CONFERENCE STANDINGS

ALC E	451	VV	L		PCt
New I	England	14	2	0	.875
* Miam	i	10	6	0	.625
Buffal	o	7	9	0	.438
New '	York Jets	5	11	0	.313
AFC NO	ORTH	W	L	Т	Pct
Pittsb	urgh	11	5	0	.688
Baltin	nore	8	8	0	.500
Cincir	nnati	6	9	1	.406
Cleve	land	1	15	0	.063
AFC S	DUTH	W	L	Т	Pct
Hous	ton	9	7	0	.563
Tenn	essee	9	7	0	.563
Indiar	napolis	8	8	0	.500
Jacks	onville	3	13	0	.188
AFC W	EST	W	L	Т	Pct
Kansa	as City	12	4	0	.750
* Oakla	ınd	12	4	0	.750
Denv	er	9	7	0	.563
San D	Diego	5	11	0	.313

NATIONAL FOOTBALL CONFERENCE STANDINGS

NFC EAST Dallas * New York Giants Washington Philadelphia NFC NORTH	W 13 11 8 7 W	L 3 5 7 9 L	T 0 0 1 0 T	Pct .813 .688 .531 .438 Pct
Green Bay	10	6	0	.625
* Detroit Minnesota	9 8	7 8	0	.563 .500
Chicago	3	o 13	0	.188
NFC SOUTH	w	13 1	Ť	Pct
Atlanta	11	5	0	.688
Tampa Bay	9	7	0	.563
New Orleans	7	9	0	.438
Carolina	6	10	0	.375
NFC WEST	W	L	Т	Pct
Seattle Arizona Los Angeles	10 7 4	5 8 12	1 1 0	.656 .469 .250
San Francisco	2	14	0	.125

PASSING	Att	Cmp	Pct	Yards	Yds/Att	TD	Int	Lg	Sk/Yds	Rating
Mariota	451	276	3426	61.2	7.60	26	9	60	23/156	95.6
Cassel	51	30	284	58.8	5.57	2	2	50	5/23	71.0
Murray	2	1	10	50.0	5.00	1	0	10t	0/0	104.2
Team	504	307	3720	60.9	7.38	29	11	60	28/179	93.7
Opponents	635	388	4585	61.1	7.22	25	12	58	40/278	88.3

2015 SEASON (3-13 REGULAR SEASON, O-O PLAYOFFS) · 4TH PLACE AFC SOUTH

DATE	OPPONENT	SCORE	W/L	ATT	
Sep. 13	at Tampa Bay	W	42-14	63,945	
Sep. 20	at Cleveland	L	14-28	67,431	
Sep. 27	INDIANAPOLIS	L	33-35	65,920	
Oct. 11	BUFFALO	L	13-14	65,670	
Oct. 18	MIAMI	L	10-38	62,342	
Oct. 25	ATLANTA	L	7-10	63,329	
Nov. 1	at Houston	L	6-20	71,630	
Nov. 8	at New Orleans	W	34-28*	73,075	
Nov. 15	CAROLINA	L	10-27	63,591	
Nov. 19	at Jacksonville	L	13-19	60,121	
Nov. 29	OAKLAND	L	21-24	58,075	
Dec. 6	JACKSONVILLE	W	42-39	57,355	
Dec. 13	at New York Jets	L	8-30	78,160	
Dec. 20	at New England	L	16-33	66,829	
Dec. 27	HOUSTON	L	6-34	62,153	
Jan. 3	at Indianapolis	L	24-30	65,733	
* Overtime					
		TITAN	NS	OPP	
Total First D	Downs	2	298		
Rushing	3		66	101	
Daccina		1	05	102	

	TITANS	OPP
Total First Downs	298	317
Rushing	66	101
Passing	195	192
Penalty	37	24
3rd Down: Made/Att	64/201	92/216
3rd Down Pct.	31.8	42.6
4th Down: Made/Att	7/15	4/12
4th Down Pct.	46.7	33.3
Possession Avg.	29:25	30:35
Total Net Yards	4988	5475
Avg. Per Game	311.8	342.2
Total Plays	976	1003
Avg. Per Play	5.1	5.5
Net Yards Rushing	1485	1797
Avg. Per Game	92.8	112.3
Total Rushes	371	462
Net Yards Passing	3503	3678
Avg. Per Game	218.9	229.9
Sacked/Yards Lost	54/390	39/271
Gross Yards	3893	3949
Att./Completions	551/342	502/319
Completion Pct.	62.1	63.5
Had Intercepted	17	11
Punts/Average	88/47.4	74/48.2
Net Punting Avg.	88/40.3	74/43.0
Penalties/Yards	93/779	112/982
Fumbles/Ball Lost	25/16	16/8
Touchdowns	37	51
Rushing	10	11
Passing	25	34
Returns	2	6
DV DEDIODS 4 2	2 4	OT DTC

BY PERIODS		1	2		3	4 O	Т	PTS
Team		67	71	8	4 7	1	6	299
Opponents		96	127	7	5 12	5	0	423
SCORING	TD	RU	PA	RT	PAT	FG	s	TP
Succop	0	0	0	0	29/31	14/16	0	71
Walker	6	0	6	0			0	38
Green-Beckha	m 4	0	4	0			0	26
Andrews	3	3	0	0			0	18
Mariota	3	2	1	0			0	18
Wright	3	0	3	0			0	18
McCluster	2	1	1	0			0	14
Douglas	2	0	2	0			0	12
Fasano	2	0	2	0			0	12
Fowler	2	1	1	0			0	12
Sankey	2	1	1	0			0	12
Stevens	2	0	2	0			0	12
Cobb	1	1	0	0			0	6
Hunter	1	0	1	0			0	6
McBride	1	0	1	0			0	6
Mettenberger	1	1	0	0			0	6
Sensabaugh	1	0	0	1a			0	6
Woodyard	1	0	0	1b			0	6
Team	37	10	25	2	29/31	14/16	0	299
Opponents	51	11	34	6	48/50	23/27	0	423

2-Pt Conversions: Green-Beckham, McCluster, Walker, TM

FUM/Lost: Mariota 10/6, Mettenberger 4/2, Douglas 2/1, McCluster 2/2, Sankey 2/1, West(TM) 2/2, Andrews 1/1, Gallik 1/0, Supernaw 1/1

RUSHING	No	Yds	Avg	Lg	TD
Andrews	143	520	3.6	38	3
Mariota	34	252	7.4	87t	2
McCluster	55	247	4.5	44	1
Sankey	47	193	4.1	16	1
Cobb	52	146	2.8	12	1

					'					
PASSING	Att	Cmp	Pct	Yards	Yds/Att	TD	Int	Lg	Sk/Yds	Rating
Mariota	370	230	62.2	2818	7.62	19	10	61t	38/258	91.5
Mettenberger	166	101	60.8	935	5.63	4	7	57t	13/98	66.7
Tanney	14	10	71.4	99	7.07	1	0	29	3/34	114.9
Andrews	1	1	100.0	41	41.00	1	0	41t	0/0	158.3
Team	551	342	62.1	3893	7.07	25	17	61t	54/390	85.5
Opponents	502	319	63.5	3949	7.87	34	11	69t	39/271	101.3

3-13 REGUI	Al	R SEA	SON,	0-0	PLAY	YOFFS)	• 4T
West			16	51	3.2	12	0
Walker			1	36	36.0	36	0
Wright			5	17	3.4	13	0
Fowler			7	13	1.9	3	1
McBride			1	8	8.0	8	0
Mettenberger			9	8	0.9	5t	1
Douglas			1	-6	-6.0	-6	0
Team			371	1485	4.0	87t	10
Opponents			462	1797	3.9	32	11
RECEIVING			No	Yds	Avg	Lg	TD
Walker			94	1088	11.6	61t	6
Douglas			36	411	11.4	51	2
Wright			36	408	11.3	52t	3
Green-Beckha	m		32	549	17.2	47t	4
McCluster			31	260	8.4	35	1
Fasano			26	289	11.1	33	2
Hunter			22	264	12.0	29	1
Andrews			21	174	8.3	23	0
Sankey			14	139	9.9	30	1
Stevens			12	121	10.1	27	2
Fowler			5	44	8.8	19	1
Coffman			4	42	10.5	16	0
Supernaw			3	32	10.7	16	0
Turzilli			2	25	12.5	18	0
McBride			2	8	4.0	7	1
Mariota			1	41	41.0	41t	1
Cobb			1	-2	-2.0	-2	0
Team			342	3893	11.4	61t	25
Opponents			319	3949	12.4	69t	34
INTERCEPTIO	NS		No	Yds	Avg	Lg	TD
Brown			2	45	22.5	45	0
Sensabaugh			2	42	21.0	26t	1
Griffin			1	29	29.0	29	0
Cox			1	27	27.0	27	0
Bass			1	8	8.0	8	0
Mount			1	8	8.0	8	0
Searcy			1	5	5.0	5	0
Webb			1	0	0.0	0	0
Williamson			1	0	0.0	0	0
Team			11	164	14.9	45	1
Opponents			17	263	15.5	69t	3
PUNTING	No	Yds	Avg		ТВ	In Lg	
Kern	88	4175	47.4		1_	34 61	0
Team	88	4175	47.4		1	34 61	0
Opponents	74	3568	48.2	43.0	4	24 65	0
PUNT RETUR	NS	No	FC	Yds	Avg	Lg	TD
McCluster		24	15	217	9.0	37	0
Douglas		11	2	73	6.6	18	0
Cox		3	0	17	5.7	9	0
Team		38	17	307	8.1	37	0
Opponents		47	23	605	12.9	78t	1
KICKOFF RET	UR	NS	No	Yds	Avg	Lg	TD
McCluster			13	285	21.9	32	0
McBride			10	190	19.0	31	0
Sankey			9	192	21.3	34	0
Andrews			1	13	13.0	13	0
Team			33	680	20.6	34	0
			22	500	27.2	75	ň

Opponents 22 599 27.2 75 0 FIELD GOALS 20-29 504 Succop 0/0 Team 1/3 Opponents 1/1 6/6 9/9 6/9 1/2

TEAM/Succop: () () (38G,21G) (21G,41G) (37G) () (35G,44G) (51G,29G,55N) (45G) (47G,49G,53N) () () () (49G) () (49G) **OPP:** () () () () (30G) (27G,47N) (38G,24G) (46B) (48G, 19G) (31G,32G,20G,36G) (24G) ()(53N,47G,27G,42G) (43G,48N,38G,42G,32G) (22G,36G) (49G,52G,35G)

SACKS

Casey 7, Orakpo 7, Woodyard 5, Morgan 4.5, Klug 4, Williamson 3.5, Blackson 2.5, Bass 1.5, Griffin 1, Stafford 1, Tavai 1, Brown 0.5, Searcy 0.5 Titans 39, Opponents 54

TACKLES (Solo-Assists-Total)

Williamson (79-58-137), Woodyard (70-40-110), Griffin (67-34-Williamson (79-58-137), Woodyard (70-40-110), Griffin (67-34-101), Brown (65-33-98), Casey (48-38-86), Jones (45-22-67), Orakpo (44-20-64), Sensabaugh (42-16-58), Searcy (41-13-54), Bass (23-19-42), Morgan (20-14-34), Cox (26-5-31), Woods (14-17-31), Klug (13-13-26), Webb (20-2-22), Stafford (16-4-20), Blackson (10-9-19), Hill (7-12-19), Wireh-Wilson (16-1-17), McCourty (10-6-16), Riggs (6-0-6), Huff (5-1-6), Pitoitua (2-2-4), Tavai (2-1-3), Martin (1-2-3), Johnson (1-1-2), Mount (0-1-1) Team Totals: 692-382-1.074

USUAL STARTING LINEUP

OFFENSE WR

Harry Douglas (83) Delanie Walker (82) ΤE Taylor Lewan (77)
Byron Bell (76)/Quinton Spain (60) LG Brian Schwenke (62)/Andy Gallik (69) RG Chance Warmack (70)
Jeremiah Poutasi (73)/Byron Bell (76) RT Craig Stevens (88)/Anthony Fasano (80) ΤE WR Kendall Wright (13) QB Marcus Mariota (8)

DEFENSE

RB

DE DaQuan Jones (90) Al Woods (96)/Sammie Hill (94) Jurrell Casey (99) Derrick Morgan (91)/David Bass (51) DT OLB Wesley Woodyard (59) ILB

Antonio Andrews (26)

Avery Williamson (54) Brian Orakpo (98) Perrish Cox (29) OLB SS Da'Norris Searcy (21) Michael Griffin (33) FS Coty Sensabaugh (24)

SPECIALISTS

Ryan Succop (8) Brett Kern (6) KR/PR Dexter McCluster (22)

Pro Bowl All-Pro

GM: Ruston Webster: Head Coach: Ken Whisenhunt (first seven games), Mike Mularkey (final nine games)

Asst. Coaches: Dick LeBeau (asst. HC/def.), Ray Horton (def. coord.), Jason Michael (off. coord.), Steve Watterson (strength and cond.), Bob Bostad (OL), Steve Brown (asst. secondary), Louie Cioffi (secondary), Sylvester Croom (RB), Nick Eason (asst. DL), Steve Hoffman (ST asst.), Shawn Jefferson (WR), Nate Kaczor (ST), Cannon Matthews (qual. ctl. coord. - def.), John McNulty (QB), Mike Mularkey (TE*), Arthur Smith (asst. TE*), Giff Smith (DL), Lou Spanos (LB), Luke Steckel (off. asst.), Mike Sullivan (asst. OL), Jason Tucker (asst. WR)

* Mularkey - tight ends coach first seven games, head coach final nine games; Smith - assistant tight ends coach first seven games, tight ends coach final nine games

AMERICAN FOOTBALL CONFERENCE STANDINGS

AFC EAST	W	L	Т	Pct
New England	12	4	0	.750
New York Jets	10	6	0	.625
Buffalo	8	8	0	.500
Miami	6	10	0	.375
AFC NORTH	W	L	Т	Pct
Cincinnati	12	4	0	.750
* Pittsburgh	10	6	0	.625
Baltimore	5	11	0	.313
Cleveland	3	13	0	.188
AFC SOUTH	W	L	Т	Pct
Houston	9	7	0	.563
Indianapolis	8	8	0	.500
Jacksonville	5	11	0	.313
Tennessee	3	13	0	.188
AFC WEST	W	L	Т	Pct
Denver	12	4	0	.750
* Kansas City	11	5	0	.688
Oakland	7	9	0	.438
San Diego	1	12	Λ	2508

NATIONAL FOOTBALL CONFERENCE STANDINGS

NFC EAST	w	L	T	Pct
Washington	9	7	0	.563
Philadelphia	7	9	0	.438
New York Giants	6	10	0	.375
Dallas	4	12	0	.250
NFC NORTH	W	L	Т	Pct
Minnesota	11	5	0	.688
* Green Bay	10	6	0	.625
Detroit	7	9	0	.438
Chicago	6	10	0	.375
NFC SOUTH	W	L	Т	Pct
Carolina	15	1	0	.938
Atlanta	8	8	0	.500
New Orleans	7	9	0	.438
Tampa Bay	6	10	0	.375
NFC WEST	W	L	Т	Pct
Arizona	13	3	0	.813
* Seattle	10	6	0	.625
St. Louis	7	9	0	.438
San Francisco	5	11	0	.3135

2014 SEASON (2-14 REGULAR SEASON, O-O PLAYOFFS) • 4TH PLACE AFC SOUTH

		NEN		sco		W/L		ATT
	at Kansas City				-10	W		3,569
	ALL.				-26	L L		9,143
		cinnat ianap			-33 -41	L		6,743 4,757
		ELAN			-29	Ĺ		9,143
		SON			-29 -14	w		9.143
		shingt			-19	ï		5,227
		STON	.011		-30	ī		9,143
		timore	,		-21	Ĺ		0,914
		BUR			-27	Ē		9,143
		ladelp			-43	L		9,596
	t Ho	uston		21	-45	L		1,714
	IEW	YORK	GIAN	TS 7	-36	L		9,143
Dec. 14 N	IEW	YORK	(JETS	11	-16	L	6	9,143
Dec. 18 a	t Jac	ksonv	rille	13	-21	L	6	1,202
Dec. 28	NDIA	NAPO	DLIS	10	-27	L	6	9,143
				1	ITAN			OPP
Total First Do	wns				25			357
Rushing					7			119
Passing					15			211
Penalty		1 - / ^			2		_	27
3rd Down:		le/Att			59/19		9	4/227
3rd Down		I - / A · ·			30.			41.4
4th Down:		le/Att			6/1			5/11
4th Down					35.			45.5
Possession A					27:3 485			32:29
Total Net Yard Avg. Per G					303.			5968 373.0
Total Plays		,			91			1099
Avg. Per F					5.		5.4	
Net Yards Rus		1			144		2195	
Avg. Per C					90.		137.2	
Total Rush					35		515	
Net Yards Pas		ı			341			3773
Avg. Per C					213.	3		235.8
Sacked/Ya					50/32	6	3	9/222
Gross Yard	ds				373	8		3995
Att./Compl	etior	าร		5	13/29	9	54	5/347
Completio	n Pc	t.			58.	3		63.7
Had Interc		d			1			12
Punts/Average	Э				39/46.			3/46.0
Net Punting A	vg.				39/40.		73	3/41.2
Penalties/Yard	ls			1	11/96		9	3/731
Fumbles/Ball	Lost				23/1			7/4
Touchdowns					2			48
Rushing						6		17
Passing					2			28
Returns						2		3
BY PERIODS Team		1 40	2 94	73		4 (47	<mark>ОТ</mark>	PTS 254
Opponents	1	105	110	97		26	0	438
SCORING	TD	RU	PA	RT	PAT	FG	s	TP
Succop	0	0	0		27/27	19/22		84
Wright	6	0	6	0			0	36
Walker	4	0	4	0			0	24
Hunter	3	0	3	0			0	18
Greene	2	2	0	0			0	12
Sankey	2	2	0	0			0	12
L. Washington	2	0	2	0			0	12
N. Washington	2	0	2	0			0	12
Battle	1	1	0	0			0	6
Coffman	1	0	1	0			0	6
Hagan	1	0	1	0			0	6
Huff	1	0	0	1b			0	6
Locker	1	1	0	0			0	6
Locker McCluster	1 1	1 0	0 1	0			0	6 6

48 2-Pt Conversions: TM 0-1, OPP 0-1

17

McCourty

Team

FUM/Lost: Mettenberger 4/2, Locker 3/1, L. Washington 3/1, Whitehurst 3/0, Sankey 2/2, Spencer 2/0, Walker 2/0, Greene 1/1, McCluster 1/1, Schwenke 1/1, Wright 1/1

27/27

47/47

19/22

33/39

RUSHING	No	Yds	Avg	Lg	TD
Sankey	152	569	3.7	22	2
Greene	94	392	4.2	52	2
Locker	22	142	6.5	29	1
McCluster	40	131	3.3	16	0
Whitehurst	20	90	4.5	23	0
L. Washington	13	57	4.4	16	0
Wright	4	54	13.5	38	0
Battle	5	9	1.8	5	1
Mettenberger	5	4	8.0	8	0

Metteriberger		5 4	0.0	U	0 Icaiii	101013. 755	-417-1,172			
PASSING	Att	Cmp	Pct	Yards	Yds/Att	TD	Int	Lg	Sk/Yds	Rating
Whitehurst	185	105	56.8	1,236	7.17	7	2	75t	18/103	87.4
Mettenberger	179	107	59.8	1,412	7.89	8	7	80t	18/138	83.4
Locker	146	86	58.9	993	6.80	5	7	61t	14/85	70.9
Palmer	3	1	33.3	7	2.33	0	0	7	0/0	42.4
Team	513	299	58.3	3,738	7.29	20	16	80t	50/326	81.0
Opponents	545	347	63.7	3,995	7.33	28	12	80	39/222	93.6

2 IT KLUU	-1.1				FLUR	(ULLS)	
Palmer			1	-1	-1.0	-1	0
Team			356	1447	4.1	52	6
Opponents			515	2195	4.3	62t	17
- - -							
RECEIVING			No	Yds	Avg	Lg	TD
Walker			63	890	14.1	68	4
Wright			57	715	12.5	48	6
N. Washingtor	ı		40	647	16.2	80t	2
Hunter			28	498	17.8	75t	3
McCluster			26	197	7.6	25	1
L. Washington			22	159	7.2	25	2
Hagan			19	254	13.4	38t	1
Sankey			18	133	7.4	18	0
Coffman			6	64	10.7	18	1
Durham			6	54	9.0	14	0
Battle			5	28	5.6	12	0
Stevens			2	26	13.0	20	0
Thompson			2	24	12.0	13	0
Andrews			2	11	5.5	6	0
Greene			1	13	13.0	13	0
Klug			1	9	9.0	9	0
Schwenke			1	6	6.0	6	0
Whitehurst			0	10		10	0
Team			299	3738	12.5	80t	20
Opponents			347	3995	11.5	80	28
INTERCEPTION	ONS		No	Yds	Avg	Lg	TD
McCourty			3	0	0.0	0	0
Woodyard			2	20	10.0	13	0
Griffin			2	12	6.0	12	0
Wreh-Wilson			1	34	34.0	34	0
Stafford			1	33	33.0	33	0
Huff			1	23	23.0	23t	1
Ghee			1	0	0.0	0	0
Wilson			1	0	0.0	0	0
Team			12	122	10.2	34	1
Opponents			16	214	13.4	67	1
DUNTING	NI-	Vda	A	. Nat	TD	In I a	. В
PUNTING	No 88	Yds	46.8			In Lg 28 79	
Kern Team	89	4118 4118	46.3			28 79	
Opponents	73	3356	46.0		-	26 69	-
Opponents	13	3330	40.0	41.2	'	20 03	U
PUNT RETUR	NS	No	FC	Yds	Avg	Lg	TD
McCluster		22	14	155	7.0	48	0
L. Washington		7	4	47	6.7	10	0
Griffin		1	0	5	5.0	5	0
Team		30	18	207	6.9	48	0
Opponents		43	25	350	8.1	30	Ö
- - -							
KICKOFF RE	TUR	NS	No	Yds	Avg	Lg	TD
L. Washington			31	738	23.8	52	0
Sankey			7	198	28.3	42	0
Andrews			5	110	22.0	27	0
Battle			2	43	21.5	22	0
Klug			2	32	16.0	20	0
Martin			1	0	0.0	0	0
Team			48	1121	23.4	52	0
Opponents			31	855	27.6	107t	1
			-		-		
FIELD GOALS	3		1-19	20-29	30-39	40-49	50 +
Succop			0/0	5/5	7/7	5/8	2/2
Team			0/0	5/5	7/7	5/8	2/2
Opponents			1/1	9/9	12/12	7/11	4/6
Titana/Cusas		00 240	460 4			1.4481) (20)	

Titans/Succop: (36G,31G,46G,47G) (47G) (40N,44N) (36G) () (25G,21G,42G) (36G) (35G) () (20G) (20G) () (42N) (40G, 33G,51G) (50G,23G) (31G)

OPP: (35G,48N) (48G,44G,51G,48G) (29G) (31G,30G) (38G,42G) (55B)(31G,31G,27G,22G) (30G,29G,49G) () (49G,23G) (36G,26G,49N,35G,30G,50G) (37G,43B) (20G,19G,36G,52G,42G) (53N,51G) () (23G,46N,26G)

254

1

Morgan 6.5, Casey 5, Griffin 3, Hill 3, Williamson 3, Woodyard 2.5, Klug 2, Phillips TM 2, Pitoitua 2, Wimbley 2, Groves 1, Huff 1, D. Jones 1, Pollard 1, Sensabaugh 1, Stafford 1, Wilson 1, Woods 1

Titans 39, Opponents 50

TACKLES (Solo-Assists-Total)
Woodyard (66-68-134), Griffin (83-32-115), Williamson (55-52-107), Casey (58-28-86), McCourty (77-8-85), Morgan (52-30-82), Wilson (49-16-65), Wreh-Wilson (47-10-57), Hill (30-17-47), Pitoitua (21-24-45), Sensabaugh (37-7-44), Wimbley (18-23-41), Stafford (24-9-33), Klug (21-10-31), Woods (14-17-31), Phillips (14-14-28), Martin (10-18-28), Pollard (22-4-26), Gooden (15-9-24), Caseo (12-7-40), Hill (8-44), Isoco (7-6-43), Leric (9-14), Interest (9-14 24), Groves (12-7-19), Huff (8-6-14), Jones (7-6-13), Harris (8-1-9), Moch (3-1-4), Ghee (3-0-3), Brown (1-0-1)

USUAL STARTING LINEUP

OFFENS	SE
WR	Nate Washington (85)
TE	Delanie Walker (82)
LT	Taylor Lewan (77)
LG	Andy Levitre (67)
С	Brian Schwenke (62)
RG	Chance Warmack (70)

RT Michael Oher (72) Craig Stevens (88)/Brett Brackett (87) Kendall Wright (13) TE

WR QB Zach Mettenberger (7) RB Bishop Sankey (20)

DEFENSE

Ropati Pitoitua (92) Sammie Hill (94) Jurrell Casey (99) NT DT OLB Derrick Morgan (91) ILB Wesley Woodyard (59) ILB Avery Williamson (54) Kamerion Wimbley (95) OLB СВ Blidi Wreh-Wilson (25) George Wilson (21) SS FS Michael Griffin (33) Jason McCourty (30) СВ

SPECIALISTS

Rvan Succop (8) Brett Kern (6) KR/PR Leon Washington (26)

Pro Bowl All-Pro

GM: Ruston Webster; Head Coach: Ken Whisenhunt Asst. Coaches: Ray Horton (def. coord.), Jason Michael (off. coord.), Bob Bostad (off. line), Steve Brown (asst. secondary), Louie Cioffi (secondary), Sylvester Croom (RB), Nick Eason (asst. DL), Steve Hoffman (ST asst.), Shawn Jefferson (WR), Nate Kaczor (ST), Cannon Matthews (qual. ctl. coord. - def.), John McNulty (QB), Mike Mularkey (TE), Kevin Patullo (asst. WR), Arthur Smith (asst. TE), Giff Smith (DL), Lou Spanos (LB), Luke Steckel (off. asst.), Mike Sullivan (asst. OL), Steve Watterson (strength and cond.)

AMERICAN FOOTBALL CONFERENCE STANDINGS

ALC ENSI	**			FUL
New Engla	nd 12	4	0	.750
Buffalo	9	7	0	.563
Miami	8	8	0	.500
New York J	ets 4	12	0	.250
AFC NORTH	W	L	Т	Pct
Pittsburgh	11	5	0	.688
* Cincinnati	10	5	1	.656
* Baltimore	10	6	0	.625
Cleveland	7	9	0	.438
AFC SOUTH	W	L	Т	Pct
Indianapoli	s 11	5	0	.688
Houston	9	7	0	.563
Jacksonville	e 3	13	0	.188
Tennessee	2	14	0	.125
AFC WEST	W	L	Т	Pct
Denver	12	4	0	.750
Kansas Cit	y 9	7	0	.563
San Diego	9	7	0	.563
Oakland	3	13	0	.188

NATIONAL FOOTBALL CONFERENCE STANDINGS

Pct

Dallas	12	4	0	.750
Philadelphia	10	6	0	.625
New York Giants	6	10	0	.375
Washington	4	12	0	.250
NFC NORTH	W	L	Т	Pct
Green Bay	12	4	0	.750
* Detroit	11	5	0	.688
Minnesota	7	9	0	.438
Chicago	5	11	0	.313
NFC SOUTH	W	L	Т	Pct
Carolina	7	8	1	.469
New Orleans	7	9	0	.438
Atlanta	6	10	0	.375
Tampa Bay	2	14	0	.125
NFC WEST	W	L	Т	Pct
Seattle	12	4	0	.750
* Arizona	11	5	0	.688
San Francisco	8	8	0	.500
St. Louis	6	10	0	.375

* Wild Card for Playoffs

NFC EAST

2013 SEASON (7-9 REGULAR SEASON, O-O PLAYOFFS) · 2ND PLACE AFC SOUTH

DATE	OPPONENT	SCORE	W/L	ATT
Sep. 8	at Pittsburgh	16-9	W	61,585
Sep. 15	at Houston	24-30*	L	71,718
Sep. 22	SAN DIEGO	20-17	W	69,143
Sep. 29	NEW YORK JETS	38-13	W	69,143
Oct. 6	KANSAS CITY	17-26	L	69,143
Oct. 13	at Seattle	13-20	L	68,127
Oct. 20	SAN FRANCISCO	17-31	L	69,143
Nov. 3	at St. Louis	28-21	W	54,617
Nov. 10	JACKSONVILLE	27-29	L	69,143
Nov. 14	INDIANAPOLIS	27-30	L	69,143
Nov. 24	at Oakland	23-19	W	46,001
Dec. 1	at Indianapolis	14-22	L	65,502
Dec. 8	at Denver	28-51	L	76,554
Dec. 15	ARIZONA	34-37*	L	69,143
Dec. 22	at Jacksonville	20-16	W	60,559
Dec. 29	HOUSTON	16-10	W	69,143
* Overtime				

	TITANS	OPP
Total First Downs	311	329
Rushing	103	108
Passing	172	191
Penalty	36	30
3rd Down: Made/Att	94/227	69/201
3rd Down Pct.	41.4	34.3
4th Down: Made/Att	11/17	7/11
4th Down Pct.	64.7	63.6
Possession Avg.	30:00	30:00
Total Net Yards	5390	5407
Avg. Per Game	336.9	337.9
Total Plays	1032	1027
Avg. Per Play	5.2	5.3
Net Yards Rushing	1894	1795
Avg. Per Game	118.4	112.2
Total Rushes	462	446
Net Yards Passing	3496	3612
Avg. Per Game	218.5	225.8
Sacked/Yards Lost	37/214	36/227
Gross Yards	3710	3839
Att./Completions	533/328	545/344
Completion Pct.	61.5	63.1
Had Intercepted	16	13
Punts/Average	79/42.9	76/45.0
Net Punting Avg.	79/39.7	76/40.0
Penalties/Yards	101/900	95/779
Fumbles/Ball Lost	27/9	24/12
Touchdowns	41	40
Rushing	16	21
Passing	22	15
Returns	3	4

BY PERIODS Team Opponents		71 76	77 83		3 5 14 8 12	-	<u>r</u> 0 9	362 381
SCORING	TD	RU	PA	RT	PAT	FG	s	TP
Bironas	0	0	0	0	41/41	25/29	0	116
C. Johnson	10	6	4	0			0	60
Walker	6	0	6	0			0	36
Greene	4	4	0	0			0	24
Hunter	4	0	4	0			0	24
Fitzpatrick	3	3	0	0			0	18
N. Washington	1 3	0	3	0			0	18
Locker	2	2	0	0			0	12
Preston	2	0	2	0			0	12
Wright	2	0	2	0			0	12
Battle	1	1	0	0			0	6
Klug	1	0	0	1b			0	6
McCourty	1	0	0	1c			0	6
Thompson	1	0	1	0			0	6
Verner	1	0	0	1a			0	6
Team	41	16	22	3	41/41	25/29	0	362
Opponents	40	21	15	4	37/38	32/39	3	381

2-Pt Conversions: TM 0-0, OPP 1-1

FUM/Lost: Fitzpatrick 9/2, C. Johnson 3/2, Locker 3/1, Kern 2/0, Williams 2/1, Wright 2/0, Wylie(TM) 2/1, Bailey 1/1, Reynaud(TM) 1/1, Walker 1/0, L. Washington(LG) 1/0, L. Washington(TM) 1/0

RUSHING	No	Yds	Avg	Lg	TD
C. Johnson	279	1077	3.9	30t	6
Greene	77	295	3.8	29	4
Fitzpatrick	43	225	5.2	26	3
Locker	24	155	6.5	39	2
Battle	36	142	3.9	37	1
Kern	2	0	0.0	0	0

PASSING	Att	Cmp	Pct	Yards	Yds/Att	TD	Int	Lg	Sk/Yds	Rating
Fitzpatrick	350	217	62.0	2454	7.01	14	12	77t	21/109	82.0
Locker	183	111	60.7	1256	6.86	8	4	66t	16/105	86.7
Team	533	328	61.5	3710	6.96	22	16	77t	37/214	83.6
Opponents	545	344	63.1	3839	7.04	15	13	55	36/227	83.3

/-A KERNT	AK	SEA	SUN,	U-U	PLAY	UFFS	• 2N
Reynaud			1	0	0.0	0	0
Team			462	1894	4.1	39	16
Opponents			446	1795	4.0	60	21
RECEIVING			No	Yds	Avg	Lg	TD
Wright			94	1079	11.5	45	2
Walker			60	571	9.5	33	6
N. Washington			58	919	15.8	77t	3
C. Johnson			42	345	8.2	66t	4
Hunter			18	354	19.7	57	4
Williams			15	178	11.9	32	0
Britt			11	96	8.7	15	0
Greene			6	39	6.5	28	0
Mooney			6	32	5.3	22	0
Preston			5	37	7.4	10t	2
Battle			4	36	9.0	24	0
Thompson			3	13	4.3	24 9t	1
Stevens			2	5	2.5	6	0
Shiancoe			2	2	1.0	3	0
Reynaud			1	4	4.0	4	0
			1	0	0.0	0	0
Fitzpatrick Team			328	3710	11.3	77t	22
			344	3839	11.2	55	15
Opponents			344	3039	11.2	33	13
INTERCEPTIO	NS		No	Yds	Avg	Lg	TD
Verner			5	68	13.6	34	1
Pollard			3	36	12.0	32	0
Ayers			1	5	5.0	5	0
Brown			1	3	3.0	3	0
McCarthy			1	1	1.0	1	0
Griffin			1	0	0.0	0	0
G. Wilson			1	0	0.0	0	0
Team			13	113	8.7	34	1
Opponents			16	132	8.3	35	1
PUNTING	No	Yds	Avg	Net	тв	In L	а В
Kern	78	3386	43.4			32 6	
Team	79	3386	42.9			32 6	
Opponents	76	3422	45.0			28 6	
PUNT RETUR	NS	No	FC	Yds	Avg	Lg	TD
Reynaud		18	8	135	7.5	35	0
L. Washington		6	9	78	13.0	33	0
Williams		4	3	12	3.0	8	0
Wylie		2	0	4	2.0	4	0
Verner		1	0	11	11.0	11	0
Team		31	20	240	7.7	35	0
Opponents		35	25	210	6.0	24	0
KICKOFF RET	HR	us.	No	Yds	Avg	Lg	TD
L. Washington			17	500	29.4	95	0
L. Washington			16	481	30.1	95 95	0
L. Washington	IVI		10	+01	JU. 1	90	U

Opponents	33	23	210	0.0	24	U
KICKOFF RETU	RNS	No	Yds	Avg	Lg	TD
L. Washington LO	3	17	500	29.4	95	0
L. Washington TN	Л	16	481	30.1	95	0
Reynaud		15	355	23.7	40	0
Williams		5	123	24.6	37	0
Wylie		5	94	18.8	23	0
Bailey		1	0	0.0	0	0
Battle		1	26	26.0	26	0
Verner		1	17	17.0	17	0
Team		44	1096	24.9	95	0
Opponents		45	1099	24.4	46	0
FIELD GOALS		1-19	20-29	30-39	40-49	50+

FIELD GUALS	1-19	20-29	30-39	40-49	304
Bironas	0/0	10/10	8/9	5/7	2/3
Team	0/0	10/10	8/9	5/7	2/3
Opponents	2/2	6/6	6/8	15/18	3/5
Bironas/Titans: (260					

(26G) (22G.32N) (38G.25G) (31G) () (39G.37G) (25G.38G) (33G,22G,23G) () () (45G,50N,24G) (45G,52G) (42G,55G,37G) **OPP:** () (50N,50N,46N) (44G,38B) (45G,47G) (29G,24G, 33G,48G) (31G,29G) (44G) (44N) (32G,44G) (48G,30G, 50G) (52G,48G,24G,32N,48N,42G) (47G,48G,45G,37G, 49G) (25G,64G,19G) (25G,47G,41G) (36G) (19G)

SACKS

Casey 10.5, Morgan 6, Brown 4, Pitoitua 4, A. Johnson 3, Wimbley 3, Klug 2, Ayers 1, Fokou 1, Mi. Martin 1, Pollard 0.5

Titans 36, Opponents 37

TACKLES (Solo-Assists-Total)

Pollard (93-49-142), Brown (80-37-117), Griffin (71-35-106), Fokou (67-31-98), Pitoitua (42-49-91), Casey (49-41-90), McCourty (68-9-77), Verner (61-12-73), Ayers (44-12-56), Morgan (31-23-54), McCarthy (35-16-51), Hill (26-14-40), Sensabaugh (29-8-37), A. Johnson (19-16-35), Wilson (25-8-33), Klug (14-12-26), Wimbley (12-12-24), Martin (9-13-22), Edwards (6-4-10), Wreh-Wilson (6-3-9), Gooden (4-3-7), Campbell (3-1-4), Stafford (1-0-1) Team Totals: 795-408-1,203

USUAL STARTING LINEUP

JEFEINS)E
NR	Nate Washington (85)
ΓΕ	Craig Stevens (88)
.T	Michael Roos (71)
_G	Andy Levitre (67)
0	Brian Schwenke (62)
RG	Chance Warmack (70)

RT David Stewart (76) TF Delanie Walker (82) Kendall Wright (13) WR

QB Jake Locker (10)/Ryan Fitzpatrick (4) RB Chris Johnson (28)

DEFENSE

Derrick Morgan (91) Sammie Hill (94) Jurrell Casey (99) DT DT RE Ropati Pitoitua (92) SLB Akeem Ayers (56) MLB Moise Fokou (53) Zach Brown (55) WLB Jason McCourty (30) Alterraun Verner (20) RCB Bernard Pollard (31) SS FS Michael Griffin (33)

SPECIALISTS

Rob Bironas (2) Brett Kern (6) KR/PR Leon Washington (26)

Pro Bowl All-Pro

GM: Ruston Webster; Head Coach: Mike Munchak Asst. Coaches: Jerry Gray (def. coord.), Dowell Loggains (off. coord.), Steve Watterson (asst. head coach/strength & cond.), Gregg Williams (senior asst./defense), Steve Brown (asst. secondary), Sylvester Croom (RB), Jonathan Gannon (def. asst./qual. ctl.), George Henshaw (TE), Steve Hoffman (ST asst.), Shawn Jefferson (WR), Nate Kaczor (ST), Bruce Matthews (OL), Brett Maxie (secondary), Keith Millard (def. asst./pass rush specialist), Chet Parlavecchio (LB), Dave

Ragone (QB), Tracy Rocker (DL), Arthur Smith (OL/TE asst.)

AMERICAN FOOTBALL CONFERENCE STANDINGS

ALC LAST	44			FUL
New England	12	4	0	.750
New York Jets	8	8	0	.500
Miami	8	8	0	.500
Buffalo	6	10	0	.375
AFC NORTH	W	L	Т	Pct
Cincinnati	11	5	0	.688
Pittsburgh	8	8	0	.500
Baltimore	8	8	0	.500
Cleveland	4	12	0	.250
AFC SOUTH	W	L	Т	Pct
Indianapolis	11	5	0	.688
Tennessee	7	9	0	.438
Jacksonville	4	12	0	.250
Houston	2	14	0	.125
AFC WEST	W	L	Т	Pct
Denver	13	3	0	.813
 * Kansas City 	11	5	0	.688
* San Diego	9	7	0	.563
Oakland	4	12	0	250

NATIONAL FOOTBALL CONFERENCE STANDINGS

NFC EAST	w	L	Т	Pct
Philadelphia	10	6	0	.625
Dallas	8	8	0	.500
New York Giants	7	9	0	.438
Washington	3	13	0	.188
NFC NORTH	W	L	Т	Pct
Green Bay	8	7	1	.531
Chicago	8	8	0	.500
Detroit	7	9	0	.438
Minnesota	5	10	1	.344
NFC SOUTH	W	L	Т	Pct
Carolina	12	4	0	.750
* New Orleans	11	5	0	.688
Atlanta	4	12	0	.250
Tampa Bay	4	12	0	.250
NFC WEST	W	L	Т	Pct
Seattle	13	3	0	.813
* San Francisco	12	4	0	.750
Arizona	10	6	0	.625
St. Louis Rams	7	9	0	.438

2012 SEASON (6 RD PLACE AFC SOUTH

DATE	OPPONENT	SCORE	W/L	ATT
Sep. 9	NEW ENGLAND	13-34	L	69,143
Sep. 16	at San Diego	10-38	L	60,804
Sep. 23	DETROIT	44-41*	W	69,143
Sep. 30	at Houston	14-38	L	71,581
Oct. 7	at Minnesota	7-30	L	57,652
Oct. 11	PITTSBURGH	26-23	W	69,143
Oct. 21	at Buffalo	35-34	W	68,836
Oct. 28	INDIANAPOLIS	13-19*	L	69,143
Nov. 4	CHICAGO	20-51	L	69,143
Nov. 11	at Miami	37-3	W	60,165
Nov. 18	BYE			
Nov. 25	at Jacksonville	19-24	L	63,323
Dec. 2	HOUSTON	10-24	L	69,143
Dec. 9	at Indianapolis	23-27	L	64,688
Dec. 17	NEW YORK JETS	14-10	W	69,143
Dec. 23	at Green Bay	7-55	L	70,508
Dec. 30	JACKSONVILLE	38-20	W	69,143
* Overtime				

	TITANS	OPP
Total First Downs	260	358
Rushing	70	122
Passing	166	210
Penalty	24	26
3rd Down: Made/Att	83/217	85/214
3rd Down Pct.	38.2	39.7
4th Down: Made/Att	5/15	6/14
4th Down Pct.	33.3	42.9
Possession Avg.	27:18	32:42
Total Net Yards	5,010	5,999
Avg. Per Game	313.1	374.9
Total Plays	957	1,086
Avg. Per Play	5.2	5.5
Net Yards Rushing	1,687	2,035
Avg. Per Game	105.4	127.2
Total Rushes	378	483
Net Yards Passing	3,323	3,964
Avg. Per Game	207.7	247.8
Sacked/Yards Lost	39/254	39/241
Gross Yards	3,577	4,205
Att./Completions	540/318	564/374
Completion Pct.	58.9	66.3
Had Intercepted	16	19
Punts/Average	83/46.4	70/44.1
Net Punting Avg.	83/40.4	70/36.1
Penalties/Yards	106/847	86/717
Fumbles/Ball Lost	21/12	15/5
Touchdowns	36	55
Rushing	10	16
Passing	17	31
Returns	9	8

BY PERIODS	1 2			3 4		Т	PTS	
Team		72	94	6	6 9	5	3	330
Opponents		155	58	11	6 13	6	6	471
SCORING	TD	RU	PA	RT	PAT	FG	s	TP
Bironas	0	0	0	0	35/35	25/31	0	110
C. Johnson	6	6	0	0	33/33	23/31	0	36
				-				
Britt	4	0	4	0			0	26
Cook	4	0	4	0			0	24
Washington	4	0	4	0			0	24
Wright	4	0	4	0			0	24
Harper	3	3	0	0			0	18
Reynaud	3	0	0	3b			0	18
Brown	2	0	0	2f			0	12
Campbell	1	0	0	1a			0	6
Locker	1	1	0	0			0	6
McCarthy	1	0	0	1d			0	6
Stevens	1	0	1	0			0	6
Verner	1	0	0	1c			0	6
Witherspoon	1	0	0	1e			0	6
Team Defense	0	0	0	0			1	2
Team	36	10	17	9	35/35	25/31	1	330
Opponents	55	16	31	8	52/52	29/31	0	471

2-Pt Conversions: Britt. TM 1-1, OPP 1-2

FUM/Lost: C. Johnson 5/4, Locker 4/4, Hasselbeck 3/1, Britt 2/1, Stevens 2/0, Brown 1/0, Cook 1/1, Reynaud 1/0, Washington 1/0, Wright 1/1

RUSHING	No	Yds	Avg	Lg	TD
C. Johnson	276	1,243	4.5	94t	6
Locker	41	291	7.1	32	1
Hasselbeck	13	38	2.9	16	0
Reynaud	16	33	2.1	11	0
Harper	19	30	1.6	13	3
Mooney	5	19	3.8	8	0

,							,			
PASSING	Att	Cmp	Pct	Yards	Yds/Att	TD	Int	Lg	Sk/Yds	Rating
Locker	314	177	2,176	56.4	6.93	10	11	71t	25/151	74.0
Hasselbeck	221	138	1,367	62.4	6.19	7	5	37	14/103	81.0
Smith	5	3	34	60.0	6.80	0	0	17	0/0	80.4
Team	540	318	3,577	58.9	6.62	17	16	71t	39/254	76.9
Opponents	564	374	4.205	66.3	7.46	31	19	82t	39/241	92.7

6-10 REGULAR	SEASON	(, 0-0	PLAY	(OFFS)	• 31
Ringer	2	14	7.0	9	0
Babineaux	1	10	10.0	10	0
Q. Johnson	4	5	1.3	3	0
Wright	1	4	4.0	4	0
Team	378	1,687	4.5	94t	10
Opponents	483	2,035	4.2	46	16
RECEIVING	No	Yds	Avg	Lg	TD
Wright	64	626	9.8	38	4
Washington	46	746	16.2	71t	4
Britt	45	589	13.1	46	4
Cook	44	523	11.9	61t	4
C. Johnson	36	232	6.4	22	0
Williams	30	324	10.8	27	0
Stevens	23	275	12.0	46	1
Thompson	6	46	7.7	12	0
Hawkins	5	62	12.4	42	0
Preston	5	59	11.8	21	0
Q. Johnson	5	40	8.0	17	0
Reynaud	5	35	7.0	9	0
Ringer	3	12	4.0	6	0
Harper	1	8	8.0	8	0
Team	318	3,577	11.2	71t	17
Opponents	374	4,205	11.2	82t	31
INTERCEPTIONS	No	Yds	Avg	Lg	TD
Griffin	4	59	14.8	33	0
McCourty	4	29	7.3	28	0
Brown	3	156	52.0	79t	2
Verner	2	11	5.5	11	0
McCarthy	1	49	49.0	49t	1
Witherspoon	1	40	40.0	40t	1
Babineaux	1	10	10.0	10	0
Ayers	1	2	2.0	2	0
R. Johnson	1	2	2.0	2	0
Afalava	1_	0	0.0	0	0
Team	19	358	18.8	79t	4
Opponents	16	260	16.3	63t	4

Opponents			16	260	16.3		63t	
PUNTING	No	Yds	Avg	Net	ТВ	In	Lg	В
Kern	81	3,855	47.6	40.4	5	30	71	2
Team Opponents	83 70	3,855 3,084	46.4 44.1	40.4 36.1	5 4	30 29	71 67	1

I DIAL INFLUENCE	140		ius	avy	-9	10
Reynaud	31	17	410	13.2	81t	2
Campbell	0	0	65		65t	1
Team	31	17	475	15.3	81t	3
Opponents	39	15	405	10.4	58	0
KICKOFF RETUR	NS	No	Yds	Avg	Lg	TD
Reynaud	NS	No 53	1,240	23.4	105t	<u>TD</u> 1
	NS					1 0
Reynaud	INS		1,240	23.4	105t	1
Reynaud Hawkins	INS		1,240 205	23.4 29.3	105t 71	1 0
Reynaud Hawkins McCourty	<u>NS</u>	53 7 1	1,240 205 14	23.4 29.3 14.0	105t 71 14	1 0 0

Opponents	33	860	26.1	89t	1
FIELD GOALS	1-19	20-29	30-39	40-49	50+
Bironas	0/0	6/6	13/13	5/10	1/2
Team	0/0	6/6	13/13	5/10	1/2
Opponents	0/0	11/11	5/6	9/9	4/5

Bironas/Titans: (28G,24G) (23G) (31G,38G,41N,48N,26G) () () (22G,38G,47G,40G) ()(39G,45N,30G) (39G) (37G,38G, 53G) (38G,42N,40G,39G,33G) (37G) (57N,40G,31G,25G) (46B) () (48G)

OPP: (25G,31G) (26G) (47G,53G,33G,26G) (33G) (42G, 36G,26G) (29G,28G,52G,54N) (31G,42G) (20G,37B,44G) (40G,25G,22G) (40G) (41G) (50G) (53G,40G) (22G) (26G,48G)

SACKS

Williams

Morgan 6.5, Ayers 6, Wimbley 6, Brown 5.5, Klug 3.5, Casey 3, Mi. Martin 3, Wynn 2, Marks 1.5, Griffin 1, Witherspoon 1

Titans 39, Opponents 39

TACKLES (Solo-Assists-Total)

Ayers (79-31-110), Griffin (72-31-103), McCourty (79-14-93), Brown (70-23-93), Babineaux (66-26-92), Casey (38-42-80), Verner (66-12-78), Morgan (35-31-66), Marks (31-32-63), Witherspoon (32-16-48), McCarthy (32-13-45), Mouton (33-9-42), Mike Martin (23-17-40), Shaw (30-8-38), Wimbley (18-20-38), Sensa-baugh (23-4-27), Afalava (13-10-23), Robert Johnson (10-3-13), Diles (8-5-13), Klug (8-4-12), Wynn (6-6-12), Solomon (3-6-9), Campbell (6-0-6), Dawson (3-2-5), DaJohn Harris (1-4-5), Egboh (2-0-2) Team Totals: 787-369-1,156

	USUAL	STARTING	LINEUP
OFFERICE			

OI I LIN	J
WR	Nate Washington (85)
TE	Jared Cook (89)
LT	Michael Roos (71)
LG	Steve Hutchinson (73)
С	Fernando Velasco (61)
RG	Leroy Harris (64)/Deuce Lutui (72)
RT	David Stewart (76)
TE	Craig Stevens (88)
WR	Kenny Britt (18)
QB	Jake Locker (10)

Chris Johnson (28)

DEFENSE

QB RB

LE Derrick Morgan (91) Sen'Derrick Marks (94) DT DT Jurrell Casey (99) RE Kamerion Wimbley (95) HB Akeem Ayers (56) Colin McCarthy (52)/Will Witherspoon (92) RLB Zach Brown (55) Jason McCourty (30) LCB RCB Alterraun Verner (20) Jordan Babineaux (26) Michael Griffin (33) SS FS

SPECIALISTS

TD

Rob Bironas (2) Brett Kern (6) KR/PR Darius Reynaud (25)

Pro Bowl All-Pro

GM: Ruston Webster; Head Coach: Mike Munchak Asst. Coaches: Jerry Gray (def. coord.), Chris Palmer/ Dowell Loggains* (off. coord.), Steve Watterson (asst. head coach/strength & cond.), Steve Brown (asst. secondary), Frank Bush (LB), Jonathan Gannon (def. asst./qual. ctl.), Nate Kaczor (asst. off. line), Alan Lowry (ST), Bruce Mat-thews (OL), Brett Maxie (secondary), Keith Millard (def. asst./pass rush specialist), Chet Parlavecchio (ST asst.), Dave Ragone (WR), Tracy Rocker (DL), Jim Skipper (RB), Arthur Smith (off. asst./qual. ctl.), John Zernhelt (TE)

* Palmer was offensive coordinator for first 11 games; Loggains was quarterbacks coach/passing game for first 11 games and offensive coordinator for final five games.

AMERICAN FOOTBALL CONFERENCE STANDINGS

AFC EAST New England 12 .750 Ö .438 Miami New York Jets 10 0 .375 Buffalo 6 **W** 10 0 **T** .375 AFC NORTH Pct Baltimore 10 .625 Cincinnati 10 8 6 8 0 .625 Pittsburgh .500 Cleveland AFC SOUTH .313 W **T** 0 Pct Houston 12 .750 Indianapolis 11 0 .688

Tennessee **6** 2 10 0 .375 Jacksonville 0 .125 AFC WEST w Pct Denver 13 0 .813 San Diego Oakland 12 0 250 Kansas City .125

NATIONAL FOOTBALL CONFERENCE STANDINGS

NFC EAST	W	L	Т	Pct
Washington	10	6	0	.625
New York Giants	9	7	0	.563
Dallas	8	8	0	.500
Philadelphia	4	12	0	.250
NFC NORTH	W	L	Т	Pct
Green Bay	11	5	0	.688
* Minnesota	10	6	0	.625
Chicago	10	6	0	.625
Detroit	4	12	0	.250
NFC SOUTH	W	L	Т	Pct
Atlanta	13	3	0	.813
Carolina	7	9	0	.438
New Orleans	7	9	0	.438
Tampa Bay	7	9	0	.438
NFC WEST	W	L	Т	Pct
San Francisco	11	4	1	.719
* Seattle	11	5	0	.688
St. Louis	7	8	1	.469
Arizona	5	11	0	.313

2011 SEASON (9-7 REGULAR SEASON, O-O PLAYOFFS) · 2ND PLACE AFC SOUTH

DATE	OPPONENT	SCORE	W/L	ATT
Sep. 11	at Jacksonville	14-16	L	61,619
Sep. 18	BALTIMORE	26-13	W	69,143
Sep. 25	DENVER	17-14	W	69,143
Oct. 2	at Cleveland	31-13	W	66,240
Oct. 9	at Pittsburgh	17-38	L	63,875
Oct. 16	BYE			
Oct. 23	HOUSTON	7-41	L	69,143
Oct. 30	INDIANAPOLIS	27-10	W	69,143
Nov. 6	CINCINNATI	17-24	L	69,143
Nov. 13	at Carolina	30-3	W	72,409
Nov. 20	at Atlanta	17-23	L	68,164
Nov. 27	TAMPA BAY	23-17	W	69,143
Dec. 4	at Buffalo	23-17	W	56,463
Dec. 11	NEW ORLEANS	17-22	L	69,143
Dec. 18	at Indianapolis	13-27	L	64,271
Dec. 24	JACKSONVILLE	23-17	W	69,143
Jan. 1	at Houston	23-22	W	71,512
* Overtime				
	S	OPP		
Total First I	Jawas	20	14	224

	TITANS	OPP
Total First Downs	281	324
Rushing	71	111
Passing	185	187
Penalty	25	26
3rd Down: Made/Att	80/218	96/236
3rd Down Pct.	36.7	40.7
4th Down: Made/Att	10/14	8/20
4th Down Pct.	71.4	40.0
Possession Avg.	27:52	32:08
Total Net Yards	5361	5682
Avg. Per Game	335.1	355.1
Total Plays	984	1080
Avg. Per Play	5.4	5.3
Net Yards Rushing	1438	2053
Avg. Per Game	89.9	128.3
Total Rushes	376	461
Net Yards Passing	3923	3629
Avg. Per Game	245.2	226.8
Sacked/Yards Lost	24/190	28/180
Gross Yards	4113	3809
Att./Completions	584/353	591/369
Completion Pct.	60.4	62.4
Had Intercepted	14	11
Punts/Average	86/43.6	83/43.7
Net Punting Avg.	86/39.4	83/36.4
Penalties/Yards	104/960	99/812
Fumbles/Ball Lost	17/8	20/12
Touchdowns	34	34
Rushing	8	10
Passing	22	21
Returns	4	3

BY PERIODS		1	2				T	PTS
Team		57	110	6	7 9	1	0	325
Opponents		64	79	7	4 10	0	0	317
SCORING	TD	RU	PA	RT	PAT	FG	S	TP
Bironas	0	0	0	0	34/34	29/32	0	121
Washington	8	1	7	0			0	48
Williams	5	0	5	0			0	30
C. Johnson	4	4	0	0			0	24
Britt	3	0	3	0			0	18
Cook	3	0	3	0			0	18
Avery	1	0	1	0			0	6
Babineaux	1	0	0	1a			0	6
Campbell	1	0	0	1d			0	6
D. Graham	1	0	1	0			0	6
Harper	1	1	0	0			0	6
L. Hawkins	1	0	1	0			0	6
Locker	1	1	0	0			0	6
Mariani	1	0	0	1c			0	6
McCourty	1	0	0	1b			0	6
Ringer	1	1	0	0			0	6
Stevens	1	0	1	0			0	6
Team	34	8	22	4	34/34	29/32	0	325
Opponents	34	10	21	3	32/32	27/28	0	317

2-Pt Conversions: Titans 0-0, Opponents 0-2

584

591

Team

Opponents

FUM/Lost: Hasselbeck 4/1, C. Johnson 3/1, Cook 2/2, Amato 1/0, Britt 1/1, Campbell 1/0, Hall 1/1, Harper 1/1, L. Hawkins 1/0, Mariani 1/0, Ringer 1/1

RUSHING	No	Yds	Avg	Lg	TD
C. Johnson	262	1047	4.0	48t	4
Ringer	59	185	3.1	25	1
Locker	8	56	7.0	17	1
Hasselbeck	20	52	2.6	21	0
Harper	17	44	2.6	12	1

369

C. Johnson		262	1047	4.0	48t	4					
Ringer		59	185	3.1	25	1					
Locker		8	56	7.0	17	1					
Hasselbeck		20	52	2.6	21	0					
Harper		17	44	2.6	12	1					
PASSING	Att	(Cmp	Pct	Yards	Yds/	Att	TD	Int	Lg	Sk/Yc
Hasselbeck	518		319	61.6	3571	6	.89	18	14	80t	19/15
Locker	66		34	51.5	542	8	.21	4	0	54	5/3

4113

3809

6.45

60.4

62.4

3-1 KEUUL	AR	25%	un,	ו ט-ט	PLAY	OFF2	. 2M
				0.4	4.0	40	
Hall			6	24	4.0	12	0
Kern			1	21	21.0	21	0
Washington			2	5	2.5	3t	1
Mariani			1	4	4.0	4	0
Team			376	1438	3.8	48t	8
Opponents			461	2053	4.5	80t	10
RECEIVING			No	Yds	Avg	Lg	TD
Washington			74	1023	13.8	57	7
C. Johnson			57	418	7.3	34	0
Cook			49	759	15.5	80t	3
L. Hawkins			47	470	10.0	32	1
Williams			45	592	13.2	54	5
Ringer			28	187	6.7	18	0
Britt			17	289	17.0	80t	3
Stevens			9	166	18.4	58	1
Hall			9	46	5.1	10	0
Mariani			5	24	4.8	6	0
Harper			4	32	8.0	21	0
Avery			3	45	15.0	23	1
Q. Johnson			3	30	10.0	13	0
D. Graham			2	25	12.5	21	1
Amano			1	7	7.0	7	0
Team			353	4113	11.7	80t	22
Opponents			369	3809	10.3	78t	21
INTERCEPT	ONE		N.	Vda	A	1	TD
INTERCEPTION	ONS		No 2	Yds	Avg	Lg	
McCourty				52	26.0	30	0
Griffin			2 1	0 97	0.0	0	0
Babineaux					97.0	97t	1
Finnegan			1	8	8.0	8	0
Hope			1	7	7.0	7	0
Witherspoon			1 1	7 4	7.0	7	0
Ruud					4.0	4	0
Verner			1	4	4.0	4	0
McCarthy			1	0	0.0	0	0
Team			11	179	16.3	97t	1
Opponents			14	167	11.9	38t	3
PUNTING	No	Yds	Avg		ТВ		g B
Kern	86	3747	43.6		7		64 0
Team	86	3747	43.6		7		64 0
Opponents	83	3628	43.7	36.4	6	22 6	55 2
PUNT RETUR	RNS	No	FC	Yds	Avg	Lg	TD
Mariani		46	18	490	10.7	79t	1
Campbell		1	0	0	0.0	0	0
Team		47	18	490	10.4	79t	1
		36	23	221	6.1	30	'n

					-		
Opponents	83	3628	43.7	36.4	6	22	65 2
PUNT RETUR	NS	No	FC	Yds	Avg	Lg	TD
Mariani		46	18	490	10.7	79t	1
Campbell		1	0	0	0.0	0	0
Team		47	18	490	10.4	79t	1
Opponents		36	23	221	6.1	30	0
KICKOFF RE	TUR	NS	No	Yds	Avg	Lg	TD
Mariani			32	748	23.4	49	0
Campbell			0	84		84t	1
Team			32	832	26.0	100t	1
Onnonente			30	680	227	77	0

					-
FIELD GOALS	1-19	20-29	30-39	40-49	50+
Bironas	0/0	5/5	9/10	9/10	6/7
Team	0/0	5/5	9/10	9/10	6/7
Onnonents	2/2	11/11	5/5	7/7	2/3

Bironas/Titans: (66N) (34N,25G,43G,39G,33G) (46G) (39G) (29G) () (51G,50G) (43G) (38G,36G,49G) (46G) (42N,31G, 52G, 38G) (48G,27G,44G) (43G) (53G,21G) (51G,51G,35G)

OPP: (48G,21G,45G) (41G,29G) () (48G,51G) (19G) (32G, 29G) (22G) (36G) (50N,29G) (19G,33G,24G) (43G) (27G) (25G,29G,22G) (47G,40G) (39G) (52G,37G,22G)

Klug 7, Ball 4, Jones 3, Casey 2.5, Morgan 2.5, Ayers 2, Witherspoon 2, Hayes 1.5, Finnegan 1, McCourty 1, S. Smith

Titans 28, Opponents 24

TACKLES (Solo-Assists-Total)

Babineaux (81-36-117), McCourty (85-22-107), Griffin (70-26-96), Finnegan (71-24-95), Ayers (66-22-88), McCarthy (61-15-76), Casey (41-33-74), Ruud (51-17-68), Witherspoon (51-11-62), Ball (29-26-55), Verner (29-21-50), Jones (24-24-48), Morgan (23-24-47), S. Smith (20-24-44), Marks (18-26-44), Hope (25-8-33), Klug (18-14-32), Hayes (14-15-29), Sheppard (7-9-16), McRath (11-3-14), Hawkins (9-2-11), A. Smith (4-0-4), Clayton (1-2-3), Shaw (2-0-2), Amato (0-0-0), Bailey (0-0-0), Campbell (0-0-0)

Team Totals: 404-811-1,215

80t

78t

14 11

24/190

28/180

21

USUAL STARTING LINEUP

OFFENSE Nate Washington (85) WR Michael Roos (71) LT Leroy Harris (64) C RG Eugene Amano (54) Jake Scott (73) RT David Stewart (76) ΤE Craig Stevens (88) WR Damian Williams (17) Ahmard Hall (45) FB

Matt Hasselbeck (8)

Chris Johnson (28)

DEFENSE

QB

RB

Derrick Morgan (90)/Dave Ball (98) Jurrell Casey (99) Sen'Derrick Marks (94) IT RT RE Jason Jones (91) LLB Akeem Ayers (56) MLB Colin McCarthy (52)/Barrett Ruud (55) Will Witherspoon (92)

RLB Jason McCourty (30) LCB Cortland Finnegan (31) RCB SS Jordan Babineaux (26) Michael Griffin (33) FS

SPECIALISTS

Rob Bironas (2) Brett Kern (6) KR/PR Marc Mariani (83)

Pro Bowl All-Pro

GM: Mike Reinfeldt; Head Coach: Mike Munchak

Asst. Coaches: Jerry Gray (def. coord.), Chris Palmer (off. coord.), Steve Watterson (asst. head coach/strength Cond.), Frank Bush (LB), Curtis Fuller (asst. secondary)
Dowell Loggains (QB/passing game), Charles London (off.
asst./qual. ctl.), Alan Lowry (ST), Bruce Matthews (OL),
Dave McGinnis (senior asst.), Chet Parlavecchio (ST asst.), Dave Ragone (WR), Marcus Robertson (secondary), Tracy Rocker (DL), Jim Skipper (RB), Arthur Smith (def. asst./qual. ctl.), Art Valero (asst. OL), John Zernhelt (TE)

AMERICAN FOOTBALL CONFERENCE STANDINGS

А	FC EAST	VV	L	- 1	PCt
	New England	13	3	0	.813
	New York Jets	8	8	0	.500
	Miami	6	10	0	.375
	Buffalo	6	10	0	.375
Α	FC NORTH	W	L	Т	Pct
	Baltimore	12	4	0	.750
	* Pittsburgh	12	4	0	.750
	 Cincinnati 	9	7	0	.563
	Cleveland	4	12	0	.250
	EO OOUTU	141		-	D-1
Α	FC SOUTH	W	L	Т	Pct
А	Houston	10	6	0	.625
А			_		
А	Houston	10	6	0	.625
А	Houston Tennessee	10 9	6 7	0 0	.625 .563
	Houston Tennessee Jacksonville	10 9 5	6 7 11	0 0 0	.625 .563 .313
	Houston Tennessee Jacksonville Indianapolis	10 9 5 2	6 7 11	0 0 0 0	.625 .563 .313 .125 Pct .500
	Houston Tennessee Jacksonville Indianapolis FC WEST Denver San Diego	10 9 5 2 W	6 7 11 14 L	0 0 0 0 T	.625 .563 .313 .125 Pct
	Houston Tennessee Jacksonville Indianapolis FC WEST Denver	10 9 5 2 W 8	6 7 11 14 L 8	0 0 0 7 0	.625 .563 .313 .125 Pct .500

NATIONAL FOOTBALL CONFERENCE STANDINGS

NFC EAST	W	L	Т	Pct
New York Giants	9	7	0	.563
Philadelphia	8	8	0	.500
Dallas	8	8	0	.500
Washington	5	11	0	.313
NFC NORTH	W	L	Т	Pct
Green Bay	15	1	0	.938
* Detroit	10	6	0	.625
Chicago	8	8	0	.500
Minnesota	3	13	0	.188
NFC SOUTH	W	L	Т	Pct
New Orleans	13	3	0	.813
New Orleans * Atlanta	13 10	3 6	0	.813 .625
			•	
* Atlanta	10	6	0	.625
* Atlanta Carolina	10 6	6 10	0	.625 .375
* Atlanta Carolina Tampa Bay	10 6 4	6 10 12	0 0 0	.625 .375 .250
* Atlanta Carolina Tampa Bay NFC WEST	10 6 4 W	6 10 12 L	0 0 0 T	.625 .375 .250 Pct
* Atlanta Carolina Tampa Bay NFC WEST San Francisco	10 6 4 W 13	6 10 12 L 3	0 0 0 T 0	.625 .375 .250 Pct .813

* Wild Card for Playoffs

Rating 82.4

84 4

85.1

2010 SEASON (6-10 REGULAR SEASON, 0-0 PLAYOFFS) · 4TH PLACE AFC SOUTH

DATE	OPPONENT	SCORE	W/L	ATT
Sep. 12	OAKLAND	38-13	W	69,143
Sep. 19	PITTSBURGH	11-19	L	69,143
Sep. 26	at New York Giants	29-10	W	79,386
Oct. 3	DENVER	20-26	L	69,143
Oct. 10	at Dallas	34-27	W	90,616
Oct. 18	at Jacksonville	30-3	W	63,625
Oct. 24	PHILADELPHIA	37-19	W	69,143
Oct. 31	at San Diego	25-33	L	59,260
Nov. 7	BYE			
Nov. 14	at Miami	17-29	L	65,585
Nov. 21	WASHINGTON	16-19*	L	69,143
Nov. 28	at Houston	0-20	L	70,855
Dec. 5	JACKSONVILLE	6-17	L	69,143
Dec. 9	INDIANAPOLIS	28-30	L	69,143
Dec. 19	HOUSTON	31-17	W	69,143
Dec. 26	at Kansas City	14-34	L	65,606
Jan. 2	at Indianapolis	20-23	L	67,188
* Overtime	·			

	TITANS	OPP
Total First Downs	252	356
Rushing	73	107
Passing	155	214
Penalty	24	35
3rd Down: Made/Att	71/204	104/242
3rd Down Pct.	34.8	43.0
4th Down: Made/Att	8/14	9/22
4th Down Pct.	57.1	40.9
Possession Avg.	25:54	34:06
Total Net Yards	4834	5883
Avg. Per Game	302.1	367.7
Total Plays	907	1139
Avg. Per Play	5.3	5.2
Net Yards Rushing	1727	1851
Avg. Per Game	107.9	115.7
Total Rushes	406	474
Net Yards Passing	3107	4032
Avg. Per Game	194.2	252.0
Sacked/Yards Lost	27/171	40/272
Gross Yards	3278	4304
Att./Completions	474/273	625/410
Completion Pct.	57.6	65.6
Had Intercepted	15	17
Punts/Average	77/42.9	61/42.9
Net Punting Avg.	77/39.1	61/34.6
Penalties/Yards	128/1040	114/1039
Fumbles/Ball Lost	22/14	25/8
Touchdowns	40	32
Rushing	13	7
Passing	24	23
Returns	3	2

BY PERIODS Team Opponents		79 65	92 130	8	3 3 10 5 7)	9TS 356 339
SCORING	TD	RU	PA	RT	PAT	FG	S	TP
Bironas	0	0	0	0	38/38	24/26	0	110
C. Johnson	12	11	1	0			0	72
Britt	9	0	9	0			0	56
Washington	6	0	6	0			0	36
Moss LG	5	0	5	0			0	30
Scaife	4	0	4	0			0	24
Mariani	2	0	0	2			0	12
Ringer	2	2	0	0			0	12
Stevens	2	0	2	0			0	12
Cook	1	0	1	0			0	6
Finnegan	1	0	0	1			0	6
Gage	1	0	1	0			0	6
Schommer	0	0	0	0			1	2
Team	40	13	24	3	38/38	24/26	2	356
Opponents	32	7	23	2	30/30	39/48	0	339

2-Pt Conversions: Britt. Titans 1-2, Opponents 0-2

FUM/Lost: Young 6/4, K. Collins 5/3, C. Johnson 3/2, Mariani 3/2, Scaife 2/1, Amano 1/0, Amato 1/1, Britt 1/1

RUSHING	No	Yds	Avg	Lg	TD
C. Johnson	316	1364	4.3	76t	11
Ringer	51	239	4.7	54	2
Young	25	125	5.0	20	0
Williams	1	5	5.0	5	0
K. Collins	10	1	0.1	4	0
Hall	1	1	1.0	1	0
Kern	1	0	0.0	0	0
Washington	1	-8	-8.0	-8	0
Team	406	1727	4.3	76t	13
Opponents	474	1851	3.9	37	7

RECEIVING	No	Yds	Avg	Lg	TD
C. Johnson	44	245	5.6	25	1
Britt	42	775	18.5	80t	9
Washington	42	687	16.4	71t	6
Scaife	36	318	8.8	30	4
Cook	29	361	12.4	36	1
Moss LG	28	393	14.0	37t	5
Moss TM	6	80	13.3	26	0
Gage	20	266	13.3	30	1
Williams	16	219	13.7	39	0
Hall	15	100	6.7	19	0
Stevens	11	122	11.1	28	2
Ringer	7	44	6.3	9	0
L. Hawkins	5	61	12.2	24	0
Team	273	3278	12.0	80t	24
Opponents	410	4304	10.5	75t	23
INTERCEPTIONS	No	Yds	Avg	Lg	TD
Griffin	4	50	12.5	28	0
Verner	3	41	13.7	19	0
Finnegan	2	41	20.5	41t	1
McCourty	2	11	5.5	11	0
Witherspoon	2	11	5.5	9	0
Hone	1	32	32 N	32	Λ

INTERCEPTIONS	No	Yds	Avg	Lg	TD
Griffin	4	50	12.5	28	0
Verner	3	41	13.7	19	0
Finnegan	2	41	20.5	41t	1
McCourty	2	11	5.5	11	0
Witherspoon	2	11	5.5	9	0
Hope	1	32	32.0	32	0
Tulloch	1	18	18.0	18	0
Fuller	1	0	0.0	0	0
Marks	1	-6	-6.0	-6	0
Team	17	198	11.6	41t	1
Opponents	15	120	8.0	54t	1

PUNTING	No	Yds	Avg	Net	TB	In	Lg	В
Kern	77	3302	42.9	39.1	4	24	68	0
Team	77	3302	42.9	39.1	4	24	68	0
Opponents	61	2618	42.9	34.6	9	15	68	1

Yds

12.2

FC

Manani	21	17	329	12.2	0/1	
Team	27	17	329	12.2	87t	1
Opponents	35	16	214	6.1	29	0
KICKOFF RET	URNS	No	Yds	Avg	Lg	TD
Mariani		60	1530	25.5	98t	1
Hall		2	21	10.5	15	0
Cook		1	3	3.0	3	0
Gage		1	2	2.0	2	0
Team		64	1556	24.3	98t	1
Opponents		56	1389	24.8	97t	1

FIELD GOALS	1-19	20-29	30-39	40-49	50+
Bironas	0/0	6/6	8/9	8/8	2/3
Team	0/0	6/6	8/9	8/8	2/3
Opponents	1/1	10/10	15/15	11/17	2/5

Bironas/Titans: (43G) (21G) (48G,22G) (35N,55G,46G) (52G, 40G) (26G,33G,36G)(41G,38G,33G) (21G) (40G) (25G, 32G,40G) () (37G,30G) () (30G) () (26G,42G,61N) **OPP:** (34G,30G,53N) (36G,34G,25G,27G) (53N,50G,44N) (36G,36G,35G,36G)(51G,44N,26G) (33G) (25G,46G,46G,28G) (34G,36G) (23G,26G,42G)(19G,51N,40G,42G,47N,48G) (35G,33G) (26G,49B,48N) (21G,28G,47G) (37G) (35G,47N,42G) (48G,44G,43G)

Babin 12.5, Ball 7, T. Brown 3.5, Jones 3.5, Ford 3, Witherspoon 3, Hayes 1.5, McRath 1.5, Morgan 1.5, Finnegan 1, Hope 1, Tulloch 1

Titans 40, Opponents 27

PUNT RETURNS No

TACKLES (Solo-Assists-Total)
Tulloch (121-48-169), Griffin (99-54-153), Hope (85-48-133), Verner (76-27-103), Finnegan (76-24-100), Witherspoon (65-34-99), Babin (56-37-93), Ford (38-29-67), Jones (36-25-61), McRath (45-15-60), Ball (32-27-59), Haye (30-22-52), Marks (27-23-50), Hayes (27-22-49), McCourty (36-9-45), Brown (18-17-35), Fuller (22-10-32), Douglas (14-16-30), Shaw (7-4-11), Morgan (6-4-10), Sheppard (4-5-9), Winborn (4-4-8), Gordon (2-2-4), Mouton (3-0-3), Allred (2-1-3) Team Totals: 931-507-1,438

USUAL STARTING LINEUP

OFFENSE Nate Washington (85) WR Michael Roos (71)

Leroy Harris (64) C RG Eugene Amano (54) Jake Scott (73) RT David Stewart (76)

ΤE Craig Stevens (88)/Bo Scaife (80) WR Justin Gage (12)/Kenny Britt (18) Ahmard Hall (45) FΒ QB Vince Young (10)/Kerry Collins (5)

RB Chris Johnson (28)

DEFENSE

LT

Jason Babin (93) Jason Jones (91) Tony Brown (97) IT RT RE Dave Ball (98) LLB Gerald McRath (51) MLB Stephen Tulloch (55) Will Witherspoon (92) RLB Alterraun Verner (20) Cortland Finnegan (31) RCB Chris Hope (24)
Michael Griffin (33) SS FS

SPECIALISTS

Rob Bironas (2) Brett Kern (6) KR/PR Marc Mariani (83)

Pro Bowl All-Pro

TD

Lg 97t

GM: Mike Reinfeldt; Head Coach: Jeff Fisher Asst. Coaches: Mike Heimerdinger (off. coord.), Chuck Cecil (def. coord.), Craig Johnson (asst. head coach/RB), Dave McGinnis (asst. head coach/LB), Steve Watterson (asst. head coach/strength & conditioning), Marty Galbraith (ST asst.), Fred Graves (WR), Tim Hauck (asst. secondary), Dowell Loggains (QB/passing game), Alan Lowry (ST), Mike Munchak (OL), Marcus Robertson (secondary), Rayna Stewart (def. asst./qual ctl.), Jim Washburn (DL), Richie Wessman (qual. control/off.), John Zernhelt (TE)

AMERICAN FOOTBALL CONFERENCE STANDINGS

AFC EAST	W	L	Т	Pct
New England	14	2	0	.875
 New York Jets 	11	5	0	.688
Miami	7	9	0	.438
Buffalo	4	12	0	.250
AFC NORTH	W	L	Т	Pct
Pittsburgh	12	4	0	.750
* Baltimore	12	4	0	.750
Cleveland	5	11	0	.313
Cincinnati	4	12	0	.250
AFC SOUTH	W	L	Т	Pct
Indianapolis	10	6	0	.625
Jacksonville	8	8	0	.500
Houston	6	10	0	.375
Tennessee	6	10	0	.375
AFC WEST	W	L	Т	Pct
Kansas City	10	6	0	.625
San Diego	9	7	0	.563
Oakland	8	8	0	.500
Denver	4	12	0	.250

NATIONAL FOOTBALL CONFERENCE STANDINGS

NFC EAST	W	L	т	Pct
Philadelphia	10	6	0	.625
New York Giants	10	6	0	.625
Dallas	6	10	0	.375
Washington	6	10	0	.375
NFC NORTH	W	L	Т	Pct
Chicago	11	5	0	.688
* Green Bay	10	6	0	.625
Detroit	6	10	0	.375
Minnesota	6	10	0	.375
NFC SOUTH	W	L	Т	Pct
Atlanta	13	3	0	.813
 New Orleans 	11	5	0	.688
Tampa Bay	10	6	0	.625
Carolina	2	14	0	.125
NFC WEST	W	L	Т	Pct
Seattle	7	9	0	.438
St. Louis	7	9	0	.438
San Francisco	6	10	0	.375
Arizona	5	11	0	.313

PASSING	Att	Cmp	Pct	Yards	Yds/Att	TD	Int	Lg	Sk/Yds	Rating
K. Collins	278	160	57.6	1823	6.56	14	8	80t	13/91	82.2
Young	156	93	59.6	1255	8.04	10	3	71t	13/80	98.6
Smith	40	20	50.0	200	5.00	0	4	52	1/0	25.0
Team	474	273	57.6	3278	6.92	24	15	80t	27/171	82.6
Opponents	625	410	65.6	4304	6.89	23	17	75t	40/272	86.4

2009 SEASON (8 RD PLACE AFC SOUTH

DATE	OPPONENT	SCORE	W/L	ATT
Sep. 10	at Pittsburgh	10-13*	L	65,110
Sep. 20	HOUSTON	31-34	L	69,143
Sep. 27	at NY Jets	17-24	L	75,863
Oct. 4	at Jacksonville	17-37	L	49,014
Oct. 11	INDIANAPOLIS	9-31	L	69,143
Oct. 18	at New England	0-59	L	68,756
Oct. 25	BYE			
Nov. 1	JACKSONVILLE	30-13	W	69,143
Nov. 8	at San Francisco	34-27	W	69,732
Nov. 15	BUFFALO	41-17	W	69,143
Nov. 23	at Houston	20-17	W	71,153
Nov. 29	ARIZONA	20-17	W	69,143
Dec. 6	at Indianapolis	17-27	L	66,321
Dec. 13	ST. LOUIS	47-7	W	69,143
Dec. 20	MIAMI	27-24*	W	69,143
Dec. 25	SAN DIEGO	17-42	L	69,143
Jan. 3	at Seattle	17-13	W	67,002
* Overtime				
		TITAN	S	OPP

	TITANS	OPP
Total First Downs	288	323
Rushing	115	89
Passing	154	210
Penalty	19	24
3rd Down: Made/Att	89/214	89/218
3rd Down Pct.	41.6	40.8
4th Down: Made/Att	12/22	12/17
4th Down Pct.	54.5	70.6
Possession Avg.	28:27	31:33
Total Net Yards	5623	5850
Avg. Per Game	351.4	365.6
Total Plays	990	1038
Avg. Per Play	5.7	5.6
Net Yards Rushing	2592	1711
Avg. Per Game	162.0	106.9
Total Rushes	499	402
Net Yards Passing	3031	4139
Avg. Per Game	189.4	258.7
Sacked/Yards Lost	15/73	32/224
Gross Yards	3104	4363
Att./Completions	476/271	604/404
Completion Pct.	56.9	66.9
Had Intercepted	15	20
Punts/Average	69/43.4	76/44.3
Net Punting Avg.	69/38.7	76/39.5
Penalties/Yards	98/821	94/724
Fumbles/Ball Lost	27/16	20/7
Touchdowns	39	48
Rushing	19	16
Passing	16	31
Returns	4	1

BY PERIODS		1	2		3	4 C	T	PTS
Titans		77	103	6	7 10	4	3	354
Opponents		82	169	7	7 7	1	3	402
SCORING	TD	RU	PA	RT	PAT	FG	S	TP
Bironas	0	0	0	0	37/37	27/32	0	118
Johnson	16	14	2	0			0	98
Washington	6	0	6	0			0	36
Britt	3	0	3	0			0	18
Gage	3	0	3	0			0	18
Fuller	2	0	0	2			0	12
White	2	2	0	0			0	12
Young	2	2	0	0			0	12
Collins	1	1	0	0			0	6
Crumpler	1	0	1	0			0	6
Finnegan	1	0	0	1			0	6
Hood	1	0	0	1			0	6
Scaife	1	0	1	0			0	6
Titans	39	19	16	4	37/37	27/32	0	354
Орр.	48	16	31	1	46/47	22/27	0	402

2-Pt Conversions: Johnson, Titans 1-2, Opponents 1-1

FUM/Lost: Young 8/2, Mouton 4/2, Collins 3/2, Johnson 3/3, Hall 2/2, Britt 1/1, Crumpler 1/1, Finnegan 1/0, Pearman 1/1, Scaife 1/1, Washington 1/0, White 1/1

RUSHING	No	Yds	Avg	Lg	TD
Johnson	358	2006	5.6	91t	14
Young	55	281	5.1	44	2
White	64	222	3.5	11	2
Ringer	8	48	6.0	32	0
Collins	11	15	1.4	10t	1
Washington	2	15	7.5	14	0
Hall	1	5	5.0	5	0
Team	499	2592	5.2	91t	19
Opponents	402	1711	4.3	80t	16

Opponents		402 1711	4.3	80t	16					
PASSING	Att	Cmp	Pct	Yards	Yds/Att	TD	Int	Lg	Sk/Yds	Rating
Young	259	152	58.7	1879	7.25	10	7	66t	9/36	82.8
Collins	216	119	55.1	1225	5.67	6	8	69t	6/37	65.5
Johnson	1	0	0.0	0	0.00	0	0		0/0	39.6
Team	476	271	56.9	3104	6.52	16	15	69t	15/73	74.8
Opponents	604	404	66.9	4363	7.22	31	20	72t	32/224	91.2

K SEA	ISUN,	, U-U	PLA	YUFF	21	• 3
	No	Yds	Ava	La		TD
						2
	47	569				6
	45	440	9.8			1
	42	701	16.7	57		3
	28	383	13.7	49	1	3
	27	222	8.2	27		1
	12	79	6.6	15		0
	9	74	8.2	17		0
	7	110	15.7	32		0
	3	14	4.7	7		0
	1	9	9.0			0
	271	3104	11.5			16
	404	4363	10.8	72t		31
	No	Yds	Ava	La		TD
						1
						1
		71				2
		45				0
	3	24	8.0			0
	1	4	4.0			Ō
	1	3	3.0	3		0
	1	1	1.0	1		0
	20	433	21.7	80		4
	15	121	8.1	26		0
Yds	Ava	Net	тв	In	La	В
	45.5	38.5	10	27	67	0
1665	45.0	41.4	4	18	67	0
868	39.5	31.8	2	1	50	0
422		44.1	0	3	60	0
40	40.0	40.0	0	0	40	0
2995	43.4	38.7	6	22	67	0
3364	44.3	39.5	7	32	64	0
No	FC	Yds	Ava	La		TD
11	8	112	10.2			0
	Yds 2910 1665 868 422 40 2995 3364 No	No 50 47 45 42 28 27 12 9 7 3 1 271 404 No 5 3 3 3 1 1 1 20 15 Yds Avg 2910 45.5 1665 45.0 868 39.5 422 46.9 40 40.0 2995 43.4 3364 44.3 No FC	No Yds 50 503 47 569 445 440 42 701 28 383 27 222 12 79 9 74 7 110 3 14 1 9 9 74 404 4363 5 No Yds 3 91 3 71 3 45 3 24 1 4 1 3 1 1 20 433 15 121 15 1665 45.0 41.4 868 39.5 31.8 422 46.9 44.1 40 40.0 40.0 40.0 2995 43.4 38.7 3364 44.3 39.5 No FC Yds Yds Yds Yds Yds 74 75 75 75 75 75 75 75	No Yds Avg 50 503 10.1 47 569 12.1 45 440 9.8 42 701 16.7 28 383 13.7 27 222 8.2 12 79 6.6 9 74 8.2 7 110 15.7 3 14 4.7 1 9 9.0 271 3104 11.5 404 4363 10.8 5 194 38.8 3 91 30.3 3 71 23.7 3 45 15.0 3 24 8.0 1 1 4.0 1 3 3.0 1 1 1.0 20 433 21.7 15 121 8.1 Yds Avg Net TB 2910<	No	50 503 10.1 69t 47 569 12.1 35 45 440 9.8 27 42 701 16.7 57 28 383 13.7 49 27 222 8.2 27 12 79 6.6 15 9 74 8.2 17 7 110 15.7 32 3 14 4.7 7 1 9 9.0 9 271 3104 11.5 69t 404 4363 10.8 72t 5 No Yds Avg Lg 5 194 38.8 80 3 91 30.3 43 3 71 23.7 45t 3 45 15.0 23 3 24 8.0 24 1 4 4.0 4 1 3 3.0 3 1 1 1.0 1 20 433 21.7 80 15 121 8.1 26 Yds Avg Net TB In Lg 2910 45.5 38.5 10 27 67 1665 45.0 41.4 4 18 67 1665 45.0 41.4 4 18 67 1668 39.5 31.8 2 1 50 42 46.9 44.1 0 3 60 40 40.0 40.0 0 0 40 2995 43.4 38.7 6 22 67 3364 44.3 39.5 7 32 64

PUNT RETURNS	No	FC	Yds	Avg	Lg	TD
Pearman	11	8	112	10.2	18	0
Kaesviharn	9	8	34	3.8	10	0
Mouton	6	3	37	6.2	15	0
Finnegan	4	1	14	3.5	11	0
M. Jones	3	2	23	7.7	15	0
Team	33	22	220	6.7	18	0
Opponents	29	17	208	7.2	37	0

KICKOFF RETURNS	No	Yds	Avg	Lg	TD
Britt	24	523	21.8	56	0
M. Jones	13	264	20.3	27	0
Ringer	9	181	20.1	25	0
Pearman	8	174	21.8	27	0
Griffin	6	143	23.8	31	0
Crumpler	3	20	6.7	15	0
McCourty	3	72	24.0	27	0
Hall	1	12	12.0	12	0
Mouton	1	14	14.0	14	0
Stevens	1	14	14.0	14	0
Team	69	1417	20.5	56	0
Opponents	71	1714	24.1	99t	1

FIELD GOALS	1-19	20-29	30-39	40-49	50+
Bironas	0/0	8/8	4/6	10/12	5/6
Team	0/0	8/8	4/6	10/12	5/6
Opponents	0/0	9/9	8/9	4/6	1/3

Bironas/Titans: (37N,31B,45G) (40G) (38G) (29G) (49G,43G, 46G) () (48G,25G,45G) (21G,28G) (38G,60N,51G) (50G, 49N,53G) (52G,24G) (20G) (27G,34G,36G,50G) (24G,46G) (46G) (47N,47G)

(23G) (39N,33G) () (40G,25G) (25G) (49N,26G,49N) (41G) (43G,52N,36G) () (23G,28G,45G) () (35G,20G)

Ford 5.5, T. Brown 5, Hayes 4, J. Jones 4, Vanden Bosch 3, Hope 2, Tulloch 2, Fuller 1, Griffin 1, Kearse 1, Marks 1, Thornton 1, (group) 1, Haye 0.5

Titans 32, Opponents 15

TACKLES (Solo-Assists-Total)

Tulloch (95-37-132), Bulluck (83-35-118), Griffin (62-46-108), Hope (70-25-95), Vanden Bosch (41-45-86), W. Hayes (51-31-82), Harper (69-8-77), Finnegan (57-19-76), Brown (36-25-61), Thornton (46-14-60), J. Haye (29-26-55), Vickerson (24-25-49), Hornton (46-14-00), J. Haye (29-26-50), Vickerson (24-25-49), Ball (19-19-38), Ford (22-16-38), McRath (25-13-38), Fuller (25-8-33), McCourty (20-10-30), Marks (9-14-23), J. Jones (15-6-21), Hood (14-4-18), Mouton (9-8-17), Allred (6-9-15), Kaesviharn (10-3-13), Kearse (5-6-11), C. Williams (5-2-7), Amato (0-0-0), Keglar (0-0-0), Nickey (0-0-0)

Team Totals: 847-454-1,301

STARTI	

OFFENSE				
WR	Nate Washington (85)			
LT	Michael Roos (71)			
LG	Eugene Amano (54)			
С	Kevin Mawae (68)			
RG	Jake Scott (73)			
RT	David Stewart (76)			

Bo Scaife (80)/Alge Crumpler (83) WR Justin Gage (12) Ahmard Hall (45) FB

QB Vince Young (10) RB Chris Johnson (28)

DEFENSE

William Hayes (95) IT Jovan Haye (75) Tony Brown (97) RT RE Kyle Vanden Bosch (93) LLB David Thornton (50) MLB Stephen Tulloch (55) Keith Bulluck (53) RLB Nick Harper (20) LCB Cortland Finnegan (31) RCB Chris Hope (24) Michael Griffin (33) SS FS

SPECIALISTS

Rob Bironas (2) Brett Kern (6)

Pro Bowl All-Pro

GM: Mike Reinfeldt; Head Coach: Jeff Fisher

Asst. Coaches: Mike Heimerdinger (off. coord.), Chuck Cecil (def. coord.), Dave McGinnis (asst. head coach/LB), Steve Watterson (asst. head coach/strength & conditioning), Earnest Byner (RB), Marty Galbraith (ST asst.), Fred Graves (WR), Tim Hauck (asst. secondary), Craig Johnson (QB), Dowell Loggains (off. qual. ctl.), Alan Lowry (ST), Mike Munchak (OL), Marcus Robertson (secondary), Rayna Stewart (def. asst./qual ctl.), Jim Washburn (DL), Richie Wessman (off. asst.), John Zernhelt (TE)

AMERICAN FOOTBALL CONFERENCE STANDINGS

AFC EAST	w	L	т	Pct
New England	10	6	0	.625
* N.Y. Jets	9	7	0	.563
Miami	7	9	0	.438
Buffalo	6	10	0	.375
AFC NORTH	W	L	Т	Pct
Cincinnati	10	6	0	.625
* Baltimore	9	7	0	.563
Pittsburgh	9	7	0	.563
Cleveland	5	11	0	.313
AFC SOUTH	W	L	Т	Pct
Indianapolis	14	2	0	.875
Houston	9	7	0	.563
Tennessee	8	8	0	.500
Jacksonville	7	9	0	.438
AFC WEST	W	L	Т	Pct
San Diego	13	3	0	.813
Denver	8	8	0	.500
Oakland	5	11	0	.313
Kansas City	4	12	0	.250

NATIONAL FOOTBALL CONFERENCE STANDINGS

NFC EAST	W	L	Т	Pct
Dallas	11	5	0	.688
* Philadelphia	11	5	0	.688
N.Y. Giants	8	8	0	.500
Washington	4	12	0	.250
NFC NORTH	W	L	Т	Pct
Minnesota	12	4	0	.813
* Green Bay	11	5	0	.688
Chicago	7	9	0	.438
Detroit	2	14	0	.125
NFC SOUTH	W	L	Т	Pct
New Orleans	13	3	0	.813
Atlanta	9	7	0	.563
Carolina	8	8	0	.500
Tampa Bay	3	13	0	.188
NFC WEST	W	L	Т	Pct
Arizona	10	6	0	.625
San Francisco	8	8	0	.500
Seattle	5	11	0	.313
St. Louis	1	15	0	.063

2008 SEASON ST PLACE AFC SOUTH

DATE	OPPONENT	SCORE	W/L	ATT
Sep. 7	JACKSONVILLE	17-10	W	69,143
Sep. 14	at Cincinnati	24-7	W	65,540
Sep. 21	HOUSTON	31-12	W	69,143
Sep. 28	MINNESOTA	30-17	W	69,143
Oct. 5	at Baltimore	13-10	W	71,131
Oct 12	BYE			
Oct. 19	at Kansas City	34-10	W	74,200
Oct. 27	INDIANAPOLIS	31-21	W	69,143
Nov. 2	GREEN BAY	19-16*	W	69,143
Nov. 9	at Chicago	21-14	W	62,124
Nov. 16	at Jacksonville	24-14	W	65,258
Nov. 23	NY JETS	13-34	L	69,143
Nov. 27	at Detroit	47-10	W	60,112
Dec. 7	CLEVELAND	28-9	W	69,143
Dec. 14	at Houston	12-13	L	70,831
Dec. 21	PITTSBURGH	31-14	W	69,143
Dec. 28	at Indianapolis	0-23	L	66,721
Jan. 10	BALTIMORE	10-13	L	69,143
* Overtime				

	TITANS	OPP
Total First Downs	268	276
Rushing	108	81
Passing	143	166
Penalty	17	29
3rd Down: Made/Att	78/216	79/226
3rd Down Pct.	36.1	35.0
4th Down: Made/Att	5/11	8/18
4th Down Pct.	45.5	44.4
Possession Avg.	29:09	30:51
Total Net Yards	5018	4698
Avg. Per Game	313.6	293.6
Total Plays	973	1022
Avg. Per Play	5.2	4.6
Net Yards Rushing	2199	1502
Avg. Per Game	137.4	93.9
Total Rushes	508	403
Avg. Per Play	4.3	3.7
Net Yards Passing	2819	3196
Avg. Per Game	176.2	199.8
Sacked/Yards Lost	12/83	44/262
Gross Yards	2902	3458
Att./Comp.	453/265	575/342
Completion Pct.	58.5	59.5
Had Intercepted	9	20
Punts/Average	87/42.8	87/42.3
Net Punting Avg.	36.5	36.2
Penalties/Yards	108/855	93/750
Fumbles/Ball Lost	18/8	28/11
Touchdowns	41	25
Rushing	24	12
Passing	13	12
Returns	4	1

BY PERIODS		1	2		3 4	1 01	Γ	PTS
Titans		63	119	6	7 123	3 3	3	375
Opponents		49	87	34	4 64	1 ()	234
							_	
SCORING	TD	RU	PA	RT	PAT	FG	S	TP
Bironas	0	0	0	0	40/40	29/33	0	127
White	15	15	0	0	0/0	0/0	0	90
Johnson	10	9	1	0	0/0	0/0	0	60
Gage	6	0	6	0	0/0	0/0	0	36
Hall	2	0	2	0	0/0	0/0	0	14
Scaife	2	0	2	0	0/0	0/0	0	12
Griffin	1	0	2	1	0/0	0/0	0	6
Ball	1	0	0	1	0/0	0/0	0	6
Jones	1	0	1	0	0/0	0/0	0	6
Finnegan	1	0	0	1	0/0	0/0	0	6
Bulluck	1	0	0	1	0/0	0/0	0	6
Crumpler	1	0	1	0	0/0	0/0	0	6
Titans	41	24	13	4	40/40	29/33	0	375
Opponents	25	12	12	1	24/24	20/30	0	234

2-point conversions: Hall, Titans 1-1, Opponents 0-1

FUM/Lost: Collins 5/1, Carr 2/0, McCareins 2/2, Young 2/0, Crumpler 1/0, Hall 1/1, Hentrich 1/1, C. Johnson 1/1, Mawae 1/1, Scaife 1/0, White 1/1

RUSHING	No	Yds	Avg	Lg	TD
Johnson	251	1228	4.9	66t	9
White	200	773	3.9	80t	15
Ganther	9	61	6.8	22	0
Collins	25	49	2.0	17	0
Jones	2	35	17.5	28	0
Young	8	27	3.4	8	0
Hall	8	21	2.6	6	0
McCareins	2	8	4.0	4	0

McCareins		2 8	3 4.0	4	0					
PASSING	Att	Cmp	Pct	Yards	Yds/Att	TD	Int	Lg	Sk/Yds	Rating
K.Collins	415	242	58.3	2676	6.4	12	7	56t	8/60	80.2
V.Young	36	22	61.1	219	6.1	1	2	54	3/13	64.5
C.Simms	2	1	50.0	7	3.5	0	0	7	1/10	78.8
Titans	453	265	58.5	2902	6.4	13	9	56t	12/83	78.8
Opponents	575	342	59.5	3458	6.0	12	20	65	44/262	69.2

(13-3 REG	ULI	AR SE	ASOI	1, O-1	PLA	YOFF	s) • Is
Henry			1	3	3.0	3	0
Hentrich			2	-6	-3.0	0	Ö
Titans			508	2199	4.3	80t	24
Opponents			403	1502	3.7	61t	12
- -							
RECEIVING			No	Yds	Avg	Lg	TD
Scaife			58	561	9.7	44	2
Johnson			43	260	6.0	25	1
Jones			41	449	11.0	40	1
Gage			34	651	19.1	56t	6
McCareins			30	412	13.7	37	0
Crumpler			24	257	10.7	28	1
Hall			13	138	10.6	54	2
Hawkins			7	68	9.7	19	0
Ganther			6	43	7.2	15	0
White			5	16	3.2	7	0
Davis			2	31	15.5	21	0
Stevens			1	9	9.0	9	0
Williams			1	7	7.0	7	0
Titans			265	2902	11.0	56t	13
Opponents			342	3458	10.1	65	12
INTERCEPTI	ONS		No	Yds	Avg	Lg	TD
Griffin			7	172	24.6	83t	1
Finnegan			5	100	20.0	99t	1
Hope			4	53	13.3	39	0
Harper			2	11	5.5	15.0	0
Ball			1	15	15.0	15t	1
Carr			1	0	0.0	0	0
Titans			20	351	17.6	99t	3
Opponents			9	88	9.8	33	0
PUNTING	No	Yds	Avg	Net	тв	In L	g B
Hentrich	87	3725	42.8		13		5 0
Titans	87	3725	42.8		13		5 0
Opponents	87	3676	42.3		10		6 1
PUNT RETUR	RNS	No	FC	Yds	Avg	Lg	TD
Carr		32	20	323	10.1	44	0
Davis		2	1	6	3.0	9	0
Titans		34	21	329	9.7	44	0
Opponents		32	20	290	9.1	34	Ô
орролоно		-			J. 1	04	·
KICKOFF RE	TUR	NS	No	Yds	Avg	Lg	TD
Carr			35	984	28 1	52	Ω

Davis	2	1	6	3.0	9	0
Titans	34	21	329	9.7	44	0
Opponents	32	20	290	9.1	34	0
KICKOFF RETU	JRNS	No	Yds	Avg	Lg	TD
Carr		35	984	28.1	52	0
Hawkins		7	130	18.6	23	0
Davis		4	119	29.8	33	0
Griffin		2	32	16.0	28	0
Hall		2	21	10.5	13	0
Johnson		1	17	17.0	17	0
Stevens		1	16	16.0	16	0
Titans		52	1319	25.4	52	0
Opponents		61	1524	25.0	59	0

FIELD GOALS	1-19	20-29	30-39	40-49	50+
Bironas	0-0	6-6	7-7	15-19	1-1
Titans	0-0	6-6	7-7	15-19	1-1
Opponents	0-0	9-10	6-10	4-8	1-2

Bironas/Titans: (47G) (34G) (44G) (20G, 32G, 49G) (35G. 26G) (49G, 46G) (34G, 44G, 43N, 48G) (31G, 25G, 22G, 47N, 41G) (49N) (32G) (43G, 49G) (49G, 41G, 45G, 43G) () (26G,

23G, 51G, 34G,) (42G) (48N) Opponents: (37N,27G) (37N) (44G, 24G) (42G, 48N) (38G, 45N) (39N, 50N, 26G) () (23G, 25G, 38G) (48B) () (20G, 30G) (53G) (47G, 41G, 44N, 39G) (32G, 26N, 24G) (33N) (28G, 21G,

SACKS

Haynesworth 8.5, Ford 7, J. Jones 5, Ball 4.5, Vanden Bosch 4.5, Brown 4, Kearse 3.5, Vickerson 1.5, Finnegan 1, Griffin 1, Hayes 1, Hope 1, Tulloch 1, Bulluck 0.5

Titans 44, Opponents 12

TACKLES (Solo-Assists-Total)

Bulluck (83-37-120), Tulloch (62-36-98), Hope (71-22-93),
Thornton (63-30-93), Griffin (49-32-81), Harper (70-10-80),
Finnegan (61-18-79), Haynesworth (45-30-75), Brown (4132-73), Ball (22-29-51), Jones (28-21-49), Kearse (35-13-48),
Vanden Bosch (16-30-46), Ford (27-18-45), Fuller (35-8-43), Carr (24-9-33), Fowler (14-13-27), Vickerson (10-13-23), Hayes (13-8-21), King (9-1-10), Allred (7-1-8), Nickey (3-3-6), Keglar (3-2-5), Stamer (1-1-2), Amato (0-0-0), Gordon (0-0-0), Hill (0-0-0), Williams (0-0-0)

Team Totals: 792-417-1209

USUAL STARTING LINEUP OFFENSE Justin McCareins (19) Michael Roos (71)

Eugene Amano (54) C RG Kevin Mawae (68) Jake Scott (73) RT David Stewart (76) ΤE Alge Crumpler (83) WR Justin Gage (12) Ahmard Hall (45) FΒ QB Kerry Collins (5) RB Chris Johnson (28)

DEFENSE

WR

LT

Jevon Kearse (90) IT Tony Brown (97) Albert Haynesworth (92) Kyle Vanden Bosch (93) RT RE LLB David Thornton (50) MLB Stephen Tulloch (55) Keith Bulluck (53) RLB Nick Harper (20) Cortland Finnegan (31) Chris Hope (24) Michael Griffin (33) SS FS

SPECIALISTS

Rob Bironas (2) Craig Hentrich (15)

Pro Bowl All-Pro

GM: Mike Reinfeldt; Head Coach: Jeff Fisher Asst. Coaches: Mike Heimerdinger (off. coord.), Jim Schwartz (def. coord.), Dave McGinnis (asst. head coach/ LB), Bart Andrus (off. asst.), Matt Burke (def. asst./qual. ctl.), Earnest Byner (RB), Chuck Cecil (DB), Marty Galbraith (ST asst.), Fred Graves (WR), Craig Johnson (QB), Dowell Loggains (off. qual. ctl.), Alan Lowry (ST), Mike Munchak (OL), Marcus Robertson (asst. secondary), Jim Washburn (DL), Steve Watterson (asst. head coach/strength & conditioning), John Zernhelt (TE)

AMERICAN FOOTBALL CONFERENCE STANDINGS

AFC EAST	w	L	Т	Pct
Miami	11	5	0	.688
New England	11	5	0	.688
N.Y. Jets	9	7	0	.563
Buffalo	7	9	0	.438
AFC NORTH	W	L	Т	Pct
Pittsburgh	12	4	0	.750
* Baltimore	11	5	0	.688
Cincinnati	4	11	0	.281
Cleveland	4	12	0	.250
AFC SOUTH	W	L	Т	Pct
AFC SOUTH Tennessee	W 13	L 3	T 0	Pct .813
		_		
Tennessee	13	3	0	.813
Tennessee * Indianapolis	13 12	3	0 0	.813 .750
Tennessee * Indianapolis Houston	13 12 8	3 4 8	0 0 0	.813 .750 .500 .313 Pct
Tennessee * Indianapolis Houston Jacksonville	13 12 8 5	3 4 8	0 0 0	. 813 .750 .500 .313
Tennessee * Indianapolis Houston Jacksonville AFC WEST	13 12 8 5 W 8 8	3 4 8 11 L	0 0 0 T	.813 .750 .500 .313 Pct
Tennessee * Indianapolis Houston Jacksonville AFC WEST San Diego	13 12 8 5 W 8	3 4 8 11 L 8	0 0 0 T 0	.813 .750 .500 .313 Pct .500

NATIONAL FOOTBALL CONFERENCE STANDINGS

NFC EAST	w	L	T	Pct
N.Y. Giants	12	4	0	.750
* Philadelphia	9	6	1	.594
Dallas	9	7	0	.563
Washington	8	8	0	.500
NFC NORTH	W	L	Т	Pct
Minnesota	10	6	0	.625
Chicago	9	7	0	.563
Green Bay	6	10	0	.375
Detroit	0	16	0	.000
NFC SOUTH	W	L	Т	Pct
Carolina	12	4	0	.750
* Atlanta	11	5	0	.688
Tampa Bay	9	7	0	.563
New Orleans	8	8	0	.500
NFC WEST	W	L	Т	Pct
Arizona	9	7	0	.563
San Francisco	7	9	0	.438
Seattle	4	12	0	.250
St. Louis	2	14	0	.125

* Wild Card for Playoffs

2007 SEASON (10-6 REGULAR SEASON, 0-1 PLAYOFFS) · 3RD PLACE AFC SOUTH

DATE	ODDONENT	00005	14//	
DATE	OPPONENT	SCORE	W/L	ATT
Sep. 9	at Jacksonville	13-10	W	65,437
Sep. 16	INDIANAPOLIS	20-22	L	69,143
Sep. 24	at New Orleans	31-14	W	70,002
Sep. 30	BYE			
Oct. 7	ATLANTA	20-13	W	69,143
Oct. 14	at Tampa Bay	10-13	L	65,347
Oct. 21	at Houston	38-36	W	70,734
Oct. 28	OAKLAND	13-9	W	69,143
Nov. 4	CAROLINA	20-7	W	69,143
Nov. 11	JACKSONVILLE	13-28	L	69,143
Nov. 19	at Denver	20-34	L	76,590
Nov. 25	at Cincinnati	6-35	L	65,489
Dec. 2	HOUSTON	28-20	W	69,143
Dec. 9	SAN DIEGO	17-23*	L	69,143
Dec. 16	at Kansas City	26-17	W	74,976
Dec. 23	N.Y. JETS	10-6	W	69,143
Dec. 30	at Indianapolis	16-10	W	57,202
Jan. 6	at San Diego	6-17	L	65,640
* Overtime				

	TITANS	OPP
Total First Downs	306	268
Rushing	118	80
Passing	171	165
Penalty	17	23
3rd Down: Made/Att	89/217	97/230
3rd Down Pct.	41.0	42.2
4th Down: Made/Att	2/11	8/16
4th Down Pct.	18.2	50.0
Possession Avg.	31:38	28:22
Total Net Yards	4987	4665
Avg. Per Game	311.7	291.6
Total Plays	1037	978
Avg. Per Play	4.8	4.8
Net Yards Rushing	2109	1478
Avg. Per Game	131.8	92.4
Total Rushes	543	369
Avg. Per Play	3.9	4.0
Net Yards Passing	2878	3187
Avg. Per Game	179.9	199.2
Sacked/Yards Lost	30/199	40/241
Gross Yards	3077	3428
Att./Comp.	464/288	569/349
Completion Pct.	62.1	61.3
Had Intercepted	17	22
Punts/Average	73/41.9	81/44.6
Net Punting Avg.	36.5	37.6
Penalties/Yards	101/773	90/745
Fumbles/Ball Lost	32/17	26/12
Touchdowns	28	35
Rushing	17	11
Passing	9	21
Returns	2	3

BY PERIODS Titans Opponents		59 65	64 78	9:	8 8)	0 6	9TS 301 297
SCORING	TD	RU	PA	RT	PAT	FG	S	TP
Bironas	0	0	0	0	28/28	35/39	0	133
White	7	7	0	0	0/0	0/0	0	42
C.Brown	5	5	0	0	0/0	0/0	0	30
R.Williams	4	0	4	0	0/0	0/0	0	24
Young	3	3	0	0	0/0	0/0	0	18
Henry	2	2	0	0	0/0	0/0	0	12
Jones	2	0	2	0	0/0	0/0	0	12
Fuller	2	0	0	2	0/0	0/0	0	12
Gage	2	0	2	0	0/0	0/0	0	12
Scaife	1	0	1	0	0/0	0/0	0	6
Titans	28	17	9	2	28/28	35/39	0	301
Opponents	35	11	21	3	31/33	18/25	0	297

2-Pt Conversions: Titans 0-0, Opponents 1-1

Opponents

FUM/Lost: Young 10/3, Davis 6/3, White 5/5, Mawae 2/1, Scaife 2/2, Bell 1/1, C. Brown 1/1, Bulluck 1/0, Collins 1/1, Gage 1/0, Griffin 1/0, B. Jones 1/0, M. Williams (LG) 1/1

RUSHING	No	Yds	Avg	Lg	TD
White	303	1110	3.7	28	7
C.Brown	102	462	4.5	42	5
Young	93	395	4.2	21	3
Henry	31	119	3.8	24t	2
Jones	2	37	18.5	19	0
Davis	2	19	9.5	14	0
Hall	1	8	8.0	8	0
Barclay	1	3	3.0	3	0
Troupe	1	-1	-1.0	-1	0
Collins	3	-3	-1.0	-1	0

Barclay Troupe Collins		1 1 3	3 -1 -3	3.0 -1.0 -1.0	3 -1 -1	0	LaBoy (1	15-5-20),	-18-39), Tul Hill (13-1-14 2-2-4), Herr), Fisher	(5-4-9), Vea	l (4-4-8), K
PASSING	Att	Cm	р	Pct	Yards	Yds/	Att	TD	Int	Lg	Sk/Yds	Rating
Young	382	23	38	62.3	2546	6	6.7	9	17	73	25/157	71.1
Collins	82	5	50	61.0	531	6	6.5	0	0	46	5/42	79.9
Titans	464	26	88	62 1	3077	-	6.6	9	17	73	30/199	72 6

Hentrich			1	-8	-8.0	-8	C
Bell			1	-15	-15.0	-15	C
R.Williams			2	-17	-8.5	-6	C
Titans			543	2109	3.9	42	17
Opponents			369	1478	4.0	62t	11
RECEIVING			No	Yds	Avg	Lg	TD
Gage			55	750	13.6	73	2
R.Williams			55	719	13.1	48	4
Scaife			46	421	9.2	26	1
Moulds			32	342	10.7	46	C
Jones			21	248	11.8	35t	2
White			20	114	5.7	15	C
C.Brown			19	128	6.7	16	C
Hartstock			12	138	11.5	27	C
Hall			9	60	6.7	11	C
Henry			6	53	8.8	18	Ċ
Troupe			5	47	9.4	13	C
Davis			5	38	7.6	13	C
Barclay			2	13	6.5	7	C
Ealy			1	6	6.0	6	C
Titans			288	3077	10.7	73	9
Opponents			349	3428	9.8	69t	21
INTERCEPTI	ONS		No	Yds	Avg	Lg	TD
Bulluck			5	63	12.6	35	C
Harper			3	62	20.7	32	C
Griffin			3	3	1.0	3	C
Fuller			2	137	68.5	76t	2
Hope			2	45	22.5	45	C
Lowry			2	18	9.0	17	C
Thornton			2	16	8.0	11	C
Finnegan			1	14	14.0	14	C
Hill			1	0	0.0	0	C
LaBoy			1	0	0.0	0	C
Titans			22	358	16.3	76t	2
Opponents			17	116	6.8	23	C
PUNTING	No	Yds	Avg	Net	ТВ	In	Lg B
Hentrich	70	2939	42.0	36.5	6	24	66 0
Miller	3	121	40.3	37.0	0	1	52 0
Titans	73	3060	41.9	36.5	6	25	66 0
Opponents	81	3615	44.6	37.6	10	23	70 0
PUNT RETU	RNS	No	FC	Yds	Avg	Lg	TD
Davis		31	12	293	9.5	39	C
Jones		6	0	29	4.8	13	C
Barclay		3	1	34	11.3	19	C
Finnegan		2	3	11	5.5	9	C
Titans		42	16	367	8.7	39	C
Opponents		31	16	274	8.8	80t	1
KICKOFF RE	THE	JS.	No	Vde	Δνα	La	TD

Titans	42	16	367	8.7	39	0
Opponents	31	16	274	8.8	80t	1
KICKOFF RETURNS		No	Yds	Avg	Lg	TD
Griffin		18	422	23.4	48	0
Barclay		14	304	21.7	37	0
Henry		13	272	20.9	46	0
Davis		2	37	18.5	19	0
Troupe		2	21	10.5	12	0
Lowry		1	15	15.0	15	0
Hartsock		1	14	14.0	14	0
Cramer		1	13	13.0	13	0
Titans		52	1098	21.1	48	0
Opponents		58	1404	24.2	76	0
FIELD GOALS		1-19	20-29	30-39	40-49	50+

I ILLED GOALG		20 20	00 00	40 40	
Bironas	0-0	10-12	12-12	9-10	4-5
Titans	0-0	10-12	12-12	9-10	4-5
Opponents	0-0	7-8	5-6	3-5	3-6
Di (000	040) (0	000	1000	0711 (00	0 400

Bironas/Titans: (20G, 31G), (30G, 36G), (33G, 27N), (30G, 40G, 47N), (48G), (52G, 25G, 21G, 30G, 28G, 43G, 29G, 29G), (35G, 23G), (47G, 53G), (36G, 49G), (56G, 37G), (28G, 23G), (53N), (44G, 29N), (37G, 37G, 40G, 25G), (46G) (40G, 54G, 33G) Opponents: (226), (226, 396, 206, 36N), (), (326, 53N, 28G, 48N, 50N), (23G, 43G), (), (50G, 43G, 54G), (40N), (), (21G, 39G), (26N), (45G, 50G), (20G), (36G), (51N), (37G)

Vanden Bosch 12.0, Odom 8.0, Haynesworth 6.0, LaBoy 6.0, T.Brown 4.0, Finnegan 1.0, Fuller 1.0, Nickey 1.0, Thornton 1.0 Titans 40.0, Opponents 30.0

TACKLES (Solo-Assists-Total)

Thornton (97-43-140), Vanden Bosch (65-50-115), Bulluck (75-34-109), Finnegan (84-25-109), T.Brown (46-37-83), Harper (75-5-80), Fowler (42-31-73), Haynesworth (41-28-69), Hope (39-21-60), Lowry (41-20-61), Griffin (34-15-49), Odom (24-King

40/241

74.5

Gardner (1-0-1), Nickey (1-0-1), Simon (0-1-1), Amato (0-0-0), Mahelona (0-0-0), Woods (0-0-0) Team Totals: 790-383-1173

USUAL STARTING LINEUP

OFFENSE Roydell Williams (86) WR Michael Roos (71) LT LG Jacob Bell (60) Kevin Mawae (68) C RG Benji Olson (75) RT David Stewart (76) ΤE Bo Scaife (80) Justin Gage (12) Ben Hartsock (88) WR ΤE QB Vince Young (10)

DEFENSE

LE	Antwan Odom (98)
LT	Tony Brown (97)
RT	Albert Haynesworth (92)
RE	Kyle Vanden Bosch (93)
LLB	David Thornton (50)
MLB	Ryan Fowler (52)
RLB	Keith Bulluck (53)
LCB	Nick Harper (20)
RCB	Cortland Finnegan (31)
SS	Chris Hope (24)
FS	Michael Griffin (33)

LenDale White (25)

SPECIALISTS

Rob Bironas (2) Craig Hentrich (15)

Pro Bowl All-Pro

GM: Mike Reinfeldt; Head Coach: Jeff Fisher Asst. Coaches: Norm Chow (off. coord.), Jim Schwartz (def. coord.), Dave McGinnis (Asst. head coach/LB), Sherman Smith (Asst. head coach/RB), Matt Burke (def. asst.), Chuck Cecil (DB), Marty Galbraith (ST asst.), Fred Graves (WR), Craig Johnson (QB), Alan Lowry (ST), Mike Munchak (OL), Marcus Robertson (Asst. Secondary), Jim Washburn (DL), Steve Watterson (strength & rehab.), John Zernhelt (TE)

AMERICAN FOOTBALL CONFERENCE STANDINGS AFC EAST w Pct

New England	16	0	0	1.000
Buffalo	7	9	0	.438
N.Y. Jets	4	12	0	.259
Miami	1	15	0	.063
AFC NORTH	W	L	Т	Pct
Pittsburgh	10	6	0	.625
Cleveland	10	6	0	.625
Cincinnati	7	9	0	.438
Baltimore	5	11	0	.313
AFC SOUTH	W	L	Т	Pct
Indianapolis	13	3	0	.813
 * Jacksonville 	11	5	0	.688
* Tennessee	10	6	0	.625
Houston	8	8	0	.500
AFC WEST	W	L	Т	Pct
San Diego	11	5	0	.688
Denver	7	9	0	.438
Kansas City	4	12	0	.250
Oakland	4	12	0	.250

NATIONAL FOOTBALL CONFERENCE STANDINGS

NFC EAST	W	L	Т	Pct
Dallas	13	3	0	.667
* N.Y. Giants	10	6	0	.625
 * Washington 	9	7	0	.563
Philadelphia	8	8	0	.500
NFC NORTH	W	L	Т	Pct
Green Bay	13	3	0	.813
Minnesota	8	8	0	.500
Detroit	7	9	0	.438
Chicago	7	9	0	.438
NFC SOUTH	W	L	Т	Pct
NFC SOUTH Tampa Bay	W 9	L 7	T 0	.563
		_	-	
Tampa Bay	9	7	0	.563
Tampa Bay Carolina	9	7 9	0	.563 .438
Tampa Bay Carolina New Orleans	9 7 7	7 9 9	0 0 0	.563 .438 .438
Tampa Bay Carolina New Orleans Atlanta	9 7 7 4	7 9 9 12	0 0 0 0	.563 .438 .438 .250
Tampa Bay Carolina New Orleans Atlanta NFC WEST	9 7 7 4 W	7 9 9 12 L	0 0 0 0 T	.563 .438 .438 .250 Pct
Tampa Bay Carolina New Orleans Atlanta NFC WEST Seattle	9 7 7 4 W 10	7 9 9 12 L 6	0 0 0 0 T	.563 .438 .438 .250 Pct .625

^{*} Wild Card for Playoffs

2006 SEASON (8-8 REGULAR SEASON, 0-0 PLAYOFFS) · 2ND PLACE AFC SOUTH

3.0

Givens

DATE	OPPONENT	SCORE	W/L	ATT
Sep. 10	N.Y. JETS	16-23	L	69,143
Sep. 17	at San Diego	7-40	L	64,344
Sep. 24	at Miami	10-13	L	72,733
Oct. 1	DALLAS	14-45	L	69,143
Oct. 8	at Indianapolis	13-14	L	57,021
Oct. 15	at Washington	25-22	W	88,550
Oct. 22	BYE			
Oct. 29	HOUSTON	28-22	W	69,143
Nov. 5	at Jacksonville	7-37	L	66,524
Nov. 12	BALTIMORE	26-27	L	69,143
Nov. 19	at Philadelphia	31-13	W	69,232
Nov. 26	N.Y. GIANTS	24-21	W	69,143
Dec. 3	INDIANAPOLIS	20-17	W	69,143
Dec. 10	at Houston	26-20*	W	70,760
Dec. 17	JACKSONVILLE	24-17	W	69,143
Dec. 24	at Buffalo	30-29	W	54,765
Dec. 31	NEW ENGLAND	23-40	L	69,143
* Overtime				
		TITAN	9	OPP

		TITA	NS		OPP
Total First Downs			261		329
Rushing			105		121
Passing			133		181
Penalty			23		27
3rd Down: Made/Att		67/2	205		90/221
3rd Down Pct.		3	2.7		40.7
4th Down: Made/Att		7	/17		10/17
4th Down Pct.		4	1.2		58.8
Possession Avg.		27	:17		32:43
Total Net Yards		48	310		5915
Avg. Per Game		30	0.6		369.7
Total Plays		(945		1062
Avg. Per Play			5.1		5.6
Net Yards Rushing		22	214		2313
Avg. Per Game		13	8.4		144.6
Total Rushes		4	169		506
Avg. Per Play			4.7		4.6
Net Yards Passing		2	596		3602
Avg. Per Game		16	2.3		225.1
Sacked/Yards Lost		29/	152		26/148
Gross Yards			748		3750
Att./Comp.		447/2	226	5	30/335
Completion Pct.		5	0.6		63.2
Had Intercepted			19		17
Punts/Average		88/4	2.7		68/42.5
Net Punting Avg.			7.3		34.4
Penalties/Yards		94/8	303	1	02/906
Fumbles/Ball Lost		2	9/7		19/11
Touchdowns			36		46
Rushing			15		20
Passing			13		24
Returns			8		2
BY PERIODS 1	2	3	4	ОТ	PTS

Opponents		84	116	85	115	5	0	400
SCORING	TD	RU	PA	RT	PAT	FG	s	TP
Bironas	0	0	0	0	32/32	22/28	0	98
Henry	7	7	0	0	0/0	0/0	0	44
Young	7	7	0	0	0/0	0/0	0	44
A.Jones	4	0	0	4	0/0	0/0	0	24
B.Jones	4	0	4	0	0/0	0/0	0	24
Bennett	3	0	3	0	0/0	0/0	0	20
Scaife	3	1	2	0	0/0	0/0	0	18
Troupe	2	0	2	0	0/0	0/0	0	12
Wade	2	0	2	0	0/0	0/0	0	12
T.Brown	1	0	0	1	0/0	0/0	0	6
Bulluck	1	0	0	1	0/0	0/0	0	6
Hope	1	0	0	1	0/0	0/0	0	6
Finnegan	1	0	0	1	0/0	0/0	0	6
Titans	36	15	13	8	32/32	22/28	2	324
Opponents	46	20	24	2	41/44	27/33	0	400

98

2-Pt Conversions: Bennett, Henry, Young, Titans 3-3, Opponents 1-2

Titans

RUSHING	No	Yds	Avg	Lg	TD
Henry	270	1211	4.5	70t	7
Young	83	552	6.7	39t	7
White	61	244	4.0	26	0
C.Brown	41	156	3.8	21	0
Hall	7	21	3.0	11	0
Scaife	1	13	13.0	13t	1
A.Jones	2	8	4.0	7	0
Roby	1	3	3.0	3	0
B.Jones	1	3	3.0	3	0

Nickey			1	0	0.0	0		0
Titans			469	2214	4.7	70t		15
Opponents			506	2313	4.6	73		20
RECEIVING			No	Yds	Avg	Lg		TD
Bennett			46	737	16.0	39		3
Wade			33	461	14.0	25		2
Scaife			29	370	12.8	34		2
B.Jones			27	384	14.2	53		4
Henry			18	78	4.3	12		0
Hall			15	138	9.2	28		0
White			14	60	4.3	13		0
Troupe			13	150	11.5	32		2
R.Williams			8	121	15.1	20		0
Givens			8	104	13.0	27		0
Hartsock			6	68	11.3	23		0
A.Jones			2	31	15.5	17		0
Roby			2	28	14.0	21		0
Cramer			2	8	4.0	- 6		0
C.Brown			2	4	2.0	4		0
Wallace			1	6	6.0	6		0
Titans			226	2748	12.2	53		13
Opponents			335	3750	11.2	68t		24
оррононю				0.00		00.		
INTERCEPTI	ONS		No	Yds	Avg	Lq		TD
Норе			5	105	21.0	61t		1
A.Jones			4	130	32.5	83t		1
Thompson			3	14	4.7	11		0
Hill			2	20	10.0	11		0
Sirmon			1	13	13.0	13		0
Bulluck			1	0	0.0	0		0
Tulloch			1	0	0.0	0		0
Titans			17	282	16.6	83t		
Opponents			19	250	13.2	55t		2
оррононю			. •			-		_
PUNTING	No	Yds	Avg	Net	ТВ	In	Lg	В
Hentrich	88	3760	42.7		10	32	73	0
Titans	88	3760	42.7	37.3	10	32	73	0
Opponents	68	2888	42.5	34.4	4	18	61	1
PUNT RETU	RNS	No	FC	Yds	Avg	Lg		TD
A.Jones		34	3	440	12.9	90t		3
Wade		3	3	27	9.0	18		0
Titans		37	6	467	12.6	90t		3
Opponents		33	24	278	8.4	39		0
KICKOFF RE	TURN	IS	No	Yds	Avg	Lg		TD
Wade			50	1194	23.9	48		0
A.Jones			20	521	26.1	70		0
Scaife			4	64	16.0	18		0
Cromor			2	27	122	21		0

A.Julies	34	3	440	12.9	901	3
Wade	3	3	27	9.0	18	0
Titans	37	6	467	12.6	90t	3
Opponents	33	24	278	8.4	39	0
KICKOFF RETU	IDNE	No	Yds	Avg	Lg	TD
	JIVIAO					
Wade		50	1194	23.9	48	0
A.Jones		20	521	26.1	70	0
Scaife		4	64	16.0	18	0
Cramer		3	37	12.3	21	0
White		1	14	14.0	14	0
Hartsock		1	5	5.0	5	0
Titans		79	1835	23.2	70	0
Opponents		58	1263	21.8	52	0
FIELD GOALS		1-19	20-29	30-39	40-49	50+
Bironas		0-0	10-11	7-7	4-8	1-2

Bironas/Titans: () () (51N, 22G) (33G, 39G) (22G, 47G) (32G, 26G, 30G) () () (21G, 41N, 43B) (36G) (48N, 49G) (25G, 60G) (41G, 33G) (44N, 27G) (42G, 20G, 30G) (25G, 23N, 27G, 27G) Opponents: (18G, 34N, 30N) (28G, 31G, 35G, 44G) (40G, 30N, 39G) (26N, 43G) () () (27G) (47G, 21G, 39G) (27G, 40G) (42G, 38G) () (53N,20G) (49G, 46G) (43G) (21G, 36G, 45G, 21G, 24G) (28G, 26G, 33N)

0-0 10-11

1-1

10-11

7-7

6-10 10-10

4-8

1-2

0-1

Titans

Opponents

SACKS
Vanden Bosch 6.5, LaBoy 3.5, Starks 3.0, Bulluck 2.5, Haynesworth 2.0, Finnegan 2.0, T.Brown 1.5, Mahelona 1.0, A.Jones 1.0, Bockwoldt 1.0, Odom 0.5, Smith 0.5, Sirmon 0.5, Tulloch 0.5

Titans 26.0, Opponents 29.0

TACKLES (Solo-Assists-Total)
Bulluck (107-54-161), Hope (99-29-128), Thornton (93-29-122),
Vanden Bosch (67-51-118), Sirmon (67-38-105), Thompson (58-19-77), Smith (43-33-76), P.Jones (54-13-67), Hill (41-18-59), Haynesworth (34-25-59), Finnegan (47-10-57), LaBoy (31-26-57), Starks (36-20-56), T. Brown (33-18-51), Tulloch (23-14-37), Conover (12-9-21), Mahelona (12-9-21), Fuller (11-4-15), Odom (9-6-15), Bockwoldt (4-3-7), Scott (2-3-5), Woolfolk (4-0-4), Savage (2-2-4), Amato (2-1-3), Reynolds (2-0-2), Lowry (0-1-1)
Team Totals: 893-435-1328

PASSING	Att	Cmp	Pct	Yards	Yds/Att	TD	Int	Lg	Sk/Yds	Rating
Young	357	184	51.5	2199	6.2	12	13	53	25/129	66.7
Collins	90	42	46.7	549	6.1	1	6	36	4/23	42.3
Titans	447	226	50.6	2748	6.1	13	19	53	29/152	61.8
Opponents	530	335	63.2	3750	7.1	24	17	68t	26/148	86.0

USUAL STARTING LINEUP

OFFENSE Brandon Jones (81) WR

Michael Roos (71) LT Jacob Bell (60) C RG Kevin Mawae (68) Benji Olson (75) RT David Stewart (76) ΤE Bo Scaife (80) Drew Bennett (83) Ahmard Hall (45) WR FΒ QB Vince Young (10)

DEFENSE

RB

Kyle Vanden Bosch (93) IT Robaire Smith (98) Albert Haynesworth (92) RT RE Travis LaBoy (91) LLB David Thornton (50) MLB Peter Sirmon (59) Keith Bulluck (53) RLB Reynaldo Hill (21) LCB RCB Pacman Jones (32) Chris Hope (24) Lamont Thompson (28) SS FS

Travis Henry (20)

SPECIALISTS

Rob Bironas (2) Craig Hentrich (15)

Pro Bowl

All-Pro

GM: Floyd Reese; Head Coach: Jeff Fisher Asst. Coaches: Norm Chow (off. coord.), Jim Schwartz (def. coord.), Dave McGinnis (Asst. head coach/LB), Sherman Smith (Asst. head coach/RB), Matt Burke (def. asst.), Chuck Cecil (S/nickel), Marty Galbraith (ST asst.), Craig Johnson (QB), Alan Lowry (ST), Mike Munchak (OL), Ray Sherman (WR), Jim Washburn (DL), Steve Watterson (strength & rehab.), Everett Withers (DB), John Zernhelt

AMERICAN FOOTBALL CONFERENCE STANDINGS

AFC EAST	w	- 1	т	Pct
New England	12	4	0	.750
* N.Y. Jets	10	6	Ō	.625
Buffalo	7	9	0	.438
Miami	6	10	0	.375
AFC NORTH	W	L	Т	Pct
Baltimore	13	3	0	.812
Cincinnati	8	8	0	.500
Pittsburgh	8	8	0	.500
Cleveland	4	12	0	.250
AFC SOUTH	W	L	Т	Pct
Indianapolis	12	4	0	.750
Tennessee	8	8	0	.500
Jacksonville	8	8	0	.500
Houston	6	10	0	.375
AFC WEST	W	L	Т	Pct
San Diego	14	2	0	.875
 * Kansas City 	9	7	0	.562
Denver	9	7	0	.562
Oakland	2	14	0	.125

NATIONAL FOOTBALL CONFERENCE STANDINGS

w	L	- 1	Pct
10	6	0	.625
9	7	0	.562
8	8	0	.500
5	11	0	.312
W	L	Т	Pct
13	3	0	.812
8	8	0	.500
6	10	0	.375
3	13	0	.188
W	L	Т	Pct
10	6	0	.625
8	8	0	.500
	8	0	.500 .438
8			
8 7	9	0	.438
8 7 4	9 12	0	.438 .250
8 7 4 W	9 12 L	0 0 T	.438 .250 Pct
8 7 4 W 9	9 12 L 7	0 0 T 0	.438 .250 Pct .562
	10 9 8 5 W 13 8 6 3	10 6 9 7 8 8 5 11 W L 13 3 8 8 6 10 3 13 W L	10 6 0 9 7 0 8 8 0 5 11 0 W L T 13 3 0 8 8 0 6 10 0 3 13 0 W L T

* Wild Card for Playoffs

2005 SEASON (4-12 REGULAR SEASON, 0-0 PLAYOFFS) · 3RD PLACE AFC SOUTH

DATE	OPPONENT	SCORE	W/L	ATT
Sep. 11	at Pittsburgh	7-34	L	62,931
Sep. 18	BALTIMORE	25-10	W	69,149
Sep. 25	at St. Louis	27-31	L	65,835
Oct. 2	INDIANAPOLIS	10-31	L	69,149
Oct. 9	at Houston	34-20	W	70,430
Oct. 16	CINCINNATI	23-31	L	69,149
Oct. 23	at Arizona	10-20	L	39,482
Oct. 30	OAKLAND	25-34	L	69,149
Nov. 6	at Cleveland	14-20	L	72,594
Nov. 13	BYE			
Nov. 20	JACKSONVILLE	28-31	L	69,149
Nov. 27	SAN FRANCISCO	33-22	W	69,149
Dec. 4	at Indianapolis	3-35	L	57,228
Dec. 11	HOUSTON	13-10	W	69,149
Dec. 18	SEATTLE	24-28	L	69,149
Dec. 24	at Miami	10-24	L	72,001
Jan. 1	at Jacksonville	13-40	L	65,485
* Overtime				
		TITAN	e	OPP

	TITANS	OPP
Total First Downs	279	294
Rushing	72	89
Passing	191	180
Penalty	16	25
3rd Down: Made/Att	75/218	71/200
3rd Down Pct.	34.4	35.5
4th Down: Made/Att	9/31	7/11
4th Down Pct.	29.0	63.6
Possession Avg.	31:13	28:47
Total Net Yards	5122	5110
Avg. Per Game	320.1	319.4
Total Plays	1022	960
Avg. Per Play	5.0	5.3
Net Yards Rushing	1525	1894
Avg. Per Game	95.3	118.4
Total Rushes	397	449
Avg. Per Play	3.8	4.2
Net Yards Passing	3597	3216
Avg. Per Game	224.8	201.0
Sacked/Yards Lost	31/200	41/246
Gross Yards	3797	3462
Att./Comp.	594/358	470/296
Completion Pct.	60.3	63.0
Had Intercepted	14	9
Punts/Average	78/43.2	85/44.1
Net Punting Avg.	78/37.8	85/37.5
Penalties/Yards	125/1002	95/718
Fumbles/Ball Lost	27/12	20/11
Touchdowns	33	51
Rushing	8	12
Passing	20	33
Returns	5	6

BY PERIODS		1	2		3	4 O	т	PTS
Titans		50	88	8	3 7	8	0	299
Opponents		79	132	10	8 10	2	0	421
SCORING	TD	RU	PA	RT	PAT	FG	s	TP
Bironas	0	0	0	0	30/32	23/29	0	99
Brown	7	5	2	0			0	42
Bennett	4	0	4	0			0	24
Troupe	4	0	4	0			0	24
B. Jones	2	0	2	0			0	12
Kinney	2	0	2	0			0	12
Odom	2	0	0	2			0	12
Payton	2	2	0	0			0	12
Scaife	2	0	2	0			0	12
R. Williams	2	0	2	0			0	12
Fleming	1	0	1	0			0	6
Hill	1	0	0	1			0	6
P. Jones	1	0	0	1			0	6
Kassell	1	0	0	1			0	6
McNair	1	1	0	0			0	6
Roby	1	0	1	0			0	6
Wade LG	1	0	0	1			0	6
Reynolds	0	0	0	0			1	2
Titans	33	8	20	5	30/32	23/29	1	299
Opponents	51	12	33	6	48/49	21/27	0	421

2-Pt Conversions: Titans 0-1, Opponents 2-2

RUSHING	No	Yds	Avg	Lg	TD
Brown	224	851	3.8	38t	5
Henry	88	335	3.8	29	0
McNair	32	139	4.3	19	1
Payton	33	105	3.2	15	2
Mauck	7	39	5.6	12	0
Nash	6	32	5.3	8	0

PASSING	Att	Cmp	Pct	Yards	Yds/Att	TD	Int	Lg	Sk/Yds	Rating
McNair	476	292	61.3	3161	6.64	16	11	57	20/134	82.4
Volek	88	50	56.8	474	5.39	4	2	55t	9/45	77.6
Mauck	27	15	55.6	136	5.04	0	1	17	1/8	53.9
Hentrich	2	1	50.0	26	13.0	0	0	26	0/0	95.8
Bennett	1	0	0.0	0	0.0	0	0	0	0/0	39.6
P. Jones	0	0		0		0	0		1/13	
Titans	594	358	60.3	3797	6.39	20	14	57	31/200	80.3
Opponents	470	296	63.0	3462	7.37	33	9	63t	41/246	100.7

Roby	2	16	8.0	11	0	(65-18-83), Thompson
Bennett	1	3	3.0	3	0	(36-28-64), P. Jones (4
Volek	1	3	3.0	3	0	(28-22-50), Long (30-1
B. Jones	1	1	1.0	1	0	Boiman (13-15-28), Wa
Wade LG	1	1	1.0	1	0	Schobel (7-4-11), Beck
Wade TM	1	1	1.0	1	0	(1-0-1), Nickey (1-0-1),
Hentrich	1	0	0.0	0	0_	Team Totals: 779-401
Titans	397	1525	3.8	38t	8	
Opponents	449	1894	4.2	52	12	USU
RECEIVING	No	Yds	Avg	Lg	TD	OFFENSE WR Drew Benn
Bennett	58	738	12.7	55t	4	LT Brad Hopki
Kinnov	55	E12	0.0	27	2	ГГ Біац поркі

58	738	12.7	55t	4
55	543	9.9	27	2
55	530	9.6	35	4
37	273	7.4	19	2
25	327	13.1	57	2
23	299	13.0	38t	2
22	191	8.7	18	0
21	299	14.2	50t	2
21	289	13.8	32	1
14	120	8.6	17	0
4	40	10.0	15	0
13	117	9.0	42	0
10	69	6.9	18	1
6	30	5.0	9	0
3	14	4.7	7	0
2	13	6.5	8	0
1	26	26.0	26	0
1	6	6.0	6	0
1	-7	-7.0	-7	0
358	3797	10.6	57	20
	55 55 37 25 23 22 21 21 14 4 13 10 6 3 2 1	55 543 55 530 37 273 25 327 23 299 22 191 21 289 14 120 4 40 13 117 10 69 6 30 3 14 2 13 1 26 1 6 1 6 1 -7	55 543 9.9 55 530 9.6 37 273 7.4 25 327 13.1 23 299 13.0 22 191 8.7 21 299 14.2 21 289 13.8 14 120 8.6 4 40 10.0 13 117 9.0 10 69 6.9 6 30 5.0 3 14 4.7 2 13 6.5 1 26 26.0 1 6 6.0 1 -7 -7.0	55 543 9.9 27 55 530 9.6 35 37 273 7.4 19 25 327 13.1 57 23 299 13.0 38t 22 191 8.7 18 21 299 14.2 50t 21 289 13.8 32 14 120 8.6 17 4 40 10.0 15 13 117 9.0 42 10 69 6.9 18 6 30 5.0 9 3 14 4.7 7 2 13 6.5 8 1 26 26.0 26 1 6 6.0 6 1 6 6.0 6 1 6 6.0 6

INTERCEPTIONS	No	Yds	Ava	Lq	TD
Hill	3	88	29.3	52t	1
Bulluck	2	16	8.0	16	0
Kassell	1	21	21.0	21t	1
Woolfolk	1	3	3.0	3	0
T. Williams	1	1	1.0	1	0
Thompson	1	0	0.0	0	0
Titans	9	129	14.3	52t	2
Opponents	14	293	20.9	85t	4

3462

11.7

63t

33

296

Opponents

PUNTING	No	Yds	Avg	Net	тв	In	Lg	В
Hentrich	78	3371	43.2	37.8	14	21	59	0
Titans	78	3371	43.2	37.8	14	21	59	0
Opponents	85	3746	44.1	37.5	7	16	74	1

No	FC	Yds	Avg	Lg	TD
33	9	317	9.6	73t	1
29	8	272	9.4	52t	1
9	5	31	3.4	11	0
5	0	75	15.0	32	0
1	0	31	31.0	31	0
1	0	9	9.0	9	0
45	13	418	9.3	52t	1
32	20	144	4.5	15	0
NS	No	Yds	Avg	Lg	TD
	33 29 9 5 1 1 45 32	33 9 29 8 9 5 5 0 1 0 45 13 32 20	33 9 317 29 8 272 9 5 31 5 0 75 1 0 31 1 0 9 45 13 418 32 20 144	33 9 317 9.6 29 8 272 9.4 9 5 31 3.4 5 0 75 15.0 1 0 31 31.0 1 0 9 9.0 45 13 418 9.3 32 20 144 4.5	33 9 317 9.6 73t 29 8 272 9.4 52t 9 5 31 3.4 11 5 0 75 15.0 32 1 0 31 31.0 31 1 0 9 9.0 9 45 13 418 9.3 52t 32 20 144 4.5 15

THORIGIT INETOTING		. 45	7,19	-9	
P. Jones	43	1127	26.2	85	0
Roby	22	495	22.5	59	0
Payton	2	24	12.0	24	0
Thurman TM	2	42	21.0	25	0
Fleming	1	9	9.0	9	0
Titans	70	1697	24.2	85	0
Opponents	57	1290	22.6	50	0
FIELD GOALS	1-19	20-29	30-39	40-49	50+

Bironas		0/0	10/10	6/7	5/7	2/5
Titans		0/0	10/10	6/7	5/7	2/5
Opponent	8	1/1	6/6	9/14	5/5	0/1
n:	(471)		0 470)		0) (0.40	0011

Bironas/Titans: (47N) (39G, 29G, 47G) (41G, 39G) (34G, 38N) (52G, 58N, 49G) (24G, 29G, 47G) (53G) (39G, 24G) (50N) () (35G, 41G, 21G, 22G) (51N, 24G) (46N, 23G, 21G) (38G) (24G) () Opponents: (44G, 27G) (30G) (46G) (20G) (32G, 38G, 43G,

47G) (52N, 21G) (33G, 24G) (22G, 32G) (37G, 19G, 39N) (31G) (34N) () (30G, 37B, 31N) (36B) (25G) (46G, 38G)

Vanden Bosch 12.5, LaBoy 6.5, Bulluck 5, Long 3.5, Haynesworth 3, Starks 3, Sirmon 2.5, Odom 2, Schobel 1, Thompson 1, Clauss 0.5, Waddell 0.5

Titans 41, Opponents 31

TACKLES (Solo-Assists-Total)
Bulluck (106-44-150), Vanden Bosch (55-45-100), Sirmon (56-33-89), Kassell (56-33-89), Haynesworth (52-33-85), T. Williams

(65-18-83), Thompson (63-15-78), Starks (40-38-78), LaBoy
(36-28-64), P. Jones (43-10-53), Woolfolk (42-10-52), Odom
(28-22-50), Long (30-19-49), Hill (40-6-46), Clauss (13-17-30),
Boiman (13-15-28), Waddell (13-4-17), Reynolds (9-5-14),
Schobel (7-4-11), Beckham (9-1-10), Sandy (1-1-2), Spencer
(1-0-1), Nickey (1-0-1), Gardner (0-0-0), Fuller (0-0-0)

1-1180

UAL STARTING LINEUP

WR

Drew Bennett (83) Brad Hopkins (72) Zach Piller (69) Justin Hartwig (77) Benji Olson (75) LG С RG Michael Roos (71) Erron Kinney (88) Brandon Jones (81) RT TE WR

Troy Fleming (44)/Ben Troupe (84) Steve McNair (9) FB/TE QB

Chris Brown (29)

DEFENSE

Kyle Vanden Bosch (93)

LE LT Randy Starks (90) Albert Haynesworth (92) RT RE Antwan Odom (98) LLB Peter Sirmon (59) Brad Kassell (55) MLB RLB Keith Bulluck (53) LCB Reynaldo Hill (21) RCB Pacman Jones (32) SS Tank Williams (25) FS Lamont Thompson (28)

SPECIALISTS

Rob Bironas (2) Craig Hentrich (15)

Pro Bowl All-Pro

GM: Floyd Reese; Head Coach: Jeff Fisher Asst. Coaches: Norm Chow (off. coord.), Jim Schwartz (def. coord.), George Henshaw (asst. head coach/ off.), Dave McGinnis (LB), Chuck Cecil (S/nickel), Marty Galbraith (ST asst.), Ned James (off. asst.), Craig Johnson (QB), Alan Lowry (ST), Mike Munchak (OL), Ray Sherman (WR), Sherman Smith (RB), Jim Washburn (DL), Steve Watterson (strength and conditioning), Everett Withers (DB)

AMERICAN FOO	TBALL C	ONFERE	NCE ST	ANDINGS
AFC EAST	W	L	Т	Pct
New England	10	6	0	.625
Miami	9	7	0	.562
Buffalo	5	11	0	.312
N.Y. Jets	4	12	0	.250
AFC NORTH	W	L	Т	Pct
Cincinnati	11	5	0	.688
 Pittsburgh 	11	5	0	.688
Baltimore	6	10	0	.375
Cleveland	6	10	0	.375
AFC SOUTH	W	L	Т	Pct
Indianapolis	14	2	0	.875
 * Jacksonville 	12	4	0	.750
Tennessee	4	12	0	.250
Houston	2	14	0	.125
AFC WEST	W	L	Т	Pct
Denver	13	3	0	.812
Kansas City	10	6	0	.625
San Diego	9	7	0	.562
Oakland	4	12	0	.250
NATIONAL FOOT	BALL C	ONFERE	NCE ST	ANDINGS
NFC EAST	w	L	Т	Pct

MATIONAL I COTBALL COM ENLINE CTAN						
	NFC EAST	W	L	Т	Pct	
	N.Y. Giants	11	5	0	.688	
	* Washington	10	6	0	.625	
	Dallas	9	7	0	.562	
	Philadelphia	6	10	0	.375	
	NFC NORTH	W	L	Т	Pct	
	Chicago	11	5	0	.688	
	Minnesota	9	7	0	.562	
	Detroit	5	11	0	.312	
	Green Bay	4	12	0	.250	
	NFC SOUTH	W	L	Т	Pct	
	Tampa Bay	11	5	0	.688	
	* Carolina	11	5	0	.688	
	Atlanta	8	8	0	.500	
	New Orleans	3	13	0	.188	
	NFC WEST	W	L	Т	Pct	
	Seattle	13	3	0	.812	
	St. Louis	6	10	0	.375	
	Arizona	5	11	0	.312	
	San Francisco	4	12	0	.250	

* Wild Card for Playoffs

2004 \$	FASON	(S-II REGULAR SEASON, O-O PLAYOFFS) • 4TH PLACE AFC SOUTH
	I - I - I - I	

DATE	OPPONENT	SCORE	W/L	ATT
Sep. 11	at Miami	17-7	W	69,987
Sep.19	INDIANAPOLIS	17-31	L	68,932
Sep. 26	JACKSONVILLE	12-15	L	68,932
Oct. 3	at San Diego	17-38	L	54,006
Oct. 11	at Green Bay	48-27	W	70,420
Oct. 17	HOUSTON	10-20	L	68,932
Oct. 24	at Minnesota	3-20	L	64,108
Oct. 31	CINCINNATI	27-20	W	68,932
Nov. 7	BYE			
Nov. 14	CHICAGO	17-19*	L	68,932
Nov. 21	at Jacksonville	18-15	W	69,703
Nov. 28	at Houston	21-31	L	70,721
Dec. 5	at Indianapolis	24-51	L	57,278
Dec. 13	KANSAS CITY	38-49	L	68,932
Dec. 19	at Oakland	35-40	L	44,299
Dec. 25	DENVER	16-37	L	68,809
Jan. 2	DETROIT	24-19	W	68,809
* Overtime				

	TITANS	OPP
Total First Downs	308	318
Rushing	85	99
Passing	200	189
Penalty	23	30
3rd Down: Made/Att	74/217	62/186
3rd Down Pct.	34.1	33.3
4th Down: Made/Att	12/27	9/12
4th Down Pct.	44.4	75.0
Possession Avg.	31:40	28:20
Total Net Yards	5487	5724
Avg. Per Game	342.9	357.8
Total Plays	1053	977
Avg. Per Play	5.2	5.9
Net Yards Rushing	1871	1917
Avg. Per Game	116.9	119.8
Total Rushes	420	421
Avg. Per Play	4.5	4.6
Net Yards Passing	3616	3807
Avg. Per Game	226.0	237.9
Sacked/Yards Lost	44/317	32/220
Gross Yards	3933	4027
Att./Comp.	589/356	524/333
Completion Pct.	60.4	63.5
Had Intercepted	19	18
Punts/Average	79/42.9	74/43.6
Net Punting Avg.	79/38.2	74/38.8
Penalties/Yards	110/923	95/774
Fumbles/Ball Lost	33/12	22/12
Touchdowns	41	52
Rushing	12	18
Passing	27	29
Returns	2	5

BY PERIODS		1	2		3	4 O1	<u> </u>	PTS
Titans		106	111	4	9 7	8 ()	344
Opponents		76	117	9	9 14	5 2	2	439
SCORING	TD	RU	PA	RT	PAT	FG	S	TP
Anderson	0	0	0	0	37/37	17/22	0	88
Bennett	11	0	11	0			0	66
Mason	7	0	7	0			0	42
Brown	6	6	0	0			0	36
A. Smith	4	4	0	0			0	24
Kinney	3	0	3	0			0	18
Fleming	2	0	2	0			0	12
Meier	2	0	2	0			0	12
McNair	1	1	0	0			0	8
Berlin	1	0	1	0			0	6
Bulluck	1	0	0	1			0	6
Thompson	1	0	0	1			0	6
Troupe	1	0	1	0			0	6
Volek	1	1	0	0			0	6
Elling TM	0	0	0	0	2/2	1/2	0	5
Hentrich	0	0	0	0	0/0	1/3	0	3
Titans	41	12	27	2	39/39	19/27	0	344
Opponents	52	18	29	5	50/50	23/28	3	439

2-Pt Conversions: McNair, Titans 1-2, Opponents 1-2

RUSHING	No	Yds	Avg	Lg	TD
Brown	220	1067	4.9	52	6
A. Smith	137	509	3.7	43	4
McNair	23	128	5.6	23	1
Holcombe	17	62	3.6	20	0
Volek	11	50	4.5	14	1
Fleming	7	40	5.7	13	0
Bennett	1	12	12.0	12	0
Hentrich	1	8	8.0	8	0

Johnson Mason			2 1	-2 -3	-1.0 -3.0	-1 -3	0
Titans			420	1871	4.5	52	12
Opponents			421	1917	4.6	55	18
RECEIVING			No	Yds	Avg	Lg	TD
Mason			96	1168	12.2	37t	7
Bennett			80	1247	15.6	48t	11
Troupe			33	329	10.0	33	1
Kinney			25	193	7.7	21	3
Meier			25	127	5.1	29	2
A. Smith			22	169	7.7	31	0
Berlin			20	278	13.9	31	1
Brown			20	147	7.4	21	0
Fleming			19	164	8.6	37	2
Holcombe			11	60	5.5	9	0
McAddley			2	38	19.0	36	0
Calico			2	13	6.5	9	0
Volek			11	0	0.0	0	0
Titans			356	3933	11.0	48t	27
Opponents			333	4027	12.1	62	29
INTERCEPTI	ONS		No	Yds	Avg	Lg	TD
Dyson			6	135	22.5	44	0
Thompson			4	77	19.3	37t	1
Bulluck			2	25	12.5	25	0
Woolfolk			1	25	25.0	25	0
Tank Williams	;		1	13	13.0	13	0
McGarrahan			1	11	11.0	11	0
Rolle			1	0	0.0	0	0
Waddell			1	0	0.0	0	0
			1	-1	-1.0	-1	0
Gardner							
Titans			18	285	15.8	44	1
							1 2
Titans Opponents		V.1-	18 19	285 306	15.8 16.1	44 51t	2
Titans Opponents PUNTING	No	Yds	18 19 Avg	285 306 Net	15.8 16.1 TB	44 51t In	2 Lg B
Titans Opponents PUNTING Hentrich	73	3117	18 19 Avg 42.7	285 306 Net	15.8 16.1 TB 8	44 51t In 20	2 Lg B 64 0
Titans Opponents PUNTING Hentrich Elling TM	73 6	3117 272	18 19 Avg 42.7 45.3	285 306 Net 38.0 40.2	15.8 16.1 TB 8 1	44 51t In 20 1	2 Lg B 64 0 58 0
Titans Opponents PUNTING Hentrich Elling TM Titans	73 6 79	3117 272 3389	18 19 42.7 45.3 42.9	285 306 Net 38.0 40.2 38.2	15.8 16.1 TB 8 1	44 51t In 20 1	2 Lg B 64 0 58 0 64 0
Titans Opponents PUNTING Hentrich Elling TM	73 6	3117 272	18 19 Avg 42.7 45.3	285 306 Net 38.0 40.2 38.2	15.8 16.1 TB 8 1	44 51t In 20 1	2 Lg B 64 0 58 0
Titans Opponents PUNTING Hentrich Elling TM Titans Opponents	73 6 79 74	3117 272 3389 3223	18 19 42.7 45.3 42.9 43.6	285 306 Net 38.0 40.2 38.2 38.8	15.8 16.1 TB 8 1 9	44 51t In 20 1 21 24	2 Lg B 64 0 58 0 64 0 66 0
Titans Opponents PUNTING Hentrich Elling TM Titans Opponents PUNT RETUR	73 6 79 74	3117 272 3389 3223	18 19 42.7 45.3 42.9 43.6	285 306 Net 38.0 40.2 38.2 38.8 Yds	15.8 16.1 TB 8 1 9 9	44 51t In 20 1 21 24	2 Lg B 64 0 58 0 64 0 66 0
Titans Opponents PUNTING Hentrich Elling TM Titans Opponents PUNT RETUR Mason	73 6 79 74	3117 272 3389 3223 No 24	18 19 42.7 45.3 42.9 43.6 FC	285 306 Net 38.0 3 40.2 38.2 38.8 Yds 93	15.8 16.1 TB 8 1 9 9 Avg 3.9	44 51t In 20 1 21 24 Lg	2 Lg B 64 0 58 0 64 0 66 0
Titans Opponents PUNTING Hentrich Elling TM Titans Opponents PUNT RETUR Mason Waddell	73 6 79 74	3117 272 3389 3223 No 24 9	18 19 42.7 45.3 42.9 43.6 FC 12 3	285 306 Net 7 38.0 3 40.2 3 38.2 3 38.8 Yds 93 54	15.8 16.1 TB 8 1 9 9 Avg 3.9 6.0	44 51t In 20 1 21 24 Lg 13 18	2 Lg B 64 0 58 0 64 0 66 0
Titans Opponents PUNTING Hentrich Elling TM Titans Opponents PUNT RETUR Mason Waddell Berlin	73 6 79 74	3117 272 3389 3223 No 24 9 7	18 19 42.7 45.3 42.9 43.6 FC	285 306 Net 38.0 3 40.2 38.2 38.8 Yds 93 54 26	15.8 16.1 TB 8 1 9 9 Avg 3.9 6.0 3.7	44 51t 20 1 21 24 Lg 13 18 13	2 Lg B 64 0 58 0 64 0 66 0 TD 0 0
Titans Opponents PUNTING Hentrich Elling TM Titans Opponents PUNT RETUR Mason Waddell Berlin Titans	73 6 79 74	3117 272 3389 3223 No 24 9 7	18 19 42.7 45.3 42.9 43.6 FC 12 3 1	285 306 Net 38.0 3 40.2 3 38.2 3 38.8 Yds 93 54 26 173	15.8 16.1 TB 8 1 9 9 Avg 3.9 6.0 3.7 4.3	44 51t 20 1 21 24 Lg 13 18 13 20	2 Lg B 64 0 58 0 64 0 66 0 TD 0 0
Titans Opponents PUNTING Hentrich Elling TM Titans Opponents PUNT RETUR Mason Waddell Berlin	73 6 79 74	3117 272 3389 3223 No 24 9 7	18 19 42.7 45.3 42.9 43.6 FC	285 306 Net 38.0 3 40.2 38.2 38.8 Yds 93 54 26	15.8 16.1 TB 8 1 9 9 Avg 3.9 6.0 3.7	44 51t 20 1 21 24 Lg 13 18 13	2 Lg B 64 0 58 0 64 0 66 0 TD 0 0
Titans Opponents PUNTING Hentrich Elling TM Titans Opponents PUNT RETUR Mason Waddell Berlin Titans Opponents	73 6 79 74 RNS	3117 272 3389 3223 No 24 9 7 40 31	18 19 42.7 45.3 42.9 43.6 FC 12 3 1 16 26	285 306 Net 38.0 3 40.2 38.2 38.8 Yds 93 54 26 173 195	15.8 16.1 TB 8 1 9 9 Avg 3.9 6.0 3.7 4.3 6.3	44 51t 20 1 21 24 23 13 18 13 20 75t	2 Lg B 64 0 58 0 64 0 66 0 TD 0 0 0
Titans Opponents PUNTING Hentrich Elling TM Titans Opponents PUNT RETUR Mason Waddell Berlin Titans Opponents KICKOFF RE	73 6 79 74 RNS	3117 272 3389 3223 No 24 9 7 40 31	18 19 42.7 45.3 42.9 43.6 FC 12 3 1 16 26	285 306 Net 38.0 38.0 38.2 38.8 Yds 93 54 26 173 195 Yds	15.8 16.1 TB 8 1 9 9 4.0 3.9 6.0 3.7 4.3 6.3	44 51t 20 1 21 24 23 13 18 13 20 75t	2 Lg B 64 0 58 0 66 0 TD 0 0 0 1
Titans Opponents PUNTING Hentrich Elling TM Titans Opponents PUNT RETUR Mason Waddell Berlin Titans Opponents KICKOFF RE McAddley	73 6 79 74 RNS	3117 272 3389 3223 No 24 9 7 40 31	18 19 42.7 45.3 42.9 43.6 FC 12 3 1 16 26 No 38	285 306 Net 7 38.0 8 40.2 9 38.2 6 38.8 Yds 93 54 26 173 195 Yds 849	15.8 16.1 TB 8 1 9 9 4.7 4.3 6.3 Avg 22.3	44 51t In 20 1 21 24 13 18 13 20 75t Lg 45	2 Lg B 64 0 58 0 66 0 TD 0 0 0 1 TD 0
Titans Opponents PUNTING Hentrich Elling TM Titans Opponents PUNT RETUR Mason Waddell Berlin Titans Opponents KICKOFF RE McAddley Fleming	73 6 79 74 RNS	3117 272 3389 3223 No 24 9 7 40 31	18 19 42.7 45.3 42.9 43.6 FC 12 3 1 16 26 No 38 18	285 306 Net 7 38.0 8 40.2 9 38.2 6 38.8 Yds 93 54 26 173 195 Yds 849 316	15.8 16.1 TB 8 1 9 9 4.0 3.9 6.0 3.7 4.3 6.3 Avg 22.3 17.6	44 51t In 20 1 21 24 13 18 13 20 75t Lg 45 30	2 Lg B 64 0 58 0 64 0 66 0 TD 0 0 1 TD 0 0
Titans Opponents PUNTING Hentrich Elling TM Titans Opponents PUNT RETUR Mason Waddell Berlin Titans Opponents KICKOFF RE McAddley Fleming Waddell	73 6 79 74 RNS	3117 272 3389 3223 No 24 9 7 40 31	18 19 42.7 45.3 42.9 43.6 FC 12 3 1 16 26 No 38 18 17	285 306 Net 38.0 38.0 38.2 38.8 Yds 93 54 26 173 195 Yds 849 316 342	15.8 16.1 TB 8 1 9 9 6.0 3.7 4.3 6.3 Avg 22.3 17.6 20.1	44 51t In 20 1 21 24 Lg 13 18 13 20 75t Lg 45 30 30 33	2 Lg B 64 0 66 0 TD 0 0 0 1 TD 0 0 0
Titans Opponents PUNTING Hentrich Elling TM Titans Opponents PUNT RETUR Mason Waddell Berlin Titans Opponents KICKOFF RE McAddley Fleming Waddell Holcombe	73 6 79 74 RNS	3117 272 3389 3223 No 24 9 7 40 31	18 19 42.7 45.3 42.9 43.6 FC 12 3 1 16 26 No 38 18 17 3	285 306 Net 38.0 38.0 38.2 38.8 Yds 93 54 26 173 195 Yds 849 316 342 26	15.8 16.1 TB 8 1 9 9 6.0 3.7 4.3 6.3 22.3 17.6 20.1 8.7	44 51t In 20 1 21 24 Lg 13 18 13 20 75t Lg 45 30 33 14	2 Lg B 64 0 58 0 64 0 66 0 TD 0 0 1 TD 0 0 0 0
Titans Opponents PUNTING Hentrich Elling TM Titans Opponents PUNT RETUF Mason Waddell Berlin Titans Opponents KICKOFF RE McAddley Fleming Waddell Holcombe Bennett	73 6 79 74 RNS	3117 272 3389 3223 No 24 9 7 40 31	18 19 42.7 45.3 42.9 43.6 FC 12 3 1 16 26 No 38 18 17	285 306 Net 7 38.0 3 40.2 3 38.8 93 54 26 173 195 Yds 849 316 342 26 -8	15.8 16.1 TB 8 1 9 9 6.0 3.7 4.3 6.3 Avg 22.3 17.6 20.1 8.7 -8.0	44 51t In 20 1 21 24 Lg 13 18 13 20 75t Lg 45 30 30 33	2 Lg B 64 0 58 0 66 0 TD 0 0 1 TD 0 0 0 0
Titans Opponents PUNTING Hentrich Elling TM Titans Opponents PUNT RETUR Mason Waddell Berlin Titans Opponents KICKOFF RE McAddley Fleming Waddell Holcombe Bennett Kinney	73 6 79 74 RNS	3117 272 3389 3223 No 24 9 7 40 31	18 19 42.7 45.3 42.9 43.6 FC 12 3 1 16 26 No 38 18 17 3	285 306 Net 38.0 38.0 38.2 38.8 Yds 93 54 26 173 195 Yds 849 316 342 26	15.8 16.1 TB 8 1 9 9 3.9 6.0 3.7 4.3 6.3 17.6 20.1 8.7 -8.0 21.0	44 51t 20 1 21 24 13 18 13 20 75t Lg 45 30 33 14 -8	2 Lg B 64 0 58 0 64 0 66 0 TD 0 0 1 TD 0 0 0 0
Titans Opponents PUNTING Hentrich Elling TM Titans Opponents PUNT RETUR Mason Waddell Berlin Titans Opponents KICKOFF RE McAddley Fleming Waddell Holcombe Bennett Kinney Schobel	73 6 79 74 RNS	3117 272 3389 3223 No 24 9 7 40 31	Avg 42.7 45.3 42.9 43.6 11 16 26 No No No 17 3 1 1 1 1 1 1 1 1 1 1 1 1 1 1 1 1 1	285 306 Net 38.0 38.2 38.8 93 54 26 173 195 Yds 849 316 342 26 -8 21 21 21 22 23 24 25 26 26 27 28 29 20 20 20 20 20 20 20 20 20 20	15.8 16.1 TB 8 1 9 9 6.0 3.7 4.3 6.3 17.6 22.3 17.6 20.1 8.7 -8.0 21.0 21.0	44 51t In 20 1 21 24 Lg 13 18 13 20 75t Lg 45 30 33 14 -8 21 21 21 21 21 21 21 21 21 21	2 Lg B 64 0 58 0 64 0 0 0 0 0 1 TD 0 0 0 0 0 0 0 0 0 0 0 0 0
Titans Opponents PUNTING Hentrich Elling TM Titans Opponents PUNT RETUR Mason Waddell Berlin Titans Opponents KICKOFF RE McAddley Fleming Waddell Holcombe Bennett Kinney Schobel Titans	73 6 79 74 RNS	3117 272 3389 3223 No 24 9 7 40 31	Avg 42.7 45.3 42.9 43.6 FC 12 3 1 16 26 No 38 18 17 3 1	285 306 38.0 40.2 38.2 38.8 93 54 26 173 195 Yds 849 316 342 26 342 21	15.8 16.1 TB 8 1 9 9 3.9 6.0 3.7 4.3 6.3 17.6 20.1 8.7 -8.0 21.0	44 51t In 20 1 21 24 Lg 13 18 13 20 75t Lg 45 30 33 14 -8 21 21 24	2 Lg B 64 0 58 0 66 0 TD 0 0 0 1 TD 0 0 0 0 0 0 0
Titans Opponents PUNTING Hentrich Elling TM Titans Opponents PUNT RETUR Mason Waddell Berlin Titans Opponents KICKOFF RE McAddley Fleming Waddell Holcombe Bennett Kinney Schobel	73 6 79 74 RNS	3117 272 3389 3223 No 24 9 7 40 31	Avg 42.7 45.3 42.9 43.6 12 3 1 16 26 No 38 18 17 3 1 1 1 1 1 1 1 1 1 1 1 1 1 1 1 1 1	285 306 38.0 38.0 38.2 38.8 93 54 26 173 195 Yds 849 316 342 26 -8 21 12	15.8 16.1 TB 8 1 9 9 Avg 3.9 6.0 3.7 4.3 6.3 17.6 22.3 17.6 21.0 21.0 19.7	44 51t In 20 1 21 24 Lg 13 18 13 20 75t Lg 45 30 33 14 -8 21 21 21 21 21 21 21 21 21 21	2 Lg B 64 0 58 0 64 0 66 0 0 0 0 1 TD 0 0 0 0 0 0 0 0 0 0 0 0 0
Titans Opponents PUNTING Hentrich Elling TM Titans Opponents PUNT RETUR Mason Waddell Berlin Titans Opponents KICKOFF RE McAddley Fleming Waddell Holcombe Bennett Kinney Schobel Titans	73 6 79 74 RRNS	3117 272 3389 3223 No 24 9 7 40 31	Avg 42.7 45.3 42.9 43.6 FC 12 3 1 16 26 No No 38 18 17 3 3 1 1 7 9 69	285 306 38.0 38.0 40.2 93 54 26 173 195 Yds 849 316 -849 342 26 -8 12 1558 1389	15.8 16.1 TB 8 1 9 9 Avg 3.9 6.0 3.7 4.3 6.3 17.6 22.3 17.6 21.0 21.0 19.7	44 51t In 20 1 21 24 Lg 13 18 13 20 75t Lg 45 30 33 14 -8 21 21 24	2 Lg B 64 0 58 0 64 0 66 0 0 0 0 1 TD 0 0 0 0 0 0 0 0 0 0 0 0 0
Titans Opponents PUNTING Hentrich Elling TM Titans Opponents PUNT RETUR Mason Waddell Berlin Titans Opponents KICKOFF RE McAddley Fleming Waddell Holcombe Bennett Kinney Schobel Titans Opponents	73 6 79 74 RRNS	3117 272 3389 3223 No 24 9 7 40 31	Avg 42.7 45.3 42.9 43.6 FC 12 3 1 16 26 No No 38 18 17 3 3 1 1 7 9 69	285 306 38.0 38.0 40.2 93 54 26 173 195 Yds 849 316 -849 342 26 -8 12 1558 1389	15.8 16.1 TB 8 1 9 9 4.3 6.0 3.7 4.3 6.3 22.3 17.6 20.1 8.7 -2.0 12.0 19.7 20.1	44 51t In 20 21 24 24 13 3 20 75t 45 30 30 31 48 88 21 22 45 35 35	2 Lg B 64 0 58 0 64 0 0 0 0 1 TD 0 0 0 0 0 0 0 0 0 0 0 0 0
Titans Opponents PUNTING Hentrich Elling TM Titans Opponents PUNT RETUR Mason Waddell Berlin Titans Opponents KICKOFF RE McAddley Fleming Waddell Holcombe Bennett Kinney Schobel Titans Opponents FIELD GOAL	73 6 79 74 RRNS	3117 272 3389 3223 No 24 9 7 40 31	Avg 42.7 45.3 42.9 43.6 12 16 26 No No 38 17 3 1 1 1 7 9 69	285 306 38.0 38.0 38.2 38.8 93 54 26 173 195 Yds 849 316 342 26 -8 21 21 1558 1389	15.8 16.1 TB 8 1 9 9 3.9 6.0 3.7 4.3 6.3 Avg 22.3 17.6 20.1 8.7 -8.0 21.0 19.7 20.1	44 51t In	2 Lg B 64 0 58 0 64 0 66 0 0 0 0 1 TD 0 0 0 0 0 0 0 0 0 0 0 0 0
Titans Opponents PUNTING Hentrich Elling TM Titans Opponents PUNT RETUR Mason Waddell Berlin Titans Opponents KICKOFF RE McAddley Fleming Waddell Holcombe Bennett Kinney Schobel Titans Opponents FIELD GOAL Anderson	73 6 79 74 RRNS	3117 272 3389 3223 No 24 9 7 40 31	18 19 42.7 45.3 42.9 43.6 FC 12 3 1 16 26 No 38 18 17 3 1 1 1 1 7 9 69	285 306 38.0 38.0 40.2 38.8 93 54 26 173 195 Yds 849 316 342 26 -8 21 1558 1389 20-29 4/5	15.8 16.1 TB 8 1 9 9 9 3.9 6.0 3.7 4.3 6.3 Avg 22.3 22.3 17.6 20.1 8.7 21.0 21.0 21.0 21.0 21.0 21.0 21.0 21.0	44 51t In	2 Lg B 64 0 58 0 66 0 0 0 0 0 1 TD 0 0 0 0 0 0 0 0 0 0 0 0 0
Titans Opponents PUNTING Hentrich Elling TM Titans Opponents PUNT RETUR Mason Waddell Berlin Titans Opponents KICKOFF RE McAddley Fleading Waddell Holcombe Bennett Kinney Schobel Titans Opponents FIELD GOAL Anderson Hentrich	73 6 79 74 RRNS	3117 272 3389 3223 No 24 9 7 40 31	18 19 42.7 45.3 43.6 12 16 26 8 17 3 3 1 1 1 1 1 1 1 1 1 1 1 1 1 1 1 1	285 306 38.0 38.0 40.2 38.2 38.8 93 54 26 173 195 Yds 849 316 -849 342 26 -849 342 26 -849 342 26 -849 342 26 -849 340 26 -849 340 26 -849 340 26 -849 340 340 340 340 340 340 340 340 340 340	15.8 16.1 TB 8 1 9 9 9 .0.0 3.7 4.3 6.3 17.6 6.3 17.6 22.3 17.6 20.1 21.0 12.0 19.7 20.1	44 51t In 20 1 21 24 Lg 13 3 20 75t Lg 45 30 30 31 44 -8 21 12 45 55 40-49 9/12 0/0 0/0	2 Lg B 64 0 58 0 64 0 0 0 0 1 TD 0 0 0 0 0 0 0 0 0 0 0 0 0

Anderson: () (39G) (26G, 40G) (24G) (36G, 38G, 42B) (40G)

Alled Sol. (1) (305) (205, 405) (246) (305, 305, 425) (406) (406) (23G, 45G) (33G) (41G) () (45G, 43B) (50N, 27G) (41N) (44G, 43G) (40G, 27B)

Hentrich: ()()()()()()()()(58N, 52B)()()()()()()(50G)()

Team: (33N, 22G) (39G) (26G, 40G) (24G) (36G, 38G, 42B) (40G) (40G) (23G, 45G) (58N, 33G, 52B) (41G) () (45G, 43B) (50N, 27G) (41N) (44G, 43G, 50G) (40G, 27B)

Opponents: (46N) (28G) () (31G) (39G, 53G) (21G, 50G) (29G, 29G) (28G, 50G) (39N, 29G) (35G, 48G, 44N) (29G, 41B) (47G, 20G, 37G) () (42G) (22G, 34N, 22G, 30G) (26G, 26G)

Carter 6.0, Bulluck 5.0, Long 5.0, Starks 4.5, LaBoy 3.5, Hall 2.5, Odom 2.0, Haynesworth 1.0, Williams 1.0, Schulters 1.0,

Titans 32.0, Opponents 44.0

TACKLES (Solo-Assists-Total)
Bulluck (108-63-171), Kassell (83-45-128), Carter (40-42-82),
Hall (42-30-72), Thompson (56-7-63), Haynesworth (39-23-62), Starks (28-25-53), Williams (42-10-52), Long (31-17-48), Odom (21-22-43), Dyson (34-6-40), Woolfolk (35-5-40), LaBoy (18-16-34), Nickey (28-6-34), Waddell (29-2-31), McGarrahan

PASSING	Att	Cmp	Pct	Yards	Yds/Att	TD	Int	Lg	Sk/Yds	Rating
Volek	357	218	61.1	2486	6.96	18	10	48t	30/216	87.1
McNair	215	129	60.0	1343	6.25	8	9	37t	13/95	73.1
Johnson	12	6	50.0	68	5.67	0	0	33	1/6	67.4
Hentrich	4	2	50.0	10	2.50	0	0	6	0/0	56.3
Bennett	1	1	100.0	26	26.00	1	0	26t	0/0	158.3
Titans	589	356	60.4	3933	6.68	27	19	48t	44/317	82.1
Opponents	524	333	63.5	4027	7.69	29	18	62	32/220	91.2

(26-3-29), Rolle (24-2-26), Ena (15-10-25), Boiman (7-17-24), Clauss (9-8-17), Schobel (10-5-15), Calmus (11-4-15), Schulters Clauss (9-0-17), Gardner (9-1-10), Thomas (5-2-7), Reynolds (4-1-5), Beckham (5-0-5), Amato (3-1-4) Team Totals: 774-373-1,147

USUAL STARTING LINEUP

	OUGAL STAIRTING LINES
OFFENS	SE
WR	Derrick Mason (85)
LT	Brad Hopkins (72)
LG	Jacob Bell (60)
С	Justin Hartwig (77)
RG	Benji Olson (75)
RT	Fred Miller (71)
TE	Erron Kinney (88)
WR	Drew Bennett (83)
FB	Robert Holcombe (35)
QB	Steve McNair (9)/Billy Volek (7)

DEFENSE

RB

Antwan Odom (98) LE Kevin Carter (93) Albert Haynesworth (92) Carlos Hall (97) RT RE Rocky Boiman (50) MLB RLB Brad Kassell (55) Keith Bulluck (53) LCB Andre Dyson (22) RCB Samari Rolle (21) SS Tank Williams (25) FS Lamont Thompson (28)

Chris Brown (29)

SPECIALISTS

Gary Anderson (1) Craig Hentrich (15)

Pro Bowl All-Pro

GM: Floyd Reese; Head Coach: Jeff Fisher Asst. Coaches: Mike Heimerdinger (off. coord.), Jim Schwartz (def. coord.), George Henshaw (asst. head coach/off.), Dave McGinnis (LB), Chuck Cecil (S/Nickel), Ned James (off. asst.), Craig Johnson (QB), Alan Lowry (ST), Mike Munchak (OL), Sherman Smith (RB), Steve Walters (WR), Jim Washburn (DL), Steve Watterson (strength & rehab.), Everett Withers (DB)

AMERICAN FOOT	BALL C	ONFERE	NCE ST	ANDINGS
AFC EAST	W	L	Т	Pct
New England	14	2	0	.875
* N.Y. Jets	10	6	0	.625
Buffalo	9	7	0	.562
Miami	4	12	0	.250
AFC NORTH	W	L	Т	Pct
Pittsburgh	15	1	0	.938
Baltimore	9	7	0	.562
Cincinnati	8	8	0	.500
Cleveland	4	12	0	.250
AFC SOUTH	W	L	Т	Pct
Indianapolis	12	4	0	.750
Jacksonville	9	7	0	.562
Houston	7	9	0	.438
Tennessee	5	11	0	.312
AFC WEST	W	L	Т	Pct
San Diego	13	3	0	.812
* Denver	10	6	0	.625
Kansas City	7	9	0	.438
Oakland	5	11	0	.312
NATIONAL FOOT				
NFC EAST	W	L	T	Pct
Philadelphia	13	3	0	.812
N.Y. Giants	6	10	0	.375
Dallas	6	10	0	.375
Washington	6	10	0	.375
NFC NORTH	W	L	T	Pct
Green Bay	10	6	0	.625
* Minnesota	8	8	0	.500
Detroit	6	10	0	.375
Chicago	5	11	0	.312
NFC SOUTH	W	L	T	Pct
Atlanta	11	5	0	.688
New Orleans	8	8	0	.500
Carolina	7	9	0	.438
Tampa Bay	5	11	0	.312
NFC WEST	W	L	T	Pct
Seattle	9	7	0	.562
* St. Louis	8	8	0	.500
Arizona	6	10	0	.375
San Francisco	2	14	0	.125
* Wild Card for Playo	offs			

2003 SEASON ID PLACE AFC SOUTH

DATE	OPPONENT	SCORE	W/L	ATT
Sep. 7	OAKLAND	25-20	W	68,809
Sep.14	at Indianapolis	7-33	L	59,999
Sep. 21	NEW ORLEANS	27-12	W	68,809
Sep. 28	at Pittsburgh	30-13	W	63,244
Oct. 5	at New England	30-38	L	68,436
Oct. 12	HOUSTON	38-17	W	68,809
Oct. 19	at Carolina	37-17	W	72,851
Oct. 26	at Jacksonville	30-17	W	55,918
Nov. 2	BYE			
Nov. 9	MIAMI	31-7	W	68.809
Nov. 16	JACKSONVILLE	10-3	W	68,809
Nov. 23	at Atlanta	38-31	W	70,891
Dec.1	at NY Jets	17-24	L	77,710
Dec. 7	INDIANAPOLIS	27-29	L	68,809
Dec. 14	BUFFALO	28-26	W	68,809
Dec. 21	at Houston	27-24	W	70,758
Dec. 28	TAMPA BAY	33-13	W	68,809
Jan. 3	at Baltimore	20-17	W	69,452
Jan. 10	at New England	14-17	L	68,436
* Overtime				

	TITANS	OPP
Total First Downs	310	275
Rushing	84	79
Passing	211	167
Penalty	15	29
3rd Down: Made/Att	86/211	51/184
3rd Down Pct.	40.8	27.7
4th Down: Made/Att	6/14	11/18
4th Down Pct.	42.9	61.1
Possession Avg.	32:52	27:08
Total Net Yards	5501	4901
Avg. Per Game	343.8	306.3
Total Plays	1013	926
Avg. Per Play	5.4	5.3
Net Yards Rushing	1623	1295
Avg. Per Game	101.4	80.9
Total Rushes	486	342
Avg. Per Play	3.3	3.8
Net Yards Passing	3878	3606
Avg. Per Game	242.4	225.4
Sacked/Yards Lost	25/153	38/223
Gross Yards	4031	3829
Att./Comp.	502/315	546/332
Completion Pct.	62.7	60.8
Had Intercepted	9	21
Punts/Average	71/43.9	78/42.2
Net Punting Avg.	71/37.8	78/35.9
Penalties/Yards	110/887	96/793
Fumbles/Ball Lost	24/12	21/13
Touchdowns	48	35
Rushing	11	10
Passing	30	20
Returns	7	5

BY PERIODS		1	2		3	4 01		PTS
Titans		103	120		2 13)	435
Opponents		52	75	7	5 12	2 ()	324
SCORING	TD	RU	PA	RT	PAT	FG	S	TP
Anderson	0	0	0	0	42/42	27/31	0	123
Mason	8	0	8	0			0	48
McCareins	8	0	7	1			0	48
George	5	5	0	0			0	30
Calico	4	0	4	0			0	26
McNair	4	4	0	0			0	26
Bennett	4	0	4	0			0	24
Kinney	4	0	3	1			0	24
Holcombe	2	1	1	0			0	14
Hentrich	0	0	0	0	1/1	4/5	0	13
Dyson	2	0	0	2			0	12
Wycheck	2	0	2	0			0	12
Boiman	1	0	0	1			1	8
Berlin	1	0	1	0			0	6
Bulluck	1	0	0	1			0	6
Rolle	1	0	0	1			0	6
Volek	1	1	0	0			0	6
Nedney	0	0	0	0	0/1	1/1	0	3
Titans	48	11	30	7	43/44	32/37	1	435
Opponents	35	10	20	5	34/34	26/30	0	324

2-Pt Conversions: Calico, McNair, Holcombe, Titans 3-4, Opponents 0-1

RUSHING	No	Yds	Avg	Lg	TD
George	312	1031	3.3	27	5
Brown	56	221	3.9	28	0
Holcombe	63	201	3.2	21	1
McNair	38	138	3.6	23	4

PASSING	Att	Cmp	Pct	Yards	Yds/Att	TD	Int	Lg	Sk/Yds	Rating
McNair	400	250	62.5	3215	8.04	24	7	73	19/108	100.4
Volek	69	44	63.8	545	7.90	4	1	50t	6/45	101.4
O'Donnell	27	18	66.7	232	8.59	2	1	34t	0/0	102.7
Hentrich	5	2	40.0	25	5.00	0	0	15	0/0	56.3
Bennett	1	1	100.0	14	14.00	0	0	14	0/0	118.8
Titans	502	315	62.7	4031	8.03	30	9	73	25/153	100.3
Opponents	546	332	60.8	3829	7.01	20	21	86t	38/223	78.2

(12-4 REG	ULAR	SE	ASON	l, l-l	PLAY	YOFFS)	• 2N
McCareins			1	13	13.0	13	0
Mason			3	11	3.7	7	0
Calico			1	5	5.0	5	0
Volek			11	4	0.4	5	1
O'Donnell			1	-1	-1.0	-1	0
Titans				1623	3.3	28	11
Opponents			342	1295	3.8	42	10
RECEIVING			No	Yds	Avg	Lg	TD
Mason			95	1303	13.7	50t	8
McCareins			47	813	17.3	73	7
Kinney			41	381	9.3	28	3
Bennett			32	504	15.8	48	4
George			22	163	7.4	22	0
Holcombe			19	121	6.4	11	1
Calico			18	297	16.5	45	4
Wycheck			17	165	9.7	25	2
Meier			13	159	12.2	27	0
Brown			8	61	7.6	11	0
Berlin			1	50	50.0	50t	1
McGarrahan			1	10	10.0	10	0
McNair			1 315	4	4.0	4	0
Titans				4031	12.8 11.5	73 86t	30
Opponents			332	3829	11.5	300	20
INTERCEPT	IONS		No	Yds	Avg	Lg	TD
Rolle			6	141	23.5	52	0
Dyson			4	62	15.5	51t	2
Boiman			2	70	35.0	60t	1
Calmus			2	26	13.0	15	0
Bulluck	_		2	9	4.5	9	0
Tank Williams Woolfolk	5		1	0 4	0.0 4.0	0 4	0
			1	0		0	0
Beckham			1	0	0.0	0	
Kearse Titans			21	312	0.0 14.9	60t	<u>0</u>
			9	264	29.3	95t	3
Opponents			9	204	29.3	931	3
PUNTING	No	Yds	Avg			In L	
Hentrich Titans	71 71	3117 3117	43.9 43.9	37.8 37.8	8 8	26 5	
HILAHS	11	311/	43.9	37.0	۰	20 D	o U

Hentrich	71	3117	43.9	37.8	8	26	58	0_
Titans	71	3117	43.9	37.8	8	26	58	0
Opponents	78	3290	42.2	35.9	3	24	65	0
PUNT RETUR	NS	No	FC	Yds	Avg	Lg	ı	TD
McCareins		29	17	330	11.4	58	t	1
Mason		8	5	99	12.4	21		0
Titans		37	22	429	11.6	58	t	1
Opponents		30	13	276	9.2	591	t	1

KICKOFF RETURNS	No	Yds	Avg	Lg	TD
Schifino	35	703	20.1	39	0
McCareins	13	256	19.7	25	0
Mason	5	106	21.2	34	0
Jackson	3	77	25.7	31	0
Berlin	4	73	18.3	25	0
Holcombe	4	38	9.5	20	0
Kinney	3	37	12.3	17	0
Meier	1	9	9.0	9	0
Titans	68	1299	19.1	39	0
Opponents	81	1521	18.8	71	0

FIELD GOALS	1-19	20-29	30-39	40-49	50+
Anderson	0/0	5/5	12/12	10/14	0/0
Hentrich	0/0	0/0	2/2	2/2	0/1
Nedney	0/0	0/0	0/0	0/0	1/1
Titans	0/0	5/5	14/14	12/16	1/2
Onnonents	0/0	11/11	6/9	8/9	1/1

Anderson: () () (22G, 43G) () (43G, 46N, 33G, 37G, 41G) (33G) (40G, 32G, 34G) (43G, 43G, 33G) (35G) (33G, 48N) (44N, 22G) (35G) (40G, 40G) (29G, 39G, 41N) (41G, 26G) (37G, 33G, 43G, 23G)

Hentrich: (49G, 34G, 33G)()()()(48G)()()()()()()()()(52N)()()()()

(40G) (27G) (21G, 35G, 36G, 23G, 26G) (27G, 32G) (49G) (27G, 33G)

Kearse 9.5, Carter 5.5, Smith 4.5, Thomas 4.0, Bulluck 3.0, Hall 3.0, Haynesworth 2.5, Boiman 1.5, Calmus 1.0, Long 1.0, McGarrahan 1.0, Schulters 1.0, Tank Williams 0.5,

Titans 38.0, Opponents 25.0

TACKLES (Solo-Assists-Total)
Bulluck (110-61-171), Sirmon (76-65-141), Schulters (68-21-89),
Tank Williams (58-23-81), Carter (49-30-79), Smith (36-37-73), Kearse (40-27-67), Hall (42-24-66), Dyson (54-10-64), Calmus (34-27-61), Boiman (26-29-55), Haynesworth (25-24-49), Kassell (23-18-41), Rolle (23-6-29), McGarrahan (20-7-27), Thomas (16-11-27), Atkins (11-9-20), Woolfolk (15-4-19), Beckham (16-1-17), Thompson (5-2-7), Echols (3-1-4), Long (2-0-2), Wells (1-0-1),

Kramer (0-0-0), Nickey (0-0-0) Team Totals: 753-437-1,190

USUAL STARTING LINEUP

OFFENSE WR Derrick Mason (85)

TF Erron Kinney (88) LT Brad Hopkins (72) LG Zach Piller (69) Justin Hartwig (77) Benji Olson (75) С RG RT Fred Miller (71) Frank Wycheck (89) TE WR Drew Bennett (83) WR QB Justin McCareins (86) Steve McNair (9) Eddie George (27)

DEFENSE

Kevin Carter (93) LE ΙT Robaire Smith (98) Albert Haynesworth (92) RT Jevon Kearse (90) IIB Peter Sirmon (59) Rocky Calmus (54) MLB Keith Bulluck (53) RLB Andre Dyson (22) Samari Rolle (21) I CB RCB SS Tank Williams (25) FS Lance Schulters (31)

SPECIALISTS

Gary Anderson (1) Craig Hentrich (15)

NFI Co-MVP: Steve McNair Pro Bowl All-Pro

GM: Floyd Reese; Head Coach: Jeff Fisher Asst. Coaches: Mike Heimerdinger (off. coord.), Jim Schwartz (def. coord.), George Henshaw (asst. head coach/ off.), Gunther Cunningham (asst. head coach defense/LB), Chuck Cecil (def. asst.), Ned James (off. asst.), Craig Johnson (QB), Alan Lowry (ST), Mike Munchak (OL), Sherman Smith (RB), Steve Walters (WR), Jim Washburn (DL), Steve

Watterson (strength & rehab.), Everett Withers (DB)

AMERICAN FOOTBALL CONFERENCE STANDINGS AFC EAST W L T Pct New England .875 Miami 10 6 0 .625 Buffalo 10 .375 6 N.Y. Jets 10 0 .375 AFC NORTH w т Pct .625 0 Baltimore 10 6 Cincinnati .500 Pittsburgh 6 5 10 0 .375 0 .312 Cleveland 11 AFC SOUTH W Pct Indianapolis 12 0 750 12 Ö .750 Tennessee Jacksonville .312 Houston 11 0 **T** 312 w AFC WEST Pct Kansas City 13 .812 Denver 10 6 0 625 Oakland 12 0 .250 San Diego 12 0 .250 NDINGS NATIONAL FOOTBALL CONFERE NCE ST NFC EAST Pct .750 Philadelphia 0 12 Dallas .625 10 Washington N.Y. Giants .312 5 11 0 0 12 NFC NORTH W Pct Green Bay 10 6 0 .625 Minnesota 9 0 .562 Chicago 9 0 .438 Detroit 11 0 **T** .312 NFC SOUTH w Pct 11 0 .688 Carolina New Orleans 8 8 0 .500 Tampa Bay 0 .438 Atlanta 11 0 .312 NFC WEST W т Pct .750 St. Louis 12 Seattle 10 6 0 .625

9

0

.438 .250

San Francisco

Arizona * Wild Card for Playoffs

2002 SEASON (II-5 REGULAR SEASON, I-1 PLAYOFFS) · IST PLACE AFC SOUTH

DATE	OPPONENT	SCORE	W/L	ATT
Sep. 8	PHILADELPHIA	27-24	W	68,804
Sep. 15	at Dallas	13-21	L	62,527
Sep. 22	CLEVELAND	28-31*	L	68,804
Sep. 29	at Oakland	25-52	L	58,719
Oct. 6	WASHINGTON	14-31	L	68,804
Oct. 13	JACKSONVILLE	23-14	W	68,804
Oct. 20	BYE			
Oct. 27	at Cincinnati	30-24	W	52,822
Nov. 3	at Indianapolis	23-15	W	56,752
Nov. 10	HOUSTON	17-10	W	68,804
Nov. 17	PITTSBURGH	31-23	W	68,804
Nov. 24	at Baltimore	12-13	L	69,365
Dec. 1	at N.Y. Giants	32-29*	W	78,640
Dec. 8	INDIANAPOLIS	27-17	W	68,804
Dec. 16	NEW ENGLAND	24-7	W	68,809
Dec. 22	at Jacksonville	28-10	W	51,033
Dec. 29	at Houston	13-3	W	70,694
Jan. 11	PITTSBURGH	34-31*	W	68,809
Jan. 19	at Oakland	24-41	L	62,544
* Overtime				

	TITANS	OPP
Total First Downs	312	297
Rushing	112	75
Passing	182	197
Penalty	18	25
3rd Down: Made/Att	94/216	76/202
3rd Down Pct.	43.5	37.6
4th Down: Made/Att	9/16	9/18
4th Down Pct.	56.3	50.0
Possession Avg.	32:47	27:13
Total Net Yards	5272	4964
Avg. Per Game	329.5	310.3
Total Plays	1032	974
Avg. Per Play	5.1	5.1
Net Yards Rushing	1952	1424
Avg. Per Game	122.0	89.0
Total Rushes	511	372
Avg. Per Play	3.8	3.8
Net Yards Passing	3320	3540
Avg. Per Game	207.5	221.3
Sacked/Yards Lost	21/121	40/213
Gross Yards	3441	3753
Att./Comp.	500/306	562/339
Completion Pct.	61.2	60.3
Had Intercepted	15	18
Punts/Average	66/41.3	77/41.6
Net Punting Avg.	66/33.9	77/36.2
Penalties/Yards	112/891	99/853
Fumbles/Ball Lost	20/10	22/11
Touchdowns	42	40
Rushing	16	7
Passing	22	27
Returns	4	6

Titans		76	127	6	7 9	4	3	367
Opponents		72	71	6	8 11	0	3	324
SCORING	TD	RU	PA	RT	PAT	FG	s	TP
Nedney	0	0	0	0	36/36	25/31	0	111
George	14	12	2	0			0	86
Mason	5	0	5	0			0	30
K. Dyson	4	0	4	0			0	24
Simon	4	1	3	0			0	24
McNair	3	3	0	0			0	20
Bennett	2	0	2	0			0	12
McCareins	2	0	2	0			0	12
Wycheck	2	0	2	0			0	12
Bulluck	1	0	0	1			0	6
Coady	1	0	0	1			0	6
A. Dyson	1	0	0	1			0	6
Green	1	0	1	0			0	6
Meier	1	0	1	0			0	6
Sirmon	1	0	0	1			0	6
Titans	42	16	22	4	36/36	25/31	0	367
Opponents	40	7	27	6	36/36	14/21	0	324

2

1

3

4

BY PERIODS

2-Pt Conversions: George, McNair, Titans 2-6, Opponents 3-4

RUSHING	No	Yds	Avg	Lg	TD
George	343	1165	3.4	35	12
McNair	82	440	5.4	26	3
Holcombe	47	242	5.1	39	0
Green	21	71	3.4	12	0
McCareins	2	18	9.0	16	0
Simon	9	18	2.0	13	1
Hentrich	1	5	5.0	5	0

Simon		9	18 2	.0 13	1						
Hentrich		1	5 5	.0 5	0						
PASSING	Att	Cm	p P	ct Yard	ls Yd	s/Att	TD	Int	Lg	Sk/Yds	Rating
McNair	492	30	1 61	.2 338	37	6.88	22	15	55	21/121	84.0
O'Donnell	5		3 60	0.0	24	4.80	0	0	0	0/0	72.1
Wycheck	2		1 50	1.0	13	6.50	0	0	13	0/0	70.8
Hentrich	1		1 100	1.0	17	17.0	0	0	17	0/0	118.8
Titans	500	30	6 61	.2 344	11	6.88	22	15	55	21/121	83.9
Opponents	562	33	9 60	.3 375	53	6.68	27	18	75	40/213	82.8

Comella			1	0	0.0	(0
O'Donnell			3	-3	-1.0	-1		0
K. Dyson			2	-4	-2.0	5		0
Titans			511	1952	3.8	39		16
Opponents			372	1424	3.8	42	2	7
RECEIVING			No	Yds	Avg	Lg		TD
Mason			79	1012	12.8	40		5
K. Dyson			41	460	11.2	40		4
Wycheck			40	346	8.7	19		2
George			36	255	7.1	14	-	2
Bennett			33	478	14.5	53		2
McCareins			19	301	15.8	55		2
Simon			16	167	10.4	42	-	3
Kinney			13	173	13.3	31	l	0
Holcombe			10	91	9.1	18	3	0
Comella			10	70	7.0	17	7	0
Green			7	57	8.1	21	l	1
Meier			1	17	17.0	17	t	1
Berlin			1	14	14.0	14	1	0
Titans			306	3441	11.2	55	5	22
Opponents			339	3753	11.1	75	5	27
INTERCEPTI	ONS		No	Yds	Avg	Lg		TD
Schulters			6	56	9.3	28		0
Sirmon			3	88	29.3	32	-	1
A. Dyson			3	27	9.0	16	t	1
Rolle			2	0	0.0	(0
Coady			1	24	24.0	24	t	1
Bulluck			1	5	5.0	5	5	0
Williams			1	0	0.0	()	0
Mitchell			1	-2	-2.0	-2	2	0
Titans			18	198	11.0	32	t	3
Opponents			15	179	11.9	82	t	2
PUNTING	No	Yds	Avg		TB	ln	Lg	В
Hentrich	65	2725	41.9		5	28	56	1
Titans	66	2725	41.3		5	28	56	1
Opponents	77	3202	41.6	36.2	10	22	61	1

Opponents	77	3202	41.6	36.2	10	22 61	1
PUNT RETUR	NS	No	FC	Yds	Avg	Lg	TD
Simon		13	6	113	8.7	30	0
Mason		9	12	60	6.7	21	0
McCareins		6	4	44	7.3	16	0
Titans		28	22	217	7.8	30	0
Opponents		28	19	390	13.9	83t	3
KICKOFF RET	URI	NS	No	Yds	Avg	Lg	TD
Simon			20	371	18.6	29	0
Berlin			13	260	20.0	32	0
McCareins			13	300	23.1	48	0
Kinney			3	41	13.7	25	0

Opponents	74	1482	20.0	54	0
FIELD GOALS	1-19	20-29	30-39	40-49	50+
Nedney	0/0	9/9	10/12	5/8	1/2
Titans	0/0	9/9	10/12	5/8	1/2
Opponents	1/2	3/3	5/7	4/6	1/3

10 10.0

982

10

48

0

Nedney: (33G, 47G) (37G, 53G) () () () (40G, 26G, 33G, 32N) (33G, 28G, 46G) (28G, 34G, 39G) (49N, 24G) (39N, 43G) (32G, 37G, 40G, 21G) (54N, 38G) (35G, 29G) (45N, 28G) (46N) (28G,

Opponents: (3OG) () (52N, 33G) (28G) (31G) () (44G) (46N) (\$1G) (31N, 37N) (26G, 43G) (38G, 36G, 19G) (44G, 44N) () (24G) (50N, 19N, 42G)

Green

Titans

OT PTS

Carter 10.0, C. Hall 8.0, Ford 3.5, Smith 2.5, Kearse 2.0, Schulters 2.0, Sirmon 2.0, Thornton 2.0, Williams 2.0, Bulluck 1.0, A. Dyson 1.0, Godfrey 1.0, Haynesworth 1.0, J. Thomas 1.0

Titans 40.0, Opponents 21.0

TACKLES (Solo-Assists-Total)

Bulluck (116-64-180), Sirmon (83-47-130), Schulters (75-19-94), Smith (41-32-73), Carter (42-29-71), Hall (43-27-70), Williams (55-14-69), A. Dyson (54-7-61), Haynesworth (31-24-55), Mitchell (40-11-51), Ford (24-21-45), Rolle (37-7-44), Godfrey (27-17-44), Thornton (21-23-44), Chamberlin (14-13-27), Echols (13-6-19), Thomas (11-5-16), Calmus (9-4-13), Aldridge (8-5-13), Coady (10-2-12), Kearse (6-5-11), Morris (7-2-9), Boiman (1-5-6), Beckham (1-0-1), Kassell (0-1-1) Team Totals: 769-390-1159

USUAL STARTING LINEUP

OFFENSE

WR Derrick Mason (85) Erron Kinney (88)/Greg Comella (33) TE/FB

Brad Hopkins (72) Zach Piller (69) Gennaro DiNapoli (64) LG C RG Benji Olson (75) RT Fred Miller (71) TE Frank Wycheck (89) WR

Kevin Dyson (87) Steve McNair (9) RB Eddie George (27)

DEFENSE

Kevin Carter (93) IT John Thornton (78) Henry Ford (92) RT RE Carlos Hall (97) LLB Peter Sirmon (59) MLB Randall Godfrey (56) Keith Bulluck (53) RLB Andre Dyson (22) LCB RCB Samari Rolle (21) SS Tank Williams (25) Lance Schulters (31) FS

SPECIALISTS

Joe Nedney (6) Craig Hentrich (15)

Pro Bowl All-Pro

GM: Floyd Reese; Head Coach: Jeff Fisher Asst. Coaches: Mike Heimerdinger (off. coord.), Jim Schwartz (def. coord.), George Henshaw (asst. head coach/off.), Gunther Cunningham (asst. head coach defense/LB), Chuck Cecil (def. asst.), Ned James (off. asst.), Craig Johnson (QB), Alan Lowry (ST), Mike Munchak (OL), Sherman Smith (RB), Steve Walters (WR), Jim Washburn (DL), Steve Watterson (strength & rehab.), Everett Withers

AMERICAN FOOTBALL CONFERENCE STANDINGS

AFC EAST	w	L	T	Pct
N.Y. Jets	9	7	0	.562
New England	9	7	0	.562
Miami	9	7	0	.562
Buffalo	8	8	0	.500
AFC NORTH	W	L	Т	Pct
Pittsburgh	10	5	1	.656
* Cleveland	9	7	0	.562
Baltimore	7	9	0	.438
Cincinnati	2	14	0	.125
AFC SOUTH	W	L	Т	Pct
AFC SOUTH Tennessee	W 11	L 5	T 0	Pct .688
Tennessee * Indianapolis		L 5 6	-	
Tennessee	11		0	.688
Tennessee * Indianapolis	11 10	6	0 0	.688 .625 .375 .250
Tennessee * Indianapolis Jacksonville	11 10 6	6 10	0 0 0	. 688 .625 .375
Tennessee * Indianapolis Jacksonville Houston	11 10 6 4	6 10	0 0 0	.688 .625 .375 .250
Tennessee * Indianapolis Jacksonville Houston AFC WEST	11 10 6 4 W	6 10 12 L	0 0 0 0 T	.688 .625 .375 .250 Pct .688 .562
Tennessee * Indianapolis Jacksonville Houston AFC WEST Oakland	11 10 6 4 W 11	6 10 12 L 5	0 0 0 0 T	.688 .625 .375 .250 Pct .688

NATIONAL FOOTBALL CONFERENCE STANDINGS

NFC EAST	W	L	Т	Pct
Philadelphia	12	4	0	.750
* N.Y. Giants	10	6	0	.625
Washington	7	9	0	.438
Dallas	5	11	0	.312
NFC NORTH	W	L	Т	Pct
Green Bay	12	4	0	.750
Minnesota	6	10	0	.375
Chicago	4	12	0	.250
Detroit	3	13	0	.188
NFC SOUTH	W	L	Т	Pct
NFC SOUTH Tampa Bay	W 12	L 4	T 0	Pct .750
		_	-	
Tampa Bay	12	4	-	.750
Tampa Bay * Atlanta	12 9	4 6	0	.750 .594
Tampa Bay * Atlanta New Orleans	12 9 9	4 6 7	0 1 0	.750 .594 .562
Tampa Bay * Atlanta New Orleans Carolina	12 9 9 7	4 6 7	0 1 0 0	.750 .594 .562 .438
Tampa Bay * Atlanta New Orleans Carolina NFC WEST	12 9 9 7 W	4 6 7 9 L	0 1 0 0 T	.750 .594 .562 .438 Pct
Tampa Bay * Atlanta New Orleans Carolina NFC WEST San Francisco	12 9 9 7 W 10	4 6 7 9 L 6	0 1 0 0 T	.750 .594 .562 .438 Pct .625

* Wild Card for Playoffs

2001 SEASON (7-9 REGULAR SEASON, 0-0 PLAYOFFS) · 3RD PLACE AFC CENTRAL (TIED)

No Yds Avg Lg

RECEIVING

DATE	OPPONENT	SCORE	W/L	ATT
Sep. 9	MIAMI	23-31	L	68,798
Sep. 23	at Jacksonville	6-13	L	65,994
Sep. 30	BYE			
Oct. 7	at Baltimore	7-26	L	69,494
Oct. 14	TAMPA BAY	31-28*	W	68,798
Oct. 21	at Detroit	27-24	W	76,940
Oct. 29	at Pittsburgh	7-34	L	63,763
Nov. 4	JACKSONVILLE	28-24	W	68,798
Nov. 12	BALTIMORE	10-16	L	68,798
Nov. 18	at Cincinnati	20-7	W	63,865
Nov. 25	PITTSBURGH	24-34	L	68,801
Dec. 2	at Cleveland	31-15	W	72,818
Dec. 9	at Minnesota	24-42	L	64,271
Dec.16	GREEN BAY	26-20	W	68,804
Dec. 22	at Oakland	13-10	W	61,934
Dec. 30	CLEVELAND	38-41	L	68,798
Jan. 6	CINCINNATI	21-23	L	68,798
* Overtime				
		TITANI	_	000

	TITANS	OPP
Total First Downs	288	300
Rushing	87	79
Passing	179	192
Penalty	22	29
3rd Down: Made/Att	98/233	74/212
3rd Down Pct.	42.1	34.9
4th Down: Made/Att	2/15	7/14
4th Down Pct.	13.3	50.0
Possession Avg.	31:29	28:31
Total Net Yards	5352	5515
Avg. Per Game	334.5	344.7
Total Plays	1026	996
Avg. Per Play	5.2	5.5
Net Yards Rushing	1794	1431
Avg. Per Game	112.1	89.4
Total Rushes	468	405
Avg. Per Play	3.8	3.5
Net Yards Passing	3558	4084
Avg. Per Game	222.4	255.3
Sacked/Yards Lost	43/309	32/175
Gross Yards	3867	4259
Att./Comp.	515/307	559/328
Completion Pct.	59.6	58.7
Had Intercepted	17	13
Punts/Average	85/42.0	82/41.3
Net Punting Avg.	85/37.0	82/35.7
Penalties/Yards	119/1025	88/832
Fumbles/Ball Lost	18/11	21/11
Touchdowns	39	46
Rushing	12	17
Passing	23	27
Returns	4	2

Opponents		01	121	,	4 12		,	300
SCORING	TD	RU	PA	RT	PAT	FG	s	TP
Nedney	0	0	0	0	34/35	20/28	0	94
Mason	10	0	9	1			0	62
K.Dyson	7	0	7	0			0	44
George	5	5	0	0			0	30
McNair	5	5	0	0			0	30
Wycheck	4	0	4	0			0	24
Green	2	1	1	0			0	12
Mitchell	2	0	0	2			0	12
Bennett	1	0	1	0			0	8
Hicks	1	1	0	0			0	6
Kinney	1	0	1	0			0	6
Myers	1	0	0	1			0	6
Fisk	0	0	0	0			1	2
Titans	38	12	23	4	34/35	20/28	1	336
Opponents	46	17	27	2	44/44	22/29	0	388

2-Pt Conversions: Mason, K. Dyson, Bennett, Titans 3-4, Opponents 1-2

84

73

90

86

BY PERIODS

Titans

RUSHING	No	Yds	Avg	Lg	TD
George	315	939	3.0	27	5
McNair	75	414	5.5	24	5
Hicks	56	341	6.1	51	1
Green	15	71	4.7	21	1
O'Donnell	6	28	4.7	15	0
Wycheck	1	1	1.0	1	0
Titans	468	1794	3.8	51	12
Opponents	405	1431	3.5	48t	17

KEGEITHIG			110	1 43	7119	-9	
Mason			73	1128	15.5	71t	9
Wycheck			60	672	11.2	30	4
K.Dyson			54	825	15.3	68t	7
George			37	279	7.5	25	0
Kinney			25	263	10.5	24	1
Bennett			24	329	13.7	50	1
Green			12	64	5.3	10	1
Sanders			5	74	14.8	22	0
Hicks			5	22	4.4	9	0
McCareins			3	88	29.3	36	0
Meier			3	31	10.3	18	0
Natkin			2	42	21.0	27	0
Berlin			2	28	14.0	19	0
Coleman			1	19	19.0	19	0
			1	3			
Ours					3.0	3	0
Titans			307	3867	12.6	71t	23
Opponents			328	4259	13.0	78	27
INTERCEPT	IONS		No	Yds	Avg	Lg	TD
A. Dyson			3	36	12.0	36	0
Rolle			3	3	1.0	3	0
Bulluck			2	21	10.5	21	0
Robinson			2	13	6.5	13	0
Godfrey			1	5	5.0	5	0
Booker			1	0	0.0	0	0
Favors			1	0	0.0	0	0
Titans			13	78	6.0	36	0
Opponents			17	163	9.6	45t	2
Орроненка				100	0.0	401	_
PUNTING	No	Yds	Avg		TB		g B
Hentrich	85	3567	42.0		8		0 0
Titans	85	3567	42.0		8		0 0
Opponents	82	3388	41.3	35.7	9	25 5	8 1
PUNT RETU	RNS	No	FC	Yds	Avg	Lg	TD
Mason		20	19	128	6.4	20	0
J.Walker		14	4	125	8.9	36	0
McCareins		2	0	29	14.5	18	0
Titans		36	23	282	7.8	36	0
Opponents		36	20	264	7.3	31	Ō
KICKOFF RE	TUR	NS	No	Yds	Avg	Lg	TD
Mason			34	748	22.0	101t	1
Berlin			13	253	19.5	32	0
Coleman			11	251	22.8	34	0
McCareins			4	70	17.5	21	0
J. Walker			3	33	11.0	19	0
Green			2	20	10.0	12	0
Bennett			1	11	11.0	11	0
Kinney			1	13	13.0	13	0
Long			1	10	10.0	10	0
			- 1				
Rolle							
Rolle Titans			71	3 1413	3.0 19.9	3 101t	0 1

Opponents	57	1418	24.9	81	0
FIELD GOALS	1-19	20-29	30-39	40-49	50+
Nedney	0/0	6/6	5/5	8/15	1/2
Titans Opponents	0/0 0/0	6/6 4/4	5/5 15/17	8/15 2/7	1/2 1/1

Nedney: (51G) (47N, 22G,43G) (46N) (44G, 45G, 47N,49G) (38G, 4G, 30G, 46G) (48N) (51N, 46G) (48N, 27G) (41G, 37G) (49G) (29G) (37G) (44N, 24G) (22G, 21G) (31G) () **Opponents:** (37G) (35G,37N,39G) (26G,25G) () (40B, 23G) (48N,42G, 27G) (38G) (31G,33G30G) () (39G),47N37G) () () (33G,54G) (40N,35G,33N,42N) (30G,44G) (30G,33G, 34G)

SACKS

PTS

336

Kearse 10.0, Evans 5.5, Fisk 2.5, Carter 2.0, Rolle 2.0, Smith 2.0, Favors 1.5, Morris 1.5, Bulluck 1..0, Chamberlin 1.0, Ford 1.0, Godfrey 1.0, Robinson 1.0

Titans 32.0, Opponents 43.0

TACKLES (Solo-Assists-Total)
Godfrey (79-32-111), Robinson (58-43-101) Phenix (63-24-87), Evans (53-24-77), Fisk (38-30-68), Kearse (39-25-64), Bulluck (35-29-64), Carter (39-22-61), Favors (34-27-61), A. Dyson (52-6-58), Rolle (52-4-56), Morris (34-12-46), Ford (24-20-44), Jenkins (12-3-15), Porter (26-5-31), Bishop (22-5-27), Mitchell (22-3-25), Salave'a (6-12-18), J. Walker (8-9-17), Smith (8-8-16). Chamberlin (12-3-15), Booker (6-2-8), Myers (2-2-4), Thomas (2-1-3), Green (1-0-1)

Team Totals: 751-352-1103

PASSING	Att	Cmp	Pct	Yards	Yds/Att	TD	Int	Lg	Sk/Yds	Rating
McNair	431	264	61.3	3350	7.77	21	12	71t	37/251	90.2
O'Donnell	76	42	55.3	496	6.53	2	2	35t	6/58	73.1
Volek	3	0	0.0	0	0.00	0	0	0	0/0	39.6
Green	2	0	0.0	0	0.00	0	2	0	0/0	0.0
Hentrich	2	0	0.0	0	0.00	0	1	0	0/0	0
Wycheck	1	1	100.0	21	21.00	0	0	21	0/0	118.8
Titans	515	307	59.6	3867	7.51	23	17	71t	43/309	84.2
Opponents	559	328	58.7	4259	7.62	27	13	78	32/175	89.1

USUAL STARTING LINEUP

OFFENSE

Derrick Mason (85) WR Erron Kinney (88) TE/FB Brad Hopkins (72) Zach Piller (69)
Bruce Matthews (74) LG С RG Benji Olson (75) RT Fred Miller (71) TE Frank Wycheck (89) WR Kevin Dyson (87) Steve McNair (9) RB Eddie George (27)

DEFENSE

Kevin Carter (93) Josh Evans (91) Jason Fisk (97) IT RT Jevon Kearse (90) RE LLB Greg Favors (51) Randall Godfrey (56) Eddie Robinson (55) MLB RLB Andre Dyson (22) RCB Samari Rolle (21) SS Aric Morris (28) Perry Phenix (35) FS

SPECIALISTS

Joe Nedney (6) Craig Hentrich (15)

Pro Bowl All-Pro

GM: Floyd Reese; Head Coach: Jeff Fisher Asst. Coaches: Mike Heimerdinger (off. coord.), Jim Schwartz (def. coord.), George Henshaw (asst. head coach/off.), Gunther Cunningham (asst. head coach defense/LB), Chuck Cecil (def. asst.), Craig Johnson (off. asst.), Alan Lowry (ST), Mike Munchak (OL), Sherman Smith (RB), Steve Walters (WR), Jim Washburn (DL), Steve Watterson (strength & rehab.), Everett Withers (DB)

AMERICAN FOOTBALL CONFERENCE STANDINGS

AFC EAST	W	L	Т	Pct
New England	11	5	0	.688
* Miami	11	5	0	.688
* N.Y. Jets	10	6	0	.625
Indianapolis	6	10	0	.375
Buffalo	3	13	0	.188
AFC CENTRAL	W	L	Т	Pct
Pittsburgh	13	3	0	.812
* Baltimore	10	6	0	.625
Cleveland	7	9	0	.438
Tennessee	7	9	0	.438
Jacksonville	6	10	0	.375
Cincinnati	6	10	0	.375
AFC WEST	W	L	Т	Pct
Oakland	10	6	0	.625
Seattle	9	7	0	.562
Denver	8	8	0	.500
Kansas City	6	10	0	.375
San Diego	5	11	0	.312

NATIONAL FOOTBALL CONFERENCE STANDINGS

NFC EAST	W	L	Т	Pct
Philadelphia	11	5	0	.688
Washington	8	8	0	.500
N.Y. Giants	7	9	0	.438
Arizona	7	9	0	.438
Dallas	5	11	0	.312
NFC CENTRAL	W	L	Т	Pct
Chicago	13	3	0	.812
 * Green Bay 	12	4	0	.750
 * Tampa Bay 	9	7	0	.562
Minnesota	5	11	0	.312
Detroit	2	14	0	.125
NFC WEST	W	L	Т	Pct
St. Louis	14	2	0	.875
 * San Francisco 	12	4	0	.750
New Orleans	7	9	0	.438
Atlanta	7	9	0	.438

15

0

.062

* Wild Card for Playoffs

Carolina

2000 SEASON (13-3 REGULAR SEASON, O-1 PLAYOFFS) · IST PLACE AFC CENTRAL

DATE	OPPONENT	SCORE	W/L	ATT
Sep. 3	at Buffalo	13-16	L	77,492
Sep. 10	KANSAS CITY	17-14*	W	68,203
Sep. 17	BYE			
Sep. 24	at Pittsburgh	23-20	W	51,769
Oct. 1	NY GIANTS	28-14	W	68,341
Oct. 8	at Cincinnati	23-14	W	63,406
Oct. 16	JACKSONVILLE	27-13	W	68,498
Oct. 22	at Baltimore	14-6	W	69,200
Oct. 30	at Washington	27-21	W	83,472
Nov. 5	PITTSBURGH	9-7	W	68,498
Nov. 12	BALTIMORE	23-24	L	68,490
Nov. 19	CLEVELAND	24-10	W	68,498
Nov. 26	at Jacksonville	13-16	L	65,454
Dec. 3	at Philadelphia	15-13	W	65,639
Dec. 10	CINCINNATI	35-3	W	68,498
Dec. 17	at Cleveland	24-0	W	72,318
Dec. 25	DALLAS	31-0	W	68,498
Jan. 7	BALTIMORE	10-24	L	68,527
* Overtime				

	TITANS	OPP
Total First Downs	299	215
Rushing	107	62
Passing	167	134
Penalty	25	19
3rd Down: Made/Att	97/228	68/221
3rd Down Pct.	42.5	30.8
4th Down: Made/Att	4/11	1/12
4th Down Pct.	36.4	8.3
Possession Avg.	33:48	26:12
Total Net Yards	5350	3814
Avg. Per Game	334.4	238.4
Total Plays	1036	908
Avg. Per Play	5.2	4.2
Net Yards Rushing	2085	1390
Avg. Per Game	130.3	86.9
Total Rushes	546	387
Net Yards Passing	3265	2424
Avg. Per Game	204.1	151.5
Sacked/Yards Lost	28/165	55/337
Gross Yards	3430	2761
Att./Comp.	462/286	466/242
Completion Pct.	61.9	51.9
Had Intercepted	16	17
Punts/Average	76/40.8	105/42.7
Net Punting Avg.	76/36.3	105/35.0
Penalties/Yards	107/870	97/778
Fumbles/Ball Lost	24/14	39/13
Touchdowns	38	20
Rushing	14	7
Passing	18	10

Opponents		36	50	3	0 7	5	0	191
SCORING	TD	RU	PA	RT	PAT	FG	s	TP
Del Greco	0	0	0	0	37/38	27/33	0	118
George	16	14	2	0			0	96
Mason	6	0	5	1			0	36
Wycheck	4	0	4	0			0	24
Neal	2	0	2	0			0	12
Thigpen	2	0	2	0			0	12
Bulluck	1	0	0	1			0	6
K.Dyson	1	0	1	0			0	6
Ford	1	0	0	1			0	6
Godfrey	1	0	0	1			0	6
Kinney	1	0	1	0			0	6
Phenix	1	0	0	1			0	6
Rolle	1	0	0	1			0	6
Thomas	1	0	1	0			0	6
Hentrich	0	0	0	0	0/0	0/1	0	0
Titans	38	14	18	6	37/38	27/34	0	346
Opponents	20	7	10	3	20/20	17/22	0	191

6

92

2-Pt Conversions: Titans 0-0, Opponents 0-0

65

111

75

Returns

BY PERIODS

RUSHING	No	Yds	Avg	Lg	TD
George	403	1509	3.7	35t	14
McNair	71	404	5.7	25	0
Thomas	61	175	2.9	20	0
Mason	1	1	1.0	1	0
Neal	1	-2	-2.0	-2	0
O'Donnell	9	-2	2	4	0
Titans	546	2085	3.8	35t	14
Opponents	387	1390	3.6	80t	7

RECEIVING	No	Yds	Avg	Lg	TD
Wycheck	70	636	9.1	26	4
Mason	63	895	14.2	34	5
George	50	453	9.1	24	2
Sanders	33	536	16.2	54	0
Kinney	19	197	10.4	19	1
Thigpen	15	289	19.3	56t	2
Pickens	10	242	24.2	67	0
Neal	9	31	3.4	8	2
Thomas	8	35	4.4	9t	1
Dyson	6	104	17.3	30t	1
Roan	3	12	4.0	6	0
Titans	286	3430	12.0	67	18
Opponents	242	2761	11.4	48	10
INTERCEPTIONS	No	Yds	Avg	Lg	TD
Rolle	7	140	20.0	81t	1
Sidney	3	19	6.3	19	0
Godfrey	2	25	12.5	24t	1
D. Walker	2	4	2.0	4	0
Phenix	1	87	87.0	87t	1
Bulluck	1	8	8.0	8t	1
Booker	1	2	2.0	2	0
Titans	17	285	16.8	87t	4

Opponents			16	236	14.8	42	2 T	3
PUNTING	No	Yds	Avg	Net	ТВ	In	Lg	В
Hentrich	76	3101	40.8	36.3	9	33	67	0
Titans Opponents	76 105	3101 4484	40.8 42.7	36.3 35.0	9	33 30	67 64	0

FC

Yds

Avg

PUNT RETURNS No

Mason	51	17	662	13.0	69t	1
Thigpen	1	1	9	9.0	9	0
D.Walker	1	0	0	0.0	0	0
Titans	53	18	671	12.7	69t	1
Opponents	28	21	160	5.7	20	0
KICKOFF RETU	JRNS	No	Yds	Avg	Lg	TD
Mason		42	1132	27.0	66	0
Coleman		2	54	27.0	27	0
Leach		1	10	10.0	10	0
Neal		1	15	15.0	15	0
Thornton		1	16	16.0	16	0
Titans		47	1227	26.1	66	0
Opponents		76	1587	20.9	38	0
FIELD GOALS		1-19	20-29	30-39	40-49	50+

Del Greco	0/0	13/15	7/8	6/9	1/1
Hentrich	0/0	0/0	0/0	0/0	0/1
Titans	0/0	13/15	7/8	6/9	1/2
Opponents	0/0	5/5	6/8	6/7	0/2

Del Greco: (38G, 27G) (36G) (24G, 40G, 40G) (46N) (22G, 41G, 33N, 34G) (26G, 44N, 28G) () (46G, 21G) (21G, 24N, 31G, 29G) (23G, 43N) (22G) (30G, 38G, 28N) (26G, 42G, 22G, 44G, 50G) () (33G) (21G)

38G) (23G, 40G) (45G) () ()

3

PTS

3 346

> SACKS
> Kearse 11.5, Holmes 8.0, Favors 5.5, Robinson 4.0, Salave'a 4.0, Thornton 4.0, Embray 3.5, Godfrey 3.0, Bishop 2.5, Smith 2.5, Fisk 2.0, Ford 2.0, Rolle 1.5, Killens 1.0 Titans 55.0, Opponents 28.0

TACKLES (Solo-Assists-Total)
Godfrey (97-72-169), Bishop (76-29-105), Robertson (62-30-92), Robinson (59-32-91), Kearse (53-31-84), Fisk (41-35-76), Holmes (44-29-73), Favors (37-24-61), Thornton (27-28-55), Ford (28-19-47), Salave'a (22-21-43), Walker (40-3-43), Rolle (27-15-42), Phenix (20-5-25), Sidney (15-6-21), Bulluck (13-8-21), Booker (11-9-20), Embray (7-9-16), Myers (8-3-11), McCullough (6-2-8), Smith (4-2-6), Chamberlin (0-2-2), Killens (2-0-2), Morris (0-1-1) Team Totals: 693-416-1109

PASSING McNair 396 248 62 6 2847 7.19 15 13 56t 24/141 83.2 8.28 2 74.3 O'Donnell 64 36 67 3/23 56.3 530 3 100.0 Wycheck Titans 462 286 61.9 3430 7 42 18 16 67 28/165 83.2 17 466 242 2761 5.92 10 48 55/337 Opponents 51.9 62.0

USUAL STARTING LINEUP

OFFENSE Derrick Mason (85) WR LT **Brad Hopkins (72)** Bruce Matthews (74) Kevin Long (60) Benji Olson (75) RG RT Fred Miller (71) ΤE Frank Wycheck (89) Chris Sanders (81) Steve McNair (9)

Eddie George (27) Lorenzo Neal (41)

DEFENSE

WR

QB RB

Jevon Kearse (90) ΙT John Thornton (78) Jason Fisk (97) RT RE Kenny Holmes (99) LLB Greg Favors (51) MLB Randall Godfrey (56) Eddie Robinson (55) RLB Denard Walker (25) Samari Rolle (21) Blaine Bishop (23) Marcus Robertson (31) SS FS

SPECIALISTS

Al Del Greco (3) Craig Hentrich (15)

Pro Bowl All-Pro

TD

GM: Floyd Reese; Head Coach: Jeff Fisher Asst. Coaches: Mike Heimerdinger (off. coord.), Gregg Williams (def. coord.), George Henshaw (asst. head coach/ off.), Jerry Gray (DB), Craig Johnson (off. asst.), Alan Lowry (ST), Mike Munchak (OL), Jim Schwartz (LB), Sherman Smith (RB), Ronnie Vinklarek (def. asst.), Steve Walters (WR), Jim Washburn (DL), Steve Watterson (strength & rehab.)

AMERICAN FOOTBALL CONFERENCE STANDINGS

AFC EAST	VV			FUL
Miami	11	5	0	.688
 * Indianapolis 	10	6	0	.625
N.Y. Jets	9	7	0	.563
Buffalo	8	8	0	.500
New England	5	11	0	.313
AFC CENTRAL	W	L	Т	Pct
Tennessee	13	3	0	.813
* Baltimore	12	4	0	.750
Pittsburgh	9	7	0	.563
Jacksonville	7	9	0	.438
Cincinnati	4	12	0	.250
Cleveland	3	13	0	.188
AFC WEST	W	L	Т	Pct
Oakland	12	4	0	.750
* Denver	11	5	0	.688
Kansas City	7	9	0	.438
Seattle	6	10	0	.375
San Diego	1	15	0	.063

NATIONAL FOOTBALL CONFERENCE STANDINGS

NFC EAST	W	L	Т	Pct
N.Y. Giants	12	4	0	.750
 * Philadelphia 	11	5	0	.688
Washington	8	8	0	.500
Dallas	5	11	0	.313
Arizona	3	13	0	.188
NFC CENTRAL	W	L	Т	Pct
Minnesota	11	5	0	.688
 * Tampa Bay 	10	6	0	.625
Green Bay	9	7	0	.563
Detroit	9	7	0	.563
Chicago	5	11	0	.313
NFC WEST	W	L	Т	Pct
New Orleans	10	6	0	.625
* St. Louis	10	6	0	.625
Carolina	7	9	0	.438
San Francisco	6	10	0	.375
Atlanta	4	12	0	.250

* Wild Card for Playoffs

1999 SEASON (13-3 REGULAR SEASON, 3-1 PLAYOFFS) · 2ND PLACE AFC CENTRAL

DATE	OPPONENT	SCORE	W/L	ATT
Sep. 12	CINCINNATI	36-35	W	65,272
Sep. 19	CLEVELAND	26-9	W	65,904
Sep. 26	at Jacksonville	20-19	W	61,502
Oct. 3	at San Francisco	22-24	L	67,447
Oct. 10	BALTIMORE	14-11	W	65,486
Oct. 17	at New Orleans	24-21	W	51,875
Oct. 24	BYE			
Oct. 31	ST. LOUIS	24-21	W	66,415
Nov. 7	at Miami	0-17	L	74,109
Nov. 14	at Cincinnati	24-14	W	46,017
Nov. 21	PITTSBURGH	16-10	W	66,619
Nov. 28	at Cleveland	33-21	W	72,008
Dec. 5	at Baltimore	14-41	L	67,854
Dec. 9	OAKLAND	21-14	W	66,357
Dec. 19	ATLANTA	30-17	W	66,196
Dec. 26	JACKSONVILLE	41-14	W	66,641
Jan. 2	at Pittsburgh	47-36	W	48,025
Jan. 8	BUFFALO	22-16	W	66,782
Jan. 16	at Indianapolis	19-16	W	57,097
Jan. 23	at Jacksonville	33-14	W	75,206
Jan. 30	ST. LOUIS	16-23	L	72,625
* Overtime				

	TITANS	OPP
Total First Downs	294	300
Rushing	109	81
Passing	167	193
Penalty	18	26
3rd Down: Made/Att	83/217	70/200
3rd Down Pct.	38.2	35.0
4th Down: Made/Att	7/12	4/14
4th Down Pct.	58.3	28.6
Possession Avg.	31:30	28:30
Total Net Yards	5296	5245
Avg. Per Game	331.0	327.8
Total Plays	1011	994
Avg. Per Play	5.2	5.3
Net Yards Rushing	1811	1550
Avg. Per Game	113.2	96.9
Total Rushes	459	383
Net Yards Passing	3485	3695
Avg. Per Game	217.8	230.9
Sacked/Yards Lost	25/137	54/305
Gross Yards	3622	4000
Att./Comp.	527/304	557/312
Completion Pct.	57.7	56.0
Had Intercepted	13	16
Punts/Average	90/42.5	80/42.9
Net Punting Avg.	90/38.1	80/37.2
Penalties/Yards	114/1069	128/1010
Fumbles/Ball Lost	17/9	39/24
Touchdowns	46	39
Rushing	19	8
Passing	23	26
Returns	4	5

BY PERIODS Titans Opponents		1 113 44	97 93	10	5 9)	9TS 392 324
SCORING	TD	RU	PA	RT	PAT	FG	S	TP
Del Greco	0	0	0	0	43/43	21/25	0	106
E. George	13	9	4	0			0	78
McNair	8	8	0	0			0	48
Dyson	4	0	4	0			0	24
Thigpen	4	0	4	0			0	24
Neal	3	1	2	0			0	18
Roan	3	0	3	0			0	18
Byrd	2	0	2	0			0	12
Wycheck	2	0	2	0			0	12
Harris	1	0	1	0			0	8
Kearse	1	0	0	1			0	6
Mason	1	0	0	1			0	6
Mitchell	1	0	0	1			0	6
Sanders	1	0	1	0			0	6
Thomas	1	1	0	0			0	6
Walker	1	0	0	1			0	6
Thornton	0	0	0	0			1	2
Titans	46	19	23	4	43/43	21/25	4	392
Opponents	39	8	26	5	33/33	15/22	2	324

2-Pt Conversions: Harris, Titans 1-3, Opponents 4-6

RUSHING	No	Yds	Avg	Lg	TD
E. George	320	1304	4.1	40	9
McNair	72	337	4.7	38	8
Thomas	43	164	3.8	22	1
Dyson	1	3	3.0	3	0
Hentrich	2	1	0.5	1	0

PASSING	Att	Cmp	Pct	Yards	Yds/Att	TD	Int	Lg	Sk/Yds	Rating
McNair	331	187	56.5	2179	6.58	12	8	65t	16/74	78.6
O'Donnell	195	116	59.5	1382	7.09	10	5	54t	9/63	87.6
Wycheck	1	1	100.0	61	61.00	1	0	61t	0/0	158.3
Titans	527	304	57.7	3622	6.87	23	13	65t	25/137	83.1
Opponents	557	312	56.0	4000	7.18	26	16	78t	54/305	82.3

Neal	2	1	0.5	1t	1
O'Donnell	19	1	0.1	4	0
Titans	459	1811	3.9	40	19
Opponents	383	1550	4.0	72	8
RECEIVING	No	Yds	Avg	Lg	TD
Wycheck	69	641	9.3	35	2
Dyson	54	658	12.2	47t	4
E. George	47	458	9.7	54t	4
Thigpen	38	648	17.1	35	4
Harris	26	297	11.4	62t	1
Sanders	20	336	16.8	48t	1
Byrd	14	261	18.6	65t	2
Roan	9	93	10.3	24t	3
Thomas	9	72	8.0	26	0
Mason	8	89	11.1	31	0
Neal	7	27	3.9	8	2
Kent	3	42	14.0	25	0
Titans	304	3622	11.9	65t	23
Opponents	312	4000	12.8	78t	26
INTERCEPTIONS	No	Yds	Avg	Lg	TD
Rolle	4	65	16.3	30	0
Sidney	3	12	4.0	7	0
Holmes	2	17	8.5	19	0
Dorsett	1	43	43.0	43	0
Mitchell	1	42	42 N	42t	1

INTERCEPTIONS	No	Yds	Avg	Lg	TD
Rolle	4	65	16.3	30	0
Sidney	3	12	4.0	7	0
Holmes	2	17	8.5	19	0
Dorsett	1	43	43.0	43	0
Mitchell	1	42	42.0	42t	1
Bowden	1	29	29.0	29	0
Walker	1	27	27.0	27	0
Fisk	1	17	17.0	17	0
Robertson	1	3	3.0	3	0
Jackson	1	2	2.0	2	0
Titans	16	257	16.1	43	1
Opponents	13	227	17.5	47t	2

PUNTING	No	Yds	Avg	Net	TB	In	Lg	В
Hentrich	90	3824	42.5	38.1	3	35	78	0
Titans	90	3824	42.5	38.1	3	35	78	0
Opponents	80	3435	42.9	37.2	5	25	72	2

PUNT RETURNS	No	FC	Yds	Avg	Lg	TD
Mason	26	15	225	8.7	65t	1
Preston TM	8	2	59	7.4	12	0
Byrd	2	0	8	4.0	8	0
S. George	1	0	18	18.0	18	0
Rolle	1	0	23	23.0	23	0
Sidney	1	0	4	4.0	4	0
Thigpen	1	0	21	21.0	21	0
Titans	40	17	358	9.0	65t	1
Opponents	45	22	335	7.4	32	0

KICKOFF RETURNS	No	Yds	Avg	Lg	TD
Mason	41	805	19.6	41	0
Preston TM	5	119	23.8	29	0
S. George	4	63	15.8	22	0
Byrd	2	16	8.0	9	0
Kent	2	24	12.0	13	0
Neal	2	15	7.5	14	0
Titans	56	1042	18.6	41	0
Onnononte	76	1506	21 0	00+	2

FIELD GOALS	1-19	20-29	30-39	40-49	50+
Del Greco	1/1	8/8	7/9	4/6	1/1
Titans	1/1	8/8	7/9	4/6	1/1
Opponents	0/0	4/4	4/7	6/9	1/2

Del Greco: (50G, 33G) (35G,44N) (44G, 48G) (21G, 22G,28G) () (42N,19G) (27G) (33N) (26G) () (27G,31G, 37N) (39G,33G) () (38G,27G,43N) (30G,20G) (42G)

Opponents: (33G,38G) (41G) (42G) (39G) (44G,46G,50G) (24G,42G) (54N,38N) (43N,46G) (32N) (44N,24G) () (21G,27G) (32N,45N) (32G) () ()

Kearse 14.5, Robinson 6.0, Ford 5.5, Thornton 4.5, Fisk 4.0, Holmes 4.0, Bowden 3.5, Evans 3.5. Rolle 3.0, Bishop 2.5, Jones 1.0, Frederick 0.5, Jackson 0.5, Robertson 0.5, Wortham

0.5 Titans 54.0, Opponents 25.0

TACKLES (Solo-Assists-Total)

Bishop (80-33-113), Robinson (84-49-113), Robertson (64-28-92), Kearse (59-26-85), Bowden (54-27-81), Wortham (50-31-92), Rearse (59-20-85), Bowden (54-27-81), Worlnam (50-31-81), Fisk (41-39-80), Rolle (57-13-70), Walker (47-9-56), Evans (26-28-54), Ford (26-15-41), Phenix (32-7-39), Sidney (34-5-39), Holmes (20-18-38), Thornton (23-10-33), Killens (13-12-25), Jackson (18-4-22), Colman (12-9-21), Jones (12-7-19), Dorsett (10-1-11), Frederick (2-8-10), Salave'a (4-6-10), Mitchell (6-1-7),

McCullough (3-0-3)
Team Totals: 760-383-1143

USUAL STARTING LINEUP

OFFENSE

WR Kevin Dyson (87) Brad Hopkins (72) Bruce Matthews (74) C RG Kevin Long (60) Benii Olson (75) RT Jon Runyan (69) Frank Wycheck (89) WR Yancey Thigpen (82) Steve McNair (9) QB Eddie George (27)

Lorenzo Neal (41)

DEFENSE

Jevon Kearse (90) Josh Evans (91) Jason Fisk (97) RT RE Kenny Holmes (99) LLB Eddie Robinson (55) MLB Barron Wortham (52) Joe Bowden (58) RLB Denard Walker (25) RCB Samari Rolle (21) Blaine Bishop (23) Marcus Robertson (31) SS FS

SPECIALISTS

Al Del Greco (3) Craig Hentrich (15)

Pro Bowl All-Pro

GM: Floyd Reese; Head Coach: Jeff Fisher Asst. Coaches: George Henshaw (asst. head coach/ run game), Les Steckel (off. coord.), Gregg Williams (def. coord.), Bart Andrus (QB), O'Neill Gilbert (LB), Jerry Gray (DB), Alan Lowry (ST), Mike Munchak (OL), Jim Schwartz (def. asst.), Sherman Smith (RB), Steve Walters (WR), Jim Washburn (DL), Steve Watterson (strength & rehab.)

AMERICAN FOOTBALL CONFERENCE STANDINGS

AFC EAST	w	L	Т	Pct
Indianapolis	13	3	0	.813
* Buffalo	11	5	0	.688
* Miami	9	7	0	.563
N.Y. Jets	8	8	0	.500
New England	8	8	0	.500
AFC CENTRAL	W	L	Т	Pct
Jacksonville	14	2	0	.875
* Tennessee	13	3	0	.813
Baltimore	8	8	0	.500
Pittsburgh	6	10	0	.375
Cincinnati	4	12	0	.250
Cleveland	2	14	0	.125
AFC WEST	W	L	Т	Pct
Seattle	9	7	0	.563
Kansas City	9	7	0	.563
Oakland	8	8	0	.500
San Diego	8	8	0	.500
Denver	6	10	0	.375

NATIONAL FOOTBALL CONFERENCE STANDINGS

Washington	10	6	0	.625
* Dallas	8	8	0	.500
N.Y. Giants	7	9	0	.438
Arizona	6	10	0	.375
Philadelphia	5	11	0	.313
NFC CENTRAL	W	L	Т	Pct
Tampa Bay	11	5	0	.688
* Minnesota	10	6	0	.625
* Detroit	8	8	0	.500
Green Bay	8	8	0	.500
Chicago	6	10	0	.375
NFC WEST	W	L	Т	Pct
St. Louis	13	3	0	.813
Carolina	8	8	0	.500
Atlanta	5	11	0	.313
San Francisco	4	12	0	.250
New Orleans	3	13	0	.188

* Wild Card for Playoffs

NFC EAST

TITANS VS. THE NFL

All-time regular season and playoff records versus 31 current NFL opponents

	FIRST REGULAR SEASON POSTSEASON		COMBINED									
OPPONENT	MEETING	HOME	AWAY	TOTAL	HOME	AWAY	TOTAL	HOME	AWAY	TOTAL	STREAK	LAST TIME
Arizona Cardinals	1970	2-5-0	2-3-0	4-8-0	0-0	0-0	0-0	2-5-0	2-3-0	4-8-0	L3	9/12/21 at Ten, L 13-38
Atlanta Falcons	1972	6-2-0	3-5-0	9-7-0	0-0	0-0	0-0	6-2-0	3-5-0	9-7-0	W2	10/29/23 at Ten, W 28-23
Baltimore Ravens	1996	6-6-0^	5-5-0	11-11-0	0-3	2-0	2-3	6-9-0	7-5-0	13-14-0	L2	10/15/23 at Ten, L 16-24
Buffalo Bills	1960	15-8-0	14-10-0	29-18-0	1-0	0-2	1-2	16-8-0	14-12-0	30-20-0	L1	9/19/22 at Buf, L 7-41
Carolina Panthers	1996	2-2-0	2-1-0	4-3-0	0-0	0-0	0-0	2-2-0	2-1-0	4-3-0	W1	11/26/23 at Ten, W 17-10
Chicago Bears	1973	3-4-0	4-2-0	7-6-0	0-0	0-0	0-0	3-4-0	4-2-0	7-6-0	W2	11/8/20 at Ten, W 24-17
Cincinnati Bengals	1968	24-14-1	17-21-0	41-35-1	0-1	0-1	0-2	24-15-1	17-22-0	41-37-1	W1	10/1/23 at Ten, W 27-3
Cleveland Browns	1970	14-20-0	17-17-0	31-37-0	0-0	1-0	1-0	14-20-0	18-17-0	32-37-0	L2	9/24/23 at Cle, L 3-27
Dallas Cowboys	1970	2-6-0	5-3-0	7-9-0	0-0	0-0	0-0	2-6-0	5-3-0	7-9-0	L1	12/29/22 at Ten, L 13-27
Denver Broncos	1960	16-6-0	8-10-1	24-16-1	1-0	0-2	1-2	17-6-0	8-12-1	25-18-1	W2	11/13/22 at Ten, W 17-10
Detroit Lions	1971	6-2-0	4-1-0	10-3-0	0-0	0-0	0-0	6-2-0	4-1-0	10-3-0	W6	12/20/20 at Ten, W 46-25
Green Bay Packers	1972	3-3-0	5-3-0	8-6-0	0-0	0-0	0-0	3-3-0	5-3-0	8-6-0	W1	11/17/22 at GB, W 27-17
Houston Texans	2002	12-10-0	11-10-0	23-20-0	0-0	0-0	0-0	12-10-0	11-10-0	23-20-0	L2	12/17/23 at Ten, L 16-19 (OT)
Indianapolis Colts	1970	10-17-0	11-20-0	21-37-0	0-0	1-0	1-0	10-17-0	12-20-0	22-37-0	L2	12/3/23 at Ten, L 28-31 (OT)
Jacksonville Jaguars	1995	18-10-0	15-14-0	33-24-0	0-0	1-0	1-0	18-10-0	16-14-0	34-24-0	L3	11/19/23 at Jax, L 14-34
Kansas City Chiefs	1960	14-10-0	10-18-0	24-28-0	0-2	1-1	1-3	14-12-0	11-19-0	25-31-0	L1	11/6/22 at KC, L 17-20 (OT)
Las Vegas Raiders	1960	15-14-0	7-12-0	22-26-0	0-0	0-4	0-4	15-14-0	7-16-0	22-30-0	W2	9/25/22 at Ten, W 24-22
Los Angeles Chargers	1960	13-9-0	3-19-1^	16-27-1	1-0	2-1	3-1	14-9-0	5-20-1	19-28-1	W1	9/17/23 at Ten, W 27-24 (OT)
Los Angeles Rams	1973	3-4-0	3-3-0	6-7-0	0-0	0-0	0-1*	3-4-0	3-3-0	6-8-0*	W1	11/7/21 at LAR, W 28-16
Miami Dolphins	1966	9-8-0	9-13-0	18-21-0	0-0	1-0	1-0	9-8-0	10-13-0	19-21-0	W2	12/11/23 at Mia, W 28-27
Minnesota Vikings	1974	3-2-0	2-7-0	5-9-0	0-0	0-0	0-0	3-2-0	2-7-0	5-9-0	W1	9/27/20 at Min, W 31-30
New England Patriots	1960	11-7-0	5-17-1	16-24-1	0-0	2-2	2-2	11-7-0	7-19-1	18-26-1	L1	11/28/21 at NE, L 13-36
New Orleans Saints	1971	3-4-1	6-3-0	9-7-1	0-0	0-0	0-0	3-4-1	6-3-0	9-7-1	L1	9/10/23 at NO, L 15-16
New York Giants	1973	3-4-0	3-3-0	6-7-0	0-0	0-0	0-0	3-4-0	3-3-0	6-7-0	L1	9/11/22 at Ten, L 20-21
New York Jets	1960	18-6-0	6-14-1	24-20-1	1-0	0-0	1-0	19-7-0	6-13-1	25-20-1	L1	10/3/21 at NYJ, L 24-27 OT
Philadelphia Eagles	1972	3-3-0	2-5-0	5-8-0	0-0	0-0	0-0	3-3-0	2-5-0	5-8-0	L1	12/4/22 at Phi, L 10-35
Pittsburgh Steelers	1970	19-19-0	12-27-0	31-46-0	1-1	0-2	1-3	20-20-0	12-29-0	32-49-0	L5	11/2/23 at Pit, L 16-20
San Francisco 49ers	1970	3-5-0	3-4-0	6-9-0	0-0	0-0	0-0	3-5-0	3-4-0	6-9-0	W1	12/23/21 at Ten, W 20-17
Seattle Seahawks	1977	4-4-0	3-7-0	7-11-0	1-0	0-0	1-0	5-4-0	3-7-0	8-11-0	L1	12/24/23 at Ten, L 17-20
Tampa Bay Buccaneers	1976	8-0-0	2-3-0	10-3-0	0-0	0-0	0-0	8-0-0	2-3-0	10-3-0	L1	11/12/23 at TB, L 6-20
Washington Commanders	1971	4-2-0	4-4-0	8-6-0	0-0	0-0	0-0	4-2-0	4-4-0	8-6-0	W2	10/9/22 at Was, W 21-17

^{*} Series vs. Los Angeles Rams includes Super Bowl XXXIV loss in Atlanta, Ga.

Notes: The Cardinals were previously the Phoenix Cardinals (1988-93), St. Louis Cardinals (1960-87) and Chicago Cardinals (1920-59). The Bears were previously the Decatur Staleys (1920) and Chicago Staleys (1921). The Browns did not play from 1996-98 and rejoined league as expansion team in 1999. The Colts were previously the Baltimore Colts (1953-83). The Chiefs were previously the Dallas Texans (1960-62). The Patriots were previously the Boston Patriots (1960-70). The Jets were previously the New York Titans (1960-62). The Raiders were previously the Oakland Raiders (1960-81 and 1995-2019) and the Los Angeles Raiders (1982-94). The Rams were previously the Cleveland Rams (1937-42, 1944-45) and the St. Louis Rams (1995-2015).

 $^{^{\}uplambda}$ Series vs. Los Angeles Chargers includes a 2018 road loss in London, U.K.

[^] Series vs. Baltimore Ravens includes a 2023 home loss in London, U.K.

TEAM-BY-TEAM RESULTS

Oilers/Titans Home Stadium Dates

1960-64: Jeppesen Stadium, Houston 1965-67: Rice Stadium, Houston 1968-96: Astrodome, Houston

1997: Liberty Bowl, Memphis

1998: Vanderbilt Stadium, Nashville

1999-Present: Nissan Stadium, Nashville

Abbreviations

AFL Champ - AFL Championship game AFL Div - AFL Divisional playoff game WC - first round playoff game (Wild Card)

Div - Divisional playoff game

Champ - AFC Championship game SB - Super Bowl XXXIV

vs. ARIZONA CARDINALS

Regular Season: 4-8 (Home 2-5, Away 2-3) • Playoffs: 0-0

Date	Site	W/L	Score
11-1-70	St.L	L	0-44
10-20-74	Hou	L	27-31
10-7-79	Hou	L	17-24
10-27-85	St.L	W	20-10
11-20-88	Hou	W	38-20
12-4-94	Hou	L	12-30
10-26-97	Ariz	W	41-14
10-23-05	Ariz	L	10-20

Date	Site	W/L	Score
11-29-09	Tenn	W	20-17
12-15-13	Tenn	L	34-37 OT
12-10-17	Ariz	L	7-12
9-12-21	Tenn	L	13-38

Points: Titans 239, Cardinals 297 Longest Win Streak: 2 (1985-88) Longest Losing Streak: 3 (Twice, last 2013-21)

At Nissan Stadium: 1-2

At Univ. of Phoenix Stadium: 0-1



vs. ATLANTA FALCONS

Regular Season: 9-7 (Home 6-2, Away 3-5) • Playoffs: 0-0

Site	W/L	Score
Atl	L	10-20
Hou	W	20-14
Atl	L	14-20
Hou	L	27-31
Atl	L	10-42
Hou	W	37-33
	Atl Hou Atl Hou Atl	Atl L Hou W Atl L Hou L Atl L

Date	Site	W/L	Score	
9-9-90	Atl	L	27-47	
12-5-93	Hou	W	33-17	
10-13-96	Atl	W	23-13	
12-19-99	Tenn	W	30-17	
11-23-03	Atl	W	38-31	
10-7-07	Tenn	W	20-13	

Date	Site	W/L	Score
11-20-11	Atl	L	17-23
10-25-15	Ten	L	7-10
9-29-19	Atl	W	24-10
10-29-23	Ten	W	28-23

Points: Titans 365, Falcons 364 Longest Win Streak: 5 (1993-2007) Longest Losing Streak: 3 (1978-84) At Nissan Stadium: 3-1

At Georgia Dome: 2-1

At Mercedes-Benz Stadium: 1-0



vs. BALTIMORE RAVENS

Regular Season: 11-11 (Home 6-6, Away 5-5) • Playoffs: 2-3 (Home 0-3, Away 2-0)

Date	Site	W/L	Score
9-15-96	Hou	W	29-13
12-22-96	Balt	W	24-21 OT
9-21-97	Tenn	L	10-36
12-14-97	Balt	L	19-21
10-11-98	Balt	W	12-8
12-6-98	Tenn	W	16-14
10-10-99	Tenn	W	14-11
12-5-99	Balt	L	14-41
10-22-00	Balt	W	14-6

Date	Site	W/L	Score
11-12-00	Tenn	L	23-24
1-7-01	Tenn	L	10-24 (Div)
10-7-01	Balt	L	7-26
11-12-01	Tenn	L	10-16
11-24-02	Balt	L	12-13
1-3-04	Balt	W	20-17 (WC)
9-18-05	Tenn	W	25-10
11-12-06	Tenn	L	26-27
10-05-08	Balt	W	13-10

Date	Site	W/L	Score
1-10-09	Tenn	L	10-13 (Div)
9-18-11	Tenn	W	26-13
11-9-14	Balt	L	7-21
11-5-17	Tenn	W	23-20
10-14-18	Tenn	L	0-21
1-11-20	Balt	W	28-12 (Div)
11-22-20	Balt	W	30-24 OT
1-10-21	Tenn	L	13-20 (WC)
10-15-23	Tenn*	· L	16-24

Points: Titans 435, Ravens 482 Longest Win Streak: 3 (1998-99) Longest Losing Streak: 5 (2000-02) At Nissan Stadium: 4-7 At M&T Bank Stadium: 6-4 *At Tottenham Hot Spur Stadium: 0-1 Series Sweeps: Titans (1996, 98); Ravens (1997, 2001)



vs. BUFFALO BILLS

Date

Regular Season: 29-18 (Home 15-8, Away 14-10) • Playoffs: 1-2 (Home 1-0, Away 0-2

Date	Site	W/L	Score
10-30-60	Buf	L	24-25
12-11-60	Hou	W	31-23
10-8-61	Hou	L	12-22
10-29-61	Buf	W	28-16
9-9-62	Buf	W	28-23
10-7-62	Hou	W	17-14
9-28-63	Buf	W	31-20
10-20-63	Hou	W	28-14
10-11-64	Hou	L	17-48
11-1-64	Buf	L	10-24
10-31-65	Buf	W	19-17
12-5-65	Hou	L	18-29
9-25-66	Buf	L	20-27
11-20-66	Hou	L	20-42
9-17-67	Buf	W	20-3
10-29-67	Hou	W	10-3

10-27-68	Buf	W	30-7
12-7-68	Hou	W	35-6
9-21-69	Buf	W	17-3
10-5-69	Hou	W	28-14
12-12-71	Buf	W	20-14
11-10-74	Buf	W	21-9
9-19-76	Buf	W	13-3
10-15-78	Hou	W	17-10
9-25-83	Buf	L	13-30
11-10-85	Buf	L	0-20
12-21-86	Hou	W	16-7
9-20-87	Buf	L	30-34
1-1-89	Buf	L	10-17 (Div)
9-24-89	Hou	L	41-47 OT
11-26-90	Hou	W	27-24
12-27-92	Hou	W	27-3

Site W/L Score

Date	Site	W/L	Score
1-3-93	Buf	L	38-41 OT (WC)
10-11-93	Buf	L	7-35
9-18-94	Hou	L	7-15
12-24-95	Buf	W	28-17
11-23-97	Tenn	W	31-14
1-8-00	Tenn	W	22-16 (WC)
9-3-00	Buf	L	13-16
12-14-03	Tenn	W	28-26
12-24-06	Buf	W	30-29
11-15-09	Tenn	W	41-17
12-4-11	Buf	W	23-17
10-21-12	Buf	W	35-34
10-11-15	Tenn	L	13-14
10-7-18	Buf	L	12-13
10-6-19	Tenn	L	7-14
10-13-20	Tenn	W	42-16

Date	Site	WW/L	SCOLE	
10-18-21	Tenn	W	34-31	
9-19-22	Buf	L	7-41	

Points: Titans 1,096, Bills 1,004 Longest Win Streak: 10 (1967-78) Longest Losing Streak: 3 (last 2015-19)

At Nissan Stadium: 5-1 overall (1-0 post)

At Ralph Wilson Stadium: 6-7 overall (0-2 postseason)

At New Era Field: 0-1 overall At Highmark Stadium: 0-1 overall Series Sweeps: Titans (1962, 63, 67, 68, 69); Bills (1964, 66)



vs. CAROLINA PANTHERS

Regular Season: 4-3 (Home 2-2, Away 2-1) • Playoffs: 0-0

Date	Site	W/L	Score
11-24-96	Hou	L	6-31
10-19-03	Car	W	37-17
11-4-07	Tenn	W	20-7
11-13-11	Car	W	30-3
11-15-15	Tenn	L	10-27

Date	Site	W/L	Score	
11-3-19	Car	L	20-30	
11-26-23	Ten	W	17-10	

125 Longest Win Streak: 3 (2003-11) Longest Losing Streak: 2 (2015-19)

Total Points: Titans 140, Panthers

At Nissan Stadium: 2-1 At Bank of America Stadium: 2-1



vs. CHICAGO BEARS

Regular Season: 7-6 (Home 3-4, Away 4-2) • Playoffs: 0-0

Date	Site	W/L	Score
10-28-73	Chi	L	14-35
11-6-77	Hou	W	47-0
11-16-80	Chi	W	10-6
10-12-86	Hou	L	7-20
10_15_80	Chi	۱۸/	33_28

Date	Site	W/L	Score
12-7-92	Hou	W	24-7
10-22-95	Chi	L	32-35
10-25-98	Tenn	L	20-23
11-14-04	Tenn	L	17-19 OT
11-9-08	Chi	W	21-14

Date	Site	W/L	Score
11-4-12	Tenn	L	20-51
11-27-16	Chi	W	27-21
11-8-20	Tenn	W	24-17

Total Points: Titans 296, Bears 266 Longest Win Streak: 2 (last 1989-92) Longest Losing Streak: 3 (1995-04) At Nissan Stadium: 1-2

At Nissan Stadium: 1-2 At Soldier Field: 4-2



vs. CINCINNATI BENGALS Regular Season: 41-35-1 (Home 24-14-1, Away 17-21) • Playoffs: 0-2 (Home 0-1, Away 0-1)

Date	Site	W/L	Score	Date	Site	W/L	Score	Date	Site	W/L	Score	Date	Site	W/L	Score
11-3-68	Cin	W	27-17	10-26-80	Hou	W	23-3	10-27-91	Hou	W	35-3	10-16-05	Tenn	L	23-31
11-9-69	Hou	Τ	31-31	10-4-81	Hou	W	17-10	10-11-92	Cin	W	38-24	11-25-07	Cin	L	6-35
10-4-70	Cin	W	20-13	11-1-81	Cin	L	21-34	10-25-92	Hou	W	26-10	9-14-08	Cin	W	24-7
12-13-70	Hou	L	20-30	9-12-82	Cin	L	6-27	10-24-93	Hou	W	28-12	11-6-11	Tenn	L	17-24
10-31-71	Hou	W	10-6	1-2-83	Hou	L	27-35	11-14-93	Cin	W	38-3	9-21-14	Cin	L	7-33
11-21-71	Cin	L	13-28	11-6-83	Hou	L	14-55	9-25-94	Hou	W	20-13	11-12-17	Tenn	W	24-20
10-29-72	Cin	L	7-30	11-20-83	Cin	L	10-38	11-13-94	Cin	L	31-34	11-1-20	Cin	L	20-31
12-17-72	Hou	L	17-61	10-7-84	Cin	L	3-13	9-24-95	Cin	W	38-28	1-22-22	Tenn	L	16-19 (Div)
9-23-73	Cin	L	10-24	10-28-84	Hou	L	13-31	11-12-95	Hou	L	25-32	11-27-22	Tenn	L	16-20
12-16-73	Hou	L	24-27	10-20-85	Hou	W	27-44	10-6-96	Cin	W	30-27 OT	10-1-23	Tenn	W	27-3
10-27-74	Cin	W	21-34	12-1-85	Cin	L	27-45	12-15-96	Hou	L	13-21				
11-17-74	Hou	W	20-3	10-19-86	Cin	L	28-31	10-12-97	Tenn	W	30-7	Total Poi	nts: Tit	ans 1	,804, Bengals
10-5-75	Hou	L	19-21	11-9-86	Hou	W	32-28	12-4-97	Cin	L	14-41	1,827			
11-30-75	Cin	L	19-23	11-1-87	Cin	W	31-29	9-6-98	Cin	W	23-14	Longest	Win St	reak:	7 (last 1998-01)
10-24-76	Hou	L	7-27	12-27-87	Hou	W	21-17	10-18-98	Tenn	W	44-14	Longest	Losing	Stre	ak: 7 (1981-84)
11-14-76	Cin	L	27-31	10-23-88	Cin	L	21-44	9-12-99	Tenn	W	36-35	At Nissaı	n Stadi	um:	5-5
10-30-77	Cin	L	10-13 OT	12-11-88	Hou	W	41-6	11-14-99	Cin	W	24-14	At Paul E	Brown S	Stadi	um: 4-3
12-18-77	Hou	W	21-16	11-13-89	Hou	W	26-24	10-8-00	Cin	W	23-14	Series Sv	weeps:	Titar	ns (1974, 79, 80,
10-29-78	Cin	L	13-28	12-17-89	Cin	L	7-61	12-10-00	Tenn	W	35-3	87, 91, 92	2, 93, 98	8, 99	, 00); Bengals
11-26-78	Hou	W	17-10	10-14-90	Hou	W	48-17	11-18-01	Cin	W	20-7	(1972, 73	, 75, 76	3, 82,	83, 84)
9-23-79	Cin	W	30-27 OT	12-23-90	Cin	L	20-40	1-6-02	Tenn	L	21-23				
11-18-79	Hou	W	42-21	1-6-91	Cin	L	14-41 (WC)	10-27-02	Cin	W	30-24				
9-28-80	Cin	W	13-10	9-8-91	Cin	W	30-7	10-31-04	Tenn	W	27-20				



vs. CLEVELAND BROWNS

Regular Season: 31-37 (Home 14-20, Away 17-17) • Playoffs: 1-0 (Home 0-0, Away 1-0)

Date	Site	W/L	Score	Date	Site	W/L	Score	Date	Site	W/L	Score	Date	Site	W/L	Score
11-22-70	Clev	L	14-28	9-15-80	Clev	W	7-16	11-18-90	Clev	W	35-23	12-7-08	Tenn	W	28-9
12-7-70	Hou	L	10-21	11-30-80	Hou	L	14-17	12-9-90	Hou	W	58-14	10-2-11	Clev	W	31-13
9-19-71	Clev	L	0-31	9-13-81	Clev	W	9-3	11-17-91	Hou	W	28-24	10-5-14	Tenn	L	28-29
11-28-71	Hou	L	24-27	12-3-81	Hou	W	17-13	12-15-91	Clev	W	17-14	9-20-15	Clev	L	14-28
10-22-72	Hou	L	17-23	12-26-82	Hou	L	14-20	11-8-92	Hou	L	14-24	10-16-16	Tenn	W	28-26
11-5-72	Clev	L	0-20	10-30-83	Clev	L	19-25 OT	12-20-92	Clev	W	17-14	10-22-17	Clev	W	12-9
10-21-73	Clev	L	13-42	12-11-83	Hou	W	27-34	11-21-93	Clev	W	27-20	9-8-19	Clev	W	43-13
11-11-73	Hou	L	13-23	11-25-84	Clev	L	10-27	12-12-93	Hou	W	19-17	12-6-20	Tenn	L	35-41
9-22-74	Clev	L	7-20	12-16-84	Hou	L	20-27	10-13-94	Hou	L	8-11	9-24-23	Clev	L	3-27
12-15-74	Hou	W	24-28	10-13-85	Hou	L	6-21	11-27-94	Clev	L	10-34				
10-12-75	Clev	W	10-40	12-15-85	Clev	L	21-28	9-17-95	Hou	L	7-14	Total Poi	nts: Ti	tans 1	I,371, Browns
12-21-75	Hou	W	10-21	9-14-86	Hou	L	20-23	11-5-95	Clev	W	37-10	1,391			
11-7-76	Hou	L	7-21	11-30-86	Clev	L	10-13 OT	9-19-99	Tenn	W	26-9	Longest	Win S	treak:	: 6 (1995-01)
12-5-76	Clev	L	10-13	10-11-87	Clev	W	15-10	11-28-99	Clev	W	33-21	Longest	Losing	g Stre	ak: 9 (1970-74)
10-16-77	Hou	L	23-24	11-22-87	Hou	L	7-40	11-19-00	Tenn	W	24-10	At Nissaı	n Stad	ium:	4-4
12-11-77	Clev	W	15-19	11-7-88	Hou	W	24-17	12-17-00	Clev	W	24-0	At Clevel	and B	rown	s Stadium: 6-3
10-1-78	Clev	W	13-16	12-18-88	Clev	L	23-28	12-2-01	Clev	W	31-15	Series Sv	veeps	: Titar	ns (1975, 78, 81,
11-5-78	Hou	W	10-14	12-24-88	Clev	W	24-23 (WC)	12-30-01	Tenn	L	38-41	90, 91, 93	3, 99, 0	00); Bi	rowns (1970, 71,
9-30-79	Hou	W	31-10	10-29-89	Clev	L	17-28	9-22-02	Tenn	L	28-31 OT	72, 73, 76	84, 8	5, 86	, 89, 94)
12-2-79	Clev	- 1	7-14	12-23-89	Hou	- 1	20-24	11-6-05	Clev	- 1	14-20				



vs. DALLAS COWBOYS

Regular Season: 7-9 (Home 2-6, Away 5-3) • Playoffs: 0-0

Date	Site	W/L	Score	Date	Site	W/L	Score	
12-20-70	Dal	L	10-52	11-27-97	Dal	W	27-14	
11-24-74	Hou	L	0-10	12-25-00	Tenn	W	31-0	
11-22-79	Dal	W	30-24	9-15-02	Dal	L	13-21	
12-13-82	Hou	L	7-37	10-1-06	Tenn	L	14-45	
9-29-85	Hou	L	10-17	10-10-10	Dal	W	34-27	
11-24-88	Dal	W	25-17	9-14-14	Tenn	L	10-26	
11-10-91	Hou	W	26-23 OT	11-5-18	Dal	W	28-14	
9-11-94	Dal	L	17-20	12-29-22	Tenn	L	13-27	

Total Points: Titans 295, Cowboys 374 Longest Win Streak: 2 (last 1997-00) Longest Losing Streak: 2 (last

2002-06) At Nissan Stadium: 1-3 At AT&T Stadium: 2-0



vs. DENVER BRONCOS

Regular Season: 24-16-1 (Home 16-6, Away 8-10-1) • Playoffs: 1-2 (Home 1-0, Away 0-2)

10-6-60 Den W 45-25 10-1-67 Hou W 10-6 10-6-85 Den L 20-31 10-6-61 Den W 20-10 11-12-67 Den W 20-18 10-4-87 Den W 40-10 10-6-61 Hou W 45-14 10-26-69 Hou W 24-21 10-6-91 Hou W 42-14 10-26-69 Hou W 24-21 10-6-91 Hou W 42-14 10-6-91 Hou W 42-33 10-6-91 Hou W 42-34 Hou	V~~~											
11-12-67 Den W 20-18 10-4-87 Den W 40-10	Date Site W/L	Score	Date	Site	W/L	Score	Date	Site	W/L	Score	Date	Date Site
5-61 Den W 55-13	11-6-60 Den W	45-25	10-1-67	Hou	W	10-6	10-6-85	Den	L	20-31	9-14-20	9-14-20 Den
10-26-69 Hou W 24-21 10-6-91 Hou W 42-14 10-16-69 Hou W 24-21 10-6-91 Hou W 42-14 10-16-69 Den T 20-20 1-4-92 Den L 24-26 (Div) 10-18-92 Den L 21-27 Hou W 31-21 10-18-92 Den L 21-27 10-18-93 Den L 21-27 Hou W 42-33 Hou W 42-33 Hou W 42-33 Hou W 42-33 Hou W 42-34 Hou W 42-33 Hou W 42-33 Hou W 42-34 Hou W 42-33 Hou W 42-33 Hou W 42-33 Hou W 42-33 Hou W 42-34 Hou W 42-35 Hou W 42-35 Hou W 42-35 Hou W 42-36 Hou W 42-37 Hou W 11-38 Hou W 42-37 Hou W 11-38 Hou W 11-38 Hou W 11-4-90 Hou Hou Hou W 11-4-90 Hou W 11-4-90 Hou Hou Hou Hou W 11-4-90 Hou	11-20-60 Hou W	20-10	11-12-67	Den	W	20-18	10-4-87	Den	W	40-10	11-13-22	11-13-22 Ten
11-16-69 Den T 20-20 11-4-92 Den L 24-26 (Div) 11-26-62 Hou W 34-17 11-29-70 Hou W 31-21 10-18-92 Den L 21-27 11-29-70 Hou W 31-21 10-18-92 Den L 21-27 11-26-95 Hou W 42-33 10-14-73 Hou L 20-48 11-29-70 Hou W 42-33 10-14-73 Hou L 20-48 11-29-70 Hou W 42-33 11-19-95 Hou W 42-33 11-19-07 Den L 16-37 11-64 Den W 38-17 11-28-74 Den L 14-38 11-19-07 Den L 20-34 11-19-0	11-5-61 Den W	55-13	11-17-68	Hou	W	38-17	1-10-88	Den	L	10-34 (Div)		
11-29-70 Hou W 31-21 10-18-92 Den L 21-27 11-29-70 Hou W 31-21 11-29-70 Hou W 42-33 11-363 Den W 33-24 10-14-73 Hou L 20-48 12-25-04 Tenn L 16-37 12-8-74 Den L 14-38 11-19-07 Den L 20-34 10-10-76 Hou W 17-3 10-3-10 Tenn L 20-26 11-65 Den L 17-28 12-4-77 Hou L 14-24 9-25-11 Tenn W 17-14 11-65 Hou W 45-7 11-2-80 Den W 20-16 12-11-16 Ten W 13-10	11-26-61 Hou W	45-14	10-26-69	Hou	W	24-21	10-6-91	Hou	W	42-14	Total Poi	Total Points: T
4-63 Hou W 14-20 9-17-72 Den L 17-30 11-26-95 Hou W 42-33 10-14-73 Hou L 20-48 12-25-04 Tenn L 16-37 12-84 Hou W 34-15 10-10-76 Hou W 17-3 10-3-10 Tenn L 20-26 17-65 Den L 17-28 12-4-77 Hou L 14-24 9-25-11 Tenn W 17-14 14-65 Hou W 45-7 11-2-80 Den W 20-16 12-11-16 Ten W 13-10	10-21-62 Den L	10-20	11-16-69	Den	Τ	20-20	1-4-92	Den	L	24-26 (Div)	977	977
13-63 Den W 33-24 10-14-73 Hou L 20-48 12-25-04 Tenn L 16-37 12-64 Den W 38-17 12-8-74 Den L 14-38 11-19-07 Den L 20-34 10-10-76 Hou W 17-3 10-3-10 Tenn L 20-26 17-65 Den L 17-28 12-4-77 Hou L 14-24 9-25-11 Tenn W 17-14 14-65 Hou L 21-31 12-23-79 Hou W 13-7 (WC) 12-8-13 Den L 28-51 13-66 Hou W 45-7 11-2-80 Den W 20-16 12-11-16 Ten W 13-10	12-2-62 Hou W	34-17	11-29-70	Hou	W	31-21	10-18-92	Den	L	21-27	Longest	Longest Win S
17-64 Den W 38-17 12-8-74 Den L 14-38 11-19-07 Den L 20-34 12-0-64 Hou W 34-15 10-10-76 Hou W 17-3 10-3-10 Tenn L 20-26 17-65 Den L 17-28 12-4-77 Hou L 14-24 9-25-11 Tenn W 17-14 14-65 Hou L 21-31 12-23-79 Hou W 13-7 (WC) 12-8-13 Den L 28-51 3-66 Hou W 45-7 11-2-80 Den W 20-16 12-11-16 Ten W 13-10	9-14-63 Hou W	14-20	9-17-72	Den	L	17-30	11-26-95	Hou	W	42-33	Longest	Longest Losin
-20-64 Hou W 34-15	10-13-63 Den W	33-24	10-14-73	Hou	L	20-48	12-25-04	Tenn	L	16-37	2004-10)	2004-10)
17-65 Den L 17-28 12-4-77 Hou L 14-24 9-25-11 Tenn W 17-14 14-65 Hou L 21-31 12-23-79 Hou W 13-7 (WC) 12-8-13 Den L 28-51 13-66 Hou W 45-7 11-2-80 Den W 20-16 12-11-16 Ten W 13-10	9-27-64 Den W	38-17	12-8-74	Den	L	14-38	11-19-07	Den	L	20-34	At Nissa	At Nissan Stac
14-65 Hou L 21-31	12-20-64 Hou W	34-15	10-10-76	Hou	W	17-3	10-3-10	Tenn	L	20-26	At Empo	At Empower F
9-66 Hou W 45-7 11-2-80 Den W 20-16 12-11-16 Ten W 13-10	10-17-65 Den L	17-28	12-4-77	Hou	L	14-24	9-25-11	Tenn	W	17-14	Series S	Series Sweeps
	11-14-65 Hou L	21-31	12-23-79	Hou	W	13-7 (WC)	12-8-13	Den	L	28-51	64, 67, 68	64, 67, 68); Bro
.2-66 Den L 38-40 10-9-83 Hou L 14-26 10-13-19 Den L 0-16	9-3-66 Hou W	45-7	11-2-80	Den	W	20-16	12-11-16	Ten	W	13-10		
	10-2-66 Den L	38-40	10-9-83	Hou	L	14-26	10-13-19	Den	L	0-16		

1

vs. DETROIT LIONS

Regular Season: 10-3 (Home 6-2, Away 4-1) • Playoffs: 0-0

Date	Site	W/L	Score	Date	Site	W/L	Score
10-17-71	Hou	L	7-31	12-10-95	Hou	L	17-24
10-26-75	Hou	W	24-8	10-21-01	Det	W	27-24
11-13-83	Hou	W	27-17	1-2-05	Tenn	W	24-19
10-5-86	Det	L	13-24	11-27-08	Det	W	47-10
11-5-89	Hou	W	35-31	9-23-12	Tenn	W	44-41 OT
11-26-92	Det	W	24-21	9-18-16	Det	W	16-15

Site W/L Score 12-20-20 Ten W 46-25

Total Points: Titans 351, Lions 290 Longest Win Streak: 6 (2001-20) Longest Losing Streak: 1 (last 1995) At Nissan Stadium: 3-0

At Ford Field: 2-0



vs. GREEN BAY PACKERS

Regular Season: 8-6 (Home 3-3, Away 5-3) • Playoffs: 0-0

Date	Site	W/L	Score	
11-19-72	Hou	L	10-23	
9-25-77	GB	W	16-10	
12-14-80	GB	W	22-3	
9-4-83	Hou	L	38-41 OT	
9-7-86	GB	W	31-3	
12-13-92	Hou	L	14-16	

Sita W/I

Score

Site W/L Score Date 12-20-98 GB 22-30 1 12-16-01 Tenn W 26-20 10-11-04 GB W 48-27 11-02-08 Tenn W 19-16 OT 12-23-12 GB L 7-55 11-13-16 Tenn W 47-25

Sita W/I

Site W/L Score 12-27-20 GB 1 14-40 11-17-22 GB W 27-17

Total Points: Titans 341, Packers

Data

Longest Win Streak: 3 (last 2001-08) Longest Losing Streak: 2 (1992-98)

Site W/I Score

At Nissan Stadium: 3-0 At Lambeau Field: 5-3



vs. HOUSTON TEXANS

Date

Regular Season: 23-20 (Home 12-10, Away 11-10) • Playoffs: 0-0

Site W/I Score

Date	Site	VV/L	Score	Date	Site	VV/L	Score	Date	Site	VV/L	Score	Date	Sile i	/V/L	Score
11-10-02	Tenn	W	17-10	12-14-08	Hou	L	12-13	11-1-15	Hou	L	6-20	1-9-22	Hou	W	28-25
12-29-02	Hou	W	13-3	9-20-09	Tenn	L	31-34	12-27-15	Tenn	L	6-34	10-30-22	Hou	W	17-10
10-12-03	Tenn	W	38-17	11-23-09	Hou	W	20-17	10-2-16	Hou	L	20-27	12-24-22	Tenn	L	14-19
12-21-03	Hou	W	27-24	11-28-10	Hou	L	0-20	1-1-17	Tenn	W	24-17	12-17-23	Tenn	L	16-19 OT
10-17-04	Tenn	L	10-20	12-19-10	Tenn	W	31-17	10-1-17	Hou	L	14-57				
11-28-04	Hou	L	21-31	10-23-11	Tenn	L	7-41	12-3-17	Tenn	W	24-13	Total Poir	nts: Titai	ns 90	7, Texans 1,012
10-9-05	Hou	W	34-20	1-1-12	Hou	W	23-22	9-16-18	Tenn	W	20-17	Longest '	Win Str	eak:	7 (2005-08)
12-11-05	Tenn	W	13-10	9-30-12	Hou	L	14-38	11-26-18	Hou	L	17-34	Longest	Losing	Stre	ak: 5 (2014-16)
10-29-06	Tenn	W	28-22	12-2-12	Tenn	L	10-24	12-15-19	Tenn	L	21-24	At Nissar	Stadiu	ım: 1	12-10
12-10-06	Hou	W	26-20 OT	9-15-13	Hou	L	24-30 OT	12-29-19	Hou	W	35-14	At NRG S	tadium	ı: 11-	10
10-21-07	Hou	W	38-36	12-29-13	Tenn	W	16-10	10-18-20	Tenn	W	42-36 OT	Series Sv	veeps:	Titan	s (2002, 03, 05,
12-2-07	Tenn	W	28-20	10-26-14	Tenn	L	16-30	1-3-21	Hou	W	41-38	06, 07, 20); Texar	าร (2	004, 12, 14, 15)
9-21-08	Tenn	W	31-12	11-30-14	Hou	L	21-45	11-21-21	Tenn	L	13-22				

Date



vs. INDIANAPOLIS COLTS

Regular Season: 21-37 (Home 10-17, Away 11-20) • Playoffs: 1-0 (Home 0-0, Away 1-0)

Date	Site	W/L	Score	Date	Site	W/L	Score	Date	Site	W/L	Score	Date	Site	W/L	Score
10-11-70	Hou	L	20-24	12-7-03	Tenn	L	27-29	12-9-12	Ind	L	23-27	10-31-21	Ind	W	34-31 OT
11-4-73	Balt	W	31-27	9-19-04	Tenn	L	17-31	11-14-13	Tenn	L	27-30	10-2-22	Ind	W	24-17
11-1-76	Balt	L	14-38	12-5-04	Ind	L	24-51	12-1-13	Ind	L	14-22	10-23-22	Tenn	W	19-10
10-14-79	Balt	W	28-16	10-2-05	Tenn	L	10-31	9-28-14	Ind	L	17-41	10-8-23	Ind	L	16-23
9-21-80	Hou	W	21-16	12-4-05	Ind	L	3-35	12-28-14	Tenn	L	10-27	12-3-23	Tenn	L	28-31 OT
12-18-83	Balt	L	10-20	10-8-06	Ind	L	13-14	9-27-15	Tenn	L	33-35				
9-9-84	Hou	L	21-35	12-3-06	Tenn	W	20-17	1-3-16	Ind	L	24-30	Total Poi	nts: T	tans 1	,187, Colts
12-22-85	Ind	L	16-34	9-16-07	Tenn	L	20-22	10-23-16	Tenn	L	26-34	1,461			
11-23-86	Hou	W	31-17	12-30-07	Ind	W	16-10	11-20-16	Ind	L	17-24	Longest	Win S	treak:	5 (2020-22)
11-29-87	Ind	L	27-51	10-27-08	Tenn	W	31-21	10-16-17	Tenn	W	36-22	Longest	Losin	g Stre	ak: 11 (2011-
9-4-88	Ind	W	17-14 OT	12-28-08	Ind	L	0-23	11-26-17	Ind	W	20-16	16)			
9-23-90	Hou	W	24-10	10-11-09	Tenn	L	9-31	11-18-18	Ind	L	10-38	At Nissa	n Stad	ium:	7-15
9-13-92	Ind	W	20-10	12-06-09	Ind	L	17-27	12-30-18	Tenn	L	17-33	At RCA	ome:	5-8	
9-4-94	Ind	L	21-45	12-9-10	Tenn	L	28-30	9-15-19	Tenn	L	17-19	At Lucas	Oil S	adiur	n: 5-11
1-16-00	Ind	W	19-16 (Div)	1-2-11	Ind	L	20-23	12-1-19	Ind	W	31-17	Series S	weeps	: Titar	ns (2002, 17, 21,
11-3-02	Ind	W	23-15	10-30-11	Tenn	W	27-10	11-12-20	Tenn	L	17-34	22); Colts	(2003	3, 04, 0	05, 09, 10, 12,
12-8-02	Tenn	W	27-17	12-18-11	Ind	L	13-27	11-29-20	Ind	W	45-26	13, 14, 15	5, 16, 1	18, 23)
9-14-03	Ind	L	7-33	10-28-12	Tenn	L	13-19 OT	9-26-21	Tenn	W	25-16				



vs. JACKSONVILLE JAGUARS Regular Season: 33-24 (Home 18-10, Away 15-14) • Playoffs: 1-0 (Home 0-0, Away 1-0)

Date	Site	W/L	Score	Date	Site	W/L	Score	Date	Site	W/L	Score	Date	Site	W/L	Score
9-3-95	Jax	W	10-3	11-16-03	Tenn	W	10-3	12-30-12	Tenn	W	38-20	12-12-21	Tenn	W	20-0
10-1-95	Hou	L	17-16	9-26-04	Tenn	L	15-12	11-10-13	Tenn	L	27-29	12-11-22	Tenn	L	22-36
9-8-96	Jax	W	34-27	11-21-04	Jax	W	18-15	12-22-13	Jax	W	20-16	1-7-23	Jax	L	16-20
12-8-96	Hou	L	17-23	11-20-05	Tenn	L	28-31	10-12-14	Tenn	W	16-14	11-19-23	Jax	L	14-34
11-2-97	Tenn	L	24-30	1-1-06	Jax	L	13-40	12-18-14	Jax	L	13-21				
11-16-97	Jax	L	9-17	11-5-06	Jax	L	7-37	11-19-15	Jax	L	13-19	Total Poi	nts: Ti	tans 1	,250,
9-27-98	Tenn	L	22-27	12-17-06	Tenn	W	24-17	12-6-15	Tenn	W	42-39	1,106			
12-13-98	Jax	W	16-13	9-9-07	Jax	W	13-10	10-27-16	Tenn	W	36-22	Longest	Win S	treak	5 (20
9-26-99	Jax	W	20-19	11-11-07	Tenn	L	13-28	12-24-16	Jax	L	17-38	2001-03)			
12-26-99	Tenn	W	41-14	9-7-08	Tenn	W	17-10	9-17-17	Jax	W	37-16	Longest	Losing	g Stre	eak: 4
1-23-00	Jax	W	33-14 (Champ)	11-16-08	Jax	W	24-14	12-31-17	Tenn	W	15-10	At Nissa	n Stad	ium:	18-6
10-16-00	Tenn	W	27-13	10-4-09	Jax	L	17-37	9-23-18	Jax	W	9-6	At EverB	ank S	tadiu	m: 16-
11-26-00	Jax	L	13-16	11-1-09	Tenn	W	30-13	12-6-18	Tenn	W	30-9	Series S	weeps	: Titar	ns (199
9-23-01	Jax	L	6-13	10-18-10	Jax	W	30-3	9-19-19	Jax	L	7-20	08, 17, 18	3, 20, 2	21); Ja	aguars
11-4-01	Tenn	W	28-24	12-5-10	Tenn	L	6-17	11-24-19	Tenn	W	42-20	05, 22)			
10-13-02	Tenn	W	23-14	9-11-11	Jax	L	14-16	9-20-20	Tenn	W	33-30				
12-22-02	Jax	W	28-10	12-24-11	Tenn	W	23-17	12-13-20	Jax	W	31-10				
10-28-03	Jax	W	30-17	11-25-12	Jax	L	19-24	10-10-21	Jax	W	37-19				

~	
_	

vs. KANSAS CITY CHIEFS Regular Season: 24-28 (Home 14-10, Away 10-18) • Playoffs: 1-3 (Home 0-2, Away 1-1)

Date	Site	W/L	Score	Date	Site	W/L	Score	Date	Site	W/L	Score	Date	Site	W/L	Score
10-16-60	Hou	W	20-10	10-22-67	KC	W	24-19	11-03-85	Hou	W	23-20	12-26-10	KC	L	14-34
12-04-60	Dal	L	0-24	9-09-68	Hou	L	21-26	9-21-86	KC	L	13-27	10-6-13	Tenn	L	17-26
10-01-61	Dal	L	21-26	11-28-68	KC	L	10-24	10-09-88	Hou	W	7-6	9-7-14	KC	W	26-10
10-22-61	Hou	W	38-7	10-12-69	KC	L	0-24	11-26-89	KC	L	0-34	12-18-16	KC	W	19-17
10-28-62	Hou	L	7-31	11-08-70	KC	L	9-24	12-16-90	KC	W	27-10	1-6-18	KC	W	22-21 (WC)
11-04-62	Dal	W	14-6	9-26-71	Hou	L	16-20	9-16-91	Hou	W	17-7	11-10-19	Tenn	W	35-32
12-23-62	Hou	L	17-20 (AFL	11-18-73	KC	L	14-38	9-20-92	Hou	W	23-20	1-19-20	KC	L	24-35 (Champ)
			Champ)	9-29-74	Hou	L	7-17	9-12-93	Hou	W	30-0	10-24-21	Tenn	W	27-3
10-06-63	KC	L	7-28	11-02-75	KC	W	17-13	1-16-94	Hou	L	20-28 (Div)	11-6-22	KC	L	17-20 (OT)
10-27-63	Hou	W	28-7	11-27-77	Hou	W	34-20	12-18-94	KC	L	9-31				
10-04-64	KC	L	7-28	9-10-78	KC	W	20-17	11-19-95	KC	L	13-20	Total Poi	nts: Ti	tans 1	,046, Chiefs
11-22-64	Hou	L	19-28	9-16-79	Hou	W	20-6	9-01-96	Hou	L	19-20	1,208			
10-24-65	Hou	W	38-36	10-12-80	KC	L	20-21	9-10-00	Ten	W	17-14	Longest	Win St	reak:	4 (last 2014-19)
11-28-65	KC	L	21-52	11-15-81	KC	L	10-23	12-13-04	Ten	L	38-49	Longest	Losing	Stre	ak: 7 (1968-74)
10-30-66	KC	L	23-48	10-23-83	Hou	L	10-13	12-16-07	KC	W	26-17	At Nissaı	n Stad	ium: :	3-2
9-09-67	Hou	L	20-25	11-11-84	KC	W	17-16	10-19-08	KC	W	34-10	At Arrow	head \$	Stadiu	ım: 9-10

	CO.	D.	1
1	12	周	~
A	45	S.	

vs. LAS VEGAS RAIDERS Regular Season: 22-26 (Home 15-14, Away 7-12) • Playoffs: 0-4 (Home 0-0, Away 0-4)

1	-												
Date	Site	W/L	Score	Date	Site	W/L	Score	Date	Site	W/L	Score	Date	Site W/L Score
9-11-60	Oak	W	37-22	9-29-68	Hou	L	15-24	11-19-89	Hou	W	23-7	12-8-19	Oak W 42-21
9-25-60	Hou	L	13-14	9-14-69	Oak	L	17-21	9-1-91	Hou	W	47-17	9-25-22	Tenn W 24-22
9-9-61	Hou	W	55-0	12-21-69	Oak	L	7-56 (AFL Div)	10-30-94	LA	L	14-17		
12-17-61	Oak	W	47-16	11-14-71	Oak	L	21-41	8-31-97	Tenn	W	24-21 OT	Total Po	ints: Titans 1,177, Raiders
11-11-62	Oak	W	28-20	10-9-72	Hou	L	0-34	12-9-99	Tenn	W	21-14	1,243	
12-9-62	Hou	W	32-17	12-2-73	Hou	L	6-17	12-22-01	Oak	W	13-10	Longest	Win Streak: 4 (1961-62)
9-7-63	Hou	L	13-24	12-14-75	Oak	W	27-26	9-29-02	Oak	L	25-52	Longest	Losing Streak: 9 (1966-73)
12-22-63	Oak	L	49-52	9-26-76	Hou	L	13-14	1-19-03	Oak	L	24-41 (Champ)	At Nissa	n Stadium: 5-4
9-19-64	Hou	W	42-28	11-13-77	Oak	L	29-34	9-7-03	Tenn	W	25-20	At Oakla	nd Alameda Coliseum:
11-15-64	Oak	L	10-20	10-8-78	Oak	L	17-21	12-19-04	Oak	L	35-40	3-11	
9-26-65	Oak	L	17-21	11-11-79	Hou	W	31-17	10-30-05	Tenn	L	25-34	At Allegi	ant Stadium: 0-0
11-7-65	Hou	L	21-33	12-28-80	Oak	L	7-27 (WC)	10-28-07	Tenn	W	13-9	Series S	weeps: Titans (1961,62);
9-10-66	Hou	W	31-0	11-8-81	Hou	W	17-16	9-12-10	Tenn	W	38-13	Raiders (1963, 65)
11-6-66	Oak	L	23-38	9-11-83	LA	L	6-20	11-24-13	Oak	W	23-19		
12-10-67	Hou	L	7-19	9-2-84	Hou	L	14-24	11-29-15	Tenn	L	21-24		
12-31-67	Oak	L	7-40 (AFL	10-26-86	Hou	L	17-28	9-25-16	Tenn	L	10-17		
			Champ)	9-11-88	Hou	W	38-35	9-10-17	Tenn	L	16-26		



vs. LOS ANGELES CHARGERS Regular Season: 16-28-1 (Home 13-9, Away 3-19-1) • Playoffs: 3-1 (Home 1-0, Away 2-1)

Date	Site	W/L	Score	Date	Site	W/L	Score	Date	Site	W/L	Score	Total Points: Titans 1,042, Chargers
9-18-60	Hou	W	38-28	9-24-67	SD	L	3-13	9-30-90	SD	W	17-7	1,199
11-13-60	LA	L	21-24	12-16-67	Hou	W	17-24	9-27-92	Hou	W	27-0	Longest Win Streak: 4 (1961-62,
1-1-61	Hou	W	24-16 (AFL	9-21-68	SD	L	14-30	9-19-93	SD	L	17-18	1987-92)
			Champ)	11-27-69	Hou	L	17-21	9-13-98	Tenn	L	7-13	Longest Losing Streak: 9 (1993-
9-24-61	SD	L	24-34	10-25-70	SD	Τ	31-31	10-3-04	SD	L	17-38	2012)
12-3-61	Hou	W	33-13	12-19-71	Hou	W	49-33	9-17-06	SD	L	7-40	At Nissan Stadium: 3-2
12-24-61	SD	W	10-3 (AFL	11-26-72	SD	L	20-34	12-9-07	Tenn	L	17-23 OT	At Qualcomm Stadium: 3-13-1
			Champ)	9-15-74	Hou	W	21-14	1-6-08	SD	L	6-17 (WC)	At StubHub Center: 0-0
9-23-62	SD	W	42-17	9-28-75	Hou	W	33-17	12-25-09	Tenn	L	17-42	At SoFi Stadium: 0-1
11-25-62	Hou	W	33-27	10-17-76	SD	L	27-30	10-31-10	SD	L	25-33	*At Wembley Stadium: 0-1
12-1-63	SD	L	0-27	12-17-78	Hou	L	24-45	9-16-12	SD	L	10-38	Series Sweeps: Titans (1962); Char-
12-15-63	Hou	L	14-20	12-29-79	SD	W	17-14 (Div)	9-22-13	Tenn	W	20-17	gers (1963, 64, 65)
9-12-64	SD	L	21-27	9-16-84	SD	L	14-31	11-6-16	SD	L	35-43	
10-25-64	Hou	L	17-20	11-24-85	Hou	W	37-35	10-21-18	LA*	L	19-20	
10-3-65	SD	L	14-31	12-7-86	SD	L	0-27	10-20-19	Tenn	W	23-20	
12-12-65	Hou	L	26-37	12-6-87	Hou	W	33-18	12-18-22	LA	L	14-17	
12-4-66	Hou	L	22-28	9-17-89	SD	W	34-27	9-17-23	Tenn	W	27-24	



vs. LOS ANGELES RAMS

Regular Season: 6-7 (Home 3-4, Away 3-3) • Playoffs: 0-1 (Neutral Site 0-1)

Date	Site	W/L	Score	Date	Site	W/L	Score	Total Points: Titans 314, Rams 285
10-7-73	Hou	L	26-31	10-31-99	Tenn	W	24-21	Longest Win Streak: 2 (2009-13)
9-24-78	Hou	L	6-10	1-30-00	Atl	L	16-23 (SB 34)	Longest Losing Streak: 2 (last
9-6-81	LA	W	27-20	9-25-05	St.L	L	27-31	2000-05)
12-9-84	LA	L	16-27	12-13-09	Tenn	W	47-7	At Nissan Stadium: 2-1
9-13-87	Hou	W	20-16	11-3-13	StL	W	28-21	At Edward Jones Dome: 1-1
11-4-90	LA	L	13-17	12-24-17	Tenn	L	27-23	At L.A. Memorial Coliseum: 0-0
9-26-93	Hou	L	28-13	11-7-21	LAR	W	28-16	At SoFi Stadium: 1-0



vs. MIAMI DOLPHINS Regular Season: 18-21 (Home 9-8, Away 9-13) • Playoffs: 1-0 (Home 0-0, Away 1-0)

Date	Site	W/L	Score	Date	Site	W/L	Score	Date	Site	W/L	Score	Date	Site	W/L	Score
10-23-66	Hou	L	13-20	12-24-78	Mia	W	17-9 (WC)	9-9-01	Tenn	L	23-31	12-11-23	Mia	W	28-27
12-18-66	Mia	L	28-29	11-5-79	Mia	W	9-6	11-9-03	Tenn	W	31-7				
12-3-67	Hou	W	17-14	9-20-81	Hou	L	10-16	9-11-04	Mia	W	17-7	Total Poi	nts: Tita	ans 7	74, Dolphins
12-23-67	Mia	W	41-10	12-4-83	Hou	L	17-24	12-24-05	Mia	L	10-24	749			
9-14-68	Mia	W	24-10	10-14-84	Mia	L	10-28	9-24-06	Mia	L	10-13	Longest	Win St	reak:	3 (1967-68,
10-6-68	Hou	L	7-24	9-8-85	Hou	W	26-23	12-20-09	Tenn	W	27-24 OT	78-79)			
9-28-69	Hou	W	22-10	11-2-86	Mia	L	7-28	11-14-10	Mia	L	17-29	Longest	Losing	Stre	ak: 5 (1992-01
11-23-69	Mia	W	32-7	10-1-89	Hou	W	39-7	11-11-12	Mia	W	37-3	At Nissa	n Stadi	um: 3	3-2 `
9-27-70	Hou	L	10-20	10-20-91	Mia	W	17-13	10-18-15	Tenn	L	10-38	At Hard	Rock St	tadiu	m: 5-8
9-24-72	Mia	L	13-34	11-22-92	Mia	L	16-19	10-9-16	Mia	W	30-17	Series S	weeps:	Titan	ıs (1967, 69);
11-16-75	Hou	W	20-19	11-17-96	Hou	L	20-23	10-8-17	Mia	L	10-16	Dolphins	(1966)		, , ,,
10-2-77	Mia	L	7-27	9-7-97	Mia	L	13-16 OT	9-9-18	Mia	L	20-27	'	, ,		
11_20_78	Ноп	۱۸/	35_30	11_7_00	Mia	- 1	0_17	1_2_22	Tenn	۱۸/	3/1_3				



vs. MINNESOTA VIKINGS

Regular Season: 5-9 (Home 3-2, Away 2-7) • Playoffs: 0-0

I VIII	5											
Date	Site	W/L	Score	Date	Site	W/L	Score	Date	Site	W/L	Score	Total Points: Titans 219, Vikings 350
10-13-74	Min	L	10-51	10-8-95	Min	L	17-23	9-11-16	Ten	L	16-25	Longest Win Streak: 1 (last 2020)
12-21-80	Hou	W	20-16	12-26-98	Tenn	L	16-26	9-27-20	Min	W	31-30	Longest Losing Streak: 4 (1995-04)
10-16-83	Min	L	14-34	12-9-01	Min	L	24-42					At Nissan Stadium: 1-1
12-14-86	Hou	W	23-10	10-24-04	Min	L	3-20					At Metrodome: 1-6
9-10-89	Min	L	7-38	9-28-08	Tenn	W	30-17					At U.S. Bank Stadium: 1-0
11-15-92	Min	W	17-13	10-7-12	Min	L	7-30					



vs. NEW ENGLAND PATRIOTS Regular Season: 16-24-1 (Home 11-7, Away 5-17-1) • Playoffs: 2-2 (Home 0-0, Away 2-2)

Date	Site	W/L	Score	Date	Site	W/L	Score	Date	Site	W/L	Score	Date	Site	W/L	Score
11-25-60	NE	W	24-10	11-5-67	NE	L	7-18	10-18-87	Hou	L	7-21	11-11-18	Tenn	W	34-10
12-18-60	Hou	W	37-21	11-26-67	Hou	W	27-6	9-25-88	Hou	W	31-6	1-4-20	NE	W	20-13 (WC)
10-13-61	NE	Τ	31-31	10-13-68	NE	W	16-0	10-8-89	NE	L	13-23	11-28-21	NE	L	13-36
11-12-61	Hou	W	27-15	12-15-68	Hou	W	45-17	9-22-91	NE	L	20-24				
9-16-62	NE	L	21-34	11-2-69	NE	L	0-24	10-17-93	NE	W	28-14	Total Poi	nts: Ti	tans 9	004, Patriots
11-18-62	Hou	W	21-17	12-14-69	Hou	W	23-27	9-20-98	NE	L	16-27	1,118			
11-1-63	NE	L	3-45	11-7-71	NE	L	20-28	12-16-02	Tenn	W	24-7	Longest	Win S	treak:	4 (1975-80)
12-8-63	Hou	L	28-46	11-25-73	Hou	L	0-32	10-5-03	NE	L	30-38	Longest	Losing	Stre	ak: 6 (2003-15)
11-6-64	NE	L	24-25	9-21-75	NE	W	7-0	1-10-04	NE	L	14-17 (Div)	At Nissa	n Stad	ium:	2-2
11-29-64	Hou	L	17-34	11-12-78	NE	W	26-23	12-31-06	Tenn	L	23-40	At Gillett	e Stad	lium:	1-6
9-19-65	Hou	W	10-31	12-31-78	NE	W	31-14 (Div)	10-18-09	NE	L	0-59	Series S	weeps	: Titar	ns (1960, 68);
12-18-65	NE	L	14-42	11-10-80	Hou	W	38-34	9-9-12	Tenn	L	13-34	Patriots (1963, 6	64, 66)
9-25-66	NE	L	21-27	10-18-81	NE	L	10-38	12-20-15	NE	L	16-33				
11-13-66	Hou	L	14-38	11-28-82	NE	L	21-29	1-13-18	NE	L	14-35 (Div)				



vs. NEW ORLEANS SAINTS

Regular Season: 9-7-1 (Home 3-4-1, Away 6-3) • Playoffs: 0-0

Site	VV/L	Score
Hou	Т	13-13
NO	W	31-26
NO	W	17-12
Hou	L	24-27
Hou	L	10-27
NO	L	10-24
	Hou NO NO Hou Hou	Hou T NO W NO W Hou L Hou L

C:4- \A//I

Date	Site	VV/L	Score
10-21-90	Hou	W	23-10
9-5-93	NO	L	21-33
11-10-96	NO	W	31-14
10-17-99	NO	W	24-21
9-21-03	Tenn	W	27-12
9-24-07	NO	W	31-14

C:4- \M//

Date	Site	W/L	Score
12-11-11	Tenn	L	17-22
11-8-15	NO	W	34-28 OT
12-22-19	Tenn	L	28-38
11-14-21	Tenn	W	23-21
9-10-23	NO	L	15-16

Total Points: Titans 379, Saints 358 Longest Win Streak: 4 (1996-07) Longest Losing Streak: 3 (1981-87) At Nissan Stadium: 2-2

At Superdome: 6-3



vs. NEW YORK GIANTS

Regular Season: 6-7 (Home 3-4, Away 3-3) • Playoffs: 0-0

Date	Site	W/L	Score
9-16-73	NY	L	14-34
12-5-82	NY	L	14-17
12-8-85	Hou	L	14-35
12-21-91	NY	L	20-24
11-21-94	Hou	L	10-13

Date	Site	W/L	Score	
11-9-97	Tenn	W	10-6	
10-1-00	Tenn	W	28-14	
12-1-02	NY	W	32-29 OT	
11-26-06	Tenn	W	24-21	
9-26-10	NY	W	29-10	

Date	Site	W/L	Score
12-7-14	Tenn	L	7-36
12-16-18	NY	W	17-0
9-11-22	Ten	L	20-21

Total Points: Titans 239, Giants 260 Longest Win Streak: 5 (1997-10) Longest Losing Streak: 5 (1973-94) At Nissan Stadium: 2-2

At Giants Stadium: 1-2 At MetLife Stadium: 2-0



vs. NEW YORK JETS

Regular Season: 24-20-1 (Home 18-7, Away 6-13-1) • Playoffs: 1-0 (Home 1-0, Away 0-0)

10-9-60	Hou	W	27-21	
10-23-60	NY	W	42-28	
11-19-61	Hou	W	49-13	
12-10-61	NY	W	48-21	
10-14-62	Hou	W	56-17	
12-15-62	NY	W	44-10	
9-22-63	NY	L	17-24	
11-10-63	Hou	W	31-27	
10-17-64	NY	L	21-24	
12-13-64	Hou	W	33-17	
9-12-65	Hou	W	27-21	
11-21-65	NY	L	14-41	
9-18-66	NY	L	13-52	
10-16-66	Hou	W	24-0	

Site W/L Score

Date	Site	W/L	Score
10-15-67	NY	Т	28-28
10-20-68	Hou	L	14-20
11-10-68	NY	L	7-26
10-20-69	NY	L	17-26
12-6-69	Hou	L	26-34
10-1-72	Hou	W	26-20
11-3-74	NY	W	27-22
9-18-77	Hou	W	20-0
10-28-79	Hou	W	27-24
11-23-80	NY	L	28-31 OT
9-27-81	NY	L	17-33
11-18-84	Hou	W	31-20
9-18-88	NY	L	3-45
10-28-90	Hou	L	12-17

Date	Site	W/L	Score
10-13-91	NY	W	23-20
12-29-91	Hou	W	17-10 (WC)
1-2-94	Hou	W	24-0
12-24-94	Hou	W	24-10
12-17-95	Hou	W	23-6
12-1-96	NY	W	35-10
11-22-98	Tenn	L	3-24
12-1-03	NY	L	17-24
9-10-06	Tenn	L	16-23
12-23-07	Tenn	W	10-6
11-23-08	Tenn	L	13-34
9-27-09	NY	L	17-24
12-17-12	Tenn	W	14-10
10-6-13	Tenn	W	38-13

Date	Site	W/L	Score
12-14-14	Tenn	L	11-16
12-13-15	NYJ	L	8-30
12-2-18	Tenn	W	26-22
10-3-21	NYJ	L	24-27 OT

Total Points: Titans 1,072, Jets 971 Longest Win Streak: 6 (last 1991-

Longest Losing Streak: 4 (1968-69) At Nissan Stadium: 4-3 At Giants Stadium: 2-3 At MetLife Stadium: 0-2 Series Sweeps: Titans (1960, 61,

62); Jets (1968, 69)



vs. PHILADELPHIA EAGLES

Regular Season: 5-8 (Home 3-3, Away 2-5) • Playoffs: 0-0

Date	Site	W/L	Score	
11-12-72	Hou	L	17-18	
12-16-79	Hou	L	20-26	
12-19-82	Phi	L	14-35	
10-2-88	Phi	L	23-32	
12-2-91	Hou	L	6-13	

Date	Site	W/L	Score	
10-24-94	Phi	L	6-21	
12-3-00	Phi	W	15-13	
9-8-02	Tenn	W	27-24	
11-19-06	Phi	W	31-13	
10-24-10	Tenn	W	37-19	

Date	Site	W/L	Score
11-23-14	Phi	L	24-43
9-30-18	Ten	W	26-23
12-4-22	Phi	L	10-35

Total Points: Titans 256, Eagles 315 Longest Win Streak: 4 (2000-10) Longest Losing Streak: 6 (1972-94) At Nissan Stadium: 3-0 At Lincoln Financial Field: 1-2



Date

vs. PITTSBURGH STEELERS

Date

Regular Season: 31-46 (Home 19-19, Away 12-27) • Playoffs: 1-3 (Home 1-1, Away 0-2)

9-20-70	Pitt	W	19-7
10-18-70	Hou	L	3-7
10-24-71	Pitt	L	16-23
12-5-71	Hou	W	29-3
10-15-72	Pitt	L	7-24
12-10-72	Hou	L	3-9
9-30-73	Hou	L	7-36
12-9-73	Pitt	L	7-33
10-6-74	Hou	L	7-13
12-1-74	Pitt	W	13-10
11-9-75	Pitt	L	17-24
11-24-75	Hou	L	9-32
11-21-76	Pitt	L	16-32
12-11-76	Hou	L	0-21
10-9-77	Hou	W	27-10
10-23-77	Pitt	L	10-27
10-23-78	Pitt	W	24-17
12-3-78	Hou	L	3-13
1-7-79	Pitt	L	5-34 (Champ)
9-9-79	Pitt	L	7-38
12-10-79	Hou	W	20-17
1-6-80	Pitt	L	13-27 (Champ)
9-7-80	Pitt	L	17-31

Site W/L Score

12-4-80	Hou	W	6-0
10-26-81	Pitt	L	13-26
12-20-81	Hou	W	21-20
11-21-82	Hou	L	10-24
9-18-83	Hou	L	28-40
10-2-83	Pitt	L	10-17
11-4-84	Pitt	L	7-35
12-2-84	Hou	W	23-20 OT
9-22-85	Pitt	L	0-20
11-17-85	Hou	L	7-30
9-28-86	Hou	L	16-22 OT
11-16-86	Pitt	L	10-21
11-15-87	Pitt	W	23-3
12-20-87	Hou	W	24-16
10-16-88	Pitt	W	34-14
12-4-88	Hou	L	34-37
10-22-89	Hou	W	27-0
12-3-89	Pitt	W	23-16
12-31-89	Hou	L	26-23 OT (WC)
9-16-90	Pitt	L	9-20
12-30-90	Hou	W	34-14
11-24-91	Pitt	L	14-26
12-8-91	Hou	W	31-6
			'

Site W/L Score

Date	Site	W/L	Score
9-6-92	Hou	VV/L	24-29
11-1-92	Pitt	Ī	20-21
11-28-93	Hou	W	23-3
12-19-93	Pitt	W	26-17
10-3-94	Pitt	L	14-30
11-6-94	Hou	Ī	9-12 OT
9-10-95	Hou	Ĺ	17-34
12-3-95	Pitt	Ĺ	7-21
9-29-96		Ĺ	16-30
10-20-96		W	23-13
9-28-97	Pitt	L	24-37
12-21-97	Tenn	W	16-6
11-1-98	Pitt	W	41-31
11-15-98		W	23-14
11-21-99	Tenn	W	16-10
1-2-00	Pitt	W	47-36
9-24-00	Pitt	W	23-20
11-5-00	Tenn	W	9-7
10-29-01	Pitt	ï	7-34
11-25-01	Tenn	Ĺ	24-34
11-17-02	Tenn	W	31-23
1-11-03	Tenn	W	34-31 OT (Div)
9-28-03	Pitt	W	30-13
	-	-	

Date	Site	W/L	Score
9-11-05	Pitt	L	7-34
12-21-08	Tenn	W	31-14
9-10-09	Pitt	L	10-13 OT
9-19-10	Tenn	L	11-19
10-9-11	Pitt	L	17-38
10-11-12	Tenn	W	26-23
9-8-13	Pit	W	16-9
11-17-14	Tenn	L	24-27
11-16-17	Pit	L	17-40
10-25-20	Tenn	L	24-27
12-19-21	Pit	L	13-19
11-2-23	Pit	L	16-20

Total Points: Titans 1,406, Steelers

Longest Win Streak: 7 (1997-00) Longest Losing Streak: 5 (last 1994-96)

At Nissan Stadium: 6-4

At Heinz Field: 2-6 Series Sweeps: Titans (1987, 89, 93, 98, 99, 00); Steelers (1972, 73, 75, 76, 83, 85, 86, 92, 94, 95, 01)



vs. SAN FRANCISCO 49ERS

Regular Season: 6-9 (Home 3-5, Away 3-4) • Playoffs: 0-0

Date	Site	W/L	Score	
11-15-70	Hou	L	20-30	
12-7-75	SF	W	27-13	
9-17-78	Hou	W	20-19	
12-13-81	SF	L	6-28	
10-21-84	Hou	L	21-34	
11-8-87	SF	- 1	20-27	

Date	Site	W/L	Score	
10-7-90	Hou	L	21-24	
12-25-93	SF	W	10-7	
10-27-96	Hou	L	9-10	
10-3-99	SF	L	22-24	
11-27-05	Tenn	W	33-22	
11-8-09	SF	W	34-27	

Date	Site	W/L	Score
10-20-13	Tenn	L	17-31
12-17-17	SF	L	23-25
12-23-21	Tenn	W	20-17

Total Points: Titans 303, 49ers 338 Longest Win Streak: 2 (1975-78, 2005-09)

Longest Losing Streak: 4 (1981-90) At Nissan Stadium: 2-1

At Candlestick Park: 3-3 At Levi's Stadium: 0-1



vs. SEATTLE SEAHAWKS

Regular Season: 7-11 (Home 4-4, Away 3-7) • Playoffs: 1-0 (Home 1-0, Away 0-0)

Date	Site	VV/L	Score
11-20-77	Sea	W	22-10
10-21-79	Sea	L	14-34
10-5-80	Hou	L	7-26
10-11-81	Hou	W	35-17
9-19-82	Hou	W	23-21
1-3-88	Hou	W	23-20 OT (WC)
11-13-88	Sea	- 1	24-27

Date	Site	W/L	Score
12-2-90	Sea	L	10-13 OT
11-7-93	Hou	W	24-14
12-11-94	Hou	L	14-16
11-3-96	Sea	L	16-23
10-5-97	Sea	L	13-16
11-29-98	Sea	L	18-20
12-18-05	Tenn	L	24-28

Date	Site	W/L	Score
1-3-10	Sea	W	17-13
10-13-13	Sea	L	13-20
9-24-17	Tenn	W	33-27
9-19-21	Sea	W	33-30 OT

Total Points: Titans 380, Seahawks

395

Longest Win Streak: 3 (1981-87) Longest Losing Streak: 5 (1994-05)

At Nissan Stadium: 1-2 At CenturyLink Field: 1-1 At Lumen Field: 1-0



vs. TAMPA BAY BUCCANEERS

Regular Season: 10-3 (Home 8-0, Away 2-3) • Playoffs: 0-0

Date	Site	W/L	Score	<u>D</u>
9-12-76	Hou	W	20-0	10
10-19-80	Hou	W	20-14	12
11-27-83	TB	L	24-33	10
12-10-89	Hou	W	20-17	11
10-29-95	Hou	W	19-7	9-
11-8-98	TB	W	31-22	10

Date	Site	¥∀/∟	Score
10-14-01	Tenn	W	31-28 OT
12-28-03	Tenn	W	33-13
10-14-07	TB	L	10-13
11-27-11	Tenn	W	23-17
9-13-15	TB	W	42-14
10-27-19	Tenn	W	27-23

Site W/L Score 11-12-23 TB L 6-20

Total Points: Titans 306, Buccaneers

Longest Win Streak: 5 (1989-03) Longest Losing Streak: 1 (1983,

2007, 2023)

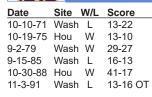
At Nissan Stadium: 4-0

At Raymond James Stadium: 2-2



vs. WASHINGTON COMMANDERS

Regular Season: 8-6 (Home 4-2, Away 4-4) • Playoffs: 0-0



Date	Site	W/L	Score
10-19-97	Tenn	W	28-14
10-30-00	Wash	W	27-21
10-6-02	Tenn	L	14-31
10-15-06	Wash	W	25-22
11-21-10	Tenn	L	16-19 OT
10-20-14	Wash	L	17-19

Date	Site	W/L	Score
12-22-18	Tenn	W	25-16
10-9-22	Was	W	21-17

Total Points: Titans 295, Commanders 267

Longest Win Streak: 2 (current, last

1997-00)

Longest Losing Streak: 2 (2010-14)

At Nissan Stadium: 1-2 At Fedex Field: 3-1



TITANS ALL-TIME FIRST-ROUND DRAFT PICKS

					<u> </u>				
Year	Pick	Player	Pos.	College	Year	Pick	Player	Pos.	College
2023	11	Peter Skoronski	OL	Northwestern	1987	3	Alonzo Highsmith	RB	Miami (Fla.)
2022	18	Treylon Burks	WR	Arkansas		20	Haywood Jeffires	WR	North Carolina State
2021	22	Caleb Farley	CB	Virginia Tech	1986	3	Jim Everett	QB	Purdue
2020	29	Isaiah Wilson	Т	Georgia	1985	3	Ray Childress	DE	Texas A&M
2019	19	Jeffery Simmons	DT	Mississippi State		11	Richard Johnson	DB	Wisconsin
2018	22	Rashaan Evans	LB	Alabama	1984	2	Dean Steinkuhler	Т	Nebraska
2017	5	Corey Davis	WR	Western Michigan	1983	9	Bruce Matthews	G	Southern California
	18	Adoree' Jackson	CB	Southern California	1982	8	Mike Munchak	G	Penn State
2016	8	Jack Conklin	Т	Michigan State	1981		(none)		
2015	2	Marcus Mariota	QB	Oregon	1980		(none)		
2014	11	Taylor Lewan	Т	Michigan	1979		(none)		
2013	10	Chance Warmack	G	Alabama	1978	1	Earl Campbell	RB	Texas
2012	20	Kendall Wright	WR	Baylor	1977	11	Morris Towns	Т	Missouri
2011	8	Jake Locker	QB	Washington	1976		(none)		
2010	16	Derrick Morgan	DE	Georgia Tech	1975	6	Robert Brazile	LB	Jackson State
2009	30	Kenny Britt	WR	Rutgers		15	Don Hardeman	RB	Texas A&M-Kingsville
2008	24	Chris Johnson	RB	East Carolina	1974		(none)		_
2007	19	Michael Griffin	DB	Texas	1973	1	John Matuszak	DE	Tampa
2006	3	Vince Young	QB	Texas		14	George Amundson	RB	Iowa State
2005	6	Pacman Jones	CB	West Virginia	1972	6	Greg Sampson	DE	Stanford
2004		(none)		9	1971	3	Dan Pastorini	QB	Santa Clara
2003	28	Andre Woolfolk	CB	Oklahoma	1970	14	Doug Wilkerson	G	North Carolina Central
2002	15	Albert Haynesworth	DT	Tennessee	1969	15	Ron Pritchard	LB	Arizona State
2001		(none)			1968		(none)		
2000	30	Keith Bulluck	LB	Syracuse	1967	5	George Webster	LB	Michigan State
1999	16	Jevon Kearse	DE	Florida		23	Tom Regner	G	Notre Dame
1998	16	Kevin Dyson	WR	Utah	1966		Tommy Nobis	LB	Texas
1997	18	Kenny Holmes	DE	Miami (Fla.)	1965		Lawrence Elkins	TE	Baylor
1996	14	Eddie George	RB	Ohio State	1964		Scott Appleton	DT	Texas
1995	3	Steve McNair	QB	Alcorn State	1963		Danny Brabham	LB	Arkansas
1994	26	Henry Ford	DE	Arkansas	1962		Ray Jacobs	DT	Howard Payne
1993	13	Brad Hopkins	Т	Illinois	1961		Mlke Ditka	TE	Pittsburgh
1992		(none)			1960		Billy Cannon	HB	Loiusiana State
1991		(none)					,		
1990	15	Lamar Lathon	LB	Houston					
1989	23	David Williams	Т	Florida					
1988	22	Lorenzo White	RB	Michigan State					
				3					



The Titans drafted Jeffery Simmons in the first round of the 2019 NFL Draft.

ALL-TIME DRAFT SELECTIONS

2023

Rd.	Pick	Player	Pos.	College
1	11	Peter Skoronski	OL	Northwestern
2a	33	Will Levis	QB	Kentucky
2b	41	(Traded to Arizona)		
3a	72	(Traded to Arizona)		
3b	81	Tyjae Spears	RB	Tulane
4	110	(Traded to Atlanta)		
5	147	Josh Whyle	TE	Cincinnati
6a	186	Jaelyn Duncan	OL	Maryland
6b	189	(Traded to L.A. Rams)		
7	228	Colton Dowell	WR	Tennessee-Martin

Draft Notes

General Manager: Ran Carthon

- \bullet 2a, 3b Picks acquired from Arizona for 2b, 3a and a third-round pick in 2024
- 4 Pick traded to Atlanta in 2021 (see 2022, 2b)
- 6a Pick acquired from Atlanta in 2021 (see 2022, 2b)
- 6b Pick traded to L.A. Rams in 2022 for WR Robert Woods

2022

LVLL				
Rd.	Pick	Player	Pos.	College
1a	18	Treylon Burks	WR	Arkansas
1b	26	(Traded to N.Y. Jets)		
2a	35	Roger McCreary	CB	Auburn
2b	58	(Traded to Atlanta)		
3a	69	Nicholas Petit-Frere	OL	Ohio State
3b	86	Malik Willis	QB	Liberty
3c	90	(Traded to Las Vegas)		
3d	101	(Traded to N.Y. Jets)		
4a	131	Hassan Haskins	RB	Michigan
4b	143	Chig Okonkwo	TE	Maryland
5a	163	Kyle Philips	WR	UCLA
5b	169	(Traded to Las Vegas)		
6a	204	Theo Jackson	S	Tennessee
6b	219	Chance Campbell	LB	Mississippi
7	247	(Traded to Miami)		

Draft Notes

General Manager: Jon Robinson

- 4b, 6b Awarded as a compensatory selections
- 1a, 3d Picks acquired from Philadelphia for WR A.J. Brown
- 2b Pick traded in 2021 with a fourth-round pick in 2023 to Atlanta for WR Julio Jones and a sixth-round pick in 2023
- 2a, 3a, 5a Picks acquired from N.Y. Jets for 1b, 3d
- 3b Pick acquired from Las Vegas for 3c and 5b
- 7 Pick traded with T Isaiah Wilson to Miami in 2021 (see 2021 7a)

2021

Rd.	Pick	Player	Pos.	College
1	22	Caleb Farley	CB	Virginia Tech
2	53	Dillon Radunz	Τ	North Dakota State
3a	85	(Traded to Green Bay)		
3b	92	Monty Rice	ILB	Georgia
3c	100	Elijah Molden	CB	Washington
4a	109	Dez Fitzpatrick	WR	Louisville
4b	126	(Traded to Carolina)		
4c	135	Rashad Weaver	OLB	Pittsburgh
5	166	(Traded to Carolina)		
6a	185	(Traded to L.A. Chargers)		
6b	205	Racey McMath	WR	Louisiana State
6c	215	Brady Breeze	S	Oregon
7a	232	(Traded to Carolina)		
7b	249	(Traded to L.A. Rams)		

Draft Notes

General Manager: Jon Robinson

- 3b, 4c Picks acquired from Green Bay for 3a
- 3c Awarded as a compensatory selection
- 4a Pick acquired from Carolina for 4b, 5 and 7a
- 6a Pick acquired from Jacksonville in 2020 for OLB Kamalei Correa

and 7b; traded to L.A. Chargers in 2020 for CB Desmond King II

- 6c Pick acquired from Kansas City in 2020 (see 2020, 7b)
- 7a Pick acquired from Miami for T Isaiah Wilson and a seventh-round choice in 2022; traded with 4b and 5 to Carolina for 4a
- 7b Pick and OLB Kamalei Correa traded to Jacksonville in 2020 for 6a

2020

Rd.	Pick	Player	Pos.	College
1	29	Isaiah Wilson	Т	Georgia
2	61	Kristian Fulton	CB	Louisiana State
3	93	Darrynton Evans	RB	Appalachian State
4	135	(Traded to Miami)		
5	174	Larrell Murchison	DL	North Carolina State
6	208	(Traded to Green Bay)		
7a	224	Cole McDonald	QB	Hawaii
7b	237	(Traded to Kansas City)		
7c	243	Chris Jackson	DB	Marshall

Draft Notes

General Manager: Jon Robinson

- 4 Pick traded to Miami in 2019 (see 2019, 6a)
- 6 Pick traded to Green Bay in 2019 for OLB Reggie Gilbert
- 7a Pick acquired in a 2019 trade with Cleveland for WR Taywan Taylor
- 7b Pick acquired in a trade with Denver for DT Jurrell Casey and then traded to Kansas City for a sixth-round choice in 2021

2019

Rd.	Pick	Player	Pos.	College
1	19	Jeffery Simmons	DT	Mississippi State
2	51	A.J. Brown	WR	Mississippi
3	82	Nate Davis	OL	Charlotte
4a	116	Amani Hooker	DB	lowa
4b	121	(Traded to N.Y. Jets)		
5a	157	(Traded to N.Y. Jets)		
5b	168	D'Andre Walker	OLB	Georgia
6a	188	David Long	LB	West Virginia
6b	191	(Traded to Baltimore)		-
7	233	(Traded to Miami)		

Draft Notes

General Manager: Jon Robinson

- 4a, 5b Picks acquired in a trade with N.Y. Jets for 4b and 5a
- 6a Pick and QB Ryan Tannehill acquired in a trade with Miami for a seventh-round pick (233 overall) and a fourth-round pick in 2020
- 6b Pick acquired in a trade with Baltimore for LB Kamalei Correa

2018

Rd.	Pick	Player	Pos.	College
1a	22	Rashaan Evans	LB	Alabama
1b	25	(traded to Baltimore)		
2a	41	Harold Landry	OLB	Boston College
2b	57	(traded to Oakland)		
3	89	(traded to Oakland)		
4	125	(traded to Baltimore)		
5a	152	Dane Cruikshank	DB	Arizona
5b	162	(traded to Baltimore)		
6a	199	Luke Falk	QB	Washington State
6b	215	(acquired from Baltimore	and trad	ed back to Baltimore)
7	243	(traded to Kansas City)		

Draft Notes

General Manager: Jon Robinson

- 1a, 6b Picks acquired in a trade with Baltimore for 1b and 4 (6b later traded back to Baltimore)
- 2a Pick acquired in a trade with Oakland for 2b and 3
- 5a Pick acquired in a trade with Baltimore for 5b and 6b (6b originally traded from Baltimore to Tennessee before being traded back to Baltimore)
- 7 Pick traded to Kansas City in 2017 for defensive lineman David King

ALL-TIME DRAFT SELECTIONS

2017

2017				
Rd.	Pick	Player	Pos.	College
1a	5	Corey Davis	WR	Western Michigan
1b	18	Adoree' Jackson	CB	Southern California
2	52	(traded to Cleveland)		
3a	72	Taywan Taylor	WR	Western Kentucky
3b	83	(traded to New England)		
3c	100	Jonnu Smith	TE	Florida International
4	124	(Traded to New England)		
5a	155	Jayon Brown	LB	UCLA
5b	164	(Traded to Philadelphia)		
6a	200	(Traded to N.Y. Giants)		
6b	203	(Traded to Denver)		
6c	207	(Traded to Cincinnati)		
6d	214	(Traded to Philadelphia)		
6e	217	Corey Levin	OL	Chattanooga
7a	227	Josh Carraway	OLB	Texas Christian
7b	236	Brad Seaton	Т	Villanova
7c	241	Khalfani Muhammad	RB	California

Draft Notes

General Manager: Jon Robinson

- 2 Pick traded to Cleveland during 2016 draft (see 2016, 1b)
- 3a, 6a Picks acquired in a trade with New England for 3b and 4
- 3c Compensatory selection; acquired in a trade with the Los Angeles Rams during the 2016 draft (see 2016, 1a)
- 5a Pick acquired in a trade with Philadelphia for 5b, 6d
- 6b Pick traded to Denver during 2016 draft (see 2016, 5b)
- 6c, 7c Picks acquired in a trade with the N.Y. Giants for 6a
- 6d Pick acquired in a trade with Atlanta in 2015 (see 2016, 6c)
- 6e, 7a Picks acquired in a trade with Cincinnati for 6c

2016

Rd.	Pick	Player	Pos.	College
1a	1	(traded to Los Angeles F	Rams)	•
1b	8	Jack Conklin	Τ	Michigan State
1c	15	(traded to Cleveland)		
2a	33	Kevin Dodd	OLB	Clemson
2b	43	Austin Johnson	DL	Penn State
2c	45	Derrick Henry	RB	Alabama
3a	64	Kevin Byard	S	Middle Tennessee State
3b	76	(traded to Cleveland)		
4a	100	(traded to Philadelphia)		
4b	113	(traded to Los Angeles F	Rams)	
5a	140	Tajae Sharpe	WR	Massachusetts
5b	157	LeShaun Sims	CB	Southern Utah
6a	176	(traded to Denver)		
6b	177	(traded to Los Angeles F	Rams)	
6c	193	Sebastian Tretola	G	Arkansas
7a	222	Aaron Wallace	OLB	UCLA
7b	253	Kalan Reed	CB	Southern Mississippi

Draft Notes

General Manager: Jon Robinson

- 1b, 6a Picks acquired in a trade with Cleveland for 1c, 3b and a 2017 second-round choice
- 1c, 2b, 2c, 3b Picks and 2017 first-round and third-round choices acquired in a trade with the L.A. Rams for 1a, 4b and 6b
- 4b Pick acquired in a trade with Philadelphia for 4a and RB DeMarco Murray
- 5b, 7b Picks acquired in a trade with Denver for 6a and a 2017 sixth-round choice
- \bullet 6c Pick and a 2017 sixth-round choice acquired in 2015 from Atlanta for G Andy Levitre.

2015

Rd.	Pick	Player	Pos.	College
1	2	Marcus Mariota	QB	Oregon
2a	33	(traded to New York Gian	ts)	
2b	40	Dorial Green-Beckham	WR	Oklahoma
3	66	Jeremiah Poutasi	OL	Utah
4a	100	Angelo Blackson	DE	Auburn

4b 5	108 138	Jalston Fowler David Cobb	FB RB	Alabama Minnesota
6a	177	Deiontrez Mount	OLB	Louisville
6b	208	Andy Gallik	С	Boston College
7a	219	(traded to New England)		
7b	245	Tre McBride	WR	William & Mary

Draft Notes

General Manager: Ruston Webster

- 2b, 4b, 7 Picks acquired from New York Giants for 2a.
- 6b Pick acquired in 2014 from New England for LB Akeem Ayers and 7a.

2014

Rd.	Pick	Player	Pos.	College
1	11	Taylor Lewan	Τ	Michigan
2a	42	(traded to Philadelphia)		-
2b	54	Bishop Sankey	RB	Washington
3	77	(traded to San Francisco)		
4a	112	DaQuan Jones	DL	Penn State
4b	122	Marqueston Huff	DB	Wyoming
5	151	Avery Williamson	LB	Kentucky
6a	178	Zach Mettenberger	QB	Louisiana State
6b	186	(traded to Washington)		
7	228	(traded to Washington)		

Draft Notes

General Manager: Ruston Webster

- 2b, 4b Picks acquired in trade with Philadelphia for 2a.
- 3 Pick traded to San Francisco during 2013 draft (see 2013, 2a).
- 6a Pick acquired in trade with Washington for 6b and 7.

2013

Rd.	Pick	Player	Pos.	College
1	10	Chance Warmack	G	Alabama
2a	34	Justin Hunter	WR	Tennessee
2b	40	(traded to San Francisco)		
3a	70	Blidi Wreh-Wilson	CB	Connecticut
3b	97	Zaviar Gooden	LB	Missouri
4	107	Brian Schwenke	С	California
5	142	Lavar Edwards	DE	Louisiana State
6a	176	(traded to Minnesota)		
6b	202	Khalid Wooten	CB	Nevada
7a	216	(traded to San Francisco)		
7b	248	Daimion Stafford	S	Nebraska

Draft Notes

General Manager: Ruston Webster

- 2a Pick acquired in trade with San Francisco for 2b, 7a and a third-round pick in 2014.
- 6a Pick traded to Minnesota in 2012 for a seventh-round pick in 2012.
- 3b, 6b, 7b Awarded as compensatory selections

2012

Rd.	Pick	Player	Pos.	College
1	20	Kendall Wright	WR	Baylor
2	52	Zach Brown	LB	North Carolina
3	82	Mike Martin	DT	Michigan
4	115	Coty Sensabaugh	CB	Clemson
5a	145	Taylor Thompson	TE	Southern Methodist
5b	155	(traded to Miami)		
6	190	Markelle Martin	S	Oklahoma State
7a	211	Scott Solomon	DE	Rice
7b	227	(traded to Miami)		

Draft Notes

General Manager: Ruston Webster

- 5a Pick acquired in trade with Miami for 5b and 7b
- \bullet 7a Pick acquired in trade with Minnesota for a sixth-round choice in 2013

ALL-TIME DRAFT SELECTIONS

2011

Rd.	Pick	Player	Pos.	College
1	8	Jake Locker	QB	Washington
2	39	Akeem Ayers	LB	UCLA
3	77	Jurrell Casey	DT	Southern California
4a	109	Colin McCarthy	LB	Miami (Fla.)
4b	130	Jamie Harper	RB	Clemson
5	142	Karl Klug	DL	lowa
6	175	Byron Stingily	Τ	Louisville
7a	212	Zach Clayton	DT	Auburn
7b	251	Tommie Čampbell	DB	California (Pa.)

Draft Notes

General Manager: Mike Reinfeldt

• 4b, 7b - Awarded as compensatory selections

2010

Pick	Player	Pos.	College
16	Derrick Morgan	DE	Georgia Tech
47	(traded to New England)		
77	Damian Williams	WR	Southern California
97	Rennie Curran	LB	Georgia
104	Alterraun Verner	CB	UCLA
111	(traded to Seattle)		
148	Robert Johnson	S	Utah
176	Rusty Smith	QB	Florida Atlantic
185	(traded to Seattle)		
207	Myron Rolle	S	Florida State
222	Marc Mariani	WR	Montana
241	David Howard	DT	Brown
	16 47 77 97 104 111 148 176 185 207 222	16 Derrick Morgan 47 (traded to New England) 77 Damian Williams 97 Rennie Curran 104 Alterraun Verner 111 (traded to Seattle) 148 Robert Johnson 176 Rusty Smith 185 (traded to Seattle) 207 Myron Rolle 222 Marc Mariani	16 Derrick Morgan DE 47 (traded to New England) 77 Damian Williams WR 97 Rennie Curran LB 104 Alterraun Verner CB 111 (traded to Seattle) 148 Robert Johnson S 176 Rusty Smith QB 185 (traded to Seattle) 207 Myron Rolle S 222 Marc Mariani WR

Draft Notes

General Manager: Mike Reinfeldt

- 3b, 6c, 7b Awarded as compensatory selections
- 2 Traded to New England in 2009 (see 2009 3a)
- 4a, 6a Picks acquired in trade with Seattle for RB LenDale White, DT Kevin Vickerson, 4b and 6b

2009

Rd.	Pick	Player	Pos.	College
1	30	Kenny Britt	WR	Rutgers
2	62	Sen'Derrick Marks	DT	Auburn
3a	89	Jared Cook	TE	South Carolina
3b	94	Ryan Mouton	CB	Hawaii
4a	130	Gerald McRath	LB	Southern Mississippi
4b	135	Troy Kropog	T/G	Tulane
5a	166	(Traded to Dallas)		
5b	173	Javon Ringer	RB	Michigan State
6a	203	Jason McCourty	CB	Rutgers
6b	206	Dominique Edison	WR	Stephen F. Austin
7a	239	Ryan Durand	G	Syracuse
7b	242	Nick Schommer	S	North Dakota State

Draft Notes

General Manager: Mike Reinfeldt

- 4b, 5b, 6b, 7b Awarded as compensatory selections
- \bullet 3a Pick acquired in trade with New England for second round pick in 2010
- 5a Pick traded to Dallas (see 2008 4c)

2008

Rd.	Pick	Player	Pos.	College
1	24	Chris Johnson	RB	East Carolina
2	54	Jason Jones	DL	Eastern Michigan
3	85	Craig Stevens	TE	California
4a	103	William Hayes	DE	Winston-Salem State
4b	124	(Traded to Washington)		
4c	126	Lavelle Hawkins	WR	California
4d	134	Stanford Keglar	LB	Purdue
5	157	(Traded to Washington)		
6	189	(Traded to Seattle)		
7	229	Cary Williams	CB	Washburn

Draft Notes

General Manager: Mike Reinfeldt

• 4d - Awarded as compensatory selection

- 4a Pick acquired in trade with Washington for fourth round pick (#124 overall) and fifth round pick (#157 overall).
- 4b Traded to Washington (see 4a)
- 4c Pick acquired in trade with Dallas for Pacman Jones
- 5 Pick traded to Washington (see 4a)
- 6 Pick traded to Seattle for Bryce Fisher

2007

Rd.	Pick	Player	Pos.	College
1	19	Michael Griffin	S	Texas
2	50	Chris Henry	RB	Arizona
3	80	Paul Williams	WR	Fresno State
4a	115	Leroy Harris	G/C	North Carolina State
4b	128	Chris Davis	WR	Florida State
5	152	Antonio Johnson	DT	Mississippi State
6a	188	Joel Filani	WR	Texas Tech
6b	204	Jacob Ford	DE	Central Arkansas
6c	206	Ryan Smith	CB	Florida
7	223	Mike Otto	Т	Purdue

Draft Notes

General Manager: Mike Reinfeldt

- 4b Pick acquired in trade with Baltimore for Steve McNair in 2006.
- 6b Pick acquired in trade with San Diego for Billy Volek in 2006.
- 6c Pick acquired in trade with Indianapolis for seventh round pick (#238 overall) in 2006. That selection was originally obtained from Indianapolis for Rocky Calmus.

2006

Rd.	Pick	Player	Pos.	College
1	3	Vince Young	QB	Texas
2a	39	(Traded to Philadelphia)		
2b	45	LenDale White	RB	Southern California
3	70	(Traded to Buffalo)		
4a	102	Calvin Lowry	S	Penn State
4b	116	Stephen Tulloch	LB	North Carolina State
5a	137	Terna Nande	LB	Miami (Ohio)
5b	169	Jesse Mahelona	DT	Tennessee
6	172	Jonathan Orr	WR	Wisconsin
7a	215	Cortland Finnegan	CB	Samford
7b	238	(Traded to Indianapolis)		
7c	245	Spencer Toone	LB	Utah
7d	246	Quinton Ganther	RB	Utah

Draft Notes

General Manager: Floyd Reese

- 5b, 7c and 7d awarded as compensatory selections
- 2a Pick traded to Philadelphia (see 2b)
- 2b Pick acquired from Philadelphia along with 2006 fourth round pick (116 overall) for the Titans second round pick (39 overall)
- 3 Pick traded to Buffalo for RB Travis Henry in 2005
- 7b Pick acquired from Indianapolis for LB Rocky Calmus in 2005 and traded back to Indianapolis for sixth round selection in 2007

2005

Rd.	Pick	Player	Pos.	College
1	6	Adam Jones	CB	West Virginia
2a	37	(Traded to Detroit)		
2b	41	Michael Roos	Τ	Eastern Washington
3a	68	Courtney Roby	WR	Indiana
3b	96	Brandon Jones	WR	Oklahoma
4a	108	Vincent Fuller	S	Virginia Tech
4b	113	David Stewart	Т	Mississippi State
4c	136	Roydell Williams	WR	Tulane
5a	142	Damien Nash	RB	Missouri
5b	150	Daniel Loper	Τ	Texas Tech
6	179	Bo Scaife	TE	Texas
7	218	Reynaldo Hill	CB	Florida

ALL-TIME DRAFT SELECTIONS

Draft Notes

General Manager: Floyd Reese

- 3b and 4c awarded as compensatory selections
- 2a Pick traded to Detroit (see 2b)
- 2b Pick acquired from Detroit along with 2005 fourth round pick (113 overall) for the Titans second round pick (37 overall)
- 4b Pick acquired from Detroit (see 2b)
- 5b Pick acquired from Kansas City for DE Carlos Hall

2004

Rd.	Pick	Player	Pos.	College
1	27	(Traded to Houston)		_
2a	40	Ben Troupe	TE	Florida
2b	42	Travis LaBoy	DE	Hawaii
2c	57	Antwan Odom	DE	Alabama
3a	71	Randy Starks	DT	Maryland
3b	92	Rich Gardner	CB	Penn State
4a	103	Bo Schobel	DE	Texas Christian
4b	124	Michael Waddell	CB	North Carolina
5a	138	Jacob Bell	G	Miami (Ohio)
5b	159	(Traded to Houston)		
5c	165	Robert Reynolds	LB	Ohio State
6	191	Troy Fleming	RB	Tennessee
7a	230	Jared Clauss	DT	lowa
7b	239	Eugene Amano	С	S.E. Missouri State
7c	241	Sean McHugh	TE	Penn State

Draft Notes

General Manager: Floyd Reese

- 5c, 7b, 7c awarded as compensatory selections
- 1 Pick traded to Houston (see 2a)
- 2a Pick acquired from Houston along with 2004 third round pick (71 overall), fourth round pick (103 overall) and fifth round pick (138 overall) for the Titans 2004 first round pick (27 overall) and fifth round pick (159 overall)
- 2b Pick acquired from New York Jets for WR Justin McCariens
- 3a Pick acquired in Houston trade (see 2a)
- 4a Pick acquired in Houston trade (see 2a)
- 5a Pick acquired in Houston trade (see 2a)
- 5b Pick traded to Houston (see 2a)

2003

Rd.	Pick	Player	Pos.	College
1	28	Andre Woolfolk	CB	Oklahoma
2	60	Tyrone Calico	WR	Middle Tennessee State
3	93	Chris Brown	RB	Colorado
4	126	Rien Long	DT	Washington State
5a	154	Donnie Nickey	S	Ohio State
5b	164	(Traded to New England)		
6	201	(Traded to New England)		
7a	225	Todd Williams	Т	Florida State
7b	243	(Traded to New England)		

Draft Notes

General Manager: Floyd Reese

- 5a Pick acquired from New England along with 2003 seventh round pick (225 overall) for the Titans 2003 fifth round pick (164 overall), sixth round pick (201 overall) and seventh round pick (243 overall)
- 5b Pick traded to New England (see 5a)
- 6 Pick traded to New England (see 5a)
- 7a Pick acquired in New England trade (see 5a)
- 7b Pick traded to New England (see 5a)

2002

Rd.	Pick	Player	Pos.	College
1a	14	(Traded to N.Y. Giants)		
1b	15	Albert Haynesworth	DT	Tennessee
2	45	Tank Williams	S	Stanford
3	77	Rocky Calmus	LB	Oklahoma
4a	110	Mike Echols	CB	Wisconsin
4b	115	Tony Beckham	CB	Wisconsin-Stout
4c	133	Rocky Boiman	LB	Notre Dame

5	151	Jake Schifino	WR	Akron
6	187	Justin Hartwig	G	Kansas
7a	225	Darrell Hill	WR	Northern Illinois
7b	240	Carlos Hall	DE	Arkansas

Draft Notes

General Manager: Floyd Reese

- 4c awarded as compensatory selection
- 1a Pick traded to N.Y. Giants (see 1b)
- 1b Pick acquired from the New York Giants along with 2002 fourth round pick (115 overall) for the Titans 2002 first round pick (14 overall)
- 4b Pick acquired in Giants trade (see 1b)
- 7b Pick acquired from Green Bay for DT Rod Walker

2001

Rd.	Pick	Player	Pos.	College
1	29	(Traded to St. Louis)		_
2	60	Andre Dyson	CB	Utah
3	90	Shad Meier	TE	Kansas State
4	124	Justin McCareins	WR	Northern Illinois
5	159	Eddie Berlin	WR	Northern Iowa
6a	192	Dan Alexander	RB	Nebraska
6b	199	Adam Haayer	T	Minnesota
7a	229	(Traded to Oakland)		
7b	232	Keith Adams	LB	Clemson

Draft Notes

General Manager: Floyd Reese

- 6b, 7b awarded as compensatory selections
- 1 Pick traded to St. Louis for DE Kevin Carter
- 7a Pick traded to Oakland for C Gennaro DiNapoli

2000

Rd.	Pick	Player	Pos.	College
1	30	Keith Bulluck	LB	Syracuse
3a	68	Erron Kinney	TE	Florida
3b	93	Byron Frisch	DE	Brigham Young
4a	124	Bobby Myers	S	Wisconsin
4b	128	Peter Sirmon	LB	Oregon
5a	135	Aric Morris	S	Michigan State
5b	160	Frank Chamberlin	LB	Boston College
6	197	Robaire Smith	DE	Michigan State
7a	213	Mike Green	RB	Houston
7b	237	Wes Shivers	Т	Mississippi State

Draft Notes

General Manager: Floyd Reese

- 4b awarded as compensatory selection
- 7a Pick acquired from Chicago for LB Lemanski Hall

1999

Rd.	Pick	Player	Pos.	College
1	16	Jevon Kearse	DE	Florida
2a	46	(Traded to New England)		
2b	52	John Thornton	DT	West Virginia
3	81	Zach Piller	G	Florida
4a	114	Brad Ware	S	Auburn
4b	117	Donald Mitchell	CB	Southern Methodist
5	151	Kevin Daft	QB	California-Davis
6	186	Darran Hall	WR	Colorado State
7	222	Phil Glover	LB	Utah

Draft Notes

General Manager: Floyd Reese

- 2a Pick traded to New England (see 2b)
- 2b Pick acquired from New England along with 1999 fourth round pick (117 overall) for Titans 1999 second round pick (46 overall)
- 4b Pick acquired in New England trade (see 2b)

ALL-TIME TITANS/OILERS PICKS BY UNIVERSITY (1960-PRESENT)

School	Picks	School	Picks	School	Picks	School	Picks
Texas	20	Southern Mississippi	6	Mississippi Southern	2	La Verne	1
Auburn	15	Tulane	6	Nicholls State	2	Lake Forest	1
Oklahoma	15	Utah State	6	North Carolina A&T	2	Liberty	1
Alabama	14	Fresno State	5	North Dakota State	2	Marshall	1
Baylor	14	Iowa State	5	North Texas State	2	Maryland-Eastern Shore	1
Louisiana State	14	Jackson State	5	Northern Arizona	2	Massachusetts	1
Penn State	14	Louisiana Tech	5	Southwest Missouri	2	McMurry	1
Michigan State	13	Minnesota	5	Samford	2	Minnesota State-Mankato	1
Mississippi	13	New Mexico State	5	South Carolina State	2	Minnesota-Duluth	1
Rice	13	Texas Tech	5	South Dakota State	2	Morningside	1
Georgia	12	Washington State	5	Southern	2	North Dakota	1
Houston	12	Arizona State	4	Texas A&M-Kingsville	2	Northeast Louisiana	1
Mississippi State	12	Boston College	4	Toledo	2	Northeast Missouri	1
Southern California	12	Brigham Young	4	Troy State	2	Northeast Oklahoma	1
Tennessee	12	Cincinnati	4	Texas-El Paso	2	Northern Colorado	1
Texas A&M	12	Colorado	4	Wake Forest	2	Northern Iowa	1
Miami (Fla.)	11	Colorado State	4	Wyoming	2	Northwest Missouri State	1
Northwestern	11	Lamar	4	Air Force	1	New Mexico Highlands	1
Clemson	10	Prairie View	4	Akron	1	Nevada	1
Florida State	10	Syracuse	4	Alabama-Birmingham	1	Oregon State	1
Illinois	10	Tennessee State	4	Angelo State	1	Ottawa	1
Pittsburgh	10	Texas Southern	4	Appalachian State	1	Pacific West	1
Purdue	10	Tulsa	4	Arkansas AM&N	1	Panhandle A&M	1
Stanford	10	Virginia	4	Arkansas Tech	1	Pepperdine	1
Wisconsin	10	Virginia Tech	4	Augustana	1	Portland State	1
Florida	9	Western Kentucky	4	Austin Peay	1	Richmond	1
Michigan	9	East Carolina	3	Bemidji State	1	Sam Houston State	1
Missouri	9	Florida A&M	3	Benedict	1	Santa Clara	1
Notre Dame	9	Johnson Smith	3	Bishop	1	Shepherd	1
Texas Christian	9	McNeese State	3	Boise State	1 1	Simpson	1
West Virginia	9	Montana Mannan Stata	3 3	Boston University Brown	1	Southeast Louisiana	1
Arizona California	8 8	Morgan State New Mexico	3	Cal State-Chico	1	Southeast Missouri State Southern Illinois	1
Grambling State	8	North Carolina Central	3	California, Pa.	1	Southern Utah	1
lowa	8	Northern Illinois	3	Cameron	1	St. Ambrose	1
Miami (Ohio)	8	Northwestern State (La.)	3	Central Arkansas	1	Tampa	1
Nebraska	8	Rutgers	3	Central Florida	1	Temple	1
Ohio State	8	Southwest Texas State	3	Charlotte	1	Tennessee-Martin	1
UCLA	8	Stephen F. Austin	3	Cheyney	1	Texas A&I	1
Utah	8	West Texas State	3	Concordia College (Minn.)	1	Vanderbilt	1
Kentucky	7	Abilene Christian	2	Connecticut	1	Villanova	1
North Carolina State	7	Alabama State	2	Detroit	1	Virginia State	1
Oklahoma State	7	Ball State	2	Drake	1	Washburn	1
Oregon	7	Bowling Green	2	East Texas State	1	Washington (Mo.)	1
Washington	7	California-Davis	2	Eastern Michigan	1	West Texas State	1
Alcorn State	6	Chattanooga	2	Eastern New Mexico	1	West Virginia State	1
Arkansas	6	Duke	2	Eastern Washington	1	West Virginia Tech	1
Georgia Tech	6	Humboldt State	2	Florida Atlantic	1	Western Michigan	1
Hawaii	6	Indiana	2	Florida International	1	Whittier	1
Kansas	6	Kansas State	2	George Washington	1	Widener	1
Louisville	6	Kent State	2	Hardin-Simmons	1	Wiley	1
Maryland	6	Lincoln	2	Howard Payne	1	William & Mary	1
North Carolina	6	Marquette	2	Idaho	1	Winston-Salem State	1
South Carolina	6	Memphis State	2	Jacksonville State	1	Wisconsin-Oshkosh	1
Southern Methodist	6	Middle Tennessee State	2	Kalamazoo	1	Wisconsin-Stout	1
		l		I		l	

TITANS TRADE HISTORY

2023 TRADES

Trade Date/Teams	Compensation		Overa	II Player Selected	Note
1. April 28, 2023 (Draft D	• ,	D 10 0000	1100	OD WELL	
Tennessee Receives:	Draft Choice:	Round 2, 2023	#33	QB Will Levis	Pick originally from Houston
	Draft Choice:	Round 3, 2023	#81	RB Tyjae Spears	Pick originally from Detroit
Arizona Receives:	Draft Choice:	Round 2, 2023	#41	OLB B.J. Ojulari	
	Draft Choice:	Round 3, 2023	#72	DB Garrett Williams	
	Draft Choice:	Round 3, 2024			
2. August 29, 2023 Tennessee Receives New England Receivers	Player: Draft Choice:	K Nick Folk Round 7, 2025			
3. October 23, 2023 Tennessee Receives	Player: Draft Choice:	S, Terrell Edmun Round 5, 2024	ds		
Philadelphia Receives	Draft Choice: Player:	Round 6, 2024 S, Kevin Byard			

2022 TRADES

Trade Date/Teams	Compensation		Overal	I Player Selected	Note
1. March 23, 2022	Discour	MD Dalast Mass	.1.		
Tennessee Receives: L.A. Rams Receive:	Player: Draft Choice:	WR Robert Wood Round 6, 2023	as #189	OLB Ochaun Mathis	
L.A. Nams Neceive.	Diali Choice.	Round 0, 2023	#109	OLD Ochaum Matris	
2. April 28, 2022 (Draft D	ay Trade)				
Tennessee Receives:	Draft Choice:	Round 1, 2022	#18	WR Treylon Burks	Pick originally from New Orleans
	Draft Choice:	Round 3, 2022	#101	TE Jeremy Ruckert	Pick originally a New Orleans compensatory
Philadelphia Receives:	Player:	WR A.J. Brown			selection; traded to NY Jets
Filliadelpilia Receives.	riayer.	WK A.J. DIOWII			
3. April 28, 2022 (Draft D	ay Trade)				
Tennessee Receives:	Draft Choice:	Round 2, 2022	#35	CB Roger McCreary	
	Draft Choice:	Round 3, 2022	#69	OL Nicholas Petit-Frere	
	Draft Choice:	Round 5, 2022	#163	WR Kyle Philips	Pick originally from Pittsburgh
N.Y. Jets Receive:	Draft Choice:	Round 1, 2022	#26	OLB Jermaine Johnson	
	Draft Choice:	Round 3, 2022	#101	TE Jeremy Ruckert	Pick originally a New Orleans compensatory selection
4. April 29, 2022 (Draft D	av Trade)				
Tennessee Receives:	Draft Choice:	Round 3, 2022	#86	QB Malik Willis	
Las Vegas Receives:	Draft Choice:	Round 3, 2022	#90	G Dylan Parham	
_uc	Draft Choice:	Round 5, 2022	#169	RB Ty Chandler	Pick traded to Minnesota
		-,		,	
5. Aug. 17, 2022					
Tennessee Receives:	Player:	S Tyree Gillespie			
Las Vegas Receives:	Draft Choice:	Round 7, 2024 C	conditiona	al draft choice	
6. Aug. 24, 2022					
Tennessee Receives:	Player:	DB Ugo Amadi			
	Draft Choice:	Round 7, 2024			
Philadelphia Receives:	Draft Choice:	Round 6, 2024			
7 4 20 2022					
7. Aug. 29, 2022 Tennessee Receives:	Dlavor:	Ol Donnia Dalov	,		
rennessee Receives:	Player: Draft Choice:	OL Dennis Daley Round 7, 2024			
Carolina Receives:	Draft Choice:	Round 5, 2024			
Carolina receives.	Dian Onoice.	1 Curia 0, 2024			

Trade Date/Teams	Compensation		Overal	I Player Selected	Note
1. March 17, 2021	-				
Tennessee Receives:	Draft Choice:	Round 7, 2021	#232	DT Phil Hoskins	Pick originally from Atlanta; traded to Carolina
Miami Receives:	Player:	T Isaiah Wilson			
	Draft Choice:	Round 7, 2022	#247	QB Skylar Thompson	

TITANS TRADE HISTORY

2. April 30, 2021 (Draft Da Tennessee Receives: Green Bay Receives:	Draft Choice: Draft Choice: Draft Choice: Draft Choice:	Round 3, 2021 Round 4, 2021 Round 3, 2021	#92 #135 #85	ILB Monty Rice OLB Rashad Weaver WR Amari Rodgers	
3. May 1, 2021 (Draft Day	Trade)				
Tennessee Receives: Carolina Receives:	Draft Choice: Draft Choice:	Round 4, 2021 Round 4, 2021	#109 #126	WR Dez Fitzpatrick RB Chuba Hubbard	Pick originally from Houston
Carolina Receives.	Draft Choice:	Round 5, 2021	#126	DB Keith Taylor	
	Draft Choice:	Round 7, 2021	#232	DT Phil Hoskins	Pick originally from Atlanta through Miami
4. June 6, 2021					
Tennessee Receives:	Player:	WR Julio Jones			
Atlanta Receives:	Draft Choice: Draft Choice: Draft Choice:	Round 6, 2023 Round 2, 2022 Round 4, 2023	#186 #58 #110	OL Jaelyn Duncan LB Troy Andersen DT Adetomiwa Adebawore	e Pick traded to Indianapolis

2020 TRADES

Trade Date/Teams	Compensation		Overall	Player Selected	Note
1. March 19, 2020 Tennessee Receives: Denver Receives:	Draft Choice: Player:	Round 7, 2020 DT Jurrell Casey	#237	CB Thakarius Keyes	Pick originally from New England; traded to Kansas City
2. April 25, 2020 (Draft D	ay Trade)				
Tennessee Receives:	Draft Choice:	Round 6, 2021	#215	S Brady Breeze	
Kansas City Receives:	Draft Choice:	Round 7, 2020	#237	CB Thakarius Keyes	Pick originally from New England through Denver
3. Oct. 14, 2020					
Tennessee Receives:	Draft Choice:	Round 6, 2021	#185	LB Nick Niemann	Pick traded to L.A. Chargers
Jacksonville Receives:	Draft Choice:	Round 7, 2021	#249	WR Ben Skowronek	Pick traded to L.A. Rams
	Player:	OLB Kamalei Co	rea		
4. Nov. 2, 2020					
Tennessee Receives:	Player:	CB Desmond Kin	g II		
L.A. Chargers Receive:	Draft Choice:	Round 6, 2021	#185	LB Nick Niemann	Pick originally from Jacksonville

2019 TRADES

Trade Date/Teams	Compensation		Overal	l Player Selected	Note
1. March 15, 2019					
Tennessee Receives:	Player:	QB Ryan Tanneh	ill		
	Draft Choice:	Round 6, 2019	#188	LB David Long	
Miami Receives:	Draft Choice:	Round 7, 2019	#233	RB Chandler Cox	
	Draft Choice:	Round 4, 2020	#135	G Kevin Dotson	Pick traded to Pittsburgh
2. April 27, 2019 (Draft D	ay Trade)				
Tennessee Receives:	Draft Choice:	Round 4, 2019	#116	DB Amani Hooker	Pick originally from Miami through New Orleans
	Draft Choice:	Round 5, 2019	#168	OLB D'Andre Walker	Pick originally from New Orleans
N.Y. Jets Receive:	Draft Choice:	Round 4, 2019	#121	TE Trevon Wesco	
	Draft Choice:	Round 5, 2019	#157	LB Blake Cashman	
3. August 29, 2019					
Tennessee Receives:	Player:	OLB Reggie Gilbe	ert		
Green Bay Receives:	Draft Choice:	Round 6, 2020	#208	C Jake Hanson	
4. August 31, 2019					
Tennessee Receives:	Draft Choice:	Round 7, 2020	#224	QB Cole McDonald	
Cleveland Receives:	Player:	WR Taywan Taylo			
	•	, ,			

Trade Date/Teams	Compensation		Overa	II Player Selected	Note
1. April 26, 2018 (Draft	Day Trade)				
Tennessee Receives:	Draft Choice:	Round 1, 2018	#22	LB Rashaan Evans	Pick originally from Kansas City through Buffalo
	Draft Choice:	Round 6, 2018	#215	C Bradley Bozeman	Pick traded back to Baltimore
Baltimore Receives:	Draft Choice:	Round 1, 2018	#25	TE Havden Hurst	

TITANS TRADE HISTORY										
	Draft Choice:	Round 4, 2018	#125	DB Avonte Maddox	Pick traded to Philadelphia					
2. April 27, 2018 (Draft Day Trade)										
Tennessee Receives:	Draft Choice:	Round 2, 2018	#41	OLB Harold Landry						
Oakland Receives:	Draft Choice:	Round 2, 2018	#57	DT P.J. Hall						
	Draft Choice:	Round 3, 2018	#89	T Joseph Noteboom	Pick traded to L.A. Rams					
3. April 28, 2018 (Draft D	Day Trade)									
Tennessee Receives:	Draft Choice:	Round 5, 2018	#152	DB Dane Cruikshank						
Baltimore Receives:	Draft Choice:	Round 5, 2018	#162	WR Jordan Lasley						
	Draft Choice:	Round 6, 2018	#215	C Bradley Bozeman	Pick originally from Baltimore					
4. August 28, 2018										
Tennessee Receives:	Player:	OLB Kamalei Co	rrea							
Baltimore Receives:	Draft Choice:	Round 6, 2019		DB Marcus Epps	Pick traded to Minnesota					

2017 TRADES

Total - Data /Talana	0		0	l Discour Oalastad	Mada
Trade Date/Teams	Compensation		Overall	Player Selected	Note
1. April 28, 2017 (Draft D	• ,				
Tennessee Receives:	Draft Choice:	Round 3, 2017	#72	WR Taywan Taylor	Pick originally from Carolina
	Draft Choice:	Round 6, 2017	#200	T Adam Bisnowaty	Pick traded to N.Y. Giants; originally from Indianapolis
New England Receives:	Draft Choice:	Round 3, 2017	#83	DE Derek Rivers	
	Draft Choice:	Round 4, 2017	#124	LB Jalen Reeves-Maybin	Pick traded to Detroit
2. April 29, 2017 (Draft D	av Trade)				
Tennessee Receives:	Draft Choice:	Round 5, 2017	#155	LB Jayon Brown	
Philadelphia Receives:	Draft Choice:	Round 5, 2017	#164	G Isaac Asiata	Pick traded to Miami
•	Draft Choice:	Round 6, 2017	#214	DT Elijah Qualls	Pick originally from Atlanta
3. April 29, 2017 (Draft D	av Trade)				
Tennessee Receives:	Draft Choice:	Round 6, 2017	#207	DB Brandon Wilson	Pick traded to Cincinnati
	Draft Choice:	Round 7, 2017	#241	RB Khalfani Muhammad	
N.Y. Giants Receive:	Draft Choice:	Round 6, 2017	#200	T Adam Bisnowaty	Pick originally from Indianapolis through New England
4. April 29, 2017 (Draft D	av Trade)				
Tennessee Receives:	Draft Choice:	Round 6, 2017	#217	OL Corey Levin	Compensatory pick
Termessee Receives.	Draft Choice:	Round 7, 2017	#227	OLB Josh Carraway	Compensatory pick
Cincinnati Receives:	Draft Choice:	Round 6, 2017	#207	DB Brandon Wilson	Pick originally from N.Y. Giants
Omomiau Neceives.	Diait Choice.	100110 0, 2017	#201	DB Blandon Wilson	Tick originally from N.T. Glants
5. Sept. 1, 2017					
Tennessee Receives:	Player:	DE David King			
Kansas City Receives:	Draft Choice:	Round 7, 2018	#243	DB Keion Crossen	Conditional draft choice; traded to New England

Trade Date/Teams	Compensation		Overa	II Player Selected	Note
1. March 9, 2016					
Tennessee Receives:	Player:	RB DeMarco Mu	rray		
	Draft Choice:	Round 4, 2016	#113	LB Nick Kwiatkoski	Pick traded from Tennessee to Los Angeles to
Philadelphia Receives:	Draft Choice:	Round 4, 2016	#100	QB Connor Cook	Pick traded from Philadelphia to Cleveland to
					Oakland
					Chicago
2. April 14, 2016					
Tennessee Receives:	Draft Choice:	Round 1, 2016	#15	WR Corey Coleman	Pick traded from Tennessee to Cleveland
	Draft Choice:	Round 2, 2016	#43	DL Austin Johnson	Pick originally from Philadelphia
	Draft Choice:	Round 2, 2016	#45	RB Derrick Henry	
	Draft Choice:	Round 3, 2016	#76	T Shon Coleman	Pick traded from Tennessee to Cleveland
	Draft Choice:	Round 1, 2017	#5	WR Corey Davis	
	Draft Choice:	Round 3, 2017	#100	TE Jonnu Smith	Compensatory pick
Los Angeles Receives:	Draft Choice:	Round 1, 2016	#1	QB Jared Goff	. , , ,
G	Draft Choice:	Round 4, 2016	#113	LB Nick Kwiatkoski	Pick originally from Philadelphia; traded from Los
					Angeles to Chicago
	Draft Choice:	Round 6, 2016	#177	TE Temarrick Hemingway	
				ũ,	
3. April 28, 2016 (Draft I	Day Trade)				
Tennessee Receives:	Draft Choice:	Round 1, 2016	#8	T Jack Conklin	Pick originally from Miami through
		,			3 , 3

1	NC	TRA	DE L	П	<u> </u>	DV
		1 1 1	.,,,,,,,,,,,,,,,,,,,,,,,,,,,,,,,,,,,,,,	ıır		

Cleveland Receives:	Draft Choice: Draft Choice: Draft Choice: Draft Choice:	Round 6, 2016 Round 1, 2016 Round 3, 2016 Round 2, 2017	#176 #15 #76 #52	RB Andy Janovich WR Corey Coleman T Shon Coleman QB DeShone Kizer	Philadelphia Pick traded from Tennessee to Denver Pick originally from Los Angeles Pick originally from Los Angeles
4. April 30, 2016 (Draft	Day Trade)				
Tennessee Receives:	Draft Choice:	Round 5, 2016	#157	CB LeShaun Sims	Pick originally from N.Y. Jets
	Draft Choice:	Round 7, 2016	#253	CB Kalan Reed	
Denver Receives:	Draft Choice:	Round 6, 2016	#176	RB Andy Janovich	Pick originally from Cleveland
	Draft Choice:	Round 6, 2017	#203	RB De'Angelo Henderson	

5. Aug. 16, 2016

Tennessee Receives:

San Francisco Receives: Draft Choice:

Tennessee Receives: Player: G/T Dennis Kelly

Philadelphia Receives: Player: WR Dorial Green-Beckham

2015 TRADES

Trade Date/Teams	Compensation		Overal	I Player Selected	Note
1. May 1, 2015 (Draft Day	Trade)				
Tennessee Receives:	Draft Choice:	Round 2, 2015	#40	WR Dorial Green-Beckha	m
	Draft Choice:	Round 4, 2015	#108	FB Jalston Fowler	
	Draft Choice:	Round 7, 2015	#245	WR Tre McBride	Pick originally from Denver
New York Giants Receive:	Draft Choice:	Round 2, 2015	#33	S Landon Collins	
2. Sept. 4, 2015					
Tennessee Receives:	Draft Choice:	Round 6, 2016	#193	G Sebastian Tretola	
	Draft Choice:	Round 6, 2017	#214	DT Elijah Qualls	Pick traded to Philadelphia
Atlanta Receives:	Player:	G Andy Levitre		-	
3. Sept. 6, 2015					
Tennessee Receives: Cleveland Receives:	Player: Draft Choice:	RB Terrance West Conditional 2016		(none)	Conditions not met for Cleveland to receive pick
Cievelaria receives.	Diali Choice.	Conditional 2010) I ICK	(Horie)	Conditions not met for Cleveland to receive pick

2014 TRADES

Trade Date/Teams	Compensation		Overall	Player Selected	Note
1. May 9, 2014 (Draft Day	y Trade)			-	
Tennessee Receives:	Draft Choice:	Round 2, 2014	#54	RB Bishop Sankey	
	Draft Choice:	Round 4, 2014	#122	DB Marqueston Huff	
Philadelphia Receives:	Draft Choice:	Round 2, 2014	#42	WR Jordan Matthews	
2. May 10, 2014 (Draft Da	ay Trade)				
Tennessee Receives:	Draft Choice:	Round 6, 2014	#178	QB Zach Mettenberger	
Washington Receives:	Draft Choice:	Round 6, 2014	#186	RB Lache Seastrunk	
	Draft Choice:	Round 7, 2014	#228	K Zach Hocker	
3. Aug. 30, 2014					
Tennessee Receives:	Draft Choice:	Conditional 2015	Pick	(none)	Conditions not met for Tennessee to receive pick
Dallas Receives:	Player:	DE Lavar Edward	ds		
4. Oct. 22, 2014					
Tennessee Receives:	Draft Choice:	Round 6, 2015	#208	C Andy Gallik	
New England Receives:	Player:	LB Akeem Ayers	#240	II D Hayes Bullard	Diele by Claveland ofter trade from New England
	Draft Choice:	Round 7, 2015	#219	ILB Hayes Pullard	Pick by Cleveland after trade from New England
			2012	TRADES	
			2013	INADES	
Trade Date/Teams	Compensation		Overall	Player Selected	Note
1. April 26, 2013 (Draft D	av Trade)				

2012 TRADES

WR Justin Hunter

LB Chris Borland

DE Cornellius Carradine WR Charles Johnson

Pick by Green Bay after trade from SF

#34

#40

#77

#216

Round 2, 2013

Round 2, 2013

Round 7, 2013

Round 3, 2014

Draft Choice:

Draft Choice:

Draft Choice:

		TITA	NS T	RADE HISTORY				
Trade Date/Teams	Compensation			I Player Selected	Note			
1. April 28, 2012 (Draft D			Overa	i i layer delected	Hote			
Tennessee Receives	Draft Choice:	Round 5, 2012	#145	TE Taylor Thompson				
Miami Receives:	Draft Choice:	Round 5, 2012	#155	LB Josh Kaddu				
	Draft Choice:	Round 7, 2012	#227	WR Rishard Matthews				
2. April 28, 2012 (Draft D	Day Trade)							
Tennessee Receives:	Draft Choice:	Round 7, 2012	#211	DE Scott Solomon				
Minnesota Receives:	Draft Choice:	Round 6, 2013	#176	T David Quessenberry	Pick by Houston after trade from MIN to AZ to			
					OAK to HOU			
			<u>2011</u>	<u>TRADES</u>				
Trade Date/Teams	Compensation		Overa	I Player Selected	Note			
1. Sept. 3, 2011 Tennessee Receives:	Player:	FB Quinn Johnso	nn.					
Green Bay Receives:	Draft Choice:	Conditional 2012		(none)	Conditions not met for Green Bay to receive pick			
Groon Bay Noodivoo.	Brait Officios.	Conditional 2012	1 IOK	(Horro)	Conditions for first for Grooting buy to receive plant			
			<u> 2010</u>	TRADES				
Trade Date/Teams	Compensation		Overa	I Player Selected	Note			
1. April 24, 2010 (Draft D		Davis 1.4. 0040	шаоа	OD Alternative V				
Tennessee Receives:	Draft Choice: Draft Choice:	Round 4, 2010 Round 6, 2010	#104 #176	CB Alterraun Verner QB Rusty Smith				
Seattle Receives:	Draft Choice:	Round 6, 2010 Round 4, 2010	#176 #111	DB Walter Thurmond				
Coattie (Cocives.	Draft Choice:	Round 6, 2010	#185	TE Anthony McCoy				
	Player:	RB LenDale Whi	te	, ,				
	Player:	DT Kevin Vickers	on					
2009 TRADES								
Trade Date/Teams	C							
	Compensation Day)		Overa	I Player Selected	Note			
1. April 26, 2009 (Draft D Tennessee Receives:		Round 3, 2009	#89	TE Jared Cook	Note			
1. April 26, 2009 (Draft D	Day)	Round 3, 2009 Round 2, 2010		•	Pick later traded to Arizona			
1. April 26, 2009 (Draft Dennessee Receives:	Day) Draft Choice:		#89 #47	TE Jared Cook LB Daryl Washington				
1. April 26, 2009 (Draft Dennessee Receives:	Day) Draft Choice:		#89 #47	TE Jared Cook				
1. April 26, 2009 (Draft D Tennessee Receives: New England Receives: Trade Date/Teams	Day) Draft Choice: Draft Choice: Compensation		#89 #47	TE Jared Cook LB Daryl Washington				
1. April 26, 2009 (Draft D Tennessee Receives: New England Receives: Trade Date/Teams 1. April 26, 2008 (Draft D	Day) Draft Choice: Draft Choice: Compensation Day)	Round 2, 2010	#89 #47 2008 Overa	TE Jared Cook LB Daryl Washington TRADES	Pick later traded to Arizona			
1. April 26, 2009 (Draft D Tennessee Receives: New England Receives: Trade Date/Teams 1. April 26, 2008 (Draft D Tennessee Receives:	Day) Draft Choice: Draft Choice: Compensation Day) Draft Choice:	Round 2, 2010 Round 4, 2008	#89 #47 2008 Overa #126	TE Jared Cook LB Daryl Washington	Pick later traded to Arizona			
1. April 26, 2009 (Draft D Tennessee Receives: New England Receives: Trade Date/Teams 1. April 26, 2008 (Draft D	Day) Draft Choice: Draft Choice: Compensation Day) Draft Choice: Player:	Round 2, 2010 Round 4, 2008 CB Pacman Jone	#89 #47 2008 Overa #126	TE Jared Cook LB Daryl Washington TRADES I Player Selected WR Lavelle Hawkins	Pick later traded to Arizona			
1. April 26, 2009 (Draft D Tennessee Receives: New England Receives: Trade Date/Teams 1. April 26, 2008 (Draft D Tennessee Receives:	Day) Draft Choice: Draft Choice: Compensation Day) Draft Choice:	Round 2, 2010 Round 4, 2008	#89 #47 2008 Overa #126	TE Jared Cook LB Daryl Washington TRADES	Pick later traded to Arizona			
1. April 26, 2009 (Draft Dennessee Receives: New England Receives: New England Receives: Trade Date/Teams 1. April 26, 2008 (Draft Dennessee Receives: Dallas Receives: 2. April 27, 2008 (Draft Dennessee Receives:	Compensation Draft Choice: Compensation Day) Draft Choice: Player: Draft Choice: Draft Choice:	Round 2, 2010 Round 4, 2008 CB Pacman Jone Round 5, 2009	#89 #47 2008 Overa #126 es #166	TE Jared Cook LB Daryl Washington TRADES I Player Selected WR Lavelle Hawkins DB Michael Hamlin	Pick later traded to Arizona Note			
1. April 26, 2009 (Draft Date Tennessee Receives: New England Receives: New England Receives: Trade Date/Teams 1. April 26, 2008 (Draft Date Date Receives: Dallas Receives: 2. April 27, 2008 (Draft Date Date Receives:	Compensation Draft Choice: Compensation Day) Draft Choice: Player: Draft Choice: Draft Choice: Draft Choice: Draft Choice:	Round 2, 2010 Round 4, 2008 CB Pacman Jone Round 5, 2009 Round 4, 2008	#89 #47 2008 Overa #126 es #166 #103	TE Jared Cook LB Daryl Washington TRADES I Player Selected WR Lavelle Hawkins DB Michael Hamlin DE William Hayes	Pick later traded to Arizona			
1. April 26, 2009 (Draft Dennessee Receives: New England Receives: New England Receives: Trade Date/Teams 1. April 26, 2008 (Draft Dennessee Receives: Dallas Receives: 2. April 27, 2008 (Draft Dennessee Receives:	Compensation Draft Choice: Compensation Day) Draft Choice: Player: Draft Choice: Draft Choice: Draft Choice: Draft Choice: Draft Choice: Draft Choice:	Round 2, 2010 Round 4, 2008 CB Pacman Jone Round 5, 2009 Round 4, 2008 Round 4, 2008	#89 #47 2008 Overa #126 #166 #103 #124	TE Jared Cook LB Daryl Washington TRADES I Player Selected WR Lavelle Hawkins DB Michael Hamlin DE William Hayes CB Justin Tryon	Pick later traded to Arizona Note Pick originally from Atlanta			
1. April 26, 2009 (Draft Date Tennessee Receives: New England Receives: New England Receives: Trade Date/Teams 1. April 26, 2008 (Draft Date Date Receives: Dallas Receives: 2. April 27, 2008 (Draft Date Date Receives:	Compensation Draft Choice: Compensation Day) Draft Choice: Player: Draft Choice: Draft Choice: Draft Choice: Draft Choice:	Round 2, 2010 Round 4, 2008 CB Pacman Jone Round 5, 2009 Round 4, 2008	#89 #47 2008 Overa #126 es #166 #103	TE Jared Cook LB Daryl Washington TRADES I Player Selected WR Lavelle Hawkins DB Michael Hamlin DE William Hayes	Pick later traded to Arizona Note			
1. April 26, 2009 (Draft Date Tennessee Receives: New England Receives: New England Receives: Trade Date/Teams 1. April 26, 2008 (Draft Date Date Receives: Dallas Receives: 2. April 27, 2008 (Draft Date Date Receives:	Compensation Draft Choice: Compensation Day) Draft Choice: Player: Draft Choice: Draft Choice: Draft Choice: Draft Choice: Draft Choice: Draft Choice:	Round 2, 2010 Round 4, 2008 CB Pacman Jone Round 5, 2009 Round 4, 2008 Round 4, 2008	#89 #47 2008 Overa #126 #8 #166 #103 #124 #157	TE Jared Cook LB Daryl Washington TRADES I Player Selected WR Lavelle Hawkins DB Michael Hamlin DE William Hayes CB Justin Tryon	Pick later traded to Arizona Note Pick originally from Atlanta			
1. April 26, 2009 (Draft Dennessee Receives: New England Receives: New England Receives: Trade Date/Teams 1. April 26, 2008 (Draft Dennessee Receives: Dallas Receives: 2. April 27, 2008 (Draft Dennessee Receives: Washington Receives: Trade Date/Teams	Compensation Draft Choice: Compensation Day) Draft Choice: Player: Draft Choice: Draft Choice: Draft Choice: Draft Choice: Draft Choice: Draft Choice:	Round 2, 2010 Round 4, 2008 CB Pacman Jone Round 5, 2009 Round 4, 2008 Round 4, 2008	#89 #47 2008 Overa #126 es #166 #103 #124 #157	TE Jared Cook LB Daryl Washington TRADES Il Player Selected WR Lavelle Hawkins DB Michael Hamlin DE William Hayes CB Justin Tryon G Roy Schuening	Pick later traded to Arizona Note Pick originally from Atlanta			
Trade Date/Teams 1. April 26, 2009 (Draft Date/Teams 1. April 26, 2008 (Draft Date/Teams 1. April 26, 2008 (Draft Date/Teams 2. April 27, 2008 (Draft Date/Teams) 3. April 27, 2008 (Draft Date/Teams) 4. Trade Date/Teams 5. Sept. 11, 2007	Day) Draft Choice: Draft Choice: Draft Choice: Player: Draft Choice:	Round 2, 2010 Round 4, 2008 CB Pacman Jone Round 5, 2009 Round 4, 2008 Round 4, 2008 Round 5, 2008	#89 #47 2008 Overa #126 es #166 #103 #124 #157	TE Jared Cook LB Daryl Washington TRADES I Player Selected WR Lavelle Hawkins DB Michael Hamlin DE William Hayes CB Justin Tryon G Roy Schuening TRADES	Pick later traded to Arizona Note Pick originally from Atlanta Pick later traded to St. Louis			
Trade Date/Teams 1. April 26, 2009 (Draft Date/Teams 1. April 26, 2008 (Draft Date/Teams 1. April 26, 2008 (Draft Date/Teams 2. April 27, 2008 (Draft Date/Teams) Tennessee Receives: Washington Receives: Trade Date/Teams 1. Sept. 11, 2007 Tennessee Receives:	Day) Draft Choice: Draft Choice: Draft Choice: Draft Choice: Player: Draft Choice:	Round 2, 2010 Round 4, 2008 CB Pacman Jone Round 5, 2009 Round 4, 2008 Round 4, 2008 Round 5, 2008 DE Bryce Fisher	#89 #47 2008 Overa #126 es #166 #103 #124 #157 2007 Overa	TE Jared Cook LB Daryl Washington TRADES I Player Selected WR Lavelle Hawkins DB Michael Hamlin DE William Hayes CB Justin Tryon G Roy Schuening TRADES I Player Selected	Pick later traded to Arizona Note Pick originally from Atlanta Pick later traded to St. Louis			
Trade Date/Teams 1. April 26, 2009 (Draft Date/Teams 1. April 26, 2008 (Draft Date/Teams 1. April 26, 2008 (Draft Date/Teams 2. April 27, 2008 (Draft Date/Teams) 3. April 27, 2008 (Draft Date/Teams) 4. Trade Date/Teams 5. Sept. 11, 2007	Day) Draft Choice: Draft Choice: Draft Choice: Player: Draft Choice:	Round 2, 2010 Round 4, 2008 CB Pacman Jone Round 5, 2009 Round 4, 2008 Round 4, 2008 Round 5, 2008	#89 #47 2008 Overa #126 es #166 #103 #124 #157	TE Jared Cook LB Daryl Washington TRADES I Player Selected WR Lavelle Hawkins DB Michael Hamlin DE William Hayes CB Justin Tryon G Roy Schuening TRADES	Pick later traded to Arizona Note Pick originally from Atlanta Pick later traded to St. Louis			
Trade Date/Teams 1. April 26, 2009 (Draft Date/Teams 1. April 26, 2008 (Draft Date/Teams 1. April 26, 2008 (Draft Date/Teams 2. April 27, 2008 (Draft Date/Teams) Tennessee Receives: Washington Receives: Trade Date/Teams 1. Sept. 11, 2007 Tennessee Receives:	Day) Draft Choice: Draft Choice: Draft Choice: Draft Choice: Player: Draft Choice:	Round 2, 2010 Round 4, 2008 CB Pacman Jone Round 5, 2009 Round 4, 2008 Round 4, 2008 Round 5, 2008 DE Bryce Fisher	#89 #47 2008 Overa #126 es #166 #103 #124 #157 2007 Overa #189	TE Jared Cook LB Daryl Washington TRADES I Player Selected WR Lavelle Hawkins DB Michael Hamlin DE William Hayes CB Justin Tryon G Roy Schuening TRADES I Player Selected	Pick later traded to Arizona Note Pick originally from Atlanta Pick later traded to St. Louis			
1. April 26, 2009 (Draft Dennessee Receives: New England Receives: New England Receives: 1. April 26, 2008 (Draft Dennessee Receives: Dallas Receives: Dallas Receives: 2. April 27, 2008 (Draft Dennessee Receives: Washington Receives: Washington Receives: Trade Date/Teams 1. Sept. 11, 2007 Tennessee Receives: Seattle Receives:	Day) Draft Choice: Draft Choice: Draft Choice: Player: Draft Choice: Compensation Player: Draft Choice:	Round 2, 2010 Round 4, 2008 CB Pacman Jone Round 5, 2009 Round 4, 2008 Round 4, 2008 Round 5, 2008 DE Bryce Fisher	#89 #47 2008 Overa #126 es #166 #103 #124 #157 2007 Overa #189	TE Jared Cook LB Daryl Washington TRADES I Player Selected WR Lavelle Hawkins DB Michael Hamlin DE William Hayes CB Justin Tryon G Roy Schuening TRADES I Player Selected LS Tyler Schmitt	Pick later traded to Arizona Note Pick originally from Atlanta Pick later traded to St. Louis			
Trade Date/Teams 1. April 26, 2009 (Draft Date/Teams 1. April 26, 2008 (Draft Date/Teams 1. April 26, 2008 (Draft Date/Teams 2. April 27, 2008 (Draft Date/Teams) 3. April 27, 2008 (Draft Date/Teams) 4. April 27, 2008 (Draft Date/Teams) 5. Sept. 11, 2007 7. Tennessee Receives: 8. Seattle Receives: 8. Se	Day) Draft Choice: Draft Choice: Draft Choice: Player: Draft Choice: Compensation Player: Draft Choice:	Round 2, 2010 Round 4, 2008 CB Pacman Jone Round 5, 2009 Round 4, 2008 Round 4, 2008 Round 5, 2008 DE Bryce Fisher	#89 #47 2008 Overa #126 es #166 #103 #124 #157 2007 Overa #189	TE Jared Cook LB Daryl Washington TRADES I Player Selected WR Lavelle Hawkins DB Michael Hamlin DE William Hayes CB Justin Tryon G Roy Schuening TRADES I Player Selected LS Tyler Schmitt TRADES	Note Pick originally from Atlanta Pick later traded to St. Louis Note			

		TITA	NS TI	RADE HISTORY	
Philadelphia Receives:	Draft Choice:	Round 2, 2006	#39	T Winston Justice	
2. April 30, 2006 (Draft I	• •				
Tennessee Receives: Indianapolis Receives:	Draft Choice: Draft Choice:	Round 6, 2007 Round 7, 2006	#206 #238	CB Ryan Smith CB T.J. Rushing	Pick originally obtained from Ind. for Rocky Calmus
3. June 9, 2006 Tennessee Receives:	Draft Choice:	Round 4, 2007	#128	WR Chris Davis	
Baltimore Receives:	Player:	QB Steve McNai	r		
4. Sept. 20, 2006 Tennessee Receives:	Draft Choice:	Round 6, 2007	#204	DE Jacob Ford	
San Diego Receives:	Player:	QB Billy Volek	2005	TRADEC	
			<u>2005</u>	<u>TRADES</u>	
Trade Date/Teams	Compensation		Overa	II Player Selected	Note
1. April 6, 2005 Tennessee Receives: Kansas City Receives:	Draft Choice: Player:	Round 5, 2005 DE Carlos Hall	#150	T Daniel Loper	
2. April 23, 2005 (Draft I		Davied 0, 2005	444	T Michael Dans	
Tennessee Receives:	Draft Choice: Draft Choice:	Round 2, 2005 Round 4, 2005	#41 #113	T Michael Roos T David Stewart	
Detroit Receives:	Draft Choice:	Round 2, 2005	#37	DE Shaun Cody	
3. July 19, 2005 Tennessee Receives:	Player:	RB Travis Henry			
Buffalo Receives:	Draft Choice:	Round 3, 2006	#70	CB Ashton Youboty	
4. Sept. 3, 2005 Tennessee Receives: Indianapolis Receives:	Draft Choice: Player:	Round 7, 2006 LB Rocky Calmu	#238 s	CB T.J. Rushing	Pick traded back to Ind. on April 30, 2006
			2004	TRADES	
Trade Date/Teams	Compensation		Overa	II Player Selected	Note
1. March 8, 2004 Tennessee Receives:	Draft Choice:	Round 2, 2004	#42	DE Travis LaBoy	
New York Jets Receive:	Player:	WR Justin McCa	reins	,	
2. April 24, 2004 (Draft I					
Tennessee Receives:	Draft Choice: Draft Choice:	Round 2, 2004 Round 3, 2004	#40 #71	TE Ben Troupe DT Randy Starks	
	Draft Choice:	Round 4, 2004	#103	DE Bo Schobel	
	Draft Choice:	Round 5, 2004	#138	G Jacob Bell	
Houston Receives:	Draft Choice: Draft Choice:	Round 1, 2004 Round 5, 2004	#27 #159	DE Jason Babin T Sean Bubin	Pick later traded to Jacksonville
			<u>2003</u>	TRADES	
Trade Date/Teams	Compensation		Overa	II Player Selected	Note
1. April 27, 2003 (Draft I			- 70.U		
Tennessee Receives:	Draft Choice:	Round 5, 2003	#154	S Donnie Nickey	Pick originally from Houston
November 15	Draft Choice:	Round 7, 2003	#225	T Todd Williams	Pick originally from St. Louis
New England Receives:	Draft Choice:	Round 5, 2003	#164 #201	C Dan Koppen	
	Draft Choice: Draft Choice:	Round 6, 2003 Round 7, 2003	#201 #243	QB Kliff Kingsbury DT Ethan Kelley	
			2002	TRADES	
Trade Date/Teams	Compensation		Overa	II Player Selected	Note
1. April 20, 2002 (Draft I		David 4, 0000	<i>#4</i> =	DT Albant II "	
Tennessee Receives:	Draft Choice: Draft Choice:	Round 1, 2002 Round 4, 2002	#15 #115	DT Albert Haynesworth CB Tony Beckham	
N.Y. Giants Receive:	Draft Choice:	Round 4, 2002 Round 1, 2002	#115 #14	CB Tony Beckham TE Jeremy Shockey	
		,		, ,	

TITANS TRADE HISTORY

2001 TRADES

Trade Date/Teams	Compensation		Overal	l Player Selected	Note
1. April 4, 2001 Tennessee Receives: St. Louis Receives:	Player: Draft Choice:	DE Kevin Carter Round 1. 2001	#29	DT Ryan Pickett	
2. Sept. 2, 2001		,		•	
Tennessee Receives: Green Bay Receives:	Draft Choice: Player:	Round 7, 2002 DT Rod Walker	#240	DE Carlos Hall	
3. Sept. 2, 2001 Tennessee Receives: Carolina Receives:	Draft Choice Player:	Conditional Futur S Perry Phenix	e Pick	(none)	Conditions not met for Tennessee to receive pick

2000 TRADES

Trade Date/Teams	Compensation		Overal	II Player Selected	Note
1. April 15, 2000 (Draft D	ay)				
Tennessee Receives:	Draft Choice:	Round 3, 2000	#68	TE Erron Kinney	
	Draft Choice:	Round 5, 2000	#135	S Aric Morris	
Philadelphia Receives:	Draft Choice:	Round 2, 2000	#61	G Bobby Williams	
2. Aug. 27, 2000					
Tennessee Receives:	Player:	C Gennaro DiNa	poli		
Oakland Receives:	Draft Choice:	Round 7, 2001	#229	WR Ken-Yon Rambo	

Trade Date/Teams	Compensation		Overa	II Player Selected	Note
1. April 17, 1999 (Draft D	Day)			-	
Tennessee Receives:	Draft Choice:	Round 2, 1999	#52	DT John Thornton	
	Draft Choice:	Round 4, 1999	#117	CB Donald Mitchell	
New England Receives:	Draft Choice:	Round 2, 1999	#46	RB Kevin Faulk	



Denico Autry was signed as an unrestricted free agent in 2021.

VETERAN FREE AGENCY HISTORY

2023

Free Agents Signed

ILB Azeez Al-Shaair (San Francisco) OL Daniel Brunskill (San Francisco) OL Andre Dillard (Philadelphia) LB Luke Gifford (Dallas) WR DeAndre Hopkins (Arizona) DT Jaleel Johnson (Atlanta) OLB Arden Key (Jacksonville) WR Chris Moore (Houston) CB Sean Murphy-Bunting (Tampa Bay) LB Ben Niemann (Arizona) TE Trevon Wesco (Chicago)

Free Agents Lost

OLB Tarell Basham (Cincinnati) T Le'Raven Clark (Pittsburgh) ILB Dylan Cole (Chicago) WR Chris Conley (San Francisco) T Dennis Daley (Arizona) G Nate Davis (Chicago) QB Joshua Dobbs (Cleveland) DE Mario Edwards Jr. (Seattle) TE Austin Hooper (Las Vegas) DB Lonnie Johnson Jr. (New Orleans) ILB David Long Jr. (Miami) DT Kevin Strong (Arizona) DE DeMarcus Walker (Chicago)

2022

Players Signed (7)

RB Trenton Cannon (San Francisco) TE Austin Hooper (Cleveland) OL Jamarco Jones (Seattle) LB Justin Lawler (L.A. Rams) WR Josh Malone (Green Bay) DB A.J. Moore (Houston) DL DeMarcus Walker (Houston)

Players Lost (11)

WR Cameron Batson (Atlanta) FB Khari Blasingame (Chicago) ILB Jayon Brown (Las Vegas) S Dane Cruikshank (Chicago) ILB Rashaan Evans (Atlanta) TE Anthony Firkser (Atlanta) RB D'Onta Foreman (Carolina)

WR Marcus Johnson (San Francisco) RB Jeremy McNichols (Atlanta) DT Kyle Peko (Las Vegas) OL David Quessenberry (Buffalo)

Players Signed (22) OLB Ola Adeniyi (Pittsburgh) DL Denico Autry (Indianapolis) LB B.J. Bello (L.A. Chargers) WR Fred Brown (Denver) DT Trevon Coley (N.Y. Jets) LS Morgan Cox (Baltimore) T Christian DiLauro (Pittsburgh) OLB Bud Dupree (Pittsburgh) S Matthias Farley (N.Y. Jets) DT Woodrow Hamilton IV (Carolina) DT Bruce Hector (Carolina) RB Brian Hill (Atlanta) CB Jackrabbit Jenkins (New Orleans) CB Kevin Johnson (Cleveland) DT Abry Jones (Jacksonville) CB Chris Jones (Minnesota) T Kendall Lamm (Cleveland) WR Kalija Lipscomb (Green Bay) CB Greg Mabin (Jacksonville) LB Justin March (Dallas) CB Kevin Peterson (Arizona) WR Josh Reynolds (L.A. Rams)

Players Lost (12)

OLB Jadeveon Clowney (Cleveland) WR Corey Davis (N.Y. Jets) DE Matt Dickerson (Las Vegas) G/C Jamil Douglas (Buffalo) DT DaQuan Jones (Carolina) DB Joshua Kalu (N.Y. Giants) CB Desmond King (Houston) CB Chris Milton (N.Y. Giants) TE MyCole Pruitt (San Francisco) WR Kalif Raymond (Detroit) TE Jonnu Smith (New England) CB Tye Smith (Minnesota)

2020

Players Signed (7)

OLB Vic Beasley, Jr. (Atlanta)

DB Ibraheim Campbell (Green Bay) DL Jack Crawford (Atlanta) LB Nick Dzubnar (L.A. Chargers) CB Johnathan Joseph (Houston) RB Senorise Perry (Buffalo) T Ty Sambrailo (Atlanta)

Players Lost (6)

T Jack Conklin (Cleveland) WR Darius Jennings (L.A. Chargers) DL Austin Johnson (N.Y. Giants) QB Marcus Mariota (Las Vegas) WR Tajaé Sharpe (Minnesota) CB LeShaun Sims (Cincinnati)

2019

Players Signed (7)

DL Frank Herron (New England) TE Ryan Hewitt (Indianapolis) WR Cody Hollister (New England) WR Adam Humphries (Tampa Bay) G Rodger Saffold (L.A. Rams) DL Brent Urban (Baltimore) OLB Cameron Wake (Miami)

Players Lost (2)

TE Luke Stocker (Atlanta) G Quinton Spain (Buffalo)

2018

Players Signed (10)

CB Malcolm Butler (New England) WR Michael Campanaro (Baltimore) LB Will Compton (Washington) QB Blaine Gabbert (Arizona) RB Dion Lewis (New England) S Kendrick Lewis (Baltimore) DL Bennie Logan (Kansas City) G Kevin Pamphile (Tampa Bay) OL Xavier Su'a-Filo (Houston) WR Nick Williams (Atlanta)

Players Lost (3)

DB Curtis Riley (N.Y. Giants) QB Brandon Weeden (Houston) LB Avery Williamson (N.Y. Jets)

VETERAN FREE AGENCY HISTORY

2017

Players Signed (8)

LB Daren Bates (Oakland)
S Johnathan Cyprien (Jacksonville)
CB Demontre Hurst (Chicago)
OL Tim Lelito (New Orleans)
CB Logan Ryan (New England)
S Brynden Trawick (Oakland)
KR/WR Eric Weems (Atlanta)
NT Sylvester Williams (Denver)

Players Lost (9)

LB David Bass (Seattle)
T/G Byron Bell (Dallas)
CB Valentino Blake (N.Y. Giants)
TE Anthony Fasano (Miami)
C/G Brian Schwenke (Indianapolis)
LB Sean Spence (Indianapolis)
S Daimion Stafford (Pittsburgh)
G Chance Warmack (Philadelphia)
WR Kendall Wright (Chicago)

2016

Players Signed (7)

CB Brice McCain (Miami)
C Ben Jones (Houston)
QB Matt Cassel (Dallas)
WR Rishard Matthews (Miami)
LB Sean Spence (Pittsburgh)
CB Antwon Blake (Pittsburgh)
S Rashad Johnson (Arizona)

Players Lost (5)

LB Zach Brown (Buffalo)
FB Steven Johnson (Pittsburgh)
OL Joe Looney (Dallas)
DT Mike Martin (Philadelphia)
CB Coty Sensabaugh (Los Angeles)

2015

Players Signed (7)

T Byron Bell (Carolina)
CB Perrish Cox (San Francisco)
WR Harry Douglas (Atlanta)
TE Anthony Fasano (Kansas City)
WR Hakeem Nicks (Indianapolis)
OLB Brian Orakpo (Washington)
S Da'Norris Searcy (Buffalo)

Players Lost (3)

CB Brandon Ghee (Cincinnati) FB Collin Mooney (Atlanta) WR Nate Washington (Houston)

2014

Players Signed (8)

RB Dexter McCluster (Kansas City)
DL Al Woods (Pittsburgh)
QB Charlie Whitehurst (San Diego)
LB Wesley Woodyard (Denver)
T Michael Oher (Baltimore)
LB Shaun Phillips (Denver)
G/C Eric Olsen (Pittsburgh)
WR Brian Robiskie (Atlanta)

Players Lost (4)

CB Alterraun Verner (Tampa Bay) WR Damian Williams (Miami) WR Kenny Britt (St. Louis) QB Rusty Smith (N.Y. Giants)

2013

Players Signed (14)

S George Wilson (Buffalo)
LB Moise Fokou (Indianapolis)
RB Shonn Greene (N.Y. Jets)
DT Sammie Hill (Detroit)
G Andy Levitre (Buffalo)
TE Delanie Walker (San Francisco)
G/C Rob Turner (St. Louis)
QB Ryan Fitzpatrick (Buffalo)
S Bernard Pollard (Baltimore)
DE Ropati Pitoitua (Kansas City)
WR Kevin Walter (Houston)
C/G Chris Spencer (Chicago)
RB Jalen Parmele (Jacksonville)
DT Antonio Johnson (Indianapolis)

Players Lost (5)

TE Jared Cook (St. Louis)
LB Zac Diles (Kansas City)
G Leroy Harris (Detroit)
DT Sen'Derrick Marks (Jacksonville)
DE Jarius Wynn (San Diego)

2012

Players Signed (7)

G Steve Hutchinson (Minnesota)
DE Kamerion Wimbley (Oakland)
DE Leger Douzable (Jacksonville)
LB Zac Diles (Indianapolis)
G Kyle DeVan (Philadelphia)
C Jon Cooper (Minnesota)
S Aaron Francisco (Detroit)

Players Lost (6)

WR Donnie Avery (Indianapolis)
CB Cortland Finnegan (St. Louis)
S Chris Hope (Atlanta)
DE William Hayes (St. Louis)
DE Jason Jones (Seattle)
LB Barrett Ruud (Seattle)

2011

2011

Players Signed (11)
QB Matt Hasselbeck (Seattle)
DT Shaun Smith (Kansas City)
TE Daniel Graham (Denver)
LB Barrett Ruud (Tampa Bay)
CB Frank Walker (Minnesota)
S Jordan Babineaux (Seattle)
T Pat McQuistan (Miami)
S Anthony Smith (Green Bay)
T Adam Terry (Jacksonville)
RB Kestahn Moore (Washington)
WR Kevin Curtis (Kansas City)

Players Lost (4)

DE Jason Babin (Philadelphia) QB Kerry Collins (Indianapolis) LB Stephen Tulloch (Detroit) TE Bo Scaife (Cincinnati)

2010

Players Signed (6)

LB Will Witherspoon (Philadelphia)
P/K Ricky Schmitt (San Francisco)
DE Jason Babin (Philadelphia)
CB Tye Hill (Atlanta)
QB Chris Simms (Denver)
TE Sean Ryan (Washington)

Players Lost (2)

DE Kyle Vanden Bosch (Detroit) TE Alge Crumpler (New England)

2009

Players Signed (5)

CB DeMarcus Faggins (Houston) DT Jovan Haye (Tampa Bay) WR Mark Jones (Carolina) QB Patrick Ramsey (Denver) WR Nate Washington (Pittsburgh)

Players Lost (6)

CB Chris Carr (Baltimore)
DT Albert Haynesworth (Washington)
WR Brandon Jones (San Francisco)
CB Eric King (Detroit)
T Daniel Loper (Detroit)
QB Chris Simms (Denver)

2008

Players Signed (7)

TE Dwayne Blakley (Atlanta)
CB Chris Carr (RFA-Oakland)
TE Alge Crumpler (Atlanta)
DE Jevon Kearse (Philadelphia)
WR Justin McCareins (N.Y. Jets)
OT Jake Scott (Indianapolis)
LB Josh Stamer (Buffalo)

Players Lost (8)

G Jacob Bell (St. Louis)
RB Chris Brown (Houston)
LB Gilbert Gardner (Detroit)
TE Ben Hartsock (Atlanta)
DE Travis LaBoy (Arizona)
DE Antwan Odom (Cincinnati)
DT Randy Starks (Miami)
TE Ben Troupe (Tampa Bay)

2007

Players Signed (6) LB Ryan Fowler (RFA-Dallas)

WR Justin Gage (Chicago)
CB Nick Harper (Indianapolis)
CB Kelly Herndon (Seattle)
QB Tim Rattay (Tampa Bay)
S Bryan Scott (New Orleans)

Players Lost (3)

WR Drew Bennett (St. Louis) DT Robaire Smith (Cleveland) WR Bobby Wade (Minnesota)

2006

Players Signed (4)

WR David Givens (New England) S Chris Hope (Pittsburgh) C Kevin Mawae (N.Y. Jets) LB David Thornton (Indianapolis)

Players Lost (4)

LB Rocky Boiman (Dallas) C Justin Hartwig (Carolina) LB Brad Kassell (N.Y. Jets) S Tank Williams (Minnesota)

2005

Players Signed (1)

DE Kyle Vanden Bosch (Arizona)

VETERAN FREE AGENCY HISTORY

Players Lost (4)

RB Antowain Smith (New Orleans) WR Eddie Berlin (Chicago) CB Andre Dyson (Seattle) TE Shad Meier (New Orleans)

2004

Players Signed (0)

Players Lost (2)

DE Jevon Kearse (Philadelphia) DT Robaire Smith (Houston)

2003

Players Signed (0)

Players Lost (5)

WR Kevin Dyson (Carolina) DT John Thornton (Cincinnati) CB Dainon Sidney (Buffalo) CB Donald Mitchell (Dallas) S Rich Coady (Indianapolis)

2002

Players Signed (4)

S Lance Schulters (San Francisco) FB Greg Comella (N.Y. Giants) C Jeff Smith (Jacksonville) RB Robert Holcombe (St. Louis)

Players Lost (4)

DT Jason Fisk (San Diego) DT Josh Evans (N.Y. Jets) LB Greg Favors (Indianapolis) C Kevin Long (Jacksonville)

2001

Players Signed (2)

K Joe Nedney (Carolina) CB DeRon Jenkins (San Diego)

Players Lost (2)

DE Kenny Holmes (N.Y. Giants) CB Denard Walker (Denver)

2000

Players Signed (2)

LB Randall Godfrey (Dallas) T Fred Miller (St. Louis)

Players Lost (5)

LB Joe Bowden (Dallas) LB Doug Colman (Oakland) S Anthony Dorsett (Oakland) TE Jackie Harris (Dallas) T Jon Runyan (Philadelphia)

1999

Players Signed (5)

DT Jason Fisk (Minnesota) DT Mike Jones (New England) FB Lorenzo Neal (Tampa Bay) QB Neil O'Donnell (Cincinnati) DE Mike Frederick (Jets)

Players Lost (3)

DE Anthony Cook (Washington) C Mark Stepnoksi (Dallas) DT Gary Walker (Jacksonville)

1998

Players Signed (3)

TE Jackie Harris (Tampa Bay) P Craig Hentrich (Green Bay) WR Yancey Thigpen (Pittsburgh)

Players Lost (1)

G Kevin Donnalley (Miami)

1997

Players Signed (2)

QB Dave Krieg (Chicago) LB Lonnie Marts (Tampa Bay)

Players Lost (2)

LB Michael Barrow (Carolina) CB Cris Dishman (Washington)

1996

Players Signed (4)

WR Willie Davis (Kansas City)
RB Ronnie Harmon (San Diego)
S Rafael Robinson (Seattle)
P Reggie Roby (Tampa Bay)

Players Lost (1)

LB Eddie Robinson (Jacksonville)

1995

Players Signed (5)

QB Chris Chandler (Rams) KR Mel Gray (Detroit) C Mark Stepnoski (Dallas) T Irv Eatman (Atlanta) WR Derek Russell (Denver)

Players Lost (5)

LB Lamar Lathon (Carolina) S Bo Orlando (San Diego) DE Tim Roberts (New England) G Bill Schultz (Denver) RB Lorenzo White (Cleveland)

1994

Players Signed (5)

TE Pat Carter (Rams)
P Rich Camarillo (Arizona)
QB Sean Salisbury (Minnesota)
DE Kenny Davidson (Pittsburgh)
RB Todd McNair (Kansas City)

Players Lost (3)

DE William Fuller (Philadelphia) DE Sean Jones (Green Bay) P Greg Montgomery (Detroit)

1993

Players Signed (2)

WR Willie Drewrey (Tampa Bay) LB Robert Lyles (Atlanta)

Players Lost (3)

LB Rick Graf (Washington) CB Jerry Gray (Tampa Bay) T Don Maggs (Denver)

1992

Plan R

Players Signed (3)

CB Jerry Gray (Los Angeles) WR Jeff Query (Green Bay) RB Spencer Tillman (San Francisco)

Players Lost (4)

LB Eric Fairs (Buffalo)
WR Drew Hill (Atlanta)
WR Alex Johnson (New England)
WR Tony Jones (Atlanta)

1991

Plan B

Players Signed (7)

DE Robert Banks (Cleveland) S Eric Bergeson (Atlanta) LB Rick Graf (Miami) S John Hagy (Buffalo) WR Richard Johnson (Detroit) WR Cedric Jones (New England) RB Kerry Porter (Denver)

Players Lost (4)

CB Steve Brown (San Francisco) RB Victor Jones (New England) S Brett Tucker (Buffalo) K Tony Zendejas (Los Angeles)

1990

Plan B

Players Signed (8)

S David Arnold (Pittsburgh)
WR Bernard Ford (Dallas)
WR Carl Harry (Washington)
DE Ezra Johnson (Indianapolis)
S Terry Kinard (Giants)
S Leander Knight (Jets)
WR Geral McNeil (Cleveland)
G Tommy Robinson (Atlanta)

Players Lost (7)

S Jeff Donaldson (Chiefs) S Tracey Eaton (Arizona) FB Tracy Johnson (Atlanta) TE Bob Mrosko (Giants) DE Anthony Spears (Dallas) TE Chris Verhulst (Denver) C/G George Yarno (Green Bay)

1989

Plan B

Players Signed (7)

FB Carl Byrum (Buffalo)
DE Mark Garalczyk (Jets)
WR Kenny Jackson (Philadelphia)
TE Calvin Magee (Tampa Bay)
LB Matt Monger (Jets)
DE/TE Colin Scotts (Arizona)
C/G George Yarno (Atlanta)

Players Lost (13)

DE Robert Banks (Cleveland)
S Keith Bostic (Indianapolis)
LB Toby Caston (Detroit)
LB Kurt Crain (Green Bay)
T John Davis (Buffalo)
WR Willie Drewrey (Tampa Bay)
LB Mark Dusbabek (Minnesota)
QB Brent Pease (Miami)
RB Spencer Tillman (San Francisco)
T David Viaene (New England)
FB Ray Wallace (Pittsburgh)
T Doug Williams (Seattle)
TE Jamie Williams (San Francisco)

ALL-TIME HEAD COACHES SUMMARY							
СОАСН	YEARS	WON	LOST	TIED	PCT.	PTS.	ALLOWED
Lou Rymkus*	1960-61	12	7	1	.625	546	414
Wally Lemm	1961, 1966-70	38	40	4	.487	1,785	1,702
Frank "Pop" Ivy	1962-63	17	12	0	.586	706	662
Sammy Baugh	1964	4	10	0	.285	310	355
Hugh "Bones" Taylor	1965	4	10	0	.285	298	429
Ed Hughes	1971	4	9	1	.321	251	330
Bill Peterson**	1972-73	1	18	0	.052	241	553
Sid Gillman	1973-74	8	15	0	.347	358	556
O.A. "Bum" Phillips	1975-80	59	38	0	.608	1,857	1,741
Ed Biles***	1981-83	8	23	0	.258	526	774
Chuck Studley	1983	2	8	0	.200	179	286
Hugh Campbell****	1984-85	8	22	0	.266	487	787
Jerry Glanville	1985-89	35	35	0	.500	1,535	1,637
Jack Pardee#	1990-94	44	35	0	.556	1,771	1,418
Jeff Fisher	1994-2010	147	126	0	.538	5,872	5,719
Mike Munchak	2011-13	22	26	0	.458	1,017	1,069
Ken Whisenhunt##	2014-15	3	20	0	.130	379	597
Mike Mularkey	2015-17	21	22	0	.488	925	1,054
Mike Vrabel	2018-23	55	47	0	.539	2,295	2,206
TOTALS	1960-2023	492	522	6	.485	21,338	22,307
(includes postseason)							

Quarterback	Seasons	Wins	Losses	Ties	Pct.	Quarterback	Seasons	Wins	Losses	Ties	Pct.
George Blanda	1960-66	44	38	0	.537	Chris Chandler	1995-96	11	14	0	.440
Jacky Lee	1960-67	4	5	1	.450	Steve McNair	1995-05	76	55	0	.580
Don Trull	1964-69	4	9	2	.333	Neil O'Donnell	1999-03	6	2	0	.750
Buddy Humphrey	1966	0	1	0	.000	Billy Volek	2000-06	3	7	0	.300
Pete Beathard	1967-69	15	11	0	.577	Matt Mauck	2005	0	1	0	.000
Bob Davis	1967-69	3	2	1	.583	Vince Young	2006-10	30	17	0	.638
Charley Johnson	1970-71	3	11	0	.214	Kerry Collins	2006-10	15	17	0	.469
Jerry Rhome	1970	0	3	1	.125	Rusty Smith	2010-11	0	1	0	.000
Dan Pastorini	1971-79	53	54	0	.495	Matt Hasselbeck	2011-12	11	10	0	.524
Lynn Dickey	1971-74	2	7	1	.250	Jake Locker	2011-14	9	14	0	.391
Kent Nix	1972	0	2	0	.000	Ryan Fitzpatrick	2013	3	6	0	.333
John Hadl	1976-77	1	5	0	.167	Charlie Whitehurst	2014	1	4	0	.200
Gifford Nielsen	1978-83	3	11	0	.214	Zach Mettenberger	2014-15	0	10	0	.000
Ken Stabler	1980-81	16	12	0	.571	Marcus Mariota	2015-19	29	32	0	.475
John Reaves	1981	1	1	0	.500	Matt Cassel	2016-17	1	1	0	.500
Archie Manning	1982-83	0	8	0	.000	Blaine Gabbert	2018	2	1	0	.667
Oliver Luck	1982-86	3	6	0	.333	Ryan Tannehill	2019-23	38	24	0	.613
Warren Moon	1984-93	70	69	0	.504	Malik Willis	2022-23	1	2	0	.333
Brent Pease	1987-88	2	1	0	.667	Joshua Dobbs	2022	0	2	0	.000
Cody Carlson	1987-94	11	8	0	.579	Will Levis	2023	3	5	0	.375
Billy Joe Tolliver	1994	0	7	0	.000						
Bucky Richardson	1992-94	1	3	0	.250						



^{*} Released after five games in 1961 ** Released after five games in 1973

^{***} Resigned after six games in 1983
**** Released after 14 games in 1985

[#] Released after 10 games in 1994 ## Released after seven games in 2015

YEAR-BY-YEAR STARTING QUARTERBACKS

2023 (5	5-10)		
Date	W-L	Opponent	Starter
Sept. 10	L	at New Orleans	Tannehill
Sept. 17	W	L.A. Chargers	Tannehill
Sept. 24	L	at Cleveland	Tannehill
Oct. 1	W	Cincinnati	Tannehill
Oct.8	L	at Indianapolis	Tannehill
Oct. 15	L	Baltimore	Tannehill
Oct. 29	W	Atlanta	Levis
Nov. 2	L	at Pittsburgh	Levis
Nov. 12	L	at Tampa Bay	Levis
Nov.19	L	at Jacksonville	Levis
Nov.26	W	Carolina	Levis
Dec. 3	L	Indianapolis	Levis
Dec. 11	W	at Miami	Levis
Dec. 18	L	Houston	Levis
Dec. 24	L	Seattle	Tannehill

at Houston

Jacksonville

Tannehill (2-6), Levis (3-5)

2022 (7-10)

Dec. 31

Jan. 6-7

(.			
Date	W-L	Opponent	Starter
Sept. 11	L	N.Y. Giants	Tannehill
Sept. 19	L	at Buffalo	Tannehill
Sept. 25	W	Las Vegas	Tannehill
Oct. 2	W	at Indianapolis	Tannehill
Oct. 9	W	at Washington	Tannehill
Oct. 23	W	Indianapolis	Tannehill
Oct. 30	W	at Houston	Willis
Nov. 6	L	at Kansas City	Willis
Nov. 13	W	Denver	Tannehill
Nov. 17	W	at Green Bay	Tannehill
Nov. 27	L	Cincinnati	Tannehill
Dec. 4	L	at Philadelphia	Tannehill
Dec. 11	L	Jacksonville	Tannehill
Dec. 18	L	at L.A. Chargers	Tannehill
Dec. 24	L	Houston	Willis
Dec. 29	L	Dallas	Dobbs
<u>Jan. 7</u>	L	at Jacksonville	Dobbs

Tannehill (6-6), Willis (1-2), Dobbs (0-2)

2021 (12-5)

ZUZI (12-3)						
Date	W-L	Opponent	Starter				
Sept. 12	L	Arizona	Tannehill				
Sept. 19	W	at Seattle	Tannehill				
Sept. 27	W	Indianapolis	Tannehill				
Oct. 3	L	at N.Y. Jets	Tannehill				
Oct. 10	W	at Jacksonville	Tannehill				
Oct. 18	W	Buffalo	Tannehill				
Oct. 24	W	Kansas City	Tannehill				
Oct. 31	W	at Indianapolis	Tannehill				
Nov. 7	W	at L.A. Rams	Tannehill				
Nov. 14	W	New Orleans	Tannehill				
Nov. 21	L	Houston	Tannehill				
Nov. 28	L	at New England	Tannehill				
Dec. 12	W	Jacksonville	Tannehill				
Dec. 19	L	at Pittsburgh	Tannehill				
Dec. 23	W	San Francisco	Tannehill				
Jan. 2	W	Miami	Tannehill				
Jan. 9	W	at Houston	Tannehill				
Divisona	Divisonal						
Jan. 22	L	Cincinnati	Tannehill				

Tannehill (12-5, 0-1)

2020 (11-5)

2020 (11 0)					
W-L	Opponent	Starter			
W	at Denver	Tannehill			
W	Jacksonville	Tannehill			
W	at Minnesota	Tannehill			
W	Buffalo	Tannehill			
W	Houston	Tannehill			
	W-L W W W W	W-L Opponent W at Denver W Jacksonville W at Minnesota W Buffalo			

Oct. 25	L	Pittsburgh	Tannehill		
Nov. 1	L	at Cincinnati	Tannehill		
Nov. 8	W	Chicago	Tannehill		
Nov. 12	L	Indianapolis	Tannehill		
Nov. 22	W	at Baltimore	Tannehill		
Nov. 29	W	at Indianapolis	Tannehill		
Dec. 6	L	Cleveland	Tannehill		
Dec. 13	W	at Jacksonville	Tannehill		
Dec. 20	W	Detroit	Tannehill		
Dec. 27	L	at Green Bay	Tannehill		
Jan. 3	W	at Houston	Tannehill		
Wild Card					
<u>Jan. 10</u>	L	Baltimore	Tannehill		
Tannah: II (44 E 0 4)					

Tannehill (11-5, 0-1)

2019 (9-7)

2013 (2013 (3-1)					
Date	W-L	Opponent	Starter			
Sept. 8	W	at Cleveland	Mariota			
Sept. 15	L	Indianapolis	Mariota			
Sept. 19	L	at Jacksonville	Mariota			
Sept. 29	W	at Atlanta	Mariota			
Oct. 6	L	Buffalo	Mariota			
Oct. 13	L	at Denver	Mariota			
Oct. 20	W	L.A. Chargers	Tannehill			
Oct. 27	W	Tampa Bay	Tannehill			
Nov. 3	L	at Carolina	Tannehill			
Nov. 10	W	Kansas City	Tannehill			
Nov. 24	W	Jacksonville	Tannehill			
Dec. 1	W	at Indianapolis	Tannehill			
Dec. 8	W	at Oakland	Tannehill			
Dec. 15	L	Houston	Tannehill			
Dec. 22	L	New Orleans	Tannehill			
Dec. 30	W	at Houston	Tannehill			
Wild Cal	rd					
Jan. 4	W	at New England	Tannehill			
Division	al					
Jan. 11	W	at Baltimore	Tannehill			
AFC Championship						
<u>Jan. 19</u>	L	at Kansas City	Tannehill			

Mariota (2-4), Tannehill (7-3, 2-1)

2018 (9-7)

2010 (3)- <i>(</i>)		
Date	W-L	Opponent	Starter
Sept. 9	L	at Miami	Mariota
Sept. 16	W	Houston	Gabbert
Sept. 23	W	at Jacksonville	Gabbert
Sept. 30	W	Philadelphia	Mariota
Oct. 7	L	at Buffalo	Mariota
Oct. 14	L	Baltimore	Mariota
Oct. 21	L	at L.A. Chargers	Mariota
Nov. 5	W	at Dallas	Mariota
Nov. 11	W	New England	Mariota
Nov. 18	L	at Indianapolis	Mariota
Nov. 26	L	at Houston	Mariota
Dec. 2	W	N.Y. Jets	Mariota
Dec. 6	W	Jacksonville	Mariota
Dec. 16	W	at N.Y. Giants	Mariota
Dec. 22	W	Washington	Mariota
Dec. 30	L	Indianapolis	Gabbert

Mariota (7-6), Gabbert (2-1)

2017 (9-7)

Date	W-L	Opponent	Starter
Sept. 10	L	Oakland	Mariota
Sept. 17	W	at Jacksonville	Mariota
Sept. 24	W	Seattle	Mariota
Oct. 1	L	at Houston	Mariota
Oct. 8	L	at Miami	Cassel
Oct. 16	W	Indianapolis	Mariota
Oct. 22	W	at Cleveland	Mariota
Nov. 5	W	Baltimore	Mariota

Nov. 12	W	Cincinnati	Mariota
Nov. 16	L	at Pittsburgh	Mariota
Nov. 26	W	at Indianapolis	Mariota
Dec. 3	W	Houston	Mariota
Dec. 10	L	at Arizona	Mariota
Dec. 17	L	at San Francisco	Mariota
Dec. 24	L	Los Angeles Rams	Mariota
Dec. 31	W	Jacksonville	Mariota
Wild Car	ď		
Jan. 6	W	at Kansas City	Mariota
Division	al		
Jan. 13	L	at New England	Mariota
Mariota (9-6	1-1) Cassel (0-1)	

Mariota (9-6, 1-1), Cassel (0-1)

2016 (9-7)

Date	W	-L	Opponent	Starter
Sept.	11 l	_	Minnesota	Mariota
Sept.	18 V	V	at Detroit	Mariota
Sept.	25 L	_	Oakland	Mariota
Oct. 2	2 L	_	at Houston	Mariota
Oct. 9) V	V	at Miami	Mariota
Oct. 1	16 V	V	Cleveland	Mariota
Oct. 2	23 L	_	Indianapolis	Mariota
Oct. 2	27 V	V	Jacksonville	Mariota
Nov. (3 L	_	at San Diego	Mariota
Nov.	13 V	V	Green Bay	Mariota
Nov. 2	20 L	_	at Indianapolis	Mariota
Nov. 2	27 V	V	at Chicago	Mariota
Dec.	11 V	V	Denver	Mariota
Dec.	18 V	V	at Kansas City	Mariota
Dec.	24 l	_	at Jacksonville	Mariota
Jan. 1	l V	V	Houston	Cassel

Mariota (8-7), Cassel (1-0)

2015 (3-13)

Date	W-L	Opponent	Starter
Sept. 13	W	at Tampa Bay	Mariota
Sept. 20	L	at Cleveland	Mariota
Sept. 27	L	Indianapolis	Mariota
Oct. 11	L	Buffalo	Mariota
Oct. 18	L	Miami	Mariota
Oct. 25	L	Atlanta	Mettenberger
Nov. 1	L	at Houston	Mettenberger
Nov. 8	W	at New Orleans	Mariota
Nov. 15	L	Carolina	Mariota
Nov. 19	L	at Jacksonville	Mariota
Nov. 29	L	Oakland	Mariota
Dec. 6	W	Jacksonville	Mariota
Dec. 13	L	at N.Y. Jets	Mariota
Dec. 20	L	at New England	Mariota
Dec. 27	L	Houston	Mettenberger
Jan. 3	L	at Indianapolis	Mettenberger
B.4 1 - 4 -	(0 0)	Mattauliana / 0	41

Mariota (3-9), Mettenberger (0-4)

2014 (2-14)

Date	W-L	Opponent	Starter
Sept. 7	W	at Kansas City	Locker
Sept. 14	L	Dallas	Locker
Sept. 21	L	at Cincinnati	Locker
Sept. 28	L	at Indianapolis	Whitehurst
Oct. 5	L	Cleveland	Locker
Oct. 12	W	Jacksonville	Whitehurst
Oct. 19	L	at Washington	Whitehurst
Oct. 26	L	Houston	Mettenberger
Nov. 9	L	at Baltimore	Mettenberger
Nov. 17	L	Pittsburgh	Mettenberger
Nov. 23	L	at Philadelphia	Mettenberger
Nov. 30	L	at Houston	Mettenberger
Dec. 7	L	N.Y. Giants	Mettenberger
Dec. 14	L	N.Y. Jets	Locker

YEAR-BY-YEAR STARTING QUARTERBACKS

Dec. 18	L	at Jacksonville	Whitehurst			
Dec. 28	L	Indianapolis	Whitehurst			
Locker (1-4), Whitehurst (1-4), Mettenberger						
(0-6)						

2013 (7-9)

Date	W-L	Opponent	Starter
Sept. 8	W	at Pittsburgh	Locker
Sept. 15	L	at Houston	Locker
Sept. 22	W	San Diego	Locker
Sept. 29	W	N.Y. Jets	Locker
Oct. 6	L	Kansas City	Fitzpatrick
Oct. 13	L	at Seattle	Fitzpatrick
Oct. 20	L	San Francisco	Locker
Nov. 3	W	at St. Louis	Locker
Nov. 10	L	Jacksonville	Locker
Nov. 14	L	Indianapolis	Fitzpatrick
Nov. 24	W	at Oakland	Fitzpatrick
Dec. 1	L	at Indianapolis	Fitzpatrick
Dec. 8	L	at Denver	Fitzpatrick
Dec. 15	L	Arizona	Fitzpatrick
Dec. 22	W	at Jacksonville	Fitzpatrick
Dec. 29	W	Houston	Fitzpatrick

Locker (4-3), Fitzpatrick (3-6)

2012 (6-10)

	, ,		
Date	W-L	Opponent	Starter
Sept. 9	L	New England	Locker
Sept. 16	L	at San Diego	Locker
Sept. 23	W	Detroit	Locker
Sept. 30	L	at Houston	Locker
Oct. 7	L	at Minnesota	Hasselbeck
Oct. 11	W	Pittsburgh	Hasselbeck
Oct. 21	W	at Buffalo	Hasselbeck
Oct. 28	L	Indianapolis	Hasselbeck
Nov. 4	L	Chicago	Hasselbeck
Nov. 11	W	at Miami	Locker
Nov. 25	L	at Jacksonville	Locker
Dec. 2	L	Houston	Locker
Dec. 9	L	at Indianapolis	Locker
Dec. 17	W	N.Y. Jets	Locker
Dec. 23	L	at Green Bay	Locker
Dec. 30	W	Jacksonville	Locker

Locker (4-7), Hasselbeck (2-3)

2011 (9-7)

-0	,		
Date	W-L	Opponent	Starter
Sept. 11	L	at Jacksonville	Hasselbeck
Sept. 18	W	Baltimore	Hasselbeck
Sept. 25	W	Denver	Hasselbeck
Oct. 2	W	at Cleveland	Hasselbeck
Oct. 9	L	at Pittsburgh	Hasselbeck
Oct. 23	L	Houston	Hasselbeck
Oct. 30	W	Indianapolis	Hasselbeck
Nov. 6	L	Cincinnati	Hasselbeck
Nov. 13	W	at Carolina	Hasselbeck
Nov. 20	L	at Atlanta	Hasselbeck
Nov. 27	W	Tampa Bay	Hasselbeck
Dec. 4	W	at Buffalo	Hasselbeck
Dec. 11	L	New Orleans	Hasselbeck
Dec. 18	L	at Indianapolis	Hasselbeck
Dec. 24	W	Jacksonville	Hasselbeck
Jan. 1	W	at Houston	Hasselbeck

Hasselbeck (9-7)

2010 (6-10)

Date	W-L	Opponent	Starter
Sept. 12	W	Oakland	Young
Sept. 19	L	Pittsburgh	Young
Sept. 26	W	at N.Y. Giants	Young
Oct 3	- 1	Denver	Young

Vauna (A	1 1 1	Calling (2 E) Smi	4h /0 1\
Jan. 2	L	at Indianapolis	Collins
Dec. 26	L	at Kansas City	Collins
Dec. 19	W	Houston	Collins
Dec. 9	L	Indianapolis	Collins
Dec. 5	L	Jacksonville	Collins
Nov. 28	L	at Houston	Smith
Nov. 21	L	Washington	Young
Nov. 14	L	at Miami	Collins
Oct. 31	L	at San Diego	Young
Oct. 24	W	Philadelphia	Collins
Oct. 18	W	at Jacksonville	Young
Oct. 10	VV	at Dallas	Young

Young (4-4), Collins (2-5), Smith (0-1)

2009 (8-8)

Date	W-L	Opponent	Starter
Sept. 10	L	at Pittsburgh	Collins
Sept. 20	L	Houston	Collins
Sept. 27	L	at N.Y. Jets	Collins
Oct. 4	L	at Jacksonville	Collins
Oct. 11	L	Indianapolis	Collins
Oct. 18	L	at New England	Collins
Nov. 1	W	Jacksonville	Young
Nov. 8	W	at San Francisco	Young
Nov. 15	W	Buffalo	Young
Nov. 23	W	at Houston	Young
Nov. 29	W	Arizona	Young
Dec. 6	L	at Indianapolis	Young
Dec. 13	W	St. Louis	Young
Dec. 20	W	Miami	Young
Dec. 25	L	San Diego	Young
Jan. 3	W	at Seattle	Young
V) () ()	-II: (O C)	

Young (8-2), Collins (0-6)

2008 (13-3)

Date	W-L	Opponent	Starter	
Sept. 7	W	Jacksonville	Young	
Sept. 14	W	at Cincinnati	Collins	
Sept. 21	W	Houston	Collins	
Sept. 28	W	Minnesota	Collins	
Oct. 5	W	at Baltimore	Collins	
Oct. 19	W	at Kansas City	Collins	
Oct. 27	W	Indianapolis	Collins	
Nov. 2	W	Green Bay	Collins	
Nov. 9	W	at Chicago	Collins	
Nov. 16	W	at Jacksonville	Collins	
Nov. 23	L	N.Y. Jets	Collins	
Nov. 27	W	at Detroit	Collins	
Dec. 7	W	Cleveland	Collins	
Dec. 14	L	at Houston	Collins	
Dec. 21	W	Pittsburgh	Collins	
Dec. 28	L	at Indianapolis	Collins	
Divisional				
<u>Jan. 10</u>	L (P)	Baltimore	Collins	

Young (1-0), Collins (12-3, 0-1)

2007 (10-6)

Date	W-L	Opponent	Starter
Sept. 9	W	at Jacksonville	Young
Sept. 16	L	Indianapolis	Young
Sept. 24	W	at New Orleans	Young
Oct. 7	W	Atlanta	Young
Oct. 14	L	at Tampa Bay	Young
Oct. 21	W	at Houston	Collins
Oct. 28	W	Oakland	Young
Nov. 4	W	Carolina	Young
Nov. 11	L	Jacksonville	Young
Nov. 19	L	at Denver	Young
Nov. 25	L	at Cincinnati	Young
Dec. 2	W	Houston	Young
Dec. 9	L	San Diego	Young
Dec. 16	W	at Kansas City	Young

Dec. 23 Dec. 30	W W	N.Y. Jets at Indianapolis	Young Young			
Wild Card						
Jan. 6	L(P)	at San Diego	Young			
Young (9-6, 0-1), Collins (1-0)						

2006 (8-8)

Date	W-L	Opponent	Starter
Sept. 10	L	N.Y. Jets	Collins
Sept. 17	L	at San Diego	Collins
Sept. 24	L	at Miami	Collins
Oct. 1	L	Dallas	Young
Oct. 8	L	at Indianapolis	Young
Oct. 15	W	at Washington	Young
Oct. 29	W	Houston	Young
Nov. 5	L	at Jacksonville	Young
Nov. 12	L	Baltimore	Young
Nov. 19	W	at Philadelphia	Young
Nov. 26	W	N.Y. Giants	Young
Dec. 3	W	Indianapolis	Young
Dec. 10	W	at Houston	Young
Dec. 17	W	Jacksonville	Young
Dec. 24	W	at Buffalo	Young
Dec. 31	L	New England	Young

Young (8-5), Collins (0-3)

2005 (4-12)

Date	W-L	Opponent	Starter
Sept. 11	L	at Pittsburgh	McNair
Sept. 18	W	Baltimore	McNair
Sept. 25	L	at St. Louis	McNair
Oct. 2	L	Indianapolis	McNair
Oct. 9	W	at Houston	McNair
Oct. 16	L	Cincinnati	McNair
Oct. 23	L	at Arizona	Volek
Oct. 30	L	Oakland	McNair
Nov. 6	L	at Cleveland	McNair
Nov. 20	L	Jacksonville	McNair
Nov. 27	W	San Francisco	McNair
Dec. 4	L	at Indianapolis	McNair
Dec. 11	W	Houston	McNair
Dec. 18	L	Seattle	McNair
Dec. 24	L	at Miami	McNair
Jan. 1	L	at Jacksonville	Mauck
McNoir /	4 40)	Valak (0.4) Mai	iok (0.1)

McNair (4-10), Volek (0-1), Mauck (0-1)

2004 (5-11)

Date	W-L	Opponent	Starter
Sept.11	W	at Miami	McNair
Sept.19	L	Indianapolis	McNair
Sept. 26	L	Jacksonville	McNair
Oct. 3	L	at San Diego	Volek
Oct. 11	W	at Green Bay	McNair
Oct. 17	L	Houston	McNair
Oct. 24	L	at Minnesota	McNair
Oct. 31	W	Cincinnati	Volek
Nov. 14	L	Chicago	Volek
Nov. 21	W	at Jacksonville	McNair
Nov. 28	L	at Houston	McNair
Dec. 5	L	at Indianapolis	Volek
Dec. 13	L	Kansas City	Volek
Dec. 19	L	at Oakland	Volek
Dec. 25	L	Denver	Volek
Jan. 2	W	Detroit	Volek
Valala (0	C) B//	Na:- (2 E)	

Volek (2-6), McNair (3-5)

2003 (12-4)

Date	W-L	Opponent	Starter
Sept. 7	' W	Oakland	McNair
Sept. 1	4 L	at Indianapolis	McNair
Sept. 2	21 W	New Orleans	McNair

YEAR-BY-YEAR STARTING QUARTERBACKS

•			
Sept. 28	W	at Pittsburgh	McNair
Oct. 5	L	at New England	McNair
Oct. 12	W	Houston	McNair
Oct. 19	W	at Carolina	McNair
Oct. 26	W	at Jacksonville	McNair
Nov. 9	W	Miami	McNair
Nov. 16	W	Jacksonville	McNair
Nov. 23	W	at Atlanta	McNair
Dec. 1	L	at N.Y. Jets	McNair
Dec. 7	L	at Indianapolis	McNair
Dec. 14	W	Buffalo	Volek
Dec. 21	W	at Houston	McNair
Dec. 28	W	Tampa Bay	O'Donnell
Wild Card			
Jan. 3	W (P)	at Baltimore	McNair
Divisional			
Jan. 10	L (P)	at New England	McNair
McNair (10-4, 1-1), Volek (1-0), O'Donnell (1-0)			

2002 (11-5)

2002 (11-5)			
Date	W-L	Opponent	Starter
Sept. 8	W	Philadelphia	McNair
Sept. 15	L	at Dallas	McNair
Sept. 22	L	Cleveland	McNair
Sept. 28	L	at Oakland	McNair
Oct. 6	L	Washington	McNair
Oct. 13	W	Jacksonville	McNair
Oct. 27	W	at Cincinnati	McNair
Nov. 3	W	at Indianapolis	McNair
Nov. 10	W	Houston	McNair
Nov. 17	W	Pittsburgh	McNair
Nov. 24	L	at Baltimore	McNair
Dec. 1	W	at N.Y. Giants	McNair
Dec. 8	W	Indianapolis	McNair
Dec. 16	W	New England	McNair
Dec. 22	W	at Jacksonville	McNair
Dec. 29	W	at Houston	McNair
Divisional			
Jan. 11	W (P)	Pittsburgh	McNair
AFC Championship			
Jan. 19	L(P)	at Oakland	McNair
McNair (11-5, 1-1)			

2001 (7-9)

2001 (7.0)			
Date	W-L	Opponent	Starter
Sept. 9	L	Miami	McNair
Sept. 23	L	at Jacksonville	O'Donnell
Oct. 7	L	at Baltimore	McNair
Oct. 14	W	Tampa Bay	McNair
Oct. 21	W	at Detroit	McNair
Oct. 29	L	at Pittsburgh	McNair
Nov. 4	W	Jacksonville	McNair
Nov. 12	L	Baltimore	McNair
Nov. 18	W	at Cincinnati	McNair
Nov. 25	L	Pittsburgh	McNair
Dec. 2	W	at Cleveland	McNair
Dec. 9	L	at Minnesota	McNair
Dec. 16	W	Green Bay	McNair
Dec. 22	W	at Oakland	McNair
Dec. 30	L	Cleveland	McNair
Jan. 6	L	Cincinnati	McNair

McNair (7-8), O'Donnell (0-1)

2000 (13-3)

W-L	Opponent	Starter
L	at Buffalo	McNair
W	Kansas City	McNair
W	at Pittsburgh	O'Donnell
W	N.Y. Giants	McNair
W	at Cincinnati	McNair
W	Jacksonville	McNair
	L W W W	L at Buffalo W Kansas City W at Pittsburgh W N.Y. Giants W at Cincinnati

Oct. 22	W	at Baltimore	McNair	
Oct. 30	W	at Washington	McNair	
Nov. 5	W	Pittsburgh	McNair	
Nov. 12	L	Baltimore	McNair	
Nov. 19	W	Cleveland	McNair	
Nov. 26	L	at Jacksonville	McNair	
Dec. 3	W	at Philadelphia	McNair	
Dec. 10	W	Cincinnati	McNair	
Dec. 17	W	at Cleveland	McNair	
Dec. 25	W	Dallas	McNair	
Divisional				
Jan. 7	L(P)	Baltimore	McNair	
McNair (12-3, 0-1), O'Donnell (1-0)				

1999 (13-3)

Date	W-L	Opponent	Starter	
Sept. 12	W	Cincinnati	McNair	
Sept. 19	W	Cleveland	O'Donnell	
Sept. 26	W	at Jacksonville	O'Donnell	
Oct. 3	L	at San Francisco	O'Donnell	
Oct. 10	W	Baltimore	O'Donnell	
Oct. 17	W	at New Orleans	O'Donnell	
Oct. 31	W	St. Louis	McNair	
Nov. 7	L	at Miami	McNair	
Nov. 14	W	at Cincinnati	McNair	
Nov. 21	W	Pittsburgh	McNair	
Nov. 28	W	at Cleveland	McNair	
Dec. 5	L	at Baltimore	McNair	
Dec. 9	W	Oakland	McNair	
Dec. 19	W	Atlanta	McNair	
Dec. 26	W	Jacksonville	McNair	
Jan. 2	W	at Pittsburgh	McNair	
Wild Car	rd			
Jan. 8	W (P)	Buffalo	McNair	
Division	al			
Jan. 16	W (P)	at Indianapolis	McNair	
AFC Championship				
Jan. 23	W (P)	at Jacksonville	McNair	
Super B	owl XX	KXIV		
Jan. 30	L (P)	St. Louis	McNair	
McNair (9-2, 3-	1), O'Donnell (4-	1)	

1998 (8-8)

Date	W-L	Opponent	Starter
Sept. 6	W	at Cincinnati	McNair
Sept. 13	L	San Diego	McNair
Sept. 20	L	at New England	McNair
Sept. 27	L	Jacksonville	McNair
Oct. 11	W	at Baltimore	McNair
Oct. 18	W	Cincinnati	McNair
Oct. 25	L	Chicago	McNair
Nov. 1	W	at Pittsburgh	McNair
Nov. 8	W	at Tampa Bay	McNair
Nov. 15	W	Pittsburgh	McNair
Nov. 22	L	N.Y. Jets	McNair
Nov. 29	L	at Seattle	McNair
Dec. 6	W	Baltimore	McNair
Dec. 13	W	at Jacksonville	McNair
Dec. 20	L	at Green Bay	McNair
Dec. 26	L	Minnesota	McNair
McNair (8-8)			

1997 (8-8)

14/ 1	0	Ctantan
VV-L	Opponent	Starter
W	Oakland	McNair
L	at Miami	McNair
L	Baltimore	McNair
L	at Pittsburgh	McNair
L	at Seattle	McNair
W	Cincinnati	McNair
W	Washington	McNair
W	at Arizona	McNair
	L L L W W	W Oakland L at Miami L Baltimore L at Pittsburgh L at Seattle W Cincinnati W Washington

Nov. 2	L	Jacksonville	McNair
Nov. 9	W	N.Y. Giants	McNair
Nov. 16	L	at Jacksonville	McNair
Nov. 23	W	Buffalo	McNair
Nov. 27	W	at Dallas	McNair
Dec. 4	L	at Cincinnati	McNair
Dec. 14	L	at Baltimore	McNair
Dec. 21	W	Pittsburgh	McNair

McNair (8-8)

1996 (8-8)

Date	W-L	Opponent	Starter
Sept. 1	L	Kansas City	Chandler
Sept. 8	W	at Jacksonville	Chandler
Sept. 15	W	Baltimore	Chandler
Sept. 29	L	at Pittsburgh	Chandler
Oct. 6	W	at Cincinnati	Chandler
Oct. 13	W	at Atlanta	Chandler
Oct. 20	W	Pittsburgh	Chandler
Oct. 27	L	San Francisco	Chandler
Nov. 3	L	at Seattle	McNair
Nov. 10	W	at New Orleans	Chandler
Nov. 17	L	Miami	Chandler
Nov. 24	L	Carolina	Chandler
Dec. 1	W	N.Y. Jets	McNair
Dec. 8	L	Jacksonville	McNair
Dec. 15	L	Cincinnati	Chandler
Dec. 22	W	at Baltimore	McNair
Chandler (6-6), McNair (2-2)			

1995 (7-9)

.000 (.	υ,		
Date	W-L	Opponent	Starter
Sept. 3	W	at Jacksonville	Chandler
Sept. 10	L	Pittsburgh	Chandler
Sept. 17	L	Cleveland	Furrer
Sept. 24	W	at Cincinnati	Chandler
Oct. 1	L	Jacksonville	Chandler
Oct. 8	L	at Minnesota	Chandler
Oct. 22	L	at Chicago	Chandler
Oct. 29	W	Tampa Bay	Chandler
Nov. 5	W	at Cleveland	Chandler
Nov. 12	L	Cincinnati	Chandler
Nov. 19	L	at Kansas City	Chandler
Nov. 26	W	Denver	Chandler
Dec. 3	L	at Pittsburgh	Chandler
Dec. 10	L	Detroit	Chandler
Dec. 17	W	N.Y. Jets	McNair
Dec. 24	W	Buffalo	McNair

Chandler (5-8), McNair (2-0), Furrer (0-1)

1994 (2-14)

Date	W-L	Opponent	Starter
Sept. 4	L	at Indianapolis	Carlson
Sept. 11	L	at Dallas	Richardson
Sept. 18	L	Buffalo	Richardson
Sept. 25	W	Cincinnati	Carlson
Oct. 3	L	at Pittsburgh	Carlson
Oct. 13	L	Cleveland	Richardson
Oct. 24	L	at Philadelphia	Carlson
Oct. 30	L	at L.A. Raiders	Tolliver
Nov. 6	L	Pittsburgh	Carlson
Nov. 13	L	at Cincinnati	Tolliver
Nov. 21	L	N.Y. Giants	Tolliver
Nov. 27	L	at Cleveland	Tolliver
Dec. 4	L	Arizona	Tolliver
Dec. 11	L	Seattle	Tolliver
Dec. 18	L	at Kansas City	Tolliver
Dec. 24	W	N.Y. Jets	Richardson
Tollivor	(n_7)	Carlson (1-4) Di	chardson (1-2)

Tolliver (0-7), Carlson (1-4), Richardson (1-3)

1993 (12-4)

YEAR-BY-YEAR STARTING QUARTERBACKS

Date	W-L	Opponent	Starter	
Sept. 5	L	at New Orleans	Moon	
Sept. 12	W	Kansas City	Moon	
Sept. 19	L	at San Diego	Moon	
Sept. 26	L	L.A. Rams	Moon	
Oct. 11	L	at Buffalo	Moon	
Oct. 17	W	at New England	Carlson	
Oct. 24	W	Cincinnati	Moon	
Nov. 7	W	Seattle	Moon	
Nov. 14	W	at Cincinnati	Moon	
Nov. 21	W	at Cleveland	Moon	
Nov. 28	W	Pittsburgh	Moon	
Dec. 5	W	Atlanta	Moon	
Dec. 12	W	Cleveland	Moon	
Dec. 19	W	at Pittsburgh	Moon	
Dec. 25	W	at San Francisco	Moon	
Jan. 2	W	N.Y. Jets	Carlson	
Division	al			
<u>Jan. 16</u>	L (P)	Kansas City	Moon	
Moon (10-4, 0-1), Carlson (2-0)				

Moon (10-4, 0-1), Carlson (2-0)

40	200	14	~ ~	
19	192	(1)	U-6	1

1992 (10-0 <i>)</i>		
Date	W-L	Opponent	Starter
Sept. 6	L	Pittsburgh	Moon
Sept. 13	W	at Indianapolis	Moon
Sept. 20	W	Kansas City	Moon
Sept. 27	W	San Diego	Moon
Oct. 11	W	at Cincinnati	Moon
Oct. 18	L	at Denver	Moon
Oct. 25	W	Cincinnati	Moon
Nov. 1	L	at Pittsburgh	Moon
Nov. 8	L	Cleveland	Moon
Nov. 15	W	at Minnesota	Moon
Nov. 22	L	at Miami	Carlson
Nov. 26	W	at Detroit	Carlson
Dec. 7	W	Chicago	Carlson
Dec. 13	L	Green Bay	Carlson
Dec. 20	W	at Cleveland	Carlson
Dec. 27	W	Buffalo	Carlson
Wild Car	rd		
Jan. 3	L (P)	at Buffalo	Moon

Moon (6-4, 0-1), Carlson (4-2)

1991 (11-5)

Data	W-L	Onnonent	Stortor	
Date		Opponent	Starter	
Sept. 1	W	L.A. Raiders	Moon	
Sept. 8	W	at Cincinnati	Moon	
Sept. 16	W	Kansas City	Moon	
Sept. 22	L	at New England	Moon	
Oct. 6	W	Denver	Moon	
Oct. 13	W	at N.Y. Jets	Moon	
Oct. 20	W	at Miami	Moon	
Oct. 27	W	Cincinnati	Moon	
Nov. 3	L	at Washington	Moon	
Nov. 10	W	Dallas	Moon	
Nov. 17	W	Cleveland	Moon	
Nov. 24	L	at Pittsburgh	Moon	
Dec. 2	L	Philadelphia	Moon	
Dec. 8	W	Pittsburgh	Moon	
Dec. 15	W	at Cleveland	Moon	
Dec. 21	L	at N.Y. Giants	Moon	
Wild Card				
Dec. 29	W (P)	N.Y. Jets	Moon	
Divisional				
Jan. 4	L(P)	at Denver	Moon	
Moon (11-5, 1-1)				

1990 (9-7)

1000 (0.1)				
Date	W-L	Opponent	Starter	
Sept. 9	L	at Atlanta	Moon	
Sept 16	- 1	at Pittsburgh	Moon	

Sept. 23	W	Indianapolis	Moon		
Sept. 30	W	at San Diego	Moon		
Oct. 7	L	San Francisco	Moon		
Oct. 14	W	Cincinnati	Moon		
Oct. 21	W	New Orleans	Moon		
Oct. 28	L	N.Y. Jets	Moon		
Nov. 4	L	at L.A. Rams	Moon		
Nov. 18	W	at Cleveland	Moon		
Nov. 25	W	Buffalo	Moon		
Dec. 2	L	at Seattle	Moon		
Dec. 9	W	Cleveland	Moon		
Dec. 16	W	at Kansas City	Moon		
Dec. 23	L	at Cincinnati	Moon		
Dec. 30	W	Pittsburgh	Carlson		
Wild Card					
Jan. 6	L(P)	at Cincinnati	Carlson		
Moon (8-7), Carlson (1-0, 0-1)					

1989 (9-7)

Date	W-L	Opponent	Starter		
Sept. 10	L	at Minnesota	Moon		
Sept. 17	W	at San Diego	Moon		
Sept. 24	L	Buffalo	Moon		
Oct. 1	W	Miami	Moon		
Oct. 8	L	at New England	Moon		
Oct. 15	W	at Chicago	Moon		
Oct. 22	W	Pittsburgh	Moon		
Oct. 29	L	at Cleveland	Moon		
Nov. 5	W	Detroit	Moon		
Nov. 13	W	Cincinnati	Moon		
Nov. 19	W	L.A. Raiders	Moon		
Nov. 26	L	at Kansas City	Moon		
Dec. 3	W	at Pittsburgh	Moon		
Dec. 10	W	Tampa Bay	Moon		
Dec. 17	L	at Cincinnati	Moon		
Dec. 23	L	Cleveland	Moon		
Wild Car	Wild Card				
Dec. 31	L (P)	Pittsburgh	Moon		
Moon (9-7, 0-1)					

1988 (10-6)

1000 (10 0)					
Date	W-L	Opponent	Starter		
Sept. 4	W	at Indianapolis	Moon		
Sept. 11	W	L.A. Raiders	Carlson		
Sept. 18	L	at N.Y. Jets	Carlson		
Sept. 25	W	New England	Carlson		
Oct. 2	L	at Philadelphia	Carlson		
Oct. 9	W	Kansas City	Carlson		
Oct. 16	W	at Pittsburgh	Moon		
Oct. 23	L	at Cincinnati	Moon		
Oct. 30	W	Washington	Moon		
Nov. 7	W	Cleveland	Moon		
Nov. 13	L	at Seattle	Moon		
Nov. 20	W	Phoenix	Moon		
Nov. 24	W	at Dallas	Moon		
Dec. 4	L	Pittsburgh	Moon		
Dec. 11	W	Cincinnati	Moon		
Dec. 18	L	at Cleveland	Moon		
Wild Card					
Dec. 24	W (P)	at Cleveland	Moon		
Divisional					
Jan. 1	L (P)	at Buffalo	Moon		
Moon (7	Moon (7-4, 1-1), Carlson (3-2)				

1987 (9-6)

Date	W-L	Opponent	Starter	
Sept. 13	W	L.A. Rams	Moon	
Sept. 20	L	at Buffalo	Moon	
Oct. 4	W	at Denver	Pease	

Oct. 11	W	at Cleveland	Pease	
Oct. 18	L	New England	Pease	
Oct. 25	W	Atlanta	Moon	
Nov. 1	W	at Cincinnati	Moon	
Nov. 8	L	at San Francisco	Moon	
Nov. 15	W	at Pittsburgh	Moon	
Nov. 22	L	Cleveland	Moon	
Nov. 29	L	at Indianapolis	Moon	
Dec. 6	W	San Diego	Moon	
Dec. 13	L	at New Orleans	Moon	
Dec. 20	W	Pittsburgh	Moon	
Dec. 27	W	Cincinnati	Moon	
Wild Ca	rd			
Jan. 3	W (P)	Seattle	Moon	
Divisional				
Jan. 10	L (P)	at Denver	Moon	
Moon (7	7-5, 1-1), Pease (2-1)		

1986 (5-11)

Date	W-L	Opponent	Starter
Sept. 7	W	at Green Bay	Moon
Sept. 14	L	Cleveland	Moon
Sept. 21	L	at Kansas City	Moon
Sept. 28	L	Pittsburgh	Moon
Oct. 5	L	at Detroit	Moon
Oct. 12	L	Chicago	Moon
Oct. 19	L	at Cincinnati	Moon
Oct. 26	L	L.A. Raiders	Moon
Nov. 2	L	at Miami	Moon
Nov. 9	W	Cincinnati	Moon
Nov. 16	L	at Pittsburgh	Moon
Nov. 23	W	Indianapolis	Moon
Nov. 30	L	at Cleveland	Moon
Dec. 7	L	at San Diego	Luck
Dec. 14	W	Minnesota	Moon
Dec. 21	W	Buffalo	Moon
Moon (5-10), Luck (0-1)			

1985 (5-11)

Date	W-L	Opponent	Starter
Sept. 8	W	Miami	Moon
Sept. 15	L	at Washington	Moon
Sept. 22	L	at Pittsburgh	Moon
Sept. 29	L	Dallas	Moon
Oct. 6	L	at Denver	Moon
Oct. 13	L	Cleveland	Moon
Oct. 20	W	Cincinnati	Moon
Oct. 27	W	at St. Louis	Moon
Nov. 3	W	Kansas City	Moon
Nov. 10	L	at Buffalo	Moon
Nov. 17	L	Pittsburgh	Moon
Nov. 24	W	San Diego	Luck
Dec. 1	L	at Cincinnati	Luck
Dec. 8	L	N.Y. Giants	Moon
Dec. 15	L	at Cleveland	Moon
Dec. 22	L	at Indianapolis	Moon
Moon (4	40\ I	uok (1 1)	

Moon (4-10), Luck (1-1)

1984 (3-13)

	,			
Date	W-L	Opponent	Starter	
Sept. 2	L	L.A. Raiders	Moon	
Sept. 9	L	Indianapolis	Moon	
Sept. 16	L	at San Diego	Moon	
Sept. 23	L	at Atlanta	Moon	
Sept. 30	L	New Orleans	Moon	
Oct. 7	L	at Cincinnati	Moon	
Oct. 14	L	at Miami	Moon	
Oct. 21	L	San Francisco	Moon	
Oct. 28	L	Cincinnati	Moon	

YEAR-BY-YEAR STARTING QUARTERBACKS

Nov. 4	L	at Pittsburgh	Moon
Nov. 11	W	at Kansas City	Moon
Nov. 18	W	N.Y. Jets	Moon
Nov. 25	L	at Cleveland	Moon
Dec. 2	W	Pittsburgh	Moon
Dec. 9	L	at L.A. Rams	Moon
Dec. 16	L	Cleveland	Moon

Moon (3-13)

1983 (2-14)

Date	W-L	Opponent	Starter
Sept. 4	L	Green Bay	Manning
Sept. 11	L	at L.A. Raiders	Manning
Sept. 18	L	Pittsburgh	Manning
Sept. 25	L	at Buffalo	Nielsen
Oct. 2	L	at Pittsburgh	Nielsen
Oct. 9	L	Denver	Nielsen
Oct. 16	L	at Minnesota	Nielsen
Oct. 23	L	Kansas City	Nielsen
Oct. 30	L	at Cleveland	Nielsen
Nov. 6	L	Cincinnati	Nielsen
Nov. 13	W	Detroit	Luck
Nov. 20	L	at Cincinnati	Luck
Nov. 27	L	at Tampa Bay	Luck
Dec. 4	L	Miami	Luck
Dec. 11	W	Cleveland	Luck
Dec. 18	L	at Baltimore	Luck

Nielsen (0-7), Luck (2-4), Manning (0-3)

1982 (1-8)

(,		
Date	W-L	Opponent	Starter
Sept. 12	L	at Cincinnati	Nielsen
Sept. 19	W	Seattle	Nielsen
Nov. 21	L	Pittsburgh	Nielsen
Nov. 28	L	at New England	Manning
Dec. 5	L	at N.Y. Giants	Manning
Dec. 13	L	Dallas	Manning
Dec. 19	L	at Philadelphia	Manning
Dec. 26	L	Cleveland	Manning
Jan. 2	L	Cincinnati	Nielsen

Nielsen (1-3), Manning (0-5)

1981 (7-9)

1901(1	-9)		
Date	W-L	Opponent	Starter
Sept. 6	W	at L.A. Rams	Stabler
Sept. 13	W	at Cleveland	Stabler
Sept. 20	L	Miami	Stabler
Sept. 27	L	at N.Y. Jets	Stabler
Oct. 4	W	Cincinnati	Stabler
Oct. 11	W	Seattle	Stabler
Oct. 18	L	at New England	Stabler
Oct. 26	L	at Pittsburgh	Stabler
Nov. 1	L	at Cincinnati	Stabler
Nov. 8	W	Oakland	Reaves
Nov. 15	L	at Kansas City	Reaves
Nov. 22	L	New Orleans	Stabler
Nov. 29	L	Atlanta	Stabler
Dec. 3	W	Cleveland	Stabler
Dec. 13	L	at San Francisco	Nielsen
Dec. 20	W	Pittsburgh	Nielsen

1980 (11-5)

Date	W-L	Opponent	Starter	
Sept. 7	L	at Pittsburgh	Stabler	
Sept.15	W	at Cleveland	Stabler	
Sept. 21	W	Baltimore	Stabler	
Sept. 28	W	at Cincinnati	Stabler	
Oct. 5	L	Seattle	Stabler	
Oct. 12	L	at Kansas City	Stabler	
Oct 19	W	Tampa Bay	Stabler	

Stabler (5-7), Reaves (1-1), Nielsen (1-1)

Oct. 26	W	Cincinnati	Stabler	
Nov. 2	W	at Denver	Stabler	
Nov. 10	W	New England	Stabler	
Nov. 16	W	at Chicago	Stabler	
Nov. 23	L	at N.Y. Jets	Stabler	
Nov. 30	L	Cleveland	Stabler	
Dec. 4	W	Pittsburgh	Stabler	
Dec. 14	W	at Green Bay	Stabler	
Dec. 21	W	Minnesota	Stabler	
Wild Ca	rd			
Dec. 28	L (P)	at Oakland	Stabler	

Stabler (11-5, 0-1)

1979 (11-5)

Date	W-L	Opponent	Starter			
Sept. 2	W	at Washington	Pastorini			
Sept. 9	L	at Pittsburgh	Pastorini			
Sept. 16	W	Kansas City	Nielsen			
Sept. 23	W	at Cincinnati	Pastorini			
Sept. 30	W	Cleveland	Pastorini			
Oct. 7	L	St. Louis	Pastorini			
Oct. 14	W	at Baltimore	Pastorini			
Oct. 21	L	at Seattle	Pastorini			
Oct. 28	W	N.Y. Jets	Pastorini			
Nov. 5	W	at Miami	Pastorini			
Nov. 11	W	Oakland	Pastorini			
Nov. 18	W	Cincinnati	Pastorini			
Nov. 22	W	at Dallas	Pastorini			
Dec. 2	L	at Cleveland	Pastorini			
Dec. 10	W	Pittsburgh	Pastorini			
Dec. 16	L	Philadelphia	Pastorini			
Wild Car	rd					
Dec. 23	W (P)	Denver	Pastorini			
Division	al					
Dec. 29	W (P)	at San Diego	Nielsen			
AFC Cha	AFC Championship					
Jan. 6	L (P)	at Pittsburgh	Pastorini			
Pastorini (10-5, 1-1), Nielsen (1-0, 1-0)						

1978 (10-6)

10-0 <i>)</i>		
W-L	Opponent	Starter
L	at Atlanta	Pastorini
W	at Kansas City	Pastorini
W	San Francisco	Pastorini
L	L.A. Rams	Pastorini
W	at Cleveland	Pastorini
L	at Oakland	Pastorini
W	Buffalo	Pastorini
W	at Pittsburgh	Pastorini
L	at Cincinnati	Pastorini
W	Cleveland	Pastorini
W	at New England	Pastorini
W	Miami	Pastorini
W	Cincinnati	Pastorini
L	Pittsburgh	Pastorini
W	at New Orleans	Pastorini
L	San Diego	Pastorini
rd		
W (P)	at Miami	Pastorini
al		
W (P)	at New England	Pastorini
ampio	nship	
L (P)	at Pittsburgh	Pastorini
	W-L W W L W W W W W W L W W C W W W C W W W C W W W W W W W W W W W W W	W-L Opponent L at Atlanta W at Kansas City W San Francisco L L.A. Rams W at Cleveland L at Oakland W Buffalo W at Pittsburgh L at Cincinnati W Cleveland W Miami W Cincinnati L Pittsburgh W at New England W Miami W Cincinnati L Pittsburgh W at New Orleans L San Diego rd W (P) at Miami

1977 (8-6)

Pastorini (10-6, 2-1)

Data `	1A/ 1	0	Ctantan	
Date	W-L	Opponent	Starter	
Sept. 18	W	N.Y. Jets	Pastorini	
Sept. 25	W	at Green Bay	Pastorini	
Oct. 2	L	at Miami	Pastorini	
Oct. 9	W	Pittsburgh	Pastorini	
Oct 16	- 1	Cleveland	Hadl	

Oct. 23	1	at Pittsburgh	Pastorini
Oct. 30	L	at Cincinnati	Hadl
Nov. 6	W	Chicago	Pastorini
Nov. 13	L	at Oakland	Pastorini
Nov. 20	W	at Seattle	Pastorini
Nov. 27	W	Kansas City	Pastorini
Dec. 4	L	Denver	Pastorini
Dec. 11	W	at Cleveland	Pastorini
Dec. 18	W	Cincinnati	Pastorini

Pastorini (8-4), Hadl (0-2)

1976 (5-9)

Date	W-L	Opponent	Starter
Sept. 12	W	Tampa Bay	Pastorini
Sept. 19	W	at Buffalo	Pastorini
Sept. 26	L	Oakland	Pastorini
Oct. 3	W	at New Orleans	Pastorini
Oct. 10	W	Denver	Pastorini
Oct. 17	L	at San Diego	Pastorini
Oct. 24	L	Cincinnati	Pastorini
Nov. 1	L	at Baltimore	Pastorini
Nov. 7	L	Cleveland	Pastorini
Nov. 14	L	at Cincinnati	Hadl
Nov. 21	L	at Pittsburgh	Hadl
Nov. 28	W	Atlanta	Hadl
Dec. 5	L	at Cleveland	Hadl
Dec. 11	L	Pittsburgh	Pastorini
Dootonia	: /4 0	11-41/4 2)	

Pastorini (4-6), Hadl (1-3)

1975 (10-4)

Date	W-L	Opponent	Starter	
Sept. 21	W	at New England	Pastorini	
Sept. 28	W	San Diego	Pastorini	
Oct. 5	L	Cincinnati	Pastorini	
Oct. 12	W	at Cleveland	Pastorini	
Oct. 19	W	Washington	Pastorini	
Oct. 26	W	Detroit	Pastorini	
Nov. 2	W	at Kansas City	Pastorini	
Nov. 9	L	at Pittsburgh	Pastorini	
Nov. 16	W	Miami	Pastorini	
Nov. 24	L	Pittsburgh	Pastorini	
Nov. 30	L	at Cincinnati	Pastorini	
Dec. 7	W	at San Francisco	Pastorini	
Dec. 14	W	at Oakland	Pastorini	
Dec. 21	W	Cleveland	Pastorini	
Desterini (40.4)				

Pastorini (10-4)

1974 (7-7)

1314(1	-1)			
Date	W-L	Opponent	Starter	
Sept. 15	W	San Diego	Dickey	
Sept. 22	L	at Cleveland	Dickey	
Sept. 29	L	Kansas City	Dickey	
Oct. 6	L	Pittsburgh	Dickey	
Oct. 13	L	at Minnesota	Pastorini	
Oct. 20	L	St. Louis	Pastorini	
Oct. 27	W	at Cincinnati	Pastorini	
Nov. 3	W	at N.Y. Jets	Pastorini	
Nov. 10	W	at Buffalo	Pastorini	
Nov. 17	W	Cincinnati	Pastorini	
Nov. 24	L	Dallas	Pastorini	
Dec. 1	W	at Pittsburgh	Pastorini	
Dec. 8	L	at Denver	Pastorini	
Dec. 15	W	Cleveland	Pastorini	
Pastorin	Pastorini (6-4), Dickey (1-3)			

1973 (1-13)

1973 (1-13)					
Date	W-L	Opponent	Starter		
Sept. 16	L	at N.Y. Giants	Pastorini		
Sept. 23	L	at Cincinnati	Pastorini		
Sept. 30	L	Pittsburgh	Pastorini		
Oct. 7	L	L.A. Rams	Pastorini		

YEAR-BY-YEAR STARTING QUARTERBACKS

Oct 14	1	Denver	Pastorini
OCI. 14	L	Delivei	rasionini
Oct. 21	L	at Cleveland	Pastorini
Oct. 28	L	at Chicago	Pastorini
Nov. 4	W	at Baltimore	Dickey
Nov. 11	L	Cleveland	Dickey
Nov. 18	L	at Kansas City	Dickey
Nov. 25	L	New England	Dickey
Dec. 2	L	Oakland	Pastorini
Dec. 9	L	at Pittsburgh	Pastorini
Dec. 16	L	Cincinnati	Pastorini

Pastorini (0-10), Dickey (1-3)

1972 (1-13)

Date	W-L	Opponent	Starter	
Sept. 17	L	at Denver	Pastorini	
Sept. 24	L	at Miami	Pastorini	
Oct. 1	W	N.Y. Jets	Pastorini	
Oct. 9	L	Oakland	Pastorini	
Oct. 15	L	at Pittsburgh	Pastorini	
Oct. 22	L	Cleveland	Pastorini	
Oct. 29	L	at Cincinnati	Pastorini	
Nov. 5	L	at Cleveland	Pastorini	
Nov. 12	L	Philadelphia	Pastorini	
Nov. 19	L	Green Bay	Pastorini	
Nov. 26	L	at San Diego	Pastorini	
Dec. 3	L	at Atlanta	Nix	
Dec. 10	L	Pittsburgh	Pastorini	
Dec. 17	L	Cincinnati	Nix	
Pastorini (1-11), Nix (0-2)				

1971 (4-9-1)

Date	W-L	Opponent	Starter		
Sept. 19	L	at Cleveland	Johnson		
Sept. 26	L	Kansas City	Johnson		
Oct. 3	Т	New Orleans	Dickey		
Oct. 10	L	at Washington	Johnson		
Oct. 17	L	Detroit	Pastorini		
Oct. 24	L	at Pittsburgh	Pastorini		
Oct. 31	W	Cincinnati	Pastorini		
Nov. 7	L	at New England	Pastorini		
Nov. 14	L	at Oakland	Dickey		
Nov. 21	L	at Cincinnati	Pastorini		
Nov. 28	L	Cleveland	Johnson		
Dec. 5	W	Pittsburgh	Pastorini		
Dec. 12	W	at Buffalo	Pastorini		
Dec. 19	W	San Diego	Pastorini		

Johnson (0-4), Pastorini (4-4), Dickey (0-1-1)

1970 (3-10-1)

1			
Date	W-L	Opponent	Starter
Sept. 20	W	at Pittsburgh	Johnson
Sept. 27	L	Miami	Johnson
Oct. 4	W	at Cincinnati	Johnson
Oct. 11	L	Baltimore	Johnson
Oct. 18	L	Pittsburgh	Johnson
Oct. 25	Т	at San Diego	Rhome
Nov. 1	L	at St. Louis	Rhome
Nov. 8	L	at Kansas City	Johnson
Nov. 15	L	San Francisco	Johnson
Nov. 22	L	at Cleveland	Johnson
Nov. 29	W	Denver	Johnson
Dec. 7	L	Cleveland	Johnson
Dec. 13	L	Cincinnati	Rhome
Dec. 20	L	at Dallas	Rhome
	(0 =)	DI (0.0.4)	

Johnson (3-7), Rhome (0-3-1)

1969 (6-6-2)

Date	W-L	Opponent	Starter
Sept.14	L	at Oakland	Beathard
Sept. 21	W	at Buffalo	Beathard
Sept. 28	W	Miami	Beathard

Oct. 5	W	Buffalo	Beathard		
Oct. 12	L	at Kansas City	Beathard		
Oct. 20	L	at N.Y. Jets	Beathard		
Oct. 26	W	Denver	Beathard		
Nov. 2	L	at Boston	Beathard		
Nov. 9	Т	Cincinnati	Trull		
Nov. 16	Т	at Denver	Trull		
Nov. 23	W	at Miami	Beathard		
Nov. 27	L	San Diego	Beathard		
Dec. 6	L	N.Y. Jets	Trull		
Dec. 14	W	Boston	Beathard		
Playoff					
Dec. 21	L (P)	at Oakland	Beathard		
Reathar	Postbard (6-5, 0-1), Trull (0-1-2)				

Beathard (6-5, 0-1), Trull (0-1-2)

1968 (7-7)

Date	W-L	Opponent	Starter	
Sept. 9	L	Kansas City	Beathard	
Sept. 14	W	at Miami	Beathard	
Sept. 21	L	at San Diego	Beathard	
Sept. 29	L	Oakland	Beathard	
Oct. 6	L	Miami	Davis	
Oct. 13	W	at Boston	Davis	
Oct. 20	L	N.Y. Jets	Davis	
Oct. 27	W	at Buffalo	Trull	
Nov. 3	W	at Cincinnati	Trull	
Nov. 10	L	at N.Y. Jets	Trull	
Nov. 17	W	Denver	Beathard	
Nov. 28	L	at Kansas City	Beathard	
Dec. 7	W	Buffalo	Beathard	
Dec. 15	W	Boston	Trull	
Death and (2.4) Toull (2.4) Device (4.0)				

Beathard (3-4), Trull (3-1), Davis (1-2)

1967 (9-4-1)

Date	W-L	Opponent	Starter			
Sept. 9	L	Kansas City	Lee			
Sept. 17	W	at Buffalo	Lee			
Sept. 24	L	at San Diego	Lee			
Oct. 1	W	Denver	Davis			
Oct. 15	Т	at N.Y. Jets	Davis			
Oct. 22	W	at Kansas City	Beathard			
Oct.29	W	Buffalo	Beathard			
Nov. 5	L	at Boston	Beathard			
Nov. 12	W	at Denver	Beathard			
Nov. 26	W	Boston	Beathard			
Dec. 3	W	Miami	Beathard			
Dec. 10	L	Oakland	Beathard			
Dec. 16	W	San Diego	Beathard			
Dec. 23	W	at Miami	Beathard			
AFL Cha	ampio	nship				
Dec. 31	L (P)	at Oakland	Beathard			

Beathard (7-2, 0-1), Lee (1-2), Davis (1-0-1)

1966 (3-11)

Date	W-L	Opponent	Starter		
Sept. 3	W	Denver	Blanda		
Sept. 10	W	Oakland	Blanda		
Sept. 18	L	at N.Y. Jets	Blanda		
Sept. 25	L	at Buffalo	Blanda		
Oct. 2	L	at Denver	Blanda		
Oct. 16	W	N.Y. Jets	Blanda		
Oct. 23	L	Miami	Blanda		
Oct. 30	L	at Kansas City	Blanda		
Nov. 6	L	at Oakland	Trull		
Nov. 13	L	at Boston	Trull		
Nov. 20	L	Buffalo	Trull		
Dec. 4	L	San Diego	Trull		
Dec. 11	L	Boston	Humphrey		
Dec. 18	L	at Miami	Trull		

Blanda (3-5), Trull (0-5), Humphrey (0-1)

1965 (4-10)

Date	W-L	Opponent	Starter
Sept. 12	W	N.Y. Jets	Blanda
Sept. 19	W	Boston	Blanda
Sept. 26	L	at Oakland	Blanda
Oct. 3	L	at San Diego	Blanda
Oct. 17	L	at Denver	Blanda
Oct. 24	W	Kansas City	Trull
Oct. 31	W	at Buffalo	Trull
Nov. 7	L	Oakland	Blanda
Nov. 14	L	Denver	Blanda
Nov. 21	L	at N.Y. Jets	Blanda
Nov. 28	L	at Kansas City	Blanda
Dec. 5	L	Buffalo	Blanda
Dec. 12	L	San Diego	Trull
Dec. 18	L	at Boston	Blanda

Blanda (2-9), Trull (2-1)

1964 (4-10)

Date	W-L	Opponent	Starter
Sept. 12	L	at San Diego	Blanda
Sept. 19	W	Oakland	Blanda
Sept. 27	W	at Denver	Blanda
Oct. 4	L	at Kansas City	Blanda
Oct. 11	L	Buffalo	Blanda
Oct. 17	L	at N.Y. Jets	Blanda
Oct. 25	L	San Diego	Blanda
Nov. 1	L	at Buffalo	Blanda
Nov. 6	L	at Boston	Blanda
Nov. 15	L	at Oakland	Blanda
Nov. 22	L	Kansas City	Trull
Nov. 29	L	Boston	Blanda
Dec. 13	W	N.Y. Jets	Blanda
Dec. 20	W	Denver	Blanda
		/- /\	

Blanda (4-9), Trull (0-1)

1963 (6-8)

Date	W-L	Opponent	Starter
Sept. 7	L	Oakland	Blanda
Sept. 14	W	Denver	Blanda
Sept. 22	L	at N.Y. Jets	Blanda
Sept. 28	W	Buffalo	Blanda
Oct. 6	L	Kansas City	Blanda
Oct. 13	W	Denver	Blanda
Oct. 20	W	Buffalo	Blanda
Oct. 27	W	Kansas City	Blanda
Nov. 1	L	at Boston	Blanda
Nov. 10	W	N.Y. Jets	Blanda
Dec. 1	L	at San Diego	Blanda
Dec. 8	L	Boston	Blanda
Dec. 15	L	San Diego	Lee
Dec. 22	L	at Oakland	Blanda

Blanda (6-7), Lee (0-1)

1962 (11-3)

1902 (11-3)							
Date	W-L	Opponent	Starter				
Sept. 9	W	at Buffalo	Blanda				
Sept. 16	L	at Boston	Blanda				
Sept. 23	W	at San Diego	Blanda				
Oct. 7	W	Buffalo	Blanda				
Oct. 14	W	N.Y. Titans	Blanda				
Oct. 21	L	at Denver	Blanda				
Oct. 28	L	Dallas	Blanda				
Nov. 4	W	at Dallas	Blanda				
Nov. 11	W	at Oakland	Blanda				
Nov. 18	W	Boston	Blanda				
Nov. 25	W	San Diego	Blanda				
Dec. 2	W	Denver	Blanda				
Dec. 9	W	Oakland	Blanda				
Dec. 15	W	at N.Y. Titans	Blanda				
AFI Championship							

YEAR-BY-YEAR STARTING OUARTERBACKS

1060 (10 4)

Dec. 23 L (P) Dallas Blanda Blanda (11-3, 0-1)						
1961 (1	10-3-	1)				
Date	W-L	Opponent	Starter			
Sept. 9	W	Oakland	Blanda			
Sept. 24	L	at San Diego	Blanda			
Oct. 1	L	at Dallas	Blanda			
Oct. 8	L	Buffalo	Lee			
Oct. 13	Τ	at Boston	Lee			
Oct. 22	W	Dallas	Lee			
Oct. 29	W	at Buffalo	Blanda			
Nov. 5	W	at Denver	Blanda			
Nov. 12	W	Boston	Blanda			
Nov. 19	W	N.Y. Titans	Blanda			
Nov. 26	W	Denver	Blanda			
Dec. 3	W	San Diego	Blanda			
Dec. 10	W	at N.Y. Titans	Blanda			
Dec. 17	W	at Oakland	Blanda			
AFL Cha	ampio	nship				
Dec. 24	W (P)	at San Diego	Blanda			
Blanda (9-2, 1-0), Lee (1-1-1)						

1960 (10-4)								
Date	W-L	Opponent	Starter					
Sept. 11	W	at Oakland	Blanda					
Sept. 18	W	L.A. Chargers	Blanda					
Sept. 25	L	Oakland	Blanda					
Oct. 9	W	N.Y. Titans	Blanda					
Oct. 16	W	Dallas	Blanda					
Oct. 23	W	at N.Y. Titans	Blanda					
Oct. 30	L	at Buffalo	Blanda					
Nov. 6	W	at Denver	Blanda					
Nov. 13	L	at L.A. Chargers	Blanda					
Nov. 20	W	Denver	Lee					
Nov. 25	W	at Boston	Lee					
Dec. 4	L	at Dallas	Lee					
Dec. 11	W	Buffalo	Blanda					
Dec. 18	W	Boston	Blanda					
AFL Cha	AFL Championship							
Jan. 1	W (P)	L.A. Chargers	Blanda					
Blanda (Blanda (8-3, 1-0), Lee (2-1)							

ALL-TIME ALL-PRO SELECTIONS

AFL ALL-PRO 1960 George Blanda, QB (Honorable Mention, UPI) Billy Cannon, RB (Second Team, UPI, OF) Mike Dukes, LB (First Team, UPI) Don Floyd, DE (Honorable Mention, UPI) Bill Groman, E (First Team, UPI, OF) Charlie Hennigan, RB (Honorable Mention, UPI) Al Jamison, T (First Team, AP, Second Team OF) Mark Johnston, S (First Team, AP, Second Team, UPI, OF) Rich Michael, T (First Team, UPI, OF) Dennit Morris, LB (Second Team OF, Honorable Mention, UPI) Jim Norton, S (Honorable Mention, UPI) Hugh Pitts, LB (Honorable Mention, UPI) Dave Smith, (First Team, AP, UPI, OF) Julian Spence, CB (First Team, UPI) Orville Trask, DT (Second Team, UPI, OF) Fred Wallner, T (Honorable Mention, UPI) 1961 Tony Banfield, CB (First Team, AP, UPI, OF, SN, Second Team, NY) George Blanda, QB (First Team, AP, UPI, OF, SN, NY) Billy Cannon, HB (First Team, AP, UPI, OF, SN, NY) Don Floyd, DE (First Team, OF) Bill Groman, E (First Team, AP, SN, Second Team, UPI, NY) Charlie Hennigan, E (First Team, AP, UPI, OF, SN, NY) Ed Husmann, DT (Second Team, UPI, NY) Al Jamison, T (First Team, AP, UPI, OF, SN, NY) Mark Johnston, S (First Team, NY) Jim Norton, S (Second Team, UPI, NY) Bob Schmidt, C (Second Team, OF) Bob Talamini, G (Second Team, OF, UPI) Charley Tolar, FB (Second Team, UPI, OF) 1962 Tony Banfield, CB, (First Team, AP, UPI, OF) George Blanda, QB (Second Team, AP, UPI) Doug Cline, OLB (Second Team, AP UPI) Don Floyd, DE (First Team, AP, UPI, OF) Charlie Hennigan, E (First Team, AP, UPI, OF) Ed Husmann, DT (First Team AP, UPI)

Al Jamison, T (First Team, AP, UPI)

Bob Schmidt, C (Second Team, AP, UPI)

Charley Tolar, FB (Second Team, AP, UPI)

1963 Tony Banfield, CB (First Team, AP, UPI, OF, PF)

Bob Talamini, G (First Team UPI, OF)

Jim Norton, S (First Team, UPI, Second Team, AP)

George Blanda, QB (Second Team, AP, NY) Doug Cline, OLB (Second Team, AP, NY, UPI) Don Floyd, DE (Second Team, NY) Fred Glick, S (First Team, AP, UPI, OF, NEA, NY) Charlie Hennigan, E (Second Team, NEA, NY, Honorable Mention, Ed Husmann, DT (Second Team, UPI) Bobby Jancik, S (Second Team, NY, Honorable Mention, AP, UPI) Rich Michael, T (Honorable Mention, UPI) Bob Schmidt, C (Second Team, UPI, NEA) Bob Talamini, G (First Team, AP, OF, NEA, NY, Second Team, UPI) Hogan Wharton, G (Honorable Mention, AP) 1964 Sonny Bishop, T (Second Team, UPI) Sid Blanks, T (Second Team, UPI) Don Floyd, DE (Second Team, UPI) Fred Glick, S (First Team, OF, Second Team, NEA) Charlie Hennigan, E (First Team, AP, UPI, NEA, OF, NY) Pete Jaguess, CB (Second Team, AP) Bob Talamini, G (First Team, NEA, OF, Second Team, AP, UPI, NY) 1965 Sonny Bishop, G (Second Team, NY) Ode Burrell, RB (Second Team, NY) Willie Frazier, TE (First Team, AP, UPI, OF, NEA, NY) W.K. Hicks, CB (Second Team, AP, UPI, NY) Bob Talamini, G (First Team, AP, UPI, OF, NY) 1966 Johnny Baker, OLB (Second Team, NEA) George Blanda, K (Second Team, NY) Walter Suggs, T (Second Team, UPI, NEA) Bob Talamini, G (First Team, OF, Second Team, UPI, NEA, NY) 1967 Miller Farr, CB (First Team, AP, UPI, NEA, SN, FN, NY, DE) Hoyle Granger, RB (Second Team, AP, UPI, NEA) Pat Holmes, DE (First Team, AP, UPI, NEA, FN, DE, Second Team, SN, NY) Bobby Maples, C (Second Team, AP, UPI, NY) Jim Norton, S (First Team, FN, DE, Second Team, AP, UPI, NY) Walter Suggs, T (First Team, SN, FN, Second Team, AP, UPI, NEA) Bob Talamini, G (First Team, AP, UPI, NEA, SN, FN, DE) George Webster, OL (First Team, AP, UPI, NEA, SN, FN, NY, DE) 1968 Miller Farr, CB (First Team, PF, AP, UPI, NEA, SN, FN, NY, FW) Hoyle Granger, RB (Second Team, FN) Ken Houston, S (Second Team, SN, NEA) Alvin Reed, TE (First Team, SN, FN, NY, Second Team, AP, UPI) Walter Suggs, T (First Team, SN, Second Team, AP, UPI, NEA, FN)

George Webster, OLB (First Team, PF, WA, AP, UPI, NEA, SN, FN,

NY, FW)

1969 Elvin Bethea, DE (Second Team, UPI)

Sonny Bishop, G (Second Team, SN, Honorable Mention, UPI) Garland Boyette, MLB (Honorable Mention, UPI)

Miller Farr, CB (First Team, SN, Second Team, AP, UPI, NEA, NY,

Hoyle Granger, RB (Second Team, SI, Honorable Mention, UPI, PF) Ken Houston, S (First Team, NY, SI, Second Team, AP, UPI, SN,

Alvin Reed, TE (First Team, SN, Second Team, AP, UPI, NEA, NY, SI, PF)

Tom Regner, G (Honorable Mention, UPI)

George Webster, OLB (First Team, WA, AP, UPI, NEA, SN, NY, SI, PF, Second Team, HF, NEA)

Walter Suggs, T (Second Team, AP, UPI, NEA, NY)

NFL ALL-PRO

1970 Ken Houston, S (Second Team, NEA)

Ken Houston, S (First Team, DZ, TP, FW, Second Team, WA, NEA, FN)

1972 Ken Houston, S (Second Team, WA, NEA)

1973 Elvin Bethea, DE (Second Team, NEA)

1975 Elvin Bethea, DE (First Team, FN, CP, Second Team, AP, NEA) Robert Brazile, OLB (First Team, DZ) Curley Culp, DT (First Team, AP, WA, NEA, NY, FW) Billy Johnson, KR (First Tean, FW, Second Team, FN)

1976 Robert Brazile, OLB (First Team, WA, FN, NY, Second Team, AP)

1977 Robert Brazile, OLB (First Team, NEA, Second Team, AP) Ken Burrough, WR (Second Team, AP, NEA) Curley Culp, DT (Second Team, NEA) Billy Johnson, KR (First Team, AP, WA, TP, NY, FX, CP, RS, FW)

1978 Elvin Bethea, DE (Second Team, NEA) Robert Brazile, OLB (First Team, AP, WA, NEA, CP, FW) Earl Campbell, RB (First Team, AP, WA, NEA, CP, DZ, NY, FX, FW)

Curley Culp, DT (Second Team, AP, NEA)

1979 Elvin Bethea, DE (Second Team, AP)

Robert Brazile, OLB (First Team, AP, FW, NEA, WA)

Earl Campbell, RB (First Team, AP, SN, FW, NEA, WA)

Curly Culp, DT (Second Team, AP)

Toni Fritsch, PK (First Team, AP, WA, NEA, DZ)

Leon Gray, T (First Team, AP, WA, NEA, CP, FW)

Vernon Perry, S (First Team, DZ)

Mike Reinfeldt, S (First Team, AP, WA, NEA, CP, NY, FX, FW)

1980 Gregg Bingham, ILB (First Team, FX)

Robert Brazile, OLB (First Team, WA, NEA, SN, CP, FD, FX, FW, Second Team, AP)

Earl Campbell, RB (First Team, AP, WA, NEA, SN, CP, FD, DZ, NY, FX. FW)

Leon Gray, T (First Team, AP, WA, SN, FD, FW, Second Team, NEA)

Bob Young, G (First Team, FD)

1981 Gregg Bingham, ILB (Honorable Mention, DH)

Robert Brazile, OLB (Second Team, AP, DH)

Earl Campbell, RB (First Team, CP, Second Team, DH)

Dave Casper, TE (Honorable Mention, DH)

Vernon Perry, S (First Team, CP, Honorable Mention, DH)

1982 Earl Campbell, RB (Honorable Mention, DH)

Dave Casper, TE (Honorable Mention, OA)

1983 Earl Campbell, RB (Honorable Mention, DH) Mike Munchak, G (Second Team, NEA)

1984 Mike Munchak, G (Second Team, NEA, DH)

1985 Bo Eason, S (Second Team, NEA)

Bruce Matthews, T (Honorable Mention, DH)

Mike Munchak, T (First Team, FD, Second Team, AP, NEA, DH)

1986 Bruce Matthews, T (Third Team, GN)

1987 Keith Bostic, S (First Team, NEA, FD, FI, Second Team, AP, DH)

Ray Childress, DE (Honorable Mention, DH)

Ernest Givins, WR (Honorable Mention, DH)

Warren Moon, QB (Honorable Mention, DH)

Mike Munchak, G (First Team, AP, WA, NEA, SN, FO, FD, TP, DH) Mike Rozier, RB (Honorable Mention, DH)

1988 Patrick Allen, CB (Honorable Mention, AP)

Keith Bostic, S (Honorable Mention, AP)

Ray Childress, DE (Second Team, AP, NEA, CP, FD, Honorable

LEGEND

AP-**Associated Press**

CP -College & Pro Football Newsweekly

DMN -**Dallas Morning News**

DB -Dick Butkus Football Network

DE-**Detroit News**

DH -Don Heinrich (Pro Football Scouts)

DP -Diet Pepsi Rookie Rookie of the Year

DZ-Paul Zimmerman (N.Y. Post, 1969 -78; Sports III., 1979-present)

FD -Football Digest

FI -NFL Films

Football News FN -

FO -Gordon Forbes, USA Today

FW-Pro Football Weekly

FX -Larry Fox, N.Y. Daily News

GN -Gannett News Service

HF-Pro Football Hall of Fame

JT -Joe Theismann

NA -The National

NBC -NBC Sports.com

NEA -**Newspaper Enterprise Association**

NY-New York Daily News

OA-Bob Oates, L.A. Times

OF -Official AFL Team

PF -Pro Football Digest

PK -Peter King, Sports Illust.

RS-Pamela Robbins Scott

SI -Sports Illustrated

SN -The Sporting News

TP-Topps All-Pro Team

UPI-United Press International

IISA -**USA Today**

Pro Football Writers of America WA -

Mention, DH)

Jeff Donaldson, S (Second Team, CP, Honorable Mention, AP, DH) Drew Hill, WR (First Team, DH, Honorable Mention, AP)

Bruce Matthews, G (First Team, AP, WA, SN, FD, FO, DZ, DH, FW, Second Team, NEA, CP)

Warren Moon, QB (Honorable Mention, DH)

Mike Munchak, G (First Team, WA, NEA, FO, FW, Second Team,

1989 Ray Childress, DE (Second Team, AP, Honorable Mention, DH) Bruce Matthews, G (First Team, AP, SN, DZ, FD, FI, FW, Second Team, NEA, CP)

Greg Montgomery, P (First Team, NEA, Honorable Mention, DH) Warren Moon, QB (Honorable Mention, DH)

Mike Munchak, G (First Team, NEA, FO, Second Team, AP) Eugene Seale, ST (First Team, FW)

1990 Ray Childress, DE (First Team, WA, CP, FO, DZ, SN, DH, Second Team, AP, NEA, NA, Honorable Mention, PK)

Ernest Givins, WR (Second Team, AP, Honorable Mention, DH, PK) Drew Hill, WR (Honorable Mention, AP, DH)

Haywood Jeffires, WR (Second Team, CP, NA, Honorable Mention,

Richard Johnson, CB (Second Team, CP, Honorable Mention, AP) Terry Kinard, S (Honorable Mention, AP)

Bruce Matthews, G (First Team, AP, WA, NEA, CP, FO, SN, FI, DH, FW, Second Team, PK)

Bubba McDowell, S (Honorable Mention, AP, DH)

ALL-TIME ALL-PRO SELECTIONS

Greg Montgomery, P (Honorable Mention, AP, DH)

Warren Moon, QB (First Team, SN, FI, Second Team, AP, DH, Honorable Mention, FD, PK)

Mike Munchak, G (Second Team, AP, DH)

1991 Ray Childress, DT (First Team, NEA, CP, FO, FD, FI, DH, Honorable Mention, AP)

Cris Dishman, CB (First Team, AP, FO, FD, FI, DH, FW, Second Team, CP)

William Fuller, DE (Honorable Mention, AP, DH)

Haywood Jeffires, WR (First Team, AP, WA, FD, FI, Second Team,

Bruce Matthews, C (First Team, NEA, FD, FI, FW, Second Team, AP, CP)

Bubba McDowell, S (Second Team, AP, CP, DH)

Warren Moon, QB (Honorable Mention, AP, DH)

Mike Munchak, G (First Team, AP, WA, FW, CP, FD, Second

Team, NEA, Honorable Mention, DH)

Bo Orlando, S (Honorable Mention, AP)

Al Smith, MLB (First Team, WA, FW, Second Team, CP, DH, Honorable Mention, AP)

1992 Ray Childress, DT (First Team, AP, WA, NEA, CP, FO, DZ, FI, JT) Cris Dishman, S (Honorable Mention, AP)

William Fuller, DE (Honorable Mention, AP, JT)

Ernest Givins, WR (Honorable Mention, JT)

Haywood Jeffires, WR (Honorable Mention, AP, JT)

Bruce Matthews, C (First Team, AP, WA, NEA, SN, FD, JT, Second Team, CP)

Bubba McDowell, S (First Team, JT, Honorable Mention, AP)

Greg Montgomery, P (Honorable Mention, AP, JT)

Mike Munchak, G (Second Team, AP, CP, JT)

Al Smith, MLB (First Team, AP, FD, Second Team, NEA, CP, FO, Honorable Mention, JT)

Lorenzo White, RB (Honorable Mention, AP, JT)

1993 Ray Childress, DT (First Team, FO, Second Team, AP, CP, FD, Honorable Mention, JT)

Al Del Greco, K (Second Team, FD, Honorable Mention, AP)

Cris Dishman, CB (Honorable Mention, AP, JT)

Sean Jones. DE (Honorable Mention, AP, JT)

Bruce Matthews, C (First Team, WA, SN, CP, FD, FI, Second Team,

Greg Montgomery, P (First Team, AP, WA, SN, CP, FD, FI, Honorable Mention, JT)

Warren Moon, QB (Honorable Mention, AP, JT)

Mike Munchak, G (First Team, FD, FI, Second Team, AP, CP)

Bo Orlando, S (Honorable Mention, AP)

Marcus Robertson, S (First Team, AP, SN, JT, Second Team, CP)

Webster Slaughter, WR (Honorable Mention, AP)

Al Smith, MLB (Honorable Mention, AP)

1994 Rich Camarillo, P (Honorable Mention, AP) Bruce Matthews, C (Honorable Mention, AP)

1995 Michael Barrow, MLB (First Team, DZ)

Blaine Bishop, S (First Team, DZ, Second Team, FD, Honorable Mention, AP)

Darryll Lewis, CB (First Team, FD, TJ, Honorable Mention, AP) Bruce Matthews, G (Second Team, BM, Honorable Mention, AP) Mark Stepnoski, C (Honorable Mention, AP)

1996 Blaine Bishop, S (Honorable Mention, AP)

Al Del Greco, K (Honorable Mention, AP)

Cris Dishman, CB (Honorable Mention, AP)

Mel Gray, KR (Honorable Mention, AP)

Bruce Matthews, G, (First Team, DB, Second Team, AP, FD)

John Henry Mills, ST (Second Team, FI)

Mark Stepnoski, C (Second Team, AP, FD)

1997 Blaine Bishop, S (Honorable Mention, AP)

Brad Hopkins, T (First Team, DZ, Honorable Mention, AP)

Bruce Matthews, G (Honorable Mention, AP)

Marcus Robertson, S (First Team, DZ, Honorable Mention, AP)

1998 Craig Hentrich, P (First Team, AP, WA, CP, SN, FD, USA) Bruce Matthews, G (First Team, AP, WA, SN, USA, Second Team,

Frank Wycheck, TE (First Team, DZ, Second Team, CP, FD)

1999 Eddie George, RB (Second Team, AP, CP, FD)

Jevon Kearse, DE (First Team, AP, DZ, CP, SN, FD, FW, WA) Bruce Matthews, G (First Team, AP, FD, FW, WA) Jon Runyan, T (Second Team, AP, FD)

2000 Blaine Bishop, S (First Team, FD, Second Team, AP)

Keith Bulluck, ST (Second Team, FD)

Eddie George, RB (First Team, AP, CP, FD, FW, WA)

Jevon Kearse, DE (First Team, FO)

Derrick Mason, KR (First Team, AP, CP, DZ, FO, FW, SN, WA, Second Team, FD)

Bruce Matthews, G (First Team, AP, FW, SN, FD, WA) Samari Rolle, CB (First Team, AP, CP, FD, FW, SN, WA)

2001 Frank Wycheck, TE (Second Team, AP)

2002 Keith Bulluck, LB (Second Team, AP)

Keith Bulluck, LB (First Team, AP, DZ, FW, WA, PK) Steve McNair, QB (Second Team, AP, FD, First Team, DZ) Craig Hentrich, P (First Team, PD)

2004 Keith Bulluck, LB (First Team, DZ)

Albert Haynesworth, DT (First Team, AP, DZ, FW, WA)

Rob Bironas, K (First Team, AP, SN, SI)

2008 Albert Haynesworth, DT (First Team, AP, SN, SI, NBC, DMN) Cortland Finnegan, CB (First Team, AP, SN, SI, NBC, DMN) Kevin Mawae, C (First Team, AP, NBC)

Michael Roos, OT (First Team, AP, SN, SI, DMN)

David Stewart, OT (Second Team, AP)

2009 Tony Brown, DT (SI)

Chris Johnson, RB (First Team, AP, SN, SI, FW/WA) Michael Roos, OT (First Team, DMN, Second Team, AP)

2010 Michael Griffin, S (Second Team, AP)

2011 Michael Roos, OT (First Team, SN)

2013 Jurrell Casey, DT (Second Team, AP)

Alterraun Verner, CB (First Team, SI, Second Team, AP)

2016 Jack Conklin, T (First Team, AP)

2017 Kevin Byard, S (First Team, AP, WA)

Brett Kern, P (First Team, SN, Second Team, AP)

Taylor Lewan, T (First Team, SN)

2018 Kevin Byard, S (Second Team, WA)

2019 Derrick Henry, RB (First Team, WA, Second Team, AP) Derrick Henry, Flex (Second Team, AP) Brett Kern, P (First Team, AP, WA, SN)

2020 Derrick Henry, RB (First Team, AP, WA, SN)

2021 Kevin Byard, S (First Team, AP, WA, SN)

Jeffery Simmons, DT (Second Team, AP)

2022 Derrick Henry, RB (First Team, SN)

Jeffery Simmons, DT (First Team, SN, Second Team, AP) Ryan Stonehouse (First Team, SN, Second Team, AP)

ALL-AFC

1970 Elvin Bethea, DE (Honorable Mention, UPI)

Glen Ray Hines, T (Honorable Mention, UPI)

Ken Houston, S (First Team, FW, Second Team, UPI)

Jerry LeVias, WR (Honorable Mention, UPI)

Zeke Moore, CB (Honorable Mention, UPI)

Ron Pritchard, OLB (Second Team, UPI)

Alvin Reed, TE (First Team, UPI, FW)

Walter Suggs, T (Honorable Mention, UPI)

1971 Elvin Bethea, DE (First Team, FW, Second Team, UPI) Ken Houston, S (First Team, UPI, SN, FW)

Ron Pritchard, OLB (Second Team, UPI) 1972 Elvin Bethea, DE (First Team, SN, Second Team, UPI) Ken Houston, S (Second Team, UPI)

Guy Murdock, C (All-Rookie)

Mike Tilleman, DT (Honorable Mention, UPI) 1973 Gregg Bingham, LB (All-Rookie) Elvin Bethea. DE (Second Team. UPI)

John Matuszak, DT (All-Rookie)

1974 Elvin Bethea, DE (First Team, FW, TP, Second Team, UPI) Gregg Bingham, MLB (Honorable Mention, UPI) Ken Burrough, WR (Honorable Mention, UPI)

1975 Elvin Bethea, DE (First Team, NY)

Robert Brazile, OLB (Second Team, UPI, All-Rookie) Curley Culp, DT (First Team, AP, UPI, SN, FW, NY, TP)

ALL-TIME ALL-PRO SELECTIONS

Billy Johnson, KR (First Team, FW, TP) Ernest Givins, WR (First Team, UPI) 1976 Elvin Bethea, DE (Honorable Mention, UPI) Drew Hill, WR (First Team, FN, Second Team, UPI) Robert Brazile, OLB (First Team, UPI, SN, FW, NY, TP, PB) Bruce Matthews, G (First Team, UPI, FW, FN) Curley Culp, DT (First Team, SN, FW, TP, PB, Second Team, UPI) Warren Moon, QB (First Team, UPI, FW, FN) 1977 Elvin Bethea, DE (Honorable Mention, UPI) Mike Munchak, G (First Team, FN, Second Team, UPI) Robert Brazile. OLB (Second Team. UPI) 1991 Ray Childress, DT (First Team, UPI, FW) Ken Burrough, WR (Second Team, UPI) Cris Dishman, CB (First Team, UPI, FW, FN) Rob Carpenter, RB (All-Rookie) John Flannery, G/C (All-Rookie, FW, WA) Curley Culp, DT (First Team, FW, Honorable Mention, UPI) William Fuller, DE (First Team, UPI, FW, FN) Haywood Jeffires, WR (First Team, UPI, FW, FN) Bill Currier, DB (All-Rookie) Billy Johnson, KR (First Team, FW, NY) Bruce Matthews. C (First Team. FW) George Reihner, G (All-Rookie) Mike Munchak, G (First Team, UPI, FW, FN) 1978 Elvin Bethea, DE (First Team, UPI, FW, NY, FX) Al Smith, (First Team, UPI, FW, FN) Robert Brazile, OLB (First Team, UPI, SN, FW, FX, TP) 1992 Ray Childress, DT (First Team, FW) Earl Campbell, RB (First Team, UPI, SN, FW, NY, FX, TP, All-Rook-Haywood Jeffires, WR (First Team, UPI, FW, FN) Bruce Matthews, C (First Team, UPI, FW, FN) Curley Culp, DT (Second Team, UPI) Greg Montgomery, P (First Team, UPI) Greg Sampson, T (Second Team, UPI) Mike Munchak, G (First Team, UPI, FW, FN) 1979 Jesse Baker, DE (All-Rookie) Eddie Robinson, LB (All-Rookie, FW, WA) Robert Brazile, OLB (First, UPI, SN, FW) Al Smith, MLB (First Team, FW, FN) Earl Campbell, RB (First Team, UPI, SN, FW, NY, FX, TP) 1993 Ray Childress, DT (First Team, UPI, FW, FN) Brad Hopkins, T (All-Rookie, FW, WA) Curley Culp, DT (Second Team, UPI) Toni Fritsch, PK (First Team, UPI, SN, FW, NY, FX, TP) Bruce Matthews, C (First Team, UPI, FW, FN) Greg Montgomery, P (First Team, UPI, FW, FN) Leon Gray, T (First Team, UPI, SN, FW) Carl Mauck, C (Second Team, UPI) Mike Munchak, G (First Team, UPI, FW, FN) Vernon Perry, S (All-Rookie) 1995 Blaine Bishop, S (First Team, UPI, FW, FN) Mike Reinfeldt, S (First Team, UPI, SN, FW, NY, FX, TP) Darryll Lewis, CB (First Team, FN, Second Team, UPI) 1980 Gregg Bingham, ILB (First Team, FX) Bruce Matthews, G (First Team, UPI, FW, FN) Robert Brazile, OLB (First Team, UPI, FW, NY, FX, TP, PB) Marcus Robertson, S (First Team, UPI, FW) Earl Campbell, RB (First Team, UPI, FW, NY, FX, TP, PB) Chris Sanders, WR (All-Rookie, FW, WA) Leon Grav. T (First Team. UPI, FW, TP) Gary Walker, DT (All-Rookie, FW, WA) 1996 Blaine Bishop, S (Second Team, UPI) Carl Mauck, C (First Team, FX, Honorable Mention, UPI) Al Del Greco, K (Second Team, UPI) Vernon Perry, S (Second Team, UPI) Mike Reinfeldt, S (Second Team, UPI) Eddie George, RB (Second Team, UPI, All-Rookie, FW, WA) Carl Roaches, KR (All-Rookie) Bruce Matthews, G (First Team, UPI, FW, FN) Greg Stemrick, CB (Second Team, UPI) John Henry Mills, ST (First Team, FW) 1981 Robert Brazile, OLB (First Team, TP, Second Team, UPI) Mark Stepnoski, C (Second Team, UPI) 1997 Kenny Holmes, DE (All-Rookie, FW, WA) Earl Campbell, RB (First Team, FX, NY, Second Team, UPI) Leon Gray, T (Second Team, UPI) Bruce Matthews, G (First Team, FW, FN) 1998 Vernon Perry, S (First Team, FX) Craig Hentrich, P (First Team, FW, FN) Carl Roaches, KR (First Team, FW, TP) Kevin Long, C (All-Rookie, FW, WA) 1982 Robert Brazile, OLB (First Team, UPI) Bruce Matthews, G (First Team, FW, FN) 1999 Eddie George, RB (First Team, FW) 1983 Steve Brown, CB (All-Rookie) Bruce Matthews, T (All-Rookie) Jevon Kearse, DE (First Team, FW, FN, All-Rookie, FW, WA) Harvey Salem, T (All-Rookie) Bruce Matthews, G (First Team, FW, FN) Tim Smith, WR (First Team, FW) John Thornton, DT (All-Rookie, FW, WA) Brian Sochia, DT (All-Rookie) 2000 Blaine Bishop, S (First Team, FN) 1984 Warren Moon (All-Rookie) Eddie George, RB (First Team, FN, FW) Mike Munchak, G (First Team, FW, Second Team, UPI) Brad Hopkins, T (First Team, FW) Dean Steinkuhler, T (All-Rookie) Derrick Mason, KR (First Team, FN, FW), PR (First Team, FW) 1985 Ray Childress, DE (All-Rookie, WA) Bruce Matthews, G (First Team, FN, FW) Mike Munchak, G (First Team, FN, Second Team, FN, UPI) Samari Rolle, CB (First Team, FW, FN) 1986 Ray Childress, DE (First Team, FN) 2002 Jeff Fisher (Coach of the Year, FD) Ernest Givins, WR (All-Rookie, FW, WA) Steve McNair, QB (First Team, SI) (3rd in MVP voting, AP) 1987 Keith Bostic, S (First Team, UPI, FW) Carlos Hall, DE (All-Rookie, FW, WA) Mike Munchak, G (First Team, UPI, FW, FN) Keith Bulluck, LB (First Team, FW, FD) (Second Team All-Pro, AP) Mike Rozier, RB (Second Team, UPI) Lance Schulters, S (First Team, FW) 1988 Ray Childress, DE (First Team, UPI, FW) Kevin Carter, DE (Second Team, FD) Drew Hill, WR (Second Team, UPI) 2003 Keith Bulluck, LB (First Team, FW) Bruce Matthews, G (First Team, UPI, FW, FN) Craig Hentrich, P (First Team, FW) Jacob Bell, G (All-Rookie, FW, WA) Warren Moon, QB (Second Team, UPI) Mike Munchak, G (First Team, FW, Second Team, UPI) 2005 Pacman Jones, CB/PR/KR (All-Rookie, CP, FW, WA) Eugene Seale, ST (First Team, FW) 2006 Vince Young, QB (All-Rookie, PF, WA) 1989 Ray Childress, DE (Second Team, UPI) 2007 Kevin Mawae, C (First Team, PK) 2008 Cortland Finnegan, CB (First Team, WA) John Grimsley, ILB (Second Team, UPI) Bruce Matthews, G (First Team, UPI, FW, FN) Chris Johnson, RB (First Team, WA, All-Rookie, FW, WA, SN) Bubba McDowell, CB (All-Rookie, FW, WA) Kevin Mawae, C (First Team, WA) Greg Montgomery, P (First Team, UPI, FW) 2009 Chris Johnson, RB (First Team, WA) Warren Moon, QB (First Team, UPI, FN) 2010 Marc Mariani, PR/KR (All-Rookie, FW, WA, SN) Mike Munchak, G (First Team, UPI, FW) 2013 Jurrell Casey, DT (First Team, WA) Tony Zendejas, K (Second Team, UPI) 2016 DeMarco Murray, RB (First Team, WA)

2017 Kevin Byard, S (First Team, WA)

1990 Ray Childress, DT (First Team, FN, Second Team, UPI)

ALL-TIME ALL-PRO SELECTIONS

Brett Kern, P (First Team, WA)

2018 Derrick Henry, RB (First Team, WA)
Brett Kern, P (First Team, WA)
Taylor Lewan, T (First Team, WA)

2019 Derrick Henry, RB (First Team, WA)
Brett Kern, P (First Team, WA)

2020 Derrick Henry, RB (First Team, WA)

2021 Kevin Byard, S (First Team, WA)

ALL-TIME HONORS

			ALL TIPL HONORS		
(Number	of individual Pro Bowls selected in	l	George Webster, LB (1)		Leon Gray, T (2)
parenthe		1968	Sonny Bishop, G (1)		Carl Roaches, KR (1)
parentin	.515)	1000	Garland Boyette, MLB (1)	1982	Robert Brazile, OLB (7)
AEI AI	LL-STARS		Miller Farr, CB (2)	1983	Earl Campbell, RB (5)
			Hoyle Granger, RB (2)	1984	Mike Munchak, G (1)
1961	Tony Banfield, CB (1)		Glen Ray Hines, T (1)	1985	Mike Munchak, G (2)
	George Blanda, QB (1) Billy Cannon, HB (1)		Pat Holmes, DE (2)	1987	Keith Bostic, S (1)
	Don Floyd, DE (1)		Bobby Maples, C (1)		Mike Munchak, G (3)
	Charlie Hennigan, E (1)		Alvin Reed, TE (1)		Mike Rozier, RB (1)
	Ed Husmann, DT (1)		Walter Suggs, T (2)	1988	Keith Bostic, S (2)
	Al Jamison, T (1)		George Webster, LB (2)		Ray Childress, DE (1)
	Mark Johnston, S (1)	1969	Jim Beirne, WR (1)		John Grimsley, ILB (1)
	Bob McLeod, E (1)		Elvin Bethea, DE (1)		Drew Hill, WR (1)
	Dennit Morris, LB (1)		Garland Boyette, MLB (2)		Bruce Matthews, G (1)
	Bob Schmidt, C (1)		Miller Farr, CB (3)		Warren Moon, QB (1)
	Charley Tolar, FB (1)		Glen Ray Hines, T (2)		Mike Munchak, G (4)
1962	Tony Banfield, CB (2)		Ken Houston, S (2)		Mike Rozier, RB (2)
	George Blanda, QB (2)		Jerry LeVias, WR (1)	1989	Bruce Matthews, G (2)
	Willard Dewveall, E (1)		Zeke Moore, CB (1)		Warren Moon, QB (2)
	Don Floyd, DE (2)		Alvin Reed, TE (2)		Mike Munchak, G (5)
	Fred Glick, S (1)		George Webster, LB (3)	1990	Ray Childress, DT (2)
	Charlie Hennigan, E (2)				Ernest Givins, WR (1)
	Ed Husmann, DT (2)	AFC P	RO BOWL		Drew Hill, WR (2)
	Al Jamison, T (2)	1970	Ken Houston, S (3)		Bruce Matthews, G (3)
	Rich Michael, T (1)		Zeke Moore, CB (2)		Warren Moon, QB (3)
	Jim Norton, S (1)	1971	Elvin Bethea, DE (2)	4004	Mike Munchak, G (6)
	Bob Schmidt, C (2)		Ken Houston, S (4)	1991	Ray Childress, DT (3)
	Bob Talamini, G (1)	1972	Elvin Bethea, DE (3)		Cris Dishman, CB (1)
	Charley Tolar, FB (2)		Ken Houston, S (5)		William Fuller, DE (1)
1963	Tony Banfield, CB (3)	1973	Elvin Bethea, DE (4)		Haywood Jeffires, WR (1) Bruce Matthews, C (4)
	George Blanda, QB (3)	1974	Elvin Bethea, DE (5)		Warren Moon, QB (4)
	Fred Glick, S (2)	1975	Elvin Bethea, DE (6)		Mike Munchak, G (7)
	Charlie Hennigan, E (3)		Ken Burrough, WR (1)		Al Smith, MLB (1)
	Ed Husmann, DT (3)		Curley Culp, DT (1)	1992	Ray Childress, DT (4)
	Rich Michael, T (2)		Billy Johnson, KR (1)	.002	Curtis Duncan, WR (1)
	Jim Norton, S (2) Bob Schmidt, C (3)	1976	Dan Pastorini, QB (1) Robert Brazile, OLB (1)		Ernest Givins, WR (2)
	Bob Talamini, G (2)	1970	Curley Culp, DT (2)		Haywood Jeffires, WR (2)
1964	Sid Blanks, RB (1)	1977	Robert Brazile, OLB (2)		Bruce Matthews, C (5)
1304	Don Floyd, DE (3)	1377	Ken Burrough, WR (2)		Warren Moon, QB (5)
	Fred Glick, S (3)		Curley Culp, DT (3)		Mike Munchak, G (8)
	Charlie Hennigan, E (4)		Billy Johnson, KR (2)		Al Smith, MLB (2)
	Pete Jaquess, CB (1)	1978	Elvin Bethea, DE (7)		Lorenzo White, RB (1)
	Bob Talamini, G (3)		Robert Brazile, OLB (3)	1993	Ray Childress, DT (5)
1965	Ode Burrell, RB (2)		Earl Campbell, RB (1)		Haywood Jeffires, WR (3)
	Willie Frazier, TE (1)		Curley Culp, DT (4)		Sean Jones, DE (1)
	Charlie Hennigan, É (5)	1979	Elvin Bethea, DE (8)		Bruce Matthews, C (6)
	Bob Talamini, G (4)		Robert Brazile, OLB (4)		Greg Montgomery, P (1)
1966	Charles Frazier, E (1)		Earl Campbell, RB (2)		Warren Moon, QB (6)
	W.K. Hicks, CB (1)		Toni Fritsch, K (1)		Mike Munchak, G (9)
	Bob Talamini, G (5)		Leon Gray, T (1)	4004	Webster Slaughter, WR (2,1)
1967	Woody Campbell, RB (1)		Mike Reinfeldt, S (1)	1994	Bruce Matthews, C (7)
	Miller Farr, CB (1)	1980	Robert Brazile, OLB (5)	1995	Blaine Bishop, S (1)
	Hoyle Granger, RB (1)		Dave Casper, TE (1)		Darryll Lewis, CB (1) Bruce Matthews, C (8)
	Pat Holmes, DE (1)		Earl Campbell. RB (3)		Mark Stepnoski, C (4, 1)
	Jim Norton, S (3)	4004	Greg Stemrick, CB (1)	1996	Blaine Bishop, S (2)
	Walter Suggs, T (1)	1981	Robert Brazile, OLB (6)	1330	Bruce Matthews, G (9)
	Bob Talamini, G (6)		Earl Campbell, RB (4)		John Henry Mills, ST (1)
	'	•			Committeeing willis, OT (1)

7.1	П	M	H	П	М	п	П	5
A		M	ш	u	М	u	к	₽.

	Mark Stepnoski, C (5, 2)	2020 WR A.J. Brown (1)	NEL OFFENSIVE BOOKIE OF VEAR
1997	Blaine Bishop, S (3)	RB Derrick Henry (2)	NFL OFFENSIVE ROOKIE OF YEAR
1331	Eddie George, RB (1)	2021 S Kevin Byard (2)	1978 Earl Campbell, RB (FW)
	Bruce Matthews, G (10)	OLB Harold Landry III (1)	1996 Eddie George, RB (AP, FW, FD, CP)
1998	Eddie George, RB (2)	G Rodger Saffold III (1)	2006 Vince Young, QB (AP, PF, WA)
1000	Craig Hentrich, P (1)	DT Jeffery Simmons (1)	NEL DEFENDIVE BOOKIE OF VEAR
	Bruce Matthews, G (11)	2022 RB Derrick Henry (3)	NFL DEFENSIVE ROOKIE OF YEAR
	Frank Wycheck, TE (1)	C Ben Jones (1)	1975 Robert Brazile, LB (AP)
1999	Eddie George, RB (3)	DT Jeffery Simmons (2)	1979 Jesse Baker, DT (FW)
	Jevon Kearse, DE (1)	LS Morgan Cox (4, 1)	1999 Jevon Kearse, DE (AP, FN, FW, CP, FD)
	Frank Wycheck, TE (2)	3 - (, ,	
	Bruce Matthews, G (12)	ASSOCIATED PRESS NFL MVP	AFC PLAYER OF YEAR
2000	Blaine Bishop, S (4)	1979 Earl Campbell, RB	1978 Earl Campbell, RB (SN, NY)
	Eddie George, RB (4)	2003 Steve McNair, QB	2000 Eddie George, RB (FN)
	Brad Hopkins, T (1)	2000 Store Mertall, QB	
	Jevon Kearse, DE (2)	ASSOCIATED PRESS COMEBACK	AFC OFFENSIVE PLAYER OF YEAR
	Derrick Mason, KR (1)		1978 Earl Campbell, RB (UPI, KC)
	Bruce Matthews, G (13)	PLAYER OF THE YEAR	1990 Warren Moon, QB (UPI)
	Steve McNair, QB (1)	2019 Ryan Tannehill, QB	
	Samari Rolle, CB (1)		AFC DEFENSIVE PLAYER OF YEAR
	Frank Wycheck, TE (3)	ASSOCIATED PRESS COACH OF	1975 Robert Brazile, LB (SN)
2001	Bruce Matthews, G (14)	THE YEAR	1979 Jesse Baker, DT (FW)
	Jevon Kearse, DE (3)	2021 Mike Vrabel	Mike Reinfeldt, S (KC)
2002	Kevin Carter, DE (2, 1)		
2003	Steve McNair, QB (2)	PRO FOOTBALL WRITERS ASSOCI-	DIET PEPSI ROOKIE OF YEAR
	Keith Bulluck, LB (1)	ATION COACH OF THE YEAR	2006 Vince Young, QB
	Brad Hopkins, OT (2) Craig Hentrich, P (2)	2021 Mike Vrabel	
	Derrick Mason, WR (2)		ED BLOCK COURAGE AWARD
2005	Steve McNair, QB (3)	BERT BELL TROPHY	(nominee from each NFL team for courage in
2003	Kyle Vanden Bosch, DE (1)	(NFL Most Valuable Player presented by Phila-	battling injuries)
2006	Vince Young, QB (1)	delphia Maxwell Club)	1984 Bob Hamm
2007	Rob Bironas, K (1)	1979 Earl Campbell, RB	1985 Pat Howell
	Albert Haynesworth, DT (1)	,	1986 Dean Steinkuhler
	Kyle Vanden Bosch, DE (2)	BERT BELL ROOKIE OF YEAR	1987 Kent Hill
2008	Cortland Finnegan, CB (1)	(NFL Rookie Most Valuable Player presented by	1988 Alonzo Highsmith
	Albert Haynesworth, DT (2)	Philadelphia Maxwell Club)	1989 Doug Smith
	Kevin Mawae, C (7, 1)	1996 Eddie George, RB	1990 Mike Munchak
	Chris Hope, S (1)	3 ,	1991 Bubba McDowell 1992 Warren Moon
	Chris Johnson, RB (1)	AFL PLAYER OF YEAR	1993 Curtis Duncan
	Michael Roos, OT (1)	1961 George Blanda, QB (UPI, SN)	1994 Marcus Robertson
	Kerry Collins, QB (2, 1)	1967 George Blanda, QB (SN)	1995 Barron Wortham
	Michael Griffin, S (1)	, ()	1996 Blaine Bishop
2009	Chris Johnson, RB (2)	AFL DEFENSIVE ROOKIE OF YEAR	1997 Bruce Matthews
	Kevin Mawae, C (8, 2) Kyle Vanden Bosch, DE (3)	1967 George Webster, LB (SN)	1998 Steve Jackson
	Vince Young, QB (2)		1999 Steve McNair
2010	Jason Babin, DE (1)	NFL PLAYER OF THE YEAR	2000 Kenny Holmes
2010	Michael Griffin, S (2)	1978 Earl Campbell, RB (NEA, WA, FD, NY)	2001 Kevin Dyson
	Chris Johnson, RB (3)	1979 Earl Campbell, RB (NEA,WA)	2002 Eddie George
	Marc Mariani, KR/PR (1)	1980 Earl Campbell, RB (NEA, NY, CP)	2003 Kevin Carter
2013	Alterraun Verner, CB (1)	2003 Steve McNair, QB (DZ)	2004 Keith Bulluck
2015	Jurrell Casey, DT (1)		2005 Tank Williams
	Delanie Walker, TE (1)	NFL OFFENSIVE PLAYER OF YEAR	2006 Brandon Jones
2016	DT Jurrell Casey (2)	1978 Earl Campbell, RB (AP)	2007 David Thornton
	T Taylor Lewan (1)	1979 Earl Campbell, RB (AP, FW)	2008 Chris Hope
	RB DeMarco Murray (3, 1)	1980 Earl Campbell, RB (AP)	2009 Kevin Mawae
	OLB Brian Orakpo (4, 1)	1990 Warren Moon, QB (AP)	2010 Will Witherspoon 2011 Derrick Morgan
	TE Delanie Walker (2)	2009 Chris Johnson, RB (AP)	2012 Kenny Britt
2017	S Kevin Byard (1)	2020 Derrick Henry, RB (AP)	2013 David Stewart
	DT Jurrell Casey (3)		2014 Michael Griffin
	P Brett Kern (1)	NFL DEFENSIVE PLAYER OF YEAR	2015 Craig Stevens
	T Taylor Lewan (2)	1975 Curley Culp, DT (NEA)	2016 Jason McCourty
	ST Brynden Trawick (1)	1979 Jesse Baker, DT (FW)	2017 Karl Klug
2040	TE Delanie Walker (3) DT Jurrell Casey (4)	· ,	2018 Jack Conklin
2018	P Brett Kern (2)	NFL ROOKIE OF YEAR	2019 Jonnu Smith
	T Taylor Lewan (3)	1978 Earl Campbell, RB (AP)	2020 Jeffery Simmons
2019	DT Jurrell Casey (5)	1979 Jesse Baker, DT (FW)	2021 Nick Westbrook-Ikhine
2010	RB Derrick Henry (1)	1996 Eddie George, RB (SN, FW, SI)	2022 Robert Woods
			I and the second second second second second second second second second second second second second second se
		2006 Vince Young, QB (SI, DP)	
	P Brett Kern (3) QB Ryan Tannehill (1)	2006 Vince Young, QB (SI, DP)	

ALL-TIME HONORS

TITAN	S MAN OF THE YEAR	1992	Cody Carlson, QB, Week 13	I	(AFC Offensive)
(nominee from each NFL team for Walter Payton		1332	(AFC Offensive)	2001	Joe Nedney, K, Week 5
	of the Year)		Lorenzo White, RB, Week 16		(AFC Special Teams)
1996	Marcus Robertson		(AFC Offensive)		Joe Nedney, K, Week 6
1997	Al Del Greco		Ray Childress, DT, Week 17		(AFC Special Teams)
1998	Al Del Greco		(AFC Defensive)		Steve McNair, QB, Week 8
1999	Chris Sanders	1993	Marcus Robertson, S, Week 2		(AFC Offensive)
2000	Kenny Holmes		(AFC Defensive)		Derrick Mason, WR, Week 10
2001	Jason Fisk		Greg Montgomery, P, Week 7 (AFC Special Teams)		(AFC Special Teams) Steve McNair, QB, Week 12
2002 2003	Kevin Carter Kevin Carter		Warren Moon, QB, Week 8		(AFC Offensive)
2003	Kevin Carter		(AFC Offensive)	2002	Carlos Hall, DE, Week 1
2005	Steve McNair		Gary Brown, RB, Week 11		(AFC Defensive)
2006	Keith Bulluck		(AFC Offensive)		Steve McNair, QB, Week 9
2007	Keith Bulluck		Marcus Robertson, S, Week 12		(AFC Offensive)
2008	David Thornton		(AFC Defensive)		Frank Wycheck, TE, Divisional
2009	Kyle Vanden Bosch		William Fuller, DE, Week 13		(NFL Offensive)
2010	Cortland Finnegan		(AFC Defensive)	2003	Craig Hentrich, P, Week 1
2011	Cortland Finnegan		Steve Jackson, CB, Week 14 (AFC Defensive)		(AFC Special Teams) Rocky Boiman, LB, Week 4
2012 2013	Jared Cook		Gary Brown, RB, Week 16		(AFC Defensive)
2013	Delanie Walker Jason McCourty		(AFC Offensive)		Jevon Kearse, DE, Week 7
2015	Delanie Walker		Blaine Bishop, S, Week 17		(AFC Defensive)
2016	Jurrell Casey		(AFC Defensive)		Justin McCareins, WR, Week 12
2017	Wesley Woodyard		Ray Childress, DT, Week 18		(AFC Special Teams)
2018	Jurrell Casey		(AFC Defensive)		Craig Hentrich, P, Week 16
2019	Ben Jones	1995	Chris Chandler, QB, Week 4		(AFC Special Teams)
2020	Kevin Byard		(AFC Offensive)		Gary Anderson, K, Week 17
2021	Derrick Henry		John Henry Mills, LB, Week 4		(AFC Special Teams)
2022	Derrick Henry		(AFC Special Teams)		Gary Anderson, K, Wild Card
			Cris Dishman, CB, Week 9 (AFC Defensive)	2004	(AFC Special Teams) Chris Brown, RB, Week 5
	LAYER OF WEEK	1996	Eddie George, RB, Week 2	2004	(AFC Offensive)
1984	Larry Moriarty, RB, Week 11	1000	(AFC Offensive)	2005	Pacman Jones, CB, Week 14
400E	(AFC Offensive)		Mel Gray, KR, Week 6		(AFC Special Teams)
1985	Steve Brown, CB, Week 1 (AFC Defensive)		(AFC Defensive)	2006	Vince Young, QB, Week 16
	Bo Eason, S, Week 12	1997	Eddie George, RB, Week 1		(AFC Offensive)
	(AFC Defensive)		(AFC Offensive)		Casey Cramer, TE, Week 6
1987	Eugene Seale, LB, Week 4		M. Robertson, FS, Week 14		(AFC Special Teams)
	(AFC Defensive)	4000	(AFC Defensive)		Rob Bironas, K, Week 13
1988	Ray Childress, DT, Week 1	1998	Blaine Bishop, SS, Week 6	2007	(AFC Special Teams)
	(AFC Defensive)		(AFC Defensive) Mike Archie, RB, Week 7	2007	Chris Brown, RB, Week 1 (AFC Offensive)
	Allen Pinkett, RB, Week 4		(AFC Special Teams)		Keith Bulluck, LB, Week 3
	(AFC Offensive)		Eddie George, RB, Week 10		(AFC Defensive)
	Drew Hill, WR, Week 9		(AFC Offensive)		Kyle Vanden Bosch, DE, Week 16
1989	(AFC Offensive) Warren Moon, QB, Week 6		Craig Hentrich, P, Week 10		(AFC Defensive)
1303	(AFC Offensive)		(AFC Special Teams)		Rob Bironas, K, Week 7
1990	Warren Moon, QB, Week 6	1999	Al Del Greco, K, Divisional		(AFC Special Teams)
1000	(AFC Offensive)		(AFC Special Teams)		Rob Bironas, K, Week 17
	Johnny Meads, LB, Week 7		Steve McNair, QB, Week 8, 16,		(AFC Special Teams)
	(AFC Defensive)		AFC Champ. (AFC Offensive)	2008	Cortland Finnegan, Week 1
	Warren Moon, QB, Week 11		Derrick Mason, WR/KR,		(AFC Defensive) Keith Bulluck, LB, Week 2
	(AFC Offensive)		Week 12, AFC Champ.		(AFC Special Teams)
	Lorenzo White, RB, Week 12		(AFC Special Teams)		Craig Hentrich, P, Week 10
	(AFC Offensive)		Eddie Robinson, LB, Week 14		(AFC Special Teams)
	Warren Moon, QB, Week 15 (AFC Offensive)		(AFC Defensive)		Chris Hope, S, Week 8
	Cody Carlson, QB, Week 17		Kevin Dyson, Frank Wycheck,		(AFC Defensive)
	(AFC Offensive)		Wild Card	2009	Chris Johnson, RB, Week 8
1991	Lamar Lathon, LB, Week 2		(AFC Special Teams)		(AFC Offensive)
	(AFC Defensive)	2000	Derrick Mason, KR/PR, Week 4		Vince Young, QB, Week 12
	Ernest Givins, WR, Week 6		(AFC Special Teams)		(AFC Offensive)
	(AFC Ofensive)		Randall Godfrey, LB, Week 8, 17 (AFC Defensive)		Keith Bulluck, LB, Week 14 (AFC Defensive)
	Haywood Jeffires, WR, Week 7		Samari Rolle, CB, Week 9	2010	Chris Johnson, RB, Week 5
	(AFC Offensive)		(AFC Defensive)	2010	(AFC Offensive)
	Warren Moon, QB, Week 12		Al Del Greco, K, Week 14		Marc Mariani, KR/PR, Week 11
	(AFC Offensive) Ray Childress, DT, Week 15		(AFC Special Teams)		(AFC Special Teams)
	(AFC Defensive)		Eddie Robinson, LB, Week 14	2011	Marc Mariani, KR/PR, Week 10
	William Fuller, DE, Week 16		(AFC Defensive)		(AFC Special Teams)
	(AFC Defensive)		Eddie George, RB, Week 16		Chris Johnson, RB, Week 12
	. ,				

$-\pi$	т	1	71	м	-	ш	П	м	п	О	ľ٠
- 4	, ,		u	ш	E.	п	U,	М	U	м	P

			ALL-TIME HUNUKS		
	(AFC Offensive)	I	(AFC Offensive)	2019	Derrick Henry, RB, Week 10
	Colin McCarthy, LB, Week 13	1990	Warren Moon, QB, November		Derrick Henry, RB, Week 12
	(AFC Defensive)		(AFC Offensive)		Derrick Henry, RB, Week 13
2012	Darius Reynaud, KR/PR, Week 3	1991	Cris Dishman, CB, October		Derrick Henry, RB, Week 14
	(AFC Special Teams)	4000	(AFC Defensive)		Derrick Henry, RB, Week 17
	Chris Johnson, RB, Week 7	1992	Lorenzo White, RB, December	2020	Derrick Henry, RB, Week 6
	(AFC Offensive) Darius Reynaud, KR/PR, Week 17	1993	(AFC Offensive) Gary Brown, RB, November		Derrick Henry, RB, Week 11 Derrick Henry, RB, Week 12
	(AFC Special Teams)	1333	(AFC Offensive)		Derrick Henry, RB, Week 14
2013	Alterraun Verner, CB, Week 4		Al Del Greco, K, November		Derrick Henry, RB, Week 15
	(AFC Defensive)		(AFC Special Teams)	2021	Derrick Henry, RB, Week 2
2014	Jurrell Casey, DT, Week 6		Cris Dishman, CB, December		Derrick Henry, RB, Week 3
	(AFC Defensive)		(AFC Defensive)		Derrick Henry, RB, Week 5
2015	Marcus Mariota, QB, Week 1, 9	1996	Al Del Greco, K, October		
2016	(AFC Offensive) Marcus Mariota, QB, Week 10	1998	(AFC Special Teams) Craig Hentrich, P, November		K GROUND PLAYER OF YEAR
2010	(AFC Offensive)	1330	(AFC Special Teams)	2009 2019	Chris Johnson, RB Derrick Henry, RB
	Ryan Succop, K, Week 15	1999	Jevon Kearse, DE, December	2019	Derrick Henry, RB
	(AFC Special Teams)		(AFC Defensive)	2020	Bernok Horny, 11B
2017	Ryan Succop, K, Week 6	2000	Derrick Mason, KR/PR, October	NEI D	OOKIE OF MONTH
	(AFC Special Teams)	0000	(AFC Special Teams)	1996	Eddie George, RB, Sept.
	Kevin Byard, S, Week 7, 17 (AFC Defensive)	2002	Steve McNair, QB, December (AFC Offensive)	1999	Jevon Kearse, DE, Sept., Nov., Dec.
2018	Dane Cruikshank, S, Week 2	2003	Steve McNair, QB, October	2008	Chris Johnson, RB, Sept.
20.0	(AFC Special Teams)		(AFC Offensive)	2015	Marcus Mariota, QB, Sept.
	Marcus Mariota, QB, Week 4	2007	Rob Bironas, K, October	2019	A.J. Brown, WR, Dec.
	(AFC Offensive)		(AFC Special Teams)		
	Wesley Woodyard, LB, Week 10	2008	Albert Haynesworth, DT, September	PEPSI	NFL ROOKIE OF THE WEEK
	(AFC Defensive)	2000	(AFC Defensive)	2006	Vince Young, QB, Week 12
	Derrick Henry, RB, Week 14 (AFC Offensive)	2009	Chris Johnson, RB, November (AFC Offensive)		Vince Young, QB, Week 13
2019	Cameron Wake, OLB, Week 1	2010	Michael Griffin, S, October		Vince Young, QB, Week 14 Vince Young, QB, Week 16
	(AFC Defensive)		(AFC Defensive)	2008	Chris Johnson, RB, Week 7
	Ryan Tannehill, QB, Week 14	2012	Darius Reynaud, KR/PR, September		Chris Johnson, RB, Week 9
	(AFC Offensive)		(AFC Special Teams)	2011	Colin McCarthy, LB, Week 13
	Derrick Henry, RB, Week 17	2016	Marcus Mariota, QB, November	2015	Marcus Mariota, QB, Week 1
2020	(AFC Offensive) Stephen Gostkowski, K, Week 3	2017	(AFC Offensive) Ryan Succop, K, September	2019	A.J. Brown, WR, Week 12
2020	(AFC Special Teams)	2017	(AFC Special Teams)	2023	Will Levis, QB, Week 8
	Derrick Henry, RB, Week 6, 17	2018	Derrick Henry, RB, December	AEC C	OFFENSIVE ROOKIE OF YEAR
	(AFC Offensive)		(AFC Offensive)	1996	Eddie George, RB (PF, FD, CP)
	Jeffery Simmons, DT, Week 9	2019	Ryan Tannehill, QB, December	2006	Vince Young, QB (AP, PF, WA)
2024	(AFC Defensive)	2020	(AFC Offensive)		
2021	Derrick Henry, RB, Week 2 (AFC Offensive)	2020	Stephen Gostkowski, K, September (AFC Special Teams)	AFC D	EFENSIVE ROOKIE OF YEAR
	Derrick Henry, RB, Week 6		Derrick Henry, RB, October	1999	Jevon Kearse, DE (AP, PFW, FN,
	(AFC Offensive)		(AFC Offensive)		CPFW)
	Randy Bullock, K, Week 8	2021	Kevin Byard, S, October		
	(AFC Special Teams)		(AFC Defensive)		LL-ROOKIE
	Ryan Tannehill, QB, Week 18	2022	Derrick Henry, RB, October	1967	George Webster, LB
2022	(AFC Offensive) Randy Bullock, K, Week 7		(AFC Offensive) Ryan Stonehouse, P, October	NEI A	LL-ROOKIE
	(AFC Special Teams)		(AFC Special Teams)	1972	Guy Murdock, C
	Derrick Henry, RB, Week 8		,	1972	Gregg Bingham, LB
	(AFC Offense)	FEDEX	AIR PLAYER OF WEEK	13.3	John Matuszak, DT
	Ryan Stonehouse, P, Week 10	2003	Steve McNair, QB, Week 6	1975	Robert Brazile, LB
2023	(AFC Special Teams) Nick Folk, K, Week 2	2004	Billy Volek, QB, Week 14	1977	Rob Carpenter, RB
2023	(AFC Special Teams)	2015	Marcus Mariota, QB, Week 9		Bill Currier, DB
	Ryan Stonehouse, P, Week 12	2016 2019	Marcus Mariota, QB, Week 10 Ryan Tannehill, QB, Week 14	1978	George Reihner, G Earl Campbell, RB
	(AFC Special Teams)	2019	Ryan Tannehill, QB, Week 14 Ryan Tannehill, QB, Week 6	1979	Jesse Baker, DT
	Harold Landry III, OLB, Week 14		, =,		Vernon Perry, S
	(AFC Defense)	FEDEX	GROUND PLAYER OF WEEK	1980	Carl Roaches, KR
		2004	Chris Brown, RB, Week 5	1983	Steve Brown, CB
	OM ALL-HEART	2007	Chris Brown, RB, Week 1		Bruce Matthews, T
PLAYE	R OF WEEK	2009	Chris Johnson, RB, Week 8		Harvey Salem, T Brian Sochia, DT
2000	Eddie George, RB, Week 6	2042	Chris Johnson, RB, Week 12	1984	Warren Moon, QB
	Bruce Matthews, G, Week 7	2012 2013	Chris Johnson, RB, Week 7 Chris Johnson, RB, Week 9		Dean Steinkuhler, T
NEL 5	LAVED OF MONTH	2016	DeMarco Murray, RB, Week 10	1985	Ray Childress, DT
	LAYER OF MONTH	2018	Derrick Henry, RB, Week 14	1986	Ernest Givins, WR
1988	Drew Hill, WR, September		Derrick Henry, RB, Week 15	1989	Bubba McDowell, S

ALL-TIME HONORS

Ahmard Hall, FB (offense)

Stephen Tulloch, LB (defense)

Matt Hasselbeck, QB (offense)

Tim Shaw, LB (special teams)

Steve Hutchinson, G (offense)

Jason McCourty, CB (defense)

Colin McCarthy, LB (defense)

Tim Shaw, LB (special teams)

Nate Washington, WR (offense)

Jason McCourty, CB (defense)

Patrick Bailey, LB (special teams)

Nate Washington, WR (offense)

Wesley Woodyard, LB (defense)

George Wilson, S (special teams)

Bernard Pollard, S (defense)

Jake Locker, QB (offense)

Jurrell Casey, DT (defense)

Taylor Lewan, T (offense)

Jake Locker, QB (offense)

Michael Roos, T (offense)

Jake Locker, QB (offense)

Donnie Nickey, S (special teams)

Cortland Finnegan, CB (defense)

1991 1992 1993 1995	John Flannery, C Eddie Robinson, LB Brad Hopkins, T Chris Sanders, WR Gary Walker, DT		FOOTBALL HALL OF FAME TIME TEAM Bruce Matthews, G George Blanda, K	
1996 1997 1998 1999	Eddie George, RB Kenny Holmes, DE Kevin Long, C Jevon Kearse, DE John Thornton, DT Carlos Hall, DE	NFL A 1999 2000	LUMNI Jevon Kearse, DE (Pass Rusher of the Year) Bruce Matthews, G (Offensive Lineman of the Year)	2016
2004 2005 2006 2008 2010 2014	Jacob Bell, G Pacman Jones, CB/PR/KR Vince Young, QB Chris Johnson, RB Marc Mariani, PR/KR Taylor Lewan, T	TEAM 2007	CAPTAINS (SINCE 2007) Vince Young, QB (offense) Kevin Mawae, C (offense) Keith Bulluck, LB (defense) Kyle Vanden Bosch, DE (defense)	2017
2016 2019 2022	Jack Conklin, T A.J. Brown, WR Chig Okonkwo, TE Ryan Stonehouse, P	2008	Craig Hentrich, P (special teams) Vince Young, QB (offense) Kevin Mawae, C (offense) Keith Bulluck, LB (defense) Kyle Vanden Bosch, DE (defense)	2018
PRO 1 1976 2017	BOWL PLAYER OF GAME Billy Johnson, PR Delanie Walker, TE (Offensive MVP)	2009	Craig Hentrich, P (special teams) Kerry Collins, QB (offense) Kyle Vanden Bosch, DE (defense) Craig Hentrich, P (special teams)	2019
NFL 7	75th ANNIVERSARY TEAM Ken Houston, S	2010	Donnie Nickey, S (special teams) Vince Young, QB (offense) Ahmard Hall, FB (offense)	

2011

2012

2013

2014

2015

Billy Johnson, PR

AFL ALL-TIME TEAM George Blanda, K (First Team) Miller Farr, CB (Second Team) Charlie Hennigan, WR (Second Team) Bob Talamini, G (Second Team) George Webster, LB (First Team)

NFL ALL-DECADE TEAM

1970s	Robert Brazile, LB (Second Team)
	Earl Campbell, RB (Second Team)
	Ken Houston, S (First Team)
	Billy Johnson, KR (Second Team)
1980s	Billy Johnson, PR (First Team)
	Mike Munchak, G (Second Team)
1990s	Mel Gray, PR & KR (Second Team)
	Bruce Matthews, G (First Team)
	Mark Stepnoski, C (Second Team)
2000s	Kevin Mawae, C (First Team)

Delanie Walker, TE (offense) Jurrell Casey, DT (defense) Marcus Mariota, QB (offense) Dexter McCluster, RB (offense) Jason McCourty, CB (defense) Brian Orakpo, OLB (defense) Wesley Woodyard, LB (special teams) Marcus Mariota, QB (offense) Delanie Walker, TE (offense) Jurrell Casey, DT (defense) Brian Orakpo, OLB (defense) Daimion Stafford, S (special teams) Wesley Woodyard, LB (special teams) Marcus Mariota, QB (offense) Delanie Walker, TE (offense) Jurrell Casey, DT (defense) Brian Orakpo, OLB (defense) Tim Shaw, Alumni (special teams) Wesley Woodyard, LB (special teams) Ben Jones, C (offense) Marcus Mariota, QB (offense) Delanie Walker, TE (offense) Jurrell Casey, DT (defense) Wesley Woodyard, LB (defense) Daren Bates, LB (special teams) Ben Jones, C (offense) Marcus Mariota, QB (offense) Kevin Byard, S (defense) Jurrell Casey, DT (defense) Wesley Woodyard, LB (special teams) 2020 Derrick Henry, RB (offense) Ryan Tannehill, QB (offense) Kevin Byard, S (defense) DaQuan Jones, NT (defense) Brett Kern, P (special teams) 2021 Derrick Henry, RB (offense) Ryan Tannehill, QB (offense) Kevin Byard, S (defense) Jeffery Simmons, DT (defense) Brett Kern, P (special teams) 2022 Derrick Henry, RB (offense) Ryan Tannehill, QB (offense) Ben Jones, C (offense) Kevin Byard, S (defense) Jeffery Simmons, DT (defense) Derrick Henry, RB (offense) 2022 Ryan Tannehill, QB (offense) Kevin Byard, S (defense) Jeffery Simmons, DT (defense) Azeez Al-Shaair, LB (defense) Morgan Cox, LS (special teams)

TITANS/OILERS HALL OF FAME & RING OF HONOR

In recognition of the 40th season of the Houston Oilers/Tennessee Titans organization in 1999, the team's late owner K.S. "Bud" Adams, Jr. created an official team Hall of Fame, featuring players and staff from the past, while creating a special place for Titans stars of the future to be recognized.

On Sept. 7, 2008, the same day Titans owner K.S. "Bud" Adams, Jr. was added to the Titans/Oilers Hall of Fame, he unveiled the Ring of Honor at Nissan Stadium during the team's season opener. The Ring of Honor would feature the same players inducted into the team Hall of Fame. The initial members of the Ring of Honor included Adams, Elvin Bethea, George Blanda, Earl Campbell, Mike Holovak, Ken Houston, Mike Munchak, Jim Norton, Warren Moon and Bruce Matthews.

Through 2023, 18 individuals were named to the franchise's Hall of Fame and Ring of Honor. Most recently, the franchise added wide receiver and return specialist Billy "White Shoes" Johnson to the Ring of Honor in 2023.

NAME	POSITION	YEARS WITH FRANCHISE	INDUCTED
K.S. "Bud" Adams, Jr.	Team Owner/Founder	1959-2013	Sept. 7, 2008
Elvin Bethea	Defensive End	1968-83	Dec. 9, 1999
George Blanda	Quarterback/Kicker	1960-66	Dec. 9, 1999
Robert Brazile	Linebacker	1975-84	Oct. 14, 2018
Earl Campbell	Running Back	1978-84	Dec. 9, 1999
Jeff Fisher	Head Coach	1994-2010	Nov. 21, 2021
Eddie George	Running Back	1996-2003	Oct. 27, 2008
Mike Holovak	General Manager	1981-99	Dec. 9, 1999
Ken Houston	Safety	1967-72	Dec. 9, 1999
Billy "White Shoes" Johnson	n Wide Receiver/Returner	1974-1980	Dec. 17, 2023
Bruce Matthews	Offensive Lineman	1983-2002	Dec. 8, 2002
Steve McNair	Quarterback	1995-2005	Oct. 27, 2008
Warren Moon	Quarterback	1984-93	Oct. 1, 2006
Mike Munchak	Guard	1982-93	Dec. 9, 1999
Jim Norton	Safety/Punter	1960-68	Dec. 9, 1999
O.A. "Bum" Phillips	Head Coach	1975-80	Sept. 26, 2021
Floyd Reese	General Manager	1986-2006	Nov. 21, 2021
Frank Wycheck	Tight End	1995-2003	Oct. 27, 2008



Eddie George, Steve McNair and Frank Wycheck were inducted into the team's Hall of Fame and Ring of Honor during the 2008 season.

FRANCHISE PRO FOOTBALL HALL OF FAMERS

GEORGE BLANDA

QUARTERBACK/KICKER • 6'2" • 215 lbs • COLLEGE: KENTUCKY NFL SEASONS: 26 • YEARS WITH OILERS: 7 (1960-66) HOMETOWN: YOUNGWOOD, PA. • BORN: SEPT. 27, 1927 GAMES PLAYED: 340 • HALL OF FAME INDUCTION: 1981

George Blanda, who came out of retirement with the emergence of the American Football League in 1960, was the offensive catalyst for the explosive Oiler squads of the early 1960s. He played quarterback and handled the placekicking chores in Columbia blue for seven of his NFLrecord 26 seasons in the league. Blanda was the team's leading passer and scorer in each of those seven seasons and still owns franchise records for most extra points (299), most touchdown passes in a season (36) and most touchdown passes in a game (7). He is also third in points scored with 596. The 36 scoring tosses stood as an NFL record for an astounding 23 years. Blanda's NFL career records included most games (340), most points (2,002) and most extra points (943). He also passed for 236 touchdowns. Blanda captained the Oilers to two consecutive AFL titles in 1960 and 1961, earning AFL Player of the Year honors in 1961. Blanda's career was divided into three distinct parts, 10 years with the Chicago Bears, seven seasons with the Houston Oilers and nine years with the Oakland Raiders. In 1970, he became the oldest quarterback to play in a title game. He was just a month shy of his 49th birthday when he retired before the 1976 season. Blanda passed away at age 83 on Sept. 27, 2010.

KEN HOUSTON

SAFETY • 6'3" • 197 lbs • COLLEGE: PRAIRIE VIEW A&M NFL SEASONS: 14 • YEARS WITH OILERS: 6 (1967-72) HOMETOWN: LUFKIN, TEXAS • BORN: NOV. 12, 1944 GAMES PLAYED: 196 • HALL OF FAME INDUCTION: 1986

Considered one of the best safeties in football history, Ken Houston picked off 49 passes (898 yards), recovered 21 fumbles and scored 12 touchdowns over his 14-season NFL career, earning Pro Bowl honors 12 consecutive times (1968-69 AFL, 1970-79 NFL). Houston returned an NFLrecord nine interceptions for a touchdown in his six seasons as an Oiler. Four of those scores came in 1971, tying an NFL record. He returned two in one game against San Diego in the 1971 season finale, which also ties an NFL mark. His other three touchdowns came on a punt return, a fumble return and a blocked field goal return. Houston also holds the Oilers record for most career interception return yards with 650. With a long, fluid stride, Houston had excellent speed and quickness. His 6-3, 197-pound frame made him an ideal pass defender. Yet his lean, muscular body helped him to become a punishing tackler. Originally a ninth-round draft choice out of Prairie View A&M, Houston earned a starter's role by the third game of his rookie season. Two weeks later in a game against the New York Jets, he scored two touchdowns, one on a 71-yard blocked field goal attempt, and the other on a 43-yard interception return. After excelling for six years with the Oilers, Ken was traded to the Redskins for five veteran players in 1973. The Redskins once referred to Houston as "pro football's most underrated superstar," but his capabilities were widely recognized. He won all-league acclaim with the Oilers in 1969 and 1971, and then was either All-Pro or All-NFC with the Redskins every year from 1973 to 1979. He was selected for either the AFL All-Star game or the AFC-NFC Pro Bowl 12 straight seasons from 1968 through 1979. He played in 183 consecutive games before suffering a broken arm against the New York Giants Nov. 25, 1979.

EARL CAMPBELL

RUNNING BACK • 5'11" • 232 lbs • COLLEGE: TEXAS NFL SEASONS: 8 • YEARS WITH OILERS: 7 (1978-84) HOMETOWN: TYLER, TEXAS • BORN: MARCH 29, 1955 GAMES PLAYED: 115 • HALL OF FAME INDUCTION: 1991

Earl Campbell, a 5-11, 232-pound ball-carrying dynamo from the University of Texas, joined the Houston Oilers as the first player taken in the 1978 National Football League Draft. The first player to earn All-Southwest Conference honors four years, Campbell was a consensus All-America

and the Heisman Trophy winner in 1977. Campbell took the NFL by storm from the outset. In 1978, he was named the NFL's Most Valuable Player, All-Pro, and Rookie of the Year. He won the league rushing championship with a club-record 1,450 yards and was named to the AFC Pro Bowl squad. It was more of the same the next two years with NFL rushing titles, MVP honors, and consensus All-Pro acclaim each season. He followed his rookie campaign with 1,697 yards in 1979, but his finest year came in 1980 when he rushed for 1,934 yards, which at the time was second only to 0. J. Simpson's 2,003 yards gained in 1973. That year, Campbell gained over 200 yards in four games. In 1981, he won his fourth straight AFC rushing title with 1,376 yards. A sensational runner, Campbell was picked for the Pro Bowl five of his first six NFL seasons (1978-81, 1983). In his eight-year career, which finished in New Orleans, Campbell rushed 2,187 times for 9,407 yards, and 74 touchdowns, retiring as the NFL's seventh all-time leading rusher. He also gained 806 yards on 121 receptions to bring his career combined net yards total to 10,213. He set Oilers records for most career yards (8,574), most career attempts (1,979), most touchdown runs (73) and most consecutive games with a rushing touchdown (5). His most famous performance came in a Monday night game against Miami in his rookie season. That night, he rushed for 199 yards and four touchdowns to lead the Oilers to a spectacular 35-30 victory. In spite of the constant pounding he took from opposing defenders, Earl missed only six games out of 115 because of injuries. Midway into his seventh season, he was traded by the Oilers to the New Orleans Saints for a first-round draft pick. He played a season and a half with the Saints before retiring after the 1985 campaign. Campbell is one of just four people officially designated a Texas Legend by the Texas State Legislature. The others are Davy Crockett, Sam Houston and Stephen F. Austin. Campbell was the only designee of the 20th century.

CHARLIE JOINER

WIDE RECEIVER • 5'11" • 188 lbs • COLLEGE: GRAMBLING NFL SEASONS: 18 • YEARS WITH OILERS: 4 (1969-72) HOMETOWN: MANY, LA. • BORN: OCT. 14, 1947 GAMES PLAYED: 239 • HALL OF FAME INDUCTION: 1996

Charlie Joiner played 18 seasons in the NFL, including his first four with the Houston Oilers. One of the league's most prolific receivers, he amassed 750 career receptions for 12,146 yards and 65 touchdowns, ranking as the league's leading receiver of all-time when he retired at the age of 39 in 1986. His 18 seasons played were longer than any other wide receiver in history at the time of his retirement. The Oilers originally targeted Joiner for the defensive backfield when they picked the 5-11, 180-pounder from Grambling in the fourth round of the 1969 AFL-NFL Draft. Joiner played briefly on defense and the kickoff return team but soon became established as a premier pass catcher. Joiner caught 82 of his 750 career passes as an Oiler, totaling 1,480 yards and 12 touchdowns. He paced the squad with 681 yards and seven touchdown grabs in 1971. In his fourth season in 1972, Houston sent him to the Cincinnati Bengals in a four-player swap. Four years later in 1976, he was traded to San Diego. With the Chargers, Joiner blossomed into super-stardom. He and quarterback Dan Fouts formed a lethal pass-catch team that accounted for the preponderance of his 586 receptions as a Charger. During his 11 years in San Diego, Joiner caught 50 or more passes seven times and had 70 or more receptions three seasons. Injuries cut into his playing time at the beginning, but in a 193-game span over his final 13 seasons, Joiner missed only one game. He was an All-NFL pick in 1980 and a Pro Bowl choice three times. In the 1980 AFC title game, he led the Chargers with six receptions for 130 yards and two touchdowns. Blessed with excellent speed and tantalizing moves. Joiner averaged 16.2 yards per catch and accounted for 12,146 yards and 65 touchdowns. When he was inducted into the Pro Football Hall of Fame in 1996, Joiner ranked fifth in receptions and sixth in receiving yardage on the NFL's all-time list. Joiner was once described by San Francisco 49ers coaching great Bill Walsh as "the most intelligent, the smartest, the most calculating receiver the game has ever known."

FRANCHISE PRO FOOTBALL HALL OF FAMERS

MIKE MUNCHAK

GUARD • 6'3" • 281 lbs • COLLEGE: PENN STATE
NFL SEASONS: 12 • YEARS WITH OILERS: 12 (1982-93)
HOMETOWN: SCRANTON, PA. • BORN: MARCH 5, 1960
GAMES PLAYED: 159 • HALL OF FAME INDUCTION: 2001

Mike Munchak was the eighth player overall and the first offensive lineman chosen in the 1982 National Football League draft. Selected by the Oilers, the former Penn State standout was an immediate success with the Houston club, earning the starting left guard spot in his first training camp. The 6-3, 281-pound lineman wasted little time establishing himself as one of the premier guards in the NFL. In 1984, in just his third year in the league, he was named to the first of seven All-AFC teams. That same year he received the first of nine Pro Bowl invitations. Not coincidentally, the Oilers' on-the-field successes increased as Munchak's development and experience increased. From their dismal 1-8 record in the strike-shortened 1982 season, the Oilers improved nearly every year that Munchak played. Along the way, the team advanced to the playoffs seven consecutive years (1987-1993) and captured the 1991 and 1993 AFC Central Divisional crowns. Munchak was a devastating blocker and considered the key to an offensive line that kept the Oilers at or near the top of the NFL's offensive statistical categories. In 1988 he led the Oilers' offensive line that gave up just 24 quarterback sacks which was third in the NFL. It was also the fewest sacks allowed by the team in 10 seasons. The following season the offensive line held opponents to no sacks in six games. In 1991, the Oilers offensive line finished second in the AFC and fourth in the NFL in the fewest quarterback sacks allowed. Behind the Munchak-led line, Houston led the NFL in total offense in 1990 and passing offense in 1990 and 1991. The Oilers finished second in points scored in 1990 and second in total offense in 1991. Equally effective as a run blocker, Munchak led the Oilers offensive charge in 1993 as the team finished fourth in the NFL in both average gain per rushing play (4.4) and average gain per offensive play (5.3). Although he suffered from chronic knee problems, Munchak played in 159 regular season games. His 12 seasons with the Oilers tied him for second longest in the franchise's history at the time of his retirement. He became the first player inducted into the Hall of Fame who played his entire career with the Oilers. Long-time teammate Bruce Matthews presented Munchak for induction.

ELVIN BETHEA

DEFENSIVE END • 6'2" • 260 lbs • COLLEGE: NORTH CAROLINA A&T NFL SEASONS: 16 • YEARS WITH OILERS: 16 (1968-83) HOMETOWN: TRENTON, N.J. • BORN: MARCH 1, 1946 GAMES PLAYED: 210 • HALL OF FAME INDUCTION: 2003

Defensive end Elvin Bethea, an eight-time Pro Bowl selection during his outstanding career with the Houston Oilers, was named to the five-man class of the 2003 Pro Football Hall of Fame that included running back Marcus Allen, guard Joe DeLamielleure, wide receiver James Lofton, and coach Hank Stram. A third-round draft pick in 1968 (77th player overall) Bethea played in 210 games over 16 seasons, never missing a game until breaking his arm on Nov. 13, 1977. He was considered a "steal" in a draft class that produced three future Hall of Fame players in Larry Csonka, Art Shell, and Ron Yary. When he retired, he held three team records relating to career service: most seasons (16), most career regular season games played (210), and most consecutive regular season games played (135). Having led the team in sacks in six seasons, Bethea's unofficial 105-career sack total still ranks first in franchise history, including his team-best 17 sacks in 1973. He recorded four sacks and a fumble recovery in his best single game performance against San Diego in 1976. He played in eight playoff games and posted 691 career tackles. Bethea also played in eight Pro Bowls (1970, 1972-1976, 1979, 1980) and earned All-Pro secondteam honors in 1973, 1975, 1978, and 1979. More than just a pass rusher, Bethea was also effective against the run. Eventhough 1974 was the first year such statistics were compiled by the Oilers, his 691 career tackles, are still among the best in franchise history, even excluding the first six years of his career. "When people ask me who the best guy I ever played against was I always tell them Elvin Bethea and Lyle Alzado because both of them were complete ballplayers," said Art Shell, Hall of Fame member of the Oakland Raiders. "Elvin was one of the quickest guys I've ever been around. We always had to double-team him. There were times when I was supposed to block him when he would get by me so quick. And then Gene Upshaw was supposed to pick him up and he also got by him so quick that we would get back to the huddle and Upshaw would say, 'Did you see that?' and I'd say, 'Yeah, I saw that. He just beat the heck out of me too!' Elvin was just a great player."

WARREN MOON

QUARTERBACK • 6'3" • 212 lbs • COLLEGE: WASHINGTON NFL SEASONS: 17 • YEARS WITH OILERS: 10 (1984-93) HOMETOWN: LOS ANGELES, CALIF. • BORN: NOVEMBER 18, 1956 GAMES PLAYED: 208 • HALL OF FAME INDUCTION: 2006

Warren Moon, the fourth leading passer in NFL history, was inducted into the 2006 class of the Pro Football Hall of Fame. Moon played 10 years (1984-93) with the Oilers/Titans organization and holds the franchise records for passing yards (33,685) and touchdowns (196), while leading the Oilers to seven consecutive playoff appearances from 1987-93. During a 17-year NFL career, Moon played for the Houston Oilers, Minnesota Vikings, Seattle Seahawks and Kansas City Chiefs and amassed 49,325 passing yards, 291 touchdowns and 102 wins. He earned nine Pro Bowl invitations (tied for the most by a quarterback with John Elway and Dan Marino), posted nine 3,000 yard seasons, 49 300-yard games and led his team to nine playoff appearances. His eight consecutive playoff berths matched a feat accomplished by Terry Bradshaw and Joe Montana. At the time of his retirement, he held the single-season passing yardage record for three different franchises: Oilers (4,367 in 1991), Vikings (4,364 in 1994) and Seahawks (3,678 in 1997). Moon tallied many accomplishments during his Oiler career. His finest season came in 1990, throwing for 4,689 yards (363 for 584) and 33 touchdowns in only 15 games. He earned AP NFL Offensive Player of the Year for his efforts and his third of nine Pro Bowl invitations. Against Kansas City in 1990, Moon threw for 527 yards, which ranks as the second highest single-game total in NFL history (Norm Van Brocklin, 554 yards in 1951). In 1991, he surpassed the previous season's yardage total with 4,690 yards and became just the third player (Marino, Fouts) in NFL history to produce consecutive 4,000 yard passing seasons. Moon joined the Oilers and the NFL in 1984, after six seasons in the Canadian Football League, where he led his team to five Grey Cups (League Champions). In the CFL, Moon threw for 21,228 yards and 144 touchdowns. Moon was driven to play in the CFL after drawing little interest from the NFL as a starting quarterback following his senior season at the University of Washington. Moon became the first African-American quarterback to be inducted into the Pro Football Hall of Fame and his legacy as a minority quarterback cannot be underestimated. At the time of his arrival in the NFL only two black quarterbacks had been significant starters for their NFL teams (Shack Harris, Rams; Doug Williams, Tampa

BRUCE MATTHEWS

GUARD/TACKLE/CENTER • 6'5" • 305 lbs • COLLEGE: USC NFL SEASONS: 19 • YEARS WITH OILERS: 19 (1983-2001) HOMETOWN: ARCADIA, CALIF. • BORN: AUGUST 8, 1961 GAMES PLAYED: 296 • HALL OF FAME INDUCTION: 2007

Arguably one of the best offensive linemen to ever play the game, Bruce Matthews became the first Tennessee Titan to be inducted into the Pro Football Hall of Fame. At the time of his retirement, Matthews played in more NFL games (296) than any non-kicker in the league's history. Longevity and durability were his hallmarks, but that coupled with his unparalleled play, earning a league record 14 consecutive Pro Bowl (9 at guard and 6 at center) selections (tied with Merlin Olsen) and seven times named AP All-Pro, made him one of the all-time greats. He rose to the challenges presented to him in starting at every position on the offensive line during his NFL career (87 C, 99 LG, 67 RG, 22 RT, 17 LT). He becomes the first Hall of Fame offensive lineman to play significant time

FRANCHISE PRO FOOTBALL HALL OF FAMERS

at all five offensive line positions. A constant for the Oilers/Titans franchise, Matthews started in a team record 229 consecutive games (streak started at Indianapolis, Nov. 29, 1987) and never missed a game because of injury. His 19 seasons also are a team record and he ranks second in NFL history for years with one team behind Jackie Slater, who spent 20 seasons with the Rams. Matthews and G Randall McDaniel (Vikings) were the only two NFL players to play in every game during the decade of the 90's. Matthews was a part of nearly one-half of the franchise's first 42-years of history and helped the team win 146 games, make the playoffs nine times, earn the only three AFC Central titles in team history, earn an AFC Championship and the franchise's only Super Bowl appearance. He blocked for 15 quarterbacks and 27 running backs, including five different 1,000-yard rushers (Earl Campbell, Mike Rozier, Lorenzo White, Gary Brown and Eddie George). During his career, he played in offenses that produced nine 1,000-yard rushing seasons and eight 3,000-yard passers. Additionally, he played in 42 different stadiums during his NFL career. During his career, Matthews blocked on a line that helped produce 65 100-yard rushing performances and 48 300-yard passing performances. Originally drafted by the Houston Oilers in the first round (ninth overall) of the 1983 NFL Draft, Matthews earned All-America honors at the University of Southern California. Matthews and his brother, Clay, each played 19 NFL seasons and the duo set an NFL record for games played by a pair of brothers with 574 games. Clay Matthews played in 278 games during his NFL career. Matthews had his number 74 jersey retired by the team and was inducted into the organization's Hall of Fame during a December, 2002 ceremony. Matthews joined a 2007 Hall of Fame class that included Dallas Cowboys WR Michael Irvin, Buffalo Bills RB Thurman Thomas, Detroit Lions TE Charlie Sanders, Cleveland Browns G Gene Hickerson, and St. Louis CB Roger Wehrli.

CURLEY CULP

DEFENSIVE TACKLE • 6'2" • 265 lbs • COLLEGE: ARIZONA STATE NFL SEASONS: 14 • YEARS WITH OILERS: 7 (1974-1980) HOMETOWN: YUMA, ARIZ. • BORN: MARCH 10, 1946 GAMES PLAYED: 179 • HALL OF FAME INDUCTION: 2013

Curley Culp was voted into the Pro Football Hall of Fame in 2013. A sixtime Pro Bowl selection, Culp played in 179 games during his NFL career with the Kansas City Chiefs (1968-1974), Houston Oilers (1974-1980) and Detroit Lions (1980-81). He was considered the prototypical nose tackle and helped pioneer the 3-4 defense. Hailing from Arizona State, where he was an All-American in both football and wrestling, Culp was selected in the second round of the 1968 NFL Draft by the Denver Broncos, who intended to use him as an offensive guard. However, his brief stint in Denver ended when he was traded to the Chiefs, who inserted him permanently on the defensive side. In 1969, the Chiefs won Super Bowl IV, and Culp was an instrumental member of one of the league's top defenses. He helped the Chiefs defeat the Oakland Raiders in the AFL Championship Game and the Minnesota Vikings in the Super Bowl. In 1974, during his seventh campaign in Kansas City, Culp was traded to the Oilers along with a first-round draft pick (used to select Robert Brazile) in exchange for John Matuszak. The move paid almost immediate dividends for the Oilers, who previously suffered through 1-13 records in both 1972 and 1973. In 1975. Culp's first full season in Houston, he helped the Oilers to a record of 10-4, the first winning mark for the club in eight years. With Culp anchoring the defense, the Oilers finished with the AFC's top-ranked run defense (third in the NFL). Individually, Culp produced arguably the finest season of his career, recording 11.5 sacks and earning NFL Defensive Player honors by the Newspaper Enterprise Association. Culp continued as a leader of the Oilers defense that culminated in back-to-back appearances in the AFC championship games in 1978 and 1979. He was named to one AFL All-Star Game and five Pro Bowls during his career. Culp also was picked as a first-team All-Pro in 1975 and a second-team selection in 1971, 1977, 1978, and 1979. He was selected first- or second-team All-AFC five times. "Curley Culp was perhaps the strongest man I ever lined up against," said Raiders Hall of Fame center Jim Otto. Culp used his strong wrestling background to create havoc for opposing guards and centers. He was the 1968 NCAA heavyweight wrestling champion and was named to the U.S.

Olympic wrestling team that year. Culp joined a 2013 Hall of Fame class that included offensive linemen Larry Allen and Jonathan Ogden, wide receiver Cris Carter, coach Bill Parcells, linebacker Dave Robinson and defensive lineman Warren Sapp.

ROBERT BRAZILE

LINEBACKER • 6'4" • 241 lbs • COLLEGE: JACKSON STATE NFL SEASONS: 10 • YEARS WITH OILERS: 10 (1975-84) HOMETOWN: MOBILE, ALA. • BORN: FEB. 7, 1953 GAMES PLAYED: 147 • HALL OF FAME INDUCTION: 2018

Robert Brazile was voted into the Pro Football Hall of Fame in 2018. As a rookie in 1975, he made an instant impact as he helped Houston notch the franchise's first winning season in eight years with a 10-4 record. He went on to win Defensive Rookie of the Year in 1975. With his speed, strength, tackling and coverage ability, Brazile helped revolutionize the outside linebacker position in a 3-4 defense. Nicknamed 'Dr. Doom,' Brazile started all 147 regular season games during his career and made seven postseason starts, including back-to-back AFC Championship Games (1978-79). He recorded nine tackles and one fumble recovery in the 1978 AFC Championship game. He was elected to seven career Pro Bowls and named All-Pro for five consecutive seasons (1976-80). Brazile registered a career-best 185 tackles in 1978 on his way to helping the Oilers secure three consecutive 10-win seasons and three consecutive playoff berths (1987-80). His career statistics include 13 interceptions, 14 fumble recoveries and 6.5 sacks in both 1976 and 1980. Brazile was named to the NFL's All-Decade Team of the 1970s.

KEVIN MAWAE

CENTER • 6'4" • 289 lbs • COLLEGE: LOUISIANA STATE NFL SEASONS: 16 • YEARS WITH TITANS: 4 (2005-09) HOMETOWN: LEEVILLE, LA. • BORN: JAN. 23, 1971 GAMES PLAYED: 241 • HALL OF FAME INDUCTION: 2019

Kevin Mawae was elected to the Pro Football Hall of Fame Class of 2019 and became the first established Titan without connections to the Houston Oilers to receive the honor. He played four seasons (2006-09) in Tennessee. Mawae entered the NFL as a second-round pick of the Seattle Seahawks in the 1994 NFL Draft. He began his career at right guard before being moved to center at the start of the 1996 season and remained at that position for the rest of his NFL career. After four seasons (1994-97) in the Northwest, the Louisiana State product signed a free agent deal with the New York Jets in 1998. In his first season in New York, Mawae helped running back Curtis Martin rush for a Jets franchise record eight 100-yard rushing games en route to 1,287-yard season. In 1999, he was named to his first of eight Pro Bowls and paved the way for Martin's then franchise-record 1,464 rushing yards. The 6-foot-4-inch, 289-pounder played in an astounding 177 consecutive games before a serious triceps injury ended his 2005 campaign after six games. Mawae signed a free agent deal with the Titans in 2006. In his first season with Tennessee, he made an immediate impact and was a part of an offense that ranked third in the AFC and fifth in the NFL in rushing with 2,214 yards. Three seasons later, he helped Chris Johnson amass a franchise-best 2,006 rushing yards, becoming just the sixth player all-time to accomplish the feat. In 241 career games over 16 seasons, Mawae was extremely durable and known for his toughness in the trenches. He was a first-team, all-decade center for the 2000s and blocked for a 1,000-yard rusher in 13 of his 16 seasons. Running backs Chris Warren (1,545 yards in 1994), Martin (1,697 in 2004), LenDale White (1,110 in 2007) and Johnson (2,006 in 2009) had the highest season rushing totals of their careers with Mawae on the line. He played 90 games in which there was a 100-yard rusher, the most by any offensive lineman in NFL history.

RETIRED JERSEY NUMBERS

In the history of the Oilers/Titans franchise, only eight players have had the distinction of having their jersey number retired — Jim Norton (No. 43), Elvin Bethea (No. 65), Earl Campbell (No. 34), Mike Munchak (No. 63), Bruce Matthews (No. 74), Warren Moon (No. 1), Eddie George (No. 27) and Steve McNair (No. 9).



Jim Norton played nine seasons for the Oilers (1960-68) as a safety and as a punter, establishing team records at both positions. As a rookie from the University of Idaho, Norton was a member of the Oilers' 1960 AFL Championship team. A four-time league all-star, he holds the club record for most interceptions in a career with 45. Also an accomplished punter, Norton was tops in club history with 519 career punts for a 42.3-yard career average and a long kick of 79 yards (11/22/64 vs. Kansas City).



Elvin Bethea joined the Oilers in 1968 after an outstanding career at North Carolina A&T. He started at defensive end in the 1968 season opener and didn't miss a game until breaking his arm in November 1977. That streak of 135 consecutive games played stands third in team history. An eight-time Pro Bowler (1970, 1972-76, 1978-80), Bethea ranks second for most seasons played (16, 1968-83), while his 210 games played (1968-83) also stands second behind Bruce Matthews. Bethea led the team

in sacks six times, including a career-best mark of 17 in 1973. The Oilers honored him with an "Elvin Bethea Appreciation Night" on Aug. 4, 1983. He became the sixth player in franchise history to be inducted into the Pro Football Hall of Fame on Aug. 3, 2003.



Earl Campbell, the franchise's second leading rusher and a member of the Pro Football Hall of Fame, was honored by having his number retired at ceremonies on Aug. 13, 1987. He set a single-season club record with a league-leading 1,450 yards his rookie season. Campbell followed that performance with 1,697 yards in 1979 and an astounding 1,934 yards in 1980. Both those totals led the NFL and the latter was second only to O.J. Simpson's 2,003 yards in 1973. Campbell was selected to five

Pro Bowls (1978-81, 1983) and retired as the NFL's seventh all-time leading rusher (9,407). He ranks second in franchise history in career rushing yards (8,574) and attempts (1,979), first in touchdown runs (73) and first in most consecutive games with a rushing touchdown (5).



Mike Munchak joined the Oilers as a first-round draft pick in 1982 out of Penn State. He was the first offensive lineman selected in the draft and the eighth overall selection. Munchak won the starting left guard position as a rookie and went on to play in 12 campaigns (1982-93) and 159 games (156 starts) for the Oilers. He is tied for third on the team's all-time list for seasons played and ranks fifth in games played. Munchak became a fixture on an offensive line that helped the Oilers to seven consecutive

playoff appearances (1987-93). One of the premier guards in the National Football League, Munchak was selected to NFL's "Team of the Decade" for the 1980s and was chosen in 1989 to Oilers' 30th Anniversary "Dream Team." He ranks second in club annals with nine Pro Bowl selections, seven as a starter. Munchak announced his retirement on July 21, 1994, and on the same day, K.S. "Bud" Adams, Jr,. announced that jersey No. 63 would be retired on "Mike Munchak Appreciation Day" on Nov. 6, 1994.



Bruce Matthews played in more games (296) than any non-kicker in NFL history. Longevity and durability were his hallmark. And that, coupled with his unparalleled play, in which he tied a league record with 14 Pro Bowl selections (tied with Merlin Olsen) and earned All-Pro honors six times, made him one of the all-time greats. He rose to the challenges presented to him in playing every position on the offensive line during his NFL career (87 at center, 99 at left guard, 67 at right guard, 22 at right tackle,

and 17 at left tackle). His number was retired during a halftime ceremony in Nashville on Dec. 8, 2002.



Warren Moon, the fourth leading passer in NFL history at the time his number was retired, played 10 years (1984-93) with the organization and holds the franchise records for passing yards (33,685) and touchdowns (196), while leading the Oilers to seven consecutive playoff appearances from 1987-93. Moon's finest season came in 1990, throwing for 4,689 yards (363-for-584) and 33 touchdowns in only 15 games and becoming the third player in NFL history to produce consecutive 4,000-yard

passing seasons. He earned AP NFL Offensive Player of the Year for his efforts and his third Pro Bowl berth. His jersey was retired in a halftime ceremony in Nashville on Oct. 1, 2006.



Eddie George became the organization's all-time leading rusher as well as its all-time scrimmage yards leader in eight seasons with the team. His 10,009 rushing yards from 1996–2003 ranked second in the NFL (Curtis Martin), while his 12,153 scrimmage yards in the same time frame were third (Marshall Faulk, Martin). His accolades included four Pro Bowl selections (1997–2000), AP All-Pro honors (2000) and the AP Rookie of the Year Award (1996). George also set franchise standards for career rushing

attempts (2,733), career touchdowns (74), 1,000-yard rushing seasons (seven), seasons as the team's leading rusher (eight) and career playoff rushing yards (776). During his time with the Titans he amassed 36 100-yard rushing performances (second to Earl Campbell's 39), resulting in a 30-6 record in those contests. He established an NFL mark with 130 consecutive starts by a running back to begin a career—a total which ranked second in NFL history for consecutive starts by a running back at any point. His jersey was retired in a halftime ceremony in Nashville on Sept. 15, 2019.



Steve McNair played 11 seasons with the organization (1995–2005), becoming its second all-time leading passer (27,141 yards) and recording the most wins as a starting quarterback (76). At the time his jersey was retired, he trailed only Warren Moon on the franchise's all-time passing yards list and also ranked second for the organization in completions (2,305), completion percentage (59.5) and passer rating (83.3). He ranked third in touchdown passes (156). His 3,439 rushing yards and 36 touchdown runs

were the most in team history by a quarterback. McNair earned three of his four career Pro Bowl berths with the Titans (2000, 2003 and 2005), and in 2003, he shared Associated Press NFL Most Valuable Player honors with Peyton Manning after leading the league with a 100.4 rating. He became the first African-American quarterback to win MVP honors. McNair was the third player in the history of the NFL to pass for 30,000 yards and rushed for 3,500 yards, along with Fran Tarkenton and Steve Young. Only Brett Favre and Manning started more combined NFL regular season and postseason games than McNair (134) from the time he became a full-time starter in 1997 through 2005. He was selected with the third overall draft pick in 1995. His jersey was retired in a halftime ceremony in Nashville on Sept. 15, 2019.

OILERS LOGO HISTORY

The original Oilers helmet, circa 1960, was blue with a white stripe down the middle. The oil derrick logo was also white. Although the derrick itself remained, many subtle changes were made to the helmets over the years. In 1964, two red stripes were added to the white striping on top of the helmet. Two years later, the helmet color was changed to silver with red and blue striping. The derrick, meanwhile, was changed to blue with a red outline and white background. In 1972, the helmet color was switched back to blue with red and white striping, while the derrick was changed to white with a red outline. Three years later, the helmet color was changed to its familiar white with red and blue striping. The derrick was then switched to blue with a red outline. The helmets boasted a gray facemask. In 1981, the facemask was switched to red. In 1997, the Oilers added the Tennessee logo to the back of their helmet upon their relocation to Nashville. In 1999, the franchise unveiled a new logo as the team was renamed the Tennessee Titans.














The original Houston Oilers helmet from 1960-65 was blue with a white stripe down the middle.















HELMET HISTORY



1960-1965, 1994 Throwback Games (Red stripe added in 1964)



1980 1981-1998



1966-1970



1971 (Additional silver stripe was used for some games; gap between the blue and red stripe pictured)



1999-2017



1972-1974



2018-present



STADIUM HISTORY

JEPPESEN STADIUM — Houston



Years Played 1960-64 **Record** 26-11

First Game. 9/18/60 — Oilers 38, Los Angeles Chargers 28 (20,156)

Last Game 12/20/64 — Oilers 34, Denver 15 (15,839)

Highlights: Oilers capture inaugural AFL Championship with a 24-16 win over the San Diego Chargers at Jeppesen Stadium (1/1/61)...Oilers defend that title the following year with a 10-3 win at San Diego...Jeppesen record crowd of 37,981 watches Dallas nip Oilers 20-17 in overtime in the 1962 AFL Championship Game (12/23/62).

RICE STADIUM — Houston



Years Played 1965-67 **Record** 11-10

First Game. 9/12/65 — Oilers 27, New York Jets 21 (52,680)

Last Game 12/16/67 — Oilers 24, San Diego 17 (19,870)

Highlights: Oilers wallop Denver 45-7 (9/3/66), setting an AFL record by not allowing a Broncos first down...after four straight losing seasons, Oilers clinch Eastern Division title with 24-17 win over Chargers (12/17/67)...in 1967, Oilers become first team to go from last in the division to first in one season.

ASTRODOME — Houston



Years Played 1968-96

 Record
 ...
 ...
 113-103-2 (regular season), 3-2 (playoffs)

 First Game
 ...
 ...
 9/9/68 — Kansas City 26, Oilers 21 (45,083)

 Last Game
 ...
 ...
 12/15/96 — Cincinnati 21, Oilers 13 (15,131)

Highlights: Astrodome was the first domed stadium in the NFL...Oilers 3-2 in playoff games at Astrodome...Oilers appeared in 16 "Monday Night Football" telecasts, going 10-6...in 1980 season finale against Minnesota (12/21/80), Earl Campbell sets NFL record with his fourth 200-yard rushing game of the season... Campbell finishes with 1,934 yards, then the second-highest total in league history...Oilers set team record for points in a game with 58-14 drubbing of Cleveland (12/9/90)...Oilers beat Steelers 31-6 to win first-ever undisputed AFC Central Division title (12/8/91)...Oilers win club-record 11th consecutive game with 24-0 win over the New York Jets (1/2/94)...three former Oilers — Elvin Bethea (No. 65), Campbell (No. 34) and Mike Munchak (No. 63) — have their numbers retired.

LIBERTY BOWL — Memphis



Year Played 1997 **Record** 6-2

First Game...... 8/31/97 — Oilers 24, Oakland 21, OT (30,171) **Last Game**...... 12/21/97 — Oilers 16, Pittsburgh 6 (50,677)

Highlights: The Oilers played their first season in Tennessee at the Liberty Bowl in Memphis...Eddie George ties a franchise record with 216 yards rushing as the Tennessee Oilers win their inaugural game in Tennessee, a 24-21 overtime win over Oakland in Memphis...Oilers close out season with 16-6 win over division-winner Pittsburgh.

DUDLEY FIELD (VANDERBILT STADIUM) — Nashville



Year Played.....1998 **Record**......3-5

First Game.......9/13/98 — San Diego 13, Oilers 7 (41,089) Last Game......12/26/98 — Minnesota 26, Oilers 16 (41,121)

Highlights: Frank Wycheck catches pass from Steve McNair to score club's first touchdown in Nashville (9/13)...Oilers pummel Cincinnati 44-14 for first win in Nashville (10/18)...Al Del Greco kicks game-winning field goal to secure season sweep of Pittsburgh (11/15).

NISSAN STADIUM — Nashville



Years Played 1999-Present

Record 110-83 (regular season), 2-4 (playoffs)

First Game. 9/12/99 — Tennessee 36, Cincinnati 35 (65,272)

Highlights: At Nissan Stadium, the Tennessee Titans have recorded a 112-87 home record (combined regular season and playoffs through 2022), including an undefeated 9-0 home mark in 1999. Adelphia Coliseum, as the stadium was first named, opened its doors in the national spotlight with a preseason victory over the Atlanta Falcons on Aug. 27, 1999. Tennessee opened the regular season with a come-from-behind 36-35 victory over Cincinnati. But the most memorable victory of the season came in a 22-16 Wild Card victory over Buffalo on Jan. 8, 2000. In that game, Kevin Dyson fielded a lateral pass from Frank Wycheck with 16 seconds left and raced 75 yards down the sideline for the winning score. That play, which propelled Tennessee into an AFC Divisional showdown at Indianapolis the following week, was immediately dubbed "The Music City Miracle" and will go down as one of the most memorable moments in NFL history. The Titans won 12 consecutive games to open their new stadium, breaking the NFL record. The Coliseum's name was changed to LP Field in 2006. On June 25, 2015, Nissan and the Titans announced a 20-year stadium naming rights agreement.

HISTORICAL HIGHLIGHTS

1997

January 1 – The team promotes linebackers coach Gregg Williams to defensive coordinator.

January 3 – After relieving Jerry Rhome of his duties, the Oilers make wide receivers coach Les Steckel the team's offensive coordinator/quarterbacks coach

February 24 – Oilers trade QB Chris Chandler to the Atlanta Falcons for two 1997 draft choices (4th and 6th).

May 3 – City of Nashville holds ground-breaking ceremonies for the team's downtown stadium.

May 8 – After formulating an agreement earlier with Harris County (Houston), K.S. "Bud" Adams, Jr. and Astrodome USA owner Drayton McLane, Jr. reach a settlement for the final year of Oilers' lease at the Astrodome. Under appointed mediator Alice Oliver Parrott, the two sides clear the biggest step in the team's ability to play games in Tennessee for the 1997 season.

June 5 – Oilers reach agreement with Memphis Sports Authority, clearing the way for the team to play its games in the Liberty Bowl.

June 12 – Oilers hold press conference in Nashville to formally announce the club's intention to play the 1997 season in Tennessee, and introduce an inaugural patch and logo which merges the Oilers traditional "Oil derrick" with the Tennessee state flag.

July 18 - Oilers players report to Tennessee State University for their first training camp in the state of Tennessee. Also, Oilers sign DE Kenny Holmes, 1997 first-round selection, to a four-year contract.

July 19 – Oilers sign GM Floyd Reese to a four-year extension running through 2001 season.

August 2 – Oilers play first preseason game of 1997 season at Liberty Bowl in Memphis, falling to the New Orleans Saints 21-12.

August 9 – Oilers play their first ever game at Vanderbilt Stadium, an 18-12 preseason loss to Washington.

August 15 - Oilers move into their temporary training facility in Bellevue.

August 23 – Oilers promote Don MacLachlan to Executive Vice President of Marketing, Broadcasting, and Ticketing.

August 27 - Oilers sign free agent SS Blaine Bishop.

August 31 – Oilers open their inaugural season in the state of Tennessee with a 24-21 overtime win over the Oakland Raiders at Liberty Bowl. RB Eddie George ties Billy Cannon's franchise record for rushing yards in a game with 216 yards on 35 carries. With the game-winning field goal in overtime, K Al Del Greco becomes the Oilers all-time points leader, surpassing George Blanda's total of 596 points.

 $\mbox{{\bf October 27}}$ – In their first-ever trip to Arizona, the Oilers defeat the Cardinals 41-14.

November 27 – Oilers defeat Dallas 27-14 on Thanksgiving Day in front of a national-television audience. It marked the first regular season game in Texas for the Oilers since their move to Tennessee.

December 11 – G Bruce Matthews, RB Eddie George, and SS Blaine Bishop are selected to the Pro Bowl. Matthews extends the mark for consecutive selections (10) and surpasses G Mike Munchak for most overall selections (9).

December 14 – Oilers fall to the Baltimore Ravens 21-19 in the final game at Baltimore's Memorial Stadium. It marked the second time the Oilers closed the stadium, because on Dec. 18, 1983, the Oilers played at the Baltimore Colts in what would be their final game in Baltimore.

December 21 – Oilers close their inaugural season in Tennessee with an 8-8 record after a 16-6 win over Pittsburgh in Memphis.

1998

February 14 – Oilers agree to terms with free agent WR Yancey Thigpen from Pittsburgh.

February 19 – Oilers agree to terms with free agent P/K Craig Hentrich from Green Bay.

February 24 – Oilers reach agreement with Shelby County Sports Authority and Memphis Park Commission to be released from the final year of their lease at the Liberty Bowl.

March 4 – Oilers and Vanderbilt University reach tentative agreement for the Oilers to play at Vanderbilt Stadium for the 1998 season.

March 11 - Oilers agree to terms with free agent TE Jackie Harris from Tampa Bay.

HOUSTON OILERS TO TENNESSEE TITANS

After trying unsuccessfully for many years to construct a deal with the city of Houston for a new football or multi-use stadium, Oilers owner K.S. "Bud" Adams, Jr. decided that moving his franchise to another city might be the only solution left to keep the team financially competitive. In the spring of 1995, research was completed and several cities were identified as desirable for relocation and at the top of the list was Nashville, Tenn.

In the summer of 1995, Adams contacted Nashville's mayor, Phil Bredesen, to see if the city would be interested in having the team relocate to the region. A 70-day exclusive negotiating period was agreed to and in November the two had signed a relocation agreement that would bring the Oilers to Nashville. In April of 1996, the NFL approved the team's relocation and on May 7th, the voters of Davidson County approved a referendum on using public funding for the new downtown stadium.

Dec. 15, 1996 would mark the Oilers final home game at the Astrodome in Houston - a 21-13 loss to Cincinnati in front of 15,131 fans. In May of 1997, the team reached a settlement with the Astrodome that let them escape the final year of the contract and allowing the team to play the 1997 season in Tennessee.

With the new stadium in Nashville still two years from completion, the team decided to play at Memphis' Liberty Bowl until the stadium was complete. The Tennessee Oilers opened their inaugural season in the state of Tennessee with a 24-21 overtime win over the Oakland Raiders at the Liberty Bowl in front only 30,000 fans.

The Oilers struggled with low attendance throughout the 1997 season and by March of 1998, the Oilers reached an agreement to play the 1998 season at Vanderbilt Stadium in Nashville. Crowds at Vanderbilt Stadium were an improvement from the previous year, but the team could only muster a 3-5 home mark. During the 1998 season, Adams announced the Oilers name would be retired and the team would be renamed the Titans as they entered their new stadium for the 1999 season.

In April of 1999, the team unveiled their new Titans uniforms and in August the team played its first game at Nissan Stadium (named Adelphia Coliseum at the time. The 1999 season ended with the franchise's first Super Bowl berth in the team's 40-year history. A total of 20 players endured the entire odyssey of playing in Houston in 1996, Memphis in 1997, Vanderbilt in 1998 and LP Field in 1999.



Bud Adams presents Nashville Mayor Phil Bredesen with an official team jersey.

HISTORICAL HIGHLIGHTS

April 16 – A tornado rips through Nashville, damaging three cranes and 10 portable trailers at the Oilers East Bank Stadium construction site.

April 18 – In the franchise's first draft as the Tennessee Oilers, the club selects WR Kevin Dyson from Utah with its first-round selection (16th overall) in the NFL Draft.

April 23 – Oilers finalize deal to play at Vanderbilt Stadium for the 1998 season.

May 15 – Oilers finalize deal to acquire land in MetroCenter for a permanent practice facility to be finished in the summer of 1999.

May 28 – Oilers reach agreement with Tennessee State University to hold the Oilers 1998 Training Camp on TSU's campus. It marks the first time in club history that the Oilers have had consecutive training camps outside the state of Texas.

July 29 – Owner K.S. "Bud" Adams, Jr., listens to the Tennesssee fans and announces that he will change the name of the team. An advisory council is later formed to research names and a "Guess the Name" contest is introduced to fans to gain additional feedback.

Oct. 18 - Oilers win first home game in Nashville, a 44-14 victory over Cincinnati.

Oct. 29 – Former Oiler and nine-time Pro Bowl Guard Mike Munchak is announced among 76 nominees for the Pro Football Hall of Fame.

Sept. 12 – Oilers play first regular season home game in Nashville vs. San Diego Chargers.

Nov. 4 - First Oilers coach, Lou Rymkus, passes away at 78.

Nov. 14 – Oilers owner K.S. "Bud" Adams, Jr., announces that the Oilers will become the "Tennessee Titans" beginning in 1999. "We wanted a new nickname to reflect strength, leadership and other heroic qualities," Adams said.

Dec. 22 – Oilers owner K.S. "Bud" Adams, Jr., unveils new Tennessee Titans logo and colors, featuring the fire of the Titans and exemplifying power, strength, knowledge and excellence. "I feel we have developed a logo that fans throughout the state of Tennessee and around the country will embrace for years to come," Adams said.

Dec. 26 - Oilers era comes to end against Minnesota Vikings.

1999

January 1 – G Bruce Matthews and P Craig Hentrich earn All-Pro honors. **February 8** – G Bruce Matthews, P Craig Hentrich, RB Eddie George & TE Frank Wycheck represent AFC in Pro Bowl.

February 26 - Steve Walters (WR's) and Jim Washburn (DL) added to coaching staff.

April 13 – Titans unveil new uniforms and helmets before packed crowd at the new stadium.

April 17 – Titans make Florida DE Jevon Kearse their first selection in the 1999 NFL Draft.

May 3 – Veteran players tour stadium and practice facilty. Mr. Adams presents pair of tickets to each stadium worker in appreciation of their hard work

May 3 – George Henshaw promoted to Assistant Head Coach/Running game. Jim Schwartz added to staff as Defensive Assistant/Quality Control Coach.

May 8 – Final auditions determine first ever Titans cheerleading squad.

May 13 - 11-time Pro Bowl offensive lineman Bruce Matthews re-signs with team.

May 14 – Stadium lights turned on for 100-hour test.

May 17 – Titans announce that 1999 training camp will be held at Baptist Sports Park in Bellevue.

May 18 - Stadium sod is laid down.

July 8 – Adelphia Coliseum name and logo are unveiled at a downtown ceremony.

July 23 – Titans name former Minnesota Senior Vice President Jeff Diamond President and Chief Operating Officer, and agree to terms with former Pittsburgh Pro Bowl quarterback Neil O'Donnell.

July 27 – The Titans sign their first-round draft selection, Florida DE Jevon Kearse, to a multi-year contract.

August 15 – The Tennessee franchise plays its first preseason game under the name Titans, a 22-20 loss at Kansas City. The game is the first in franchise history played in a uniform other than the Oilers.



Eddie George, Frank Wycheck, Craig Hentrich and Blaine Bishop model the Titans' new uniforms in 1999.

HOME SWEET HOME

The newly-named Tennessee Titans opened their new stadium, Adelphia Coliseum (eventually to be named Nissan Stadium) with the regular season opener on Sept. 12, 1999 against the Cincinnati Bengals. The back and forth game would end with the Titans hanging on for a 36-35 win. The win would start a historic streak of 12 consecutive wins to open the new stadium. The 12 consecutive wins were the most in the modern era for a new stadium (Texas Stadium, 9 wins in 1971) and one short of the all-time record by the Buffalo Americans in 1920. The Titans first loss in their new home would come against the Baltimore Ravens on Nov. 12, 2000. The winning streak actually began in the spring of 1998, when a devastating tornado ripped through Nashville, but only gave a glancing blow to the under construction stadium and sparing it from destruction.

August 27 – Titans defeat Atlanta, 17-3, in the first preseason game at Adelphia Coliseum.

September 2 – Owner K.S. "Bud" Adams, Jr. and his wife, Nancy, announce the creation of the Tennessee Titans Foundation, an organization established to serve the charitable interests of the state of Tennessee by providing financial support and other resources to non-profit organizations, enriching and strengthening communities throughout the state. Adams donates \$500,000 to start the foundation.

September 5 – Cornerback Darryll Lewis, the team leader in interceptions in each of the past five seasons, is released.

September 12 – Al Del Greco kicks a 33-yard field goal to lift the Titans to a 36-35 win over Cincinnati in the first regular season game and victory at Adelphia Coliseum. The win, in front of 65,272 fans, is the team's first as the Titans, and quarterback Steve McNair passes for a career-high 341 yards in the victory.

September 26 – The team wins its first road contest as the Titans, a 20-19 victory at Jacksonville sealed by a Samari Rolle interception in the end zone with under a minute remaining.

October 31 – Steve McNair returns after missing five games because of a back injury to lead the Titans to defeat the previously-unbeaten St. Louis Rams, 24-21 at Adelphia Coliseum. McNair is named Miller Lite NFL Player of the Week for his performance in the victory.

December 19 - Tennessee clinches the franchise's first playoff berth since 1993 with a 30-17 win over Atlanta at Adelphia Coliseum.

December 22 – G Bruce Matthews, RB Eddie George, DE Jevon Kearse and TE Frank Wycheck are named to the AFC team for the Pro Bowl. Matthews extends his franchise records for consecutive and overall selections (12), and Kearse becomes the first rookie defensive end selected to the Pro Bowl in AFC history and the first in the NFL since 1978. **December 26** – Tennessee defeats Jacksonville for the fourth consecutive time, a 41-14 victory in which Steve McNair throws five touchdown passes. McNair earns his first AFC Offensive Player of the Week and his second

HISTORICAL HIGHLIGHTS

Miller Lite NFL Player of the Week honor this season for his efforts. The win completes the first unbeaten home regular season in club history.

2000

January 8 – In a play known as the "Music City Miracle," Kevin Dyson returns a Frank Wycheck lateral on a kickoff return 75 yards for a touchdown, lifting the Titans to a 22-16 victory in the AFC Wild Card playoff game over the Buffalo Bills. The improbable play, which occurred with just 16 seconds remaining in the game, gives the franchise its first playoff win in Tennessee in addition to its first since 1993.

January 16 – Eddie George rushes for 162 yards, including a 68-yard touchdown run, as the Titans defeat the Indianapolis



Kevin Dyson races down the

Colts, 19-16, in an AFC Divisional Playoff sideline in the Music City Miracle. game at the RCA Dome.

January 23 – The Titans beat Jacksonville for the third time of the season and fifth consecutive time, using 23 second-half points en route to a 33-14 win at Alltel Stadium in Jacksonville. Steve McNair runs for two touchdowns and Derrick Mason returns a kickoff 80 yards in the win. The win sends Tennessee to its first Super Bowl in franchise history and its first AFC/AFL Championship since 1961.

January 30 – The Titans fall short in their quest to win Super Bowl XXXIV, as Kevin Dyson is stopped one yard short of the end zone on the final play of the game in a 23-16 St. Louis Rams victory.



February 16 – The Titans sign unrestricted free agents LB Randall Godfrey (Dallas) and T Fred Miller (St. Louis).

March 7 – Mike Heimerdinger is named offensive coordinator, replacing Les Steckel.

March 13 – Craig Johnson (quality control/offense) and Ronnie Vinklarek (quality control/defense) are added to the coaching staff, while Jim Schwartz is promoted to linebackers coach.

June 15 – The Titans extend the contract of Head Coach Jeff Fisher and expand his title to Executive Vice President.

July 19 – The Titans extend the contract of RB Eddie George.

August 14 – The Titans host Monday Night Football for the first time since moving to Tennessee. A sell-out crowd of 68,072 at Adelphia Coliseum watch the Titans defeat St. Louis, 30-3, in a preseason Super Bowl XXXIV rematch.

October 16 – The Titans host their first regular season Monday Night Football game at Adelphia Coliseum, a 27-13 victory over the Jacksonville Jaguars.

November 12 – Tennessee's NFL record of 12 consecutive victories to open a new stadium ends in a 24-23 loss to the Baltimore Ravens.

December 14 – S Blaine Bishop, RB Eddie George, T Brad Hopkins, DE Jevon Kearse, KR Derrick Mason, G Bruce Matthews, CB Samari Rolle and TE Frank Wycheck are named to the AFC team for the Pro Bowl. QB

Steve McNair is added as an alternate, giving the Titans nine players on the Pro Bowl roster, the most for the franchise since nine players were selected in 1992.

December 17 – At Cleveland, Bruce Matthews passes brother Clay on NFL games played list at 279 games. Both are honored in pre-game ceremony. **December 25** – The Titans clinch the AFC Central Division Championship with a 31-0 victory against the Dallas Cowboys, earning a 13-3 record for the second-consecutive season and home-field advantage throughout the playoffs. The defensive unit finishes the season ranked first overall in the NFL.

2001

January 7 – Baltimore defeats the Titans, 24-10, in an AFC Divisional Playoff game at Adelphia Coliseum.

February 1 – Defensive coordinator Gregg Williams is hired as head coach of the Buffalo Bills.

February 2 - Jim Schwartz is promoted to defensive coordinator.

February 6 – Gunther Cunningham, former Kansas City Chiefs head coach, is named assistant head coach defense/linebackers.

March 2 – The Titans re-sign unrestricted free agent WR/KR Derrick Mason, who set an NFL record in 2000 with 2,690 all-purpose yards.

March 7 – The Titans agree to terms with unrestricted free agent K Joe Nedney from the Carolina Panthers.

March 28 – The Titans agree to trade their first pick (29th overall) in the 2001 NFL Draft to the St. Louis Rams for defensive end Kevin Carter.

May 22 – The NFL announces its plans to realign divisions beginning in 2002, placing the Titans in the new AFC South with the Jacksonville Jaguars, Indianapolis Colts and expansion Houston Texans.

August 4 – Mike Munchak, Titans offensive line coach and former Houston Oilers guard, is inducted in the Pro Football Hall of Fame after being selected for enshrinement on Jan. 27.

September 25 – Former Nashville Kats (Arena Football League) Head Coach Pat Sperduto is hired as director of arena football league operations. October 7 – Starting at center in Baltimore, Bruce Matthews plays in his 283rd NFL game and surpasses Jim Marshall for first place on league's all-time list for games played among non-kickers.

December 30 – Eddie George records a season-high 130 yards rushing against Cleveland, marking the 30th 100-yard game of his career. Additionally, George becomes the first RB in franchise history to post 200 career pass receptions.

2002

January 2 – Bruce Matthews is named to his 14th consecutive Pro Bowl, tying him with Merlin Olsen for the most Pro Bowl selections in league history. Jevon Kearse also is selected for the third consecutive year.

April 5 – The team begins its fifth annual Tennessee Titans Caravan. With 16 players plus staff participating, Titans Caravan V goes on to make 64 stops, including 27 schools, in Tennessee, Kentucky and Alabama over a two-week period.

April 20 – The Titans select DT Albert Haynesworth with their first pick (15th overall) in the 2002 NFL Draft.

April 30 – Titans owner K.S. "Bud" Adams announces that he has purchased an expansion Arena Football League team that will begin play in Nashville in 2004. The team will keep the name of the previous AFL team that played in Nashville, the Nashville Kats.

May 15 – The Titans reach an agreement with Citadel Communications to move the Titans' flagship radio station to Nashville's 103 WKDF (103.3 FM).

June 4 – The Titans reach a tentative agreement with Adelphia Business Solutions to have Adelphia's name removed from the coliseum, pending court approval.

July 15 – Offensive lineman Bruce Matthews officially announces his NFL retirement from the offices of Titans owner K.S. "Bud" Adams, Jr., in Houston, Texas

December 1 – RB Eddie George becomes franchise's all-time leading rusher, passing Earl Campbell, in victory at New York Giants.

December 8 – Former Titans/Oilers offensive lineman Bruce Matthews is inducted into Titans' Hall of Fame and has his jersey retired during special

HISTORICAL HIGHLIGHTS

halftime ceremony during Colts game.

December 22 – Titans clinch inaugural AFC South Division with 28-10 victory at Jacksonville.

December 29 – Titans go undefeated in inaugural AFC South division with 13-3 victory at Houston, securing a first-round bye in playoffs. The Titans become NFL's third team to advance to playoffs after starting their season 1-4.

2003

January 1 – QB Steve McNair finishes third in league MVP voting behind Rich Gannon and Brett Favre.

January 11 – Titans defeat Steelers 34-31 in bruising AFC Divisional Playoff Game.

January 19 – Titans play in franchise's fourth AFC Championship Game, but fall short at Oakland, 41-24.

January 25 – Former Houston Oilers DE Elvin Bethea named to the Pro Football Hall of Fame's 2003 class.

February 3 – Head coach Jeff Fisher coaches the AFC to a 45-20 victory in Pro

February 7 – Titans president Jeff Diamond signs a new one-year contract.

June 25 – Head coach Jeff Fisher agrees to terms on a long-term contract extension.

December 7 – Frank Wycheck becomes the fourth tight end in NFL history to record



Joe Nedney's field goal beats Steelers.

500 career receptions in Tennessee's 29-27 loss at home to Indianapolis. **December 7 –** WR Derrick Mason catches six passes for 64 yards at home vs. Indianapolis to record his third consecutive 1,000-yard receiving

December 18 – The NFL announces that four Titans are going to the 2004 Pro Bowl – QB Steve McNair (named the starter), along with LB Keith Bulluck, WR Derrick Mason, and P Craig Hentrich. OT Brad Hopkins would later be named to the Pro Bowl as a reserve.

December 21 – QB Steve McNair leads a miraculous comeback at Houston, throwing the game-winning touchdown to Drew Bennett with 17 seconds left in Tennessee's 27-24 victory on the road. In the process, McNair surpasses 3,000 passing yards for the season, joining Warren Moon as only the second QB in franchise history to do so four times.

December 28 – Recently re-signed QB Neil O'Donnell starts following injuries to Steve McNair and Billy Volek. He threw for 232 yards and a pair of touchdowns in Tennessee's season-ending 33-13 victory over the defending Super Bowl Champion Tampa Bay Buccaneers. It marked O'Donnell's last NFL game as he would announce his retirement following the season. Eddie George becomes the 17th running back in NFL history to record 10,000 rushing yards in the team's victory over the Bucs. George

rushes for 87 yards to push him over the 1,000-yard rushing mark for the seventh time in his eight NFL seasons. It marked the final regular season game and the final home game for George as a Titan.

2004

January 2 – QB Steve McNair named NFL's co-MVP along with Colts QB Peyton Manning. Each player receives 16 votes from a national panel of 50 journalists.

January 3 – Titans defeat Ravens 20-17 in AFC Wild Card Playoff Game in Baltimore. January 10 – Titans fall at New England in AFC Divisional Playoff Game, the coldest playoff game in franchise history (four degrees, minus 10 wind chill).



Steve McNair is named NFL co-MVP at the conclusion of the 2003 season.

January 11 - K Gary Anderson, the NFL's

all-time leading scorer (2,346 points), announces his retirement after 22 seasons.

January 20 – Titans owner K.S. "Bud" Adams re-assumes team president role after Jeff Diamond's contract expires.

January 23 – TE Frank Wycheck announces his retirement from the NFL after 11 seasons in the league.

April 24 – Titans select a league-high 13 players in the 2004 NFL Draft, including three players in the second round (the team traded its first-round pick) – TE Ben Troupe, DE Travis LaBoy and DE Antwan Odom.

July 22 - Titans release RB Eddie George.

September 11 – The Titans season opener at Miami is played on Saturday instead of Sunday due to impending Hurricane Ivan. Titans running back Chris Brown rushes for 100 yards in his first NFL start en route to the team's 17-7 victory.

October 11 – On Monday Night Football, Steve McNair quarterbacks the Titans to a 48-27 victory over Green Bay to give him 71 career wins as a starter, surpassing Warren Moon's previous franchise record of 70 victories. The 48 points set a Lambeau Field record for a visiting team. Also in the game, running back Chris Brown carries 27 times for 148 yards and two touchdowns, joining Stump Mitchell (St. Louis Cardinals) and Don Calhoun (New England Patriots) to become the third player in NFL history to gain 100 or more rushing yards in four of his first five NFL starts.

December 13 – Running back Chris Brown totals 91 yards against Kansas City to become the franchise's eighth player to eclipse 1,000 season rushing yards. He finishes the season with 1,067 yards on 220 carries.

December 19 – Titans quarterback Billy Volek becomes fourth quarterback in NFL history to pass for 400 or more yards in two consecutive games after passing for 426 yards against Kansas City (12/13) and 492 yards at Oakland (12/19). The 918-yard total is the second-best two-game total in NFL history behind Phil Simms' record of 945 yards (1985).

2005

January 28 – The Arena Football League's Nashville Kats begin play under owner K.S. "Bud" Adams, Jr., winning 47-38 at the Columbus Destroyers.

February 9 – University of Southern California assistant Norm Chow is hired as Titans offensive coordinator after a 32-year career in college football.

February 21 – Titans part ways with six veterans – K Joe Nedney, DE Kevin Carter, CB Samari Rolle, RB/FB Robert Holcombe, T Fred Miller and WR Derrick Mason – due to salary cap concerns.

April 23 – Titans select West Virginia cornerback Adam "Pacman" Jones with the sixth overall pick in the 2005 NFL Draft.

May 6 – Titans owner K.S. "Bud" Adams, Jr. pledges \$600,000 over three years for scholarship program that provides money for college for one student-athlete from every high school in Tennessee.

September 6 – Through his foundation, quarterback Steve McNair organizes a relief drive for victims of Hurricane Katrina. Titans fans respond in droves, arriving at LP Field to fill over 20 tractor trailers worth of goods to be sent to the Gulf Coast region.

September 18 – Titans General Manager Floyd Reese becomes the first GM in team history to record 100 wins as the Titans defeat the Ravens by a score of 25-10.

October 9 – Head Coach Jeff Fisher becomes the 34th coach in NFL history and the first in franchise history to notch 100 wins as the Titans win at Houston by a score of 34-20. Also in the game, quarterback Steve McNair became the 49th player in NFL history and second player in franchise history to reach 25,000 career passing yards.



Eddie George salutes the fans following his final home game as a Titan.

HISTORICAL HIGHLIGHTS

2006

February 12 – Titans defensive end Kyle Vanden Bosch plays in his first career Pro Bowl. In his first season with the Titans, Vanden Bosch finished fourth in the NFL with 12.5 sacks, the most by a team member since 1999. **February 24** – K.S. "Bud" Adams, Jr. is inducted into the Tennessee Sports Hall of Fame.

March 13-15 – After a delay to the start of the NFL year due to collective bargaining talks between the league and the NFL Players Association, the Titans strike quickly in the initial days of free agency. They agree to terms with four veteran unrestricted free agents – linebacker David Thornton (Indianapolis), wide receiver David Givens (New England), center Kevin Mawae (N.Y. Jets) and safety Chris Hope (Pittsburgh) – within a three day span.

April 29 – Titans select quarterback Vince Young out of the University of Texas with the third overall pick in the 2006 NFL Draft.

June 6 – Titans and Louisiana Pacific Corporation reach an agreement on a new naming rights sponsorship that calls for the team's home stadium to be named LP Field. LP obtains the naming rights for 10 years.

June 9 – Titans trade quarterback Steve McNair to the Baltimore Ravens in exchange for a fourth-round draft choice in 2007.

June 14 – Offensive tackle Brad Hopkins announces his retirement from the NFL. Hopkins retires after playing in 194 games, the third-most in franchise history at the time (Matthews, Bethea). His 188 starts were the second-most in team history for an offensive lineman (Matthews).

July 29 - Titans sign first-round pick, QB Vince Young.

August 26 – Steve Underwood promoted to Senior Executive Vice President/Chief Operating Officer.

August 5 – Former Houston Oilers QB Warren Moon is inducted into the Pro Football Hall of Fame.

November 26 – Trailing 21-0 entering the fourth quarter, Vince Young leads the Titans to 24 unanswered points, posting the largest comeback by a rookie QB in NFL history. Rob Bironas' 49-yard field goal caps the stunning victory over the Giants at LP Field.

December 3 – Rob Bironas kicks franchise-long 60-yard field goal to beat the Colts, 20-17, at LP Field. The 60-yarder tied Steve Cox and Morten Andersen for the fourth-longest field goal in NFL history.

December 10 – Vince Young returns to his hometown and runs for a 39-yard touchdown in overtime to defeat the Texans, 26-20, at Reliant Stadium.

December 31 – Titans exercise 2007 option on head coach Jeff Fisher's contract.

2007

January 3 – Vince Young named the Associated Press Offensive Rookie of the Year.

 ${\bf January~5}$ – After 13 seasons at the helm, Floyd Reese resigns as general manager of the Titans.

February 1 - Vince Young named Diet Pepsi NFL Rookie of the Year.

February 3 – Former offensive lineman Bruce Matthews becomes the first franchise player that wore the Titans uniform to be voted into the Pro Football Hall of Fame.

February 10 – Vince Young becomes the first rookie quarterback in NFL history to play in the Pro Bowl.

February 12 – Titans name former Oilers safety Mike Reinfeldt the team's new General Manager.

February 28 – Vincent Marino hired from NFL office as Senior Director of Football Administration.

April 10 - NFL suspends Adam "Pacman" Jones for 2007 season.

April 28 – Titans select Texas DB Michael Griffin with the 19th overall pick in the NFL Draft.

August 4 – Bruce Matthews inducted into Pro Football Hall of Fame.

August 4 – NFL Commissioner Roger Goodell visits Titans training camp.

September 24 – Keith Bulluck intercepts a career-high three passes as the Titans cruise to a 31-14 victory at New Orleans on Monday Night Football.

October 21 – Rob Bironas kicks an NFL-record eight field goals, including a game-winning 29-yarder, as the Titans defeat the Houston Texans 38-36 at Reliant Stadium.

December 30 – Titans win last three regular season games, including a 16-10 victory at Indianapolis in the season finale to clinch the AFC's final playoff spot and the team's first postseason berth since 2003.

2008

January 6 – Vince Young becomes the youngest quarterback in franchise history to start in playoffs as the Titans fall 17-6 at San Diego in an AFC Wild Card game.

January 15 - Titans release offensive coordinator Norm Chow of his duties.

January 17 – Titans hire Mike Heimerdinger as offensive coordinator.

February 10 – Albert Haynesworth, Kyle Vanden Bosch and Rob Bironas play in Pro Bowl.

February 20 - Titans use franchise tag on DT Albert Haynesworth.

March 6 - Titans sign former Eagles DE Jevon Kearse as unrestricted free agent.

March 27 – Veteran guard Benji Olson announces retirement after 10 NFL seasons.

April 5 - Titans unveil new logo to celebrate team's 10th anniversary.

April 17 - Titans hold press conference honoring retirement of former franchise QB Steve McNair.

April 26 – Titans select East Carolina RB Chris Johnson with first pick (24th overall) in NFL Draft.

April 26 – Titans trade CB Pacman Jones to Dallas Cowboys for fourth-round draft pick and additional considerations (resulted in 4th-round pick in 2009 from Titans to Cowboys).

July 25 – The Titans reach a one-year contract agreement with franchised free agent defensive tackle Albert Haynesworth.

September 7 – On the same day Titans owner K.S. "Bud" Adams, Jr. is added to the Titans/Oilers Hall of Fame, he unveils a Titans/Oilers Ring of Honor at LP Field during the season opener against Jacksonville. The initial members of the Ring of Honor include Adams, Elvin Bethea, George Blanda, Earl Campbell, Mike Holovak, Ken Houston, Mike Munchak, Jim Norton, Warren Moon and Bruce Matthews.

September 21 – Cornerback Cortland Finnegan sets a club record with a 99-yard INT return for a TD in a win against the Houston Texans.

September 28 – A 30-17 victory over the Minnesota Vikings at LP Field gives the Titans four consecutive wins to open the season for the first time in franchise history.

October 19 – In a 34-10 victory at Kansas City, the Titans set a franchise rushing record with 332 rushing yards, including 168 yards by Chris Johnson and 149 yards by LenDale White.

October 27 – At halftime of a Monday night game against the Colts at LP Field, the Titans induct Steve McNair, Eddie George and Frank Wycheck to the Titans/Oilers Hall of Fame and the Ring of Honor.

November 2 – On a day in which the Titans win in overtime against the Green Bay Packers, the club celebrates its 100th consecutive sellout at LP Field, including every preseason, regular season and playoff game from the time the stadium opened in 1999.

November 16 – With a 24-14 win at Jacksonville, the Titans win their 10th consecutive game to open the 2008 season and their 13th consecutive regular season game dating back to the last three regular season games of 2007.

November 27 – At Detroit on Thanksgiving, the Titans defeat the Lions 47-10, the team's seventh-highest margin of victory of all-time and Detroit's highest margin of defeat on Thanksgiving.

December 7 – The Titans clinch the AFC South title with a 28-9 victory over the Cleveland Browns at LP Field. It is the ninth division crown in club history.

December 16 – Six Titans are selected to the Pro Bowl – center Kevin Mawae, left tackle Michael Roos, running back Chris



Jevon Kearse celebrates the Titans' 10-0 start in 2008.

Johnson, defensive tackle Albert Haynesworth, safety Chris Hope and

HISTORICAL HIGHLIGHTS

cornerback Cortland Finnegan. Additionally, quarterback Kerry Collins and safety Michael Griffin are named to the roster at a later date as alternates. **December 31** – The Titans defeat the Pittsburgh Steelers 31-14 to secure home-field advantage throughout the AFC Playoffs and tie the franchise record for most regular season wins (13).

2009

February 1 – Nancy Adams, co-owner, vice chairman of the board and wife of K.S. "Bud" Adams, Jr., passes away in Houston at the age of 84.

February 12 – Chuck Cecil is elevated from secondary coach to defensive coordinator, replacing Jim Schwartz, who was hired as head coach by the Detroit Lions.

April 1 – The Titans unveil a new logo to celebrate the club's 50th season, incorporating the Oilers' oil derrick logo with the fireball logo and the number 50.

March 2 - The Titans sign unrestricted free agent wide receiver Nate Washington from the Pittsburgh Steelers.

April 25 – The Titans select Rutgers WR Kenny Britt with the 24th overall selection in the 2009 NFL Draft, the first of 11 Titans draft choices.

July 4 - Former Titans quarterback Steve McNair is shot and killed in Nashville

July 8-9 – The Titans open LP Field to the public for fans to pay their respects to Steve McNair. On July 9, a memorial service is held at Mt. Zion Baptist Church in Whites Creek, Tenn.

July 11 – After a funeral service at Reed Green Coliseum in Hattiesburg, Miss., Steve McNair's body is laid to rest at Griffith Cemetery, approximately 20 miles from his home in Mt. Olive, Miss.

August 3 – The Titans celebrate the 50th anniversary (Aug. 3, 1959) of K.S. "Bud" Adams, Jr.'s announcement of Houston's entry in the American Football League.

August 6 – The Titans announce that they will wear a "9" helmet sticker during the season to honor the late Steve McNair. The sticker appears on the back of the helmet and remains in place throughout the entire 2009 season.

August 9 – In a 21-18 Hall of Fame Game victory over the Buffalo Bills in Canton, Ohio, the Titans debut their 50th anniversary "legacy" uniforms. They wear the uniforms a total of four times in 2009.

October 18 – The Titans suffer the worst loss in franchise history at New England, losing 59-0 in their sixth consecutive loss to open the season. After a bye the next week, they win five consecutive games and finish at 8-8, becoming the only team in NFL history to win more than six games after starting the season at 0-6.

November 1 – At LP Field, Chris Johnson rushes for 228 yards in a victory over the Jacksonville Jaguars to set a new franchise single-game rushing record.

November 29 – Quarterback Vince Young leads a 99-yard drive in the final minutes of a game against the Arizona Cardinals to give the Titans a 20-17 win at LP Field. Young connects with rookie wide receiver Kenny Britt on a 10-yard touchdown pass as time expires.

2010

January 3 – With a 134-yard rushing performance in the season finale at Seattle, running back Chris Johnson becomes the sixth player in NFL history to reach 2,000 rushing yards in a season. Totaling 2,006 yards on 358 carries, he joined Eric Dickerson, Jamal Lewis, Barry Sanders, Terrell Davis and O.J. Simpson as the only players to accomplish the feat. He also set a new team single-season rushing record (Earl Campbell), and he became the NFL's new single-season leader in total yards from scrimmage (2,509), surpassing Marshall Faulk's former record. The Titans defeat the Seahawks 17-13.

January 13 – Running back Chris Johnson is named Associated Press NFL Offensive Player of the Year.

February 18 – The Titans' all-time leading punter, Craig Hentrich, announces his NFL retirement.

April 22 – The Titans select Georgia Tech defensive end Derrick Morgan with the 16th overall pick in the NFL Draft.

October 24 – The Titans open the season with a 5-2 start after defeating the Philadelphia Eagles 37-19. Wide receiver Kenny Britt amasses the fifth-

most receiving yards in franchise history with 225 yards on a career-high seven receptions with three touchdowns.

November 21 – Marc Mariani returns a punt 87 yards for a touchdown against Washington becoming just the second Titans/Oilers player to record a punt return and a kickoff return for touchdowns in the same regular season.



Johnson poses with offensive players and coaches after becoming just the sixth player in NFL history to reach 2,000 yards rushing in a season.

2011

January 21 – The Titans release defensive coordinator Chuck Cecil of his duties.

January 28 – The Titans and head coach Jeff Fisher agree to part ways. **February 7** – The Titans name Mike Munchak the 16th head coach in franchise history.

February 8 – The Titans release offensive coordinator Mike Heimerdinger of his duties.

February 12 – The Titans hire Jerry Gray as defensive coordinator.

February 15 – The Titans hire Chris Palmer as offensive coordinator.

March 4 – The Collective Bargaining Agreement between the NFL and the Players Association expires.

March 11 – NFL players are locked out of team facilities due to the collective bargaining stalemate between the clubs and NFL Players Association.

April 28 – The Titans select Washington quarterback Jake Locker with the eighth overall pick in the NFL Draft.

July 25 - The lockout ends after a new CBA is reached.

July 28 – The Titans terminate quarterback Vince Young's contract.

July 29 – On the day players report to training camp, the Titans sign unrestricted free agent quarterback Matt Hasselbeck. In total, within a week of the lockout ending, the Titans sign contracts with nine draft choices, 14 rookie free agents, three restricted free agents and eight unrestricted free agents.

September 1 – The Titans and Chris Johnson agree to terms on a new, multi-year contract, ending the running back's holdout.

September 18 – Mike Munchak notches his first victory as a head coach as the Titans defeat the Baltimore Ravens 26-13 at LP Field.

October 19 – The Titans and Nashville Mayor Karl Dean announce proposed renovation plans for LP Field, including much larger and sharper video screens, a greatly enhanced sound system, elevators to provide service for upper deck seat holders, and general improvements to LP Field infrastructure. The team announces that the improvements would not require new revenues, but instead will be covered by user fees already being collected.

December 7 – Metro Council approves a bond issuance of up to \$28 million to finance renovations at LP Field.

2012

January 1 - With a 23-22 victory in the season finale at Houston, the franchise records its 400th all-time win in the regular season and

HISTORICAL HIGHLIGHTS

playoffs, all under the ownership of K.S. "Bud" Adams, Jr. In the victory, Matt Hasselbeck eclipses 3,500 passing yards on the season and Nate Washington reaches the 1,000-yard receiving mark. Additionally, Chris Johnson records 1,000 rushing yards for the fourth consecutive season.

January 18 – The Titans elevate Mike Reinfeldt to senior executive vice president/chief operating officer and Ruston Webster to executive vice president/general manager. Lake Dawson is promoted to vice president of player personnel.

February 4 – Titans Owner K.S. "Bud" Adams, Jr. is named the first winner of the NFL's Salute To Service Award. Adams is recognized at the NFL Honors event for his outstanding efforts in supporting U.S. service members and veterans.

March 5 – The Titans use the franchise tag on safety Michael Griffin, who was scheduled to become an unrestricted free agent on March 13.

April 26 – The Titans select Baylor wide receiver Kendall Wright with the 20th overall pick in the 2012 NFL Draft.

June 19 – The Titans reach an agreement with franchise player Michael Griffin on a long-term contract.

July 30 – Wide receiver O.J. Murdock is found dead in Tampa, Fla., of a self-inflicted wound.

August 3 – Former Titans linebacker Keith Bulluck announces his retirement from the NFL during a press conference at Baptist Sports Park. September 23 – In a 44-41 overtime victory over the Detroit Lions, the Titans become the first team in NFL history to score five touchdowns of 60 yards or longer in a game, reaching the end zone on a punt return by Tommie Campbell, a kickoff return by Darius Reynaud, a fumble return by Alterraun Verner and touchdown receptions by Jared Cook and Nate Washington. Locker passes for 378 yards in his first career win as a starter. November 26 – The Titans dismiss offensive coordinator Chris Palmer and name quarterbacks coach Dowell Loggains as the new offensive coordinator.

December 17 – In a 14-10 victory over the New York Jets on *Monday Night Football*, Chris Johnson sets a franchise record with a 94-yard touchdown run.

December 30 – The Titans defeat the Jacksonville Jaguars 38-20 and become the first team in NFL history with two punt return touchdowns (both by Darius Reynaud) and two interception return touchdowns (both by Zach Brown) in the same game. They also become only the second team in NFL history with four total return touchdowns in a game.

December 31 – Mike Reinfeldt is dismissed as senior executive vice president/chief operating officer.

2013

February 2 – Former Oilers defensive tackle Curley Culp is selected for enshrinement in the Pro Football Hall of Fame.

March 14 – The Titans sign tight end Delanie Walker as an unrestricted free agent from the San Francisco 49ers.

April 1 - Former Oilers head coach Jack Pardee passes away.

July 11 – Titans team headquarters is renamed Saint Thomas Sports Park after Saint Thomas Hospital announces it is renaming its Baptist Hospital properties.

October 18 - Former Oilers head coach Bum Phillips passes away.

October 21 – At his home in Houston, Titans Founder, Owner, Chariman of the Board, President and CEO K.S. "Bud" Adams, Jr. passes away from natural causes at the age of 90. Called a "pioneer and innovator" by NFL Commissioner Roger Goodell upon his death, Adams was in his 54th year leading the organization.

October 28 - K.S. "Bud" Adams, Jr. is entombed at Forest Park Westheimer Cemetery in Houston.

October 29 – The Titans announce Tommy Smith will be team president and chief executive officer; Susie Adams Smith and Amy Adams Hunt will serve as co-chairpersons; and Kenneth Adams IV will join the Titans board as a director.

2014

January 4 – The Titans and head coach Mike Munchak agree to part ways.

January 13 – San Diego Chargers offensive coordinator and former

Arizona Cardinals head coach Ken Whisenhunt is hired as the 17th head coach in Titans/Oilers history.

April 4 - The Titans release running back Chris Johnson.

May 8 - The Titans select Michigan tackle Taylor Lewan with the 11th overall pick in the 2014 NFL Draft.

2015

March 20 – President and CEO Tommy Smith announces he is retiring from that role. The Titans begin the search process for a new team CEO/president and install Steve Underwood as interim president.

April 30 – The Titans select Oregon quarterback Marcus Mariota with the second overall pick in the 2015 NFL Draft.

June 25 – The Titans and Nissan announce a 20-year agreement to rename the team's home venue Nissan Stadium.

September 1 – Following a bout with cancer, 85-year-old Titans scout C.O. Brocato dies. Brocato spent 40 years with the organization after joining the club in 1975.

September 13 – Quarterback Marcus Mariota makes his regular season debut, completing 13 of 15 passes for 209 yards with four touchdowns and no interceptions (158.3 passer rating). He becomes the second rookie in NFL history to throw four touchdown passes in a season opener, joining Fran Tarkenton (1961).

November 3 – The Titans relieve head coach Ken Whisenhunt of his duties and name assistant head coach/tight ends Mike Mularkey as interim head coach for the remainder of the season.

2016

January 4 – The Titans relieve general manager Ruston Webster of his duties. Steve Underwood is named as the team's president and chief executive officer on a permanent basis, with the interim tag removed from his title.

January 14 – The Titans hire Tampa Bay Buccaneers director of player personnel Jon Robinson as general manager.

January 16 – Mike Mularkey is named as the 18th head coach in franchise history, taking over the role after serving the final nine games of 2015 as the interim head coach.

April 14 – Two weeks prior to the 2016 NFL Draft, the Titans trade the first overall pick to the Los Angeles Rams. The Titans also deal a fourth-round pick and a sixth-round pick in the deal. In exchange, the Titans receive a first-round pick (15th overall), a pair of second-round picks and a third-round pick in 2016, plus the Rams' 2017 first- and third-rounders.

December 20 – Running back DeMarco Murray, tight end Delanie Walker, tackle Taylor Lewan, outside linebacker Brian Orakpo and defensive tackle Jurrell Casey are named to the Pro Bowl, giving the Titans five or more Pro Bowl selections for the first time since 2008.

2017

January 5 – Jon Robinson is promoted to executive vice president/general manager.

April 27 – The Titans select wide receiver Corey Davis (fifth overall) and cornerback Adoree' Jackson (18th overall) in the first round of the 2017 NFL Draft, marking the first time the team makes two picks in the first round since 1987.

December 19 – Defensive tackle Jurrell Casey, punter Brett Kern and tackle Taylor Lewan are named to the Pro Bowl. Safety Kevin Byard, special teamer Brynden Trawick and tight end Delanie Walker are later named to the squad, giving the Titans five or more Pro Bowl selections in consecutive seasons.

December 31 – The Titans clinch their 22nd playoff berth in franchise history with a 15-10 victory over the Jacksonville Jaguars in the regular season finale at Nissan Stadium.

2018

January 6 – The Titans open the NFL postseason with a 22-21 win over the Kansas City Chiefs at Arrowhead Stadium, giving the franchise its first postseason win since Jan. 3, 2004. After the Titans trailed 21-3 at the start of the second half, their victory tied for the second-largest comeback by a road team in NFL playoff history.

HISTORICAL HIGHLIGHTS



Controlling owner Amy Adams Strunk, along with current and former Titans players, unveiled the team's new uniforms on April 4, 2018.

January 15 – The Titans and head coach Mike Mularkey agree to part ways.

January 20 – Houston Texans defensive coordinator Mike Vrabel is hired as the 19th head coach in Titans/Oilers history.

February 3 – Former Oilers outside linebacker Robert Brazile is elected to the Pro Football Hall of Fame (inducted Aug. 4, 2018).

April 4 – In downtown Nashville, the Titans unveil new uniforms in front of an estimated audience of 15,000-20,000 fans. The event marked the first significant uniform alterations for the club since 1999.

May 23 - In Atlanta at the annual Spring League Meeting, the NFL announces that the 2019 NFL Draft will take place in Nashville.

September 9 – The Titans and Dolphins open the 2018 season with a seven-hour, 10-minute contest, the longest NFL game since the 1970 merger. The game features two separate lightning delays that totaled three hours and 59 minutes.

October 21 – The Titans travel to London to face the Los Angeles Chargers at Wembley Stadium. The contest marks the franchise's first regular season game at an overseas location.

December 6 – Running back Derrick Henry sets a franchise record with 238 rushing yards and ties a franchise mark with four rushing touchdowns, including an NFL-record-tying 99-yard rushing score against Jacksonville. **December 20** – Defensive tackle Jurrell Casey, punter Brett Kern and tackle Taylor Lewan are named to the Pro Bowl.

2019

February 2 – Former Titans center Kevin Mawae is elected to the Pro Football Hall of Fame (inducted Aug. 3, 2019).

April 25-27 – The 2019 NFL Draft is held in downtown Nashville. Nashville shatters a draft record with more than 600,000 fans attending during the three-day event and sets another draft record with more than 47.5 million television viewers. For the city of Nashville, the event generated a record \$133 million in direct spending, a 79 percent increase over the previous draft in Dallas (\$74 million). The economic impact was another record-breaker at \$224 million, also a 79 percent increase over the \$125 million in 2018.



The 2019 NFL Draft was held in downtown Nashville

April 25 – The Titans select Mississippi State defensive lineman Jeffery Simmons with the 19th overall pick in the first round of the 2019 NFL Draft. **June 12** – Titans controlling owner Amy Adams Strunk announces that the franchise will retire Steve McNair's No. 9 jersey and Eddie George's No. 27 jersey.

July 30 – Titans controlling owner Amy Adams Strunk announces \$450,000 in grant funding to 10 local non-profit organizations in the spaces of education, African American history and culture, social justice, diversionary and re-entry programs, immigrant outreach and domestic violence and sexual assault. The National Museum of African American Music and the NAACP Freedom Fund each receive \$100,000 grants.

September 15 – During a halftime ceremony in a game against the Indianapolis Colts, the Titans retire Steve McNair's No. 9 jersey and Eddie George's No. 27 jersey.

November 13 – The Titans announce plans to begin a 60,000-square-foot expansion of Saint Thomas Sports Park, nearly doubling the footprint of the team's headquarters in Nashville.

December 13 – The Titans hold a groundbreaking ceremony for the expansion of Saint Thomas Sports Park. Controlling owner Amy Adams Strunk is joined by Tennessee Governor Bill Lee and U.S. Senators Lamar Alexander and Marsha Blackburn.

December 29 – The Titans conclude the 2019 season with a 35-14 victory at Houston. They finish the regular season 9-7 and clinch a wild card playoff berth. Derrick Henry rushes for 211 yards (fifth-most in franchise history) and three touchdowns, and in the process, he captures the 2019 NFL rushing title with 1,540 rushing yards. A.J. Brown's 124 yards in the game make him the franchise's third 1,000-yard rookie receiver (Bill Groman and Ernest Givins).

2020

January 4 – The Titans defeat the New England Patriots 20-13 in a wild card game. Derrick Henry rushes for 182 yards to set a new franchise postseason record.

January 11 – The Titans defeat the Baltimore Ravens 28-12 in a divisional playoff game. Derrick Henry rushes for 195 yards to establish a franchise postseason record for the second consecutive week.

January 19 – The Titans play at Kansas City in their first AFC Championship Game since Jan. 19, 2003. Their playoff run comes to an end with a 35-24 loss to the Chiefs.

March 4 – The Titans Foundation and controlling owner Amy Adams Strunk announce a donation of \$1 million to The Community Foundation of Middle Tennessee following the devastation of an EF-3 tornado that swept through the region on the night of March 2-3. The NFL Foundation also contributes \$250,000. On March 6, Titans players and staff members volunteer with the cleanup and relief effort in Nashville.

March 15 – A new collective bargaining between the NFL and NFL Players Association is ratified. The agreement runs through the 2030 season.

March 15 – The Titans announce a multi-year contract extension with quarterback Ryan Tannehill.

March 16 - The NFL announces the postponement of all in-person offseason programs in response to the coronavirus pandemic. Teams are later given the option of conducting virtual offseason programs but are prohibited from gathering at team facilities for the duration of the offseason.
 March 16 - The Titans place the franchise tag on running back Derrick

Henry and later come to terms on a long-term contract agreement.

April 23 – The 2020 NFL Draft is held in a virtual setting with all team personnel and draftees at their own homes due to the COVID-19 pandemic. **May 8** – The Titans elevate Burke Nihill to team president/CEO after Steve Underwood announces his retirement from a full-time role.

June 11 – Titans controlling owner Amy Adams Strunk adds her voice and the voice of the organization to support the peaceful protests calling for equality and denouncing racism in the wake of the death of George Floyd. "Hearts, minds and institutions need to change throughout our country," she says. "Those who face racism need to be heard, and more importantly, understood by those who haven't listened before ... Hearing our players and coaches speak over the last two weeks has been constructive to this vital discussion. I support our players using peaceful protests and their platforms to advance us as a nation. I would encourage those who

HISTORICAL HIGHLIGHTS



haven't thought about these issues before to understand the pain, anger and frustration of the black community. Black lives matter. We should all agree on that."

July 25 - The NFL cancels all 2020 preseason contests and modifies all team's training camps because of safety protocols involving the COVID-19 pandemic. However, the 2020 regular season starts as scheduled.

October 13 - The Titans defeat the Buffalo Bills 42-16 at Nissan Stadium in the NFL's second Tuesday game since 1946. Positive COVID-19 test results force the Titans to close their headquarters on Tuesday, Sept. 29, and reschedule their game with the Pittsburgh Steelers. The facility does not reopen until Saturday, Oct. 10. Following just three days of in-person activities, the Titans take the field against the previously unbeaten Bills and win convincingly. At the time of the Bills game, the Titans had eight players on their reserve/COVID-19 lists, including five from their active/inactive roster. At the outbreak's peak, there were a total of 14 players on the reserve/COVID-19 lists.

December 18 - The Titans and the City of Nashville announce that they are engaged in formal discussions regarding the future of Nissan Stadium. The discussions aim to secure the Titans' future in Nashville and facilitate the creation of a new Nashville neighborhood surrounding the facility.

2021

January 3 - The Titans clinch the AFC South division crown with a 41-38 victory over the Houston Texans after practice squad call-up kicker Sam Sloman bounces a 37-yard field goal attempt off the right upright and through as time expires in regulation. It gives the Titans their first AFC South championship since 2008. In the victory, Derrick Henry captures his second consecutive NFL rushing title after posting a franchise-record 250 rushing yards. He accumulates 2,027 rushing yards on the 2020 season, making him just the eighth player in NFL history to reach the 2,000-yard rushing mark.

February 6 – Running back Derrick Henry is named Associated Press NFL Offensive Player of the Year.

June 6 – The Titans acquire wide receiver Julio Jones in a trade with the Atlanta Falcons. The Titans send a 2022 second-round pick and a conditional 2023 fourth-round selection to Atlanta in exchange for Jones and a 2023 sixth-round pick.

September 26 - The Titans induct former Oilers coach O.A. "Bum" Phillips into the franchise's Ring of Honor. Phillips was the personification of the 'Luv Ya Blue Era' as the head coach of the Oilers for six seasons (1975-80). Upon leaving the organization, he owned a .608 winning percentage (59-38), the best at that time by any Oilers head coach with at least two full seasons.

November 21 - The Titans induct former head coach Jeff Fisher and former general manager Floyd Reese into the franchise's Ring of Honor. Fisher is the winningest coach in franchise history, amassing 147 wins from 1994-2010 and the team's only Super Bowl appearance following the 1999 season. Reese had a 21-year run (1986-2006) with the Oilers/Titans as a coach and executive and is the winningest general manager in franchise history.

2022

January 2 - The Titans defeat the Miami Dolphins 34-3 at Nissan Stadium, clinching their second consecutive AFC South division title. It marks the organization's first back-to-back division titles since the Oilers won the AFL Eastern division each season from 1960 to 1962.

January 9 - The Titans finish the 2021 regular season with a 28-25 victory at Houston and in the process earned the No. 1 seed in the AFC playoffs for the first time since 2008. The Titans set an NFL record for a non-strike year by using 91 total players in 2021.

February 10 - Mike Vrabel is named the Associated Press NFL Coach of the Year, becoming the franchise's first head coach to accomplish the feat. He also earned NFL Coach of the Year honors from the Pro Football Writers of America, Sporting News, 101 Awards and the NFL on FOX Awards.

April 28 - During the first round of the 2022 NFL Draft, the Titans trade wide receiver A.J. Brown to the Philadelphia Eagles in exchange for a first-round pick (18th overall) and a third-round pick (101st overall).

October 18 - Former Titans tight end Delanie Walker announces his retirement at Nissan Stadium. He finishes his career as a three-time Pro Bowl selection (2015-17), four-time captain and two-time Walter Payton NFL Man of the Year nominee (2013, 2015).

October 20 - At Tennessee State University, the Titans announce a new community benefits platform with 16 local and regional organizations. The



ONE Community platform includes multi-faceted programs to reach many of Nashville's most underserved communities with a focus on three areas: Opportunity, Neighborhoods and Education.

October 30 - At Houston, running back Derrick Henry rushes for 219 yards and two touchdowns, giving him 75 total career touchdowns to break Eddie George's franchise record (74).

December 6 - The Titans part ways with general manager Jon Robinson. Vice president of player personnel Ryan Cowden will lead the player personnel department for the remainder of the 2022 season.

2023

January 18 - Former San Francisco 49ers director of player personnel Ran Carthon is hired as the 14th general manager in franchise history.

January 31 - The Titans announce that a monofilament, synthetic turf playing surface will be installed at Nissan Stadium, citing a review of both injury data and the growth patterns of natural grass in the region leading to the decision.

February 24 - The Titans and Nashville Mayor John Cooper submit an agreement for approval by the Nashville Metro Council to build a new, enclosed stadium on Nashville's East Bank.

April 11 - The Titans announce a multi-year contract extension with defensive tackle Jeffery Simmons.

April 26 - The Titans receive final approval from the Metropolitan Nashville Council with a 26-12 vote to move forward with plans to build a new, enclosed stadium set on Nashville's East Bank. The stadium agreement includes a new 30-year lease and non-relocation pact between the Titans and the Nashville Sports Authority. The terms remove the previous obligation of Nashville's General Fund to maintain and upgrade the

HISTORICAL HIGHLIGHTS

stadium and return 66 acres of land to the City of Nashville previously restricted by parking lots through 2039. The team will contribute nearly \$48 million over the life of the lease to the Nashville Needs Impact Fund, a fund directed by the Metro Council to support city needs such as public education, public transit, affordable housing, and several other areas. The new stadium, estimated at 1.75 million square feet with a seating capacity of approximately 60,000, is anticipated to bring in year-round major events; will host Tennessee State University home football games, extending the long-standing partnership between TSU and the Titans; and include a 12,000 square foot community space to host classes for local schools, job trainings, and other community events. The Titans are responsible for \$840 million of stadium funding and any cost overruns. The State of Tennessee will contribute \$500 million, and the remaining \$760 million of the \$2.1 billion budget will come from revenue bonds issued by the Metro Sports Authority to be repaid through a one-percent increase in Davidson County's hotel occupancy tax, in-stadium sales tax, 50 percent of sales tax from future development of the stadium's campus, rent paid by the team, and a pre-existing ticket tax of three dollars per ticket sold that will carry over to the new building. The stadium budget includes stadium-related infrastructure required to open the building.

June 1 - Titans all-time leading punter Brett Kern announces his NFL retirement at Ascension Saint Thomas Sports Park. At the time of his retirement, he ranks as the franchise's all-time career leader in punts (923), gross punting average (45.9 yards), net punting average (40.8) and punts placed inside the 20 (373), and his 197 career games played with the team ranks third in club history behind Bruce Matthews (296) and Elvin Bethea (210)

December 17 - The Titans induct Billy "White Shoes" Johnson into the franchise's Ring of Honor.

HOME/AWAY WIN-LOSS RECORDS

	ı	REGULA HOME	AR SEA					REGULA ROAD	AR SEAS	
Year	W	L	Т	Pct.		Year	W	L	Т	Pct.
1960	6	1	0	.857		1960	4	3	0	.571
1961	6	1	0	.857		1961	4	2	1	.643
1962	6	1	0	.857		1962	5	2	0	.714
1963	4	3	0	.571		1963	2	5	0	.286
1964	3	4	0	.429		1964	1	6	0	.143
1965	3	4	0	.429		1965	1	6	0	.143
1966	3	4	0	.429		1966	0	7	0	.000
1967	5	2	0	.714		1967	4	2	1	.643
1968	3	4	0	.429		1968	4	3	0	.571
1969	4	2	1	.643		1969	2	4	1	.357
1970	1	6	0	.143		1970	2	4	1	.357
1971	3	3	1	.500		1971	1	6	0	.143
1972	1	6	0	.143		1972	0	7	0	.000
1973	0	7	0	.000		1973	1	6	0	.143
1974	3	4	0	.429		1974	4	3	0	.571
1975	5	2	0	.714		1975	5	2	0	.714
1976	3	4	0	.429		1976	2	5	0	.286
1977	5	2	0	.714		1977	3	4	0	.429
1978	5	3	0	.625		1978	5	3	0	.625
1979	6	2	0	.750		1979	5	3	0	.625
1980	6	2	0	.750		1980	5	3	0	.625
1981	5	3	0	.625		1981	2	6	0	.250
1982	1	4	0	.200		1982	0	4	0	.000
1983	2	6	0	.250		1983	0	8	0	.000
1984	2	6	0	.250		1984	1	7	0	.125
1985	4	4	0	.500		1985	1	7	0	.125
1986	4	4	0	.500		1986	1	7	0	.125
1987	5	2	0	.714		1987	4	4	0	.500
1988	7	1	0	.875		1988	3	5	0	.375
1989	6	2	0	.750		1989	3	5	0	.375
1990	6	2	0	.750		1990	3	5	0	.375
1991	7	1	0	.875		1991	4	4	0	.500
1992	5	3	0	.625		1992	5	3	0	.625
1993	7	1	0	.875		1993	5	3	0	.625
1994	2	6	0	.250		1994	0	8	0	.000
1995	3	5	0	.375		1995	4	4	0	.500
1996	2	6 2	0	.250		1996	6 2	2	0	.750
1997 1998	6 3	5	0 0	.750 .375		1997 1998	5	6 3	0 0	.250 .625
	8			1.000			5	3	0	
1999 2000	<u>8</u>	<u>0</u>	0	.875		1999 2000	<u>5</u> 6		0	.625 .750
2000	3	5	0	.375		2000	4	4	0	.500
2001	_	_	_				_	_	_	
2002	6 7	2 1	0	.750 .875		2002 2003	5 5	3 3	0	.625 .635
2003	2	6	0	.250		2004	3	5	0	.375
2005	3	5	0	.375		2005	1	7	0	.125
2006	4	4	0	.500		2005	4	4	0	.500
2007	5	3	0	.625		2007	5	3	0	.625
2007	7	1	0	.875		2008	6	2	0	.750
2009	5	3	0	.625		2009	3	5	0	.375
2010	3	5	0	.375		2010	3	5	0	.375
2011	5	3	0	.625		2011	4	4	0	.500
2012	4	4	0	.500		2012	2	6	0	.250
2013	3	5	0	.375		2013	4	4	0	.500
2014	1	7	0	.125		2014	1	7	0	.125
2015	1	7	0	.125		2015	2	6	0	.250
2016	5	3	0	.625		2016	4	4	0	.500
2017	6	2	0	.750		2017	3	5	0	.375
2018	6	2	0	.750		2018*	3	5	0	.375
2019	4	4	0	.500		2019	5	3	0	.625
2020	5	3	0	.625		2020	6	2	0	.750
2021	7	2	0	.778		2021	5	3	0	.625
2022	3	5	0	.375		2022	4	5	0	.444
2023*	4	4	0	.500		2023	1	6	0	.143
Totals:	272	217	2	.556		Totals:	203	283	4	.418
HISE TOTA	I S (DEC	III AD G			**	018 includes a r			A Char	ann at M

ALL-TIME FRANCHISE TOTALS (REGULAR SEASON ONLY) $W \qquad \qquad L \qquad \qquad T \qquad \text{Pct.}$

*2018 includes a road loss to the L.A. Chargers at Wembley Stadium in London, U.K *2023 includes a home loss to the Baltimore Ravens at Tottenham Hot Spur Stadium in London, U.K.

Totals: 475 500 6 .487

MONTH-BY-MONTH WIN-LOSS RECORDS

YEAR	AUG.	SEPT.	OCT.	NOV.	DEC.	JAN.	TOTAL
1960	0-0	2-1	3-1	3-1	2-1	0-0	10-4
1961	0-0	1-1	2-2-1	4-0	3-0	0-0	10-3-1
1962	0-0	2-1	2-2	4-0	3-0	0-0	11-3
1963	0-0	2-2	3-1	1-2	0-3	0-0	6-8
1964	0-0	2-1	0-4	0-5	2-0	0-0	4-10
1965	0-0	2-1	2-2	0-4	0-3	0-0	4-10
1966	0-0	2-2	1-3	0-3	0-3	0-0	3-11
1967	0-0	1-2	3-0-1	2-1	3-1	0-0	9-4-1
1968 1969	0-0 0-0	1-3 2-1	2-2 2-2	2-2 1-2-2	2-0 1-1	0-0 0-0	7-7 6-6-2
1970	0-0	1-1	1-2-1	1-4	0-3	0-0	3-10-1
1971	0-0	0-2	1-3-1	0-4	3-0	0-0	4-9-1
1972	0-0	0-2	1-4	0-4	0-3	0-0	1-13
1973	0-0	0-3	0-4	1-3	0-3	0-0	1-13
1974	0-0	1-2	1-3	3-1	2-1	0-0	7-7
1975	0-0	2-0	3-1	2-3	3-0	0-0	10-4
1976	0-0	2-1	2-2	1-4	0-2	0-0	5-9
1977	0-0	2-0	1-4	3-1	2-1	0-0	8-6
1978	0-0	2-2	3-2	4-0	1-2	0-0	10-6
1979	0-0	4-1	2-2	4-0	1-2	0-0	11-5
1980	0-0	3-1	2-2	3-2	3-0	0-0	11-5
1981	0-0	2-2	2-2	1-4	2-1	0-0	7-9
1982 1983	0-0 0-0	1-1 0-4	0-0 0-5	0-2 1-3	0-4 1-2	0-1 0-0	1-8 2-14
1984	0-0	0-4	0-3	2-2	1-2	0-0	3-13
1985	0-0	1-3	2-2	2-2	0-4	0-0	5-13 5-11
1986	0-0	1-3	0-4	2-3	2-1	0-0	5-11
1987	0-0	1-1	3-1	2-3	3-1	0-0	9-6
1988	0-0	3-1	3-2	3-1	1-2	0-0	10-6
1989	0-0	1-2	3-2	3-1	2-2	0-0	9-7
1990	0-0	2-2	2-2	2-1	3-2	0-0	9-7
1991	0-0	3-1	4-0	2-2	2-2	0-0	11-5
1992	0-0	3-1	2-1	2-3	3-1	0-0	10-6
1993	0-0	1-3	2-1	4-0	4-0	1-0	12-4
1994	0-0	1-3	0-4	0-4	1-3	0-0	2-14
1995	0-0	2-2	1-3	2-2	2-2	0-0	7-9
1996 1997	0-0 1-0	2-2 0-3	3-1 3-1	1-3 3-2	2-2 1-2	0-0 0-0	8-8 8-8
1997	0-0	1-3	3-1 2-1	3-2 3-2	2-2	0-0	8-8
1999	0-0	3-0	3-1	3-1	3-1	1-0	13-3
2000	0-0	2-1	5-0	2-2	4-0	0-0	13-3
2001	0-0	0-2	2-2	2-2	3-2	0-1	7-9
2002	0-0	1-3	2-1	3-1	5-0	0-0	11-5
2003	0-0	3-1	3-1	3-0	3-2	0-0	12-4
2004	0-0	1-2	2-3	1-2	0-4	1-0	5-11
2005	0-0	1-2	1-4	1-2	1-3	0-1	4-12
2006	0-0	0-3	2-2	2-2	4-1	0-0	8-8
2007	0-0	2-1	3-1	1-3	4-1	0-0	10-6
2008 2009	0-0 0-0	4-0 0-3	3-0 0-3	4-1 5-0	2-2 2-2	0-0 1-0	13-3 8-8
2009	0-0	2-1	3-2	0-3	1-3	0-1	6-10
2010	0-0	2-1	2-2	2-2	2-2	1-0	9-7
2012	0-0	1-3	2-2	1-2	2-3	0-0	6-10
2013	0-0	3-1	0-3	2-2	2-3	0-0	7-9
2014	0-0	1-3	1-3	0-4	0-4	0-0	2-14
2015	0-0	1-2	0-3	1-4	1-3	0-1	3-13
2016	0-0	1-2	3-2	2-2	2-1	1-0	9-7
2017	0-0	2-1	2-2	3-1	2-3	0-0	9-7
2018	0-0	3-1	0-3	2-2	4-1	0-0	9-7
2019	0-0	2-2	2-2	2-1	3-2	0-0	9-7
2020	0-0	3-0	2-1	3-2	2-2	1-0	11-5
2021	0-0 0-0	2-1 1-2	4-1 4-0	2-2 2-2	2-1 0-5	2-0 0-1	12-5 7-10
2022 2023	0-0 0-0	1-2 1-2	4-0 2-2	2-2 1-3	0-5 1-3	0-1 0-0	7-10 5-10
TOTALS	1 -0	101-112	122-130-4	124-134-2	118-118	9-6	475-500-6
	. •		50 7				1 5555 5

SITUATIONAL REGULAR SEASON WIN-LOSS RECORD

VS. AFL TEAMS

Total: 70-66-4 Home: 44-26-1 Away: 26-40-3

VS. AFC TEAMS (1970-PRESENT)

Total: 299-332-1 Home: 175-141-0 Away: 124-191-1

VS. AFC SOUTH TEAMS

Total: 63-67-0 Home: 34-31-0 Away 29-36-0

VS. AFC NORTH TEAMS (2002-PRESENT)

Total: 20-26-0 Home: 11-12-0 Away: 9-14-0

VS. AFC CENTRAL TEAMS (1970-2001)

Total: 100-110-0 Home: 55-51-0 Away: 45-59-0

VS. AFC EAST TEAMS

Total: 57-62-0 Home: 34-21-0 Away: 23-41-0

VS. AFC WEST TEAMS

Total: 59-68-1 Home: 41-26-0 Away: 18-42-1

VS. NFC TEAMS (1970-PRESENT)

Total: 106-101-1 Home: 54-50-1 Away: 52-51-0

VS. NFC SOUTH TEAMS

Total: 16-10-0 Home: 9-4-0 Away: 7-6-0

VS. NFC NORTH TEAMS (2002-PRESENT)

Total: 14-7-0 Home: 7-3-0 Away: 7-4-0

VS. NFC CENTRAL TEAMS (1970-2001)

Total: 21-18-0 Home: 12-8-0 Away: 9-10-0

VS. NFC EAST TEAMS

Total: 29-34-0 Home: 13-18-0 Away: 16-16-0

VS. NFC WEST TEAMS

Total: 26-33-1 Home: 13-17-1 Away: 13-16-0

MONDAY NIGHT FOOTBALL

Total: 26-19-0 Home: 15-9-0 Away: 11-10-0

WEEK AFTER MNF

Total: 22-23-0 Home: 16-9-0 Away: 6-14-0

SUNDAY NIGHT FOOTBALL

Total: 12-12-0 (ESPN 8-6; TNT 2-2; NBC 2-4)

Home: 8-5-0 Away: 4-7-0

TUESDAY FOOTBALL

Total: 1-0-0 (CBS 1-0) Home: 1-0-0 Away: 0-0-0

THURSDAY NIGHT FOOTBALL

Total: 8-12-0 (ABC 2-0; ESPN 1-1; TNT 0-1; NBC 0-2*; NFLN 4-7*^; FOX 1-1^; Amazon Prime 2-3^)

Home: 7-4-0 Away: 1-6-0

*11/16/17 at Pittsburgh was broadcasted on both

NBC and NFLN.

^12/6/18 vs. Jacksonville and 11/12/20 vs. Indianapolis were broadcasted on NFLN, FOX and Amazon Prime.

and Amazon Prime.

FRIDAY FOOTBALL

Total: 0-1-0 (NFLN 0-1) Home: 0-1-0

Away: 0-0-0

SATURDAY FOOTBALL

Total: 2-3-0 (ABC 1-0, ESPN 0-3, FOX/NFLN

Home: 1-2-0 Away 1-1-0

OVERTIME

Total: 22-25-0 Home: 14-13-0 Away 8-12-0

SEASON OPENERS

Total: 31-32-0 Home: 15-14-0 Away: 16-18-0

LONDON GAMES SERIES

Total: 0-2-0 Home: 0-1-0 Away: 0-1-0

DOMES

Total: 144-143-2

Astrodome (Houston): 113-103-2 AT&T Stadium (Dallas): 2-0 Edward Jones Dome (St. Louis): 0-1

Ford Field (Detroit): 2-0 Georgia Dome (Atlanta): 2-1 Kingdome (Seattle): 1-6

Lucas Oil Stadium (closed) (Indianapolis): 2-9 Mercedes-Benz Stadium (closed) (Atlanta): 1-0

Metrodome (Minneapolis): 1-6 NRG Stadium (closed) (Houston): 8-6 RCA Dome (Indianapolis): 4-7 Silverdome (Detroit): 2-1 Superdome (New Orleans): 6-3 U.S. Bank Stadium (Minnesota): 1-0

PRIMETIME RESULTS

FRANCHISE RECORD IN PRIMETIME GAMES

Day	Overall	Pct.	Home	Road	
Monday Night	26-19	.578	15-9	11-10	
Tuesday Night	1-0	1.000	1-0	0-0	
Thursday Night	8-12	.400	7-5	1-7	
Friday Night	0-1	.000	0-1	0-0	
Saturday Night	1-3	.250	0-2	1-1	
Sunday Night	12-12	.500	8-5	4-7	
Totale	19_17	505	21-22	17-25	

	PRIMETIME GAMES BY DATE						
Year	Date	Opponent	Score	W/L			
1970	Mon., Dec. 7	CLEVELAND (ABC)	10-21	L			
1972	Mon., Oct. 9	OAKLAND (ABC)	0-34	L			
1975	Mon., Nov. 24	PITTSBURGH (ABC)	9-32	L			
1976	Mon., Nov. 1	at Baltimore (ABC)	14-38	L			
1978	Mon., Oct. 23	at Pittsburgh (ABC)	24-17	W			
1978	Mon., Nov. 20	MIAMI (ABC)	35-30	W			
1979	Mon., Nov. 5	at Miami (ABC)	9-6	W			
1979	Mon., Dec. 10	PITTSBURGH (ABC)	20-17	W			
1980	Mon., Sept. 15	at Cleveland (ABC)	16-7	W			
1980	Mon., Nov. 10	NEW ENGLAND (ABC)	38-34	W			
1980	Thurs., Dec. 4	PITTSBURGH (ABC)	6-0	W			
1981	Mon., Oct. 26	at Pittsburgh (ABC)	13-26	L			
1981	Thur., Dec. 3	CLEVELAND (ABC)	17-13	W			
1982	Mon., Dec. 13	DALLAS (ABC)	7-37	L			
1988	Sun., Oct. 30	WASHINGTON (ESPN)	41-17	W			
1988	Mon., Nov. 7	CLEVELAND (ABC)	24-17	W			
1988	Sun., Dec. 4	PITTSBURGH (ESPN)	34-37	L			
1989	Mon., Nov. 13	CINCINNATI (ABC)	26-24	W			
1989	Sat., Dec. 23	CLEVELAND (ESPN)	20-24	L			
1990	Sun., Sept. 16	at Pittsburgh (TNT)	9-20	L			
1990	Mon., Nov. 26	BUFFALO (ABC)	27-24	W			
1990	Sun., Dec. 30	PITTSBURGH (ESPN)	34-14	W			
1991	Sun., Sept. 8	at Cincinnati (TNT)	30-7	W			
1991	Mon., Sept. 16	KANSAS CITY (ABC)	17-7	W			
1991	Sun., Nov. 17	CLEVELAND (ESPN)	28-24	W			
1991	Mon., Dec. 2	PHILADELPHIA (ABC)	6-13	L			
1992	Mon., Dec. 7	CHICAGO (ABC)	24-7	W			
1992	Sun., Dec. 13	GREEN BAY (ESPN)	14-16	L			
1992	Sun., Dec. 27	BUFFALO (ESPN)	27-3	W			
1993	Sun., Sept. 5	at New Orleans (TNT)	21-33	L			
1993	Mon., Oct. 11	at Buffalo (ABC)	7-35	L			
1993	Sun., Nov. 28	PITTSBURGH (ESPN)	23-3	W			
1994	Sun., Jan. 2	N.Y. JETS (ESPN)	24-0	W			
1994	Mon., Oct. 3	at Pittsburgh (ABC)	14-30	L			
1994	Thurs., Oct. 13	CLEVELAND (TNT)	8-11	L			
1994	Mon., Oct. 24	at Philadelphia (ABC)	6-21	L			
1994	Mon., Nov. 21	N.Y. GIANTS (ABC)	10-13	L			
1995	Sun., Nov. 19	at Kansas City (ESPN)	13-20	L			
1996	Sun., Oct. 6	at Cincinnati (TNT)	30-27	W*			
1997	Thurs., Dec. 4	at Cincinnati (ESPN)	14-41	L			
1998	Sun., Nov. 8	at Tampa Bay (ESPN)	31-22	W			
1999	Sun., Nov. 7	at Miami (ESPN)	0-17	L			
1999	Thurs., Dec. 9	OAKLAND (ESPN)	21-14	W			
2000	Sun., Sept. 3	at Buffalo (ESPN)	13-16	L			
2000	Mon., Oct. 16	JACKSONVILLE (ABC)	27-13	W			
2000	Mon., Oct. 30	at Washington (ABC)	27-21	W			
2000	Mon, Dec. 25	DALLAS (ABC)	31-0	W			
2001	Sun, Sept. 9	MIAMI (ESPN)	23-31	L			
2001	Mon., Oct. 29	at Pittsburgh (ABC)	7-34	L			
2001	Mon., Nov. 12	BALTIMORE (ABC)	10-16	L			
2001	Sat., Dec. 22	at Oakland (ABC)	13-10	W			
2002	Mon., Dec. 16	NEW ENGLAND (ABC)	24-7	W			
2003	Sun., Sept. 7	OAKLAND (ESPN)	25-20	W			
2003	Mon., Dec. 1	at New York Jets (ABC)	17-24	L			
2004	Mon., Oct. 11	at Green Bay (ABC)	48-27	W			
2004	Mon., Dec. 13	KANSAS CITY (ABC)	38-49	L			
2004	Sat., Dec. 25	DENVER (ESPN)	16-37	L			
2007	Mon., Sept. 24	at New Orleans (ESPN)	31-14	W			
2007	Mon., Nov. 19	at Denver (ESPN)	20-34	L			
2007	Sun., Dec. 30	at Indianapolis (NBC)	16-10	W			
2008	Mon., Oct. 27	INDIANAPOLIS (ESPN)	31-21	W			
2009	Thurs., Sept. 10	at Pittsburgh (NBC)	10-13	L*			
2009	Sun., Oct. 11	INDIANAPOLIS (NBC)	9-31	L			
		, ,					

2009	Mon., Nov. 23	at Houston (ESPN)	20-17	W
2009	Fri., Dec. 25	SAN DIEGO (NFLN)	17-42	L
2010	Mon., Oct. 18	at Jacksonville (ESPN)	30-3	W
2010	Thurs., Dec. 9	INDIANAPOLIS (NFLN)	28-30	L
2012	Thurs., Oct. 11	PITTSBURGH (NFLN)	26-23	W
2012	Mon., Dec. 17	N.Y. JETS (ESPN)	14-10	W
2013	Thurs., Nov. 14	INDIANAPOLIS (NFLN)	27-30	L
2014	Mon., Nov. 17	PITTSBURGH (ESPN)	24-27	L
2014	Thurs., Dec. 18	at Jacksonville (NFLN)	13-21	L
2015	Thurs., Nov. 19	at Jacksonville (NFLN)	13-19	L
2016	Thurs., Oct. 27	JACKSONVILLE (NFLN)	36-22	W
2017	Mon., Oct. 16	INDIANAPOLIS (ESPN)	36-22	W
2017	Thurs., Nov. 16	at Pittsburgh (NBC/NFLN)	17-40	L
2018	Mon., Nov. 5	at Dallas (ESPN)	28-14	W
2018	Mon., Nov. 26	at Houston (ESPN)	17-34	L
2018	Thurs., Dec.6	JACKSONVILLE (FOX/NFLN)	30-9	W
2018	Sun., Dec. 30	INDIANAPOLIS (NBC)	17-33	L
2019	Thurs., Sept. 19	at Jacksonville (NFLN)	7-20	L
2020	Mon., Sept. 14	at Denver (ESPN)	16-14	W
2020	Tues., Oct. 13	BUFFALO (CBS)	42-16	W
2020	Thurs., Nov. 12	INDIANAPOLIS (FOX/NFLN)	17-34	L
2020	Sun., Dec. 27	at Green Bay (NBC)	14-40	L
2021	Mon., Oct. 18	BUFFALO (ESPN)	34-31	W
2021	Sun., Nov. 7	at L.A. Rams (NBC)	28-16	W
2021	Thurs., Dec. 23	SAN FRANCISCO (NFLN)	20-17	W
2022	Mon., Sept. 19	at Buffalo (ESPN)	7-41	L
2022	Sun., Nov. 6	at Kansas City (NBC)	17-20	Ľ,
2022	Thurs., Nov. 17	at Green Bay (Prime Video)	27-17	W
2022	Thurs., Dec. 29	DALLAS (Prime Video)	13-27	L
2022	Sat., Jan. 7	at Jacksonville (ESPN/ABC)	16-20	L
2023	Thurs., Nov. 2	at Pittsburgh (Prime Video)	16-20	L
2023	Mon., Dec 11	at Miami (ESPN)	28-27	w
	, 500 11			

BY DAY OF WEEK

			I DAI OI WEEK		
Tuesd	ay Night Gan	nes (1-0)			
2020	Oct. 13		BUFFALO (CBS)	42-16	W
	day Night Ga	mes (7-1			
1980	Dec. 4		PITTSBURGH (ABC)	6-0	W
1981	Dec. 3		CLEVELAND (ABC)	17-13	W
1994	Oct. 13		CLEVELAND (TNT)	8-11	L
1997	Dec. 4		at Cincinnati (ESPN)	14-41	L
1999	Dec. 9		OAKLAND (ESPN)	21-14	W
2009	Sept. 10		at Pittsburgh (NBC)	10-13	L
2010	Dec. 9		INDIANAPOLIS (NFLN)	28-30	L
2012	Oct. 11		PITTSBURGH (NFLN)	26-23	W
2013	Nov. 14		INDIANAPOLIS (NFLN)	27-30	L
2014	Dec. 18		at Jacksonville (NFLN)	13-21	L
2015	Nov. 19		at Jacksonville (NFLN)	13-19	L
2016	Oct. 27		JACKSONVILLE (NFLN)	36-22	W
2017	Nov. 16		at Pittsburgh (NBC/NFLN)	17-40	L
2018	Dec. 6		JACKSONVILLE (FOX/NFLN)	30-9	W
2019	Sept. 19		at Jacksonville (NFLN)	7-20	L
2020	Nov. 12		INDIANAPOLIS (FOX/NFLN)	17-34	L
2021	Dec. 23		SAN FRANCISCO (NFLN)	20-17	W
2022	Nov. 17		at Green Bay (Prime Video)	27-17	W
2022	Dec. 29		DALLAS (Prime Video)	13-27	L
2023	Nov. 2		at Pittsburgh (Prime Video)	16-20	L

Friday Night Games (0-1) 2009 Dec. 25

Saturday	Saturday Night Games (1-2)								
1989	Dec. 23	CLEVELAND (ESPN)	20-24	L					
2001	Dec. 22	at Oakland (ABC)	13-10	W					
2004	Dec. 25	DENVER (ESPN)	16-37	L					
2022	Jan. 7	at Jacksonville (ESPN/ABC)	16-20	L					

SAN DIEGO (NFLN)

17-42

Jan. 7 Sunday Night Games (12-11)

Juliuay				
1988	Oct. 30	WASHINGTON (ESPN)	41-17	W
1988	Dec. 4	PITTSBURGH (ESPN)	34-37	L
1990	Sept. 16	at Pittsburgh (TNT)	9-20	L
1990	Dec. 30	PITTSBURGH (ESPN)	34-14	W
1991	Sept. 8	at Cincinnati (TNT)	30-7	W
1991	Nov. 17	CLEVELAND (ESPN)	28-24	W

PRIMETIME RESULTS													
1000	D 40	ODEEN DAY (EODN)	44.40		1 4000	N 40	OINIOININATI (ARO)	00.04					
1992 1992	Dec. 13 Dec. 27	GREEN BAY (ESPN)	14-16 27-3	L W	1989 1990	Nov. 13 Nov. 26	CINCINNATI (ABC)	26-24 27-24	W				
1992	Sept. 5	BUFFALO (ESPN) at New Orleans (TNT)	27-3 21-33	VV L	1990	Sept. 16	BUFFALO (ABC) KANSAS CITY (ABC)	27-24 17-7	W				
1993	Nov. 28	PITTSBURGH (ESPN)	21-33	W	1991	Dec. 2	PHILADELPHIA (ABC)	6-13	VV L				
1993	Jan. 2	N.Y. JETS (ESPN)	23-3	W	1991	Dec. 7	CHICAGO (ABC)	24-7	W				
1995	Nov. 19	at Kansas City (ESPN)	13-20	L	1993	Oct. 11	at Buffalo (ABC)	7-35	L				
1996	Oct. 6	at Cincinnati (TNT)	30-27	W*	1994	Oct. 3	at Pittsburgh (ABC)	14-30	Ĺ				
1998	Nov. 8	at Tampa Bay (ESPN)	31-22	W	1994	Oct. 24	at Philadelphia (ABC)	6-21	Ĺ				
1999	Nov. 7	at Miami (ESPN)	0-17	Ľ	1994	Nov. 21	N.Y. GIANTS (ABC)	10-13	Ĺ				
2000	Sept. 3	at Buffalo (ESPN)	13-16	Ĺ	2000	Oct. 16	JACKSONVILLE (ABC)	27-13	w				
2001	Sept. 9	MIAMI (ESPN)	23-31	Ĺ	2000	Oct. 30	at Washington (ABC)	27-21	W				
2003	Sept. 7	OAKLAND (ESPN)	25-20	W	2000	Dec. 25	DALLAS (ABC)	31-0	W				
2007	Dec. 30	at Indianapolis (NBC)	16-10	W	2001	Oct. 29	at Pittsburgh (ABC)	7-34	Ĺ				
2009	Oct. 11	INDIANAPOLIS (NBC)	9-31	L	2001	Nov. 12	BALTIMORE (ABC)	10-16	L				
2018	Dec. 30	INDIANAPOLIS (NBC)	17-33	L	2002	Dec. 16	NEW ENGLAND (ÁBC)	24-7	W				
2020	Dec. 27	at Green Bay (NBC)	14-40	L	2003	Dec. 1	at New York Jets (ABC)	17-24	L				
2021	Nov. 7	at L.A. Rams (NBC)	28-16	W	2004	Oct. 11	at Green Bay (ABC)	48-27	W				
2022	Nov. 6	at Kansas City (NBC)	17-20	L*	2004	Dec. 13	KANSAS CITY (ABC)	38-49	L				
					2007	Sept. 24	at New Orleans (ESPN)	31-14	W				
Monday Night Football (25-18)				2007	Nov. 19	at Denver (ESPN)	20-34	L					
1970	Dec. 7	CLEVELAND (ABC)	10-21	L	2008	Oct. 27	INDIANAPOLIS (ESPN)	31-21	W				
1972	Oct. 9	OAKLAND (ABC)	0-34	L	2009	Nov. 23	at Houston (ESPN)	20-17	W				
1975	Nov. 24	PITTSBURGH (ABC)	9-32	L	2010	Oct. 18	at Jacksonville (ESPN)	30-3	W				
1976	Nov. 1	at Baltimore (ABC)	14-38	L	2012	Dec. 17	N.Y. JETS (ESPN)	14-10	W				
1978	Oct. 23	at Pittsburgh (ABC)	24-17	W	2014	Nov. 17	PITTSBURGH (ESPN)	24-27	L				
1978	Nov. 20	MIAMI (ABC)	35-30	W	2017	Oct. 16	INDIANAPOLIS (ESPN)	36-22	W				
1979	Nov. 5	at Miami (ABC)	9-6	W	2018	Nov. 5	at Dallas (ESPN)	28-14	W				
1979	Dec. 10	PITTSBURGH (ABC)	20-17	W	2018	Nov. 26	at Houston (ESPN)	17-34	L				
1980	Sept. 15	at Cleveland (ABC)	16-7	W	2020	Sept. 14	at Denver (ESPN)	16-14	W				
1980	Nov. 10	NEW ENGLAND (ABC)	38-34	W	2021	Oct. 18	BUFFALO (ESPN)	34-31	W				
1981	Oct. 26	at Pittsburgh (ABC)	13-26	L	2022	Sept. 19	at Buffalo (ESPN)	7-41	L				
1982	Dec. 13	DALLAS (ABC)	7-37	L	2023	Dec. 11	at Miami (ESPN)	28-27	W				
1988	Nov. 7	CLEVELAND (ABC)	24-17	W	* Overti	me							



The Titans beat the Green Bay Packers on Thursday Night Football on Nov. 17, 2022. Treylon Burks had seven receptions for 111 yards.

Tennessee Titans 2023 Media Guide History

ALL-TIME OFFENSIVE YARDS AND RANKINGS

Year	Total Plays	First Downs	Rush Yards (Rank)	Net Pass Yards (Rank)	Total Yards (Rank)	Total Points
1960	930	262	1,565 (3)	3,371 (1)	4,936 (1)	379
1961	964	293	1,896 (2)	4,392 (1)	6,288 (1)	513
1962	943	266	1,742 (4)	3,229 (2)	4,971 (2)	387
1963	870	254	1,210 (7)	3,222 (1)	4,432 (4)	302
1964	942	284	1,347 (7)	3,527 (2)	4,874 (4)	310
1965	905	227	1,178 (7)	2,813 (2)	3,991 (5)	298
1966	926	246	1,515 (5)	2,897 (4)	4,412 (7)	335
1967	828	207	2,122 (1)	1,381 (9)	3,503 (8)	258
1968	905	240	1,804 (4)	2,548 (4)	4,352 (5)	303
1969	965	256	1,706 (5)	2,825 (2)	4,531 (4)	278
1970	922	232	1,556 (19)	2,506 (7)	4,062 (10)	217
1971	815	201	1,106 (26)	2,409 (6)	3,515 (22)	251
1972	817	183	1,518 (23)	1,673 (23)	3,191 (26)	164
1973	840	193	1,388 (26)	1,919 (16)	3,307 (24)	199
1974	817	200	1,361 (26)	1,977 (20)	3,338 (24)	236
1975	900	234	2,068 (12)	1,869 (23)	3,937 (19)	293
1976	878	199	1,498 (27)	2,072 (15)	3,570 (24)	222
1977	879	228	1,989 (14)	1,875 (17)	3,864 (18)	299
1978	993	276	2,476 (6)	2,338 (18)	4,814 (16)	283
1979	1,034	268	2,571 (4)	2,256 (25)	4,827 (22)	362
1980	1,063	329	2,635 (2)	3,007 (17)	5,642 (4)	295
1981	947	241	1,734 (23)	2,777 (23)	4,511 (27)	281
1982	551	138	799 (26)	1,574 (19)	2,373 (28)	136
1983	1,033	295	1,998 (18)	2,902 (23)	4,900 (24)	288
1984	969	284	1,656 (23)	3,228 (17)	4,884 (23)	240
1985	998	270	1,570 (25)	3,082 (19)	4,652 (24)	284
1986	1,089	299	1,700 (19)	3,449 (13)	5,149 (16)	274
1987	998	294	1,923 (14)	3,300 (7)	5,223 (8)	345
1988	1,010	308	2,249 (4t)	2,956 (22)	5,205 (14)	424
1989 1990	1,028	327 376	1,928 (12)	3,499 (10) 4,805 (1)	5,427 (9)	365 405
1990	1,006 1,022	353	1,417 (24) 1,366 (23)	4,603 (1)	6,222 (1) 5,987 (2)	386
1992	958	339	1,626 (18)	4,021 (1)	5,655 (3)	352
1993	1,066	330	1,792 (12)	3,866 (3)	5,658 (3)	368
1994	1,000	278	1,682 (12)	2,799 (25)	4,481 (26)	226
1995	1,036	295	1,664 (18)	3,241 (19)	4,905 (23)	348
1996	972	287	1,950 (6)	3,098 (21)	5,048 (18)	345
1997	993	288	2,414 (3)	2,505 (29)	4,919 (18)	333
1998	1,016	308	1,970 (9)	3,291 (15)	5,261 (9)	330
1999	1,011	294	1,811 (13)	3,479 (13t)	5,290 (13)	392
2000	1,036	299	2,084 (7)	3,266 (16)	5,350 (14)	346
2001	1,026	288	1,794 (12)	3,558 (8t)	5,352 (8)	336
2002	1,032	312	1,952 (11)	3,320 (20)	5,272 (17)	367
2003	1,013	310	1,623 (26)	3,878 (5)	5,501 (8)	435
2004	1,053	308	1,871 (14)	3,616 (10)	5,487 (11)	344
2005	1,022	279	1,525 (23)	3,597 (9)	5,122 (17)	299
2006	945	261	2,214 (5)	2,596 (30)	4,810 (27)	324
2007	1,037	306	2,109 (5)	2,878 (27)	4,987 (21)	301
2008	973	268	2,199 (7)	2,819 (27)	5,018 (21)	375
2009	990	288	2,592 (2)	3,031 (23)	5,623 (12)	354
2010	907	252	1,727 (17)	3,107 (25)	4,834 (27)	356
2011	984	281	1,438 (31)	3,923 (12)	5,361 (17)	325
2012	957	260	1,687 (21)	3,323 (22)	5,010 (26)	330
2013	1,032	311	1,894 (14)	3,496 (21)	5,390 (22)	362
2014	919	258	1,447 (26)	3,412 (22)	4,859 (29)	254
2015	976	298	1,485 (25)	3,503 (25t)	4,988 (30)	299
2016	1,008	322	2,187 (3)	3,541 (25)	5,728 (11)	381
2017	974	290	1,833 (15)	3,191 (23)	5,024 (23)	334
2018	938	289	2,023 (7)	2,975 (29)	4,998 (25)	310
2019	949	317	2,223 (3)	3,582 (21)	5,805 (12)	402
2020	1,031	381	2,690 (2)	3,653 (23)	6,343 (2t)	491
2021	1,133	362	2,404 (5)	3,418 (24)	5,822 (17)	419
2022	992	277	2,131 (13)	2,914 (30)	5,045 (30)	298

Tennessee Titans 2023 Media Guide History

ALL-TIME DEFENSIVE YARDS AND RANKINGS

Year	Total Plays	First Downs	Rush Yards (Rank)	Net Pass Yards (Rank)	Total Yards (Rank)	Total Points
1960	995	282	1,027 (2)	3,874 (8)	4,901 (6)	285
1961	899	235	1,634 (6)	2,391 (2)	4,025 (2)	242
1962	880	217	1,569 (3)	2,561 (2)	4,130 (2)	270
1963	873	256	1,710 (7)	2,606 (3)	4,316 (6)	372
1964	896	267	1,961 (7)	3,280 (6)	5,241 (8)	355
1965	946	271	2,683 (8)	2,470 (2)	5,153 (8)	429
1966	881	244	1,833 (7)	3,162 (8)	4,995 (9)	396
1967	910	233	1,637 (7)	2,418 (3)	4,055 (4)	199
1968	854	198	1,704 (4)	1,671 (1)	3,375 (1)	248
1969	833	183	1,556 (5)	2,217 (2)	3,773 (2)	279
1970	840	227	1,793 (17)	2,605 (24)	4,398 (25)	352
1971	880	237	1,723 (11)	2,072 (10)	3,795 (9)	330
1972	894	263	2,591 (25)	2,143 (11)	4,734 (23)	380
1973	929	274	2,410 (23)	2,237 (20)	4,647 (24)	447
1974	919	268	2,050 (19)	2,375 (20)	4,425 (22)	282
1975	952	264	1,680 (3)	2,457 (17)	4,137 (11)	226
1976	935	226	2,072 (16)	1,915 (8)	3,987 (10)	273
1977	933	247	1,815 (10)	2,142 (20)	3,957 (14)	230
1978	1,021	292	2,072 (9)	2,842 (24)	4,914 (17t)	298
1979	1,038	304	2,225 (17)	2,765 (14)	4,990 (13)	331
1980	932	259	1,811 (8)	2,801 (4)	4,612 (5)	251
1981	1,084	325	2,411 (24)	3,315 (17)	5,726 (24)	355
1982	613	187	1,225 (23)	2,213 (25)	3,438 (28)	245
1983	1,031	332	2,787 (28)	2,845 (4)	5,632 (22)	460
1984	1,075	345	2,789 (28)	3,179 (11)	5,968 (27)	437
1985	1,091	356	2,814 (28)	3,341 (18)	6,155 (27)	412
1986	1,054	285	2,035 (20)	2,999 (8)	5,034 (13)	329
1987	976	287	1,848 (17)	3,145 (17)	4,993 (17)	349
1988	985	304	1,592 (4)	3,266 (13)	4,858 (8)	365
1989	940	314	1,669 (9)	3,542 (17)	5,211 (13)	412
1990	890	279	1,575 (8)	3,060 (14)	4,635 (11)	307
1991	984	280	1,540 (6)	3,208 (14)	4,748 (9)	251
1992	907	254	1,634 (9)	2,577 (3)	4,211 (3)	258
1993	1,003	289	1,273 (1)	3,601 (23)	4,874 (14)	238
1994	971	275	2,120 (28)	2,795 (2)	4,915 (9)	352
1995	983	267	1,526 (8)	3,125 (3)	4,651 (5)	324
1996	956	271	1,385 (2)	3,225 (13)	4,610 (6)	319
1997	992	292	1,573 (4)	3,658 (27)	5,231 (22)	310
1998 1999	955 994	279 300	1,610 (9t) 1,550 (10)	3,511 (20) 3,695 (25)	5,121 (16) 5,245 (17)	320 324
2000	908	215	1,390 (3)	2,423 (1)	3,813 (1)	<u>324</u> 191
2000	996	300	1,431 (5)	4,084 (31)	5,515 (1)	388
2001	974	297	1,424 (2)	3,540 (25)	4,964 (10)	324
2002	926	275	1,295 (1)	3,606 (30)	4,901 (12)	324
2004	977	318	1,917 (18)	3,807 (26)	5,724 (27)	439
2005	960	294	1,894 (22)	3,216 (17)	5,110 (19)	421
2006	1,062	329	2,313 (30)	3,602 (27)	5,915 (32)	400
2007	978	268	1,478 (5)	3,187 (10)	4,665 (5)	297
2008	1,022	276	1,502 (6)	3,196 (9)	4,698 (7)	234
2009	1,038	323	1,711 (10t)	4,139 (31)	5,850 (28)	402
2010	1,139	356	1,851 (20)	4,032 (29)	5,883 (26)	339
2011	1,080	324	2,053 (24)	3,629 (14)	5,682 (T-18)	317
2012	1,086	358	2,035 (24)	3,964 (26)	5,999 (27)	471
2013	1,027	329	1,795 (20)	3,612 (11)	5,407 (14)	381
2014	1,099	357	2,195 (31)	3,773 (15)	5,968 (27)	438
2015	1,003	317	1,797 (18)	3,678 (7)	5,475 (12)	423
2016	1,031	324	1,413 (2)	4,307 (30)	5,720 (20)	378
2017	1,046	323	1,420 (4)	3,828 (25)	5,248 (13)	356
2018	1,001	298	1,863 (18)	3,471 (6)	5,334 (8)	303
2019	1,056	335	1,672 (12)	4,080 (24)	5,752 (21)	331
2020	1,076	391	1,933 (19)	4,439 (29)	6,372 (28)	439
2021	1,039	331	1,438 (2)	4,169 (25)	5,607 (12)	354
2022	1,100	339	1,307 (1)	4,671 (32)	5,978 (23)	359

Tennessee Titans 2023 Media Guide History

ALL-TIME REGULAR SEASON ATTENDANCE TOTALS

	YEARLY	TOTALS		I	HOME T	OTALS			AWAY T	OTALS	
Year	Attendance	Games	Average	<u>Year</u>	Attendance	Games	Average	<u>Year</u>	Attendance	Games	Average
1960	272,940	14	19,496	1960	140,136	7	20,019	1960	132,804	7	18,972
1961	316,379	14	22,599	1961	195,024	7	27,861	1961	121,355	7	17,336
1962	295,108	14	21,079	1962	200,285	7	28,612	1962	94,823	7	13,546
1963	337,235	14	24,088	1963	163,372	7	23,339	1963	173,863	7	24,838
1964	327,284	14	23,377	1964	141,777	7	20,254	1964	185,507	7	26,501
1965	450,249	14	32,161	1965	240,857	7	34,408	1965	209,392	7 7	29,913
1966 1967	411,555 447,385	14 14	29,397 31,956	1966 1967	177,896 185,129	7 7	25,414 26,447	1966 1967	233,659 262,256	7	33,380 37,465
1968	569,255	14	40,661	1968	283,383	7	40,483	1968	285,872	7	40,839
1969	599,862	14	42,847	1969	309,420	7	44,203	1969	290,442	7	41,492
1970	659,432	14	47.102	1970	294,425	7	42,061	1970	365,007	7	52,144
1971	658,611	14	47,044	1971	289,954	7	41,422	1971	368,657	7	52,665
1972	684,790	14	48,914	1972	285,851	7	40,836	1972	398,939	7	56,991
1973	593,244	14	42,375	1973	219,386	7	31,341	1973	373,858	7	53,408
1974	614,609	14	43,901	1974	237,403	7	33,915	1974	377,206	7	53,887
1975	718,775	14	51,341	1975	336,458	7	48,065	1975	382,317	7	54,617
1976	713,217	14	50,944	1976	331,895	7	47,414	1976	381,322	7	54,475
1977	721,334	14	51,524	1977	345,820	7	49,403	1977	375,514	7	53,645
1978	872,727	16	54,545	1978	411,652	8	51,457	1978	461,075	8	57,634
1979	855,514	16	53,470	1979	396,580	8	49,573	<u>1979</u>	458,934	8	57,367
1980	898,625	16	56,164	1980	398,699	8	49,837	1980	499,926	8	62,491
1981	845,112	16	52,280	1981	355,259	8	44,407	1981	489,853	8	61,232
1982	402,513	9	44,724	1982	200,340	5	40,068	1982	202,173	4	50,543
1983	707,215	16 16	44,201	1983	321,440	8	40,180	1983	385,775	8	48,222
1984 1985	707,644 734,041	16 16	44,228 45,878	1984 1985	323,533 329,445	8 8	40,442 41,181	1984 1985	384,111 404,596	8 8	48,014 50,575
1986	693,294	16	43,331	1986	303,786	8	37,973	1986	389,508	8	48,689
1987	685,703	15	45,714	1987	259,875	7	37,125	1987	425,828	8	53,229
1988	845,396	16	52,838	1988	365,981	8	45,748	1988	479,415	8	59,927
1989	889,424	16	55,589	1989	451,027	8	56,378	1989	438,397	8	54,800
1990	917,819	16	57,364	1990	449,275	8	56,159	1990	468,544	8	58,568
1991	921,346	16	57,584	1991	482,726	8	60,341	1991	438,620	8	54,828
1992	965,366	16	60,335	1992	479,428	8	59,928	1992	485,938	8	60,743
1993	944,071	16	59,004	1993	452,522	8	56,565	1993	491,549	8	61,444
1994	822,738	16	51,421	1994	353,514	8	44,189	1994	469,224	8	58,653
1995	764,253	16	47,766	1995	288,860	8	36,108	1995	475,393	8	59,424
1996	604,633	16	37,790	1996	254,600	8	31,825	1996	350,033	8	43,754
1997	683,765	16	42,735	1997	224,757	8	28,095	1997	459,008	8	57,376
1998	791,806	16	49,487	1998	299,555	8	37,444	1998	492,251	8 8	61,531
1999 2000	1,017,727 1,097,039	<u>16</u> 16	63,608 68,565	1999 2000	528,890 547,524	<u>8</u> 8	66,111 68,441	1999 2000	488,837 549,515	8	61,105 68,689
2000	1,089,472	16	68,092	2000	550,393	8	68,799	2000	539,079	8	67,385
2002	1,050,989	16	65,687	2002	550,437	8	68,805	2002	500,552	8	62,569
2003	1,087,279	16	67,955	2003	550,472	8	68,809	2003	536,807	8	67,101
2004	1,051,730	16	65,733	2004	551,210	8	68,901	2004	500,520	8	62,565
2005	1,059,178	16	66,199	2005	553,192	8	69,149	2005	505,986	8	63,248
2006	1,097,073	16	68,567	2006	553,144	8	69,143	2006	543,929	8	67,991
2007	1,098,921	16	68,683	2007	553,144	8	69,143	2007	545,777	8	68,222
2008	1,088,061	16	68,004	2008	553,144	8	69,143	2008	534,917	8	66,865
2009	1,086,095	16	67,881	2009	553,144	8	69,143	2009	532,951	8	66,619
2010	1,115,265	16	69,704	2010	553,144	8	69,143	2010	562,121	8	70,265
2011	1,077,697	16	67,356	2011	553,144	8	69,143	2011	524,553	8	65,569
2012	1,070,701	16	66,919	2012	553,144	8	69,143	2012	517,557	8	64,695
2013	1,057,807	16	66,113	2013	553,144	8	69,143	2013	504,663	8	63,083
2014	1,096,866	16 16	68,554	2014	553,144	8	69,143	2014	543,722	8	67,965
2015 2016	1,045,359 1,016,507	16 16	65,335 63,532	2015 2016	498,435 517 273	8	62,304 63,532	2015 2016	546,924 499,234	8 8	68,366 62,404
2016	1,016,507 1,040,119	16	63,532 65,007	2016	517,273 525,214	8 8	63,532 65,652	2016	499,234 514,905	8	64,363
2017	1,040,119	16	68,256	2017	525,214 516,161	8	64,520	2017	514,905 575,933	8	64,363 71,992
2018 2019	1,092,094	16	65,469	2018	516,074	8	64,509	2018	575,933	8	66,428
2020	135,103	16	8,444	2020	84,527	8	10,566	2020	50,576	<u>8</u>	6,322
2021	1,137,282	17	66,899	2021	617,102	9	68,567	2021	520,180	8	65,023
2022	1,166,846	17	68,638	2022	548,929	8	68,616	2022	617,917	9	68,657
Totals	50,966,975	966	52,761	Totals	24,515,454	483	50,757	Totals	26,451,521	483	54,765
	, ,		, -		, -,		, -		, , ,-		,



TENNESSEETITANS UPDATED RECORDS

ALL-PRO AND PRO BOWL LEADERS

Most Associated Press First-Team All-Pro Seasons

Bruce Matthews, 7
Tony Banfield, 3
Charlie Hennigan, 3
Al Jamison, 3
Bob Talamini, 3
George Webster, 3
Robert Brazile, 2
Kevin Byard, 2
Miller Farr, 2
Don Floyd, 2
Leon Gray, 2
Albert Haynesworth, 2
Mike Munchak, 2

Most Pro Bowl Seasons

Bruce Matthews, 14

(AFL All-Star Game 1962-70; AFC-NFC Pro Bowl 1971-present)

Mike Munchak, 9 Elvin Bethea, 8 Robert Brazile, 7 Warren Moon, 6 Bob Talamini, 6 Earl Campbell, 5 Jurrell Casey, 5 Ray Childress, 5 Charlie Hennigan, 5 Ken Houston. 5 Blaine Bishop, 4 Curley Culp, 4 Eddie George, 4 Tony Banfield, 3 George Blanda, 3 Miller Farr, 3 Fred Glick, 3 Derrick Henry, 3 Ed Husmann, 3 Haywood Jeffires, 3 Chris Johnson, 3 Jevon Kearse, 3 Brett Kern, 3 Taylor Lewan, 3 Steve McNair, 3 Jim Norton, 3 Bob Schmidt, 3 Delanie Walker, 3 George Webster, 3 Frank Wycheck, 3

Most Consecutive Pro Bowl Seasons

(AFL All-Star Game 1962-70; AFC-NFC Pro Bowl 1971-present)

Bruce Matthews, 14 Robert Brazile, 7 Mike Munchak, 7 Warren Moon, 6 Bob Talamini, 6 Jurrell Casey, 5 Charlie Hennigan, 5 Earl Campbell, 4 Ray Childress, 4 Curley Culp, 4 Eddie George, 4 Tony Banfield, 3 Blaine Bishop, 3 George Blanda, 3 Miller Farr, 3 Fred Glick, 3 Ed Husmann, 3 Haywood Jeffires, 3 Chris Johnson, 3 Jevon Kearse, 3 Brett Kern, 3 Taylor Lewan, 3 Bob Schmidt, 3 Delanie Walker, 3 George Webster, 3 Frank Wycheck, 3

ALL-TIME REGULAR SEASON LEAGUE LEADERS

Rushing Yards

2020: **Derrick Henry**, 378-2,027 2019: **Derrick Henry**, 303-1,540 2009: Chris Johnson, 358-2,006 1980: Earl Campbell, 373-1,934 1979: Earl Campbell, 368-1,697 1978: Earl Campbell*, 302-1,450 1961: Billy Cannon, 200-948

Passing Touchdowns

1990: Warren Moon, 33 1961: George Blanda, 36

Passer Rating

2019: **Ryan Tannehill**, 117.5 2003: Steve McNair, 100.4

Receptions

1991: Haywood Jeffires, 100 1964: Charlie Hennigan, 101

Receiving Yards

1975: Ken Burrough, 1,063 1964: Charlie Hennigan, 1,546 1961: Charlie Hennigan, 1,746

Touchdowns

1979: Earl Campbell, 19 (19r) 1961: Bill Groman, 18 (1r, 17p)

Interceptions

2017: Kevin Byard, 8 1979: Mike Reinfeldt, 12 1967: Miller Farr, 10 1965: W.K. Hicks, 9 1963: Fred Glick, 12

Punting (Gross Avg.)

2022: **Ryan Stonehouse**, 53.1 2017: Brett Kern, 49.7 1998: Craig Hentrich, 47.2 1993: Greg Montgomery, 45.6 1992: Greg Montgomery, 46.9

Punt Returns

2006: Pacman Jones, 12.9 1977: Billy Johnson, 15.4 1975: Billy Johnson, 15.3 1964: Bobby Jancik, 18.3

Kickoff Returns

2018: Darius Jennings, 31.7 1967: Zeke Moore*, 28.9 1963: Bobby Jancik, 29.3 1962: Bobby Jancik*, 30.3 1960: Ken Hall, 31.3

* Rookie

ALL-TIME TEAM LEADERS BY CATEGORY

CAR			SEA		USHIN									
Player	Years	Att	Yds	Avg	Lg	TD	Player		Year	Att	Yds	Avg	Lg	TD
 Eddie George Derrick Henry 	1996-03 2016-23	2,733 1,999	10,009 9,307	3.7 4.7	76 99t	64 89	 Derrick H Chris John 		2020 2009	378 358	2,027 2,006	5.4 5.6	94t 91t	17 14
3. Earl Campbell	1978-84	1,979	8,574	4.3	81t	73	3. Earl Camp		1980	373	1,934	5.2	55t	13
4. Chris Johnson	2008-13	1,742	7,965	4.6	94t	50	4. Earl Camp		1979	368	1,697	4.6	61t	19
Lorenzo White	1988-94	1,000	4,079	4.1	44	29	5. Derrick H	enry	2019	303	1,540	5.1	74t	16
6. Hoyle Granger	1966-70,72	773	3,514	4.5	69t	18	6. Derrick H	•	2022	349	1,538	4.4	56	13
7. Steve McNair (QB)		614	3,439	5.6	71t	36	7. Eddie Geo		2000	403	1,509	3.7	35t	14
Mike Rozier Charles Tolar	1985-90 1960-66	910 907	3,426 3,277	3.8 3.6	41 40	27 21	 Earl Camp Eddie Geo 		<i>197</i> 8 1997	302 357	<i>1,450</i> 1,399	<i>4.8</i> 3.9	<i>81t</i> 30	13 6
10. Ronnie Coleman	1974-81	700	2,769	4.0	46t	16	10. Earl Camp	0	1981	361	1,376	3.8	43	10
11. Chris Brown	2003-07	643	2,757	4.3	52	16	11. Eddie Ged		1996	335	1,368	4.1	76	8
12.LenDale White	2006-09	628	2,349	3.7	80t	24	12. Chris Joh	nson	2010	316	1,364	4.3	76t	11
13. Allen Pinkett	1986-91	561	2,324	4.1	60	21	13. Eddie Geo	0	1999	320	1,304	4.1	40	9
14. Gary Brown	1991-95	477	2,115	4.4	39t	12	14. Earl Camp		1983	322	1,301	4.0	42	12
15.Fred Willis 16.Billy Cannon	1972-76 1960-63	603 512	2,114 2,111	3.5 4.1	44 64	11 14	15. Eddie Geo	•	1998 2016	348 293	1,294 1,287	3.7 4.4	37t 75t	5 9
17. DeMarco Murray	2016-17	477	1,946	4.1	75t	15	17. Chris Joh	,	2010	276	1,243	4.5	94t	6
18. Rodney Thomas	1995-00	495	1,847	3.7	74t	12	18. Chris Joh		2008	251	1,228	4.9	66t	9
19. Rob Carpenter	1977-81	433	1,788	4.1	77	12	19. Lorenzo V	Vhite	1992	265	1,226	4.6	44	7
20. Larry Moriarty	1983-86	415	1,624	3.9	80	13	20. Travis Hei	nry	2006	270	1,211	4.5	70t	7
				CARI	FFR	PAS	SING YAI	RDS						
Player	Years	Att	Cmp		Pct	Yd		TD	Int	Lg	Sk	Lst	Ra	te
Warren Moon	1984-93	4,546	2,632	5	7.9	33,68		196	166	87t	315	2,403	80	
Steve McNair	1995-05	3,871	2,305		9.5	27,14		156	103	83t	229	1,398	83	
George Blanda	1960-66	2,784	1,347		8.4	19,14		165	189	95	-	-	62	
4. Dan Pastorini	1971-79	2,768	1,426		1.5	16,86		96	139	85t	222	1,977	61	
 Ryan Tannehill Marcus Mariota 	2019-23 2015-19	1,807 1,765	1,201 1,110		6.5 2.9	14,11 13,20		91 76	39 44	91t 75	160 155	1124 992	97 89	
7. Vince Young	2006-10	1,190	689		7.9	8,09		42	42	73	75	415	75	
8. Kerry Collins	2006-10	1,081	613		6.7	6,80		33	29	80t	36	253	74	
9. Ken Stabler	1980-81	742	458	6	1.7	5,19	0 6.99	27	46	79t	56	518	69	.0
10. Pete Beathard	1967-69	822	379		6.1	5,12		26	51	86t	-		51	
11. Jake Locker	2011-14	709	408		7.5	4,96		27	22	71t	60	378	79	
12. Matt Hasselbeck 13. Chris Chandler	2011-12 1995-96	739 676	457 409		1.8 0.5	4,93 4,55		25 33	19 21	80t 76t	33 46	256 326	82 83	
14. Cody Carlson	1988-94	659	370		6.1	4,46		21	28	81	54	374	70	
15. Don Trull	1964-69	556	249		4.8	3,53		29	21	-	-	-	67	
16. Billy Volek	2001-05	517	312		0.3	3,50		26	13	55t	45	306	86	
17. Jacky Lee	1960-67	409	210	5	1.3	3,29	1 8.05	25	30	98t	-	-	68	
18. Gifford Nielsen	1978-83	498	273		4.8	3,25		20	22	48	47	354	70	
19. Neil O'Donnell	1999-03	367	215		8.6	2,66		16	11	67	18	144	83	
20. Oliver Luck	1983-86	413	233	5	6.4	2,54	4 6.16	13	21	66	33	261	64	.1
Diaman	Vana	A 44					SING YAI		last	1	CI.	1 -4	Des	4.
Player 1. Warren Moon	Year 1991	Att 655	<u>Cmp</u> 404		Pct 1.7	Yd 4,69		<u>TD</u> 23	<u>Int</u> 21	Lg 61t	Sk 23	<u>Lst</u> 174	Ra:	
Warren Moon Warren Moon	1990	584	362		2.0	4,68		33	13	87t	36	252	96	
3. Ryan Tannehill	2020	481	315		5.5	3,81		33	7	75	24	173	106	
4. Ryan Tannehill	2021	531	357		7.2	3,73		21	14	57t	47	327	89	
Warren Moon	1989	464	280	6	0.3	3,63	1 7.83	23	14	55	35	267	88	
Matt Hasselbeck	2011	518	319		1.6	3,57		18	14	80t	19	153	82	
7. Warren Moon	1986	488	256		2.5	3,48		13	26	81t	41	332	62	
8. Warren Moon	1993	520	303		8.3	3,48		21	21	80t	34	218	75 05	
Marcus Mariota Steve McNair	2016 2002	451 492	276 301		1.2 1.2	3,42 3,38		26 22	9 15	60 55	23 21	156 121	95 84	
11. Steve McNair	2001	431	264		1.3	3,35		21	12	71t	37	251	90	
12. Warren Moon	1984	450	259		7.6	3,33		12	14	76	47	371	76	
13. George Blanda	1961	362	187		1.7	3,33	0 9.20	36	22	-	-	-	91	
14. George Blanda	1964	505	262		1.9	3,28		17	27	-	-	-	61	
15. Marcus Mariota	2017	453	281		2.0	3,23		13	15	75t	27	173	79	
16. Steve McNair	1998	492	289		8.7 2.5	3,22		15 24	10 7	47 73	33	176	80 100	
17. Steve McNair 18. Ken Stabler	2003 1980	400 457	250 293		2.5 4.1	3,21 3,20		24 13	7 28	73 79t	19 27	108 264	100 68	
19. Steve McNair	2005	476	293		1.3	3,16		16	11	57	20	134	82	
20. George Blanda	1963	423	224		3.0	3,00		24	25	-	-	-	70	

ALL-TIME TEAM LEADERS BY CATEGORY

_				_							_		
	AREER F								RECEI				
Player 1. Ernest Givins	Years 1986-94	<u>No</u> 542	<u>Yds</u> 7,935	Avg 14.6	Lg 83t	TD 46	Player	Year 1964	No 101	<u>Yds</u> 1,546	Avg 15.3	Lg 53	TD 8
Haywood Jeffires	1987-95	542 515	6,119	11.9	87t	46 47	Charlie Hennigan Haywood Jeffires	1904	101	1,181	11.8	55 44	o 7
3. Frank Wycheck (TE		482	4,958	10.3	42	27	3. Derrick Mason	2004	96	1,168	12.2	37t	7
4. Drew Hill	1985-03	480	4,936 7,477	15.6	42 81t	47	Derrick Mason A. Derrick Mason	2004	96 95	1,303	13.7	50t	8
Drew Hill Derrick Mason	1997-04	453	6,114	13.5	71t	37	Delinck Mason Delanie Walker	2003	93	1,088	11.6	61t	6
6. Charlie Hennigan	1960-66	410	6,823	16.6	80t	51		2013	94	1,000	11.5	45	2
7. Ken Burrough	1900-00	408	6,907	16.9	85t	47	Kendall Wright 7. Drew Hill	1991	90	1,109	12.3	61t	4
8. Delanie Walker (TE		381	4,423	11.6	68	28	Haywood Jeffires	1992	90	913	10.1	47	9
9. Curtis Duncan	1987-93	322	3,935	12.2	72	20	9. Tim Smith	1983	83	1,176	14.2	47t	6
10. Nate Washington	2009-14	307	4,591	15.0	80t	28	10. Curtis Duncan	1903	82	954	11.6	72	1
0	2009-14	280	3,244	11.6	52t	20 18		1992	82	1,746	21.3	80	12
11. Kendall Wright 12. Drew Bennett	2012-10	273	4,033	14.8	55	25	Charlie Hennigan 12. Drew Bennett	2004	80	1,740	15.6	48t	11
13. Chris Johnson (RB		273	2,003	7.4	69t	23 8	Butch Woolfolk	1985	80	814	10.2	80t	4
,	,	259	2,003	8.3	54	10	14. Derrick Mason	2002	79	1,012	12.8	40	5
14. Eddie George (RB)	2005-10	259	2,144	9.5	44	12		1993	79 77	904	11.7	41	5
15. Bo Scaife (TE)	2005-10	207	2,363 2,851	9.5 13.8	75t	11	15. Webster Slaughter 16. Delanie Walker	2017	77 74	904 807	10.9	41	3
16. Corey Davis 17. Tim Smith	1980-86	207	3,107	15.0	75t	12	Drew Hill	1990	74 74	1,019	13.8	42 57	5
	1960-60	199	,	14.2	60	11		1990	74 74	1,019	14.2	87t	
18. Alvin Reed (TE) 19. A.J. Brown	2019-21	185	2,818 2,995	16.2	91t	24	Haywood Jeffires	2011	74 74	1,046	13.8	57	8 7
		184		12.2	57	11	Nate Washington 20. Derrick Mason	2011	73	1,128	15.5	71t	9
20. Webster Slaughter Lorenzo White (RB	1992-94) 1988-94	184	2,236 1,674	9.1	69t	6	20. Derrick Mason	2001	73	1,120	15.5	/ 11	9
,	,						07.0			10 3/4			
	EER RE				1	TD			ECEIVIN				
Player 1. Ernest Givins	Years	No 542	<u>Yds</u> 7,935	Avg	Lg 83t	TD 46	Player	<u>Year</u> 1961	No 82	<u>Yds</u>	Avg	Lg 80	TD 12
Ernest Givins Drew Hill	1986-94		7,935 7,477	14.6	81t	46 47	Charlie Hennigan Charlie Hennigan	1964	02 101	1,746	21.3 15.3	53	8
	1985-91	480	6,906	15.6 16.9	85t		2. Charlie Hennigan			1,546	20.5		0 12
3. Ken Burrough	1971-81 1960-66	408 410		16.6	83	47 51	3. Bill Groman	1960 2003	72 95	1,473	13.7	- 50t	8
4. Charlie Hennigan	1987-95	515	6,823	11.9	87t	47	Derrick Mason Drew Bennett	2003	95 80	1,303	15.7	48t	0 11
5. Haywood Jeffires6. Derrick Mason	1907-95	453	6,119 6,114	13.5	71t	37		1991	100	1,247 1,181	11.8	401 44	7
	1997-04	482	4,958	10.3	42	27	Haywood Jeffires Tim Smith	1983	83	1,176	14.2	44 47t	6
,		307	,	15.0	80t	28		1961	50	,	23.5	80	17
 Nate Washington Delanie Walker 	2009-14	381	4,591 4,423	11.6	68	26 28	Bill Groman Drew Hill	1985	64	1,175 1,169	23.5 18.3	57t	9
10. Delanie walker	2013-19		,			26 25			96	,		37t	9 7
	2001-06	273 322	4,033	14.8 12.2	55t 72	20	10. Derrick Mason	2004 1988	72	1,168	12.2 15.8		10
11. Curtis Duncan	1987-93		3,935				11. Drew Hill			1,141		57t	
12. Chris Sanders	1995-01	177	3,285	18.6	83t	17	Tim Smith	1984	69	1,141	16.5	75t	4
13. Kendall Wright	2012-16	280	3,244	11.6	52t	18	13. Charley Frazier	1966	57 72	1,129	19.8	79	12
14. Tim Smith	1980-86	206	3,107	15.1	75t	12	14. Derrick Mason	2001	73	1,128	15.5	71t	9
15. Charley Frazier	1962-68	179	3,060	17.1	80	22	15. Drew Hill	1986	65	1,112	17.1	81t	5
16. A.J. Brown	2019-21	185	2,995	16.2	91t	24	16. Drew Hill	1991	90	1,109	12.3	61t	4
17. Bill Groman	1960-62	143	2,976	20.8	80	32	17. Delanie Walker	2015	94	1,088	11.6	61t	6
18. Corey Davis	2017-20	207	2,851	13.8	75t	11	18. Kendall Wright	2013	94	1,079	11.5	45	2
19. Alvin Reed	1967-72	199	2,818	14.2	60	11	19. A.J. Brown	2020	70	1,075	15.4	73t	11

CAREER SCORING

19 20. Ken Burrough

1975

53

1,063

20.1

77t

8

Player	Years	TD	Rush	Rec	Ret	XPM	FGM	2PT	Points
1. Al Del Greco	1991-00	0	0	0	0	322	246	0	1,060
Rob Bironas	2005-13	0	0	0	0	315	239	0	1,032
George Blanda	1960-66	4	4	0	0	301	91	0	598
4. Derrick Henry	2016-23	92	89	3	0	0	0	2	556
Tony Zendejas	1985-90	0	0	0	0	197	117	0	548
Ryan Succop	2014-19	0	0	0	0	178	117	0	529
Eddie George	1996-03	74	64	10	0	0	0	3	450
8. Earl Campbell	1978-84	73	73	0	0	0	0	0	438
9. Toni Fritsch	1977-81	0	0	0	0	149	81	0	392
10. Chris Johnson	2008-13	58	50	8	0	0	0	1	350
11. Skip Butler	1972-77	0	0	0	0	122	70	0	332
12. Charlie Hennigan	1960-66	51	0	51	0	0	0	0	306
13. Ken Burrough	1971-81	48	1	47	0	0	0	0	288
Ernest Givins	1986-94	48	1	46	1	0	0	0	288
Haywood Jeffires	1987-95	47	0	47	0	0	0	3	288
16. Drew Hill	1985-91	47	0	47	0	0	0	0	282
17. Derrick Mason	1997-04	40	0	37	3	0	0	1	242
18. Steve McNair	1995-05	36	36	0	0	0	0	3	222
19. Lorenzo White	1988-94	36	29	6	1	0	0	0	216
20. Billy Cannon	1960-63	35	14	20	1	0	0	1	212

20. Kenny Britt

2009-13

157

2,450

15.6

80t

ALL-TIME TEAM LEADERS BY CATEGORY

				SEA	SON S	SCORI	NG		
Player	Year	TD	Rush	Rec	Ret	XPM	FGM	2PT	Points
Ryan Succop	2017	0	0	0	0	31	35	0	136
Al Del Greco	1998	0	0	0	0	28	36	0	136
Rob Bironas	2007	0	0	0	0	28	35	0	133
Al Del Greco	1996	0	0	0	0	35	32	0	131
Rob Bironas	2008	0	0	0	0	40	29	0	127
Al Del Greco	1993	0	0	0	0	39	29	0	126
Gary Anderson	2003	0	0	0	0	42	27	0	123
Rob Bironas	2011	0	0	0	0	34	29	0	121
Randy Bullock	2021	0	0	0	0	42	26	0	120
10. Rob Bironas	2009	0	0	0	0	37	27	0	118
Al Del Greco	2000	0	0	0	0	37	27	0	118
12. Rob Bironas	2013	0	0	0	0	41	25	0	116
13. George Blanda	1960	4	4	0	0	46	15	0	115
Tony Zendejas	1989	0	0	0	0	40	25	0	115
15. Earl Campbell	1979	19	19	0	0	0	0	0	114
Al Del Greco	1995	0	0	0	0	33	27	0	114
Tony Zendejas	1988	0	0	0	0	48	22	0	114
18. Al Del Greco	1997	0	0	0	0	32	27	0	113
19. George Blanda	1961	0	0	0	0	64	16	0	112
20. Joe Nedney	2002	0	0	0	0	36	25	0	111

CAREER I	KICKOFF	RE	TURNS	(YAR	SEASON	KICK	OFF R	ETUR	NS (A)	/G.)			
Player	Years	No	Yds	Avg	Lg	TD	Player	Year	No	Yds	Avg	Ĺg	TD
Bobby Jancik	1962-67	158	4,185	26.5	61	0	Darius Jennings	2018	22	698	31.7	94t	1
Derrick Mason	1997-04	156	3,496	22.4	101t	1	2. Ken Hall	1960	19	594	31.3	104t	1
Carl Roaches	1980-84	150	3,276	21.8	97t	2	Bobby Jancik	1962	24	726	30.3	61	0
Billy Johnson	1974-80	121	2,902	24.0	81t	2	Bobby Jancik	1963	45	1,317	29.3	53	0
Marc Mariani	2010-13,16	118	2,838	24.1	98t	1	Chris Carr	2008	35	984	28.1	52	0
Mel Gray	1995-97	111	2,592	23.4	88	0	Carl Roaches	1981	28	769	27.5	96t	1
7. Adam Jones	2005-06	63	1,648	26.2	85	0	7. Billy Johnson	1974	29	785	27.1	67	0
Zeke Moore	1967-77	64	1,618	25.3	92t	1	8. Derrick Mason	2000	42	1,132	27.0	66	0
Darius Reynaud	2012-13	68	1,595	23.5	105t	1	Bob Gresham	1973	27	723	26.8	103t	1
Willie Drewrey	1985-93	75	1,581	21.1	50	0	10. Adam Jones	2005	43	1,127	26.2	85	0
11. Allen Pinkett	1986-91	80	1,577	19.7	48	0	11. Linzy Cole	1971	32	834	26.1	45	0
12. Jerry LeVias	1969-70	64	1,538	24.0	87	0	12. Adam Jones	2006	20	521	26.1	70	0
13. Bobby Wade	2005-06	50	1,194	23.9	48	0	13. Bobby Jancik	1966	34	875	25.7	53	0
14. Billy Cannon	1960-63	46	1,186	25.8	88t	1	14. Steve Brown	1983	31	795	25.6	93t	1
15. Leonard Harris	1987-93	53	1,130	21.3	63	0	15. Marc Mariani	2010	60	1,530	25.5	98t	1
16. Leon Washington	2013-14	47	1,219	25.9	95	0	16. Billy Johnson	1977	25	630	25.2	76t	1
17. Chris Carr	2008	35	984	28.1	52	0	17. Alvin Haymond	1973	28	703	25.1	47	0
18. Mike Archie	1996-98	46	961	20.9	50	0	18. Jerry Le Vias	1969	38	940	24.7	87	0
19. Bob Gresham	1973-74	36	903	25.1	103t	1	19. Willie Drewrey	1985	26	642	24.7	50	0
20. Willie Tullis	1981-84	38	886	23.3	95t	1	20. Zeke Moore	1968	32	787	24.6	45	0

CAREE	R PUNT	RET	URN	NS (Y	ARDS	S)		SEASC	N PU	JNT RE	TUF	RNS (AVG.)	
Player	Years	No	FC	Yds	Avg	Ĺg	TD	Player	Year	No	FC	Yds	Avg	Ĺg	TD
1. Billy Johnson	1974-80	155	21	2,040	13.2	87t	5	Billy Johnson	1977	35	8	539	15.4	87t	2
Derrick Mason	1997-04	182	94	1,590	8.7	69t	2	Billy Johnson	1975	40	1	612	15.3	83t	3
Carl Roaches	1980-84	151	31	1,095	7.3	68	0	Billy Johnson	1974	30	3	409	13.6	49	0
Marc Mariani	2010-13,16	102	57	1,054	10.3	87t	2	Darius Reynaud	2012	31	17	410	13.2	81t	2
Willie Drewrey	1985-93	104	45	771	7.4	25	0	Derrick Mason	2000	51	17	662	13.0	69t	1
Adam Jones	2005-06	63	11	712	11.3	90t	4	Adam Jones	2006	34	3	440	12.9	90t	3
Mel Gray	1995-97	69	45	652	9.4	40	0	7. Marc Mariani	2010	27	17	329	12.2	87t	1
Bobby Jancik	1962-67	67	-	647	9.7	82	1	Justin McCareins	2003	29	17	330	11.4	58t	1
Darius Reynaud	2012-13	49	25	545	11.1	81t	2	Marc Mariani	2011	46	18	490	10.7	79t	1
10. Jerry LeVias	1969-70	60	19	505	8.4	46	0	10. Billy Johnson	1976	38	9	403	10.6	46	0
Kenny Johnson	1986-89	73	32	488	6.7	26	0	11. Mel Gray	1995	30	20	303	10.1	20	0
12. Adoree' Jackson	2017-20	53	19	464	8.8	46	0	12. Chris Carr	2008	32	20	323	10.1	44	0
13. Justin McCareins	2001-08	37	21	403	10.9	58t	1	13. Chester Rogers	2021	30	20	293	9.8	55	0
14. Ernest Givins	1986-94	56	-	397	7.1	78t	1	14. Chris Davis	2007	31	12	293	9.5	39	0
15. Larry Carwell	1967-68	36	6	381	10.6	54	0	15. Adam Jones	2005	29	8	272	9.4	52t	1
16. Dexter McCluster	2014-15	46	29	372	8.1	48	0	16. Mel Gray	1996	22	15	205	9.3	40	0
17. Fred Glick	1961-66	44	-	326	7.4	-	0	Adoree' Jackson	2018	16	9	148	9.3	26	0
18. Chris Carr	2008	32	20	323	10.1	44	0	18. Dexter McCluster	2015	24	15	217	9.0	37	0
19. Chris Davis	2007-08	33	13	299	9.1	39	0	19. Fred Glick	1963	19	-	171	9.0	22	0
20. Chester Rogers	2021	30	20	293	9.8	55	0	20. Willie Drewrey	1985	24	10	215	9.0	23	0

ALL-TIME TEAM LEADERS BY CATEGORY

			C	AREER	PUNTI	NG (P	UNTS)		
Player	Years	Punt	Blk	Yds	Avg	ΤÈ	ln20 ′	Lg	NetAvg
Brett Kern	2009-21	923	5	42,333	45.9	48	373	79	40.8
2. Craig Hentrich	1998-09	861	1	36,926	42.9	95	295	78	37.2
3. Jim Norton	1960-68	522	7	21,961	42.1	-	-	79	-
4. Cliff Parsley	1977-82	431	3	17,136	39.8	33	85	62	32.3
5. Dan Pastorini	1971-79	316	1	12,530	39.7	-	-	74	-
6. Greg Montgomery	1988-93	310	6	13,529	43.6	35	74	77	36.6
7. Lee Johnson	1985-87	212	0	8,739	41.2	20	53	66	35.1
8. John James	1982-84	198	1	7,878	39.8	15	36	56	32.4
9. Rich Camarillo	1994-95	173	1	7,280	42.1	17	61	60	35.7
10. Ryan Stonehouse	2022-23	143	1	7,591	53.1	19	58	74	44.0
11. Reggie Roby	1996-97	140	1	6.022	43.0	8	50	68	36.7

SEASON PUNTING (AVERAGE)

Player	Year	Punt	Blk	Yds	Ava	тв	In20	La	NetAvg
						10			
1. Ryan Stonehouse	2022	90	0	4,779	53.1	9	30	74	44.0
Brett Kern	2017	75	0	3,728	49.7	5	28	74	44.6
Brett Kern	2012	81	2	3,855	47.6	5	30	71	40.4
Brett Kern	2015	88	0	4,175	47.4	1	34	61	40.3
Craig Hentrich	1998	69	0	3,258	47.2	11	18	71	39.2
Brett Kern	2019	78	0	3,672	47.1	2	37	70	43.1
Brett Kern	2018	74	1	3,483	47.1	3	39	62	41.7
Greg Montgomery	1992	53	2	2,487	46.9	9	14	66	37.3
Brett Kern	2014	88	1	4,118	46.8	7	28	79	40.8
10. Brett Kern	2020	37	0	1,695	45.8	3	22	66	41.5
Greg Montgomery	1993	54	0	2,462	45.6	5	13	77	39.1

CAR	REER IN	ITER	CEPTION	ONS			SEA	SON	INTERC	EPTI	ONS		
Player	Years	No	Yds	Avg	Lg	TD	Player	Year	No	Yds	Avg	Lg	TD
Jim Norton	1960-68	45	592	13.2	56	1	Fred Glick	1963	12	180	15.0	45	1
Cris Dishman	1988-96	31	348	11.2	43	1	Mike Reinfeldt	1979	12	205	17.1	39	0
Fred Glick	1961-66	30	390	13.0	45	1	Miller Farr	1967	10	264	26.4	67	3
Kevin Byard	2016-23	27	333	12.3	33	1	4. W.K. Hicks	1965	9	156	17.3	31	0
Tony Banfield	1960-65	27	224	8.3	58	0	Ken Houston	1971	9	220	24.4	48t	4
W.K. Hicks	1964-69	27	457	16.9	62	0	Jim Norton	1961	9	150	16.7	36	0
Darryll Lewis	1991-98	27	540	20.0	98t	5	7. Kevin Byard	2017	8	130	16.3	33	0
Mike Reinfeldt	1976-83	26	375	14.4	39	0	Tony Banfield	1961	8	136	17.0	58	0
Michael Griffin	2007-15	25	328	13.1	83t	1	Pete Jaquess	1964	8	141	17.6	98t	1
Ken Houston	1967-72	25	650	26.0	78	9	Richard Johnson	1990	8	100	12.5	35	1
11. Zeke Moore	1967-77	24	444	18.5	74	2	Jim Norton	1962	8	75	9.4	36	0
12. Willie Alexander	1971-79	23	379	16.5	95t	1	12. Tony Banfield	1963	7	21	3.0	14	0
Samari Rolle	1998-04	23	349	15.2	81t	1	Michael Griffin	2008	7	172	24.6	83t	1
14. Marcus Robertson	1991-00	22	428	19.5	69	0	Jim Norton	1965	7	52	7.4	18	0
15. Gregg Bingham	1973-84	21	279	13.3	54	0	Marcus Robertson	1993	7	137	19.6	69	0
16. Keith Bulluck	2000-09	19	192	10.1	35	1	Samari Rolle	2000	7	140	20.0	81t	1
Miller Farr	1967-69	19	416	21.9	67	5	Jack Tatum	1980	7	100	14.3	35	0
18. Steve Brown	1983-90	18	264	14.7	44t	1	18. (15 tied with 6)						
19. Andre Dyson	2001-04	16	260	16.3	51t	3	, ,						
Bubba McDowell	1989-94	16	190	11.9	26t	1							
Chris Hope	2006-11	16	266	16.6	61t	1							

 ~ A	DI	EE	0	A 4	CX

Player	Years	No
Elvin Bethea	1968-83	105.0
2. Ray Childress	1985-95	75.5
Jesse Baker	1979-87	66.0
 William Fuller 	1986-93	59.0
5. Sean Jones	1988-93	57.5
Jevon Kearse	1999-03, 08-09	52.0
Jurrell Casey	2011-19	51.0
Robert Brazile	1975-84	48.0
Ted Washington	1973-82	45.0
10. Derrick Morgan	2010-18	44.5
11. Harold Landry III	2018-23	40.5
12. Kyle Vanden Bosch	2005-09	38.5
13. Curley Culp	1974-80	31.0

SEASON SACKS*

	0-710011	0,10,10
Player	Year	No
 Elvin Bethea 	1973	17.0
Jesse Baker	1979	15.5
William Fuller	1991	15.0
Elvin Bethea	1976	14.5
Jevon Kearse	1999	14.5
Elvin Bethea	1971	13.0
Ray Childress	1992	13.0
Sean Jones	1993	13.0
Jason Babin	2010	12.5
Sean Jones	1990	12.5
Kyle Vanden Bosch	2005	12.5

^{*} Individual sacks did not become an official statistic until 1982.

^{*} Individual sacks did not become an official statistic until 1982.

ALL-TIME TEAM LEADERS BY CATEGORY

CAREER TACKLES (SINCE 1974)

Player No Years 1. Gregg Bingham 1973-84 1,970 2. Robert Brazile 1975-84 1,281 1,265 3. Keith Bulluck 2000-09 4. Michael Griffin 2007-15 912 5. Ted Washington 1973-82 907 6. Al Smith 1987-96 877 7. John Grimsley 1984-90 836 788 8. Blaine Bishop 1993-01 9. Ray Childress 1985-95 784 10. Steve Kiner 1974-78 738

SEASON TACKLES (SINCE 1974)

			1
Pla	ayer	Year	` No
1.	Gregg Bingham	1978	223
2.	Gregg Bingham	1980	212
3.	Gregg Bingham	1974	206
4.	Gregg Bingham	1979	203
5.	John Grimsley	1986	199
6.	Robert Abraham	1984	198
7.	Gregg Bingham	1976	191
8.	Gregg Bingham	1977	190
9.	Gregg Bingham	1975	185
	Robert Brazile	1978	185

	YEAR-BY-YEAR LEADERS														
		RUS	HING				Year	Player	At	t	Yds	Avg	L	q	TD
Year	Player	Att	Yds	Avg	Lg	TD	2014	Bishop Sankey	15.		569	3.7	2		2
1960	Billy Cannon	152	644	4.2	9 39	1	2015	Antonio Andrews	14:		520	3.6		8	3
1961	Billy Cannon	200	948	4.7	61t	6	2016	DeMarco Murray	29	3 1,	287	4.4	75		9
1962	Charles Tolar	244	1,012	4.1	25	7	2017	Derrick Henry	17		744	4.2	75		5
1963	Charles Tolar	194	659	3.4	33	3	2018	Derrick Henry	21		059	4.9	99		12
1964	Sid Blanks	145	756	5.2	91t	6	2019	Derrick Henry	30		540	5.1	74		16
1965	Ode Burrell	130	528	4.1	63	3	2020	Derrick Henry	37		027	5.4	94		17
1966	Ode Burrell	122	406	3.3	45	0	2021	Derrick Henry	219		937	4.3	76		10
1967	Hoyle Granger	236	1,194	5.1	67t	6	2022	Derrick Henry	34	91,	538	4.4	5	ь	13
1968	Hoyle Granger	202	848	4.2	47	7			_						
1969	Hoyle Granger	186	740	4.0	23	3			P/	\SSI	NG				
1970	Joe Dawkins	124	517	4.2	49t	2	Year	Player	Att	Cmp	Yds	Pct	TD	Int	Avg
1971	Robert Holmes	112	323	2.9	31	4	1960	George Blanda	363	169	2,413	46.6	24	22	6.7
1972	Fred Willis	134	461	3.4	43	0	1961	George Blanda	362	187	3,330	51.7	36	22	9.2
1973	Fred Willis	171	579	3.4	25	4	1962	George Blanda	418	197	2,810	47.1	27	42	6.7
1974	Willie Rodgers	122	413	3.4	20	5	1963	George Blanda	423	224	3,003	52.9	24	25	7.0
1975	Ronnie Coleman	175	790	4.5	46t	5	1964	George Blanda	505	262	3,282	51.9	17	27	6.4
1976	Ronnie Coleman	171	684	4.0	39	2	1965	George Blanda	442	186	2,542	42.1	20	30	5.8
1977	Ronnie Coleman	185	660	3.6	22	5	1966	George Blanda	271	122	1,764	45.0	17	21	6.4
1978	Earl Campbell	302	1,450	4.8	81t	13	1967	Pete Beathard	231	94	1,114	40.7	9	14	4.8
1979	Earl Campbell	368	1,697	4.6	61t	19	1968	Pete Beathard	223	105	1,559	47.1	7	16	6.9
1980 1981	Earl Campbell	373 361	1,934 1,376	5.2 3.9	55t 43	13 10	1969	Pete Beathard	370	180	2,455	48.6	10	21	6.4
1982	Earl Campbell Earl Campbell	157	538	3.4	22	2	1970	Charley Johnson	281	144	1,652	51.2	7	12	5.9
1983	Earl Campbell	322	1,301	4.0	42	12	1971	Dan Pastorini	270	127	1,702	47.0	7	21	6.3
1984	Larry Moriarty	189	785	4.0	51	6	1972	Dan Pastorini	299	144	1,711	48.2	7	11	5.7
1985	Mike Rozier	133	462	3.5	30	8	1973	Dan Pastorini	290	154	1,482	53.1	5	17	5.1
1986	Mike Rozier	199	662	3.3	19t	4	1974	Dan Pastorini	247	140	1,571	56.7	10	10	6.4
1987	Mike Rozier	229	957	4.2	41	3	1975	Dan Pastorini	342	163	2,053	47.7	14	16	6.0
1988	Mike Rozier	251	1,002	4.0	28	10	1976 1977	Dan Pastorini	309	167	1,785	53.5 53.0	10 13	10 18	5.7 6.2
1989	Alonzo Highsmith	128	531	4.1	25	4	1977	Dan Pastorini Dan Pastorini	319 368	169 199	1,987 2,473	53.0 54.1	16	17	6.7
1990	Lorenzo White	168	702	4.2	22	8	1976	Dan Pastorini	324	163	2,473	50.3	14	18	6.5
1991	Allen Pinkett	171	720	4.2	32	9	1980	Ken Stabler	454	293	3,202	64.5	13	28	7.0
1992	Lorenzo White	265	1,226	4.6	44	7	1981	Ken Stabler	285	165	1,988	57.9	14	18	6.9
1993	Gary Brown	195	1,002	5.1	26	6	1982	Archie Manning	125	66	877	52.8	6	6	7.0
1994	Lorenzo White	191	757	4.0	33	3	1983	Oliver Luck	217	124	1,375	57.1	8	13	6.3
1995	Rodney Thomas	251	947	3.8	74t	5	1984	Warren Moon	450	259	3,338	57.6	12	14	7.4
1996	Eddie George	335	1,368	4.1	76	8	1985	Warren Moon	377	200	2,709	53.1	15	19	7.2
1997	Eddie George	357	1,399	3.9	30	6	1986	Warren Moon	488	256	3,489	52.5	13	26	7.2
1998	Eddie George	348	1,294	3.7	37t	5	1987	Warren Moon	368	184	2,806	50.0	21	18	7.6
1999	Eddie George	320	1,304	4.1	40	9	1988	Warren Moon	294	160	2,327	54.4	17	8	7.9
2000	Eddie George	403	1,509	3.7	35t	14	1989	Warren Moon	464	280	3,631	60.3	23	14	7.8
2001	Eddie George	315	939	3.0	27	5	1990	Warren Moon	584	362	4,689	62.0	33	13	8.0
2002	Eddie George	343	1,165	3.4	35	12	1991	Warren Moon	655	404	4,690	61.7	23	21	7.2
2003	Eddie George	312	1,031	3.3	27	5	1992	Warren Moon	346	224	2,521	64.7	18	12	7.3
2004	Chris Brown	220	1,067	4.9	52	6	1993	Warren Moon	520	303	3,485	58.3	21	21	6.7
2005	Chris Brown	224	851	3.8	38t	5	1994	Billy Joe Tolliver	240	121	1,287	50.4	6	7	5.4
2006	Travis Henry	270	1,211	4.5	70t	7	1995	Chris Chandler	356	225	2,460	63.2	17	10	6.9
2007	LenDale White	303	1,110	3.7	28	7	1996	Chris Chandler	320	184	2,099	57.5	16	11	6.6
2008	Chris Johnson	251	1,228	4.9	66t	9	1997	Steve McNair	415	216	2,665	52.0	14	13	6.4
2009	Chris Johnson	358	2,006	5.6	91t	14	1998	Steve McNair	492	289	3,228	58.7	15	10	6.5
2010	Chris Johnson	316	1,364	4.3	76t	11	1999	Steve McNair	331	187	2,179	56.5	12	8	6.6
2011	Chris Johnson	262	1,047	4.0	48t	4	2000	Steve McNair	396	248	2,847	62.6	15	13	7.2
2012	Chris Johnson	276	1,243	4.5	94t	6	2001	Steve McNair	431	264	3,350	61.3	21	12	7.8
2013	Chris Johnson	279	1,077	3.9	30t	6	2002	Steve McNair	492	301	3,387	61.2	22	15	6.9
							l								

	· · · · · · · · · · · · · · · · · · ·														
					<u> </u>	/EAF	R-B	Y-YE	AR L	EADERS					
Year	Player	Att	Cmp	Yds	Pct	TD	Int	Avg	Year	Player	No	Yds	Avg	Lg	TD
2003	Steve McNair	400	250	3,215	62.5	24	7	8.0	2004	Derrick Mason	96	1,168	12.2	37t	7
2004	Billy Volek	357	218	2,486	61.1	18	10	7.0	2005	Drew Bennett	58	738	12.7	55t	4
2005	Steve McNair	476	292	3,161	61.3	16	11	6.6	2006	Drew Bennett	46	737	16.0	39	3
2006	Vince Young	357	184	2,199	51.5	12	13	6.2	2007	Justin Gage	55	750	13.6	73	2
2007 2008	Vince Young Kerry Collins	382 415	238 242	2,546 2,676	62.3 58.3	9 12	17 7	6.7 6.5	2008	Roydell Williams Bo Scaife (TE)	55 58	719 561	13.1 9.7	48 44	4 2
2009	Vince Young	259	152	1,879	58.7	10	7	7.3	2008	Chris Johnson (RB)	50	503	10.1	69t	2
2010	Kerry Collins	278	160	1,823	57.6	14	8	6.6	2010	Chris Johnson (RB)	44	245	5.6	25	1
2011	Matt Hasselbeck	518	319	3,571	61.6	18	14	6.9	2011	Nate Washington	74	1,023	13.8	57	7
2012	Jake Locker	314	177	2,176	56.4	10	11	6.9	2012	Kendall Wright	64	626	9.8	38	4
2013	Ryan Fitzpatrick	350	217	2,454	62.0	14	12	7.0	2013	Kendall Wright	94	1,079	11.5	45	2
2014	Zach Mettenberger	179	107	1,412	59.8	8	7	7.9	2014	Delanie Walker	63	890	14.1	68	4
2015	Marcus Mariota	370	230	2,818	62.2	19	10	7.6	2015	Delanie Walker	94	1,088	11.6	61t	6
2016	Marcus Mariota	451	276	3,426	61.2	26	9	7.6	2016	Rishard Matthews	65	945	14.5	60	9
2017	Marcus Mariota	453	281	3,232	62.0	13	15	7.1		Delanie Walker	65	800	12.3	47	7
2018	Marcus Mariota	331	228	2,528	68.9	11	8	7.6	2017	Delanie Walker	74	807	10.9	42	3
2019	Ryan Tannehill	286	201	2,742	70.3	22	6	9.6	2018	Corey Davis	65	891	13.7	51	4
2020	Ryan Tannehill	481	315	3,819	65.5	33 21	7 14	7.9 7.0	2019	A.J. Brown	52 70	1,051	20.2	91t 73t	8 11
2021 2022	Ryan Tannehill Ryan Tannehill	531 325	357 212	3,734 2,536	67.2 65.2	13	6	7.0 7.8	2020 2021	A.J. Brown A.J. Brown	63	1,075 869	15.4 13.8	731 57t	5
2022	Kyan tanneniii	323	212	2,330	65.2	13	0	7.0	2021	Robert Woods	53	527	9.9	41	2
		DE	0EN/						2022	Nobell Woods	55	521	3.3	41	2
Year	Player	KE	CEIV	ING Yds	Avg	L	α	TD			SCC	RING			
1960	Bill Groman	7		473	20.5	80		12	Year	Player	TD	PAT	FG	Tot	
1961	Charlie Hennigan	82	2 1,	746	21.3	80)t	12	1960	George Blanda	4	46	15	115	
1962	Charlie Hennigan	54	4 8	867	16.1	75	5t	8	1961	George Blanda	0	64	16	112	
1963	Charlie Hennigan	6	,	051	17.2	83		10	1962	George Blanda	0	48	11	81	
1964	Charlie Hennigan	10		546	15.3	53		8	1963	George Blanda	0	37	9	64	
1965	Ode Burrell (RB)	5		650	11.8	52		4	1964	George Blanda	0	38	13	76	
1966	Charles Frazier	5		129	19.8	79		12	1965	George Blanda	0	28	11	61	
1967	Hoyle Granger (RE	,		300	9.6	4:		3	1966	George Blanda	0	39	16	87 72	
1968 1969	Alvin Reed (TE) Alvin Reed (TE)	40 5		747 664	16.2 13.0	6 4:		5 2	1967 1968	John Wittenborn Wayne Walker	0	30 26	14 8	72 50	
1970	Alvin Reed (TE)	4		604	12.9	3		2	1969	Roy Gerela	0	29	19	86	
1971	Jim Beirne	38		550	14.5	4		1	1970	Roy Gerela	0	23	18	77	
1972	Fred Willis (RB)	4		297	6.6	2		2	1971	Mark Moseley	0	25	16	73	
1973	Fred Willis (RB)	5		371	6.5	5	0	1	1972	Skip Butler	0	12	16	51	
1974	Ken Burrough	30	6 4	492	13.7	5	1	2	1973	Skip Butler	0	15	21	66	
1975	Ken Burrough	5		063	20.1	77		8	1974	Skip Butler	0	29	9	56	
1976	Ken Burrough	5		932	18.2	6		7	1975	Skip Butler	0	31	18	85	
1977	Ken Burrough	4:		816	19.0	85		8	1976	Skip Butler	0	24	16	72	
1978	Ken Burrough	4		624	13.3	4		2	1977	Toni Fritsch	0	19	12	55	
1979 1980	Ken Burrough	4(752 712	18.8 12.1	55 79		6 5	<i>1978</i> 1979	Earl Campbell (RB)	<i>13</i> 19	<i>0</i> 0	<i>0</i> 0	<i>7</i> 8 114	
1981	Mike Barber (TE) Ken Burrough	59 40		7 12 668	16.7	7 s		5 7	1979	Earl Campbell (RB) Toni Fritsch	0	26	19	83	
1982	Dave Casper (TE)	30		573	15.9	3		6	1981	Toni Fritsch	0	32	15	77	
1983	Tim Smith	8		176	14.2	47		6	1982	Dave Casper (TE)	6	0	0	36	
1984	Tim Smith	69		141	16.5	75		4	1983	Florian Kempf	0	33	17	84	
1985	Butch Woolfolk (RE			814	10.2	80		4	1984	Joe Cooper	0	13	11	46	
1986	Drew Hill	6	5 1,	112	17.1	81	lt	5	1985	Tony Zendejas	0	29	21	92	
1987	Ernest Givins	5		933	17.6	83		6	1986	Tony Zendejas	0	28	22	94	
1988	Drew Hill	7:		141	15.8	57		10	1987	Tony Zendejas	0	32	20	92	
1989	Drew Hill	60		938	14.2	5		8	1988	Tony Zendejas	0	48	22	114	
1990	Haywood Jeffires	74		048	14.2	87		8	1989	Tony Zendejas	0	40	25	115	
1001	Drew Hill	74		019	13.8	5		5	1990	Lorenzo White (RB)	12	0	0	72	
1991 1992	Haywood Jeffires Haywood Jeffires	100 90		181 913	11.8 10.1	4. 4.		7 9	1991 1992	lan Howfield Al Del Greco	0 0	25 41	13 21	64 104	
1992	Webster Slaughter			904	11.7	4		5	1992	Al Del Greco	0	39	29	126	
1993	Webster Slaughter			846	12.4	5		2	1993	Al Del Greco	0	18	16	66	
100-1	Haywood Jeffires	68		783	11.5	5		6	1995	Al Del Greco	0	33	27	114	
1995	Haywood Jeffires	6		684	11.2	35		8	1996	Al Del Greco	0	35	32	131	
1996	Frank Wycheck (TI			511	9.6	2		6	1997	Al Del Greco	0	32	27	113	
1997	Frank Wycheck (TI	,		748	11.9	4		4	1998	Al Del Greco	0	28	36	136	
1998	Frank Wycheck (TI	E) 70	0 .	768	11.0	3		2	1999	Al Del Greco	0	43	21	106	
1999	Frank Wycheck (TI	,		641	9.3	3		2	2000	Al Del Greco	0	37	27	118	
2000	Frank Wycheck (TI	,		636	9.1	2		4	2001	Joe Nedney	0	34	20	94	
2001 2002	Derrick Mason Derrick Mason	7: 7:		128 012	15.5 12.8	71 4		9 5	2002	Joe Nedney Gary Anderson	0	36 42	25 27	111 123	
ZUUZ	DELLICK MASON	/:		UI/	1/0	41	C)	ລ	1 /005	GALV ADDELSON	U	4/	//	1/3	

Gary Anderson

Gary Anderson

Derrick Mason

Derrick Mason

1,012

1,303

12.8

13.7

50t

YEAR-BY-YEAR LEADERS

Avg

23.4

28.1 21.8

25.5

23.4

23.4

30.1

23.8

21.9

21.5

23.1

31.7

22.4

18.3

20.1

21.8

Lg 48

52

56

98t

49

95

52

32

37

57

94t

45

30

37

37

105t

TD

0

0

0

1

0

1

0

0

0

0

1

0

0

0

Year	Player	TD	PAT	FG	Tot	Year	Player	No	Yds
2005	Rob Bironas	0	30	23	99	 2007	Michael Griffin	18	422
2006	Rob Bironas	0	32	22	98	2008	Chris Carr	35	984
2007	Rob Bironas	0	28	35	133	2009	Kenny Britt	24	523
2008	Rob Bironas	0	40	29	127	2010	Marc Mariani	60	1,530
2009	Rob Bironas	0	37	27	118	2011	Marc Mariani	32	748
2010	Rob Bironas	0	38	24	110	2012	Darius Reynaud	53	1,240
2011	Rob Bironas	0	34	29	121	2013	Leon Washington	16	481
2012	Rob Bironas	0	35	25	110	2014	Leon Washington	31	738
2013	Rob Bironas	0	41	25	116	2015	Dexter McCluster	13	285
2014	Ryan Succop	0	27	19	84	2016	Marc Mariani	26	560
2015	Ryan Succop	0	29	14	71	2017	Adoree' Jackson	25	578
2016	Ryan Succop	0	39	22	105	2018	Darius Jennings	22	698
2017	Ryan Succop	0	31	35	136	2019	Kalif Raymond	18	403
2018	Ryan Succop	0	28	26	106	2020	Kalif Raymond	15	275
2019	Derrick Henry	18	0	0	108	2021	Chester Rogers	14	282
2020	Derrick Henry	17	0	0	104	2022	Hassan Haskins	19	414
2021	Randy Bullock	0	42	26	120				
2022	Randy Bullock	0	28	17	79		PU	JNT R	ETURI

2022	Randy Bullock	0	28	17	79		PUNT RETURNS						
	1/10	KOEE	DETII	DNC			<u>Year</u>	Player	No	Yds	Avg	Lg	TD
	_	_	RETU	_			1960	Billy Cannon	4	96	24.0	51	0
Year	Player	No No	Yds	Avg	Lg	TD	1961	Billy Cannon	9	70	7.8	20	0
1960	Ken Hall	19	594	31.3	104t	1	1962	Bobby Jancik	14	164	11.7	21	0
1961	Billy Cannon	18	439	24.4	47	0	1963	Bobby Jancik	13	145	11.2	56	0
1962	Bobby Jancik	24	726	30.3	61	0	1964	Bobby Jancik	14	220	15.7	82t	1
1963	Bobby Jancik	45	1,315	29.3	53	0	1965	Bobby Jancik	12	85	7.1	25	0
1964	Ode Burrell	17	449	26.4	93t	1	1966	Ode Burrell	8	76	9.5	29	0
1965	Bobby Jancik	18	430	23.9	43	0	1967	Larry Carwell	9	154	17.1	54	0
1966	Bobby Jancik	34	875	25.7	53	0	1968	Sid Blanks	22	179	8.1	39	0
1967	Zeke Moore	14	405	28.9	92	1	1969	Jerry LeVias	35	292	8.3	46	0
1968	Zeke Moore	32	787	24.6	45	0	1970	Jerry LeVias	25	213	8.5	33	0
1969	Jerry LeVias	38	940	24.7	87	0	1971	Linzy Cole	14	107	7.6	31	0
1970	Jerry LeVias	26	598	23.0	37	0	1972	Ken Houston	25	148	5.9	33	0
1971	Linzy Cole	32	834	26.1	45	0	1973	Jeff Severson	16	126	7.9	74	0
1972	Willie Rodgers	17	335	19.7	31	0	1974	Billy Johnson	30	409	13.6	49	0
1973	Bob Gresham	27	723	26.8	103t	1	1975	Billy Johnson	40	612	15.3	83t	3
1974	Billy Johnson	29	785	27.1	67	0	1976	Billy Johnson	39	397	10.2	46	0
1975	Billy Johnson	33	798	24.2	81t	1	1977	Billy Johnson	35	539	15.4	87t	2
1976	Billy Johnson	26	579	22.2	53	0	1978	Ronnie Coleman	16	142	8.9	32	0
1977	Billy Johnson	25	630	25.2	76t	1	1979	Richard Ellender	31	203	6.5	36	0
1978	Johnnie Dirden	32	780	24.4	60	0	1980	Carl Roaches	47	384	8.2	68	0
1979	Richard Ellender	24	514	21.4	35	0	1981	Carl Roaches	39	296	7.6	40	0
1980	Carl Roaches	37	746	20.2	46	0	1982	Carl Roaches	19	104	5.5	25	0
1981	Carl Roaches	28	769	27.5	96t	1	1983	Carl Roaches	20	159	8.0	23	0
1982	Carl Roaches	21	441	21.0	45	0	1984	Carl Roaches	26	152	5.8	18	0
1983	Steve Brown	31	795	25.6	93t	1	1985	Willie Drewrey	24	215	9.0	23	0
1984	Carl Roaches	30	679	22.6	49	0	1986	Willie Drewrey	25	262	7.7	25	0
1985	Willie Drewrey	26	642	24.7	52	0	1987	Kenny Johnson	24	196	8.2	26	0
1986	Willie Drewrey	25	500	20.0	32	0	1988	Kenny Johnson	30	170	5.7	16	0
	Allen Pinkett	26	519	20.0	48	0	1989	Kenny Johnson	19	122	6.4	19	0
1987	Curtis Duncan	28	546	19.5	62	0	1990	Gerald McNeil	30	172	5.7	26	0
1988	Leonard Harris	34	678	19.9	56	0	1991	Pat Coleman	22	138	6.3	24	0
1989	Kenny Johnson	21	372	17.7	39	0	1992	Webster Slaughter	20	142	7.1	20	0
1990	Gerald McNeil	27	551	20.4	64	0	1993	Willie Drewrey	41	275	6.7	18	0
1991	Allen Pinkett	26	508	19.5	41	0	1994	Ernest Givins	37	210	5.7	78t	1
1992	Pat Coleman	14	290	20.7	28	0	1995	Mel Gray	30	303	10.1	20	0
1993	Willie Drewrey	15	293	19.5	34	0	1996	Mel Gray	22	205	9.3	40	0
1994	Todd McNair	23	481	20.9	44	0	1997	Mel Gray	17	144	8.5	30	0
1995	Mel Gray	53	1,183	22.3	54	0	1998	Derrick Mason	31	228	7.4	25	0
1996	Mel Gray	50	1,224	24.5	88	0	1999	Derrick Mason	26	225	8.7	65t	1
1997	Derrick Mason	26	551	21.2	54	0	2000	Derrick Mason	51	662	13.0	69t	1
1998	Mike Archie	42	913	21.7	50	0	2001	Derrick Mason	20	128	6.4	20	0
1999	Derrick Mason	41	805	19.6	41	0	2002	John Simon	13	113	8.7	30	0
2000	Derrick Mason	42	1,132	27.0	66	0	2003	Justin McCareins	29	330	11.4	58t	1
2001	Derrick Mason	34	748	22.0	101t	1	2004	Derrick Mason	24	93	3.9	13	0
2002	John Simon	20	371	18.6	29	0	2005	Pacman Jones	29	272	9.4	52t	1
2003	Jake Schifino	35	703	20.1	39	0	2006	Pacman Jones	34	440	12.9	90t	3
2004	Jason McAddley	38	849	22.3	45	0	2007	Chris Davis	31	293	9.5	39	0
2005	Pacman Jones	43	1,127	26.2	85	0	2008	Chris Carr	32	323	10.1	44	0
2006	Bobby Wade	50	1,194	23.9	48	0	2009	Alvin Pearman	11	112	10.2	18	0

Year Player		YEAR-BY-YEAR LEADERS												
Aber March Marchan 27 379 12 2 877 781 1 2 2001 March Marchan 4 400 10.7 781 1 2 2004 Andre Dyson (CB) 6 56 9.3 28 0 2012 Darius Reynaud 31 410 13.2 811 2 2004 Andre Dyson (CB) 6 33 22.5 44 217 20 37 38 20 20 20 20 20 20 20 2	Year	Plaver	No	Yds	Ava	La	TD	Year	Plaver	No	Yds	Ava	La	TD
2011 Darius Reynaud 46 490 10,7 79t 1 2003 Samarl Rolle (CB) 6 141 23.5 52 0 2012 Darius Reynaud 18 135 7.5 35 0 2005 Reynaud 18 135 7.5 35 0 2005 Reynaud 18 135 7.5 35 0 2005 Reynaud 18 135 7.5 35 0 2005 Reynaud 18 18 18 19 2014 Reynaud 18 18 18 18 18 18 18 1														
2013 Darius Reginaud 18 135 7.5 85 0 2005 Reginando Hill (CB) 3 88 29.3 527 1 1 1 1 1 1 1 1 1	2011	Marc Mariani	46	490	10.7	79t	1	2003		6	141	23.5	52	0
2014 Decker McCluster 22 155 7.0 48 0 2006 Chris Hope (S) 5 105 21.0 611 1 1 1 1 1 1 1 1		,						I						
2015 Barder McCluster		-						I						
2016 Marco Mariani														
Adviser Jackson 34 290 8.5 48 0 2009 Corlland Finnegan (CB) 5 194 38.8 80 1									, ,					
2018 Adoree Jackson 16 148 9.3 26 0 2010 Michael Griffin (s) 4 50 12.5 28 0 0 2010 Michael Griffin (s) 2 0 0 0 0 0 0 0 0 0 0 0 0 0 0 0 0 0 0														
2019 Adam Humphries 12 78 6.5 21 0 0 0 0 0 0 0 0 0								l	0 ()					
Chester Rogers 30 293 9.8 55 0 2022 C. J. Board 14 147 10.5 19 19 18 147 10.5 19 18 19 19								l	` ,					
See Note Pare		Kalif Raymond	23		9.0		0		Jason McCourty (CB)	2		26.0	30	0
INTERCEPTIONS		•						2012	` ,					
NTERCEPTIONS	2022	C.J. Board	14	147	10.5	19	0	0040	• ()					
Player No								l						
Peter Pete								l						
Dennit Morris (LB)											42	21.0	26t	1
Julian Spence (S)	1960							2016	Perrish Cox (CB)	3	3	1.0		0
1961 Jim Norton (s)		` '						l						
1962 Jim Norton (S)	1961							I						
1905 Pfed Glark (S)		` ,												
1966 W.K. Hicks (CB) 9		Fred Glick (S)	12	180	15.0	40	1	2020	\ /					
1886 Jim Norton (S)								2021						
Jim Notion (s)		` '												
1867 Miller Farr (CB) 10 264 26.4 67 3 1868 Ken Houston (S) 5 166 32.0 661 2 1969 Miller Farr (CB) 6 48 8.0 35 0 1960 Donr Floyd (DE) 4 4 1970 Zeke Moore (CB) 6 85 14.2 32 0 1961 Doug Cline (LB) 6 8 1971 Ken Houston (S) 9 220 24.4 481 4 1962 Ed Husmann (DT) 10 10 1972 Bob Alkins (S) 2 37 18.5 34 0 1963 Ed Husmann (DT) 5 30 30 30 30 30 30 30	1966							-	, ()					
1968 Ken Houston (S) 5 160 32.0 66t 2 Year Player Total	1967	` '							9	SAC	KS			
Miller Farr (CB)		` '						Year						
1970 Zeke Moore (CB) 6		` '												
1972 Bob Alkins (S) 2 37 18.5 34 0 1963 Ed Husmann (DT) 5		Zeke Moore (CB)	6	85	14.2	32	0	1961	Doug Cline (LB)		6			
John Charles (S)		Ken Houston (S)						l	` ,					
1973 Guy Roberts (LB)	1972	` '						1963						
Jeff Severson (S)	1072	` '						1064						
1974 Bob Alkins (S) 6 85 14.2 36 0 1965 Gary Cutsinger (DE) 7 1975 Zeke Moore (CB) 5 137 27.4 74 0 1966 Gary Cutsinger (DE) 5 1976 C.L. Whittington (S) 5 103 20.6 50 0 1967 George Rice (DT) 6 1977 Mike Reinfeldt (S) 5 78 15.6 30 0 1968 Pat Holmes (DE) 6 1978 Willie Alexander (CB) 5 51 10.2 29 0 1969 Elvin Bethea (DE) 14 1979 Mike Reinfeldt (S) 12 205 17.1 39 0 1970 Elvin Bethea (DE) 9.5 1980 Jack Tatum (S) 7 100 14.3 35 0 1971 Elvin Bethea (DE) 13 1981 Greg Stemrick (CB) 3 94 31.3 38 0 1972 Mike Tilleman (DT) 12 Carter Hartwig (DB) 3 78 26.0 36 0 1973 Elvin Bethea (DE) 17 1982 Robert Brazile (LB) 1 31 31.0 31.0 31.0 31 0 1974 Ted Washington (LB) 11 Gregg Bingham (LB) 1 8 8.0 8 0 1975 Curly Culp (DT) 11.5 Vernon Perry (S) 1 8 8.0 8 0 1976 Curly Culp (DT) 11.5 1983 Willie Tullis (DB) 5 65 13.0 44 0 1977 James Young (DE) 7.5 1984 Willie Tullis (DB) 4 48 12.0 22 0 1978 Elvin Bethea (DE) 8 1985 Steve Brown (CB) 5 41 8.2 22 0 1979 Jases Baker (DE) 15.5 1986 Allen Lyday (S) 3 24 8.0 24 0 1980 Mike Stensrud (DE) 7.5 1987 Keith Bostic (S) 6 -14 -2.3 7 0 1982 Jesse Baker (DE) 5.5 1988 Steve Brown (CB) 5 41 8.2 22 0 1978 Jesse Baker (DE) 5.5 1991 Cris Dishman (CB) 6 61 10.2 43 0 1986 Jesse Baker (DE) 5.5 1992 Jerry Gray (CB) 6 24 4.0 22 0 1986 Ray Childress (DE) 5.5 1993 Marcus Robertson (S) 7 137 19.6 69 0 1984 Jesse Baker (DE) 15.5 1994 Darryll Lewis (CB) 5 103 20.6 53 1 1990 Ray Childress (DE) 8.5 1995 Darryll Lewis (CB) 5 103 20.6 53 1 1990 Ray Childress (DE) 8.5 1996 Darryll Lewis (CB) 5 127 25.4 48 0 1992	1973	, ,						1904	` ,		-			
1975 Zeke Moore (CB) 5 137 27.4 74 0 1966 Gary Cutsinger (DE) 5	1974	` '						1965						
1977 Mike Reinfeldt (S) 5 78 15.6 30 0 1968 Pat Holmes (DE) 6		` '	5	137		74	0	1966	, ,		5			
1978 Willie Alexander (CB) 5 51 10.2 29 0 1969 Elvin Bethea (DE) 9.5		C.L. Whittington (S)		103		50	0	l	George Rice (DT)		6			
1979 Mike Reinfeldt (S)		\ /						l	` ,					
1980 Jack Tatum (S) 7 100 14.3 35 0 1971 Elvin Bethea (DE) 13 1981 Greg Stemrick (CB) 3 94 31.3 38 0 1972 Mike Tilleman (DT) 12 1982 Robert Brazile (LB) 1 31 31.0 31 0 1974 Ted Washington (LB) 11 1982 Robert Brazile (LB) 1 8 8.0 8 0 1975 Curly Culp (DT) 11.5 Vernon Perry (S) 1 8 8.0 8 0 1975 Curly Culp (DT) 11.5 1983 Willie Tullis (DB) 5 65 13.0 44 0 1977 James Young (DE) 7.5 1984 Willie Tullis (DB) 4 48 12.0 22 0 1978 Elvin Bethea (DE) 14.5 1985 Steve Brown (CB) 5 41 8.2 22 0 1977 James Young (DE) 7.5 1986 <t< td=""><td></td><td>` '</td><td></td><td></td><td></td><td></td><td></td><td>I</td><td>` ,</td><td></td><td></td><td></td><td></td><td></td></t<>		` '						I	` ,					
1981 Greg Stemrick (CB) 3 94 31.3 38 0 1972 Mike Tilleman (DT) 12 Carter Hartwig (DB) 3 78 26.0 36 0 1973 Elvin Bethea (DE) 17 1982 Robert Brazile (LB) 1 31 31.0 31 0 1974 Elvin Bethea (DE) 11 1982 Robert Brazile (LB) 1 8 8.0 8 0 1975 Curly Culp (DT) 11.5 Vernon Perry (S) 1 8 8.0 8 0 1976 Elvin Bethea (DE) 14.5 1983 Willie Tullis (DB) 5 65 13.0 4 0 1977 Betvin Bethea (DE) 7.5 1984 Willie Tullis (DB) 4 48 12.0 22 0 1979 Jesse Baker (DE) 7.5 1986 Allen Lyday (S) 3 24 8.0 24 0 1980 Mike Stensrud (DE) 7 7 1986 <td< td=""><td></td><td>` ,</td><td></td><td></td><td></td><td></td><td></td><td></td><td>` ,</td><td></td><td></td><td></td><td></td><td></td></td<>		` ,							` ,					
Carler Hartwig (DB) 3 78 26.0 36 0 1973 Elvin Bethea (DE) 17			-				-	I						
1982 Robert Brazile (LB)								I	\ /					
Vernon Perry (S)	1982	Robert Brazile (LB)	1	31		31	0	1974	Ted Washington (LB)					
1983 Willie Tullis (DB) 5 65 13.0 44 0 1977 James Young (DÉ) 7.5 1984 Willie Tullis (DB) 4 48 12.0 22 0 1978 Elvin Bethea (DE) 8 1985 Steve Brown (CB) 5 41 8.2 22 0 1979 Jesse Baker (DE) 15.5 1986 Allen Lyday (S) 3 24 8.0 24 0 1980 Mike Stensrud (DE) 7 Patrick Allen (CB) 3 20 6.7 18 0 1981 Jesse Baker (DE) 10 1987 Keith Bostic (S) 6 -14 -2.3 7 0 1982 Jesse Baker (DE) 7.5 1988 Jeff Donaldson (S) 4 29 7.3 23 0 1983 Jesse Baker (DE) 5.5 1988 Steve Brown (CB) 5 54 10.8 41 0 1984 Jesse Baker (DE) 5.5 1991 Crits								I	,					
1984 Willie Tullis (DB) 4 48 12.0 22 0 1978 Elvin Bethea (DE) 8 1985 Steve Brown (CB) 5 41 8.2 22 0 1979 Jesse Baker (DE) 15.5 1986 Allen Lyday (S) 3 24 8.0 24 0 1980 Mike Stensrud (DE) 7 1987 Keith Bostic (S) 6 -14 -2.3 7 0 1982 Jesse Baker (DE) 7.5 1988 Jeff Donaldson (S) 4 29 7.3 23 0 1983 Jesse Baker (DE) 7.5 1988 Steve Brown (CB) 5 54 10.8 41 0 1984 Jesse Baker (DE) 5.5 1989 Rteve Brown (CB) 5 54 10.8 41 0 1984 Jesse Baker (DE) 11 1990 Richard Johnson (CB) 6 61 10.2 43 0 1986 Ray Childress (DE) 5 1991	4000													
1985 Steve Brown (CB) 5 41 8.2 22 0 1979 Jesse Baker (DE) 15.5 1986 Allen Lyday (S) 3 24 8.0 24 0 1980 Mike Stensrud (DE) 7 1987 Keith Bostic (S) 6 -14 -2.3 7 0 1982 Jesse Baker (DE) 10 1988 Jeff Donaldson (S) 4 29 7.3 23 0 1983 Jesse Baker (DE) 5.5 1989 Steve Brown (CB) 5 54 10.8 41 0 1984 Jesse Baker (DE) 5.5 1989 Richard Johnson (CB) 8 100 12.5 35 1 1985 Jesse Baker (DE) 5.5 1991 Cris Dishman (CB) 6 61 10.2 43 0 1986 Ray Childress (DE) 5 1992 Jerry Gray (CB) 6 24 4.0 22 0 1987 Ray Childress (DE) 6 1993<								I	0 ()					
1986 Allen Lyday (S) 3 24 8.0 24 0 1980 Mike Stensrud (DE) 7		\ /						I	` ,					
Patrick Allen (CB) 3 20 6.7 18 0 1981 Jesse Baker (DE) 10 1987 Keith Bostic (S) 6 -14 -2.3 7 0 1982 Jesse Baker (DE) 7.5 1988 Jeff Donaldson (S) 4 29 7.3 23 0 1983 Jesse Baker (DE) 5.5 1989 Steve Brown (CB) 5 54 10.8 41 0 1984 Jesse Baker (DE) 11 1990 Richard Johnson (CB) 8 100 12.5 35 1 1985 Jesse Baker (DE) 5.5 1991 Cris Dishman (CB) 6 61 10.2 43 0 1986 Ray Childress (DE) 5 1992 Jerry Gray (CB) 6 24 4.0 22 0 1987 Ray Childress (DE) 6 1993 Marcus Robertson (S) 7 137 19.6 69 0 1988 Ray Childress (DE) 8.5 1994 Darryll Lewis (CB) 5 57 11.4 20 0 William Fuller (DE) 8.5 1995 Darryll Lewis (CB) 6 145 24.2 98t 1 1989 Ray Childress (DE) 8.5 1996 Darryll Lewis (CB) 5 103 20.6 53 1 1990 Sean Jones (DE) 12.5 1997 Darryll Lewis (CB) 5 115 23.0 47t 1 1991 William Fuller (DE) 15 Marcus Robertson (S) 5 127 25.4 48 0 1992 Ray Childress (DE) 13 1998 Darryll Lewis (CB) 4 40 10.0 33 0 1993 Sean Jones (DE) 13 1998 Darryll Lewis (CB) 4 465 16.3 30 0 1994 Lamar Lathon (DE) 8.5 2000 Samari Rolle (CB) 7 140 20.0 81t 1 1995 Anthony Cook (DE) 4.5 2001 Andre Dyson (CB) 3 36 12.0 36 0 Henry Ford (DE) 4.5		,							` /					
1988 Jeff Donaldson (S) 4 29 7.3 23 0 1983 Jesse Baker (DE) 5.5 1989 Steve Brown (CB) 5 54 10.8 41 0 1984 Jesse Baker (DE) 11 1990 Richard Johnson (CB) 8 100 12.5 35 1 1985 Jesse Baker (DE) 5.5 1991 Cris Dishman (CB) 6 61 10.2 43 0 1986 Ray Childress (DE) 5 1992 Jerry Gray (CB) 6 24 4.0 22 0 1987 Ray Childress (DE) 6 1993 Marcus Robertson (S) 7 137 19.6 69 0 1988 Ray Childress (DE) 8.5 1994 Darryll Lewis (CB) 5 57 11.4 20 0 William Fuller (DE) 8.5 1995 Darryll Lewis (CB) 5 103 20.6 53 1 1990 Sean Jones (DE) 12.5 1997		Patrick Allen (CB)	3	20	6.7	18	0	1981	Jesse Baker (DE)		10			
1989 Steve Brown (CB) 5 54 10.8 41 0 1984 Jesse Baker (DE) 11 1990 Richard Johnson (CB) 8 100 12.5 35 1 1985 Jesse Baker (DE) 5.5 1991 Cris Dishman (CB) 6 61 10.2 43 0 1986 Ray Childress (DE) 5 1992 Jerry Gray (CB) 6 24 4.0 22 0 1987 Ray Childress (DE) 6 1993 Marcus Robertson (S) 7 137 19.6 69 0 1988 Ray Childress (DE) 8.5 1994 Darryll Lewis (CB) 5 57 11.4 20 0 William Fuller (DE) 8.5 1995 Darryll Lewis (CB) 6 145 24.2 98t 1 1989 Ray Childress (DE) 8.5 1996 Darryll Lewis (CB) 5 115 23.0 47t 1 1991 William Fuller (DE) 15 19		` ,						I	, ,					
1990 Richard Johnson (CB) 8 100 12.5 35 1 1985 Jesse Baker (DE) 5.5 1991 Cris Dishman (CB) 6 61 10.2 43 0 1986 Ray Childress (DE) 5 1992 Jerry Gray (CB) 6 24 4.0 22 0 1987 Ray Childress (DE) 6 1993 Marcus Robertson (S) 7 137 19.6 69 0 1988 Ray Childress (DE) 8.5 1994 Darryll Lewis (CB) 5 57 11.4 20 0 William Fuller (DE) 8.5 1995 Darryll Lewis (CB) 6 145 24.2 98t 1 1989 Ray Childress (DE) 8.5 1996 Darryll Lewis (CB) 5 103 20.6 53 1 1990 Sean Jones (DE) 12.5 1997 Darryll Lewis (CB) 5 115 23.0 47t 1 1991 William Fuller (DE) 15 <t< td=""><td></td><td>` ,</td><td></td><td></td><td></td><td></td><td></td><td></td><td>` '</td><td></td><td></td><td></td><td></td><td></td></t<>		` ,							` '					
1991 Cris Dishman (CB) 6 61 10.2 43 0 1986 Ray Childress (DE) 5 1992 Jerry Gray (CB) 6 24 4.0 22 0 1987 Ray Childress (DE) 6 1993 Marcus Robertson (S) 7 137 19.6 69 0 1988 Ray Childress (DE) 8.5 1994 Darryll Lewis (CB) 5 57 11.4 20 0 William Fuller (DE) 8.5 1995 Darryll Lewis (CB) 6 145 24.2 98t 1 1989 Ray Childress (DE) 8.5 1996 Darryll Lewis (CB) 5 103 20.6 53 1 1990 Sean Jones (DE) 12.5 1997 Darryll Lewis (CB) 5 115 23.0 47t 1 1991 William Fuller (DE) 15 Marcus Robertson (S) 5 127 25.4 48 0 1992 Ray Childress (DE) 13 1998 <									` ,					
1992 Jerry Gray (CB) 6 24 4.0 22 0 1987 Ray Childress (DE) 6 1993 Marcus Robertson (S) 7 137 19.6 69 0 1988 Ray Childress (DE) 8.5 1994 Darryll Lewis (CB) 5 57 11.4 20 0 William Fuller (DE) 8.5 1995 Darryll Lewis (CB) 6 145 24.2 98t 1 1989 Ray Childress (DE) 8.5 1996 Darryll Lewis (CB) 5 103 20.6 53 1 1990 Sean Jones (DE) 12.5 1997 Darryll Lewis (CB) 5 115 23.0 47t 1 1991 William Fuller (DE) 15 Marcus Robertson (S) 5 127 25.4 48 0 1992 Ray Childress (DE) 13 1998 Darryll Lewis (CB) 4 40 10.0 33 0 1992 Ray Childress (DE) 13 1998 Darryll Lewis (CB) 4 40 10.0 33 0 1993 S								I	, ,					
1993 Marcus Robertson (S) 7 137 19.6 69 0 1988 Ray Childress (DE) 8.5 1994 Darryll Lewis (CB) 5 57 11.4 20 0 William Fuller (DE) 8.5 1995 Darryll Lewis (CB) 6 145 24.2 98t 1 1989 Ray Childress (DE) 8.5 1996 Darryll Lewis (CB) 5 103 20.6 53 1 1990 Sean Jones (DE) 12.5 1997 Darryll Lewis (CB) 5 115 23.0 47t 1 1991 William Fuller (DE) 15 Marcus Robertson (S) 5 127 25.4 48 0 1992 Ray Childress (DE) 13 1998 Darryll Lewis (CB) 4 40 10.0 33 0 1992 Ray Childress (DE) 13 1998 Darryll Lewis (CB) 4 40 10.0 33 0 1993 Sean Jones (DE) 13 1999 Samari Rolle (CB) 4 65 16.3 30 0 1994		` ,						l						
1995 Darryll Lewis (CB) 6 145 24.2 98t 1 1989 Ray Childress (DE) 8.5 1996 Darryll Lewis (CB) 5 103 20.6 53 1 1990 Sean Jones (DE) 12.5 1997 Darryll Lewis (CB) 5 115 23.0 47t 1 1991 William Fuller (DE) 15 Marcus Robertson (S) 5 127 25.4 48 0 1992 Ray Childress (DE) 13 1998 Darryll Lewis (CB) 4 40 10.0 33 0 1993 Sean Jones (DE) 13 1999 Samari Rolle (CB) 4 65 16.3 30 0 1994 Lamar Lathon (DE) 8.5 2000 Samari Rolle (CB) 7 140 20.0 81t 1 1995 Anthony Cook (DE) 4.5 2001 Andre Dyson (CB) 3 36 12.0 36 0 Henry Ford (DE) 4.5								l						
1996 Darryll Lewis (CB) 5 103 20.6 53 1 1990 Sean Jones (DE) 12.5 1997 Darryll Lewis (CB) 5 115 23.0 47t 1 1991 William Fuller (DE) 15 Marcus Robertson (S) 5 127 25.4 48 0 1992 Ray Childress (DE) 13 1998 Darryll Lewis (CB) 4 40 10.0 33 0 1993 Sean Jones (DE) 13 1999 Samari Rolle (CB) 4 65 16.3 30 0 1994 Lamar Lathon (DE) 8.5 2000 Samari Rolle (CB) 7 140 20.0 81t 1 1995 Anthony Cook (DE) 4.5 2001 Andre Dyson (CB) 3 36 12.0 36 0 Henry Ford (DE) 4.5	1994	Darryll Lewis (CB)	5	57	11.4	20	0		William Fuller (DE)		8.5			
1997 Darryll Lewis (CB) 5 115 23.0 47t 1 1991 William Fuller (DE) 15 Marcus Robertson (S) 5 127 25.4 48 0 1992 Ray Childress (DE) 13 1998 Darryll Lewis (CB) 4 40 10.0 33 0 1993 Sean Jones (DE) 13 1999 Samari Rolle (CB) 4 65 16.3 30 0 1994 Lamar Lathon (DE) 8.5 2000 Samari Rolle (CB) 7 140 20.0 81t 1 1995 Anthony Cook (DE) 4.5 2001 Andre Dyson (CB) 3 36 12.0 36 0 Henry Ford (DE) 4.5								l	` ,					
Marcus Robertson (S) 5 127 25.4 48 0 1992 Ray Childress (DE) 13 1998 Darryll Lewis (CB) 4 40 10.0 33 0 1993 Sean Jones (DE) 13 1999 Samari Rolle (CB) 4 65 16.3 30 0 1994 Lamar Lathon (DE) 8.5 2000 Samari Rolle (CB) 7 140 20.0 81t 1 1995 Anthony Cook (DE) 4.5 2001 Andre Dyson (CB) 3 36 12.0 36 0 Henry Ford (DE) 4.5														
1998 Darryll Lewis (CB) 4 40 10.0 33 0 1993 Sean Jones (DE) 13 1999 Samari Rolle (CB) 4 65 16.3 30 0 1994 Lamar Lathon (DE) 8.5 2000 Samari Rolle (CB) 7 140 20.0 81t 1 1995 Anthony Cook (DE) 4.5 2001 Andre Dyson (CB) 3 36 12.0 36 0 Henry Ford (DE) 4.5	1997							I	,					
1999 Samari Rolle (CB) 4 65 16.3 30 0 1994 Lamar Lathon (DE) 8.5 2000 Samari Rolle (CB) 7 140 20.0 81t 1 1995 Anthony Cook (DE) 4.5 2001 Andre Dyson (CB) 3 36 12.0 36 0 Henry Ford (DE) 4.5	1902							I	` ,					
2000 Samari Rolle (CB) 7 140 20.0 81t 1 1995 Anthony Cook (DE) 4.5 2001 Andre Dyson (CB) 3 36 12.0 36 0 Henry Ford (DE) 4.5								I						
2001 Andre Dyson (CB) 3 36 12.0 36 0 Henry Ford (DE) 4.5									,					
Samari Rolle (CB) 3 3 1.0 3 0 1996 Anthony Cook (DE) 7.5		Andre Dyson (CB)	3		12.0				Henry Ford (DE)		4.5			
		Samari Rolle (CB)	3	3	1.0	3	0	1996	Anthony Cook (DE)		7.5			

YEAR-BY-YEAR LEADERS

V	Discour	T-1-1
Year	Player (DE)	Total
1997	Kenny Holmes (DE)	7
4000	Gary Walker (DT)	7
1998	Lonnie Marts (LB)	4
1999	Jevon Kearse (DE)	14.5
2000	Jevon Kearse (DE)	11.5
2001	Jevon Kearse (DE)	10.0
2002	Kevin Carter (DE)	10.0
2003	Jevon Kearse (DE)	9.5
2004	Kevin Carter (DE)	6.0
2005	Kyle Vanden Bosch (DE)	12.5
2006	Kyle Vanden Bosch (DE)	6.5
2007	Kyle Vanden Bosch (DE)	12
2008	Albert Haynesworth (DT)	8.5
2009	Jacob Ford (DE)	5.5
2010	Jason Babin (DÉ)	12.5
2011	Karl Klug (DT)	7.0
2012	Derrick Morgan (DE)	6.5
2013	Jurrell Casey (DT)	10.5
2014	Derrick Morgan (OLB)	6.5
2015	Jurrell Casey (DT)	7.0
	Brian Orakpo (OLB)	7.0
2016	Brian Orakpo (OLB)	10.5
2017	Derrick Morgan (OLB)	7.5
2018	Jurrell Casey (DT)	7.0
2019	Harold Landry III (OLB)	9.0
2020	Harold Landry III (OLB)	5.5
2021	Harold Landry III (OLB)	12.0
2022	Denico Autry (OLB)	8.0
2022	Defined Add y (OLB)	0.0

TACKLES (SINCE 1974)

Year	Player	Solo	Assist	Total	
1974	Gregg Bingham (LB)	128	78	206	
1975	Gregg Bingham (LB)	110	75	185	
1976	Gregg Bingham (LB)	100	91	191	
1977	Gregg Bingham (LB)	95	95	190	
1978	Gregg Bingham (LB)	109	114	223	
1979	Gregg Bingham (LB)	100	103	203	
1980	Gregg Bingham (LB)	112	100	212	
1981	Gregg Bingham (LB)	112	60	172	
1982	Daryl Hunt (LB)	61	24	85	
1983	Gregg Bingham (LB)	87	48	135	
1984	Robert Abraham (LB)	106	92	198	
1985	Avon Riley (LB)	80	67	147	

Year	Player	Solo	Assist	Total
1986	John Grimsley (LB)	112	87	199
1987	Al Smith (LB)	46	56	102
1988	John Grimsley (LB)	70	45	115
1989	John Grimsley (LB)	73	30	103
1990	Al Smith (LB)	78	26	104
1991	Al Smith (LB)	101	45	146
1992	Al Smith (LB)	70	52	122
1993	Al Smith (LB)	67	28	95
1994	Al Smith (LB)	97	45	142
1995	Blaine Bishop (S)	75	22	97
1996	Blaine Bishop (S)	73	36	100
1997	Barron Wortham (LB)	61	36	97
1998	Joe Bowden (LB)	88	57	145
1999	Blaine Bishop (S)	83	30	113
	Eddie Robinson (LB)	64	49	113
2000	Randall Godfrey (LB)	97	72	169
2001	Randall Godfrey (LB)	79	32	111
2002	Keith Bulluck (LB)	116	64	180
2003	Keith Bulluck (LB)	110	61	171
2004	Keith Bulluck (LB)	108	63	171
2005	Keith Bulluck (LB)	106	44	150
2006	Keith Bulluck (LB)	107	54	161
2007	David Thornton (LB)	97	43	140
2008	Keith Bulluck (LB)	83	37	120
2009	Stephen Tulloch (LB)	95	37	132
2010	Stephen Tulloch (LB)	121	48	169
2011	Jordan Babineaux (S)	81	36	117
2012	Akeem Ayers (LB)	79	31	110
2013	Bernard Pollard (S)	93	49	142
2014	Wesley Woodyard (LB)	66	68	134
2015	Avery Williamson (LB)	79	58	137
2016	Avery Williamson (LB)	76	73	149
2017	Wesley Woodyard (LB)	104	68	172
2018	Wesley Woodyard (LB)	85	39	124
2019	Rashaan Evans (LB)	84	55	139
2020	Kevin Byard (S)	79	32	111
2021	Kevin Byard (S)	58	30	88
2022	Kevin Byard (S)	69	37	106

INDIVIDUAL RECORDS: SERVICE

173 Gregg Bingham, 1973-84 144 Rob Bironas, 2005-13 Number of Games Played in Regular Season Ray Childress, 1985-95 1960-1977: 14 games 160 135 Beau Brinkley, 2012-20 1978-1981,1983-1986, 1988-2020: 16 games Mike Munchak, 1982-93 159 135 Elvin Bethea, 1968-77 1982: 9 games 157 Keith Bulluck, 2000-09 135 Keith Bulluck, 2000-09 1987: 15 games 152 Benji Olson, 1998-2007 134 Gregg Bingham, 1973-81 2021-present: 17 games 151 Al Del Greco, 1991-2000 128 Eddie George, 1996-2003 148 Michael Roos, 2005-14 **Most Seasons** 147 Robert Brazile, 1975-84 Most Consecutive Games Played, Active 19 Bruce Matthews, 1983-2001 146 Ted Thompson, 1975-84 49 Morgan Cox. 2021-23 16 Elvin Bethea, 1968-83 145 Zeke Moore, 1967-77 41 Aaron Brewer, 2021-23 13 Brad Hopkins, 1993-2005 144 Rob Bironas, 2005-13 32 Chig Okonkwo, 2022-23 13 Brett Kern, 2009-21 144 Ken Burrough, 1971-81 12 Gregg Bingham, 1973-84 141 Michael Griffin, 2007-15 **Most Consecutive Games Started** Mike Munchak, 1982-93 Warren Moon, 1984-93 Bruce Matthews, 1987-2001 12 141 229 Craig Hentrich, 1998-09 147 Robert Brazile, 1975-84 12 Most Games Played, Active 135 Elvin Bethea, 1968-77 Most Seasons, Active Derrick Henry, 2016-23 134 Gregg Bingham, 1973-81 117 Derrick Henry, 2016-23 79 Harold Landry III, 2018-23 128 Eddie George, 1996-2003 8 5 68 Ryan Tannehill, 2019-23 Jeffery Simmons, 2019-23 127 Keith Bulluck, 2001-09 5 Amani Hooker, 2019-23 Jeffery Simmons, 2019-23 66

5 Amani Hooker, 2019-23		65 61	Ryan Tannehill, 2019-23 Nick Westbrook-Ikhine, 2020-23	32	Ascon Brewer, 2022-23
Most Games Played				16	Derrick Henry, 2022-23
296	Bruce Matthews, 1983-2001		secutive Games Played		
210	Elvin Bethea, 1968-83	232	Bruce Matthews, 1987-2001		
197	Brett Kern, 2009-21	177	Brett Kern, 2009-21		
194	Brad Hopkins, 1993-2005	147	Robert Brazile, 1975-84		
177	Craig Hentrich, 1998-2009	146	Craig Hentrich, 1998-2007		
		INDIVII	DUAL RECORDS: SCORING		
	sons Leading Team	131	Al Del Greco, 1996 (35 PAT, 32 FG)		
9	Rob Bironas, 2005-13	127	Rob Bironas, 2008 (40 PAT, 29 FG)		nsecutive Games Scoring
9	Al Del Greco, 1992-2000	126	Al Del Greco, 1993 (39 PAT, 29 FG)	67	Al Del Greco, 1994-00
7	George Blanda, 1960-66	123	Gary Anderson, 2003 (42 PAT, 27	46	Rob Bironas, 2006-08
5	Ryan Succop, 2014-18		FG)		
5	Tony Zendejas, 1985-90				TOUCHDOWNS
			sons, 100 or More Points		
	secutive Seasons Leading Team	8	Al Del Greco, 1992-93, 1995-2000	Career	
9	Rob Bironas, 2005-13	7	Rob Bironas, 2007-13	92	Derrick Henry, 2016-23
9	Al Del Greco, 1992-2000	3	Ryan Succop, 2016-18	74	Eddie George, 1996-2003
7	George Blanda, 1960-66	2	George Blanda, 1960-61	73	Earl Campbell, 1978-84
5	Ryan Succop, 2014-18	2	Tony Zendejas, 1988-89	58	Chris Johnson, 2008-13
5	Tony Zendejas, 1985-89	2	Derrick Henry, 2019-20	51	Charlie Hennigan, 1960-66
				48	Kenny Burrough, 1971-81
POINTS		Season, Rookie		40	Ernest Givins, 1986-94
	1 011410	92	Tony Zendejas, 1985 (29 PAT, 21		Efficial Givins, 1900-94
Caraar			FG)	Cassan	
Career	ALD-LC 4004 2000 (222 DAT	86	Roy Gerela, 1969 (29 PAT, 19 FG)	Season	Farl Carrent all 4070
1,060	Al Del Greco, 1991-2000 (322 PAT,	72	Bill Groman, 1960 (12 TD)	19	Earl Campbell, 1979
4.000	246 FG)		,	18	Derrick Henry, 2019
1,032	Rob Bironas, 2005-13 (315 PAT,	Game		18	Bill Groman, 1961
E00	239 FG)	30	Billy Cannon, @ N.Y. Titans,	Come	
598	George Blanda, 1960-66 (4 TD, 301		12/10/61 (5 TD)	Game	Dilly Conner @ N.V. Titons
EEC	PAT, 91 FG) Derrick Henry , 2016-2023 (92 TD,	26	Rob Bironas, @ Hou., 10/21/07 (8	5	Billy Cannon, @ N.Y. Titans,
556	- ,		FG, 2 PAT)		12/10/61
5.40	2 two-point)	26	George Blanda, vs. L.A. Chargers,		
548	Tony Zendejas, 1985-90 (197 PAT,		9/18/60 (3 TD, 5 PAT, 1 FG)	Game, O	
	117 FG)			4	Art Powell, @ Oakland, 12/22/63
529	Ryan Succop, 2014-19 (178 PAT,	Game, O	pponent	4	Bob Hayes, @ Dallas, 12/20/70
	117 FG)	24	Art Powell, @ Oakland, 12/22/63	4	Corey Dillon, @ Cincinnati, 12/4/97
450	Eddie George, 1996-2003 (74 TD, 3	24	Corey Dillon, @ Cincinnati, 12/4/97	3	21 times, last by Antonio Brown, @
	two-point)	19	Robbie Gould, @ San Francisco,		Pittsburgh, 11/16/17
438	Earl Campbell, 1978-84 (73 TD)		12/17/17		
_		19	Cody Parkey, @ Philadelphia,		nsecutive Team Games Scoring TD
Season			11/23/14	8	Bill Groman, 1961
136	Rvan Succop. 2017 (31 PAT. 35 FG)			6	DeMarco Murray, 2016

12/17/72

Horst Muhlmann, vs. Cincinnati,

19

6

5

5

DeMarco Murray, 2016

Derrick Henry, 2020

Derrick Henry, 2019

Ryan Succop, 2017 (31 PAT, 35 FG)

Al Del Greco, 1998 (28 PAT, 36 FG)

Rob Bironas, 2007 (28 PAT, 35 FG)

136

133

INDIVIDUAL RECORDS: SCORING

5	Hoyle Granger, 1967
5	Ken Burrough, 1977
5	Earl Campbell, 1979
5	Earl Campbell, 1983
5	Chris Sanders, 1995
5	Eddie George, 1998-99
5	Kenny Britt, 2010

POINTS AFTER TOUCHDOWNS

Career	
322	Al Del Greco, 1991-2000
315	Rob Bironas, 2005-13
301	George Blanda, 1960-66
197	Tony Zendejas, 1985-90
178	Ryan Succop, 2014-19
149	Toni Fritsch, 1977-81
Casas	

Ocason	
64	George Blanda, 1961
48	George Blanda, 1962
	Tony Zendejas, 1988

Game

8	George Blanda, vs. N.Y. Titans,
	10/14/62
7	George Blanda, @ Denver, 11/5/61
7	George Blanda, vs. N.Y. Titans,

- 11/19/61 7 George Blanda, @ Oakland, 12/22/63
- 7 Teddy Garcia, vs. Cleveland, 12/9/90

Most Made, Opponent, Game

- 8 Stephen Gostkowski, @ New England, 10/18/09
- 7 Mason Crosby, @ Green Bay, 12/23/12
- 7 Cotton Davidson, @ Oakland, 12/22/63
- 7 Horst Muhlmann, vs. Cincinnati, 12/17/72
- 7 Jim Breech, @ Cincinnati, 12/17/89
- 7 Sebastian Janikowski, @ Oakland, 9/29/02
- 7 Lawrence Tynes, vs. Kansas City, 12/13/04

Most Consecutive PATs

285	Rob Bironas, 2006-13
229	Al Del Greco, 1993-2000
79	Gary Anderson, 2003-04
76	Al Del Greco, 1991-93
75	Skip Butler, 1972-76

Most Two-Point Conversions, Career

3	Eddie George, 1996-2003
3	Haywood Jeffires, 1987-95
3	Steve McNair, 1995-2005
3	Ryan Tannehill, 2019-2022

Most Two-Point Conversions, Season

3 Haywood Jeffires, 1994

Most Two-Point Conversions, Game

38 times, last by **Nick Westbrook- Ikhine** at Miami, 12/11/23 (pass)

Most Two-Point Conversions, Opponent, Game

2 Charles Johnson @ Pittsburgh, 11/1/98 (pass, pass)

Most Defensive Two-Point Conversions, Game

1 **Amani Hooker** vs. Indianapolis, 12/3/23

FIELD GOALS

Most Attempted, Career

295	Al Del Greco, 1991-2000
279	Rob Bironas, 2005-13
187	George Blanda, 1960-66
163	Tony Zendejas, 1985-90
140	Ryan Succop, 2014-19
122	Skip Butler, 1972-77

Most Attempted, Season

42	Ryan Succop, 2017
40	Roy Gerela, 1969
39	Al Del Greco, 1998
39	Rob Bironas, 2007
38	Al Del Greco, 1996
37	Tony Zendejas, 1989
35	Al Del Greco, 1997

Most Attempted, Game

- Rob Bironas, @ Houston, 10/21/07
 George Blanda, vs. N.Y. Titans, 10/9/60
 George Blanda, vs. Denver, 9/14/63
- 6 Skip Butler, @ Cleveland, 10/12/75
 Al Del Greco, vs. Atlanta, 12/5/93
- Al Del Greco, vs. Atlanta, 12/5/93
 Stephen Gostkowski, @ Minnesota, 9/27/20

Most Attempted, Opponent, Game

- 7 Tom Dempsey, Philadelphia, 11/12/72
- 6 Roy Gerela, Pittsburgh, 12/9/73
- 6 Jim Breech, @ Cincinnati, 11/1/87
- 6 John Carney, @ San Diego, 9/19/93
- 6 Sebastian Janikowski, @ Oakland, 11/24/13
- 6 Cody Parkey, @ Philadelphia, 11/23/14
- 6 Blair Walsh, Minnesota, 9/11/16
- 6 Robbie Gould, @ San Francisco, 12/17/17
- 6 Justin Tucker, Baltimore, 10/15/23

Most Made, Career

246	Al Del Greco, 1991-2000
239	Rob Bironas, 2005-13
117	Ryan Succop, 2014-19
117	Tony Zendejas, 1985-90
91	George Blanda, 1960-66
81	Toni Fritsch, 1977-81

Most Made, Season

36	Al Del Greco, 1998
35	Ryan Succop, 2017
35	Rob Bironas, 2007
32	Al Del Greco, 1996
29	Al Del Greco, 1993
29	Rob Bironas, 2008
29	Rob Bironas, 2011

Most Made, Game

- * 8 Rob Bironas, @ Houston, 10/21/07 6 Stephen Gostkowski, @ Minnesota, 9/27/20
- 5 Nick Folk, @ New Orleans, 9/10/23
- 5 Ryan Succop, vs. Indianapolis, 10/16/17
- 5 Al Del Greco, @ Philadelphia, 12/3/2000
- 5 Roy Gerela, vs. Miami, 9/28/69 * Denotes NFL Record

Most Made, Opponent, Game

- Justin Tucker, Baltimore, 10/15/23
 Robbie Gould, @ San Francisco, 12/17/17
- 6 Tom Dempsey, vs. Philadelphia, 11/12/72
- 6 John Carney, @ San Diego, 9/19/93
- 5 9 times, last by Nick Folk, @ New England, 11/28/21

Most Consecutive Field Goals Made

20	Nick Folk, 2023
20	Al Del Greco, 1998-99
20	Rob Bironas, 2007-08
20	Rob Bironas, 2010
20	Rob Bironas, 2011-12
19	Ryan Succop, 2016-17
19	Rob Bironas, 2007
18	Al Del Greco, 1995-96
16	Ryan Succop, 2017
15	Ryan Succop, 2014-15
14	Al Del Greco, 1999-2000
14	Rob Bironas, 2011

Most Consecutive Games With Field Goal Made

20	Rob Bironas, 2009-10
19	Rob Bironas, 2006-07
13	Rob Bironas, 2011-12
12	Al Del Greco, 1998
12	Gary Anderson, 2003
12	Rob Bironas, 2008
10	George Blanda, 1964-65
10	George Blanda, 1966
10	Ryan Succop, 2016-17

Longest Field Goal

J.1900t .	1014 0041
60	Rob Bironas, vs. Indianapolis,
	12/3/06
56	Al Del Greco, vs. San Francisco,
	10/27/96
56	Rob Bironas, @ Denver, 11/19/07
55	Stephen Gostkowski,
	@ Minnesota, 9/27/20

- Rob Bironas, vs. Denver, 10/3/10
 Rob Bironas, vs. Houston, 12/29/13
 Rob Bironas, vs. Houston, 12/29/13
- 55 George Blanda, vs. San Diego, 12/3/61
- 54 Stephen Gostkowski, @ Minnesota, 9/27/20
- 54 George Blanda, @ Oakland, 11/11/62
- 54 Skip Butler, @ Buffalo, 9/19/76
- 54 Al Del Greco, vs. Kansas City, 9/20/92
- 54 Ryan Succop, @ Buffalo, 10/7/18

Longest Field Goal, Opponent

64 Matt Prater, @ Denver, 12/8/13

INDIVIDUAL RECORDS: SCORING

56	Jason Myers, @ Jacksonville,
	12/24/16
56	Jason Elam, Denver, 11/26/95
55	Chris Bahr, @ Cincinnati, 9/23/79
55	Matt Stover, Cleveland, 11/17/91
54	(seven times, last by Ka'imi
	Fairbairn, Houston, 12/17/23)

Highest Field Goal Percentage, Career (100 made)

- 85.7 Rob Bironas, 2005-13, (239 of 279) 83.6 Ryan Succop, 2014-19 (117 of 140)
- 83.4 Al Del Greco, 1991-2000, (246 of 295)

Season	
92.3	Al Del Greco, 1998 (36 of 39)
92.3	Rob Bironas, 2010 (24 of 26)
91.7	Ryan Succop, 2016 (22 of 24)
90.6	Rob Bironas, 2011 (29 of 32)
89.7	Rob Bironas, 2007 (35 of 39)
87.9	Rob Bironas, 2008 (29 of 33)
87.5	Ryan Succop, 2015 (14 of 16)
87.1	Gary Anderson, 2003 (27 of 31)
87.1	Al Del Greco, 1995 (27 of 31)

SAFETIES

Most Safeties, Career

2 Elvin Bethea (1968-83)2 James Young (1977-79)

Most Safeties, Game

1 41 times, last by Cameron Wake at Cleveland (9/8/19), sack in end zone

INDIVIDUAL RECORDS: RUSHING

Ryan Succop, 2018 (26 of 30)

Most Seasons Leading Team

- 8 Eddie George, 1996-2003
 6 Derrick Henry, 2017-22
 6 Earl Campbell, 1978-84
 6 Chris Johnson, 2008-13
 4 Mike Rozier, 1985-90
- **Most Consecutive Seasons Leading Team**
 - Eddie George, 1996-2003
 Derrick Henry, 2017-22
 Earl Campbell, 1978-83
 Chris Johnson, 2008-13
 Mike Rozier, 1985-88
 - ATTEMPTS

Eddie George 1996-2003

Career 2 733

2,700	Eddio Coorgo, 1000 E000
1,999	Derrick Henry, 2016-23
1,979	Earl Campbell, 1978-84
1,742	Chris Johnson, 2008-13
1,000	Lorenzo White, 1988-94
910	Mike Rozier, 1985-90
907	Charles Tolar, 1960-66
773	Hoyle Granger, 1966-70, 72

Season 403

403	Eddie George, 2000
378	Derrick Henry, 2020
373	Earl Campbell, 1980
368	Earl Campbell, 1979
361	Earl Campbell, 1981

Game

39	Earl Campbell, vs. Seattle, 10/11/81
38	Earl Campbell, @ Kansas City,
	10/12/80
37	Earl Campbell, vs. Cincinnati,
	10/4/81

Game, Opponent

Corey Dillon, @ Cincinnati, 12/4/97
Rodney Hampton, N.Y. Giants, 11/21/94
Le'Veon Bell, Pittsburgh, 11/17/14
Greg Pruitt, Cleveland, 12/3/81
Tony Collins, @ New England, 11/28/82
Melvin Gordon, @ San Diego,

11/6/16

YARDS GAINED

Career	
10,009	Eddie George, 1996-2003
9,307	Derrick Henry, 2016-23
8,574	Earl Campbell, 1978-84
7,965	Chris Johnson, 2008-13
4,079	Lorenzo White, 1988-94
3,514	Hoyle Granger, 1966-70, 72
3,439	Steve McNair, 1995-05

Mike Rozier, 1985-90

Season

3,426

86.7

2,027	Derrick Henry, 2020
2,006	Chris Johnson, 2009
1,934	Earl Campbell, 1980
1,697	Earl Campbell, 1979
1,540	Derrick Henry, 2019
1,538	Derrick Henry, 2022
1,509	Eddie George, 2000
1 450	Farl Campbell 1978

Season, Rookie

1,450	Ean Campbell, 1976
1,368	Eddie George, 1996
1,228	Chris Johnson, 2008
947	Rodney Thomas, 1995
756	Sid Blanks, 1964
652	Rob Carpenter 1977

Game 250

250	Derrick Henry @ Houston, 1/3/21
238	Derrick Henry vs. Jacksonville,
	12/6/18
228	Chris Johnson vs. Jacksonville,
	11/1/09
219	Derrick Henry @ Houston, 10/30/22
040	Dille O O N V Them

216	Billy Cannon, @ N.Y. Titans,
	12/10/61
216	Eddie George, vs. Oakland, 8/31/97
215	Derrick Henry, at Jacksonville,

212	Derrick Henry, vs. Houston,
	10/18/20
~	

12/13/20

211	Derrick Henry , @ Houston,	
	12/29/19	

206 Earl Campbell, @ Chicago, 11/16/80

Game, Opponent

246 Corey Dillon, @ Cincinnati, 12/4/97

215	Eric Dickerson, @ L.A. Rams,
	12/9/84
204	Le'Veon Bell, Pittsburgh, 11/17/14
201	James Brooks, @ Cincinnati,
	12/23/90

Longest Run

99	Derrick Henry vs. Jacksonville,
	12/6/18 (TD)
94	Derrick Henry vs. Houston,
	10/18/20 (TD)
94	Chris Johnson vs. N.Y. Jets,
	12/17/12 (TD)
91	Chris Johnson vs. Houston, 9/20/09
	(TD)
91	Sid Blanks vs. N.Y. Jets, 12/13/64 (TD)

- 89 Chris Johnson vs. Jacksonville, 11/1/09 (TD)
- 87 Marcus Mariota vs. Jacksonville, 12/6/15 (TD)
- 85 Chris Johnson vs. Arizona, 11/29/09 (TD)
- Chris Johnson @ Buffalo, 10/21/12 (TD)
- 81 Earl Campbell vs. Miami, 11/20/78 (TD)

Longest Run, Opponent

79

97	Lamar Miller, @ Houston, 11/26/18
	(TD)
91	Wilbert Montgomery, @
	Philadelphia, 12/19/82 (TD)
80	Donald Brown, @ Indianapolis,
	12/18/11 (TD)
80	Corey Dillon at Cincinnati, 10/8/2000
	(TD)
80	Wray Carlton, vs. Buffalo, 12/5/65 (TD)

Bill Mathis, @ N.Y. Jets, 11/21/65

Most Seasons, 1,000 or More Yards

	oucerie, i,eee ei meie iuiuc
7	Eddie George, 1996-2000, 2002-03
6	Chris Johnson, 2008-13
5	Earl Campbell, 1978-81, 1983
4	Derrick Henry, 2018-20, 2022
1	Nine players, last by DeMarco
	Murray in 2016

Most Consecutive Seasons, 1,000 or More Yards

6 Chris Johnson, 2008-135 Eddie George, 1996-2000

INDIVIDUAL RECORDS: RUSHING

- 4 Earl Campbell, 1978-81 3 Derrick Henry, 2018-20
- 2 Eddie George, 2002-03

Most Games, 200 or More Yards, Season

- Earl Campbell, 1980 3 Derrick Henry, 2020
- Most Games, 100 or More Yards. Career
 - Earl Campbell, 1978-84
 - 37 Derrick Henry, 2016-23 36
 - Eddie George, 1996-03 35 Chris Johnson, 2008-13
 - Hoyle Granger, 1966-70, 1972 11
 - Mike Rozier, 1985-90

Most Games, 100 or More Yards, Season

- Chris Johnson, 2009 12
- Earl Campbell, 1979 11
- 10 Earl Campbell, 1980
- 10 Derrick Henry, 2020
- 9 Derrick Henry, 2022
- Chris Johnson, 2010 8
- 8 Eddie George, 1997
- 7 Hoyle Granger, 1967
- Earl Campbell, 1978, 1983 7

Most Consecutive Games, 100 or More Yards

- Chris Johnson, 2009-10 12
- 7 Earl Campbell, 1979
- 6 Earl Campbell, 1980
- 5 Eddie George, 1998
- 5 Derrick Henry, 2022
- Derrick Henry, 2021

AVERAGE GAIN

Career (Minimum 750 attempts)

- 4 66 Derrick Henry (2016-23)
- 4.57 Chris Johnson (2008-13)
- 4.56 Hoyle Granger (1966-70, 1972)
- Earl Campbell (1978-84) 4.33
- Lorenzo White (1988-94) 4.08

Season

- Chris Johnson, 2009 5.60
- 5.36 Derrick Henry, 2020
- 5.21 Sid Blanks, 1964
- Earl Campbell, 1980 5 18
- 5.14 Garv Brown, 1993
- 5.08 Derrick Henry, 2019
- 5.05 Hoyle Granger, 1967

TOUCHDOWNS

Career

- 89 Derrick Henry, 2016-23
- 73 Earl Campbell, 1978-84
- 64 Eddie George, 1996-2003
- 50 Chris Johnson, 2008-13
- 36 Steve McNair, 1995-2005
- 29 Lorenzo White, 1988-94 27 Mike Rozier, 1985-90

Season

- Earl Campbell, 1979 19
- 17 Derrick Henry, 2020
- 16 Derrick Henry, 2019
- LenDale White, 2008 15
- 14 Eddie George, 2000
- 14 Chris Johnson, 2009

Season, Rookie

13 Earl Campbell, 1978

Game

5

- 4 Derrick Henry, vs. Jacksonville,
 - 12/6/18
- 4 Earl Campbell, vs. Miami, 11/20/78
- Lorenzo White, vs. Cleveland, 4
 - 12/9/90

Game, Opponent

- Corey Dillon, @ Cincinnati, 12/4/97
- 3 12 times, last by Marshall Faulk, @
 - Ind., 9/4/94

Most Consecutive Games, Rushing **Touchdown**

- Earl Campbell, 9/4/83-10/16/83 5
 - Derrick Henry, 9/27/20-11/1/20
 - **Derrick Henry**, 11/3/19-12/8/19
- 5 Earl Campbell, 9/16/79-10/14/79
- 5 DeMarco Murray, 10/16/16-11/13/16

COMPLETIONS

Warren Moon, 1984-93

Dan Pastorini, 1971-79

Steve McNair, 1995-2005

George Blanda, 1960-66

Ryan Tannehill, 2019-23

Marcus Mariota, 2015-19

Vince Young, 2006-10

Kerry Collins, 2006-10

Ken Stabler, 1980-81

Warren Moon, 1991

Warren Moon, 1990

Ryan Tannehill, 2021

Matt Hasselbeck, 2011

Ryan Tannehill, 2020

Warren Moon, 1993

Steve McNair, 2002

Ken Stabler, 1980

- 4 (Nine times, last by Derrick Henry,
 - 9/19/22-10/9/22)

INDIVIDUAL RECORDS: PASSING

Most Seasons Leading Team

- Warren Moon, 1984-93 10 9 Dan Pastorini, 1971-79
- 8 Steve McNair, 1997-2003, 2005

Most Consecutive Seasons Leading Team

- 10 Warren Moon, 1984-93
- 9 Dan Pastorini, 1971-79
- 7 George Blanda, 1960-66
- 7 Steve McNair, 1997-2003

ATTEMPTS

Career

- 4,546 Warren Moon, 1984-93
- 3,871 Steve McNair, 1995-2005
- 2,767 Dan Pastorini, 1971-79
- 1,765 Marcus Mariota, 2015-19
- Kerry Collins, 2006-10 1,081
- 824 Pete Beathard, 1967-69

- 2.784 George Blanda, 1960-66
- 1,807 Ryan Tannehill, 2019-23
- 1,190 Vince Young, 2006-10
- 739 Ken Stabler, 1980-81

Season

- 655 Warren Moon, 1991
- 584 Warren Moon, 1990 531
- Ryan Tannehill, 2021 520 Warren Moon, 1993
- 518 Matt Hasselbeck. 2011
- 505 George Blanda, 1964
- 492 Steve McNair, 1998
- 492 Steve McNair, 2002

Game

- George Blanda, @ Buffalo, 11/1/64 68
- 60 George Blanda, vs. Oakland,
 - 11/7/65
- 60 Billy Volek, @ Oakland, 12/19/04

Game, Opponent

- 68
- 61
- 59 54
- 54 Blake Bortles, Jacksonville, 10/27/16
- 54 Matt Schaub, Houston, 12/19/10 54 Eric Zeier, @ Cleveland, 11/5/95
- Patrick Mahomes, @ Kansas City, Colt McCoy, @ Cleveland, 10/2/11 Peyton Manning, @ Denver, 12/8/13 Matt Barkley, @ Chicago, 11/27/16

Game

Career

2.632

2,305

1.426

1,347

1,201

1,110

689

613

458

404

362

357

319

315

303

301

293

Season

- 41 Warren Moon, vs. Dallas, 11/10/91
 - 40 Billy Volek, @ Oakland, 12/19/04

15

INDIVIDUAL RECORDS: PASSING

39 Billy Volek, @ San Diego, 10/3/04
37 George Blanda, @ Buffalo, 11/1/64
36 Ryan Fitzpatrick, vs. Arizona, 12/15/13
36 Warren Moon, vs. Seattle, 11/7/93

Game, Opponent

- Patrick Mahomes, @ Kansas City, 11/6/22
- 40 Colt McCoy, @ Cleveland, 10/2/11
- 39 Peyton Manning, @ Denver, 12/8/13
- Peyton Manning, @ Indianapolis, 11/3/02
- 36 Tim Couch, Cleveland, 9/22/02
- Peyton Manning, Indianapolis, 10/11/09
- 36 Drew Brees, New Orleans, 12/11/11
- 36 Patrick Mahomes, Kansas City, 11/10/19
- 36 Nick Foles, Chicago, 11/8/20

Consecutive Completions in a Game (Since 1997)

- 19 Marcus Mariota, @ Houston, 11/26/18
- 15 Marcus Mariota, vs. Philadelphia, 9/30/18

Consecutive Completions to Begin a Game (Since 1997)

- Marcus Mariota, @ Houston,
- 10 Marcus Mariota, vs. Green Bay, 11/13/16
- 10 Steve McNair, @ New England, 9/20/98

COMPLETION PERCENTAGE

Career (Minimum 1,500 attempts)

- 66.5 **Ryan Tannehill**, 2019-23 (1,201 of 1,807)
- 62.9 Marcus Mariota, 2015-19 (1,110 of 1,765)
- 59.5 Steve McNair, 1995-2005 (2,305 of 3,871)
- 57.9 Warren Moon, 1984-93 (2,632 of
- 51.5 Dan Pastorini, 1971-79 (1,426 of
- 2,767) 48.4 George Blanda, 1960-66 (1,347 of

Season

2,784)

- 70.3 **Ryan Tannehill**, 2019 (201 of 286)
- 68.9 Marcus Mariota, 2018 (228 of 331)
- 67.2 Ryan Tannehill, 2021 (357 of 531)
- 65.6 Cody Carlson, 1992 (149 of 227)
- 65.5 Ryan Tannehill, 2020 (315 of 481)
- 65.2 Ryan Tannehill, 2022 (212 of 325)
- 64.7 Warren Moon, 1992 (224 of 346)
- 64.5 Ken Stabler, 1980 (293 of 454)
- 63.2 Chris Chandler, 1995 (225 of 356)
- 62.6 Steve McNair, 2000 (248 of 396)

Game (Min. 20 attempts)

95.7 Marcus Mariota, @ Houston, 11/26/18 (22 of 23)

- 88.5 Chris Chandler, @ Cincinnati, 9/24/95 (23 of 26)
- 85.7 Ken Stabler, vs. Baltimore, 9/21/80 (18 of 21)
- 83.3 **Ryan Tannehill**, vs. L.A. Chargers, 9/17/23 (20 of 24)
- 82.6 Steve McNair, vs. Indianapolis, 12/8/02 (19 of 23)
- 82.6 Warren Moon, vs. Miami, 10/1/89 (19 of 23)
- 82.1 Ken Stabler, @ Cleveland, 9/15/80 (23 of 28)
- 81.8 Marcus Mariota, vs. Jacksonville, 10/27/16 (18 of 22)
- 81.5 **Ryan Tannehill**, @ Green Bay, 10/17/22 (22 of 27)
- 81.0 **Ryan Tannehill**, @ Indianapolis, 10/2/22 (17 of 21)

YARDS GAINED

Career

- 33,685 Warren Moon, 1984-93 27,141 Steve McNair, 1995-2005
- 19,149 George Blanda, 1960-66
- 16,846 Dan Pastorini, 1971-79
- 14,111 Ryan Tannehill, 2019-23
- 13,207 Marcus Mariota, 2015-19
- 8,098 Vince Young, 2006-10
- 6,804 Kerry Collins, 2006-10
- 5,190 Ken Stabler, 1980-81
- 5,128 Pete Beathard, 1967-69

Season

- 4,690 Warren Moon, 1991
- 4,689 Warren Moon, 1990
- 3,819 Ryan Tannehill, 2020 3,734 Ryan Tannehill, 2021
- 3.631 Warren Moon. 1989
- 3,631 Warren Woon, 1989
- 3,571 Matt Hasselbeck, 2011
- 3,489 Warren Moon, 1986
- 3,485 Warren Moon, 1993

Game

- 527 Warren Moon, @ Kansas City, 12/16/90
- 492 Billy Volek, @ Oakland, 12/19/04
- 464 George Blanda, @ Buffalo, 10/29/61
- 457 Jacky Lee, @ Boston, 10/13/61
- 432 Warren Moon, vs. Dallas, 11/10/91

Game, Opponent

- Patrick Mahomes, @ Kansas City, 11/6/22
- 446 Patrick Mahomes, Kansas City, 11/10/19
- 425 Peyton Manning, @ Indianapolis, 12/5/04
- 407 Tom Flores, @ Oakland, 12/22/63
- 406 Tony Romo, @ Dallas, 10/10/10
- 397 Peyton Manning, @ Denver, 12/8/13
- 397 Matt Ryan, @ Atlanta, 9/29/19
- 393 Andrew Luck, @ Indianapolis,
 - 9/28/14
- 389 Drew Brees, @ New Orleans, 11/8/15
- 389 Jim McMahon, @ San Diego, 9/17/89

Most Seasons, 3,000 or More Passing Yards

- 6 Warren Moon, 1984-93
- 5 Steve McNair, 1998, 2001-03, 2005
- 3 George Blanda, 1961, 1963-64

Most Games, 400 or More Passing Yards, Career

- 4 Warren Moon, 1984-93
- 2 Billy Volek, 2000-06
- 2 George Blanda, 1960-66
- 1 Ryan Fitzpatrick, 2013
- 1 Jacky Lee, 1960-63; 1966-67
- 1 Steve McNair, 1995-2005

Most Games, 400 or More Passing Yards, Season

- 2 Billy Volek, 2004
- 2 George Blanda, 1961
- 2 Warren Moon, 1991

Most Games, 300 or More Passing Yards, Career

- 38 Warren Moon, 1984-93
 - 15 George Blanda, 1960-66
 - 10 Steve McNair, 1995-2005

Most Games, 300 or More Passing Yards, Season

- 9 Warren Moon, 1990
- 6 Warren Moon, 1991

Most Consecutive Games, 300 or More Passing Yards

- 4 Warren Moon, 1990
- 3 George Blanda, 1964
- 3 Warren Moon, 1985
- 3 Warren Moon, 1991

Longest Pass Completion (All TDs)

- 98 Jacky Lee (to Willard Dewveall), vs.
 - S.D., 11/25/62
- 95 George Blanda (to Dick Compton),
 - vs. Buffalo, 12/5/65
- 92 Jacky Lee (to Bill Groman), vs.
 - Denver, 11/20/60

Longest Pass Completion, Opponent (All TDs)

- 94 Jack Kemp (to Glenn Bass), Buffalo,
 - 10/11/64
- 90 John McCormick (to Bob Scarpitto), @ Den 10/17/65

TOUCHDOWN PASSES

Career

196 Warren Moon, 1984-93
 165 George Blanda, 1960-66
 156 Steve McNair, 1995-2005

Dan Pastorini, 1971-79

Ryan Tannehill, 2019-23

91

96

- Season 36 George Blanda, 1961
 - 33 Warren Moon, 1990
 - 33 Ryan Tannehill, 2020
 - 27 George Blanda, 1962
- 26 Marcus Mariota, 2016 24 Steve McNair, 2003

INDIVIDUAL RECORDS: PASSING

24	George Blanda, 1963
24	George Blanda, 1960

Game

7*	George Blanda, vs. N.Y. Titans,
	11/19/61

- 6 George Blanda, vs. N.Y. Titans, 10/14/62
- 5 Steve McNair, vs. Jacksonville, 12/26/99
- 5 Warren Moon, at Cincinnati, 10/11/92
- 5 Warren Moon, at Cleveland, 11/18/90
- 5 Warren Moon, vs. Cincinnati, 10/14/90
- * Tied for NFL record

Game, Opponent

- Tom Flores, @ Oakland, 12/22/63 6 6 Tom Brady, @ New England,
 - 10/18/09
- 6 Ryan Fitzpatrick, @ Houston, 11/30/14
- 5 Joe Namath, @ N.Y. Jets, 9/18/66
- 5 Craig Morton, @ Dallas, 12/20/70
- 5 Jim Kelly, Buffalo, 9/24/89
- 5 Kerry Collins,@ Oakland, 12/19/04
- 5 Ben Roethlisberger, @ Pittsburgh, 10/9/11
- 5 Blake Bortles, Jacksonville, 12/6/15

Most Consecutive Games, Touchdown Pass

- Steve McNair, 2001-2002 23
- 21 Warren Moon, 1990-91
- 17 Warren Moon, 1992-93
- George Blanda, 1963-64 15
- George Blanda, 1964-65 14
- Ryan Tannehill, 2020-21 14

HAD INTERCEPTED

Career

189	George Blanda, 1960-66
166	Warren Moon, 1984-93
139	Dan Pastorini, 1971-79

Season

George Blanda, 1962 42 28 Ken Stabler, 1980 26 Warren Moon, 1986

Game

George Blanda, @ Buffalo, 9/9/62 6 George Blanda, vs. Denver. 6 11/14/65

Game, Opponent

154

- Joe Namath, @ N.Y. Jets, 10/15/67 6 6 Bobby Hebert, Atlanta, 12/5/93
- 5 Rick Norton, @ Miami, 11/23/69
- 5 Keith Null, St. Louis, 12/13/09 4 8 times, last by Mark Sanchez, N.Y.
- Jets, 12/17/12

Most Consecutive Passes Attempted, No INT's

- 205 Marcus Mariota, 2018-19 161 Kerry Collins, 2008 159 Jake Locker, 2012-13 Billy Joe Tolliver, 1994
- Most Attempts, No Interceptions, Game
 - Warren Moon, vs. Dallas, 11/10/91

PASSER RATING

Career (minimum 1,500 attempts)

- 97.8 Ryan Tannehill, 2019-23
- 89.6 Marcus Mariota, 2015-19
- 83.3 Steve McNair, 1995-05
- 80.4 Warren Moon, 1984-93
- 62.5 George Blanda, 1960-66

61.0 Dan Pastorini, 1971-79

Season (minimum 14 att. per team game)

- Ryan Tannehill, 2019 117.5 106.5 Ryan Tannehill, 2020 100.4 Steve McNair, 2003 96.8 Warren Moon, 1990 95.6 Marcus Mariota, 2016 94.6 Rvan Tannehill, 2022
- 92.3 Marcus Mariota, 2018 91.5 Marcus Mariota, 2015
- 91.3 George Blanda, 1961
- 90.2 Steve McNair, 2001

Game (minimum 20 attempts)

- 158.3 Chris Chandler, @ Cincinnati, 9/24/95
- 149.8 Marcus Mariota, vs. Green Bay, 11/13/16
- 148.1 Marcus Mariota, vs. Jacksonville, 10/27/16
- Marcus Mariota, @ Houston, 147.7 11/26/18
- 146.8 Steve McNair, vs. Houston, 10/12/03
- Warren Moon, @ Cleveland, 146.1 11/18/90
- 145.8 Ryan Tannehill, vs. Detroit, 12/20/20
- Ryan Tannehill, vs. Jacksonville, 145.7 9/20/20
- 145.1 Warren Moon, vs. Buffalo, 11/26/90
- 143.1 Chris Chandler, vs. Denver, 11/26/95

INDIVIDUAL RECORDS: PASS RECEIVING

RECEPTIONS

Most Seasons Leading Team

- Ken Burrough, 1971-81 5 Haywood Jeffires, 1987-95
- 5 Frank Wycheck, 1996-2000

Most Consecutive Seasons Leading Team

- Ken Burrough, 1974-79 6
- 5 Frank Wycheck, 1996-2000 4 Delanie Walker, 2014-2017
- 4
- Charlie Hennigan, 1961-64
- 4 Derrick Mason, 2001-04
- 3 A.J. Brown, 2019-21
- 3 Alvin Reed, 1968-70

Career

- 542 Ernest Givins, 1986-94
- 515 Haywood Jeffires, 1987-95
- Frank Wycheck, 1995-2002 482

- 480 Drew Hill, 1985-91
- Derrick Mason, 1997-2004 453
- 410 Charlie Hennigan, 1960-66
- 408 Ken Burrough, 1971-81

Season

- 101 Charlie Hennigan, 1964
- 100 Haywood Jeffires, 1991
- Derrick Mason, 2004 96
- Derrick Mason, 2003 95
- 94 Delanie Walker, 2015
- 94 Kendall Wright, 2013
- 90 Drew Hill, 1991
- 90 Haywood Jeffires, 1992

Game

- 13 Charlie Hennigan, @ Boston, 10/13/61
- 13 Haywood Jeffires, @ N.Y. Jets, 10/13/91

- 13 Drew Bennett, @ Oakland, 12/19/04 12 Sid Blanks, @ San Diego, 9/12/64
- 12 Charlie Hennigan, @ Buffalo, 11/1/64
- 12 Charlie Hennigan, vs. Boston, 11/29/64
- 12 Derrick Mason, vs. Baltimore, 11/12/01
- 12 Derrick Mason, @ NYG, 12/1/02
- Derrick Mason, @ San Diego, 12 10/3/04
- 12 Drew Bennett, vs. KC, 12/13/04
- 12 Kendall Wright, vs. Arizona, 12/15/13

Game, Opponent

- 14 Courtney Hawkins, @ Pittsburgh, 11/1/98
- 13 Priest Holmes, @ Baltimore, 10/11/98

INDIVIDUAL RECORDS: PASS RECEIVING

- 12 Cris Carter. @ Minnesota. 10/8/95
- 12 Brian Westbrook, @ Philadelphia, 11/19/06
- Chad Johnson, @ Cincinnati, 12 11/25/07
- Reggie Wayne, @ Indianapolis, 12 12/30/07
- 12 Jordy Nelson, @ Green Bay, 11/13/16
- 12 Michael Thomas, New Orleans, 12/22/19
- 12 Stefon Diggs, @ Buffalo, 9/19/22

Most Consecutive Games, Pass Reception

- Frank Wycheck, 1996-2002 83 Delanie Walker, 2013-19 82 Ernest Givins, 1988-93 82 Charlie Hennigan, 1960-66 Ken Burrough, 1971-78 80 Drew Hill, 1986-91 76 71 Nate Washington, 2009-13 63
- Kendall Wright, 2012-16 58 Bob McLeod, 1961-66 55 Charley Frazier, 1962-68

Most Seasons, 50 or More Pass Receptions

- 8 Ernest Givins, 1986-93
- 6 Drew Hill, 1985-86, 1988-91
- 6 Haywood Jeffires, 1990-95
- Frank Wycheck, 1996-2001 6
- 5 Delanie Walker, 2013-17
- 5 Derrick Mason, 2000-04
- 4 Charlie Hennigan, 1961-64
- 3 A.J. Brown, 2019-21
- 3 Curtis Duncan, 1990-92
- Kendall Wright, 2012-14 3

YARDS

Career

Ernest Givins, 1986-94 7,935 Drew Hill, 1985-91 7,477 Ken Burrough, 1971-81 6,907 6.823 Charlie Hennigan, 1960-66 6,119 Haywood Jeffires, 1987-95

Season

Charlie Hennigan, 1961 1.746 1,561 Charlie Hennigan, 1964

Game

- Charlie Hennigan, @ Boston, 272 Haywood Jeffires, @ Kansas 245
- City, 12/16/90
- 233 Drew Bennett, vs. Kansas City, 12/13/04
- 232 Charlie Hennigan, @ Buffalo,10/29/61
- 225 Kenny Britt, vs. Philadelphia,
- 210 Drew Hill, @ Indianapolis, 12/22/85

Game, Opponent

- 247 Art Powell, @ Oakland, 12/22/63 238 DeAndre Hopkins, @ Houston,
- 212 Don Maynard, @ N.Y. Jets, 10/20/69

210 Bake Turner, N.Y. Jets. 11/10/63

Longest Pass Reception (All TDs)

- Willard Dewveall, vs. San Diego, 11/25/62
- 95 Dick Compton, vs. Buffalo, 12/5/65 92 Bill Groman, vs. Denver, 11/20/60

Longest Pass Reception, Opponent (All TDs)

Glenn Bass, Buffalo, 10/11/64 94 90 Bob Scarpitto, @ Denver 10/17/65 86 Warrick Dunn, @ Atlanta, 11/23/03

Most Seasons, 1,000 or More Yards Pass Receiving, Career

- 4 Derrick Mason, 2001-04 Charlie Hennigan, 1960-66 3
- 3 Drew Hill, 1985-91

Most Cons. Seasons, 1,000 or More Yards Pass Rec., Career

- Derrick Mason, 2001-04 4 2 A.J. Brown, 2019-20
- 2 Charlie Hennigan, 1963-64 2 Tim Smith, 1983-84

Most Games, 100 or More Yards Pass Receiving, Career

Charlie Hennigan, 1960-66 26 24 Drew Hill, 1985-91 18 Ernest Givins, 1986-94

Most Games, 100 or More Yards Pass Receiving, Season

Charlie Hennigan, 1964

TOUCHDOWNS

Career

51 Charlie Hennigan, 1960-66 Ken Burrough, 1971-81 47 Drew Hill, 1985-91 47 Haywood Jeffires, 1987-95 47 46 Ernest Givins, 1986-94

Season

Bill Groman, 1961 17 12 Bill Groman, 1960 Charlie Hennigan, 1961 12 12 Charles Frazier, 1966

Game 3

18 times, last by **DeAndre Hopkins**, vs. Atlanta, 10/29/23

Game, Opponent

- Art Powell, @ Oakland, 12/22/63 4 4 Bob Hayes, @ Dallas, 12/20/70
- 3 13 times, last by Stefon Diggs, @ Buffalo, 9/19/22

Most Consecutive Games Catching TD Pass

- Bill Groman, 10/1/1961-11/19/1961 8
- Bill Groman. 10/16/1960-11/25/1960 6
- 5 A.J. Brown, 10/13/2020-11/8/2020
- 5 Kenny Britt, 9/26/2010-10/24/2010
- 5 Chris Sanders, 11/12/1995-12/10/1995

5

4

4

12/1/2003

Justin McCareins, 11/9/2003-

Ken Burrough. 11/6/1977-12/4/1977

Kenny Britt, 12/26/2010-9/18/2011

- 4 Kevin Dyson, 11/4/2001-11/25/2001
- Willie Davis, 9/1/1996-09/29/1996 4 4 Curtis Duncan, 10/25/1987-
- 11/15/1987 4 Dave Casper, 9/19/1982-12/5/1982
- Charlie Hennigan, 11/19/1961-4 12/10/1961

RECEIVING AVERAGE

Career (minimum 200 receptions)

- Ken Burrough, 1971-81 16.9
- 16.6 Charlie Hennigan, 1960-66
- 15.6 Drew Hill, 1985-91
- Tim Smith. 1980-86 15.1
- Nate Washington, 2009-14 15.0
- Drew Bennett, 2001-06 14.8
- Ernest Givins, 1986-94 14.6
- 13.8 Corey Davis, 2017-20
- 13.5 Derrick Mason, 1997-04

Season (minimum 32 receptions per 16 games)

- 23.5 Chris Sanders, 1995
- 23.5 Bill Groman, 1961
- 22.0 Charlie Joiner, 1971
- Charlie Hennigan, 1961 21.3
- 20.5 Bill Groman, 1960 20.2 A.J. Brown, 2019
- 20.2 Drew Hill, 1987
- 20.1 Ken Burrough, 1975
- 19.8 Charley Frazier, 1966

Game (minimum 3 receptions)

- 60.7 Bill Groman, vs. Den, 11/20/60 (3
- 46.3 Willard Dewveall, at SD, 11/25/62 (3
- 44 7 Bill Groman, vs. Den, 11/05/61 (3 rec.)
- 42.0 Ernest Givins, at Cle, 11/22/87 (3
- 41.3 Drew Bennett, at Ind, 12/05/04 (3
- 40.7 Derrick Mason, vs. Cle, 12/02/01 (3 rec.) 40.0 Butch Woolfolk, vs. Mia, 09/08/85 (3
- rec.)

INDIVIDUAL RECORDS: PUNTING

PUNTS

 Career
 923
 Brett Kern, 2009-21

 861
 Craig Hentrich, 1998-09

 522
 Jim Norton, 1960-68

 431
 Cliff Parsley, 1977-82

 316
 Dan Pastorini, 1971-79

 310
 Greg Montgomery, 1988-93

Season

96	Rich Camarillo, 1994
93	Cliff Parsley, 1979
91	Cliff Parsley, 1978
90	Ryan Stonehouse, 2022
90	Craig Hentrich, 1999

Game

11 Rich Camarillo, vs. Pittsburgh,11/6/9411 Rich Camarillo. @ Pittsburgh.

11 Rich Camarillo, @ Pittsburgh, 12/3/95

10 10 times, last by Brett Kern, at Miami, 10/8/17

Game, Opponent

Wayne Crow, @ Oakland, 9/11/60
Bob Parsons, Chicago, 11/6/77
Mark Royals, Pittsburgh, 11/6/94
7 times, last by Donnie Jones, Houston, 12/2/12

Longest Punt

79 Brett Kern, vs. Indianapolis, 12/28/14

79 Jim Norton, vs. Kansas City, 11/22/64

78 Craig Hentrich, @ Pittsburgh, 1/2/2000

77 Greg Montgomery, @ San Diego, 9/19/93

Longest Punt, Opponent

78 Paul Maguire, @Buffalo, 9/21/69
78 Marv Bateman, @Buffalo, 9/19/76
74 Chris Hanson, Jacksonville, 11/20/05

AVERAGE GROSS YARDS

Career (minimum 250 attempts)

45.9 Brett Kern, 2009-21 43.6 Greg Montgomery, 1988-93 42.9 Craig Hentrich, 1998-2009

42.1 Jim Norton, 1960-68

Season

53.1* Ryan Stonehouse, 2022

49.7 Brett Kern, 2017

47.6 Brett Kern, 2012

47.4 Brett Kern, 201547.2 Craig Hentrich, 1998

47.1 Brett Kern, 2019

47.1 Brett Kern, 2018

46.9 Greg Montgomery, 1992

46.8 Brett Kern, 2014

45.8 Brett Kern, 2020

* Denotes NFL Record

Game (4 punts)

61.2 **Ryan Stonehouse** vs. L.A. Chargers, 9/17/23

60.5 Brett Kern, vs. Pittsburgh, 10/25/20

59.2 Greg Montgomery vs. Buffalo, 12/27/92

57.6 Greg Montgomery @ San Diego, 9/19/93

57.5 Craig Hentrich vs. Jacksonville, 11/4/01

57.3 **Ryan Stonehouse** @ Philadelphia, 12/4/22

57.0 **Ryan Stonehouse**, vs. N.Y. Giants, 9/11/22

56.8 **Ryan Stonehouse**, @ Tampa Bay, 11/12/23

56.8 Brett Kern vs. Seattle, 9/24/17 56.5 Brett Kern vs. Cincinnati, 11/12/17

Game, Opponent (4 punts)

58.3 Rohn Stark, @ Indianapolis, 9/13/92

55.4 Brad Maynard, vs. N.Y. Giants, 10/1/00

55.3 Dave Jennings, @ N.Y. Giants, 12/5/82

55.1 Paul Maguire, @ Buffalo, 9/21/69

55.0 Lee Johnson, vs. Cincinnati, 10/24/93

55.0 Chris Jones, vs. Dallas, 9/14/14

AVERAGE NET YARDS (SINCE 1976)

Career (minimum 250 attempts)

40.8 Brett Kern, 2009-21 37.2 Craig Hentrich, 1998-09 36.6 Greg Montgomery, 1988-93

32.3 Cliff Parsley, 1977-82

Season (minimum 40 attempts per 16 games)

44.6 Brett Kern, 2017

44.0 Ryan Stonehouse, 2022

43.1 Brett Kern, 2019

41.7 Brett Kern, 2018

40.8 Brett Kern, 2014 40.4 Brett Kern, 2021

40.4 Brett Kern, 2012

40.3 Brett Kern, 2015

39.7 Brett Kern, 2013

39.4 Brett Kern, 2011

39.2 Craig Hentrich, 1998

39.1 Greg Montgomery, 1993

Game (minimum 4 punts)

50.2 Brett Kern @ Miami, 10/8/17

49.8 Brett Kern vs. Kansas City, 11/10/19

49.8 Greg Montgomery vs. San Diego, 9/19/93

49.4 Greg Montgomery vs. Buffalo, 12/27/92

49.2 Brett Kern vs. Buffalo, 10/6/19

49.0 Brett Kern @ Jacksonville, 11/25/12

48.8 Brett Kern @ Baltimore, 11/9/14

48.7 Brett Kern vs. Houston, 10/26/14

48.6 Brett Kern @ San Diego, 9/16/12

48.5 Craig Hentrich vs. Jacksonville,

11/4/01

48.5 **Ryan Stonehouse** @ Jacksonville, 11/19/23

Game, Opponent (minimum 4 punts)

59.5 Rohn Stark, @ Indianapolis, 9/13/92

50.5 Logan Cooke, @ Jacksonville, 1/7/23

50.0 Pat McAfee, vs. Indianapolis, 9/27/15

49.8 Pat McAfee, @ Indianapolis, 12/9/12

49.5 Shane Lechler, vs. Oakland, 9/12/10

49.4 Matt Haack, @ Miami, 10/8/17

49.3 Josh Miller, vs. Pittsburgh, 11/21/99

49.0 Kevin Huber, @ Cincinnati, 9/21/14

48.3 Pressley Harvin III, @ Pittsburgh, 11/2/23

48.0 Ben Graham, vs. Arizona, 11/29/09

48.0 Brian Hansen, vs. N.Y. Jets, 12/24/94

INDIVIDUAL RECORDS: PUNT RETURNS

Most Seasons Leading Team

5 Carl Roaches, 1980-84

5 Derrick Mason, 1998-2001, 2004

4 Billy Johnson, 1974-80

4 Bobby Jancik, 1962-67

Most Consecutive Seasons Leading Team

5 Carl Roaches, 1980-84

4 Billy Johnson, 1974-80

4 Bobby Jancik, 1962-67

4 Derrick Mason, 1998-2001

PUNT RETURNS

Career

reer 182 Derrick Mason, 1997-2004

155 Billy Johnson, 1974-80151 Carl Roaches, 1980-84

151 Carl Roaches, 1980-84 104 Willie Drewrey, 1985-88, 1993 102 Marc Mariani, 2010-11, 2016

Season

51 Derrick Mason, 2000
 47 Carl Roaches, 1980
 46 Marc Mariani, 2011

41 Willie Drewrey, 1993 40 Billy Johnson, 1975

39 Carl Roaches, 1981
 38 Billy Johnson, 1976

Updated Through Dec. 24, 2023 Tennessee Titans Updated Records

INDIVIDUAL RECORDS: PUNT RETURNS

104

Carl Roaches, @ Cincinnati, 9/28/80

		10-	Odiri Rodorico, W. Oirioirinati, 0/20/00		
Game		103	Billy Johnson, vs. N.Y. Jets, 9/18/77	Season	
8	Pacman Jones, @ Miami, 12/24/05	103	Marc Mariani, @ Carolina, 11/13/11	15.4	Billy Johnson, 1977
7	Billy Johnson, vs. Tampa Bay,	101	Pacman Jones, vs. New England,		•
	9/12/76		12/31/06		TOUCHDOWNS
7	Willie Drewrey, vs. Indianapolis,				TOUCHDOWNS
	11/23/86	Game, O	pponent	_	
	,20,00	161	Pete Athas, New Orleans, 10/3/76	Career	
Game, Op	pnonent	154	Travis Benjamin, @ Cleveland,	5	Billy Johnson, 1974-80
7	Mike Fuller, San Diego, 12/17/78	101	9/20/15	4	Pacman Jones, 2005-06
7	Ron Fellows, Dallas, 12/13/82	133	Bruce Taylor, San Francisco,		
7	Eric Metcalf, Cleveland, 11/8/92	100	11/15/70	Season	
6	6 times, last by Travis Benjamin, @	126	Billy Johnson, Boston, 11/5/67	3	Billy Johnson, 1975
Ü	Cleveland, 9/20/15	105	Britain Covey, @ Philadelphia,	3	Pacman Jones, 2006
	Giovelaria, 6/26/16	100	12/4/22		
	VARRO CAINER	105	Dennis Northcutt, Cleveland,	Game	
	YARDS GAINED	100	9/22/02	2	Darius Reynaud, vs. Jacksonville
		102	R.W. McQuarters, Chicago, 11/14/04		(69 and 81 yards), 12/30/12
Career		100	Jon Staggers, Green Bay, 11/19/72	1	19 times, last by Tommie Campbell
2,040	Billy Johnson, 1974-80	100	oon olaggors, crock bay, 11/10/12		(65 yds), vs. Detroit, 9/23/12
1,590	Derrick Mason, 1997-2004	Longest Punt Return (All TDs)			
1,095	Carl Roaches, 1980-84	90	Pacman Jones, @ Philadelphia,	Game, Op	
1,054	Marc Mariani, 2010-11, 2016	00	11/19/06	1	15 times, last by Jakeem Grant (74
771	Willie Drewrey, 1985-88, 1993	87	Billy Johnson, vs. Cleveland,		yds), @ Miami, 10/9/16
		07	10/16/77		
Season		87	Marc Mariani, vs. Washington,		
662	Derrick Mason, 2000	0,	11/21/10		
612	Billy Johnson, 1975	83	Billy Johnson, vs. Miami, 11/16/75		
539	Billy Johnson, 1977	00	Billy common, vo. Miami, 11/10/10		
		Longest	Return, Opponent (All TDs)		
Game		93	Bill Baird, N.Y. Jets, 11/10/63		
160	Darius Reynaud, vs. Jacksonville,	85	Jon Staggers, Green Bay, 11/19/72		
	12/30/12	83	Phillip Buchanan, @ Oakland,		
127	Billy Johnson, vs. Cincinnati,		9/29/02		
	10/5/75	82	Keith Moody, Buffalo, 10/15/78		
117	Derrick Mason, vs. Cleveland,	82	Corey Sawyer, Cincinnati, 9/25/94		
	11/19/2000	32	30.07 Sanyon, Smonnan, 0/20/04		
113	Billy Johnson, @ San Francisco,		ADDAGE AVEDAGE		
	12/7/75	Y	ARDAGE AVERAGE		
440					

INDIVIDUAL RECORDS: KICKOFF RETURNS

Billy Johnson, 1974-80

KICKOFF RETURNS

Billy Johnson, vs. Cleveland,

Billy Johnson, @ Cleveland, 9/22/74

Most Seasons Leading Team

- Billy Jancik, 1962-67 4 4 Billy Johnson, 1974-80
- 4 Carl Roaches, 1980-84

Most Consecutive Seasons Leading Team Billy Johnson, 1974-77

Career

110

104

areer	
158	Bobby Jancik, 1962-67
156	Derrick Mason, 1997-2004
150	Carl Roaches, 1980-84
121	Billy Johnson, 1974-80
118	Marc Mariani, 2010-11, 2016
111	Mel Gray, 1995-97

Season

60	Marc Mariani, 2010
53	Darius Reynaud, 2012

- 53 Mel Gray, 1995 Mel Gray, 1996 50 50 Bobby Wade, 2006
- 45 Bobby Jancik, 1963 43 Pacman Jones, 2005
- 42 Mike Archie, 1998
- 42 Derrick Mason, 2000
- Game

7

Career

13.2

- Bobby Jancik, vs. Boston, 12/8/63 8 8 Bobby Jancik, @ Oakland, 12/22/63
- 8 Jason McAddley, vs. Denver, 12/25/04

Game, Opponent

- 8 Brian Baschnagel, Chicago, 11/6/77
- 8 Antonio Chatman, @ Green Bay, 12/12/04
- 7 Bo Roberson, @ Oakland, 12/22/63
- Glyn Milburn, Denver, 11/26/95 7
- 7 David Dunn, @ Cincinnati, 9/24/95
 - Aveion Cason, @ Detroit, 11/27/08

- Deji Karim, @ Jacksonville, 10/18/10
- 7 Michael Walker, vs. Jacksonville, 11/24/19

YARDS GAINED

Career 4,185 Bobby Jancik, 1962-67 3,496 Derrick Mason, 1997-2004 3,276 Carl Roaches, 1980-84 2.902 Billy Johnson, 1974-80 2,838 Marc Mariani, 2010-11, 2016 2,592 Mel Gray, 1995-97 Season 1,530 Marc Mariani, 2010 Bobby Jancik, 1963 1,317 1,240 Darius Reynaud, 2012

Mel Gray, 1996

Bobby Wade, 2006

1.224

1,194

INDIVIDUAL RECORDS: KICKOFF RETURNS

1.183 Mel Gray, 1995 1,132 Derrick Mason, 2000 Pacman Jones, 2005 1,127 Game Bobby Jancik, @ Oakland, 12/22/63 240 221 Bobby Jancik, vs. Boston, 12/8/63 209 Leon Washington, @ Denver, 12/8/13

Game, Opponent

185 Brian Baschnagel, Chicago, 11/6/77 178 Glyn Milburn, Denver, 11/26/95 168 Deji Karim, @ Jacksonville, 10/18/10

167 LaRod Stephens-Howling, Arizona, 11/29/09

Longest Kickoff Return (All TDs)

105 Darius Reynaud, vs. Detroit, 9/23/12 104 Ken Hall, @ N.Y. Titans, 10/23/60 103 Bob Gresham, @ Cincinnati, 9/23/73 101 Derrick Mason, @ Cincinnati, 11/18/01

Marc Mariani (16 yards) & Tommie 100 Campbell (84 yards), vs. Tampa Bay, 11/27/11

Marc Mariani, vs. Denver, 10/3/10 98 97 Carl Roaches, vs. Pittsburgh, 9/18/83

96 Carl Roaches, vs. Cincinnati, 10/4/81

Longest Kickoff Return, Opponent (All TDs)

107 Josh Huff, @ Philadelphia, 11/23/14 Jakeem Grant, @ Miami, 9/9/18 102 Eric Metcalf, Cleveland, 12/9/90 101 100 Art Baker, @ Buffalo, 9/9/62 100 Goldie Sellers, @ Denver, 10/2/66 99 Tremain Mack, @ Cincinnati, 11/14/99 99 LaRod Stephens-Howling, Arizona, 11/29/09

Alvis Whitted, Jacksonville, 12/26/99

AVERAGE YARDAGE

Marc Logan, Miami, 10/1/89

Career (75 returns)

Bobby Jancik. 1962-67 26.5 24.1 Marc Mariani, 2010-11, 2016 24.0 Billy Johnson, 1974-80 Mel Gray, 1995-97 23.4 22.4 Derrick Mason, 1997-2004

Carl Roaches, 1980-84

21.8 Season

98

97

Darius Jennings, 2018 31.7 31.3 Ken Hall, 1960 Bobby Jancik, 1962 30.3

TOUCHDOWNS

Career

Billy Johnson, 1974-80 2 2 Carl Roaches, 1980-84 Season

1 18 times, last by A.J. Brown, 2020

Game

18 times, last by A.J. Brown, @ 1 Indianapolis, 11/29/20

Game, Opponent

13 times, last by Jakeem Grant, @ Miami, 9/9/18

INDIVIDUAL RECORDS: COMBINED YARDS

Combined Yards = Rushing + Receiving + Interception Returns + Kickoff Returns + Punt Returns + Fumble Returns

Career

12,153 Eddie George, 1996-03 (10,009 rushing, 2,144 receiving) 11,202 Derrick Mason, 1997-2004 (6,114 rec., 3,496 KO returns, 1,590 PR, 2 rushing)

10,765 Derrick Henry, 2016-23 (9,307 rushing, 1,458 receiving) 9,985 Chris Johnson, 2008-2013 (7,966

rushing, 2,003 receiving, 17 KO returns)

Earl Campbell, 1978-84 (8,574 9,292 rushing, 718 receiving)

Ernest Givins, 1986-94 (7,935 receiving, 397 PR, 345 rushing, 27 KO returns)

7,500 Drew Hill, 1985-91 (1 rushing, 7,477 receiving, 22 KO returns)

7,421 Ken Burrough, 1971-81 (6,907 receiving, 455 KO returns, 59 rushing)

Season

Derrick Mason, 2000 (1 rushing, 895 2,690 receiving, 1,132 kickoff returns, 662 punt returns)

2.509 Chris Johnson, 2009 (2,006 rushing, 503 receiving)

Derrick Henry, 2020 (2,027 2,141 rushing, 114 receiving)

2,043 Billy Cannon, 1961, (948 rushing, 586 receiving, 70 punt returns, 439 kickoff returns)

2,004 Derrick Mason, 2001, (1,128 receiving, 748 kick returns, 128 punt returns)

1,981 Earl Campbell, 1980, (1,934 rushing, 47 rec.)

Eddie George, 2000 (1,509 rushing, 1,962 453 rec.)

Game

373 Billy Cannon, @ N.Y. Titans, 12/10/61

INDIVIDUAL RECORDS: YARDS FROM SCRIMMAGE

Scrimmage Yards = Rushing + Receiving

Career

12,153 Eddie George, 1996-2003 (10,009 rushing, 2,144 receiving) 10,765 Derrick Henry, 2016-23 (9,307 rushing, 1,458 receiving) Chris Johnson, 2008-2013 (7,966 9,968 rushing, 2,003 receiving) 9,292 Earl Campbell, 1978-1984 (8,574 rushing, 718 receiving) 8,280 Ernest Givins, 1986-1994 (345 rushing, 7,935 receiving) Drew Hill, 1985-1991 (1 rushing, 7,478 7,477 receiving)

Season

- *2,509 Chris Johnson, 2009 (2,006 rushing, 503 receiving)
- 2,141 Derrick Henry, 2020 (2,027 rushing, 114 receiving)
- Earl Campbell, 1980 (1,934 rushing, 1,981 47 receiving)
- Eddie George, 2000 (1,509 rushing, 1,962 453 receiving)
- **Derrick Henry**, 2022 (1,538 1,936 rushing, 398 receiving)
- * Denotes NFL Record

Game	
330	Billy Cannon, @ N.Y. Titans,
	12/10/61
284	Chris Johnson, vs. Houston, 9/20/09
272	Charlie Hennigan, @ Boston,
	10/13/61
264	Derrick Henry, at Houston, 1/3/21
250	Derrick Henry, vs. Houston,
	10/18/20
249	Eddie George, vs. Oakland, 12/9/99
245	Haywood Jeffires, @ Kansas City,
	12/16/90
239	Chris Johnson, vs. Jacksonville,
	11/1/09
	330 284 272 264 250 249 245

INDIVIDUAL RECORDS: INTERCEPTIONS

Most Seasons Leading Team

- 5 Darryll Lewis, 1991-98
- Kevin Byard, 2017-19, 2021-22 5
- 4 Michael Griffin, 2008, 2010-12
- 4 Samari Rolle, 1998-04
- 3 Jason McCourty, 2011-12, 2014
- 3 Jim Norton, 1960-68

Most Consecutive Seasons Leading Team

Darryll Lewis, 1994-98 5

Career

- 45 Jim Norton, 1960-68
- 31 Cris Dishman, 1988-96
- Freddy Glick, 1961-66 30
- 27 Kevin Byard, 2016-23
- 27 Tony Banfield, 1960-65
- 27 W.K. Hicks, 1964-69
- 27 Darryll Lewis, 1991-98
- 26 Mike Reinfeldt, 1976-83
- 25 Ken Houston, 1967-72
- 25 Michael Griffin, 2007-15
- 24 Zeke Moore, 1967-77
- 23 Willie Alexander, 1971-79
- Samari Rolle, 1998-2004 23

Season

- Freddy Glick, 1963 12
- Mike Reinfeldt, 1979 12
- 10 Miller Farr, 1967

Game

Nine players, last by Kevin Byard, 3 @ Cleveland, 10/22/17

Game, Opponent

- Bobby Hunt, @ Kansas City, 10/4/64
- 3 Eight times, last by Glover Quin, @ Houston, 11/28/10

Consecutive Games Intercepted By

- 5 Pete Jaquess, 1964
- 4 Freddy Glick, 1963
- 4 Jim Norton, 1967
- 4 Miller Farr, 1967
- 4 Cris Dishman, 1991, 1993
- 4 Bo Orlando, 1991
- Michael Griffin, 2010

YARDS GAINED

Career

- Ken Houston, 1967-72 650
- 592 Jim Norton, 1960-68
- 540 Darryll Lewis, 1991-98
- 457 W.K. Hicks, 1964-69

Season

- 264 Miller Farr, 1967 220 Ken Houston, 1971
- 205 Mike Reinfeldt, 1979

Game

- 128 Miller Farr, @ N.Y. Jets, 10/15/67 115
 - Michael Griffin, vs. Pittsburgh, 12/21/08
- 109 Zach Brown, vs. Jacksonville, 12/30/12

Game, Opponent

- 177 Charlie McNeil, @ San Diego,
 - 9/24/61
- 108 Bobby Hunt, @ Kansas City, 10/4/64
- 100 Rod Woodson, @ Oakland, 9/29/02

Longest Interception Return (All TDs)

- 99 Cortland Finnegan, vs. Houston, 9/21/08
- 98 Pete Jaguess, @ Oakland, 9/19/64
- 98 Darryll Lewis, @ Chicago, 10/22/95
- 97 Jordan Babineaux, @ Cleveland,
- 95 Willie Alexander, @ Green Bay,
- 9/25/77

Longest Interception Return, Opponent

- 98 Bob Suci. @ Boston. 11/1/63 (TD) 95 Marlon McCree, @ Houston, 12/21/03 (TD)
- 91 Booker Edgerson, @ Buffalo, 11/1/64 (TD)
- Glen Edwards, Pittsburgh, 9/30/73 86
- 86 Whitney Mercilus, Houston, 12/15/19

85 Adam Archuleta, @ St. Louis, 9/25/05 (TD)

12/6/18

82 Rod Woodson, @ Oakland, 9/29/02

Derrick Henry, vs. Jacksonville,

Derrick Henry, at Seattle, 9/19/21

82 Kamu Grugier-Hill, Houston, 11/21/21

TOUCHDOWNS

Career

238

237

- 9 Ken Houston, 1967-72
- 5 Miller Farr, 1967-69 5
 - Darryll Lewis, 1991-98

Season

4 Ken Houston, 1971

Game

- Zach Brown, vs. Jacksonville, 2 12/30/12
- 2 Miller Farr, vs. Buffalo, 12/7/68
- 2 Ken Houston, vs. San Diego,
 - 12/19/71

Game, Opponent

- Lemar Parrish, Cincinnati, 12/17/72
- 1 many times, last by Zach Sieler, at
 - Miami, 12/11/23

INDIVIDUAL RECORDS: SACKS

Career* 105.0 Elvin Bethea, 1968-83 Ray Childress, 1985-95 74.5 66.0 Jesse Baker, 1979-87 Season* 17.0 Elvin Bethea, 1973 Jesse Baker, 1979 15.5 15.0 William Fuller, 1991 14.5 Jevon Kearse, 1999 Game* 4.0 Ed Hussmann, vs. Dallas, 11/4/62 Ed Hussmann, vs. N.Y. Jets, 4.0 11/14/62 4.0 Elvin Bethea, @ San Diego, 10/17/76

Jesse Baker, vs. Kansas City,

William Fuller, vs. Pittsburgh,

3.5	Jason Jones, vs. Pittsburgh,
	12/21/08

3.0 36 times, last by **Harold Landry III**, at Miami, 12/11/23

Consecutive Games, One or More Sacks*

- 8 Curley Culp, 1974-758 Jevon Kearse, 1999
- 7 Sean Jones, 19906 Jesse Baker, 1979
- 6 Jesse Baker, 1981-82
- 6 Jevon Kearse, 2003
- 5 Harold Landry III, 2021
- 5 Harold Landry III, 2019
- 5 Brian Orakpo, 2016
- 5 Sean Jones, 1992
- 5 William Fuller, 1991

Most Games with Two or More Sacks, Career*

26 Elvin Bethea, 1968-83

- 13 Jesse Baker, 1979-8713 Ray Childress, 1985-95
- 12 Sean Jones, 1988-93 10 Jevon Kearse, 1999-2003
- * Individual sacks became an official NFL statistic in 1982

INDIVIDUAL RECORDS: FUMBLE RETURNS

Opponents' Fumble Returned for TD's, Career

- 4 Keith Bulluck, 2000-09
- 3 Doug Cline, 1960-66

9/16/79

11/28/93

4.0

4.0

- 3 Marcus Robertson, 1991-2000
- 2 Johnny Peacock, 1969-70
- 2 Robert Lyles, 1984-90
- 2 Ray Childress, 1985-95
- 2 Cris Dishman, 1988-96
- 2 Antwan Odom. 2004-07
- 2 Jason McCourty, 2009-16
- Wesley Woodyard, 2014-19

Opponents' Fumble Returned for TD's, Season

- 2 Doug Cline, 1961
- 2 Marcus Robertson, 1997

2 Antwan Odom, 2005

Opponents' Fumble Returned for TD's, Game

1 60 times, last by Kevin Byard at Jacksonville, 10/10/21

Longest Fumble Return (All TDs)

- 96 C.L. Whittington, @ New Orleans,
- 93 Robert Lyles, @ Cincinnati, 10/19/86
- 92 Cortland Finnegan, vs. Jacksonville, 12/17/06

INDIVIDUAL RECORDS: BLOCKED KICKS

Blocked Punts Returned for Touchdowns, Career

2 Cris Dishman, 1988-96

Blocked Punts Returned for Touchdowns, Game

1 13 times, last by Jason McCourty, vs. Indianapolis. 10/30/11

Blocked Field Goals Returned for Touchdowns, Game

Mark Johnston, 62 yards (11/26/61 vs. Denver)

- 1 Tony Banfield, 50 yards (12/9/62 vs. Oak.)
 - Ken Houston, 71 yards (10/15/67 @ N.Y. Jets)
- Donald Mitchell, 69 yards (10/21/01 @ Detroit)
- 1 Tye Smith, 63 yards (12/1/19 @ Indianapolis)

Blocked Field Goal, Last Time

1

1 Denico Autry, at Miami, 12/11/23

Blocked Punt, Last time

Tim Shaw vs. Pittsburgh, 10/11/12

TEAM RECORDS: GAMES WON & LOST

GAMES WON

Most Consecutive Games Won

13 (Dec. 16, 2007-Nov. 16, 2008) 11 (Oct. 17, 1993-Jan. 2, 1994)

Most Consecutive Games Without Defeat

13 (Dec. 16, 2007-Nov. 16, 2008) 11 (Oct. 13, 1961-Sept. 9, 1962) 11 (Oct. 17, 1993-Jan. 2, 1994)

Most Games Won, Season

13 (1999, 2000, 2008) 12 (1993, 2003, 2021)

11 (1962, 1979, 1980, 1991, 2002, 2020)

Most Consecutive Games Won, Season

11 (Oct. 17, 1993-Jan. 2, 1994)

Most Consecutive Games Won, Start of Season

10 (Sept. 7-Nov. 16, 2008) 5 (Sept. 14-Oct. 18, 2020) 3 (Sept. 12-Sept. 26, 1999) 3 (Sept. 1-Sept. 16, 1991)

Most Consecutive Games Won, End of Season

11 (Oct. 17, 1993-Jan. 2, 1994)

Most Consecutive Games Without Defeat, Season

11 (Oct. 17, 1993-Jan. 2, 1994)

Most Consecutive Games w/out Defeat, Start of Season

10 (Sept. 7-Nov. 16, 2008) 5 (Sept. 14-Oct. 18, 2020) 3 (Sept. 12-Sept. 26, 1999) 3 (Sept. 1-Sept. 16, 1991)

Most Consecutive Games w/out Defeat, End of Season

11 (Oct. 17, 1993-Jan. 2, 1994)

Most Home Games Won, Season

8 (1999) 7 (1988, 1991, 1993, 2000, 2003, 2008, 2021)

Most Consecutive Home Games Won

12 (Sept. 12, 1999-Nov. 5, 2000) 10 (Oct. 6, 2002-Nov. 16, 2003) 9 (Dec. 6, 1987-Nov. 20, 1988) 9 (Nov. 26, 1990-Nov. 17, 1991)

Most Consecutive Home Games Without Defeat

12 (Sept. 12, 1999-Nov. 5, 2000) 10 (Oct. 6, 2002-Nov. 16, 2003) 9 (Dec. 6, 1987-Nov. 20, 1988) 9 (Nov. 26, 1990-Nov. 17, 1991)

Most Road Games Won, Season

6 (1996, 2000, 2008, 2020)

Most Consecutive Road Games Won

8 (Dec. 16, 2007-Nov. 27, 2008) 5 (Dec. 1, 2019-Sept. 27, 2020) 5 (Nov. 19, 2006-Sept. 24, 2007) 5 (Oct. 17-Dec. 25, 1993) 5 (Oct. 29, 1961-Sept. 9, 1962)

Most Consecutive Road Games Without Defeat

8 (Dec. 16, 2007-Nov. 27, 2008) 6 (Oct. 13, 1961-Sept. 9, 1962)

Most Shutout Games Won or Tied, Season

2 (1966, 1977, 1993)

Overtime Wins, Regular Season

(@ Cincinnati, 9/23/79) 30-27 27-24 (vs. N.Y. Jets. 10/28/79) 23-20 (vs. Pittsburgh, 12/2/84) 17-14 (@ Indianapolis, 9/4/88) (vs. Dallas, 11/10/91) 26-23 (vs. Kansas City, 9/20/92) 23-20 (@ Cincinnati, 10/6/96) 30-27 24-21 (vs. Oakland, 8/31/97) 17-14 (vs. Kansas City, 9/10/00) (vs. Tampa Bay, 10/14/01) 31-28 32-29 (@ N.Y. Giants, 12/1/02) (@ Houston, 12/10/06) 26-20 (vs. Green Bay, 11/2/08) 19-16 27-24 (vs. Miami, 12/20/09) 44-41 (vs. Detroit, 9/23/12) 34-28 (@ New Orleans, 11/8/15) (@ Cleveland, 10/22/17) 12-9 26-23 (vs. Philadelphia, 9/30/18) 42-36 (vs. Houston, 10/18/20) 30-24 (@ Baltimore, 11/22/20) 33-30 (@ Seattle, 9/19/21)

GAMES LOST

(@Indianapolis, 10/31/21)

(vs. L.A. Chargers, 9/17/23)

Most Consecutive Games Lost

34-31

27-24

18 (Oct. 9, 1972-Oct. 28, 1973)

Most Consecutive Games Without a Victory

18 (Oct. 9, 1972-Oct. 28, 1973)

Most Games Lost, Season

14 (1983, 1994, 2014)

Most Consecutive Games Lost, Season

11 (Oct. 9-Dec. 17, 1972)

Most Consecutive Games Lost, Start of Season

10 (Sept. 4-Nov. 6, 1983)

Most Consecutive Games Lost, End of Season

11 (Oct. 9-Dec. 17, 1972)

Most Consecutive Games Without Victory, Season

11 (Oct. 9-Dec. 17, 1972)

Most Consecutive Games Without Victory, Start of Season

10 (Sept. 4-Nov. 6, 1983)

Most Consecutive Games Without Victory, End of Season

11 (Oct. 9-Dec. 17, 1972)

Most Consecutive Home Games Lost

13 (Oct. 9, 1972-Dec. 16, 1973)

Most Consecutive Home Games Without Victory

13 (Oct. 9, 1972-Dec. 16, 1973)

Most Consecutive Road Games Lost

23 (Sept. 27, 1981-Nov. 4, 1984)

Most Consecutive Road Games Without Victory

23 (Sept. 27, 1981-Nov. 4, 1984)

Most Shutout Games Lost or Tied, Season

2 (1972, 1985)

TIE GAMES

Ties

31-31 (@ Boston, 10/13/61) 28-28 (@ N.Y. Jets, 10/15/67) 31-31 (vs. Cincinnati, 11/9/69) 20-20 (@ Denver, 11/16/69) 31-31 (@ San Diego, 10/25/70) 13-13 (vs. New Orleans, 10/3/71)

Most Tie Games, Season

2 (1969)

TEAM RECORDS: SCORING

Most Points, Season (1961)513 491 (2020)435 (2003)(1988)424 Fewest Points, Season (1982, nine games) 136 (1967)199

Most Points, Game

58	(vs. Cleveland, 12/9/90)
56	(vs. N.Y. Titans, 10/14/62)
55	(vs. Oakland, 9/9/61)
55	(at Denver, 11/5/61
49	(vs. San Diego, 12/19/71)
49	(at Oakland, 12/22/63)
49	(vs. N.Y. Titans, 11/19/61)
48	(vs. Cincinnati, 10/14/90)
48	(at N.Y. Titans, 12/10/61)
48	(at Green Bay, 10/11/04)

Most Points, Both Teams, Game

101	(Oakland 52, Oilers 49, @ Oakland,
	12/22/63)
88	(Buffalo 47, Oilers 41, @ Houston,
	9/24/89)

Fewest Points, Game

(21 times, last at Denver, 10/13/19)

Fewest Points, Both Teams, Game

(Oilers 6, Pittsburgh 0, @ Houston, 12/4/80)

Most Points, Shutout Victory, Game

(Oilers vs. Oakland, 9/9/61)

Fewest Points, Shutout Victory, Game

(Oilers vs. Pittsburgh, 12/4/80)

Largest Margin of Victory, Game

(Oilers 55, Oakland 0, @ Houston, 9/9/61)

Largest Margin of Defeat, Game

59	(Titans 0 at New England 59,
	10/18/09)
54	(Oilers 7 at Cincinnati 61, 12/17/89)

Smallest Margin of Victory, Game

(15 times, last Titans 28, Dolphins 27, @ Mia., 12/11/23)

Smallest Margin of Defeat, Game

(24 times, last Titans 15 @ New Orleans 16, 9/10/23)

Most Points Overcome to Win Game

24	(at Cincinnati, 9/23/79)			
23	(at New England, 11/12/78)			
21	(at Atlanta, 11/23/03)			
21	(vs. N.Y. Giants, 11/26/06)			

Most Points, One Half

(vs. Cleveland, 12/9/90)

Most Points, First Quarter

24 (@ Indianapolis, 12/5/04)

(vs. Green Bay, 11/13/16)

21 (@ Tampa Bay, 9/13/15) 21 (vs. Houston, 12/19/10) 21 (@ Detroit, 11/27/08) 21 (vs. St. Louis, 10/31/99)

Most Points, Second Quarter

31	(vs. Cleveland, 12/9/90)
28	(vs. Cincinnati, 11/18/79)

Most Points, Third Quarter

28	(vs. Jacksonville, 11/24/19)
28	(vs. San Diego, 12/19/71)
28	(vs. Kansas City, 10/24/65)

Most Points, Fourth Quarter

27	(vs. Philadelphia, 10/24/10)		
24	(vs. Denver, 11/26/61)		
24	(vs. N.Y. Giants, 11/26/06)		
24	(vs. Buffalo, 11/15/09)		

Most Consecutive Games Scoring

160	(Nov. 14, 1999 - Dec. 21, 2008)
155	(Dec. 3, 1989 – Oct. 31, 1999)
121	(1077.95)

(1977-85)

TOUCHDOWNS

Most Touchdowns, Season

(1961)

Fewest Touchdowns, Season

18 (1967)

Most Touchdowns, Game

(Oilers vs. N.Y. Titans, 10/14/62; Oilers vs. Cle., 12/9/90)

Most Touchdowns, Both Teams, Game

(Oilers 7, Oakland 7, @ Oakland, 12/22/63)

POINTS AFTER TOUCHDOWN

Most PATs, Season

65 (1961)

Most PATs, Game

(Oilers vs. N.Y. Titans. 10/14/62) 8 (four times, last vs. Cleveland, 12/9/90)

Most PATs, Both Teams, Game

(Oilers 7, Oakland 7, @ Oakland, 12/22/63)

TWO-POINT CONVERSIONS

Most Two-Point Conversions, Season

4	(2020
4	(1994)

Most Two-Point Conversions, Opponent, Season

4	(1999)
4	(1998)

Most Two-Point Conversions, Game

(vs. N.Y. Jets. 9/10/06) 2 1 (36 times, last at Miami, 12/11/23)

Most Two-Point Conversions, Opponent, Game

3 (@ Pittsburgh, 11/1/98)

Most Two-Point Conversion Attempts, Season

7 (2020)7 (1994)

Most Two-Point Conversion Attempts, Opp., Season

(2020)
(2022)
(1999)

Most Defensive Two-Point Conversions, Season

(2023)

FIELD GOALS

Most Field Goals Attempted, Season

42	(2017)
40	(1969
39	(2007
38	(1996
37	(1989

Most Field Goals Attempted, Game

(at Houston, 10/21/07) 8 6 (five times, last @ Minnesota, 9/27/20)

Most Field Goals Attempted, Both Teams, Game

10 (Buffalo 7, @ Oilers 3, 12/5/65) 9 (Tennessee 6, @ New England 3, 10/5/03) (Washington 6, @ Tennessee 3, 9

11/21/10) 9 (Detroit 4, @ Tennessee 5, 9/23/12)

9 (Tennessee 3, @ Oakland 6,

11/24/13) (Tennessee 3, @ San Francisco 6, 9

12/17/17) (Baltimore 6, @ Tennessee 3, 9

10/15/23)

Most Field Goals, Season

(1998)36 35 (2017)(2007) 35 32 (1996)(1993, 2008, 2011) 29

Fewest Field Goals, Season

(2019)8 (1968)

Most Field Goals, Game

(@ Houston, 10/21/07) 6 (@ Minnesota, 9/27/20)

TEAM RECORDS: SCORING

5 (vs. Miami, 9/28/69; @Philadelphia, 12/3/00)

Most Field Goals, Both Teams, Game

- 9 (Baltimore 6, @ Tennessee 3, 10/15/23)
- 9 (Tennessee 3, @ San Francisco 6, 12/17/17)
- 8 (Tennessee 3, @ Buffalo 5, 12/24/06)
- 8 (Tennessee 8, @ Houston 0, 10/21/07)
- 8 (Indianapolis 3, @ Tennessee 5, 10/16/17
- 7 (19 times, last Tennessee 6, @ Minnesota 1, 9/27/20)

TEAM RECORDS: FIRST DOWNS

Most First Downs, Season

381 (2020) 376 (1990)

Fewest First Downs, Season

138 (1982, nine games)

199 (1976)

Most First Downs, Game

34 (vs. Cleveland, 12/9/90)

Fewest First Downs, Game

4 (at Cleveland, 10/21/73) 5 (vs. Jacksonville, 12/17/06)

Most First Downs, Both Teams, Game

57 (Tennessee 21, Detroit 36, @ Tennessee, 9/23/12, OT)

56 (Tennessee 31, Houston 25, @ Ten-

nessee, 10/18/20, OT)

56 (Tennessee 32, Arizona 24, @ Tennessee, 12/15/13, OT)

56 (Houston 33, Buffalo 23, @

Houston, 9/24/89, OT)
55 (Three times, last Tennessee 28

(Three times, last Tennessee 28, Detroit 27, @ Tennessee, 12/20/20)

Most First Downs Rushing, Season

155 (1980)

Fewest First Downs Rushing, Season

52 (1982, nine games)

62 (1971)

Most First Downs Rushing, Game

17 (three times, last @ Houston, 1/3/21)

Fewest First Downs Rushing, Game

0 (seven times, last @ Cleveland, 9/24/23)

Most First Downs Passing, Season

251 (1990)

Fewest First Downs Passing, Season

81 (1982, nine games)

86 (1967)

Most First Downs Passing, Game

28 (@ Oakland, 12/19/04)

Fewest First Downs Passing, Game

0 (twice, last @ Buffalo, 11/10/85)

Most First Downs By Penalty, Season

37 (2015) 36 (2020) 36 (2019) 36 (2017) 36 (2013)

36 (2013) 35 (2023)

34 (2021)

Fewest First Downs By Penalty, Season

5 (1982, nine games)

10 (1967)

Most First Downs By Penalty, Game

7 (vs. Indianapolis, 11/12/20)

7 (@ Atlanta, 9/9/90)

TEAM RECORDS: NET YARDS GAINED

Most Yards Gained, Season

6,343 (2020) 6,288 (1961) 6,222 (1990)

Fewest Yards Gained, Season

2,373 (1982, nine games) 3,191 (1972)

Most Yards Gained, Game

607 (vs. Houston, 10/18/20, overtime) 583 (vs. Dallas, 11/10/91, overtime)

Fewest Yards Gained, Game

81 (vs. Dallas, 11/24/74) 83 (at Pittsburgh, 12/9/73) 89 (vs. Oakland, 10/9/72) 94 (at Cleveland, 9/24/23)

TEAM RECORDS: RUSHING

Most Rushing Attempts, Season

616 (1979) 605 (1978)

Fewest Rushing Attempts, Season

225 (1982, nine games)

324 (1965)

Most Rushing Attempts, Game

56 (vs. San Diego, 9/28/75) 55 (vs. Oakland, 9/9/61)

Fewest Rushing Attempts, Game

7 (vs. N.Y. Giants, 12/8/85) 9 (vs. Cincinnati, 10/24/76) 10 (@ San Diego, 9/16/12)

Most Yards Gained Rushing, Season

2,690 (2020) 2,635 (1980) 2,592 (2009) 2,571 (1979)

Fewest Yards Gained Rushing, Season

799 (1982, nine games) 1,106 (1971)

1,100 (1971

Most Yards Gained Rushing, Game

332 (@ Kansas City, 10/19/08) 314 (@ Houston, 10/30/22) 305 (vs. Jacksonville, 11/1/09) 296 (vs. Kansas City, 11/27/77) 292 (@ Detroit, 11/27/08)

TEAM RECORDS: RUSHING

Fewest Yards Gained Rushing, Game

(twice, last vs. San Diego, 12/12/65)

Highest Average Gain Rushing, Season

5.2 (2009)52 (2020)

5.0 (2019)4.7 (2006)

4.6 (three times, last in 2016) Most Touchdowns Rushing, Season

26 (2020)26 (1988)

Fewest Touchdowns Rushing, Season

(1982, nine games) 5

6 (2014)6

(1976)

Most Touchdowns Rushing, Game

(vs. L.A. Chargers, 9/18/60)

TEAM RECORDS: PASSING

Most Passes Attempted, Season

(1991)667

Fewest Passes Attempted, Season

287 (1982, nine games)

333 (1967)

Most Passes Attempted, Game

(@ Buffalo, 11/1/64 - 37 completed)

61 (vs. Oakland, 11/7/65 - 27

completed)

61 (@ Oakland, 12/19/04 — 40

completed)

Fewest Passes Attempted, Game

(vs. Cincinnati, 10/4/81) 6

Most Passes Attempted, Both Teams

(Titans 61, Oakland 37, @ Oakland, 12/19/04)

97 (Oilers 44, Denver 53, @ Houston,

12/2/62) 97 (Titans 42, Detroit 55, @ Tennessee,

Most Passes Completed, Season

9/23/12)

411 (1991)

Fewest Passes Completed, Season

144 (1967)

Most Passes Completed, Game

(vs. Dallas, 11/10/91 - overtime)

Fewest Passes Completed, Game

(vs. Cincinnati, 10/4/81)

Most Yards Gained Passing, Season

4,805 (1990)

Fewest Yards Gained Passing, Season

1,381 (1967)

Most Yards Gained Passing, Game

527 (@ Kansas City, 12/16/90)

Fewest Yards Gained Passing, Game

(@ New England, 10/18/09)

Most Times Sacked, Season

(1994)

(1985)58

Fewest Times Sacked, Season

11 (1962)12 (2008)

Most Times Sacked, Game

(vs. Dallas, 9/29/85) 12

Most Times Sacked, Both Teams, Game

(Oilers 12, Dallas 2, @ Houston, 9/29/85)

Most Touchdowns Passing, Season

48 (1961) Fewest Touchdowns Passing, Season

(2007)

5

Most Touchdowns Passing, Game

(twice, last vs. N.Y. Titans, 10/14/62)

Most Touchdowns Passing, Both Teams, Game

11 (Oilers 5, Oakland 6, @ Oakland,

12/22/63)

Most Passes Had Intercepted, Season

48 $(1962)^*$

Fewest Passes Had Intercepted, Season

7 (2020)8 (2019)

9 (2003, 2008)

10 (1998)

Most Passes Had Intercepted, Game

(six times, last @ Cleveland,

11/30/86)

* Denotes League Record

TEAM RECORDS: PUNTING

Most Punts, Season

100 (1976)(1994)96 93 (1979)

Fewest Punts, Season

(1990)34

Most Punts, Game

(three times, last @ Pittsburgh, 11 12/3/95)

Fewest Punts, Game

(five times, last vs. Cincinnati, 10/27/91)

Highest Average Distance, Punting, Season

53.1 (2022)49.7 (2017)(2015)47 4 47.2 (1998)

47.1 (2019)46.8 (2014)

46.4 (2018)45.3 (1993)

45 2 (1992)

Highest Average Distance, Punting, Game

(vs. L.A. Chargers, 9/17/23) 61.2 60.5 (vs. Pittsburgh, 10/25/20)

59.2 (vs. Buffalo, 12/27/92) Highest Net Average, Punting, Season

44.6 (2017)44.0 (2022)43.1 (2019)41.7 (2018)40.8 (2014)40.3 (2015)40.1 (2020)39.8 (2021)394 (2012)

(2011)

39.4

TEAM RECORDS: PUNT RETURNS & KICKOFF RETURNS

PUNT RETURNS

Most Punt Returns, Season

53 (2000) 52 (1968)

Fewest Punt Returns, Season

15 (1960)

Most Punt Returns, Game

10 (vs. Tampa Bay, 9/12/76)

Most Yards, Punt Returns, Season

671 (2000) 620 (1975)

Fewest Yards, Punt Returns, Season

104 (1982, 9 games)

118 (1961)

Highest Average, Punt Returns, Season

15.3 (2012) 15.0 (1977)

Most Touchdowns, Punt Returns, Season

3 (1975, 2006 and 2012)

Most Touchdowns, Punt Returns, Game 2 (vs. Jacksonville, 12/30/12)

1 (19 times, last vs. Detroit, 9/23/12)

KICKOFF RETURNS

Most Kickoff Returns, Season

83 (1983)

Fewest Kickoff Returns, Season

23 (2018) 28 (2017) 30 (2019) 31 (1993) 32 (2011)

33 (2016) 33 (2015)

Most Kickoff Returns, Game

10 (twice, last at Cincinnati, 12/17/89)

Most Yards, Kickoff Returns, Season

1,835 (2006) 1,721 (1981)

Fewest Yards, Kickoff Returns, Season

589 (1993)

618 (2017) 629 (2016) 638 (2019) 680 (2015) 737 (2018) 767 (2020)

Highest Average, Kickoff Returns, Season

32.0 (2018)* 26.1 (2000) 26.0 (2011) 25.9 (1962)

Most Touchdowns, Kickoff Returns, Season

2 (three times, last in 1983)

Most Touchdowns, Kickoff Returns, Game

 (18 times, last @ Indianapolis, 11/29/20)

TEAM RECORDS: FUMBLES

Most Fumbles, Season

42 (1994) 41 (1985)

Fewest Fumbles, Season

10 (2017)

14 (1982, nine games)

15 (2020)

17 (1962, 1999, 2011 and 2016)

Most Fumbles, Game

8 (@ Pittsburgh, 12/9/73)

Most Fumbles Lost, Season

25 (1994)

Fewest Fumbles Lost, Season

5 (2020) 6 (2018)

7 (1967, 2006 and 2016) 8 (2008, 2011 and 2017)

Most Fumbles Lost, Game

5 (twice, last vs. Philadelphia, 12/2/91)

Most Opponents' Fumbles Recovered, Season

28 (1977)

Most Opponents' Fumbles Recovered, Game

7 (@ Kansas City, 10/12/69)

Fewest Opponents' Fumbles Recovered, Season

4 (2014) 5 (2012)

6 (2016, 2018, 2021, 2022)

7 (2009)

8 (five times, last in 2020)

TEAM RECORDS: BLOCKED KICKS

Most Blocked Field Goals, Season

6 (1961)

Most Blocked Field Goals, Game

2 (at Indianapolis, 12/1/19)2 (at Baltimore, 12/14/97)

2 (at Cleveland, 9/13/81) 2 (vs. Denver, 11/26/61) Most Blocked Extra Points, Season

3 (1975)

Most Blocked Extra Points, Game

2 (at Cincinnati, 12/23/90)2 (vs. Miami, 11/16/75)

Most Blocked Punts, Season

3 (1988)

Most Blocked Punts, Game

2 (at Pittsburgh, 10/16/88)

2 (at Philadelphia, 10/2/88)

TEAM RECORDS: PENALTIES

Fewest Penalties, Season (any)

(1982, nine games)

58 (1963)

Fewest Penalties. 16-Game Season

(2018)84 (1983)

Most Penalties, Season

148 (1989)

Fewest Penalties, Game

(vs. Jacksonville, 12/24/11)

0 (@ Cincinnati, 10/29/72) 0 (@ Buffalo, 11/1/64)

n (vs. Kansas City, 10/27/63)

n (vs. Oakland, 12/9/62)

Most Penalties, Game

18 (@ Jacksonville, 1/1/06)

Fewest Yards Penalized, Season (any)

(1982, nine games)

Fewest Yards Penalized, 16-Game Season

727 (2018) 773 (2007)

Most Yards Penalized, Season

1,150 (twice, last in 1988)

Most Yards Penalized, Game

(vs. Baltimore, 10/10/99)

TEAM RECORDS: DEFENSE

SCORING

Fewest Points Allowed, Season

191 (2000)199 (1967)226 (1975)

Most Points Allowed, Season

471 (2012)460 (1983)447 (1973)

Fewest Points Allowed, Game

(17 times, last vs. Jacksonville, 12/12/21)

Most Points Allowed, Game

(twice, last @ Cincinnati, 12/17/89)

Fewest Touchdowns Allowed, Season

(1967)

Most Touchdowns Allowed, Season

55 (2012)55 (2020)53 (1983)

FIRST DOWNS

Fewest First Downs Allowed, Season

(1969)

Most First Downs Allowed, Season

391 (2020)(2012)358 357 (2014)356 (1985)356 (2010)

Most First Downs Allowed, Game (since 1991)

39 (@ Denver, 12/8/13) (vs. Detroit, 9/23/12) 36 34 (@ Cincinnati, 12/4/97) 33 (@ Houston, 10/1/17)

Fewest First Downs Allowed, Rushing, Season

62 (2000) Most First Downs Allowed, Rushing, Season (1972)

Fewest First Downs Allowed, Passing,

Season

89 (1976)

Most First Downs Allowed, Passing, Season

247 (2020)231 (2017)227 (2016)214 (2010)215 (2022)

Fewest First Downs Allowed, Penalty, Season

(twice, last in 1969) 13

Most First Downs Allowed, Penalty, Season

48 (1985)

NET YARDS

Fewest Yards Allowed, Season

3,375 (1968)

Most Yards Allowed, Season

(2020)6 372 6,155 (1985)

Fewest Yards Allowed, Game

(vs. Denver, 9/3/66)

Most Yards Allowed, Game

619 (@ New England, 10/18/09) 584 (@ Cincinnati, 12/17/89) 583 (vs. Detroit, OT, 9/23/12)

Fewest Total Plays Allowed, Season

(1982, nine games) 610

840 (1970)

Most Total Plays Allowed, Season

1.139 (2010)1,100 (2022)1,099 (2014)1,091 (1985)

Fewest Total Plays Allowed, Game

(vs. Denver, 9/3/66)

Most Total Plays Allowed, Game

(vs. Detroit. OT. 9/23/12)

91 (@ Kansas City, OT, 11/6/22) 91

(@ Philadelphia, 11/19/06)

91 (@ Denver, 12/8/13)

87 (@ Cleveland, 10/2/11)

86 (vs. Washington, 11/21/10)

(three times, last @ Cleveland, 85

11/30/86, OT)

RUSHING

Fewest Yards Allowed, Rushing, Season 1,027 (1960)

Most Yards Allowed, Rushing, Season

2.814 (1985)

92

Fewest Yards Allowed, Rushing, Game

(vs. Buffalo, 11/23/97) 5 (at San Francisco, 12/7/75) 8 (vs. Jacksonville, 12/12/21) 8 (at Boston, 11/25/60)

Most Yards Allowed, Rushing, Game

(@ Dallas Texans, 10/1/61) 398 302 (vs. Kansas City, 10/24/65)

Fewest Touchdowns Allowed, Rushing, Season

(1996 and 2017) 5

Most Touchdowns Allowed, Rushing, Season

27 (1984)

Fewest Attempts Allowed, Rushing, Season

298 (1982, nine games) 356 (2016)

362 (1962)

Most Attempts Allowed, Rushing, Season

(1984)596

Fewest Attempts Allowed, Rushing, Game

(vs. Jacksonville, 12/12/21) 8 (vs. Denver, 12/11/16) 10 (@ Indianapolis, 12/30/07) 11 (vs. Miami, 10/1/89)

Most Attempts Allowed, Rushing, Game

(@ Dallas Texans, 10/1/61)

TEAM RECORDS: DEFENSE

PASSING

Fewest Net Yards Allowed, Passing, Season 1,671 (1968)

Most Net Yards Allowed, Passing, Season

4,671 (2022) 4,439 (2020) 4,307 (2016) 4,139 (2009) 4,169 (2021)

Fewest Net Yards Allowed, Passing, Game

-52 (vs. Cincinnati, 10/31/71) -16 (vs. Chicago, 11/6/77)

Most Net Yards Allowed, Passing, Game

442 (vs. Detroit, OT, 9/23/12) 433 (vs. Kansas City, 11/10/19) 426 (@ New England, 10/18/09) 425 (@ Indianapolis, 12/5/04) 422 (@ Kansas City, OT, 11/6/22) 407 (@ Oakland, 12/22/63) 405 (vs. Buffalo, 10/11/64)

Fewest Touchdowns Allowed, Passing, Season

10 (1967, 2000)

Most Touchdowns Allowed, Passing, Season

36 (2020) 35 (1966)

Fewest Attempts Allowed, Passing, Season

284 (1982, nine games) 324 (1972)

Most Attempts Allowed, Passing, Season

671 (2022) 635 (2016) 630 (2020) 628 (2021) 625 (2010) 605 (2017) 604 (2009) 598 (2019)

Fewest Attempts Allowed, Passing, Game

11 (@ Pittsburgh, 9/11/05)

Most Attempts Allowed, Passing, Game

68 (@ Kansas City, OT, 11/6/22) 61 (@ Cleveland, 10/2/11) 59 (@ Denver, 12/8/13) 57 (@ Pittsburgh, 12/19/93)

Fewest Completions Allowed, Season

158 (1968)

Most Completions Allowed, Season

439 (2022)423 (2020)410 (2010)404 (2009)395 (2021)388 (2016)386 (2019)374 (2012) **Fewest Completions Allowed, Game**

2 (vs. Denver, 9/3/66)

Most Completions Allowed, Game

43 (@ Kansas City, OT, 11/6/22) 43 (vs. Detroit, OT, 9/23/12) 40 (@ Cleveland, 10/2/11) 39 (@ Denver, 12/8/13) 38 (@ New England, 10/18/09) 37 (@ Indianapolis, 11/3/02) 36 (six times, last vs. Chicago, 11/8/20)

SACKS

Most Sacks, Season

55 (2000) 54 (1999) 52 (1993) 51 (1979)

Fewest Sacks, Season

19 (2020) 21 (1966)

Most Sacks, Game

9 vs. N.Y. Titans, 10/14/62
9 vs. Cincinnati, 10/31/71
8 at Arizona, 12/10/17
8 at Indianapolis, 11/26/17
8 at San Diego, 10/17/76
8 at Buffalo, 11/10/85
8 at Cincinnati, 9/12/82

INTERCEPTIONS

Most Interceptions, Season

36 (1963)

Fewest Interceptions, Season

3 (1982, nine games)* 6 (1972)

Most Interceptions, Game

6 (six times, last vs. Atlanta, 12/5/93)

Most Interceptions, Both Teams, Game

13 (Oilers 5, Denver 8, @ Houston, 12/2/62)

Most Yards Returning Interceptions, Season 676 (1962)

Most Yards Returning Interceptions, Game 245 (@ N.Y. Jets, 10/15/67)

Most TDs, Returning Interceptions, Season 7 (1967)

Most TDs, Returning Interceptions, Game

PUNT RETURNS

(vs. San Diego, 12/19/71)

Fewest Opponent Punt Returns, Season

20 (2020) 20 (1961) 22 (2021) 23 (1990)

Most Opponent Punt Returns, Season

64 (1979)

60 (twice, last in 1976)

Fewest Yards Allowed, Punt Returns, Season

144 (2005) 160 (2000) 171 (2020) 186 (1990)

Most Yards Allowed, Punt Returns, Season

748 (1979) 668 (1976)

Lowest Average Allowed, Punt Returns, Season

4.5 (2005) 5.3 (1969)

Highest Average Allowed, Punt Returns, Season

13.9 (2002) 13.6 (1961)

Most Touchdowns Allowed, Punt Returns, Season

3 (2002)

2 (1962, 1965 and 2016)

KICKOFF RETURNS

Fewest Opponent Kickoff Returns, Season

21 (2016) 22 (2015) 25 (2018) 26 (1982, nine games) 30 (2011) 31 (2014)

32 (1970, 1986, 2017, 2022)

Most Opponent Kickoff Returns, Season

81 (2003) 78 (1995, 1996) 76 (1999, 2000) 74 (2002)

71 (1990, 1997, 2009)

Fewest Yards Allowed, Kickoff Returns, Season

462 (2016) 564 (1982)

564 (1982, nine games) 599 (2015)

648 (2022)

680 (2011) 695 (1986)

Most Yards Allowed, Kickoff Returns, Season

1,714 (2009) 1,675 (1996) 1,596 (1999) 1,587 (2000) 1,528 (1997)

Lowest Average Allowed, Kickoff Returns, Season

15.7 (1992)

TEAM RECORDS: DEFENSE

Highest Average Allowed, Kickoff Returns, Season 27.8 (2018)

27.8 (2018) 27.6 (2014) 27.2 (2015) 26.1 (2012) 25.0 (2008)

24.9

Most Touchdowns Allowed, Kickoff Returns, Season

2 (1966, 1999)

(1985, 2001)

PUNTING

Most Punts Forced, Season

105 (2000) 96 (1976) **Fewest Punts Forced, Season**

38 (1982, 9 games) 45 (2020) 56 (1964, 1989)

Most Punts Forced, Game

11 (five times, last vs. Pittsburgh, 11/6/94)

Fewest Punts Forced, Game

0 5 times (11/12/78 at New England; 11/5/95 at Cleveland; 12/5/04 at Indianapolis; 9/26/10 at N.Y. Giants; 12/27/20 at Green Bay)

Lowest Punting Average Allowed (Gross), Season

37.1 (1960)

* Denotes League Record

ALL-TIME TWO-POINT CONVERSIONS

TITANS

1994 Oilers: 4-7		Run 0-0, Pass 4-7
9/4/94 vs. Ind	Bucky Richardson to Reggie Brov	
3/4/34 V3. IIIu	Bucky Richardson to Haywood Je	
10/13/94 vs. Cle	Billy Joe Tolliver to Haywood Jeffr	
12/11/94 vs. Sea	Billy Joe Tolliver to Haywood Jeffr	
,.,,.	Billy Joe Tolliver to Todd McNair	NG
12/18/94 vs. KC	Billy Joe Tolliver to Webster Slaug	ihter NG
12/24/94 vs. NYJ	Bucky Richardson to Haywood Je	
	,	
1995 Oilers: 2-5		Run 2-3, Pass 0-2
10/8/95 vs. Min	Rodney Thomas run	Good
10/22/95 vs. Chi	Chris Chandler run	Good
11/12/95 vs. Cin	Will Furrer to Haywood Jeffires	NG
11/19/95 vs. KC	Rich Camarillo to Bruce Matthews	s NG
12/24/95 vs. Buf	Rodney Thomas run	NG
1996 Oilers: 0-0		No Attempts
None		
1997 Oilers: 2-4		Run 1-3, Pass 1-1
8/31/97 vs. Oak	Eddie George Run	Good
9/28/97 vs. Pitt	Steve McNair to Frank Wycheck	Good
11/16/97 vs. Jax	Rodney Thomas run	NG
12/14/97 vs. Bal	Steve McNair run	NG
,,	0.070	
1998 Oilers: 1-4		Pass 0-0, Run 1-4
9/27/98 vs. Jax	Eddie George run	NG
10/11/98 vs. Bal	Eddie George run	NG
11/29/98 vs. Sea	Eddie George run	NG
12/20/98 vs. GB	Eddie George run	Good
4000 Titana 4 0		D 4.4 D 0.0
1999 Titans: 1-3 10/3/99 vs. SF	Eddie Coorne min	Pass 1-1, Run 0-2 NG
10/3/99 vs. Sr 11/28/99 vs. Cle	Eddie George run Frank Wycheck run	NG NG
12/5/99 vs. Bal	Steve McNair to Jackie Harris	Good
12/3/99 VS. Dai	Steve Michail to Jackie Harris	Good
2000 Titans: 0-0		No Attempts
None		•
2001 Titans: 3-4		Pass 3-4, Run 0-0
10/14/01 vs. TB	Steve McNair to Kevin Dyson	Good
	-	

10/21/01 vs. Det 12/16/01 vs. GB	Steve McNair to Drew Bennett Steve McNair to Kevin Dyson Steve McNair to Derrick Mason	Good NG Good
2002 Titans: 2-6		Pass 0-2, Run 2-4
9/8/02 vs. Phi	Steve McNair run	NG
0.0.02 10.11	Eddie George run	Good
9/29/02 vs. Oak	Steve McNair to Derrick Mason	NG
0/20/02 10: 04:	Steve McNair to Frank Wycheck	NG
	Eddie George Run	NG
12/1/02 vs. NYG	Steve McNair run	Good
12/1/02 13:1110	Stove Mortali Tall	0000
2003 Titans: 3-4		Pass 1-2, Run 2-2
10/5/03 vs. NE	Steve McNair to Tyrone Calico	Good
12/7/03 vs. Ind	Steve McNair Run	Good
	Steve McNair to Derrick Mason	NG
12/14/03 vs. Buf	Robert Holcombe run	Good
2004 Titans: 1-2		Pass 0-1, Run 1-1
9/26/04 vs. Jax	Steve McNair to Derrick Mason	NG
11/21/04 vs. Jax	Steve McNair run	Good
2005 Titans: 0-1		Pass 0-1, Run 0-0
10/30/05 vs. Oak	Steve McNair to Chris Brown	NG
2006 Titans: 3-3		Run 2-2, Pass 1-1
9/10/06 vs. NYJ	Travis Henry run	Good
	Kerry Collins pass to Drew Benn	ett Good
10/1/06 vs. Dal	Vince Young run	Good
2007 Titans: 0-0		No Attempts
None		
2009 Titono, 4 4		Run 0-0, Pass 1-1
2008 Titans: 1-1	Kama Callina nasa ta Abmaand Ha	
10/27/08 vs. Ind	Kerry Collins pass to Ahmard Ha	II Good
2009 Titans: 1-2		Run 1-1, Pass 0-1
10/4/09 at Jax	Kerry Collins pass to Nate Wash	
10/4/03 at Jax	Chris Johnson run	Good
	Office Confident full	3000

ALL-TIME TWO-POINT CONVERSIONS

TITANS

2010 Titans: 1-2	Run 0-0, Pas	ss 1-2	2018 Titans: 0-1	Run 0-0,	Pass 0-1
9/19/10 vs. Pit	Kerry Collins pass to Kenny Britt	Good	10/21/18 at LAC	Marcus Mariota pass to Taywan Taylor	NG
10/31/10 at SD	Vince Young pass incomplete to Chris Johnson	NG			
			2019 Titans: 1-2		Pass 0-1
2011 Titans: 0-0	No Atte	mpts	11/3/19 at Car	Ryan Tannehill pass to Adam Humphries	NG
None			11/10/19 vs. KC	Ryan Tannehill run	Good
2012 Titans: 1-1	Run 0-0, Pas	ss 1-1	2020 Titans: 4-7	Run 3-4,	Pass 1-3
11/4/12 vs. Chi	Matt Hasselbeck pass to Kenny Britt	Good	9/27/20 at Min	Ryan Tannehill pass to Jonnu Smith	NG
	•		10/18/20 vs. Hou	Ryan Tannehill pass to Nick Westbrook-Ikhin	ne Good
2013 Titans: 0-0	No Atte	mpts	11/1/20 at Cin	Brett Kern pass intercepted by Josh Bynes	NG
None			11/22/20 at Bal	Ryan Tannehill run	Good
			12/6/20 vs. Cle	Derrick Henry run	NG
2014 Titans: 0-1	Run 0-1, Pas			Ryan Tannehill run	Good
10/26/14 vs.Hou	Leon Washington run	NG	12/20/20 vs. Det	Derrick Henry run	Good
2015 Titans: 3-5	Run 0-1, Pas	ss 3-4	2021 Titans: 2-2	Run 1-1,	Pass 1-1
9/27/15 vs. Ind	Jalston Fowler run	NG	9/26/21 vs. Ind	Derrick Henry run	Good
11/8/15 at NO	Marcus Mariota pass to Delanie Walker	Good	10/3/21 at NYJ	Ryan Tannehill pass to MyCole Pruitt	Good
11/29/15 vs. Oak	Marcus Mariota pass to Dorial Green-Beckham				
	s Marcus Mariota pass to Dexter McCluster	Good	2022 Titans: 1-1		Pass 1-1
12/27/15 vs. Hou	Zach Mettenberger pass to Anthony Fasano	NG	12/11/22 vs. Jax	Ryan Tannehill pass to Chig Okonkwo	Good
2016 Titans: 0-5	Run 0-0, Pas	ss 0-5	2023 Titans: 1-1	Run 0-0,	Pass 1-1
9/11/16 vs. Min	Marcus Mariota pass to DeMarco Murray	NG	12/11/23 at Mia	Will Levis pass to Nick Westbrook-Ikhine	Good
9/18/16 at Det	Marcus Mariota sacked	NG			
10/23/16 vs. Ind	Aborted play, Brett Kern pass to Ryan Succop	NG			
11/13/16 vs. GB	Marcus Mariota pass to Rishard Matthews	NG	Titans Overall Two	p-Point Statistics: 38-74 (51.4%)	
12/18/16 at KC	Marcus Mariota pass incomplete	NG			
2017 Titans: 0-0	Run 0-0, Pas	ss 0-0			
None					
			I		

OPPONENTS

1994 Opponents:		Run 2-2, Pass	6 0-0	2000 Opponents:	0-0	No Attempts
10/13/94 vs. Cle	Tom Tupa Run	G	Good	None		
12/4/94 vs. Ari	Ronald Moore Run	G	Good			
				2001 Opponents:	1-2	Run 1-1, Pass 0-1
1995 Opponents:	0-2	Run 0-0, Pass	s 0-2	10/7/01 vs. Bal	Elvis Grbac to Brandon Stokley	NG
11/26/95 vs. Den	John Elway to Shannon Sharpe		NG	12/2/01 vs. Cle	Jamel White run	Good
12/17/95 vs. NYJ	Boomer Esiason to Fred Baxter		NG			
				2002 Opponents:		Run 0-0, Pass 3-4
1996 Opponents:		Run 1-1, Pass	6 0-2	11/3/02 vs. Ind	Peyton Manning to Marvin Harriso	on Good
9/15/96 vs. Bal	Vinny Testaverde pass		NG	11/17/02 vs. Pit	Kordell Stewart to Dan Kreider	Good
11/10/96 at NO	Michael Haynes run		Good		Antwaan Randle El to Hines Ward	
10/13/96 at Atl	Bobby Hebert pass to Roell Pres	ton	NG	12/1/02 vs. NYG	Kerry Collins to Jeremy Shockey	NG
1997 Opponents:		Run 0-0, Pass		2003 Opponents:		Run 0-0, Pass 0-1
10/5/97 vs. Sea	Rick Tuten (kicking form.) bad sn	ap, inc. pass	NG	12/14/03 vs. Buf	Drew Bledsoe to Bernard Shaw	NG
4000 0	4.5	D 0 0 D	4.5	0004 0	4.0	D 0 0 D 4 0
1998 Opponents:		Run 0-0, Pass		2004 Opponents:		Run 0-0, Pass 1-2
11/1/98 vs. Pit	Kordell Stewart to Charles Johns Mike Tomczak to Charles Johnson			9/26/04 vs. Jax	Byron Leftwich to Reggie Williams	
	Mike Tomczak to Charles Johnson		Good	1/2/05 vs. Det	Joey Harrington to Roy Williams	NG
44/0/00 TD	Trent Dilfer to Bert Emanuel	_	Good	2005 Onnananta	2.2	D 0 0 Dags 0 0
11/8/98 vs. TB 12/26/98 vs. Min			NG Good	2005 Opponents: 10/11/05 vs. Hou	David Carr to Corey Bradford	Run 0-0, Pass 2-2 Good
12/20/90 VS. WIIII	Randall Cunningham to Randy M	1055	300u	11/27/05 vs. SF	Ken Dorsey to Terry Jackson	Good
1999 Opponents:	4-6	Run 0-1, Pass	: 1-5	11/21/05 VS. 3F	Kell Dorsey to Terry Jackson	Good
9/12/99 vs. Cin	Jeff Blake to Willie Jackson		Good	2006 Opponents:	1-2	Run 0-0. Pass 1-2
3/12/33 VS. OIII	Ki-Jana Carter run		NG	10/22/06 at Was	Mark Brunell to Santana Moss	Good
	Jeff Blake to Brian Milne		Good	10/29/06 vs. Hou	Sage Rosenfels to Andre Johnson	
9/19/99 vs. Cle	Tim Couch Pass incomplete		NG	10/25/00 V3. 1100	dage Resemble to Andre somison	1 110
10/17/99 vs. NO	B.J. Tolliver to Brett Bech			2007 Opponents:	1-1	Run 0-0, Pass 1-1
1/2/00 vs. Pit	Mike Tomczak to Hines Ward		Good	10/21/07 at Hou	Sage Rosenfels to Andre Davis	Good
		Ü			24g2 : 12222.3 to / trial o Bavio	0004

ALL-TIME TWO-POINT CONVERSIONS

OPPONENTS

2008 Opponents:	0-1	Run 0-1, Pass 0-0	2019 Opponents:	2-4 Run 0	-0, Pass 2-4
9/21/08 vs. Hou	Aborted kick, Matt Turk run	NG	10/27/19 vs. TB	Jameis Winston pass incomplete	NG
				Jameis Winston pass to Chris Godwin	Good
2009 Opponents:	1-1	Run 1-1, Pass 0-0	11/24/19 vs. Jax	Nick Foles pass to DJ Chark	Good
9/20/09 vs. Mia	Ricky Williams run	Good		Nick Foles pass incomplete	NG
2010 Opponents:		Run 0-2, Pass 0-0	2020 Opponents:		-2, Pass 1-6
10/31/10 at SD	Aborted kick, Kris Brown run	NG	9/27/20 at Min	Kirk Cousins pass to Adam Thielen	NG
11/14/10 at Mia	Ronnie Brown run	NG	10/13/20 vs. Buf	Josh Allen pass to Cole Beasley	NG
			10/18/20 vs. Hou	Deshaun Watson pass to Randall Cobb	NG
2011 Opponents:		Run 0-2, Pass 0-0	11/22/20 at Bal	Lamar Jackson pass to J.K. Dobbins	Good
12/11/11 vs. NO	Pierre Thomas run	NG	11/29/20 at Ind	Jacoby Brissett run	NG
1/1/12 at Hou	Snap over Jake Delhomme's hea	nd, rec. by Ten. NG		Philip Rivers pass to Zach Pascal	NG
			12/27/20 at GB	Aaron Jones run	NG
2012 Opponents:		Run 0-0, Pass 1-2	1/3/21 at Hou	Deshaun Watson pass to Chad Hansen	NG
9/23/12 vs. Det	Matthew Stafford pass to Nate B				
12/30/12 vs. Jax	Chad Henne pass incomplete	NG	2021 Opponents:		-0, Pass 2-4
0040 0		D 4 4 D 0.0	10/10/21 at Jax	Trevor Lawrence pass to Jamal Agnew	NG
2013 Opponents:		Run 1-1, Pass 0-0	10/18/21 vs Buf	Dawson Knox pass to Josh Allen	Good
9/15/13 at Hou	Arian Foster run	Good	11/14/21 vs NO	Trevor Siemian pass to Mark Ingram II	NG
2014 Opponents	0.4	Run 0-0. Pass 0-0	1/9/22 at Hou	Davis Mills pass to Danny Amendola	Good
2014 Opponents: 12/14/14 vs. NYJ	Geno Smith pass incomplete	NG	2022 Opponents:	2.7 Bun 1	-2, Pass 2-5
12/14/14 V5. N13	Geno Smilin pass incomplete	NG	9/11/22 vs NYG	Jamie Gillan run	<u>-2, Fass 2-3</u> NG
2015 Opponents:	0-1	Run 0-0, Pass 0-1	3/11/22 V3 141 O	Daniel Jones pass to Saguon Barkley	Good
12/6/15 vs. Jax	Blake Bortles pass incomplete	NG	9/25/22 vs LV	Derek Carr pass to Darren Waller	NG
12,0,10 10.000	Diane Derive page interriptete		11/6/22 at KC	Patrick Mahomes run	Good
2016 Opponents:	1-3	Run 1-2, Pass 0-1	11/17/22 at KC	Aaron Rodgers pass to Aaron Jones	Good
10/16/16 vs. Cle	Cody Kessler pass incomplete	NG	12/11/22 vs. Jax	Trevor Lawrence pass to Christian Kirk	NG
10/27/16 vs. Jax	Blake Bortles run	Good	12/24/22 vs. Hou	Davis Mills pass to Amari Rodgers	NG
11/13/16 vs. GB	James Starks run	NG		,	
			2023 Opponents:	1-2 Run 0	-0, Pass 1-2
2017 Opponents:	0-2	Run 0-0, Pass 0-2	9/17/23 vs LAC	Justin Herbert pass to Trey Pipkins III	Good
9/17/17 at Jax	Blake Bortles pass incomplete	NG	12/3/23 vs Ind	Gardner Minshew II pass to Zack Moss	NG
9/24/17 vs. Sea	Russell Wilson pass incomplete	NG			
			Opponents Overal	I Statistics: 33-74 (44.6%)	
2018 Opponents:	0-0	No Attempts			
None					

ALL-TIME SHUTOUTS

ALL-TIME DEFENSIVE SHUTOUTS			
Date	Opponent	Score	
9/9/61	Oakland	55-0	
9/10/66	Oakland	31-0	
10/16/66	New York	24-0	
10/13/68	at Boston	16-0	
9/21/75	at New England	7-0	
9/12/76	Tampa Bay	20-0	
9/18/77	NY Jets	20-0	
11/6/77	Chicago	47-0	
12/4/80	Pittsburgh	6-0	
10/22/89	Pittsburgh	27-0	
9/27/92	San Diego	27-0	
9/12/93	Kansas City	30-0	
1/2/94	NY Jets	24-0	
12/17/00	at Cleveland	24-0	
12/25/00	Dallas	31-0	
12/16/18	at NY Giants	17-0	
12/12/21	Jacksonville	20-0	

ALL-TIME OPPONENT SHUTOUTS			
Date	Opponent	Score	
12/4/60	at Dallas	0-24	
12/1/63	at San Diego	0-27	
10/12/69	at Kansas City	0-24	
11/2/69	at Boston	0-24	
11/1/70	at St. Louis	0-44	
9/19/71	at Cleveland	0-31	
10/9/72	Oakland	0-34	
11/5/72	at Cleveland	0-20	
11/25/73	New England	0-32	
11/24/74	Dallas	0-10	
12/11/76	Pittsburgh	0-21	
9/22/85	at Pittsburgh	0-20	
11/10/85	at Buffalo	0-20	
12/7/86	at San Diego	0-27	
11/26/89	at Kansas City	0-34	
11/7/99	at Miami	0-17	
12/28/08	at Indianapolis	0-23	
10/18/09	at New England	0-59	
11/28/10	at Houston	0-20	
10/14/18	Baltimore	0-21	
10/13/19	at Denver	0-16	

GAME-WINNING FIELD GOALS

The franchise has totaled 54 game-winning field goals since 1960, including three playoff game winners. **Rob Bironas** leads the franchise with 11 game-winning field goals, followed by the 10 by former Oiler/Titan **AI Del Greco** (1991-00). Bironas' 60-yard field goal vs. Indianapolis (12/3/06) ranks as the longest game-winning field goal in franchise history. A game-winning field goal is defined as one that was the final score of the game and gave the kicker's team the lead at any time in the fourth quarter or overtime.

Date	Орр.	Kicker	Length	Final Score
10/24/65	Kansas City	Spikes	<u>Lengm</u>	38-36
10/24/65	at Buffalo	Blanda	8	19-17
10/26/69	Denver	Gerela	22	24-21
12/1/74	at Pittsburgh	Butler	34	13-10
9/17/78	San Francisco	Fritsch	19	20-19
10/1/78	at Cleveland	Fritsch	19	16-13
9/23/79	at Cincinnati	Fritsch	29	30-27*
10/28/79	N.Y. Jets	Fritsch	35	27-24*
9/28/80	at Cincinnati	Fritsch	29	13-10
12/2/84	Pittsburgh	Cooper	30	23-20*
11/3/85	Kansas City	Zendejas	38	23-20
11/24/85	San Diego	Zendejas	51	37-35
1/3/88	Seattle	Zendejas	42	23-20*
9/4/88	at Indianapolis	Zendejas	35	17-14*
11/13/89	Cincinnati	Zendejas	28	26-24
11/10/91	Dallas	Del Greco	23	26-23*
9/20/92	Kansas City	Del Greco	39	23-20*
12/12/93	Cleveland	Del Greco	25	19-17
10/6/96	at Cincinnati	Del Greco	49	30-27*
8/31/97	Oakland	Del Greco	33	24-21*
12/13/98	at Jacksonville	Del Greco	41	16-13
9/12/99	Cincinnati	Del Greco	33	36-35
9/10/00	Kansas City	Del Greco	36	17-14*
11/5/00	Pittsburgh	Del Greco	29	9-7
12/3/00	at Philadelphia	Del Greco	50	15-13
10/14/01	Tampa Bay	Nedney	49	31-28*
10/21/01	at Detroit	Nedney	46	27-24
12/22/01	at Oakland	Nedney	21	13-10
12/01/02	at N.Y. Giants	Nedney	38	32-29*
1/11/03	Pittsburgh	Nedney	26	34-31*
1/3/04	at Baltimore	Anderson	46	20-17
12/11/05	Houston	Bironas	21	13-10

Date	Орр.	Kicker	Length	Final Score
10/15/06	at Washington	Bironas	30	25-22
11/26/06	N.Y. Giants	Bironas	49	24-21
12/3/06	Indianapolis	Bironas	60	20-17
12/24/06	at Buffalo	Bironas	30	30-29
10/21/07	at Houston	Bironas	29	38-36
11/2/08	Green Bay	Bironas	41	19-16*
11/23/09	at Houston	Bironas	53	20-17
12/20/09	Miami	Bironas	46	27-24*
9/23/12	Detroit	Bironas	26	44-41*
10/11/12	Pittsburgh	Bironas	40	26-23
1218/16	at Kansas City	Succop	53	19-17
10/22/17	at Cleveland	Succop	47	12-9*
9/16/18	Houston	Succop	31	20-17
9/23/18	at Jacksonville	Succop	28	9-6
9/14/20	at Denver	Gostkowski	25	16-14
9/20/20	Jacksonville	Gostkowski	49	33-30
9/27/20	at Minnesota	Gostkowski	55	31-30
1/3/21	at Houston	Sloman	37	41-38
9/19/21	at Seattle	Bullock	36	33-30*
10/31/21	at Indianapolis	Bullock	44	34-31*
12/23/21	San Francisco	Bullock	44	20-17
9/17/23	L.A. Chargers	Folk	41	27-24*

^{*}Overtime games Playoff games in **bold**

ALL-TIME RETURN TOUCHDOWNS

INTERCEPTION RETURN TOUCHDOWNS

Yards	Player	Date	Орр	Result
99	Cortland Finnegan	9/21/2008	Hou	W, 31-12
98	Darryll Lewis	10/22/1995	@ Chi	L, 32-35
97	Jordan Babineaux	10/2/2011	@ Cle	W, 31-13
95	Willie Alexander	9/25/1977	@ GB	W, 16-10
95	Pete Jaquess	9/19/1964	Oak	W, 42-28
90	Mark Johnston	10/27/1963	KC	W, 28-7
87	Perry Phenix	11/12/2000	Bal	L, 23-24
83	Michael Griffin	12/21/2008	Pit	W, 31-14
83	Adam Jones	12/17/2006	Jax	W, 24-17
81	Samari Rolle	10/30/2000	@ Was	W, 27-21
79	Zach Brown	12/30/2012	Jax	W, 38-20
76	Andrew Adams	10/23/2022	Ind	W, 19-10
76	Vincent Fuller	10/7/2007	Atl	W, 20-13
75	Vernon Perry	1/6/1980	@ Pit *	L, 13-27
73	Eugene Seale	10/4/1987	@ Den	W, 40-10
66	Ken Houston	9/14/1968	@ Mia	W, 24-10
62	Blaine Bishop	11/5/1995	@ Cle	W, 37-10
62	Miller Farr	11/26/1967	NE	W, 27-6
61	Chris Hope	12/17/2006	Jax	W, 24-17
61	Vincent Fuller	9/24/2007	@ NO	W, 31-14
60	Rocky Boiman	9/28/2003	@ Pit	W, 30-13
58	Bubba McDowell	1/3/1993	@ Buf *	L, 38-41
56	Malcolm Butler	12/22/2018	Was	W, 25-16
52	Lamar Lathon	9/8/1991	@ Cin	W, 30-7
52	Miller Farr	12/7/1968	Buf	W, 35-6
52	Reynaldo Hill	10/30/2005	Oak	L, 25-34

Yards	Player	Date	Орр	Result
51	Andre Dyson	10/12/2003	Hou	W, 38-17
51	Ken Houston	10/5/1969	Buf	W, 28-14
51	Miller Farr	10/15/1967	@ NYJ	T, 28-28
51	Zeke Moore	10/20/1969	@ NYJ	L, 17-26
49	Eddie Robinson	11/12/1995	Cin	L, 25-32
49	Colin McCarthy	11/11/2012	@ Mia	W, 37-3
48	Ken Houston	10/31/1971	Cin	W, 10-6
47	Darryll Lewis	9/19/1993	@ SD	L, 17-18
47	Darryll Lewis	11/2/1997	Jax	L, 24-30
45	Benny Nelson	9/19/1964	Oak	W, 42-28
45	Vincent Fuller	12/13/2009	STL	W, 47-7
44	Elijah Molden	12/17/23	Hou	L, 16-19
44	Steve Brown	9/4/1988	@ Ind	W, 17-14
43	Ken Houston	10/15/1967	@ NYJ	T, 28-28
42	Donald Mitchell	10/17/1999	@ NO	W, 24-21
41	Cortland Finnegan	10/24/2010	Phi	W, 37-19
40	Will Witherspoon	12/9/2012	@ Ind	L, 23-27
40	Larry Carwell	11/17/1968	Den	W, 38-17
40	Miller Farr	12/7/1968	Buf	W, 35-6
39	Denard Walker	10/26/1997	@ Ari	W, 41-14
39	Cortland Finnegan	11/8/2009	@ SF	W, 34-27
39	Miller Farr	10/1/1967	Den	W, 10-6
38	Malcolm Butler	9/8/2019	@ Cle	W, 43-13
38	Bo Orlando	12/19/1993	@ Pit	W, 26-17
37	Lamont Thompson	9/11/2004	@ Mia	W, 17-7
36	Cris Dishman	12/4/1994	Ari	L, 12-30
36	Darryll Lewis	9/29/1996	@ Pit	L, 16-30
36	Domingo Bryant	12/18/1988	@ Cle	L, 23-28

ALL-TIME RETURN TOUCHDOWNS

Yards	Player	Date	Opp	Result	Yards	Player	Date	Opp	Result
35	Ken Houston	12/19/1971	SD	W, 49-33	38	Tom Domres	11/16/1969	@ Den	T, 20-20
34	J.C. Wilson	9/30/1979	Cle	W, 31-10	34	Gregg Bingham	11/6/1977	Chi	W, 47-0
33	Darryll Lewis	10/20/1991	@ Mia	W, 17-13	32	Keith Bulluck	10/19/2003	@ Car	W, 37-17
32	Peter Sirmon	12/22/2002	@ Jax	W, 28-10	30	Kevin Byard	10/10/2021	@ Jax	W, 37-19
31	Roderick Hood	11/15/2009	Buf	W, 41-17	30	Henry Ford	12/25/2000	Dal	W, 31-0
31	Gene Babb	11/11/1962	@ Oak	W, 28-20	27	Marcus Robertson	11/23/1997	Buf	W, 31-14
30	Zach Brown	12/30/2012	Jax	W, 38-20	27	Antwan Odom	11/20/2005	Jax	L, 28-31
30	Richard Johnson	10/14/1990	Cin	W, 48-17	27	Johnny Peacock	12/6/1969	NYJ	L, 26-34
30	Ken Houston	12/23/1967	@ Mia	W, 41-10	25	Antwan Odom	9/25/2005	@ STL	L, 27-31
29	Ken Houston	12/19/1971	SD	W, 49-33	25	Keith Bostic	11/25/1984	@ Cle	L, 10-27
28	Don Floyd	12/2/1962	Den	W, 34-17	20	Jesse Baker	10/14/1979	@ Bal	W, 28-16
27	Lonnie Marts	11/1/1998	@ Pit	W, 41-31	19	Garland Boyette	11/28/1971	Cle	L, 24-37
26	Coty Sensabaugh	9/13/2015	@ TB	W, 42-14	19	Cris Dishman	10/6/1991	Den	W, 42-14
26	Vincent Fuller	11/15/2009	Buf	W, 41-17	19	Mike Dumas	9/1/1991	Oak	W, 47-17
26	Bubba McDowell	12/7/1992	Chi	W, 24-7	16	Keith Bulluck	11/19/2006	@ Phi	W, 31-13
25	Bob Atkins	12/19/1971	SD	W, 49-33	15	Johnny Meads	9/6/1992	Pit	L, 24-29
24	Kevin Byard	11/7/2021	@LAR	W, 28-16	14	Jevon Kearse	1/2/2000	@ Pit	W, 47-36
24	Randall Godfrey	10/22/2000	@ Bal	W, 14-6	14	Bobby Myers	9/9/2001	Mia	L, 23-31
24	Rich Coady	12/16/2002	NE	W, 24-7	12	Doug Cline	11/12/1961	NE	W, 27-15
23	Jim Norton	10/22/1967	@ KC	W, 24-19	12	Joe Bowden	10/18/1998	Cin	W, 44-14
23	Marqueston Huff	12/7/2014	NYG	L, 7-36	10	William Fuller	11/26/1992	@ Det	W, 24-21
23	Alterraun Verner	9/15/2013	@ Hou	L, 24-30	8#	Mike Munchak	9/14/1986	Cle	L, 20-23
22	Ken Houston	12/15/1968	NE	W, 45-17	8	Ray Childress	11/1/1992	@ Pit	L, 20-21
22	Zeke Moore	11/3/1974	@ NYJ	W, 27-22	7	Doug Cline	9/10/1966	Oak	W, 31-0
22	Steve Jackson	10/17/1993	@ NE	W, 28-14	5	Greg Stemrick	10/9/1977	Pit	W, 27-10
22	Jayon Brown	12/30/2018	Ind	L, 17-33	4	Wesley Woodyard	12/24/2017	LAR	L, 23-27
21	Brad Kassell	9/18/2005	Bal	W, 25-10	3#	MyCole Pruitt	12/6/2020	Cle	L, 35-41
20	Chuck Cecil	10/8/1995	@ Min	L, 17-23	3	Wesley Woodyard	12/6/2015	Jax	W, 42-39
17	Ken Houston	12/12/1971	@ Buf	W, 20-14	0#	Treylon Burks	11/27/2022	Cin	L, 16-20
17	Johnny Baker	9/27/1964	@ Den	W, 38-17	0#	Anthony Firkser	11/21/2021	Hou	L, 13-22
16	Andre Dyson	9/22/2002	Cle	L, 28-31	0	DaQuan Jones	1/1/2017	Hou	W, 24-17
15	Fred Glick	9/14/1963	Den	W, 20-14	0	Karl Klug	9/29/2013	NYJ	W, 38-13
15	Dave Ball	11/27/2008	@ Det	W, 47-10	0#	Erron Kinney	12/28/2003	TB	W, 33-13
11	Andre Dyson	11/9/2003	Mia	W, 31-7	0	Michael Roan	11/15/1998	Pit	W, 23-14
9	Logan Ryan	1/4/20	@ NE*	W, 20-14	0	Ray Childress	12/5/1993	Atl	W, 33-17
8	Keith Bulluck	12/25/2000	Dal	W, 31-0	0	Jeff Donaldson	9/21/1986	@ KC	L, 13-27
2	Elijah Molden	10/31/2021	@ Ind	W, 34-31	0	Mike Reinfeldt	9/19/1982	Sea	W, 23-21
1	Joe Bowden	11/8/1998	@ TB	W, 31-22	0	Doug Cline	11/26/1961	Den	W, 45-14
			_			-			

^{*} Postseason

FUMBLE RETURN TOUCHDOWNS

Yards	Player	Date	Орр	Result
96	C.L. Whittington	10/3/1976	@ NO	W, 31-26
93	Robert Lyles	10/19/1986	@ Cin	L, 28-31
92	Cortland Finnegan	12/17/2006	Jax	W, 24-17
83	Denard Walker	1/2/2000	@ Pit	W, 47-36
80	Marcus Robertson	9/5/1993	@ NO	L, 21-33
77	Jason McCourty	10/13/2013	@ Sea	L, 13-20
72	Alterraun Verner	9/23/2012	Det	W, 44-41
72	Terry Kinard	12/9/1990	Cle	W, 58-14
70	Al Smith	12/8/1991	Pit	W, 31-6
68	Ken Houston	9/26/1971	KC	L, 16-20
66	Zeke Moore	11/13/1977	@ Oak	L, 29-34
63	Desmond King II	11/8/2020	Chi	W, 24-17
62	Jason McCourty	11/30/2014	@ Hou	L, 21-45
61	Keith Bulluck	11/3/2002	@ Ind	W, 23-15
61	Samari Rolle	12/21/2003	@ Hou	W, 27-24
58	Cris Dishman	9/12/1993	KC	W, 30-0
55	Robert Lyles	12/6/1987	SD	W, 33-18
53	Rashaan Evans	11/10/2019	KC	W, 35-32
48	Willie Germany	9/21/1975	@ NE	W, 7-0
46	Jayon Brown	12/8/2019	@ Oak	W, 42-21
43	John Corker	12/14/1980	@ GB	W, 22-3
42	Marcus Robertson	11/27/1997	@ Dal	W, 27-14
41	Johnny Peacock	12/20/1970	@ Dal	L, 10-52
40	Tony Brown	10/29/2006	Hou	W, 28-22
39	Keith Bulluck	1/2/2005	Det	W, 24-19
38	Curley Culp	9/28/1975	SD	W, 33-17
38	Elvin Bethea	10/27/1974	@ Cin	W, 34-21

Own fumble recovery (all others opponent fumble recoveries)

PUNT RETURN TOUCHDOWNS

Yards	Player	Date	Орр	Result
90	Adam Jones	11/19/2006	@ Phi	W, 31-13
87	Billy Johnson	10/16/1977	Cle	L, 23-24
87	Marc Mariani	11/21/2010	Was	L, 16-19
83	Billy Johnson	11/16/1975	Mia	W, 20-19
82	Bobby Jancik	12/20/1964	Den	W, 34-15
81	Adam Jones	12/31/2006	NE	L, 23-40
81	Darius Reynaud	12/30/2012	Jax	W, 38-20
79	Marc Mariani	11/13/2011	@ Car	W, 30-3
78	Ernest Givins	12/11/1994	Sea	L, 14-16
72	Billy Johnson	12/11/1977	@ Cle	W, 19-15
69	Darius Reynaud	12/30/2012	Jax	W, 38-20
69	Ronnie Coleman	10/24/1976	Cin	L, 7-27
69	Derrick Mason	10/30/2000	@ Was	W, 27-21
65	Tommie Campbell	9/23/2012	Det	W, 44-41
65	Derrick Mason	11/28/1999	@ Cle	W, 33-21
63	Billy Johnson	10/5/1975	Cin	L, 19-21
58	Justin McCareins	11/23/2003	@ Atl	W, 38-31
53	Adam Jones	10/29/2006	Hou	W, 28-22
52	Billy Johnson	10/26/1975	Det	W, 24-8
52	Adam Jones	12/11/2005	Hou	W, 13-10
23	Don Floyd	12/13/1964	NYJ	W, 33-17

KICKOFF RETURN TOUCHDOWNS

Yards	Player	Date	Opp	Result
105	Darius Reynaud	9/23/2012	Det	W, 44-41

ALL-TIME RETURN TOUCHDOWNS

Yards	Player	Date	Орр	Result
104	Ken Hall	10/23/1960	@ NYJ	W, 42-28
103	Bob Gresham	9/23/1973	@ Cin	L, 10-24
101	Derrick Mason	11/18/2001	@ Cin	W, 20-7
98	Marc Mariani	10/3/2010	Den	L, 20-26
97	Carl Roaches	9/18/1983	Pit	L, 28-40
96	Carl Roaches	10/4/1981	Cin	W, 17-10
95	Willie Tullis	9/6/1981	@ LAR	W, 27-20
94	Darius Jennings	9/9/2018	@ Mia	L, 20-27
93	Steve Brown	12/11/1983	Cle	W, 34-27
93	Ode Burrell	11/29/1964	NE	L, 17-34
92	Zeke Moore	10/22/1967	@ KC	W, 24-19
90	Lorenzo White	12/4/1988	Pit	L, 34-37
88	Billy Cannon	12/18/1960	NE	W, 37-21
84	Tommie Campbell	11/27/2011	TB	W, 23-17
81	Billy Johnson	10/12/1975	@ Cle	W, 40-10
80	Derrick Mason	1/23/2000	@ Jax *	W, 33-14
75	Billy Johnson	11/6/1977	Chi	W, 47-0
75	Kevin Dyson	1/8/2000	Buf *	W, 22-16
42	A.J. Brown	11/29/2020	@ Ind	W, 45-26

^{*} Postseason

BLOCKED PUNTS RETURNED FOR TOUCHDOWNS

Yards	Player	Date	Opp	Result
26	Donald Mitchell	10/7/2001	@ Bal	L, 7-26
20	Mike Akiu	10/27/1985	@ STL	W, 20-10
14	Larry Eaglin	10/7/1973	LAR	L, 26-31
10	Cris Dishman	10/2/1988	@ Phi	L. 23-32

Yards	Player	Date	Орр	Result
7	Cris Dishman	9/24/1989	Buf	L, 41-47
0	Norm Evans	11/28/1965	@ KC	L, 21-52
0	Larry Onesti	12/18/1965	@ NE	L, 14-42
0	Ward Walsh	10/15/1972	@ Pit	L, 7-24
0	Eugene Seale	11/13/1989	Cin	W, 26-24
0	Bubba McDowell	10/6/1991	Den	W, 42-14
0	Keith Bulluck	9/14/2008	@ Cin	W, 24-7
0	Patrick Bailey	10/30/2011	Ind	W, 27-10

BLOCKED/MISSED FIELD GOALS RETURNED FOR TOUCHDOWNS

Yards	Player	Date	Орр	Result
71	Ken Houston	10/15/1967	@ NYJ	T, 28-28
69	Donald Mitchell	10/21/2001	@ Det	W, 27-24
63	Tye Smith	12/1/2019	@ Ind	W, 31-17
62	Mark Johnston	11/26/1961	Den	W, 45-14
58	Tony Banfield	12/9/1962	Oak	W, 32-17

TOP PERFORMANCES: 100-YARD RUSHING GAMES

Yards	Player	Date	Орр	Att	Avg	TD	Yards	Player	Date	Орр	Att	Avg	TD
250	Derrick Henry	01/03/21	Hou	34	7.4	2	170	Derrick Henry	12/16/18	NYG	33	5.2	2
238	Derrick Henry	12/06/18	Jac	17	14.0	4	168	Chris Johnson	10/19/08	KC	18	9.3	1
228	Chris Johnson	11/01/09	Jac	24	9.5	2	167	Eddie George	10/16/00	Jac	29	5.8	1
219	Derrick Henry	10/30/22	Hou	32	6.8	2	166	Gary Brown	11/14/93	Cin	26	6.4	1
216	Billy Cannon	12/10/61	NYT	25	8.6	3	166	Earl Campbell	09/02/79	Was	32	5.2	2
216	Eddie George	08/31/97	Oak	35	6.2	1	160	Hoyle Granger	12/23/67	Mia	21	7.6	1
215	Derrick Henry	12/13/20	Jax	26	8.3	2	159	Derrick Henry	11/24/19	Jax	19	8.5	2
212	Derrick Henry	10/18/20	Hou	22	9.6	2	158	Earl Campbell	09/23/79	Cin	34	4.6	1
211	Derrick Henry	12/29/19	Hou	32	6.6	3	157	Earl Campbell	11/02/80	Den	36	4.4	2
206	Earl Campbell	11/16/80	Chi	31	6.6	0	157	Derrick Henry	10/03/21	NYJ	33	4.8	1
203	Earl Campbell	10/19/80	TB	33	6.2	0	156	Lorenzo White	11/21/94	NYG	27	5.8	0
203	Earl Campbell	12/21/80	Min	29	7.0	1	155	Eddie George	10/17/99	NO	28	5.5	0
202	Earl Campbell	10/26/80	Cin	27	7.5	2	154	Chris Johnson	11/29/09	Ari	18	8.6	1
199	Earl Campbell	11/20/78	Mia	28	7.1	4	153	Eddie George	11/01/98	Pit	34	4.5	1
199	Eddie George	12/09/99	Oak	28	7.1	2	153	Chris Johnson	12/04/11	Buf	23	6.7	2
197	Chris Johnson	09/20/09	Hou	16	12.3	2	152	Chris Brown	09/19/04	Ind	26	5.8	1
195	Earl Campbell	11/22/79	Dal	33	5.9	2	152	Eddie George	10/06/96	Cin	26	5.8	1
195	Chris Johnson	10/21/12	Buf	18	10.8	2	151	Chris Johnson	11/23/09	Hou	29	5.2	0
194	Gary Brown	11/21/93	Cle	34	5.7	1	150	Chris Johnson	11/03/13	StL	23	6.5	2
190	Chris Johnson	11/27/11	TB	23	8.3	0	150	Mike Rozier	09/20/87	Buf	29	5.2	1
188	Derrick Henry	11/10/19	KC	23	8.2	2	149	Derrick Henry	12/01/19	Ind	26	5.7	1
186	Earl Campbell	10/11/81	Sea	39	4.8	2	149	Earl Campbell	10/14/79	Bal	22	6.8	3
183	Hoyle Granger	12/04/66	SD	19	9.6	0	149	Rob Carpenter	11/27/77	KC	14	10.6	0
182	Earl Campbell	10/04/81	Cin	37	4.9	1	149	LenDale White	10/19/08	KC	17	8.8	3
182	Derrick Henry	09/19/21	Sea	35	5.2	3	149	Lorenzo White	10/11/92	Cin	25	6.0	0
181	Earl Campbell	12/14/80	GB	36	5.0	2	148	Chris Brown	10/11/04	GB	27	5.5	2
181	Eddie George	10/08/00	Cin	36	5.0	1	147	Chris Brown	10/31/04	Cin	32	4.6	1
179	Sid Blanks	12/13/64	NYJ	21	8.5	3	147	Derrick Henry	12/20/20	Det	24	6.1	1
178	Earl Campbell	10/12/80	KC	38	4.7	1	145	Billy Cannon	12/17/61	Oak	21	6.9	1
178	Derrick Henry	11/29/20	Ind	27	6.6	3	144	Allen Pinkett	09/01/91	LAA	26	5.5	1
178	Travis Henry	10/15/06	Was	32	5.6	1	144	Mike Rozier	10/25/87	Atl	29	5.0	1
176	Eddie George	12/17/00	Cle	34	5.2	3	143	Joe Dawkins	11/22/70	Cle	22	6.5	2
175	Chris Brown	09/09/07	Jac	19	9.2	0	143	Eddie George	09/08/96	Jac	17	8.4	1

TOP PERFORMANCES: 100-YARD RUSHING GAMES

Yards	Player	Date	Орр	Att	Avg	TD	Yards	Player	Date	Орр	Att	Avg	TD
143	Derrick Henry	10/18/21	Buf	20	7.2	3	121	Derrick Henry	12/11/22	Jax	17	7.1	1
143	Travis Henry	11/19/06	Phi	18	7.9	1	121	Herman Hunter	10/11/87	Cle	28	4.3	0
142	Earl Campbell	09/19/82	Sea	30	4.7	1	121	DeMarco Murray	10/09/16	Mia	27	4.5	0
142	Earl Campbell	09/25/83	Buf	30	4.7	1	120	Earl Campbell	11/05/79	Mia	32	3.8	0
142	Ronnie Coleman	09/12/76	TB	25	5.7	0	120	Rob Carpenter	11/13/77	Oak	19	6.3	0
142	Hoyle Granger	11/12/67	Den	22	6.5	0	119	Derrick Henry	9/27/20	Min	26	4.6	2
142	Skip Hicks	12/16/01	GB	17	8.4	1	119	Fred Willis	11/12/72	Phi	21	5.7	0
142	Chris Johnson	12/25/09	SD	21	6.8	1	118	Billy Cannon	11/05/61	Den	11	10.7	1
142	Chris Johnson	09/12/10	Oak	27	5.3	2	117	Chris Johnson	11/14/10	Mia	17	6.9	1
142	Charley Tolar	09/23/62	SD	18	7.9	1	117	Chris Johnson	12/13/09	StL	28	4.2	2
141	Woody Campbell	12/03/67	Mia	18	7.8	1	117	Larry Moriarty	11/11/84	KC	29	4.0	0
141	Eddie George	12/01/96	NYJ	28	5.0	2	116	Eddie George	10/05/97	Sea	26	4.5	0
141	Mike Rozier	10/09/88	KC	27	5.2	0	116	Derrick Henry	09/14/20	Den	31	3.7	0
141	Chris Johnson	09/30/12	Hou	25	5.6	0	116	Lorenzo White	12/09/90	Cle	18	6.4	4
141	Chris Johnson	11/04/12	Chi	16	8.8	1	116	Lorenzo White	12/07/92	Chi	21	5.5	1
139	Hoyle Granger	12/14/69	BPA	25	5.6	0	115	Derrick Henry	11/06/22	KC	17	6.8	2
138	Earl Campbell	12/04/83	Mia	28	4.9	1	115	Eddie George	11/23/03	Atl	26	4.4	1
138	Hoyle Granger	10/01/67	Den	20	6.9	0	115	DeMarco Murray	09/24/17	Sea	14	8.2	1
138	Larry Moriarty	11/18/84	NYJ	23	6.0	1	115	Lorenzo White	12/03/89	Pit	23	5.0	1
137	Earl Campbell	09/03/78	Atl	15	9.1	1	114	Gary Brown	12/25/93	SF	19	6.0	0
137	Eddie George	10/25/98	Chi	21	6.5	0	114	Rob Carpenter	09/21/80	Bal	24	4.8	1
136	Chris Johnson	12/07/08	Cle	19	7.2	1	114	Ronnie Coleman	10/23/77	Pit	26	4.4	0
135	Travis Henry	12/24/06	Buf	25	5.4	0	114	Derrick Henry	10/02/22	Ind	22	5.2	1
135	Chris Johnson	11/08/09	SF	25	5.4	2	114	DeMarco Murray	09/25/16	Oak	16	7.1	1
134	Earl Campbell	12/16/79	Phi	16	8.4	1	114	Dave Smith	10/14/62	NYT	20	5.7	1
134	Eddie George	11/19/00	Cle	36	3.7	3	113	Eddie George	11/28/99	Cle	26	4.3	2
134	Eddie George	11/08/98	TB	27	5.0	1	113	Eddie George	10/13/02	Jac	31	3.6	1
134 133	Chris Johnson	01/03/10	Sea Bal	36 28	3.7 4.8	2 1	113 113	Derrick Henry	09/26/21 12/06/09	Ind	28 27	4.0 4.2	0 0
133	Derrick Henry	11/22/20 10/28/07		26 25	4.0 5.3	0	113	Chris Johnson LenDale White	12/06/09	Ind SD	30	3.8	1
132	LenDale White	01/02/22	Oak Mia	26	5.3 5.1	1	112	Ode Burrell	11/28/65	KC	14	3.6 8.0	2
132	D'Onta Foreman Chris Johnson	11/15/09	Buf	26	5.1	2	112	Earl Campbell	11/26/03	Cin	19	5.9	2
131	Derrick Henry	10/16/17	Ind	19	6.9	1	112	Ronnie Coleman	09/28/75	SD	16	7.0	1
131	Dontrell Hilliard	11/28/21	NE	12	10.9	1	112	Derrick Henry	11/01/20	Cin	18	6.2	1
131	Chris Johnson	10/10/10	Dal	19	6.9	2	112	Mike Rozier	11/01/20	Pit	29	3.9	0
131	Earl Campbell	09/16/79	KC	32	4.1	1	112	Marcus Mariota	12/6/15	Jax	9	12.4	1
130	Earl Campbell	11/10/80	NE	30	4.3	2	111	Hoyle Granger	12/0/13	Mia	25	4.4	1
130	Earl Campbell	12/11/83	Cle	32	4.1	1	111	Chris Johnson	10/18/10	Jax	26	4.3	1
130	Earl Campbell	10/16/83	Min	29	4.5	1	111	Chris Johnson	12/09/10	Hou	22	5.0	1
130	Eddie George	12/30/01	Cle	26	5.0	2	110	Ronnie Coleman	10/12/75	Cle	14	7.9	0
130	Derrick Henry	10/10/21	Jax	29	4.5	3	110	Eddie George	11/27/97	Dal	34	3.2	0
130	Chris Johnson	11/13/11	Car	27	4.8	1	110	Charley Tolar	11/04/62	DLT	24	4.6	0
130	Chris Johnson	12/19/10	Hou	24	5.4	1	109	Gary Brown	12/12/93	Cle	23	4.7	0
130	Chris Johnson	11/21/10	Was	21	6.2	0	109	Earl Campbell	12/10/79	Pit	33	3.3	0
129	Eddie George	12/14/97	Bal	26	5.0	0	109	Earl Campbell	11/30/80	Cle	27	4.0	1
128	Derrick Henry	10/23/22	Ind	30	4.3	0	109	D'Onta Foreman	11/28/21	NE	19	5.7	0
128	Chris Johnson	10/18/09	NE	17	7.5	0	109	Eddie George	10/13/96	Atl	23	4.7	0
127	Sid Blanks	09/19/64	Oak	6	21.2	0	109	Derrick Henry	01/07/23	Jax	30	3.6	0
127	Chris Johnson	12/29/13	Hou	27	4.7	1	109	Derrick Henry	12/03/17	Hou	11	9.9	1
126	Derrick Henry	12/24/22	Hou	23	5.5	1	109	Chris Johnson	09/14/08	Cin	19	5.7	0
126	Mike Rozier	12/11/88	Cin	22	5.7	3	109	Charley Tolar	09/09/62	Buf	17	6.4	1
126	Chris Johnson	11/11/12	Mia	23	5.5	1	108	Earl Campbell	12/02/79	Cle	22	4.9	1
125	Chris Johnson	09/26/10	NYG	32	3.9	2	108	D'Onta Foreman	12/19/21	Pit	22	4.9	0
125	Eddie George	10/01/00	NYG	35	3.6	1	108	Rodney Thomas	11/05/95	Cle	17	6.4	0
125	Eddie George	10/19/97	Was	31	4.0	2	107	Earl Campbell	11/11/79	Oak	32	3.3	1
125	Chris Johnson	11/27/08	Det	16	7.8	2	107	Earl Campbell	09/10/78	KC	22	4.9	2
125	Lorenzo White	11/26/90	Buf	18	6.9	1	107	Earl Campbell	11/13/83	Det	28	3.8	0
124	Hoyle Granger	11/26/67	BPA	22	5.6	1	107	Eddie George	10/18/98	Cin	25	4.3	0
123	Earl Campbell	09/04/83	GB	27	4.6	3	107	Hoyle Granger	12/16/67	SD	27	4.0	1
123	Ronnie Coleman	09/15/74	SD	21	5.9	0	107	Don Hardeman	09/28/75	SD	27	4.0	1
123	Eddie George	11/14/99	Cin	29	4.2	2	107	Travis Henry	11/12/06	Bal	27	4.0	1
123	Travis Henry	10/08/06	Ind	19	6.5	0	107	Roy Hopkins	10/26/69	Den	14	7.6	2
123	DeMarco Murray	10/27/16	Jax	21	5.9	1	107	DeMarco Murray	10/23/16	Ind	25	4.3	1
123	DeMarco Murray	11/13/16	GB	17	7.2	1	107	Dave Smith	10/30/60	Buf	12	8.9	0
122	Earl Campbell	09/06/81	LAN	27	4.5	0	107	Charley Tolar	12/15/62	NYT	29	3.7	1
122	Earl Campbell	11/26/78	Cin	27	4.5	0	106	Earl Campbell	09/15/80	Cle	18	5.9	0
122	Eddie George	11/09/97	NYG	32	3.8	1	106	Eddie George	10/27/02	Cin	21	5.0	Ö
122	Derrick Henry	10/01/23	Cin	22	5.5	1	106	Eddie George	09/07/97	Mia	23	4.6	1
122	Mike Rozier	11/29/87	Ind	26	4.7	0	106	Eddie George	10/12/97	Cin	30	3.5	0
122	Chris Johnson	12/17/12	NYJ	21	5.8	1	106	LenDale White	11/27/08	Det	23	4.6	2
121	Eddie George	10/11/98	Bal	30	4.0	0	105	Earl Campbell	10/15/78	Buf	19	5.5	0
	0						I	•					

TOP PERFORMANCES: 100-YARD RUSHING GAMES

Yards	Player	Date	Орр	Att	Avg	TD
105	Billy Cannon	11/06/60	Den	16	6.6	0
105	Charley Tolar	11/11/62	Oak	28	3.8	1
104	Chris Brown	12/05/04	Ind	19	5.5	0
104	Earl Campbell	10/08/78	Oak	25	4.2	0
104	Hoyle Granger	11/09/69	Cin	15	6.9	0
104	Hoyle Granger	12/15/68	BPA	18	5.8	2
104	Derrick Henry	12/18/22	LAC	21	5.0	1
104	Chris Johnson	12/20/09	Mia	29	3.6	0
104	Dave Smith	09/11/60	Oak	19	5.5	1
104	Rodney Thomas	11/26/95	Den	13	8.0	1
104	LenDale White	10/21/07	Hou	27	3.9	1
103	Derrick Henry	11/12/20	Ind	19	5.4	0
103	Derrick Henry	12/08/19	Oak	18	5.7	2
103	Billy Cannon	12/15/62	NYT	9	11.4	1
103	Mike Rozier	12/27/87	Cin	20	5.2	0
103	LenDale White	12/23/07	NYJ	23	4.5	0
102	Derrick Henry	12/3/23	Ind	21	4.9	2
102	Derrick Henry	10/9/22	Was	28	3.6	2
102	Earl Campbell	10/29/78	Cin	18	5.7	0
102	Eddie George	12/26/99	Jac	26	3.9	0
102	Eddie George	12/29/02	Hou	25	4.1	1
102	Travis Henry	12/31/06	NE	21	4.9	0
102	Larry Moriarty	12/09/84	LAN	24	4.3	1
101	Chris Brown	09/26/04	Jac	23	4.4	1
101	Gary Brown	09/03/95	Jac	29	3.5	0

Yards	Player	Date	Орр	Att	Avq	TD
101	Earl Campbell	10/09/83	Den	19	5.3	1
101	Woody Campbell	11/12/67	Den	16	6.3	1
101	Ronnie Coleman	11/27/77	KC	15	6.7	0
101	Eddie George	12/03/00	Phi	32	3.2	0
101	Eddie George	12/16/02	NE	31	3.3	0
101	Hoyle Granger	09/09/67	KC	13	7.8	1
101	Derrick Henry	10/29/23	Atl	22	4.6	0
101	Chris Johnson	10/02/11	Cle	23	4.4	0
101	Allen Pinkett	09/08/91	Cin	21	4.8	1
101	Charley Tolar	09/09/61	Oak	18	5.6	1
101	Butch Woolfolk	11/03/85	KC	14	7.2	1
100	Chris Brown	09/11/04	Mia	16	6.3	0
100	Gary Brown	12/19/93	Pit	20	5.0	0
100	Eddie George	09/21/03	NO	29	3.4	1
100	Eddie George	09/20/98	NE	23	4.3	0
100	Derrick Henry	09/29/19	Atl	27	3.7	0
100	Paul Robinson	12/16/73	Cin	20	5.0	1
100	Mike Rozier	09/04/88	Ind	25	4.0	1
100	LenDale White	11/04/07	Car	31	3.2	1
100	Lorenzo White	09/06/92	Pit	13	7.7	0

TOP PERFORMANCES: 300-YARD PASSING GAMES

Yard	s Player	Date	Орр	Att	Стр	Pct	TD	Int	Rate	Vard	s Player	Date	Opp	Att	Стр	Pct	TD	Int	Rate
527	Warren Moon	12/16/90	KC	45	27	60.0	3	0	123.1	350	Matt Hasselbeck	12/24/11	Jac	40	24	60.0	1	2	76.0
492	Billy Volek	12/19/04	Oak	60	40	66.7	4	1	107.1	348	Archie Manning	09/04/83	GB	34	22	64.7	1	2	83.9
464	George Blanda	10/29/61	Buf	32	18	56.3	4	4	101.0	347	Ryan Tannehill	09/19/21	Sea	40	27	67.5	0	0	94.5
457	Jacky Lee	10/13/61	BPA	41	27	65.9	2	2	99.3	345	Zach Mettenberge		Phi	39	20	51.3	2	1	88.1
432	Warren Moon	11/10/91	Dal	56	41	73.2	0	0	95.2	345	Warren Moon	11/05/89	Det	38	30	78.9	2	1	111.1
426	Billy Volek	12/13/04	KC	43	29	67.4	4	0	130.6	344	Marcus Mariota	09/30/18	Phi	43	30	69.8	2	1	99.4
423	Warren Moon	10/13/91	NYJ	50	35	70.0	2	2	92.3	343	Steve McNair	11/27/05	SF	41	23	56.1	3	1	97.9
421	Steve McNair	10/12/03	Hou	27	18	66.7	3	0	146.8	343	Warren Moon	11/04/90	LAN	43	26	60.5	1	2	74.1
418	George Blanda	11/19/61	NYT	32	20	62.5	7	1	132.8	342	George Blanda	12/22/63	Oak	32	20	62.5	5	2	112.2
414	Warren Moon	12/23/89	Cle	51	32	62.7	2	1	93.1	342	Warren Moon	10/25/92	Cin	40	27	67.5	2	1	100.2
413	Pete Beathard	09/09/68	KC	48	23	47.9	2	3	65.7	342	Warren Moon	12/05/93	Atl	42	24	57.1	1	0	91.6
402	Ryan Fitzpatrick	12/15/13	Ari	58	36	62.1	4	2	91.3	341	Steve McNair	09/12/99	Cin	32	21	65.6	3	1	119.4
399	Warren Moon	11/17/91	Cle	44	31	70.5	3	1	111.8	340	Lynn Dickey	11/04/73	Bal	32	22	68.8	3	2	108.9
398	Steve McNair	09/29/02	Oak	46	32	69.6	2	4	74.4	339	Warren Moon	12/15/85	Cle	48	22	45.8	2	2	66.2
398	Warren Moon	10/05/86	Det	38	21	55.3	1	3	67.7	338	Pete Beathard	11/16/69	Den	41	20	48.8	1	1	75.1
397	Warren Moon	09/09/90	Atl	52	31	59.6	4	2	93.2	338	Cody Carlson	11/26/92	Det	33	24	72.7	1	2	90.2
393	George Blanda	11/01/64	Buf	68	37	54.4	1	3	58.0	338	Warren Moon	09/24/89	Buf	42	28	66.7	1	2	79.3
391	Ryan Tannehill	12/08/19	Oak	27	21	77.8	3	1	140.4	334	Steve McNair	11/25/01	Pit	37	23	62.2	2	2	87.0
389	Ryan Tannehill	12/06/20	Cle	45	29	64.4	3	1	104.8	334	Steve McNair	12/01/02	NYG	43	30	69.8	3	0	115.8
388	Ken Stabler	11/23/80	NYJ	51	33	64.7	4	4	81.2	334	Warren Moon	10/06/91	Den	31	19	61.3	2	1	106.1
387	Vince Young	11/29/09	Ari	43	27	62.8	1	0	99.7	334	Billy Volek	11/14/04	Chi	44	27	61.4	2	1	90.5
386	George Blanda	09/16/62	BPA	36	20	55.6	3	4	81.3	333	Ryan Tannehill	11/17/22	GB	27	22	81.5	2	1	127.3
381	Warren Moon	10/28/90	NYJ	43	30	69.8	1	0	104.9	331	Jacky Lee	11/25/60	BPA	38	21	55.3	1	0	93.2
378	Jake Locker	09/23/12	Det	42	29	69.0	2	0	113.0	331	Ryan Tannehill	11/03/19	Car	39	27	69.2	1	2	82.3
377	Gifford Nielsen	12/20/81	Pit	37	24	64.9	3	2	103.1	330	Cody Carlson	12/13/92	GB	36	25	69.4	0	2	75.0
371	Marcus Mariota	11/08/15	NO	39	28	71.8	4	0	135.7	330	Warren Moon	12/08/85	NYG	47	26	55.3	2	2	73.9
369	Warren Moon	10/14/90	Cin	33	21	63.6	5	1	128.7	330	Warren Moon	09/06/92	Pit	45	29	64.4	2	5	61.6
369	Warren Moon	11/07/93	Sea	55	36	65.5	2	2	81.6	329	Dan Pastorini	10/17/76	SD	39	25	64.1	3	1	105.6
367	Marcus Mariota	09/27/15	Ind	44	27	61.4	2	2	84.2	329	Don Trull	11/13/66	BPA	45	23	51.1	3	0	97.4
366	George Blanda	11/13/60	LAC	55	31	56.4	3	4	64.7	328	George Blanda	11/06/64	BPA	44	20	45.5	2	1	76.7
366	Ryan Tannehill	10/18/20	Hou	41	30	73.2	4	1	122.6	327	Will Levis	12/11/23	Mia	38	23	60.5	1	1	86.2
365	Warren Moon	09/09/84	Ind	43	23	53.5	0	0	82.0	327	Warren Moon	11/29/87	Ind	44	24	54.5	3	2	82.3
364	Warren Moon	12/22/85	Ind	40	22	55.0	2	2	81.7	326	Jake Locker	10/20/13	SF	41	25	61.0	2	1	92.1
361	Warren Moon	09/13/92	Ind	39	29	74.4	2	0	119.7	324	Warren Moon	11/24/91	Pit	48	24	50.0	2	5	46.2
360	Steve McNair	10/05/03	NE	45	23	51.1	0	1	68.8	323	Ryan Tannehill	11/21/21	Hou	52	35	67.3	1	4	58.4
358	Matt Hasselbeck	09/18/11	Bal	42	30	71.4	1	1	95.1	322	Warren Moon	11/18/90	Cle	32	24	75.0	5	0	146.1
356	Warren Moon	10/21/84	SF	33	25	75.8	2	2	105.1	321	Warren Moon	10/18/92	Den	39	23	59.0	2	1	91.9
355	Warren Moon	09/30/90	SD	46	27	58.7	2	1	88.6	321	Ryan Tannehill	09/27/20	Min	37	23	62.2	0	1	78.8
355	Neil O'Donnell	10/03/99	SF	40	20	50.0	2	1	87.0	320	Ryan Fitzpatrick	11/24/13	Oak	42	30	71.4	2	0	109.2
354	Dan Pastorini	10/20/74	StL	40	26	65.0	1	0	101.5	317	Warren Moon	10/15/89	Chi	26	16	61.5	2	2	97.8
352	Chris Chandler	09/24/95	Cin	26	23	88.5	4	0	158.3	315	Warren Moon	09/08/91	Cin	37	22	59.5	1	1	84.9
351	George Blanda	12/03/61	SD	33	20	60.6	4	1	123.9	315	Jerry Rhome	12/13/70	Cin	54	27	50.0	2	2	65.0
350	George Blanda	12/17/61	Oak	31	18	58.1	4	2	110.2	314	Pete Beathard	10/20/69	NYJ	47	23	48.9	1	3	51.2

TOP PERFORMANCES: 300-YARD PASSING GAMES

Yard	s Player	Date	Opp	Att	Cmp	Pct	TD	Int	Rate
313	Marcus Mariota	11/06/16	SD	43	27	62.8	3	2	88.6
312	George Blanda	10/25/64	SD	37	22	59.5	1	2	73.3
312	Ryan Tannehill	10/20/19	LAC	29	23	79.3	2	1	120.1
311	Matt Hasselbeck	09/25/11	Den	36	27	75.0	2	0	119.1
310	Steve McNair	12/18/05	Sea	38	23	60.5	2	0	104.1
310	Warren Moon	11/09/86	Cin	44	25	56.8	1	0	86.4
310	Warren Moon	09/26/93	LAN	42	19	45.2	1	2	58.6
310	Warren Moon	09/13/87	LAN	43	21	48.8	2	2	68.9
310	Neil O'Donnell	09/19/99	Cle	40	31	77.5	1	0	107.3
309	Jake Locker	12/02/12	Hou	45	21	46.7	1	3	49.2
308	George Blanda	09/22/63	NYJ	37	25	67.6	1	2	79.6
308	George Blanda	11/07/65	Oak	60	27	45.0	2	3	51.3
308	Steve McNair	12/08/96	Jac	37	24	64.9	1	1	88.6
308	Warren Moon	09/23/90	Ind	39	29	74.4	3	1	111.9
306	Marcus Mariota	11/16/17	Pit	33	22	66.7	1	4	66.8
306	Marcus Mariota	10/16/17	Ind	32	23	71.9	1	1	99.2
306	Warren Moon	12/16/84	Cle	31	19	61.3	0	0	94.3
305	Vince Young	11/19/07	Den	41	26	63.4	1	2	73.7
304	George Blanda	10/24/65	KC	33	19	57.6	5	0	128.0

Yard	sPlayer	Date	Орр	Att	Cmp	Pct	TD	Int	Rate
304	Marcus Mariota	09/19/19	Jax	40	23	57.5	0	0	81.7
304	Warren Moon	10/26/86	LAA	46	18	39.1	0	4	26.0
303	George Blanda	09/25/66	Buf	54	23	42.6	2	5	34.7
303	Marcus Mariota	11/26/18	Hou	23	22	95.7	2	0	147.7
303	Warren Moon	12/02/84	Pit	45	27	60.0	1	3	59.8
302	Steve McNair	12/09/01	Min	33	25	75.8	2	0	123.5
300	George Blanda	10/02/66	Den	37	15	40.5	5	2	86.7
300	Archie Manning	09/18/83	Pit	35	16	45.7	1	4	45.8
300	Warren Moon	11/26/90	Buf	22	16	72.7	2	0	145.1
300	Kerry Collins	01/02/11	Ind	39	28	71.8	2	0	111.1

TOP PERFORMANCES: 100-YARD RECEIVING GAMES

Yards	Player	Date	Opp	Rec	Avq	TD	Yards	Player	Date	QqQ	Rec	Avq	TD
272	Charlie Hennigan	10/13/61	BPA	13	20.9	1	148	Drew Bennett	11/14/04	Chi	6	24.7	1
245	Haywood Jeffires	12/16/90	KC	9	27.2	1	148	Drew Hill	10/30/88	Was	9	16.4	3
233	Drew Bennett	12/13/04	KC	12	19.4	3	147	Justin Gage	11/16/08	Jac	4	36.8	2
232	Charlie Hennigan	10/29/61	Buf	9	25.8	2	147	Chris Sanders	11/26/95	Den	5	29.4	2
225	Kenny Britt	10/24/10	Phi	7	32.1	3	147	Tim Smith	09/25/83	Buf	11	13.4	0
214	Charlie Hennigan	12/03/61	SD	10	21.4	3	145	A.J. Brown	12/23/21	SF	11	13.2	1
210	Drew Hill	12/22/85	Ind	9	23.3	2	145	Ken Burrough	11/03/74	NYJ	7	20.7	0
202	Charlie Hennigan	09/16/62	BPA	8	25.3	2	145	Charlie Hennigan	09/09/62	Buf	10	14.5	2
197	Tim Smith	09/04/83	GB	8	24.6	1	145	Charlie Hennigan	10/25/64	SD	8	18.1	2
188	Charlie Hennigan	09/27/64	Den	11	17.1	0	144	Drew Hill	11/17/91	Cle	11	13.1	2
186	Charlie Hennigan	09/22/63	NYJ	9	20.7	1	143	Kenny Britt	12/09/12	Ind	8	17.9	0
186	Haywood Jeffires	10/13/91	NYJ	13	14.3	0	143	Charley Frazier	11/06/64	BPA	9	15.9	1
186	Derrick Mason	01/06/02	Cin	9	20.7	2	143	Charlie Joiner	12/13/70	Cin	6	23.8	2
185	Drew Hill	11/09/86	Cin	10	18.5	0	143	Yancey Thigpen	10/03/99	SF	6	23.8	1
182	Corey Davis	12/06/20	Cle	11	16.5	1	142	Delanie Walker	09/14/14	Dal	10	14.2	1
182	Charley Frazier	09/19/65	BPA	6	30.3	2	141	Drew Hill	12/23/89	Cle	10	14.1	2
182	Bill Groman	11/20/60	Den	3	60.7	2	140	Bill Groman	10/16/60	DLT	10	14.0	1
181	Charlie Hennigan	11/29/64	BPA	12	15.1	0	140	DeAndre Hopkins	10/10/00	Ind	8	17.5	Ó
180	Ken Burrough	11/29/04	Chi	6	30.0	2	139	Dave Casper (TE)	12/20/81	Pit	6	23.2	3
179	Mike Montgomery	10/20/74	StL	9	19.9	1	139	Willard Dewveall (TE)	11/25/62	SD	3	46.3	2
177	Ken Burrough	11/02/75	KC	7	25.3	2	139	Drew Hill	11/23/02	Sea	8	17.4	1
177	Derrick Mason	10/12/03	Hou	6	29.5	3	139	Haywood Jeffires	11/13/66	Pit	7	19.9	1
171	Bill Groman	11/25/60	BPA	9	19.0	1	138	Charlie Hennigan	10/17/64	NYJ	8	17.3	1
169	Jared Cook (TE)	12/24/11	Jac	8	21.1	1	138	Drew Hill	10/17/04	LAA	7	19.7	0
167	Tim Smith	12/24/11	Cle	7	23.9	0	138	Billy Johnson	12/18/77	Cin	6	23.0	1
162	Kevin Dyson	09/12/99	Cin	9	18.0	2	137	Willard Dewveall (TE)	12/10/17	Oak	7	19.6	2
161	Corey Davis	09/12/99	Phi	9	17.9	1	137	Derrick Mason	12/22/03	Buf	9	15.2	0
160	Drew Bennett	12/19/04	Oak	13	12.3	2	136	Kenny Britt	09/11/11	Jax	5	27.2	2
160		12/19/04	Buf	12	13.3	0	136	Ken Burrough	10/17/76	SD	5	27.2	2
159	Charlie Hennigan Tim Smith	09/16/84	SD	5	31.8	1	135	A.J. Brown	11/24/19	Jax	4	33.8	1
158		11/13/66	BPA	6	26.3	2	135	Kenny Britt	09/18/11	Bal	9	33.6 15.0	1
	Charley Frazier							,					-
156 155	Ernest Givins	11/16/86	Pit	8 10	19.5	1 1	135 134	Webster Slaughter	11/07/93	Sea Den	9 3	15.0 44.7	1 2
	A.J. Brown	10/31/21	Ind		15.5		_	Bill Groman	11/05/61				
155 155	Delanie Walker Ernest Givins	11/23/14	Phi Det	5 5	31.0	0 0	134 133	Drew Hill	11/29/87	Ind	7	19.1 16.6	2 1
		10/05/86			31.0			A.J. Brown	10/24/21	KC	8		
155	Bill Groman	11/06/60	Den	7	22.1	2	133	Curtis Duncan	10/18/92	Den	5	26.6	0
154	Charley Frazier	10/02/66	Den	5	30.8	3	133	Charlie Hennigan	09/14/63	Den	4	33.3	0
153	A.J. Brown	10/25/20	Pit	6	25.5	1	133	Derrick Mason	12/01/03	NYJ	11	12.1	1
153	A.J. Brown	12/08/19	Oak	5	30.6	2	132	Drew Hill	10/27/85	StL	6	22.0	1
152	Bill Groman	11/19/61	NYT	5	30.4	3	132	Alvin Reed (TE)	10/27/68	Buf	4	33.0	2
151	A.J. Brown	01/03/21	Hou	10	15.1	1	132	Kendall Wright	11/30/14	Hou	7	18.9	1
151	Ernest Givins	10/06/91	Den	5	30.2	0	131	Sid Blanks (RB)	09/12/64	SD	13	10.1	0
150	Dave Casper (TE)	11/30/80	Cle	7	21.4	1	131	Nate Washington	09/22/13	SD	8	16.4	0
150	Bill Groman	12/18/60	BPA	7	21.4	0	130	Curtis Duncan	11/18/90	Cle	7	18.6	1
150	Jerry LeVias	11/16/69	Den	7	21.4	1	130	Charlie Hennigan	10/17/65	Den	7	18.6	0
150	Tim Smith	12/11/83	Cle	7	21.4	2	130	Butch Woolfolk (RB)	12/01/85	Cin	9	14.4	1
150	Kendall Wright	12/15/13	Ari	12	12.5	0	130	Nate Washington	12/11/11	NO	6	21.7	1

TOP PERFORMANCES: 100-YARD RECEIVING GAMES

Yards	Player	Date	Орр	Rec	Avg	TD	Yards	Player	Date	Орр	Rec	Avg	TD
129	Ken Burrough	12/21/75	Cle	5	25.8	1	114	Derrick Mason	11/25/01	Pit	7	16.3	0
129	Mac Haik	12/07/68	Buf	6	21.5	1	114	Rishard Matthews	01/01/17	Hou	9	12.7	1
129	Drew Hill	12/01/85	Cin	7	18.4	0	114	Rishard Matthews	11/16/17	Pit	5	22.6	1
129	Drew Hill	10/27/91	Cin	6	21.5	1	114	Bob McLeod (TE)	12/09/62	Oak	5	22.8	1
128	Kenny Britt	12/19/10	Hou	6	21.3	0	113	Drew Bennett	12/10/06	Hou	6	18.8	0
128	Kenny Britt	11/29/09	Ari	7	18.3	1	113	Corey Davis	11/22/20	Bal	5	22.6	0
128	Corey Davis	11/01/20	Cin	8	16.0	1	113	Anthony Firkser (TE)	10/18/20	Hou	8	14.1	1
128	Charley Frazier	09/25/66	Buf	6	21.3	1	113	Dorial Green-Beckham	12/20/15	NE	6	18.8	0
128	Ernest Givins	10/08/89	NE	5	25.6	0	113	Charlie Hennigan	09/09/61	Oak	4	28.3	1
128	Drew Hill	10/15/89	Chi	5	25.6	1	113	Charlie Hennigan	11/25/60	BPA	7	16.1	0
128	Mike Holston	12/20/81	Pit	5	25.6	0	113	Drew Hill	11/24/88	Dal	9	12.6	1
128	DeAndre Hopkins	10/29/23	Atl	4	32.0	3	112	A.J. Brown	12/13/20	Jax	7	16.0	1
128	Julio Jones	09/19/21	Sea	6	21.3	0	112	Ken Burrough	12/14/75	Oak	4	28.0	2
127	Billy Parks	11/04/73	Bal	5	25.4	1	112	Pat Coleman	09/25/94	Cin	4	28.0	0
127	Chris Sanders	12/08/96	Jac	7	18.1	0	112	Kevin Dyson	11/25/01	Pit	4	28.0	1
126	Ernest Givins	11/22/87	Cle	3	42.0	1	112	John White (TE)	09/24/61	SD	6	18.7	1
125	Corey Davis	11/11/18	NE	7	17.9	1	112	Nate Washington	09/23/12	Det	3	37.3	1
125	Tim Smith	12/15/85	Cle	7	17.9	1	111	Treylon Burks	11/17/22	GB	7	15.9	0
124	Drew Bennett	12/05/04	Ind	3	41.3	3	111	Ken Burrough	10/26/75	Det	3	37.0	1
124	A.J. Brown	12/29/19	Hou	4	31.0	1	111	Charlie Hennigan	11/22/64	KC	8	13.9	2
124	DeAndre Hopkins	12/11/23	Mia	7	17.7	1	110	Corey Davis	12/20/20	Det	4	27.5	1
124	Delanie Walker	11/13/16	GB	9	13.8	1	110	Kevin Dyson	12/02/01	Cle	6	18.3	0
124	Oliver Williams	10/18/87	NE	9	13.8	1	110	Charlie Hennigan	11/13/60	LAC	8	13.8	0
124	Roydell Williams	10/21/07	Hou	5	24.8	0	110	Jerry LeVias	12/06/69	NYJ	9	12.2	1
124	Butch Woolfolk (RB)	10/06/85	Den	8	15.5	1	110	Webster Slaughter	09/18/94	Buf	4	27.5	0
123	Ken Burrough	11/18/79	Cin	6	20.5	0	109	Drew Bennett	10/03/04	SD	9	12.1	0
123	Bill Groman	10/22/61	DLT	4	30.8	2	109	Ken Burrough	11/11/79	Oak	3	36.3	2
123	Charlie Hennigan	12/17/61	Oak	5	24.6	0	109	Eddie George (RB)	11/26/00	Jac	7	15.6	0
123	Charlie Hennigan	11/19/61	NYT	8	15.4	1	109	Ernest Givins	09/09/90	Atl	4	27.3	2
123	Charlie Hennigan	09/28/63	Buf	8	15.4	3	109	Bill Groman	10/13/61	BPA	5	21.8	1
123	Drew Hill	09/23/90	Ind	10	12.3	0	109	Charlie Hennigan	09/24/61	SD	6	18.2	0
123	Webster Slaughter	12/24/94	NYJ	8	15.4	0	109	Charlie Hennigan	10/08/61	Buf	4	27.3	0
122	Ken Burrough	12/19/71	SD	4	30.5	1	109	Drew Hill	12/20/87	Pit	4	27.3	2
122	Billy Cannon (RB)	11/19/61	NYT	7	17.4	3	109	Drew Hill	12/27/87	Cin	6	18.2	0
122	Charlie Hennigan	12/08/63	BPA	9	13.6	2	109	Justin Hunter	11/24/13	Oak	6	18.2	1
122	Haywood Jeffires	11/24/91	Pit	8	15.3	1	109	Derrick Mason	09/08/02	Phi	7	15.6	0
122	Jerry LeVias	10/26/69	Den	4	30.5	1	109	Delanie Walker	11/19/15	Jac	8	13.6	0
122	Derrick Mason	12/02/01	Cle	3	40.7	2	108	Willard Dewveall (TE)	12/17/61	Oak	3	36.0	2
122	Rishard Matthews	11/20/16	Ind	9	13.6	0	108	Ernest Givins	09/11/88	LAA	9	12.0	1
122	Alvin Reed (TE)	09/29/68	Oak	8	15.3	0	108	Ernest Givins	12/14/86	Min	6	18.0	1
121	Derrick Mason	12/19/04	Oak	9	13.4	1	108	Ronnie Harmon (RB)	11/10/96	NO	7	15.4	1
120	Dave Casper (TE)	12/21/80	Min	7	17.1	1	108	Charlie Hennigan	10/22/61	DLT	4	27.0	1
120	Tim Smith	12/08/85	NYG	7	17.1	1	108	Webster Slaughter	12/05/93	Atl	8	13.5	1
120	Butch Woolfolk (RB)	09/08/85	Mia	3	40.0	1	108	Tim Smith	12/02/84	Pit	7	15.4	0
119	Charley Frazier	11/20/66	Buf	4	29.8	1	107	Ken Burrough	10/10/76	Den	5	21.4	0
119	Ernest Givins	12/18/88	Cle	6	19.8	0	107	Billy Cannon (RB)	12/02/62	Den	5	21.4	2
119	Dorial Green-Beckham	12/06/15	Jax	5	23.8	1	107	Ernest Givins	09/26/93	LAN	3	35.7	1
119	Charlie Hennigan	09/19/64	Oak	7	17.0	1	107	Drew Hill	11/15/87	Pit	4	26.8	1
119	Alvin Reed (TE)	10/20/69	NYJ	7	17.0	0	107	Derrick Mason	12/16/01	GB	8	13.4	1
119	Nick Westbrook-Ikhine	11/13/22	Den	5	23.8	2	107	Alvin Reed (TE)	09/09/68	KC	4	26.8	0
118	Ernest Givins	11/20/88	Pho	5	23.6	2	107	Tim Smith	11/11/84	KC	8	13.4	0
118	Derrick Mason	09/15/02	Dal	7	16.9	0	107	Nick Westbrook-Ikhine	1 1/21/21	Hou	7	15.3	0
118	Kalif Raymond	09/27/20	Min	3	39.3	0	107	Damian Williams	11/13/11	Car	5	21.4	1
117	Ken Burrough	11/04/73	Bal	7	16.7	0	106	Drew Bennett	09/10/06	NYJ	8	13.3	0
117	Ernest Givins	09/13/87	LAN	6	19.5	1	106	Ken Burrough	12/03/72	Atl	4	26.5	0
117	Bill Groman	11/12/61	BPA	6	19.5	1	106	Charley Frazier	10/20/63	Buf	3	35.3	1
117	Haywood Jeffires	09/06/92	Pit	7	16.7	0	106	Bill Groman	10/09/60	NYT	6	17.7	0
117	Nate Washington	12/22/13	Jac	6	19.5	1	106	Gary Wellman	01/02/94	NYJ	8	13.3	0
117	Nate Washington	11/21/10	Was	5	23.4	0	106	Lorenzo White (RB)	09/13/92	Ind	4	26.5	1
117	Nate Washington	10/31/10	SD	4	29.3	1	105	Mike Barber (TE)	11/10/80	NE	3	35.0	1
116	Derrick Mason	12/01/02	NYG	12	9.7	1	105	Drew Bennett	09/21/03	NO	8	13.1	1
116	Ben Troupe (TE)	12/18/05	Sea	6	19.3	0	105	Kenny Britt	10/04/09	Jac	7	15.0	0
115	Drew Bennett	11/12/06	Bal	6	19.2	0	105	Chris Brown (RB)	11/27/05	SF	3	35.0	1
115	Bill Groman	09/11/60	Oak	6	19.2	1	105	Rishard Matthews	12/18/16	KC	4	26.3	0
115	Nate Washington	11/20/11	Atl	9	12.8	2	105	Carl Pickens	09/24/00	Pit	2	52.5	0
114	Jim Beirne	11/09/69	Cin	6	19.0	2	105	Bo Scaife (TE)	09/07/08	Jac	6	17.5	0
114	A.J. Brown	12/15/19	Hou	8	14.3	1	105	Nate Washington	09/29/13	NYJ	4	26.3	2
114	Billy Cannon (RB)	12/10/61	NYT	5	22.8	2	105	Lorenzo White (RB)	12/20/92	Cle	6	17.5	0
114	Drew Hill	12/21/86	Buf	5	22.8	0	104	Kevin Dyson \ '	09/10/00	KC	6	17.3	1
114	Justin Hunter	12/08/13	Den	4	28.5	1	104	Justin Gage	12/30/07	Ind	7	14.9	0
								-					

TOP PERFORMANCES: IOO-YARD RECEIVING GAMES Yards Player Date Opp Rec Avg TD Yards Player Date Opp Rec Avg TD Charlie Hennigan 12/21/08 104 Justin Gage Pit 5 20.8 101 10/01/61 DLT 3 33.7 1 104 **Ernest Givins** 10/16/88 Pit 5 20.8 101 Charlie Hennigan 09/07/63 Oak 7 14.4 1 104 Leonard Harris 10/11/87 Cle 6 17.3 0 101 Drew Hill 11/05/89 Det 9 11.2 1 104 6 0 101 Drew Hill SF 4 25.3 Charlie Hennigan 11/15/64 Oak 173 11/08/87 0 Billy Johnson 11/28/76 5 20.8 101 Mike Holston 11/29/81 8 12.6 104 Atl 1 Atl 1 8 Roy Hopkins (RB) 104 Derrick Mason 09/19/04 Ind 13.0 0 101 11/08/70 KC 6 16.8 0 104 **Chris Sanders** 09/24/95 Cin 2 52.0 2 101 **Brandon Jones** 12/24/06 Ruf 5 20.2 1 104 Taywan Taylor 12/02/18 NYJ 3 34.7 0 101 Jerry LeVias 11/29/70 Den 3 33.7 2 103 Jim Beirne 11/28/68 KC 4 25.8 101 Jerry LeVias 11/23/69 Mia 4 25.3 1 1 103 Drew Hill 12/08/85 NYG 6 17.2 0 101 Chris Sanders 10/18/98 Cin 3 33.7 0 103 Haywood Jeffires 09/11/94 Dal 6 17.2 0 101 Tajaé Sharpe 10/21/18 LAC 7 14.4 0 10/01/00 NYG 17.2 101 SF 6 16.8 103 Derrick Mason 6 1 Tim Smith 10/21/84 1 Jared Cook (TE) 0 101 Kendall Wright 25.3 103 12/18/11 Ind 9 11.4 09/13/15 TB 4 1 6 6 103 Kendall Wright 11/24/13 Oak 17.2 1 100 Dave Casper (TE) 11/28/82 ΝE 16.7 1 Dave Casper (TE) 5 100 6 102 12/19/82 Phi 20.4 1 Curtis Duncan 12/13/92 GB 16.7 0 102 Willie Frazier (TE) 11/06/64 **BPA** 2 51.0 1 100 Charley Frazier 09/03/66 Den 6 16.7 3 **Ernest Givins** 7 102 11/23/86 Ind 14.6 0 100 A.J. Brown 09/08/19 Cle 3 33.3 0 102 Bill Groman 10/23/60 NYT 5 20.4 3 100 **Ernest Givins** 10/25/92 Cin 8 12.5 1 102 Drew Hill 11/26/90 Buf 6 17.0 0 100 **Ernest Givins** 11/26/92 Det 4 25.0 0 2 102 Drew Hill 12/13/87 4 0 100 Bill Groman 10/29/61 50.0 NO 25.5 Buf 2 3 5 102 **Chris Sanders** 12/01/96 NYJ 34.0 1 100 Drew Hill 11/20/88 Pho 20.0 1 102 Tim Smith 09/09/84 Ind 6 17.0 0 100 Chris Johnson (RB) 11/15/09 Buf 9 11.1 0 102 Yancey Thigpen 09/27/98 Jac 6 17.0 2 100 Marcus Johnson 11/14/21 NO 5 20.0 0 Nate Washington 5 102 12/14/14 NYJ 6 17.0 0 100 Charlie Joiner 10/25/70 SD 20.0 1 101 A.J. Brown 11/08/20 Chi 4 25.3 1 100 **Chris Sanders** 12/19/99 Atl 5 20.0 1 7 0 100 7 101 Corey Davis 09/14/20 14.4 **Chris Sanders** 12/14/97 Ral 14.3 0 Den 101 **Ernest Givins** 10/14/90 6 16.8 100 Chris Sanders 10/13/96 4 25.0 Cin 1 Atl 1 Bill Groman NYT 5 0 100 Frank Wycheck (TE) 7 101 12/10/61 20.2 10/21/01 Det 14.3 1 Bill Groman 12/11/60 3 101 Buf 33.7 1

CAREER 100-YARD RECEIVING GAMES

No.	Player	W-L-T
26	Charlie Hennigan	12-14-0
24	Drew Hill	15-9-0
18	Ernest Givins	7-11-0
14	Ken Burrough	12-2-0
13	Derrick Mason	7-6-0
12	A.J. Brown	10-2-0
10	Tim Smith	3-7-0
9	Drew Bennett	3-6-0
9	Nate Washington	4-5-0
8	Charles Frazier	3-5-0
8	Bill Groman	8-0-0
8	Chris Sanders	6-2-0
7	Kenny Britt	4-3-0
7	Corey Davis	5-2-0
6	Haywood Jeffires	3-3-0
5	Jerry LeVias	3-1-1
5	Kendall Wright	3-2-0
4	Kevin Dyson	3-1-0
4	Rishard Matthews Alvin Reed	2-2-0
4	,	1-3-0
4	Webster Slaughter Delanie Walker	2-2-0 1-3-0
3	Curtis Duncan	1-3-0 1-2-0
3	Justin Gage	3-0-0
3	DeAndre Hopkins	2-1-0
2	Mike Barber	2-0-0
2	Jim Bierne	0-1-1
2	Jared Cook	1-1-0
2	Willard Dewveall	1-1-0
2	Dorial Green-Beckham	1-1-0
2	Justin Hunter	1-1-0
2	Billy Johnson	2-0-0
2	Charlie Joiner	0-1-1
2	Yancey Thigpen	0-2-0
2	Nick Westbrook-Ikhine	1-1-0
2	Lorenzo White	2-0-0
2	Butch Woolfolk	1-1-0
1	Sid Blanks	0-1-0
1 1	Chris Brown	1-0-0
1	Treylon Burks Pat Coleman	1-0-0
1	Anthony Firkser	1-0-0 1-0-0
1	Willie Fraizer	1-0-0
1	Eddie George	0-1-0
1	Mac Haik	1-0-0
1	Ronnie Harmon	1-0-0
1	Leonard Harris	1-0-0
1	Mike Holston	0-1-0
1	Roy Hopkins	0-1-0
1	Chris Johnson	1-0-0
1	Marcus Johnson	1-0-0
1	Brandon Jones	1-0-0
1	Julio Jones	1-0-0
1	Mike Montgomery	0-1-0
1	Dave Parks	1-0-0
1	Carl Pickens	1-0-0
1	Kalif Raymond	1-0-0
1	Bo Scaife	1-0-0
1	Tajaé Sharpe	0-1-0
1 1	Taywan Taylor	1-0-0
1	Ben Troupe Gary Wellman	0-1-0 1-0-0
1	John White	0-1-0
1	Damian Williams	1-0-0
1	Oliver Williams	0-1-0
1	Roydell Williams	1-0-0
1	Frank Wycheck	1-0-0
•		

CAREER 100-YARD RUSHING GAMES

N1 -	Discour	14/ L T
No. 39	Player	W-L-T 28-11-0
39 37	Earl Campbell	
37 36	Derrick Henry	28-9-0
	Eddie George	30-6-0
35 11	Chris Johnson	26-9-0 8-2-1
8	Hoyle Granger Mike Rozier	6-2-1
o 7	Chris Brown	6-2-0 4-3-0
7 7	LenDale White	4-3-0 6-1-0
7 7	Lorenzo White	4-3-0
6		4-3-0 6-0-0
6	Gary Brown Ronnie Coleman	5-1-0
6	DeMarco Murray	4-2-0
6	Charlie Tolar	4-2-0 6-0-0
6	Travis Henry	3-3-0
5	Billy Cannon	5-0-0
3	Rob Carpenter	2-1-0
3	D'Onta Foreman	1-2-0
3	Larry Moriarty	2-1-0
3	Dave Smith	3-0-0
3 2 2 2 2	Sid Blanks	2-0-0
2	Woody Campbell	2-0-0
2	Allen Pinkett	2-0-0
2	Rodney Thomas	2-0-0
1	Ode Burrell	0-1-0
1	Joe Dawkins	0-1-0
1	Don Hardeman	1-0-0
1	Dontrell Hilliard	0-1-0
1	Skip Hicks	1-0-0
1	Roy Hopkins	1-0-0
1	Marcus Mariota	1-0-0
1	Paul Robinson	0-1-0
1	Fred Willis	0-1-0
1	Butch Woolfolk	1-0-0

CAREER 300-YARD PASSING GAMES

Player	W-L-T
Warren Moon	20-18-0
George Blanda	5-10-0
Steve McNair	4-6-0
Ryan Tannehill	7-2-0
Marcus Mariota	3-5-0
Matt Hasselbeck	3-0-0
Jake Locker	1-2-0
Billy Volek	0-3-0
Dan Pastorini	0-3-0
Cody Carlson	1-1-0
Ryan Fitzpatrick	1-1-0
Jacky Lee	1-0-1
Archie Manning	0-2-0
Neil O'Donnell	1-1-0
Vince Young	1-1-0
Pete Beathard	0-0-1
Chris Chandler	1-0-0
Kerry Collins	0-1-0
Lynn Dickey	1-0-0
Will Levis	1-0-0
Zach Mettenberger	0-1-0
Gifford Nielsen	1-0-0
Jerry Rhome	0-1-0
Ken Stabler	0-1-0
Don Trull	0-1-0
	Warren Moon George Blanda Steve McNair Ryan Tannehill Marcus Mariota Matt Hasselbeck Jake Locker Billy Volek Dan Pastorini Cody Carlson Ryan Fitzpatrick Jacky Lee Archie Manning Neil O'Donnell Vince Young Pete Beathard Chris Chandler Kerry Collins Lynn Dickey Will Levis Zach Mettenberger Gifford Nielsen Jerry Rhome Ken Stabler

TOP PERFORMANCES BY TEAMMATES

GAMES WITH MORE THAN ONE 100-YARD RUSHER

Dec. 15, 1962	@ New York, Billy Cannon (9-103) and Charlie Tolar (29-107)
Nov. 12, 1967	@ Denver, Woody Campbell (16-101) and Hoyle Granger (22-142)
Dec. 3, 1967	vs. Miami, Woody Campbell (18-141) and Hoyle Granger (25-111)
Sep. 28, 1975	vs. San Diego, Ronnie Coleman (16-112) and Don Hardeman (27-107)
Nov. 27, 1977	vs. Kansas City, Rob Carpenter (14-149) and Ronnie Coleman (15-101)
Oct. 19, 2008	@ Kansas City, Chris Johnson (18-168) and LenDale White (17-149)
Nov. 27, 2008	@ Detroit, Chris Johnson (16-125) and LenDale White (23-106)
Nov. 28, 2021	@ New England, Dontrell Hilliard (12-131) and D'Onta Foreman (19-109)

GAMES WITH MORE THAN ONE 100-YARD RECEIVER

Nov. 25, 1960	@ Boston, Bill Groman (9-171) and Charlie Hennigan (7-113)
Sep. 24, 1961	@ San Diego, Charlie Hennigan (6-109) and John White (6-112)
Oct. 13, 1961	@ Boston, Bill Groman (8-148) and Charlie Hennigan (13-272)
Oct. 22, 1961	vs. Dallas, Bill Groman (4-123) and Charlie Hennigan (4-108)
Sep. 12, 1964	@ San Diego, Sid Banks (12-131) and Charlie Hennigan (7-104)
Nov. 6, 1964	@ Boston, Charles Frazier (9-143) and Willie Frazier (2-102)
Nov. 4, 1973	@ Baltimore, Ken Burrough (7-117) and Dave Parks (5-127)
Nov. 20, 1978	vs. Miami, Mike Barber (4-112) and Ken Burrough (6-103)
Nov. 20, 1988	vs. Phoenix, Ernest Givens (5-118) and Drew Hill (5-100)
Nov. 25, 2001	vs. Pittsburgh, Kevin Dyson (4-112) and Derrick Mason (7-114)
Dec. 2, 2001	@ Cleveland, Kevin Dyson (6-110) and Derrick Mason (3-122)
Dec. 19, 2004	@ Oakland, Derrick Mason (9-121) and Drew Bennett (13-160)
Nov. 24, 2013	@ Oakland, Justin Hunter (6-109) and Kendall Wright (6-103)

GAMES WITH 300-YARD PASSER, TWO 100-YARD RECEIVERS

Nov. 25, 1960	at Boston, Jackie Lee (331 yards passing), Bill Groman (171 receiving), Charlie Hennigan (113 receiving)
Oct. 13, 1961	at Boston, Jacky Lee (457 yards passing), Charlie Hennigan (272 receiving), Bill Groman (148 receiving)
Nov. 6, 1964	at Boston, George Blanda (328 yards passing), Charles Frazier (143 receiving), Willie Frazier (102 receiving)
Nov. 4, 1973	at Baltimore, Lynn Dickey (340 yards passing), Dave Parks (127 receiving), Ken Burrough (117 receiving)
Nov. 25, 2001	vs. Pittsburgh, Steve McNair (334 yards passing), Derrick Mason (114 receiving), Kevin Dyson (112 receiving)
Dec. 19, 2004	at Oakland, Billy Volek (492 yards passing), Drew Bennett (160 receiving), Derrick Mason (121 receiving)
Nov. 24, 2013	at Oakland, Ryan Fitzpatrick (320 yards passing), Justin Hunter (109 receiving), Kendall Wright (103 receiving)

GAMES WITH 100-YARD RUSHER, 100-YARD RECEIVER & 300-YARD PASSER

Dec. 17, 1961	at Oakland, George Blanda (350 yards passing), Billy Cannon (145 rushing), Charlie Hennigan (123 receiving), Willard Dewveall (108 receiving)
Sep. 4, 1983	vs. Green Bay, Archie Manning (348 yards passing), Earl Campbell (123 rushing), Tim Smith (197 receiving)
Nov. 29, 1987	at Indianapolis, Warren Moon (327 yards passing), Mike Rozier (122 rushing), Drew Hill (134 receiving)
Nov. 26, 1990	vs. Buffalo, Warren Moon (300 yards passing), Lorenzo White (125 rushing), Drew Hill (102 receiving)
Sep. 6, 1992	vs. Pittsburgh, Warren Moon (330 yards passing), Lorenzo White (100 rushing) and Haywood Jeffires (117 receiving)
Nov. 29, 2009	vs. Arizona, Vince Young (387 yards passing), Chris Johnson (154 rushing) and Kenny Britt (128 receiving)
Dec. 8, 2019	at Oakland, Ryan Tannehill (391 yards passing), Derrick Henry (103 rushing) and A.J. Brown (153 receiving)
Sept. 27, 2020	at Minnesota, Ryan Tannehill (321 yards passing), Derrick Henry (119 rushing) and Kalif Raymond (118 receiving)
Oct. 18, 2020	vs. Houston, Ryan Tannehill (366 yards passing), Derrick Henry (212 rushing) and Anthony Firkser (113 receiving)
Sept. 19, 2021	at Seattle, Ryan Tannehill (347 yards passing), Derrick Henry (182 rushing) and Julio Jones (128 receiving)

LARGEST WIN/LOSS MARGINS

LARGEST MARGIN OF VICTORY						LARGEST MARGIN OF DEFEAT				
MA	RGIN	SCORE	DATE	OPPONENT	MA	RGIN	SCORE	DATE	OPPONENT	
1.	55 points	55-0	9/9/61	OAKLAND	1.	59 points	59-0	10/18/09	at New Englan	
2.	47 points	47-0	11/6/77	CHICAGO	2.	54 points	61-7	12/17/89	at Cincinnati	
3.	44 points	58-14	12/9/90	CLEVELAND	3.	48 points	55-7	12/23/12	at Green Bay	
4.	42 points	55-13	11/5/61	at Denver	4.	44 points	44-0	11/1/70	at St. Louis	
5.	40 points	47-7	12/13/09	ST. LOUIS		44 points	61-17	12/17/72	CINCINNATI	
6.	39 points	56-17	10/14/62	N.Y. TITANS	6.	43 points	57-14	10/1/17	at Houston	
7.	38 points	45-7	9/3/66	DENVER	7.	42 points	45-3	11/1/63	at Boston	
8.	37 points	47-10	11/27/08	at Detroit		42 points	52-10	12/20/70	at Dallas	
9.	36 points	49-13	11/19/61	N.Y. TITANS		42 points	45-3	9/18/88	at N.Y. Jets	
10.	35 points	41-6	12/11/88	CINCINNATI	10.	41 points	55-14	11/6/83	CINCINNATI	
	35 points	38-3	11/14/93	at Cincinnati		41 points	51-10	10/13/74	at Minnesota	
12.	34 points	37-3	11/11/12	at Miami	12.	39 points	52-13	9/18/66	at N.Y. Jets	
	34 points	44-10	12/15/62	at N.Y. Titans	13.	34 points	34-0	10/9/72	OAKLAND	
13.	32 points	35-3	12/10/00	CINCINNATI		34 points	34-0	11/26/89	at Kansas City	
	32 points	35-3	10/27/91	CINCINNATI		34 points	41-7	10/23/11	HOUSTON	
	32 points	39-7	10/1/89	MIAMI		34 points	41-7	9/19/22	at Buffalo	
	•				17.	•	40-7	11/22/87	CLEVELAND	
						33 points	40-7	9/17/06	at San Diego	