KATE GUERRA Vice President of Communications & Corporate Affairs | ROBBIE BOHREN Vice President of Football Communications

DWIGHT SPRADLIN Director of Football Communications | JARED PUFFER Associate Director of Football Communications | KAYLEE CONNORS Coordinator of Football Communications

SAVANNA HOWIE Manager of Communications & Corporate Affairs | TRAVIS McDANIEL Football Communications Assistant

ASCENSION SAINT THOMAS SPORTS PARK • 460 GREAT CIRCLE ROAD • NASHVILLE, TN 37228 • 615-565-4100 • TENNESSEETITANS.COM • @TITANS

FOR IMMEDIATE RELEASE

AUGUST 19, 2024



# TITANS CONCLUDE PRESEASON SUNDAY AFTERNOON AT NEW ORLEANS

Tennessee Titans (2-0) at New Orleans Saints (1-1)

Sunday, Aug. 25, 2024 • 1 p.m. CDT • Caesars Superdome • New Orleans, La. • TV: WKRN

NASHVILLE — The Tennessee Titans conclude their preseason schedule this week with a trip to face the New Orleans Saints. Kickoff at Caesars Superdome (capacity 73,000) is scheduled for 1 p.m. CDT on Sunday, Aug. 25.

It has been less than a year since the Titans' most recent visit to the Crescent City. They opened the 2023 regular season there on Sept. 10, but the Saints prevailed by a final score of 16-15. The Saints' one trip to the end zone against the Titans defense—a 19-yard touchdown pass from **Derek Carr** to wide receiver **Rashid Shaheed**—broke a 9-9 tie in the third quarter and proved to be the difference in the contest. Despite the loss, the Titans still own a 9-7-1 advantage in the all-time series.

#### THE BROADCAST

This week's contest will be televised regionally on the Titans Preseason TV Network, including flagship WKRN-News 2 in Nashville. Play-by-play announcer **Paul Burmeister** and analyst **Charles Davis** will call the action, and **Cory Curtis** will report from the sidelines. Outside of Nashville, fans can watch the New Orleans TV broadcast live on NFL Network.

During the preseason, fans in the Nashville market are able to livestream the broadcast on their mobile devices from the Titans Mobile App (iOS and Android), as well as on desktop computers and mobile web at <a href="TennesseeTitans.com">TennesseeTitans.com</a>. Restrictions apply.

Additionally, fans outside of Nashville can access live Titans preseason games with NFL+, which offers access to out-of-market preseason games across all devices, live local and primetime regular season and postseason games (phone and tablet only), live local and national audio for every game, and more.

The Titans Radio Network and Nashville flagship 104.5 The Zone carry all Titans games across the Mid-South with the "Voice of the Titans" **Mike Keith**, analyst **Dave McGinnis**, sideline reporter **Ramon Foster**, executive producer/gameday host **Rhett Bryan** and co-host **Amie Wells**.

#### TITANS IMPROVE TO 2-0 IN PRESEASON

Last week, the Titans earned their second consecutive preseason victory at Nissan Stadium, rallying in the fourth quarter for a 16-15 win against the Seattle Seahawks. It followed a 17-13 victory against the San Francisco 49ers in **Brian Callahan's** preseason debut as a head coach.

Against the Seahawks, Titans kicker **Brayden Narveson** made three field goals in the fourth quarter. He connected from 21 yards and 59 yards before providing a walk-off 46-yarder as the clock expired.

The Titans' regular starters were held out of action on Saturday after getting a large share of the practice reps during the week in two joint sessions with the visiting Seahawks. **Malik Willis** started the contest at quarterback and completed 12 of 16 passes for 116 yards and added 30 rushing yards.

Mason Rudolph alternated with Willis and completed a 15-yard touchdown strike to Nick Westbrook-Ikhine as part of his 125-yard passing performance. He engineered three of the offense's four scoring drives, including the two-minute drive that culminated in Narveson's game-winner.

The Titans defense limited Seattle to 12 first downs and only two conversions on nine attempts on third-down (22.2 percent). Rookie outside linebacker **Jaylen Harrell**, a seventh-round pick out of Michigan, tallied two of the club's three sacks in the contest.

#### THE SAINTS

The Saints, who lost 16-10 last week at San Francisco, enter 2024 under the direction of head coach **Dennis Allen** for the third season. In 2023, they finished 9-8, losing a tiebreaker with the 9-8 Tampa Bay Buccaneers for the NFC South title.

Saints quarterback **Derek Carr** started all 17 games for the Saints in 2023, his first season with the organization after spending his first nine NFL campaigns with the Raiders. He passed for 3,878 yards and 25 touchdowns with eight interceptions, and his 97.7 passer rating was the third-best mark of his career.

In 2018, Callahan spent the season as Carr's position coach in Oakland. He helped Carr pass for a then-career-high 4,049 yards and an AFC-best 68.9 completion percentage.

### **2024 TITANS SCHEDULE**

### PRESEASON

			Result	
Day	Date	Opponent	Kickoff	Score/TV
Sat	8/10	SAN FRANCISCO	W	17-13
Sat	8/17	SEATTLE	W	16-15
Sun	8/25	at New Orleans	1 p.m.	WKRN

### **REGULAR SEASON**

Day	Date	Opponent	Kickoff	TV
Sun	9/8	at Chicago	Noon	FOX
Sun	9/15	N.Y. JETS	Noon	CBS
Sun	9/22	GREEN BAY	Noon	FOX
Mon	9/30	at Miami	6:30 p.m.	ESPN
Sun	10/6	BYE		
Sun	10/13	INDIANAPOLIS	Noon*	CBS
Sun	10/20	at Buffalo	Noon*	CBS
Sun	10/27	at Detroit	Noon*	FOX
Sun	11/3	NEW ENGLAND	Noon*	FOX
Sun	11/10	at L.A. Chargers	3:05 p.m.*	FOX
Sun	11/17	MINNESOTA	Noon*	CBS
Sun	11/24	at Houston	Noon*	CBS
Sun	12/1	at Washington	Noon*	CBS
Sun	12/8	JACKSONVILLE	Noon*	CBS
Sun	12/15	CINCINNATI	Noon*	FOX
Sun	12/22	at Indianapolis	Noon*	CBS
Sun	12/29	at Jacksonville	Noon*	CBS
Sat/Sun	1/4-5	HOUSTON	TED	TED WAY

All kickoff times Central | All games on Titans Radio
\* Time, TV subject to change

### PRESEASON AFC SOUTH STANDINGS

Team	W	L	Pct
Tennessee Titans	2	0 0	1.000
Jacksonville Jaguars	2	0 0	1.000
Houston Texans	2	1 1 0	.667
Indianapolis Colts	1	1 0	.500

<u>LAST WEEK:</u> NYG 10 at HOU 28, ARI 13 at IND 21, SEA 15 at TEN 16, TB 7 at JAX 20

THIS WEEK (CT): IND at CIN (Thu 7:00), JAX at ATL (Thu 7:15), LAR at HOU (Sat 12:00), TEN at NO (Sun 1:00)

WEEK 1 (CT): TEN at CHI (Sun 12:00), HOU at IND (Sun 12:00), JAX at MIA (Sun 12:00)

### **GAME INFORMATION**

Date of GameSunday, Aug. 25, 2024Kickoff Time1 p.m. CDT

Venue ...... Caesars Superdome
Location ...... New Orleans, La.

Surface . . . . . . . Turf Nation-M6
Capacity . . . . . . . . 73,000

### Visiting Team.....Tennessee Titans (2-0)

Tennessee Oilers)

Ownership . . . . . . . . . . Amy Adams Strunk (Controlling Owner/

Co-Chairman, Board of Directors);

Kenneth S. Adams, IV (Board of Directors Co-Chair); Barclay Adams; Susan Lewis

**President/CEO** . . . . . . . . . Burke Nihill **President/Football Operations** . Chad Brinker

**EVP/General Manager**....... Ran Carthon (since 2023) **Head Coach**....... Brian Callahan (since 2024)

Special Teams Coordinator . . . Colt Anderson

**Defensive Coordinator** . . . . . . Dennard Wilson

Offensive Coordinator. . . . . Nick Holz

**2023 NFL Offensive Rank** . . . . . 28 (Total), 17 (Rush), 29 (Pass) **2023 NFL Defensive Rank** . . . . 18 (Total), 13 (Rush), 18 (Pass)

### Home Team ......New Orleans Saints (1-1)

Website..... www.neworleanssaints.com

Franchise since . . . . . . . . . . . 1967

 Owner & CEO
 Gayle Benson

 President
 Dennis Lauscha

**Exec. VP/General Manager**.... Mickey Loomis (since 2002) **Head Coach**...... Dennis Allen (since 2022)

Offensive Coordinator...... Klint Kubiak Defensive Coordinator..... Joe Woods Asst. HC/Special Teams Coord... Darren Rizzi

### Referee.....TBA

### Television......WKRN News 2

Play-by-Play . . . . . . Paul Burmeister
Analyst . . . . . . . . . . . . Charles Davis
Sideline Reporter . . . . . . . . . . . . Cory Curtis

### TITANS PRESEASON TELEVISION AFFILIATES:

Nashville/Flagship..... WKRN Ch. 2 (ABC)

 Bowling Green, Ky.
 WNKY Ch. 40 (NBC 40.1/CBS 40.2)

 Chattanooga, Ten.
 WRCB Ch. 3 (NBC) - Aug. 17 & 25

 Huntsville, Ala.
 WHDF Ch. 15 (CW) - Aug. 10 & 17

WHNT Ch. 19 (CBS) - Aug. 25





### **SERIES AT A GLANCE**

- Overall series (regular & postseason): Titans lead 9-7-1
- Regular season series: 9-7-1
- Postseason series: None
- Total points: Titans 379, Saints 358
- Preseason series: Saints lead 15-14-1
- Current streak: One win by Saints
- Titans at home vs. Saints: 3-4-1
- Titans on the road vs. Saints: 6-3
- Longest winning streak by Titans: 4 (1996–2007)
- Longest losing streak by Titans: 3 (1981–1987)
- > Titans vs. Saints at Nissan Stadium: 2-2
- Last time at Nissan Stadium: Saints 21 at TITANS 23 (11-14-21)
- Titans vs. Saints at Caesars Superdome: 6-3
- Last Time at Caesars Superdome: Titans 15 at SAINTS 16 (9-10-23)
- First time: Saints 13 at Oilers 13 (10-3-71)
- > Brian Callahan's record vs. Saints: 0-0
- Dennis Allen's record vs. Titans: 1-1 (1-0 with Saints; 0-1 with Raiders)
- Brian Callahan's record vs. Dennis Allen: 0-0

### A TITANS VICTORY WOULD ...

- Give Brian Callahan a win in each of his first three preseason outings as a head coach.
- Feven the Titans' all-time preseason record against New Orleans at 15-15-1.
- Give the Titans a five-game winning streak in the preseason, including a 3-0 mark in 2024 and victories in their final two preseason games in 2023.

#### Radio ..... Titans Radio Network

 Flagship
 WGFX 104.5 FM-The Zone

 Streaming
 Titans Mobile App (Nashville market

only), TennesseeTitans.com (Nashville),

NFL+ (outside of Nashville) **Satellite Radio** . . . . . . Sirius 83, XM 83, SXM 83,

siriusxm.us/TitansSXM, Internet 830

Play-by-PlayMike KeithAnalystDave McGinnis

Gameday Hosts . . . . . . . . Rhett Bryan, Amie Wells

Reporter . . . . . . . . . . Ramon Foster





### **IMPORTANT DATES**

August 25 Titans visit New Orleans Saints in final preseason game.

August 27 Prior to 3 p.m. CT, clubs must reduce rosters to a maximum of 53 players on the active/inactive list.

August 28 Clubs may establish practice squads of up to 17 players,

including one international pathway player

**September 8** Titans open regular season at Chicago Bears.

September 15 Titans play home opener against New York Jets.

### **QUICK CLICKS**

#### **Titans Information**

**Latest News** 

Most Recent Press Conferences

**New Nissan Stadium Information** 

**Titans Media Guide** 

**Titans Tickets** 

**Titans in the Community** 

**Current Nissan Stadium & Game Day Information** 

**Titans Podcasts and Titans Radio** 

### **SERIES HISTORY**

The Titans and Saints have a long preseason history. In 30 meetings in the preseason, the Saints lead 15-14-1. They met every preseason from 1968-87, and only the Dallas Cowboys have played the Oilers/Titans more often in the preseason (34 games) than the Saints.

In head-to-head regular season matchups, the Titans and Saints have played a total of 17 times, with the Titans holding a 9-7-1 advantage. That includes a four-game winning streak by the Titans that was broken with a Saints victory in 2011. The last four outcomes have been split evenly, 3-3.

The Titans opened the 2023 regular season at New Orleans (Sept. 10) and fell by a final score of 16-15. Kicker **Nick Folk** provided the only scoring of the day for the Titans, connecting on five field goals. The Saints' one touchdown against the Titans defense—a 19-yard touchdown pass from **Derek Carr** to wide receiver **Rashid Shaheed**—broke a 9-9 tie in the third quarter and proved to be the difference in the contest.

While the teams are infrequent adversaries and the Saints have made only four appearances in Tennessee since the Oilers moved from Houston in 1997, the Saints visited Nissan Stadium in 2019 and 2021.

On Dec. 22, 2019, the Saints erased a 14-0 Titans lead to win 38-28, defeating a Titans team that was without running back **Derrick Henry** for the first and only time during the season. Wide receiver **Michael Thomas** caught 12 passes from **Drew Brees** for 136 yards, including a late score to seal the New Orleans victory.

On Nov. 14, 2021, the Titans hosted the Saints and earned a 23-21 victory. The Titans defense tallied four sacks—including two sacks by **Jeffery Simmons**—and stopped the Saints on a late two-point conversion that would have tied the score at 23-23. **Ryan Tannehill** passed for a touchdown and rushed for another score in the win.

The Titans played a memorable primetime game at Caesars Superdome on Monday night, Sept. 24, 2007. Titans linebacker **Keith Bulluck** recorded a career-high three interceptions, tying a franchise record, in helping the team to a 31-14 win.

The initial regular season matchup between the Saints and the then-Houston Oilers occurred in 1971, five seasons after the Saints began play as an expansion franchise in the NFL. The game resulted in a 13-13 score, one of the six ties in Oilers/Titans history.

### **MOST RECENT MATCHUPS**

#### 2015 Week 9 • Nov. 8, 2015 • TITANS 34 at Saints 28 (OT)

Marcus Mariota's fourth touchdown pass is a five-yarder to Anthony Fasano in overtime ... Mariota goes 28-of-39 for 371 yards and no interceptions ... He ties the game in the fourth quarter with a touchdown pass to Justin Hunter and two-point conversion to Delanie Walker ... The Titans force two turnovers and sack Drew Brees (28-of-39 for 387 yards) four times ... Walker registers two touchdown catches, including a 61-yarder ... The teams combine for 899 yards of offense, including 483 by the Titans.

#### 2019 Week 16 • Dec. 22, 2019 • SAINTS 38 at Titans 28

The Saints score 24 consecutive points after the Titans take a 14-0 lead in the first half ... Ryan Tannehill and Drew Brees each complete three touchdown passes without throwing an interception ... Tannehill is sacked five times ... Saints wideout Michael Thomas catches 12 passes for 136 yards and a score late in the fourth quarter to help put the game out of reach ... Thomas' touchdown is preceded by a fumble recovery by the Saints defense in its own territory on a pass from Tannehill to receiver Kalif Raymond.

#### 2021 Week 10 • Nov. 14, 2021 • Saints 21 at TITANS 23

The Titans preserve a victory by thwarting a two-point conversion by the Saints and recovering an onside kick with less than two minutes remaining ... The Titans defense records four sacks of Trevor Siemian (all in the first half), including two by Jeffery Simmons ... Ryan Tannehill rushes for a one-yard touchdown and tosses a two-yard touchdown pass to MyCole Pruitt ... The Titans recover a fumble on the opening kickoff of the second half and convert the turnover to a touchdown ... The Saints miss a pair of extra point attempts in addition to their failed two-point try ... Titans receiver Marcus Johnson leads the club with five receptions for 100 yards.

#### 2023 Week 1 • Sept. 10, 2023 • Titans 15 at SAINTS 16

In the 2023 season opener, the Saints limit the Titans to five field goals by Nick Folk ... In Derek Carr's first game with the Saints, he produces a 19-yard touchdown pass to Rashid Shaheed in the third quarter and seals the win with a late 41-yard pass to Shaheed, which allows the Saints to run out the clock ... The Saints defense intercepts three passes by Ryan Tannehill ... Titans safety Amani Hooker forces two turnovers, including a forced fumble and recovery on the opening kickoff and an interception ... Chris Olave adds eight receptions for 112 yards for New Orleans.

### **ALL-TIME SERIES RESULTS**

#### TITANS vs. SAINTS Titans lead 9-7-1

Date	Site	W/L	Score
10-3-71	Hou	Т	13-13
10-3-76	NO	W	31-26
12-10-78	NO	W	17-12
11-22-81	Hou	L	24-27
9-30-84	Hou	L	10-27
12-13-87	NO	L	10-24
10-21-90	Hou	W	23-10
9-5-93	NO	L	21-33
11-10-96	NO	W	31-14
10-17-99	NO	W	24-21
9-21-03	Ten	W	27-12
9-24-07	NO	W	31-14
12-11-11	Ten	L	17-22
11-8-15	NO	W	34-28 OT
12-22-19	Ten	L	28-38
11-14-21	Ten	W	23-21
9-10-23	NO	L	15-16
I			





### **TITANS-SAINTS: THE LAST MEETING**



### Week 1: Titans 15, Saints 16 Sunday, Sept. 10, 2023 • 12:00 p.m. CT • Caesars Superdome

**New Orleans** 



In Week 1 of the 2023 season, the Titans traveled to New Orleans to face the Saints and fell by a score of 16-15. It was a game of field goals before the Saints scored the only touchdown of the day to take the lead and the win.

The Titans took a 3-0 lead on the first possession of the game off a 50-yard field goal from K Nick Folk. Titans were able to gain possession to set up the score after S Amani Hooker forced and recovered a fumble on the opening kickoff.

The Saints responded with a field goal of their own from K Balke Grupe after stringing together a nine-play 67-yard drive to tie it at 3-3.

The Titans then turned in an 11-play, 66-yard drive that ended with another field goal by Folk, this one from 27 yards, and it was 6-3 Tennessee at the 3:07 mark of the first

After another Grupe field goal made it 6-6 midway through the second quarter, Folk added his third field goal of the game, a 31-yard kick, making it 9-6 Titans with 1:40 remaining in the first half. The seven-play 57-yard field goal drive was highlighted by a 46-yard gain by RB Derrick Henry off a screen pass from QB Ryan Tannehill.

Tennessee held a 9-6 lead going into halftime after Hooker came up with his second takeaway of the day after intercepting QB Derek Carr with 37 seconds remaining in the

S Marcus Maye intercepted Tannehill on the opening drive of the second half at the New Orleans one-yard line. The Saints drove down and settled for another filed goal by Grupe to tie it 9-9.

Later in the third quarter, the Saints made the Titans pay after Tannehill's third interception of the game, as Carr connected with WR Rashid Shaheed for a 19-yard touchdown pass to make it 16-9 with 1:23 left to play in the stanza.

The Titans then strung together a 12-play 48-yard drive highlighted by three first down completions from Tannehill that culminated in a 45-yard field goal by Folk to make

Folk made his fifth field goal of the day with 2:17 left to bring Tennessee within one. But the Titans never got the ball back, as the Saints offense converted two third-down opportunities to run out the clock and seal the victory

Tonnossoo	6	2	ň	- 6	15	
	1	2	3	4	Final	
SCORING						
opportunition to ru	ii out tiic	olook all	a ooar an	o violory.		

16

TEAM	SCORING PLAY	TIME
Titans	N.Folk 50 yd. Field Goal	1-13:40
Saints	B.Grupe 26 yd. Field Goal	1-10:18
Titans	N.Folk 27 yd. Field Goal	1-3:07
Saints	B.Grupe 33 yd. Field Goal	2-7:37
Titans	N.Folk 31 yd. Field Goal	2-1:40
Saints	B.Grupe 52 yd. Field Goal	3-9:25
Saints	R.Shaheed 19 yd. pass from D.Carr (B.Grupe kick)	3-1:23
Titans	N.Folk 45 yd. Field Goal	4-11:12
Titans	N.Folk 29 yd. Field Goal	4-2:17

Missed FGs: None Attendance: 70,024 Time of Game: 3:17 Weather: Inside Referee: Ronald Torbert

**CLICK TO WATCH HIGHLIGHTS** 



TEAM STATISTICS

	Titans	Saints
TOTAL FIRST DOWNS	16	15
THIRD DOWN EFFICIENCY	2-12-16.7%	7-16-43.8%
FOURTH DOWN EFFICIENCY	0-0-0.0%	0-0-0.0%
TOTAL NET YARDS	285	351
Plays - Avg.	59-4.8	64-5.5
NET YARDS RUSHING	104	69
Rushes - Avg.	22-4.7	27-2.6
NET YARDS PASSING	181	282
Sacks - Yards Lost	3-17	4-23
PASS ATT-COMP-INT	34-16-3	33-23-1
PUNTS - Avg.	3-35.7	5-48.2
Net Punting Average	33.7	40.8
PUNT RETURNS - Yards	4-37	2-6
KICKOFF RETURNS - Yards	0-0	5-110
INTERCEPTIONS - Yards	1-10	3-5
PENALTIES Number and Yards	6-45	7-45
FUMBLES Number and Lost	0-0	2-1
TOUCHDOWNS	0	1
EXTRA POINTS Made-Attempts	0-0	1-1
RED ZONE EFFICIENCY	0-3-0%	1-4-25%
GOAL TO GO EFFICIENCY	0-0-0%	0-1-0%
SAFETIES	0	0
GIVEAWAYS	3	2
TAKEAWAYS	2	3
TIME OF POSSESSION	31:20	28:40

TITANS STAR		ENSE		SAI		STARTERS E	DEFE	NSE	
WR 16 T. Bu	ks DL	96	D.Autry	WR	13	M.Thomas	RDE	96	C.Granderson
TE 85 C.Ok	onkwo DT	93	T.Tart	WR	12	C.Olave	DT	99	K.Saunders
TE 88 T.We	sco DT	98	J.Simmons	LT	70	T.Penning	DT	93	N.Shepherd
LT 71 A.Dil	ard DT	95	K.Peko	LG	74	J.Hurst	LDE	94	C.Jordan
LG 77 P.Sk	ronski LB	2	A.Al-Shaair	C/G	78	E.McCoy	LB	20	P.Werner
C 55 A.Bre	wer LB	50	J.Gibbens	RG	51	C.Ruiz	LB	56	D.Davis
RG 60 D.Bri	nskill OLB	58	H.Landry	RT	71	R.Ramczyk	SAM	53	Z.Baun
RT 66 C.Hu	bard CB	0	S.Murphy-Bunting	TE	83	J.Johnson	LCB	29	P.Adebo
WR 10 D.Hd	okins S	31	K.Byard	TE	87	F.Moreau	SS	6	M.Maye
QB 17 R.Ta	nehill S	37	A.Hooker	QB	4	D.Carr	FS	32	T.Mathieu
RB 22 D.He	nry CB	26	K.Fulton	RB	21	J.Williams	RCB	23	M.Lattimore

RB 22 D.He	enry	CB :	26 K.F	ulton		RB 21 J.W	illiams	RCB	23 M.I	_attim
TITAN	S INDIVII	DUAL S	STATIST	ics		SAINT	S INDIVI	DUAL S	STATIST	ics
Rushing	Att	Yds	Avg	Lg	TD	Rushing	Att	Yds	Avg	Lg
D.Henry	15	63	4.2	18	0	J.Williams	18	45	2.5	11
T.Spears	3	27	9.0	17	0	R.Shaheed	2	11	5.5	6
T.Burks	1	9	9.0	9	0	T.Jones	1	5	5.0	5
R.Tannehill	3	5	1.7	2	0	D.Carr	3	4	1.3	7
Total	22	104	4.7	18	0	T.Hill	3	4	1.3	4

Passing	Att	Cn	np	Yds	TD	Lg	IN	Rt
R.Tannehill	34		16	198	0	46	3	28.8
Total	34		16	198	0	46	3	28.8
Receiving		No	•	Yds	Avg	1	Lg	TD
D.Hopkins		7		65	9.3	3	16	0
N.Westbrook-lkh	nine	4		58	14.5	5	24	0
D.Henry		2		56	28.0	)	46	0
T.Burks		2		18	9.0	)	14	0
T.Spears		1		1	1.0	)	1	0
Total		16		198	12.4	1	46	0
Interceptions		No	•	Yds	Avg	1	Lg	TD
A.Hooker		1		10	10.0	)	10	0
Total		1		10	10.0	)	10	0
				_				

Leading Tacklers (Press Box Totals) K.Byard 9-6-3; E.Molden 8-6-2; J.Gibbens 7-6-1

Sacks: D.Autry 1.5; A.Key 1.5; J.Simmons 1 FF: S.Murphy-Bunting 1; A.Hooker 1 FR: A. Hooker 1

87	F.Moreau	SS	6	M.Maye
4	D.Carr	FS	32	T.Mathieu
21	J.Williams	RCB	23	M.Lattimore

Rushing		Att	Yds	Avg		Lg	TD
J.Williams		18	45	2.5		11	0
R.Shaheed		2	11	5.5		6	0
T.Jones		1	5	5.0		5	0
D.Carr		3	4	1.3		7	0
T.Hill		3	4	1.3		4	0
Total		27	69	2.6		11	0
Passing	Att	Cmp	Yds	TD	Lg	IN	Rt
D.Carr	33	23	305	1	45	1	96.1

Total	33	23	305	1	45	1	96.1
Receiving	No	)	Yds	Avg		Lg	TD
C.Olave	3	3	112	14.0		45	0
R.Shaheed		5	89	17.8		41	1
M.Thomas	į	5	61	12.2		25	0
J.Johnson	;	3	36	12.0		27	0
J.Williams	2	2	7	3.5		5	0
Total	23	3	305	13.3		45	1

Interceptions	No	Yds	Avg	Lg	TD
M.Maye	1	5	5.0	5	0
M.Lattimore	1	0	0.0	0	0
P.Adebo	1	0	0.0	0	0
Total	3	5	1.7	5	0

**Leading Tacklers (Press Box Totals)** 

D.Davis 10-9-1; P. Werner 8-3-5

Sacks: C.Granderson 1.5; P. Werner 0.5; C.Jordan 0.5: B.Bresee 0.5

FF: None FR: None





### **2023 TALE OF THE TAPE**

OFFENSE	Tenn.	N.O.	NFL/Avg
GAMES (Won-Lost)	6-11	9-8	
FIRST DOWNS	298	337	327.4
Rushing	103 158	112 199	109.5 188.4
Passing Penalty	37	26	29.5
YDS GAINED (tot)	4913	5732	5636.9
Avg per Game	289.0	337.2	331.6
RUSHING (net)	1846	1742	1915.2
Avg per Game	108.6	102.5	112.7
Rushes	444	480	456.4
Yards per Rush	4.2	3.6	4.2
PASSING (net)	3067	3990	3721.7
Avg per Game Passes Att.	180.4 494	234.7 606	218.9 572.3
Completed	304	406	369.0
Pct Completed	61.5	67.0	64.5
Yards Gained	3512	4225	4017.7
Sacked	64	35	44.1
Yards Lost	445	235	296.0
Had intercepted	11	11	13.4
Yards Opp Ret Opp TDs on Int	101 1	181 2	170.2 1.4
PUNTS	80	75	70.7
Avg Yards	50.1	43.0	47.3
PUNT RETURNS	42	32	30.5
Avg Return	7.9	12.3	9.6
Returned for TD	0	-1	0.3
KICKOFF RETURNS	18	22	18.3
Avg Return	20.7 0	21.2 0	23.0 0.1
Returned for TD PENALTIES	110	96	97.1
Yards Penalized	882	846	800.6
FUMBLES BY	19	13	20.3
Fumbles Lost	9	7	9.5
Opp Fumbles	19	16	20.3
Opp Fum Lost	8	11	9.5
POSS. TIME (avg)	29:14	31:10	
TOUCHDOWNS Rushing	31 16	44 13	40.7 14.7
Passing	14	28	23.6
	AND THE PERSON IN COMMENCE		
Returns	14	3	2.4
	DOMESTIC CONTRACTOR OF THE SECOND		
Returns EXTRA-PT KICKS 2-PT CONVERSIONS	1 28/30 1/1	3 40/40 4/4	2.4 96% 55%
Returns EXTRA-PT KICKS 2-PT CONVERSIONS FIELD GOALS/FGA	1 28/30 1/1 29/30	3 40/40 4/4 30/37	2.4 96% 55% 28/33
Returns EXTRA-PT KICKS 2-PT CONVERSIONS	1 28/30 1/1	3 40/40 4/4	2.4 96% 55%
Returns EXTRA-PT KICKS 2-PT CONVERSIONS FIELD GOALS/FGA POINTS SCORED	1 28/30 1/1 29/30 305	3 40/40 4/4 30/37 402	2.4 96% 55% 28/33 370.1
Returns EXTRA-PT KICKS 2-PT CONVERSIONS FIELD GOALS/FGA POINTS SCORED  DEFENSE POINTS ALLOWED	1 28/30 1/1 29/30	3 40/40 4/4 30/37	2.4 96% 55% 28/33 370.1
Returns EXTRA-PT KICKS 2-PT CONVERSIONS FIELD GOALS/FGA POINTS SCORED  DEFENSE	1 28/30 1/1 29/30 305 Tenn. 367 334	3 40/40 4/4 30/37 402 N.O.	2.4 96% 55% 28/33 370.1 NFL/Avg
Returns EXTRA-PT KICKS 2-PT CONVERSIONS FIELD GOALS/FGA POINTS SCORED  DEFENSE POINTS ALLOWED OPP FIRST DOWNS Rushing	1 28/30 1/1 29/30 305 Tenn. 367 334 103	3 40/40 4/4 30/37 402 N.O. 327 300 100	2.4 96% 55% 28/33 370.1 NFL/Avg 370.1 327.4 109.5
Returns EXTRA-PT KICKS 2-PT CONVERSIONS FIELD GOALS/FGA POINTS SCORED  DEFENSE POINTS ALLOWED OPP FIRST DOWNS Rushing Passing	1 28/30 1/1 29/30 305 Tenn. 367 334 103 189	3 40/40 4/4 30/37 402 N.O. 327 300 100 167	2.4 96% 55% 28/33 370.1 NFL/Avg 370.1 327.4 109.5 188.4
Returns EXTRA-PT KICKS 2-PT CONVERSIONS FIELD GOALS/FGA POINTS SCORED  DEFENSE POINTS ALLOWED OPP FIRST DOWNS Rushing Passing Penalty	1 28/30 1/1 29/30 305 Tenn. 367 334 103 189 42	3 40/40 4/4 30/37 402 N.O. 327 300 100 167 33	2.4 96% 55% 28/33 370.1 NFL/Avg 370.1 327.4 109.5 188.4 29.5
Returns EXTRA-PT KICKS 2-PT CONVERSIONS FIELD GOALS/FGA POINTS SCORED  DEFENSE POINTS ALLOWED OPP FIRST DOWNS Rushing Passing Penalty OPP YARDS GAINED	1 28/30 1/1 29/30 305 Tenn. 367 334 103 189 42 5697	3 40/40 4/4 30/37 402 N.O. 327 300 100 167 33 5562	2.4 96% 55% 28/33 370.1 NFL/Avg 370.1 327.4 109.5 188.4 29.5 5636.9
Returns EXTRA-PT KICKS 2-PT CONVERSIONS FIELD GOALS/FGA POINTS SCORED  DEFENSE POINTS ALLOWED OPP FIRST DOWNS Rushing Passing Penalty OPP YARDS GAINED Avg per Game	1 28/30 1/1 29/30 305 Tenn. 367 334 103 189 42	3 40/40 4/4 30/37 402 N.O. 327 300 100 167 33	2.4 96% 55% 28/33 370.1 NFL/Avg 370.1 327.4 109.5 188.4 29.5
Returns EXTRA-PT KICKS 2-PT CONVERSIONS FIELD GOALS/FGA POINTS SCORED  DEFENSE POINTS ALLOWED OPP FIRST DOWNS Rushing Passing Penalty OPP YARDS GAINED	1 28/30 1/1 29/30 305 Tenn. 367 334 103 189 42 5697 335.1	3 40/40 4/4 30/37 402 N.O. 327 300 100 167 33 5562 327.2	2.4 96% 55% 28/33 370.1 NFL/Avg 370.1 327.4 109.5 188.4 29.5 5636.9 331.6
Returns EXTRA-PT KICKS 2-PT CONVERSIONS FIELD GOALS/FGA POINTS SCORED  DEFENSE POINTS ALLOWED OPP FIRST DOWNS Rushing Passing Penalty OPP YARDS GAINED Avg per Game OPP RUSHING(net) Avg per Game Rushes	1 28/30 1/1 29/30 305 Tenn. 367 334 103 189 42 5697 335.1 1831 107.7 480	3 40/40 4/4 30/37 402 N.O. 327 300 100 167 33 5562 327,2 2038 119,9 462	2.4 96% 55% 28/33 370.1 NFL/Avg 370.1 327.4 109.5 188.4 29.5 5636.9 331.6 1915.2 112.7 456.4
Returns EXTRA-PT KICKS 2-PT CONVERSIONS FIELD GOALS/FGA POINTS SCORED  DEFENSE POINTS ALLOWED OPP FIRST DOWNS Rushing Passing Penalty OPP YARDS GAINED Avg per Game OPP RUSHING(net) Avg per Game Rushes Yards per Rush	1 28/30 1/1 29/30 305 Tenn. 367 334 103 189 42 5697 335.1 1831 107.7 480 3.8	3 40/40 4/4 30/37 402 N.O. 327 300 100 167 33 5562 327.2 2038 119.9 462 4.4	2.4 96% 55% 28/33 370.1 NFL/Avg 370.1 327.4 109.5 188.4 29.5 5636.9 331.6 1915.2 112.7 456.4 4.2
Returns EXTRA-PT KICKS 2-PT CONVERSIONS FIELD GOALS/FGA POINTS SCORED  DEFENSE POINTS ALLOWED OPP FIRST DOWNS Rushing Passing Penalty OPP YARDS GAINED Avg per Game OPP RUSHING(net) Avg per Game Rushes Yards per Rush OPP PASSING(net)	1 28/30 1/1 29/30 305 Tenn. 367 334 103 189 42 5697 335.1 1831 107.7 480 3.8 3866	3 40/40 4/4 30/37 402 N.O. 327 300 100 167 33 5562 327.2 2038 119.9 462 4.4 3524	2.4 96% 55% 28/33 370.1 NFL/Avg 370.1 327.4 109.5 188.4 29.5 5636.9 331.6 1915.2 112.7 456.4 4.2 3721.7
Returns EXTRA-PT KICKS 2-PT CONVERSIONS FIELD GOALS/FGA POINTS SCORED  DEFENSE POINTS ALLOWED OPP FIRST DOWNS Rushing Passing Penalty OPP YARDS GAINED Avg per Game OPP RUSHING(net) Avg per Game Rushes Yards per Rush OPP PASSING(net) Avg per Game	1 28/30 1/1 29/30 305 Tenn. 367 334 103 189 42 5697 335.1 1831 107.7 480 3.8 3866 227.4	3 40/40 4/4 30/37 402 N.O. 327 300 100 167 33 5562 327.2 2038 119.9 462 4.4 3524 207.3	2.4 96% 55% 28/33 370.1 NFL/Avg 370.1 327.4 109.5 188.4 29.5 5636.9 331.6 1915.2 112.7 456.4 4.2 3721.7 218.9
Returns EXTRA-PT KICKS 2-PT CONVERSIONS FIELD GOALS/FGA POINTS SCORED  DEFENSE POINTS ALLOWED OPP FIRST DOWNS Rushing Passing Penalty OPP YARDS GAINED Avg per Game OPP RUSHING(net) Avg per Game Rushes Yards per Rush OPP PASSING(net) Avg per Game Passes Att.	1 28/30 1/1 29/30 305 Tenn. 367 334 103 42 5697 335.1 1831 107.7 480 3.8 3866 227.4 571	3 40/40 4/4 30/37 402 N.O. 327 300 100 167 33 5562 327.2 2038 119.9 462 4.4 3524 207.3 558	2.4 96% 55% 28/33 370.1 NFL/Avg 370.1 327.4 109.5 188.4 29.5 5636.9 331.6 1915.2 112.7 456.4 4.2 3721.7 218.9 572.3
Returns EXTRA-PT KICKS 2-PT CONVERSIONS FIELD GOALS/FGA POINTS SCORED  DEFENSE POINTS ALLOWED OPP FIRST DOWNS Rushing Passing Penalty OPP YARDS GAINED Avg per Game OPP RUSHING(net) Avg per Game Rushes Yards per Rush OPP PASSING(net) Avg per Game Passes Att. Completed	1 28/30 1/1 29/30 305 Tenn. 367 334 103 189 42 5697 335.1 1831 107.7 480 3.8 3866 227.4	3 40/40 4/4 30/37 402 N.O. 327 300 100 167 33 5562 327.2 2038 119.9 462 4.4 3524 207.3	2.4 96% 55% 28/33 370.1 NFL/Avg 370.1 327.4 109.5 188.4 29.5 5636.9 331.6 1915.2 112.7 456.4 4.2 3721.7 218.9
Returns EXTRA-PT KICKS 2-PT CONVERSIONS FIELD GOALS/FGA POINTS SCORED  DEFENSE POINTS ALLOWED OPP FIRST DOWNS Rushing Passing Penalty OPP YARDS GAINED Avg per Game OPP RUSHING(net) Avg per Game Rushes Yards per Rush OPP PASSING(net) Avg per Game Passes Att.	1 28/30 1/1 29/30 305 Tenn. 367 334 103 189 42 5697 335.1 1831 107.7 480 3.8 3866 227.4 571 387	3 40/40 4/4 30/37 402 N.O. 327 300 100 167 33 5562 327.2 2038 119.9 462 4.4 3524 207.3 558 333	2.4 96% 55% 28/33 370.1 NFL/Avg 370.1 327.4 109.5 188.4 29.5 5636.9 331.6 1915.2 112.7 456.4 4.2 3721.7 218.9 572.3 369.0
Returns EXTRA-PT KICKS 2-PT CONVERSIONS FIELD GOALS/FGA POINTS SCORED  DEFENSE POINTS ALLOWED OPP FIRST DOWNS Rushing Passing Penalty OPP YARDS GAINED Avg per Game OPP RUSHING(net) Avg per Game Rushes Yards per Rush OPP PASSING(net) Avg per Game Passes Att. Completed Pct Completed Sacked Yards Lost	1 28/30 1/1 29/30 305 Tenn. 367 334 103 189 42 5697 335.1 1831 107.7 480 3.8 3866 227.4 571 387 67.8 45 315	3 40/40 4/4 30/37 402 N.O. 327 300 100 167 33 5562 327.2 2038 119.9 462 4.4 3524 207.3 558 333 59.7 34 244	2.4 96% 55% 28/33 370.1 370.1 327.4 109.5 188.4 29.5 5636.9 331.6 1915.2 112.7 456.4 4.2 3721.7 218.9 572.3 369.0 64.5 44.1 296.0
Returns EXTRA-PT KICKS 2-PT CONVERSIONS FIELD GOALS/FGA POINTS SCORED  DEFENSE POINTS ALLOWED OPP FIRST DOWNS Rushing Passing Penalty OPP YARDS GAINED Avg per Game OPP RUSHING(net) Avg per Game Rushes Yards per Rush OPP PASSING(net) Avg per Game Passes Att. Completed Pct Completed Sacked Yards Lost INTERCEPTED BY	1 28/30 1/1 29/30 305 Tenn. 367 334 103 189 42 5697 335.1 1831 107.7 480 3.8 3866 227.4 571 387 67.8 45 315 6	3 40/40 4/4 30/37 402 N.O. 327 300 100 167 33 5562 327.2 2038 119.9 462 4.4 3524 207.3 558 333 59.7 244 18	2.4 96% 55% 28/33 370.1 NFL/Avg 370.1 327.4 109.5 188.4 29.5 5636.9 331.6 1915.2 112.7 456.4 4.2 3721.7 218.9 572.3 369.0 64.5 44.1 296.0 13.4
Returns EXTRA-PT KICKS 2-PT CONVERSIONS FIELD GOALS/FGA POINTS SCORED  DEFENSE POINTS ALLOWED OPP FIRST DOWNS Rushing Passing Penalty OPP YARDS GAINED Avg per Game OPP RUSHING(net) Avg per Game Rushes Yards per Rush OPP PASSING(net) Avg per Game Passes Att. Completed Pct Completed Sacked Yards Lost INTERCEPTED BY Yards Returned	1 28/30 1/1 29/30 305 Tenn. 367 334 103 189 42 5697 335.1 1831 107.7 480 3.8 38.66 227.4 571 387 67.8 45 315 6 86	3 40/40 4/4 30/37 402 N.O. 327 300 100 167 33 5562 327.2 2038 119.9 462 4.4 207.3 558 333 59.7 344 18	2.4 96% 55% 28/33 370.1 370.1 327.4 109.5 188.4 29.5 5636.9 331.6 1915.2 112.7 456.4 4.2 3721.7 218.9 572.3 369.0 64.5 44.1 296.0 13.4 170.2
Returns EXTRA-PT KICKS 2-PT CONVERSIONS FIELD GOALS/FGA POINTS SCORED  DEFENSE POINTS ALLOWED OPP FIRST DOWNS Rushing Passing Penalty OPP YARDS GAINED Avg per Game OPP RUSHING(net) Avg per Game Rushes Yards per Rush OPP PASSING(net) Avg per Game Passes Att. Completed Pct Completed Sacked Yards Lost INTERCEPTED BY Yards Returned Returned for TD	1 28/30 1/1 29/30 305 Tenn. 367 334 103 189 42 5697 335.1 1831 107.7 480 3.8 3866 227.4 571 387 67.8 45 315 6 86 1	3 40/40 4/4 30/37 402 N.O. 327 300 100 167 33 5562 327.2 2038 119.9 462 4.4 207.3 558 333 59.7 34 244 185 1	2.4 96% 55% 28/33 370.1 370.1 327.4 109.5 188.4 29.5 5636.9 331.6 1915.2 112.7 456.4 4.2 3721.7 218.9 572.3 369.0 64.5 44.1 296.0 13.4 170.2 1.4
Returns EXTRA-PT KICKS 2-PT CONVERSIONS FIELD GOALS/FGA POINTS SCORED  DEFENSE POINTS ALLOWED OPP FIRST DOWNS Rushing Passing Penalty OPP VARDS GAINED Avg per Game OPP RUSHING(net) Avg per Game Rushes Yards per Rush OPP PASSING(net) Avg per Game Passes Att. Completed Pct Completed Sacked Yards Lost INTERCEPTED BY Yards Returned Returned for TD OPP PUNT RETURNS	1 28/30 1/1 29/30 305 Tenn. 367 334 103 189 42 5697 335.1 1831 107.7 480 3.8 3866 227.4 571 387 67.8 45 315 6 86 1 29	3 40/40 4/4 30/37 402 N.O. 327 300 100 167 33 5562 327.2 2038 119.9 462 4.4 3524 207.3 558 333 59.7 34 244 185 1 29	2.4 96% 55% 28/33 370.1 370.1 327.4 109.5 188.4 29.5 5636.9 331.6 1915.2 112.7 456.4 4.2 3721.7 218.9 572.3 369.0 64.5 44.1 296.0 13.4 170.2 1.4 30.5
Returns EXTRA-PT KICKS 2-PT CONVERSIONS FIELD GOALS/FGA POINTS SCORED  DEFENSE POINTS ALLOWED OPP FIRST DOWNS Rushing Passing Penalty OPP YARDS GAINED Avg per Game OPP RUSHING(net) Avg per Game Rushes Yards per Rush OPP PASSING(net) Avg per Game Passes Att. Completed Pct Completed Sacked Yards Lost INTERCEPTED BY Yards Returned Returned for TD OPP PUNT RETURNS Avg return	1 28/30 1/1 29/30 305 Tenn. 367 334 103 189 42 5697 335.1 1831 107.7 480 3.8 3866 227.4 571 387 67.8 45 315 6 86 1 29 11.3	3 40/40 4/4 30/37 402 N.O. 327 300 100 167 33 5562 2038 119.9 462 4.4 3524 207.3 558 333 59.7 34 244 18 185 1 29 5.6	2.4 96% 55% 28/33 370.1 370.1 327.4 109.5 188.4 29.5 5636.9 331.6 1915.2 112.7 456.4 4.2 3721.7 218.9 572.3 369.0 64.5 44.1 296.0 13.4 170.2 1.4 30.5 9.6
Returns EXTRA-PT KICKS 2-PT CONVERSIONS FIELD GOALS/FGA POINTS SCORED  DEFENSE POINTS ALLOWED OPP FIRST DOWNS Rushing Passing Penalty OPP VARDS GAINED Avg per Game OPP RUSHING(net) Avg per Game Rushes Yards per Rush OPP PASSING(net) Avg per Game Passes Att. Completed Pct Completed Sacked Yards Lost INTERCEPTED BY Yards Returned Returned for TD OPP PUNT RETURNS	1 28/30 1/1 29/30 305 Tenn. 367 334 103 189 42 5697 335.1 1831 107.7 480 3.8 3866 227.4 571 387 67.8 45 315 6 86 1 29	3 40/40 4/4 30/37 402 N.O. 327 300 100 167 33 5562 327.2 2038 119.9 462 4.4 3524 207.3 558 333 59.7 34 244 185 1 29	2.4 96% 55% 28/33 370.1 370.1 327.4 109.5 188.4 29.5 5636.9 331.6 1915.2 112.7 456.4 4.2 3721.7 218.9 572.3 369.0 64.5 44.1 296.0 13.4 170.2 1.4 30.5
Returns EXTRA-PT KICKS 2-PT CONVERSIONS FIELD GOALS/FGA POINTS SCORED  DEFENSE POINTS ALLOWED OPP FIRST DOWNS Rushing Passing Penalty OPP YARDS GAINED Avg per Game OPP RUSHING(net) Avg per Game Rushes Yards per Rush OPP PASSING(net) Avg per Game Passes Att. Completed Pct Completed Sacked Yards Lost INTERCEPTED BY Yards Returned Returned for TD OPP PUNT RETURNS Avg return OPP KICKOFF RET	1 28/30 1/1 29/30 305 Tenn. 367 334 103 189 42 5697 335.1 1831 107.7 480 3.8 38.66 227.4 571 387 67.8 45 315 6 86 1 29 11.3 35 23.3 35 23.3 33	3 40/40 4/4 30/37 402 N.O. 327 300 100 167 33 5562 2038 119.9 462 4.4 3524 207.3 558 333 59.7 34 244 18 185 1 29 5.6 12	2.4 96% 55% 28/33 370.1 370.1 327.4 109.5 188.4 29.5 5636.9 331.6 1915.2 112.7 456.4 4.2 3721.7 218.9 572.3 369.0 64.5 44.1 296.0 13.4 170.2 1.4 30.5 9.6 18.3
Returns EXTRA-PT KICKS 2-PT CONVERSIONS FIELD GOALS/FGA POINTS SCORED  DEFENSE POINTS ALLOWED OPP FIRST DOWNS Rushing Passing Penalty OPP YARDS GAINED Avg per Game OPP RUSHING(net) Avg per Game Rushes Yards per Rush OPP PASSING(net) Avg per Game Passes Att. Completed Pct Completed Sacked Yards Lost INTERCEPTED BY Yards Returned Returned for TD OPP PUNT RETURNS Avg return OPP KICKOFF RET Avg return OPP TOUCHDOWNS Rushing	1 28/30 1/1 29/30 305 Tenn. 367 334 103 189 42 5697 335.1 1831 107.7 480 3.8 38.66 227.4 571 387 67.8 45 315 6 86 1 29 11.3 35 23.3 35 23.3 33 10	3 40/40 4/4 30/37 402 N.O. 327 300 100 167 33 5562 327.2 2038 119.9 462 4.4 207.3 558 333 59.7 34 244 185 1 29 5.6 12 18.8 34 10	2.4 96% 55% 28/33 370.1 370.1 327.4 109.5 188.4 29.5 5636.9 331.6 1915.2 112.7 456.4 4.2 3721.7 218.9 572.3 369.0 64.5 44.1 296.0 13.4 170.2 1.4 30.5 9.6 18.3 23.0 40.7 14.7
Returns EXTRA-PT KICKS 2-PT CONVERSIONS FIELD GOALS/FGA POINTS SCORED  DEFENSE POINTS ALLOWED OPP FIRST DOWNS Rushing Passing Penalty OPP YARDS GAINED Avg per Game OPP RUSHING(net) Avg per Game Rushes Yards per Rush OPP PASSING(net) Avg per Game Passes Att. Completed Pct Completed Sacked Yards Lost INTERCEPTED BY Yards Returned Returned for TD OPP PUNT RETURNS Avg return OPP KICKOFF RET Avg return OPP TOUCHDOWNS Rushing Passing	1 28/30 1/1 29/30 305 Tenn. 367 334 103 189 42 5697 335.1 1831 107.7 480 3.8 3866 227.4 571 387 67.8 45 315 6 86 1 29 11.3 35 23.3 33 10 20	3 40/40 4/4 30/37 402 N.O. 327 300 100 167 33 55562 327.2 2038 119.9 462 4.4 207.3 558 333 59.7 34 244 185 1 29 5.6 12 12 18.8 34 10 22	2.4 96% 55% 28/33 370.1 370.1 327.4 109.5 188.4 29.5 5636.9 331.6 1915.2 112.7 456.4 4.2 3721.7 218.9 572.3 369.0 64.5 44.1 29.6 13.4 170.2 1.4 30.5 9.6 18.3 23.0 40.7 14.7 23.6
Returns EXTRA-PT KICKS 2-PT CONVERSIONS FIELD GOALS/FGA POINTS SCORED  DEFENSE POINTS ALLOWED OPP FIRST DOWNS Rushing Passing Penalty OPP YARDS GAINED Avg per Game OPP RUSHING(net) Avg per Game Rushes Yards per Rush OPP PASSING(net) Avg per Game Passes Att. Completed Pct Completed Sacked Yards Lost INTERCEPTED BY Yards Returned Returned for TD OPP PUNT RETURNS Avg return OPP KICKOFF RET Avg return OPP TOUCHDOWNS Rushing	1 28/30 1/1 29/30 305 Tenn. 367 334 103 189 42 5697 335.1 1831 107.7 480 3.8 38.66 227.4 571 387 67.8 45 315 6 86 1 29 11.3 35 23.3 35 23.3 33 10	3 40/40 4/4 30/37 402 N.O. 327 300 100 167 33 5562 327.2 2038 119.9 462 4.4 207.3 558 333 59.7 34 244 185 1 29 5.6 12 18.8 34 10	2.4 96% 55% 28/33 370.1 370.1 327.4 109.5 188.4 29.5 5636.9 331.6 1915.2 112.7 456.4 4.2 3721.7 218.9 572.3 369.0 64.5 44.1 296.0 13.4 170.2 1.4 30.5 9.6 18.3 23.0 40.7 14.7

## 2024 SCHEDULE & RESULTS

#### PRESEASON

Date	Opponent	W/L	Score
08/10	San Francisco	W	17-13
08/17	Seattle	W	16-15
08/25	at New Orleans		

### **REGULAR SEASON**

Date	Opponent	W/L	Score
09/08	at Chicago		
09/15	N.Y. Jets		
09/22	Green Bay		
09/30	at Miami		
10/13	Indianapolis		
10/20	at Buffalo		
10/27	at Detroit		
11/03	New England		
11/10	at L.A. Chargers		
11/17	Minnesota		
11/24	at Houston		
12/01	at Washington		
12/08	Jacksonville		
12/15	Cincinnati		
12/22	at Indianapolis		
12/29	at Jacksonville		
TBD	Houston		

## PRESEASON

-14
-16

REGULAR SEASON						
Date	Opponent	W/L	Score			
09/08	Carolina					
09/15	at Dallas					
09/22	Philadelphia					
09/29	at Atlanta					
10/07	at Kansas City					
10/13	Tampa Bay					
10/17	Denver					
10/27	at L.A. Chargers					
11/03	at Carolina					
11/10	Atlanta					
11/17	Cleveland					
12/01	L.A. Rams					
12/08	at N.Y. Giants					
12/15	Washington					
12/23	at Green Bay					
12/29	Las Vegas					
TBD	at Tampa Bay					

2023 REGULAR SEASON INDIVIDUAL LEADERS											
Passing		Att	Cmp	Yds	Pct	Y/Att	TD	Int	Lg	Sack/Lost	Rt
Titans	W. Levis	255	149	1,808	58.4	7.1	8	4	61t	28/185	84.
	R. Tannehill	230	149	1,616	64.8	7.0	4	7	70	32/230	78.
Saints	D. Carr	548	375	3,878	68.4	7.1	25	8	58t	31/218	97.
Rushing		No.	Yds	Avg	Long	TD					
Titans	D. Henry	280	1,167	4.2	69	12					
	T. Spears	100	453	4.5	23	2					
Saints	A. Kamara	180	694	3.9	17	5					
	T. Hill	81	401	5.0	27	4					
Receiving		No.	Yds	Avg	Long	TD					
Titans	D. Hopkins	75	1,057	14.1	61t	7					
	C. Okonkwo	54	528	9.8	39	1					
	T. Spears	52	385	7.4	48	1					
	N. Westbrook-lkh	ine 28	370	13.2	33t	3					
Saints	C. Olave	87	1123	12.9	51	5					
	A. Kamara	75	466	6.2	25	1					
	R. Shaheed	46	719	15.6	58t	5					
Interceptio	ns	No.	Yds	Avg	Long	TD					
Titans	S. Murphy-Bun	ting 2	12	6.0	10	0					
Saints	T. Mathieu	4	122	30.5	74	1					
	P. Adebo	4	32	8.0	27	0					
Punting		No.	Yds	Avg	Net	ТВ	In	Lg	В		
Titans	R. Stonehouse	53	2,812	53.1	43.9	10	28	74	1		
Saints	L. Hedley	75	3,224	43.0	39.7	4	31	62	0		
Punt Retur	ns	No.	FC	Yds	Avg	Lg	TD				
Titans	E. Garror	21	5	159	7.6	15	0				
Saints	R. Shaheed	25	23	339	13.6	76t	1				
Kickoff Ret	turns	No.	Yds	Avg	Lg	TD					
Titans	T. Spears	13	270	20.8	33	0					
Saints	R. Shaheed	18	384	21.3	28	0					
Scoring/Ki	ckers	PAT	FG	Pts							
Titans	N. Folk	28/30	29/30	115							
Saints	B. Grupe	40/40	30/37	130							
Sacks		Tot									
Titans	D. Autry	11.5									
Saints	C. Granderson	8.5									
Tackles		Tot	Solo	Asst							
Titans	A. Al-Shaair	163	84	79							
Saints	D. Davis	121	74	47							



### 2023 INDIVIDUAL NFL RANKINGS

(qualifiers only, where applicable)

Category	Team	Player	Stat	NFL Rank
Passer Rating	Titans	Will Levis	84.2	24
	Saints	Derek Carr	97.7	10
Passing Yards	Titans	Will Levis	1,808	31
	Saints	Derek Carr	3,878	13
Passing TDs	Titans	Will Levis	8	31t
	Saints	Derek Carr	25	10
Rushing Yards	Titans	Derrick Henry	1,167	2
	Saints	Alvin Kamara	694	33
<b>Rushing Average</b>	Titans	Derrick Henry	4.2	21
	Saints	Alvin Kamara	3.9	35t
Rushing TDs	Titans	Derrick Henry	12	7t
	Saints	Alvin Kamara	5	35t
Receptions	Titans	DeAndre Hopkins	75	31t
	Saints	Chris Olave	87	17
<b>Receiving Yards</b>	Titans	DeAndre Hopkins	1,057	21
	Saints	Chris Olave	1,123	17
Receiving TDs	Titans	DeAndre Hopkins	7	18t
	Saints	C. Olave, R. Shaheed	5	35t
Sacks	Titans	Denico Autry	11.5	12t
	Saints	Carl Granderson	8.5	33t
Interceptions	Titans	Sean Murphy-Buntin	g 2	44t
	Saints	T. Mathieu, P. Adebo	4	<b>7</b> t

### **2023 SITUATIONAL RECORDS**

TENNESS	EE TITANS	NEW ORLEANS SAINTS			
Total	6 - 11	Total	9 - 8		
Home	5 - 4	Home	5 - 3		
Away	1 - 7	Away	4 - 5		
Grass	1 - 4	Grass	1 - 1		
Turf	5 - 7	Turf	8 - 7		
AFC	4 - 8	AFC	3 - 2		
NFC	2 - 3	NFC	6 - 6		
In Division	1 - 5	In Division	4 - 2		
Out Division	5 - 6	Out Division	5 - 6		
Indoor	0 - 2	Indoor	6 - 6		
Outdoor	6 - 9	Outdoor	3 - 2		
January	1 - 0	January	1 - 0		
September	1 - 2	September	2 - 1		
October	2 - 2	October	2 - 3		
November	1 - 3	November	1 - 2		
December	1 - 4	December	3 - 2		
Sunday	5 - 10	Sunday	8 - 6		
Monday	1 - 0	Monday	1 - 0		
Thursday	0 - 1	Thursday	0 - 2		

### **NOTABLE PERFORMANCES VS. THE SAINTS**

#### S JAMAL ADAMS

On 12/17/17 at New Orleans, Adams collected eight tackles and his first career forced fumble, which was recovered by the Jets.

#### **CB CHIDOBE AWUZIE**

On 9/29/19 at New Orleans, Awuzie registered six tackles and picked off Teddy Bridgewater for his third career interception.

#### **K NICK FOLK**

- On 11/3/13 against New Orleans, Folk posted a season-high 14 points on four field goals and two extra points in the win for the New York Jets, earning him AFC special Teams Player of the Week for his efforts.
- On 9/10/23 at New Orleans, Folk made his Titans debut and connected on all five of his field goals, which tied his career mark.

#### S AMANI HOOKER

On 9/10/23 at New Orleans, Hooker started at safety and notched four tackles, an interception, another pass defensed and a stop for loss. Registered a forced fumble and fumble recovery on the opening kickoff to give the Titans the ball at the Saints' 24-yard line.

#### WR Deandre Hopkins

- In four career games against the Saints, Hopkins has recorded 30 receptions for 315 yards and two touchdowns.
- On 9/9/19 at New Orleans, Hopkins led the Texans with 111 receiving yards and two touchdowns on eight catches.
- On 10/20/22 against New Orleans, Hopkins led the Cardinals with 10 receptions for 103 yards.

#### **OLB ARDEN KEY**

On 9/10/23 at New Orleans, Key made his Titans debut and notched four tackles, 1.5 sacks and a pass defensed to go along with a team-best and career-high 11 quarterback pressures.

#### **RB TONY POLLARD**

On 12/2/21 at New Orleans, Pollard had a career-long 58-yard scoring jaunt, finishing with 71 yards on seven carries, catching two passes for three yards and returning one kick for 22 yards.

### WR CALVIN RIDLEY

- In seven career games against the Saints, Ridley has recorded 37 receptions for 561 yards and four touchdowns.
- On 9/23/18 against New Orleans, Ridley tallied seven catches for 146 yards and a career-high three touchdowns, including a career-long 75-score. He became the first Falcons rookie to record three receiving touchdowns in a game.
- On 12/6/20 against New Orleans, Ridley had five receptions for 108 yards.

#### **CB L'JARIUS SNEED**

On 12/20/20 at New Orleans, Sneed collected three tackles, an interception, three passes defensed and his first career sack.

THIS W	IEEK'S NFL S All Times Centra		JLE
Thursday, Aug.	<u>22</u>		
Indianapolis	at Cincinnati	7:00 Pr	ime Video
Chicago	at Kansas City	7:20	
Friday, Aug. 23			
Jacksonville	at Atlanta	6:00	
San Francisco	at Las Vegas	9:00	
Miami	at Tampa Bay	6:30	
Saturday, Aug.	<u>24</u>		
Carolina	at Buffalo	12:00	
L.A. Chargers	at Dallas	3:00	
Pittsburgh	at Detroit	12:00	
Baltimore	at Green Bay	12:00	
L.A. Rams	at Houston	12:00	
N.Y. Giants	at N.Y. Jets	6:30	
Minnesota	at Philadelphia	12:00	
Cleveland	at Seattle	9:00	
Sunday, Aug. 25	5		
Arizona	at Denver	3:30	CBS
Tennessee	at New Orleans	1:00	
New England	at Washington	7:00	NBC



### WHERE THE TEAMS RANKED IN 2023

2023 OFFENSIVE STATISTICS AND NFL RANKING			2023 <u>DEFENSIVE</u> STATISTICS AND NFL RANKING			
	TITANS	SAINTS		TITANS	SAINTS	
OFFENSIVE CATEGORY	STAT (RANK)	STAT (RANK)	DEFENSIVE CATEGORY	STAT (RANK)	STAT (RANK)	
Yards / Game	289.0 (28)	337.2 (14)	Yards / Game	335.1 (18)	327.2 (13)	
Yards / Play	4.90 (26)	5.11 (19)	Yards / Play	5.20 (14)	5.28 (17)	
Rushing Yards / Game	108.6 (17)	102.5 (21)	Rushing Yards / Game	107.7 (13)	119.9 (22)	
Rushing Yards / Play	4.16 (15)	3.63 (31)	Rushing Yards / Play	3.81 (7)	4.41 (22)	
Passing Yards / Game	180.4 (29)	234.7 (11)	Passing Yards / Game	227.4 (18)	207.3 (10)	
Passing Yards / Play	6.21 (23)	6.58 (17)	Passing Yards / Play	6.77 (23)	6.32 (11)	
Interception Rate	2.23% (15)	1.82% (10)	Interception Rate	1.05% (32)	3.23% (7)	
Sacks / Pass Attempt	12.96% (31)	5.78% (6)	Sacks / Pass Attempt	7.88% (16)	6.09% (29)	
First Downs / Game	17.5 (26)	19.8 (12)	First Downs / Game	19.6 (20)	17.6 (3t)	
Punt Return Avg	7.9 (26)	12.3 (5)	Punt Return Avg	11.3 (24)	5.6 (1)	
Kickoff Return Avg	20.7 (25)	21.2 (24)	Kickoff Return Avg	23.3 (16)	18.8 (3)	
Field Goals Made	96.67% (1)	81.08% (25t)	3rd Down Pct	38.53% (17)	34.51% (4)	
3rd Down Pct	33.49% (28)	38.72% (15)	4th Down Pct	57.14% (26)	42.31% (3)	
4th Down Pct	55.00% (13)	47.37% (22t)	Red Zone Pct	37.70% (1)	51.06% (10)	
Red Zone Pct	47.92% (26)	53.33% (18)	Goal to Go%	42.86% (1)	72.22% (18)	
Goal to Go%	63.64% (28)	72.41% (14t)	Points / Game	21.6 (16)	19.2 (8)	
Avg Time of Possession	29:14 (24)	31:10 (6)	Point Differential / Game	-3.6 (26)	4.4 (7)	
Points / Game	17.9 (27t)	23.6 (9)	Yard Differential / Game	-46.1 (27)	10.0 (14)	
Turnover Ratio	-6 (23t)	+11 (3t)				

### SAINTS HEAD COACH DENNIS ALLEN

### **DENNIS ALLEN AT A GLANCE**

- Regular season record: 24-46
- Postseason record: 0-0
- Overall record: 24-46
- vs. Titans: 1-1
- on the road vs. Titans: 0-0
- at home vs. Titans: 1-1
- vs. Brian Callahan: 0-0
- Year as Saints head coach: 3
- Year as NFL head coach: 6



## Dennis Allen's Assistant Coaching Staff:Clancy BaroneTight Ends

John Benton Offensive Line Rick Denison Senior Offensive Assistant Jahri Evans Offensive Assistant Derrick Foster Running Backs Phil Galiano Assistant Special Teams Matt Giordano Defensive Assistant Peter Giunta Senior Defensive Assistant **Todd Grantham** Defensive Line Defensive Assistant Adam Gristick Michael Hodges Linebackers Andrew Janocko Quarterbacks Klint Kubiak Offensive Coordinator Mike Martinez Assistant to the Head Coach Denarius McGhee Assistant Wide Receivers

Marcus RobertsonSecondaryJordan TraylorOffensive AssistantKeith WilliamsWide ReceiversBrian YoungPass Rush Specialist

Offensive Assistant

Special Teams Coordinator

**Dennis Allen** enters his third season as head coach of the New Orleans Saints after being named the 17th head coach in franchise history on Feb. 8, 2022

In 2023, Allen helped the Saints to a 9-8 record, a two-win improvement from the 2022 season, by winning four of their last five contests.

In his first year as head coach of the Saints, Allen guided New Orleans through the challenge of significant injuries at virtually every position to win three of their last four games and give up 20 or fewer points in the final eight contests of the season. The team's defensive play-caller since the middle of the 2015 season, Allen helped New Orleans rank second in the NFL in pass defense (184.4 yards per game), fifth in total defense (314.8), tied for fifth in sacks (48), sixth in opponent red zone touchdown percentage (50.0) and ninth in scoring defense (20.3 points per game) in 2022.

Prior to returning to the Saints in 2015, Allen served as the head coach of the Oakland Raiders from 2012-14. Allen coached the first four games of the 2014 season for the Raiders, during which he helped usher in a pair of rookies that went on to enjoy impressive first-year campaigns in quarterback **Derek Carr**, signed by New Orleans in 2023, and linebacker **Khalil Mack**.

In 2011, Allen served as defensive coordinator for the Denver Broncos. He led a defense that helped the Broncos win the AFC West division crown and advance to the AFC Divisional round with an AFC Wild Card game victory. The defense produced four Pro Bowl selections as rookie linebacker Von Miller joined cornerback Champ Bailey, safety Brian Dawkins and defensive end Elvis Dumervil.

During his first stint in New Orleans, Allen was part of a defensive coaching staff that engineered significant improvement during the 2009 and 2010 seasons, when the club went 24-8 in the regular season, qualified for the playoffs both times and captured Super Bowl XLIV. He joined the Saints as assistant defensive line coach from 2006-07 before becoming secondary coach from 2008-10. From 2002-2005, he assisted in coaching the defensive backfield with the Atlanta Falcons

Allen worked as the secondary coach for the University of Tulsa (2000-01) before heading to the NFL. Prior to his stint at Tulsa, Allen was on the coaching staff for four years (1996-99) at his alma mater, Texas A&M, as a graduate assistant working primarily with the school's secondary under head coach **R.C. Slocum**.

A native of Hurst, Texas, Allen earned four letters for Texas A&M as a safety from 1992-95 and started the final 21 games of his career.

#### **DENNIS ALLEN'S COACHING BACKGROUND**

2022-present:New Orleans Saints - Head Coach2015-21:New Orleans Saints - Defensive Coordinator2012-14:Oakland Raiders - Head Coach

2001: Denver Broncos - Defensive Coordinator 2008-10: New Orleans Saints - Secondary

2006-07: New Orleans Saints - Assistant Defensive Line 2004-05: Atlanta Falcons - Defensive Quality Control, Secondary

2002-03: Atlanta Falcons - Defensive Backfield Assistant

2000-01: Tulsa - Secondary

1996-99: Texas A&M - Graduate Assistant



Kevin Petry

Darren Rizzi



### **TITANS-SAINTS CONNECTIONS**

### **TEAM AND LOCAL CONNECTIONS**

#### **FORMER TITANS**

- Saints defensive back Ugo Amadi played for the Titans in 2022. Amadi made four tackles in two games with the Titans.
- ➤ Saints tight end **Kevin Rader** played for the Titans for two seasons (2022-23). In 28 games, Rader recorded one catch for six yards.
- Saints linebacker Monty Rice was drafted by the Titans in the third round (92nd overall) of the 2021 NFL Draft. In 35 games, Rice recorded 128 tackles and two passes defensed for the Titans.
- ➤ Saints secondary coach **Marcus Robertson** played for the Houston Oilers/Tennessee Titans from 1991-2000. His 22 career interceptions rank 14th all-time for the franchise. He also served on the Titans coaching staff as assistant secondary coach (2007-08) and secondary coach (2009-11).

#### FORMER SAINTS

Titans tight end Nick Vannett played for the Saints from 2021-22. In 10 games, Vannett registered 11 receptions for 146 yards and one touchdown.

#### **TITANS WITH LOUISIANA AREA CONNECTIONS**

- Titans safety Jamal Adams played collegiately at Louisiana State for three seasons (2014-16), starting 26 of 37 games played and collecting 209 tackles, 17.5 tackles for loss, five interceptions and two sacks. As a junior (2016), he was named first-team All-American and first team All-SEC.
- ➤ Titans safety **Shyheim Carter** was born in Kentwood, La., and attended Kentwood High School where he played quarterback and cornerback. Carter was named class 1A Offensive MVP by the Louisiana Sports Writers Association and Louisiana Football Coaches Association in 2014 and 2015. As a senior, he logged 30 touchdowns on offense and five interceptions on defense.
- ➤ Titans center **Lloyd Cushenberry III** is a native of Carville, La. He was a All-Louisiana second-team offensive lineman for Dutchtown High School and earned first-team District 5-5A honors as a senior. Cushenberry then attended Louisiana State, where he helped the Tigers deliver a National Championship in 2019. He played in 39 total games over four seasons (2016-19) at LSU, earning second-team All-America honors as a junior and finishing with a 25-3 recorded as a starter.
- ➤ Titans cornerback **Eric Garror** appeared in 62 games at Louisiana-Lafayette (2018-22), collecting 129 tackles, three tackles for loss, 35 passes defensive, one sack and nine interceptions. Garror also stood out as a special teamer, scoring three times as a punt returner. In 2021, Garror was part of a Ragin' Cajuns team that won the Sun Belt Championship and the New Orleans Bowl.
- ➤ Titans wide receiver **Jha'Quan Jackson** is a native of Luling, La., and attended Hahnville (Boutte, La.) High School, where he was ranked the 40th best prospect in the state. He then played five seasons (2019-23) at Tulane University, appearing in 55 games as a threat in the pass game and return units. Jackson recorded 109 receptions in his college career, totaling 1,743 yards and 17 touchdowns on offense and added over 1,300 yards and a score as a kickoff and punt returner.
- Titans outside linebacker Arden Key played three seasons at Louisiana State (2015-17), appearing in 31 games and recording 130 tackles, 21 sacks and 26.5 tackles for loss. When he left LSU, his 21 sacks as a Tiger were tied for third-most in school history with Gabe Northern.
- Titans cornerback L'Jarius Sneed is a native of Minden, La., earning first-team All-District honors as a two-way player for Minden High School. Sneed attended Louisiana Tech and appeared in 51 games over four years (2019-16) for the Bulldogs, compiling 179 tackles, six tackles for loss, 2.5 sacks, eight interceptions (three returned for touchdowns) and 28 passes defensed.
- ➤ Titans running back **Tyjae Spears** is a native of Ponchatoula, La., and attended Ponchatoula High School where he earned three-star ratings from 247Sports.com and Rivals.com after scoring 18 total touchdowns as a senior. He then attended Tulane University where he played in 33 games and totaled 2,910 yards and 31 touchdowns on 427 carries in four seasons (2019-22) with the team.

- ➤ Titans defensive tackle **Jeffery Simmons** was born in Lasalle, La. He attended Noxubee County High School in Macon, Miss., where he was named the national No. 10 overall player and the No. 2 defensive end by Scout.com as well as the top-rated player in the state of Mississippi by Rivals.com and 247Sports.com. In July 2023, Macon's mayor presented Simmons with the first ever key to the city for his many endeavors to give back to his hometown.
- Titans linebacker Garret Wallow is a native of New Orleans, La., and attended John Curtis Christian School where he was named a first team All-State safety as a senior after totaling 67 tackles, a sack and an interception.
- > Titans quarterbacks coach **Bo Hardegree** coached at Louisiana State from 2011-13, serving as a defensive coaching intern in 2011 and switching to offense for the next two seasons.
- ➤ Titans offensive assistant **Matt Jones** served as graduate assistant at Tulane from 2014-15.
- > Titans special teams assistant **Anthony Levine Sr.** is a native of Abbeville, La.
- Titans defensive pass game coordinator and cornerbacks coach Chris Harris attended and played at Louisiana-Monroe for four seasons (2001-04), starting all 45 games he played in and totaling 14 interceptions as a safety. He was named first-team All-Sun Belt as a senior.
- ➤ Titans wide receivers coach **Tyke Tolbert** attended Louisiana State and was a three-year letterman as a wide receiver for the Tigers from 1986-90. Tolbert also began his coaching career in Baton Rouge as an LSU graduate assistant in the spring of 1994 before serving in the same role for Northeast Louisiana that fall. He also coached Northeast Louisiana's tight ends from 1995-97 and was the wide receivers coach/recruiting coordinator at Louisiana-Lafayette from 1999-2001.

#### SAINTS WITH TENNESSEE AREA CONNECTIONS

- Saints punter Matthew Hayball attended Vanderbilt University for two seasons (2022-23). He played in 24 games, punting 115 times and averaging 46.5 yards per punt.
- Saints running back Alvin Kamara played at the University of Tennessee from 2015-2016. He played in 24 games for the Volunteers and finished seventh in the SEC in all-purpose yards (1,188) his junior year.
- Saints linebacker Anfernee Orji attended Vanderbilt University for four seasons (2019-22), playing in 42 games with 33 starts and totaling 272 tackles, 22 tackles for loss, four sacks and an interception.
- Saints cornerback Alontae Taylor played at the University of Tennessee from 2018-21. Taylor played in 45 games with 31 starts as a Volunteer and was All-SEC fourth team in 2021 (Phil Steele). He was born in Winchester, Tenn., before going to Coffee County High School in Manchester, Tenn. In the 2017 Toyota East West TN Football All-Star classic, Taylor was named MVP of the East Team after completing the game-winning touchdown on a double-pass.
- Saints defensive tackle Kendall Vickers attended the University of Tennessee, playing four seasons (2014-17) and recording 108 tackles, 14.5 tackles for loss, 4.5 sacks and three forced fumbles in 43 games.

### **COMMUNITY CONNECTIONS**

- This summer, Tyjae Spears returned to Ponchatoula High to host his first youth football camp, joined by Titans teammates and fellow Louisianans Jha'Quan Jackson, Shyheim Carter and Garret Wallow.
- Titans cornerback L'Jarius Sneed hosted his second annual football camp at Minden High School (Minden, La.) this past June, training over 300 young athletes.
- This past July, Titans defensive tackle Jeffery Simmons hosted the second annual Jeffery Simmons Community Fun Day in his native Macon, Mississippi. Joined by his former teammates at Mississippi State and current Saints defenders, linebacker Willie Gay (Starkville, Miss. native) and defensive back J.T. Gray (Clarksdale, Miss. native), Simmons provided a day of food, games and fun for the community of Noxubee County.





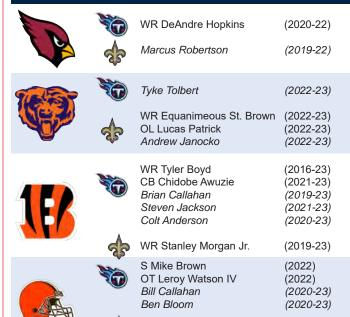
### **TITANS-SAINTS CONNECTIONS**

#### **FORMER COLLEGE TEAMMATES** WR Calvin Ridley (2015-17)S Shyheim Carter (2016-19)OL JC Latham (2021-23)CB Kool-Aid McKinstry (2021-23)Todd Grantham (2022)**OLB Harold Landry III** (2014-17)**DB Will Harris** (2015-18)OL John Ojukwu (2017-22)WR Cedric Wilson Jr. (2016-17)LB Otis Reese IV (2018-19)WR Kearis Jackson (2018-22)LB Monty Rice (2017-20)S Amani Hooker (2016-18)DT Jack Heflin (2016-20)Derrick Foster (2018-20)**DL Quinton Bohanna** (2017-20)WR Bryce Oliver (2018-20)Landon Young (2016-20)CB Eric Garror (2018-22)RAGIN CAJUNS RB Jacob Kibodi (2021-23)**RB** Hassan Haskins (2018-21)**OLB Jaylen Harrell** (2020-23)C/G Cesar Ruiz (2017-19)LB Jack Gibbens (2021)**OLB Thomas Rush** (2018-22)DB Jordan Howden (2018-21)**DT Jeffery Simmons** (2016-18)LB Willie Gay (2017-19)(2014-17)DB J.T. Gray S Johnathan Abram (2017-18)Todd Grantham (2017)OLB Arden Key (2015-17)S Jamal Adams (2014-16)C Lloyd Cushenberry (2016-19

TE Foster Moreau

	***	WR Sam Schnee OT Trevor Penning DT Khristian Boyd	(2018-23) (2018-21) (2018-23)
	<b>₹</b>	WR Tre'Shaun Harrison  DB Rejzhon Wright  OT Taliese Fuaga	(2020-22) (2020-22) (2020-23)
	<b>***</b>	Steve Donatell  CB Paulson Adebo	(2019-21) (2017-20)
T	<b>**</b>	RB Jabari Small CB Alontae Taylor	(2020-23) (2018-21)
*	<b>*</b>	DT T'Vondre Sweat DL Keondre Coburn LB Jaylan Ford	(2019-23) (2018-22) (2020-23)
TCV	**	LB Garret Wallow S Millard Bradford RB Kendre Miller	(2017-20) (2019-23) (2020-22)
ĀM	***	Randy Jordan Michael Hodges (as player)	(2008-11) (2008-11)

### **FORMER NFL TEAMMATES**



Joe Woods





(2020-22)

(2015-18)

### **TITANS-SAINTS CONNECTIONS**

### **FORMER NFL TEAMMATES**






**RB** Tony Pollard (2019-23)CB Chidobe Awuzie (2017-20)LB Luke Gifford (2019-22)DL Quinton Bohanna (2021-22)Ben Bloom (2011-19)



WR Cedrick Wilson (2018-21)







**RB** Jamaal Williams (2017-20)OL Lucas Patrick (2017-21) WR Equanimeous St. Brown (2018-21)S Johnathan Abram (2022)DB Shemar Jean-Charles (2021-22)**RB James Robinson** (2023)Matt Giordano (2009)





WR DeAndre Hopkins	(2013-19)
--------------------	-----------

S Tyrann Mathieu (2018)John Benton (2006-13)





Ran Carthon (2004-06)

Matt Giordano (2005-08)





OLB Arden Key (2022)

**RB James Robinson** (2020-22)

(2020-23)


(2023)



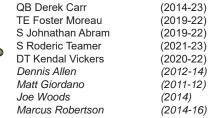
CB L'Jarius Sneed DL Keondre Coburn















DL Sebastian Joseph-Day (2022-23)LB Kenneth Murray Jr. (2020-23)TE Nick Vannett (2023)Chris Harris (2016-19)



S Roderic Teamer **Derrick Foster** 

(2019)(2023)





DL Sebastian Joseph-Day (2022-23)Dennard Wilson (2012-16) Frank Bush (2013-16)Ran Carthon (2012-16)



(2020-23)G Tremayne Anchrum Matt Giordano (2013)

(2017-18)

(2016-18)

(2006-13)

(2020-23)

(2010-16)

(2017-19)

(2017-20)

(2019-20)

(2018-19)

(2019-20)

(2020-23)

(2019-23)

(2016-19)

(2011-17)

(2023)



Frank Bush Bo Hardegree Steven Donatell



WR Cedric Wilson (2022-23)**OT Jesse Davis** (2017-21)Phil Goiliano (2016) Darren Rizzi (2009-18)



CB Tay Gowan (2022)Luke Stocker (as player) (2021)Steve Donatell



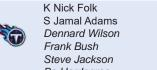




TE Nick Vannett (2022)Tyke Tolbert (2018-21)

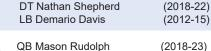


C/G Shane Lemieux



Joe Woods



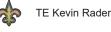


















Ran Carthon (2017-22)John Benton (2017-20) Joe Woods (2019)























Luke Stocker (as player)

(2020-23)(2020-23)

(2020-22)

(2014-23)

Coach or Personnel Staff



### **CAREER GAME-BY-GAME STATS VS. THE SAINTS: TITANS OFFENSE**

### **QUARTERBACKS**

Will Levis	(Passing)															
Date	Орр	W-L	G/S	Att	Cmp	Pct	Yds	Yd/A	TD	TD%	Int	Int%	Lg	Sk	Lst	Rate
None																
Totals		0-0	0/0	0	0	0.0	0	0	0	0	0	0.0	0	0	0	0
Will Levis	(Rushing)															
Date	Орр	W-L	G/S	Att	Yds	Avg	Lg	TD								
None																
Totals		0-0	0/0	0	0	0.0	0	0								
Mason Ru	dolph (Pass	sina)														
Date	Орр	W-L	G/S	Att	Cmp	Pct	Yds	Yd/A	TD	TD%	Int	Int%	Lg	Sk	Lst	Rate
None	- CPP		0,0	7	<u> </u>					, .		,0				
Totals		0-0	0/0	0	0	0.0	0	0	0	0	0	0.0	0	0	0	0
Mason Ru	dolph (Rush	ning)														
Date	Орр	W-L	G/S	Att	Yds	Avg	Lg	TD								
None																
Totals		0-0	0/0	0	0	0.0	0	0								
Malik Willi	s (Passing)															
Date	Opp	W-L	G/S	Att	Cmp	Pct	Yds	Yd/A	TD	TD%	Int	Int%	Lg	Sk	Lst	Rate
None					•											
Totals		0-0	0/0	0	0	0.0	0	0	0	0	0	0.0	0	0	0	0
	s (Rushing)															
Date	Орр	W-L	G/S	Att	Yds	Avg	Lg	TD								
None				_			_	_								
Totals		0-0	0/0	0	0	0.0	0	0								

### **RUNNING BACKS**

Julius Che	stnut			R	ushing				Re	eceiving			
Date	Орр	W-L	G/S	Att	Yds	Avg	Lg	TD	Rec	Yds	Avg	Lg	TD
9/10/23	@NO	L		0	0	-	-	0	0	0	-	-	0
Totals		0-1	1/0	0	0	-	-	0	0	0	-	-	0
Hassan Ha	skins			R	ushing				Re	eceiving			
Date	Орр	W-L	G/S	Att	Yds	Avg	Lg	TD	Rec	Yds	Avg	Lg	TD
None													
Totals		0-0	0/0	0	0	-	-	0	0	0	-	-	0
Tony Pollar	ď			R	ushing				Re	eceiving			
Date	Орр	W-L	G/S	Att	Yds	Avg	Lg	TD	Rec	Yds	Avg	Lg	TD
9/29/19	@NO	L		0	0	-	-	0	0	0	-	-	0
12/2/21	@NO	W		7	71	10.1	58t	1	2	3	1.5	2	0
Totals		1-1	2/2	7	21	10.1	58t	1	2	3	1.5	2	0
Jabari Sma					ushing					eceiving			
Date	Орр	W-L	G/S	Att	Yds	Avg	Lg	TD	Rec	Yds	Avg	Lg	TD
None													
Totals		0-0	0/0	0	0	-	-	0	0	0	-	-	0
				_					_				
Tyjae Spea					ushing					eceiving			
Date	Орр	W-L	G/S	Att	Yds	Avg	Lg	TD	Rec	Yds	Avg	Lg	TD
9/10/23	@NO	L		3	27	9.0	17	0	1	1	1.0	1	0
Totals		0-1	1/0	3	27	9.0	17	0	1	1	1.0	1	0





### **CAREER GAME-BY-GAME STATS VS. THE SAINTS: TITANS OFFENSE**

### **WIDE RECEIVERS**

Tyler Boyd								
Date	Орр	W-L	G/S	Rec	Yds	Avg	Lg	TD
11/11/18	NO	L	WR	3	65	21.7	36	0
10/16/22	@NO	W	WR	6	66	11.0	21	0
Totals		1-1	2/2	9	131	14.6	36	0
Treylon Bu	rks							
Date	Орр	W-L	G/S	Rec	Yds	Avg	Lg	TD
9/10/23	@NO	L	WR	2	18	9.0	14	0
Totals		0-1	1/1	2	18	9.0	14	0
Tre'Shaun I				_		_		
Date	Орр	W-L	G/S	Rec	Yds	Avg	Lg	TD
None			0/0					•
Totals		0-0	0/0	0	0	-	-	0
DeAndre H	onkine							
Date	Оркініз	W-L	G/S	Rec	Yds	Avg	Lg	TD
11/29/15	NO	W	WR	5	36	7.2	13	0
9/9/19	@NO	L	WR	8	111	13.9	38	2
10/20/22	NO	W	WR	10	103	10.3	18	0
9/10/23	@NO	L	WR	7	65	9.3	16	0
Totals	<b>@</b> 110	2-2	4/4	30	315	10.5	38	2
								_
Jha'Quan J	ackson							
Date	Орр	W-L	G/S	Rec	Yds	Avg	Lg	TD
None								
Totals		0-0	0/0	0	0	-	-	0
Kearis Jack								
Date	Opp	W-L	G/S	Rec	Yds	Avg	Lg	TD
9/10/23	@NO	L		0	0	-	-	0
Totals		0-1	1/0	0	0	-	-	0
Mason Vins								
Mason Kins	•	W-L	G/S	Rec	Yds	Ava	۱a	TD
None	Орр	VV-L	G/3	Rec	105	Avg	Lg	TD
Totals		0-0	0/0	0	0	_	_	0
iotais		0-0	0/0	U	U	-	-	J

Bryce Oliv			- 10	_				
Date	Орр	W-L	G/S	Rec	Yds	Avg	Lg	TD
None			- 1-	_	_			_
Totals		0-0	0/0	0	0	-	-	0
Kyle Philip	s							
Date	Орр	W-L	G/S	Rec	Yds	Avg	Lg	TD
None						_		
Totals		0-0	0/0	0	0	-	-	0
Calvin Rid	ley							
Date	Орр	W-L	G/S	Rec	Yds	Avg	Lg	TD
9/23/18	NO	L		7	146	20.9	75t	3
11/22/18	@NO	L		8	93	11.6	50	1
11/10/19	@NO	W	WR	3	28	9.3	15	0
11/28/19	NO	L	WR	8	91	11.4	18	0
11/22/20	@NO	L	WR	5	90	18.0	46	0
12/6/20	NO	L	WR	5	108	21.6	31	0
10/19/23	@NO	W	WR	1	5	5.0	5	0
Totals		2-5	7/5	37	561	15.2	75t	4
Sam Schne	ee							
Date	Opp	W-L	G/S	Rec	Yds	Avg	Lg	TD
None								
Totals		0-0	0/0	0	0	-	-	0
Nick Westl	orook-lkhir	ne						
Date	Орр	W-L	G/S	Rec	Yds	Avg	Lg	TD
11/14/21	NO	W	WR	1	10	10.0	10	0
9/10/23	@NO	L		4	58	14.5	24	0
Totals		1-0	2/1	5	68	13.6	24	0

### **TIGHT ENDS**

David Mart	ın-Robinso	on						
Date	Орр	W-L	G/S	Rec	Yds	Avg	Lg	TD
None								
Totals		0-0	0/0	0	0	-	-	0
Thomas Oc	lukoya							
Date	Орр	W-L	G/S	Rec	Yds	Avg	Lg	TD
None								
Totals		0-0	0/0	0	0	-	-	0
Chig Okon	kwo							
Date	Орр	W-L	G/S	Rec	Yds	Avg	Lg	TD
9/10/23	@NO	L	TE	0	0	-	-	0
Totals	-	0-1	1/1	0	0	-	-	0

Steven Stil	ianos							
Date	Орр	W-L	G/S	Rec	Yds	Avg	Lg	TD
None								
Totals		0-0	0/0	0	0	-	-	0
Nick Vanne	ett							
Date	Opp	W-L	G/S	Rec	Yds	Avg	Lg	TD
10/30/16	@NO	L		1	7	7.0	7	0
9/22/19	NO	L	TE	1	9	9.0	9	0
11/29/20	NO	L	TE	0	0	-	-	0
Totals		0-3	3/2	2	16	8.0	9	0
Josh Whyl	е							
Date	Орр	W-L	G/S	Rec	Yds	Avg	Lg	TD
9/10/23	@NO	L		0	0	-	-	0





## CAREER GAME-BY-GAME STATS VS. THE SAINTS: TITANS SPECIALISTS

								RETURI	NERS						
Jha'Quan J		\A/ I	DD.	FC	Vda	A	1	TD	KD.	Vda	A	1	TD		
Date None	Орр	W-L	PR	FC	Yds	Avg	Lg	TD	KR	Yds	Avg	Lg	TD		
Totals		0-0	0	0	0			0	0	0			0		
iotais		0-0	U	U	U	-	-	U	U	U	-	-	U		
Kearis Jack	son														
Date	Орр	W-L	PR	FC	Yds	Avg	Lg	TD	KR	Yds	Avg	Lg	TD		
9/10/23	@NO	L	4	0	37	9.3	14	0	0	0	-	-	0		
Totals		0-1	4	0	37	9.3	14	0	0	0	-	-	0		
Mason Kins	:ev														
Date	Opp	W-L	PR	FC	Yds	Avg	Lg	TD	KR	Yds	Avq	Lg	TD		
None						9					, <u>g</u>				
Totals		0-0	0	0	0	-	-	0	0	0	-	-	0		
Kyle Philips	:														
Date	Opp	W-L	PR	FC	Yds	Avg	Lg	TD	KR	Yds	Avq	Lg	TD		
None	Орр	** =			1 40	7119	-9				7119				
Totals		0-0	0	0	0	-	-	0	0	0	-	-	0		
Tyjae Spear	'S														
Date	Орр	W-L	PR	FC	Yds	Avg	Lg	TD	KR	Yds	Avg	Lg	TD		
9/10/23	@NO	L	0	0	0	-	-	0	0	0	-	-	0		
Totals		0-1	0	0	0	-	-	0	0	0	-	-	0		
								KICKE	ERS						
Nick Folk															
Date	Орр	W-L	FGM	FGA	Pct	XPM	XPA	1-19	20-29	30-39	40-49	50+	Lg	ко	TB
12/19/09	@NO	W	1	2	50.0	3	3	0-0	0-1	0-0	1-1	0-0	44	0	0
11/3/13	NO	W	4	4	100.0	2	2	0-0	1-1	1-1	2-2	0-0	47	7	4
9/26/21	NO	L	2	2	100.0	1	1	0-0	1-1	0-0	1-1	0-0	45	0	0
9/10/23	@NO	L	5	5	100.0	0	0	0-0	2-2	1-1	1-1	1-1	50	6	1
Totals		2-2	12	13	92.3	6	6	0-0	4-5	2-2	5-5	1-1	50	13	5
Brayden Na	rveson														
Date	Орр	W-L	FGM	FGA	Pct	XPM	XPA	1-19	20-29	30-39	40-49	50+	Lg	КО	TB
None															
Totals		0-0	0	0	0.0	0	0	0-0	0-0	0-0	0-0	0-0	-	0	0

### **PUNTERS**

Ryan Stone	ehouse									
Date	Opp	W-L	Num	Blk	Yds	Avg	Lg	TB	In20 N	NetAvg
9/10/23	@NO	L	3	0	107	35.7	62	0	1	33.7
Totals		0-1	3	0	107	35.7	62	0	1	33.7
Ty Zentner										
Date	Opp	W-L	Num	Blk	Yds	Avg	Lg	ТВ	In20 N	NetAvg
None										
Totals		0-0	0	0	0	-	-	0	0	-





		CAR	EER	GAME	E-BY-	GAN	1E S	TATS	VS. THE	SAINT!	S: TII	TAN:	S DEF	ENSE			
Jamal Adan	ns (S)								Khalid Duk	e (OLB)							
Date	Opp	W-L	G/S	Tackle	Sack	Int	FF	FR	Date	Орр	W-L	G/S	Tackle	Sack	Int	FF	FR
12/17/17	@NO	L	SS	8	0.0	0	1	0	None	Орр		0,0	racialo	Ouok			
10/25/21	NO	L	SS	2	0.0	0	0	0	Totals		0-0	0/0	0	0.0	0	0	0
Totals		0-2	2/2	10	0.0	0	1	0	1014					-	-		
									Keaton Elli	s (S)							
Abdullah Ai	nderson (l	DL)							Date	Орр	W-L	G/S	Tackle	Sack	Int	FF	FR
Date	Opp	W-L	G/S	Tackle	Sack	Int	FF	FR	None								
10/20/19	NO	L		2	1.0	0	0	0	Totals		0-0	0/0	0	0.0	0	0	0
12/18/22	@NO	L	DT	5	0.0	0	0	0									
Totals		0-2	2/1	7	1.0	0	0	0	Caleb Farle	y (CB)							
									Date	Орр	W-L	G/S	Tackle	Sack	Int	FF	FR
Tre Avery (0	CB)								None								
Date	Орр	W-L	G/S	Tackle	Sack	Int	FF	FR	Totals		0-0	0/0	0	0.0	0	0	0
None																	
Totals		0-0	0/0	0	0.0	0	0	0	Eric Garror	(CB)							
									Date	Орр	W-L	G/S	Tackle	Sack	Int	FF	FR
Chidobe Av	vuzie (CB)								None								
Date	Орр	W-L	G/S	Tackle	Sack	Int	FF	FR	Totals		0-0	0/0	0	0.0	0	0	0
11/29/18	NO	W	CB	4	0.0	0	0	0									
9/29/19	@NO	L	CB	6	0.0	1	0	0	Jack Gibbe	. ,							
10/16/22	@NO	W	CB	4	0.0	0	0	0	Date	Орр	W-L	G/S	Tackle	Sack	Int	FF	<u>FR</u>
Totals		2-1	3/3	14	0.0	1	0	0	9/10/23	@NO	L	LB	6	0.0	0	0	0
									Totals		0-1	1/1	6	0.0	0	0	0
Quinton Bo	•	•	0.10							. (1.5)							
Date	Opp	W-L	G/S	Tackle	Sack	Int_	FF_	<u>FR</u>	Luke Giffor	. ,	147.1	0/0	T1-1-	01-	lant.		
12/2/21	@NO	W	БТ	1	0.0	0	0	0	Date	Opp	W-L	G/S	<u>Tackle</u>	Sack	<u>Int</u>	FF	<u>FR</u>
12/3/23	@NO	W	DT <b>2/1</b>	3	0.0	0 <b>0</b>	0 <b>0</b>	0 <b>0</b>	12/2/21	@NO	W		0	0.0	0	0	0
Totals		2-0	2/1	4	0.0	U	U	U	9/10/23	@NO	L 4.4	2/0	0 <b>0</b>	0.0	0	0 <b>0</b>	0 <b>0</b>
Miles Drawe	- (C)								Totals		1-1	2/0	U	0.0	0	U	U
Mike Brown Date	Opp	W-L	G/S	Tackle	Sack	Int	FF	FR	Tay Gowan	(DB)							
9/10/23	@NO	L	0/3	0	0.0	0	0	0	Date	Орр	W-L	G/S	Tackle	Sack	Int	FF	FR
Totals	(WINO	0-1	1/0	0	0.0	0	0	0	None	Орр	**-L	0,0	Tackie	Odek		- ' '	
Iotais		0-1	170	Ū	0.0	Ū	U	Ū	Totals		0-0	0/0	0	0.0	0	0	0
Jarvis Brow	vnlee Jr. ((	CB)							101410			0,0	•	0.0	•	•	·
Date	Орр	W-L	G/S	Tackle	Sack	Int	FF	FR	Cedric Gra	y (LB)							
None									Date	Орр	W-L	G/S	Tackle	Sack	Int	FF	FR
Totals		0-0	0/0	0	0.0	0	0	0	None								
									Totals		0-0	0/0	0	0.0	0	0	0
Chance Car	mpbell (LE	3)															
Date	Орр	W-L	G/S	Tackle	Sack	Int	FF	FR	Jaylen Har	rell (OLB)							
None									<u>Date</u>	Орр	W-L	G/S	Tackle	Sack	Int	FF	FR
Totals		0-0	0/0	0	0.0	0	0	0	None								
									Totals		0-0	0/0	0	0.0	0	0	0
Shyheim Ca	, ,																
Date	Орр	W-L	G/S	Tackle	Sack	Int	FF	FR	Amani Hoo	` '							
None				_				_	Date	Орр	W-L	G/S	Tackle		Int	FF	FR
Totals		0-0	0/0	0	0.0	0	0	0	12/22/19	NO	L		0	0.0	0	0	0
									11/14/21	NO	W	S	4	0.0	0	0	0
Keondre Co	` '		- 10						9/10/23	@NO	L	S	4	0.0	1	1	1
Date	Орр	W-L	G/S	Tackle	Sack	Int	FF	<u>FR</u>	Totals		2-1	3/2	8	0.0	1	1	1
None			0/0	•		•	•	•	1	(DL)							
Totals		0-0	0/0	0	0.0	0	0	0	Isaiah Iton	. ,		0/0					
Over des Di	(C)								<u>Date</u> None	Орр	W-L	G/S	Tackle	Sack	Int	FF	FR
Quandre Di		W-L	CIE	Tooklo	Sook	ln4	FF	ED			0-0	0/0	0	0.0	0	0	0
<b>Date</b> 12/21/15	Opp	W	G/S	Tackle 5	0.0	<u>Int</u> 0	<u></u>	<u>FR</u> 0	Totals		0-0	0/0	U	0.0	U	U	0
12/21/15	@NO @NO	W		5 1	0.0	0	0	0	Matthew Ja	okcon (S)							
12/4/16	@NO	VV L	СВ	2	0.0	0	0	0	Date	Opp	W-L	G/S	Tackle	Sack	Int	FF	FR
10/15/17	_	L	FS	5	0.0	0	0	0	9/10/23			6/3	0	0.0	0	0	
10/25/21	NO @NO	L	FS	5 8	0.0	0	0	0	9/10/23 <b>Totals</b>	@NO	0-1	1/0	<b>0</b>	0.0 <b>0.0</b>	<b>0</b>	<b>0</b>	0 <b>0</b>
Totals	WINO	2-3	5/3	。 <b>21</b>	0.0 <b>0.0</b>	<b>0</b>	<b>0</b>	<b>0</b>	IUIAIS		U-1	1/0	U	0.0	U	U	U
iotala		2-3	313	41	0.0	U	U	U	Robert Jav	ier (CR)							
JoJo Doma	nn (I R)								Date Date	Opp	W-L	G/S	Tackle	Sack	Int	FF	FR
Date	Орр	W-L	G/S	Tackle	Sack	Int	FF	FR	None	Opp	44-L	3/3	INCAIC	Jack	1111		<u> </u>
None	Opp	44-F	3/3	IUCKIE	Jack	1110		111	Totals		0-0	0/0	0	0.0	0	0	0
Totals		0-0	0/0	0	0.0	0	0	0	· Juis		5 0	0,0	J	0.0	U	0	U
		0.0	5, 6	Ū	0.0	v	Ū	•									





0

0

FF

0

0

FF

0

FF

0

FF

0

0

FF

0

0

FF

0

FF

0

0

0

FF

0

0

0

FR

FR

FR 0

0

0

FR

0

0

FR 0

FR

0

0

0

FR

0

0

0

Totals			CAR	EER	GAME	-BY	-GAN	1E ST	<b>TATS</b>	VS. TH	IE SAINTS	S: TI	TAN	S DEF	ENSE	
Date	Gabe Jeud	y-Lally (C	B)							Kenneth	n Murray Jr. (LE	3)				
Totals				G/S	Tackle	Sack	Int	FF	FR	Date	Opp	W-L	G/S	Tackle	Sack	Int
Sebastian   Joseph Day (DL)   Date	None									10/12/20	@NO	L	LB	5	0.0	0
Date	Totals		0-0	0/0	0	0.0	0	0	0	Totals		0-1	1/1	5	0.0	0
Date																
Striction   No	Sebastian .	Joseph-Da	ay (DL)							Shane R	Ray (OLB)					
Totals	Date	Орр	W-L	G/S	Tackle	Sack	Int	FF	FR	Date	Орр	W-L	G/S	Tackle	Sack	Int
Anthony Kendall (CB)  Date	9/15/19	NO	W	NT	1	0.0	0	0	0	11/13/16	@NO	W		0	0.0	0
Date   Opp   W-L   G/S   Tackle   Sack   Int   FF   FR   GR   GR   GR   Sack   Int   GR   GR   GR   GR   GR   GR   GR   G	Totals		1-0	1/1	1	0.0	0	0	0	Totals		1-0	1/0	0	0.0	0
Date   Opp   W-L   G/S   Tackle   Sack   Int   FF   FR   9/10/23   @NO   L   0   0   0   0   0   0   0   0   0																
9/10/23	-	•	•	0.10							, ,		0.10			
Totals				G/S						-			G/S			
Arden Key (OLB)  Date		@NO		4/0							@NO		4/0			
Date   Opp   W-L   G/S   Tackle   Sack   Int   FF   FR   PR   PR   PR   PR   PR   PR	iotais		0-1	1/0	U	0.0	U	U	U	iotais		0-1	1/0	U	0.0	U
Date   Opp   W-L   G/S   Tackle   Sack   Int   FF   FR   PR   PR   PR   PR   PR   PR	Ardon Kov	(OLB)								Thomas	Puch (OLB)					
	-		W-I	GIS	Tacklo	Sack	Int	FF	FR		` '	W-I	GIS	Tackle	Sack	Int
				0,0							Орр	*** =	0,0	Idonic	Ouck	
Totals												0-0	0/0	0	0.0	0
Harold Landry III (OLB)   Date   Opp   W-L   G/S   Tackle   Sack   Int   FF   FR   Totals   Opp   W-L   G/S   Tackle   Sack   Int   Opp   W-L   Opp   W-L   Opp   W-L   Opp   Opp		<b>6</b> ,10		2/0						rotato		• •	0,0	·	0.0	·
Harold Landry III (OLB)   Date				_, _	•		•	•	•	Jeffery S	Simmons (DT)					
Date   Opp   W-L   G/S   Tackle   Sack   Int   FF   FR   11/14/21   NO   W   DT   4   2.0   0   12/22/19   NO   L   LB   1   0.0   0   0   0   0   0   0   0   0	Harold Lan	drv III (OL	.B)							-	, ,	W-L	G/S	Tackle	Sack	Int
1/2/2/19		•	•	G/S	Tackle	Sack	Int	FF	FR							
9/10/23	12/22/19		L	LB	1	0.0	0	0		9/10/23	@NO	L	DT	5	1.0	0
Totals	11/14/21	NO	W	LB	5	1.0	0	0	0	Totals	<u> </u>	1-1	2/2	9	3.0	0
Name   Parison   Parison	9/10/23	@NO	L	LB	1	0.0	0	0	0							
None	Totals		1-2	3/3	7	1.0	0	0	0	L'Jarius	Sneed (CB)					
Date   Opp   W-L   G/S   Tackle   Sack   Int   FF   FR										Date	Орр	W-L	G/S	Tackle	Sack	Int
9/10/23 @NO L 0 0 0.0 0 0 Totals	Roger McC	reary (CB	5)							12/20/20	@NO	W	CB		1.0	1
Totals				G/S						Totals		1-0	1/1	3	1.0	1
Date   Opp   W-L   G/S   Tackle   Sack   Int   FF   FR   None		@NO														
None	Totals		0-1	1/0	0	0.0	0	0	0		, ,					
Date   Opp   W-L   G/S   Tackle   Sack   Int   FF   FR   None	T1/ 14 1		_,								Орр	W-L	G/S	Tackle	Sack	Int
None   Totals   O-0   O/0   O   O   O   O   O   O   O   O   O		•	•	0/0	Taakla	Cook	lu.4		ED			0.0	0/0	•	0.0	•
Totals		Opp	VV-L	G/5	таскіе	Баск	Int	FF	FK	iotais		0-0	0/0	U	0.0	U
Date   Opp   W-L   G/S   Tackle   Sack   Int   FF   FR   Totals   Opp   W-L   G/S   Tackle   Sack   Int   No   No   No   No   No   No   No   N			0.0	0/0	0	0.0	0		0	Corrett	Mallow (LB)					
Date   Opp   W-L   G/S   Tackle   Sack   Int   FF   FR   Totals   O-0   0/0   O   O   O   O   O   O   O   O   O	iotais		0-0	0/0	U	0.0	U	U	U		` '	\A/_I	GIS	Tacklo	Sack	Int
Date   Opp   W-L   G/S   Tackle   Sack   Int   FF   FR   1/14/21   NO   W   4   0.0   0   0   0   0   0   0   0   0	Flijah Mold	lan (CB)									Орр	44-L	G/3	Iackie	Jack	IIIL
11/14/21 NO W	-		W-I	GIS	Tacklo	Sack	Int	FF	FR			0-0	0/0	0	0.0	0
9/10/23 @NO L 8 0.0 0 0 0 <u>Date Opp W-L G/S Tackle Sack Int FF FR None Totals 0-0 0/0 0 0 0 0 0 0 0 0 0 0 0 0 0 0 0 0</u>				0/0						Totals		0-0	0/0	Ū	0.0	U
Totals										Rashad	Weaver (OLB)					
Second Caleb Murphy (OLB)		<u>@</u> 0		2/0							` ,	W-L	G/S	Tackle	Sack	Int
Totals   Caleb Murphy (OLB)				_, _		0.0	•	•	•							
Date         Opp         W-L         G/S         Tackle         Sack         Int         FF         FR           None         James Williams (LB)           Totals         0-0         0/0         0         0         0         0         Date         Opp         W-L         G/S         Tackle         Sack         Int           None	Caleb Murr	phy (OLB)									<b>)</b> -		1/0			
None   James Williams (LB)	Date			G/S	Tackle	Sack	Int	FF	FR							
None	None									James V	Williams (LB)					
None	Totals		0-0	0/0	0	0.0	0	0	0	Date	Орр	W-L	G/S	Tackle	Sack	Int
Totals 0-0 0/0 0 0.0 0										None						
										Totals		0-0	0/0	0	0.0	0







### **REGULAR TITANS LINEUP**

#### **OFFENSIVE STARTERS**

WR 0-<u>Calvin Ridley</u> (6-1, 190, 6th Year/1st with Titans, Alabama) - The former first-round pick signed in Tennessee in 2024 after previously playing for Atlanta (2018-21) and Jacksonville (2023). He totaled 324 receptions for 4,358 yards and 36 touchdowns prior to joining the Titans.

	G	GS	Rec	Yds	Avg	Lg	TD
2023	17	17	76	1,016	13.4	59t	8
Career	66	52	324	4,358	13.5	75t	36

TE 85-<u>Chig Okonkwo</u> (6-3, 238, 3rd Year/3rd with Titans, Maryland) - The 2022 fourth-rounder appeared in every game over his first two seasons. He totaled 54 receptions for 528 yards in 2023 after setting the franchise rookie tight end record with 450 receiving yards in 2022.

	G	GS	Rec	Yds	Avg	Lg	TD
2023	17	11	54	528	9.8	39	1
Career	34	19	86	978	11 4	48	4

- LT 55-JC Latham (6-6, 342, Rookie, Alabama) The seventh overall pick played in 41 games with 27 consecutive starts at right tackle for Alabama over three seasons (2021-23). He was a second-team All-American in 2023.
- LG 77-Peter Skoronski (6-4, 313, 2nd Year/2nd with Titans, Northwestern) -The 11th overall pick in 2023 started 14 games at left guard as a rookie. He transitioned from playing left tackle at Northwestern, where he never missed a game or start.

2023 & Career G/GS: 14/14

C 79-Lloyd Cushenberry III (6-4, 315, 5th Year/1st with Titans, Louisiana State) - The former third-round pick played his first four seasons in Denver before signing in Tennessee as an unrestricted free agent in 2024. He totaled 57 starts at center with the Broncos.

2023 G/GS: 17/17, Career G/GS: 57/57

- RG 75-<u>Dillon Radunz</u> (6-6, 301, 4th Year/4th with Titans, North Dakota State) The 2021 second-round draft pick appeared in 39 games with 16 starts in his first three seasons. In 2023, he tallied career highs with 16 games played and 11 starts, including the final seven games at right tackle. 2023 G/GS: 16/11, Career G/GS: 39/16
- RT 78-Nicholas Petit-Frere (6-5, 316, 3rd Year/3rd with Titans, Ohio State) The third-round draft pick started 16 games at right tackle as a rookie but was limited to three games in 2023.

2023 G/GS: 3/2, Career G/GS: 19/18

WR 83-Tyler Boyd (6-2, 203, 9th Year/1st with Titans, Pittsburgh) - Boyd signed in Tennessee in 2024 after spending eight seasons in Cincinnati, where he totaled 6,000 yards and 31 touchdowns on 513 receptions, primarily as the team's slot receiver.

	G	GS	Rec	Yds	Avg	Lg	TD
2023	17	13	67	667	10.0	64	2
Career	120	77	513	6.000	11.7	72	31

WR 10-DeAndre Hopkins (6-1, 212, 12th Year/2nd with Titans, Clemson) - The five-time Pro Bowler played in Houston from 2013-19 and in Arizona from 2020-22. From 2013-23, he led the NFL in receptions (928) and receiving yards (12,355). In 2023, he recorded the seventh season in team history with at least 75 receptions, 1,000 receiving yards and seven receiving touchdowns.

	G	GS	Rec	Yds	Avg	Lg	TD
2023	17	16	75	1,057	14.1	61t	7
Career	162	161	928 1	12 355	13.3	76t	78

8-Will Levis (6-4, 229, 2nd Year/2nd with Titans, Kentucky) - The second-round pick (33rd overall) started nine games as a rookie. He was the third-leading rookie passer in franchise history with 1,808 yards and eight touchdowns. Prior to the NFL, he was 17-7 as a starter in two years at Kentucky after beginning his collegiate career at Penn State.

	G	GS	Att	Cmp	Pct	Yds	TD	Int	Lg	Sk	Rate
'23/Career	9	9	255	149	58.4	1.808	8	4	61t	28	84.2

RB 20-Tony Pollard (6-0, 209, 6th Year/1st with Titans, Memphis) - The Memphis native was a fourth-round pick in 2019 and spent five seasons in Dallas. He posted consecutive 1,000-yard rushing campaigns in 2022 and 2023 and started a career-high 17 contests in 2023.

	G	GS	Att	Yds	Avg	Lg	TD	Rec	Yds	Avg	Lg	TD
2023	17	17	252	1,005	4.0	31	6	55	311	5.7	60	0
Career	79	23	762	3,621	4.8	58t	23	176	1,319	7.5	68t	5

### **OFFENSIVE RESERVES**

OL 60-<u>Daniel Brunskill</u> (6-5, 300, 6th Year/2nd with Titans, San Diego St.) After entering the NFL as a rookie free agent in 2017, he spent two years with
Atlanta before joining the 49ers in 2019. After arriving in Tennessee in 2023,
he started 14 games at right guard.
2023 G/GS: 14/14, Career G/GS: 75/56

WR 16-<u>Treylon Burks</u> (6-2, 225, 3rd Year/3rd with Titans, Arkansas) - The 18th overall pick in 2022 tied for third on the team in receiving yards (444) and tied for third in receptions (33) as a rookie. In his second year, he appeared in 11 games and contributed 16 catches for 221 yards.

	G	GS	Rec	Yds	Avg	Lg	TD
2023	11	9	16	221	13.8	70	0
Career	22	15	49	665	13.6	70	1

WR 18-Kyle Philips (5-11, 189, 3rd Year/3rd with Titans, UCLA) - The 2022 fifth-round draft choice appeared in 13 total games during his first two seasons. In 2023, he totaled 15 receptions for 181 yards in nine games.

	G	GS	Rec	Yds	Avg	Lg	TD
2023	9	0	15	181	12.1	29	0
Career	13	0	23	259	11.3	29	0

QB 11-Mason Rudolph (6-5, 235, 7th Year/1st with Titans, Oklahoma State) - Acquired as a free agent in 2024, the former third-round pick spent his first six seasons with the Steelers. He totaled 13 starts in Pittsburgh, including a career-high eight starts in 2019 and three starts in 2023.

	G	GS	Att	Cmp	Pct	Yds	TD	Int	Lg	Sk	Rate
2023	4	3	74	55	74.3	719	3	0	86t	6	118.0
Career	21	13	458	291	63.5	3,085	19	11	86t	22	86.9

RB 2-Tyjae Spears (5-11, 195, 2nd Year/2nd with Titans, Tulane) - The third-round pick was fourth among rookie running backs in 2023 with 838 scrimmage yards and second with 385 receiving yards. At Tulane, he totaled 2,910 yards and 31 touchdowns on 427 carries.

G	GS	Att	Yds	Avg	Lg	TD	Rec	Yds	Avg	Lg	TD
'23/Career 17	1	100	453	4.5	23	2	52	385	7.4	48	1

TE 84-Nick Vannett (6-5, 257, 9th Year/1st with Titans, Ohio State) - A third-round pick in 2016, Vannett was with the Seahawks from 2016 to 2019. He later played with the Steelers, Broncos, Saints and Giants before spending 2023 with the Chargers. He signed with the Titans in 2024.

	G	GS	Rec	Yds	Avg	Lg	TD
2023	8	5	1	3	3.0	3	0
Career	94	43	91	877	96	32	6

WR 15-Nick Westbrook-Ikhine (6-2, 211, 5th Year/5th with Titans, Indiana)
- The former undrafted free agent emerged as a regular on offense in 2021, contributing at least 25 receptions, 370 yards and three touchdowns every season from 2021 to 2023. He finished the 2023 campaign on injured reserve.

	G	GS	Rec	Yds	Avg	Lg	TD
2023	14	9	28	370	13.2	33t	3
Career	61	30	94	1,276	13.6	63t	10

TE 81-Josh Whyle (6-7, 248, 2nd Year/2nd with Titans, Cincinnati) - The fifth-round pick appeared in 11 games with three starts as a rookie. In college, he participated in 52 games over five seasons, and his 15 career touchdown grabs set the Bearcats' school record among tight ends.

	G	GS	Rec	Yds	Avg	Lg	TD
2023/Career	11	3	9	94	10.4	24	1

QB 7-<u>Malik Willis</u> (6-1, 219, 3nd Year/3nd with Titans, Liberty) - The 2022 third-rounder appeared in 11 games with three starts during his first two seasons. In college, he spent three years at Liberty after transferring from Auburn.

	G	GS	Att	Cmp	Pct	Yds	TD	Int	Lg	Sk	Rate
2023	3	0	5	4	80.0	74	0	0	48	4	118.8
Career	11	3	66	35	53.0	350	0	3	48	14	49.4

### **SPECIALISTS**

LS 46-Morgan Cox (6-4, 233, 15th Year/4th with Titans, Tennessee) - The five-time Pro Bowl selection did not miss a game in his first three seasons in Tennessee. He was signed as an unrestricted free agent in 2021 after playing his first 11 seasons in Baltimore.

2023 G/GS: 17/0, Career G/GS: 216/0

K 6-Nick Folk (6-1, 225, 17th Year/2nd with Titans, Arizona) - Folk spent 15 previous seasons with Dallas (2007-09), New York Jets (2010-2016), Tampa Bay (2017) and New England (2019-22) before a 2023 trade sent him from the Patriots to the Titans. In 2023, he led the NFL and set a franchise record with a 96.7 field goal percentage (29 of 30).

	G	FGM	FGA	Pct	Lg	XPM	XPA	Pts
2023	17	29	30	96.7	53	28	30	115
Career	228	382	456	83.8	56	486	503	1,632





### REGULAR TITANS LINEUP

4-Ryan Stonehouse (5-10, 193, 3rd Year/3rd with Titans, Colorado State) - As an undrafted rookie in 2022, he was named second-team All-Pro after setting the NFL record for gross punting average (53.1) as well as the rookie record for net average (44.0). He finished 2023 on injured reserve but still led the NFL in gross average for the second consecutive season (53.1).

	G	Punt	Yds	Avg	TB	In20	Lg	Blk	NetAvg
2023	12	53	2,812	53.1	10	28	74	1	43.8
Career	29	143	7,591	53.1	19	58	74	1	44.0

### **DEFENSIVE STARTERS**

DE 69-Sebastian Joseph-Day (6-4, 310, 6th Year/1st with Titans, Rutgers) - The former sixth-round pick was added as an unrestricted free agent after previous time with the Rams (2018-21), Chargers (2022-23) and 49ers (2023). In 2023, he started 14 games with the Chargers before finishing the campaign with the 49ers.

	GP	GS	Tackle	Sack	QBP	TFL	Int	PD	FF	FR
2023	16	14	37	3.0	25	3	0	0	0	0
Career	71	68	230	11 0	77	21	1	5	2	1

- NT 93-T'Vondre Sweat (6-4, 366, Rookie, Texas) Sweat was selected in the second round (38th overall) of the 2024 NFL Draft after winning the 2023 Outland Trophy at Texas. He appeared in 62 games with 17 starts in college, totaling 17.5 tackles for loss and five sacks.
- DT 98-Jeffery Simmons (6-4, 305, 6th Year/6th with Titans, Mississippi State) The 19th overall draft pick in 2019 appeared in 68 games with 66 starts in his first five seasons, totaling 26.5 sacks. He earned Pro Bowl berths in 2021 and 2022. In 2023, he finished the season on injured reserve after participating in 12 games.

	GP	GS	Tackle	Sack	QBP	TFL	Int	PD	FF	FR
2023	12	12	44	5.5	38	11	0	1	1	1
Career	68	66	240	26.5	173	37	0	20	3	4

OLB 49-Arden Key (6-5, 240, 7th Year/2nd with Titans, Louisiana State) - The former third-round pick signed in Tennessee in 2023 following stops in Oakland/ Las Vegas (2018-20), San Francisco (2021) and Jacksonville (2022). He totaled 14 sacks in 71 career games before arriving in Tennessee and added six sacks in his first year with the Titans.

	GP	GS	Tackle	Sack	QBP	TFL	Int	PD	FF	FR
2023	17	9	30	6.0	57	4	0	2	2	0
Career	88	22	128	20.0	175	22	0	7	2	1

LB 56-Kenneth Murray Jr. (6-2, 241, 5th Year/1st with Titans, Oklahoma) - The 2020 first-round pick signed with the Titans in 2024 after appearing in 59 games with 53 starts in four seasons with the Chargers. In 2023, his 107 tackles tied his career high, and his three sacks established a new high.

	GP	GS	Tackle	Sack	QBP	TFL	Int	PD	FF	FR
2023	15	15	107	3.0	13	7	1	4	0	0
Career	59	53	321	5.0	33	21	2	10	1	0

LB 50-Jack Gibbens (6-3, 242, 3rd Year/3rd with Titans, Minnesota) - The 2022 undrafted rookie emerged as a full-time starter in his second season. His 2023 totals included 13 starts and 92 tackles in 14 games. In college, he played one season at Minnesota after four seasons at Abilene Christian.

	GP	GS	Tackle	Sack	QBP	TFL	Int	PD	FF	FR
2023	14	13	92	1.0	7	3	0	3	0	0
Career	19	15	119	1.0	7	3	1	4	0	0

OLB 58-Harold Landry III (6-2, 252, 7th Year/7th with Titans, Boston College) The 41st overall draft pick in 2018 totaled a team-high 41.5 sacks from 2018-23.
After a career-high 12 sacks and a Pro Bowl berth in 2021, he missed the 2022 campaign while on injured reserve. In 2023, he came back to rank second on the team in sacks (10.5) and third in quarterback pressures (48).

	GP	GS	Tackle	Sack	QBP	TFL	Int	PD	FF	FR
2023	17	10	69	10.5	48	14	0	0	0	0
Caroor	Ω1	62	340	115	175	11	2	Q	3	2

CB 13-Chidobe Awuzie (6-0, 202, 8th Year/1st with Titans, Colorado) - The 2017 second-rounder spent four seasons in Dallas and three seasons in Cincinnati before signing with the Titans in 2024. He arrived in Tennessee with 74 career starts and six career interceptions.

	GP	GS	Tackle	Sack	QBP	TFL	Int	PD	FF	FR
2023	15	10	57	0.0	1	2	0	6	1	1
Career	86	74	369	0.0	2	7	6	62	4	3

NCB 21-Roger McCreary (5-11, 190, 3rd Year/3rd with Titans, Auburn) - The 2022 second-rounder appeared in 32 games with 28 starts during his first two seasons, playing on the outside and on the inside of the defense. In 2023, he led the team's defensive backs with 86 tackles.

	GP	GS	Tackle	Sack	QBP	TFL	Int	PD	FF	FR
2023	15	11	86	2.0	4	7	1	6	1	0
Career	32	28	170	2.0	5	9	2	14	1	0

37-Amani Hooker (5-11, 210, 6th Year/6th with Titans, Iowa) - The 2019 fourth-round pick played in 66 games with 37 starts in his first five seasons, and his seven total interceptions from 2020-23 ranked second on the team. He set career highs in 2023 with 13 starts and 80 tackles.

	GP	GS	Tackle	Sack	QBP	TFL	Int	PD	FF	FR
2023	13	13	80	0.0	2	3	1	7	0	0
Career	66	37	245	0.0	6	6	7	22	2	1

S 26-Quandre Diggs (5-9, 197, 10th Year/1st with Titans, Texas) - The three-time Pro Bowler was signed during training camp in 2024. He previously played for Detroit (2015-19) and Seattle (2019-23) after being drafted in the sixth round in 2015. He totaled 24 career interceptions prior to joining the Titans.

	GP	GS	Tackle	Sack	QBP	TFL	Int	PD	FF	FR
2023	17	17	95	0.0	1	1	1	5	0	0
Career	137	117	574	1.0	7	15	24	56	5	2

CB 38-<u>L'Jarius Sneed</u> (6-1, 192, 5th Year/1st with Titans, Louisiana Tech) -Sneed was acquired in a trade in 2024 after he spent his first four campaigns with the Kansas City Chiefs. The former fourth-round pick tallied 10 interceptions and contributed to two Super Bowl titles in Kansas City.

	GP	GS	Tackle	Sack	QBP	TFL	Int	PD	FF	FR
2023	16	16	78	0.0	4	5	2	14	0	1
Career	57	54	303	6.5	29	19	10	40	4	3

### **DEFENSIVE RESERVES**

S 33-<u>Jamal Adams</u> (6-1, 213, 8th Year/1st with Titans, Louisiana State) - Originally a first-round pick by the Jets in 2017, he spent three seasons with the Jets before playing for the Seahawks from 2020-23. The three-time Pro Bowl selection (2018-20) arrived in Tennessee with four career interceptions and 21.5 sacks.

	GP	GS	Tackle	Sack	QBP	TFL	Int	PD	FF	FR
2023	9	9	48	0.0	8	7	0	2	0	0
Career	80	80	494	21.5	78	50	4	36	7	4

- CB 29-Jarvis Brownlee Jr. (5-10, 194, Rookie, Louisville) The fifth-round draft pick (146th overall) was a two-year starter at Louisville, where he totaled 21 passes defensed, including three interceptions, during his final two collegiate campaigns after transferring from Florida State.
- LB 45-Chance Campbell (6-2, 232, 3rd Year/3rd with Titans, Mississippi) Campbell was a sixth-round pick in 2022. He spent his rookie season on injured
  reserve before appearing in four games in 2023. In college, he spent three
  seasons at Maryland before one year at Ole Miss.

	GP	GS	Tackle	Sack	QBP	TFL	Int	PD	FF	FR
2023	4	0	2	0.0	0	0	0	0	0	0
Career	4	Ω	2	0.0	0	0	Ο	Ω	0	Ω

DL 91-Keondre Coburn (6-2, 322, 2nd Year/2nd with Titans, Texas) - Drafted in 2023 by Kansas City in the sixth round, the Titans signed him off the Chiefs' practice squad as a rookie. He also had a stint with Denver in 2023. He appeared in 51 games with 45 starts at Texas.

GP	GS	Tackle	Sack	QBP	TFL	Int	PD	FF	FR
<b>2023/Career</b> 5	0	8	0.0	3	1	0	0	0	0

- OLB 92-Jaylen Harrell (6-4, 247, Rookie, Michigan) The seventh-round draft pick (252nd overall) was a three-time Academic All-Big Ten selection and twice earned All-Big Ten honorable mention. He collected eight sacks in 46 collegiate games and helped Michigan to the 2023 national title.
- DB 24-Elijah Molden (5-10, 192, 4th Year/4th with Titans, Washington) The 2021 third-round draft pick (100th overall) appeared in 33 total games with 16 starts during his first three seasons, including 15 games and eight starts in 2023.

	GP	GS	Tackle	Sack	QBP	TFL	Int	PD	FF	FR
2023	15	8	72	0.0	4	1	1	4	1	1
Career	33	16	137	0.0	11	5	2	8	2	2

LB 41-Otis Reese IV (6-3, 214, 2nd Year/2nd with Titans, Mississippi) - The undrafted rookie appeared in seven games with three starts in 2023. In college, he saw action in 29 games with 27 starts at Mississippi after transferring from Georgia.

GP	GS	Tackle	Sack	QBP	TFL	Int	PD	FF	FR
2023/Career 7	3	15	0.0	0	0	0	0	0	0

OLB 99-Rashad Weaver (6-4, 259, 4th Year/4th with Titans, Pittsburgh) - The 2021 fourth-round pick recovered from a season-ending injury in 2021 to appear in 16 games in 2022, when his 5.5 sacks ranked fourth on the team. He registered 15 games played in 2023.

	GP	GS	Tackle	Sack	QBP	TFL	Int	PD	FF	FR
2023	15	0	16	0.0	6	4	0	1	0	0
Career	33	4	45	5.5	45	11	0	7	2	1





### LAST WEEK VS. THE SEAHAWKS



### Preseason Week 2: Titans 16, Seahawks 15 Saturday, Aug. 17, 2024 • 6:00 p.m. CDT • Nissan Stadium



In Week 2 of the 2024 preseason, the Tennessee Titans hosted the Seattle Seahawks and won by a score of 16-15.

The game began quietly with both teams trading punts the first four possessions of the game before the Seahawks took a 6-0 lead when **QB Sam Howell** lead an eight-play, 84-yard touchdown drive capped off by a 23-yard scoring pass to **WR Easop Winston Jr.. K Jason Myers** missed the extra point attempt off the upright.

Seattle extended its lead to 9-0 with a 27-yard field goal by Myers after **DL Isaiah Iton** sacked Howell for a two-yard loss on third down to force the field goal.

The Titans answered on the next drive. **QB Mason Rudolph** orchestrated a 10-play, 78-yard drive that culminated in a 15-yard touchdown pass to **WR Nick Westbrook-Ikhine** to make it 9-7 with 38 seconds left in the half. The drive also featured three rushing attempts by **RB Julius Chestnut** for 28 yards and a 15-yard completion to **WR Mason Kinsey.** 

Seattle extended its lead to 12-7 with a 48-yard field goal by Myers as the clock expired in the first half.

Following a scoreless third quarter, the Titans brought the score within two with a 21-yard field goal by **K Brayden Narveson** which capped a 14-play, 73-yard drive led by **QB Malik Willis.** The drive featured two completions from Willis to **WR Jha'Quan Jackson** for a total of 41 yards.

The Titans defense forced a Seattle punt on the next possession before the offense took over at their own 18-yard line with Rudolph at the helm. Tennessee drove to the Seattle 38-yard line before Rudolph was sacked on third down forcing a 59-yard field goal attempt by Narveson, who drilled it for the Titans to take their first lead of the night. The 59-yarder was the second longest field goal ever made at Nissan Stadium.

Seattle was forced to punt on their next possession but an interception by **FS Ty Okada** on a Willis pass gave the Seahawks offense the ball at their own 47-yard line. Four plays later, the Seahawks were facing fourth-and-one and opted for a 50-yard field goal by Myers to make 15-13 with 1:55 left in the game.

Tennessee started to drive at their 30-yard line. Rudolph found **TE David Martin-Robinson** for two quick completions to get to the 50-yard line. Rudolph scrambled for 10 yards and then found **RB Julius Chestnut** for 14 yards on the next play. Chestnut rushed three times for three yards before **HC Brian Callahan** called a timeout with three seconds left, sending out the field goal unit. Narveson hit the 46-yard field goal as time expired to take the victory.

SCORING						
	1	2	3	4	Final	
Seattle	6	6	0	3	15	
Tennessee	0	7	0	9	16	

TEAM	SCORING PLAY	TIME
Seahawks	E.Winston 23 yd. pas from S.Howell (kick failed, hru)	1-1:09
Seahawks	J.Myers 27 yd. Field Goal	2-5:04
Titans	N.Westbrook-Ikhine 15 yd. pass from M.Rudolph (N.Folk kick)	2-0:38
Seahawks	J.Myers 48 yd. Field Goal	2-0:00
Titans	B.Narveson 21 yd. Field Goal	4-14:12
Titans	B.Narveson 59 yd. Field Goal	4-7:53
Seahawks	J.Myers 50 yd. Field Goal	4-1:55
Titans	B.Narveson 46 yd. Field Goal	4-0:00

Missed FGs: None Attendance: 60,200 Time of Game: 2:53

Weather: 95°, Sunny, Wind NNW 9 mph

Referee: Craig Wrolstad

CLICK TO WATCH HIGHLIGHTS



### **TEAM STATISTICS**

	Seahawks	Titans
TOTAL FIRST DOWNS	12	
THIRD DOWN EFFICIENCY	2-9-22.2%	
FOURTH DOWN EFFICIENCY	0-0-0.0%	1-1-100.0%
TOTAL NET YARDS	239	338
Plays - Avg.	43-5.6	69-4.9
NET YARDS RUSHING	64	116
Rushes - Avg.	18-3.6	33-3.5
NET YARDS PASSING	175	222
Sacks - Yards Lost	3-16	3-19
PASS ATT-COMP-INT	22-15-0	33-22-1
PUNTS - Avg.	5-51.2	4-43.5
Net Punting Average	44.4	42.3
PUNT RETURNS - Yards	1-5	1-14
KICKOFF RETURNS - Yards	3-95	2-49
INTERCEPTIONS - Yards	1-4	0-0
PENALTIES Number and Yards	7-38	10-90
FUMBLES Number and Lost	1-0	0-0
TOUCHDOWNS	1	1
EXTRA POINTS Made-Attempts	0-1	1-1
RED ZONE EFFICIENCY	0-1-0%	1-2-50%
GOAL TO GO EFFICIENCY	0-0-0%	0-1-0%
SAFETIES	0	0
GIVEAWAYS	0	1
TAKEAWAYS	1	0
TIME OF POSSESSION	22:11	37:49

	WKS STARTE						STARTERS			
OFFEN	SE	DEFE	NSE		OFF	ENS	iΕ	DEFE	NSE	
WR 19	J.Bobo	LB	53	B.Mafe	WR	15	N.Westbrook-	DL	91	K.Corburn
WR 81	L.Shenault	DE	95	M.Adams	TE	88	D.Martin-Rob.	DE	96	T.McLendon
LT 78	S.Forsythe	DT	91	B.Murphy	LT	71	J.Duncan	OLB	92	J.Harrell
LG 64	C.Haynes	LB	58	D.Hall	LG	76	A.Rupcich	OLB	99	R.Weaver
C 51	O.Oluwatimi	LB	48	T.Knight	С	60	D.Brunskill	DB	25	E.Garror
RG 75	A.Bradford	LB	59	J.Rhattigan	RG	73	L.Simmons	LB	45	C.Campbell
RT 66	M.Curtis	CB	23	A.Burns	RT	61	J.Ojukwu	LB	41	O.Reese
TE 38	B.Russell	CB	22	T.Brown	WR	19	J.Jackson	S	44	M.Brown
WR 83	D.Young	CB/S	8	C.Bryant	WR	12	M.Kinsey	S	24	E.Molden
QB 6	S.Howell	SS	24	K.Wallace	QB	7	M.Willis	CB	29	J.Brownlee
RB 25	K.McIntosh	CB	30	M.Jackson	RB	36	J.Chestnut	CB	32	G.Jeudy-Lally

### SEAHAWKS INDIVIDUAL STATISTICS

	Att	Yds	Avg		Lg	TD
	8	46	5.8		12	0
		11	5.5		6	0
		5	5.0		5	0
		3	1.5		3	0
		0	0.0		0	0
	4	-1	-0.3		4	0
	18	64	3.6		12	0
Att	Cmp	Yds	TD	Lg	IN	Rt
14	11	153	1	33	01	136.0
8	4	1 38	0	13	0	63.5
22	15	191	1	33	01	10.2
	No	Yds	Avg		Lq	TD
	3	47	15.7		23	1
	3	27	9.0		18	0
	2	22	11.0		13	0
	2	17	8.5		10	0
		33	33.0		33	0
		17	17.0		17	0
		14	14.0		14	0
	1	9	9.0		9	0
	1	5	5.0		5	0
	15	191	12.7		33	1
	No	Yds	Avg		Lg	TD
	1	4	4.0		4	0
	1	4	4.0		4	0
	Att 14 8 22	2 1 2 1 4 18 Met Cmp 14 11 8 22 15 No 3 3 2 2 1 1 1 1 1 1 1 5 No	8 46 2 11 1 5 2 3 1 0 4 -1 18 64  Att Cmp Yds 14 11 153 8 4 38 22 15 191  No Yds 3 47 3 27 2 22 2 17 1 33 1 17 1 14 1 9 1 5 15 191  No Yds	8 46 5.8 2 11 5.5 1 5 5.0 2 3 1.5 1 0 0.0 4 -1 -0.3 18 64 3.6  Att Cmp Yds TD 14 11 153 1 8 4 38 0 22 15 191 1  No Yds Avg 3 47 15.7 3 27 9.0 2 22 11.0 2 17 8.5 1 33 33.0 1 17 17.0 1 14 14.0 1 9 9.0 1 5 5.0 15 191 12.7  No Yds Avg	8 46 5.8 2 11 5.5 1 5 5.0 2 3 1.5 1 0 0.0 4 -1 -0.3 18 64 3.6   Att Cmp Yds TD Lg 14 11 153 1 33 8 4 38 0 13 22 15 191 1 33  No Yds Avg 3 47 15.7 3 27 9.0 2 22 11.0 2 17 8.5 1 33 33.0 1 17 17.0 1 14 14.0 1 9 9.0 1 5 5.0 15 191 12.7  No Yds Avg 1 4 4.0	8       46       5.8       12         2       11       5.5       6         1       5       5.0       5         2       3       1.5       3         1       0       0.0       0         4       -1       -0.3       4         18       64       3.6       12         Att       Cmp       Yds       TD       Lg       IN         14       11       153       1       33       0         8       4       38       0       13       0         22       15       191       1       33       0         3       27       9.0       18       2       22       11.0       13         2       22       11.0       13       3       33       33       13       11       17       17.0       17       17       17       14       14       14       14       14       14       14       14       19       9       9       9       1       5       5.0       5       15       15       191       12.7       33       3       No       14       4       4 <t< td=""></t<>

Leading Tacklers (Press Box Totals)

T.Knight 8-4-4; M.Blair 7-5-2

Sacks: D.Hall 1; M.Morris 1; J.Sheriff 1

FF: None FR: None

### TITANS INDIVIDUAL STATISTICS

Rushing	Att	Yds	Avg	Lg	TD
J.Chestnut	13	45	3.5	22	0
M.Willis	4	30	7.5	11	0
M.Rudolph	4	15	3.8	10	0
J.Small	7	13	1.9	7	0
H.Haskins	5	13	2.6	5	0
Total	33	116	3.5	22	0

Passing	Att	Cmp	Yds	TD	Lg	IN	Rt
M.Rudolph	17	10	125	1	18	01	101.3
M.Willis	16	12	116	0	24	1	68.8
Total	33	22	241	1	24	1	85.5

Receiving	No	Yds	Avg	Lg	TD
J.Jackson	4	57	14.3	24	0
J.Small	4	24	6.0	16	0
D.Martin-Robinson	3	38	12.7	18	0
B.Oliver	3	22	7.3	14	0
M.Kinsey	2	29	14.5	15	0
J.Chestnut	2	29	14.5	15	0
N.Westbrook-Ikhin	e 2	20	10.0	15	1
S.Schnee	1	14	14.0	14	0
T.Odukoya	1	8	8.0	8	0
Total	22	241	11.0	24	1

None

### Leading Tacklers (Press Box Totals)

C.Campbell 8-4-4; E.Molden 4-3-1; M.Brown 4-2-2

No Yds Avg Lg TD

Sacks: J.Harrell 2; I.Iton 1 FF: J.Harrell 1 FR: None

Interceptions





### **NOTES FROM LAST WEEK'S GAME**

#### **TEAM NOTES**

- The Titans' 16-15 victory gave **Brian Callahan** a win in each of his first two preseason games as a head coach.
- The Titans improved their all-time preseason record at Nissan Stadium to 32-16.
- The Titans own a four-game preseason winning streak, dating back to 2023.
- > The result improved the Titans' current preseason home winning streak to five games, dating back to 2022.
- The kickoff temperature was 95 degrees with 38 percent humidity and a heat index of 98 degrees.
- A total of 38 Titans players on the roster did not participate in the game, including the regular starters on offense and defense.
- The Titans captains for the game were long snapper Morgan Cox, offensive lineman Daniel Brunskill, linebacker Chance Campbell, safety Elijah Molden and wide receiver Nick Westbrook-Ikhine.
- The Titans had more first downs (23 to 12), total net yards (338 to 239), rushing yards (116 to 64) and passing yards (222 to 175) than the Seahawks.
- The Titans defense limited the Seahawks to two third-down conversions on nine attempts (22.2 percent).
- For the second consecutive week, the Titans won the time-ofpossession battle by more than 10 minutes, controlling the ball for 37 minutes and 49 seconds, compared to 22 minutes and 11 seconds by Seattle. In the preseason opener against San Francisco, the Titans had the ball for 35 minutes and 19 seconds.

### LB CHANCE CAMPBELL

- Started and led the defense in tackles for the second consecutive week, totaling eight tackles against the Seahawks. His effort included a tackle for loss.
- Leads the Titans defense through two preseason games with 16 total tackles.

#### **RB JULIUS CHESTNUT**

- Started and led the Titans with 45 rushing yards on a team-high 13 carries
- Added two receptions for 29 yards, giving him a team-high 74 scrimmage yards.
- Gained 22 yards on a rushing attempt during a touchdown drive in the second guarter.
- Leads the team through two preseason games with 120 scrimmage yards.

#### **OLB JAYLEN HARRELL**

- Started and led the defense with two sacks. He totaled three tackles and was credited with a forced fumble.
- Recorded a strip-sack in the first quarter, knocking the ball out of the hands of quarterback Sam Howell. The ball was recovered by the Seahawks.
- Added a four-yard sack of PJ Walker in the third quarter, making the play on third down to force a Seahawks punt.



#### **DL ISAIAH ITON**

- Totaled two tackles, including a sack.
- In the second quarter, he helped end a Seahawks drive with a twoyard sack of Sam Howell on third down.

### WR JHA'QUAN JACKSON

- Started, led the Titans with 57 receiving yards, and tied for the team lead with four receptions.
- Added a 14-yard punt return and a 19-yard kickoff return.
- Registered a 24-yard reception in the third quarter and added a 17-yard catch later in the same series, which ended with a field goal.
- Tied for the team lead through two preseason games with five total receptions.

#### TE DAVID MARTIN-ROBINSON

- > Started and totaled three receptions for 38 yards.
- Caught an 18-yard pass from **Malik Willis** in the fourth quarter.
- On the game-winning drive in the final two minutes of the fourth quarter, he totaled two receptions for 20 yards, including an 18-yarder.
- Leads the team through two preseason games with 68 receiving yards.

#### K BRAYDEN NARVESON

- Made all three of his field goal attempts, which all occurred in the fourth quarter en route to the team's 16-15 victory.
- Made his first attempt of the game from 21 yards, and then gave the Titans their first lead of the game with a 59-yarder to make the score 13-12. The field goal was the second-longest ever made in the preseason, regular season or postseason at Nissan Stadium, which opened in 1999. The only NFL field goal at the venue that was longer was **Rob Bironas**' 60-yarder to defeat the Indianapolis Colts on Dec. 3, 2006.
- Ended the contest with a game-winning, 46-yarder as time expired.
- Has made all four of his field goal attempts through two preseason games.

#### **QB MASON RUDOLPH**

- Completed 10 of 17 passes for 125 yards with one touchdown and no interceptions, amounting to a 101.3 passer rating.
- Entered the contest for the first time with 5:04 on the clock in the second quarter.
- Led a 10-play, 78-yard scoring drive in the second quarter, culminating with his 15-yard touchdown pass to **Nick Westbrook-Ikhine**.
- Led the game-winning drive in the fourth quarter, helping the team go 42 yards on nine plays. The series ended with a 46-yard field goal as time expired. He completed three of four passes for 34 yards on the drive and also had a 10-yard rushing attempt.

### **RB JABARI SMALL**

Rushed for 13 yards on seven carries and added four receptions for 24 yards. His four catches tied for the team lead.

### WR NICK WESTBROOK-IKHINE

- > Started and totaled 20 yards on a pair of receptions, including the team's only touchdown of the game.
- Crossed the goal line on a 15-yard pass from Mason Rudolph in the second quarter.

#### **QB MALIK WILLIS**

- Started and completed 12 of 16 passes for 116 yards with one interception. He added four rushing attempts for 30 yards, including an 11-yard run.
- Led a 14-play, 73-yard drive for a field goal in the second half that took 9 minutes and 23 seconds and included a 24-yard pass to **Jha'Quan Jackson**.





### **SELECT TITANS POSTGAME QUOTES**

**SATURDAY, AUG. 17, 2024** 

### **HEAD COACH BRIAN CALLAHAN**

Just injury notes from the game. Kearis Jackson had a knee, did not return. Does not look bad. I will get further information on the eval in the coming days, but it doesn't seem like its serious. Jabari Small was evaluated for a concussion, did not return. And then, TK McLendon left with a foot, did not return. We'll get more information on that in the next couple of days. Other than that, we came out relatively clean. We had a lot of guys play a lot of football tonight, which was great. But they had to fight through it a bit. It was a lot. A lot of guys played a full game which they are not used to playing. So, great effort from a bunch of guys. We got great situational football today to learn from, which was outstanding in both end of the half and end of the game. And then, to win the game on a walk-off field goal, to get in position was outstanding. And then obviously, (Brayden) Narveson hitting from 59 was something that I didn't have on my bingo card today. So, that was really, really cool to see. Jaylen Harrell with two sacks was really great to see as well. He played a lot of football tonight. I thought we did a really nice job possessing the football too. We managed to chew up some clock and keep the ball on our possession. Penalties are what hurt us today. That was tough. Especially early, had a bunch of third down penalties that knocked us into some long yardage that kind of set us back early in the game, in that first quarter in particular. Really both sides on third down, offense and defense, we had some issues. Got to clean those up. But overall, I told the guys in the locker room that people like to say the preseason doesn't mean anything. Well, it means something to us. It means something to the guys that are playing, and so to go out there and play well and find a way to win a game, that matters to us. Again, won't count for the standings at the end of the year, but it does matter and it's important to see those guys play well and leave on a successful note off the field.

The offensive line had five penalties with one declined. How concerning is it that the backups are committing that many?

Anytime you can hit five of them up front, its concerning. That wasn't very clean on our offensive line up front. Things to take a look at, hand placement, things like that. But yeah, five penalties and having one declined, that's not great.

How would you assess, without seeing the film obviously, the play of Mason Rudolph and Malik Willis?

They both did really good things. They both completed the ball for the most part. They didn't put the ball in harm's way too much. I mean, Malik (Willis) had a high ball that got tipped for the interception that could have lost the game for us at that moment. But, I thought both of them did well, they operated well. They led the team down and scored points, both of them. So, I'll watch the film a little bit further with some more detail. I can give you some better answers once I watch it. But off the field, my initial impression was both of them played well enough.

You alluded to the end of half operation. Just how important is that for you to get to go through that process?

Hugely important for me. I want as much of that as I could possibly get. Just managing timeouts, managing situations. I'm kind of pissed at myself. In the first half, where I took that timeout, I think it was maybe 10 or 12 seconds left on the clock. I should have taken it all the way down, and that might have been the difference in them being able to kick a field goal or not. So, learning lessons as we go. But I should have waited longer to take the timeout. But yeah, it was great.

You rallied twice. How much fun was it to watch that? How cool was it to see guys that maybe weren't in uniform celebrate that?

That's the sign of a really connected team to me. That's one of the things that we preach. And just having those guys up and into it and cheering on the guys that they work with every day, and work hard, and go against on a regular basis. To see that kind of energy and excitement in a preseason game is going to serve us well. It's important to see that. So, I'm happy they did, and I had plenty of energy too when he made that field goal to win. So, it was exciting.

59 from Brayden Narveson and you said you didn't have it on your bingo card. It looked like it had a lot more on it. What kind of leg has he shown in practice? What did you think is range was?

He's shown that range. That part wasn't surprising. I was getting ready to punt it, and Colt (Anderson) kind of yells at me, he goes 'Kick it, kick, kick it,' and I was like, alright, we'll kick it. I'll give the kid get a shot at it from 59. Colt had a ton of trust in him. Obviously works with him very closely and understands the range that he has and where he could be accurate from. Great call by Colt to push me to kicking it, and unbelievable execution. 59 yards is no small feat. That's a grown man kick in the NFL. I mean, it's not easy to hit. So, that was great for him to put on tape for himself, too. So, really cool to see.

How do you see the running back competition? Hassan Haskins didn't play any offense in the first half. But he got in the second, how do you see he and Julius Chestnut?

I think it's still a competition. I think Julius (Chestnut) has played well for himself. He's put himself out there. Played well overall, done all the things we ask the running back to do. So, he got the first carries, and then I think Jabari Small's played really well too. We've got some competition there, and I think that those guys have played probably a little bit better than Hassan (Haskins) at this point. Obviously, Hassan is a special teams demon and that matters too. So, that competition is ongoing. We've got another week to go.

Do you feel like Jha'Quan Jackson built on a good week? Was Kyle Philips out because of his hamstring and is he going to miss time because of that?

Yeah, Kyle's (Philips) out with the hamstring. I don't know when he'll be back. I'm hopeful that he might get back for practice, potentially the game. But we wanted to make sure that we got a really good long look at Jha'Quan (Jackson) as a returner, obviously with how he returned last week and what we've seen in practice and his performance at receiver in the game. He earned himself a really long look, and we want to make sure what we saw last week was real. And he has continued to stack competitive days as a receiver and a returner. That's a really positive step for him, and it's really good to see him make some plays in the passing game as well.

David Martin-Robinson seemed to step up big in that fourth quarter for you. What does he fall in that tight end hierarchy?

Yeah, he's making a push. He's really done a nice job for an undrafted player. He's been a nice surprise for us. He's got a really unique ability because he's a really smooth runner and smooth catcher. But he's also physical and he's strong, so he can do a lot of things for us, particularly special teams is one of them when you're fighting for that third and fourth tight end spot. Really, really pleased with where he's at and what he's shown us, and excited about his potential as a tight end. I think he's shown that every week now.

Do you have a better feel for rookies Jaylen Harrell and Isaiah Iton on the defensive line? Are you building depth there?

Yeah. Building depth with those guys is always going to be important. It was good to see Jaylen (Harrell) with some production tonight. That was great. I'll know more when I watch tape tomorrow, with Isaiah (Iton) as well. But anytime that you've got some depth you can build and guys—that even if they don't make your roster—are practice squad players that you feel good about elevating if you get in a pinch, those are the guys you're looking for and as many of those as you can find. So, I thought those guys played hard and played well tonight.

Nick Folk is automatic, but he can't hit from 59 yards. Does that make you take another look at that spot?

At this point, no, I don't think so. But I think it was good to see a hit from 59 and Narveson hit it. So no, I don't think that changes much at the current moment. But it was really a positive development for us and for him that he can put that on tape and in live action to hit that field goal.

As the news came out about Arden Key, what are your thoughts on that suspension being overturned?

Same as they were the last time we talked about it. It's a league matter, and until we get any kind of official word from the league, then I'll refrain from comment, just like I did last time. So, that's about all I can answer on that one.

Throughout the whole time, have you held hope that it would get overturned?

It was in the league's hands for the appeal process. There's nothing I can do or say or we can do as an organization. It's in their hands officially. So, you just wait and yeah, you're hopeful, of course, but you wait and you see what happens.

It was a little surprising to see as much of Nick Westbrook-Ikhine tonight as we did. What was the thought process behind him playing a half?

It was just good to see him play. We wanted to put him in position to make some plays for us, which he did. It was good to see him get in the end zone. Not that I need to see a lot from NWI (Nick Westbrook-Ikhine). I know what he's capable of and how productive he's been. But when you've got as many guys as we have, he's kind of forced into action. So, he's got to be able to play a little bit, and hopefully it allowed the quarterbacks to play well. Sometimes there's a comfort level in having some of those types of players out there with you. And that's just kind of where you're.

Is him playing and Treylon Burks not a reflection of hierarchy? Or is that just different guys, different situations?





### **SELECT TITANS POSTGAME QUOTES**

Different guys, different situations. Different positions too.

With injuries kind of happened at the inside linebacker spot, obviously Chance Campbell continues to build off the momentum in practices and games, what else does he need to show you or do you feel like you're seeing a lot from him?

Seeing a lot. I think he's really done a nice job of stacking competitive performances, showing that he's capable of being one of those backup inside linebackers that's contributing on special teams. I mean, he flies around the field, he plays really hard. He's got a ton of energy. So, seeing a lot of great things from him in two games, and he's made a really strong case for himself.

Are you seeing a lot from that group of corners with Tre Avery, Jarvin Brownlee Jr., Eric Garror, Gabe Jeudy-Lally, these guys. Are they contributing to your liking so far?

Yeah, I think that preseason can be challenging for those guys. They're going up against different offenses and sometimes the balls get over their head. I thought they've competed really well though. That's the key point. When you're evaluating those guys, it's more about are they doing what they're supposed to do? Are their eyes right? Is the technique right? Are they being competitive on the football? And so far, I've been pretty pleased with what we've seen there. I'm sure there's plenty of room for improvement, it's not perfect. But, I've been, particularly with Jarvis (Brownlee Jr.), been really happy with what we've seen out of him.

### **QUARTERBACK MASON RUDOLPH**

Preseason, regular season is it always, I guess, fun to lead one of those drives at the end and how was the win tonight?

Yeah. It was fun. We hadn't had much work in the two minute. And so, I was proud of the way—in pracitce—I was proud of the way the guys communicated and remembered our operation and huddle. Whether we were in the huddle or no huddle, go over the line, getting out of bounds and run to the ball to the ref. So that's kind of all—it's good to get a dry run in the preseason doing that.

Have you had a lot of games where you kind of rotated like tonight? No.

#### What's that like for you?

I mean it's what the preseason is. You got to stay on your feet. But going back and forth each drive, you got to kind of stay warm and stay loose on the sidelines.

Still got a week to go in the preseason. Do you like what you've done up until this point to get ready for the season?

Yeah. I think—I was talking my dad the other night primarily as a backup quarterback. You know, you get through the dog days of camp and you start to get a little tired or rundown. But I try to remind myself, 'Hey buddy, you don't get these reps when the season starts, unless your number is called. Man I just want to enjoy each and every day this camp. Coach Cally (Brian Callahan), he's done a good job of keeping the guys up, giving us some off days. But, you know attack it, have a good week and then finish it off in New Orleans.

### **QUARTERBACK MALIK WILLIS**

You look comfortable and relaxed back there operating the offense. It seems to fit you maybe better, than some of the things in the past.

I think its awesome. Also, I think that I just continue to try to learn from any miscues I've made in the past, and just try to understand the essence of where I went wrong and just continue to try to build on it. And I think it helps that you've got coaches, like I said, that give you the intent of what they want out of the play. I just have to continue to work on not getting so stuck in the progression that I don't realize, 'Okay, it's breaking down around me, I need to get the ball out a little bit faster and find my quick answers.'

One of the challenges in the preseason, can be coming on for a series or two, and off for a series or two, on and off. And the guys around you are changing from series to series, quarter to quarter. What do you do as a quarterback to help yourself carry momentum over from long breaks in between you playing and not playing?

You do the best you can. I mean, more than anything, it's your job. So, you're called to be ready whenever, and that goes on in the season. As a backup at this point in time, you just have to be ready whenever your number is called, so this is nothing new. You've just got to focus on when you get in there, executing, more than who's in there with you. Everybody's supposed to know where they're supposed to be. That's why we practice all the time. But, just understanding what you're being called to do with each play and going to execute to the best of your ability.

### LINEBACKER CHANCE CAMPBELL

You had to be proud tonight of the defense. It was a close game. What do you feel about the defense coming together?

Yeah, I think we put together some good drives. We have some of their drives that we definitely want back, but it was good to see what we did well.

You've been practicing a week against the Seahawks, but tonight and last week you seemed real focused just wanting to make an impact.

I appreciate that. I just want to help this team, the best way I can, and I just got to do my job because we have a great system in place and I have great guys around me, so I need to do a better job of doing that, working hard and staying focused to my job.

It has been a grind already, but how do you feel the defense is coming together at this point?

I think we're showing some good stuff. Like with anything, there's always stuff to improve. I think getting a second game under our belt, and I think winning, well all this matters. So it's cool that we could get that done, but the game film will show us a lot of stuff that we can get better, and improve on.

#### **OUTSIDE LINEBACKER JAYLEN HARRELL**

Preseason and a close game. Defense did what they had to do. How do you feel about tonight's win?

It was a hard-fought battle. Offense, defense, special teams we all came together, and we got the victory. A lot of us played a lot of snaps. We knew we had to push through. Feels tiring, you got to keep going. So, we just kept going and played together as one. We got the victory. Shout-out Brayden (Narveson), 59-yarder and the game-winner.

What was it like playing tonight under the lights with referees and with fans, against guys you'd been practicing with all week?

Yeah, it was definitely—practicing against them all week, you kind of get more of an idea of a plan, like who you're going against, how you attack them all week, is there stuff that we're getting beat on. So, I liked practicing against them to get a better feel for them.

#### **WIDE RECEIVER JHA'QUAN JACKSON**

How much confidence are you building just with this momentum carry from really the moment you stepped out on the field and then in preseason games and now another one?

Oh, it's not just me, it's just the whole team has a lot of confidence. I don't know what it is. I think the biggest thing about this year, we've been doing a lot of team bonding where we go together, we do everything together. So, it just brings us together and it's just a connection. Football is all about brotherhood. Can I count on the man to the left and right of me? That's the biggest thing. Last week, we went to Top Golf. The week before that, we did some things. And As the season goes on and we get time off, we're going to do more things because we're trying to bring a team together. Coach (Brian) Callahan's motto is 'Hunt Together.' And with that confidence of just relying on each other, we are going to be successful. Even if something happens bad, "Come on, bro. It's the next play. You've got to put that behind you.'

#### KICKER BRAYDEN NARVESON

What's more exciting for you kicking the game winner or drilling one for 59 that could have gone another 10?

The game winner, probably just because I love to win, and I wanted to help my team win. At the end of the day, the 59 is cool, but the 47 is what won the game. So that's kind of how I view it at least.

When you stepped up for that 59-yarder, what are you thinking? It's obviously got to have some leg to it, but you also have to get it over the line?


Just be smooth. I knew I had the leg; I knew I had the distance. Just be smooth, trust it and just go make it. That's about it.

What's been your mentality in camp? They've had Nick Folk who was great last year, and you come in here to do what you do. How do you approach things every day?

Every day I'm just trying to get better. And Nick (Folk) is really, really instrumental in helping me. He's one of the greatest of all time to do it. And so, it's really fun to learn from somebody like that, but at the end of the day, compete as well. It feels good. I'm kind of speechless a little bit, so sorry.







Click to access the 2024 Titans Media Guide

### TITANS PLAYERS NOT IN THE MEDIA GUIDE

#### 78d - DL ABDULLAH ANDERSON 6-4, 295, 4th NFL Season, Bucknell

- > Abdullah Anderson was signed by the Titans on Aug. 16, 2024. He previously had a four-week stint on the team's practice squad in 2021.
- ➤ Prior to rejoining the Titans, Anderson played in 33 NFL games with eight starts. His experience included six games with the Bears (2019), one game with the Minnesota Vikings (2020), three games with the Green Bay Packers (2021), 16 games with the Atlanta Falcons (2022) and seven games with the Washington Commanders (2023).
- As a member of the Commanders in 2023, he totaled eight tackles, a half sack, a tackle for loss and a fumble recovery in seven appearances.
- $\succ$  In 2022, Anderson achieved career highs as a member of the Falcons with eight starts, 40 tackles, one sack and two tackles for loss.
- ➤ He entered the NFL in 2018 as a rookie free agent with the Bears.
- > During a four-year playing career at Bucknell University, he was credited with 15.5 career sacks and was a three-time All-Patriot League first-team selection.

### 26 - S QUANDRE DIGGS

#### 5-9, 197, 10th NFL Season, Texas

➤ Quandre Diggs was signed by the Titans as a free agent on Aug. 6, 2024. ➤ He totaled nine seasons between his time with the Detroit Lions (2015-19) and Seattle Seahawks (2019-23). He was originally drafted by the Lions in the sixth round (200th overall) of the 2015 NFL Draft and later traded to the Seahawks during the 2019 campaign. His career totals with the Lions and Seahawks included 137 games played, 112 starts, 24 interceptions, 56 passes defensed, 574 tackles, one sack, five forced fumbles and two fumble recoveries.

- ➤ He was named to three consecutive Pro Bowls with the Seahawks from 2020 to 2022.
- ➤ In 2023, Diggs started every game for the Seahawks for the fourth consecutive season. He totaled a career-high 95 tackles to go along with one interception and five passes defensed.
- > From 2017 through 2022, Diggs was the NFL's only player to record at least three interceptions every season. He set a career benchmark with five interceptions in 2020 and matched the number in 2021.
- > During his first two years in Detroit, he started a total of eight games. In his third season, he registered 11 starts before starting 16 games for the first time in 2018.
- ➤ Diggs played cornerback at the University of Texas, where he never missed a game in four seasons, appearing in 52 games with 49 starts. He finished his collegiate career tied for ninth in Longhorns history with 11 interceptions, while his 37 career passes defensed tied for ninth on the all-time list. He earned All-Big 12 honors three times (2011, 2013, 2014).
- He is a native of Houston, Texas.

#### **62 - OL COREY LEVIN**

#### 6-4, 307, 6th NFL Season, Chattanooga

- ➤ Corey Levin re-signed with the Titans on July 25, 2024. Previously, he was claimed by the Titans off waivers from the New York Jets on Sept. 1, 2021, rejoining the team that selected him in the sixth round (217th overall) of the 2017 NFL Draft.
- ➤ In 2023, he participated in 16 games as a reserve.
- > In 2022, he appeared in all 17 games, including starts at center in the final three games of the season.
- ➤ In 2021, he appeared in 12 games as a reserve. After spending the first four games of the season on the practice squad, he was signed to the 53-man roster on Oct. 8.
- ➤ He played in 16 games during his previous stint with the Titans (2017-18) before spending time with Denver and Chicago in 2019 and New England in 2020. He signed with the Jets during the 2021 offseason and was there through the 2021 preseason.
- ➤ In 2018, he appeared in all 16 games for the Titans with one start (Oct. 21 vs. the Chargers in London).
- > As a rookie in 2017, Levin spent the entire season on the 53-man roster but did not see game action. He was inactive 14 times and did not play in two other contests.
- ➤ A native of Dacula, Ga., he appeared in 52 career games with 51 starts at Chattanooga, 45 of which were consecutive. He developed versatility over his four-year collegiate career, making starts at left guard, and both tackle spots.

#### 59 - OLB SHANE RAY

#### 6-3, 245, 5th NFL Season, Missouri

- > Shane Ray was signed as a free agent on July 25, 2024. He participated as a tryout player in the Titans' May 2024 rookie minicamp.
- ➤ Ray was originally selected by the Broncos in the first round (23rd overall) of the 2015 NFL Draft and played four seasons in Denver. His totals with the Broncos included 15 starts, 14 sacks, two forced fumbles, two fumble recoveries and two passes defensed in 49 games.
- > In 2016, he achieved career highs with 16 games played, eight starts, eight sacks and two fumble recoveries.
- Following his career in Denver, he spent time but did not appear in a game with the Baltimore Ravens (2019) and Buffalo Bills (2023). Additionally, Ray was a member of the Canadian Football League's Toronto Argonauts in 2021 and 2022.
- ➤ A native of Shawnee Mission, Kan., Ray played three seasons at the University of Missouri, where he received unanimous Southeastern Conference Defensive Player of the Year honors following his 2014 junior season.



### **2024 TITANS SCHEDULE NOTES**

### **SEASON NOTES**

- PLAYOFF OPPONENTS: The Titans have six total games against five playoff teams from last season. They have home games against Green Bay and Houston and road contests at Miami, Buffalo, Detroit and Houston. Four of those six games are against 2023 division winners: Houston twice (AFC South), Buffalo (AFC East) and Detroit (NFC North). The six games against reigning playoff clubs are the fewest for the Titans since they had five such games entering the 2020 campaign.
- TV BREAKDOWN: Excluding their Week 18 matchup with the Texans, which has yet to be assigned a broadcasting network, the Titans are currently scheduled for nine contests on CBS, six games on FOX, and one game on ESPN. Due to the NFL's flex scheduling, some contests could be moved to a different network from the one appearing on the initial schedule.
- ➤ TIME (ZONE) TRAVEL: Besides a trip to Los Angeles to face the Chargers in Week 10, the Titans stay in either the central time zone (10 games) or eastern time zone (six) for the duration of 2024, including the preseason. Other than Los Angeles, the farthest west they travel is Houston.
- > HIGH NOON: During the regular season, 14 of the Titans' 16 games prior to Week 18 are scheduled for Sundays at noon CT.
- FIRST-YEAR COACHES: Brian Callahan is one of eight NFL head coaches in their first season with their current team. He and the Titans face three of the others, all within a five-week span: Jerod Mayo's New England Patriots, Jim Harbaugh's Los Angeles Chargers, and Dan Quinn's Washington Commanders. Additionally, the Titans go against the Seattle Seahawks and new head coach Mike Macdonald in the second week of the preseason.
- ➢ QUARTERBACKS 1-2-3: The 2024 NFL Draft featured quarterbacks in the top three selections, beginning with Caleb Williams going first to Chicago, followed by Jayden Daniels to Washington and Drake Maye to New England. The Titans face each of those teams this season, in addition to the Minnesota Vikings, who drafted J.J. McCarthy with the 11th overall selection.
- DIVISIONAL WAITING GAMES: The Titans must wait until Week 6 against Indianapolis to play their first AFC South matchup of 2024. It is their longest wait for a divisional game since 2010 (Week 6 at Jacksonville). However, the Titans conclude 2024 with divisional games in five of the final seven weeks, including three consecutive division battles to conclude the schedule.
- ➤ THREE GAMES BASED UPON 2023 FINISH: Every NFL team has two intraconference games and one interconference matchup based on the previous year's standings. As a result of the Titans' fourth-place finish in 2023, they host the AFC North's fourth-place Bengals, and they visit the fourth-place Chargers from the AFC West and the Washington Commanders from the NFC East. Overall, the Titans' strength of schedule is .491 (142-147) based upon their opponents' combined 2023 record, which is tied for the 21st most difficult schedule out of 32 NFL teams.
- FACING TOP OFFENSES AND DEFENSES: The Titans face four of the NFL's top 10 offenses from last season: Miami (No. 1 overall offense), Buffalo (No. 4), Detroit (No. 3) and Minnesota (No. 10). They also contend with four of the top 10 defenses from 2023: the New York Jets (No. 3 overall defense), Miami (No. 10), Buffalo (No. 9) and New England (No. 7).

### **WEEK-BY-WEEK NOTES**

PRESEASON WEEKS 1-3: The Titans play their first two preseason games at home, beginning with a visit by the reigning NFC Champion San Francisco 49ers. Prior to joining the Titans, executive vice president/ general manager Ran Carthon was with the 49ers for six seasons as director of pro personnel (2017-20) and director of player personnel (2021-22). San Francisco running back Christian McCaffrey is the reigning AP Offensive Player of the Year ... In Week 2 of the preseason, the Titans host the Seattle Seahawks, who are in their first season under current head coach and former Baltimore Ravens defensive coordinator Mike Macdonald ... Finally, the Titans conclude the preseason on the road at New Orleans, where they opened the 2023 campaign and fell by

- a final score of 16-15. The Caesars Superdome in New Orleans is the future site of Super Bowl LIX.
- ▶ WEEK 1 at CHICAGO: The Brian Callahan head coaching era begins for the Titans with a visit to Soldier Field, which opened in 1924 ... FOX is scheduled to televise the game ... It is the first time the Titans and Bears franchises will play on Kickoff Weekend ... The Titans enter 2024 with an all-time record of 32-32 in season openers ... Although the Titans and Bears have clashed in the preseason four times in a seven-year span (2017, 2019, 2021 and 2023), this is the Titans' first appearance at Soldier Field during the regular season since a 27-21 victory on Nov. 27, 2016. Tennessee also took the last regular season meeting at Nissan Stadium on Nov. 8, 2020 by a score of 24-17 ... With a pair of top 10 picks in the 2024 NFL Draft, the Bears selected University of Southern California quarterback Caleb Williams first overall and University of Washington wide receiver Rome Odunze ninth overall ... The Bears fielded the NFL's top-ranked rushing defense in 2023 (86.4 opponent rushing yards per game).
- WEEK 2 vs. NEW YORK JETS: Tennessee owns a 12-13 record in home openers at Nissan Stadium since the venue opened in 1999 ... The Jets make their first appearance at Nissan Stadium since Dec. 21, 2018, when the Titans won 26-22 ... Jets quarterback Aaron Rodgers, a four-time league MVP, returns for his second season with the team after suffering a season-ending injury in Week 1 of the 2023 campaign.
- ➤ WEEK 3 vs. GREEN BAY: The Packers have not made an appearance at Nissan Stadium since a 47-25 Titans victory on Nov. 13, 2016 ... Green Bay is led by head coach Matt LaFleur, who was the offensive coordinator in Tennessee in 2018 before going to Green Bay the following season ... Packers quarterback Jordan Love enters his second full season as the team's starting quarterback. He passed for 4,159 yards and 32 touchdowns in 2023 ... Titans president of football operations Chad Brinker was employed by the Packers from 2010 through 2022 ... The Titans own an 8-6 all-time record against Green Bay, including a 5-2 mark since 1999.
- ➤ WEEK 4 at MIAMI (MONDAY NIGHT FOOTBALL): The Titans trek to South Florida for a rematch of a 2023 Monday night thriller (Dec. 11), when quarterback Will Levis engineered a comeback victory for Tennessee. The Titans scored 15 points in a span of 51 seconds, erasing a 14-point deficit to win 28-27. They became the first NFL team since the Oakland Raiders in 1976 (vs. Pittsburgh) to win in regulation after trailing by 14 or more points with less than three minutes to go in the fourth quarter ... The Titans own a 26-19 all-time record on Monday Night Football, including nine wins in their past 12 appearances ... Featuring quarterback Tua Tagovailoa and wide receiver Tyreek Hill, the Dolphins produced the NFL's top-ranked overall offense (401.3 total yards per game) and passing offense (265.5) in 2023.
- WEEK 5 (BYE): The Titans are set for a bye during the first weekend in October, marking their earliest bye since Week 4 in 2020 ... They enter the year with an eight-game winning streak in contests after the bye, sharing the NFL's best current streak with the Buffalo Bills.
- ➤ WEEKS 6 & 16 vs. INDIANAPOLIS: Two second-year quarterbacks— Tennessee's Will Levis and Indianapolis' Anthony Richardson—could meet for the first time in their careers. Richardson's rookie season came to a premature end in a game against the Titans (Oct. 8, 2023), three weeks before Levis made his NFL debut ... Colts second-year head coach Shane Steichen served as the offensive coordinator of the Philadelphia Eagles at the same time that new Titans defensive coordinator Dennard Wilson was on the Eagles staff as defensive backs coach (2021) and defensive backs coach/defensive passing game coordinator (2022), culminating with Philadelphia's appearance in Super Bowl LVII ... First-year Titans general manager Ran Carthon spent the majority of his three NFL seasons as a player (2004-06) with the Colts.
- ▶ WEEK 7 at BUFFALO: Two original AFL rivals meet for the sixth time in a seven-year span ... In 50 previous all-time meetings with the Bills, including playoffs, the Titans own a 30-20 record ... The Titans won consecutive home games against the Bills in 2020 and 2021 before the Bills took the most recent matchup at Highmark Stadium on Sept. 19, 2022 ... Buffalo carries a streak of five consecutive playoff seasons and four straight AFC East titles into 2024 ... Bills quarterback Josh Allen enters his seventh NFL season and is one of only two NFL quarterbacks (Patrick Mahomes) who have passed for more than 4,000 yards in each





### **2024 TITANS SCHEDULE NOTES**

of the past four campaigns.

- ➤ WEEK 8 at DETROIT: The Titans make their third all-time appearance at Ford Field, where they are 2-0 with wins in 2008 and 2016 ... The Titans are 10-3 all-time against Detroit, and their current six-game winning streak against the Lions is their longest active winning streak against any opponent. Most recently, the Titans won 46-25 at Nissan Stadium on Dec. 20, 2020 ... New Titans head coach Brian Callahan was the quarterbacks coach for the Lions in 2016 and 2017 ... Led by head coach Dan Campbell and quarterback Jared Goff, the Lions won the NFC North in 2023, marking the organization's first division title since 1993. They advanced to their first NFC Championship game since 1991, ultimately falling to the San Francisco 49ers.
- ➤ WEEK 9 vs. NEW ENGLAND: Led by new head coach Jerod Mayo, who attended the University of Tennessee from 2004 through 2007, the Patriots make their first visit to Nissan Stadium in the regular season since Nov. 11, 2018, a game won by the Titans 34-10 ... Mayo takes over the reins in New England after playing and coaching under previous head coach Bill Belichick ... Patriots rookie and former North Carolina Tar Heels quarterback Drake Maye was the third-overall draft pick in 2024 ... Titans quarterback and Madison, Conn., native Will Levis could make his first career appearance against the Patriots.
- ➤ WEEK 10 at LOS ANGELES CHARGERS: The Titans and Chargers meet for the third consecutive season ... In their only previous encounter at SoFi Stadium, the Chargers defeated the Titans 17-14 on Dec. 18, 2022 ... Most recently, Tennessee won 27-24 in overtime at Nissan Stadium on Sept. 17, 2023 ... Head coach Jim Harbaugh is in his first season with the Chargers after leading the University of Michigan to a national title in 2023. Harbaugh was the head coach of the San Francisco 49ers from 2011 to 2014 prior to coaching at Michigan. His father, Jack Harbaugh, was the head coach at Western Kentucky University from 1989 to 2002 ... The Titans look for their first road victory against the Chargers since 1990.
- ➤ WEEK 11 vs. MINNESOTA: The Vikings are scheduled to make their third all-time appearance at Nissan Stadium and their first since 2016 ... The most recent Titans-Vikings matchup in the regular season was at Minnesota on Sept. 27, 2020. Then-rookie Vikings wide receiver Justin Jefferson recorded his first career start, touchdown and 100-yard game, but the Titans won 31-30 ... In the 2024 NFL Draft, the Vikings selected Michigan quarterback J.J. McCarthy with the 11th overall pick.
- ➤ WEEKS 12 & 18 vs. HOUSTON: The Texans and Titans collectively feature a pair of top quarterbacks from the 2023 rookie class: C.J. Stroud (first round, second overall) and Will Levis (second round, 33rd overall), respectively ... Stroud won the 2023 AP Offensive Rookie of the Year Award, and his teammate, defensive end Will Anderson, was named the AP Defensive Rookie of the Year ... During the 2024 offseason, the Texans signed former Titans defensive end Denico Autry and linebacker Azeez Al-Shaair as unrestricted free agents ... The Titans, who lead the all-time series 23-21 heading into 2024, look to end the Texans' three-game winning streak in the rivalry ... Week 18 marks the fourth time in a six-year span the two rivals conclude the regular season against each other.
- ➤ WEEK 13 at WASHINGTON COMMANDERS: The Titans and Commanders clash in 2024 as a result of their respective divisional finishes in 2023 ... The Titans have won the past two contests in the series, including most recently a 21-17 victory at Washington on Oct. 9, 2022 ... During the 2024 offseason, the Commanders hired a new general manager, Adam Peters, and a new head coach, Dan Quinn ... Peters and Titans executive vice president/general manager Ran Carthon previously worked together at the San Francisco 49ers ... Quinn, who was the head coach of the Atlanta Falcons from 2015 to 2020, arrives in Washington following his role as the defensive coordinator of the Dallas Cowboys.
- ➤ WEEKS 14 & 17 vs. JACKSONVILLE: The annual Titans-Jaguars series heads into its 30th season since the Jaguars' inaugural 1995 campaign ... The two rivals face each other twice in the month of December ... The Titans won the most recent contest, a 28-20 victory in the 2023 season finale at Nissan Stadium ... During the 2024 offseason, former Jaguars wide receiver Calvin Ridley was signed by the Titans as an unrestricted free agent. In 2023, during his only season with the Jaguars, Ridley started every contest and caught 76 passes for 1,016

- yards and eight touchdowns ... New Titans offensive coordinator Nick Holz also arrives from Jacksonville, where he was the Jaguars' passing game coordinator.
- ➤ WEEK 15 vs. CINCINNATI: Early in the 2024 offseason, the Titans made Brian Callahan the 20th head coach in franchise history after he spent the previous five campaigns as Cincinnati's offensive coordinator. During his tenure in Cincinnati, Callahan served under head coach Zac Taylor, helping the Bengals to two AFC North titles, two AFC Championship appearances and a Super Bowl berth ... Wide receiver Tyler Boyd spent the first eight seasons of his career with the Bengals before signing with the Titans as a free agent in 2024 ... This is the fourth consecutive season in which the Bengals have visited Tennessee in either the postseason (2021) or regular season (2022-24) ... The Titans took last year's contest on Oct. 1 by a final score of 27-3.

### **NEW FACES IN 2024**

The following lists include coaches and players who joined the Titans after the 2023 season ended.

#### **Coaching Staff**

Brian Callahan Head Coach Colt Anderson Special Teams Coordinator Offensive Coordinator Nick Holz Dennard Wilson **Defensive Coordinator** Ben Bloom **Outside Linebackers** Frank Bush Linebackers Bill Callahan Offensive Line Steve Donatell Defensive Assistant Scott Fuchs Assistant Offensive Line Bo Hardegree Quarterbacks Steve Jackson Secondary/Safeties Tom Jones Assistant to the Head Coach

Randy Jordan Running Backs

Mark Lovat Assistant Strength and Conditioning

Payton McCollum Assistant Wide Receivers

Tracy Rocker Defensive Line

John Shaw Assistant Sports Performance - Speed Training

Grant Thorne Assistant Strength and Conditioning

Tyke Tolbert Wide Receivers

Zac Woodfin Director of Sports Performance

#### Veteran Players - One or More Years of Prior Experience

Jamal Adams	S	Kenneth Murray Jr.	LB
Abdullah Anderson	DL	Tony Pollard	RB
Chidobe Awuzie	CB	Shane Ray	OLB
Tyler Boyd	WR	Calvin Ridley	WR
Geron Christian Sr.	OL	Mason Rudolph	QB
Lloyd Cushenberry III	С	L'Jarius Sneed	CB
Quandre Diggs	S	Nick Vannett	TE
Sebastian Joseph-Day	DL	Leroy Watson IV	Τ

#### **Draft Picks (Round)**

JC Latham (1)	Т	Jha'Quan Jackson (6)	WR
T'Vondre Sweat (2)	NT	James Williams (7)	LB
Cedric Gray (4)	LB	Jaylen Harrell (7)	OLB
Jarvis Brownlee Jr. (5)	CB		

#### Undrafted Rookies (R) and First-Year Free Agents (1)

onaranca moonioo (m)	uuu.	rour rroorigonio (r)				
Brian Dooley (R)	Т	Brayden Narveson (R)	K			
Khalid Duke (R)	OLB	Bryce Oliver (R)	WR			
Keaton Ellis (R)	S	Sam Schnee (R)	WR			
Isaiah Iton (R)	DL	Jabari Small (R)	RB			
Robert Javier (R)	CB	Cole Spencer (R)	G			
Gabe Jeudy-Lally (R)	CB	Steven Stilianos (R)	TE			
David Martin-Robinson (R) TE						

As of Aug. 18, 2024





### WHAT TO LOOK FOR IN 2024

#### WHAT TO LOOK FOR - TEAM

- The Titans franchise is set to embark on its 65th season—the 26th campaign as the Titans after 39 seasons as the Oilers
- > The Titans can earn their fifth playoff berth in an eight-year span.
- ➤ The Titans are slated to play the 1,000th regular season game in franchise history in the season finale against Houston (Jan. 4-5).

#### **HEAD COACH BRIAN CALLAHAN**

> Begins his tenure as the 20th head coach in franchise history.

#### **S JAMAL ADAMS**

Needs 3.5 sacks (21.5 entering 2024) to reach 25 career sacks. He would become the sixth defensive back to reach the mark since individual sacks became an official statistic in 1982, joining Rodney Harrison (30.5), Ronde Barber (28), Brian Dawkins (26), Adrian Wilson (25.5) and Carnell Lake (25).

#### **WR TYLER BOYD**

Can record his seventh consecutive season with at least 50 receptions and 500 receiving yards. He is tied for the NFL's seventh-longest such active streak entering 2024.

#### **LS MORGAN COX**

- Enters 2024 ranked 10th in the NFL in career games played among active players (216 entering 2024).
- By appearing in all 17 contests in 2024, which would give him 233 career games, Cox would rank fourth in career NFL games among all players from the University of Tennessee. He would trail only Jason Witten (271), Peyton Manning (266) and Dustin Colquitt (255).

#### **S QUANDRE DIGGS**

Enters 2024 as the NFL's only player with an active streak of 17 starts and at least one interception in three consecutive seasons.

#### K NICK FOLK

- Enters 2024 ranked seventh in the NFL in career games played among active players (228 entering 2024).
- Needs 18 field goals to reach 400 for his career. Entering 2024, only 13 players in NFL history previously reached the mark. His 382 career field goals through 2023 ranked 19th in NFL annals.
- Goes into 2024 with an NFL-record streak of 78 consecutive field goals made from under 40 yards. His last miss in that range was a 31-yarder against New England on Oct. 5, 2017, when he played for the Tampa Bay Buccaneers.

#### WR Deandre Hopkins

- Enters 2024 with more receptions (928) and receiving yards (12,355) than any other player since he entered the NFL in 2013.
- Needs 72 receptions to reach 1,000 in his first 12 seasons. Only Jerry Rice (1,050), Marvin Harrison (1,042), Larry Fitzgerald (1,018) and Andre Johnson (1,012) have previously reached the mark in their first 12 seasons. Hopkins recorded 928 receptions in his first 11 seasons. Through 2023, only 14 total players in NFL history had reached the 1,000 career reception plateau.
- Needs 72 receptions, 645 receiving yards and seven touchdown catches in 2024 to become the ninth player in NFL history to total at least 1,000 receptions, 13,000 receiving yards and 85 touchdown catches during his career. Hopkins would join Jerry Rice, Marvin Harrison and Larry Fitzgerald as the only players to reach all three marks within their first 12 NFL seasons.
- ➤ Has at least one reception in every game he has played during his career—162 consecutive games entering 2024. With a reception in his first six games of 2024, he will pass Keyshawn Johnson (167) for the NFL's second-longest catch streak to begin a career during the Super Bowl era (1966–present). Hopkins' streak of games with a reception to begin his career ranks third behind only Johnson and Marvin Harrison (190).

#### **OLB HAROLD LANDRY III**

- Enters the 2024 season ranked 11th in franchise history with 41.5 career sacks. With 8.5 more sacks, he would become only the eighth defender in franchise annals to be credited with 50 sacks.
- With 11 sacks in 2024 (41.5 entering the season), Landry will pass Jevon Kearse (52) for the most sacks by a player in the franchise's "Titans era" (1999–present).

#### **QB WILL LEVIS**

- Can become the third player in franchise history to start at least nine games in each of his first two NFL seasons, joining Vince Young and Marcus Mariota.
- Can become the third player in franchise history to average at least 12.0 yards per completion in each of his first two NFL seasons, joining Warren Moon and Marcus Mariota.

#### TE CHIG OKONKWO

- Can join Frank Wycheck (six consecutive seasons) and Delanie Walker (five) as the only tight ends in franchise history to record consecutive seasons with at least 50 receptions and 500 receiving yards.
- Can become the franchise's first tight end to begin his NFL career with three consecutive seasons in which he posted at least 30 receptions and 400 receiving yards.

#### **RB TONY POLLARD**

- Needs 60 scrimmage yards to reach 5,000 for his career (3,621 rushing yards and 1,319 receiving yards entering 2024).
- Can notch his third consecutive season with at least 1,000 rushing vards.
- Looks to extend his streak to four consecutive seasons with at least 1,000 scrimmage yards.

#### WR CALVIN RIDLEY

- Needs 642 receiving yards in 2024 to reach 5,000 for his career (4,358 entering 2024).
- Needs 76 receptions in 2024 to reach 400 for his career (324 entering 2024).

#### **DT JEFFERY SIMMONS**

- ➤ Needs 3.5 sacks in 2024 to reach 30 career sacks (26.5 entering 2024). He would be the franchise's 10th player to do so since individual sacks became an official NFL statistic in 1982, as well as the organization's sixth player in its "Titans era" (1999–present) to reach 30 sacks.
- Enters 2024 on a streak of three consecutive seasons with at least 5.5 sacks. With 5.5 or more sacks in 2024, he would become the franchise's first player to reach the number in four consecutive seasons since Ray Childress (eight consecutive seasons from 1987–1994).

#### **CB L'JARIUS SNEED**

- > Can record his fifth consecutive season to begin his career with at least two interceptions.
- ➤ Can become the NFL's only player since the beginning of the 2008 season to register three consecutive seasons with at least 11 passes defensed and five tackles for loss. In that span, only Sneed, Chris Harris (2013–2014), Troy Polamalu (2010–2011) and Charles Woodson (2009–2010) have recorded two such consecutive campaigns.

#### P RYAN STONEHOUSE

- > Can become the first player since the 1970 NFL-AFL merger to lead the league in gross punting average for three consecutive seasons.
- After averaging an NFL-record 53.1-yards per punt as a rookie in 2022 and then averaging 53.1 yards per attempt in 2023, Stonehouse can become the first player since the 1970 NFL-AFL merger to record three career seasons with an average of 50.0 yards per punt. AJ Cole (Las Vegas) could also accomplish the feat in 2023.





### **EVP/GENERAL MANAGER RAN CARTHON**

Video: Ran Carthon and Anthony Robinson Recap the 2024 NFL Draft

Jim Wyatt: Ran Carthon Discusses Team's Moves in Free Agency

GM Ran Carthon Motivated to Turn Titans Around, and Prove Ownership Right

Video: Ran Carthon Introduced as Titans GM



Ran Carthon was named the 14th general manager in franchise history on Jan. 18, 2023. He joined the Titans after spending six seasons with the San Francisco 49ers, including the last two as the team's director of player personnel.

A year after initially joining the franchise, Carthon was promoted to executive vice president/general manager. His duties expanded to include all areas that impact the football team: roster control, team activities and personnel decisions including draft and free agency acquisitions, oversight of head coach **Brian Callahan** and his coaching staff, scouting, sports medicine, and player engagement.

"Over the past year, Ran has impressed me and our staff with his innovative approach to roster building," said Titans controlling owner Amy Adams Strunk upon Carthon's promotion in 2024. "Ran's exceptional reputation around the league as a talent evaluator and culture builder was a clear competitive advantage during last year's free agency and draft process, as well as our recent search for a head coach. Simply put, Ran Carthon makes the Tennessee Titans a destination for the league's top talent. By expanding his role to include full roster control and oversight of the coaching staff, our organization will now benefit more completely from Ran's unique ability to build and lead a championship-caliber football team."

Shortly after receiving his promotion, Carthon and his staff embarked upon the 2024 offseason. Their efforts resulted in several notable signings in free agency: cornerback **Chidobe Awuzie**, linebacker **Kenneth Murray Jr.**, defensive lineman **Sebastian Joseph-Day**, center **Lloyd Cushenberry III**, running back **Tony Pollard**, quarterback **Mason Rudolph** and wide receiver **Calvin Ridley**. The Titans then used a trade to acquire former Kansas City Chiefs cornerback **L'Jarius Sneed** before circling back in free agency to add wide receiver **Tyler Boyd** and safety **Jamal Adams**.

During the 2024 NFL Draft, Carthon orchestrated the selection of seven total players. With the seventh overall pick in the first round, the Titans chose Alabama tackle **JC Latham**, and at No. 38 in the second round, they took Texas nose tackle **T'Vondre Sweat**.

In his first year with the Titans, Carthon re-worked the roster with several veteran additions who would become key starters for the team in 2023, including wide receiver **DeAndre Hopkins**, outside linebacker **Arden Key**, linebacker **Azeez Al-Shaair**, cornerback **Sean Murphy-Bunting** and offensive lineman **Daniel Brunskill** in free agency. In his first draft, offensive lineman **Peter Skoronski**, quarterback **Will Levis** and running back **Tyjae Spears** were selected in the first three rounds, respectively. Carthon also used a trade to acquire kicker **Nick Folk**.

Carthon arrived in Tennessee with a range of experience from multiple teams. In San Francisco, he was the 49ers director of pro personnel for four seasons (2017-20) and then promoted to director of player personnel in 2021, serving in that capacity until joining the Titans. In his role as director of player personnel, Carthon was responsible for evaluating the top college prospects and assisting in the construction of the pro free agent board and evaluations. He joined the 49ers when head coach **Kyle Shanahan** and general manager **John Lynch** took over in 2017 and played a part in the team's three playoff appearances, two division titles and an NFC championship in 2019. Additionally, the 49ers had nine players account for 13 total Pro Bowl selections from 2021 (seven selections) to 2022 (six selections)—evidence of the talented roster the personnel staff amassed.

Before joining San Francisco, Carthon spent five seasons (2012-16) with the St. Louis/Los Angeles Rams as their director of pro personnel. He entered the NFL scouting world as a pro scout with the Atlanta Falcons for four years (2008-11).

As a player, Carthon spent three seasons in the NFL (2004-06) primarily with the Indianapolis Colts, after entering the league as an undrafted college free agent. At the University of Florida, he tallied 1,353 career rushing yards over four seasons and was part of the Gators' 2000

SEC Championship team.

Carthon was raised in an NFL family with his father, **Maurice Carthon**, having a distinguished playing and coaching career. Maurice Carthon played for the Colts and New York Giants, and he coached for New England, the New York Jets, Detroit, Dallas, Cleveland, Arizona and Kansas City.

Following his playing career, Ran Carthon received his bachelor's degree in sociology from the University of Florida in 2008. As a member of the Rams (2013) and 49ers (2018) he was selected to participate in the NFL Career Development Symposium at the Wharton School of Business, and in 2022, he took part in the inaugural NFL coach and front office accelerator program

Born Arandic Kornell Carthon in February of 1981, in Osceola, Ark., he attended Key West High School in Key West, Fla.

#### **RAN CARTHON'S BACKGROUND:**

2024: Tennessee Titans - Executive Vice President/General Manager

2023: Tennessee Titans - General Manager

2021-22: San Francisco 49ers - Director of Player Personnel 2017-20: San Francisco 49ers - Director of Pro Personnel 2012-16: St. Leuis/Los Appelos Pages - Director of Pro Personnel 2012-16: St. Leuis/Los Appelos Pages - Director of Pro Personnel 2012-16: St. Leuis/Los Appelos Pages - Director of Pro Personnel 2012-16: St. Leuis/Los Appelos Pages - Director of Pro Personnel 2012-16: St. Leuis/Los Appelos Pages - Director of Pro Personnel 2012-16: St. Leuis/Los Appelos Pages - Director of Pro Personnel 2012-16: St. Leuis/Los Appelos Pages - Director of Pro Personnel 2012-16: St. Leuis/Los Appelos Pages - Director of Pro Personnel 2012-16: St. Leuis/Los Appelos Pages - Director of Pro Personnel 2012-16: St. Leuis/Los Appelos Pages - Director of Pro Personnel 2012-16: St. Leuis/Los Appelos Pages - Director of Pro Personnel 2012-16: St. Leuis/Los Appelos Pages - Director of Pro Personnel 2012-16: St. Leuis/Los Appelos Pages - Director of Pro Personnel 2012-16: St. Leuis/Los Appelos Pages - Director of Pro Personnel 2012-16: St. Leuis/Los Appelos Pages - Director of Pro Personnel 2012-16: St. Leuis/Los Appelos Pages - Director of Pro Personnel 2012-16: St. Leuis/Los Appelos Pages - Director of Pro Personnel 2012-16: St. Leuis/Los Appelos Pages - Director of Pro Personnel 2012-16: St. Leuis/Los Appelos Pages - Director of Pro Personnel 2012-16: St. Leuis/Los Appelos Pages - Director of Pro Personnel 2012-16: St. Leuis/Los Appelos Pages - Director of Pro Personnel 2012-16: St. Leuis/Los Appelos Pages - Director of Pro Personnel 2012-16: St. Leuis/Los Appelos Pages - Director of Pro Personnel 2012-16: St. Leuis/Los Appelos Pages - Director of Pro Personnel 2012-16: St. Leuis/Los Appelos Pages - Director of Pro Personnel 2012-16: St. Leuis/Los Appelos Pages - Director of Pro Personnel 2012-16: St. Leuis/Los Appelos Pages - Director of Pro Personnel 2012-16: St. Leuis/Los Appelos Pages - Director of Pro Personnel 2012-16: St. Leuis/Los Appelos Pages - Director of Pro Personnel 2012-16: St. Leuis/Los Appelos Pages - Direc

2012-16: St. Louis/Los Angeles Rams - Director of Pro Personnel

**2008-11:** Atlanta Falcons - Pro Scout **2004-06:** Indianapolis Colts\* - Running Back

**1999-03:** University of Florida - Running Back

\* Also spent time with the Green Bay Packers, Seattle Seahawks and Detroit Lions

### FRANCHISE GENERAL MANAGER HISTORY

Ran Carthon became the 14th general manager in franchise history when he was hired in 2023. In the "Titans era," which began in 1999, he is the team's fifth general manager.

Franchise general managers (records include postseason):

General Manager	Seasons	W	L	Т	Pct	
Ran Carthon	2023-2024	6	11	0	.353	
Jon Robinson	2016-2022	69	47	0	.595	
Ruston Webster	2012-2015	18	46	0	.281	
Mike Reinfeldt	2007-2011	46	36	0	.561	
Floyd Reese	1994-2006	111	106	0	.512	
Mike Holovak	1989-1993	52	34	0	.605	
Ladd Herzeg	1981-1988	44	80	0	.355	
O.A. "Bum" Phillips	1975-1980	59	38	0	.608	
Sid Gillman	1973-1974	8	20	0	.286	
John Breen	1971-1972	5	22	1	.196	
Don Klosterman	1966-1969	25	30	3	.457	
Carroll Martin	1964-1965	8	20	0	.286	
Pop Ivy	1963	6	8	0	.429	
Don Suman	1961-1962	22	7	1	.750	

Note: No general manager title was held in 1960 or 1970.







### TITANS PLAYER PERSONNEL

Chad Brinker . . . . . President of Football Operations

Ran Carthon ..... Executive Vice President/General Manager

Anthony Robinson . Assistant General Manager Brian Gardner . . . . . Director, Pro Scouting

AJ Highsmith ..... Director, Pro Scouting

Jon Salge ..... Director, College Scouting

Rob Riederer . . . . . . Assistant Director, Football Strategy
Dale Thompson . . . . Assistant Director, College Scouting

Kevin Turks ..... Assistant Director, Pro Scouting

Mike Boni ........ Senior National Scout Sam Summerville .. Senior National Scout

Patrick Callaway ... College Scout
T.J. Earley ...... College Scout
Matt Miller ..... College Scout
Wes Slay ..... College Scout
Brandon Taylor ... College Scout

Casey Callahan .... College Scout

Max Curtis ...... Player Personnel Coordinator Mical Johnson ..... Pro Scouting Coordinator

Patrick Woo ...... College Scouting Coordinator

Keenan Agnew ..... Scouting Assistant
Corey Cooper ..... Scouting Assistant
Kalan Reed ...... Personnel Scout

### FREE AGENCY UNDER RAN CARTHON

#### 2024

Free Agents Signed	Former Team
S Jamal Adams	Seattle
CB Chidobe Awuzie	Cincinnati
WR Tyler Boyd	Cincinnati
OL Saahdiq Charles	Washington
T Geron Christian Sr.	Cleveland
C Lloyd Cushenberry III	Denver
S Quandre Diggs	Seattle
DL Sebastian Joseph-Day	San Francisco
LB Kenneth Murray Jr.	L.A. Chargers
RB Tony Pollard	Dallas
WR Calvin Ridley	Jacksonville
QB Mason Rudolph	Pittsburgh
TE Nick Vannett	L.A. Chargers

New Team
Houston
Houston
Miami
Jacksonville
L.A. Chargers
Jacksonville
Baltimore
San Francisco
Arizona
Arizona
Denver
Seattle

#### 2023

Free Agents Signed	Former Team
LB Azeez Al-Shaair	San Francisco
OL Daniel Brunskill	San Francisco
OL Andre Dillard	Philadelphia
LB Luke Gifford	Dallas

WR DeAndre Hopkins Arizona
DT Jaleel Johnson Atlanta
OLB Arden Key Jacksonville
WR Chris Moore Houston
CB Sean Murphy-Bunting
LB Ben Niemann Arizona
TE Trevon Wesco Chicago

Free Agents Lost	New Team
OLB Tarell Basham	Cincinnati
T Le'Raven Clark	Pittsburgh
LB Dylan Cole	Chicago
WR Chris Conley	San Francisco
T Dennis Daley	Arizona
G Nate Davis	Chicago
QB Joshua Dobbs	Cleveland
DE Mario Edwards Jr.	Seattle
TE Austin Hooper	Las Vegas
DB Lonnie Johnson Jr.	New Orleans
LB David Long Jr.	Miami
DT Kevin Strong	Arizona
DE DeMarcus Walker	Chicago

### TITANS DRAFTS UNDER RAN CARTHON

### 2024

Rd.	Pick	Player	Pos.	College
1	7	JC Latham	Т	Alabama
2	38	T'Vondre Sweat	NT	Texas
3	71	(Traded to Arizona)		
4	106	Cedric Gray	LB	North Carolina
5a	142	(Traded to Carolina)		
5b	146	Jarvis Brownlee Jr.	CB	Louisville
6	182	Jha'Quan Jackson	WR	Tulane
7a	221	(Traded to Kansas City)		
7b	227	(Traded to Cleveland)		
7c	242	James Williams	LB	Miami (Fla.)
7d	252	Jaylen Harrell	OLB	Michigan

#### **Draft Notes**

General Manager: Ran Carthon

- 3 Pick traded to Arizona in 2023 (see 2023, 2a)
- 5a Pick traded to Carolina in 2022 for 7a and OL Dennis Daley
- 5b, 6 Picks and S Terrell Edmunds acquired (6 reacquired; see 7c) from Philadelphia in 2023 for S Kevin Byard
- 7a Pick and OL Dennis Daley acquired from Carolina in 2022 for 5a; traded to Kansas City in 2024 (see 7d)
- 7b Pick traded to Cleveland in 2024 for T Leroy Watson
- 7c Pick and DB Ugo Amadi acquired from Philadelphia in 2022 for 6 (see 5b)
- $\bullet$  7d Pick and CB L'Jarius Sneed acquired from Kansas City in 2024 for 7a and a third-round pick in 2025

#### 2023

Rd.	Pick	Player	Pos.	College
1	11	Peter Skoronski	OL	Northwestern
2a	33	Will Levis	QB	Kentucky
2b	41	(Traded to Arizona)		-
3a	72	(Traded to Arizona)		
3b	81	Tyjae Spears	RB	Tulane
4	110	(Traded to Atlanta)		
5	147	Josh Whyle	TE	Cincinnati
6a	186	Jaelyn Duncan	OL	Maryland
6b	189	(Traded to L.A. Rams)		-
7	228	Colton Dowell	WR	Tennessee-Martin

#### Draft Notes

General Manager: Ran Carthon

- 2a, 3b Picks acquired from Arizona for 2b, 3a and a third-round pick in 2024
- 4 Pick traded to Atlanta in 2021 (see 2022, 2b)
- 6a Pick acquired from Atlanta in 2021 (see 2022, 2b)
- 6b Pick traded to L.A. Rams in 2022 for WR Robert Woods





### **RECENT TITANS TRADE HISTORY**

## 2024 TRADES

Trade Date/Teams	Compensation		Overal	I Player Selected	Note
1. March 29, 2024	-				
Tennessee Receives:	Player:	CB L'Jarius Snee	ed		
	Draft Choice:	Round 7, 2024	#252	OLB Jaylen Harrell	
Kansas City Receives:	Draft Choice:	Round 7, 2024	#221	(T Travis Clayton)	Pick originally from Carolina; traded to Buffalo
· · · · · · · · · · · · · · · · · · ·	Draft Choice:	Round 3, 2025			
2. April 12, 2024					
Tennessee Receives:	Player:	T Leroy Watson			
Cleveland Receives:	Draft Choice:	Round 7, 2024	#227	CB Myles Harden	

### **2023 TRADES**

Trade Date/Teams	Compensation		Overal	II Player Selected	Note
1. April 28, 2023 (Draft D	ay Trade)				
Tennessee Receives:	Draft Choice: Draft Choice:	Round 2, 2023 Round 3, 2023	#33 #81	QB Will Levis RB Tyjae Spears	Pick originally from Houston Pick originally from Detroit
Arizona Receives:	Draft Choice: Draft Choice: Draft Choice:	Round 2, 2023 Round 3, 2023 Round 3, 2024	#41 #72 #71	OLB B.J. Ojulari DB Garrett Williams G Isaiah Adams	
2. Aug. 29, 2023					
Tennessee Receives:	Player:	K Nick Folk			
New England Receives:	Draft Choice:	Round 7, 2025			
3. Oct. 23, 2023					
Tennessee Receives:	Player: Draft Choice: Draft Choice:	S Terrell Edmund Round 5, 2024 Round 6, 2024	ds #146 #182	CB Jarvis Brownlee Jr. WR Jha'Quan Jackson	Pick originally from Minnesota Tennessee's original pick reacquired
Philadelphia Receives:	Player:	S Kevin Byard			

### **2022 TRADES**

Trade Date/Teams	Compensation		Overall	Player Selected	Note
1. March 23, 2022	-				
Tennessee Receives:	Player:	WR Robert Wood	s		
L.A. Rams Receive:	Draft Choice:	Round 6, 2023	#189	OLB Ochaun Mathis	
2. April 28, 2022 (Draft I	Day Trade)				
Tennessee Receives:	Draft Choice: Draft Choice:	Round 1, 2022 Round 3, 2022	#18 #101	WR Treylon Burks (TE Jeremy Ruckert)	Pick originally from New Orleans Pick originally a New Orleans compensatory selection; traded to NY Jets
Philadelphia Receives:	Player:	WR A.J. Brown			
3. April 28, 2022 (Draft I	Day Trade)				
Tennessee Receives:	Draft Choice: Draft Choice: Draft Choice:	Round 2, 2022 Round 3, 2022 Round 5, 2022	#35 #69 #163	CB Roger McCreary OL Nicholas Petit-Frere WR Kyle Philips	Pick originally from Pittsburgh
N.Y. Jets Receive:	Draft Choice: Draft Choice:	Round 1, 2022 Round 3, 2022	#26 #101	OLB Jermaine Johnson TE Jeremy Ruckert	Pick originally a New Orleans compensatory selection
4. April 29, 2022 (Draft I	Day Trade)				
Tennessee Receives:	Draft Choice:	Round 3, 2022	#86	QB Malik Willis	
Las Vegas Receives:	Draft Choice: Draft Choice:	Round 3, 2022 Round 5, 2022	#90 #169	G Dylan Parham (RB Ty Chandler)	Pick traded to Minnesota
5. Aug. 17, 2022					
Tennessee Receives:	Player:	S Tyree Gillespie			
Las Vegas Receives:	Draft Choice:	Round 7, 2024			Trade conditions not met
6. Aug. 24, 2022					
Tennessee Receives:	Player: Draft Choice:	DB Ugo Amadi Round 7, 2024	#242	LB James Williams	
Philadelphia Receives:	Draft Choice:	Round 6, 2024	#182	(WR Jha'Quan Jackson)	Pick reacquired by Tennessee on Oct. 23, 2023
7. Aug. 29, 2022					
Tennessee Receives:	Player: Draft Choice:	OL Dennis Daley Round 7, 2024	#221	(T Travis Clayton)	Pick traded to Buffalo through Kansas City
Carolina Receives:	Draft Choice:	Round 5, 2024	#142	(WR Anthony Gould)	Pick traded to Indianapolis





### HEAD COACH BRIAN CALLAHAN

The OTP with Brian Callahan: Part I | Part II

Jim Wyatt: Callahan Follows in His Father's Footsteps

<u>Jim Wyatt: Callahan Feels Like He Found the Perfect</u>
Fit With Titans

<u>Video: Brian Callahan's Introductory Press</u> Conference



**Brian Callahan** was named head coach of the Titans on Jan. 24, 2024, becoming the 20th head coach in franchise history.

"This is an exciting time for our franchise, and we're thrilled to have Brian as our head coach," said Titans controlling owner **Amy Adams Strunk**. "We went through a thorough candidate search and Brian stood out as the best person to lead our football team. I want to thank the other candidates who were part of this process and wish them well moving forward.

"Brian has a track record of success and a range of experience that has prepared him for this opportunity. His football knowledge and his enthusiasm for the game really stand out, and beyond that, we think his ability to lead will make him the ideal fit for our franchise.

"If you look at his history, Brian has been a part of a Super Bowl winning team (Denver, 2015) and another team that advanced to the Super Bowl (Cincinnati, 2021). He's worked in a variety of dynamic offenses with top-flight quarterbacks. At each step of his career, he's shown the flexibility and intelligence to make an impact.

"During his time with the Bengals, he was trusted with a number of responsibilities—offensive design, quarterback development, a contributor to the free agency and draft processes—and showed the ability to be a resource in all of those areas. As we seek sustained success and pursue a championship, Brian has seen firsthand what that looks like, and he is the right person to lead us there.

"To our fans, thank you for your support and for sticking with us. You deserve a championship team, and we're going to get there. I can't wait for you to get to know Brian and his family."

Callahan arrived in Tennessee with 18 years of coaching experience and 14 years of NFL coaching experience, including the previous five

### BRIAN CALLAHAN AT A GLANCE

- Year as Titans head coach: 1
- Year as NFL head coach: 1
- Overall year as NFL coach: 15
- Regular season record: 0-0
- Regular season home record: 0-0
- Regular season road record: 0-0
- vs. Saints: 0-0
- At home vs. Saints: 0-0
- On the road vs. Saints: 0-0
- vs. Dennis Allen: 0-0

Years	Team	Position
2024	Tennessee Titans	Head Coach
2019-23	Cincinnati Bengals	Offensive Coordinator
2018	Oakland Raiders	Quarterbacks Coach
2016-17	Detroit Lions	Quarterbacks Coach
2015	Denver Broncos	Offensive Assistant/
		Quarterbacks Coach
2013-14	Denver Broncos	Offensive Assistant
2011-12	Denver Broncos	Offensive Quality Control
2010	Denver Broncos	Coaching Assistant
2008-09	Junipero Serra HS	Offensive Coordinator/
		Quarterbacks Coach
2006-07	UCLA	Graduate Assistant
2002-05	UCLA	Quarterback

## NFL HEAD COACHING CLASS OF 2024

Head Coach	2024 Team	2023 Team
Brian Callahan	Tennessee Titans	Cincinnati Bengals
Dave Canales	Carolina Panthers	Tampa Bay Buccaneers
Jim Harbaugh	Los Angeles Chargers	University of Michigan
Jerod Mayo	New England Patriots	New England Patriots
<b>Mike Macdonald</b>	Seattle Seahawks	<b>Baltimore Ravens</b>
Raheem Morris	Atlanta Falcons	Los Angeles Rams
Antonio Pierce	Las Vegas Raiders	Las Vegas Raiders
Dan Quinn	<b>Washington Commanders</b>	Dallas Cowboys

seasons as the offensive coordinator for the Cincinnati Bengals.

During his time in Cincinnati, Callahan served under head coach Zac Taylor and was part of two AFC North titles, two AFC Championship appearances and a Super Bowl berth. He also helped guide quarterback Joe Burrow from the No. 1 overall draft pick in 2020 to multiple single-season franchise records by his second year and Pro Bowl honors within three years.

Over Callahan's final three seasons in Cincinnati (2021-23), the Bengals offense ranked in the NFL's top 10 in several categories: sixth in scoring (24.9), seventh in passing (250.8 yards per game), seventh in redzone efficiency (61.5 percent), 10th in third-down percentage (41.0) and sixth in time of possession (31:00).

From the time Burrow entered the NFL in 2020 through the 2023 campaign, he recorded the league's seventh-best passer rating (98.6) and tied for the third-best completion percentage (68.0). His 270.8 passing yards per game in that period ranked fifth.

Additionally, Cincinnati's offense under Callahan featured a trio of 1,000-yard wide receivers in **Ja'Marr Chase** (2021-23), **Tee Higgins** (2021-22) and **Tyler Boyd** (2019). Chase quickly emerged as one of the NFL's top wide receivers after being drafted in the first round in 2021. He earned three consecutive Pro Bowl nods and became the eighth player in NFL history to reach 1,000 receiving yards in each of his first three career seasons, including 1,216 yards on a career-high 100 receptions in 2023. Boyd's statistical highlights included 1,046 receiving yards in 2019, while Higgins contributed 1,091 yards in 2021 and 1,029 yards in 2022.

Bengals running back **Joe Mixon** exceeded 1,000 scrimmage yards four times in five seasons with Callahan as his offensive coordinator. From 2019 through 2023, he joined **Christian McCaffrey** and **Aaron Jones** as the NFL's only players with at least 4,500 rushing yards (4,618) and 1,500 receiving yards (1,556). Mixon was named to the Pro Bowl in 2021.

In 2023, Burrow was limited to 10 total games due to multiple injuries. Backup **Jake Browning** stepped into the lineup, and in the first action of his career, he registered a season passer rating of 98.4—qualifying as the seventh-best number in the NFL.

In 2022, the Bengals ranked seventh in the NFL in points per game (26.1), eighth in total offense (360.5 yards per game) and fifth in passing offense (265.0). Burrow earned his first career Pro Bowl selection while setting single-season franchise records for completions (414) and touchdown passes (35). The third-year signal caller also placed fifth in the NFL with 4,475 passing yards. The team's new-look offensive line came together during the season and did not allow more than two sacks in any of the final eight games of the regular season.

En route to an appearance in Super Bowl LVI, the 2021 Bengals ranked seventh in passing offense (259.0 yards per game) and tied for seventh in points per game (27.1). Burrow, after returning from a knee injury suffered in 2020, led the NFL in completion percentage (70.4) and established single-season Bengals records for passing yards (4,611) and passer rating (108.3). Chase was named the AP Offensive Rookie of the Year after posting a team-record 1,455 receiving yards, while Mixon placed





third in the NFL in rushing yards (1,205).

In 2020, Callahan helped develop Burrow as a rookie despite facing the challenges associated with the COVID-19 pandemic, including the cancellation of all in-person NFL offseason programs. Before a knee injury ended his rookie campaign in Week 11, Burrow's 264 completions were the most ever by an NFL quarterback through his first 10 career games, while his 2,688 passing yards were fifth.

Callahan joined the Bengals after spending 2018 as the quarterbacks coach for the Oakland Raiders. Under his tutelage, Raiders quarterback **Derek Carr** passed for a then-career-high 4,049 yards and led the AFC with a 68.9 completion percentage.

From 2016 to 2017, Callahan was the quarterbacks coach for the Detroit Lions. Working with **Matthew Stafford**, he helped the veteran finish third in passing yards (4,446) and fourth in passing touchdowns (29) in 2017, while posting a then-career-best 99.3 passer rating. In 2016, Stafford's eight game-winning drives were the most by a quarterback in a season since the 1970 AFL-NFL merger.

Callahan broke into the NFL with the Denver Broncos in 2010 and served in multiple roles for the franchise through 2015. He began as a coaching assistant (2010) before transitioning to offensive quality control coach (2011-12), offensive assistant coach (2013-14) and finally offensive assistant/quarterbacks coach (2015). In 2013, Broncos quarterback **Peyton Manning** won the Associated Press NFL MVP award after completing a league-record 55 touchdown passes. Callahan's tenure in Denver was capped by the team's victory in Super Bowl 50 following the 2015 campaign. Before reaching the NFL, Callahan spent time at his alma mater, UCLA, as a graduate assistant in 2006 and 2007. He then spent two years (2008-09) as the offensive coordinator and quarterbacks coach for Junipero Serra High School in San Mateo, Calif.

As a former walk-on quarterback at UCLA, he appeared in 13 games as a holder on PATs. He earned a bachelor's degree in sociology in 2006 and added a master's in education in 2008.

Born in Champaign, Ill., Callahan attended De La Salle High School in Concord, Calif., where he was a part of the school's national-record 151-game winning streak and a No. 1 national ranking.

He and his wife, Allyson, have a son, Ronan, and a daughter, Norah. He is the son of longtime NFL coach **Bill Callahan**, the current Titans offensive line coach.



### 2024 TITANS COACHING STAFF

Brian Callahan ..... Head Coach

Colt Anderson ..... Special Teams Coordinator
Nick Holz ..... Offensive Coordinator
Dennard Wilson .... Defensive Coordinator

Brian Bell ..... Assistant Director of Sports Performance

Ben Bloom ..... Outside Linebackers

Frank Bush......Linebackers

Kylan Butler.....Offensive Assistant

Bill Callahan....Offensive Line

Steve Donatell....Defensive Assistant

Scott Fuchs....Assistant Offensive Line

Bo Hardegree ..... Quarterbacks

Chris Harris ..... Defensive Passing Game Coordinator/

Cornerbacks

Steve Jackson..... Secondary/Safeties
Matt Jones ...... Offensive Assistant

Tom Jones ..... Assistant to the Head Coach

Randy Jordan..... Running Backs

Anthony Levine Sr.... Assistant Special Teams Lori Locust....... Defensive Quality Control

Mark Lovat ........ Assistant Strength and Conditioning

Payton McCollum . . . . Assistant Wide Receivers

Clinton McMillan..... Assistant Defensive Line/Pass Rush

Specialist

Justin Outten..... Tight Ends

Haley Poberts Sports Performance Ass

Haley Roberts . . . . . . Sports Performance Assistant

Tracy Rocker . . . . . . Defensive Line

John Shaw ..... Assistant Sports Performance -

Speed Training

Luke Stocker . . . . . Assistant Tight Ends
Grant Thorne . . . . . . Assistant Strength and Conditioning

Tyke Tolbert..... Wide Receivers

Zac Woodfin . . . . . . Director of Sports Performance

### TITANS/OILERS HEAD COACH HISTORY

Head Coach	Years	Won	Lost	Tied	Pct.
Brian Callahan	2024	0	0	0	-
Mike Vrabel	2018-23	56	48	0	.538
Mike Mularkey	2015-17	21	22	0	.488
Ken Whisenhunt	2014-15	3	20	0	.130
Mike Munchak	2011-13	22	26	0	.458
Jeff Fisher	1994-2010	147	126	0	.538
Jack Pardee	1990-94	44	35	0	.556
Jerry Glanville	1985-89	35	35	0	.500
Hugh Campbell	1984-85	8	22	0	.266
Chuck Studley	1983	2	8	0	.200
Ed Biles	1981-83	8	23	0	.258
O.A. "Bum" Phillips	1975-80	59	38	0	.608
Sid Gillman	1973-74	8	15	0	.347
Bill Peterson	1972-73	1	18	0	.052
Ed Hughes	1971	4	9	1	.321
Wally Lemm	1961, 1966-70	38	40	4	.487
Hugh "Bones" Taylor	1965	4	10	0	.285
Sammy Baugh	1964	4	10	0	.285
Frank "Pop" Ivy	1962-63	17	12	0	.586
Lou Rymkus	1960-61	12	7	1	.625

Records include postseason





## COLT ANDERSON SPECIAL TEAMS COORDINATOR

Click For Complete Online Bio

- Anderson arrived in Tennessee in 2024 with four years (2020-23) of NFL coaching experience following a nine-year NFL playing career (2009-17) as a safety and special teams standout.
- Prior to joining the Titans, Anderson spent four years as an assistant special teams coach with the Cincinnati Bengals alongside head coach Zac Taylor and assistant head coach/special teams coordinator Darrin Simmons. Current Titans head coach Brian Callahan also served on the staff.
- ➢ In 2023, Cincinnati's special teams units ranked in the NFL's top 10 in several categories: 10th in punt return average (10.2 yards per return), eighth in opponent punt return average (7.0 yards per return), second in opponent kickoff return average (17.0) and fifth in opponent net punting average (40.2 yards per punt).
- As a player, Anderson was a rotational safety whose impact was felt most on special teams. Over his nine seasons as an NFL player, he spent time with the Minnesota Vikings, Philadelphia Eagles, Indianapolis Colts and Buffalo Bills. He played in 84 career games (seven starts), and recorded 109 tackles, one interception and two forced fumbles on defense, along with 58 stops on special teams.
- Anderson played collegiately at the University of Montana. He originally joined the Grizzlies' program as a walk-on safety and went on to become a four-time All-Big Sky performer—three times as a safety and once as a special teams player. As a senior in 2008, he set a school record with 129 tackles.

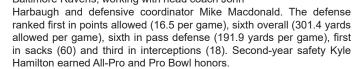
### NICK HOLZ OFFENSIVE COORDINATOR

Click For Complete Online Bio

- Holz (pronounced "HOLTS") arrived in Tennessee in 2024 with 11 years of NFL coaching experience and 16 total years of coaching experience.
- He joined the Titans after spending the 2023 campaign as the passing game coordinator for the Jacksonville Jaguars. Working in an offense
  - that featured quarterback Trevor Lawrence, he helped the unit rank ninth in passing (242.7 yards per game) and 13th in points scored (22.2 points per game). Calvin Ridley posted 1,016 receiving yards and eight touchdowns, while Evan Engram led all NFL tight ends with 114 receptions for 963 yards.
- ➢ Before his stint in Jacksonville, Holz was the offensive coordinator for UNLV in 2022, which followed 10 campaigns with the Oakland/Las Vegas Raiders (2012-21). With the Raiders, he served in a variety of roles on offense, mostly focused on wide receivers. He served on the staff of three different Raiders head coaches and worked with a notable list of offensive minds, including Greg Knapp, Greg Olson, Bill Musgrave and Jon Gruden.
- Prior to joining the Raiders, Holz was an assistant at Stanford under head coach Jim Harbaugh (2008-10) and David Shaw (2011). As an assistant quarterbacks coach, he helped Andrew Luck earn first-team All-American honors and finish as the runner-up in Heisman Trophy voting two times.
- ➤ Holz began his collegiate coaching career in 2007 at Nebraska, where he served as offensive quality control coach and video intern for the Cornhuskers under head coach Bill Callahan.
- At the University of Colorado, Holz was a three-year letter winner (2004-06) as a wide receiver and holder.



- Wilson arrived in Tennessee in 2024 with 12 years of NFL coaching experience, including nine seasons leading defensive back units.
- Prior to joining the Titans, Wilson spent the 2023 campaign as the defensive backs coach with the Baltimore Ravens, working with head coach John



- Before he joined the Ravens, Wilson spent two seasons with the Philadelphia Eagles, where he served as defensive passing game coordinator/defensive backs (2022) and a defensive backs coach (2021). In 2022, the Eagles ranked first in the NFL in pass defense (179.8 yards per game)en route to an appearance in Super Bowl LVII.
- Wilson spent four total seasons (2017-20) with the New York Jets—initially as defensive backs coach (2017-18) and then passing game coordinator/defensive backs (2019-20). While there he oversaw the development of safeties Jamal Adams and Marcus Maye.
- ➤ Wilson's initial NFL coaching job was with the St. Louis/Los Angeles Rams under head coach Jeff Fisher. He began his tenure with the Rams as a defensive quality control coach (2012-14) and then spent two years as the defensive backs coach (2015-16).
- From 2008 to 2011, he was employed by the Chicago Bears as a pro scout.
- ➤ The Upper Marlboro, Md., native was a three-year starter and team captain as a corner and safety at the University of Maryland. He entered the NFL in 2004 as a rookie free agent with Washington.

# BRIAN BELL ASSISTANT DIRECTOR OF SPORTS PERFORMANCE

Click For Complete Online Bio

- ➤ Bell joined the Titans in 2018 after spending three seasons with the Houston Texans as assistant strength and conditioning coach.
- After originally joining the Titans as a strength and conditioning assistant, he was named sports performance coordinator in 2022 and then promoted to his current title of assistant director of sports performance in 2023.
- ➢ He was a member of back-to-back AFC South Division Championships in his first two campaigns in Houston.
- ➢ Bell was an assistant strength and conditioning coach at Penn State from 2012-13 and the head football strength and conditioning coach at his high school alma mater, DeMatha Catholic, in Hyattsville, Md., from 2011-12.
- Bell was a tight end and fullback at Kent State from 2002-06. In 2007, Bell signed with the Washington Commanders as an undrafted free agent and served on the team's practice squad.

## BEN BLOOM OUTSIDE LINEBACKERS

- ➤ Bloom arrived in Tennessee in 2024 with 15 years of experience coaching in the NFL. He was hired after spending the previous four campaigns with the Cleveland Browns.
- During his most recent stint with the Browns, Bloom served as senior defensive assistant in 2020, run game coordinator in 2021 and 2022, and defensive line coach in 2023. He broke into the NFL with the Browns from 2009 to 2010 and then worked nine seasons on the Dallas Cowboys staff (2011-19) before heading back to Cleveland.
- In 2023, Bloom worked with Browns defensive end Myles Garrett, who was named the AP Defensive Player of the Year after leading the Browns







- and tying for seventh in the NFL with 14 sacks. As a unit, the Browns led the NFL in total defense (270.2 opponent yards per game), passing defense (164.7) and third-down defense (29.1 percent).
- Bloom was the linebackers coach for the Cowboys in his final two seasons with the organization (2018-19) and was instrumental in Leighton Vander Esch and Jaylon Smith earning Pro Bowl honors.
- Prior to entering the NFL, Bloom spent four years in the college coaching ranks, lastly as the assistant defensive line coach at Harvard University in 2008. That followed three years (2005-07) as defensive line/graduate assistant at Tufts University, where he earned a bachelor's degree in history in 2005 and master's in education in 2008.
- ➤ A native of Wellesley, Mass., Bloom was a three-year letter winner on the Tufts offensive line.

## FRANK BUSH LINEBACKERS

#### Click For Complete Online Bio

Bush rejoined the Titans as linebackers coach in 2024, beginning his third coaching stint with the franchise that also drafted him as a player in 1985. Prior to 2024, he spent 39 total NFL seasons as a player (1985-86), scout (1987-91) and coach (1992-present).



- From 2021 to 2023, Bush coached the Atlanta Falcons linebackers. In his final season there, his platoon was part of an overall unit that ranked eighth in passing defense (202.9 opponent yards per game), third in third-down efficiency (33.8 percent) and fourth in red-zone efficiency (45.3 touchdown percent).
- Prior to joining Atlanta's staff, Bush spent two seasons (2019-20) with the New York Jets as assistant head coach defense/linebackers coach and was promoted to defensive coordinator for the final four games of the 2020 season.
- Prior to joining the Jets, Bush served two seasons with the Dolphins as the team's assistant head coach/linebackers coach (2017-18).
- Returning to the Oilers/Titans organization in 2011, Bush spent two seasons in Tennessee (2011-12) and helped a trio of young linebackers— Akeem Ayers, Colin McCarthy and Zach Brown—earn starting roles.
- Bush also coached for the St. Louis/Los Angeles Rams (2013-16), Arizona Cardinals (2004-06) and Denver Broncos (1995-03). In his time with Denver, Bush earned two Super Bowl rings (XXXII and XXXIII).
- > The Athens, Ga., native was a three-year starter at North Carolina State and was selected in the fifth round by the Oilers in the 1985 NFL Draft. A starter at linebacker as a rookie, Bush earned All-Rookie honors before an injury in his second season and subsequent diagnosis of a narrow spinal canal forced an early end to his playing career.
- ➤ Following his on-field career with the Oilers, he joined the team as a college scout for five seasons (1987-91) before transitioning to the coaching staff, initially as the team's linebackers coach (1992) and then as the defensive quality control/linebackers coach (1993-94).

### KYLAN BUTLER OFFENSIVE ASSISTANT

#### Click For Complete Online Bio

- Butler joined the Titans for the 2021 season as part of the NFL Bill Walsh Diversity Coaching Fellowship and earned a full-time role in 2022. He previously spent seven years coaching at the collegiate level.
- ➤ Before arriving in Tennessee, he spent two seasons coaching wide receivers at Morehead State University. He also served as co-special teams coordinator in 2019 and was promoted to associate head coach for 2020-21. After the fall 2020 season was postponed due to the COVID-19 pandemic, Butler helped coach the team in its games during the spring of 2021.
- He spent two years at Glenville (W.Va.) State College, first as running backs coach in 2017 and then as offensive coordinator/wide receivers coach in 2018.
- > Butler began his coaching career in 2014 at his alma mater, the University of Arizona, and spent three total seasons as an offensive

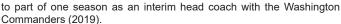
graduate assistant.

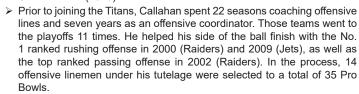
A native of Antioch, Calif., he appeared in 35 career games as a running back and on special teams for the Arizona Wildcats.

## BILL CALLAHAN OFFENSIVE LINE

#### Click For Complete Online Bio

- Callahan was hired by the Titans as offensive line coach in 2024, arriving with 46 years of coaching experience, including 25 years in the NFL.
- ➤ He spent a total of six seasons as a head coach with the Oakland Raiders (2002-03) and the University of Nebraska (2004-07), in addition





- > When he joined the Titans, it marked the first time that he and his son, Titans head coach Brian Callahan, were employed by the same organization.
- ➤ Before venturing to Tennessee, he spent four years as the offensive line coach for the Cleveland Browns (2020-23). During that span, the Browns qualified for the playoffs twice and ranked third in the NFL with an average of 139.6 rushing yards per game.
- Callahan was on Washington's coaching staff from 2015 to 2019, working mostly with the offensive line and serving as interim head coach for the final 11 games in 2019.
- Callahan spent six seasons with the Oakland Raiders from 1998 to 2003, first as offensive coordinator before becoming the 13th head coach in Raiders history in 2002. The 2002 squad set a franchise record for total offense with an NFL-best 6,237 yards and led the NFL in passing yards (4,689) en route to an appearance in Super Bowl XXXVII. He became the fourth rookie head coach in NFL history to earn a Super Bowl berth.
- His time in the NFL also includes stints with the Dallas Cowboys (2012-14), New York Jets (2008-11) and Philadelphia Eagles (1995-97).
- Callahan served as head coach at the University of Nebraska from 2004 to 2007. He led the Cornhuskers to a Big 12 Conference Championship Game appearance in 2006 and two bowl invitations in his four seasons.
- ➤ His collegiate coaching experience also involved stops at Illinois (1980-86), Northern Arizona (1987-88), Southern Illinois (1989) and Wisconsin (1990-94).
- The Chicago, Ill., native started at quarterback for three seasons (1975-77) at Illinois Benedictine (lisle, Ill.), where he earned honorable-mention All-America honors in 1976 and 1977.

## STEVE DONATELL DEFENSIVE ASSISTANT

- Donatell arrived in Tennessee in 2024 with two prior seasons coaching in the NFL.
- He spent the 2023 campaign with the Miami Dolphins as a defensive assistant. He was part of a Miami Dolphins staff that helped the Dolphins finish the season with a No. 10 overall defensive
  - ranking (318.3 opponent yards per game) and a ranking of seventh against the run (97.1). The Dolphins' 56 sacks amounted to the third-highest mark in the league.
- Donatell began his NFL coaching career as a defensive quality control assistant with the Minnesota Vikings in 2022. The Vikings tied for eighth in the NFL in takeaways (25) and tied for 10th in interceptions (15).
- Prior to Minnesota, Donatell was in the college coaching ranks for four years, most recently as a defensive quality control analyst at Stanford University for three seasons (2019-21) under head coach David Shaw.
- > Donatell's first coaching job was in 2018 at the University of Tennessee





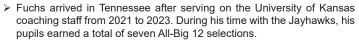


- at Chattanooga, where he coached outside linebackers.
- A native of Lone Tree, Colo., Donatell began his collegiate playing career at Wake Forest playing linebacker and tight end. In 2016, he was a graduate transfer tight end at Western Kentucky University.
- ➤ His father, Ed Donatell, is a longtime defensive coordinator who began coaching in the NFL in 1990. Steve's brother, Tom, is the defensive backs coach for the Washington Commanders.

### **SCOTT FUCHS ASSISTANT OFFENSIVE LINE**

#### Click For Complete Online Bio

- > Fuchs (pronunciation rhymes with "books") was hired by Tennessee in 2024 as assistant offensive line coach after spending 30 seasons coaching at the collegiate level.
- > During his eight seasons prior to jumping to the NFL level, his teams went to a total of six bowl games: 2016 and 2017 at Wyoming; 2019 and 2020 at Buffalo; and 2022 and 2023 at Kansas.



- ➤ In 2023, Kansas finished 8-4 to secure a winning record for the first time since 2008. The Jayhawks garnered a second consecutive bowl berth (Guaranteed Rate Bowl) for only the second time in program history.
- In 2022, Fuchs assisted as the Jayhawks qualified for a bowl game (AutoZone Liberty Bowl) for the first time since 2008 and reached the Associated Press Top 25 for the first time since 2009.
- > Prior to joining the Jayhawks staff, Fuchs spent two years (2019-20) at Buffalo. His stops also included time at Wyoming (2014-18), North Dakota State (2009-13, 1994-96), Southern Illinois (2008), Grand Valley State (2007), Nebraska Omaha (2003-06), Minnesota Crookston (2000-02), Wisconsin-Eau Claire (1999) and Valley City State (1997-98).
- A native of Minot, N.D., he was a student athlete at North Dakota State and was named to the 1993 Kodak/American Football Coaches Association first-team All-America squad as a senior offensive guard.

### **BO HARDEGREE QUARTERBACKS**

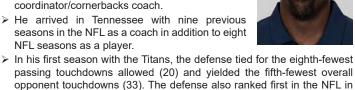
### Click For Complete Online Bio

- > Hardegree was hired by the Titans in 2024 after spending two campaigns (2022-23) with the Las Vegas Raiders.
- > A Jackson, Tenn., native and University of Tennessee product, Hardegree arrived at the Titans with 16 total years of coaching experience and 10 seasons coaching in the NFL.
- ➤ Hardegree joined the Raiders as quarterbacks coach in 2022 and was promoted to interim offensive coordinator for the final nine games of 2023. Under Hardegree's tutelage as an offensive coordinator, fourthround rookie Aidan O'Connell passed for 1,905 yards and 11 touchdowns while posting the third-best passer rating (83.9) among all qualifying
- With the Patriots in 2021, Hardegree played a key role in the development of Patriots first-round pick Mac Jones, who led all rookie quarterbacks with 3,801 passing yards and 22 touchdowns.
- > Prior to joining the Patriots, Hardegree logged two years with the New York Jets (2019-20) and three seasons as quarterbacks coach of the Miami Dolphins (2016-18).
- > After beginning his coaching career at Duke (2008-10), he was on the staff at Louisiana State (2011-13) before his initial NFL stints with the Denver Broncos (2014) and Chicago Bears (2015).
- ➤ At the University of Tennessee, Hardegree played quarterback and was a member of SEC Eastern Division championship teams in 2004 and 2007

### **CHRIS HARRIS DEFENSIVE PASS GAME COORDINATOR/ CORNERBACKS**

#### Click For Complete Online Bio

- > Harris was hired in 2023 as defensive pass game coordinator/cornerbacks coach.
- seasons in the NFL as a coach in addition to eight



- red-zone efficiency (37.7 percent). > From 2020 to 2022, he was the defensive backs coach for the Washington Commanders.
- > From 2020-22, the Commanders defense ranked eighth in the NFL in passing yards allowed (213.1 yards per game) and fourth in total yards allowed (323.4 yards per game).
- > Prior to his time in Washington, Harris spent four seasons (2016-19) with the Los Angeles Chargers as assistant defensive backs coach.
- > He began his coaching career as a defensive quality control coach for the Chicago Bears from 2013 to 2014.
- ➤ Harris played eight seasons at safety with Chicago (2005-06, 2010-11), Carolina (2007-08), Detroit (2011) and Jacksonville (2012). He earned Associated Press second-team All-Pro honors in 2010 with the Bears. His career totals included 16 interceptions in 101 games (88 starts).
- Harris was selected by the Bears in the sixth round of the 2005 NFL Draft following his collegiate playing career at Louisiana-Monroe.

### STEVE JACKSON SECONDARY/SAFETIES

#### Click For Complete Online Bio

- > Jackson returned to the Titans in 2024 as secondary/safeties coach after previously serving on the staff as assistant secondary coach in 2016
- > A former Houston Oilers draft pick, Jackson played nine seasons in the NFL-all with the Oilers/Titans from 1991 to 1999.
- > Prior to rejoining the Tennessee coaching staff, Jackson spent two seasons with the Atlanta Falcons (2022-23). He began his tenure in Atlanta as a senior offensive assistant and transitioned to coaching the secondary in 2023. He was part of a staff in 2023 that helped the Falcons place eighth in passing defense (202.9 opponent yards per game), third in third-down efficiency (33.8 percent) and fourth in red-zone efficiency (45.3 touchdown percent). Safety Jessie Bates III was selected to the Pro Bowl and earned second-team AP All-Pro honors.
- > Jackson served as the secondary/cornerbacks coach for the Cincinnati Bengals in 2020 and 2021.
- His coaching stops also include time with the Buffalo Bills (2001-03), Washington Commanders (2004-11), Detroit Lions (2013) and New York Jets (2018-19).
- > Jackson recorded 14 interceptions and nine sacks in his NFL career. In his final season, he helped the Titans make an appearance in Super Bowl XXXIV.
- > The Houston, Texas, native was a four-year starter at Purdue University.

### **MATT JONES OFFENSIVE ASSISTANT**

- > Jones joined the Titans in 2023 as an offensive line assistant before taking the title of offensive assistant in 2024.
- > Prior to arriving at the Titans, he spent four seasons (2019-22) at the University of Tennessee-Martin as the team's run game coordinator and tight end/offensive tackle coach.
- > He helped the UT-Martin Skyhawks to back-to-back Ohio Valley







- Conference titles in 2021 and 2022.
- Prior to joining UT-Martin, Jones had stops as an offensive line coach at Texas Southern (2017-18), Jackson State (2016), Tulane (2014-15), Villanova (tight ends, 2013), Avila University (2011-12) and the University of Saint Francis (Illinois) (2009-10).
- A native of Chicago, III., Jones attended Eastern Illinois University.

## TOM JONES ASSISTANT TO THE HEAD COACH

Click For Complete Online Bio

- Jones was hired by Tennessee in 2024 after spending 25 seasons with the Oakland/Las Vegas Raiders.
- During his time with the Raiders, Jones filled multiple roles with a wide range of responsibilities. In his final two seasons with the organization (2022-23), he served as vice president of football operations/assistant
- Jones oversaw several areas for the Raiders, including day-to-day football operations, scheduling, the football calendar, CBA compliance, the Bill Walsh Fellowship Program, and communication with players, coaches and other departments. His involvement in coaching through the years included managing the affairs of 10 different head coaches and their respective staffs.

to the head coach. He originally joined the Raiders in 1996 as an intern.

A Bay Area native, Jones earned a bachelor's degree in political science and criminal justice from Chico State before moving on to the University of San Francisco to obtain a master's degree in sport management.

#### RANDY JORDAN RUNNING BACKS

Click For Complete Online Bio

- Randy Jordan arrived in Tennessee in 2024 with 21 total years of coaching experience in addition to a nine-year NFL playing career as a running back.
- Prior to joining the Titans, Jordan spent 10 seasons (2014-23) as the running backs coach for the Washington Commanders and added the title of senior offensive assistant in 2023.
- ➤ The Commanders ranked seventh in the NFL in 2023 with an average of 4.43 rushing yards per attempt. Second-year running back Brian Robinson Jr. surpassed the 1,000-yard scrimmage mark (1,101) for the first time in his career and also led the club with nine total touchdowns.
- ➤ Before joining Washington, Jordan spent two years (2012-13) as the running backs coach at his alma mater, the University of North Carolina. Giovani Bernard produced one of the best seasons in UNC history in 2012, averaging 122.8 rushing yards per game to lead the ACC.
- Jordan coached running backs at Texas A&M for four seasons from 2008 to 2011.
- His first collegiate coaching position was at the University of Nebraska, where he served as the running backs coach for the Cornhuskers under head coach Bill Callahan from 2004 to 2007.
- > Jordan began his coaching career with the Oakland Raiders as a special teams assistant midway through the 2003 season.
- As a running back in the NFL, Jordan appeared in 122 career games with the Raiders (1993, 1998-02) and Jacksonville Jaguars (1995-97), accumulating 152 rushing attempts for 574 yards and seven touchdowns, as well as 58 receptions for 596 yards and two scores.
- ➤ A native of Manson, N.C., Jordan attended the University of North Carolina under head coach Mack Brown from 1989 to 1992.

## ANTHONY LEVINE SR. ASSISTANT SPECIAL TEAMS

Click For Complete Online Bio

- Levine joined the Titans in 2023 after spending the 2022 campaign working in coaching and scouting for the Baltimore Ravens.
- During Levine's first campaign with the Titans, the team had the eighth-best net punting average (43.0) in the NFL and ranked first in field goal
  - percentage (96.7). Individually, Ryan Stonehouse led the league with a 43.9-yard net average, and Nick Folk set a franchise record with a league-best 96.7 percentage on field goals (29 of 30).
- He spent 10 years playing for the Ravens (2012-21), gaining notoriety as one of the league's top performers on special teams.
- > He originally entered the NFL in 2010 as an undrafted rookie with the Green Bay Packers and spent two campaigns on Green Bay's practice squad.
- During his playing career, he appeared in 146 games and recorded 62 special teams stops, one forced fumble and one fumble recovery. As a defensive back/linebacker, he additionally tallied five starts, 149 tackles and two interceptions.
- > In Baltimore, he earned the nickname "Co-Cap" for his status as special teams captain.
- ➤ A native of Abbeville, La., Levine was a defensive back for four seasons at Tennessee State University (2006-09).

## LORI LOCUST DEFENSIVE QUALITY CONTROL

Click For Complete Online Bio

- Locust joined the Titans in 2023 after four seasons (2019-22) as the assistant defensive line coach for the Tampa Bay Buccaneers.
- In her first year with the Titans, Locust worked with the outside linebackers and helped Denico Autry lead the team with a career-high 11.5 sacks.
  - Harold Landry III returned from a season-ending knee injury during the previous season to appear in all 17 games and tally 10.5 sacks—his second-best career total.
- ➢ During her four-year tenure in Tampa Bay, the Buccaneers led the NFL in rushing defense, allowing only 92.3 yards per game. Additionally, the team ranked fifth in sacks (187), third in tackles for loss (348), first in quarterback hits (452) and fifth in takeaways (102). Nose tackle Vita Vea earned his first Pro Bowl selection (2021), while totaling 15 sacks between 2019 and 2022, a total that led all nose tackles. Locust joined fellow Buccaneers assistant Maral Javadifar in becoming the first women on an NFL coaching staff to win a Super Bowl (LV).
- Prior to joining Tampa Bay, Locust served as the assistant defensive line coach for the Birmingham Iron of the Alliance of American Football and served as a coaching intern with the Baltimore Ravens during their 2018 training camp.
- Locust also spent time coaching with the Lehigh Valley Steelhawks (National Arena League), Central Penn Capitals (NAL), the York Capitals (American Indoor Football), the Central Penn Piranha (semiprofessional) and her high school alma mater, Susquehanna Township (Harrisburg, Pa.) High School.
- She attended Temple University and also played football (2004-08) for the Central Penn Vipers in the Independent Women's Football League.

## MARK LOVAT ASSISTANT STRENGTH AND CONDITIONING

Click For Complete Online Bio

- > Lovat was hired by Tennessee as assistant strength and conditioning coach in 2024 after 25 years with the Green Bay Packers.
- Lovat (pronounced "luh-VOTT") began with the Packers in 1999 as a strength and conditioning assistant, a title he held for a total of 16 seasons

with the team. He was the club's strength and conditioning coordinator from 2010 to 2018.





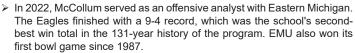


- > During his time with the Packers, he was a part of 17 playoff teams, 12 division titles and one Super Bowl championship (Super Bowl XLV). In 2011, Lovat was named the NFL Strength Coach of the Year by the Professional Football Strength and Conditioning Coaches Society. The same organization honored him with the Super Bowl Achievement Award in 2010
- > He was named the NFL Strength Coach of the Year for his work in 2011 by the Professional Football Strength and Conditioning Coaches Society, an award based on a vote of his peers in the field. In 2010, he was honored by the Professional Football Strength and Conditioning Coaches Society with the Super Bowl Achievement Award.
- A native of Pocatello, Idaho, Lovat earned a Division I baseball scholarship to Butler University in Indianapolis.
- He is the son of longtime NFL offensive line coach Tom Lovat.

### **PAYTON McCOLLUM ASSISTANT WIDE RECEIVERS**

Click For Complete Online Bio

- McCollum arrived in Tennessee in 2024 with nine previous seasons in coaching and two prior campaigns coaching in the NFL.
- > He was hired by Tennessee after one season as a defensive assistant with the Indianapolis Colts. He helped coach a defensive unit in Indianapolis that ranked fifth in the NFL with 51 total sacks and posted the league's 11th-best third-down percentage (37.1).



- > Prior to EMU, McCollum was the quarterbacks coach at the University of Washington for two seasons (2020-21). In 2020, the Huskies won the PAC-12 North.
- ➤ His coaching stops also include time at North Carolina Central University (2019), North Carolina (2018), the Detroit Lions (2016-17) and Campbell University (2015).
- He was a three-year letterman at Catawba College.

### **CLINTON McMILLAN DEFENSIVE LINE ASSISTANT**

Click For Complete Online Bio

McMillan initially joined the Titans in 2021 as a defensive assistant through the NFL's Bill Walsh Coaching Fellowship. He was a defensive line assistant from 2022 to 2023 before switching titles in 2024 to assistant defensive line/pass rush



- With McMillan working with the defensive line in 2023, the Titans finished seventh in the NFL in opponent rushing average (3.81 yards per attempt) and also ranked first in the NFL in defensive red-zone efficiency (37.7) percent). With 5.5 sacks in 12 games, defensive tackle Jeffery Simmons registered his third consecutive season with at least 5.5 sacks.
- ➤ Working with the defensive line in 2022, he helped the Titans finish first in the NFL in rushing defense (76.9 opponent rushing yards per game). Jeffery Simmons was named to the Pro Bowl after posting 7.5 sacks.
- ➤ In 2021, McMillan primarily worked with the Titans outside linebackers. Harold Landry III's 12 sacks led the team, set a career high and ranked 10th in the NFL. Landry was named to his first career Pro Bowl.
- McMillan was a senior analyst at Florida State from 2020 until joining the Titans in 2021.
- McMillan was defensive line coach at the University of Tennessee at Martin from 2017-19 and also held the titles of defensive run game coordinator and co-special teams coordinator in his time with the Skyhawks. He coached four all-conference performers during his tenure and in 2019 helped UTM lead the conference with 25 sacks.
- > He began his coaching career at Sanford Seminole High School and Winter Park High School before stints at Weber State (2012-14), Marshall (2014-16) and Ohio Dominican (2017).
- McMillan played four years at defensive tackle for the University of

Florida, appearing in 48 games and helping the Gators win the 2006 national championship.

#### **JUSTIN OUTTEN TIGHT ENDS**

Click For Complete Online Bio

- > Outten (pronounced "OW-ten") joined the Titans coaching staff in 2023 as run game coordinator/ running backs coach. In 2024, he moved to tight ends coach.
- ➤ He arrived in Tennessee with 17 years of coaching experience, including seven seasons in the NFL. His most recent stop prior to Tennessee was as the offensive coordinator with the Denver Broncos in 2022.
- In 2023, Outten's work with the Titans running backs helped Derrick Henry finish second in the NFL with 1,167 rushing yards. Henry started 17 games for the first time in his career and was selected to his fourth career Pro Bowl. Rookie Tyjae Spears' 838 scrimmage yards (453 rushing and 385 receiving) ranked seventh in franchise history among rookie running backs, and the total also placed fourth among rookie running backs in 2023.
- In 2022, the Broncos tied for fifth place in the NFL in completions of 25plus yards. Outten called plays for the Broncos in the last two games of the season.
- > Outten coached tight ends with the Green Bay Packers from 2019 through 2021, during which time the unit collectively tallied 60-plus catches and 700-plus receiving yards in each of his three seasons. During his tenure in Green Bay, six different tight ends registered at least one touchdown reception, which tied for the second-most in the NFL during that span.
- In 2020, Outten coached tight end Robert Tonyan, who totaled 11 touchdown receptions to set the single-season franchise mark for the position and tie All-Pro Travis Kelce for the league lead among tight ends.
- > Outten joined the Atlanta Falcons in 2016 as an offensive intern and then as an offensive assistant in 2017 and 2018, helping to coach the offensive line.
- > In addition to his time in the NFL, Outten spent eight seasons (2008-15) coaching at Westfield High School in Houston after beginning his coaching career at his alma mater, Syracuse University (2007).
- The Doylestown, Pa., native was a three-year letterwinner at Syracuse, and over his final two seasons as a player (2005-06), he appeared in all 23 games (22 starts) at center and was named team captain as a senior.

### **HALEY ROBERTS** SPORTS PERFORMANCE ASSISTANT

- > Roberts originally joined the Titans as a sports performance intern in May 2023 and was promoted to sports performance assistant by the end of her first training camp.
- > Prior to joining the Titans. Roberts spent two years (2021-22) as an assistant strength and
  - conditioning coach at Sam Houston State University. The Bearkats won the Western Athletic Conference in 2021. In addition to working with the football team, she served the women's basketball, softball, tennis and soccer teams, and she also served as an adjunct instructor on campus.
- In 2020, Roberts was a strength and conditioning graduate assistant at the University of North Alabama, and the year prior she worked as a strength and conditioning intern for the football team at her alma mater, University of Nevada-Las Vegas.
- > At the 2024 NFL Combine, Roberts served on a panel of speakers at the eighth annual NFL Women's Forum presented by AWS.
- > A native of Las Vegas, Nev., Roberts received her bachelor's degree in kinesiology and exercise science from the University of Nevada-Las Vegas. She earned her Master of Science in kinesiology from Sam Houston State in December 2023.







## TRACY ROCKER DEFENSIVE LINE

Click For Complete Online Bio

- Rocker returned to the Titans in 2024 with 32 previous years of coaching experience, including six in the NFL and three with the Titans. He coached the Titans defensive line from 2011 to 2013.
- Prior to rejoining the Titans, Rocker spent three seasons as the defensive line coach for the Philadelphia Eagles (2021-23). In that period, the Eagles tied for third in the NFL with 142 total sacks and earned three consecutive postseason berths.
- In 2023, Rocker was part of an Eagles playoff team that ranked 10th in the league in rushing defense (103.4 opponent yards per game), while defensive end Josh Sweat registered his third consecutive season with at least 6.5 sacks. Meanwhile, defensive tackle Fletcher Cox started 15 games and notched five sacks in his 12th NFL season.
- In 2022, Rocker was a member of an Eagles coaching staff that guided the team to an NFC title and an appearance in Super Bowl LVII. The Eagles fielded the league's second-ranked total defense (301.5 yards per game) and registered the third-most sacks (70, tied) in NFL history.
- Prior to joining the Eagles' coaching staff, he served on the staffs at South Carolina (2020), the University of Tennessee (2017-19) and Georgia (2014-16).
- In 2012, during his first stint with the Titans, the defense produced the 10th-most sacks (39) in the league, while defensive end Derrick Morgan enjoyed a breakout year. The prior campaign, Rocker led a young group that included Karl Klug, who ranked first among rookie defensive tackles with seven sacks, as well as rookie Jurrell Casey.
- ➤ Returning to his alma mater, Rocker coached the defensive line at Auburn for two years (2009-10) following stints at Mississippi (2008) Arkansas (2003-07), Cincinnati (2002), Troy State (1997-01) and West Alabama.
- The Atlanta, Ga., native and former Auburn defensive tackle was inducted into the College Football Hall of Fame in 2004. A two-time All-American, he was honored with the Lombardi Award (nation's top college football player) and Outland Trophy (nation's top interior lineman) in 1988, becoming the first player in SEC history to earn both accolades.
- ➢ He was selected by Washington in the third round (66th overall) of the 1989 NFL Draft and played two seasons before sustaining a knee injury. He concluded his professional career with the Orlando Thunder of the World Football League in 1991.

### JOHN SHAW SPORTS PERFORMANCE - SPEED TRAINING

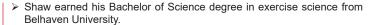
sport science and mental conditioning.

Click For Complete Online Bio

- Shaw was hired in 2024 to fill the newly created coaching role of assistant sports performance speed training.
- Prior to joining the Titans, Shaw spent five years in college coaching. Before a brief stint as the director of speed development at the University of Washington (January 2024 to March 2024), he was the director of speed development for
- Arizona (2022-23).
   He was an assistant strength and conditioning coach for a pair of seasons at the University of Missouri (2020-21) and one campaign at the University of Kansas (2019). At Mizzou, he also served as director of

two seasons on the strength and conditioning staff at the University of

➤ The Mobile, Ala., native began his collegiate playing career as a defensive back at the University of Alabama at Birmingham (2001-04) before transferring to Belhaven University in Jackson, Miss., to finish his career (2005-06). He then took his first steps into coaching at Belhaven as a graduate assistant/cornerbacks coach and assistant strength and conditioning coach. For the next eight years, he coached athletes at the high school level in Alabama and Mississippi, including the final six years as a strength and conditioning coach and defensive backs coach for St. Paul's Episcopal (Mobile, Ala.) High School, where he was part of three AHSAA State Championships.



## LUKE STOCKER ASSISTANT TIGHT ENDS

Click For Complete Online Bio

- Stocker joined the coaching staff in 2023 following 11 years in the NFL as a player.
- He initially joined the Titans staff as an intern during the 2023 offseason and then earned a fulltime role as offensive assistant. In 2024, he was promoted to assistant tight ends coach.



- With Stocker working with the Titans tight ends in 2023, second-year tight end Chig Okonkwo finished second on the team in receptions (54) and receiving yards (528), which were career highs. Stocker also helped the development of fifth-round rookie Josh Whyle.
- As a player, Stocker was signed by the Titans as a free agent during the 2017 campaign and stayed with the club through 2018, head coach Mike Vrabel's first season in Tennessee. He also returned for training camp in 2021. In 19 games with the Titans (13 starts), he totaled 16 receptions for 177 yards and two touchdowns, while serving in a key role as a blocker in the running game.
- ➤ A fourth-round pick by the Tampa Bay Buccaneers in the 2011 NFL Draft, Stocker spent six-plus seasons with the Buccaneers until joining the Titans. He later appeared in games for the Atlanta Falcons (2019-20) and Minnesota Vikings (2021). In 142 career games, he registered 91 starts and 85 receptions for 705 yards and five touchdowns. He also participated in two playoff games with the Titans in 2017.
- The Berea, Ky., native attended the University of Tennessee (2007-10), where he tied a then-school record with 52 career games played, totaling 85 receptions for 956 yards and eight touchdowns.

### GRANT THORNE ASSISTANT STRENGTH AND CONDITIONING

- Grant Thorne was hired by the Titans as assistant strength and conditioning coach in 2024 after spending 11 years with the Green Bay Packers.
- ➤ From 2015 through 2023, Thorne was a strength and conditioning assistant with the Packers after spending 2013 and 2014 as a strength and conditioning consultant with the team.



- Prior to working in Green Bay, Thorne served as a sports performance coach at Purdue University (2011-14). He also served as an instructor for clinical students while working toward his master's degree in health and kinesiology sport performance, focusing on sports-science technology and methodology.
- In 2011, Thorne gained his initial collegiate coaching experience at Stanford University, where he served as an assistant performance coach for the Cardinal football and rugby teams.
- Thorne served as a performance and monitoring assistant for the New York Jets in 2010.
- A college running back, wide receiver and kick returner, Thorne played two seasons at Long Beach City College (2004-05) before finishing at Nicholls State University (2006-07).
- He played wide receiver in the Arena Football League before joining the Rugby Union's Sedgley Park Tigers as a winger. In 2009, he participated in the USA Eagles National Rugby Team selection camp at the Olympic training center in Chula Vista, Calif.
- He also served as an assistant performance coach for Everton Football Club of the English Premier League before returning to the United States in 2009 to serve as a performance coach at Velocity Sports Performance in Manhattan Beach, Calif.
- > He is a native of Tucson, Ariz.



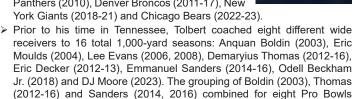


# **TITANS 2024 ASSISTANT COACHES**

# TYKE TOLBERT WIDE RECEIVERS

Click For Complete Online Bio

- Tolbert joined the Titans in 2024 with 30 prior years of coaching experience, including 21 seasons in the NFL.
- He has coached wide receivers with the Arizona Cardinals (2003), Buffalo Bills (2004-09), Carolina Panthers (2010), Denver Broncos (2011-17), New York Giants (2018-21) and Chicago Bears (2022-2

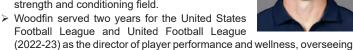


- under Tolbert's direction.

  Tolbert's two years as wide receivers coach in Chicago also included the title of pass game coordinator. Most recently in 2023, he helped Moore tie for second in the NFL in receptions of at least 25 yards (16). Moore, in his first season in Chicago, also ranked sixth in receiving yards (1,364).
- Tolbert's first professional coaching experience was with the NFL's Bill Walsh Minority Internship Program. He first interned with the Lions during training camp in 1997 before interning again in 2001 with the Cardinals.
- ➢ Before establishing himself in the NFL, Tolbert began his coaching career as a graduate assistant at Louisiana State (1994) before moving on to Northeast Louisiana (1994, 1995-97), Ohio University (1995), Auburn (1998), Louisiana-Lafayette (1999-01) and Florida (2002).
- ➤ The Conroe, Texas, native was a wide receiver and three-year letterman at Louisiana State University (1986-90).

# ZAC WOODFIN DIRECTOR OF SPORTS PERFORMANCE Click For Complete Online Bio





- the league's athletic performance training staff.

  Prior to his time with the USFL/UFL, Woodfin was the director of athletic performance at the University of Missouri (2020-21), the University of Kansas (2017-19) and the University of Southern Mississippi (2015-16).
- Near the end of his time at Southern Miss, Woodfin was named interim director of athletics while the university conducted a search for its permanent director.
- In 2014, Woodfin served as the head strength and conditioning coach at his alma mater, the University of Alabama at Birmingham, where he won FootballScoop's Strength and Conditioning Coach of the Year award.
- From 2011 to 2013, he received his first NFL coaching experience as an assistant strength and conditioning coach with the Green Bay Packers.
- A native of Prattville, Ala., Woodfin played linebacker at UAB and became the football program's all-time leading tackler (372 career tackles). He entered the NFL in 2005 as a rookie free agent with the Packers and also spent time with the New Orleans Saints (2005), Baltimore Ravens (2005-06) and Houston Texans (2007). He also played in NFL Europe for the Frankfurt Galaxy (2007). Woodfin started at linebacker for the Galaxy and helped lead the team to the 2007 World Bowl.
- ➤ In 2006, he got his start in the strength and conditioning field as an intern at UAB and then worked as a volunteer at the University of Alabama (2007) before becoming a performance specialist for three years at Athletes' Performance (2007-10), based in Los Angeles.
- Woodfin graduated from UAB in 2007 with a bachelor's degree in exercise science and a concentration in fitness leadership. He is certified by the NSCA and USAW.



# **KEY NUMBERS**

# 4

Seasons by Calvin Ridley since 2018 with at least 60 receptions, 800 receiving yards and seven touchdown catches. Among all NFL wide receivers, only Stefon Diggs (five), Mike Evans (five), Tyreek Hill (five), Davante Adams (five), Tyler Lockett (four) and Amari Cooper (four) have as many.

# 5

NFL players since 2000 with at least 75 tackles, two sacks and seven passes defensed in the postseason: Ray Lewis, James Farrior, Brian Dawkins, Rodney Harrison and new Titans cornerback L'Jarius Sneed.

# 11.4

Yards per reception in **Chig Okonkwo's** initial two NFL seasons, which led all qualifying tight ends in his draft class and also tied **Travis Kelce** and **Dallas Goedert** for the sixth-best average in the NFL among all NFL tight ends with a minimum of 60 receptions.

# 12.13

Average yards per completion by **Will Levis** in 2023. He ranked fourth in the NFL among qualifiers behind only **Brock Purdy** (13.90), **C.J. Stroud** (12.88) and **Matthew Stafford** (12.16).

# 41.5

Career sacks by outside linebacker **Harold Landry III**, who passed **Kyle Vanden Bosch** (38.5) in 2023 for 11th place on the franchise's all-time career sack list.

# 53.06

League-leading gross punting average in 2023 by **Ryan Stonehouse**, who in two NFL seasons recorded the NFL's top two single-season gross punting averages in NFL history.

#### 57

Starts by center **Lloyd Cushenberry III** during the first four years of his career in Denver before joining the Titans as an unrestricted free agent in 2024.

# 65

Seasons by the Titans franchise, including 2024. It is the 26th campaign as the Titans after 39 seasons as the Oilers.

#### 96 7

Percentage on field goals in 2023 by Titans kicker **Nick Folk**, who made 29 of his 30 attempts. The percentage led the NFL, established Folk's career high, and set a new franchise record.

#### 117

Total wins by the Titans at Nissan Stadium (117-90), including regular season and postseason contests, since the venue opened in 1999. The Titans now have won more games at Nissan Stadium than any other venue, including the Astrodome (116-105-2).

#### 838

Scrimmage yards by **Tyjae Spears** as a rookie in 2023 (453 rushing, 385 receiving). He ranked fourth among all rookie running backs.

#### 928

NFL-leading number of receptions by **DeAndre Hopkins** since 2013. Since then he also leads the league in receiving yards (12,355) and receptions for first downs (642), and he is tied for third in receiving touchdowns (78).





# **NISSAN STADIUM**

In 2015, the Titans and Nissan North America announced the formation of an exclusive naming-rights partnership that rebranded

# NISSAN

# STADIUM

Nashville's downtown stadium as Nissan Stadium.

Eight years later, on Nov. 17, 2023, the Titans and Nissan North America announced a new agreement: a 20-year, exclusive naming-rights partnership that brands the new Titans home venue as 'Nissan Stadium.'

Slated for completion in 2027, the new Nissan Stadium will host Titans home games, Tennessee State University football games, concerts, large-scale events and other community events.

"This partnership is a natural extension of our already longstanding friendship with Nissan," said Burke Nihill, Titans President and CEO. "Our mission at the Titans is to Win, Serve, and Entertain. We pride ourselves on collaborating with organizations who love this city and state as much as we do, and for the past 40 years, Nissan has invested more than \$10.5 billion statewide, serving as a great example of an outstanding corporate steward and community advocate. We look forward to the continued positive impact of this relationship for the Titans organization and the City of Nashville."

"Since 2015 our fans and organization have called our home 'Nissan Stadium,' and we are proud to continue that tradition in the new stadium as we deepen and expand our relationship with them," said Titans Chief Revenue Officer Adam Nuse. "The new stadium will host the world's largest events, as well as serve as a community hub for our local neighbors. We're excited to have a partner like Nissan embark on this journey with us as we look towards the future."

The partnership will feature dedicated areas in the new stadium for brand experiences and displays, innovative technology integration, and involvement in Titans broadcast platforms. Nissan also will support a to-be-determined program in the Titans' ONE Community philanthropic platform, which reaches Nashville's most underrepresented and marginalized communities with a focus on three areas – Opportunity, Neighborhoods and Education.

"Nissan Stadium is a centerpiece of the Nashville skyline and has become a household name in Middle Tennessee. It is important for Nissan to keep our name on the new stadium," said Jérémie Papin, chairperson, Nissan Americas. "As more people come to Nashville both to visit and to live in this wonderful city, Nissan Stadium is true showcase for our brand and for the career opportunities we've offered here for more than four decades. This partnership sends a strong message about the bright future for Nissan, the Titans, Nashville and the State of Tennessee."

Nissan's ever-growing footprint in Tennessee includes vehicle and powertrain manufacturing facilities in Smyrna and Decherd respectively, along with its North American headquarters in Franklin. Nissan is home to more than 11,000 employees across all three locations.

"Nissan has been a strong partner to middle Tennessee for four decades, and I'm thrilled that the Titans have united with a partner that invests in our community and its people," said Nashville Mayor Freddie O'Connell. "The familiarity and trust they've established with the Titans in the last eight years will undoubtedly be a great asset as we plan for the stadium's opening in 2027."





The new Nissan stadium will be built on the east side of the current stadium campus, along Nashville's East Bank. Features of the building include: a circular translucent roof; exterior porches with panoramic views of Nashville; improved sightlines for all spectators through a range of diverse seating experiences; and a 12,000 square foot community space available for use year-round. A waitlist for those interested in purchasing PSLs or suites is now open at <a href="NewNissanStadium.com">NewNissanStadium.com</a>.

#### Titans/Oilers all-time regular-season record by home venue:

Stadium	Seasons	W-L-T	Pct.
Jeppesen Stadium	1960-1964	25-11-0	.694
Rice Stadium	1965-1967	11-10-0	.524
Astrodome	1968-1996	113-103-2	.523
Liberty Bowl	1997	6-2-0	.750
Dudley Field (Vanderbilt Stadium)	1998	3-5-0	.375
Nissan Stadium	1999-2024	115-86-0	.572

# **NISSAN STADIUM RECORD WHEN...**

The Titans at Nissan Stadium (1999-present):

	Games	Record	Pct.	
Regular Season	201	115-86	.572	
Postseason	6	2-4	.333	
Combined	207	117-90	.565	

Record When	Reg. Season	Playoffs
September	23-17	1 layons
October	28-21	
November	26-19	
December	34-28	
January	4-1	2-4
Thursday	5-4	
Friday	0-1	
Saturday	2-2	2-2
Sunday	100-76	0-2
Monday	7-3	
Tuesday	1-0	
Against own division	45-36	0-1
Against AFC	83-66	2-4
Against NFC	32-20	
Overtime games	8-8	1-0
In primetime	14-12	
Temperature 80+	8-6	
Temperature <40	10-11	1-2
Titans score 20 points	95-35	2-0
Titans score 30 points	39-6	1-0
Titans allow <20 points	73-15	1-2
Titans allow <10 points	17-0	
Titans net 300 yards	85-51	1-3
Opponents net <300 yard		1-2
Titans commit 0 turnover		
Titans force 2 turnovers	72-26	





Decale in a



No.	Name	Ht	Wt	Exp	College
8	Levis, Will	6-4	229	2	Kentucky
11	Rudolph, Mason	6-5	235	7	Oklahoma State
7	Willis, Malik	6-1	219	3	Liberty

# #8 • QB WILL LEVIS

6-4, 229, 2nd Year/2nd with Titans, Kentucky Click for complete bio

Quarterback Will Levis was selected by the Titans in the second round (33rd overall) of the 2023 NFL Draft. He was the fourth quarterback chosen in the draft after the Titans traded up in the second round to select him.



In his debut season, Levis recorded starts in all nine games in which he appeared, becoming the

third rookie quarterback in franchise history to start at least nine games. Only Vince Young (13 starts in 2006) and Marcus Mariota (12 starts in 2015) preceded him in the accomplishment. Levis' rookie passing totals included 255 attempts, 149 completions, 1,808 yards, eight touchdowns and four interceptions. His 84.2 passer rating was the second best in franchise history by a rookie quarterback (91.5 by Mariota in 2015), and the number also ranked first in NFL history among second-round quarterbacks in their rookie season (minimum 200 attempts). Levis had an additional 57 yards and a touchdown rushing.

Prior to entering the NFL, Levis spent two seasons at the University of Kentucky after transferring from Penn State. In four combined college seasons, he appeared in 39 games with 26 starts. He completed 479 of his 738 passes (64.9 percent) for 5.876 vards with 46 touchdowns and 25 interceptions. He also rushed for 742 yards and 17 touchdowns.

At Kentucky, Levis went 17-7 as a starter, tying Terry Wilson for the second-most guarterback wins since 1993. The two-time team captain completed 418 of 636 passes for 5,233 yards with 43 passing touchdowns and 11 rushing scores for the Wildcats. His six 300-yard passing games were the fourth-most in school history.

D---!--

# **WILL LEVIS'** STARTING RECORD WHEN ...

Record When Levis	2024	2023	Career
Starts at quarterback	0-0	3-6	3-6
Starts vs. division opponents	0-0	0-4	0-4
Passes for 300 or more yards	0-0	1-0	1-0
Completes 1 or more TD passes	0-0	2-2	2-2
Completes 2 or more TD passes	0-0	1-1	1-1
Completes 3 or more TD passes	0-0	1-0	1-0
Starts and passes for no INTs	0-0	2-3	2-3
Completes 70.0% of his passes	0-0	0-1	0-1
Has a passer rating of 80.0+	0-0	3-2	3-2
Has a passer rating of 90.0+	0-0	1-1	1-1
Has a passer rating of 100.0+	0-0	1-1	1-1
Sacked 0 times	0-0	0-0	0-0
Rushes for 1 or more TDs	0-0	0-1	0-1
Rushes for 2 or more TDs	0-0	0-0	0-0
Rushes and Passes for 1 TD	0-0	0-0	0-0

As a senior in 2022, he started 11 games at quarterback and connected on 185 of 283 passes for 2,406 yards with 19 passing scores, while ranking fourth in the SEC in pass efficiency (151.9). He finished fifth in the SEC with 19 passing scores.

As a junior in 2021, he transferred from Penn State to Kentucky and started in all 13 games, helping to lead UK to 10 wins for the fourth time in school history. He totaled 3,203 yards total offense, becoming the seventh player in school history to reach 3,000 yards of total offense in a season. He was 233-of-353 passing for 2,826 yards and 24 touchdowns, and he also registered 107 rushes for 376 yards and a team-high tying nine rushing touchdowns.

He is a native of Madison, Conn.

#### 2024 Game Notes:

> Against San Francisco (8/10), started and remained in the game through the offense's first two drives, resulting in a pair of touchdowns. He completed four of five passes for 35 yards (95.8 passer rating). Additionally, he rushed for three yards on two attempts, including a one-yard quarterback sneak for a touchdown. He completed a 22-yard pass to Calvin Ridley.

# Will Levis' 2024 Preseason Statistics:

	Passing										R	usning								
Year	G	S	Att	Cmp	Pct	Yds	Yd/Att	TD	TD%	Int	Int%	Lg	Sack	Lost	Rate	Att	Yds	Avg	Lg	TD
2024	1	1	5	4	80.0	35	7.0	0	0.0	0	0.0	22	0	0	95.8	2	3	1.5	2	1

#### Will Levis' Career Regular Season Statistics:

					Р	assing										I	R	ushing		
Year	G	S	Att	Cmp	Pct	Yds	Yd/Att	TD	TD%	Int	Int%	Lg	Sack	Lost	Rate	Att	Yds	Avg	Lg	TD
2023	9	9	255	149	58.4	1,808	7.1	8	3.1	4	1.6	61t	28	185	84.2	25	57	2.3	11	1
2024	0	0	0	0	-	0	-	0	-	0	-	-	0	0	-	0	0	-	-	0
Totals	9	9	255	149	58.4	1,808	7.1	8	3.1	4	1.6	61t	28	185	84.2	25	57	2.3	11	1

#### Levis' Regular Season Single-Game Highs:

Attempts - 39 (Twice, last at Tampa Bay, 11/12/23)

Completions - 23 at Miami (12/11/23)

Passing Yards - 327 at Miami (12/11/23)

Touchdown Passes - 4 vs. Atlanta (10/29/23)

Long Completion - 61t vs. Atlanta (10/29/23)

Completion Percentage - 65.5 vs. Atlanta (10/29/23)

Passer Rating (min. 20 att.) - 130.5 vs. Atlanta (10/29/23)

Rushing Attempts - 7 vs. Atlanta (10/29/23) Rushing Yards - 25 vs. Houston (12/17/23) Long Rush - 11 (Twice, last vs. Houston 12/17/23) Rushing Touchdowns - 1 vs. Houston (12/17/23)

**TITANS AT SAINTS** 





# **SECOND-ROUND QUARTERBACKS**

From the first common draft in 1967 to 2023, there were 63 quarterbacks selected in the second round of the NFL Draft. Among those with at least 200 passing attempts in their rookie season, Titans quarterback **Will Levis** delivered the highest passer rating. Levis was 149-of-255 passing for 1,808 yards with eight touchdowns and four interceptions, amounting to an 84.2 passer rating. The previous leader was **Charlie Batch**, who had an 83.5 passer rating as a rookie with the Detroit Lions in 1998.

Levis' 58.4 completion percentage also ranked as the best of any second-rounder in his rookie campaign. Former Cincinnati Bengals quarterback **Andy Dalton** previously held the top spot with a 58.1 completion percentage as a rookie in 2011.

Best passer rating by second-round rookies, 1967–2023 (minimum 200 attempts):

				Pick			Cmp				
Play	er	Team	Year	(Rnd 2)	Att	Cmp	Pct	Yards	TD	INT	Rtg
1.	Will Levis	Ten	2023	33	255	149	58.4	1,808	8	4	84.2
2.	Charlie Batch	Det	1998	60	303	173	57.1	2,178	11	6	83.5
3.	Andy Dalton	Cin	2011	35	516	300	58.1	3,398	20	13	80.4
4.	Derek Carr	Oak	2014	36	599	348	58.1	3,270	21	12	76.6
5.	Jake Plummer	Ari	1997	42	296	157	53.0	2,203	15	15	73.1
6.	Tony Banks	StL	1996	42	368	192	52.2	2,544	15	15	71.0
7.	Geno Smith	NYJ	2013	39	443	247	55.8	3,046	12	21	66.5
8.	Dennis Shaw	Buf	1970	30	321	178	55.5	2,507	10	20	65.3
9.	DeShone Kizer	Cle	2017	52	476	255	53.6	2,894	11	22	60.5
10.	Neil Lomax	StL	1981	33	236	119	50.4	1,575	4	10	59.9

# YARDS PER COMPLETION

**Will Levis** averaged 12.13 yards per completed pass in 2023, accounting for 1,808 yards on 149 completions. His average per completion ranked fourth in the NFL for the 2023 season behind only San Francisco's **Brock Purdy** (13.90), Houston's **C.J. Stroud** (12.88) and the Los Angeles Rams' **Matthew Stafford** (12.16).

Most average yards per completion in 2023:

						Yards/
Play	/er	Team	Att	Cmp	Yards	Cmp
1.	Brock Purdy	San Francisco	444	308	4,280	13.90
2.	C.J. Stroud *	Houston	499	319	4,108	12.88
3.	Matthew Stafford	LA Rams	521	326	3,965	12.16
4.	Will Levis *	Tennessee	255	149	1,808	12.13
5.	Lamar Jackson	Baltimore	457	307	3,678	11.98
6.	Tua Tagovailoa	Miami	560	388	4,624	11.92
7.	Desmond Ridder	Atlanta	388	249	2,836	11.39
8.	Jake Browning	Cincinnati	243	171	1,936	11.32
9.	Justin Fields	Chicago	370	227	2,562	11.29
10.	Jared Goff	Detroit	605	407	4,575	11.24

<sup>\*</sup> Rookie

# **ROOKIE QBs, FRANCHISE HISTORY**

In 2023, **Will Levis** became the third rookie quarterback in franchise history to start at least nine games, joining **Marcus Mariota** (12 in 2015) and **Vince Young** (13 in 2006).

Levis finished his rookie campaign with an 84.2 passer rating, which ranked second in franchise history by a rookie signal caller. Only Mariota (91.5) fared better in his debut season.

Rookie starting quarterbacks, franchise history (by passer rating):

	Season								
е	(Round)	G/S	W-L	Att	Cmp	Yards	TD	INT	Rtg
Marcus Mariota	2015 (1)	12/12	3-9	370	230	2,818	19	10	91.5
Will Levis	2023 (2)	9/9	3-6	255	149	1,808	8	4	84.2
Zach Mettenberger	2014 (6)	7/6	0-6	179	107	1,412	8	7	83.4
Steve McNair	1995 (1)	4/2	2-0	80	41	569	3	1	81.7
Jacky Lee	1960 (-)	14/3	2-1	77	41	842	5	6	81.2
Vince Young	2006 (1)	15/13	8-5	357	184	2,199	12	13	66.7
Brent Pease	1987 (11*	) 7/3	2-1	113	56	728	3	5	60.6
Dan Pastorini	1971 (1)	14/8	4-4	270	127	1,702	7	21	43.8
Malik Willis	2022 (3)	8/3	1-2	61	31	276	0	3	42.8
Rusty Smith	2010 (6)	2/1	0-1	40	20	200	0	4	25.0
Bob Davis	1967 (2)	2/2	1-0-1	19	9	71	0	2	17.5
Lynn Dickey	1971 (3)	7/2	0-1-1	57	19	315	0	9	13.3
	Will Levis Zach Mettenberger Steve McNair Jacky Lee Vince Young Brent Pease Dan Pastorini Malik Willis Rusty Smith Bob Davis	de         (Round)           Marcus Mariota         2015 (1)           Will Levis         2023 (2)           Zach Mettenberger         2014 (6)           Steve McNair         1995 (1)           Jacky Lee         1960 (-)           Vince Young         2006 (1)           Brent Pease         1987 (11*           Dan Pastorini         1971 (1)           Malik Willis         2022 (3)           Rusty Smith         2010 (6)           Bob Davis         1967 (2)	le         (Round)         G/S           Marcus Mariota         2015 (1)         12/12           Will Levis         2023 (2)         9/9           Zach Mettenberger         2014 (6)         7/6           Steve McNair         1995 (1)         4/2           Jacky Lee         1960 (-)         14/3           Vince Young         2006 (1)         15/13           Brent Pease         1987 (11*)         7/3           Dan Pastorini         1971 (1)         14/8           Malik Willis         2022 (3)         8/3           Rusty Smith         2010 (6)         2/1           Bob Davis         1967 (2)         2/2	le         (Round)         G/S         W-L           Marcus Mariota         2015 (1)         12/12         3-9           Will Levis         2023 (2)         9/9         3-6           Zach Mettenberger         2014 (6)         7/6         0-6           Steve McNair         1995 (1)         4/2         2-0           Jacky Lee         1960 (-)         14/3         2-1           Vince Young         2006 (1)         15/13         8-5           Brent Pease         1987 (11*)         7/3         2-1           Dan Pastorini         1971 (1)         14/8         4-4           Malik Willis         2022 (3)         8/3         1-2           Rusty Smith         2010 (6)         2/1         0-1           Bob Davis         1967 (2)         2/2         1-0-1	Ise         (Round)         G/S         W-L         Att           Marcus Mariota         2015 (1)         12/12         3-9         370           Will Levis         2023 (2)         9/9         3-6         255           Zach Mettenberger         2014 (6)         7/6         0-6         179           Steve McNair         1995 (1)         4/2         2-0         80           Jacky Lee         1960 (-)         14/3         2-1         77           Vince Young         2006 (1)         15/13         8-5         357           Brent Pease         1987 (11*)         7/3         2-1         113           Dan Pastorini         1971 (1)         14/8         4-4         270           Malik Willis         2022 (3)         8/3         1-2         61           Rusty Smith         2010 (6)         2/1         0-1         40           Bob Davis         1967 (2)         2/2         1-0-1         19	de         (Round)         G/S         W-L         Att         Cmp           Marcus Mariota         2015 (1)         12/12         3-9         370         230           Will Levis         2023 (2)         9/9         3-6         255         149           Zach Mettenberger         2014 (6)         7/6         0-6         179         107           Steve McNair         1995 (1)         4/2         2-0         80         41           Jacky Lee         1960 (-)         14/3         2-1         77         41           Vince Young         2006 (1)         15/13         8-5         357         184           Brent Pease         1987 (11*)         7/3         2-1         113         56           Dan Pastorini         1971 (1)         14/8         4-4         270         127           Malik Willis         2022 (3)         8/3         1-2         61         31           Rusty Smith         2010 (6)         2/1         0-1         40         20           Bob Davis         1967 (2)         2/2         1-0-1         19         9	Re         (Round)         G/S         W-L         Att         Cmp         Yards           Marcus Mariota         2015 (1)         12/12         3-9         370         230         2,818           Will Levis         2023 (2)         9/9         3-6         255         149         1,808           Zach Mettenberger         2014 (6)         7/6         0-6         179         107         1,412           Steve McNair         1995 (1)         4/2         2-0         80         41         569           Jacky Lee         1960 (-)         14/3         2-1         77         41         842           Vince Young         2006 (1)         15/13         8-5         357         184         2,199           Brent Pease         1987 (11*)         7/3         2-1         113         56         728           Dan Pastorini         1971 (1)         14/8         4-4         270         127         1,702           Malik Willis         2022 (3)         8/3         1-2         61         31         276           Rusty Smith         2010 (6)         2/1         0-1         40         20         200           Bob Davis         1967 (2)	Re         (Round)         G/S         W-L         Att         Cmp         Yards         TD           Marcus Mariota         2015 (1)         12/12         3-9         370         230         2,818         19           Will Levis         2023 (2)         9/9         3-6         255         149         1,808         8           Zach Mettenberger         2014 (6)         7/6         0-6         179         107         1,412         8           Steve McNair         1995 (1)         4/2         2-0         80         41         569         3           Jacky Lee         1960 (-)         14/3         2-1         77         41         842         5           Vince Young         2006 (1)         15/13         8-5         357         184         2,199         12           Brent Pease         1987 (11*)         7/3         2-1         113         56         728         3           Dan Pastorini         1971 (1)         14/8         4-4         270         127         1,702         7           Malik Willis         2022 (3)         8/3         1-2         61         31         276         0           Rusty Smith <t< td=""><td>Re         (Round)         G/S         W-L         Att         Cmp         Yards         TD         INT           Marcus Mariota         2015 (1)         12/12         3-9         370         230         2,818         19         10           Will Levis         2023 (2)         9/9         3-6         255         149         1,808         8         4           Zach Mettenberger         2014 (6)         7/6         0-6         179         107         1,412         8         7           Steve McNair         1995 (1)         4/2         2-0         80         41         569         3         1           Jacky Lee         1960 (-)         14/3         2-1         77         41         842         5         6           Vince Young         2006 (1)         15/13         8-5         357         184         2,199         12         13           Brent Pease         1987 (11*)         7/3         2-1         113         56         728         3         5           Dan Pastorini         1971 (1)         14/8         4-4         270         127         1,702         7         21           Malik Willis         2022 (3)</td></t<>	Re         (Round)         G/S         W-L         Att         Cmp         Yards         TD         INT           Marcus Mariota         2015 (1)         12/12         3-9         370         230         2,818         19         10           Will Levis         2023 (2)         9/9         3-6         255         149         1,808         8         4           Zach Mettenberger         2014 (6)         7/6         0-6         179         107         1,412         8         7           Steve McNair         1995 (1)         4/2         2-0         80         41         569         3         1           Jacky Lee         1960 (-)         14/3         2-1         77         41         842         5         6           Vince Young         2006 (1)         15/13         8-5         357         184         2,199         12         13           Brent Pease         1987 (11*)         7/3         2-1         113         56         728         3         5           Dan Pastorini         1971 (1)         14/8         4-4         270         127         1,702         7         21           Malik Willis         2022 (3)

<sup>\*</sup> with Minnesota

# **EXPLOSIVE PASSING, 2023 WEEKS 8-18**

After **Will Levis** stepped into the starting lineup on Oct. 29, 2023 against the Atlanta Falcons, he totaled 32 completions of at least 20 yards in the nine games he played. Among all NFL quarterbacks, his 32 such completions from Week 8 to Week 18 ranked seventh in the NFL and second among all rookies behind only Houston's **C.J. Stroud** (41).

Most completions of 20-plus yards in 2023, Weeks 8-18:

Pla	yer	Team 2	20+ Yard Completions
1.	Brock Purdy	San Francisco 49ers	49
2.	Dak Prescott	Dallas Cowboys	44
3.	Jordan Love	Green Bay Packers	41
	Baker Mayfield	Tampa Bay Buccane	ers 41
	C.J. Stroud *	Houston Texans	41
6.	Jared Goff	Detroit Lions	37
7.	Will Levis *	Tennessee Titans	32
8.	Josh Allen	Buffalo Bills	31
	Matthew Stafford	Los Angeles Rams	31
	Tua Tagovailoa	Miami Dolphins	31
	Trevor Lawrence	Jacksonville Jaguars	31

<sup>\*</sup> Rookie









IIIAI	<b>45</b>
RUNNING	<b>BACKS</b>

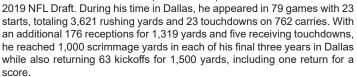
Name	Ht	Wt	Exp	College
Chestnut, Julius	5-11	228	3	Sacred Heart
Haskins, Hassan	6-2	228	3	Michigan
Pollard, Tony	6-0	209	6	Memphis
Small, Jabari	5-9	198	R	Tennessee
Spears, Tyjae	5-11	195	2	Tulane
	Chestnut, Julius Haskins, Hassan Pollard, Tony Small, Jabari	Chestnut, Julius 5-11 Haskins, Hassan 6-2 Pollard, Tony 6-0 Small, Jabari 5-9	Chestnut, Julius         5-11         228           Haskins, Hassan         6-2         228           Pollard, Tony         6-0         209           Small, Jabari         5-9         198	Chestnut, Julius       5-11       228       3         Haskins, Hassan       6-2       228       3         Pollard, Tony       6-0       209       6         Small, Jabari       5-9       198       R

# #20 • RB TONY POLLARD

6-0, 209, 6th Year/1st with Titans, Memphis Click for complete bio

Running back **Tony Pollard** is in his sixth NFL season and his first campaign with the Titans. The Memphis native was signed as an unrestricted free agent on March 14, 2024.

Prior to joining the Titans, Pollard spent five seasons (2019-23) with the Dallas Cowboys, who selected him in the fourth round (128th overall) of the



In 2023, his first season as the lead running back in Dallas, Pollard started all 17 games for the first time in his career and led the team with 1,005 rushing yards on a career-high 252 carries (4.0 avg.) with six touchdowns.

In 2022, he set career marks with 193 carries for 1,007 yards and nine scores, averaging 5.2 yards-per-carry to rank third in the NFL and earn his first Pro Bowl nod.

At the University of Memphis, he played in 40 games at running back and wide receiver, amassing 2,233 yards and 18 touchdowns on offense. He also averaged 30.1 yards per kickoff return and tied an NCAA record with seven kickoff returns for touchdowns.

#### 2024 Game Notes:

➤ Against San Francisco (8/10), started in his Titans preseason debut and rushed for 35 yards on four carries, including a 24-yard gain in the first quarter to help set up a touchdown. He added 11 yards on a pair of receptions to tie for the team lead with 46 scrimmage yards.

#### Pollard's 2024 Preseason Statistics:

Year	GP	GS	Att	Yds	Avg	Lg	TD	Rec	Yds	Avg	Lg	TD
2024												

#### Pollard's Career Regular Season Statistics (Dallas 2019-23):

Year	GP	GS	Att	Yds	Avg	Lg	TD	Rec	Yds	Avg	Lg	TD
2019	15	0	86	455	5.3	44t	2	15	107	7.1	21t	1
2020	16	2	101	435	4.3	42t	4	28	193	6.9	30	1
2021	15	0	130	719	5.5	58t	2	39	337	8.6	32	0
2022	16	4	193	1,007	5.2	57t	9	39	371	9.5	68t	3
2023	17	17	252	1,005	4.0	31	6	55	311	5.7	60	0
2024	0	0	0	0	-	-	0	0	0	-	-	0
Totals	70	23	762	3 621	/ Q	58+	23	176	1 310	75	681	5

# Pollard's Career Postseason Statistics (Dallas 2019-23):

Year	GP	GS	Att	Yds	Avg	Lg	TD	Rec	Yds	Avg	Lg	TD
2021	1	0	4	14	3.5	8	0	2	12	6.0	10	0
2022	2	0	21	99	4.7	18	0	5	23	4.6	8	0
2023	1	1	15	56	3.7	11	1	7	29	4.1	9	0
Totals	4	1	40	169	4.2	18	1	14	64	4.6	10	0

Pollard's <u>Regular Season</u> Single-Game Highs:

Rushes - 25 vs. N.Y. Jets (9/17/23)

Rushing Yards - 131 (Twice, last vs. Chicago 10/30/22)

Long Rush - 58t at New Orleans (12/2/21)

Touchdowns - 3 vs. Chicago (10/30/22)

Receptions - 7 (Twice, last vs. Philadelphia 12/10/23)

Receiving Yards - 109 at Minnesota (11/20/22)

**Long Reception -** 68t at Minnesota (11/20/22)

Receiving Touchdowns - 2 at Minnesota (11/20/22)

#### Pollard's Postseason Single-Game Highs:

Rushes - 15 (Twice, last vs. Green Bay 1/14/24)

Rushing Yards - 77 at Tampa Bay (1/16/24)

**Long Rush -** 18 at Tampa Bay (1/16/23)

Touchdowns - 1 vs. Green Bay (1/14/24)

Receptions - 7 vs. Green Bay (1/14/24)

Receiving Yards - 29 vs. Green Bay (1/14/24)

Long Reception - 10 vs. San Francisco (1/16/22)

# **RB SCRIMMAGE YARDS, 2021-2023**

From 2021 through 2023, **Tony Pollard** ranked in the NFL's top 10 in scrimmage yards among running backs. He generated 3,750 scrimmage yards to rank ninth in his position group, despite not being the Cowboys' lead running back until 2023.

Most scrimmage yards among running backs, 2021-23:

		Rushing	Receiving	Scrimmage	
Play	er	Yards	Yards	Yards	
1.	Christian McCaffrey	3,040	1,648	4,688	
2.	Derrick Henry	3,642	766	4,408	
3.	Josh Jacobs	3,330	1,044	4,374	
4.	Austin Ekeler	2,454	1,805	4,259	
5.	Joe Mixon	3,053	1,131	4,184	
6.	Najee Harris	3,269	866	4,135	
7.	Jonathan Taylor	3,413	656	4,069	
8.	Alvin Kamara	2,489	1,395	3,884	
9.	Tony Pollard	2,731	1,019	3,750	
10.	Saquon Barkley	2,867	881	3,748	







# **#2 • RB TYJAE SPEARS**

5-11, 195, 2nd Year/2nd with Titans, Tulane Click for complete bio

Running back **Tyjae Spears** was selected by the Titans in the third round (81st overall) of the 2023 NEL Draft

As a rookie, Spears did not miss a game and registered one start. He carried the ball 100 times for 453 yards and two touchdowns, and he added 52 receptions for 385 yards and one score. His 838



scrimmage yards ranked seventh in franchise history among rookie running backs, and the total also placed fourth among rookie running backs in 2023 behind Atlanta's **Bijan Robinson**, Detroit's **Jahmyr Gibbs** and Miami's **De'Von Achane**. Spears became the franchise's first rookie running back with at least 50 receptions since **Sid Blanks** in 1964 (56).

Spears spent four years at Tulane (2019-22) prior to entering the NFL. He appeared in 33 games with 20 starts at running back for the Green Wave, totaling 2,910 yards and 31 touchdowns on 427 carries with an additional 48 receptions for 564 yards and three scores. He ended his career as the school's all-time leader in yards per carry (6.8), tied for second in 100-yard rushing games (15), tied for third in rushing touchdowns (31), fourth in rushing yards per game (85.6) and sixth in rushing yards (2,910) and total touchdowns (34). His 6.8 yards per carry from 2019 to 2022 ranked second in the FBS behind only Alabama-Birmingham running back **DeWayne McBride's** 7.3-yard average (minimum 400 attempts).

As a junior in 2022, he started all 14 games for the Green Wave, totaling 1,581 yards and 19 touchdowns on 229 rushing attempts and adding 22 receptions for 256 yards and two touchdowns. He tied for the national lead with 21 total touchdowns and tied for third in the country with 19 rushing touchdowns, a total that ranked second in Tulane single-season history. His 1,581 rushing yards led the conference and made up the Green Wave's all-time second-highest single-season total. His nine 100-yard rushing games included eight consecutive such efforts to finish the season. He was named the American Athletic Conference Offensive Player of the Year and also earned first-team All-AAC honors. His efforts helped Tulane earn a 12-2 record and win an American Athletic Conference title.

He is a native of Ponchatoula, La.

#### 2024 Game Notes:

> Against San Francisco (8/10), carried the ball three times for a total of two yards, including a four-yard touchdown run on the opening play of the second quarter. He added a two-yard reception.

# Spears' 2024 Preseason Statistics:

Year	GP	GS	Att	Yds	Avg	Lg	TD	Rec	Yds	Avg	Lg	TD
			3									

#### Spears' Career Regular Season Statistics:

Year	GP	GS	Att	Yds	Avg	Lg	TD	Rec	Yds	Avg	Lg	<u>TD</u>
2023	17	1	100	453	4.5	23	2	52	385	7.4	48	1
2024	0	0	0	0	-	-	0	0	0	-	-	0
Totals	17	1	100	453	4.5	23	2	52	385	7.4	48	1

Spears' Regular Season Single-Game Highs:

Rushing Attempts - 16 vs. Indianapolis (12/3/23)

Rushing Yards - 75 vs. Indianapolis (12/3/23)

Long Rush - 23 vs. Atlanta (10/29/23)

Rushing Touchdowns - 1 (Twice, last vs. Jacksonville, 1/7/24)

Receptions - 6 at Miami (12/11/23)

Receiving Yards - 89 at Miami (12/11/23) Long Reception - 48 vs. Baltimore (10/15/23)

Receiving Touchdowns - 1 vs. Jacksonville (1/7/24)

# SCRIMMAGE YARDS, 2023 ROOKIE RBs

Titans running back **Tyjae Spears** was the fifth of 19 running backs selected in the 2023 NFL Draft. As a rookie, Spears totaled 838 scrimmage yards, including 453 rushing yards and 385 receiving yards. His scrimmage yardage total ranked fourth in the league among rookie running backs behind **Bijan Robinson** (1,463), **Jahmyr Gibbs** (1,261) and **De'Von Achane** (997).

Most scrimmage yards by rookie running backs in 2023:

Play	er	Team	Round (Overall)	Rush Yards	Rec Yards	Scrim Yards
1.	Bijan Robinson	Atlanta	1 (8)	976	487	1,463
2.	Jahmyr Gibbs	Detroit	1 (12)	945	316	1,261
3.	De'Von Achane	Miami	3 (84)	800	197	997
4.	Tyjae Spears	Tennessee	3 (81)	453	385	838
5.	Zach Charbonnet	Seattle	2 (52)	462	209	671
6.	Jaleel McLaughlin	Denver	-	410	160	570
7.	Roschon Johnson	Chicago	4 (115)	352	209	561
8.	Keaton Mitchell	Baltimore	-	396	93	489
9.	Emari Demercado	Arizona	-	284	119	403
10.	Chase Brown	Cincinnati	5 (163)	179	156	335

## **FIRST DOWNS BY ROOKIES IN 2023**

Tyjae Spears ranked seventh among all rookies and third among all rookie running backs in total first downs (rushing and receiving) in 2023. He moved the chains 17 times as a receiver and 24 times as a rusher to give him 41 total first downs. The only rookie running backs that fared better were Atlanta's Bijan Robinson (74) and Detroit's Jahmyr Gibbs (62).

Most total first downs earned by rookies in 2023:

				Round	Fir	rst Downs	·
Play	/er	Pos	Team	Overall	Rec	Rush	Total
1.	Bijan Robinson	RB	Atlanta	1 (8)	24	50	74
2.	Puka Nacua	WR	LA Rams	5 (177)	68	5	73
3.	Jahmyr Gibbs	RB	Detroit	1 (12)	20	42	62
4.	Sam LaPorta	TE	Detroit	2 (34)	48	0	48
5.	Rashee Rice	WR	Kansas City	2 (55)	44	0	44
6.	Zay Flowers	WR	Baltimore	1 (22)	41	1	42
7.	Tyjae Spears	RB	Tennessee	3 (81)	17	24	41
8.	De'Von Achane	RB	Miami	3 (84)	10	30	40
9.	Zach Charbonnet	RB	Seattle	2 (52)	7	32	39
10.	Jordan Addison	WR	Minnesota	1 (23)	38	0	38
	Jayden Reed	WR	Green Bay	2 (50)	32	6	38

# **3RD-DOWN CONVERSIONS AMONG ALL RBs**

On third down in 2023, **Tyjae Spears** not only led all NFL rookie running backs in conversions, but he also led all other running backs in the category as well. His 20 third-down conversions, which included 11 receptions and nine rushing attempts, ranked first among players at his position

Most third-down conversions by all running backs in 2023:

				Third-Down Conversions .					
١	Play	/er	Team	Receiving	Rushing	Total			
١	1.	Tyjae Spears	Tennessee	11	9	20			
١	2.	Rachaad White	Tampa Bay	9	10	19			
١	3.	Latavius Murray	Buffalo	6	12	18			
١		Bijan Robinson	Atlanta	11	7	18			
١	5.	David Montgomery	Detroit	2	15	17			
١		Tony Pollard	Dallas	4	13	17			
١		Christian McCaffrey	San Francisco	o 5	12	17			
١		Kyren Williams	LA Rams	1	16	17			
	9.	Saquon Barkley	NY Giants	8	8	16			
		Chuba Hubbard	Carolina	2	14	16			







# TITANS TIGHT ENDS

No.	Name	Ht	Wt	Exp	College
88	Martin-Robinson, David	6-3	247	R	Temple
89	Odukoya, Thomas	6-6	253	1	Eastern Michigan
85	Okonkwo, Chig	6-3	238	3	Maryland
86	Stilianos, Steven	6-5	251	R	lowa
84	Vannett, Nick	6-5	257	9	Ohio State
81	Whyle, Josh	6-7	248	2	Cincinnati

# #85 • TE CHIG OKONKWO

6-3, 238, 3rd Year/3rd with Titans, Maryland Click for complete bio

Tight end **Chig Okonkwo** (pronounced "CHIGG oh-KAHN-kwoh") is in his third NFL season in 2024. He was selected by the Titans in the fourth round (143rd overall) of the 2022 NFL Draft.

round (143rd overall) of the 2022 NFL Draft.

In his first two campaigns, Okonkwo did not miss a game and totaled 19 starts. His two-year

statistics included 86 receptions for 978 yards and


four touchdowns. His 11.4-yard receiving average tied for sixth among all NFL tight ends from 2022 to 2023.

Okonkwo started 11 games in 2023 and finished the season with 54 receptions for 528 yards and one touchdown. He ranked second on the team in receptions and receiving yards.

During his rookie season, Okonkwo appeared in all 17 games with eight starts and totaled 32 receptions for 450 yards (14.1 avg.) and three touchdowns. His yardage total ranked second on the team. He also tied for fifth on the team with seven special teams tackles. He was named to the Pro Football Writers of America All-Rookie team.

Okonkwo's 450 receiving yards in 2022 established a new record for franchise rookie tight ends, surpassing **Ben Troupe's** 329 yards in 2004. Okonkwo tied **Chris Dressel** (32 receptions in 1983) for the third-best reception total among all Titans/Oilers rookie tight ends, trailing only **Bo Scaife** (37 in 2005) and Troupe (33 in 2004), and he became the second rookie tight end in franchise history with at least three touchdown catches, joining Dressel (four in 1983).

The Powder Springs, Ga., native appeared in 37 games with 20 starts over four seasons (2018-21) at Maryland and caught 77 passes for 717 yards and eight touchdowns. He added three carries for 72 yards and three touchdowns, including a career-long rush of 54 yards.



As a senior in 2021, he started all 13 games and posted career-high marks with 52 catches for 447 yards and a team-leading five touchdowns. His 52 receptions ranked second in Terrapins history for a single season by a tight end, behind only former Titans tight end **Frank Wycheck** (58 in 1990). Okonkwo's 447 receiving yards were the most by a Terps tight end in a season since **Vernon Davis** (871 in 2005).

He sat out the 2020 season with myocarditis due to COVID-19. Prior to then, he saw action in 12 games (four starts) as a freshman and 12 games (three starts) as a sophomore.

#### Okonkwo's 2024 Preseason Statistics:

Year	Team	GP	GS	Rec	Yds	Avg	Lg	TD
2024	Ten	1	0	0	0	-	_	0

#### Okonkwo's Career Regular Season Statistics:

Year	Team	GP	GS	Rec	Yds	Avg	Lg	TD
2022	Ten	17	8	32	450	14.1	48	3
2023	Ten	17	11	54	528	9.8	39	1
2024	Ten	0	0	0	0	-	-	C
Totals		34	19	86	978	11.4	48	4

Okonkwo's Regular Season Single-Game Highs:

Receptions - 6 (Twice, last vs. Seattle, 12/24/23)

Receiving Yards - 68 at Philadelphia (12/4/22)

Long Reception - 48 at Kansas City (11/6/22)

Receiving Touchdowns - 1 (Four times, last vs. Seattle, 12/24/23)

# **TE RECEIVING AVERAGE SINCE 2022**

**Chig Okonkwo** averaged 11.4 yards per reception in his initial two NFL seasons, collecting 978 yards on 86 catches. That not only led all qualifying tight ends in his draft class but also tied with **Travis Kelce** and **Dallas Goedert** for the sixth-best average in the NFL among all NFL tight ends with a minimum of 60 receptions.

Best receiving average among all NFL tight ends from 2022 to 2023:

Player		Team	Receptions	Yards	Average
1.	George Kittle	San Francisco 49ers	125	1,785	14.3
2.	Kyle Pitts	Atlanta Falcons	81	1,023	12.6
3.	Mark Andrews	Baltimore Ravens	118	1,391	11.8
	Darren Waller	New York Giants	80	940	11.8
5.	Travis Kelce	Kansas City Chiefs	203	2,322	11.4
	Chig Okonkwo	Tennessee Titans	86	978	11.4
	Dallas Goedert	Philadelphia Eagles	114	1,294	11.4
8.	Hunter Henry	New England Patriot	s 83	928	11.2
9.	Juwan Johnson	New Orleans Saints	79	876	11.1
10.	Noah Fant	Seattle Seahawks	82	900	11.0

# THE 2022 TIGHT END DRAFT CLASS

**Chig Okonkwo** was selected by the Titans in the fourth round of the 2022 NFL Draft with the 143rd overall pick. He was the 10th tight end selected in the draft. Among the 19 tight ends in his class, the former Maryland Terrapin ranked second from 2022 to 2023 with 978 career receiving yards, trailing only Arizona's **Trey McBride** (1,090). Okonkwo's 86 receptions ranked fourth in the group, and his 47 receptions for first downs were third.

Most receiving yards by a member of the 2022 tight end draft class:

Round								Rec 1st
Play	/er	Team	(Overall)	Rec	Yards	Avg	TD	<b>Downs</b>
1.	Trey McBride	Arizona	2 (55)	110	1,090	9.9	4	54
2.	Chig Okonkwo	Tennessee	4 (143)	86	978	11.4	4	47
3.	Jake Ferguson	Dallas	4 (129)	90	935	10.4	7	48
4.	Cade Otton	Tampa Bay	4 (106)	89	846	9.5	6	41
5.	Isaiah Likely	Baltimore	4 (139)	66	784	11.9	8	33
6.	Daniel Bellinger	NY Giants	4 (112)	55	523	9.5	2	20
7.	Greg Dulcich	Denver	3 (80)	36	436	12.1	2	20
8.	Connor Heyward	Pittsburgh	6 (208)	35	318	9.1	1	14
9.	Jelani Woods	Indianapolis	3 (73)	25	312	12.5	3	16
10.	Jeremy Ruckert	NY Jets	3 (101)	17	159	9.4	0	6





# **ROOKIE TIGHT ENDS IN 2022**

**Chig Okonkwo** led all tight ends in his rookie class with 450 receiving yards. His 32 receptions ranked fourth within the group, while his three touchdown catches tied for the lead (**Isaiah Likely** and **Jelani Woods**).

Among rookies at all positions, Okonkwo's 450 receiving yards ranked eighth.

Most receiving yards by rookie tight ends in 2022:

	Draft Round						
Play	/er	Team	(Overall)	Rec	Yards	Avg	TD
1.	Chig Okonkwo	Ten	4 (143)	32	450	14.1	3
2.	Greg Dulcich	Den	3 (80)	33	411	12.5	2
3.	Cade Otton	TB	4 (106)	42	391	9.3	2
4.	Isaiah Likely	Bal	4 (139)	36	373	10.4	3
5.	Jelani Woods	Ind	3 (73)	25	312	12.5	3
6.	Daniel Bellinger	NYG	4 (112)	30	268	8.9	2
7.	Trey McBride	Ari	2 (55)	29	265	9.1	1
8.	Jake Ferguson	Dal	4 (129)	19	174	9.2	2
9.	Connor Heyward	Pit	6 (208)	12	151	12.6	1
10.	Teagan Quitoriano	Hou	5 (170)	7	113	16.1	2
	James Mitchell	Det	5 (177)	11	113	10.3	1

# FRANCHISE ROOKIE TIGHT ENDS

In 2022, **Chig Okonkwo** had one of the most productive seasons in franchise history by a rookie tight end. His 450 receiving yards established a new record for Titans/Oilers rookies at his position, while his 32 receptions tied for the third-best total among the organization's rookies at his position. The fourth-round pick from the University of Maryland also became the second Titans/Oilers rookie tight end with three or more touchdown receptions, joining **Chris Dressel**, who had four touchdown catches after entering the NFL in 1983.

Most receiving yards by a rookie tight end in franchise history:

Pla	yer	Rookie Year	Receiving Yards	
1.	Chig Okonkwo	2022	450	
2.	Ben Troupe	2004	329	
3.	Chris Dressel	1983	316	
4.	Bo Scaife	2005	273	
5.	Willie Frazier	1964	227	

Most receptions by a rookie tight end in franchise history:

Pla	yer	Rookie Year	Receptions	
1.	Bo Scaife	2005	37	
2.	Ben Troupe	2004	33	
3.	Chig Okonkwo	2022	32	
	Chris Dressel	1983	32	
5.	Erron Kinney	2000	19	

Most touchdown receptions by a rookie tight end in franchise history:

Pla	yer	Rookie Year	TD Receptions	
1.	Chris Dressel	1983	4	
2.	Chig Okonkwo	2022	3	
3.	Jonnu Smith	2017	2	
	Bo Scaife	2005	2	
	Willie Frazier	1964	2	



# TITANS WIDE RECEIVERS

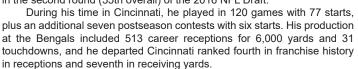
No.	Name	Ht	Wt	Exp	College
83	Boyd, Tyler	6-2	203	9	Pittsburgh
16	Burks, Treylon	6-2	225	3	Arkansas
14	Dowell, Colton (PUP)	6-3	212	2	Tennessee-Martin
82	Harrison, Tre'Shaun	5-11	188	1	Oregon State
10	Hopkins, DeAndre	6-1	212	12	Clemson
19	Jackson, Jha'Quan	5-9	188	R	Tulane
5	Jackson, Kearis	5-11	196	2	Georgia
12	Kinsey, Mason	5-11	200	2	Berry College
80	Oliver, Bryce	6-1	214	R	Youngstown State
18	Philips, Kyle	5-11	189	3	UCLA
0	Ridley, Calvin	6-1	190	6	Alabama
87	Schnee, Sam	5-10	191	R	Northern Iowa
15	Westbrook-Ikhine, Nick	6-2	211	5	Indiana

# #83 • WR TYLER BOYD

6-2, 203, 9th Year/1st with Titans, Pittsburgh Click for complete bio

Wide receiver **Tyler Boyd** is in his ninth NFL season and his first campaign with the Titans in 2024. He was signed as an unrestricted free agent on May 14, 2024.

Prior to joining the Titans, Boyd spent the first eight seasons of his career with the Cincinnati Bengals. He was originally selected by the Bengals in the second round (55th overall) of the 2016 NFL Draft.



From 2016 through 2023, Boyd ranked first in the NFL in receptions (390), receiving yards (4,813) and first downs (233) among wide receivers from the slot formation, per Next Gen Stats.

During his final campaign in Cincinnati in 2023, Boyd ranked second on Cincinnati's offense with 67 receptions and 667 receiving yards, including two touchdown grabs. It was his sixth consecutive season with a minimum of 58 receptions and 667 receiving yards, and he was one of only nine NFL players to do so each year from 2018 through 2023. Boyd appeared in all but four contests during that six-year stretch.

In 2019, Boyd achieved career highs with 15 starts, 90 receptions and 1,046 receiving yards during his fourth NFL season.







A native of Clairton, Pa., Boyd attended the University of Pittsburgh, where he played three seasons (2013-15) and was named first-team All-Atlantic Coast Conference in each of his final two seasons. He finished his collegiate career as Pittburgh's all-time leader in both receptions (254) and receiving yards (3,361) and finished second at Pitt in career all-purpose yards (5,243), trailing only Tony Dorsett (7,117).

#### 2024 Game Notes:

> Against San Francisco (8/10), started at wide receiver in his Titans preseason debut.

# Boyd's 2024 Preseason Statistics:

Year	Team	GP	GS	Rec	Yds	Avg	Lg	TD
2024	Ten	1	1	0	0	-	-	0

#### Boyd's Career Regular Season Statistics:

Year	Team	GP	GS	Rec	Yds	Avg	Lg	TD
2016	Cin	16	2	54	603	11.2	30	1
2017	Cin	10	1	22	225	10.2	49	2
2018	Cin	14	14	76	1,028	13.5	49	7
2019	Cin	16	15	90	1,046	11.6	47	5
2020	Cin	15	8	79	841	10.6	72	4
2021	Cin	16	10	67	828	12.4	68	5
2022	Cin	16	14	58	762	13.1	60	5
2023	Cin	17	13	67	667	10.0	64	2
2024	Ten	0	0	0	0	_	_	0
Totals		120	77	513	6.000	11.7	72	31

## Boyd's Career Postseason Statistics:

Year	Team	GP	GS	Rec	Yds	Avg	Lg	TD
2021	Cin	4	3	15	110	7.3	16	1
2022	Cin	3	3	6	89	14.8	24	0
NFL To	otals	7	6	21	199	9.5	24	1

#### Boyd's Regular Season Single-Game Highs:

Receptions - 11 (Twice, last vs. Cleveland, 10/25/20)

Receiving Yards - 155 vs. Atlanta (10/23/22)

Long Reception - 72t at Miami (12/6/20)

Touchdowns - 2 (Twice, last at Miami, 12/22/19)

Rushes - 2 (Twice, last vs. Tennessee 11/1/20)

Rushing Yards - 40 at Cleveland (12/11/16)

Longest Rush - 39 at Cleveland (12/11/16)

#### Boyd's Postseason Single-Game Highs:

Receptions - 5 vs. L.A. Rams (2/13/22)

Receiving Yards - 48 vs. L.A. Rams (2/13/22)

Long Reception - 24 at Kansas City (1/29/23)

Touchdowns - 1 vs. Las Vegas (1/15/22)

# SLOT RECEIVING, 2016-2023

From the time he entered the NFL in 2016 through the end of the 2023 campaign, no NFL wide receiver had more receptions (390), receiving yards (4,813) and first downs (233) from the slot position than **Tyler Boyd**.

#### Most receptions from the slot by wide receivers, 2016-2023\*:

Play	/er	Receptions
1.	Tyler Boyd	390
2.	Cole Beasley	339
3.	Keenan Allen	324
4.	Cooper Kupp	311
5.	Jarvis Landry	298
6.	Tyreek Hill	292
7.	Larry Fitzgerald	266
8.	Jamison Crowder	262
9.	Adam Thielen	260
10.	Chris Godwin	258

Most receiving yards from the slot by wide receivers, 2016–2023\*:

Play	/er	Receiving Yards
1.	Tyler Boyd	4,813
2.	Cooper Kupp	4,159
3.	Tyreek Hill	3,894
4.	Keenan Allen	3,704
5.	Cole Beasley	3,658
6.	Jarvis Landry	3,608
7.	Tyler Lockett	3,212
8.	Chris Godwin	3,139
9.	Jamison Crowder	3,120
10.	Adam Thielen	2,971

Most receiving first downs from the slot by wide receivers, 2016–2023\*:

Play	/er	Receiving 1st Downs
1.	Tyler Boyd	233
2.	Keenan Allen	208
3.	Cole Beasley	194
4.	Tyreek Hill	179
5.	Jarvis Landry	174
	Cooper Kupp	174
7.	Chris Godwin	157
8.	Adam Thielen	155
9.	Larry Fitzgerald	154
10.	Randall Cobb	150

<sup>\*</sup> Next Gen Stats

# **#16 • WR TREYLON BURKS**

## 6-2, 225, 3rd Year/3rd with Titans, Arkansas Click for complete bio

Wide receiver **Treylon Burks** is in his third NFL season in 2024. He was selected by the Titans in the first round (18th overall) of the 2022 NFL Draft.

Through his first two seasons, Burks totaled 49 receptions for 665 yards and one touchdown in 22 games (15 starts). That included 16 catches for 221 yards in 2023.



As a rookie, Burks appeared in 11 games with six starts, totaling 33 receptions for 444 yards and one touchdown. His reception total tied for third place on the team, while his yardage total tied for third on the squad. Among NFL rookies in 2022, Burks' 444 receiving yards ranked ninth.

In three seasons (2019-21) at the University of Arkansas, Burks appeared in 32 career games with 30 starts. He totaled 146 receptions for 2,399 yards and 18 touchdowns to go along with 32 rushing attempts for 222 yards and one score. He returned 13 punts for 134 yards (10.3-yard average) and returned 11 kickoff returns for 226 yards (20.5 avg.).

At the conclusion of his collegiate career, he ranked sixth in Razorbacks history in career receptions and receiving yards, and his touchdown reception total tied for fifth all-time. He set an Arkansas record with 10 career 100-yard receiving games, including a school-record six 100-yard receiving performances in his final year.

Burks earned All-SEC honors in each of his three seasons: in 2019, second-team All-SEC as a returner and All-Freshman as a receiver; second-team All-SEC in 2020; and first-team All-SEC in 2021.

The Warren, Ark., native was drafted with the highest pick of any Arkansas player since **Darren McFadden** was taken fourth overall in 2008, and Burks was the first Arkansas wide receiver to be selected in the first round since **Matt Jones** was taken 21st overall by Jacksonville in 2006.

As a junior in 2021, Burks was named first-team All-SEC after totaling 66 receptions (seventh in the SEC) for 1,104 yards (fourth) and 11 touchdowns (fourth). His 92.0 receiving yards per game ranked third in the SEC behind only **Jameson Williams** (104.8) and **Wan'Dale Robinson** (102.6).

As a sophomore in 2020, he was named second-team All-SEC after contributing 51 receptions for 820 yards and seven touchdowns. His 91.1 receiving yards per game ranked third in the SEC behind only **Elijah Moore** (149.1) and **DeVonta Smith** (142.8).







#### 2024 Game Notes:

> Against San Francisco (8/10), started and caught one pass for 12 yards.

#### **Burks' 2024 Preseason Statistics:**

Year	Team	GP	GS	Rec	Yds	Avg	Lg	TD
2024	Ten	1	1	1	12	12.0	12	0

#### Burks' Career Regular Season Statistics:

Year	Team	GP	GS	Rec	Yds	Avg	Lg	TD
2022	Ten	11	6	33	444	13.5	51	1
2023	Ten	11	9	16	221	13.8	70	0
2024	Ten	0	0	0	0	-	-	0
Totals		22	15	49	665	13.6	70	1

Burks' Regular Season Single-Game Highs:

Receptions - 7 at Green Bay (11/17/22)

Receiving Yards - 111 at Green Bay (11/17/22)

Long Reception - 70 vs. Los Angeles Chargers (9/17/23)

Receiving Touchdowns - 1 at Philadelphia (12/4/22)

# #10 • WR DeANDRE HOPKINS

6-1, 212, 12th Year/2nd with Titans, Clemson Click for complete bio

Wide receiver **DeAndre Hopkins** is in his 12th NFL season and his second campaign with the Titans in 2024. He was signed by the team prior to training camp in 2023.

Hopkins entered the league as the 27th overall pick in the 2013 NFL Draft out of Clemson and spent his first seven seasons with the Houston Texans before being traded to the Arizona Cardinals in 2020.

Over NFL 11 seasons, Hopkins established himself as one of the premier receivers in NFL history. Among all players during that 11-year period, he ranked first in receptions (928), first in first-down receptions (642), first in receiving yards (12,355), third in receiving touchdowns (78), and first in receptions of 25-plus yards (113). He has been named to five Pro Bowls (2015, 2017-20) and received AP All-Pro honors four times—first-team All-Pro from 2017 to 2019 and second-team All-Pro in 2020.

From 2013 through 2023, Hopkins surpassed 100 receptions four times, had seven seasons reaching 1,000 receiving yards, recorded three seasons with at least 10 touchdowns, and posted 100 or more receiving yards in a game 42 times. Hopkins was the only NFL player to have 100-plus receptions every season between from 2018 to 2020.

Hopkins became one of 17 players in NFL history to reach 900 receptions, 12,000 receiving yards and 75 touchdown catches during a career. Only five players—Hopkins, Marvin Harrison, Jerry Rice, Brandon Marshall and Larry Fitzgerald—reached all three milestones within their first 11 NFL seasons.

He concluded the 2023 season tied with **Antonio Brown** for 21st place in NFL history with 928 career receptions. His 12,355 career receiving



Through 2023, he had at least one reception in all 162 career games he played during the regular season. That represents the longest active streak in the NFL at the conclusion of 2023 and the third-longest streak in NFL history to begin a career behind only **Marvin Harrison** (190 consecutive games) and **Keyshawn Johnson** (167).

During the 2022 campaign with the Cardinals, Hopkins finished with a team-high 64 receptions for 717 yards (second on the team) and three touchdowns despite being limited to nine contests. His average of 7.1 receptions per game ranked fourth in the NFL among all players. His three games with 10-plus receptions matched the second most in franchise annals behind Larry Fitzgerald's four such performances in 2017.

At the conclusion of his tenure with the Texans (2013-19), Hopkins owned several franchise records, including franchise marks for career receiving average (13.6), receptions in a season (115 in 2018; tied Andre Johnson, 2008), receiving touchdowns in a season (13 in 2017) and receiving first downs in a season (83 in 2015). When he left Houston, he ranked second on the franchise's all-time career charts in receptions (632), receiving yards (8,602) and touchdown catches (54), trailing only **Andre Johnson** in each category.

The Central, S.C., native appeared in 39 games with 32 starts over three seasons (2010-12) at Clemson and totaled 206 receptions for 3,020 yards and 27 touchdowns. He left Clemson ranked first in school history in receiving yards, first in receiving touchdowns, first in 100-yard receiving games (12) and second in receptions. As a junior (2012), he led the team with 82 receptions for 1,405 yards and 18 touchdowns.

#### Hopkins' 2024 Preseason Statistics:

Year	Team	GP	GS	Rec	Yds	Avg	Lg	TD
2024	Ten	0	0	0	0	-	-	0

# Hopkins' Career Regular Season Statistics:

Year	Team	GP	GS	Rec	Yds	Avg	Lg	TD
2013	Hou	16	16	52	802	15.4	66	2
2014	Hou	16	16	76	1,210	15.9	76t	6
2015	Hou	16	16	111	1,521	13.7	61t	11
2016	Hou	16	16	78	954	12.2	51	4
2017	Hou	15	15	96	1,378	14.4	72t	13
2018	Hou	16	16	115	1,572	13.7	49t	11
2019	Hou	15	15	104	1,165	11.2	43t	7
2020	Ari	16	16	115	1,407	12.2	60	6
2021	Ari	10	10	42	572	13.6	55	8
2022	Ari	9	9	64	717	11.2	33t	3
2023	Ten	17	16	75	1,057	14.1	61t	7
2024	Ten	0	0	0	0	-	-	0
Totals		162	161	928	12,355	13.3	76t	78

#### Hopkins' Career Postseason Statistics:

Year	Team	GP	GS	Rec	Yds	Avg	Lg	TD
2015	Hou	1	1	6	69	11.5	17	0
2016	Hou	2	2	11	132	12.0	38	1
2018	Hou	1	1	5	37	7.4	13	0
2019	Hou	2	2	15	208	13.9	41	0
Playoff	Totals	6	6	37	446	12.1	41	1

# Hopkins' Regular Season Single-Game Highs:

Receptions - 14 at San Francisco (9/13/20)

Receiving Yards - 238 vs. Tennessee (11/30/14)

Long Reception - 76t vs. Washington (9/7/14)

Touchdowns - 3 (Twice, last vs. Atlanta, 10/29/23)

#### Hopkins' Postseason Single-Game Highs:

Receptions - 9 at Kansas City (1/12/20)

Receiving Yards - 118 at Kansas City (1/12/20)

Long Reception - 41 vs. Buffalo (1/4/20)

Touchdowns - 1 vs. Oakland (1/7/17)

**TITANS AT SAINTS** 







# **NFL LEADERS SINCE 2013**

Since entering the NFL as a first-round pick in 2013, Titans wide receiver **DeAndre Hopkins** ranks among the league leaders in several receiving categories.

## Most receptions since 2013:

Play	/er	Current/Last Team	Receptions	
1.	<b>DeAndre Hopkins</b>	Tennessee Titans	928	
2.	Travis Kelce	Kansas City Chiefs	907	
3.	Keenan Allen	Chicago Bears	904	
4.	Davante Adams	Las Vegas Raiders	872	
5.	Stefon Diggs	Houston Texans	810	
6.	Julio Jones	Philadelphia Eagles	781	
7.	Antonio Brown	Tampa Bay Buccaneers	777	
8.	Mike Evans	Tampa Bay Buccaneers	762	
9.	Tyreek Hill	Miami Dolphins	717	
10.	Jarvis Landry	New Orleans Saints	713	

## Most receiving yards since 2013:

Player		Current/Last Team	Receiving Yards
1.	<b>DeAndre Hopkins</b>	Tennessee Titans	12,355
2.	Mike Evans	Tampa Bay Buccaneers	11,680
3.	Julio Jones	Philadelphia Eagles	11,546
4.	Travis Kelce	Kansas City Chiefs	11,328
5.	Davante Adams	Las Vegas Raiders	10,781
6.	Keenan Allen	Chicago Bears	10,530
7.	Antonio Brown	Tampa Bay Buccaneers	10,229
8.	Tyreek Hill	Miami Dolphins	10,139
9.	Stefon Diggs	Houston Texans	9,995
10.	Amari Cooper	Cleveland Browns	9,486

# Most receiving touchdowns since 2013:

Play	/er	Current/Last Team	Receiving TDs
1.	Davante Adams	Las Vegas Raiders	95
2.	Mike Evans	Tampa Bay Buccaneers	94
3.	<b>DeAndre Hopkins</b>	Tennessee Titans	78
4.	Antonio Brown	Tampa Bay Buccaneers	76
	Tyreek Hill	Miami Dolphins	76
6.	Travis Kelce	Kansas City Chiefs	74
7.	Stefon Diggs	Houston Texans	67
8.	Jimmy Graham	New Orleans Saints	64
9.	Amari Cooper	Cleveland Browns	60
10.	Odell Beckham Jr.	Miami Dolphins	59
	Tyler Lockett	Seattle Seahawks	59
	Keenan Allen	Chicago Bears	59
	Adam Thielen	Carolina Panthers	59

## Most receiving first downs since 2013:

Play	/er	Current/Last Team	Rec 1st Downs
1.	DeAndre Hopkins	Tennessee Titans	642
2.	Travis Kelce	Kansas City Chiefs	600
3.	Mike Evans	Tampa Bay Buccaneers	586
4.	Keenan Allen	Chicago Bears	556
5.	Julio Jones	Philadelphia Eagles	554
6.	Davante Adams	Las Vegas Raiders	532
7.	Antonio Brown	Tampa Bay Buccaneers	495
8.	Stefon Diggs	Houston Texans	479
9.	Tyreek Hill	Miami Dolphins	463
10.	Amari Cooper	Cleveland Browns	437

# Most receptions of <u>25+ yards</u> since 2013:

Play	er	Current/Last Team	25+ Yard Rec
1.	<b>DeAndre Hopkins</b>	Tennessee Titans	113
2.	Mike Evans	Tampa Bay Buccaneers	111
3.	Tyreek Hill	Miami Dolphins	110
4.	T.Y. Hilton	Dallas Cowboys	99
5.	Julio Jones	Philadelphia Eagles	98
6.	Antonio Brown	Tampa Bay Buccaneers	96
7.	Brandin Cooks	Dallas Cowboys	94
8.	Amari Cooper	Cleveland Browns	93
9.	Davante Adams	Las Vegas Raiders	92
10.	Travis Kelce	Kansas City Chiefs	87

# Most 100-yard receiving games since 2013:

			100-Yard	
Play	/er	Current/Last Team	Rec Games	_
1.	Julio Jones	Philadelphia Eagles	50	
2.	Antonio Brown	Tampa Bay Buccaneers	43	
3.	<b>DeAndre Hopkins</b>	Tennessee Titans	42	
	Davante Adams	Las Vegas Raiders	42	
5.	Keenan Allen	Chicago Bears	38	
6.	Travis Kelce	Kansas City Chiefs	37	
7.	Stefon Diggs	Houston Texans	36	
	Mike Evans	Tampa Bay Buccaneers	36	
9.	Amari Cooper	Cleveland Browns	35	
10.	Tyreek Hill	Miami Dolphins	33	

# PLAYERS WITH 900/12,000/75

Wide receiver **DeAndre Hopkins** is one of 17 players in NFL history to reach 900 receptions, 12,000 receiving yards and 75 touchdown catches during a career.

# Players in NFL history with 900 receptions, 12,000 receiving yards and 75 touchdown catches:

Player	Games	Receptions	Yards	Rec TDs
Jerry Rice HOF	303	1,549	22,895	197
Larry Fitzgerald	263	1,432	17,492	121
Tony Gonzalez HOF	270	1,325	15,127	111
Marvin Harrison HOF	190	1,102	14,580	128
Cris Carter HOF	234	1,101	13,899	130
Tim Brown HOF	255	1,094	14,934	100
Terrell Owens HOF	219	1,078	15,934	153
Anquan Boldin	202	1,076	13,779	82
Reggie Wayne	211	1,070	14,345	82
Steve Smith Sr.	219	1,031	14,731	81
Isaac Bruce HOF	223	1,024	15,208	91
Hines Ward	217	1,000	12,083	85
Randy Moss HOF	218	982	15,292	156
Brandon Marshall	179	970	12,351	83
Andre Reed HOF	234	951	13,198	87
DeAndre Hopkins	161	928	12,355	78
Antonio Brown	146	928	12,291	83

HOF - Member of the Pro Football Hall of Fame





Among the players to accomplish the feat, Hopkins joined **Marvin Harrison**, **Jerry Rice**, **Brandon Marshall** and **Larry Fitzgerald** as the NFL's only players to reach each of the milestones—900 receptions, 12,000 receiving yards and 75 receiving touchdowns—within his first 11 seasons.

Players in NFL history with 900 receptions, 12,000 receiving yards and 75 receiving touchdowns in their first 11 seasons:

	First 11			
Player	Seasons	Receptions	Yards	Rec TDs
Marvin Harrison	1996-2006	1,022	13,697	122
Jerry Rice	1985-1995	942	15,123	146
Brandon Marshall	2006-2016	941	12,061	82
DeAndre Hopkins	2013-2023	928	12,355	78
Larry Fitzgerald	2004-2014	909	12,151	89

# **QUICKEST TO 900**

On Dec. 3, 2023 against the Indianapolis Colts, **DeAndre Hopkins** recorded his 900th career reception in his 157th career game. He tied **Brandon Marshall** for the fifth-fewest games needed to reach the mark in NFL history.

Fewest games needed to reach 900 career receptions, NFL history:

Pla	Player Games to Reach 900 Receptions					
1.	Antonio Brown	143				
2.	Marvin Harrison	149				
3.	Andre Johnson	150				
4.	Julio Jones	153				
5.	DeAndre Hopkins	157				
	Brandon Marshall	157				

# **CONSECUTIVE GAMES WITH RECEPTION**

**DeAndre Hopkins** has at least one reception in every game he has played during his career. He owns the longest active streak in the NFL, and he owns the third-longest streak to begin a career in the Super Bowl era (since 1966).

Most consecutive games with at least one reception, active streak:

e Hopkins elce	Tennessee Titans	162	
ماده			
100	Kansas City Chiefs	158	
iggs	Houston Texans	136	
Adams	Las Vegas Raiders	131	
Z	Washington Commanders	123	
Kittle	San Francisco 49ers	98	
gram	Jacksonville Jaguars	94	
ins	Tampa Bay Buccaneers	72	
Allen	Chicago Bears	71	
ill	Miami Dolphins	70	
	Adams z Kittle gram ans Allen lill	Adams Las Vegas Raiders  Z Washington Commanders  Kittle San Francisco 49ers  gram Jacksonville Jaguars  Tampa Bay Buccaneers  Allen Chicago Bears	Adams Las Vegas Raiders 131  z Washington Commanders 123  Kittle San Francisco 49ers 98  gram Jacksonville Jaguars 94  ans Tampa Bay Buccaneers 72  Allen Chicago Bears 71

Consecutive games with a reception to begin a career, Super Bowl era (1966–present):

Play	/er	Position	Games	
1.	Marvin Harrison	WR	190	
2.	Keyshawn Johnson	WR	167	
3.	DeAndre Hopkins	WR	162 (active)	
4.	Marshall Faulk	RB	158	
5.	Stefon Diggs	WR	136 (active)	
	Jeremy Shockey	TE	136	
7.	Calvin Johnson	WR	135	
8.	Michael Crabtree	WR	120	
9.	Allen Robinson	WR	116	
10.	Randy Moss	WR	101	

# HOPKINS' CAREER 100-YARD RECEIVING GAMES

Date	Орр	W/L	Rec.	Yds.	Avg.	Lg	<u>TD</u>
11/30/14	Tennessee	W	9	238	26.4	58t	2
10/29/17	at Seattle	L	8	224	28.0	72t	1
12/15/18	at NY Jets	W	10	170	17.0	45t	2
10/8/15	Indianapolis		11	169	15.4	34	0
9/30/18	at Indianapolis	W	10	169	16.9	30	1
12/20/20	Philadelphia	W	9	169	18.8	45	1
10/30/22	at Minnesota		12	159	13.3	33	1
10/4/15	at Atlanta	L	9	157	17.4	28	0
10/7/18	Dallas	W	9	151	16.8	49	0
9/13/20	at San Francisc	o W	14	151	10.8	33	0
12/10/17	San Francisco		11	149	13.5	29t	2
10/18/15	at Jacksonville	W	10	148	14.8	29	2
12/30/18	Jacksonville	W	12	147	12.3	43	0
10/8/23	at Indianapolis	L	8	140	17.5	36	0
9/27/20	Detroit	L	10	137	13.7	30	0
12/13/20	at NY Giants	W	9	136	15.1	41	0
10/11/20	at NY Jets	W	6	131	21.8	45	1
10/29/23	Atlanta	W	4	128	32.0	61t	3
11/15/20	Buffalo	W	7	127	18.1	43t	1
11/27/17	at Baltimore		7	125	17.9	39	0
12/11/23	at Miami	W	7	124	17.7	45	1
1/1/17	at Tennessee	L	7	123	17.6	51	0
12/8/19	Denver	L	7	120	17.1	43t	1
12/15/19	at Tennessee	W	6	119	19.8	35	0
11/22/15	NY Jets	W	5	118	23.6	61t	. 2
1/12/20 *	at Kansas City	L	9	118	13.1	38	0
9/15/13	Tennessee	W	7	117	16.7	28	1
12/27/15	at Tennessee	W	7	117	16.7	44	1
9/21/14	at NY Giants	L	6	116	19.3	49	0
11/2/14	Philadelphia	L	6	115	19.2	45	1
9/18/16	Kansas City	W	7	113	16.1	35	-1
11/12/17	at LA Rams	+ L	7	111	15.9	36	0
9/9/19	at New Orleans		8	111	13.9	38	2
9/16/18	at Tennessee	L.	6	110	18.3	31	1
10/27/19	Oakland	W	11	109	9.9	21	0
10/20/14	at Pittsburgh		6	108	18.0	32	0
10/1/17	Tennessee	W	10	107	10.7	21	1
10/20/19	at Indianapolis	7.1	9	106	11.8	21	- 1
11/4/18	at Denver	W	10	105	10.5	16t	
12/23/18	at Philadelphia	L	9	104	11.6	18	0
10/25/20	Seattle	W	10	103	10.3	35t	1
10/20/22	New Orleans	W	10	103	10.3	18	0
9/27/15	Tampa Bay	W	8	101	12.6	29	- 1
			164 76	NESCON.			Wall Sept.

<sup>\*</sup> Playoffs







# YOUNGEST TO 12,000

On Dec. 3, 2023, **DeAndre Hopkins** had 75 yards against the Indianapolis Colts to surpass 12,000 receiving yards for his career. At 31 years, 180 days old, he became the fourth-youngest player in NFL history to reach the milestone.

Youngest players in NFL history to reach 12,000 career receiving yards:

Pla	yer	Age Reaching 12,000 Yards			
1.	Randy Moss	30 years, 306 days			
2.	Julio Jones	30 years, 317 days			
3.	Larry Fitzgerald	31 years, 77 days			
4.	DeAndre Hopkins	31 years, 180 days			

# **RECEPTIONS PER GAME IN 2022**

**DeAndre Hopkins** totaled 64 receptions for 717 yards and three touchdowns in 2022 despite being limited to nine games. His average of 7.1 receptions per game ranked fourth in the NFL among all players.

#### Most receptions per game in 2022:

					Receptions
Play	yer	Team	Games	Receptions	Per Game
1.	Cooper Kupp	LA Rams	9	75	8.3
2.	Justin Jefferson	Minnesota	17	128	7.5
3.	Ja'Marr Chase	Cincinnati	12	87	7.3
4.	DeAndre Hopkins	Arizona	9	64	7.1
5.	Tyreek Hill	Miami	17	119	7.0
6.	Chris Godwin	Tampa Bay	15	104	6.9
7.	Stefon Diggs	Buffalo	16	108	6.8
8.	Amon-Ra St. Brown	Detroit	16	106	6.6
	Keenan Allen	LA Chargers	s 10	66	6.6
10.	Travis Kelce (TE)	Kansas City	17	110	6.5

# **#0 • WR CALVIN RIDLEY**

# 6-1, 190, 6th Year/1st with Titans, Alabama Click for complete bio

Wide receiver **Calvin Ridley** is in his sixth NFL season and his first season with the Titans in 2024. He was signed by the Titans as an unrestricted free agent on March 15, 2024.

Prior to joining the Titans, Ridley appeared in 66 NFL games with 52 starts. He was originally drafted by the Atlanta Falcons with the 26th overall

pick of the 2018 NFL Draft and was traded to the Jacksonville Jaguars in 2022. His statistical totals with the Falcons and Jaguars included 324 receptions for 4,358 yards and 36 touchdowns.

In 2023, Ridley started a career-high 17 games for the Jaguars and led the team with 1,016 yards and eight receiving touchdowns on 76 catches.

From 2018 through 2020, no member of the 2018 draft class had more receptions or touchdown catches than Ridley, who totaled 217 grabs and 26 scores for the Falcons during that span. His 3,061 receiving yards ranked second in his draft class behind only DJ Moore's 3,156. Ridley's 90 receptions and 1,374 yards in 2020 were career highs.

As a rookie in 2018, Ridley played in all 16 games and accumulated 64 receptions. He led all rookie receivers in the NFL with 821 receiving yards and a team-high 10 receiving touchdowns, including an NFL-rookie record six receiving scores in the team's first four games. He was named to the All-Rookie team by the Professional Football Writers of America.

A native of Fort Lauderdale, Fla., Ridley attended the University of Alabama, where he played in 44 games over three seasons (2015-17. he finished his career second in Crimson Tide history with 224 receptions and 19 receiving touchdowns. He also ranked third with 2,781 receiving yards, while totaling eight career 100-yard receiving games to tie for third in the Alabama record books.

#### 2024 Game Notes:

> Against San Francisco (8/10), started in his Titans preseason debut and caught a 22-yard pass from Will Levis in the first quarter.

#### Ridley's 2024 Preseason Statistics:

Year	Team	GP	GS	Rec	Yds	Avg	Lg	<u> 10</u>
2024	Ten	1	1	1	22	22.0	22	0
Ridley'	's Career	Regul	ar Sea	son Sta	itistics:			

rear	ieam	GP	GS	Rec	Yas	Avg	Lg	<u> 10</u>
2018	Atl	16	5	64	821	12.8	75t	10
2019	Atl	13	10	63	866	13.7	36	7
2020	Atl	15	15	90	1,374	15.3	63	9
2021	Atl	5	5	31	281	9.1	22	2
2022	Atl/Jax	0	0	0	0	-	0	0
2023	Jax	17	17	76	1,016	13.4	59t	8
<b>Totals</b>		66	52	324	4,358	13.5	75t	36

# Ridley's <u>Regular Season</u> Single-Game Highs:

Receptions - 10 vs. Tampa Bay (12/20/20)
Receiving Yards - 163 vs. Tampa Bay (12/20/20)
Long Reception - 75t (Twice, last at Carolina, 12/23/18)
Touchdowns - 3 at New Orleans (9/23/18)







# RIDLEY'S CAREER 100-YARD RECEIVING GAMES

Орр	W/L	Rec.	Yds.	Avg.	Lg	TD
Tampa Bay	L	10	163	16.3	33	1
New Orleans	L	7	146	20.9	75t	3
at Carolina	W	8	143	17.9	36	1
Carolina	L	8	136	17	26	0
Seattle	L	9	130	14.4	22	2
at Kansas City	L	5	130	26	54	0
at LA Chargers	1.1	8	124	15.5	39t	1
at Buffalo	W	7	122	17.4	32	0
Chicago	L	5	110	22	63	0
at Dallas	L	7	109	15.6	25	2
New Orleans		5	108	21.6	31	0
at Tennessee		6	106	17.7	59t	1
Philadelphia	W	8	105	13.1	34t	1
Tennessee	W	7	103	14.7	34	2
at Indianapolis	W	8	101	12.6	29	. 1
	Tampa Bay New Orleans at Carolina Carolina Seattle at Kansas City at LA Chargers at Buffalo Chicago at Dallas New Orleans at Tennessee Philadelphia Tennessee	Tampa Bay L New Orleans L at Carolina W Carolina L Seattle L at Kansas City L at LA Chargers L at Buffalo W Chicago L at Dallas L New Orleans L at Tennessee L Philadelphia W Tennessee W	Tampa Bay L 10  New Orleans L 7  at Carolina W 8  Carolina L 8  Seattle L 9  at Kansas City L 5  at LA Chargers L 8  at Buffalo W 7  Chicago L 5  at Dallas L 7  New Orleans L 5  at Tennessee L 6  Philadelphia W 8  Tennessee W 7	Tampa Bay         L         10         163           New Orleans         L         7         146           at Carolina         W         8         143           Carolina         L         8         136           Seattle         L         9         130           at Kansas City         L         5         130           at LA Chargers         L         8         124           at Buffalo         W         7         122           Chicago         L         5         110           at Dallas         L         7         109           New Orleans         L         5         108           at Tennessee         L         6         106           Philadelphia         W         8         105           Tennessee         W         7         103	Tampa Bay         L         10         163         16.3           New Orleans         L         7         146         20.9           at Carolina         W         8         143         17.9           Carolina         L         8         136         17           Seattle         L         9         130         14.4           at Kansas City         L         5         130         26           at LA Chargers         L         8         124         15.5           at Buffalo         W         7         122         17.4           Chicago         L         5         110         22           at Dallas         L         7         109         15.6           New Orleans         L         5         108         21.6           at Tennessee         L         6         106         17.7           Philadelphia         W         8         105         13.1           Tennessee         W         7         103         14.7	Tampa Bay         L         10         163         16.3         33           New Orleans         L         7         146         20.9         75t           at Carolina         W         8         143         17.9         36           Carolina         L         8         136         17         26           Seattle         L         9         130         14.4         22           at Kansas City         L         5         130         26         54           at LA Chargers         L         8         124         15.5         39t           at Buffalo         W         7         122         17.4         32           Chicago         L         5         110         22         63           at Dallas         L         7         109         15.6         25           New Orleans         L         5         108         21.6         31           at Tennessee         L         6         106         17.7         59t           Philadelphia         W         8         105         13.1         34t           Tennessee         W         7         103         14.7

# #15 • WR NICK WESTBROOK-IKHINE

6-2, 211, 5th Year/5th with Titans, Indiana Click for complete bio

Wide receiver **Nick Westbrook-Ikhine** is in his fifth NFL season in 2024. He was originally signed by the Titans as a rookie free agent on May 7, 2020.

During his first four seasons in the NFL, no player appeared in more games in a Titans uniform than Westbrook-Ikhine, who logged 61 games in that stretch with 30 starts. He totaled 94 receptions for 1,276 yards and 10 touchdowns.



From the beginning of his second year in the NFL (2021) through 2023, Westbrook-Ikhine led the Titans in receptions (91), receiving yards (1,243), touchdown catches (10) and receptions for first downs (59).

The 2023 campaign was the third consecutive season for Westbrooklkhine with at least 25 receptions, 370 receiving yards and three touchdowns. He registered 28 catches for 370 yards and three scores in 14 games (nine starts) before finishing the season on injured reserve.

In 2022, Westbrook-Ikhine appeared in all 17 games with a career-high 13 starts. He posted 25 catches for 397 yards and three touchdowns.

In 2021, he played in 16 games with seven starts. He ranked second on the team and set career highs with 38 receptions, 476 receiving yards and four touchdown catches, and he added three tackles on special teams. Westbrook-Ikhine was named the team's 2021 recipient of the Ed Block Courage Award.

As a rookie in 2020, he appeared in 14 games with one start and totaled three receptions for 33 yards, two special teams tackles and one reception for a two-point conversion. In one playoff game, he registered two catches for 17 yards and a special teams tackle.

A native of Lake Mary, Fla., he appeared in 52 games with 36 starts at Indiana University, where he totaled 144 receptions for 2,226 yards with 16 touchdowns over four seasons. He ranked sixth in school history in catches, seventh in yardage and touchdowns, and tied for seventh in 100-yard receiving games (six). He became the seventh Hoosier to reach 125 receptions and 2,000 yards. As a senior in 2019, he caught 42 passes for 572 yards and five touchdowns.

#### 2024 Game Notes:

> Against Seattle (8/17), started and totaled 20 yards on a pair of receptions, including the team's only touchdown of the game. He crossed the goal line on a 15-yard pass from Mason Rudolph in the second quarter.

#### Westbrook-Ikhine's 2024 Preseason Statistics:

Year	Team	GP	GS	Rec	Yds	Avg	Lg	TD
2024	Ten	2	1	2	20	10.0	15t	1

#### Westbrook-Ikhine's Career Regular Season Statistics:

Year	Team	GP	GS	Rec	Yds	Avg	Lg	TD
2020	Ten	14	1	3	33	11.0	19	0
2021	Ten	16	7	38	476	12.5	46	4
2022	Ten	17	13	25	397	15.9	63t	3
2023	Ten	14	9	28	370	13.2	33t	3
Totals		61	30	94	1276	13.6	63t	10

#### Westbrook-Ikhine's Career Postseason Statistics:

Year	Team	GP	GS	Rec	Yds	Avg	Lg	TD
2020	Ten	1	0	2	17	8.5	12	0
2021	Ten	1	0	0	0	-	0	0
Totals		2	0	2	17	8.5	12	0

#### Westbrook-Ikhine's Regular Season Single-Game Highs:

Receptions - 7 vs. Houston (11/21/21)

Receiving Yards - 119 vs. Denver (11/13/22)

Long Reception - 63t vs. Denver (11/13/22)

Receiving Touchdowns - 2 vs. Denver (11/13/22)

#### Westbrook-Ikhine's Postseason Single-Game Highs:

Receptions - 2 vs. Baltimore (1/10/21)

Receiving Yards - 17 vs. Baltimore (1/10/21)

**Long Reception -** 12 vs. Baltimore (1/10/21)


# **TITANS RECEIVING, 2021-2023**

Titans wide receiver **Nick Westbrook-Ikhine** totaled 91 receptions for 1,243 yards and 10 touchdowns from the beginning of his second NFL season in 2021 through the 2023 campaign. All three statistics led the team during that three-year span.

Most receptions by a Titans player from 2021 to 2023:

Play	/er	Pos	Games	Rec	Yards	TD
1.	Nick Westbrook-Ikhine*	WR	47	91	1,243	10
2.	Chig Okonkwo	TE	34	86	978	4
3.	Derrick Henry	RB	41	79	766	0
4.	DeAndre Hopkins	WR	17	75	1,057	7
5.	A.J. Brown	WR	13	63	869	5
6.	Robert Woods	WR	17	53	527	2
7.	Tyjae Spears	RB	17	52	385	1
8.	Treylon Burks	WR	22	49	665	1
9.	Geoff Swaim	TE	33	43	268	4
10.	Austin Hooper	TE	17	41	444	2

\* Also led the team in receiving yards and touchdown catches.









# TITANS OFFENSIVE LINEMEN

#### **CENTERS**

Name	Ht	Wt	Exp	College
Brunskill, Daniel	6-5	300	6	San Diego State
Cushenberry III, Lloyd	6-4	315	5	Louisiana State
Levin, Corey	6-4	307	6	Chattanooga
	Brunskill, Daniel Cushenberry III, Lloyd	Brunskill, Daniel 6-5 Cushenberry III, Lloyd 6-4	Brunskill, Daniel 6-5 300 Cushenberry III, Lloyd 6-4 315	Brunskill, Daniel 6-5 300 6 Cushenberry III, Lloyd 6-4 315 5

#### **GUARDS**

NO.	name	пι	VVT	⊏xp	College
75	Radunz, Dillon	6-6	301	4	North Dakota State
76	Rupcich, Andrew	6-6	318	1	Culver-Stockton
73	Simmons, Lachavious	6-5	315	3	Tennessee State
77	Skoronski, Peter	6-4	313	2	Northwestern
70	Spencer, Cole	6-3	307	R	Texas Tech

TAC	TACKLES							
No.	Name	Ht	Wt	Exp	College			
64	Christian Sr., Geron	6-5	315	7	Louisville			
68	Dooley, Brian	6-5	318	R	Eastern Michigan			
71	Duncan, Jaelyn	6-6	306	2	Maryland			
55	Latham, JC	6-6	342	R	Alabama			
61	Ojukwu, John	6-5	309	1	Boise State			
78	Petit-Frere, Nicholas	6-5	316	3	Ohio State			
72	Watson IV, Leroy	6-5	310	2	Texas-San Antonio			

# **#79 • C LLOYD CUSHENBERRY III**

6-4, 315, 5th Year/1st with Titans, Louisiana State Click for complete bio

**Lloyd Cushenberry III** is in his fifth NFL season and his first campaign with the Titans in 2024. He was signed by the Titans as an unrestricted free agent on March 14, 2014.

Prior to arriving in Tennessee, Cushenberry played his first four NFL seasons with the Denver Broncos after the team selected him in the third round (83rd overall) of the 2020 NFL Draft.

He started at center in all 57 games in which he appeared during his time in Denver, beginning with starts in all 16 games as a rookie. In 2021, he started 16 games, followed by eight starts in 2022 and 17 starts in 2023.

A native of Carville, La., Cushenberry played four seasons at Louisiana State (2016-19), starting in 28 of his 39 total games played. He was a member of the Tigers' 15-0 national championship season in 2019.

## Cushenberry's 2024 Preseason Games Played/Games Started:

Year	Team	GP	GS	Starts by Position	
2024	Ten	1	1	C-1	

# Cushenberry's Career Regular Season Games Played/Games Started:

Year	Team	GP	GS	Starts by Position	
2020	Den	16	16	C-16	
2021	Den	16	16	C-16	
2022	Den	8	8	C-8	
2023	Den	17	17	C-17	
2024	Ten	0	0		
NFL To	otals	57	57	C-57	



6-6, 342, Rookie, Alabama Click for complete bio

**JC Latham** was drafted by the Titans with the seventh overall pick in the first round of the 2024 NFL Draft.

Latham spent three seasons at the University of Alabama, where he appeared in 41 total games, including 27 consecutive starts at right tackle to conclude his collegiate career. He was credited with allowing only four sacks during his time with the Tide.

As a junior in 2023, Latham was a second-team All-American and a first-team All-SEC selection at right tackle. He recorded 41 knockdown blocks and allowed only two sacks.

A native of Oak Creek, Wis., Latham attended IMG Academy for the final two years of high school. He began his high school career as a defensive lineman before finishing as one of the nation's top left tackle prospects.

#### Latham's 2024 Preseason Games Played/Games Started:

Year	Team	GP	GS	Starts by Position	
2024	Ten	1	1	LT-1	

#### Latham's College Games Played/Games Started:

Year	Team	GP	GS	Starts by Position
2021	Alabama	14	0	
2022	Alabama	13	13	RT-13
2023	Alabama	14	14	RT-14
Colleg	e Totals	41	27	RT-27







# **#77 • OL PETER SKORONSKI**

#### 6-4, 313, 2nd Year/2nd with Titans, Northwestern Click for complete bio

Peter Skoronski was selected by the Titans with the 11th overall pick in the first round of the 2023 NFI Draft

As a rookie in 2023, Skoronski started 14 games at left guard and helped running back Derrick Henry finish second in the NFL with 1,167 rushing yards. He was one of nine NFL rookie offensive linemen



in 2023 to register 14 or more starts, and he joined Nicholas Petit-Frere (2022), Jack Conklin (2016), Chance Warmack (2013), Michael Roos (2005) and Jacob Bell (2004) as the only rookie offensive linemen to record at least 14 starts for the franchise during its "Titans era" (1999-present).

During a three-year career at Northwestern University, Skoronski started all 33 games at left tackle without missing a game. He earned second-team All-Big Ten honors as a freshman and first-team recognition in each of the next two seasons. He became the first offensive lineman in program history to earn two All-Big Ten first-team awards.

As a junior in 2022, he was named the Rimington-Pace Big Ten Offensive Lineman of the Year—the first ever by a Northwestern lineman after starting all 12 games at left tackle. He was the first player in school history to become a unanimous first-team All-American and was named first-team All-Big Ten by coaches and media. He finished as a finalist for the 2022 Outland Trophy.

When the Titans drafted Skoronski, he became Northwestern's highest draft selection since guard Chris Hinton went to Denver with the fourth pick in 1983, and he was the 11th player in program history to be picked in the first round.

His grandfather, Bob Skoronski Sr., was a left tackle for the Green Bay Packers, playing nine total seasons with the franchise. He was a permanent offensive captain for the Packers under Vince Lombardi and played on five NFL championship teams. In 1976, he was inducted into the Packers Hall of Fame. Bob Skoronski Jr., Peter's father, was an All-Ivy League football player at Yale.

Peter Skoronski attended Maine South High School in Park Ridge, III.

#### Skoronski's 2024 Preseason Games Played/Games Started:

Year	Team	GP	GS	Starts by Position
2024	Ten	1	1	LG-1

## Skoronski's Career Regular Season Games Played/Games Started:

Year	Team	GP	GS	Starts by Position	
2023	Ten	14	14	LG-14	
2024	Ten	0	0		
Totals		14	14	LG-14	





# **TITANS DEFENSIVE** LINEMEN

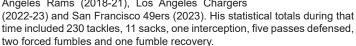
No.	Name	Ht	Wt	Exp	College
78	Anderson, Abdullah	6-4	295	4	Bucknell
97	Bohanna, Quinton	6-4	360	4	Kentucky
91	Coburn, Keondre	6-2	332	2	Texas
90	Davidson, Marlon (IR)	6-3	303	4	Auburn
76	Iton, Isaiah	6-2	277	R	Rutgers
69	Joseph-Day, Sebastian	6-4	310	6	Rutgers
96	McLendon Jr., TK	6-4	275	2	Eastern Kentucky
98	Simmons, Jeffery	6-4	305	6	Mississippi State
93	Sweat, T'Vondre	6-4	366	R	Texas

# #69 • DL SEBASTIAN JOSEPH-DAY

6-4, 310, 6th Year, Rutgers Click for complete bio

Defensive lineman Sebastian Joseph-Day is in his sixth NFL season and his first season with the Titans in 2024. He was signed by the Titans as an unrestricted free agent on March 20, 2024.

Prior to arriving in Tennessee, Joseph-Day totaled 71 games played and 68 starts for the Los Angeles Rams (2018-21), Los Angeles Chargers



In 2023, Joseph-Day started the first 14 games of the season with the Chargers and collected 32 tackles, three sacks and 25 quarterback pressures. After being released by the Chargers, he was signed by the 49ers as a free agent on Dec. 27 and saw action as a reserve in the final two regular season contests, amassing five tackles. He then appeared as a reserve in all three of the 49ers' postseason contests and registered three tackles, including a tackle in Super Bowl LVIII.

Joseph-Day originally entered the NFL as a sixth-round pick (195th overall) of the Rams in 2018. After not seeing game action his entire rookie campaign, he totaled 38 starts and six sacks over the next three seasons with the Rams, culminating with an appearance in the Rams' Super Bowl LVI victory. He then joined the Chargers during the 2022 offseason and played in 30 regular season games with the club before heading to San Francisco

The Stroudsburg, Pa., native played five seasons at Rutgers, where he amassed 90 total tackles, 3.5 sacks, two passes defensed, two forced fumbles and one fumble recovery.

#### 2024 Game Notes:

> Against San Francisco (8/10), started in his Titans preseason debut.

#### Joseph-Day's 2024 Preseason Statistics:

Year	Team	GP	GS	Tackle	Sack	QBP	TFL	Int	PD	FF	FR
2024	Ten	1	1	0	0.0	0	0	0	0	0	0

#### Joseph-Day's Career Regular Season Statistics:

Year	Team	GP	GS <sup>3</sup>	Tackle	Sack	QBP	TFL	Int	PD	FF	FR
2018	LAR	0	0	0	0.0	0	0	0	0	0	0
2019	LAR	16	15	44	2.0	10	5	0	1	0	0
2020	LAR	16	16	55	1.0	9	1	0	3	1	0
2021	LAR	7	7	38	3.0	14	3	0	0	0	0
2022	LAC	16	16	56	2.0	19	9	1	1	1	1
2023	LAC/SF	16	14	37	3.0	25	3	0	0	0	0
2024	Ten	0	0	0	0.0	0	0	0	0	0	0
<b>Totals</b>		71	68	230	11.0	77	21	1	5	2	1





52

#### Joseph-Day's Career Postseason Statistics:

Year	Team	GP	GS	<u>Tackle</u>	Sack	QBP	TFL	Int	PD	FF	<u>FR</u>
2018	LAR	0	0	0	0.0	0	0	0	0	0	0
2020	LAR	2	2	8	0.0	0	0	0	0	0	0
2021	LAR	1	0	0	0.0	0	0	0	0	0	0
2022	LAC	1	1	3	0.5	1	0	0	1	0	0
2023	SF	3	0	3	0.0	0	0	0	0	0	0
<b>Totals</b>		7	3	14	0.5	1	0	0	1	0	0

#### Joseph-Day's Regular Season Single-Game Highs:

Tackles - 9 at Indianapolis (9/19/21)

**Sacks -** 1 (11 times, last at Green Bay, 11/19/23)

Interceptions - 1 at Denver (1/8/23)

Forced Fumbles - 1 (Twice, last vs. Kansas City, 11/20/22)

Fumble Recoveries - 1 at Arizona (11/27/22)

Passes Defensed - 1 (Five times, last at Denver, 1/8/23)

# Joseph-Day's Postseason Single-Game Highs:

**Tackles -** 6 at Green Bay (1/16/21) **Sacks -** 0.5 at Jacksonville (1/14/23)

Passes Defensed - 1 at Jacksonville (1/14/23)

# **#98 • DT JEFFERY SIMMONS**

6-4, 305, 6th Year/6th with Titans, Mississippi State Click for complete bio

Defensive lineman **Jeffery Simmons** is in his sixth NFL season in 2024. He was selected by the Titans in the first round (19th overall) of the 2019 NFL Draft.

During his first five seasons, Simmons appeared in 68 games with 66 starts and earned two Pro Bowl berths. The three-time team captain (2021-

23) accumulated 240 tackles, 26.5 sacks, 20 passes defensed, three forced fumbles and four fumble recoveries. He was third on the defense in sacks during that span behind only **Harold Landry III** (37) and **Denico Autry** (28.5).

In 2023, although he was limited to 12 games and finished the season on injured reserve, he managed to register 5.5 sacks, marking his third consecutive season to reach that number or higher. He added 44 tackles, 38 quarterback pressures, 11 tackles for loss, one forced fumble, one fumble recovery and one pass defensed. For the first time in his career, he received the honor of the team's nomination for the Walter Payton NFL Man of the Year award.

In 2022, Simmons appeared in 15 games and anchored a unit that ranked first in the NFL in rushing defense (76.9 opponent rushing yards per game). En route to his second consecutive Pro Bowl appearance, he totaled 53 tackles, 7.5 sacks, 43 quarterback pressures, nine tackles for loss, one forced fumble and a career-high seven passes defensed, which tied for the fourth-best mark among all NFL defensive linemen. Simmons and Arizona's J.J. Watt were the NFL's only players in 2022 with at least seven sacks and seven passes defensed.

Before the start of the 2021 season, Simmons was named a team captain for the first time in his career, and he went on to become one of six players on the roster to start all 17 games. He was named to his first career Pro Bowl and added Associated Press second-team All-Pro honors after setting career highs in several categories, including sacks (8.5), tackles (54), quarterback pressures (58), tackles for loss (12) and passes defensed (six). He led the squad in pressures and placed third in sacks. Among all defensive tackles in the NFL, his 8.5 sacks ranked sixth. In the divisional playoffs, he set a franchise postseason record with three sacks.

In 2020, Simmons appeared and started in 15 games. With three defensive fumble recoveries, he tied **Chase Young** for the most in the NFL in 2020 and was the first Titans defender with three fumble recoveries in a season since 2005, when linebacker **Brad Kassell** accomplished the feat. Simmons ranked second on the team with 19 quarterback pressures and added 49 tackles, three sacks, three tackles for loss, five passes defensed and one forced fumble. In the franchise's "Titans era" (since 1999), he became the first player to post at least three fumble recoveries, three sacks and five passes defensed in the same season. He also had three tackles and a tackle for loss in one playoff contest.

Simmons began his rookie season on the non-football injury list due to a knee injury he suffered during training in February 2019. He missed the first six games of the season before joining the 53-man roster in Week 7.

His rookie totals included 40 tackles, two sacks, two tackles for loss, 14 quarterback pressures and one pass defensed in nine games (seven starts). He added four tackles, three quarterback pressures and a fumble recovery in three playoff contests.

During a three-year career as a defensive tackle at Mississippi State, Simmons appeared in 38 contests with 28 starts. He finished his career ranked sixth in school history with 32.5 tackles for loss. He also tied for sixth in MSU annals with five forced fumbles and tied for fourth with three blocked kicks. His totals also included 163 tackles, seven sacks, seven passes defensed and two defensive touchdowns.

He was a first-team All-SEC selection as a sophomore and junior and was one of two players in the nation to be named a Bednarik Award Semifinalist in both 2017 and 2018.

As a junior in 2018, Simmons was named second-team All-American after totaling 63 tackles, 17 tackles for loss and two sacks. His 17 tackles for loss led the team, ranked fourth in the SEC and were the third-most in single-season school history.

During his sophomore season (2017), he set a career high with five sacks and added 12 tackles for loss. With three total blocked kicks and punts, he became the first SEC player since 2004 to lead the nation in the category.

Simmons is a native of Macon, Miss.

#### Simmons' 2024 Preseason Statistics:

Year	Team	GP	GS	Tackle	Sack	QBP	TFL	Int	PD	FF	FR
2024	Ten	0	0	0	0.0	0	0	0	0	0	0

#### Simmons' Career Regular Season Statistics:

Year	Team	GP	GS	Tackle	Sack	QBP	TFL	Int	PD	FF	FR
2019	Ten	9	7	40	2.0	14	2	0	1	0	0
2020	Ten	15	15	49	3.0	20	3	0	5	1	3
2021	Ten	17	17	54	8.5	58	12	0	6	0	0
2022	Ten	15	15	53	7.5	43	9	0	7	1	0
2023	Ten	12	12	44	5.5	38	11	0	1	1	1
2024	Ten	0	0	0	0.0	0	0	0	0	0	0
Totals		68	66	240	26.5	173	37	0	20	3	4

# Simmons' Career Postseason Statistics:

Year	Team	GP	GS	Tackle	Sack	QBP	TFL	Int	PD	FF	FR
2019	Ten	3	0	4	0.0	3	0	0	0	0	1
2020	Ten	1	1	3	0.0	0	1	0	0	0	0
2021	Ten	1	1	8	3.0	3	3	0	0	0	0
Totals		5	2	15	3.0	6	4	0	0	0	1







Simmons' Regular Season Single-Game Highs:

Tackles - 7 vs. Cleveland (12/6/20) Sacks - 3 at Los Angeles Rams (11/7/21)

Forced Fumbles - 1 (Twice, last vs. N.Y. Giants, 9/11/22)

Fumble Recoveries - 1 (Four times, last vs. Carolina, 11/26/23)

Simmons' Postseason Single-Game Highs:

Tackles - 8 vs. Cincinnati (1/22/22) Sacks - 3 vs. Cincinnati (1/22/22)

Forced Fumbles - 1 (Twice, last vs. N.Y. Giants, 9/11/22)

Fumble Recoveries - 1 at Baltimore (1/11/20)

# 2019-23 TACKLES, SACKS & PASSES DEFENSED

From the time **Jeffery Simmons** entered the NFL as a first-round pick in 2019 through the end of the 2023 campaign, he was one of only four NFL players with at least 200 total tackles, 25 sacks and 20 passes defensed. The rest of the group included **T.J. Watt, Cameron Heyward** and **Kyle Van Noy**. Simmons and Heyward were the only interior defensive linemen in the league to accomplish the feat.

NFL players with a minimum of 200 tackles, 25 sacks and 20 passes defensed from 2019 to 2023:

		Total		Passes	
Player	Team	Tackles	Sacks	Defensed	
T.J. Watt	Pittsburgh	279	76.5	35	
Cameron Heyward	Pittsburgh	333	35.5	23	
Kyle Van Noy	NE/Mia/LAC/Bal	267	31.5	26	
Jeffery Simmons	Tennessee	233	26.5	20	

# **SACKS BY DEFENSIVE TACKLES SINCE 2020**

Since the beginning of **Jeffery Simmons'** second NFL season in 2020, his totals include 24.5 sacks. In that time, he ranks seventh in the NFL in sacks among defensive tackles (or nose tackles).

Most sacks by defensive tackles (or nose tackles) from 2020 to 2023:

Def	ensive Tackle	Sacks	
1.	Chris Jones	42.5	
2.	Aaron Donald	39.0	
3.	DeForest Buckner	32.5	
4.	Quinnen Williams	30.5	
5.	Javon Hargrave	30.0	
6.	Cameron Heyward	26.5	
7.	Jeffery Simmons	24.5	
8.	Jonathan Allen	24.0	
9.	Daron Payne	23.0	
10.	Fletcher Cox	22.0	





# #93 • DT T'VONDRE SWEAT

6-4, 366, Rookie, Texas Click for complete bio

Defensive tackle **T'Vondre Sweat** was selected by the Titans in the second round (38th overall) of the 2024 NFL Draft.

During his five-year career at the University of Texas, Sweat appeared in 62 games with 17 starts. He finished his collegiate career with 128 tackles, 17.5 tackles for loss, five sacks, 14 passes defensed,

one forced fumble, two fumble recoveries and one blocked extra point.

In 2023, Sweat's final collegiate campaign, he played in all 14 games with eight starts. His 45 tackles, 18 solo tackles, eight tackles for loss, two sacks, four pass breakups and one blocked kick all established career highs, and he added a two-yard touchdown reception on offense. His efforts earned him the 2023 Outland Trophy, which is presented to the nation's top interior lineman. He also garnered unanimous first-team All-American, Big 12 Defensive Player of the Year and unanimous first-team All-Big 12 honors. He was the fifth Texas defensive tackle to be a unanimous All-American.

As a senior in 2022, Sweat played in all 13 games with nine starts and established a then-career high with 30 tackles and added 2.5 tackles for loss, seven quarterback hurries and four pass breakups. He was named honorable mention All-Big 12 by the league's coaches.

He is a native of Huntsville, Texas.

# 2024 Game Notes:

> Against San Francisco (8/10), started in his first preseason appearance as a rookie.

#### Sweat's 2024 Preseason Statistics:

Year	Team	GP	GS	Tackle	Sack	QBP	TFL	Int	PD	FF	FR
2024	Ten	1	1	0	0.0	0	0	0	0	0	0

## Sweat's College Career Statistics:

Year	Team	GP	GS	Tackle	Sack	TFL	Int	PD	FF	FR
2019	Texas	13	0	9	1.0	1.0	0	2	0	1
2020	Texas	10	0	22	1.0	4.0	0	1	1	1
2021	Texas	12	0	22	1.0	2.0	0	3	0	0
2022	Texas	13	9	30	0.0	2.5	0	4	0	0
2023	Texas	14	8	45	2.0	8.0	0	4	0	0
<b>Totals</b>		62	17	128	5.0	17.5	0	14	1	2







# TITANS INSIDE LINEBACKERS


No.	Name	Ht	Wt	Exp	College
45	Campbell, Chance	6-2	232	3	Mississippi
47	Domann, JoJo	6-1	230	2	Nebraska
50	Gibbens, Jack	6-3	242	2	Minnesota
57	Gifford, Luke	6-3	243	6	Nebraska
51	Gray, Cedric	6-2	234	R	North Carolina
56	Murray Jr., Kenneth	6-2	241	5	Oklahoma
41	Reese IV, Otis	6-3	214	2	Mississippi
54	Wallow, Garret	6-2	230	4	Texas Christian
52	Williams, James	6-4	232	R	Miami (Fla.)

# #50 • LB JACK GIBBENS

#### 6-3, 242, 3rd Year/3rd with Titans, Minnesota Click for complete bio

Linebacker **Jack Gibbens** is in his third NFL season in 2024. He was originally signed by the Titans as a rookie free agent on May 13, 2022.

In 2023, he won a starting job at inside linebacker during training camp. He appeared in 14 games with 13 starts before finishing the campaign on injured reserve. His totals included 92



tackles, which ranked second on the team, in addition to one sack, seven quarterback pressures, three tackles for loss and three passes defensed. He also contributed three stops on special teams.

As a rookie in 2022, he rejoined the Titans on the practice squad after one game (Sept. 12) after being waived in the final roster cutdown. He then appeared in five games with two starts during the season and totaled 27 tackles, one interception and one special teams tackle.

Prior to reaching the NFL, he appeared in 13 games with 13 starts in one season at Minnesota (2021), totaling 92 tackles, 4.5 tackles for loss, three passes defensed and one forced fumble.

The Bulverde, Texas, native transferred to Minnesota after playing four seasons at Abilene Christian (2017-20) where he saw action in 39 games and recorded 257 tackles, 22 tackles for loss, seven sacks, five interceptions, 11 passes defensed, one forced fumble, three fumble recoveries and one blocked kick.

# 2024 Game Notes:

> Against San Francisco (8/10), started and posted two tackles.

#### Gibbens' 2024 Preseason Statistics:

Year	Team	GP	GS	Tackle	Sack	QBP	TFL	Int	PD	FF	FR
2024	Ten	1	1	2	0.0	0	0	0	0	0	0

# Gibbens' Career Regular Season Statistics:

Year	Team	GP	GS T	<u>Tackle</u>	Sack	QBP	TFL	Int	PD	FF	<u>FR</u>
2022	Ten	5	2	27	0.0	0	0	1	1	0	0
2023	Ten	14	13	92	1.0	7	3	0	3	0	0
2024	Ten	0	0	0	0.0	0	0	0	0	0	0
Totals		19	15	119	1.0	7	3	1	4	0	0

Gibbens' Regular Season Single-Game Highs:

Tackles - 13 vs. Indianapolis (12/3/23)

Sacks - 1 vs. Atlanta (10/29/23)

Interceptions - 1 vs. Houston (12/24/22)

Passes Defensed - 1 (Four times, last vs. Indianapolis 12/3/23)

# #56 • LB KENNETH MURRAY JR.

#### 6-2, 241, 5th Year/1st with Titans, Oklahoma Click for complete bio

Linebacker **Kenneth Murray Jr.** is in his fifth NFL season and his first campaign with the Titans in 2024. He was signed as an unrestricted free agent on March 14, 2024.

Prior to joining the Titans, Murray spent four years (2020-23) with the Los Angeles Chargers. During his time in Los Angeles, he played in 59

games with 53 starts and recorded 321 tackles, five sacks, two interceptions, 10 passes defensed and a forced fumble.

In 2023, Murray started 15 games and tied a pair of career highs with 107 tackles and seven tackles for loss. He also set a career high with three sacks.

Murray was selected by the Chargers in the first round (23rd overall) of the 2020 NFL Draft.

At the University of Oklahoma, Murray earned first-team All-Big 12 recognition and was a semifinalist in 2019 for the Bednarik and Butkus awards. He finished his Sooners career tied for 11th in school history in career tackles (335) and eighth among linebackers in sacks (9.5).

He is a native of Missouri City, Texas.

#### 2024 Game Notes:

> Against San Francisco (8/10), finished with two tackles and a quarterback hit in his Titans preseason debut.

# Murray's 2024 Preseason Statistics:

Year	Team	GP	GS	Tackle	Sack	QBP	TFL	Int	PD	FF	FR
2024	Ten	1	1	2	0.0	1	0	0	0	0	0

#### Murray's Career Regular Season Statistics:

Year	Team	GP	GS	Tackle	Sack	QBP	TFL	Int	PD	FF	FR
2020	LAC	16	16	107	1.0	4	5	0	3	0	0
2021	LAC	11	6	31	0.0	7	2	0	0	0	0
2022	LAC	17	16	76	1.0	9	7	1	3	1	0
2023	LAC	15	15	107	3.0	13	7	1	4	0	0
2024	Ten	0	0	0	0.0	0	0	0	0	0	0
<b>Totals</b>		59	53	321	5.0	33	21	2	10	1	0

#### Murray's Career Postseason Statistics:

Year	Team	GP	GS	Tackle	Sack	QBP	TFL	Int	PD	FF	FR
2022	LAC	1	1	8	0.5	1	0	0	0	0	0
Totals		1	1	8	0.5	1	0	0	0	0	0

# Murray's Regular Season Single-Game Highs:

Tackles - 14 vs. New England (12/6/20)

Sacks - 1 (Five times, last vs. Denver, 12/10/23)

Tackle For Loss - 2 (Four times, last at Kansas City, 10/22/23)

Interceptions - 1 (Twice, last at Minnesota,9/24/23)

Passes Defensed - 1 (10 times, last at Las Vegas, 12/14/23)

Forced Fumbles - 1 at Las Vegas (12/4/22)

# Murray's Career Postseason Single-Game Highs:

**Tackles -** 8 at Jacksonville (1/14/23) **Sacks -** 0.5 at Jacksonville (1/14/23)









# TITANS OUTSIDE LINEBACKERS

No.	Name	Ht	Wt	Exp	College
53	Duke, Khalid	6-3	246	R	Kansas State
92	Harrell, Jaylen	6-4	247	R	Michigan
49	Key, Arden	6-5	240	7	Louisiana State
58	Landry III, Harold	6-2	252	7	Boston College
42	Murphy, Caleb	6-3	254	2	Ferris State
59	Ray, Shane	6-3	245	5	Missouri
48	Rush, Thomas	6-3	251	1	Minnesota
99	Weaver, Rashad	6-4	259	4	Pittsburgh

# #49 • OLB ARDEN KEY

6-5, 240, 7th Year/2nd with Titans, Louisiana State Click for complete bio

Outside linebacker Arden Key is in his seventh NFL season and his second campaign with the Titans in 2024. He was signed by the Titans as an unrestricted free agent on March 20, 2023.

In 2023, Key appeared in 17 games for the third consecutive season and registered nine starts—the most since starting 10 times in 2018 as a rookie with

Oakland. He ranked second on the team with a career-high 57 quarterback pressures, and his six sacks provided the second-best total of his career. He added 30 tackles, four tackles for loss, two passes defensed and two forced fumbles.

Key originally entered the NFL as a third-round pick (87th overall) of the Oakland Raiders in 2018 and spent his first three campaigns with the organization. He then spent the 2021 campaign with the San Francisco 49ers and the 2022 season with the Jacksonville Jaguars. His statistical totals during his first five NFL seasons included 98 tackles and 14 sacks in 71 games (13 starts).

In 2022, Key played 17 games with three starts for the Jaguars and totaled 27 tackles, 4.5 sacks, 38 quarterback pressures, five tackles for loss and a fumble recovery. His 38 pressures ranked second for the Jaguars, and over the last five weeks of the season, he posted 25 pressures, which ranked second in the league behind Nick Bosa over that time frame. He was a key figure in helping the Jaguars win the AFC South and advance to the divisional round of the playoffs.

In 2021, Key notched a career-best 6.5 sacks to go along with 22 tackles and 25 quarterback pressures in his lone season with the 49ers.

During a three-year career at Louisiana State University, Key totaled 21 sacks and 26.5 tackles for loss. As a sophomore, he earned all-conference honors, while setting the school record for sacks in a season (12.0).

He is a native of Atlanta, Ga.

#### 2024 Game Notes:

> Against San Francisco (8/10), started and registered one tackle.

# Key's 2024 Preseason Statistics:

Year	Team	GP	GS	Tackle	Sack	QBP	TFL	Int	PD	FF	FR
2024	Ten	1	1	1	0.0	0	0	0	0	0	0

ney s	Career	<u>negui</u>	ai Se	<u>:a5011</u> 31	ausuc	э.
Year	Team	GP	GS	Tackle	Sack	QBP
2018	Oak	16	10	30	1 0	13

rear	ream	GP	GS	Tackie	Sack	QDP	ILL	Int	PU	ГГ	<u> FR</u>
2018	Oak	16	10	30	1.0	13	4	0	0	0	0
2019	Oak	7	0	4	2.0	14	2	0	0	0	0
2020	LV	14	0	15	0.0	28	2	0	2	0	0
2021	SF	17	0	22	6.5	25	5	0	1	0	0
2022	Jax	17	3	27	4.5	38	5	0	2	0	1
2023	Ten	17	9	30	6.0	57	4	0	2	2	0
2024	Ten	0	0	0	0.0	0	0	0	0	0	0
NFL To	otals	88	22	128	20.0	175	22	0	7	2	1



#### Key's Career Postseason Statistics:

Year	Team	GP	GS	Tackle	Sack	QBP	TFL	Int	PD	FF	FR
2021	SF	3	0	2	0.0	3	0	0	0	0	0
2022	Jax	2	0	2	0.0	2	0	0	1	0	0
Playof	f Totals	5	0	4	0.0	5	0	0	1	0	0

#### Key's Regular Season Single-Game Highs:

Tackles - 4 (Four times, last at New Orleans, 9/10/23)

Sacks - 1.5 (Two times, last at New Orleans, 9/10/23)

Quarterback Pressures - 11 at New Orleans (9/10/23)

Forced Fumbles - 1 vs. Carolina (11/26/23)

Fumble Recovery - 1 at Tennessee 12/11/22)

Passes Defensed - 1 (Six times, last at New Orleans, 9/10/23)

# Key's Playoff Single-Game Highs:

Tackles - 1 (Four times, last at Kansas City, 1/21/23)

Passes Defensed - 1 vs. L.A. Chargers (1/14/23)

# **#58 • OLB HAROLD LANDRY III**

6-2, 252, 7th Year/7th with Titans, Boston College Click for complete bio

Outside linebacker Harold Landry III is in his seventh NFL season in 2024. He was selected by the Titans in the second round (41st overall) of the 2018 NFL Draft after the Titans traded up 16 spots in the second round (57 to 41) in order to take the

former Boston College standout. During his first six NFL seasons, Landry totaled

a team-leading 41.5 sacks. He finished the 2023 season ranked 11th for the franchise in career sacks, and in the organization's "Titans era" (1999present), his total trailed only Jevon Kearse (52), Jurrell Casey (51) and Derrick Morgan (44.5).

In 2023, Landry played in all 17 games (10 starts) after missing the entire 2022 campaign due to injury. He ranked second on the team with 10.5 sacks, producing his second-best career total (12 sacks in 2021). In doing so, he became the NFL's third veteran player since 1982 to miss an entire NFL season and come back the next year to record at least 10 sacks. The only previous players to do so were a pair of New Orleans Saints: Joe Johnson in 2000 (12 sacks) and Charlie Clemons in 2001 (13.5 sacks). Landry's 14 tackles for loss led the defense and matched his career high. and his 48 quarterback pressures were third on the squad and were one off his career high in 2021 (49). His statistics also included 70 tackles.

Landry was placed on injured reserve on Sept. 2, 2022, ending his fifth NFL season before Week 1. Prior to the injury, he recorded 64 consecutive games played and 52 consecutive starts.

From the start of his rookie campaign through 2021, Landry's 31 total





sacks led the Titans. Other than **Jevon Kearse** (37), Landry produced the highest sack total by a Titans/Oilers player in his first four NFL seasons since individual sacks became an official NFL statistic in 1982.

From 2018 to 2021, Landry joined Pittsburgh's **Cameron Heyward** as the NFL's only players to be credited with at least 250 tackles (press box statistics), 30 sacks and two interceptions.

In 2021, Landry was named to his first Pro Bowl after starting all 17 games. He registered his third consecutive season to start every contest, extending his streaks to 64 consecutive games played and 52 consecutive starts. At the conclusion of 2021, his starting streak was the sixth-longest active streak in the NFL among all defensive players.

Landry's 12 sacks in 2021 led the Titans, ranked 10th in the NFL and established a career high. He became the first Titans player to record double-digit sacks in a season since **Brian Orakpo** (10.5) in 2016 and the first Titans player with 12 sacks in a season since **Jason Babin** (12.5) in 2010. Landry tied for second on the squad with 75 tackles, ranked second with a career-high 49 quarterback pressures, led the team with 14 tackles for loss, and added a forced fumble. He joined **Micah Parsons**, **Aaron Donald** and Heyward as the only NFL players in 2021 to post at least 75 tackles and 10 sacks.

Then, in the team's 2021 divisional playoff contest, he recorded 1.5 sacks. He improved his postseason career total to 4.5 sacks, becoming the organization's first player with at least four career postseason sacks since individual sacks became an official statistic in 1982.

In 2020, Landry recorded 16 starts for the second consecutive season. He led the team with 5.5 sacks, a then-career-high 32 quarterback pressures and a then-career-high 10 tackles for loss. He totaled 69 tackles and added one interception and a career-high five passes defensed. In one playoff contest, he led the team with 10 tackles and two sacks.

Landry started all 16 games in 2019 and led the Titans with nine sacks. His 28 quarterback pressures ranked second, and he added 81 tackles, four tackles for loss, one pass defensed, one forced fumble and two fumble recoveries. He also started all three postseason games and registered a sack and a team-high eight quarterback pressures.

As a rookie in 2018, he played in 15 games with three starts. His 4.5 sacks tied for third place on the team, and he also tied for second on the defense with 18 quarterback pressures.

In 46 career games playing defensive end for Boston College, Landry totaled 160 tackles, 26 sacks, 47.5 tackles for loss, seven passes defensed, 10 forced fumbles, one fumble recovery and one interception. His 26 career sacks were exceeded in school history by only **Mathias Kiwanuka** (37.5 from 2002-05).

As a senior in 2017, Landry played and started eight games before a season-ending ankle injury ended his year. He finished second on the team with five sacks and totaled 38 tackles, 8.5 tackles for loss and two passes defensed.

In 2016, Landry set the school's single-season record with 16.5 sacks, which led the nation. He added seven forced fumbles, which also led the country, while his 22 tackles for loss ranked fifth nationally and ranked second all-time for the Eagles. His numerous honors included Walter Camp second-team All-America, AP second-team All-America and second-team All-ACC by the Atlantic Coast Sports Media Association and the league's head coaches.

He is a native of Spring Lake, N.C.

# Landry's 2024 Preseason Statistics:

Year	Team	GP	GS	Tackle	Sack	QBP	TFL	Int	PD	FF	FR
2024	Ten	0	0	0	0.0	0	0	0	0	0	0

## Landry's Career Regular Season Statistics:

Year	Team	GP	GS	Tackle	Sack	QBP	TFL	Int	PD	FF	FR
2018	Ten	15	3	46	4.5	18	2	0	2	1	0
2019	Ten	16	16	81	9.0	28	4	1	1	1	2
2020	Ten	16	16	69	5.5	29	10	1	5	0	0
2021	Ten	17	17	75	12.0	49	14	0	0	1	0
2022	Ten	0	0		I	njured	Reserv	е			
2023	Ten	17	10	69	10.5	48	14	0	0	0	0
2024	Ten	0	0	0	0.0	0	0	0	0	0	0
<b>Totals</b>		81	62	340	41.5	175	44	2	8	3	2

#### Landry's Career Postseason Statistics:

Year	Team	GP	GS	<u>Tackle</u>	Sack	QBP	TFL	Int	PD	FF	<u>FR</u>
2019	Ten	3	3	8	1.0	8	1	0	1	0	0
2020	Ten	1	1	10	2.0	4	1	0	0	0	0
2021	Ten	1	1	6	1.5	5	1	0	0	0	0
Totals		5	5	24	4.5	17	3	0	1	0	0

#### Landry's Regular Season Single-Game Highs:

**Tackles -** 9 at Tampa Bay (11/12/23)

Sacks - 3 at Miami (12/11/23)

Quarterback Pressures - 9 at N.Y. Giants (12/16/18)

Interceptions - 1 (Twice, last vs. Jacksonville, 9/20/20)

Forced Fumbles - 1 (Three times, last at Indianapolis, 10/31/21)

Fumble Recovery - 1 (Twice, last vs. Tampa Bay, 10/27/19)

#### Landry's Postseason Single-Game Highs:

**Tackles -** 10 vs. Baltimore (1/10/21) **Sacks -** 2 vs. Baltimore (1/10/21)

Quarterback Pressures - 5 vs. Cincinnati (1/22/22)

# FRANCHISE SACK LEADERS

In his sixth NFL season, **Harold Landry III** ranks in the top 11 in franchise history in career sacks. In the franchise's "Titans era" (1999–present), his sack total ranks behind only **Jevon Kearse** (52), **Jurrell Casey** (51) and **Derrick Morgan** (44.5).

#### Franchise career sack leaders\*:

Play	er	Seasons	Sacks
1.	Elvin Bethea	1968–1983	105.0
2.	Ray Childress	1985–1995	75.5
3.	Jesse Baker	1979–1987	66.0
4.	William Fuller	1986–1993	59.0
5.	Sean Jones	1988–1993	57.5
6.	Jevon Kearse	1999–2003, 2008–2009	52.0
7.	Jurrell Casey	2011–2019	51.0
8.	Robert Brazile	1975–1984	48.0
9.	Ted Washington	1973–1982	45.0
10.	Derrick Morgan	2010–2018	44.5
11.	Harold Landry III	2018-2023	41.5
12.	Kyle Vanden Bosch	2005–2009	38.5
13.	Curley Culp	1974–1980	31.0

<sup>\*</sup> Individual sacks did not become an official NFL statistic until 1982.

# LANDRY'S TRIUMPHANT COMEBACK

In 2021, **Harold Landry III** was named to his first career Pro Bowl, finishing his fourth NFL season with a career-high 12 sacks. Then, poised to follow up on his career year, he suffered a knee injury before the start of the 2022 regular season. It forced him to spend all 17 games on injured reserve.

In 2023, Landry bounced back from the injury to participate in every game and record 10.5 sacks. In doing so, he became the NFL's third veteran player since 1982 to miss an entire NFL season and come back the next year to record at least 10 sacks. The only previous players to do so were a pair of New Orleans Saints: **Joe Johnson** in 2000 (12 sacks) and **Charlie Clemons** in 2001 (13.5 sacks).

NFL players with 10 or more sacks in a season after missing the entire previous season, 1982 to 2023:

		Season	Season with	
Player	Team	Missed	10+ Sacks	Sacks
Harold Landry III	Tennessee Titans	2022	2023	10.5
Charlie Clemons	New Orleans Saints	2000	2001	13.5
Joe Johnson	New Orleans Saints	1999	2000	12.0

Note: Rookie seasons with 10-plus sacks excluded





# TACKLES FOR LOSS, 2023 WEEKS 6-18

In 2023, from the time the Titans traveled to London for their Week 6 game against the Ravens through the end of the season, Harold Landry III was one of the NFL's most productive defenders. In that span, he not only tied for ninth place in the NFL with 9.5 sacks, but he also tied for sixth in the league with 13 total tackles for loss.

Most tackles for loss in 2023, Weeks 6-18:

Play	/er	Team	Tackles For Loss
1.	Khalil Mack	Los Angeles Chargers	s 16
2.	Maxx Crosby	Las Vegas Raiders	15
	Jeremiah Owusu-Koramoah	Cleveland Browns	15
4.	Lavonte David	Tampa Bay Buccanee	ers 14
	Danielle Hunter	Minnesota Vikings	14
6.	Harold Landry III	Tennessee Titans	13
	Anfernee Jennings	<b>New England Patriots</b>	13
8.	(seven tied)	-	12

# **FOURTH-QUARTER SACKS IN 2023**

In 2023, Titans outside linebacker **Harold Landry III** recorded 10.5 total sacks, and 8.5 of his sacks came in the fourth quarter. His fourth-quarter total was more than any other NFL player.

Most sacks in the fourth quarter in 2023:

Pla	yer	Team	4th Quarter Sacks
1.	Harold Landry	Tennessee Titans	8.5
2.	Trey Hendrickson	Cincinnati Bengals	8.0
3.	Josh Allen	Jacksonville Jaguars	6.5
4.	Danielle Hunter	Minnesota Vikings	6.0
5.	Justin Madubuike	Baltimore Ravens	5.5
	Haason Reddick	Philadelphia Eagles	5.5
7.	Myles Garrett	Cleveland Browns	5.0
	Jadeveon Clowney	Baltimore Ravens	5.0
	Jonathan Greenard	Houston Texans	5.0
	Kwity Paye	Indianapolis Colts	5.0

Since 1991, Landry's 8.5 fourth-quarter sacks in 2023 were more than any other Titans/Oilers player had in a season. The previous mark was 5.5 by **Jevon Kearse** in 2000.

Most fourth-quarter sacks by a Titans/Oilers player in a single season, 1991–2023:

			4th Quarter	
Pla	yer	Season	Sacks	
1.	Harold Landry III	2023	8.5	
2.	Jevon Kearse	2000	5.5	
3.	Ray Childress	1991	5.0	
	William Fuller	1991	5.0	
	Sean Jones	1993	5.0	
	Kyle Vanden Bosch	2007	5.0	
7.	Jevon Kearse	2003	4.5	
8.	(six tied)		4.0	



# TITANS CORNERBACKS

No.	Name	Ht	Wt	Ехр	College
23	Avery, Tre	5-11	185	3	Rutgers
13	Awuzie, Chidobe	6-0	202	8	Colorado
29	Brownlee Jr., Jarvis	5-10	194	R	Louisville
3	Farley, Caleb	6-2	197	4	Virginia Tech
25	Garror, Eric	5-8	174	2	Louisiana-Lafayette
30	Gowan, Tay	6-2	185	2	Central Florida
35	Javier, Robert	6-0	193	R	Towson
32	Jeudy-Lally, Gabe	6-1	189	R	Tennessee
40	Kendall, Anthony	5-10	188	2	Baldwin Wallace
21	McCreary, Roger	5-11	190	3	Auburn
38	Sneed, L'Jarius	6-1	192	5	Louisiana Tech

# #13 • CB CHIDOBE AWUZIE

6-0, 202, 8th Year/1st with Titans, Colorado Pronunciation: CHIH-doe-bay ah-WOOZ-yay Click for complete bio

Cornerback **Chidobe Awuzie** is in his eighth NFL season and his first campaign with the Titans in 2024. He was signed by the Titans as an unrestricted free agent on March 14, 2024.

Awuzie arrived in Tennessee with seven years of experience and 86 total games with the Dallas

Cowboys (2017-20) and Cincinnati Bengals (2021-23). His totals during that time included 74 starts, 369 tackles, six interceptions, 62 passes defensed, four forced fumbles and three fumble recoveries.

In his three seasons with the Bengals, Awuzie recorded two interceptions and broke up 25 passes, including six passes defensed in 15 games during the 2023 campaign.

Awuzie was a member of the 2021 Bengals squad that won the AFC and advanced to Super Bowl LVI. After recording a career-high two interceptions and tying his career high with 14 passes defensed during the regular season, he added an interception in the Super Bowl.

Awuzie was originally drafted by the Dallas Cowboys in the second round (60th overall) of the 2017 NFL Draft. In four seasons with the Cowboys, he played in 49 games with 42 starts and recorded 213 tackles, 37 passed defensed, four interceptions, two forced fumbles and two fumble recoveries.

A native of San Jose, Calif., Awuzie attended the University of Colorado. In four collegiate seasons, he appeared in 47 games with 42 starts and tallied 35 passes defensed, three interceptions, five forced fumbles and three fumble recoveries.

Awuzie's 2024 Preseason Statistics:

Year	Team	GP	GS	Tackle	Sack	QBP	TFL	Int	PD	FF	FR
2024	Ten	0	0	0	0.0	0	0	0	0	0	0

Awuzie's Career Regular Season Statistics:

Year	Team	GP	GS	Tackle	Sack	QBP	TFL	Int	PD	FF	FR
2017	Dal	10	6	25	0.0	0	0	1	7	1	0
2018	Dal	15	14	71	0.0	1	0	1	11	1	0
2019	Dal	16	16	79	0.0	0	1	1	14	0	1
2020	Dal	8	6	38	0.0	0	0	1	5	0	1
2021	Cin	14	14	64	0.0	0	4	2	14	0	0
2022	Cin	8	8	35	0.0	0	0	0	5	1	0
2023	Cin	15	10	57	0.0	1	2	0	6	1	1
2024	Ten	0	0	0	0.0	0	0	0	0	0	0
Totals		86	74	369	0.0	2	7	6	62	4	3





#### Awuzie's Career Postseason Statistics:

Year	Team	GP	GS	Tackle	Sack	QBP	TFL	Int	PD	FF	FR
2018	Dal	2	2	12	0.0	0	0	0	2	0	0
2021	Cin	4	4	24	0.0	0	0	1	1	0	0
Totals		6	6	36	0.0	0	0	1	3	0	0

#### Awuzie's Regular Season Single-Game Highs:

Tackles - 10 vs. Kansas City (1/2/22)

Interceptions - 1 (Six times, last vs. L.A. Chargers, 12/5/21)

Passes Defensed - 3 (Twice, last at N.Y. Jets, 9/25/22)

Forced Fumble - 1 (Four times, last at Pittsburgh, 12/23/23)

Fumble Recovery - 1 (Three times, last at Cleveland, 9/10/23)

#### Awuzie's Postseason Single-Game Highs:

Tackles - 8 at Kansas City (1/30/22)

Interceptions - 1 vs. L.A. Rams (2/13/22)

Passes Defensed - 1 (Three times, last vs. L.A. Rams, 2/13/22)

# #21 • CB ROGER McCREARY

#### 5-11, 190, 3rd Year/3rd with Titans, Auburn Click for complete bio

Cornerback **Roger McCreary** is in his third NFL season in 2024. He was selected by the Titans in the second round (35th overall) of the 2022 NFL Draft.

In his first two seasons, McCreary's totals included two interceptions and 170 tackles in 32 games (28 starts). His 170 tackles from 2022 to 2023 made up the NFL's third-highest total among



In 2023, McCreary ranked third on the team and led all Titans defensive backs with 86 tackles. Among all NFL cornerbacks, his 86 tackles tied Las Vegas' **Nate Hobbs** for the third-highest total behind Johnson (98) and Indianapolis' **Kenny Moore II** (93). McCreary added one interception, six passes defensed, two sacks, four quarterback pressures, seven tackles for loss and one forced fumble.

As a rookie, McCreary was one of three players on the team to start all 17 games (**Kevin Byard**, **Aaron Brewer**), and he became the first Titans rookie cornerback since **Adoree' Jackson** in 2017 to start every game. Only two other rookie cornerbacks in the NFL—Seattle's **Tariq Woolen** and the New York Jets' **Sauce Gardner**—started all 17 games in 2022. McCreary finished third on the Titans defense with 85 tackles, ranked second on the defense with eight passes defensed, and added one interception, two tackles for loss and one quarterback pressure.



During four seasons at Auburn (2018-21), McCreary appeared in 43 games with 23 starts and posted 135 tackles, five interceptions, 35 passes defensed, 10 stops for loss, a forced fumble and two fumble recoveries.

As a senior in 2021, McCreary started 12 games at cornerback for the Tigers and collected a career-best 49 tackles, an interception, a sack, two stops for loss and a team-best 16 passes defensed. He was a first-team All-America selection by The Athletic, Associated Press, ESPN and Reese's Senior Bowl.

As a junior in 2020, he established career highs with three interceptions and seven tackles for loss.

McCreary is a native of Mobile, Ala.

#### 2024 Game Notes:

> Against San Francisco (8/10), started and registered one tackle.

#### McCreary's 2024 Preseason Statistics:

l	Year	Team	GP	GS	Tackle	Sack	QBP	TFL	Int	PD	FF	FR
l	2024	Ten	1	1	1	0.0	0	0	0	0	0	0

#### McCreary's Career Regular Season Statistics:

Year	Team	GP	GS	Tackle	Sack	QBP	TFL	Int	PD	FF	FR
2022	Ten	17	17	85	0.0	1	2	1	8	0	0
2023	Ten	15	11	86	2.0	4	7	1	6	1	0
2024	Ten	0	0	0	0.0	0	0	0	0	0	0
<b>Totals</b>		32	28	170	2.0	5	9	2	14	1	0

#### McCreary's Regular Season Single-Game Highs:

**Tackles -** 11 at Buffalo (9/19/22)

Sacks - 1 (Twice, last at Indianapolis, 10/8/23)

Interceptions - 1 (Twice, last at Tampa Bay, 11/12/23)

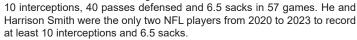
Passes Defensed - 2 at L.A. Chargers (12/18/22)

# #38 • CB L'JARIUS SNEED

# 6-1, 192, 5th Year/1st with Titans, Louisiana Tech Click for complete bio

Cornerback **L'Jarius Sneed** is in his fifth NFL season and his first campaign with the Titans in 2024. He was acquired by the Titans in a trade with the Kansas City Chiefs on April 1, 2024.

Sneed spent four seasons with the Chiefs after they selected him in the fourth round (138th overall) of the 2020 NFL Draft. During that time, he tallied



Sneed also arrived in Tennessee with 13 games of postseason experience. He helped the Chiefs win two Super Bowls (LVII, LVIII), and his seven passes defensed tied for third in the postseason from 2020 to 2023. He became one of five NFL players from 2000 to 2023 with at least 75 tackles, two sacks and seven passes defensed in the postseason, joining Ray Lewis, James Farrior, Brian Dawkins and Rodney Harrison.

In 2023, he started 16 games at cornerback and amassed 78 tackles, two interceptions, a career-best 14 passes defensed and a fumble recovery. He was in the starting lineup for all four Chiefs postseason games and generated 17 tackles, three passes defensed and a forced fumble while helping the Chiefs to their second consecutive Super Bowl championship.

As a rookie in 2020, Sneed was named to the Pro Football Writers Association's All-Rookie team after notching 41 tackles, three interceptions, two sacks and seven passes defensed in nine games.

As a college player at Louisiana Tech, Sneed was named second-team All-Conference USA as a senior in 2019. He played safety and cornerback in college, and in 51 games, he registered 177 tackles, eight interceptions and 19 passed defensed.

He is a native of Minden, La.

#### Sneed's 2024 Preseason Statistics:

Year	Team	GP	GS	Tackle	Sack	QBP	TFL	Int	PD	FF	FR
2024	Ten	0	0	0	0.0	0	0	0	0	0	0







# Sneed's Career Regular Season Statistics:

Year	Team	GP	GS	Tackle	Sack	QBP	TFL	Int	PD	FF	FR
2020	KC	9	6	41	2.0	4	2	3	7	0	0
2021	KC	15	15	76	1.0	8	7	2	8	1	1
2022	KC	17	17	108	3.5	13	5	3	11	3	1
2023	KC	16	16	78	0.0	4	5	2	14	0	1
Totals		57	54	303	6.5	29	19	10	40	4	3

# Sneed's Career Postseason Statistics:

Year	Team	GP	GS	Tackle	Sack	QBP	TFL	Int	PD	FF	FR
2020	KC	3	3	14	2.0	2	3	0	0	0	0
2021	KC	3	3	27	0.0	0	1	1	2	0	0
2022	KC	3	3	17	0.0	0	0	0	2	0	0
2023	KC	4	4	17	0.0	0	0	0	3	1	0
Totals		13	13	75	2.0	2	4	1	7	1	0

# Sneed's Regular Season Single-Game Highs:

Tackles - 9 (Three times, last at New England, 12/17/23) Interceptions - 1 (10 times, last vs. Philadelphia,11/20/23) Passes Defensed - 3 (Three times, last vs. Buffalo, 12/10/23) Sacks - 1 (Six times, last at Tampa Bay, 10/2/22)

Tackles For Loss - 2 (Twice, last at New England, 12/17/23)
Forced Fumble - 1 (Four times, last vs. Las Vegas, 10/10/22)
Fumble Recovery - 1 (Three times, last at Jacksonville, 9/17/23)

# Sneed's <u>Postseason</u> Single-Game Highs: Tackles - 10 vs. Cincinnati (1/30/22)

Interceptions - 1 vs. Cincinnati (1/30/22)

Passes Defensed - 2 (Twice, last vs. Miami, 1/13/24)

Sacks - 1 (Twice, last vs. Buffalo, 1/24/21)

**Tackles For Loss -** 2 vs. Cleveland (1/17/21) **Forced Fumble -** 1 at Baltimore (1/28/24)



# TITANS SAFETIES

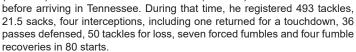
No.	Name	Ht	Wt	Ехр	College
33	Adams, Jamal	6-1	213	8	Louisiana State
44	Brown, Mike	6-1	218	2	Miami (Ohio)
28	Carter, Shyheim	5-10	194	1	Alabama
26	Diggs, Quandre	5-9	197	10	Texas
31	Ellis, Keaton	5-11	185	R	Penn State
37	Hooker, Amani	5-11	210	6	Iowa
39	Jackson, Matthew	6-1	209	2	Eastern Kentucky
24	Molden, Elijah	5-10	192	4	Washington
	•				· ·

# #33 • S JAMAL ADAMS

6-1, 213, 8th Year/1st with Titans, Louisiana State Click for complete bio

Safety **Jamal Adams** is in his eighth NFL season and his first campaign with the Titans in 2024. He was signed by the Titans as a free agent on July 11, 2024.

A three-time Pro Bowler (2018-20), Adams totaled seven seasons with the New York Jets (2017-19) and the Seattle Seahawks (2020-23)



From 2017 to 2023, his 21.5 sacks were the most in the NFL by a defensive back.

In 2023, Adams started nine games for Seattle and tallied 48 tackles, seven tackles for loss and two passes defensed.

Adams was traded to the Seattle Seahawks prior to the 2020 season. That year, he registered an NFL record for most sacks by a defensive back in a single season with a career-high 9.5 on his way to being named to his third Pro Bowl and second-team AP All-Pro.

Adams was selected by the New York Jets in the first round (sixth overall) of the 2017 NFL Draft. During his time with the Jets, he earned second-team AP All-Pro honors in 2018 and was a first-team selection in 2019.

A native of Lewisville, Texas, Adams played three seasons (2014-16) at Louisiana State University and was named to the AP All-SEC first team as a junior.

#### Adams' 2024 Preseason Statistics:

Year	Team	GP	GS	Tackle	Sack	QBP	TFL	Int	PD	FF	FR
2024	Ten	0	0	0	0.0	0	0	0	0	0	0

# Adams' Career Regular Season Statistics:

Year	Team	GP	GS	Tackle	Sack	QBP	TFL	Int	PD	FF	FR
2017	NYJ	16	16	82	2.0	5	9	0	6	1	2
2018	NYJ	16	16	115	3.5	16	4	1	11	3	1
2019	NYJ	14	14	75	6.5	17	10	1	7	2	1
2020	Sea	12	12	83	9.5	25	11	0	3	1	0
2021	Sea	12	12	87	0.0	6	4	2	5	0	0
2022	Sea	1	1	3	0.0	1	0	0	1	0	0
2023	Sea	9	9	48	0.0	8	7	0	2	0	0
Totals		80	80	494	21.5	78	50	4	36	7	4

# Adams' Career Postseason Statistics:

Year	Team	GP	GS	Tackle	Sack	QBP	TFL	Int	PD	FF	FR
2020	Sea	1	1	4	0.0	0	0	0	3	0	0
Totals		1	1	4	0.0	0	0	0	3	0	0







## Adams' Regular Season Single-Game Highs:

Tackles - 12 (Three times, last at Minnesota, 9/26/21)

Interceptions - 1 (Four times, last at Washington, 12/29/21)

Passes Defensed - 3 (Three times, last at New England, 11/24/18)

Tackles For Loss - 3 (Twice, last at Washington, 11/17/19)

Forced Fumble - 2 vs. N.Y. Giants (11/10/19)

Fumble Recovery - 1 (Four times, last vs. N.Y. Giants, 11/10/19)

# Adams' Postseason Single-Game Highs:

Tackles - 4 vs. L.A. Rams (1/9/21)

Passes Defensed - 3 vs. L.A. Rams (1/9/21)

# **SACKS BY DEFENSIVE BACKS, 2017-2023**

From the time he entered the NFL as a first-round pick in 2017 through the end of the 2023 campaign, **Jamal Adams** registered 21.5 sacks to lead all NFL defensive backs.

#### Most sacks by defensive backs, 2017-2023:

Defe	ensive Back	Sacks	
1.	Jamal Adams	21.5	
2.	Antoine Winfield	15.0	
3.	Harrison Smith	12.0	
4.	Mike Hilton	11.5	
	Derwin James	11.5	
6.	Jordan Poyer	11.0	
7.	Logan Ryan	10.5	
8.	Kenny Moore	9.5	
	Desmond King	9.5	
10.	(three tied)	8.5	

# **#26 • S QUANDRE DIGGS**

5-9, 197, 10th Year/1st with Titans, Texas <u>Click for complete bio</u>

Three-time Pro Bowl safety **Quandre Diggs** is in his 10th NFL season and his first campaign with the Titans in 2024. He was signed by the Titans as a free agent on Aug. 6, 2024.

Prior to arriving in Tennessee, Diggs totaled nine seasons between his time with the Detroit Lions (2015-19) and Seattle Seahawks (2019-23). He was

(2015-19) and Seattle Seahawks (2019-23). He was originally drafted by the Lions in the sixth round (200th overall) of the 2015 NFL Draft and later traded to the Seahawks during the 2019 campaign. His career totals with the Lions and Seahawks included 137 games played, 112 starts, 24 interceptions, 56 passes defensed, 574 tackles, one sack, five forced fumbles and two fumble recoveries. He was named to three consecutive Pro Bowls from 2020 to 2022.

In 2023, Diggs started every game for the Seahawks for the fourth consecutive season. He totaled a career-high 95 tackles to go along with one interception and five passes defensed.

From 2017 through 2022, Diggs was the NFL's only player to record at least three interceptions every season. He set a career benchmark with five interceptions in 2020 and matched the number in 2021.

Diggs started a total of eight games in his first two years in Detroit. In his third season, he registered 11 starts before starting 16 games for the first time in 2018.

A native of Houston, Texas, Diggs played cornerback at the University of Texas, where he never missed a game in four seasons, appearing in 52 games with 49 starts. He finished his collegiate career tied for ninth in Longhorns history with 11 interceptions, while his 37 career passes defensed tied for ninth on the all-time list. He earned All-Big 12 honors three times (2011, 2013, 2014).

## Diggs' 2024 Preseason Statistics:

Year	Team	GP	GS	Tackle	Sack	QBP	TFL	Int	PD	FF	FR
2024	Ten	0	0	0	0.0	0	0	0	0	0	0

# Diggs' Career Regular Season Statistics:

Year	Team	GP	GS	Tackle	Sack	QBP	TFL	Int	PD	FF	FR
2015	Det	16	4	35	0.0		2	0	6	1	1
2016	Det	12	4	42	0.0		2	0	1	1	0
2017	Det	16	11	54	1.0	3	5	3	9	1	0
2018	Det	16	16	78	0.0	1	3	3	8	0	0
2019	Det/Se	a 10	10	41	0.0	0	0	3	3	1	1
2020	Sea	16	16	64	0.0	0	0	5	10	0	0
2021	Sea	17	17	94	0.0	0	1	5	7	0	0
2022	Sea	17	17	71	0.0	0	1	4	7	1	0
2023	Sea	17	17	95	0.0	1	1	1	5	0	0
2024	Ten	0	0	0	0.0	0	0	0	0	0	0
<b>Totals</b>		137	112	574	1.0	5	15	24	56	5	2

#### Diggs' Career Postseason Statistics:

Year	Team	GP	GS	Tackle	Sack	QBP	TFL	Int	PD	FF	FR
2019	Sea	2	2	8	0.0	0	0	0	0	0	0
2020	Sea	1	1	5	0.0	0	0	0	0	0	0
2022	Sea	1	1	5	0.0	0	0	0	0	0	0
Totals		4	4	18	0.0	0	0	0	0	0	0

## Diggs' Regular Season Single-Game Highs:

Tackles - 13 at L.A. Rams (11/19/23)

Interceptions - 2 (Twice, last vs. Las Vegas, 11/27/22)

Passes Defensed - 3 vs. Arizona (9/10/17)

#### Diggs' Postseason Single-Game Highs:

Tackles - 5 (Twice, last at San Francisco, 1/14/23)





# #37 • S AMANI HOOKER

5-11, 210, 6th Year/6th with Titans, Iowa Click for complete bio

Safety **Amani Hooker** is in his sixth NFL season in 2024. He was selected by the Titans in the fourth round (116th overall) of the 2019 NFL Draft.

During his first five seasons, Hooker's totals included seven interceptions, 22 passes defensed, and 245 tackles in 66 games (37 starts). Only **Kevin Byard** had more interceptions for the team from 2019 through 2023.



In 2023, Hooker played in 13 games and recorded a career-high 13 starts. He also established a career high with 80 tackles, which ranked fourth on the defense, and added one interception, seven passes defensed, two quarterback pressures and three tackles for loss. He finished the campaign on injured reserve.

In 2022, Hooker was limited to nine games due to injuries. He contributed 46 tackles, one interception, three passes defensed, one forced fumble, one fumble recovery, four quarterback pressures and one tackle for loss.

Hooker appeared in 12 games in 2021 with a career-high 12 starts. He totaled a career-best 62 tackles, one tackle for loss, one interception, four passes defensed and one forced fumble. He added seven tackles and an interception in the team's divisional playoff contest.

In 2020, Hooker played 16 games with three starts. He tied **Malcolm Butler** for the team lead with four interceptions and ranked fourth on the team with seven special teams tackles. Additionally, he totaled one tackle for loss and eight passes defensed.

As a rookie in 2019, Hooker played as a reserve safety in all 16 games and collected 13 tackles while ranking third on the team with eight special teams tackles.

During a three-year career at lowa, Hooker played in 36 games with 19 starts and totaled 125 tackles, six interceptions, a sack, 3.5 tackles for loss and nine passes defensed. He declared for the NFL Draft following his junior campaign.

Hooker is a native of Minneapolis, Minn.

# 2024 Game Notes:

Ten

Year

2024

Against San Francisco (8/10), started and recorded a tackle.

GS Tackle Sack QBP

#### Hooker's 2024 Preseason Statistics:

Team GP

Hooke	Hooker's Career Regular Season Statistics:										
Year	Team	GP	GS	Tackle	Sack	QBP	TFL	Int	PD	FF	FR
2019	Ten	16	0	13	0.0	0	0	0	0	0	0
2020	Ten	16	3	44	0.0	0	1	4	8	0	0
2021	Ten	12	12	62	0.0	0	1	1	4	1	0
2022	Ten	9	9	46	0.0	4	1	1	3	1	1
2023	Ten	13	13	80	0.0	2	3	1	7	0	0
Totale		66	27	245	0.0	6	6	7	22	2	- 1

0.0



#### Hooker's Career Postseason Statistics:

Year	Team	GP	GS	Tackle	Sack	QBP	TFL	Int	PD	FF	FR
2019	Ten	3	0	3	0.0	0	0	0	0	0	0
2020	Ten	1	0	0	0.0	0	0	0	0	0	0
2021	Ten	1	1	7	0.0	0	0	1	2	0	0
<b>Totals</b>		5	1	10	0.0	0	0	1	2	0	0

Hooker's Regular Season Single-Game Highs:

Tackles - 12 at L.A. Rams (11/7/21)

Interceptions - 1 (Seven times, last at New Orleans, 9/10/23)

Passes Defensed - 2 (Three times, last vs. Indianapolis, 12/3/23)

Hooker's Playoff Single-Game Highs:

**Tackles -** 7 vs. Cincinnati (1/22/22) **Interceptions -** 1 vs. Cincinnati (1/22/22)

Passes Defensed - 2 vs. Cincinnati (1/22/22)



# TITANS SPECIALISTS

# PUNTERS

PUI	PUNTERS									
No.	Name	Ht	Wt	Exp	College					
4	Stonehouse, Ryan	5-10	193	3	Colorado State					
17	Zentner, Ty	6-2	199	2	Kansas State					
KICKERS										
No.	Name	Ht	Wt	Exp	College					
6	Folk, Nick	6-1	225	17	Arizona					
47	Narveson, Brayden	5-11	215	R	North Carolina State					
LON	NG SNAPPERS									
No.	Name	Ht	Wt	Exp	College					
46	Cox, Morgan	6-4	233	15	Tennessee					

# #46 • LS MORGAN COX

6-4, 233, 15th Year/4th with Titans, Tennessee Click for complete bio

Long snapper **Morgan Cox** is in his 15th NFL season and his fourth campaign with the Titans in 2024. He was signed by the Titans as an unrestricted free agent on March 19, 2021.

In 2023, Cox handled all of the team's long snapping duties for the third consecutive season. With 51 consecutive games played in his first three

seasons with the Titans, he finished the 2023 campaign with the longest active streak of games played for the team. His efforts helped kicker **Nick Folk** lead the NFL in field goal accuracy (96.7 percent) and helped punter **Ryan Stonehouse** lead the NFL for a second consecutive season in gross punting average (53.1). He was also a finalist in 2023 for the NFL's Bart Starr Award.

In 2022, Cox was named to his fifth career Pro Bowl. He has more Pro Bowl appearances than any other player at his position since the league began naming long snappers to the Pro Bowl in 2004.

His steady play in 2022 helped Stonehouse, a rookie, lead the league and set a new NFL record with a 53.1-yard gross punting average. Stonehouse also finished fourth in the NFL and set a rookie record with a 44.0-yard net average. Meanwhile, kicker **Randy Bullock** made 17 of 20 field goals (85.0 percent) and made all 28 extra point attempts.

In 2021, Cox handled all of the team's long snapping duties in 17 regular season games and one postseason game. He helped Bullock finish ninth in franchise history with 120 points in a single season, including three game-winning field goals (Sept. 19 at Seattle, Oct. 31 at Indianapolis and Dec. 23 against San Francisco). He also snapped for punter **Brett Kern**, who had the league's third-best ratio of punts inside the 20 to touchbacks (18:1).





Int



In his first 11 seasons, Cox appeared in 165 regular season games for the Baltimore Ravens, serving as the team's primary long snapper after entering the NFL as an undrafted free agent in 2010. He was selected to four Pro Bowls and was a part of five playoff teams in Baltimore, totaling 10 postseason games played.

In 2020, he earned his fourth career Pro Bowl selection. He helped kicker **Justin Tucker** record his fifth consecutive season with at least 130 points, tying the NFL record of consecutive seasons with 130-plus points. Tucker connected on 26 of 29 field goals (89.7 percent) and was 52 of 53 on extra points (98.1 percent). Cox also snapped on all 51 of **Sam Koch's** 51 punts, as Koch was the NFL's only punter to place at least 20 punts (22) inside in the 20-yard line and have no more than one touchback.

A native of Collierville, Tenn., Cox played 38 games in three seasons (2007-09) as the primary long snapper at the University of Tennessee.

#### Cox's 2024 Preseason Statistics:

Year	leam	GP	GS	SpT Tackles
2024	Ten	2	0	0

#### Cox's Career Regular Season Statistics:

Year	Team	GP	GS	SpT Tackles
2010	Bal	15	0	1
2011	Bal	16	0	0
2012	Bal	16	0	2
2013	Bal	16	0	2
2014	Bal	7	0	0
2015	Bal	16	0	0
2016	Bal	16	0	2
2017	Bal	16	0	1
2018	Bal	16	0	1
2019	Bal	16	0	0
2020	Bal	15	0	2
2021	Ten	17	0	1
2022	Ten	17	0	1
2023	Ten	17	0	1
2024	Ten	0	0	0
NFL Totals		216	0	14

#### Cox's Career Postseason Statistics:

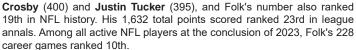
Year	Team	GP	GS	SpT Tackles
2011	Bal	2	0	0
2012	Bal	4	0	0
2018	Bal	1	0	0
2019	Bal	1	0	0
2020	Bal	2	0	0
2021	Ten	1	0	0
Playof	f Totals	11	0	0

# #6 • K NICK FOLK

# 6-1, 225, 17th Year/2nd with Titans, Arizona Click for complete bio

Kicker **Nick Folk** is in his 17th NFL season and his second campaign with the Titans in 2024. He was acquired by the Titans in a trade with the New England Patriots on Aug. 29, 2023.

At the conclusion of the 2023 season, Folk's 382 career field goals ranked fourth among all active kickers behind only **Matt Prater** (401), **Mason** 



Through 2023, Folk carried an all-time NFL-record streak of 78 consecutive field goals from under 40 yards—a streak going back to 2017. Tucker previously owned the record with 70 straight under-40-yarders from 2016 to 2020.

In his first season in Tennessee, Folk appeared in all 17 games and made 29 field goals on 30 attempts. His career-best 96.7 percent accuracy on field goals led the NFL and tied for the 14th-best single-season mark in NFL history. It also established a new franchise record for a single season, breaking the record of 92.3 percent by Al Del Greco (1998) and Rob Bironas (2010). Folk's initial season with the Titans also included 28 extra points on 30 attempts. His 115 total points tied for the 13th-best single-season total in franchise history.

In his first 15 NFL seasons prior to joining the Titans, Folk spent time with the Dallas Cowboys (2007-09), New York Jets (2010-2016), Tampa Bay Buccaneers (2017) and Patriots (2019-22). During that time, he connected on 82.9 percent (353 of 426) of his field goal attempts and 96.8 percent of his extra point attempts (458 of 473). He had 10 seasons with at least 100 points, including a league-leading 150 points in 2021 with the Patriots. He registered 11 game-winning field goals in the regular season and one in postseason play.

Over his four years with New England, Folk made 108 of his 121 field goal attempts (89.3 percent) in 57 games. He departed the Patriots in fifth place on the New England all-time field goal list and tied for seventh place on the franchise's all-time scoring list with 440 total points.

In 2022, he played in all 17 games for New England and totaled 128 points on 32-of-37 field goal attempts. He was also 32-of-35 on extra points. Folk became one of six all-time NFL players to have at least five seasons with 30 field goals, joining Tucker (eight), **Stephen Gostkowski** (five), **Robbie Gould** (five), **John Carney** (five) and **David Akers** (five).

Folk established the NFL record for consecutive field goals made under 50 yards with a streak of 64 such kicks from Oct. 5, 2017 to Oct. 16, 2022. He broke the record (56 consecutive) set by **Ryan Succop** of the Titans from 2014 to 2017.

While with the Patriots, he also set the franchise mark for consecutive field goals made (36) during a streak that spanned from 2020 to 2021 and posted the third-highest field goal percentage for a season by a Patriot in 2020 (92.9).

Folk entered the NFL as a sixth-round selection by the Dallas in the 2007 NFL Draft. As a rookie for the Cowboys, he earned a Pro Bowl selection and all-rookie honors.

A native of Sherman Oaks, Calif., Folk attended the University of Arizona, where he earned All-PAC 10 accolades in his final season.

#### Folk's 2024 Preseason Statistics:

Year	Team	GP	FGM	FGA	Pct	Lg	XPM	XPA	Pts	
2024	Ten	2	0	1	0.0	-	3	3	3	



Folk's	Career	Regular	Season	Statis	tics:
Year	Team	GP	FGM	FGA	Pct

Year	Team	GP	FGM	FGA	Pct	Lg	XPM	XPA	Pts
2007	Dal	16	26	31	83.9	53	53	53	131
2008	Dal	16	20	22	90.9	52	42	42	102
2009	Dal	14	18	28	64.3	51	36	36	90
2010	NYJ	16	30	39	76.9	56	37	37	127
2011	NYJ	16	19	25	76.0	51	44	44	101
2012	NYJ	16	21	27	77.8	54	30	30	93
2013	NYJ	16	33	36	91.7	54	27	27	126
2014	NYJ	16	32	39	82.1	55	23	23	119
2015	NYJ	8	13	16	81.3	55	19	19	58
2016	NYJ	16	27	31	87.1	51	24	26	105
2017	TB	4	6	11	54.5	50	7	9	25
2019	NE	7	14	17	82.4	51	12	12	54
2020	NE	16	26	28	92.9	51	30	33	108
2021	NE	17	36	39	92.3	53	42	47	150
2022	NE	17	32	37	86.5	54	32	35	128
2023	Ten	17	29	30	96.7	53	28	30	115
2024	Ten	0	0	0	-	-	0	0	0
NFL T	otals	228	382	456	83.8	56	486	503	1,632

#### Folk's Career Postseason Statistics:

Year	Team	GP	FGM	FGA	Pct	Lg	XPM	XPA	Pts
2007	Dal	1	1	1	100.0	34	2	2	5
2010	NYJ	3	2	3	66.7	42	8	8	14
2019	NE	1	2	2	100.0	36	1	1	7
2021	NE	1	1	1	100.0	44	2	2	5
Playo	ff Totals	6	6	7	85.7	44	13	13	31

#### Folk's Regular Season Single-Game Highs:

Field Goals Made - 5 (six times, last at New Orleans, 9/10/23)

Field Goal Attempts - 6 vs. Tennessee (11/28/21)

Longest Field Goal - 56 at Denver (10/17/10)

PATs Made - 6 (five times, last vs. Cleveland, 11/14/21)

**PATs Attempted -** 7 vs. N.Y. Jets (10/24/21)

Points - 18 vs. Tennessee (11/28/21)

#### Folk's Playoff Single-Game Highs:


Field Goals Made - 2 vs. Tennessee (1/4/20)

Field Goal Attempts - 2 vs. Tennessee (1/4/20)

Longest Field Goal - 44 at Buffalo (1/15/22)

PATs Made - 4 at New England (1/16/11)
PATs Attempted - 4 at New England (1/16/11)

Points - 6 vs. Tennessee (1/4/20)



# FIELD GOAL LEADERS, ACTIVE PLAYERS

Among all active NFL kickers (finished 2023 on an active roster, practice squad or reserve list), **Nick Folk** ranks fourth in career field goals. Only Arizona's **Matt Prater**, the New York Giants' **Mason Crosby** and Baltimore's **Justin Tucker** have more.

Through 2023, Folk's 382 career field goals ranked 19th in NFL history.

#### Most field goals among active NFL players:

Kick	cer	Current Team	Career FGs
1.	Matt Prater	Arizona Cardinals	401
2.	Mason Crosby	New York Giants	400
3.	Justin Tucker	Baltimore Ravens	395
4.	Nick Folk	Tennessee Titans	382
5.	Greg Zuerlein	New York Jets	329
6.	Graham Gano	New York Giants	324
7.	Brandon McManus	Jacksonville Jaguars	253
8.	Chris Boswell	Pittsburgh Steelers	231
9.	Jason Myers	Seattle Seahawks	230
10.	Dustin Hopkins	Cleveland Browns	223

# **FIELD GOAL ACCURACY IN 2023**

In his first season in Tennessee, kicker **Nick Folk** made 29 of his 30 field goal attempts. His 96.7 percent accuracy led the NFL. Folk's percentage qualified as the best of his career and tied for the 13th-best single-season mark in NFL history among qualifiers.

#### NFL field goal percentage leaders in 2023:

			Fi	ield Goals .	
Pla	yer	Team	Made	Attempts	Pct
1.	Nick Folk	Tennessee Titans	29	30	96.7%
2.	Ka'imi Fairbairn	Houston Texans	27	28	96.4%
3.	Brandon Aubrey	Dallas Cowboys	36	38	94.7%
4.	Harrison Butker	Kansas City Chiefs	33	35	94.3%
5.	Cameron Dicker	Los Angeles Chargers	31	33	93.9%
6.	Jake Elliott	Philadelphia Eagles	30	32	93.8%
7.	Chris Boswell	Pittsburgh Steelers	29	31	93.5%
	Chase McLaughlin	Tampa Bay Buccaneers	29	31	93.5%
9.	Cairo Santos	Chicago Bears	35	38	92.1%
	Greg Zuerlein	New York Jets	35	38	92.1%

# FRANCHISE RECORD, FG PERCENTAGE

In 2023, **Nick Folk** set the franchise record for single-season field goal accuracy, connecting on 29 of his 30 attempts for a rate of 96.7 percent.

Al Del Greco established the previous club benchmark in 1998 with 36 successful field goals on 39 attempts for a rate of 92.3 percent. In 2010, Rob Bironas matched Del Greco's mark by making 24 of his 26 attempts.

# Highest field goal percentage in a season, franchise history:

Pla	yer	Season	Made	Attempts	FG Pct
1.	Nick Folk	2023	29	30	96.7
2.	Al Del Greco	1998	36	39	92.3
	Rob Bironas	2010	24	26	92.3
4.	Ryan Succop	2016	22	24	91.7
5.	Rob Bironas	2011	29	32	90.6
6.	Rob Bironas	2007	35	39	89.7
7.	Rob Bironas	2008	29	33	87.9
8.	Ryan Succop	2015	14	16	87.5
9.	Gary Anderson	2003	27	31	87.1
	Al Del Greco	1995	27	31	87.1







# CONSECUTIVE FGs, FRANCHISE HISTORY

After joining the Titans in a trade on Aug. 29, 2023, **Nick Folk** made his first 20 field goals he attempted before his first miss from 51 yards at Tampa Bay on Nov. 12, 2023. His 20 straight field goals tied for the longest streak in franchise history. **Al Del Greco** established the benchmark from 1998 to 1999, and **Rob Bironas** later matched the record on three different occasions.

Folk's 20 consecutive field goals made to start a season are the most in franchise history.

#### Most consecutive field goals made, franchise history:

			Consecutive
Play	yer	Dates	Field Goals
1.	Nick Folk	Sept. 10, 2023-Nov. 12, 2023	20
	Rob Bironas	Nov. 27, 2011-Sept. 23, 2012	20
	Rob Bironas	Oct. 3, 2010-Jan. 2, 2011	20
	Rob Bironas	Dec. 16, 2007-Oct. 27, 2008	20
	Al Del Greco	Nov. 15, 1998-Sept. 19, 1999	20
6.	Ryan Succop	Oct. 23, 2016-Sept. 10, 2017	19
	Rob Bironas	Oct. 14, 2007-Nov. 25, 2007	19
8.	Al Del Greco	Oct. 29, 1995-Sept. 1, 1996	18
9.	Ryan Succop	Sept. 17, 2017-Oct. 22, 2017	16
10.	Ryan Succop	Dec. 14, 2014-Nov. 8, 2015	15

<sup>\*</sup> Franchise record for consecutive field goals made to start a season

# **CONSECUTIVE FGs FROM UNDER 40 YARDS**

Titans kicker **Nick Folk** has continued a streak that began six years ago by making more than 70 field goals from under 40 yards. His last miss in that range was a 31-yarder against New England on Oct. 5, 2017, when he played for the Tampa Bay Buccaneers.

On Nov. 2 at Pittsburgh, Folk broke the NFL record for most consecutive field goals made from under 40 yards. Baltimore's **Justin Tucker** previously owned the record with 70 straight under-40-yarders from 2016 to 2020.

#### Most consecutive field goals made from under 40 yards, NFL history:

Field Cools

			Field Goals	
Player		Seasons Under 40 Yards		
1.	Nick Folk	2017-2023	78	active streak
2.	Justin Tucker	2016-2020	70	
3.	Shayne Graham	2009–2015	67	

# **FIVE SEASONS WITH 30 FIELD GOALS**

As a member of the Patriots in 2022, Titans kicker **Nick Folk** became one of six NFL players to have at least five seasons with 30 field goals.

#### Most NFL seasons with 30 or more field goals:

Play	er	Seasons	_
1.	Justin Tucker	9	
2.	Nick Folk	5	
	Stephen Gostkowski	5	
	Robbie Gould	5	
	John Carney	5	
	David Akers	5	
7.	(eight tied)	4	

# **CONSECUTIVE FGs, NFL HISTORY**

From 2020 to 2021, Nick Folk made 36 consecutive field goals as a member of the New England Patriots. Through the 2023 campaign, Folk's streak was tied for the sixth-longest such streak in NFL history.

#### Most consecutive field goals in NFL history (through 2023):

Play	er	Team	Season(s)	Consecutive Field Goals
1.	Adam Vinatieri	Indianapolis	2015-2016	44
2.	Mike Vanderjagt	Indianapolis	2002-2004	42
3.	Gary Anderson	San Francisco/Minnesota	1997-1998	40
4.	Graham Gano	New York Giants	2020-2021	37
	Jason Myers	Seattle	2019–2021	37
6.	Nick Folk	New England	2020-2021	36
	Matt Stover	Baltimore	2005-2006	36
8.	Brandon Aubrey	Dallas	2023	35
	Justin Tucker	Baltimore	2015-2016	35
	Adam Vinatieri	Indianapolis	2013–2014	35

# **#4 • P RYAN STONEHOUSE**

5-10, 193, 3rd Year/3rd with Titans, Colorado State Click for complete bio

Punter **Ryan Stonehouse** is in his third NFL season in 2024. He was signed by the Titans as a rookie free agent on May 13, 2022.

In only two NFL seasons, Stonehouse recorded the top two single-season gross punting averages in NFL history, and he also recorded two of the top three single-season net averages in franchise

history. He became the first punter in NFL annals to lead the league in gross punting average in each of his first two seasons.

In 2023, he appeared in the first 12 games of the season before missing the final five contests on injured reserve. Despite his missed time, he averaged a league-high 53.06 yards per punt, grossing 2,812 yards on 53 attempts. The average qualified as the second-highest figure in NFL history behind his own record-setting 53.10 yards per punt as a rookie in 2022. He also finished sixth in the NFL with a 43.87-yard net punting average, which ranked third in franchise history.

In 2022, Stonehouse finished the season with a gross average of 53.10 yards per punt on 90 total punts (4,779 total yards). In doing so, he broke **Sammy Baugh's** single-season NFL record of 51.40 yards per punt, which was established in 1940 and was never matched among qualifiers (2.5 punts per team game) until Stonehouse's rookie campaign. Stonehouse's mark also surpassed **Brett Kern's** franchise record of 49.7 yards per punt in 2017.

With a net punting average of 44.0 yards per punt in 2022, Stonehouse also established a new NFL record for the highest net average by a rookie punter. He broke the record set by Indianapolis' **Rigoberto Sanchez**, who averaged 42.64 net yards per punt as a rookie in 2017. Stonehouse finished fourth in the NFL in net punting behind veterans **Tommy Townsend** (45.6),





**Michael Dickson** (44.5) and **Johnny Hekker** (44.1). In franchise history, his net average ranked second for a single season, trailing only Kern's 44.6 net average in 2017.

Stonehouse's 90 punts in 2022 made up the NFL's second-highest total. Only Denver's **Corliss Waitman** (96) had more. The 90 punts by Stonehouse tied **Craig Hentrich's** 1999 number for the fourth-highest total in team annals behind **Rich Camarillo** (96 punts in 1994) and **Cliff Parsley** (93 in 1979; 91 in 1978).

Stonehouse appeared in 53 games over five seasons at Colorado State (2017-21) and set an NCAA career record with a 47.8-yard gross punting average. His career totals included 244 punts for 11,656 yards with 91 punts inside the 20. He totaled 106 punts of 50-plus yards and became the first player in Colorado State history to log 11,000 punting yards in a career.

During his final college season in 2021, Stonehouse appeared in 12 games and averaged 50.9 yards per attempt on 58 punts, including a careerlong 81-yard punt. He placed 27 punts inside the 20-yard line and totaled 32 punts of 50-plus yards en route to being named a second-team All-Mountain West selection and a Ray Guy Award semifinalist.

He is a native of La Verne, Calif.

#### Stonehouse's 2024 Preseason Statistics:

Year	Team	GP	No	Yds	Avg	TB	In20	Lg	Blk	Net
2024	Ten	0	0	0	-	0	0	-	0	-

#### Stonehouse's Career Regular Season Statistics:

Year	leam	GP	No	Yds	Avg	TB	In20	Lg	Blk	Net
2022	Ten	17	90	4,779	53.1	9	30	74	0	44.0
2023	Ten	12	53	2,812	53.1	10	28	74	1	43.8
2024	Ten	0	0	0	-	0	0	-	0	
Totals		29	143	7,591	53.1	19	58	74	1	44.0

## Stonehouse's Regular Season Single-Game Highs:

Punts - 8 (Four times, last vs. Atlanta, 10/29/23)

Gross Avg. - 61.2 vs. L.A. Chargers (9/17/23)

Net Avg. - 48.5 at Jacksonville (11/19/23)

Long Punt - 74 (Twice, last at Cleveland, 9/24/23)

In20 - 6 vs. Atlanta (10/29/23)



# **NFL RECORD: SINGLE-SEASON AVERAGE**

In 1940, Washington's **Sammy Baugh** punted 35 times for 1,799 yards, averaging 51.40 yards per punt. Eighty-two seasons later, the mark still stood as the best qualifying single-season punting average in NFL history, until Titans rookie punter **Ryan Stonehouse** broke the record in 2022.

Stonehouse, an undrafted rookie from Colorado State University, averaged 53.10 yards per attempt on 90 total punts—1.70 yards per punt ahead of Baugh's number.

Then, in his second season, Stonehouse averaged an NFL-high 53.06 yards per punt. His 53 attempts (2,812 yards) qualified him for the single-season charts, and as a result, he owns the top two numbers of all-time in his first two NFL seasons.

Prior to Stonehouse's rookie campaign, Baugh's mark was one of the NFL's longest-held records. In the 2022 NFL Record & Fact Book, only three single-season individual records predated Baugh's punting mark, and all three of those were later tied: most safeties in a season (two by Green Bay's **Tom Nash** in 1932 and subsequently tied 18 times), most fumbles returned for a touchdown in a season (two by Boston's **Harold McPhail** in 1934 and tied 44 times), and most opponent fumbles returned for a touchdown in a season (two by McPhail in 1934 and tied 41 times).

To qualify for the single-season average record, a punter needs a minimum of 2.5 attempts per team game.

Highest single-season punting average (gross average) in NFL history (minimum 2.5 punts per team game):

						Punting
Play	/er	Team	Season	Punts	Yards	<b>Average</b>
1.	Ryan Stonehouse	Tennessee	2022	90	4,779	53.10
2.	Ryan Stonehouse	Tennessee	2023	53	2,812	53.06
3.	Bryan Anger	Dallas	2023	44	2,262	51.41
4.	Sammy Baugh	Washington	1940	35	1,799	51.40
5.	Shane Lechler	Oakland	2009	96	4,909	51.14
6.	Andy Lee	San Francisco	2011	78	3,970	50.90
7.	Corey Bojorquez	Buffalo	2020	41	2,082	50.78
8.	Shane Lechler	Oakland	2011	78	3,960	50.77
9.	Blake Gillikin	Arizona	2023	51	2,580	50.59
10.	A.J. Cole	Las Vegas	2023	75	3,783	50.44

# **GROSS AVERAGE, 2022-2023**

Since he entered the NFL in 2022, Tennessee's **Ryan Stonehouse** has a higher gross punting average than every other NFL punter.

NFL gross punting average leaders from 2022 to 2023:

yer	<b>Current Team</b>	Gross Punt Avg.
Ryan Stonehouse	Tennessee Titans	53.1
AJ Cole	Las Vegas Raiders	49.8
Bryan Anger	Dallas Cowboys	49.6
Jake Camarda	Tampa Bay Buccaneer	rs 49.4
Michael Dickson	Seattle Seahawks	49.3
Ethan Evans	Los Angeles Rams	49.2
Corey Bojorquez	Cleveland Browns	49.0
Tommy Townsend	Kansas City Chiefs	48.6
Logan Cooke	Jacksonville Jaguars	48.4
Rigoberto Sanchez	Indianapolis Colts	48.3
	Ryan Stonehouse AJ Cole Bryan Anger Jake Camarda Michael Dickson Ethan Evans Corey Bojorquez Tommy Townsend Logan Cooke	Ryan Stonehouse AJ Cole Bryan Anger Jake Camarda Michael Dickson Ethan Evans Corey Bojorquez Tommy Townsend Logan Cooke  AJ Cole Las Vegas Raiders Dallas Cowboys Tampa Bay Buccanee Seattle Seahawks Los Angeles Rams Cleveland Browns Kansas City Chiefs Jacksonville Jaguars







# FRANCHISE SINGLE-SEASON LEADERS

As a rookie in 2022, **Ryan Stonehouse** set franchise and NFL records with a 53.10 gross punting average. His 44.03 net average ranked second in franchise history, while his 90 punts tied for the fourth-highest figure for the organization.

Highest gross punting average in a season, franchise history:

Play	yer	Season	Gross Average	
1.	Ryan Stonehouse	2022	53.10	
2.	Ryan Stonehouse	2023	53.06	
3.	Brett Kern	2017	49.71	
4.	Brett Kern	2012	47.59	
5.	Brett Kern	2015	47.44	
6.	Craig Hentrich	1998	47.22	
7.	Brett Kern	2019	47.08	
8.	Brett Kern	2018	47.07	
9.	Greg Montgomery	1992	46.92	
10.	Brett Kern	2014	46.80	

Highest net punting average in a season, franchise history:

Play	yer	Season	Net Average	
1.	Brett Kern	2017	44.56	
2.	Ryan Stonehouse	2022	44.03	
3.	Ryan Stonehouse	2023	43.87	
3.	Brett Kern	2019	43.12	
4.	Brett Kern	2018	41.69	
5.	Brett Kern	2014	40.76	
6.	Brett Kern	2021	40.43	
7.	Brett Kern	2012	40.36	
8.	Brett Kern	2015	40.34	
9.	Brett Kern	2013	39.70	
10.	Brett Kern	2011	39.37	

Most punts in a season, franchise history:

Play	yer	Season	Punt	
1.	Rich Camarillo	1994	96	
2.	Cliff Parsley	1979	93	
3.	Cliff Parsley	1978	91	
4.	Ryan Stonehouse	2022	90	
	Craig Hentrich	1999	90	
6.	Craig Hentrich	2006	88	
	John James	1984	88	
	Lee Johnson	1986	88	
	Brett Kern	2015	88	
	Brett Kern	2014	88	

# 2023 NFL PUNTING LEADERS

In 2023, Titans punter **Ryan Stonehouse** led the NFL in punting average. He became the first player in history to lead the NFL in gross punting average in each of his first two NFL seasons.

Stonehouse also ranked sixth in the NFL in 2023 with a 43.9-yard net punting average.

NFL gross punting average leaders in 2023:

Player		Team	Gross Punt Avg.		
1.	Ryan Stonehouse	Tennessee Titans	53.06		
2.	Matt Haack	Cleveland Browns	51.67		
3.	Bryan Anger	Dallas Cowboys	51.41		
4.	Blake Gillikin	Arizona Cardinals	50.59		
5.	AJ Cole	Las Vegas Raiders	50.44		
6.	Jake Camarda	Tampa Bay Buccanee	rs 50.05		
	Michael Dickson	Seattle Seahawks	50.05		
8.	Braden Mann	Philadelphia Eagles	49.77		
9.	Corey Bojorquez	Cleveland Browns	49.36		
10.	Ethan Evans	Los Angeles Rams	49.22		

# **NFL ROOKIE RECORD: NET AVERAGE**

In addition to the NFL single-season gross punting average record he set in 2022, Titans punter **Ryan Stonehouse** also established a new record for net punting average in a season by a rookie. His 44.03 net yards per attempt exceeded the previous record of 42.64 yards, set by Indianapolis Colts rookie punter **Rigoberto Sanchez** in 2017.

Highest net punting average by a rookie, NFL history:

Player		Team	Season	Net Avg	
1.	Ryan Stonehouse	Tennessee Titans	2022	44.03	
2.	Rigoberto Sanchez	Indianapolis Colts	2017	42.64	
3.	Michael Dickson	Seattle Seahawks	2018	42.47	
4.	Jamie Gillan	Cleveland Browns	2019	41.59	

# SINGLE-GAME GROSS AVERAGE, TEAM HISTORY

Against the Los Angeles Chargers on Sept. 17, 2023, **Ryan Stonehouse** established a new franchise single-game record with a gross average of 61.2 yards per punt (minimum four punts to qualify), totaling 306 yards on five punts. It topped **Brett Kern's** previous franchise record of 60.5 yards, set on Oct. 25, 2020 against Pittsburgh.

In only his second season, Stonehouse has recorded six of the franchise's top 12 single-game gross punting averages (minimum four punts).

Highest single-game gross punting average, franchise history (min. 4 punts):

					Gross
Play	/er	Date	Opponent	Punts	Avg
1.	Ryan Stonehouse	9/17/23	L.A. Chargers	5	61.2
2.	Brett Kern	10/25/20	Pittsburgh	4	60.5
3.	Greg Montgomery	12/27/92	Buffalo	5	59.2
4.	Greg Montgomery	9/19/93	at San Diego	5	57.6
5.	Craig Hentrich	11/4/01	Jacksonville	4	57.5
6.	Ryan Stonehouse	12/4/22	at Philadelphia	7	57.3
7.	Ryan Stonehouse	9/11/22	N.Y. Giants	6	57.0
8.	Ryan Stonehouse	11/12/23	at Tampa Bay	4	56.8
	Brett Kern	9/24/17	Seattle	6	56.8
10.	Brett Kern	11/12/17	Cincinnati	6	56.5
11.	Ryan Stonehouse	12/18/22	at L.A. Chargers	7	56.0
12.	Ryan Stonehouse	9/19/22	at Buffalo	6	55.5





# **2022 NFL PUNTING LEADERS**

Despite being a rookie, Titans punter **Ryan Stonehouse** led the NFL in punting average in 2022 and ranked fourth among the leaders in net punting average. He maintained his gross and net averages despite being ranked second in the NFL with 90 total punts. Only Denver's **Corliss Waitman** (96) had more punts than Stonehouse in 2022.

NFL gross punting average leaders in 2022:

Play	yer	Team	Gross Punt Avg.		
1.	Ryan Stonehouse	Tennessee Titans	53.10		
2.	Tommy Townsend	Kansas City Chiefs	50.42		
3.	Logan Cooke	Jacksonville Jaguars	49.34		
4.	AJ Cole	Las Vegas Raiders	48.88		
5.	Jake Camarda	Tampa Bay Buccanee	rs 48.85		
6.	Jack Fox	Detroit Lions	48.56		
7.	Corey Bojorquez	Cleveland Browns	48.51		
8.	Michael Dickson	Seattle Seahawks	48.47		
9.	Johnny Hekker	Carolina Panthers	48.46		
10.	Bryan Anger	Dallas Cowboys	48.40		

#### NFL net punting average leaders in 2022:

Play	yer	Team I	Net Punt Avg.
1.	Tommy Townsend	Kansas City Chiefs	45.58
2.	Michael Dickson	Seattle Seahawks	44.42
3.	Johnny Hekker	Carolina Panthers	44.12
4.	Ryan Stonehouse	Tennessee Titans	44.03
5.	AJ Cole	Las Vegas Raiders	43.90
6.	Logan Cooke	Jacksonville Jaguars	43.78
7.	Tress Way	Washington Commande	rs 42.89
8.	Bryan Anger	Dallas Cowboys	42.84
9.	Cameron Johnston	Houston Texans	42.59
10.	Drue Chrisman	Cincinnati Bengals	42.57

# **TITANS PODCAST**



# The OTP: Official Titans Podcast

Sponsored by Farm Bureau Health Plans

Wednesdays year-round at 8pm at www.tennesseetitans.com, the Titans YouTube channel and wherever you get your podcasts.

With the 2024 football campaign, The OTP is now its seventh season. Hosted by Amie Wells and Mike Keith, The OTP features appearances by current Titans, Titans legends, members of the front office, national media, local celebrities, Jim Wyatt, and Titans Radio's Rhett Bryan, Ramon Foster and Dave McGinnis. A new OTP posts every Wednesday at 8 p.m. CT, but special episodes drop frequently, particularly around the NFL Combine, the NFL Draft, the Titans off-season program and training camp.

# TITANS TV PROGRAMMING



# **Titans All Access**

Airs locally on Nashville's FOX 17 on Friday nights at 10:35 p.m. It also airs Saturdays in Nashville on MyTV 30 at 11:00 a.m.

Titans All Access has affiliates in Chattanooga (FOX 17, MYTV 30, CW 58), Knoxville (CBS 8, MYTV 2), Memphis (CBS 3), Jackson (E+ TV6), Huntsville (CBS 19) and Paducah (WDKA).

You can also watch all previous episodes on the Titans App, TennesseeTitans.com and the Titans YouTube channel.



# **Titans Gameday**

Titans Gameday airs live Sundays at 10:30 a.m. CT on WSMV.

Mike Keith, Dave McGinnis and Jim Wyatt join WSMV's Chris Harris and Lauren Walsh for Season 3 of the Titans first-ever live Sunday morning show.



**Titans Football with Brian Callahan** 

Titans Football with Brian Callahan airs Tuesdays 6:30-7 p.m. CT on WKRN.

Titans head coach Brian Callahan joins Mike Keith to break down Titans game tape, to look at the big plays from the most recent game, to examine the most important issues around the NFL and to introduce fans to Titans players, coaches and staff.





# **TITANS RADIO**



Titans Radio brings football to fans across the Mid-South in one of the NFL's largest radio networks, including Nashville flagship 104.5 The Zone. Play-by-play announcer **Mike Keith** connection with pro football across the Mid-South dates back to 1996, a year before the Oilers arrived in Tennessee, and he became the "Voice of the Titans" in 1999. Former Titans assistant coach and NFL head coach **Dave McGinnis** began serving as Titans Radio's color analyst in 2017, while Titans Radio gameday host **Rhett Bryan's** involvement with the broadcast dates back to 1997. **Amie Wells** has been a part of the broadcast since 2018, and former Tennessee Volunteer and NFL offensive lineman **Ramon Foster** joined the Titans Radio crew in 2023.

#### TITANS RADIO WEEKLY PROGRAMMING

#### Monday:

"The Brian Callahan Show" | 6-7 p.m. | Titans Radio/104.5 The Zone

#### Tuesday:

"Mac Talk" with Dave McGinnis & Rhett Bryan | 6-7 p.m. | 104.5 The Zone

#### Wednesday:

"Titans Tonight" with Keith Bulluck | 6-7 p.m. | Titans Radio/104.5 The Zone

#### Sunday (Noon Kickoff):

"Countdown to Kickoff" | 10-11 a.m. | 104.5 The Zone

"Titans Countdown" | 11 a.m.-12 p.m. | Titans Radio/104.5 The Zone

"Titans Talkback" | 3-5 p.m. | 104.5 The Zone

# TITANS RADIO AFFILIATES

WGFX	FM	104.5
WRJB	FM	95.9
WGOW	FM	102.3
	AM	1150
WKFN	AM	540
	FM	104.1
WCLE	FM	104.1
WKOM	FM	101.7
WKXD	FM	106.9
WAKM	AM	950
WIKQ	FM	103.1
WZDQ	FM	102.3
WOKI	FM	98.7
WANT	FM	98.9
WCOR	AM	1490
WJJM	FM	94.3
WMSR	FM	107.9
	AM	1320
WKIM	FM	98.9
WCRK	FM	105.7
WGFX	FM	104.5
WZNG	FM	100.9
	AM	1400
	WRJB WGOW WKFN WCLE WKOM WKXD WAKM WIKQ WZDQ WOKI WANT WCOR WJJM WMSR WKIM WCRK WGFX	WRJB FM WGOW FM AM WKFN AM FM WCLE FM WKOM FM WKXD FM WKXD FM WAKM AM WIKQ FM WZDQ FM WOKI FM WOKI FM WOOR AM WJJM FM WMSR FM WKIM FM WKIM FM WCRK FM WGFX FM WZNG FM

<u>lennessee</u>			
Tri-Cities	WXSM	AM	640
Union City	WQAK	FM	105.7
Waverly	WQMV	FM	93.5
		AM	1060
Winchester	WCDT	AM	1340
Alabama			
Birmingham	WJOX	FM	94.5
Bridgeport	WJTW	AM	1480
Florence	WQLT	FM	107.3
Huntsville	WUMP	AM	730
		FM	103.9
Huntsville	WVNN	AM	770
		FM	92.5
Scottsboro	WWIC	AM	1050
Kentucky			
Benton	WCBL	AM	1290
Cadiz	WKDZ	FM	106.5
Columbia	WAIN	FM	101.9
		AM	1270
Henderson	WSON	AM	860
		FM	96.5

# CONTACT INFORMATION

Titans Practice Facility/Training Camp Site: Ascension Saint Thomas Sports Park 460 Great Circle Road Nashville, TN 37228

Nissan Stadium: One Titans Way Nashville, TN 37213

Media Resources:

www.TennesseeTitans.com/media

#### Phone:

(615) 565-4000 (main)

(615) 565-4100 (media relations)

(615) 565-4200 (ticket office)

#### **Titans Communications:**

Kate Guerra

Vice President of Communications & Corporate Affairs

Kate.Guerra@titans.nfl.com

Robbie Bohren

Vice President of Football Communications

Robbie.Bohren@titans.NFL.com

Jim Wyatt

Senior Writer/Editor

Jim.Wyatt@titans.nfl.com

**Dwight Spradlin** 

**Director of Football Communications** 

Dwight.Spradlin@titans.NFL.com

Jared Puffer

**Associate Director of Football Communications** 

Jared.Puffer@titans.NFL.com

**Kaylee Connors** 

**Coordinator of Football Communications** 

Kaylee.Connors@titans.nfl.com

**Travis McDaniel** 

**Football Communications Assistant** 

Travis.McDaniel@titans.nfl.com

Savanna Howie

Manager of Communications & Corporate Communications Savanna.Howie@titans.nfl.com







# NISSAN STADIUM GAMEDAY MEDIA INFORMATION

#### **MEDIA RELATIONS CONTACTS**

Titans Media Relations (Press Box Seats 1-7): (615) 565-4450

Robbie Bohren, Vice President, Football Communications

Dwight Spradlin, Director of Football Communications

Jared Puffer, Associate Director of Football Communications (Field Contact)

Kaylee Connors, Coordinator of Football Communications

Travis McDaniel, Football Communications Assistant (Media Will Call) Visiting Team Media Relations (Press Box Seats 29-32): (615) 565-4452

#### **DIRECTIONS TO NISSAN STADIUM**

FROM AIRPORT TO NISSAN STADIUM (APPROXIMATELY 15 MINUTES): Take I-40 West toward Nashville/Memphis to I-24 West (before downtown). Exit at James Robertson Parkway (Exit 48). Turn left at first light (Interstate Drive). Turn right on Woodland Street. Nissan Stadium will be on the left. Follow signs to parking lot ("M" lot on northwest corner/river side of stadium).

#### NISSAN STADIUM MEDIA WILL CALL/MEDIA ENTRANCE

The media will call window and media entrance are located in the northwest corner of Nissan Stadium near Gate 6. The media will call window opens three hours prior to kickoff.

#### FIELD MEDIA VESTS

All members of the media with field access during the game must wear a media vest. Still and video photographers will be issued tan vests, while team-affiliated photographers and videographers (scoreboard, social, coaches' shows, etc.) will be issued gray vests. Additionally, media with in-game field access will be issued an armband. All vests and armbands must be obtained prior to each game at the checkin table. Vest check-in is located on the third-floor landing near the press box. All vests must be returned at the conclusion of the game to Titans personnel or to the vest check-in table.

#### **NISSAN STADIUM PRESS BOX INTERNET ACCESS**

Wireless internet access is available free of charge in the Nissan Stadium press box. The login information will be available upon arrival in the press box. A limited number of ethernet lines also are available. Accessing the wireless network works the same in the Nissan Stadium press box as it does in most areas with free connectivity. Titans staff may be able to assist in a limited manner, but you should first contact your company's I.T. department with any questions.

#### FROM NISSAN STADIUM PRESS BOX TO INTERVIEW ROOMS

Take the press box elevator (Level 3) to field level (Level 1). The Titans interview room is immediately on the right. Turn left and continue straight along the concourse to reach the visiting team's interview room (white line).

#### POSTGAME POLICIES

Reporters with press box credentials will not be allowed on the field during pre-game activities or during the game itself. Press box credentials do NOT provide access to the field at the two-minute warning in the fourth quarter. Media will be allowed to gather in the Titans interview room to watch the end of the game or remain in the press box to make the short walk down to the field level at the conclusion of the game. Interviews with Titans players are not permitted on the field following the game. The press conference will begin approximately 10 minutes following the conclusion of the game and will be held in the interview room across from the Titans locker room. Key players also will be brought to the interview room. Simultaneously, the locker room will open to credentialed media members with a working function. The press conference audio will be played live over the press box speakers.

#### POSTGAME QUOTES

Quotes from each team's head coach and key players will be transcribed and distributed throughout the Nissan Stadium press box following the game. The quotes also will be available at <a href="www.TennesseeTitans.com/media">www.TennesseeTitans.com/media</a>.

#### **POOL REPORTS**

Pool reporters are assigned by the Pro Football Writers of America. Requests for pool reports with game officials must be made in advance through the home team's media relations. Interviews will be conducted virtually. Pool reports will be recorded, transcribed and then distributed in the press box.

#### **EXITING NISSAN STADIUM**

FROM NISSAN STADIUM PRESS BOX TO STADIUM EXIT: Cross the press box catwalk to the third floor lobby. Take the stairs or elevator one floor down to Level 2. Exit through the doors and walk right to get to the "M" lot.

FROM NISSAN STADIUM TO AIRPORT (APPROXIMATELY 15 MINUTES): Take I-24 East toward Chattanooga to I-40 East toward Knoxville. The airport is at Exit 216A.

# NISSAN STADIUM PARKING AND MEDIA ENTRANCE

The media will call window and media entrance are located in the northwest corner of Nissan Stadium near Gate 6. The media will call window opens three hours prior to kickoff. Photographers' vests can be picked up near the entrance to the press box on Level 3.







			2024 N	IFL SCHED	ULE			
Games grouped by	v start times and	listed alpha-	Was at Cin (Mon)	8:15p (ET)	ABC	Sunday, October 20,	2024	
betically by home			Trae at oiii (iiioii)	oop (=.)	, 0	NE at Jax (Wembley)		NFLN
				WEEK 4		Sea at Atl	1:00p (ET)	FOX
	WEEK 1		Thursday, Septem	ber 26, 2024		Ten at Buf	1:00p (ET)	CBS
Thursday, Septen	nber 05, 2024		Dal at NYG (Thu)	8:15p (ET)	Prime Video	Cin at Cle	1:00p (ET)	CBS
Bal at KC (Thu)	7:20p (CT)	NBC	Sunday, September	er 29, 2024		Hou at GB	12:00p (CT)	CBS
Friday, Septembe	er 06, 2024		NO at Atl	1:00p (ET)	FOX	Mia at Ind	1:00p (ET)	FOX
GB at Phi (Sao Pa	ulo) 9:15p (BRT)	Peacock	Cin at Car	1:00p (ET)	FOX	Det at Min	12:00p (CT)	FOX
Sunday, Septemb	per 08, 2024		LAR at Chi	12:00p (CT)	FOX	Phi at NYG	1:00p (ET)	FOX
Pit at Atl	1:00p (ET)	FOX	Min at GB	12:00p (CT)	CBS	LV at LAR	1:05p (PT)	CBS
Ari at Buf	1:00p (ET)	CBS	Jax at Hou	12:00p (CT)		Car at Was	4:05p (ET)	CBS
Ten at Chi	12:00p (CT)	FOX	Pit at Ind	1:00p (ET)	CBS	KC at SF	1:25p (PT)	FOX
NE at Cin	1:00p (ET)	CBS	Den at NYJ	1:00p (ET)	CBS	NYJ at Pit	8:20p (ET)	NBC*
Hou at Ind	1:00p (ET)	CBS	Phi at TB	1:00p (ET)	FOX	Monday, October 21		
Jax at Mia	1:00p (ET)	CBS	Was at Ari	1:05p (MT)	FOX	Bal at TB (Mon)	8:15p (ET)	ESPN
Car at NO	12:00p (CT)	FOX	NE at SF	1:05p (PT)	FOX	LAC at Ari (Mon)	6:00p (MT)	ESPN+
Min at NYG	1:00p (ET)	FOX	KC at LAC	1:25p (PT)	CBS	,	, ,	
LV at LAC	1:05p (PT)	CBS	Cle at LV	1:25p (PT)	CBS	W	IEEK 8	
Den at Sea	1:05p (PT)	CBS	Buf at Bal	8:20p (ET)	NBC	Thursday, October 2		
Dal at Cle	4:25p (ET)	FOX	Monday, Septemb	,	.120	Min at LAR (Thu)	5:15p (PT)	Prime Video
Was at TB	4:25p (ET)	FOX	Ten at Mia (Mon)	7:30p (ET)	ESPN	Sunday, October 27,	,	
LAR at Det	8:20p (ET)	NBC	Sea at Det (Mon)	8:15p (ET)	ABC	Bal at Cle	1:00p (ET)	CBS
Monday, Septemb	,		ood at Dot (Mon)	0.10p (L1)	7.20	Ten at Det	1:00p (ET)	FOX
NYJ at SF (Mon)	5:15p (PT)	ESPN/ABC				Ind at Hou	12:00p (CT)	CBS
()				WEEK 5		GB at Jax	1:00p (ET)	FOX
	WEEK 2		Thursday, Octobe			Ari at Mia	1:00p (ET)	FOX
Thursday, Septen			TB at Atl (Thu)	8:15p (ET)	Prime Video	NYJ at NE	1:00p (ET)	CBS
Buf at Mia (Thu)	8:15p (ET)	Prime Video	Sunday, October (	,	T TITLE VIGEO	Atl at TB	1:00p (ET)	FOX
Sunday, Septemb	,		NYJ vs Min (Totten		T) NFLN	Chi at Was	1:00p (ET)	CBS
LV at Bal	1:00p (ET)	CBS	Car at Chi	12:00p (CT)		NO at LAC	1:05p (ET)	FOX
LAC at Car	1:00p (ET)	CBS	Bal at Cin	,	CBS	Buf at Sea	,	FOX
NO at Dal	12:00p (CT)		Buf at Hou	1:00p (ET)		Phi at Cin	1:05p (PT)	CBS
TB at Det	1:00p (ET)	FOX		12:00p (CT)			4:25p (ET)	
Ind at GB	12:00p (CT)		Ind at Jax	1:00p (ET)	CBS	Car at Den	2:25p (MT)	CBS
Cle at Jax	1:00p (ET)	CBS	Mia at NE	1:00p (ET)	FOX	KC at LV	1:25p (PT)	CBS
SF at Min	12:00p (CT)		Cle at Was	1:00p (ET)	FOX	Dal at SF	5:20p (PT)	NBC*
Sea at NE	1:00p (ET)	FOX	LV at Den	2:05p (MT)	FOX	Monday, October 28		EODNI/ADO
NYJ at Ten	,		Ari at SF	1:05p (PT)	FOX	NYG at Pit (Mon)	8:15p (ET)	ESPN/ABC
NYG at Was	12:00p (CT)	FOX	GB at LAR	1:25p (PT)	CBS	14	(EEK 0	
	1:00p (ET)	FOX	NYG at Sea	1:25p (PT)	CBS		EEK 9	
LAR at Ari	1:05p (MT)		Dal at Pit	8:20p (ET)	NBC*	Thursday, October 3	,	Deles - Mala
Pit at Den	2:25p (MT)	CBS	Monday, October		FORM	Hou at NYJ (Thu)	,	Prime Video
Cin at KC	3:25p (CT)	CBS	NO at KC (Mon)	7:15p (CT)	ESPN	Sunday, November (	•	F0.V
Chi at Hou	7:20p (CT)	NBC		WEEK		Dal at Atl	1:00p (ET)	FOX
Monday, Septemb		ECDN	Thursday Ostaba	WEEK 6		Den at Bal	1:00p (ET)	CBS
Atl at Phi (Mon)	8:15p (ET)	ESPN	Thursday, Octobe	•	Drimo Vidos	Mia at Buf	1:00p (ET)	CBS
	WEEK 2		SF at Sea (Thu)	5:15p (PT)	Prime Video	NO at Car	1:00p (ET)	CBS
Thursday Cantan	WEEK 3		Sunday, October 1		\	LV at Cin	1:00p (ET)	FOX
Thursday, Septen		Drimo Vidos	Jax vs Chi (Tottenh			LAC at Cle	1:00p (ET)	CBS
NE at NYJ (Thu)	8:15p (ET)	Prime Video	Was at Bal	1:00p (ET)	CBS	Ind at Min	12:00p (CT)	CBS
Sunday, Septemb		FOV	Ari at GB	12:00p (CT)		Was at NYG	1:00p (ET)	FOX
NYG at Cle	1:00p (ET)	FOX	Hou at NE	1:00p (ET)	CBS	NE at Ten	12:00p (CT)	FOX
Chi at Ind	1:00p (ET)	CBS	TB at NO	12:00p (CT)		Chi at Ari	2:05p (MT)	CBS
Hou at Min	12:00p (CT)		Cle at Phi	1:00p (ET)	FOX	Det at GB	3:25p (CT)	FOX
Phi at NO	12:00p (CT)		Ind at Ten	12:00p (CT)		LAR at Sea	1:25p (PT)	FOX
LAC at Pit	1:00p (ET)	CBS	LAC at Den	2:05p (MT)	CBS	Jax at Phi	8:20p (ET)	NBC*
Den at TB	1:00p (ET)	FOX	Pit at LV	1:05p (PT)	CBS	Monday, November		
GB at Ten	12:00p (CT)		Atl at Car	4:25p (ET)	FOX	TB at KC (Mon)	7:15p (CT)	ESPN
Car at LV	1:05p (PT)	CBS	Det at Dal	3:25p (CT)	FOX			
Mia at Sea	1:05p (PT)	CBS	Cin at NYG	8:20p (ET)	NBC*		EEK 10	
Det at Ari	1:25p (MT)	FOX	Monday, October			Thursday, Novembe	r 07, 2024	
Bal at Dal	3:25p (CT)	FOX	Buf at NYJ (Mon)	8:15p (ET)	ESPN	Cin at Bal (Thu)	8:15p (ET)	Prime Video
SF at LAR	1:25p (PT)	FOX				Sunday, November 1	0, 2024	
KC at Atl	8:20p (ET)	NBC		WEEK 7		NYG vs Car (Munich)	3:30p (CET)	NFLN
Monday, Septemb			Thursday, Octobe	•		NE at Chi	12:00p (CT)	FOX
Jax at Buf (Mon)	7:30p (ET)	ESPN	Den at NO (Thu)	7:15p (CT)	Prime Video	Buf at Ind	1:00p (ET)	CBS
			i de la companya del companya de la companya del companya de la co					





			2024	NFL SCHED	HE			
Min at Jax	1:00p (ET)	FOX	TB at Car	4:05p (ET)	FOX	TB at Dal	7:20p (CT)	NBC*
Den at KC	12:00p (CT)		LAR at NO	3:05p (CT)	FOX	Monday, Decemb	er 23, 2024	
Atl at NO	12:00p (CT)		Phi at Bal	4:25p (ET)	CBS	NO at GB (Mon)	7:15p (CT)	
SF at TB	1:00p (ET)	FOX	SF at Buf	8:20p (ET)	NBC*	ESPN*		
Pit at Was	1:00p (ET)	CBS	Monday, Decem	ber 02, 2024			WEEK 17	
Ten at LAC	1:05p (PT)	FOX	Cle at Den (Mon	) 6:15p (MT)	ESPN*	Wednesday, Dec	•	
NYJ at Ari	2:25p (MT)	CBS				KC at Pit (Wed)	1:00p (ET)	Netflix
Phi at Dal	3:25p (CT)	CBS		WEEK 14		Bal at Hou (Wed)	3:30p (CT)	Netflix
Det at Hou	7:20p (CT)	NBC*	Thursday, Dece	mber 05, 2024		Thursday, Decen		
Monday, November	11, 2024		GB at Det (Thu)	8:15p (ET)	Prime Video*	Sea at Chi (Thu)	7:15p (CT)	Prime Video*
Mia at LAR (Mon)	5:15p (PT)	ESPN	Sunday, Decem	ber 08, 2024		Saturday, Decem	ber 28, 2024	
			NYJ at Mia	1:00p (ET)	CBS	Pool Date/Time/N	letwork TBD	
٧	VEEK 11		Atl at Min	12:00p (CT)	FOX	Den at Cin	TBD	TBD
Thursday, November	er 14, 2024		NO at NYG	1:00p (ET)	FOX	Ari at LAR	TBD	TBD
Was at Phi (Thu)	8:15p (ET)	Prime Video	Car at Phi	1:00p (ET)	FOX	LAC at NE	TBD	TBD
Sunday, November	17, 2024		Cle at Pit	1:00p (ET)	CBS	Ind at NYG	TBD	TBD
GB at Chi	12:00p (CT)	FOX	LV at TB	1:00p (ET)	CBS	Atl at Was	TBD	TBD
Jax at Det	1:00p (ET)	CBS	Jax at Ten	12:00p (CT)	CBS	Sunday, Decemb	er 29, 2024	
LV at Mia	1:00p (ET)	CBS	Sea at Ari	2:05p (MT)	CBS	NYJ at Buf	1:00p (ET)	CBS
LAR at NE	1:00p (ET)	FOX	Buf at LAR	1:25p (PT)	FOX	Ten at Jax	1:00p (ET)	CBS
Cle at NO	12:00p (CT)		Chi at SF	1:25p (PT)	FOX	GB at Min	12:00p (CT)	
Bal at Pit	1:00p (ET)	CBS	LAC at KC	7:20p (CT)	NBC*	LV at NO	12:00p (CT)	
Min at Ten	12:00p (CT)		Monday, Decem	,	NBO	Car at TB	1:00p (ET)	CBS
Atl at Den	2:05p (MT)	FOX	Cin at Dal (Mon)		ESPN/ABC*	Dal at Phi	4:25p (ET)	FOX
Sea at SF	1:05p (NT)	FOX	Cili at Dai (MOII)	7.13p (C1)	ESFIN/ADC	Mia at Cle	8:20p (ET)	NBC*
KC at Buf	4:25p (ET)	CBS		WEEK 15		Monday, Decemb	,	NBO
Cin at LAC	,	CBS	Thursday, Dece			Det at SF (Mon)	5:15p (PT)	ESPN/ABC*
	1:25p (PT)	NBC*	LAR at SF (Thu)	•	Prime Video	Detat of (Mon)	3.10p (1 1)	LOI N/ADO
Ind at NYJ  Monday, November	8:20p (ET)	NDC	Sunday, Decem	,	T TITLE VIGEO		WEEK 18	
Hou at Dal (Mon)	7:15p (CT)	ESPN	Dal at Car	1:00p (ET)	FOX	Saturday, Januar		
riod at Dai (Mori)	7.13p (C1)	LOIN	KC at Cle	1:00p (ET)	CBS	Game TBD	TBD	ESPN/ABC*
v	VEEK 12		Mia at Hou	12:00p (CT)	CBS	Game TBD	TBD	ESPN/ABC*
Thursday, November			NYJ at Jax					20
• •				1 (UUD (FI)	⊢()X			
Pit at Cle (Thu)	•	Prime Video		1:00p (ET) 12:00p (CT)	FOX FOX	Sunday, January Games TBD		CBS*
Pit at Cle (Thu)	8:15p (ET)	Prime Video	Was at NO	12:00p (CT)	FOX	Games TBD	TBD	CBS*
Sunday, November	8:15p (ET) <b>24, 2024</b>		Was at NO Bal at NYG	12:00p (CT) 1:00p (ET)	FOX CBS	Games TBD Games TBD	TBD TBD	FOX*
Sunday, November KC at Car	8:15p (ET) <b>24, 2024</b> 1:00p (ET)	CBS	Was at NO Bal at NYG Cin at Ten	12:00p (CT) 1:00p (ET) 12:00p (CT)	FOX CBS FOX	Games TBD Games TBD Games TBD	TBD TBD TBD	FOX* CBS*
Sunday, November KC at Car Min at Chi	8:15p (ET) <b>24, 2024</b> 1:00p (ET) 12:00p (CT)	CBS FOX	Was at NO Bal at NYG Cin at Ten NE at Ari	12:00p (CT) 1:00p (ET) 12:00p (CT) 2:25p (MT)	FOX CBS FOX CBS	Games TBD Games TBD Games TBD Games TBD	TBD TBD TBD TBD	FOX* CBS* FOX*
Sunday, November KC at Car Min at Chi Ten at Hou	8:15p (ET) <b>24, 2024</b> 1:00p (ET) 12:00p (CT) 12:00p (CT)	CBS FOX CBS	Was at NO Bal at NYG Cin at Ten NE at Ari Ind at Den	12:00p (CT) 1:00p (ET) 12:00p (CT) 2:25p (MT) 2:25p (MT)	FOX CBS FOX CBS CBS	Games TBD Games TBD Games TBD Games TBD Game TBD	TBD TBD TBD TBD TBD	FOX* CBS* FOX* NBC*
Sunday, November KC at Car Min at Chi Ten at Hou Det at Ind	8:15p (ET) <b>24, 2024</b> 1:00p (ET) 12:00p (CT) 12:00p (CT) 1:00p (ET)	CBS FOX CBS FOX	Was at NO Bal at NYG Cin at Ten NE at Ari Ind at Den Buf at Det	12:00p (CT) 1:00p (ET) 12:00p (CT) 2:25p (MT) 2:25p (MT) 4:25p (ET)	FOX CBS FOX CBS CBS CBS	Games TBD Games TBD Games TBD Games TBD Game TBD Week 18 Game P	TBD TBD TBD TBD TBD ool Date/Time/N	FOX* CBS* FOX* NBC*
Sunday, November KC at Car Min at Chi Ten at Hou Det at Ind NE at Mia	8:15p (ET) <b>24, 2024</b> 1:00p (ET) 12:00p (CT) 12:00p (CT) 1:00p (ET) 1:00p (ET)	CBS FOX CBS FOX CBS	Was at NO Bal at NYG Cin at Ten NE at Ari Ind at Den Buf at Det TB at LAC	12:00p (CT) 1:00p (ET) 12:00p (CT) 2:25p (MT) 2:25p (MT) 4:25p (ET) 1:25p (PT)	FOX CBS FOX CBS CBS CBS FOX	Games TBD Games TBD Games TBD Games TBD Game TBD Week 18 Game P SF at Ari	TBD TBD TBD TBD TBD TOOI Date/Time/N	FOX* CBS* FOX* NBC* etwork TBD
Sunday, November KC at Car Min at Chi Ten at Hou Det at Ind NE at Mia TB at NYG	8:15p (ET) <b>24, 2024</b> 1:00p (ET) 12:00p (CT) 12:00p (CT) 1:00p (ET) 1:00p (ET) 1:00p (ET)	CBS FOX CBS FOX CBS CBS	Was at NO Bal at NYG Cin at Ten NE at Ari Ind at Den Buf at Det TB at LAC Pit at Phi	12:00p (CT) 1:00p (ET) 12:00p (CT) 2:25p (MT) 2:25p (MT) 4:25p (ET) 1:25p (PT) 4:25p (ET)	FOX CBS FOX CBS CBS CBS FOX FOX	Games TBD Games TBD Games TBD Games TBD Game TBD Week 18 Game P SF at Ari Car at Atl	TBD TBD TBD TBD TBD TOOI Date/Time/N TBD TBD	FOX* CBS* FOX* NBC* etwork TBD TBD TBD
Sunday, November KC at Car Min at Chi Ten at Hou Det at Ind NE at Mia TB at NYG Dal at Was	8:15p (ET) 24, 2024 1:00p (ET) 12:00p (CT) 12:00p (CT) 1:00p (ET) 1:00p (ET) 1:00p (ET) 1:00p (ET) 1:00p (ET)	CBS FOX CBS FOX CBS CBS FOX	Was at NO Bal at NYG Cin at Ten NE at Ari Ind at Den Buf at Det TB at LAC Pit at Phi GB at Sea	12:00p (CT) 1:00p (ET) 12:00p (CT) 2:25p (MT) 2:25p (MT) 4:25p (ET) 1:25p (PT) 4:25p (ET) 5:20p (PT)	FOX CBS FOX CBS CBS CBS FOX	Games TBD Games TBD Games TBD Games TBD Game TBD Week 18 Game P SF at Ari Car at Atl Cle at Bal	TBD TBD TBD TBD TBD TOOI Date/Time/N TBD TBD TBD TBD	FOX* CBS* FOX* NBC* letwork TBD TBD TBD TBD
Sunday, November KC at Car Min at Chi Ten at Hou Det at Ind NE at Mia TB at NYG Dal at Was Den at LV	8:15p (ET) 24, 2024 1:00p (ET) 12:00p (CT) 12:00p (CT) 1:00p (ET) 1:00p (ET) 1:00p (ET) 1:00p (ET) 1:00p (ET) 1:00p (ET)	CBS FOX CBS FOX CBS CBS FOX CBS	Was at NO Bal at NYG Cin at Ten NE at Ari Ind at Den Buf at Det TB at LAC Pit at Phi GB at Sea Monday, Decem	12:00p (CT) 1:00p (ET) 12:00p (CT) 2:25p (MT) 2:25p (MT) 4:25p (ET) 1:25p (PT) 4:25p (ET) 5:20p (PT)	FOX CBS FOX CBS CBS FOX FOX NBC*	Games TBD Games TBD Games TBD Games TBD Game TBD Week 18 Game P SF at Ari Car at Atl Cle at Bal Was at Dal	TBD	FOX* CBS* FOX* NBC* letwork TBD TBD TBD TBD TBD TBD
Sunday, November KC at Car Min at Chi Ten at Hou Det at Ind NE at Mia TB at NYG Dal at Was Den at LV SF at GB	8:15p (ET) 24, 2024 1:00p (ET) 12:00p (CT) 12:00p (CT) 1:00p (ET) 1:00p (ET) 1:00p (ET) 1:00p (ET) 1:00p (ET) 1:05p (PT) 3:25p (CT)	CBS FOX CBS FOX CBS CBS FOX CBS	Was at NO Bal at NYG Cin at Ten NE at Ari Ind at Den Buf at Det TB at LAC Pit at Phi GB at Sea Monday, Decem Chi at Min (Mon)	12:00p (CT) 1:00p (ET) 1:00p (ET) 12:00p (CT) 2:25p (MT) 2:25p (MT) 4:25p (ET) 1:25p (PT) 4:25p (ET) 5:20p (PT) 4:00p (CT)	FOX CBS FOX CBS CBS FOX FOX NBC*	Games TBD Games TBD Games TBD Games TBD Game TBD Week 18 Game P SF at Ari Car at Atl Cle at Bal Was at Dal KC at Den	TBD TBD TBD TBD TBD  OOI Date/Time/N TBD TBD TBD TBD TBD TBD TBD	FOX* CBS* FOX* NBC* letwork TBD TBD TBD TBD TBD TBD TBD TBD
Sunday, November KC at Car Min at Chi Ten at Hou Det at Ind NE at Mia TB at NYG Dal at Was Den at LV SF at GB Ari at Sea	8:15p (ET) 24, 2024 1:00p (ET) 12:00p (CT) 12:00p (CT) 1:00p (ET) 1:00p (ET) 1:00p (ET) 1:00p (ET) 1:00p (ET) 1:05p (PT) 3:25p (CT) 1:25p (PT)	CBS FOX CBS FOX CBS CBS FOX CBS FOX	Was at NO Bal at NYG Cin at Ten NE at Ari Ind at Den Buf at Det TB at LAC Pit at Phi GB at Sea Monday, Decem	12:00p (CT) 1:00p (ET) 12:00p (CT) 2:25p (MT) 2:25p (MT) 4:25p (ET) 1:25p (PT) 4:25p (ET) 5:20p (PT)	FOX CBS FOX CBS CBS FOX FOX NBC*	Games TBD Games TBD Games TBD Games TBD Game TBD Week 18 Game P SF at Ari Car at Atl Cle at Bal Was at Dal KC at Den Min at Det	TBD	FOX* CBS* FOX* NBC* letwork TBD
Sunday, November KC at Car Min at Chi Ten at Hou Det at Ind NE at Mia TB at NYG Dal at Was Den at LV SF at GB Ari at Sea Phi at LAR	8:15p (ET) 24, 2024 1:00p (ET) 12:00p (CT) 12:00p (ET) 1:00p (ET) 1:00p (ET) 1:00p (ET) 1:00p (ET) 1:00p (ET) 1:05p (PT) 3:25p (CT) 1:25p (PT) 5:20p (PT)	CBS FOX CBS FOX CBS CBS FOX CBS	Was at NO Bal at NYG Cin at Ten NE at Ari Ind at Den Buf at Det TB at LAC Pit at Phi GB at Sea Monday, Decem Chi at Min (Mon)	12:00p (CT) 1:00p (ET) 12:00p (CT) 12:25p (MT) 2:25p (MT) 4:25p (ET) 1:25p (PT) 4:25p (ET) 5:20p (PT) 4:00p (CT) 5:30p (PT)	FOX CBS FOX CBS CBS FOX FOX NBC*	Games TBD Games TBD Games TBD Games TBD Game TBD Week 18 Game P SF at Ari Car at Atl Cle at Bal Was at Dal KC at Den Min at Det Chi at GB	TBD TBD TBD TBD OOI Date/Time/N TBD	FOX* CBS* FOX* NBC* letwork TBD
Sunday, November KC at Car Min at Chi Ten at Hou Det at Ind NE at Mia TB at NYG Dal at Was Den at LV SF at GB Ari at Sea Phi at LAR Monday, November	8:15p (ET) 24, 2024 1:00p (ET) 12:00p (CT) 12:00p (ET) 1:00p (ET) 1:00p (ET) 1:00p (ET) 1:00p (ET) 1:00p (ET) 1:05p (PT) 3:25p (CT) 1:25p (PT) 5:20p (PT)	CBS FOX CBS FOX CBS CBS FOX CBS FOX CBS FOX CBS FOX CBS	Was at NO Bal at NYG Cin at Ten NE at Ari Ind at Den Buf at Det TB at LAC Pit at Phi GB at Sea Monday, Decem Chi at Min (Mon) Atl at LV (Mon)	12:00p (CT) 1:00p (ET) 12:00p (CT) 12:00p (CT) 2:25p (MT) 2:25p (MT) 4:25p (ET) 1:25p (PT) 4:25p (ET) 5:20p (PT) 4:00p (CT) 5:30p (PT)	FOX CBS FOX CBS CBS FOX FOX NBC*	Games TBD Games TBD Games TBD Games TBD Game TBD Week 18 Game P SF at Ari Car at Atl Cle at Bal Was at Dal KC at Den Min at Det Chi at GB Jax at Ind	TBD	FOX* CBS* FOX* NBC* letwork TBD
Sunday, November KC at Car Min at Chi Ten at Hou Det at Ind NE at Mia TB at NYG Dal at Was Den at LV SF at GB Ari at Sea Phi at LAR	8:15p (ET) 24, 2024 1:00p (ET) 12:00p (CT) 12:00p (ET) 1:00p (ET) 1:00p (ET) 1:00p (ET) 1:00p (ET) 1:00p (ET) 1:05p (PT) 3:25p (CT) 1:25p (PT) 5:20p (PT)	CBS FOX CBS FOX CBS CBS FOX CBS FOX	Was at NO Bal at NYG Cin at Ten NE at Ari Ind at Den Buf at Det TB at LAC Pit at Phi GB at Sea Monday, Decem Chi at Min (Mon) Atl at LV (Mon)	12:00p (CT) 1:00p (ET) 1:00p (ET) 12:00p (CT) 2:25p (MT) 2:25p (MT) 4:25p (ET) 1:25p (PT) 4:25p (ET) 5:20p (PT) 4:00p (CT) 5:30p (PT)  WEEK 16 mber 19, 2024	FOX CBS FOX CBS CBS FOX FOX NBC*	Games TBD Games TBD Games TBD Games TBD Game TBD Week 18 Game P SF at Ari Car at Atl Cle at Bal Was at Dal KC at Den Min at Det Chi at GB Jax at Ind Sea at LAR	TBD	FOX* CBS* FOX* NBC* letwork TBD
Sunday, November KC at Car Min at Chi Ten at Hou Det at Ind NE at Mia TB at NYG Dal at Was Den at LV SF at GB Ari at Sea Phi at LAR Monday, November Bal at LAC (Mon)	8:15p (ET) 24, 2024 1:00p (ET) 12:00p (CT) 12:00p (ET) 1:00p (ET) 1:00p (ET) 1:00p (ET) 1:00p (ET) 1:00p (ET) 1:05p (PT) 3:25p (CT) 1:25p (PT) 5:20p (PT) 5:15p (PT)	CBS FOX CBS FOX CBS CBS FOX CBS FOX CBS FOX CBS FOX CBS	Was at NO Bal at NYG Cin at Ten NE at Ari Ind at Den Buf at Det TB at LAC Pit at Phi GB at Sea Monday, Decem Chi at Min (Mon) Atl at LV (Mon)  Thursday, Dece Cle at Cin (Thu)	12:00p (CT) 1:00p (ET) 1:00p (ET) 12:00p (CT) 2:25p (MT) 2:25p (MT) 4:25p (ET) 1:25p (PT) 4:25p (ET) 5:20p (PT) 5:20p (CT) 5:30p (CT) 5:30p (PT)  WEEK 16 mber 19, 2024 8:15p (ET)	FOX CBS FOX CBS CBS FOX FOX NBC*	Games TBD Games TBD Games TBD Games TBD Games TBD Week 18 Game P SF at Ari Car at Atl Cle at Bal Was at Dal KC at Den Min at Det Chi at GB Jax at Ind Sea at LAR LAC at LV	TBD	FOX* CBS* FOX* NBC*  letwork TBD
Sunday, November KC at Car Min at Chi Ten at Hou Det at Ind NE at Mia TB at NYG Dal at Was Den at LV SF at GB Ari at Sea Phi at LAR Monday, November Bal at LAC (Mon)	8:15p (ET) 24, 2024 1:00p (ET) 12:00p (CT) 12:00p (ET) 1:00p (ET) 1:00p (ET) 1:00p (ET) 1:00p (ET) 1:00p (ET) 1:05p (PT) 3:25p (CT) 1:25p (PT) 5:20p (PT) 5:15p (PT)	CBS FOX CBS FOX CBS CBS FOX CBS FOX CBS FOX CBS FOX CBS	Was at NO Bal at NYG Cin at Ten NE at Ari Ind at Den Buf at Det TB at LAC Pit at Phi GB at Sea Monday, Decem Chi at Min (Mon) Atl at LV (Mon)  Thursday, Dece Cle at Cin (Thu) Saturday, Decei	12:00p (CT) 1:00p (ET) 12:00p (ET) 12:00p (CT) 2:25p (MT) 2:25p (MT) 4:25p (ET) 1:25p (PT) 4:25p (ET) 5:20p (PT) ber 16, 2024 7:00p (CT) 5:30p (PT)  WEEK 16 mber 19, 2024 8:15p (ET) mber 21, 2024	FOX CBS FOX CBS CBS CBS FOX FOX NBC*  ABC* ESPN*	Games TBD Games TBD Games TBD Games TBD Games TBD Week 18 Game P SF at Ari Car at Atl Cle at Bal Was at Dal KC at Den Min at Det Chi at GB Jax at Ind Sea at LAR LAC at LV Buf at NE	TBD	FOX* CBS* FOX* NBC*  Retwork TBD
Sunday, November KC at Car Min at Chi Ten at Hou Det at Ind NE at Mia TB at NYG Dal at Was Den at LV SF at GB Ari at Sea Phi at LAR Monday, November Bal at LAC (Mon)  V Thursday, November	8:15p (ET) 24, 2024 1:00p (ET) 12:00p (CT) 12:00p (ET) 1:00p (ET) 1:00p (ET) 1:00p (ET) 1:00p (ET) 1:05p (PT) 3:25p (CT) 1:25p (PT) 5:20p (PT) 5:20p (PT) 5:15p (PT)  VEEK 13 er 28, 2024	CBS FOX CBS FOX CBS CBS FOX CBS FOX CBS FOX FOX FOX NBC*	Was at NO Bal at NYG Cin at Ten NE at Ari Ind at Den Buf at Det TB at LAC Pit at Phi GB at Sea Monday, Decem Chi at Min (Mon) Atl at LV (Mon)  Thursday, Dece Cle at Cin (Thu) Saturday, Dece Hou at KC (Sat)	12:00p (CT) 1:00p (ET) 12:00p (ET) 12:00p (CT) 2:25p (MT) 2:25p (MT) 4:25p (ET) 1:25p (PT) 4:25p (ET) 5:20p (PT) 4:25p (CT) 5:30p (CT) 5:30p (PT)  WEEK 16 mber 19, 2024 8:15p (ET) mber 21, 2024 12:00p (CT)	FOX CBS FOX CBS CBS CBS FOX FOX NBC*  ABC* ESPN*	Games TBD Games TBD Games TBD Games TBD Games TBD Week 18 Game P SF at Ari Car at Atl Cle at Bal Was at Dal KC at Den Min at Det Chi at GB Jax at Ind Sea at LAR LAC at LV Buf at NE Mia at NYJ	TBD	FOX* CBS* FOX* NBC*  Retwork TBD
Sunday, November KC at Car Min at Chi Ten at Hou Det at Ind NE at Mia TB at NYG Dal at Was Den at LV SF at GB Ari at Sea Phi at LAR Monday, November Bal at LAC (Mon)  V Thursday, November Chi at Det	8:15p (ET) 24, 2024 1:00p (ET) 12:00p (CT) 12:00p (ET) 1:00p (ET) 1:00p (ET) 1:00p (ET) 1:00p (ET) 1:05p (PT) 3:25p (CT) 1:25p (PT) 5:20p (PT) 5:20p (PT) 5:15p (PT) VEEK 13 er 28, 2024 12:30p (ET)	CBS FOX CBS FOX CBS FOX CBS FOX CBS FOX FOX FOX FOX NBC*	Was at NO Bal at NYG Cin at Ten NE at Ari Ind at Den Buf at Det TB at LAC Pit at Phi GB at Sea Monday, Decem Chi at Min (Mon) Atl at LV (Mon)  Thursday, Dece Cle at Cin (Thu) Saturday, Decel Hou at KC (Sat) Pit at Bal (Sat)	12:00p (CT) 1:00p (ET) 12:00p (ET) 12:00p (CT) 2:25p (MT) 2:25p (MT) 4:25p (ET) 1:25p (PT) 4:25p (ET) 5:20p (PT) 4:25p (CT) 5:30p (CT) 5:30p (PT)  WEEK 16 mber 19, 2024 8:15p (ET) mber 21, 2024 12:00p (CT) 4:30p (ET)	FOX CBS FOX CBS CBS CBS FOX FOX NBC*  ABC* ESPN*	Games TBD Games TBD Games TBD Games TBD Games TBD Week 18 Game P SF at Ari Car at Atl Cle at Bal Was at Dal KC at Den Min at Det Chi at GB Jax at Ind Sea at LAR LAC at LV Buf at NE Mia at NYJ NYG at Phi	TBD	FOX* CBS* FOX* NBC*  Retwork TBD
Sunday, November KC at Car Min at Chi Ten at Hou Det at Ind NE at Mia TB at NYG Dal at Was Den at LV SF at GB Ari at Sea Phi at LAR Monday, November Bal at LAC (Mon)  V Thursday, November Chi at Det NYG at Dal	8:15p (ET) 24, 2024 1:00p (ET) 12:00p (CT) 12:00p (CT) 1:00p (ET) 1:00p (ET) 1:00p (ET) 1:00p (ET) 1:05p (PT) 3:25p (CT) 1:25p (PT) 5:20p (PT) 25, 2024 5:15p (PT) VEEK 13 er 28, 2024 12:30p (ET) 3:30p (CT)	CBS FOX CBS FOX CBS FOX CBS FOX CBS FOX CBS FOX FOX NBC*	Was at NO Bal at NYG Cin at Ten NE at Ari Ind at Den Buf at Det TB at LAC Pit at Phi GB at Sea Monday, Decem Chi at Min (Mon) Atl at LV (Mon)  Thursday, Dece Cle at Cin (Thu) Saturday, Decel Hou at KC (Sat) Pit at Bal (Sat) Sunday, Decem	12:00p (CT) 1:00p (ET) 12:00p (ET) 12:00p (CT) 2:25p (MT) 2:25p (MT) 4:25p (ET) 1:25p (PT) 4:25p (ET) 5:20p (PT) 1:25p (CT) 5:30p (CT) 5:30p (CT) 5:30p (ET)  WEEK 16 mber 19, 2024 8:15p (ET) mber 21, 2024 12:00p (CT) 4:30p (ET) ber 22, 2024	FOX CBS FOX CBS CBS CBS FOX FOX NBC*  ABC* ESPN*	Games TBD Games TBD Games TBD Games TBD Games TBD Week 18 Game P SF at Ari Car at Atl Cle at Bal Was at Dal KC at Den Min at Det Chi at GB Jax at Ind Sea at LAR LAC at LV Buf at NE Mia at NYJ NYG at Phi Cin at Pit	TBD	FOX* CBS* FOX* NBC*  Retwork TBD
Sunday, November KC at Car Min at Chi Ten at Hou Det at Ind NE at Mia TB at NYG Dal at Was Den at LV SF at GB Ari at Sea Phi at LAR Monday, November Bal at LAC (Mon)  V Thursday, November NYG at Dal Mia at GB	8:15p (ET) 24, 2024 1:00p (ET) 12:00p (CT) 12:00p (CT) 1:00p (ET) 1:00p (ET) 1:00p (ET) 1:00p (ET) 1:05p (PT) 3:25p (CT) 1:25p (PT) 5:20p (PT) 25, 2024 5:15p (PT) VEEK 13 er 28, 2024 12:30p (ET) 3:30p (CT) 7:20p (CT)	CBS FOX CBS FOX CBS FOX CBS FOX CBS FOX FOX FOX FOX NBC*	Was at NO Bal at NYG Cin at Ten NE at Ari Ind at Den Buf at Det TB at LAC Pit at Phi GB at Sea Monday, Decem Chi at Min (Mon) Atl at LV (Mon)  Thursday, Dece Cle at Cin (Thu) Saturday, Decel Hou at KC (Sat) Pit at Bal (Sat) Sunday, Decem NYG at Atl	12:00p (CT) 1:00p (ET) 12:00p (ET) 12:00p (CT) 2:25p (MT) 2:25p (MT) 4:25p (ET) 1:25p (PT) 4:25p (ET) 5:20p (PT) 1:25p (PT) 1:25p (PT) 4:25p (ET) 5:30p (CT) 5:30p (CT)  WEEK 16 mber 19, 2024 8:15p (ET) mber 21, 2024 12:00p (CT) 4:30p (ET) ber 22, 2024 1:00p (ET)	FOX CBS FOX CBS CBS CBS FOX FOX NBC*  ABC* ESPN*	Games TBD Games TBD Games TBD Games TBD Games TBD Week 18 Game P SF at Ari Car at Atl Cle at Bal Was at Dal KC at Den Min at Det Chi at GB Jax at Ind Sea at LAR LAC at LV Buf at NE Mia at NYJ NYG at Phi Cin at TB	TBD	FOX* CBS* FOX* NBC*  Retwork TBD
Sunday, November KC at Car Min at Chi Ten at Hou Det at Ind NE at Mia TB at NYG Dal at Was Den at LV SF at GB Ari at Sea Phi at LAR Monday, November Bal at LAC (Mon)  V Thursday, November Chi at Det NYG at Dal Mia at GB Friday, November 2	8:15p (ET) 24, 2024 1:00p (ET) 12:00p (CT) 12:00p (CT) 1:00p (ET) 1:00p (ET) 1:00p (ET) 1:00p (ET) 1:05p (PT) 3:25p (CT) 1:25p (PT) 5:20p (PT) 25, 2024 5:15p (PT) VEEK 13 er 28, 2024 12:30p (ET) 3:30p (CT) 7:20p (CT) 1:9, 2024	CBS FOX CBS FOX CBS FOX CBS FOX CBS FOX FOX NBC*  CBS FOX NBC*	Was at NO Bal at NYG Cin at Ten NE at Ari Ind at Den Buf at Det TB at LAC Pit at Phi GB at Sea Monday, Decem Chi at Min (Mon) Atl at LV (Mon)  Thursday, Dece Cle at Cin (Thu) Saturday, Dece Hou at KC (Sat) Pit at Bal (Sat) Sunday, Decem NYG at Atl NE at Buf	12:00p (CT) 1:00p (ET) 12:00p (ET) 12:00p (CT) 2:25p (MT) 2:25p (MT) 4:25p (ET) 1:25p (PT) 4:25p (ET) 5:20p (PT) 1:25p (CT) 5:30p (CT) 5:30p (CT) 5:30p (ET)  WEEK 16 mber 19, 2024 8:15p (ET) mber 21, 2024 12:00p (CT) 4:30p (ET) ber 22, 2024	FOX CBS FOX CBS CBS CBS FOX FOX NBC*  ABC* ESPN*  Prime Video*  NBC FOX CBS	Games TBD Games TBD Games TBD Games TBD Games TBD Week 18 Game P SF at Ari Car at Atl Cle at Bal Was at Dal KC at Den Min at Det Chi at GB Jax at Ind Sea at LAR LAC at LV Buf at NE Mia at NYJ NYG at Phi Cin at Pit	TBD	FOX* CBS* FOX* NBC*  Retwork TBD
Sunday, November KC at Car Min at Chi Ten at Hou Det at Ind NE at Mia TB at NYG Dal at Was Den at LV SF at GB Ari at Sea Phi at LAR Monday, November Bal at LAC (Mon)  V Thursday, November Chi at Det NYG at Dal Mia at GB Friday, November 2 LV at KC (Fri)	8:15p (ET) 24, 2024 1:00p (ET) 12:00p (CT) 12:00p (CT) 1:00p (ET) 1:00p (ET) 1:00p (ET) 1:00p (ET) 1:05p (PT) 3:25p (CT) 1:25p (PT) 5:20p (PT) 25, 2024 5:15p (PT) 3:30p (ET) 3:30p (CT) 7:20p (CT) 1:9, 2024 2:00p (CT)	CBS FOX CBS FOX CBS FOX CBS FOX CBS FOX FOX NBC*  CBS FOX NBC*	Was at NO Bal at NYG Cin at Ten NE at Ari Ind at Den Buf at Det TB at LAC Pit at Phi GB at Sea Monday, Decem Chi at Min (Mon) Atl at LV (Mon)  Thursday, Dece Cle at Cin (Thu) Saturday, Decel Hou at KC (Sat) Pit at Bal (Sat) Sunday, Decem NYG at Atl	12:00p (CT) 1:00p (ET) 12:00p (ET) 12:00p (CT) 2:25p (MT) 2:25p (MT) 4:25p (ET) 1:25p (PT) 4:25p (ET) 5:20p (PT) 1:25p (PT) 1:25p (PT) 4:25p (ET) 5:30p (CT) 5:30p (CT)  WEEK 16 mber 19, 2024 8:15p (ET) mber 21, 2024 12:00p (CT) 4:30p (ET) ber 22, 2024 1:00p (ET)	FOX CBS FOX CBS CBS CBS FOX FOX NBC*  ABC* ESPN*  Prime Video*  NBC FOX CBS FOX CBS FOX	Games TBD Games TBD Games TBD Games TBD Games TBD Week 18 Game P SF at Ari Car at Atl Cle at Bal Was at Dal KC at Den Min at Det Chi at GB Jax at Ind Sea at LAR LAC at LV Buf at NE Mia at NYJ NYG at Phi Cin at TB Hou at TEn	TBD	FOX* CBS* FOX* NBC*  Retwork TBD
Sunday, November KC at Car Min at Chi Ten at Hou Det at Ind NE at Mia TB at NYG Dal at Was Den at LV SF at GB Ari at Sea Phi at LAR Monday, November Bal at LAC (Mon)  V Thursday, November Chi at Det NYG at Dal Mia at GB Friday, November 2	8:15p (ET) 24, 2024 1:00p (ET) 12:00p (CT) 12:00p (CT) 1:00p (ET) 1:00p (ET) 1:00p (ET) 1:00p (ET) 1:05p (PT) 3:25p (CT) 1:25p (PT) 5:20p (PT) 25, 2024 5:15p (PT) 3:30p (ET) 3:30p (ET) 7:20p (CT) 7:20p (CT) 1:9, 2024 2:00p (CT) 01, 2024	CBS FOX CBS FOX CBS FOX CBS FOX CBS FOX FOX NBC*  CBS FOX NBC*  CBS FOX NBC*	Was at NO Bal at NYG Cin at Ten NE at Ari Ind at Den Buf at Det TB at LAC Pit at Phi GB at Sea Monday, Decem Chi at Min (Mon) Atl at LV (Mon)  Thursday, Dece Cle at Cin (Thu) Saturday, Dece Hou at KC (Sat) Pit at Bal (Sat) Sunday, Decem NYG at Atl NE at Buf	12:00p (CT) 1:00p (ET) 12:00p (ET) 12:00p (CT) 2:25p (MT) 2:25p (MT) 4:25p (ET) 1:25p (PT) 4:25p (ET) 5:20p (PT) 1:25p (PT) 4:25p (ET) 5:30p (CT) 1:25p (ET) 1:25p (ET) 1:25p (ET) 1:20p (CT) 1:20p (CT) 1:20p (CT) 1:20p (CT) 1:20p (ET) 1:20p (ET) 1:20p (ET) 1:20p (ET)	FOX CBS FOX CBS CBS CBS FOX FOX NBC*  ABC* ESPN*  Prime Video*  NBC FOX CBS	Games TBD Games TBD Games TBD Games TBD Games TBD Week 18 Game P SF at Ari Car at Atl Cle at Bal Was at Dal KC at Den Min at Det Chi at GB Jax at Ind Sea at LAR LAC at LV Buf at NE Mia at NYJ NYG at Phi Cin at TB Hou at Ten	TBD	FOX* CBS* FOX* NBC*  Retwork TBD
Sunday, November KC at Car Min at Chi Ten at Hou Det at Ind NE at Mia TB at NYG Dal at Was Den at LV SF at GB Ari at Sea Phi at LAR Monday, November Bal at LAC (Mon)  V Thursday, November NYG at Dal Mia at GB Friday, November 2 LV at KC (Fri) Sunday, December LAC at Atl	8:15p (ET) 24, 2024 1:00p (ET) 12:00p (CT) 12:00p (CT) 1:00p (ET) 1:00p (ET) 1:00p (ET) 1:00p (ET) 1:05p (PT) 3:25p (CT) 1:25p (PT) 5:20p (PT) 25, 2024 5:15p (PT) 3:30p (ET) 3:30p (CT) 7:20p (CT) 1:9, 2024 2:00p (CT)	CBS FOX CBS FOX CBS FOX CBS FOX CBS FOX FOX NBC*  ESPN*	Was at NO Bal at NYG Cin at Ten NE at Ari Ind at Den Buf at Det TB at LAC Pit at Phi GB at Sea Monday, Decem Chi at Min (Mon) Atl at LV (Mon)  Thursday, Dece Cle at Cin (Thu) Saturday, Decei Hou at KC (Sat) Pit at Bal (Sat) Sunday, Decem NYG at Atl NE at Buf Ari at Car	12:00p (CT) 1:00p (ET) 12:00p (ET) 12:00p (CT) 2:25p (MT) 2:25p (MT) 4:25p (ET) 1:25p (PT) 4:25p (ET) 5:20p (PT) 1:25p (PT) 4:25p (ET) 5:30p (CT) 1:25p (ET) 1:25p (ET) 1:25p (ET) 1:20p (CT) 1:20p (CT) 1:20p (CT) 1:20p (CT) 1:20p (ET) 1:20p (ET) 1:20p (ET) 1:20p (ET) 1:20p (ET)	FOX CBS FOX CBS CBS CBS FOX FOX NBC*  ABC* ESPN*  Prime Video*  NBC FOX CBS FOX CBS FOX	Games TBD Games TBD Games TBD Games TBD Games TBD Week 18 Game P SF at Ari Car at Atl Cle at Bal Was at Dal KC at Den Min at Det Chi at GB Jax at Ind Sea at LAR LAC at LV Buf at NE Mia at NYJ NYG at Phi Cin at TB Hou at TEn	TBD	FOX* CBS* FOX* NBC*  Retwork TBD
Sunday, November KC at Car Min at Chi Ten at Hou Det at Ind NE at Mia TB at NYG Dal at Was Den at LV SF at GB Ari at Sea Phi at LAR Monday, November Bal at LAC (Mon)  V Thursday, November NYG at Dal Mia at GB Friday, November 2 LV at KC (Fri) Sunday, December	8:15p (ET) 24, 2024 1:00p (ET) 12:00p (CT) 12:00p (CT) 1:00p (ET) 1:00p (ET) 1:00p (ET) 1:00p (ET) 1:05p (PT) 3:25p (CT) 1:25p (PT) 5:20p (PT) 25, 2024 5:15p (PT) 3:30p (ET) 3:30p (ET) 7:20p (CT) 7:20p (CT) 1:9, 2024 2:00p (CT) 01, 2024	CBS FOX CBS FOX CBS FOX CBS FOX CBS FOX FOX NBC*  ESPN*	Was at NO Bal at NYG Cin at Ten NE at Ari Ind at Den Buf at Det TB at LAC Pit at Phi GB at Sea Monday, Decem Chi at Min (Mon) Atl at LV (Mon)  Thursday, Dece Cle at Cin (Thu) Saturday, Dece Hou at KC (Sat) Pit at Bal (Sat) Sunday, Decem NYG at Atl NE at Buf Ari at Car Det at Chi	12:00p (CT) 1:00p (ET) 12:00p (ET) 12:00p (CT) 2:25p (MT) 2:25p (MT) 4:25p (ET) 1:25p (PT) 4:25p (ET) 5:20p (PT) 1:25p (PT) 4:25p (ET) 5:30p (PT)  WEEK 16 mber 19, 2024 12:00p (CT) 4:30p (ET) 4:30p (ET) ber 22, 2024 1:00p (ET) 1:00p (ET) 1:00p (ET) 1:00p (CT)	FOX CBS FOX CBS CBS CBS FOX FOX NBC*  ABC* ESPN*  Prime Video*  NBC FOX CBS FOX FOX CBS FOX CBS FOX FOX	Games TBD Games TBD Games TBD Games TBD Games TBD Week 18 Game P SF at Ari Car at Atl Cle at Bal Was at Dal KC at Den Min at Det Chi at GB Jax at Ind Sea at LAR LAC at LV Buf at NE Mia at NYJ NYG at Phi Cin at TB Hou at Ten	TBD	FOX* CBS* FOX* NBC*  Retwork TBD
Sunday, November KC at Car Min at Chi Ten at Hou Det at Ind NE at Mia TB at NYG Dal at Was Den at LV SF at GB Ari at Sea Phi at LAR Monday, November Bal at LAC (Mon)  V Thursday, November NYG at Dal Mia at GB Friday, November 2 LV at KC (Fri) Sunday, December LAC at Atl	8:15p (ET) 24, 2024 1:00p (ET) 12:00p (CT) 12:00p (ET) 1:00p (ET) 1:00p (ET) 1:00p (ET) 1:00p (ET) 1:05p (PT) 3:25p (CT) 1:25p (PT) 5:20p (PT) 25, 2024 5:15p (PT) 3:30p (ET) 3:30p (ET) 7:20p (CT) 7:20p (CT) 1:9, 2024 1:00p (ET)	CBS FOX CBS FOX CBS FOX CBS FOX CBS FOX FOX NBC*  ESPN*	Was at NO Bal at NYG Cin at Ten NE at Ari Ind at Den Buf at Det TB at LAC Pit at Phi GB at Sea Monday, Decem Chi at Min (Mon) Atl at LV (Mon)  Thursday, Dece Cle at Cin (Thu) Saturday, Decei Hou at KC (Sat) Pit at Bal (Sat) Sunday, Decem NYG at Atl NE at Buf Ari at Car Det at Chi Ten at Ind	12:00p (CT) 1:00p (ET) 12:00p (ET) 12:00p (CT) 2:25p (MT) 2:25p (MT) 4:25p (ET) 1:25p (PT) 4:25p (ET) 5:20p (PT) 4:25p (ET) 5:30p (CT) 5:30p (CT) 5:30p (CT)  WEEK 16 mber 19, 2024 12:00p (CT) 4:30p (ET) ber 22, 2024 1:00p (ET) 1:00p (ET) 1:00p (ET) 1:00p (ET) 1:00p (ET)	FOX CBS FOX CBS CBS CBS FOX FOX NBC*  ABC* ESPN*  Prime Video*  NBC FOX CBS FOX CBS FOX CBS	Games TBD Games TBD Games TBD Games TBD Games TBD Week 18 Game P SF at Ari Car at Atl Cle at Bal Was at Dal KC at Den Min at Det Chi at GB Jax at Ind Sea at LAR LAC at LV Buf at NE Mia at NYJ NYG at Phi Cin at TB Hou at Ten	TBD	FOX* CBS* FOX* NBC*  Retwork TBD
Sunday, November KC at Car Min at Chi Ten at Hou Det at Ind NE at Mia TB at NYG Dal at Was Den at LV SF at GB Ari at Sea Phi at LAR Monday, November Bal at LAC (Mon)  V Thursday, November NYG at Dal Mia at GB Friday, November 2 LV at KC (Fri) Sunday, December LAC at Atl Pit at Cin	8:15p (ET) 24, 2024 1:00p (ET) 12:00p (CT) 12:00p (ET) 1:00p (ET) 1:00p (ET) 1:00p (ET) 1:00p (ET) 1:05p (PT) 3:25p (CT) 1:25p (PT) 5:20p (PT) 25, 2024 5:15p (PT) 3:30p (ET) 3:30p (ET) 7:20p (CT) 7:20p (CT) 1:9, 2024 1:00p (ET) 1:00p (ET) 1:00p (ET)	CBS FOX CBS FOX CBS FOX CBS FOX CBS FOX FOX NBC*  ESPN*	Was at NO Bal at NYG Cin at Ten NE at Ari Ind at Den Buf at Det TB at LAC Pit at Phi GB at Sea Monday, Decem Chi at Min (Mon) Atl at LV (Mon)  Thursday, Dece Cle at Cin (Thu) Saturday, Decei Hou at KC (Sat) Pit at Bal (Sat) Sunday, Decem NYG at Atl NE at Buf Ari at Car Det at Chi Ten at Ind LAR at NYJ	12:00p (CT) 1:00p (ET) 12:00p (ET) 12:00p (CT) 2:25p (MT) 2:25p (MT) 4:25p (ET) 1:25p (PT) 4:25p (ET) 5:20p (PT) 3:20p (CT) 5:30p (CT) 5:30p (PT)  WEEK 16 mber 19, 2024 12:00p (CT) 4:30p (ET) 1:00p (ET)	FOX CBS FOX CBS CBS CBS FOX FOX NBC*  ABC* ESPN*  Prime Video*  NBC FOX CBS FOX CBS FOX CBS CBS CBS	Games TBD Games TBD Games TBD Games TBD Games TBD Week 18 Game P SF at Ari Car at Atl Cle at Bal Was at Dal KC at Den Min at Det Chi at GB Jax at Ind Sea at LAR LAC at LV Buf at NE Mia at NYJ NYG at Phi Cin at TB Hou at Ten	TBD	FOX* CBS* FOX* NBC*  Retwork TBD
Sunday, November KC at Car Min at Chi Ten at Hou Det at Ind NE at Mia TB at NYG Dal at Was Den at LV SF at GB Ari at Sea Phi at LAR Monday, November Bal at LAC (Mon)  V Thursday, November NYG at Dal Mia at GB Friday, November 2 LV at KC (Fri) Sunday, December LAC at Atl Pit at Cin Hou at Jax	8:15p (ET) 24, 2024 1:00p (ET) 12:00p (CT) 12:00p (ET) 1:00p (ET) 1:00p (ET) 1:00p (ET) 1:00p (ET) 1:05p (PT) 3:25p (CT) 1:25p (PT) 5:20p (PT) 25, 2024 5:15p (PT) 3:30p (ET) 3:30p (ET) 7:20p (CT) 7:20p (CT) 1:00p (ET) 1:00p (ET) 1:00p (ET) 1:00p (ET)	CBS FOX CBS FOX CBS FOX CBS FOX CBS FOX FOX NBC*  ESPN*	Was at NO Bal at NYG Cin at Ten NE at Ari Ind at Den Buf at Det TB at LAC Pit at Phi GB at Sea Monday, Decem Chi at Min (Mon) Atl at LV (Mon)  Thursday, Dece Cle at Cin (Thu) Saturday, Decei Hou at KC (Sat) Pit at Bal (Sat) Sunday, Decem NYG at Atl NE at Buf Ari at Car Det at Chi Ten at Ind LAR at NYJ Phi at Was	12:00p (CT) 1:00p (ET) 12:00p (ET) 12:00p (CT) 2:25p (MT) 2:25p (MT) 4:25p (ET) 1:25p (PT) 4:25p (ET) 5:20p (PT) 3:20p (CT) 5:30p (CT) 5:30p (PT)  WEEK 16 mber 19, 2024 12:00p (CT) 4:30p (ET) 1:00p (ET)	FOX CBS FOX CBS CBS CBS FOX FOX NBC*  ABC* ESPN*  Prime Video*  NBC FOX CBS FOX CBS FOX CBS FOX FOX CBS FOX CBS FOX CBS FOX CBS FOX	Games TBD Games TBD Games TBD Games TBD Games TBD Week 18 Game P SF at Ari Car at Atl Cle at Bal Was at Dal KC at Den Min at Det Chi at GB Jax at Ind Sea at LAR LAC at LV Buf at NE Mia at NYJ NYG at Phi Cin at TB Hou at Ten	TBD	FOX* CBS* FOX* NBC*  Retwork TBD
Sunday, November KC at Car Min at Chi Ten at Hou Det at Ind NE at Mia TB at NYG Dal at Was Den at LV SF at GB Ari at Sea Phi at LAR Monday, November Bal at LAC (Mon)  V Thursday, November Chi at Det NYG at Dal Mia at GB Friday, November 2 LV at KC (Fri) Sunday, December LAC at Atl Pit at Cin Hou at Jax Ari at Min	8:15p (ET) 24, 2024 1:00p (ET) 12:00p (CT) 12:00p (ET) 1:00p (ET) 1:00p (ET) 1:00p (ET) 1:00p (ET) 1:05p (PT) 3:25p (CT) 1:25p (PT) 5:20p (PT) 25, 2024 5:15p (PT) 3:30p (ET) 3:30p (CT) 7:20p (CT) 7:20p (CT) 1:00p (ET) 1:00p (ET) 1:00p (ET) 1:00p (ET) 1:00p (CT)	CBS FOX CBS FOX CBS FOX CBS FOX CBS FOX FOX NBC*  ESPN*	Was at NO Bal at NYG Cin at Ten NE at Ari Ind at Den Buf at Det TB at LAC Pit at Phi GB at Sea Monday, Decem Chi at Min (Mon) Atl at LV (Mon)  Thursday, Dece Cle at Cin (Thu) Saturday, Decen Hou at KC (Sat) Pit at Bal (Sat) Sunday, Decem NYG at Atl NE at Buf Ari at Car Det at Chi Ten at Ind LAR at NYJ Phi at Was Den at LAC	12:00p (CT) 1:00p (ET) 12:00p (ET) 12:00p (CT) 2:25p (MT) 2:25p (MT) 4:25p (ET) 1:25p (PT) 4:25p (ET) 5:20p (PT) 3:20p (CT) 5:30p (PT)  WEEK 16 mber 19, 2024 12:00p (CT) 4:30p (ET) 1:00p (ET)	FOX CBS FOX CBS CBS CBS FOX FOX NBC*  ABC* ESPN*  Prime Video*  NBC FOX CBS FOX CBS FOX CBS FOX FOX CBS FOX FOX CBS CBS FOX FOX CBS CBS FOX FOX	Games TBD Games TBD Games TBD Games TBD Games TBD Week 18 Game P SF at Ari Car at Atl Cle at Bal Was at Dal KC at Den Min at Det Chi at GB Jax at Ind Sea at LAR LAC at LV Buf at NE Mia at NYJ NYG at Phi Cin at TB Hou at Ten	TBD	FOX* CBS* FOX* NBC*  Retwork TBD
Sunday, November KC at Car Min at Chi Ten at Hou Det at Ind NE at Mia TB at NYG Dal at Was Den at LV SF at GB Ari at Sea Phi at LAR Monday, November Bal at LAC (Mon)  V Thursday, November NYG at Dal Mia at GB Friday, November 2 LV at KC (Fri) Sunday, December LAC at Atl Pit at Cin Hou at Jax Ari at Min Ind at NE	8:15p (ET) 24, 2024 1:00p (ET) 12:00p (CT) 12:00p (ET) 1:00p (ET) 1:00p (ET) 1:00p (ET) 1:00p (ET) 1:05p (PT) 3:25p (CT) 1:25p (PT) 5:20p (PT) 5:20p (PT) 7:25, 2024 5:15p (PT) 3:30p (ET) 3:30p (CT) 7:20p (CT) 7:20p (CT) 1:00p (ET) 1:00p (ET) 1:00p (ET) 1:00p (ET) 1:00p (ET)	CBS FOX CBS FOX CBS FOX CBS FOX ROX FOX NBC*  ESPN*	Was at NO Bal at NYG Cin at Ten NE at Ari Ind at Den Buf at Det TB at LAC Pit at Phi GB at Sea Monday, Decem Chi at Min (Mon) Atl at LV (Mon)  Thursday, Dece Cle at Cin (Thu) Saturday, Decen Hou at KC (Sat) Pit at Bal (Sat) Sunday, Decem NYG at Atl NE at Buf Ari at Car Det at Chi Ten at Ind LAR at NYJ Phi at Was Den at LAC Min at Sea	12:00p (CT) 1:00p (ET) 12:00p (ET) 12:00p (CT) 2:25p (MT) 2:25p (MT) 4:25p (ET) 1:25p (PT) 4:25p (ET) 5:20p (PT) 3:20p (CT) 5:30p (PT)  WEEK 16 mber 19, 2024 12:00p (CT) 4:30p (ET) ber 22, 2024 1:00p (ET) 1:05p (PT)	FOX CBS FOX CBS CBS CBS FOX FOX NBC*  ABC* ESPN*  Prime Video*  NBC FOX CBS FOX CBS FOX	Games TBD Games TBD Games TBD Games TBD Games TBD Week 18 Game P SF at Ari Car at Atl Cle at Bal Was at Dal KC at Den Min at Det Chi at GB Jax at Ind Sea at LAR LAC at LV Buf at NE Mia at NYJ NYG at Phi Cin at TB Hou at Ten	TBD	FOX* CBS* FOX* NBC*  Retwork TBD





					202	23 N	FL DI	IVISIO	ONAL STANDINGS								
AFC East	W	L	Т	Pct	Home	Road	Conf	Div	NFC East	W	L	Т	Pct	Home	Road	Conf	Div
y-Buffalo Bills	11	6	0	.647	7-2-0	4-4-0	7-5-0	4-2-0	y-Dallas Cowboys	12	5	0	.706	8-0-0	4-5-0	9-3-0	5-1-0
x-Miami Dolphins	11	6	0	.647	7-2-0	4-4-0	7-5-0	4-2-0	x-Philadelphia Eagles	11	6	0	.647	6-2-0	5-4-0	7-5-0	4-2-0
New York Jets	7	10	0	.412	4-5-0	3-5-0	4-8-0	2-4-0	New York Giants	6	11	0	.353	4-4-0	2-7-0	5-7-0	3-3-0
New England Patriots	4	13	0	.235	1-8-0	3-5-0	4-8-0	2-4-0	Washington Commanders	4	13	0	.235	1-7-0	3-6-0	2-10-0	0-6-0
AFC North	W	L	Т	Pct	Home	Road	Conf	Div	NFC North	W	L	Т	Pct	Home	Road	Conf	Div
z-Baltimore Ravens	13	4	0	.765	6-3-0	7-1-0	8-4-0	3-3-0	y-Detroit Lions	12	5	0	.706	6-2-0	6-3-0	8-4-0	4-2-0
x-Cleveland Browns	11	6	0	.647	8-1-0	3-5-0	8-4-0	3-3-0	x-Green Bay Packers	9	8	0	.529	5-3-0	4-5-0	7-5-0	4-2-0
x-Pittsburgh Steelers	10	7	0	.588	5-4-0	5-3-0	7-5-0	5-1-0	Minnesota Vikings	7	10	0	.412	2-6-0	5-4-0	6-6-0	2-4-0
Cincinnati Bengals	9	8	0	.529	6-3-0	3-5-0	4-8-0	1-5-0	Chicago Bears	7	10	0	.412	5-3-0	2-7-0	6-6-0	2-4-0
AFC South	w	L	Т	Pct	Home	Road	Conf	Div	NFC South	w	L	Т	Pct	Home	Road	Conf	Div
y-Houston Texans	10	7	0	.588	6-3-0	4-4-0	7-5-0	4-2-0	y-Tampa Bay Buccaneers	9	8	0	.529	4-4-0	5-4-0	7-5-0	4-2-0
Jacksonville Jaguars	9	8	0	.529	4-5-0	5-3-0	6-6-0	4-2-0	New Orleans Saints	9	8	0	.529	5-3-0	4-5-0	6-6-0	4-2-0
Indianapolis Colts	9	8	0	.529	4-5-0	5-3-0	7-5-0	3-3-0	Atlanta Falcons	7	10	0	.412	5-3-0	2-7-0	4-8-0	3-3-0
Tennessee Titans	6	11	0	.353	5-4-0	1-7-0	4-8-0	1-5-0	Carolina Panthers	2	15	0	.118	2-6-0	0-9-0	1-11-0	1-5-0
AFC West	W	L	т	Pct	Home	Road	Conf	Div	NFC West	W	L	т	Pct	Home	Road	Conf	Div
y-Kansas City Chiefs	11	6	0	.647	5-4-0	6-2-0	9-3-0	4-2-0	z-San Francisco 49ers	12	5	0	.706	5-3-0	7-2-0	10-2-0	5-1-0
Las Vegas Raiders	8	9	0	.471	6-3-0	2-6-0	6-6-0	4-2-0	x-Los Angeles Rams	10	7	0	.588	5-3-0	5-4-0	8-4-0	5-1-0
Denver Broncos	8	9	0	.471	5-4-0	3-5-0	5-7-0	3-3-0	Seattle Seahawks	9	8	0	.529	5-3-0	4-5-0	7-5-0	2-4-0
Los Angeles Chargers	5	12	0	.294	2-7-0	3-5-0	3-9-0	1-5-0	Arizona Cardinals	4	13	0	.235	2-6-0	2-7-0	3-9-0	0-6-0

x - Clinched Playoffs; y - Clinched Division; z - Clinched Home Field

New   New		1ATIT	NS OF	<b>FENSI</b>	VE AN	D DEF	ENSI	/E RAN	KING	S BY TH	HE WE	EEK AN	ID BY	THE S	EASO	N
1	2023 5	Season	NI	FL <u>OFFEN</u>	<u>SE</u>	AF	C OFFEN	ISE	2023 S	eason	NI	FL <u>DEFEN</u>	<u>SE</u>	AF	C DEFEN	ISE
2 LAC 21 11 22 111 5 133 2 LAC 20 3T 28 9 1 1 14 3 at Cle 30 25T 29 144 12 144 3 at Cle 17 5 27 7 2 14 4 Cin 28 15 28 13 8 144 4 Cin 12 2 4 23 6 1 11 5 at Ind 24 18 28 11 10 10 14 6 Bal 18 13 21 7 5 10 7 Bye 28 19 30 13 11 14 7 Bye 17 14 22 7 6 11 8 All 24 13 29 11 6 14 8 8 All 22 16 19 10 7 9 9 at Pit 23 12 26 11 6 13 9 at Pit 20 19 16 10 7 9 9 at Pit 23 12 26 11 6 13 9 at Pit 20 19 16 10 10 8 11 at Jax 27 18 27 13 10 14 11 at Jax 22 18 20 11 10 10 14 12 Car 28T 21T 26 14T 11 13 12 Car 17 15 18 8 8 10 13 Ind 26 17 27 12 9 14 11 13 12 Car 17 15 18 8 8 10 13 Ind 26 17 27 12 9 14 11 13 10 17 13 22 8 6 11 16 Sea 27 17 26 13 8 14 11 13 Ind 17 13 22 8 6 11 16 Sea 17 27 17 26 13 8 14 15 Hou 19 17 22 10 9 11 16 Sea 17 17 26 13 8 13 8 14 16 Sea 17 14 18 9 7 10 17 at Hou 27 17 28 13 8 14 7 15 18 Jax 28 17 29 14 7 15 18 Jax 29 17 29 14 7 15 18 Jax 18 19 10 6 11 19 10 6 11 19 10 6 11 7 14 18 9 9 7 10 11 11 10 11 11 11 11 11 11 11 11 11 11 11 11 11	Week								Week							
3						1			1							
Second Columbia						1										
5         at Ind         24         18         28         11         10         14         5         at Ind         15         9         23         6         4         11           6         Bal         26         17         29         12         10         14         6         Bal         18         13         21         7         5         10           7         Bye         28         19         30         13         11         14         7         Bye         17         14         22         7         6         11           8         Atl         24         13         29         11         6         14         8         Atl         22         16         19         10         7         9           10         at Pit         23         16         277         13         8         14         10         at Pit         20         19         16         10         10         10         at Pit         20         19         16         10         10         10         10         10         10         11         10         11         10         11         10         11 <td< td=""><td></td><td></td><td></td><td></td><td></td><td>1</td><td></td><td></td><td>_</td><td></td><td></td><td></td><td></td><td>1</td><td></td><td></td></td<>						1			_					1		
6         Bal         26         17         29         12         10         14         6         Bal         18         13         21         7         5         10           7         Bye         28         19         30         13         11         14         8         All         22         16         19         10         7         9           9         at Pit         23         12         26         11         6         13         9         at Pit         20         19         16         10         10         7         9           9         at Pit         23         12         26         14T         11         6         13         9         at Pit         20         11         10         10         8           11         at Jax         27         18         27         13         10         14         11         at Jax         22         18         8         8         10           12         Car         28T         27         12         9         14         11         at Jax         22         18         8         10           13         Ind	-					1			1 -			-		_	-	
The brace   The						1			1							
8 All 24 13 29 11 6 14 8 All 22 16 19 10 7 9 9 at Pit 23 12 26 11 6 13 9 at Pit 20 19 16 10 10 8 10 at TB 27 16 27T 13 8 14 10 at TB 19 16 17 9 8 8 8 11 at Jax 27 18 27 13 10 14 11 at Jax 22 18 20 11 10 10 12 Car 28T 21T 26 14T 11 13 12 Car 17 15 18 8 8 8 10 13 Ind 26 17 27 12 9 14 13 Ind 17 13 22 8 6 11 14 at Mia 25 18 24 12 9 14 13 Ind 17 13 22 8 6 6 11 15 Hou 26 18 24 12 8 12 15 Hou 19 17 22 10 9 11 16 Sea 27 17 26 13 8 14 16 Sea 17 14 18 9 7 11 17 at Hou 27 18 28 13 8 15 17 at Hou 17 14 16 9 7 9 18 Jax 28 17 29 14 7 15 18 Jax 28 17 29 14 7 15 18 Ind 26 17 5 24 9 4 16 Than 18 19 17 22 10 9 11 18 Jax 18 10 6 11 19 Jay 19 10 10 7 9 18 Jax 18 10 6 11 10 Jay 19 10 10 10 10 Jay 10 10 10 10 11 Jay 10 10 10 10 11 Jay 10 10 10 10 11 Jay 10 10 10 11 Jay 10 10 10 10 11 Jay 10 10 10 10 10 10 11 Jay 10 10 10 10 10 10 10 10 10 11 Jay 10 10 10 10 10 10 10 10 10 11 Jay 10 10 10 10 10 10 10 10 10 10 10 10 10						1			-					1		
9 at Pit 23 12 26 11 6 13 9 at Pit 20 19 16 10 10 8 11 at TB 27 16 27T 13 8 14 10 at TB 19 16 17 9 8 8 8 11 at Jax 27 18 27 13 10 14 11 at Jax 22 18 20 11 10 10 10 12 Car 28T 21T 26 14T 11 13 12 Car 17 15 18 8 8 8 10 11 at Jax 25 18 20 11 10 10 10 12 Car 28T 21T 26 14T 11 13 12 Car 17 15 18 8 8 8 10 11 at Jax 25 18 26 17 27 12 9 14 13 Ind 17 13 22 8 6 6 11 14 at Mia 25 18 24 12 9 12 14 at Mia 17 14 22 9 7 11 15 Hou 26 18 24 12 8 12 15 Hou 19 17 22 10 9 11 16 Sea 27 17 26 13 8 14 16 Sea 17 14 18 9 7 10 9 11 17 at Hou 27 18 28 13 8 15 17 at Hou 27 18 28 13 8 15 17 at Hou 17 14 16 9 7 9 11 17 at Hou 27 18 28 13 8 15 17 at Hou 17 14 16 9 7 9 18 Jax 28 17 29 14 7 15 18 18 Jax 18 13 18 10 6 11 17 Itlans in 2022 30 13 30 15 4 16 Itlans in 2022 23 1 32 2 13 1 16 Itlans in 2022 30 13 30 15 4 16 Itlans in 2022 23 1 32 2 13 1 16 Itlans in 2022 24 17 5 24 9 4 13 Itlans in 2022 23 1 32 2 13 1 16 Itlans in 2020 27 17 2 2 3 22 3 27 2 10 Titlans in 2020 28 19 29 14 9 16 Itlans in 2020 28 19 29 14 9 16 Itlans in 2021 2 2 25 5 2 12 Itlans in 2017 23 15 23 9 8 11 Itlans in 2017 23 15 23 9 8 11 Itlans in 2017 23 15 23 9 8 11 Itlans in 2017 24 26 15 5 1 12 Itlans in 2016 20 2 30 Itlans in 2017 24 26 27 17 25 17 18 18 10 16 15 9 1 Itlans in 2017 25 27 17 25 17 18 10 14 14 14 11 Itlans in 2018 27 31 15 16 15 9 1 Itlans in 2017 26 21 2 2 2 2 2 2 3 2 3 3 3 3 3 3 3 3 3 3						1			1	,				1 -		
10						1			_							
11						1			1 -	at Pit						
12   Car   28T   21T   26   14T   11   13   12   Car   17   15   18   8   8   10     13   Ind   26   17   27   12   9   14   13   Ind   17   13   22   8   6   I1     14   at Mia   25   18   24   12   8   12   14   at Mia   17   14   22   9   7   11     15   Hou   26   18   24   12   8   12   15   Hou   19   17   22   10   9   11     16   Sea   27   17   26   13   8   14   16   Sea   17   14   18   9   7   10     17   at Hou   27   18   28   13   8   15   17   at Hou   17   14   16   9   7   9     18   Jax   28   17   29   14   7   15   15   18   Jax   18   13   18   10   6   11     17   Itlans in 2023   28   17   29   14   7   15   15     18   Jax   28   17   29   14   7   15   15     18   Jax   28   17   29   14   7   15   15     18   Jax   28   17   29   14   7   15     18   Jax   28   17   29   14   7   15     18   Jax   28   17   29   14   7   15     19   Itlans in 2023   28   17   29   4   7   15     19   Itlans in 2023   28   17   29   4   7   15     19   Itlans in 2024   27   2   23   27   2   10     10   Itlans in 2020   27   2   23   27   2   10     10   Itlans in 2020   27   2   23   27   2   10     10   Itlans in 2018   25   7   29   11   3   14     11   Itlans in 2019   12   3   21   5   2   9     11   Itlans in 2019   22   30   31   30   31   4     11   Itlans in 2017   23   15   23   9   8   11     11   Itlans in 2018   25   7   29   11   3   14     11   Itlans in 2019   21   22   24   11   7   13    11   Itlans in 2016   11   3   25   5   2   11    11   Itlans in 2016   11   3   25   5   5   2   11    11   Itlans in 2011   7   31   12   8   16   5    11   Itlans in 2011   17   31   12   8   16   5    11   Itlans in 2010   27   17   25   15   10   13    11   Itlans in 2010   27   17   25   15   10   13    11   Itlans in 2000   12   2   2   3   6   2   10    11   Itlans in 2000   12   2   2   3   6   2   10    11   Itlans in 2000   17   27   10   3   14    11   Itlans in 2000   27   27   10   3   14    11   Itlans in 2000   27   27   3   3   4    11   Itlans in 2000   27   28   39   31   31    11	10	at TB		16	27T	1			10	at TB	19	16			8	
13		at Jax				1			1	at Jax				1		
14						1			1	Car				_		
15   Hou   26   18   24   12   8   12   15   Hou   19   17   22   10   9   11     16   Sea   27   17   26   13   8   14   16   Sea   17   14   16   9   7   9     18   Jax   28   17   29   14   7   15     Final regular season offensive rankings:   Titans in 2023   28   17   29   14   7   15     Titans in 2023   28   17   29   14   7   15     Titans in 2024   30   13   30   15   4   16     Titans in 2021   17   5   24   9   4   13     Titans in 2020   27   2   23   27   2   10     Titans in 2010   27   2   23   27   2   10     Titans in 2018   25   7   29   11   3   14     Titans in 2019   12   3   21   5   2   9     Titans in 2016   11   3   25   5   2   11     Titans in 2016   11   3   25   5   2   11     Titans in 2015   30   25   25T   16   10   14     Titans in 2014   29   26   22   14   21   11   7   7     Titans in 2011   27   27   27   27   27   27   27     Titans in 2011   27   27   27   27   27   27   27     Titans in 2011   27   27   27   27   27   27   27     Titans in 2013   22   14   21   11   7   7   11     Titans in 2010   27   17   25   15   10   13     Titans in 2010   27   17   25   15   10   13     Titans in 2010   27   17   25   15   10   13     Titans in 2010   27   17   25   15   10   13     Titans in 2010   27   17   25   15   10   13     Titans in 2010   27   17   25   15   10   13     Titans in 2010   27   17   25   15   10   13     Titans in 2010   27   17   25   15   10   13     Titans in 2010   27   17   25   15   10   3     Titans in 2000   27   27   23   9   10   12   5    Titans in 2000   27   27   27   27   27   27   27	13	Ind	26		27				13	Ind	17	13				11
16   Sea   27   17   26   13   8   14   16   Sea   17   14   18   9   7   10     17	14	at Mia	25	18	24	12	9	12	14	at Mia	17	14	22	9	7	11
Transic   Tran	15		26	18	24	12	8	12	15	Hou	19	17	22	10	9	11
Titans in 2013   28   17   29   14   7   15   15   18   Jax   18   13   18   10   6   11	16	Sea		17	26	13	8		16	Sea	17	14	18	9	7	10
Final regular season offensive rankings:   Titans in 2023	17	at Hou		18	28	13	8		17	at Hou		14		9	7	9
Titans in 2023	_18	Jax	28	17	29	14	7	15	_18	Jax	18	13	18	10	6	11
Titans in 2022         30         13         30         15         4         16         Titans in 2022         23         1         32         13         1         16           Titans in 2021         17         5         24         9         4         13         Titans in 2021         12         2         25         5         2         12           Titans in 2020         2T         2         23         2T         2         10         Titans in 2020         28         19         29         14         9         16           Titans in 2019         12         3         21         5         2         9         Titans in 2019         21         12         24         11         7         13           Titans in 2018         25         7         29         11         3         14         Titans in 2018         8         18         6         5         8         4           Titans in 2016         11         3         25         5         2         11         Titans in 2017         13         4         25         5         1         12           Titans in 2016         11         3         25         25T         16<	Final r	regular sea	ison offei	nsive rank	ings:				Final r	egular sea	son defe	nsive rank	kings:			
Titans in 2021         17         5         24         9         4         13         Titans in 2021         12         2         25         5         2         12           Titans in 2020         2T         2         23         2T         2         10         Titans in 2020         28         19         29         14         9         16           Titans in 2019         12         3         21         5         2         9         Titans in 2019         21         12         24         11         7         13           Titans in 2018         25         7         29         11         3         14         Titans in 2018         8         18         6         5         8         4           Titans in 2017         23         15         23         9         8         11         Titans in 2017         13         4         25         5         1         12           Titans in 2016         11         3         25         5         2         11         Titans in 2016         20         2         30         11         1         16           Titans in 2014         29         26         22         14         14 </td <td>Titans</td> <td>in 2023</td> <td>28</td> <td>17</td> <td>29</td> <td></td> <td>7</td> <td>15</td> <td>Titans</td> <td>in 2023</td> <td>18</td> <td>13</td> <td>18</td> <td>10</td> <td>6</td> <td>11</td>	Titans	in 2023	28	17	29		7	15	Titans	in 2023	18	13	18	10	6	11
Titans in 2020         2T         2         23         2T         2         10         Titans in 2020         28         19         29         14         9         16           Titans in 2019         12         3         21         5         2         9         Titans in 2019         21         12         24         11         7         13           Titans in 2018         25         7         29         11         3         14         Titans in 2018         8         18         6         5         8         4           Titans in 2017         23         15         23         9         8         11         Titans in 2017         13         4         25         5         5         1         12           Titans in 2016         11         3         25         5         2         11         Titans in 2016         20         2         30         11         1         16           Titans in 2015         30         25         25T         16         10         14         Titans in 2016         20         2         30         11         1         16           Titans in 2015         30         25         25T <td< td=""><td>Titans</td><td>in 2022</td><td>30</td><td>13</td><td>30</td><td>15</td><td>4</td><td>16</td><td>Titans</td><td>in 2022</td><td>23</td><td>1</td><td></td><td>13</td><td>1</td><td></td></td<>	Titans	in 2022	30	13	30	15	4	16	Titans	in 2022	23	1		13	1	
Titans in 2019 12 3 21 5 2 9 Titans in 2019 21 12 24 11 7 13  Titans in 2018 25 7 29 11 3 14 Titans in 2018 8 18 6 5 8 4  Titans in 2017 23 15 23 9 8 11 Titans in 2017 13 4 25 5 1 12  Titans in 2016 11 3 25 5 2 11 Titans in 2016 20 2 30 11 1 16  Titans in 2015 30 25 25T 16 10 14 Titans in 2015 12 18 7 8 12 3  Titans in 2014 29 26 22 14 14 14 11 Titans in 2014 27 31 15 16 15 9  Titans in 2013 22 14 21 11 7 11 Titans in 2014 27 31 15 16 15 9  Titans in 2012 26 21 22 12 10 11 Titans in 2012 27 24 26 15 11 14  Titans in 2011 17 31 12 8 16 5 Titans in 2011 18T 24 14 11 11  Titans in 2010 27 17 25 15 10 13 Titans in 2010 26 20 29 13 10 14  Titans in 2009 12 2 2 23 6 2 10 Titans in 2009 28 11T 31 14 5T 16  Titans in 2008 21 7 27 10 3 12 Titans in 2008 7 6 9 3 3 3 4  Titans in 2007 21 5 30 12 3 15 15 Titans in 2006 32 30 27 16 15 15  Titans in 2006 27 5 30 12 3 15 Titans in 2004 27 18 26 13 11 7  Titans in 2004 11 14 10 6 10 5 Titans in 2004 27 18 26 13 11 7  Titans in 2004 11 14 10 6 10 5 Titans in 2004 27 18 26 13 11 12  Titans in 2004 11 14 10 6 10 5 Titans in 2004 27 18 26 13 11 12  Titans in 2003 8 26 5 4 14 3 Titans in 2004 27 18 26 13 11 12  Titans in 2004 17 11 20 9 7 11 Titans in 2003 12 1 30 9 1 15  Titans in 2002 17 11 20 9 7 11 Titans in 2003 12 1 30 9 1 15  Titans in 2004 17 11 20 9 7 11 Titans in 2003 12 1 30 9 9 1 15  Titans in 2002 17 11 10 20 9 7 11 Titans in 2002 10 2 25 5 5 2	Titans	in 2021	17	5	24		4	13	Titans	in 2021	12	2	25	5	2	12
Titans in 2018	Titans	in 2020	2T	2	23	2T	2	10	Titans	in 2020	28	19	29	14	9	16
Titans in 2017         23         15         23         9         8         11         Titans in 2017         13         4         25         5         1         12           Titans in 2016         11         3         25         5         2         11         Titans in 2016         20         2         30         11         1         16           Titans in 2015         30         25         25T         16         10         14         Titans in 2015         12         18         7         8         12         3           Titans in 2014         29         26         22         14         14         11         Titans in 2014         27         31         15         16         15         9           Titans in 2013         22         14         21         11         7         11         Titans in 2013         14         20         11         8         8         6           Titans in 2012         26         21         22         12         10         11         Titans in 2012         27         24         26         15         11         14           Titans in 2011         17         31         12         8	Titans	in 2019	12	3		5	2	9	Titans	in 2019	21	12	24	11	7	13
Titans in 2016         11         3         25         5         2         11         Titans in 2016         20         2         30         11         1         16           Titans in 2015         30         25         25T         16         10         14         Titans in 2015         12         18         7         8         12         3           Titans in 2014         29         26         22         14         14         11         Titans in 2014         27         31         15         16         15         9           Titans in 2013         22         14         21         11         7         11         Titans in 2013         14         20         11         8         8         6           Titans in 2012         26         21         22         12         10         11         Titans in 2013         14         20         11         8         8         6           Titans in 2012         26         21         22         12         10         11         Titans in 2013         14         20         11         14         11         11         11         11         11         11         14         11 <td< td=""><td>Titans</td><td>in 2018</td><td></td><td></td><td></td><td>11</td><td>3</td><td>14</td><td>Titans</td><td>in 2018</td><td>8</td><td>18</td><td></td><td>5</td><td>8</td><td></td></td<>	Titans	in 2018				11	3	14	Titans	in 2018	8	18		5	8	
Titans in 2015         30         25         25T         16         10         14         Titans in 2015         12         18         7         8         12         3           Titans in 2014         29         26         22         14         14         11         Titans in 2014         27         31         15         16         15         9           Titans in 2013         22         14         21         11         7         11         Titans in 2013         14         20         11         8         8         6           Titans in 2012         26         21         22         12         10         11         Titans in 2012         27         24         26         15         11         14           Titans in 2011         17         31         12         8         16         5         Titans in 2011         18T         24         14         11         11         10           Titans in 2010         27         17         25         15         10         13         Titans in 2010         26         20         29         13         10         14           Titans in 2009         12         2         23         6<	Titans	in 2017	23	15		9	8	11	Titans	in 2017	13	4	25	5	1	
Titans in 2014         29         26         22         14         14         11         Titans in 2014         27         31         15         16         15         9           Titans in 2013         22         14         21         11         7         11         Titans in 2013         14         20         11         8         8         6           Titans in 2012         26         21         22         12         10         11         Titans in 2012         27         24         26         15         11         14           Titans in 2011         17         31         12         8         16         5         Titans in 2011         18T         24         14         11         11         10           Titans in 2010         27         17         25         15         10         13         Titans in 2010         26         20         29         13         10         14           Titans in 2009         12         2         23         6         2         10         Titans in 2009         28         11T         31         14         5T         16           Titans in 2008         21         7         27         10	Titans	in 2016	11		25	5	2	11	Titans	in 2016	20	2	30	11	1	16
Titans in 2013         22         14         21         11         7         11         Titans in 2013         14         20         11         8         8         6           Titans in 2012         26         21         22         12         10         11         Titans in 2012         27         24         26         15         11         14           Titans in 2011         17         31         12         8         16         5         Titans in 2011         18T         24         14         11         11         10           Titans in 2010         27         17         25         15         10         13         Titans in 2010         26         20         29         13         10         14           Titans in 2009         12         2         23         6         2         10         Titans in 2009         28         11T         31         14         5T         16           Titans in 2008         21         7         27         10         3         12         Titans in 2008         7         6         9         3         3         4           Titans in 2007         21         5         27         10	Titans	in 2015	30	25	25T	16	10	14	Titans	in 2015	12	18	7	8	12	3
Titans in 2012         26         21         22         12         10         11         Titans in 2012         27         24         26         15         11         14           Titans in 2011         17         31         12         8         16         5         Titans in 2011         18T         24         14         11         11         10           Titans in 2010         27         17         25         15         10         13         Titans in 2010         26         20         29         13         10         14           Titans in 2009         12         2         23         6         2         10         Titans in 2009         28         11T         31         14         5T         16           Titans in 2008         21         7         27         10         3         12         Titans in 2008         7         6         9         3         3         4           Titans in 2007         21         5         27         10         3         14         Titans in 2007         5         5         10         4         3         9           Titans in 2006         27         5         30         12	Titans	in 2014		26		14	14	11	Titans	in 2014	27		15	16	15	9
Titans in 2011         17         31         12         8         16         5         Titans in 2011         18T         24         14         11         11         10           Titans in 2010         27         17         25         15         10         13         Titans in 2010         26         20         29         13         10         14           Titans in 2009         12         2         23         6         2         10         Titans in 2009         28         11T         31         14         5T         16           Titans in 2008         21         7         27         10         3         12         Titans in 2008         7         6         9         3         3         4           Titans in 2007         21         5         27         10         3         14         Titans in 2007         5         5         10         4         3         9           Titans in 2006         27         5         30         12         3         15         Titans in 2006         32         30         27         16         15         15           Titans in 2005         17         23         9         10	Titans	in 2013	22	14	21	11	7	11	Titans	in 2013	14	20	11	8	8	6
Titans in 2010         27         17         25         15         10         13         Titans in 2010         26         20         29         13         10         14           Titans in 2009         12         2         23         6         2         10         Titans in 2009         28         11T         31         14         5T         16           Titans in 2008         21         7         27         10         3         12         Titans in 2008         7         6         9         3         3         4           Titans in 2007         21         5         27         10         3         14         Titans in 2007         5         5         10         4         3         9           Titans in 2006         27         5         30         12         3         15         Titans in 2006         32         30         27         16         15         15           Titans in 2005         17         23         9         10         12         5         Titans in 2005         19         22         17         10         11         7           Titans in 2004         11         14         10         6	Titans	in 2012	26	21	22	12	10	11	Titans	in 2012		24	26	15	11	14
Titans in 2009         12         2         23         6         2         10         Titans in 2009         28         11T         31         14         5T         16           Titans in 2008         21         7         27         10         3         12         Titans in 2008         7         6         9         3         3         4           Titans in 2007         21         5         27         10         3         14         Titans in 2007         5         5         10         4         3         9           Titans in 2006         27         5         30         12         3         15         Titans in 2006         32         30         27         16         15         15           Titans in 2005         17         23         9         10         12         5         Titans in 2005         19         22         17         10         11         7           Titans in 2004         11         14         10         6         10         5         Titans in 2004         27         18         26         13         11         12           Titans in 2003         8         26         5         4	Titans	in 2011	17	31	12	8	16	5	Titans	in 2011	18T	24	14	11	11	10
Titans in 2008         21         7         27         10         3         12         Titans in 2008         7         6         9         3         3         4           Titans in 2007         21         5         27         10         3         14         Titans in 2007         5         5         10         4         3         9           Titans in 2006         27         5         30         12         3         15         Titans in 2006         32         30         27         16         15         15           Titans in 2005         17         23         9         10         12         5         Titans in 2005         19         22         17         10         11         7           Titans in 2004         11         14         10         6         10         5         Titans in 2004         27         18         26         13         11         12           Titans in 2003         8         26         5         4         14         3         Titans in 2003         12         1         30         9         1         15           Titans in 2002         17         11         20         9         7 </td <td>Titans</td> <td>in 2010</td> <td>27</td> <td>17</td> <td>25</td> <td>15</td> <td>10</td> <td>13</td> <td>Titans</td> <td>in 2010</td> <td>26</td> <td>20</td> <td>29</td> <td>13</td> <td>10</td> <td>14</td>	Titans	in 2010	27	17	25	15	10	13	Titans	in 2010	26	20	29	13	10	14
Titans in 2007         21         5         27         10         3         14         Titans in 2007         5         5         10         4         3         9           Titans in 2006         27         5         30         12         3         15         Titans in 2006         32         30         27         16         15         15           Titans in 2005         17         23         9         10         12         5         Titans in 2005         19         22         17         10         11         7           Titans in 2004         11         14         10         6         10         5         Titans in 2004         27         18         26         13         11         12           Titans in 2003         8         26         5         4         14         3         Titans in 2003         12         1         30         9         1         15           Titans in 2002         17         11         20         9         7         11         Titans in 2002         10         2         25         5         2         13	Titans	in 2009	12	2	23	6	2	10	Titans	in 2009	28	11T	31	14	5T	16
Titans in 2006     27     5     30     12     3     15     Titans in 2006     32     30     27     16     15     15       Titans in 2005     17     23     9     10     12     5     Titans in 2005     19     22     17     10     11     7       Titans in 2004     11     14     10     6     10     5     Titans in 2004     27     18     26     13     11     12       Titans in 2003     8     26     5     4     14     3     Titans in 2003     12     1     30     9     1     15       Titans in 2002     17     11     20     9     7     11     Titans in 2002     10     2     25     5     2     13	Titans	in 2008	21	7	27	10	3	12	Titans	in 2008	7	6	9	3	3	4
Titans in 2005     17     23     9     10     12     5     Titans in 2005     19     22     17     10     11     7       Titans in 2004     11     14     10     6     10     5     Titans in 2004     27     18     26     13     11     12       Titans in 2003     8     26     5     4     14     3     Titans in 2003     12     1     30     9     1     15       Titans in 2002     17     11     20     9     7     11     Titans in 2002     10     2     25     5     2     13	Titans	in 2007	21	5	27	10	3	14	Titans	in 2007	5	5	10	4	3	9
Titans in 2004     11     14     10     6     10     5     Titans in 2004     27     18     26     13     11     12       Titans in 2003     8     26     5     4     14     3     Titans in 2003     12     1     30     9     1     15       Titans in 2002     17     11     20     9     7     11     Titans in 2002     10     2     25     5     2     13	Titans	in 2006	27	5	30	12	3	15	Titans	in 2006	32	30	27	16	15	15
Titans in 2003     8     26     5     4     14     3     Titans in 2003     12     1     30     9     1     15       Titans in 2002     17     11     20     9     7     11     Titans in 2002     10     2     25     5     2     13	Titans	in 2005	17	23	9	10	12	5	Titans	in 2005	19	22	17	10	11	7
Titans in 2002 17 11 20 9 7 11 Titans in 2002 10 2 25 5 2 13	Titans	in 2004	11	14	10	6	10	5	Titans	in 2004	27	18	26	13	11	12
	Titans	in 2003	8	26	5	4	14	3	Titans	in 2003	12	1	30	9	1	15
Titans in 2001 8 12 8T 5 8 4 Titans in 2001 25 5 31 15 3 16	Titans	in 2002	17	11	20	9	7	11	Titans	in 2002	10	2	25	5	2	13
			8			1	8				25			15		
Titans in 2000 14 7 16 8 6 8 Titans in 2000 1 3 1 1 2 1						8		8	1					1		
Titans in 1999 13 13 13T 6 9 5T Titans in 1999 17 10 25 12 6 15			13			6	9		1		17	10	25	12		



# TENNESSEE TITANS OFFENSIVE AND DEFENSIVE STATS, 1999-2023 (REGULAR SEASON) 1999-2023 TITANS - OFFENSE

										1999–20	)23 TIT	ANS - <u>C</u>	DFFENS	<u>E</u>											
OFFENSE	2023	2022	2021	2020	2019	2018	2017	2016	2015	2014	2013	2012	2011	2010	2009	2008	2007	2006	2005	2004	2003	2002	2001	2000	1999
GAMES (Won-Lost)	6-11	7-10	12-5	11-5	9-7	9-7	9-7	9-7	3-13	2-14	7-9	6-10	9-7	6-10	8-8	13-3	10-6	8-8	4-12	5-11	12-4	11-5	7-9	13-3	13-3
FIRST DOWNS	298	277	362	381	317	289	290	322	298	258	311	260	281	252	288	268	306	261	279	308	310	312	288	299	294
Rushing	103	104	134	142	104	106	97	115	66	75	103	70	71	73	115	108	118	105	72	85	84	112	87	107	109
Passing	158	153	194	203	177	156	157	175	195	159	172	166	185	155	154	143	171	133	191	200	211	182	179	167	167
Penalty	37	20	34	36	36	27	36	32	37	24	36	24	25	24	19	17	17	23	16	23	15	18	22	25	18
YDS GAINED (tot)	4,913	5,045	5,822	6,343	5,805	4,998	5,024	5,728	4,988	4,859	5,390	5,010	5,361	4,834	5,623	5,018	4,987	4,810	5,122	5,487	5,501	5,272	5,352	5,350	5,296
Avg per Game	289.0	296.8	342.5	396.4	362.8	312.4	314.0	358.0	311.8	303.7	336.9	313.1	335.1	302.1	351.4	313.6	311.7	300.6	320.1	342.9	343.8	329.5	334.5	334.4	331.0
RUSHING (net)	1,846	2,131	2,404	2,690	2,223	2,023	1,833	2,187	1,485	1,447	1,894	1,687	1,438	1,727	2,592	2,199	2,109	2,214	1,525	1,871	1,623	1,952	1,794	2,085	1,811
Avg per Game	108.6	125.4	141.4	168.1	138.9	126.4	114.6	136.7	92.8	90.4	118.4	105.4	89.9	107.9	162.0	137.4	131.8	138.4	95.3	116.9	101.4	122.0	112.1	130.3	113.2
Rushes	444	487	551	521	445	454	443	476	371	356	462	378	376	406	499	508	543	469	397	420	486	511	468	546	459
Yards per Rush	4.2	4.4	4.4	5.2	5.0	4.5	4.1	4.6	4.0	4.1	4.1	4.5	3.8	4.3	5.2	4.3	3.9	4.7	3.8	4.5	3.3	3.8	3.8	3.8	3.9
PASSING (net)	3,067	2,914	3,418	3,653	3,582	2,975	3,191	3,541	3,503	3,412	3,496	3,323	3,923	3,107	3,031	2,819	2,878	2,596	3,597	3,616	3,878	3,320	3,558	3,265	3,485
Avg per Game	180.4	171.4	201.1	228.3	223.9	185.9	199.4	221.3	218.9	213.3	218.5	207.7	245.2	194.2	189.4	176.2	179.9	162.3	224.8	226.0	242.4	207.5	222.4	204.1	217.8
Passes Att.	494	456	535	485	448	437	496	504	551	513	533	540	584	474	476	453	464	447	594	589	502	500	515	462	527
Completed	304	285	359	316	297	293	306	307	342	299	328	318	353	273	271	265	288	226	358	356	315	306	307	286	304
Pct Completed	61.5	62.5	67.1	65.2	66.3	67.0	61.7	60.9	62.1	58.3	61.5	58.9	60.4	57.6	56.9	58.5	62.1	50.6	60.3	60.4	62.7	61.2	59.6	61.9	57.7
Yards Gained	3,512	3,227	3,745	3,826	3,956	3,255	3,394	3,720	3,893	3,738	3,710	3,577	4,113	3,278	3,104	2,902	3,077	2,748	3,797	3,933	4,031	3,441	3,867	3,430	3,622
Sacked	64	49	47	25	56	47	35	28	54	50	37	39	24	27	15	12	30	29	31	44	25	21	43	28	25
Yards Lost	445	313	327	173	374	280	203	179	390	326	214	254	190	171	73	83	199	152	200	317	153	121	309	165	137
Had intercepted	11	11	14	7	8	12	17	11	17	16	16	16	14	15	15	9	17	19	14	19	9	15	17	16	13
Yards Opp Ret	101	179	252	81	204	219	262	203	263	214	132	260	167	120	121	88	116	250	293	306	264	179	163	236	227
Opp TDs on Int	1	1	0	0	0	1	2	3	3	1	1	4	3	1	0	0	0	2	4	2	3	2	2	3	2
PUNTS	80	90	58	50	78	75	75	77	88	89	79	83	86	77	69	87	73	88	78	79	71	66	85	76	90
Avg Yards	50.1	53.1	44.3	45.1	47.1	46.4	49.7	44.2	47.4	46.3	42.9	46.4	43.6	42.9	43.4	42.8	41.9	42.7	43.2	42.9	43.9	41.3	42.0	40.8	42.5
PUNT RETURNS	42	36	30	23	22	27	36	30	38	30	31	31	47	27	33	34	42	37	45	40	37	28	36	53	40
Avg Return	7.9	8.4	9.8	9.0	7.7	8.8	8.5	7.9	8.1	6.9	7.7	15.3	10.4	12.2	6.7	9.7	8.7	12.6	9.3	4.3	11.6	7.8	7.8	12.7	9.0
Returned for TD	0	0	0	0	0	0	0	0	0	0	0	3	1	1	0	0	0	3	1	0	1	0	0	1	1
KICKOFF RETURNS	18	37	40	38	30	23	28	33	33	48	44	63	32	64	69	52	52	79	70	79	68	50	71	47	56
Avg Return	20.7	21.4	19.5	20.2	21.3	32.0	22.1	19.1	20.6	23.4	24.9	23.6	26.0	24.3	20.5	25.4	21.1	23.2	24.2	19.7	19.1	19.6	19.9	26.1	18.6
Returned for TD	0	0	0	1	0	1	0	0	0	0	0	1	1	1	0	0	0	0	0	0	0	0	1	0	0
PENALTIES	110	111	103	86	99	82	85	110	93	111	101	106	104	128	98	108	101	94	125	110	110	112	119	107	114
Yards Penalized	882	956	973	783	932	727	785	1,012	779	961	900	847	960	1,040	821	855	773	803	1,002	923	887	891	1,025	870	1,069
FUMBLES BY	19	23	25	15	21	18	10	17	25	23	27	21	17	22	27	18	32	29	27	33	24	20	18	24	17
Fumbles Lost	9	12	11	5	9	6	8	7	16	10	9	12	8	14	16	8	17	7	12	12	12	10	11	14	9
Opp Fumbles	19	19	21	21	16	14	23	12	16	7	24	15	20	25	20	28	26	19	20	22	21	22	21	39	39
Opp Fum Lost	8	6	6	8	9	6	9	6	8	4	12	5	12	8	7	11	12	11	11	12	13	11	11	13	24
POSS. TIME (avg)	29:14	29:16	32:40	28:28	28:31	29:28	29:51	30:32	29:25	27:31	30:00	27:18	27:52	25:54	28:27	29:09	31:38	27:17	31:13	31:40	32:52	32:47	31:29	33:48	31:30
TOUCHDOWNS	31	34	49	62	54	34	33	46	37	28	41	36	34	40	39	41	28	36	33	41	48	42	39	38	46
Rushing	16	16	23	26	21	15	18	16	10	6	16	10	8	13	19	24	17	15	8	12	11	16	12	14	19
Passing	14	16	22	33	29	16	14	29	25	20	22	17	22	24	16	13	9	13	20	27	30	22	23	18	23
Returns	1	2	4	3	4	3	1	1	2	2	3	9	4	3	4	4	2	8	5	2	7	4	4	6	4
EXTRA-PT KICKS	28/30	32/33	43/47	51/53	50/52	28/31	31/33	39/41	29/31	27/27	41/41	35/35	34/34	38/38	37/37	40/40	28/28	32/32	30/32	39/39	43/44	36/36	34/35	37/38	43/43
2-PT CONVERSIONS	1/1	1/1	2/2	4/7	1/2	0/1	0/0	0/5	3/5	0/1	0/0	1/1	0/0	1/2	1/2	1/1	0/0	3/3	0/1	1/2	3/4	2/6	3/4	0/0	1/3
FIELD GOALS/FGA	29/30	20/24	26/32	20/28	8/18	26/30	35/42	22/24	14/16	19/22	25/29	25/31	29/32	24/26	27/32	29/33	35/39	22/28	23/29	19/27	32/37	25/31	20/28	27/33	21/25
POINTS SCORED	305	298	419	491	402	310	334	381	299	254	362	330	325	356	354	375	301	324	299	344	435	367	336	346	392
TURNOVER DIFF.	-6	-3	-3	+11	+6	-1	-4	0	-14	-10	0	-4	+1	-4	-4	+14	0	+2	-6	-1	+13	+4	-4	0	+19

#### 1999-2023 TITANS - DEFENSE

										1999–20	)23 TIT	ANS - <u>[</u>	PEFENS	<u>E</u>											
DEFENSE	2023	2022	2021	2020	2019	2018	2017	2016	2015	2014	2013	2012	2011	2010	2009	2008	2007	2006	2005	2004	2003	2002	2001	2000	1999
POINTS ALLOWED	367	359	354	439	331	303	356	378	423	438	381	471	317	339	402	234	297	400	421	439	324	324	388	191	324
OPP FIRST DOWNS	334	339	331	391	335	298	323	324	317	357	329	358	324	356	323	276	268	329	294	318	275	297	300	215	300
Rushing	103	93	90	113	95	98	68	70	101	119	108	122	111	107	89	81	80	121	89	99	79	75	79	62	81
Passing	189	215	204	247	213	182	231	227	192	211	191	210	187	214	210	166	165	181	180	189	167	197	192	134	193
Penalty	42	31	37	31	27	18	24	27	24	27	30	26	26	35	24	29	23	27	25	30	29	25	29	19	26
OPP YARDS GAINED	5,697	5,978	5,607	6,372	5,752	5,334	5,248	5,720	5,475	5,968	5,407	5,999	5,682	5,883	5,850	4,698	4,665	5,915	5,110	5,724	4,901	4,964	5,515	3,814	5,245
Avg per Game	335.1	351.6	329.8	398.3	359.5	333.4	328.0	357.5	342.2	373.0	337.9	374.9	355.1	367.7	365.6	293.6	291.6	369.7	319.4	357.8	306.3	310.3	344.7	238.4	327.8
OPP RUSHING(net)	1,831	1,307	1,438	1,933	1,672	1,863	1,420	1,413	1,797	2,195	1,795	2,035	2,053	1,851	1,711	1,502	1,478	2,313	1,894	1,917	1,295	1,424	1,431	1,390	1,550
Avg per Game	107.7	76.9	84.6	120.8	104.5	116.4	88.8	88.3	112.3	137.2	112.2	127.2	128.3	115.7	106.9	93.9	92.4	144.6	118.4	119.8	80.9	89.0	89.4	86.9	96.9
Rushes	480	390	368	427	415	429	398	356	462	515	446	483	461	474	402	403	369	506	449	421	342	372	405	387	383
Yards per Rush	3.8	3.4	3.9	4.5	4.0	4.3	3.6	4.0	3.9	4.3	4.0	4.2	4.5	3.9	4.3	3.7	4.0	4.6	4.2	4.6	3.8	3.8	3.5	3.6	4.0
OPP PASSING(net)	3866	4,671	4,169	4,439	4,080	3,471	3,828	4,307	3,678	3,773	3,612	3,964	3,629	4,032	4,139	3,196	3,187	3,602	3,216	3,807	3,606	3,540	4,084	2,424	3,695
Avg per Game	227.4	274.8	245.2	277.4	255.0	216.9	239.3	269.2	229.9	235.8	225.8	247.8	226.8	252.0	258.7	199.8	199.2	225.1	201.0	237.9	225.4	221.3	255.3	151.5	230.9
Passes Att.	571	671	628	630	598	533	605	635	502	545	545	564	591	625	604	575	569	530	470	524	546	562	559	466	557
Completed	387	439	395	423	386	337	369	388	319	347	344	374	369	410	404	342	349	335	296	333	332	339	328	242	312
Pct Completed	67.8	65.4	62.9	67.1	64.5	63.2	61.0	61.1	63.5	63.7	63.1	66.3	62.4	65.6	66.9	59.5	61.3	63.2	63.0	63.5	60.8	60.3	58.7	51.9	56.0
Sacked	45	39	43	19	43	39	43	40	39	39	36	39	28	40	32	44	40	26	41	32	38	40	32	55	54
Yards Lost	315	264	316	154	276	248	272	278	271	222	227	241	180	272	224	262	241	148	246	220	223	213	175	337	305
INTERCEPTED BY	6	14	16	15	14	11	12	12	11	12	13	19	11	17	20	20	22	17	9	18	21	18	13	17	16
Yards Returned	86	149	128	189	158	120	154	68	164	122	113	358	179	198	433	351	358	282	129	285	312	198	78	285	257
Returned for TD	1	1	2	0	1	2	0	0	1	1	1	4	1	1	4	3	2	2	2	1	3	3	0	4	1
OPP PUNT RETURNS	29	59	22	20	30	33	41	36	47	43	35	39	36	35	29	32	31	33	32	31	30	28	36	28	45
Avg return	11.3	10.8	10.1	8.6	9.0	9.0	7.0	9.6	12.9	8.1	6.0	10.4	6.1	6.1	7.2	9.1	8.8	8.4	4.5	6.3	9.2	13.9	7.3	5.7	7.4
OPP KICKOFF RET	35	32	40	37	37	25	32	21	22	31	45	33	30	56	71	61	58	58	57	69	81	74	57	76	76
Avg return	23.3	20.3	20.3	22.2	23.7	27.8	23.4	22.0	27.2	27.6	24.4	26.1	22.7	24.8	24.1	25.0	24.2	21.8	22.6	20.1	18.8	20.0	24.9	20.9	21.0
OPP TOUCHDOWNS	33	41	38	55	39	32	36	43	51	48	40	55	34	32	48	25	35	46	51	52	35	40	46	20	39
Rushing	10	9	14	18	14	9	5	10	11	17	21	16	10	7	16	12	11	20	12	18	10	7	17	7	8
Passing	20	29	24	36	25	21	27	25	34	28	15	31	21	23	31	12	21	24	33	29	20	27	27	10	26
Returns	3	3	Λ	1	Ω	2	1	8	6	3	1	8	3	2	1	1 1	3	2	6	5	5	6	2	3	5





			202	24 1	ΓΕΝΙ	NES:	SEE	TIT	ANS	PRESEASON S	TAT	ISTICS				
TENNESSEE TITANS		OST 0								RUSHING		ATT	YDS	AVG	LONG	TD
	RESULT			PONE			Т	IME/AT		Willis		8	72	9.0	28	0
	W 17-13				NCISCO	)			62,832	Chestnut		18	54	3.0	22	0
W3- 8/17	W 16-15		SEA	ATTLE	1				60,200	Haskins		13	40	3.1	8	0
W4- 8/25			at N	lew O	rleans			2:00	pm ET	Pollard		4	35	8.8	24	0
TEAM TOTALS					Т	EAM		OPPON	IENTS	Small		17	31	1.8	7	0
FIRST DOWNS						42			28	Rudolph		6	17	2.8	10	0
Rushing						13			7	Levis		2	3	1.5	2	1
Passing						23			20	Spears		3	2	0.7	4t	1
Penalty						6			1	TEAM		71	254	3.6	28	2
3rd Downs				1	4-32 (43	.8%)		6-20 (3	30.0%)	OPPONENTS		37	131	3.5	21	2
4th Downs					1-3 (33	.3%)		0-2	(0.0%)	RECEIVING		REC	YDS	AVG	LONG	TD
AVG. POSSESSION P	ER 60 MIN	IS			3	36:34			23:26	Martin-Robinson		5	68	13.6	18	0
TOTAL NET YARDS						674			525	Chestnut		4	66	16.5	36	0
Avg. Per Game					3	37.0			262.5	J. Jackson		5	63	12.6	24	0
Total Plays						137			97	Kinsey		4	58	14.5	17	0
Avg. Per Play						4.9			5.4	Oliver		5	38	7.6	14	0
NET YARDS RUSHING	G					254			131	Schnee		2	24	12.0	14	0
Avg. Per Game					1	27.0			65.5	Small		4 1	24 22	6.0 22.0	16 22	0
Attempts						71			37	Ridley		2	22	10.0	22 15t	1
NET YARDS PASSING	3					420			394	Westbrook-Ikhine		3	20 18	6.0	7	0
Avg. Per Game					2	210.0			197.0	Philips		2	18	7.0	8	0
Sacked/Yards Lost						4/20			5/41	Odukoya Burks		1	12	12.0	12	0
Gross Yards						440		/-	435	Pollard		2	11	5.5	6	0
Att-Comp				4	1-62 (66	,	;	36-55 (6	,	Spears		1	2	2.0	2	0
Had Intercepted					_	1			1	TEAM		41	440	10.7	36	1
PUNTS/AVERAGE	_					/44.5			0/47.2	OPPONENTS		36	435	12.1	33	1
PUNTS/NET AVERAG	E					/39.7		1	0/39.2	INTERCEPTIONS		INT	YDS	AVG	LONG	TD
PENALTIES/YARDS					13	3/105			15/86	Campbell		1	0	0.0	0	0
FUMBLES/LOST						1/1			2/0	TEAM		1	0	0.0	0	0
TOUCHDOWNS						3			3	OPPONENTS		1	4	4.0	4	0
Rushing						2 1			2	PUNTING	тот	YDS AVG		TB	IN20 LONG	BLK
Passing						0			0	Zentner	6	267 44.5		1	3 48	0
Returns SCORE BY PERIOD			,	21	Q2	Q3	Q4	ОТ	TOT	TEAM	6	267 44.5		1	3 48	0
TEAM				7	14	0	12	0	33	OPPONENTS	10	472 47.2		2	3 71	0
OPPONENTS				13	6	0	9	0	28	PUNT RETURNS	RET	FC	YDS	AVG	LONG	TD
OFFONEIVIS		TOUCH			O	U	9	U	20	J. Jackson	2	2	40	20.0	26	0
SCORING	тот	RU	PA	RT	XPK	XP2	FG	SAF	PTS	K. Jackson	1	0	0	0.0	0	0
Narveson	0	0	0	0		0	4/4	0	12	TEAM	3	2	40	13.3	26	0
Levis	1	1	0	0		0	0/0	0	6	OPPONENTS	2	3	9	4.5	5	0
Spears	1	1	0	0		0	0/0	0	6	KICKOFF RETURNS		RET	YDS	AVG	LONG	TD
Westbrook-Ikhine	1	0	1	0		0	0/0	0	6	K. Jackson		3	111	37.0	63	0
Folk	0	0	0	0		0	0/0	0	3	J. Jackson		1	19	19.0	19	0
Defensive 2-Pt Runbac	-	0; OPP-		J	5/5	J	J/ 1	J	J	TEAM		4	130	32.5	63	0
Safety On Try After TD		0; OPP-								OPPONENTS		7	187	26.7	41	0
TEAM	3	2	1	0	3/3	0-0	4/5	0	33	FIELD GOALS	<20	20-29	30-39	40-49	50+	TOT
OPPONENTS	3	2	1	0		0-1	3/3	0	28	Narveson	0/0	1/1	1/1	1/1	1/1	4/4
SACKS	J	_		J		٠.	3,0	J		Folk	0/0	0/0	0/0	0/0	0/1	0/1
Harrell- 2.0; Campbell-	1.0: Iton- 1	1.0: Cobi	ırn- 0.5:	Duke	- 0.5: TN	1- 5.0: O	PP- 4.0			TEAM	0/0	1/1	1/1	1/1	1/2	4/5
FUMBLES/LOST	-,	, , , ,	,	20	,, · · ·	2.2, 0				OPPONENTS	0/0	1/1	0/0	1/1	1/1	3/3
										EIELD COAL ATTEMPTS						

FIELD GOAL ATTEMPTS Narveson: W2-34G; W3-21G,59G,46G Folk: W2-52N

TEAM: W2-52N,34G; W3-21G,59G,46G; W4-

OPPONENTS: W2-; W3-27G,48G,50G; W4-

PASSING	ATT	COMP	YDS	COMP%	YDS/ATT	TD	TD%	INT	INT%	LONG	SAC/LST	RATING
Rudolph	34	20	251	58.8	7.38	1	2.9	0	0.0	36	1/3	91.7
Willis	23	17	154	73.9	6.70	0	0.0	1	4.3	24	3/17	73.5
Levis	5	4	35	80.0	7.00	0	0.0	0	0.0	22	0/0	95.8
TEAM	62	41	440	66.1	7.10	1	1.6	1	1.6	36	4/20	85.4
OPPONENTS	55	36	435	65.5	7.91	1	1.8	1	1.8	33	5/41	88.1



Rudolph- 1/1; TM- 1/1; OPP- 2/0



# 2024 TENNESSEE TITANS PRESEASON DEFENSIVE STATISTICS

		TACKLE	S	SA	CKS			INTER	RCEPTION	ONS		F	UMBLE	S
PLAYER	Tot	Solo	Asst	Sk	Yds	TFL	No	Yds	Lg	TD	PD	FF	FR	Yds
Campbell, Chance	16	11	5	1.0	10.0	2	1	0	0	0	1	0	0	0
Jeudy-Lally, Gabe	6	5	1	0.0	0.0	0	0	0	0	0	0	0	0	0
Molden, Elijah	6	4	2	0.0	0.0	0	0	0	0	0	0	0	0	0
Avery, Tre	5	2	3	0.0	0.0	0	0	0	0	0	2	0	0	0
Reese, Otis	5	2	3	0.0	0.0	1	0	0	0	0	0	0	0	0
Brown, Mike	4	2	2	0.0	0.0	0	0	0	0	0	0	0	0	0
Carter, Shyheim	4	3	1	0.0	0.0	0	0	0	0	0	0	0	0	0
Coburn, Keondre	4	1	3	1.0	7.5	0	0	0	0	0	0	1	0	0
Ellis, Keaton	4	3	1	0.0	0.0	0	0	0	0	0	0	0	0	0
Harrell, Jaylen	4	3	1	2.0	14.0	2	0	0	0	0	0	1	0	0
McLendon, T.K.	4	4	0	0.0	0.0	0	0	0	0	0	0	0	0	0
Williams, James	4	3	1	0.0	0.0	1	0	0	0	0	0	0	0	0
Davidson, Marlon	3	3	0	0.0	0.0	0	0	0	0	0	0	0	0	0
Garror, Eric	3	1	2	0.0	0.0	0	0	0	0	0	0	0	0	0
Gowan, Tay	3	2	1	0.0	0.0	0	0	0	0	0	1	0	0	0
Bohanna, Quinton	2	2	0	0.0	0.0	0	0	0	0	0	0	0	0	0
Brownlee, Jarvis	2	2	0	0.0	0.0	0	0	0	0	0	1	0	0	0
Gibbens, Jack	2	1	1	0.0	0.0	0	0	0	0	0	0	0	0	0
Iton, Isaiah	2	2	0	1.0	2.0	1	0	0	0	0	0	0	0	0
Murphy, Caleb	2	0	2	0.0	0.0	0	0	0	0	0	0	0	0	0
Murray, Kenneth	2	1	1	0.0	0.0	0	0	0	0	0	0	0	0	0
Anderson, Abdullah	1	0	1	0.0	0.0	0	0	0	0	0	0	0	0	0
Duke, Khalid	1	0	1	1.0	7.5	0	0	0	0	0	0	0	0	0
Hooker, Amani	1	1	0	0.0	0.0	0	0	0	0	0	0	0	0	0
Jackson, Matthew	1	1	0	0.0	0.0	0	0	0	0	0	0	0	0	0
Key, Arden	1	0	1	0.0	0.0	0	0	0	0	0	0	0	0	0
McCreary, Roger	1	1	0	0.0	0.0	0	0	0	0	0	0	0	0	0
Ray, Shane	1	1	0	0.0	0.0	1	0	0	0	0	0	0	0	0
Weaver, Rashad	1	0	1	0.0	0.0	0	0	0	0	0	1	0	0	0
Total	95	61	34	5.0	41.0	8	1	0	29	0	6	2	0	0

# **2024 TITANS SPECIAL TEAMS STATISTICS**

		TACKLE	S	FUM	BLES	В	LOCKS	;
PLAYER	Tot	Solo	Asst	FF	FR	PAT	FG	PUNT
Brownlee, Jarvis	2	2	0	0	0	0	0	0
Avery, Tre	1	1	0	0	0	0	0	0
Brown, Mike	1	1	0	0	0	0	0	0
Campbell, Chance	1	0	1	0	0	0	0	0
Gifford, Luke	1	1	0	0	0	0	0	0
Haskins, Hassan	1	0	1	0	0	0	0	0
Jackson, Matthew	1	1	0	0	0	0	0	0
Molden, Elijah	1	1	0	0	0	0	0	0
Narveson, Brayden	1	1	0	0	0	0	0	0
TEAM TOTALS:	10	8	2	0	0	0	0	0

# **MISCELLANEOUS STATISTICS**

		IACKLI	<b>-</b> S	FUM	<b>BLE2</b>
PLAYER	Tot	Solo	Asst	FF	FR
Schnee, Sam	1	1	0	0	0
<b>TEAM TOTALS:</b>	1	1	0	0	0

Legend:

Tot.... Total Tackles
Solo... Unassisted Tackles
Asst... Assisted Tackles
Sk... Quarterback Sacks
Yds... Yards Lost on Sack
QBP... Quarterback Pressure
TFL... Tackle for Loss
Int... Interceptions

Yds . . . . Interception Return Yards TD . . . . . Interceptions Return Touchdowns

PD .... Passes Defensed
FF ... Forced Fumble
FR ... Fumble Recoveries
Yds ... Yards on Fumble Returns





# 2023 TENNESSEE TITANS REGULAR SEASON STATISTICS

TENNESSEE TITANS:		OST 11								RUSHING		ATT		YDS	AVG	LONG	TD
	RESULT			PONE			T	IME/A		Henry		280		1167	4.2	69	12
	L 15-16				rleans		-00		70,024	Spears		100		453	4.5	23	2
	W 27-24 (C	)1)			ELES C	HARGI	=RS		67,438	Tannehill		17		74	4.4	23	1
	L 3-27 W 27-3			levela CINN					67,919	Levis		25		57 39	2.3 19.5	11 38	1
	L 16-23			diana					68,951 65,287	Moore Willis		2 5		21	4.2	36 11	0
	L 16-23			.TIMO	•				61,011	Burks		5		18	3.6	9	0
	W 28-23			ANTA					68,008	Ward		3		11	3.7	8	0
	L 16-20			ittsbu					65,969	Hopkins		2		9	4.5	5	0
	L 6-20			ampa	-				62,725	Okonkwo		2		6	3.0	4	0
	L 14-34			ackso					67,175	Hooker		1		2	2.0	2	0
	W 17-10			ROLIN					62,493	Zentner (LG)		1		0	0.0	0	0
W13- 12/3	L 28-31 (O	Τ)			POLIS				65,262	Zentner (TM)		1		0	0.0	0	0
W14- 12/11	W 28-27		at M	liami					66,068	Stonehouse		1		-11	-11.0	-11	0
W15- 12/17	L 16-19 (O	Τ)	HOI	JSTO	N				66,219	TEAM		444		1846	4.2	69	16
W16- 12/24	L 17-20		SEA	TTLE					60,181	OPPONENTS		480		1831	3.8	56t	10
	L 3-26			ousto					71,517	RECEIVING		REC		YDS	AVG	LONG	TD
	W 28-20		JAC	KSON	VILLE				63,744	Hopkins		75		1057	14.1	61t	7
TEAM TOTALS					TI	EAM		OPPON		Okonkwo		54		528	9.8	39	1
FIRST DOWNS						298			334	Moore		22		424	19.3	49	0
Rushing						103			103	Spears		52		385	7.4	48	1
Passing						158 37			189 42	Westbrook-Ikhine		28 16		370 221	13.2 13.8	33t 70	3
Penalty 3rd Downs				71	-212 (33		0	9-231 (		Burks Henry		28		214	7.6	70 46	0
4th Downs					1-20 (55			12-21 (	,	Philips		15		181	12.1	29	0
AVG. POSSESSION P	ER 60 MINS	s			,	9:14		12-21 (	30:46	Whyle		9		94	10.4	24	1
TOTAL NET YARDS	LICOO IVIII C	_				4913			5697	Wesco		1		21	21.0	21	0
Avg. Per Game						89.0			335.1	Kinsey		1		6	6.0	6	0
Total Plays						1002			1096	Rader		1		6	6.0	6	0
Avg. Per Play						4.9			5.2	Dowell		1		3	3.0	3	0
NET YARDS RUSHING	3					1846			1831	J. Simmons		1		2	2.0	2t	1
Avg. Per Game					1	08.6			107.7	TEAM		304		3512	11.6	70	14
Attempts						444			480	OPPONENTS		387		4181	10.8	59t	20
NET YARDS PASSING	}					3067			3866	INTERCEPTIONS		INT		YDS	AVG	LONG	TD
Avg. Per Game						80.4			227.4	Murphy-Bunting		2		12	6.0	10	0
Sacked/Yards Lost						/445			45/315	Molden		1		44	44.0	44t	1
Gross Yards				004		3512		(	4181	McCreary		1		18	18.0	18	0
Att-Comp				304	-494 (61	,	38	7-571 (	,	Hooker		1		10	10.0	10	0
Had Intercepted PUNTS/AVERAGE					90	11 /50.1			6 89/46.8	Edmunds (LG)		1		2 2	2.0 2.0	2	0
PUNTS/NET AVERAGE	F					43.0			39/40.6	Edmunds (TM) Wallace (LG)		1		2	2.0	2	0
PENALTIES/YARDS	_					/882			98/776	TEAM		6		86	14.3	44t	1
FUMBLES/LOST						19/9			19/8	OPPONENTS		11		101	9.2	29	1
TOUCHDOWNS						31			33	PUNTING	TOT		AVG	NET	TB	IN20 LONG	
Rushing						16			10	Stonehouse	53		53.1	43.9	10	28 74	. 1
Passing						14			20	Zentner (LG)	38	1705	44.9	40.4	4	10 64	. 0
Returns						1			3	Zentner (TM)	24	1115	46.5	41.4	2	8 64	
SCORE BY PERIOD			C		Q2	Q3	Q4	ОТ	TOT	Folk	2		40.5	39	0	0 41	
TEAM				8	118	59	64	6	305	TEAM	80		50.1	43	12	36 74	
OPPONENTS				32	97	88	111	9	367	OPPONENTS	69		46.8	41.5	2	26 63	
CCODING		TOUCHE			VDIZ	VDC		645	DTC	PUNT RETURNS	RET	FC		YDS	AVG	LONG	TD
SCORING Folk	<b>TOT</b> 0	<b>RU</b> 0	<b>PA</b> 0	<b>RT</b> 0	XPK 28/30	<b>XP2</b> 0	<b>FG</b> 29/30	SAF 0	<b>PTS</b> 115	Garror	21 11	5 6		159 100	7.6 9.1	15 21	0
	12	12	0	0	0/0	0	0/0	0	72	Kinsey	6	3		48	8.0	14	0
Henry Hopkins	7	0	7	0	0/0	0	0/0	0	42	K. Jackson Philips	4	0		23	5.8	12	0
Westbrook-Ikhine	3	0	3	0	0/0	1	0/0	0	20	TEAM	42	14		330	7.9	21	0
Spears	3	2	1	0	0/0	0	0/0	0	18	OPPONENTS	29	19		328	11.3	70	0
Levis	1	1	0	0	0/0	0	0/0	0	6	KICKOFF RETURNS	20	RET		YDS	AVG	LONG	TD
Molden	1	0	0	1	0/0	0	0/0	0	6	Spears		13		270	20.8	33	0
Okonkwo	1	0	1	0	0/0	0	0/0	0	6	Moore		4		89	22.3	26	0
J. Simmons	1	0	1	0	0/0	0	0/0	0	6	Philips		1		13	13.0	13	0
Tannehill	1	1	0	0	0/0	0	0/0	0	6	TEAM		18		372	20.7	33	0
Whyle	1	0	1	0	0/0	0	0/0	0	6	OPPONENTS		35		815	23.3	36	0
Hooker	0	0	0	0	0/0	0	0/0	0	2	FIELD GOALS	<20	20-29		30-39	40-49	50+	TOT
Defensive 2-Pt Runbac		er- 1; TN		P- 0						Folk	0/0	9/9		9/9	6/6	5/6	29/30
Safety On Try After TD		; OPP- (			00'0"		00/00	_		TEAM	0/0	9/9		9/9	6/6	5/6	29/30
TEAM	31	16	14	1	28/30	1-1		0	305	OPPONENTS	0/0	22/22		12/12	6/7	6/6	46/47
OPPONENTS	33	10	20	3	29/30	1-2	46/47	0	367	FIELD GOAL ATTEMPTS	200.14	2 220 440	. 14/2	440. 14	4 500 050	2. ME 270 F2	C 24C.

Autry- 11.5; Landry- 10.5; Key- 6.0; J. Simmons- 5.5; Edmunds (LG)- 2.5; Edmunds (TM)- 2.5; Al-Shaair- 2.0; McCreary- 2.0; Davidson (LG)- 1.0; Davidson (TM)- 1.0; Gibbens- 1.0; Gipson- 1.0; Johnson- 1.0; Tart (TM)- 1.0; TM- 45.0; OPP- 64.0

Levis- 7/4; Tannehill- 4/0; Garror- 2/2; Philips- 1/1; Stonehouse- 1/1; Willis- 1/1; Moore- 1/0; Spears- 1/0; Zentner (LG)- 1/0; Zentner (TM)- 1/0; TM- 19/9; OPP- 19/8

FIELD GOAL ATTEMPTS
Folk: W1-50G,27G,31G,45G,29G; W2-33G,41G; W3-44G; W4-53G,35G; W5-27G,53G,34G; W6-26G,27G,38G; W9-36G,36G,48G; W10-38G,51N,27G; W12-53G; W13-24G,46G; W14-28G,23G; W15-45G; W16-33G; W17-53G
TEAM: W1-50G,27G,31G,45G,29G; W2-33G,41G; W3-44G; W4-53G,35G; W5-27G,53G,34G; W6-26G,27G,38G; W8-3W9-36G,36G,48G; W10-38G,51N,27G; W11-; W12-53G; W13-24G,46G; W14-28G,23G; W15-45G; W16-33G; W17-53G; W18-OPPONENTS: W1-26G,33G,52G; W2-27G,30G,33G; W3-48G,52G; W4-21G; W5-43G,35G; W6-41G,28G,23G,29G,20G,36G; W8-29G,49G,39G; W9-29G,30G; W10-25G,35G; W11-30G,25G; W12-50G; W13-23G,46G,23G,28G; W14-44B,20G,31G; W15-23G,27G,53G,54G; W16-28G,27G; W17-28G,38G,27G,51G; W18-44G,30G

					200,21	0,000,040,	VV 10-200,21	O, WIII-200	,500,270,5	10, 1110-44	0,000	
PASSING	ATT	COMP	YDS	COMP%	YDS/ATT	TD	TD%	INT	INT%	LONG	SAC/LST	RATING
Levis	255	149	1808	58.4	7.09	8	3.1	4	1.6	61t	28/185	84.2
Tannehill	230	149	1616	64.8	7.03	4	1.7	7	3.0	70	32/230	78.5
Willis	5	4	74	80.0	14.80	0	0.0	0	0.0	48	4/30	118.8
Henry	3	2	14	66.7	4.67	2	66.7	0	0.0	12t	0/0	116.7
Hopkins	1	0	0	0.0	0.00	0	0.0	0	0.0	0	0/0	39.6
TEAM	494	304	3512	61.5	7.11	14	2.8	11	2.2	70	64/445	83.2
OPPONENTS	571	387	4181	67.8	7.32	20	3.5	6	1.1	59t	45/315	96.4





# 2023 TENNESSEE TITANS REGULAR SEASON DEFENSIVE STATISTICS

	1	ACKLE	S	SAC	CKS	ı			INTER	RCEPTIO	ONS		F	UMBLE	S
PLAYER	Tot	Solo	Asst	Sk	Yds	QBP	TFL	No	Yds	Lg	TD	PD	FF	FR	Yds
Al-Shaair, Azeez	163	84	79	2.0	2.0	11	9	0	0	0	0	4	0	1	0
Gibbens, Jack	92	54	38	1.0	9.0	7	3	0	0	0	0	3	0	0	0
McCreary, Roger	86	62	24	2.0	25.0	4	7	1	18	18	0	6	1	0	0
Hooker, Amani	80	65	15	0.0	0.0	2	3	1	10	10	0	7	0	0	0
Molden, Elijah	72	46	26	0.0	0.0	4	1	1	44	44t	1	4	1	1	1
Landry III, Harold	70	45	25	10.5	72.5	48	14	0	0	0	0	0	0	0	0
Murphy-Bunting, Sea	n 57	42	15	0.0	0.0	3	3	2	12	10	0	8	2	1	5
Autry, Denico	50	30	20	11.5	87.5	58	12	0	0	0	0	4	2	0	0
Byard, Kevin	47	30	17	0.0	0.0	1	0	0	0	0	0	0	0	1	0
Fulton, Kristian	46	37	9	0.0	0.0	0	2	0	0	0	0	5	0	0	0
Simmons, Jeffery	44	30	14	5.5	37.0	38	11	0	0	0	0	1	1	1	2
Wallace, K'Von	42	33	9	0.0	0.0	1	0	0	0	0	0	2	0	0	0
Avery, Tre	31	27	4	0.0	0.0	0	2	0	0	0	0	2	0	0	0
Key, Arden	30	17	13	6.0	43.0	57	4	0	0	0	0	2	2	0	0
Johnson, Jaleel	24	11	13	1.0	5.0	2	0	0	0	0	0	0	1	0	0
Garror, Eric	22	19	3	0.0	0.0	2	1	0	0	0	0	2	0	0	0
Peko, Kyle	22	12	10	0.0	0.0	5	2	0	0	0	0	1	0	0	0
Tart, Teair	21	15	6	1.0	7.0	12	7	0	0	0	0	0	0	0	0
Rice, Monty	17	8	9	0.0	0.0	0	1	0	0	0	0	0	0	0	0
Reese IV, Otis	16	8	8	0.0	0.0	0	0	0	0	0	0	0	0	0	0
Weaver, Rashad	16	8	8	0.0	0.0	6	4	0	0	0	0	1	0	0	0
Edmunds, Terrell	15	12	3	2.5	11.0	5	2	1	2	2	0	2	0	0	0
Davidson, Marlon	10	6	4	1.0	8.0	4	2	0	0	0	0	0	0	0	0
Jones, Naquan	8	0	8	0.0	0.0	4	0	0	0	0	0	0	0	0	0
McLendon, TK	8	3	5	0.0	0.0	2	0	0	0	0	0	0	0	1	0
Brown, Mike	7	5	2	0.0	0.0	1	0	0	0	0	0	1	0	0	0
Coburn, Keondre	7	2	5	0.0	0.0	3	0	0	0	0	0	0	0	0	0
Gipson, Trevis	6	1	5	1.0	8.0	6	0	0	0	0	0	0	1	0	0
Wallow, Garret	6	5	1	0.0	0.0	0	0	0	0	0	0	0	0	0	0
Bohanna, Quinton	4	2	2	0.0	0.0	0	0	0	0	0	0	0	0	0	0
Blacklock, Ross	2	1	1	0.0	0.0	3	0	0	0	0	0	0	0	0	0
Campbell, Chance	2	1	1	0.0	0.0	0	0	0	0	0	0	0	0	0	0
Carter, Shyheim	2	1	1	0.0	0.0	0	0	0	0	0	0	0	0	0	0
Jackson, Matthew	1	0	1	0.0	0.0	0	0	0	0	0	0	0	0	0	0
Vildor, Kindle	1	1	0	0.0	0.0	0	0	0	0	0	0	0	0	0	0
Stallworth, Taylor	0	0	0	0.0	0.0	1	0	0	0	0	0	0	0	0	0
TEAM TOTALS:	1,127	723	404	45.0	315.0	290	90	6	86	44	1	55	11	6	8

# **2023 TITANS SPECIAL TEAMS STATISTICS**

		TACKLE	S	FUMI	BLES	В	3	
PLAYER	Tot	Solo	Asst	FF	FR	PAT	FG	PUNT
Kendall, Anthony	9	5	4	0	0	0	0	0
Rice, Monty	9	6	3	0	0	0	0	0
Gifford, Luke	6	3	3	0	0	0	0	0
Edmunds, Terrell	5	2	3	0	0	0	0	0
Jackson, Matthew	5	3	2	0	0	0	0	0
Reese IV, Otis	5	4	1	0	0	0	0	0
Hooker, Amani	4	3	1	1	1	0	0	0
Rader, Kevin	4	2	2	0	0	0	0	0
Wallace, K'Von	4	3	1	0	0	0	0	0
Weaver, Rashad	4	3	1	0	0	0	0	0
Domann, Jojo	3	1	2	0	0	0	0	0
Dowell, Colton	3	2	1	0	0	0	0	0
Gibbens, Jack	3	1	2	0	0	0	0	0
Avery, Tre	2	1	1	0	0	0	0	0
Chestnut, Julius	2	1	1	0	0	0	0	0
Jones, Joe	2	0	2	0	0	0	0	0
Moore, Chris	2	1	1	1	0	0	0	0
Murphy, Caleb	2	1	1	0	0	0	0	0
Campbell, Chance	1	0	1	0	0	0	0	0
Carter, Shyheim	1	0	1	0	0	0	0	0
Cox, Morgan	1	1	0	0	0	0	0	0
Molden, Elijah	1	1	0	0	0	0	0	0
Okonkwo, Chig	1	0	1	0	0	0	0	0
Stonehouse, Ryan	1	1	0	0	0	0	0	0
Ward, Jonathan	1	1	0	0	0	0	0	0
Whyle, Josh	1	1	0	0	0	0	0	0
Autry, Denico 0		0	0	0	0	1	1	0
TEAM TOTALS:	82	47	35	2	1	1	1	0

# **MISCELLANEOUS STATISTICS**

	TACKLE	ES	FUMBLE		
Tot	Solo	Asst	FF	FR	
3	3	0	0	0	
2	2	0	0	1	
1	1	0	0	0	
1	1	0	0	0	
1	1	0	0	0	
1	1	0	0	2	
0	0	0	0	2	
0	0	0	0	1	
0	0	0	0	1	
0	0	0	0	1	
9	9	0	0	8	
	3 2 1 1 1 1 0 0	Tot         Solo           3         3           2         2           1         1           1         1           1         1           0         0           0         0           0         0           0         0           0         0           0         0	3 3 0 2 2 0 1 1 0 1 1 0 1 1 0 1 1 0 0 0 0 0 0 0 0 0 0	Tot         Solo         Asst         FF           3         3         0         0           2         2         0         0           1         1         0         0           1         1         0         0           1         1         0         0           0         0         0         0           0         0         0         0           0         0         0         0           0         0         0         0           0         0         0         0           0         0         0         0	

Lec	ıе	n	<u>d</u> :

Tot... Total Tackles
Solo... Unassisted Tackles
Asst... Assisted Tackles
Sk... Quarterback Sacks
Yds... Yards Lost on Sack
QBP... Quarterback Pressure
TFL... Tackle for Loss
Int. Interceptions

Int ... Interceptions
Yds ... Interception Return Yards
TD ... Interceptions Return Touchdowns

PD . . . . Passes Defensed

FF . . . Forced Fumble

FR . . . Fumble Recoveries

Yds . . . Yards on Fumble Returns





## 2024 NEW ORLEANS SAINTS PRESEASON STATISTICS

NEW ORLEANS SAINTS: WON 1, LOST 1									RUSHING		AT	Т	YDS	AVG	LONG	TD	
DATE	RESULT		OPF	ONEN	IT		Т	IME/AT	TEND	Mims		2	0	75	3.8	10	0
W2- 8/10	W 16-14		at A	rizona				6	32,764	Robinson		1	2	54	4.5	9	0
W3- 8/18	L 10-16		at S	an Fra	ncisco			7	71,124	Williams		1	1	52	4.7	15	0
W4- 8/25			TEN	INESS	EE			2:00	pm ET	Hill			5	21	4.2	11	1
TEAM TOTALS					TE	AM	(	OPPON		Rattler			5	13	2.6	6	1
FIRST DOWNS						36			37	Kibodi			7	12	1.7	5	0
Rushing						14			11	Haener			2	5	2.5	3	0
Passing						17			25	Kamara			2	3	1.5	5	0
Penalty						5			1	TEAM		6		235	3.7	15	2
3rd Downs				6	-26 (23.			11-29 (3		OPPONENTS		5		238	4.5	22	2
4th Downs					-20 (23. 5-6 (83.				,	RECEIVING		RE		YDS	AVG	LONG	TD
	ED CO MIN	_			,	,		1-4 (2	25.0%)								0
AVG. POSSESSION P	EK 60 MIIN	5				9:10			30:51	Perry			6 4	109	18.2 9.0	58 19	
TOTAL NET YARDS						557			643	Olave			•	36			0
Avg. Per Game						78.5			321.5	Fairchild			3	31	10.3	18	0
Total Plays						133			135	Holker			3	24	8.0	15	0
Avg. Per Play						4.2			4.8	Robinson			3	21	7.0	9	0
NET YARDS RUSHING	3					235			238	Nacua			2	19	9.5	13	0
Avg. Per Game					11	17.5			119.0	Austin			2	18	9.0	12	0
Attempts						64			53	Kibodi			3	17	5.7	9	0
NET YARDS PASSING	}					322			405	Means			2	16	8.0	9	0
Avg. Per Game					16	61.0			202.5	Morgan			1	13	13.0	13	0
Sacked/Yards Lost					(	3/17			6/25	Mims			2	8	4.0	5	0
Gross Yards						339			430	Moreau			1	7	7.0	7	0
Att-Comp				38	-66 (57.	6%)	4	14-76 (5	57.9%)	St. Brown			1	6	6.0	6	0
Had Intercepted					,	Ó		•	Ó	Wilson			2	6	3.0	5	0
PUNTS/AVERAGE					12/4	46.5			9/45.3	Jacobson			1	4	4.0	4	0
PUNTS/NET AVERAG	E				12/3				9/39.6	Williams			2	4	2.0	2	0
PENALTIES/YARDS						102			14/132	TEAM		3		339	8.9	58	0
FUMBLES/LOST					,	3/1			0/0	OPPONENTS		4		430	9.8	38	1
TOUCHDOWNS						2			3	INTERCEPTIONS		IN		YDS	AVG	LONG	TD
Rushing						2			2	TEAM			0	0	0	0	0
Passing						0			1	OPPONENTS			0	0	0	0	0
Returns						0			0	PUNTING	тот	YDS	AVG	NET	тв	IN20 LONG	BLK
SCORE BY PERIOD			Q		Q2	Q3	04	ОТ	TOT			303		37.6	1	3 49	0
TEAM				0	13	10	<b>Q4</b> 3	0	26	Hedley Hayball	7 5	255	43.3 51	36.4	1	0 61	0
				0		7				•							
OPPONENTS					13	/	10	0	30	TEAM	12	558	46.5	37.1	2		0
0000000		TOUCHD			VDIC	V-D-0			DT0	OPPONENTS	9	408	45.3	39.6	1	5 57	0
SCORING	TOT	RU	PA	RT	XPK	XP2	FG	SAF	PTS	PUNT RETURNS	RET	F		YDS	AVG	LONG	TD
Grupe	0	0	0	0	2/2	0	3/3	0	11	Wilson	3		1	32	10.7	14	0
Hill	1	1	0	0	0/0	0	0/0	0	6	McKinstry	0		1	0		0	0
Rattler	1	1	0	0	0/0	0	0/0	0	6	TEAM	3		2	32	10.7	14	0
Smyth	0	0	0	0	0/0	0	1/1	0	3	OPPONENTS	7		2	73	10.4	19	0
Defensive 2-Pt Runbac	k: TM- (	); OPP- 0								KICKOFF RETURNS		RE	Т	YDS	AVG	LONG	TD
Safety On Try After TD		); OPP- 0								Mims			4	96	24.0	29	0
TEAM	2	2	0	0	2/2	0-0	4/4	0	26	Robinson			2	56	28.0	29	0
OPPONENTS	3	2	1	0	3/3	0-0	3/4	0	30	TEAM			6	152	25.3	29	0
SACKS										OPPONENTS			6	153	25.5	30	0
Granderson- 1.5; Huds	on- 1.5; Bre	esee- 1.0;	Lalos-	1.0; H	eflin- 0.5	5; Sheph	nerd- 0.	5; TM- 6	6.0;	FIELD GOALS	<20	20-2	9	30-39	40-49	50+	TOT
OPP- 3.0										Grupe	0/0	1/	1	1/1	0/0	1/1	3/3
FUMBLES/LOST	1/0. D-1:	4/0. T	1 0/4	ODE	0/0					Smyth	0/0	0/	0	1/1	0/0	0/0	1/1
Rattler- 1/1; Lemieux- 1	I/U; Kobins	on- 1/U; II	vı- 3/1;	OPP-	0/0					TEAM	0/0	1/	1	2/2	0/0	1/1	4/4
										OPPONENTS	0/0	1/	1	1/1	1/1	0/1	3/4
										FIELD GOAL ATTEMPTS							
										Grupe: W2-26G,33G; W3-52G							

Grupe: W2-26G,33G; W3-52G Smyth: W2-37G TEAM: W2-26G,33G,37G; W3-52G; W4-OPPONENTS: W2-; W3-47G,24G,51N,36G; W4-

PASSING	ATT	COMP	YDS	COMP%	YDS/ATT	TD	TD%	INT	INT%	LONG	SAC/LST	RATING
Haener	26	16	183	61.5	7.04	0	0.0	0	0.0	58	0/0	82.7
Rattler	25	13	97	52.0	3.88	0	0.0	0	0.0	15	3/17	61.6
Carr	15	9	59	60.0	3.93	0	0.0	0	0.0	19	0/0	68.5
TEAM	66	38	339	57.6	5.14	0	0.0	0	0.0	58	3/17	71.5
OPPONENTS	76	44	430	57.9	5.66	1	1.3	0	0.0	38	6/25	78.3





# 2023 NEW ORLEANS SAINTS REGULAR SEASON STATISTICS

NEW ORLEANS SAINT	S: WON 9	, LOST 8								RUSHING		AT1	ī	YDS	AVG	LONG	TD
	RESULT			PONE			Т	IME/AT		Kamara		180		694	3.9	17	5
	V 16-15			NESS					70,024	Hill		81		401	5.0	27	4
	V 20-17			Carolina					72,709	Williams		106		306	2.9	17	1 1
	. 17-18			Green E MPA B					78,043	Miller		41 21		156 70	3.8 3.3	18 19	1 2
	. 9-26 V 34-0			lew En					70,003 64,628	Jones (TM) Carr		32		40	1.3	19	0
	. 13-20			lousto	-				71,810	Shaheed		7		37	5.3	12	0
	. 24-31				IVILLE				70,009	Bowden				32	6.4	29	0
	V 38-27			ndiana					65,427	Prentice		2		12	6.0	7	0
	V 24-17			CAGC					70,006	Robinson (LG)		1		2	2.0	2	0
W10- 11/12 L	. 19-27		at N	/linnes	ota			(	66,933	Winston		5	5	-6	-1.2	-1	0
W12- 11/26 L	. 15-24		at A	tlanta					70,166	TEAM		480	)	1742	3.6	29	13
W13- 12/3 L	28-33		DET	TROIT					70,003	OPPONENTS		462	2	2038	4.4	48	10
W14- 12/10 V	V 28-6			ROLIN				7	70,009	RECEIVING		REC	;	YDS	AVG	LONG	TD
	V 24-6		NΕ\	W YOF	RK GIAN	TS			70,038	Olave		87		1123	12.9	51	5
	. 22-30				geles Ra	ms			73,228	Shaheed		46		719	15.6	58t	5
	V 23-13			ampa	,				65,471	Kamara		75		466	6.2	25	1
	V 48-17		ATL	_ANTA					70,072	Thomas		39		448	11.5	31	1
TEAM TOTALS					16	AM		OPPON		J. Johnson		37 33		368	9.9	32	4 2
FIRST DOWNS Rushing						337 112			300 100	Hill		12		291 246	8.8 20.5	36 44	4
Passing						199			167	Perry Moreau		21		193	9.2	23	1
Penalty						26			33	Miller		10		117	11.7	33	0
3rd Downs				91-	235 (38.		78	3-226 (3		Bowden		11		83	7.5	17	0
4th Downs					9-19 (47.			11-26 (4		Williams		18		62	3.4	12	0
AVG. POSSESSION PE	R 60 MIN	S			,	1:10		(	28:50	Graham		6		39	6.5	12	4
TOTAL NET YARDS						732			5562	Kirkwood		5		37	7.4	13	1
Avg. Per Game					3	37.2			327.2	Jones (TM)		4	1	21	5.3	10	0
Total Plays					1	121			1054	Prentice		2	2	12	6.0	7	0
Avg. Per Play						5.1			5.3	Robinson (LG)		1		-2	-2.0	-2	0
NET YARDS RUSHING						742			2038	TEAM		406		4225	10.4	58t	28
Avg. Per Game						02.5			119.9	OPPONENTS		333		3768	11.3	71t	22
Attempts						480			462	INTERCEPTIONS		INT		YDS	AVG	LONG	TD
NET YARDS PASSING						1990			3524	Mathieu		4		122	30.5	74	1
Avg. Per Game						34.7 /235			207.3	Adebo		2		32	8.0	27	0
Sacked/Yards Lost Gross Yards						225		,	34/244 3768	Taylor Maye		2		16 5	8.0 2.5	16 5	0
Att-Comp				406-	- .606 (67		331	3-558 (5		Baun		1		10	10.0	10	0
Had Intercepted				400-	000 (07.	11	550	J-550 (C	18	Abram		1		0	0.0	0	0
PUNTS/AVERAGE					75/-	43.0		7	3/45.1	L. Johnson		1		0	0.0	0	0
PUNTS/NET AVERAGE						39.7			3/39.2	Lattimore		1		0	0.0	0	0
PENALTIES/YARDS						/846			02/775	Werner		1		0	0.0	0	0
FUMBLES/LOST						13/7			16/11	Yiadom		1		0	0.0	0	0
TOUCHDOWNS						44			34	TEAM		18	3	185	10.3	74	1
Rushing						13			10	OPPONENTS		11		181	16.5	92t	2
Passing						28			22	PUNTING	TOT	YDS	AVG	NET	TB	IN20 LONG	
Returns						3			2	Hedley	75	3224	43	39.7	4	31 62	
SCORE BY PERIOD				21	Q2	Q3	Q4	ОТ	TOT	TEAM	75	3224	43	39.7	4	31 62	
TEAM					111	91	126	0	402	OPPONENTS	73	3290	45.1	39.2	2	28 66	
OPPONENTS		TOLIOLIDA			107	35	93	0	327	PUNT RETURNS	RET 25	FC 23		YDS 339	AVG 13.6	LONG 76t	TD
SCORING	тот	TOUCHDO RU	PA	RT	XPK	XP2	FG	SAF	PTS	Shaheed Bowden	23 7	23		53	7.6	16	1 0
Grupe	0	0	0	0	40/40	0	30/37	0	130	TEAM	32	24		392	12.3	76t	1
Kamara	6	5	1	0	0/0	3	0/0	0	42	OPPONENTS	29	24		163	5.6	14	0
Hill	6	4	2	0	0/0	0	0/0	Ö	36	KICKOFF RETURNS		RE1		YDS	AVG	LONG	TD
Shaheed	6	0	5	1	0/0	0	0/0	0	36	Shaheed		18		384	21.3	28	0
Olave	5	0	5	0	0/0	1	0/0	0	32	Bowden		3	3	64	21.3	28	0
Graham	4	0	4	0	0/0	0	0/0	0	24	Hill		1		18	18.0	18	0
J. Johnson	4	0	4	0	0/0	0	0/0	0	24	TEAM		22	2	466	21.2	28	0
Perry	4	0	4	0	0/0	0	0/0	0	24	OPPONENTS		12	2	225	18.8	24	0
Jones (TM)	2	2	0	0	0/0	0	0/0	0	12	FIELD GOALS	<20	20-29		30-39	40-49	50+	TOT
Jackson	1	0	0	1	0/0	0	0/0	0	6	Grupe	0/0	10/12		6/6	8/10	6/9	30/37
Kirkwood	1	0	1	0	0/0	0	0/0	0	6	TEAM	0/0	10/12		6/6	8/10	6/9	30/37
Mathieu	1	0	0	1	0/0	0	0/0	0	6	OPPONENTS	0/0	10/10	)	9/9	6/10	5/6	30/35
Miller	1	1	0	0	0/0	0	0/0	0	6	FIELD GOAL ATTEMPTS	MO 200 2	2C. M/2 2	EC 46	NI: 10/4 2"	70 220 4	4C: ME E4C E	:2C: M6
Moreau	1 1	0	1 1	0	0/0 0/0	0	0/0 0/0	0	6 6	Grupe: W1-26G,33G,52G; -52N,48G,45G,29N; W7-51							
Thomas Williams	1	1	0	0		0		0	6	25G,52G,41G,45G,39G,54							
Defensive 2-Pt Runback	•	); OPP- 0	U	U	0/0	U	0/0	U	U	TEAM: W1-26G,33G,52G;							
Safety On Try After TD:		); OPP- 0								-52N,48G,45G,29N; W7-51 25G,52G,41G,45G,39G,54							
TEAM	44	13	28	3	40/40	4-4	30/37	0	402	24G,24G	14, VV IJ-, V	v 14-29IN;	** 10-	JUG, W II	o-, vv 17 <b>-</b> 4	JG,20G,30G;	VV 10-
OPPONENTS	34	10	22		29/29		30/35	0	327	OPPONENTS: W1-50G,27							
SACKS										48N; W6-24G,22G; W7-43							
Granderson- 8.5; D. Dav Jordan- 2.0; Howden- 1.0										W13-26G,32G; W14-47G,2 30G	Lou,4 IN; V	v 10-00G,	40G; V	v 10-20G	,41 IN,22G	,52G, VV 17-; V	V 10-

SACKS Granderson- 8.5; D. Davis- 6.5; Bresee- 4.5; Kpassagnon- 3.5; Shepherd- 3.0; Baun- 2.0; Jordan- 2.0; Howden- 1.0; Maye- 1.0; Taylor- 1.0; Foskey- 0.5; Werner- 0.5; TM- 34.0; OPP- 35.0

FUMBLES/LOST

Carr- 7/3; Baun- 1/1; Hill- 1/1; Prentice- 1/1; Shaheed- 1/1; Bowden- 1/0; Williams- 1/0; TM- 13/7: OPP- 16/11

13/7, 011 - 10/11												
PASSING	ATT	COMP	YDS	COMP%	YDS/ATT	TD	TD%	INT	INT%	LONG	SAC/LST	RATING
Carr	548	375	3878	68.4	7.08	25	4.6	8	1.5	58t	31/218	97.7
Winston	47	25	264	53.2	5.62	2	4.3	3	6.4	30	2/13	57.4
Hill	11	6	83	54.5	7.55	1	9.1	0	0.0	44	2/4	109.3
TEAM	606	406	4225	67.0	6.97	28	4.6	11	1.8	58t	35/235	94.8
OPPONENTS	558	333	3768	59.7	6.75	22	3.9	18	3.2	71t	34/244	79.7





## REGULAR SEASON: THE LAST TIME THE TENNESSEE TITANS ...

### **GAMES WON**

# WON BY SCORING IN THE LAST TWO MINUTES OF REGULATION

By Titans—Derrick Henry 3-yard run and Nick Folk PAT (1:49 remaining) at Miami, 12/11/23 (W)

**By Opponents**—Colby Parkinson 5-yard reception (0:57 remaining), vs. Seattle, 12/24/23 (L)

#### **WON OVERTIME GAME**

By Titans—at Tennessee 27, L.A. Chargers 24, 9/17/23 (W)

**By Opponents**—Houston 19, at Tennessee 16, 12/17/23 (L)

#### **WON BY 20 OR MORE POINTS**

By Titans—at Tennessee 27, Cincinnati 3, 10/1/23 (W)

**By Opponents**—Tennessee 3, at Houston 26, 12/31/23 (L)

#### **WON BY SHUTOUT**

**By Titans**—at Tennessee 20, Jacksonville 0, 12/12/21 (W)

**By Opponents**—at Denver 16, Tennessee 0, 10/13/19 (L)

### TEAM SCORING

#### **SCORED 50 POINTS**

By Titans—Never in Titans era (since 1999)

By Oilers—Houston 58, vs. Cleveland 14, 12/9/90 (W)

By Opponents—at Houston 57, Tennessee 14, 10/1/17 (L)

#### **SCORED 40 POINTS**

By Titans—at Houston 38, Tennessee 41, 1/3/21 (W)

**By Opponents**—Tennessee 7, at Buffalo 41, 9/19/22 (L)

#### **SCORED 20 POINTS IN A QUARTER**

**By Titans**—21 points in second quarter, vs. Cincinnati, 10/1/23 (W)

By Opponents—24 points in third quarter, at Buffalo, 9/19/22 (L)

#### **SCORED 30 POINTS IN A HALF**

**By Titans**—35 points in first half, at Indianapolis, 11/29/20 (W)

**By Opponents**—38 points in first half, vs. Cleveland, 12/6/20 (L)

#### SCORED TOUCHDOWNS ON OFFENSE, DEFENSE AND SPECIAL TEAMS

**By Titans**—One rushing, two interception returns, two punt returns, vs. Jacksonville, 12/30/12 (W)

By Opponents—Four passing, one interception return, two punt returns, at Oakland, 9/29/02 (L)

# SCORED A TOUCHDOWN ON FIRST OFFENSIVE POSSESSION

**By Titans**—Tyjae Spears 28-yard reception, vs. Jacksonville, 1/7/24 (W)

**By Opponents**—Alec Pierce 36-yard reception, vs. Indianapolis, 12/3/23 (L)

### **TEAM YARDAGE TOTALS**

#### **500 TOTAL NET YARDS**

By Titans—at Seattle (532 yards), 9/19/21 (W)
By Opponents—vs. Kansas City (530 yards), 11/10/19 (W)

#### **400 TOTAL NET YARDS**

By Titans—at Miami (403 yards), 12/11/23 (W) By Opponents—at Indianapolis (429 yards), 10/8/23 (L)

### **TEAM DEFENSE**

#### **HELD OPPONENT WITHOUT A TOUCHDOWN**

**By Titans**—at Tennessee 27, Cincinnati 3, 10/1/23 (W)

By Opponents—at Houston 26, Tennessee 3, 12/31/23 (L)

# HELD OPPONENT TO 200 OR FEWER NET YARDS OF OFFENSE

By Titans—at Houston (161 yards), 10/30/22 (W)

By Opponents—at Houston (187 net yards), 12/31/23 (L)

# HELD OPPONENT TO 50 OR FEWER YARDS RUSHING

By Titans—at Jacksonville (19 yards), 1/7/23 (L)
By Opponents—at Tampa Bay (42 yards), 11/12/23 (L)

# HELD OPPONENT TO 100 OR FEWER NET YARDS PASSING

By Titans—at Miami (78 net yards), 10/8/17 (L) By Opponents—at Cleveland (68 net yards), 9/24/23 (L)

#### SEVEN OR MORE SACKS BY TEAM (DEFENSE)

By Titans—at Arizona (8 sacks), 12/10/17 (L)
By Opponents—vs. Houston (7 sacks), 12/17/23 (L)

#### SIX OR MORE SACKS BY TEAM (DEFENSE)

By Titans—vs. Atlanta (6 sacks), 10/29/23 (W)
By Opponents—at Houston (6 sacks), 12/31/23 (L)

### **FIVE OR MORE SACKS BY TEAM (DEFENSE)**

By Concents—at Houston (6 sacks), 12/11/23 (W)

**By Opponents**—at Houston (6 sacks), 12/31/23 (L)

# FORCED FIVE OR MORE OPPONENT TURNOVERS

**By Titans**—vs. N.Y. Jets (4 interceptions, 1 fumble), 12/17/12 (W)

**By Opponents**—vs. Houston (4 interceptions, 1 fumble), 11/21/21 (L)

# FORCED FOUR OR MORE OPPONENT TURNOVERS

**By Titans**—vs. Jacksonville (4 interceptions, 0 fumbles), 12/12/21 (W)

**By Opponents**—vs. Jacksonville (1 interception, 3 fumbles), 12/11/22 (L)

### **SPECIAL TEAMS**

#### KICKOFF RETURNED FOR TOUCHDOWN

**By Titans**—A.J. Brown (42 yards) at Indianapolis, 11/29/20 (W)

**By Opponents**—Jakeem Grant (102 yards) at Miami, 9/9/18 (L)

#### **OPENING KICKOFF RETURNED FOR TOUCHDOWN**

**By Titans**—Derrick Mason (101 yards) at Cincinnati, 11/18/01 (W)

**By Opponents**—Josh Huff (107 yards) at Philadelphia, 11/23/14 (L)

#### PUNT RETURNED FOR TOUCHDOWN

**By Titans**—Darius Reynaud (twice—69 yards and 81 yards) vs. Jacksonville, 12/30/12 (W)

By Opponents—Jakeem Grant (74 yards) at Miami, 10/9/16 (W)

### FIELD GOAL BLOCKED

**By Titans**—Denico Autry at Miami (Jason Sanders), 12/11/23 (W)

**By Opponents**—Justin Reid, vs. Houston (Stephen Gostkowski), 10/18/20 (W)

#### FIELD GOAL BLOCKED, RETURNED FOR TD

**By Titans**—Tye Smith (63 yards) at Indianapolis (Adam Vinatieri's FG blocked by Dane Cruikshank), 12/1/19 (W)

**By Opponents**—Rob Morris (68 yards) at Indianapolis (Gary Anderson's FG blocked by Montae Reagor), 12/5/04 (L)

### PUNT BLOCKED

**By Titans**—Tim Shaw vs. Pittsburgh (Drew Butler), 10/11/12 (W)

**By Opponents**—Nick Cross, vs. Indianapolis (Ryan Stonehouse), 12/3/23 (L)

#### PUNT BLOCKED AND RETURNED FOR TD

By Titans—Jason McCourty vs. Indianapolis (Pat McAfee's punt blocked by Patrick Bailey and recovered in end zone by McCourty), 10/30/11 (W)

**By Opponents**—Grant Stuard (18 yards), vs. Indianapolis (Ryan Stonehouse's punt blocked by Nick Cross), 12/3/23 (L)

#### **FIVE FIELD GOALS**

**By Titans**—Nick Folk (5) at New Orleans, 9/10/23 (L)

**By Opponents**—Justin Tucker (6), vs. Baltimore, 10/15/23 (L)

## FOUR FIELD GOALS

By Titans—Nick Folk (5) at New Orleans, 9/10/23 (L)

By Opponents—Ka'imi Fairbairn (4), at Houston, 12/31/23 (L)

#### **THREE FIELD GOALS**

**By Titans**—Nick Folk (3) at Pittsburgh, 11/2/23 (L)





## REGULAR SEASON: THE LAST TIME THE TENNESSEE TITANS ...

**By Opponents**—Ka'imi Fairbairn (4), at Houston, 12/31/23 (L)

#### SUCCESSFUL ONSIDE KICK

**By Titans**—Rob Bironas kicks and Daimion Stafford recovers, vs. Arizona, 12/15/13 (L)

**By Opponents**—Connar Barth kicks and Adrian Amos recovers, at Chicago, 11/27/16 (W)

#### MISSED PAT

By Titans—Nick Folk vs. Houston, 12/17/23 (L) By Opponents—Justin Tucker (kick blocked), vs. Baltimore, 10/15/23 (L)

## TWO-POINT CONVERSIONS

#### **TWO-POINT CONVERSION MADE**

**By Titans**—Nick Westbrook-Ikhine (pass from Will Levis) at Miami, 12/11/23 (W)

**By Opponents**—Trey Pipkins (pass from Justin Herbert), vs. L.A. Chargers, 9/17/23 (W)

#### **TWO-POINT CONVERSION FAILED**

By Titans—vs. Cleveland (run failed), 12/6/20 (L)

**By Opponents**—vs. Houston (pass failed, 12/24/22 (L)

#### **DEFENSIVE TWO-POINT CONVERSION**

By Titans—Amani Hooker vs. Indianapolis, 12/3/23 (L)

# INDIVIDUAL OFFENSIVE PERFORMANCES

#### **INDIVIDUAL WITH 200 SCRIMMAGE YARDS**

**By Titans**—Derrick Henry (228 yards) at Houston, 10/30/22 (W)

**By Opponents**—Todd Gurley (276 yards), vs. Los Angeles Rams, 12/24/17 (L)

# RUSHING TOUCHDOWN AND RECEIVING TOUCHDOWN

**By Titans**—Tyjae Spears (1 rushing, 1 receiving) vs. Jacksonville, 1/7/24 (W)

**By Opponents**—Jerome Ford (1 rushing, 1 receiving), at Cleveland, 9/24/23 (L)

# RUSHING TOUCHDOWN AND PASSING TOUCHDOWN

**By Titans**—Derrick Henry (1 passing, 1 rushing) vs. Seattle, 12/24/23 (W)

**By Opponents**—Trevor Lawrence (2 passing, 2 rushing), at Jacksonville, 11/19/23 (L)

### INDIVIDUAL RUSHING

#### **200 YARDS RUSHING**

**By Titans**—Derrick Henry (219 yards) at Houston, 10/30/22 (W)

**By Opponents**—Le'Veon Bell (204 yards) vs. Pittsburgh, 11/17/14 (L)

#### 150 YARDS RUSHING

By Titans—Derrick Henry (153 yards) vs. Jacksonville, 1/7/24 (W)

By Opponents—Zack Moss (165 yards), at Indianapolis, 10/8/23 (L)

#### **100 YARDS RUSHING**

**By Titans**—Derrick Henry (153 yards) vs. Jacksonville, 1/7/24 (W)

**By Opponents**—Devin Singletary (121 yards), vs. Houston, 12/17/23 (L)

#### **CONSECUTIVE 100-YARD RUSHING GAMES**

**By Titans**—Derrick Henry vs. Jacksonville, 12/11/22 (L); at Los Angeles Chargers, 12/18/22 (L); vs. Houston, 12/24/22 (L)

#### 30 OR MORE CARRIES

**By Titans**—Derrick Henry (30 carries) at Jacksonville, 1/7/23 (L)

**By Opponents**—Melvin Gordon (32 carries) at San Diego, 11/6/16 (L)

#### **RUSHING PLAY OF 80 OR MORE YARDS**

**By Titans**—Derrick Henry (94 yards) vs. Houston, 10/18/20 (W)

**By Opponents**—Lamar Miller (97 yards), at Houston, 11/26/18 (L)

#### **RUSHING PLAY OF 50 OR MORE YARDS**

**By Titans**—Derrick Henry (69 yards) vs. Jacksonville, 1/7/24 (W)

By Opponents—Zack Moss (56 yards), at Indianapolis, 10/8/23 (L)

#### THREE TOUCHDOWNS RUSHING

**By Titans**—Derrick Henry (3) vs. Buffalo, 10/18/21 (W)

By Opponents—Corey Dillon (4) at Cincinnati, 12/4/97 (L)

#### TWO TOUCHDOWNS RUSHING

**By Titans**—Derrick Henry (2) at Miami, 12/11/23 (W)

**By Opponents**—Raheem Mostert (2), at Miami, 12/11/23 (W)

# INDIVIDUAL PASSING

#### **400 YARDS PASSING**

**By Titans**—Ryan Fitzpatrick (402 yards) vs. Arizona, 12/15/13 (L)

**By Opponents**—Patrick Mahomes (446 yards), at Kansas City, 11/6/22 (L)

#### 300 YARDS PASSING

**By Titans**—Will Levis (327 yards) at Miami, 12/11/23 (W)

**By Opponents**—Gardner Minshew II (312 yards), vs. Indianapolis, 12/3/23 (L)

#### **CONSECUTIVE 300-YARD PASSING GAMES**

**By Titans**—Matt Hasselbeck vs. Baltimore (358 yards), 9/18/11 (W), vs. Denver (311 yards), 9/25/11 (W)

#### **FIVE TOUCHDOWN PASSES**

**By Titans**—Steve McNair vs. Jacksonville, 12/26/99 (W)

By Opponents—Blake Bortles vs. Jacksonville, 12/6/15 (W)

#### **FOUR TOUCHDOWN PASSES**

By Titans—Will Levis vs. Atlanta, 10/29/23 (W)
By Opponents—Josh Allen, at Buffalo, 9/19/22

#### 50 OR MORE PASS ATTEMPTS

**By Titans**—Ryan Tannehill (52 att) vs. Houston, 11/21/21 (L)

**By Opponents**—Patrick Mahomes (68), at Kansas City, 11/6/22 (L)

#### 40 OR MORE PASS ATTEMPTS

By Titans—Ryan Tannehill (52 att) vs. Houston, 11/21/21 (L)

**By Opponents**—Trevor Lawrence (43), vs. Jacksonville, 1/7/24 (W)

#### 30 OR MORE COMPLETIONS

By Titans—Ryan Tannehill (35 comp) vs. Houston, 11/21/21 (L)

**By Opponents**—Trevor Lawrence (30 comp), vs. Jacksonville, 12/11/22 (L)

#### NO SACKS ALLOWED

By Titans—vs. Buffalo, 10/18/21 (W)

By Opponents—vs. Jacksonville, 1/7/24 (W)

#### **COMPLETION OF 80 OR MORE YARDS**

**By Titans**—Ryan Tannehill (91 yards) at Oakland, 12/8/19 (W)

**By Opponents**—Jared Goff (80 yards), vs. Los Angeles Rams, 12/24/17 (L)

#### **COMPLETION OF 50 OR MORE YARDS**

**By Titans**—Will Levis (61 yards) vs. Atlanta, 10/29/23 (W)

**By Opponents**—Trevor Lawrence (59 yards), vs. Jacksonville, 1/7/24 (W)

## INDIVIDUAL RECEIVING

#### 200 YARDS RECEIVING

**By Titans**—Kenny Britt (225 yards) vs. Philadelphia, 10/24/10 (W)

**By Opponents**—DeAndre Hopkins (238 yards) at Houston, 11/30/14 (L)

### 150 YARDS RECEIVING

**By Titans**—A.J. Brown (155 yards) at Indianapolis, 10/31/21 (W)

By Opponents—Evan Engram (162 yards), vs. Jacksonville, 12/11/22 (L)

#### **100 YARDS RECEIVING**

**By Titans**—DeAndre Hopkins (124 yards) at Miami, 12/11/23 (W)

**By Opponents**—Calvin Ridley (106 yards), vs. Jacksonville, 1/7/24 (W)

#### **CONSECUTIVE 100-YARD RECEIVING GAMES**

**By Titans**—A.J. Brown vs. Kansas City (133 yards), 10/24/21 (W), at Indianapolis (155 yards), 10/31/21 (W)

### **10 OR MORE RECEPTIONS**

By Titans—A.J. Brown (11 rec.) vs. San Francisco, 12/23/21 (W)





## REGULAR SEASON: THE LAST TIME THE TENNESSEE TITANS ...

**By Opponents**—Evan Engram (10 rec.), vs. Jacksonville, 1/7/24 (W)

#### **RECEPTION OF 80 OR MORE YARDS**

By Titans—A.J. Brown (91 yards) at Oakland, 12/8/19 (W)

**By Opponents**—Todd Gurley (80 yards), vs. Los Angeles Rams, 12/24/17 (L)

#### **RECEPTION OF 50 OR MORE YARDS**

**By Titans**—DeAndre Hopkins (61 yards) vs. Atlanta, 10/29/23 (W)

**By Opponents**—Calvin Ridley (59 yards), vs. Jacksonville, 1/7/24 (W)

#### THREE TOUCHDOWN RECEPTIONS

**By Titans**—DeAndre Hopkins vs. Atlanta, 10/29/23 (W)

**By Opponents**—Stefon Diggs, at Buffalo, 9/19/22 (L)

#### **TWO TOUCHDOWN RECEPTIONS**

By Titans—DeAndre Hopkins (3) vs. Atlanta, 10/29/23 (W)

**By Opponents**—Calvin Ridley (2), at Jacksonville, 11/19/23 (L)

# COMBINED OFFENSIVE PERFORMANCES BY TEAMMATES

# 100-YARD RUSHER AND 100-YARD RECEIVER IN A GAME

**By Titans**—Derrick Henry (101 rush.) and DeAndre Hopkins (128 rec.) DeAndre Hopkins vs. Atlanta, 10/29/23 (W)

**By Opponents**—AJ Dillon (124 rush.) and Davante Adams (142 rec.), at Green Bay, 12/27/20 (L)

**By One Player (Opponent)**—Todd Gurley (118 rush. and 158 receiving), vs. Los Angeles Rams, 12/24/17 (L)

# 100-YARD RUSHER, 100-YARD RECEIVER AND 300-YARD PASSER IN A GAME

**By Titans**—Derrick Henry (182 rush.), Julio Jones (128 rec.) and Ryan Tannehill (347 pass.) at Seattle, 9/19/21 (W)

**By Opponents**—Todd Gurley (118 rush. and 158 rec.) and Jared Goff (301 pass.), vs. Los Angeles Rams, 12/24/17 (L)

# 300-YARD PASSER AND 100-YARD RECEIVER IN A GAME

**By Titans**—Will Levis (327 pass.) and DeAndre Hopkins (124 rec.) at Miami, 12/11/23 (W)

**By Opponents**—Gardner Minshew II (312 pass.), Michael Pittman Jr. (105 rec.) and Alec Pierce (100 rec.), vs. Indianapolis, 12/3/23 (L)

# 100-YARD RUSHER AND 300-YARD PASSER IN A GAME

**By Titans**—Derrick Henry (182 rush.) and Ryan Tannehill (347 pass.) at Seattle, 9/19/21 (W)

By Opponents— Gardner Minshew II (339 pass.) and James Robinson (102 rush.), vs. Jacksonville, 9/20/20 (W)

#### **TWO 100-YARD RUSHERS IN A GAME**

**By Titans**—Dontrell Hilliard (131 yards) and D'Onta Foreman (109), at New England, 11/28/21 (L)

**By Opponents**—Arian Foster (115 yards) and Ben Tate (104 yards) vs. Houston, 10/23/11 (L)

#### TWO 100-YARD RECEIVERS IN A GAME

**By Titans**—Justin Hunter (109 yards) and Kendall Wright (103 yards) at Oakland, 11/24/13 (W)

**By Opponents**—Michael Pittman Jr. (105 rec.) and Alec Pierce (100 rec.), vs. Indianapolis, 12/3/23 (L)

## **INDIVIDUAL DEFENSE**

#### INTERCEPTION RETURNED FOR TOUCHDOWN

**By Titans**—Elijah Molden (44 yards) vs. Houston, 12/17/23 (L)

**By Opponents**—Zach Sieler (5 yards), at Miami, 12/11/23 (W)

#### **FUMBLE RETURNED FOR TOUCHDOWN**

**By Titans**—Kevin Byard (30 yards) at Jacksonville, 10/10/21 (W)

**By Opponents**—Sheldon Rankins (13 yards) at Houston, 12/31/23 (L)

#### **SAFETY SCORED**

By Titans—Browns quarterback Baker Mayfield sacked in end zone by Cameron Wake, at Cleveland, 9/8/19 (W)

**By Opponents**—Ryan Tannehill sacked in end zone by Romeo Okwara vs. Detroit, 12/20/20 (W)

#### **THREE INTERCEPTIONS**

**By Titans**—Kevin Byard (3) at Cleveland, 10/22/17 (W)

**By Opponents**—Glover Quin (3) at Houston, 11/28/10 (L)

#### **TWO INTERCEPTIONS**

By Titans—Kevin Byard (2) vs. Dallas, 12/29/22 (L)

**By Opponents**—Desmond King (2), vs. Houston, 11/21/21 (L)

### THREE SACKS

By Titans—Harold Landry III (3.0) at Miami, 12/11/23 (W)

**By Opponents**—Myles Garrett (3.5), at Cleveland, 9/24/23 (L)

# POSTSEASON: THE LAST TIME THE TENNESSEE TITANS ...

## **GAMES WON (PLAYOFFS)**

# WON BY SCORING IN THE LAST TWO MINUTES OF REGULATION

By Titans—Gary Anderson 46-yard field goal with 0:29 remaining, at Baltimore, 1/3/04 (W)

**By Opponents**—Evan McPherson 52-yard field goal with 0:00 remaining, vs. Cincinnati, 1/22/22 (L)

#### **WON OVERTIME GAME**

By Titans—Tennessee 34, vs. Pittsburgh 31, 1/11/03 (W)

**By Opponents**—at Buffalo 41, Houston 38, 1/3/93 (L)

#### **WON BY 20 OR MORE POINTS**

By Titans/Oilers—Never Happened

**By Opponents**—at New England 35, Tennessee 14, 1/13/18 (L)

#### **WON BY SHUTOUT**

By Titans/Oilers—Never Happened

By Opponents—Never Happened

# **TEAM SCORING (PLAYOFFS)**

#### **SCORED 50 POINTS**

By Titans/Oilers—Never Happened

**By Opponents**—at Oakland 56, Houston 7, 12/21/69 (L)

### SCORED 40 POINTS

By Titans/Oilers—Never Happened

By Opponents—at Oakland 41, Tennessee 24, 1/19/03 (L)

#### **SCORED 20 POINTS IN A QUARTER**

By Titans—Never in Titans era (since 1999)

By Oilers—21 points in second quarter, at Buffalo, 1/3/93 (L)

**By Opponents**—21 points in second quarter, at New England, 1/13/18 (L)

#### **SCORED 30 POINTS IN A HALF**

By Titans/Oilers—Never Happened

By Opponents—35 points in second half, at Buffalo, 1/3/93 (L)

# SCORED TOUCHDOWNS ON OFFENSE, DEFENSE AND SPECIAL TEAMS

By Titans/Oilers—Never Happened

By Opponents—Never Happened

# SCORED A TOUCHDOWN ON FIRST OFFENSIVE POSSESSION

**By Titans**—Anthony Firkser 12-yard pass from Ryan Tannehill, at New England, 1/4/20 (W)

By Opponents—Bethel Johnson 41-yard pass from Tom Brady, at New England, 1/10/04 (L)

# TEAM YARDAGE TOTALS (PLAYOFFS)

**500 TOTAL NET YARDS** 





# POSTSEASON: THE LAST TIME THE TENNESSEE TITANS ...

By Titans/Oilers—Never Happened

**By Opponents**—at Baltimore (530 yards), 1/11/20 (W)

#### **400 TOTAL NET YARDS**

**By Titans**—vs. Pittsburgh (430 yards), 1/11/03 (W)

**By Opponents**—vs Baltimore (401 yards), 1/10/21 (L)

# **TEAM DEFENSE (PLAYOFFS)**

#### **HELD OPPONENT WITHOUT A TOUCHDOWN**

By Titans—Never in Titans era (since 1999)

By Oilers—Houston 10, at San Diego 3, 12/24/61 (W)

**By Opponents**—at San Diego 17, Tennessee 6, 1/6/08 (L)

# HELD OPPONENT TO 200 OR FEWER NET YARDS OF OFFENSE

**By Titans**—vs. Baltimore (134 net yards), 1/7/01 (L)

By Opponents—vs. Buffalo (194 net yards), 1/8/00 (W)

# HELD OPPONENT TO 50 OR FEWER YARDS RUSHING

By Titans—vs. Baltimore (50 yards), 1/10/09 (L)
By Opponents—vs. Kansas City (39 yards), 1/16/94 (L)

# HELD OPPONENT TO 100 OR FEWER NET YARDS PASSING

By Titans—vs. Buffalo (97 net yards), 1/8/00 (W)

**By Opponents**—at Baltimore (83 net yards), 1/11/20 (W)

#### **SEVEN OR MORE SACKS BY TEAM**

**By Titans/Oilers**—vs. Cincinnati (9 sacks), 1/22/22 (L)

By Opponents—at New England (8 sacks), 1/13/18 (L)

# **SPECIAL TEAMS (PLAYOFFS)**

#### KICKOFF RETURNED FOR TOUCHDOWN

**By Titans**—Derrick Mason (80 yards) at Jacksonville, 1/23/00 (W)

By Opponents—Never Happened

#### RETURNED OPENING KICKOFF FOR TOUCHDOWN

By Titans/Oilers—Never Happened

By Opponents—Never Happened

#### **PUNT RETURNED FOR TOUCHDOWN**

By Titans/Oilers—Never Happened

By Opponents—Never Happened

#### FIELD GOAL BLOCKED

By Titans/Oilers—Never Happened

**By Opponents**—Richard Seymour at New England (Gary Anderson), 1/10/04 (L)

#### FIELD GOAL BLOCKED, RETURNED FOR TD

By Titans/Oilers—Never Happened

**By Opponents**—Anthony Mitchell (90 yards) vs. Baltimore (Al Del Greco's FG blocked by Keith Washington), 1/7/01 (L)

#### **PUNT BLOCKED**

**By Titans**—Chris Coleman vs. Baltimore (Kyle Richardson, twice), 1/7/01 (L)

**By Opponents**—Jerry Olsavsky vs. Pittsburgh (Greg Montgomery), 12/31/89 (L)

#### PUNT BLOCKED AND RETURNED FOR TD

By Titans/Oilers—Never Happened

By Opponents—Never Happened

#### **FIVE FIELD GOALS**

By Titans/Oilers—Never Happened

By Opponents—Never Happened

#### **FOUR FIELD GOALS**

**By Titans**—Al Del Greco at Indianapolis, 1/16/00 (W)

**By Opponents**—Evan McPherson, vs Cincinnati, 1/22/22 (L)

#### **THREE FIELD GOALS**

**By Titans**—Al Del Greco (4) at Indianapolis, 1/16/00 (W)

**By Opponents**—Evan McPherson (4), vs. Cincinnati, 1/22/22 (L)

#### MISSED PAT (KICK)

By Titans/Oilers—Never Happened

**By Opponents**—David Treadwell (Wide Left) at Denver, 1/4/92 (L)

# TWO-POINT CONVERSIONS (PLAYOFFS)

#### TWO-POINT CONVERSION MADE

By Titans/Oilers—Never Happened

**By Opponents**—Plaxico Burress (pass from Hines Ward) vs. Pittsburgh, 1/11/03 (W)

## TWO-POINT CONVERSION FAILED

By Titans—vs. Cincinnati (run failed), 1/22/22

**By Opponents**—at Baltimore (pass failed), 1/11/20 (W)

# INDIVIDUAL OFFENSIVE PERFORMANCES (PLAYOFFS)

#### **INDIVIDUAL WITH 200 SCRIMMAGE YARDS**

**By Titans**—Derrick Henry (202 yards) at Baltimore, 1/11/20 (W)

By Opponents—Never Happened

# RUSHING TOUCHDOWN AND RECEIVING TOUCHDOWN

By Titans—Never in Titans era (since 1999)

**By Oilers**—Allen Pinkett at Cleveland, 12/24/88 (W)

**By Opponents**—James White at New England, 1/13/18 (L)

# RUSHING TOUCHDOWN AND PASSING TOUCHDOWN

By Titans—Ryan Tannehill at Baltimore, 1/11/20 (W)

**By Opponents**—Patrick Mahomes at Kansas City, 1/19/20 (L)

# INDIVIDUAL RUSHING (PLAYOFFS)

#### **200 YARDS RUSHING**

By Titans/Oilers—Never Happened

By Opponents—Never Happened

#### **150 YARDS RUSHING**

**By Titans**—Derrick Henry (195 yards) at Baltimore, 1/11/20 (W)

**By Opponents**—Paul Lowe (165 yards) vs. Los Angeles Chargers, 1/1/61 (W)

#### **100 YARDS RUSHING**

**By Titans**—Derrick Henry (195 yards) at Baltimore, 1/11/20 (W)

**By Opponents**—Lamar Jackson (136 yards), vs. Baltimore, 1/10/21 (L)

#### **CONSECUTIVE 100-YARD RUSHING GAMES**

**By Titans**—Derrick Henry at New England (182 yards), 1/4/20 (W), at Baltimore (195 yards), 1/11/20 (W)

#### 30 OR MORE CARRIES

By Titans—Derrick Henry (30) at Baltimore, 1/11/20 (W)

By Opponents—Never Happened

#### **RUSHING PLAY OF 80 OR MORE YARDS**

By Titans/Oilers—Never Happened

By Opponents—Never Happened

#### **RUSHING PLAY OF 50 OR MORE YARDS**

**By Titans**—Derrick Henry (66 yards) at Baltimore, 1/11/20 (W)

By Opponents—Never Happened

#### THREE TOUCHDOWNS RUSHING

By Titans/Oilers—Never Happened

By Opponents—Never Happened

#### TWO TOUCHDOWNS RUSHING

By Titans—Steve McNair at Oakland, 1/19/03

**By Opponents**—Antowain Smith vs. Buffalo, 1/8/00 (W)

# INDIVIDUAL PASSING (PLAYOFFS)

#### **400 YARDS PASSING**

By Titans/Oilers—Never Happened

**By Opponents**—Kurt Warner (414 yards) vs. St. Louis, 1/30/00 (L)





# POSTSEASON: THE LAST TIME THE TENNESSEE TITANS ...

#### 300 YARDS PASSING

**By Titans**—Steve McNair (338 yards) vs. Pittsburgh, 1/11/03 (W)

**By Opponents**—Joe Burrow (348 yards), vs. Cincinnati, 1/22/22 (L)

# CONSECUTIVE 300-YARD PASSING GAMES Playoffs:

By Titans/Oilers—Never Happened

#### **FIVE TOUCHDOWN PASSES**

By Titans/Oilers—Never Happened

**By Opponents**—Daryle Lamonica (6) at Oakland, 12/21/69 (L)

#### **FOUR TOUCHDOWN PASSES**

By Titans—Never in Titans era (since 1999)

By Oilers—Warren Moon at Buffalo, 1/3/93 (L)

By Opponents—Frank Reich at Buffalo, 1/3/93 (L)

#### **50 OR MORE PASS ATTEMPTS**

By Titans—Never in Titans era (since 1999)

By Oilers—Warren Moon (50 att) at Buffalo, 1/3/93 (L)

**By Opponents**—Lamar Jackson (59 att), at Baltimore, 1/11/20 (W)

#### 40 OR MORE PASS ATTEMPTS

By Titans—Kerry Collins (42 att) vs. Baltimore, 1/10/09 (L)

**By Opponents**—Lamar Jackson (59 att), at Baltimore, 1/11/20 (W)

#### 30 OR MORE COMPLETIONS

By Titans—Never in Titans era (since 1999)

**By Oilers**— Warren Moon (32 comp) vs. Kansas City, 1/16/94 (L)

By Opponents—Lamar Jackson (31 comp), at Baltimore, 1/11/20 (W)

### NO SACKS ALLOWED

By Titans—at Baltimore, 1/3/04 (W)

By Opponents—at New England, 1/4/20 (W)

#### **COMPLETION OF 80 OR MORE YARDS**

By Titans/Oilers—Never Happened

By Opponents—Never Happened

#### **COMPLETION OF 50 OR MORE YARDS**

By Titans—Never in Titans era (since 1999)

**By Oilers**— Dan Pastorini (71 yards) at New England, 12/31/78 (L)

**By Opponents**—Joe Burrow (57 yards), vs. Cincinnati, 1/22/22 (L)

# INDIVIDUAL RECEIVING (PLAYOFFS)

#### 200 YARDS RECEIVING

By Titans/Oilers—Never Happened

By Opponents—Never Happened

#### **150 YARDS RECEIVING**

By Titans/Oilers—Never Happened

**By Opponents**—Isaac Bruce (162 yards) vs. St. Louis, 1/30/00 (L)

#### **100 YARDS RECEIVING**

By Titans—A.J. Brown (142 yards) vs. Cincinnati, 1/22/22 (L)

**By Opponents**—Ja'Marr Chase (109 yards), vs. Cincinnati, 1/22/22 (L)

#### CONSECUTIVE 100-YARD RECEIVING GAMES

By Titans—Never in Titans era (since 1999)

By Oilers—Ernest Givins at Denver (111 yards), 1/4/92 (L), at Buffalo (117 yards), 1/3/93 (L)

#### **10 OR MORE RECEPTIONS**

By Titans—Justin Gage (11 rec.) vs. Baltimore, 1/10/09 (L)

By Opponents—Danny Amendola (11 rec.) at New England, 1/13/18 (L)

#### **RECEPTION OF 80 OR MORE YARDS**

By Titans/Oilers—Never Happened

By Opponents—Never Happened

#### **RECEPTION OF 50 OR MORE YARDS**

By Titans—Never in Titans era (since 1999)

By Oilers—Ken Burrough (71 yards) at New England, 12/31/78 (L)

By Opponents—Ja'Marr Chase (57 yards), vs. Cincinnati, 1/22/22 (L)

#### **THREE TOUCHDOWN RECEPTIONS**

By Titans/Oilers—Never Happened

By Opponents—Andre Reed at Buffalo, 1/3/93 (L)

#### **TWO TOUCHDOWN RECEPTIONS**

By Titans/Oilers—Corey Davis at New England, 1/13/18 (L)

By Opponents—Tyreek Hill, at Kansas City, 1/19/20 (L)

# COMBINED OFFENSIVE PERFORMANCES BY TEAMMATES (PLAYOFFS)

# 100-YARD RUSHER AND 100-YARD RECEIVER IN A GAME

By Titans/Oilers—Never Happened

**By Opponents**—Lamar Jackson (136 rush.) and Marquise Brown (109 rec.), vs. Baltimore, 1/10/21 (L)

# 100-YARD RUSHER, 100-YARD RECEIVER AND 300-YARD PASSER IN A GAME

By Titans/Oilers—Never Happened

**By Opponents**—Lamar Jackson (143 rush.), Lamar Jackson (365 pass.) and Marquis Brown (126 rec.), at Baltimore, 1/11/20 (W)

# 300-YARD PASSER AND 100-YARD RECEIVER IN A GAME

By Titans—Steve McNair (338 pass.) and Frank Wycheck (123 rec.) vs. Pittsburgh, 1/11/03 (W)

By Opponents—Joe Burrow (348 pass.) and Ja'Marr Chase (109 rec.), vs. Cincinnati, 1/22/22 (L)

# 100-YARD RUSHER AND 300-YARD PASSER IN A GAME

By Titans/Oilers—Never Happened

**By Opponents**—Lamar Jackson (143 rush. and 365 pass.), at Baltimore, 1/11/20 (W)

#### **TWO 100-YARD RUSHERS IN A GAME**

By Titans/Oilers—Never Happened

By Opponents—Hewritt Dixon (144 yards) and Pete Banaszak (116 yards) at Oakland, 12/31/67 (L)

#### TWO 100-YARD RECEIVERS IN A GAME

By Titans—Never in Titans era (since 1999)

By Oilers—Mike Barber (112 yards) and Ken Burrough (103 yards) at Miami, 12/24/78 (W)

By Opponents—Chris Chambers (121 yards) and Vincent Jackson (114 yards) at San Diego, 1/6/08 (L)

# INDIVIDUAL DEFENSE (PLAYOFFS)

#### INTERCEPTION RETURNED FOR TOUCHDOWN

**By Titans**—Logan Ryan (9 yards) at New England, 1/4/20 (W)

**By Opponents**—Will Demps (56 yards), at Baltimore, 1/3/04 (W)

### **FUMBLE RETURNED FOR TOUCHDOWN**

By Titans/Oilers—Never Happened

By Opponents—Never Happened

#### SAFETY SCORED

**By Titans**—Josh Evans and Jason Fisk (sacked Mark Brunell), at Jacksonville, 1/23/00 (W)

By Opponents—Dan Pastorini ran out of the End Zone, at Miami, 12/24/78 (W)

#### THREE INTERCEPTIONS

By Titans—Never in Titans era (since 1999)

**By Oilers**—Vernon Perry (4\*) at San Diego, 12/29/79 (W)

By Opponents—Never Happened

#### **TWO INTERCEPTIONS**

By Titans—Never in Titans era (since 1999)

By Oilers—Bubba McDowell vs. N.Y. Jets, 12/29/91 (W)

**By Opponents**—Johnny Robinson vs. Dallas Texans, 12/23/62 (L)

### THREE SACKS

**By Titans**—Jeffery Simmons vs. Cincinnati, 1/22/22 (L)

**By Opponents**—Willie McGinest at New England, 1/10/04 (L)





## LAST TIME IN A SEASON THE TITANS ...

#### **TEAM OFFENSE**

Ranked 1st in Overall Offense — 1990 Ranked 1st in Rushing Offense — 1967 (AFL) Ranked 1st in Passing Offense — 1992

#### **TEAM DEFENSE**

Ranked 1st in Overall Defense — 2000 Ranked 1st in Rushing Defense — 2022 Ranked 1st in Passing Defense — 2000

#### **GAMES WON (REGULAR SEASON)**

**10 Wins** — 2021 (12-5) 11 Wins — 2021 (12-5) **12 Wins** — 2021 (12-5) 13 Wins — 2008 (13-3)

#### **ADVANCED IN PLAYOFFS**

Wild Card Round — 2021 **Divisional Round** — 2021 Conference Championship — 2019 Super Bowl — 1999

#### **RUSHING**

1,000 Yards — Derrick Henry (1,167), 2023 **1,500 Yards** — Derrick Henry (1,538), 2022 2,000 Yards — Derrick Henry (2,027), 2020 **300 Attempts** — Derrick Henry (349), 2022 **400 Attempts** — Eddie George (403), 2000 10 Touchdowns — Derrick Henry (12), 2023 15 Touchdowns — Derrick Henry (17), 2020

3,000 Yards — Ryan Tannehill (3,734), 2021 3,500 Yards — Ryan Tannehill (3,734), 2021 **4,000 Yards** — Warren Moon (4,690), 1991 400 Attempts — Ryan Tannehill (531), 2021 **500 Attempts** — Ryan Tannehill (531), 2021 **600 Attempts** — Warren Moon (655), 1991 20 Touchdowns — Ryan Tannehill (21), 2021 30 Touchdowns — Ryan Tannehill (33), 2020 90.0 Passer Rating — Ryan Tannehill (94.6), 2022 100.0 Passer Rating — Ryan Tannehill (106.5), 2020

#### **RECEIVING**

80 Receptions — Delanie Walker (94), 2015 90 Receptions — Delanie Walker (94), 2015 100 Receptions — Haywood Jeffires (100), 1991 **1,000 Yards** — **DeAndre Hopkins** (1,057), 2023 **1,500 Yards** — Charlie Hennigan (1,546), 1964 **10 Touchdowns** — A.J. Brown (11), 2020 15 Touchdowns — Bill Groman (17), 1961

#### **SCORING**

**100 Points — Nick Folk** (115), 2023 **110 Points — Nick Folk** (115), 2023 120 Points — Randy Bullock (120), 2021 130 Points — Ryan Succop (136), 2017 30 Field Goals — Ryan Succop (35), 2017 35 Field Goals — Ryan Succop (35), 2017 10 Touchdowns — Derrick Henry (12), 2023 15 Touchdowns — Derrick Henry (17), 2020

#### **DEFENSE**

7 Interceptions — Kevin Byard (8), 2017 8 Interceptions — Kevin Byard (8), 2017 9 Interceptions — Mike Reinfeldt (12), 1979 10 Interceptions — Mike Reinfeldt (12), 1979 10 Sacks — Denico Autry (11.5), Harold Landry III (10.5), 2023 12 Sacks — Harold Landry III (12), 2021 14 Sacks — Jevon Kearse (14.5), 1999 150 Tackles — Azeez Al-Shaair (163), 2023 175 Tackles — Keith Bulluck (180), 2002 200 Tackles — Gregg Bingham (212), 1980

### TITANS RECORDS AT A GLANCE

Team record holders in major statistical categories

#### SCORING

Points (Game) — 30 by Billy Cannon (5 TDs) at N.Y. Titans, 12/10/61 Points (Season) — 136 by Al Del Greco, 1998; by Ryan Succop, 2017 Points (Career) — 1,060 by Al Del Greco, 1991-00 Touchdowns (Game) — 5 by Billy Cannon at N.Y. Titans, 12/10/61 Touchdowns (Season) — 19 by Earl Campbell, 1979 Touchdowns (Career) — 93 by Derrick Henry, 2016-23 Field Goals (Game) — 8 by Rob Bironas at Hou., 10/21/07 Field Goals (Season) — 36 by Al Del Greco, 1998 Field Goals (Career) — 246 by Al Del Greco, 1991-00

#### **RUSHING**

Rushing Yards (Game) — 250 by Derrick Henry at Hou., 1/3/21 Rushing Yards (Season) — 2,027 by Derrick Henry, 2020 Rushing Yards (Career) — 10,009 by Eddie George, 1996-03 Rushing Touchdowns (Game) — 4 by Earl Campbell vs. Mia., 11/20/78; Lorenzo White vs. Cle., 12/9/90; Derrick Henry vs. Jax, 12/6/18 Rushing Touchdowns (Season) — 19 by Earl Campbell, 1979 Rushing Touchdowns (Career) — 90 by Derrick Henry, 2016-23

#### **PASSING**

Passing Yards (Season) — 4,690 by Warren Moon, 1991 Passing Yards (Career) — 33,685 by Warren Moon, 1984-93 Passing Touchdowns (Game) — 7 by George Blanda vs. N.Y. Titans, Passing Touchdowns (Season) — 36 by George Blanda, 1961 Passing Touchdowns (Career) — 196 by Warren Moon, 1984-93 Passer Rating (Game) — 158.3 by Chris Chandler at Cin., 9/24/95 Passer Rating (Season) — 117.5 by Ryan Tannehill, 2019 Passer Rating (Career) — 97.8 by Ryan Tannehill, 2019-23

Passing Yards (Game) — 527 by Warren Moon at K.C., 12/16/90

#### **RECEIVING**

Receptions (Game) — 13 (three times, last by Drew Bennett at Oak., Receptions (Season) — 101 by Charlie Hennigan, 1964 Receptions (Career) - 542 by Ernest Givins, 1986-94 Receiving Yards (Game) — 272 by Charlie Hennigan at Bos., 10/13/61 Receiving Yards (Season) — 1,746 by Charlie Hennigan, 1961 Receiving Yards (Career) — 7,935 by Ernest Givins, 1986-94 Receiving Touchdowns (Game) — 3 (18 times, last by DeAndre Hopkins vs. Atl., 10/29/23) Receiving Touchdowns (Season) — 17 by Bill Groman, 1961

Receiving Touchdowns (Career) — 51 by Charlie Hennigan, 1960-66

#### **PUNTING**

Punts (Game) — 11 (twice by Rich Camarillo, last at Pit., 12/3/95) Punts (Season) — 96 by Rich Camarillo, 1994 Punts (Career) - 923 by Brett Kern, 2009-21

#### **PUNT RETURNS**

Punt Return Yards (Game) — 160 by Darius Reynaud vs. Jax., 12/30/12 Punt Return Average (Season) — 15.4 by Billy Johnson, 1977 Punt Return Average (Career) — 13.2 by Billy Johnson, 1974-80

#### **KICKOFF RETURNS**

Kickoff Return Yards (Game) — 240 by Bobby Jancik at Oak.,

Kickoff Return Average (Season) — 31.7 by Darius Jennings, 2018 Kickoff Return Average (Career) — 26.5 by Bobby Jancik, 1962-67

#### **INTERCEPTIONS**

Interceptions (Game) — 3 (nine times, last by Kevin Byard at Cle., Interceptions (Season) — 12 by Freddy Glick, 1963; by Mike

Reinfeldt, 1979 Interceptions (Career) — 45 by Jim Norton, 1960-68

#### **SACKS**

Sacks (Game) — 4 (five times, last by William Fuller vs. Pit., 11/28/93) Sacks (Season) — 17 by Elvin Bethea, 1973 Sacks (Career) — 105 by Elvin Bethea, 1968-83





## 2024 TENNESSEE TITANS TRANSACTIONS

#### January 6

Placed on injured reserve - WR COLTON DOWELL

Signed to the active roster from the practice squad –  $\bf S$  MATTHEW JACKSON

Activated from the practice squad to the active roster standard elevation – LB TAE CROWDER, DB KENDALL SHEFFIELD

#### January 8

Signed to future contracts – DB SHYHEIM CARTER, DB TAY GOWAN, WR TRE'SHAUN HARRISON, TE THOMAS ODUKOYA, OLB THOMAS RUSH and OL LACHAVIOUS SIMMONS

#### January 9

Relieved of his duties - HEAD COACH MIKE VRABEL

#### January 24

Hired – **BRIAN CALLAHAN** as the 20th head coach in franchise history Promoted – **CHAD BRINKER** to President of Football Operations and **RAN CARTHON** to Executive Vice President/General Manager

#### February 5

Hired as offensive coordinator – **NICK HOLZ** 

Hired as defensive coordinator – **DENNARD WILSON** 

#### February 13

Hired as offensive line coach - BILL CALLAHAN

Hired as wide receivers coach - TYKE TOLBERT

Hired as running backs coach - RANDY JORDAN

Hired as quarterbacks coach - BO HARDEGREE

Hired as assistant wide receivers coach - PAYTON McCOLLUM

Hired as linebackers coach - FRANK BUSH

Hired as secondary/safeties coach - STEVE JACKSON

Hired as defensive line coach – TRACY ROCKER

Hired as outside linebackers coach - BEN BLOOM

Hired as assistant to the head coach - TOM JONES

Moved to tight ends coach - JUSTIN OUTTEN

Moved to offensive assistant - MATT JONES

Elevated to assistant defensive line coach/pass rush specialist -

#### **CLINTON McMILLAN**

Elevated to assistant tight ends coach - LUKE STOCKER

#### February 20

Hired as special teams coordinator - COLT ANDERSON

Hired as assistant offensive line coach - SCOTT FUCHS

Hired as defensive assistant - STEVE DONATELL

#### March 14

Signed as unrestricted free agents – CB CHIDOBE AWUZIE, C LLOYD CUSHENBERRY III, LB KENNETH MURRAY JR., RB TONY POLLARD

Signed as exclusive rights free agent – LB JACK GIBBENS

#### March 15

Signed as unrestricted free agents – OL SAAHDIQ CHARLES, WR CALVIN RIDLEY, QB MASON RUDOLPH, WR NICK WESTBROOK-IKHINE

Terminated vested veteran – T ANDRE DILLARD

#### March 20

Signed as unrestricted free agents – K NICK FOLK, DL SEBASTIAN JOSEPH-DAY

#### March 21

Hired as director of sports performance –  ${\bf ZAC\ WOODFIN}$ 

Hired as assistant strength and conditioning – MARK LOVAT, GRANT THORNE

Hired as assistant sports performance – speed training – JOHN SHAW

#### April 1

Traded – a 2024 seventh-round pick (221st overall) and a 2025 third-round pick to the Kansas City Chiefs for **CB L'JARIUS SNEED** and a

2024 seventh-round pick (252nd overall)

#### April 12

Traded – a 2024 seventh-round pick (227th overall) to the Cleveland Browns for **T LEROY WATSON IV** 

#### April 25

Drafted - T JC LATHAM (first round, 7th overall)

#### April 26

Drafted - DT T'VONDRE SWEAT (second round, 38th overall)

#### April 27

Drafted – LB CEDRIC GRAY (fourth round, 106th overall), CB JARVIS BROWNLEE JR. (fifth round, 146th overall), WR JHA'QUAN JACKSON (sixth round, 182nd overall), LB JAMES WILLIAMS (seventh round, 242nd overall), OLB JAYLEN HARRELL (seventh round, 252nd overall)

#### Mav

Signed as free agent - DT MARLON DAVIDSON

#### May 7

Waived - DT SHAKEL BROWN

#### May 10

Signed - fifth-round choice CB JARVIS BROWNLEE JR., sixth-round choice WR JHA'QUAN JACKSON, seventh-round choice LB JAMES WILLIAMS and seventh-round choice OLB JAYLEN HARRELL

Signed undrafted free agents – T BRIAN DOOLEY, OLB KHALID DUKE, S KEATON ELLIS, C X'ZAUVEA GADLIN, CB ROD GATTISON, DL ISAIAH ITON, CB ROBERT JAVIER, CB GABE JEUDY-LALLY, RB DILLON JOHNSON, TE DAVID MARTIN-ROBINSON, K BRAYDEN NARVESON, WR BRYCE OLIVER, WR SAM SCHNEE, RB JABARI SMALL, G CODY SPENCER and TE STEVEN STILIANOS

#### <u>/lay 11</u>

Signed - first-round choice T JC LATHAM

#### May 13

Waived - CB ROD GATTISON

Signed as free agent – TE NICK VANNETT

#### <u>May 14</u>

Signed as free agent - WR TYLER BOYD

#### May 29

Signed - fourth-round choice LB CEDRIC GRAY

#### June 5

Signed - second-round choice DT T'VONDRE SWEAT

#### June 12

Signed as free agent – T GERON CHRISTIAN SR.

### June 13

Waived with injury waiver – C X'ZAUVEA GADLIN

#### July 11

Signed as free agent - S JAMAL ADAMS

#### July 2

Declared physically unable to perform – WR COLTON DOWELL, T NICHOLAS PETIT-FRERE

#### July 25

Waived - RB DILLON JOHNSON

Signed as free agent - C/G COREY LEVIN, OLB SHANE RAY

#### August 2

Passed physical - T NICHOLAS PETIT-FRERE

#### August 6

Placed on reserve/retired – OL SAAHDIQ CHARLES

Signed as free agent - S QUANDRE DIGGS

#### August 16

Placed on injured reserve – **DT MARLON DAVIDSON** 

Signed as free agent –  $\mbox{DL}$  ABDULLAH ANDERSON





# TENNESSEE TITANS UNOFFICIAL DEPTH CHART

### <u>OFFENSE</u>

WR	0	Calvin Ridley	15	Nick Westbrook-Ikhine	5 Kearis Jackson 80 Bryce Oliver	
TE	85	Chig Okonkwo / 81 Josh Whyle	84	Nick Vannett	89 Thomas Odukoya	
		enig enemine, en eeen mijne	٠.	, tion value	88 David Martin Robinson	
					86 Steven Stilianos	
LT	<u>55</u>	JC Latham	64	Geron Christian Sr.	72 Leroy Watson IV	
LG	77	Peter Skoronski	76	Andrew Rupcich	68 Brian Dooley	
С	79	Lloyd Cushenberry III	60	Daniel Brunskill	62 Corey Levin	
					70 Cole Spencer	
RG	75	Dillon Radunz	73	Lachavious Simmons		
RT	78	Nicholas Petit-Frere	61	John Ojukwu	71 Jaelyn Duncan	
WR	83	Tyler Boyd	18	Kyle Philips	12 Mason Kinsey	
	4.0	<b>5</b>			19 Jha'Quan Jackson	
WR	10	DeAndre Hopkins	16	Treylon Burks	82 Tre'Shaun Harrison	
					87 Sam Schnee	
0.0	0	AAGU Lavia	44	Massa Dudalah	(14 Colton Dowell)	
QB RB	8 20	Will Levis	11 25	Mason Rudolph Hassan Haskins	7 Malik Willis 36 Julius Chestnut	
KD	20	Tony Pollard / 2 Tyjae Spears	25	Hassaii Haskiiis	31 Jabari Small	
					<u>31 Japan Small</u>	
				DEFENSE		
				<u>DEFENSE</u>		
DE	69	Sebastian Joseph-Day	91	Keondre Coburn	78 Abdullah Anderson	
NT	93	T'Vondre Sweat	97	Quinton Bohanna		
DT	98	Jeffery Simmons	96	TK McLendon Jr.	76 Isaiah Iton	
OLB	49	Arden Key	99	Rashad Weaver	92 Jaylen Harrell	
					53 Khalid Duke	
ILB	56	Kenneth Murray Jr.	41	Otis Reese IV	57 Luke Gifford	
					54 Garret Wallow	
				0. 0	47 JoJo Domann	
ILB	50	Jack Gibbens	45	Chance Campbell	51 Cedric Gray	
OL B	EO	Harald Landry III	ΕO	Chana Day	52 James Williams	
OLB	58	Harold Landry III	59	Shane Ray	42 Caleb Murphy 48 Thomas Rush	
СВ	13	Chidobe Awuzie	23	Tre Avery	3 Caleb Farley	
NCB	21	Roger McCreary	25	Eric Garror	40 Anthony Kendall	
NOD	21	Roger Wedleary	20	Ene Garroi	35 Robert Javier	
S	37	Amani Hooker	33	Jamal Adams	28 Shyheim Carter	
Ū	0.	7 dilam 1 lockor	00	Jamar, laame	31 Keaton Ellis	
S	26	Quandre Diggs	24	Elijah Molden	44 Mike Brown	
		33		,	39 Matthew Jackson	
СВ	38	L'Jarius Sneed	29	Jarvis Brownlee Jr.	32 Gabe Jeudy-Lally	
					30 Tay Gowan	
			SPI	ECIAL TEAMS		
K	6	Nick Folk	<u>47</u>	Brayden Narveson		
ко	6	Nick Folk	47	Brayden Narveson		
P 	4	Ryan Stonehouse	17	Ty Zentner		
H	4	Ryan Stonehouse	17	Ty Zentner	40 Kula Dhilina	
PR KOR	12 2	Mason Kinsey Tyjae Spears	5 5	Kearis Jackson Kearis Jackson	18 Kyle Philips 19 Jha'Quan Jackson	
LS	2 46	Morgan Cox	J	Mediis Jacksoli	13 JIIA QUAII JACKSUII	
LO	70	Morgan Ook				

# **TITANS PRONUNCIATION GUIDE**

As of Aug. 18, 2024

CHIDOBE AWUZIE (CHIH-doe-bay ah-WOOZ-yay); TREYLON Burks (TRAY-lin); GERON Christian Jr. (JARE-en); KEONDRE Coburn (kee-AHN-dray); SHYHEIM Carter (shah-HEEM); Eric GARROR (GAIR-er); TRE'SHAUN Harrison (TRAY-shawn); HASSAN Haskins (huh-SAAN); Isaiah ITON (EYE-tin); KEARIS Jackson (key-AIR-iss); Thomas ODUKOYA (OH-due-COY-ah); John OJUKWU (oh-JOO-koo); Chig OKONKWO (oh-KAHN-kwoh); Nicholas PETIT-FRERE (puh-TEET FRAIR); Dillon RADUNZ (RAY-dinz); Andrew RUPCICH (RUP-sitch); Sam SCHNEE (SHNAY); Peter SKORONSKI (skuh-RON-ski); TYJAE Spears (TAH-zhay); Nick Westbrook-IKHINE (uh-KEEN-ay); Josh WHYLE (WHY-lee); Ty ZENTNER (ZINT-ner)



Rookies are underlined



( ) - Physically Unable to Perform

TENNESSEE TITANS ROSTER BY EXPERIENCE											
17TH YEAR		Corey Levin	C/G	Kyle Philips	WR	Thomas Odukoya	TE				
Nick Folk	K	Tony Pollard	RB	Lachavious Simmons	OL	John Ojukwu	OL				
		Calvin Ridley	WR	Ryan Stonehouse	Р	Andrew Rupcich	OL				
15TH YEAR		Jeffery Simmons	DT	Malik Willis	QB	Thomas Rush	OLB				
Morgan Cox	LS										
		5TH YEAR		2ND YEAR		ROOKIE DRAFT PIC	CKS				
12TH YEAR		Lloyd Cushenberry III	С	Mike Brown	S	Jarvis Brownlee Jr.	CB				
DeAndre Hopkins	WR	Kenneth Murray Jr.	LB	Keondre Coburn	DL	Cedric Gray	LB				
		Shane Ray	OLB	JoJo Domann	LB	Jaylen Harrell	OLB				
10TH YEAR		L'Jarius Sneed	CB	Colton Dowell (PUP)	WR	Jha'Quan Jackson	WR				
Quandre Diggs	S	Nick Westbrook-Ikhine	WR	Jaelyn Duncan	OL	JC Latham	Т				
				Eric Garror	CB	T'Vondre Sweat	NT				
9TH YEAR		<u>4TH YEAR</u>		Jack Gibbens	LB	James Williams	LB				
Tyler Boyd	WR	Abdullah Anderson	DL	Tay Gowan	DB						
Nick Vannett	TE	Quinton Bohanna	DL	Kearis Jackson	WR	ROOKIE FREE AGE	<u>NTS</u>				
		Marlon Davidson (IR)	DT	Matthew Jackson	S	Brian Dooley	T				
8TH YEAR		Caleb Farley	СВ	Anthony Kendall	СВ	Khalid Duke	OLB				
Jamal Adams	S	Elijah Molden	CB	Mason Kinsey	WR	Keaton Ellis	S				
Chidobe Awuzie	CB	Dillon Radunz	OL	Will Levis	QB	Isaiah Iton	DL				
		Garret Wallow	LB	TK McLendon Jr.	DE	Robert Javier	CB				
7TH YEAR	_	Rashad Weaver	OLB	Caleb Murphy	OLB	Gabe Jeudy-Lally	CB				
Geron Christian Sr.	T			Otis Reese IV	LB	David Martin-Robinson	TE				
Arden Key	OLB	3RD YEAR	0.0	Peter Skoronski	OL	Brayden Narveson	K				
Harold Landry III	OLB	Tre Avery	CB	Tyjae Spears	RB	Bryce Oliver	WR				
Mason Rudolph	QB	Treylon Burks	WR	Leroy Watson IV	T	Sam Schnee	WR				
0711VEAD		Chance Campbell	LB	Josh Whyle	TE	Jabari Small	RB				
6TH YEAR	01	Julius Chestnut	RB	Ty Zentner	Р	Cody Spencer	G				
Daniel Brunskill	OL	Hassan Haskins	RB	40T VEAD		Steven Stilianos	TE				
Luke Gifford	LB	Roger McCreary	CB	1ST YEAR	DD	A					
Amani Hooker	S	Chig Okonkwo	TE	Shyheim Carter	DB	As of Aug. 18, 2024					
Sebastian Joseph-Day	DL	Nicholas Petit-Frere	OL	Tre'Shaun Harrison	WR	I					

TENNESSEE TITANS ROSTER BY DRAFT ROUND											
ROUND 1			Chig Okonkwo	TE	2022	Gabe Jeudy-Lally	СВ	2024			
Player	Pos.	Year	Rashad Weaver	OLB	2021	David Martin-Robinson	TE	2024			
JC Latham	T	2024	L'Jarius Sneed	CB	2020 (KC)	Brayden Narveson	K	2024			
Peter Skoronski	OL	2023	Amani Hooker	S	2019	Bryce Oliver	WR	2024			
Treylon Burks	WR	2022	Tony Pollard	RB	2019 (Dal)	Sam Schnee	WR	2024			
Caleb Farley	СВ	2021				Jabari Small	RB	2024			
Kenneth Murray Jr.	LB	2020 (LAC)	ROUND 5			Cody Spencer	G	2024			
Jeffery Simmons	DT	2019	Player	Pos.	Year	Steven Stilianos	TE	2024			
Calvin Ridley	WR	2018 (Atl)	Jarvis Brownlee Jr.	СВ	2024	Eric Garror	СВ	2023			
Jamal Adams	S	2017 (NYJ)	Josh Whyle	TE	2023	Tre'Shaun Harrison	WR	2023			
Shane Ray	OLB	2015 (Den)	Kyle Philips	WR	2022	Kearis Jackson	WR	2023			
DeAndre Hopkins	WR	2013 (Hou)	Garret Wallow	LB	2021 (Hou)	Matthew Jackson	S	2023			
					()	Anthony Kendall	СВ	2023			
ROUND 2			ROUND 6			TK McLendon Jr.	DE	2023			
Player	Pos.	Year	Player	Pos.	Year	Caleb Murphy	OLB	2023			
T'Vondre Sweat	NT	2024	Jha'Quan Jackson	WR	2024	John Ojukwu	OL	2023			
Will Levis	QB	2023	Keondre Coburn	DL	2023 (KC)	Otis Reese IV	LB	2023			
Roger McCreary	CB	2022	Jaelyn Duncan	OL	2023	Thomas Rush	OLB	2023			
Dillon Radunz	T	2021	Chance Campbell	LB	2022	Ty Zentner	P	2023 (Phi)			
Marlon Davidson (IR)	DT	2020 (Atl)	Quinton Bohanna	DL	2021 (Dal)	Tre Avery	СВ	2022			
Harold Landry III	OLB	2018	Tav Gowan	СВ	2021 (Ari)	Mike Brown	S	2022 (Min)			
Chidobe Awuzie	СВ	2017 (Dal)	Sebastian Joseph-Day	DL	2018 (LAR)	Julius Chestnut	RB	2022			
Tyler Boyd	WR	2016 (Cin)	Corey Levin	C/G	2017	JoJo Domann	LB	2022 (Ind)			
, ,		- ( - )	Quandre Diggs	S	2015 (Det)	Jack Gibbens	LB	2022			
ROUND 3			Nick Folk	K	2007 (Dal)	Thomas Odukoya	TE	2022			
Player	Pos.	Year			,	Andrew Rupcich	OL	2022			
Tyjae Spears	RB	2023	ROUND 7			Ryan Stonehouse	Р	2022			
Nicholas Petit-Frere	OL	2022	Player	Pos.	Year	Leroy Watson IV	Т	2022 (Atl)			
Malik Willis	QB	2022	Jaylen Harrell	OLB	2024	Shyheim Carter	DB	2020 (NÝJ)			
Elijah Molden	СВ	2021	James Williams	LB	2024	Mason Kinsey	WR	2020 ` ′			
Lloyd Cushenberry III	С	2020 (Den)	Colton Dowell (PUP)	WR	2023	Nick Westbrook-Ikhine	WR	2020			
Geron Christian Sr.	Т	2018 (Was)	Lachavious Simmons	OL	2020 (Chi)	Luke Gifford	LB	2019 (Dal)			
Arden Key	OLB	2018 (Oak)			- (- /	Abdullah Anderson	DL	2018 (Chi)			
Mason Rudolph	QB	2018 (Pit)	UNDRAFTED			Daniel Brunskill	OL	2017 (Atl)			
Nick Vannett	TE	2016 (Sea)	Player	Pos.	Year	Morgan Cox	LS	2010 (Bal)			
		( -/	Brian Dooley	T	2024	]		(/			
ROUND 4			Khalid Duke	OLB	2024	As of Aug. 18, 2024					
Player	Pos.	Year	Keaton Ellis	S	2024	]					
Cedric Gray	LB	2024	Isaiah Iton	DL	2024						
Hassan Haskins	RB	2022	Robert Javier	CB	2024						





	HOW THE TENNESSEE TITANS WERE BUILT											
YEAR	DRA	AFTEES (28)	FRI	EE AGENTS (59)	TR	ADES/WAIVERS (4)						
2024	T DT LB CB WR LB OLB	JC Latham (1) T'Vondre Sweat (2) Cedric Gray (4) Jarvis Brownlee Jr. (5) Jha'Quan Jackson (6) James Williams (7a) Jaylen Harrell (7b)	CB C LB RB WR QB DL T OLB S DL CB TE K WR RB G TE TE WR T S OLB S DL	Chidobe Awuzie (UFA-CIN) Lloyd Cushenberry III (UFA-DEN) Kenneth Murray Jr. (UFA-LAC) Tony Pollard (UFA-DAL) Calvin Ridley (UFA-JAX) Mason Rudolph (UFA-PIT) Sebastian Joseph-Day (UFA-SF) Brian Dooley (FA) Khalid Duke (FA) Keaton Ellis (FA) Isaiah Iton (FA) Robert Javier (FA) Gabe Jeudy-Lally (FA) David Martin-Robinson (FA) Brayden Narveson (FA) Bryce Oliver (FA) Sam Schnee (FA) Jabari Small (FA) Cole Spencer (FA) Steven Stilianos (FA) Nick Vannett (FA) Tyler Boyd (FA) Geron Christian Sr. (FA) Jamal Adams (FA) Shane Ray (FA) Quandre Diggs (FA) Abdullah Anderson (FA)	CB T	L'Jarius Sneed (T-KC) Leroy Watson IV (T-CLE)						
2023	OL QB RB TE OL WR	Peter Skoronski (1) Will Levis (2) Tyjae Spears (3) Josh Whyle (5) Jaelyn Duncan (6) Colton Dowell (7)	CB OL LB OLB S CB OLB DE OL LB OLB DB WR WR DB OL DL LB DL LB	Shyheim Carter (FA) Daniel Brunskill (UFA-SF) Luke Gifford (UFA-DAL) Arden Key (UFA-JAX) Tre'Shaun Harrison (FA) Matthew Jackson (FA) Anthony Kendall (FA) Caleb Murphy (FA) TK McLendon Jr. (FA) John Ojukwu (FA) Otis Reese IV (FA) Thomas Rush (FA) Eric Garror (FA) Kearis Jackson (FA) DeAndre Hopkins (FA) Tay Gowan (FA) Lachavious Simmons (FA) Ty Zentner (FA) JoJo Domann (FA) Quinton Bohanna (FA) Keondre Coburn (FA) Garret Wallow (FA)	К	Nick Folk (T-NE)						
2022	WR CB OL QB RB TE WR LB	Treylon Burks (1) Roger McCreary (2) Nicholas Petit-Frere (3a) Malik Willis (3b) Hassan Haskins (4a) Chig Okonkwo (4b) Kyle Philips (5) Chance Campbell (6b)	CB RB LB TE P OL S	Tre Avery (FA) Julius Chestnut (FA) Jack Gibbens (FA) Thomas Odukoya (FA) Ryan Stonehouse (FA) Andrew Rupcich (FA) Mike Brown (FA)								
2021	CB OL DB OLB	Caleb Farley (1) Dillon Radunz (2) Elijah Molden (3b) Rashad Weaver (4b)	LS WR	Morgan Cox (UFA-BAL) Mason Kinsey (FA)	C/G	Corey Levin (W-NYJ)						
2020			WR	Nick Westbrook-Ikhine (FA)								
2019	DT S	Jeffery Simmons (1) Amani Hooker (4)										
2018	OLB	Harold Landry III (2)										

As of Aug. 18, 2024



	TENNESSEE TITANS POSITIONAL ROSTER - OFFENSE												
QUAF	QUARTERBACKS (3)												
8	Levis, Will	QB	6-4	229	6/27/99	2	Kentucky	Madison, Conn.	D2-'23				
11	Rudolph, Mason	QB	6-5	235	7/17/95	7	Oklahoma State	Rock Hill, S.C.	UFA (PIT)-'24				
7	Willis, Malik	QB	6-1	219	5/25/99	3	Liberty	Atlanta, Ga.	D3b-'22				
	Chastrut Julius	DD	E 11	220	10/26/00	2	Sacred Heart	Powie Md	FA-'22				
36 25	Chestnut, Julius Haskins, Hassan	RB RB	5-11 6-2	228 228	11/26/99	3 3	Michigan	Bowie, Md. St. Louis, Mo.	D4a-'22				
20	Pollard, Tony	RB	6-2 6-0	209	4/30/97	6	Memphis	Memphis, Tenn.	UFA (DAL)-'24				
31	Small, Jabari	RB	5-9	198	1/31/01	R	Tennessee	Memphis, Tenn.	FA-'24				
2	Spears, Tyjae	RB	5-11	195	6/15/01	2	Tulane	Ponchatoula, La.	D3-'23				
_	opears, Tyjas	110	0 11	100	0/10/01	_	raidire	r ononatodia, Ed.	20 20				
WIDE	RECEIVERS (13)												
83	Boyd, Tyler	WR	6-2	203	11/15/94	9	Pittsburgh	Clairton, Pa.	FA-'24				
16	Burks, Treylon	WR	6-2	225	3/23/00	3	Arkansas	Warren, Ark.	D1-'22				
14	Dowell, Colton	WR	6-3	212	4/19/99	2	Tennessee-Martin	Lebanon, Tenn.	D7-'23				
82	Harrison, Tre'Shaun	WR	5-11	188	6/26/00	1	Oregon State	Seattle, Wash.	FA-'23				
10	Hopkins, DeAndre	WR	6-1	212	6/6/92	12	Clemson	Central, S.C.	FA-'23				
19	Jackson, Jha'Quan	WR	5-9	188	5/15/00	R	Tulane	Luling, La.	D6-'24				
5	Jackson, Kearis	WR	5-11	196	12/9/99	2	Georgia	Fort Valley, Ga.	FA-'23				
12	Kinsey, Mason	WR	5-11	200	8/29/98	2	Berry College	Demorest, Ga.	FA-'21				
80	Oliver, Bryce	WR	6-1	214	5/19/00	R	Youngstown State	Fort Lauderdale, Fla.	FA-'24				
18	Philips, Kyle	WR	5-11	189	6/17/99	3	UCLA	San Marcos, Calif.	D5-'22				
0	Ridley, Calvin	WR	6-1	190	12/20/94	6	Alabama	Fort Lauderdale, Fla.	UFA (JAX)-'24				
87	Schnee, Sam	WR	5-10	191	4/1/00	R	Northern Iowa	Dubuque, Iowa	FA-'24				
15	Westbrook-Ikhine, Nick	WR	6-2	211	3/21/97	5	Indiana	Lake Mary, Fla.	FA-'20				
TIGH	T ENDS (6)												
88	Martin-Robinson, David	TE	6-3	247	12/26/99	R	Temple	Landisville, Pa.	FA-'24				
89	Odukoya, Thomas	TE	6-6	253	5/5/97	1	Eastern Michigan	Almere, Netherlands	FA-'22				
85	Okonkwo, Chig	TE	6-3	238	9/8/99	3	Maryland	Powder Springs, Ga.	D4b-'22				
86	Stilianos, Steven	TE	6-5	251	2/25/00	R	lowa	Hayes, Va.	FA-'24				
84	Vannett, Nick	TE	6-5	257	3/6/93	9	Ohio State	Westerville, Ohio	FA-'24				
81	Whyle, Josh	TE	6-7	248	9/8/99	2	Cincinnati	Cincinnati, Ohio	D5-'23				
	ERS (3)	01	0.5	000	4/07/04	•	0 0: 0: 1	\	1154 (05) 100				
60	Brunskill, Daniel	OL	6-5	300	1/27/94	6	San Diego State	Valley Center, Calif.	UFA (SF)-'23				
79	Cushenberry III, Lloyd	C	6-4	315	11/22/97	5	Louisiana State	Carville, La.	UFA (DEN)-'24				
62	Levin, Corey	C/G	6-4	307	8/12/94	6	Chattanooga	Dacula, Ga.	W (NYJ)-'21				
GUAF	RDS (4)												
75	Radunz, Dillon	OL	6-6	301	3/28/98	4	North Dakota State	Becker, Minn.	D2-'21				
76	Rupcich, Andrew	OL	6-6	318	4/1/99	1	Culver-Stockton	Wonder Lake, III.	FA-'22				
73	Simmons, Lachavious	OL	6-5	315	9/12/96	3	Tennessee State	Selma, Ala.	FA-'23				
77	Skoronski, Peter	OL	6-4	313	7/31/01	2	Northwestern	Park Ridge, III.	D1-'23				
70	Spencer, Cole	G	6-3	307	4/12/99	R	Texas Tech	Louisville, Ky.	FA-'24				
TACK	(LES (7)												
64	Christian Sr., Geron	Т	6-5	315	9/10/96	7	Louisville	Ocala, Fla.	FA-'24				
68	Dooley, Brian	T T	6-5	318	12/18/99	R	Eastern Michigan	Bowling Green, Ohio	FA-'24				
71	Duncan, Jaelyn	OL	6-6	306	7/8/00	2	Maryland	New Carrollton, Md.	D6-'23				
55	Latham, JC	T	6-6	342	2/8/03	R	Alabama	Oak Creek, Wis.	D1-'24				
61	Ojukwu, John	OL	6-5	309	1/9/99	1	Boise State	Boise, Idaho	FA-'23				
78	Petit-Frere, Nicholas	OL	6-5	316	9/15/99	3	Ohio State	Tampa, Fla.	D3a-'22				
70 72	Watson IV, Leroy	T	6-5	310	6/10/98	2	Texas-San Antonio	Snellville, Ga.	T (CLE)-'24				
			- <del>-</del>	-				, -	, ,				
	SNAPPER (1)	1.0	0.4	000	4/00/00	45	Tanasass	Callian illa Tarra	LIEA (DAL) 104				
46	Cox, Morgan	LS	6-4	233	4/26/86	15	Tennessee	Collierville, Tenn.	UFA (BAL)-'21				
PLAC	EKICKERS (2)												
6	Folk, Nick	K	6-1	225	11/5/84	17	Arizona	Sherman Oaks, Calif.	T (NE)-'23				
47	Narveson, Brayden	K	5-11	215	9/28/99	R	North Carolina State	Scottsdale, Ariz.	FA-'24				

As of Aug. 18, 2024



	TENNESSEE TITANS POSITIONAL ROSTER - DEFENSE											
DEFENSIVE LINEMEN (8)												
78	Anderson, Abdullah	DL	6-4	295	1/24/96	4	Bucknell	Atlantic City, N.J.	FA-'24			
97	Bohanna, Quinton	DL	6-4	360	3/16/99	4	Kentucky	Memphis, Tenn.	FA-'23			
91	Coburn, Keondre	DL	6-2	332	5/23/00	2	Texas	Houston, Texas	FA-'23			
76	Iton, Isaiah	DL	6-2	277	8/23/01	R	Rutgers	Houston, Texas	FA-'24			
69	Joseph-Day, Sebastian		6-4	310	3/21/95	6	Rutgers	Stroudsburg, Pa.	UFA (SF)-'24			
96	McLendon Jr., TK	DE	6-4	275	2/27/99	2	Eastern Kentucky	Soperton, Ga.	FA-'23			
98	Simmons, Jeffery	DT	6-4	305	7/28/97	6	Mississippi State	Macon, Miss.	D1-'19			
93	Sweat, T'Vondre	DT	6-4	366	7/11/01	R	Texas	Hunstville, Texas	D2-'24			
	BACKERS (17)											
45	Campbell, Chance	LB	6-2	232	10/8/99	3	Mississippi	Ellicott City, Md.	D6b-'22			
47	Domann, JoJo	LB	6-1	230	7/28/97	2	Nebraska	Colorado Springs, Colo.	FA-'23			
53	Duke, Khalid	OLB	6-3	246	2/27/01	R	Kansas State	Atlanta, Ga.	FA-'24			
50	Gibbens, Jack	LB	6-3	242	11/24/98	2	Minnesota	Bulverde, Texas	FA-'22			
57	Gifford, Luke	LB	6-3	243	8/28/95	6	Nebraska	Lincoln, Neb.	UFA (DAL)-'23			
51	Gray, Cedric	LB	6-2	234	10/30/02	R	North Carolina	Charlotte, N.C.	D4-'24			
92	Harrell, Jaylen	OLB	6-4	247	5/1/02	R	Michigan	Tampa, Fla.	D7b-'24			
49	Key, Arden	OLB	6-5	240	5/3/96	7	Louisiana State	Atlanta, Ga.	UFA (JAX)-'23			
58	Landry III, Harold	OLB	6-2	252	6/5/96	7	Boston College	Spring Lake, N.C.	D2-'18			
42	Murphy, Caleb	OLB	6-3	254	12/15/99	2	Ferris State	Dowagiac, Mich.	FA-'23			
56	Murray Jr., Kenneth	LB	6-2	241	11/16/98	5	Oklahoma	Missouri City, Texas	UFA (LAC)-'24			
59	Ray, Shane	OLB	6-3	245	5/18/93	5	Missouri	Shawnee Mission, Kan.	FA-'24			
41	Reese IV, Otis	LB	6-3	214	7/2/98	2	Mississippi	Leesburg, Ga.	FA-'23			
48	Rush, Thomas	OLB	6-3	251	1/31/00	1	Minnesota	Marysville, Ohio	FA-'23			
54	Wallow, Garret	LB	6-2	230	1/25/99	4	Texas Christian	New Orleans, La.	FA-'23			
99	Weaver, Rashad	OLB	6-4	259	11/10/97	4	Pittsburgh	Fort Lauderdale, Fla.	D4b-'21			
52	Williams, James	LB	6-4	232	2/15/03	R	Miami (Fla.)	Fort Lauderdale, Fla.	D7a-'24			
	NERBACKS (11)					_						
23	Avery, Tre	СВ	5-11	185	2/26/97	3	Rutgers	Baltimore, Md.	FA-'22			
13	Awuzie, Chidobe	СВ	6-0	202	5/24/95	8	Colorado	San Jose, Calif.	UFA (CIN)-'24			
29	Brownlee Jr., Jarvis	СВ	5-10	194	7/13/01	R	Louisville	Miami Gardens, Fla.	D5-'24			
3	Farley, Caleb	CB	6-2	197	11/2/98	4	Virginia Tech	Maiden, N.C.	D1-'21			
25	Garror, Eric	DB	5-8	174	3/31/00	2	Louisiana-Lafayette	Mobile, Ala.	FA-'23			
30	Gowan, Tay	DB	6-2	185	1/7/98	2	Central Florida	Covington, Ga.	FA-'23			
35	Javier, Robert	CB	6-0	193	5/26/00	R	Towson	Bronx, N.Y.	FA-'24			
32	Jeudy-Lally, Gabe	CB	6-1	189	2/16/01	R	Tennessee	Austin, Texas	FA-'24			
40	Kendall, Anthony	CB	5-10	188	12/17/99	2	Baldwin Wallace	Port Richey, Fla.	FA-'23			
21	McCreary, Roger	CB	5-11	190	2/10/00	3	Auburn	Mobile, Ala.	D2-'22			
38	Sneed, L'Jarius	СВ	6-1	192	1/21/97	5	Louisiana Tech	Minden, La.	T (KC)-'24			
SAFE	<u>ETIES (7)</u>											
33	Adams, Jamal	S	6-1	213	10/17/95	8	Louisiana State	Lewisville, Texas	FA-'24			
44	Brown, Mike	S	6-1	218	4/7/99	2	Miami (Ohio)	Grand Rapids, Mich.	FA-'22			
28	Carter, Shyheim	DB	5-10	194	12/15/97	1	Alabama	Kentwood, La.	FA-'22			
26	Diggs, Quandre	S	5-9	197	1/22/93	10	Texas	Houston, Texas	FA-'24			
31	Ellis, Keaton	S	5-11	185	2/22/01	R	Penn State	State College, Pa.	FA-'24			
37	Hooker, Amani	S	5-11	210	6/14/98	6	lowa	Minneapolis, Minn.	D4-'19			
39	Jackson, Matthew	S	6-1	209	11/9/98	2	Eastern Kentucky	Nashville, Tenn.	FA-'23			
24	Molden, Elijah	DB	5-10	192	1/30/99	4	Washington	West Linn, Ore.	D3b-'21			
4	worden, Enjan	טט	0-10	102	1750/33	7	vasilington	Wost Lilli, OlG.	D0D- 2 I			
PUNTERS (2)												
4	Stonehouse, Ryan	Р	5-10	193	5/11/99	3	Colorado State	La Verne, Calif.	FA-'22			
17	Zentner, Ty	Р	6-2	199	6/7/98	2	Kansas State	Topeka, Kan.	FA-'23			

As of Aug. 18, 2024



2024 TENNESSEE TITANS ALPHABETICAL ROSTER										
0.	NAME	POS.	HT.	WT.	BIRTHDATE	EXP.	COLLEGE	HOMETOWN	ACQUIRED	
3	Adams, Jamal	S	6-1	213	10/17/95	8	Louisiana State	Lewisville, Texas	FA-'24	
d	Anderson, Abdullah Avery, Tre	DL CB	6-4 5-11	295 185	1/24/96 2/26/97	4 3	Bucknell Rutgers	Atlantic City, N.J. Baltimore, Md.	FA-'24 FA-'22	
	Awuzie, Chidobe	CB	6-0	202	5/24/95	8	Colorado	San Jose, Calif.	UFA (CIN)-'24	
	Bohanna, Quinton	DL	6-4	360	3/16/99	4	Kentucky	Memphis, Tenn.	FA-'23	
	Boyd, Tyler Brown, Mike	WR S	6-2 6-1	203 218	11/15/94 4/7/99	9	Pittsburgh Miami (Ohio)	Clairton, Pa. Grand Rapids, Mich.	FA-'24 FA-'22	
	Brownlee Jr., Jarvis	CB	5-10	194	7/13/01	R	Louisville	Miami Gardens, Fla.	D5-'24	
	Brunskill, Daniel	OL	6-5	300	1/27/94	6	San Diego State	Valley Center, Calif.	UFA (SF)-'23	
	Burks, Treylon Campbell, Chance	WR LB	6-2 6-2	225 232	3/23/00 10/8/99	3	Arkansas Mississippi	Warren, Ark. Ellicott City, Md.	D1-'22 D6b-'22	
	Carter, Shyheim	DB	5-10	194	12/15/97	1	Alabama	Kentwood, La.	FA-'22	
	Chestnut, Julius	RB	5-11	228	10/26/00	3	Sacred Heart	Bowie, Md.	FA-'22	
	Christian Sr., Geron Coburn, Keondre	T DL	6-5 6-2	315 332	9/10/96 5/23/00	7 2	Louisville Texas	Ocala, Fla. Houston, Texas	FA-'24 FA-'23	
	Cox, Morgan	LS	6-4	233	4/26/86	15	Tennessee	Collierville, Tenn.	UFA (BAL)-'21	
	Cushenberry III, Lloyd	С	6-4	315	11/22/97	5	Louisiana State	Carville, La.	UFA (DEN)-'24	
	Diggs, Quandre	S	5-9	197	1/22/93	10	Texas	Houston, Texas	FA-'24	
	Domann, JoJo Dooley, Brian	LB T	6-1 6-5	230 318	7/28/97 12/18/99	2 R	Nebraska Eastern Michigan	Colorado Springs, Colo. Bowling Green, Ohio	FA-'23 FA-'24	
	Duke, Khalid	OLB	6-3	246	2/27/01	R	Kansas State	Atlanta, Ga.	FA-'24	
	Duncan, Jaelyn	OL	6-6	306	7/8/00	2	Maryland	New Carrollton, Md.	D6-'23	
	Ellis, Keaton	S	5-11	185	2/22/01	R	Penn State	State College, Pa.	FA-'24	
	Farley, Caleb Folk, Nick	CB K	6-2 6-1	197 225	11/2/98 11/5/84	4 17	Virginia Tech Arizona	Maiden, N.C. Sherman Oaks, Calif.	D1-'21 T (NE)-'23	
	Garror, Eric	DB	5-8	174	3/31/00	2	Louisiana-Lafayette	Mobile, Ala.	FA-'23	
	Gibbens, Jack	LB	6-3	242	11/24/98	2	Minnesota	Bulverde, Texas	FA-'22	
	Gifford, Luke Gowan, Tay	LB DB	6-3 6-2	243 185	8/28/95 1/7/98	6 2	Nebraska Central Florida	Lincoln, Neb.	UFA (DAL)-'23 FA-'23	
	Gowan, Tay Gray, Cedric	LB DB	6-2 6-2	185 234	1/7/98 10/30/02	R	North Carolina	Covington, Ga. Charlotte, N.C.	PA-'23 D4-'24	
	Harrell, Jaylen	OLB	6-4	247	5/1/02	R	Michigan	Tampa, Fla.	D7b-'24	
	Harrison, Tre'Shaun	WR	5-11	188	6/26/00	1	Oregon State	Seattle, Wash.	FA-'23	
	Haskins, Hassan Hooker, Amani	RB S	6-2 5-11	228 210	11/26/99 6/14/98	3 6	Michigan Iowa	St. Louis, Mo. Minneapolis, Minn.	D4a-'22 D4-'19	
	Hooker, Amani Hopkins, DeAndre	WR	6-1	210	6/6/92	12	Clemson	Central, S.C.	FA-'23	
	Iton, Isaiah	DL	6-2	277	8/23/01	R	Rutgers	Houston, Texas	FA-'24	
	Jackson, Jha'Quan	WR	5-9	188	5/15/00	R	Tulane	Luling, La.	D6-'24	
	Jackson, Kearis Jackson, Matthew	WR S	5-11 6-1	196 209	12/9/99 11/9/98	2	Georgia Eastern Kentucky	Fort Valley, Ga. Nashville, Tenn.	FA-'23 FA-'23	
	Javier, Robert	CB	6-0	193	5/26/00	R	Towson	Bronx, N.Y.	FA-23	
	Jeudy-Lally, Gabe	СВ	6-1	189	2/16/01	R	Tennessee	Austin, Texas	FA-'24	
	Joseph-Day, Sebastian	DL	6-4	310	3/21/95	6	Rutgers	Stroudsburg, Pa.	UFA (SF)-'24	
	Kendall, Anthony Key, Arden	CB OLB	5-10 6-5	188 240	12/17/99 5/3/96	2 7	Baldwin Wallace Louisiana State	Port Richey, Fla. Atlanta, Ga.	FA-'23 UFA (JAX)-'23	
	Kinsey, Mason	WR	5-11	200	8/29/98	2	Berry College	Demorest, Ga.	FA-'21	
	Landry III, Harold	OLB	6-2	252	6/5/96	7	Boston College	Spring Lake, N.C.	D2-'18	
	Latham, JC	T	6-6	342	2/8/03	R	Alabama	Oak Creek, Wis.	D1-'24	
	Levin, Corey Levis, Will	C/G QB	6-4 6-4	307 229	8/12/94 6/27/99	6 2	Chattanooga Kentucky	Dacula, Ga. Madison, Conn.	W (NYJ)-'21 D2-'23	
	Martin-Robinson, David	TE	6-3	247	12/26/99	R	Temple	Landisville, Pa.	FA-'24	
	McCreary, Roger	CB	5-11	190	2/10/00	3	Auburn	Mobile, Ala.	D2-'22	
	McLendon Jr., TK Molden, Elijah	DE DB	6-4 5-10	275 192	2/27/99 1/30/99	2 4	Eastern Kentucky Washington	Soperton, Ga. West Linn, Ore.	FA-'23 D3b-'21	
	Murphy, Caleb	OLB	6-3	254	12/15/99	2	Ferris State	Dowagiac, Mich.	FA-'23	
	Murray Jr., Kenneth	LB	6-2	241	11/16/98	5	Oklahoma	Missouri City, Texas	UFA (LAC)-'24	
)	Narveson, Brayden	K	5-11	215	9/28/99	R	North Carolina State	Scottsdale, Ariz.	FA-'24	
	Odukoya, Thomas Ojukwu, John	TE OL	6-6 6-5	253 309	5/5/97 1/9/99	1 1	Eastern Michigan Boise State	Almere, Netherlands Boise, Idaho	FA-'22 FA-'23	
	Okonkwo, Chig	TE	6-3	238	9/8/99	3	Maryland	Powder Springs, Ga.	D4b-'22	
	Oliver, Bryce	WR	6-1	214	5/19/00	R	Youngstown State	Fort Lauderdale, Fla.	FA-'24	
	Petit-Frere, Nicholas	OL	6-5	316	9/15/99	3	Ohio State	Tampa, Fla.	D3a-'22	
	Philips, Kyle Pollard, Tony	WR RB	5-11 6-0	189 209	6/17/99 4/30/97	3 6	UCLA Memphis	San Marcos, Calif. Memphis, Tenn.	D5-'22 UFA (DAL)-'24	
	Radunz, Dillon	OL	6-6	301	3/28/98	4	North Dakota State	Becker, Minn.	D2-'21	
	Ray, Shane	OLB	6-3	245	5/18/93	5	Missouri	Shawnee Mission, Kan.	FA-'24	
	Reese IV, Otis Ridley, Calvin	LB WR	6-3 6-1	214 190	7/2/98 12/20/94	2 6	Mississippi Alabama	Leesburg, Ga. Fort Lauderdale, Fla.	FA-'23	
	Ridley, Calvin Rudolph, Mason	WR QB	6-1 6-5	235	7/17/95	7	Alabama Oklahoma State	Rock Hill, S.C.	UFA (JAX)-'24 UFA (PIT)-'24	
	Rupcich, Andrew	OL	6-6	318	4/1/99	1	Culver-Stockton	Wonder Lake, III.	FA-'22 ^	
	Rush, Thomas	OLB	6-3	251	1/31/00	1	Minnesota	Marysville, Ohio	FA-'23	
	Schnee, Sam Simmons, Jeffery	WR DT	5-10 6-4	191 305	4/1/00 7/28/97	R 6	Northern Iowa Mississippi State	Dubuque, Iowa Macon, Miss.	FA-'24 D1-'19	
	Simmons, Lachavious	OL	6-5	315	9/12/96	3	Tennessee State	Selma, Ala.	FA-'23	
	Skoronski, Peter	OL	6-4	313	7/31/01	2	Northwestern	Park Ridge, III.	D1-'23	
	Small, Jabari	RB	5-9	198	1/31/01	R	Tennessee	Memphis, Tenn.	FA-'24	
	Sneed, L'Jarius Spears, Tyjae	CB RB	6-1 5-11	192 195	1/21/97 6/15/01	5 2	Louisiana Tech Tulane	Minden, La. Ponchatoula, La.	T (KC)-'24 D3-'23	
	Spencer, Cole	G	6-3	307	4/12/99	R	Texas Tech	Louisville, Ky.	FA-'24	
	Stilianos, Steven	TE	6-5	251	2/25/00	R	Iowa	Hayes, Va.	FA-'24	
	Stonehouse, Ryan	P	5-10	193	5/11/99	3	Colorado State	La Verne, Calif.	FA-'22	
	Sweat, T'Vondre Vannett, Nick	DT TE	6-4 6-5	366 257	7/11/01 3/6/93	R 9	Texas Ohio State	Hunstville, Texas Westerville, Ohio	D2-'24 FA-'24	
	Wallow, Garret	LB	6-2	230	1/25/99	4	Texas Christian	New Orleans, La.	FA-24 FA-'23	
	Watson IV, Leroy	Т	6-5	310	6/10/98	2	Texas-San Antonio	Snellville, Ga.	T (CLE)-'24	
	Weaver, Rashad	OLB	6-4	259	11/10/97	4	Pittsburgh	Fort Lauderdale, Fla.	D4b-'21	
	Westbrook-Ikhine, Nick Whyle, Josh	WR TE	6-2 6-7	211 248	3/21/97 9/8/99	5 2	Indiana Cincinnati	Lake Mary, Fla. Cincinnati, Ohio	FA-'20 D5-'23	
	Williams, James	LB	6-7 6-4	232	2/15/03	Z R	Miami (Fla.)	Fort Lauderdale, Fla.	D5-23 D7a-'24	
	Willis, Malik	QB	6-1	219	5/25/99	3	Liberty	Atlanta, Ga.	D3b-'22	
	Zentner, Ty	P	6-2	199	6/7/98	2	Kansas State	Topeka, Kan.	FA-'23	
	PHYSICALLY UNABLE TO PERF Dowell, Colton		6.2	212	4/10/00	2	Tannassaa Martin	Lohonon Tonn	D7-'23	
	DOWEII, COILON	WR	6-3	212	4/19/99	4	Tennessee-Martin	Lebanon, Tenn.	U1-23	
	RESERVE/INJURED (1):									

Active Roster Count: 91 As of Aug. 18, 2024

# HEAD COACH: BRIAN CALLAHAN

MEAD COACH: BRIAN CALLAHAN
ASSISTANT COACHES: COLT ANDERSON (special teams coordinator), NICK HOLZ (offensive coordinator), DENNARD WILSON (defensive coordinator), BRIAN BELL (assistant director of sports performance),
BEN BLOOM (outside linebackers), FRANK BUSH (linebackers), KYLAN BUTLER (offensive assistant), BILL CALLAHAN (offensive line), STEVE DONATELL (defensive assistant), SCOTT FUCHS (assistant offensive
line), BO HARDEGREE (quarterbacks), CHRIS HARRIS (defensive passing game coordinator/cornerbacks), STEVE JACKSON (secondary/safeties), MATT JONES (offensive assistant), TOM JONES (assistant to the
head coach), RANDY JORDAN (running backs), ANTHONY LEVINE SR. (assistant special teams), LORI LOCUST (defensive quality control), MARK LOVAT (assistant strength and conditioning), PAYTON McCOLLUM
(assistant wide receivers), CLINTON McMILLAN (assistant defensive line/pass rush specialist), JUSTIN OUTTEN (tight ends), HALEY ROBERTS (sports performance assistant), TRACY ROCKER (defensive line),
JOHN SHAW (assistant sports performance - speed training), LUKE STOCKER (offensive assistant), GRANT THORNE (assistant strength and conditioning), TYKE TOLBERT (wide receivers), ZAC WOODFIN (director
of sports performance)





			202	4 TEN	NNESS	SEE 1	TTANS NUME	RICAL ROSTER	
).	NAME	POS.	HT.	WT.	AGE	EXP.	COLLEGE	HOMETOWN	ACQUIRED
	Calvin Ridley Tyjae Spears	WR RB	6-1 5-11	190 195	29 23	6 2	Alabama Tulane	Fort Lauderdale, Fla. Ponchatoula, La.	UFA (JAX)-'24 D3-'23
	Caleb Farley	CB	6-2	193	25	4	Virginia Tech	Maiden, N.C.	D1-'21
	Ryan Stonehouse	P	5-10	193	25	3	Colorado State	La Verne, Calif.	FA-'22
	Kearis Jackson	WR	5-11	196	24	2	Georgia	Fort Valley, Ga.	FA-'23
	Nick Folk	K	6-1	225	39	17	Arizona	Sherman Oaks, Calif.	T (NE)-'23
	Malik Willis Will Levis	QB QB	6-1 6-4	219 229	25 25	3 2	Liberty Kentucky	Atlanta, Ga. Madison, Conn.	D3b-'22 D2-'23
	DeAndre Hopkins	WR	6-1	212	32	12	Clemson	Central, S.C.	FA-'23
	Mason Rudolph	QB	6-5	235	29	7	Oklahoma State	Rock Hill, S.C.	UFA (PIT)-'24
	Mason Kinsey	WR	5-11	200	25	2	Berry College	Demorest, Ga.	FA-'21
	Chidobe Awuzie	CB	6-0	202	29	8	Colorado	San Jose, Calif.	UFA (CIN)-'24
	Nick Westbrook-Ikhine	WR	6-2	211	27	5	Indiana	Lake Mary, Fla.	FA-'20
	Treylon Burks Ty Zentner	WR P	6-2 6-2	225 199	24 26	3 2	Arkansas Kansas State	Warren, Ark. Topeka, Kan.	D1-'22 FA-'23
	Kyle Philips	WR	5-11	189	25	3	UCLA	San Marcos, Calif.	D5-'22
	Jha'Quan Jackson	WR	5-9	188	24	Ř	Tulane	Luling, La.	D6-'24
	Tony Pollard	RB	6-0	209	27	6	Memphis	Memphis, Tenn.	UFA (DAL)-'24
	Roger McCreary	CB	5-11	190	24	3	Auburn	Mobile, Ala.	D2-'22
	Tre Avery	СВ	5-11	185	27	3	Rutgers	Baltimore, Md.	FA-'22
	Elijah Molden Eric Garror	DB DB	5-10 5-8	192 174	25 24	4 2	Washington Louisiana-Lafayette	West Linn, Ore. Mobile, Ala.	D3b-'21 FA-'23
	Hassan Haskins	RB	5-8 6-2	228	24 24	3	Michigan	St. Louis, Mo.	D4a-'22
	Quandre Diggs	S	5-9	197	31	10	Texas	Houston, Texas	FA-'24
	Shyheim Carter	DB	5-10	194	26	1	Alabama	Kentwood, La.	FA-'22
_	Jarvis Brownlee Jr.	СВ	5-10	194	23	R	Louisville	Miami Gardens, Fla.	D5-'24
	Tay Gowan	DB	6-2	185	26	2	Central Florida	Covington, Ga.	FA-'23
	Keaton Ellis Jabari Small	S RB	5-11 5-9	185 198	23 23	R R	Penn State Tennessee	State College, Pa. Memphis, Tenn.	FA-'24 FA-'24
	Gabe Jeudy-Lally	CB	5-9 6-1	198 189	23	R R	Tennessee Tennessee	Mempnis, Tenn. Austin, Texas	FA-'24 FA-'24
	Jamal Adams	S	6-1	213	28	8	Louisiana State	Lewisville, Texas	FA-'24
	Robert Javier	CB	6-0	193	24	R	Towson	Bronx, N.Y.	FA-'24
	Julius Chestnut	RB	5-11	228	23	3	Sacred Heart	Bowie, Md.	FA-'22
	Amani Hooker	S	5-11	210	26	6	lowa	Minneapolis, Minn.	D4-'19
	L'Jarius Sneed Matthew Jackson	CB S	6-1 6-1	192 209	27 25	5 2	Louisiana Tech Eastern Kentucky	Minden, La.	T (KC)-'24 FA-'23
	Anthony Kendall	CB	6-1 5-10	188	25	2	Baldwin Wallace	Nashville, Tenn. Port Richey, Fla.	FA-'23 FA-'23
	Otis Reese IV	LB	6-3	214	26	2	Mississippi	Leesburg, Ga.	FA-'23
	Caleb Murphy	OLB	6-3	254	24	2	Ferris State	Dowagiac, Mich.	FA-'23
	Mike Brown	S	6-1	218	25	2	Miami (Ohio)	Grand Rapids, Mich.	FA-'22
	Chance Campbell	LB	6-2	232	24	3	Mississippi	Ellicott City, Md.	D6b-'22
	Morgan Cox	LS	6-4	233	38	15	Tennessee	Collierville, Tenn.	UFA (BAL)-'21
	JoJo Domann Brayden Narveson	LB K	6-1 5-11	230 215	27 24	2 R	Nebraska North Carolina State	Colorado Springs, Colo. Scottsdale, Ariz.	FA-'23 FA-'24
	Thomas Rush	OLB	6-3	251	24 24	1	Minnesota	Marysville, Ohio	FA-24 FA-'23
	Arden Key	OLB	6-5	240	28	7	Louisiana State	Atlanta, Ga.	UFA (JAX)-'23
	Jack Gibbens	LB	6-3	242	25	2	Minnesota	Bulverde, Texas	FA-'22
	Cedric Gray	LB	6-2	234	21	R	North Carolina	Charlotte, N.C.	D4-'24
	James Williams	LB	6-4	232	21	R	Miami (Fla.)	Fort Lauderdale, Fla.	D7a-'24
	Khalid Duke Garret Wallow	OLB LB	6-3 6-2	246 230	23 25	R 4	Kansas State Texas Christian	Atlanta, Ga. New Orleans, La.	FA-'24 FA-'23
	JC Latham	T	6-2 6-6	342	25 21	R R	Alabama	Oak Creek, Wis.	D1-'24
	Kenneth Murray Jr.	LB	6-2	241	25	5	Oklahoma	Missouri City, Texas	UFA (LAC)-'24
	Luke Gifford	LB	6-3	243	28	6	Nebraska	Lincoln, Neb.	UFA (DAL)-'23
	Harold Landry III	OLB	6-2	252	28	7	Boston College	Spring Lake, N.C.	D2-'18
	Shane Ray	OLB	6-3	245	31	5	Missouri	Shawnee Mission, Kan.	FA-'24
	Daniel Brunskill John Ojukwu	OL OL	6-5 6-5	300 309	30 25	6 1	San Diego State Boise State	Valley Center, Calif. Boise, Idaho	UFA (SF)-'23 FA-'23
	Corev Levin	C/G	6-4	309	25 30	6	Chattanooga	Dacula, Ga.	W (NYJ)-'21
	Geron Christian Sr.	T T	6-5	315	27	7	Louisville	Ocala, Fla.	FA-'24
	Brian Dooley	T	6-5	318	24	R	Eastern Michigan	Bowling Green, Ohio	FA-'24
	Sebastian Joseph-Day	DL	6-4	310	29	6	Rutgers	Stroudsburg, Pa.	UFA (SF)-'24
	Cole Spencer	G	6-3	307	25	R	Texas Tech	Louisville, Ky.	FA-'24
	Jaelyn Duncan Leroy Watson IV	OL T	6-6 6-5	306 310	24 26	2	Maryland Texas-San Antonio	New Carrollton, Md. Snellville, Ga.	D6-'23 T (CLE)-'24
	Lachavious Simmons	OL	6-5	315	27	3	Tennessee State	Silville, Ga. Selma, Ala.	FA-'23
	Dillon Radunz	OL	6-6	301	26	4	North Dakota State	Becker, Minn.	D2-'21
	Isaiah Iton	DL	6-2	277	22	R	Rutgers	Houston, Texas	FA-'24
	Andrew Rupcich	OL	6-6	318	25	1	Culver-Stockton	Wonder Lake, III.	FA-'22
	Peter Skoronski	OL	6-4	313	23	2	Northwestern	Park Ridge, III.	D1-'23
	Abdullah Anderson Nicholas Petit-Frere	DL OL	6-4 6-5	295 316	28 24	4	Bucknell Ohio State	Atlantic City, N.J. Tampa, Fla.	FA-'24 D3a-'22
	Lloyd Cushenberry III	C	6-4	315	24 26	5	Louisiana State	татра, ғта. Carville, La.	UFA (DEN)-'24
	Bryce Oliver	WR	6-1	214	24	R	Youngstown State	Fort Lauderdale, Fla.	FA-'24
	Josh Whyle	TE	6-7	248	24	2	Cincinnati	Cincinnati, Ohio	D5-'23
	Tre'Shaun Harrison	WR	5-11	188	24	1	Oregon State	Seattle, Wash.	FA-'23
	Tyler Boyd	WR	6-2	203	29	9	Pittsburgh	Clairton, Pa.	FA-'24
	Nick Vannett Chig Okonkwo	TE TE	6-5 6-3	257 238	31 24	9	Ohio State Maryland	Westerville, Ohio Powder Springs, Ga.	FA-'24 D4b-'22
	Steven Stilianos	TE	6-5	238 251	24 24	R	lowa	Hayes, Va.	FA-'24
	Sam Schnee	WR	5-10	191	24	R	Northern Iowa	Dubuque, Iowa	FA-'24
	David Martin-Robinson	TE	6-3	247	24	R	Temple	Landisville, Pa.	FA-'24
	Thomas Odukoya	TE	6-6	253	27	1	Eastern Michigan	Almere, Netherlands	FA-'22
	Keondre Coburn	DL	6-2	332	24	2	Texas	Houston, Texas	FA-'23
	Jaylen Harrell	OLB	6-4	247	22	R	Michigan	Tampa, Fla.	D7b-'24
	T'Vondre Sweat	DT DE	6-4 6-4	366 275	23 25	R	Texas Eastern Kentucky	Hunstville, Texas	D2-'24 FA-'23
	TK McLendon Jr. Quinton Bohanna	DE DL	6-4 6-4	360	25 25	2 4	Eastern Kentucky Kentucky	Soperton, Ga. Memphis, Tenn.	FA-'23 FA-'23
	Jeffery Simmons	DT	6-4	305	27	6	Mississippi State	Macon, Miss.	D1-'19
	Rashad Weaver	OLB	6-4	259	26	4	Pittsburgh	Fort Lauderdale, Fla.	D4b-'21
	PHYSICALLY UNABLE TO PER	FORM (1):					5		
	Colton Dowell	WR	6-3	212	25	2	Tennessee-Martin	Lebanon, Tenn.	D7-'23
	RESERVE/INJURED (1):								
	Marlon Davidson	DT	6-3	303	26	4	Auburn	Greenville, Ala.	FA-'23

#### HEAD COACH: BRIAN CALLAHAN

ASSISTANT COACHES: COLT ANDERSON (special teams coordinator), NICK HOLZ (offensive coordinator), DENNARD WILSON (defensive coordinator), BRIAN BELL (assistant director of sports performance), BEN BLOOM (outside linebackers), FRANK BUSH (linebackers), KYLAN BUTLER (offensive assistant), BILL CALLAHAN (offensive line), STEVE DONATELL (defensive assistant), SCOTT FUCHS (assistant offensive line), BO HARDEGREE (quarterbacks), CHRIS HARRIS (defensive passing game coordinator/comerbacks), STEVE JACKSON (secondary/safeties), MATT JONES (offensive assistant), TOM JONES (assistant to the head coach), RANDY JORDAN (truning) backs), ANTHONY LEVINE SR. (assistant tyeid teams), LORI LOCUST (defensive quality control), MARK LOVAT (assistant strength and conditioning), PAYTON McCULUM (assistant stering than do norditioning), PAYTON MCCULUM (assistant sports performance - speed training), LUKE STOCKER (defensive assistant), GRANT THORNE (assistant strength and conditioning), TYKE TOLBERT (wide receivers), ZAC WOODFIN (director of sports performance)





HOW ACQUIRED KEY: FA (free agent), UFA (unrestricted free agent), RFA (restricted free agent), D (draft pick), W (waivers), T (trade)