PRESS RELEASE



TENNESSEE TITANS

SAINT THOMAS SPORTS PARK | 460 Great Circle Road | Nashville, TN 37228 | 615-565-4100 | TennesseeTitans.com | @Titans

ROBBIE BOHREN Senior Director of Communications | DWIGHT SPRADLIN Assistant Director of Media Relations

JARED PUFFER Media Relations Manager | KATE GUERRA Team Publicist | KIM SMITH Media Relations Coordinator

FOR IMMEDIATE RELEASE

NOVEMBER 2, 2020



TITANS REACH SEASON'S MIDPOINT; HOST BEARS ON FOX



Tennessee Titans (5-2) vs. Chicago Bears (5-3)

Sunday, Nov. 8, 2020 • Noon CST • Nissan Stadium • Nashville, Tenn. • TV: FOX

NASHVILLE — This week the Tennessee Titans (5-2) reach the midpoint of their season as they host the Chicago Bears (5-3) for the first time in the regular season since 2012. Kickoff at Nissan Stadium is scheduled for noon CST on Sunday, Nov. 8.

Fans will be present for the Titans' fourth consecutive home game. Ticket sales to season ticket members were limited to 21 percent of the venue's normal capacity following current Center for Disease Control guidelines. Detailed information on the team's Safe Stadium Plan can be found at tennesseetitans.com/safestadium.

THE BROADCAST

This week's contest will be regionally televised on FOX, including Nashville affiliate WZTV FOX 17. The broadcast team includes play-by-play announcer **Kevin Kugler**, analyst **Chris Spielman** and reporter **Laura Okmin**.

Fans can livestream the game on their mobile devices from the Titans Mobile App (iOS and Android) and on TennesseeTitans.com mobile web. Restrictions apply. For more information and additional options visit TennesseeTitans.com or NFL.com/ways-to-watch.

The Titans Radio Network, including Nashville flagship 104.5 The Zone, will carry the game across the Mid-South with the "Voice of the Titans" **Mike Keith**, analyst **Dave McGinnis**, sideline reporter **Amie Wells**, and gameday hosts **Rhett Bryan** and **Jonathan Hutton**.

Additionally, Sports USA will broadcast the game to a national radio audience. Play-by-play announcer **Larry Kahn** and analyst **Doug Plank** will have the call.

TITANS LOOK TO END TWO-GAME SKID, KEEP PACE IN AFC SOUTH

The Titans will try to get back to their winning ways against the Bears. They began the season with five consecutive wins before suffering losses in the last two contests to the Pittsburgh Steelers and Cincinnati Bengals.

Last week at Cincinnati, the Titans played their first road game in more than a month. Despite 441 yards of offense, including 218 rushing yards, they fell to the Bengals by a final score of 31-20.

Running back **Derrick Henry** rushed for 112 yards and one touchdown, notching his fourth 100-yard performance of the season. He leads the NFL with 775 rushing yards in 2020. Additionally, he owns a streak of five straight games with at least one rushing touchdown, one game shy **Earl Campbell's** 1983 franchise record of six consecutive individual games with a rushing touchdown.

Meanwhile, quarterback **Ryan Tannehill** ranks fifth in the NFL in 2020 with a passer rating of 109.8. He has 17 touchdown passes to only three interceptions. At Cincinnati, he completed one touchdown pass each to wide receivers **A.J. Brown** and **Corey Davis**.

Davis led the team with eight receptions and 128 receiving yards, posting the second-best numbers of his career in each category.

The Titans' loss, combined with Indianapolis' win at Detroit, put the Titans and Colts (5-2) in a two-way tie in the AFC South. The Colts host the Baltimore Ravens this week before coming to Nashville to face the Titans on the following Thursday night (Nov. 12).

THE BEARS

Like the Titans, the Bears enter the week on the heels of consecutive losses. Last week they hosted the New Orleans Saints and erased a 10-point deficit in the final four minutes of the fourth quarter only to lose in overtime by a final score of 26-23.

Despite the loss, the Bears are positioned in the NFC North only a half game behind the first-place Green Bay Packers, who are 5-2.

Matt Nagy is in his third season as Chicago's head coach. He directed the Bears to a playoff berth in 2018—their first since 2010—before going 8-8 in 2019.

At quarterback for the Bears, **Nick Foles** started the last five games after **Mitchell Trubisky** began the season as the starter. Foles' season statistics include 1,411 passing yards, eight touchdown passes, seven interceptions and a passer rating of 80.2.

2020 TITANS SCHEDULE

			Result,	Score,
Day	Date	Opponent	Kickoff	TV
Mon.	Sept. 14	at Denver	W	16-14
Sun.	Sept. 20	JACKSONVILLE	W	33-30
Sun.	Sept. 27	at Minnesota	W	31-30
Sun.	Oct. 4	Bye		
Tue.	Oct. 13	BUFFALO	W	42-16
Sun.	Oct. 18	HOUSTON	W	42-36 (OT)
Sun.	Oct. 25	PITTSBURGH	L	24-27
Sun.	Nov. 1	at Cincinnati	L	20-31
Sun.	Nov. 8	CHICAGO	Noon	FOX
Thur.	Nov. 12	INDIANAPOLIS	7:20 p.m.	FOX/NFLN/
				Amazon
Sun.	Nov. 22	at Baltimore	Noon*	CBS
Sun.	Nov. 29	at Indianapolis	Noon*	CBS
Sun.	Dec. 6	CLEVELAND	Noon*	CBS
Sun.	Dec. 13	at Jacksonville	Noon*	CBS
Sat./Sun.	Dec. 19/20	DETROIT	TBD	TBD
Sun.	Dec. 27	at Green Bay	7:20 p.m.*	NBC
Sun.	Jan. 3	at Houston	Noon*	CBS

All kickoff times Central

* Time, TV subject to change

AFC SOUTH STANDINGS

TEAM	W	L	Т	PCT	DIV	CONF	
Tennessee Titans	5	2	0	.714	2-0	4-2	
Indianapolis Colts	5	2	0	.714	0-1	2-2	
Houston Texans	1	6	0	.143	1-1	1-4	
Jacksonville Jaguars	1	6	0	.143	1-2	1-5	

<u>LAST WEEK:</u> Ten 20 at Cin 31, Ind 41 at Det 21, Hou (bye), Jax (bye)

THIS WEEK (central time): Bal at Ind (Sun 12:00), Hou at Jax (Sun 12:00), Chi at Ten (Sun 12:00)

NEXT WEEK (central time): Ind at Ten (Thu 7:20), Hou at Cle (Sun 12:00), Jax at GB (Sun 12:00),

GAME INFORMATION

Date of Game Sunday, Nov. 8, 2020

 Kickoff Time
 Noon CST

 Venue
 Nissan Stadium

 Location
 Nashville, Tenn.

Home Team Tennessee Titans (5-2)

 Website
 www.TennesseeTitans.com

 Media Guide
 www.TennesseeTitans.com/Media

 Franchise since
 1960 (1960-96 Houston Oilers; 1997-98

Tennessee Oilers)

Ownership Amy Adams Strunk (Controlling Owner and Co-Chairman, Board of Directors);

Susie Adams Smith (Co-Chairman, Board of Directors); Kenneth S. Adams, IV (Board of Directors); Barclay Adams;

Susan Lewis

President/CEO Burke Nihill EVP/General Manager Jon Robinson

Head Coach Mike Vrabel (since 2018)

Offensive Coordinator. Arthur Smith

2020 NFL Offensive Rank 5 (Total), 4 (Rush), 18 (Pass) **2020 NFL Defensive Rank** 25 (Total), 22 (Rush), 27 (Pass)

Visiting Team......Chicago Bears (5-3)

Website www.chicagobears.com

Franchise since 1920 (Decatur Staleys 1920, Chicago

Staleys 1921)

Chairman ... George H. McCaskey
Secretary ... Virginia H. McCaskey

 President/CEO
 Ted Phillips

 General Manager
 Ryan Pace

 Head Coach
 Matt Nagy

 Defensive Coordinator
 Chuck Pagano

 Offensive Coordinator
 Bill Lazor

 Special Teams Coordinator
 Chris Tabor

2020 NFL Offensive Rank 29 (Total), 31 (Rush), 22 (Pass) **2020 NFL Defensive Rank** 12 (Total), 16 (Rush), 14 (Pass)

Referee.....Ronald Torbert

Television.....FOX

Nashville Affiliate..... WZTV FOX 17

Mobile* Titans Mobile Site, Titans App, NFL App,

Yahoo! Sports App

*Geographic and device restrictions apply. Data charges may apply.

Play-by-PlayKevin KuglerAnalystChris SpielmanReporterLaura Okmin

Radio Titans Radio Network

Flagship WGFX 104.5 FM-The Zone

Satellite Radio TBA
Play-by-Play Mike Keith
Analyst Dave McGinnis

Gameday Hosts Rhett Bryan, Jonathan Hutton

Reporter Amie Wells

National Radio Sports USA

Play-by-PlayLarry KahnAnalystDoug Plank

Scheduled Gameday Promotions (subject to change)

Fans Will Receive Titans flag on a stick

Honorary 12th Titan. Sgt. 1st Class Jeremy Miller, 2020 101st Airborne Division (Air Assault)

Noncommissioned Officer of the Year National Anthem Spc. Robert McMillan

Halftime Salute to Service featuring the 101st

Airborne Division Band



SERIES AT A GLANCE

- Overall series (regular & postseason): Series tied 6-6
- Regular season series: Series tied 6-6
- Postseason series: None
- > Total points: Titans 272, Bears 259
- > Current streak: One win by Titans
- > Titans at home vs. Bears: 2-4
- > Titans on road vs. Bears: 4-2
- ➤ Longest winning streak by Titans: 2 (last 1989–1992)
- > Longest losing streak by Titans: 3 (last 1995–2004)
- Titans vs. Bears at Nissan Stadium: 0-2
- Last time at Nissan Stadium: BEARS 51 at Titans 20 (11-4-12)
- Titans vs. Bears at Soldier Field: 4-2
- Last time at Soldier Field: TITANS 27 at Bears 21 (11-27-16)
- First time: Oilers 14 at BEARS 35 (10-28-73)
- ➤ Mike Vrabel's record vs. Bears: 0-0
- > Matt Nagy's record vs. Titans: 0-0
- ➤ Mike Vrabel's record vs. Matt Nagy: 0-0

A TITANS VICTORY WOULD ...

- Give the Titans a 2-0 record against the NFC North in 2020 and five consecutive wins against NFC North teams dating back to 2016
- > Improve the Titans' all-time record against the Bears to 7-6.
- Improve the Titans' all-time record at Nissan Stadium, including playoffs, to 101-76.
- > Give the Titans 24 wins in their 33 most recent home games.
- Improve Mike Vrabel's career record to 26-17 as a head coach, including playoffs.
- Improve QB Ryan Tannehill's combined starting record in the regular season and playoffs to 57-52, including a 15-6 record with the Titans.



THIS WEEK'S CHARITABLE DRIVE

THIS WEEK: TITANS COAT DRIVE

In place of gameday drives at Nissan Stadium in 2020, the Titans will host virtual charity drives throughout the season to support non-profit organizations throughout Tennessee. Fans are encouraged to participate by going to Tennessee-Titans.com/CharityDrives.

This week, the Titans are holding the **Titans Coat Drive** to benefit local homeless and domestic violence shelters. All donations will be distributed to non-profit organizations that directly serve individuals in need of a warm coat this winter.

Since 2015, fans have donated more than 2,800 coats and jackets to local non-profit organizations through the annual Titans Coat Drive.

VIEW AND DONATE: TennesseeTitans.com/CharityDrives

WHAT TO LOOK FOR THIS WEEK

- LS Beau Brinkley (135 consecutive games played) can pass Elvin Bethea (135) and Keith Bulluck (135) for sixth place on the franchise's all-time consecutive games played list.
- WR A.J. Brown can record his fifth consecutive game with at least one touchdown reception. He would be the team's first player to do so since Kenny Britt's five-game streak in 2010, and it would tie for the third-longest streak of its kind in franchise history.
- WR A.J. Brown (1,407 career receiving yards) needs 93 receiving yards to reach 1,500 for his career.
- WR Corey Davis can tally the first three-game streak of his career with at least one touchdown reception in each game.
- RB Derrick Henry can record at least one rushing touchdown for the sixth consecutive game. It would match Earl Campbell's franchiserecord six-game streak (individual games) from 1983.
- RB Derrick Henry (49 total career touchdowns) needs one touchdown to be the fifth player in franchise history to score at least 50 career touchdowns of any kind.
- RB Derrick Henry can notch his 18th career 100-yard rushing game (including regular season and playoffs), his second consecutive 100yard rushing game, and his fifth 100-yard rushing game of 2020.
- WR Adam Humphries (2,922 career receiving yards) needs 78 receiving yards to reach 3,000 for his career.
- P Brett Kern (859 punts with the Titans) needs two punts to tie Craig Hentrich (861) and three punts to surpass him for the most punts in franchise history.
- P Brett Kern (199 career NFL games) can play in his 200th NFL regular season game.
- P Brett Kern (177 career games with the Titans) can pass Craig Hentrich (177) for fourth place on the franchise's all-time games played list. He would trail only Bruce Matthews (296), Elvin Bethea (210) and Brad Hopkins (194).
- TE Jonnu Smith (95 career receptions) needs five receptions to reach 100 for his career. He would be the 12th tight end in franchise history to hit the mark.
- ➤ TE Jonnu Smith (five touchdown receptions in 2020) needs two touchdown receptions to tie **Delanie Walker** (seven in 2016) for the most single-season touchdown receptions by a tight end in the franchise's "Titans era" (1999–present).
- QB Ryan Tannehill (24,999 career passing yards) needs one passing yard to reach 25,000 for his career.
- QB Ryan Tannehill can record his fifth consecutive game with multiple touchdown passes.

SERIES HISTORY

There also have been 12 all-time meetings in the regular season between the Titans and Bears franchises. The series is tied 6-6, and the visiting team has won the last five meetings, dating back to 1998.

Most recently, the Titans traveled to Chicago for a Week 12 battle during the 2016 season and escaped with a 27-21 victory. After falling behind 7-0, they scored 27 unanswered points and withstood a furious fourth-quarter rally by the Bears to clinch the win. Quarterback **Marcus Mariota** completed 15 of 23 passes for 226 yards with two touchdowns and added 46 rushing yards.

The last time the Bears visited Tennessee was on Nov. 4, 2012, when they cruised to a 51-20 victory. Their point total remains the most ever scored by a visiting team at Nissan Stadium. In the win, quarterback **Jay Cutler** and wide receiver **Brandon Marshall** connected for three touchdown passes.

Nov. 9, 2008 was the first time the Titans traveled to the Windy City for a regular season game since 1995, and it also marked the Titans' first appearance at the renovated Soldier Field, which re-opened in 2003 after extensive remodeling. In the game, Titans quarterback **Kerry Collins** passed for 289 yards and a pair of touchdowns in a 21-14 victory. **LenDale White** provided the game-winning, one-yard touchdown run in the fourth quarter.

The two teams engaged in a memorable contest in Nashville on Nov. 14, 2004. Chicago prevailed in the game 19-17 when defensive end **Adewale Ogunleye** registered a safety in overtime. Titans tackle **Fred Miller** recovered a **Billy Volek** fumble but was tackled in the end zone, resulting at the time in one of two games in NFL history that ended with a safety.

Some of the other matchups in the series were not as hotly contested, in addition to the Bears' convincing 2012 win. The first ever Bears-Oilers matchup, played Oct. 28, 1973 in Chicago, was won by the Bears 35-14. In the following meeting on Nov. 6, 1977, the Bears were the unfortunate recipients of the second largest victory in Oilers/Titans history, a 47-0 final at the Astrodome.

MOST RECENT MATCHUPS

2004 Week 10 • Nov. 14, 2004 • BEARS 19 at Titans 17 (OT)

After punting away the first drive of overtime, the Bears win on a safety when Titans quarterback Billy Volek fumbles in the end zone and offensive lineman Fred Miller is tackled while recovering the ball ... Chicago fails to score an offensive touchdown but keeps pace with a 45-yard interception return in the second quarter and a 75-yard punt return in the third ... Volek goes 27-for-44 for 334 yards, two touchdowns and an interception ... The Bears force overtime on a 29-yard field goal with 1:59 remaining in regulation.

2008 Week 10 • Nov. 9, 2008 • TITANS 21 at Bears 14

Titans quarterback Kerry Collins leads Tennessee in an aerial attack, completing 30-of-41 passes for 289 yards, two touchdowns and no interceptions ... Tight end Bo Scaife and receiver Brandon Jones combine for 160 yards on 18 catches ... The Titans defense keeps Chicago contained by forcing eight consecutive punts spanning the second and third quarters ... The Titans special teams limit Bears return specialist Devin Hester to a 6.5-yard average on punt returns and block a key field goal in the fourth quarter.

2012 Week 9 • Nov. 4, 2012 • BEARS 51 at Titans 20

The Bears score 28 points in the first quarter en route to scoring the most points by an opponent at Nissan Stadium ... The Titans turn the ball over on four fumbles and one interception ... The Bears score first on a blocked punt for a touchdown ... Jay Cutler and Brandon Marshall connect three times for touchdowns ... The Titans score touchdowns on a 30-yard pass from Matt Hasselbeck to Nate Washington and on an 80-yard run by Chris Johnson.

2016 Week 12 • Nov. 27, 2016 • TITANS 27 at Bears 21

After the Bears take a 7-0 lead, the Titans score 27 unanswered points and hold off a late rally ... Chicago quarterback Matt Barkley makes his first career start and passes for 316 yards ... Marcus Mariota throws two touchdown passes ... With less than a minute to play, the Titans defense stops the Bears seven yards from the end zone on four consecutive incompletions ... Wesley Woodyard and Da'Norris Searcy record interceptions inside their own 20-yard line.

ALL-TIME SERIES RESULTS

TITANS vs. BEARS Series tied 6-6

Date	Site	W/L	Score
10-28-73	Chi	L	14-35
11-6-77	Hou	W	47-0
11-16-80	Chi	W	10-6
10-12-86	Hou	L	7-20
10-15-89	Chi	W	33-28
12-7-92	Hou	W	24-7
10-22-95	Chi	L	32-35
10-25-98	Tenn	L	20-23
11-14-04	Tenn	L	17-19 (OT)
11-9-08	Chi	W	21-14
11-4-12	Tenn	L	20-51
11-27-16	Chi	W	27-21



TITANS-BEARS: THE LAST MEETING

Titans 27, Bears 21 2016 Week 12 • Sunday, Nov. 27, 2016 • 12:00 CST • Soldier Field



GAME RECAP

On a chilly day in Chicago, the Titans held off a fourth quarter surge by the Bears to clinch a 27-21 win at Soldier Field, improving to 6-6 on the season.

Quarterback **Marcus Mariota** turned in a masterful performance, completing 15 of 23 passes for 226 yards, two touchdowns and a 126.4 rating. Mariota also extended his streak to eight consecutive games with at least two touchdowns, joining **Dan Marino** (10 in 1984) as the second NFL quarterback in his first or second year to record a streak of eight or more games in a season with at least two touchdown passes.

The Bears struck first with a 7-yard pass from quarterback **Matt Barkley**, making his first career start in the place of an injured **Jay Cutler**, to tight end **Daniel Brown**. The Titans responded when running back **Derrick Henry** darted around the left side for an 11-yard touchdown on the following possession.

The Titans found their rhythm in the second quarter as Mariota connected with tight end **Delanie Walker** for a 4-yard score. Mariota then connected with wide receiver **Rishard Matthews** who made a diving, 29-yard catch in the back of the end zone. The Titans' defense forced Chicago to punt three times in the second quarter and forced a turnover when linebacker **Wesley Woodyard** intercepted Barkley in the red zone.

The Bears recovered an onside kick to open the second half, but safety **Da'Norris Searcy** intercepted Barkley in the end zone to thwart a touchdown. However, after Titans kicker **Ryan Succop** drilled two field goals, the Bears scored 14 points in the fourth quarter to draw within one score. With less than a minute to play, and the Bears with a fresh set of downs on the Tennessee 7-yard line, Barkley saw four passes fall incomplete. The Titans escaped with the win to remain in playoff contention.

SCORING							
	1	2	3	4	ОТ	Final	
Tennessee	7	14	3	3	0	27	
Chicago	7	0	0	14	0	21	

IEAM	SCORING PLAY	IIME
Bears	D.Brown 7 yd. pass from M.Barkley (C.Barth kick)	1-4:27
Titans	D.Henry 11 yd. run (R.Succop kick)	1-0:04
Titans	D.Walker 4 yd. pass from M.Mariota (R.Succop kick)	2-9:11
Titans	R.Matthews 29 yd. pass from M.Mariota (R.Succop kick)	2-1:15
Titans	R.Succop 19 yd. Field Goal	3-4:07
Titans	R.Succop 31 yd. Field Goal	4-13:45
Bears	M.Wilson 8 yd. pass from M.Barkley (C.Barth kick)	4-8:23
Bears	D.Thompson 6 yd. pass from M.Barkley (C.Barth kick)	4-3:06

Missed FGs: None. Attendance: 59,494 Time of Game: 3:08

Weather: Cloudy, 40° F, wind from S 11 mph

Referee: Ed Hochuli

CLICK TO WATCH HIGHLIGHTS



TEAM STATISTICS

	Titans	Bears
TOTAL FIRST DOWNS	18	25
THIRD DOWN EFFICIENCY	5-11-45%	9-17-53%
FOURTH DOWN EFFICIENCY	0-0-0%	1-3-33%
TOTAL NET YARDS	375	411
Plays - Avg.	52-7.2	76-5.4
NET YARDS RUSHING	149	95
Rushes - Avg.	29-5.1	22-4.3
NET YARDS PASSING	226	316
Sacked - Yards Lost	0-0	0-0
PASS ATT-COMP-INT	23-15-0	54-28-2
PUNTS - Avg.	4-44.3	4-45.5
PUNT RETURNS - Yards	1-8	1-4
KICKOFF RETURNS - Yards	2-28	2-39
INTERCEPTIONS - Yards	2-21	0-0
PENALTIES - Yards	6-118	7-48
FUMBLES - Lost	1-0	2-0
TOUCHDOWNS	3	3
EXTRA POINTS Made-Attempts	3-3	3-3
FIELD GOALS Made-Attempts	2-2	0-0
RED ZONE EFFICIENCY	2-4-50%	3-6-50%
GOAL TO GO EFFICIENCY	1-2-50%	1-3-33%
SAFETIES	0	0
GIVEAWAYS	0	2
TAKEAWAYS	2	0
TIME OF POSSESSION	29:25	30:35

		STARTERS						STARTERS			
OFFE	ENS	E	DEFE	:NSE		OFF	ENS	Ε	DEFE	ENSE	
WR	18	R.Matthews	DE	90	D.Jones	WR	10	M.Wilson	DE	96	A.Hicks
LT	77	T.Lewan	LB	55	S.Spence	RT	70	B.Massie	NT	91	E.Goldman
LG	67	Q.Spain	DT	99	J.Casey	RG	62	T.Larsen	DE	90	C.Washington
С	60	B.Jones	OLB	91	D.Morgan	С	65	C.Whitehair	OLB	49	S.Acho
RG	64	J.Kline	DB	23	B.McCain	LG	64	E.Kush	ILB	44	N.Kwiatkoski
RT	78	J.Conklin	ILB	54	A.Williamson	LT	72	C.Leno	ILB	59	D.Trevathan
TE	80	A.Fasano	OLB	98	B.Orakpo	TE	82	L.Paulsen	OLB	97	W.Young
WR	19	T.Sharpe	CB	20	P.Cox	QB	12	M.Barkley	CB	21	T.Porter
QB	8	M.Mariota	SS	21	D.Searcy	RB	24	J.Howard	S	38	A.Amos
RB	29	D.Murray	FS	31	K.Byard	WR	81	C.Meredith	S	26	D.Bush
TE	71	D.Kelly	CB	30	J.McCourty	WR	14	D.Thompson	CB	22	C.LeBlanc
LG C RG RT TE WR QB RB	67 60 64 78 80 19 8 29	Q.Spain B.Jones J.Kline J.Conklin A.Fasano T.Sharpe M.Mariota D.Murray	DT OLB DB ILB OLB CB SS FS	99 91 23 54 98 20 21 31	J.Casey D.Morgan B.McCain A.Williamson B.Orakpo P.Cox D.Searcy K.Byard	RG C LG LT TE QB RB WR	62 65 64 72 82 12 24 81	T.Larsen C.Whitehair E.Kush C.Leno L.Paulsen M.Barkley J.Howard C.Meredith	DE OLB ILB ILB OLB CB S	90 49 44 59 97 21 38 26	C.Wash S.Acho N.Kwiat D.Treva W.Youn T.Porter A.Amos D.Bush

TITANS	INDIVIDUAL	. STATISTICS

Rushing		Att	Yds	Avg	Lg	TD
D.Henry		8	60	7.5	17	1
M.Mariota		4	46	11.5	29	0
D.Murray		17	43	2.5	10	0
Total		29	149	5.1	29	1
Passing	Att	Cmp	Yds	TD Lg	IN	Rt
M.Mariota	23	15	226	2 38	0 1	26.4
Total	23	15	226	2 38	0 1	26.4
Receiving		Att	Yds	Avq	Lq	TD
D.Murray		5	41	8.2	16	0
R.Matthews		3	64	21.3	29	1
D.Walker		3	50	16.7	38	1
H.Douglas		2	60	30.0	35	0
T.Sharpe		2	11	5.5	6	0
Total		15	226	15.1	38	2
Interceptions	5	No	Yds	Avg	Lq	TD
W.Woodyard		1	21	21.0	21	0
D.Searcy		1	0	0.0	0	0
Total		2	21	10.5	21	Ō

Leading Tacklers (Coaching Totals)

A.Williamson 11-6-5, W.Woodyard 8-5-3, K.Byard 7-4-3.

Sacks: None. FF: None. FR: None.

BEARS INDIVIDUAL STATISTICS

Yds	Avg		Lg	TD
84	4.7		22	0
6	6.0		6	0
5	5.0		5	0
0	0.0		0	0
95	4.3		22	0
		Lg	IN	Rt
8 316	3	23	2	72.8
8 316	3	23	2	72.8
Yds	Avg		Lg	TD
125	15.6		23	1
44	8.8		14	1
41	10.3		15	0
43	14.3		23	0
24	8.0		9	1
19	9.5		11	0
14	14.0		14	0
12	12.0		12	0
-6	-6.0		-6	0
316	11.3		23	3
Vde	Δνα		La	TD
1 45	Avy		∟g	עו
	84 6 5 0 95 P Yds 8 316 8 316 Vds 125 44 41 43 24 19 14 12 -6	84 4.7 6 6.0 5 5.0 0 0.0 95 4.3 p Yds TD 8 316 3 8 316 3 Yds Avg 125 15.6 44 8.8 41 10.3 24 8.0 19 9.5 14 14.0 12 12.0 -6 -6.0 316 11.3	84 4.7 6 6.0 5 5.0 0 0.0 95 4.3 p Yds TD Lg 8 316 3 23 8 316 3 23 Yds Avg 125 15.6 44 8.8 41 10.3 43 14.3 24 8.0 19 9.5 14 14.0 12 12.0 316 11.3	84 4.7 22 6 6.0 6 5 5.0 5 0 0.0 0 95 4.3 22 p Yds TD Lg IN 8 316 3 23 2 8 316 3 23 2 Yds Avg Lg 125 15.6 23 44 8.8 14 41 10.3 15 43 14.3 23 24 8.0 9 19 9.5 11 14 14.0 14 12 12.0 12 -6 -6.0 -6 316 11.3 23

Leading Tacklers (Press Box Totals)

C.LeBlanc 6-6-0, D.Trevathan 5-4-1, A.Amos 4-4-0, E.Goldman 4-4-0, P.McPhee 4-3-1, N.Kwiatkoski 4-2-2.

Sacks: None.

FF: T.Porter 1. FR: None.

2020 TALE OF THE TAPE

OFFENSE	Chi.	Tenn.	NFL/Avg
GAMES (Won-Lost)	5-3	5-2	
FIRST DOWNS	156	170	162.4
Rushing	40	58	51.4
Passing	101	97	95.8 15.2
Penalty YDS GAINED (tot)	15 2485	15 2849	2668.9
Avg per Game	310.6	407.0	361.9
RUSHING (net)	685	1089	880.9
Avg per Game	85.6	155.6	119.4
Rushes	180	215	200.8
Yards per Rush	3.8	5.1	4.4
PASSING (net)	1800	1760	1788.0
Avg per Game	225.0	251.4	242.4
Passes Att.	319	234	259.4
Completed Pct Completed	202 63.3	157 67.1	170.1 65.6
Yards Gained	1971	1823	1898.6
Sacked	20	9	16.5
Yards Lost	171	63	110.6
Had intercepted	10	3	5.9
Yards Opp Ret	87	16	77.3
Opp TDs on Int	0	0	0.5
PUNTS	37	20	25.8
Avg Yards	46.4	48.3	46.0
PUNT RETURNS Avg Return	10 4.7	13 7.1	10.5
Returned for TD	4. <i>7</i> 0	7.1 0	8.6 0.0
KICKOFF RETURNS	25	16	13.9
Avg Return	25.6	17.1	22.2
Returned for TD	0	0	0.1
PENALTIES	58	40	42.2
Yards Penalized	536	372	370.0
FUMBLES BY	6	4	8.1
Fumbles Lost	0	1	3.5
Opp Fumbles	10	13	8.1
Opp Fum Lost POSS. TIME (avg)	4 29:58	3 28:01	3.5 30:00
TOUCHDOWNS	17	26.01	21.5
Rushing	2	9	7.6
Passing	14	17	12.9
Returns	1	0	0.9
EXTRA-PT KICKS	15/15	20/22	94%
2-PT CONVERSIONS	1/2	1/3	49%
FIELD GOALS/FGA	14/16	10/17	12/14
POINTS SCORED	161	208	185.9
DEFENSE	Chi.	Tenn.	NFL/Avg
POINTS ALLOWED	166	184	185.9
OPP FIRST DOWNS	175	169	162.4
Rushing			102.4
	53	51	51.4
Passing	93	51 107	51.4 95.8
Penalty	93 29	51 107 11	51.4 95.8 15.2
Penalty OPP YARDS GAINED	93 29 2788	51 107 11 2778	51.4 95.8 15.2 2668.9
Penalty OPP YARDS GAINED Avg per Game	93 29 2788 348.5	51 107 11 2778 396.9	51.4 95.8 15.2 2668.9 361.9
Penalty OPP YARDS GAINED Avg per Game OPP RUSHING(net)	93 29 2788 348.5 960	51 107 11 2778 396.9 897	51.4 95.8 15.2 2668.9 361.9 880.9
Penalty OPP YARDS GAINED Avg per Game OPP RUSHING(net) Avg per Game	93 29 2788 348.5 960 120.0	51 107 11 2778 396.9 897 128.1	51.4 95.8 15.2 2668.9 361.9 880.9 119.4
Penalty OPP YARDS GAINED Avg per Game OPP RUSHING(net) Avg per Game Rushes	93 29 2788 348.5 960 120.0 223	51 107 11 2778 396.9 897 128.1 192	51.4 95.8 15.2 2668.9 361.9 880.9
Penalty OPP YARDS GAINED Avg per Game OPP RUSHING(net) Avg per Game Rushes Yards per Rush OPP PASSING(net)	93 29 2788 348.5 960 120.0	51 107 11 2778 396.9 897 128.1	51.4 95.8 15.2 2668.9 361.9 880.9 119.4 200.8
Penalty OPP YARDS GAINED Avg per Game OPP RUSHING(net) Avg per Game Rushes Yards per Rush	93 29 2788 348.5 960 120.0 223 4.3 1828 228.5	51 107 11 2778 396.9 897 128.1 192 4.7	51.4 95.8 15.2 2668.9 361.9 880.9 119.4 200.8 4.4 1788.0 242.4
Penalty OPP YARDS GAINED Avg per Game OPP RUSHING(net) Avg per Game Rushes Yards per Rush OPP PASSING(net) Avg per Game Passes Att.	93 29 2788 348.5 960 120.0 223 4.3 1828 228.5 293	51 107 11 2778 396.9 897 128.1 192 4.7 1881 268.7 275	51.4 95.8 15.2 2668.9 361.9 880.9 119.4 200.8 4.4 1788.0 242.4 259.4
Penalty OPP YARDS GAINED Avg per Game OPP RUSHING(net) Avg per Game Rushes Yards per Rush OPP PASSING(net) Avg per Game Passes Att. Completed	93 29 2788 348.5 960 120.0 223 4.3 1828 228.5 293 179	51 107 11 2778 396.9 897 128.1 192 4.7 1881 268.7 275 183	51.4 95.8 15.2 2668.9 361.9 880.9 119.4 200.8 4.4 1788.0 242.4 259.4 170.1
Penalty OPP YARDS GAINED Avg per Game OPP RUSHING(net) Avg per Game Rushes Yards per Rush OPP PASSING(net) Avg per Game Passes Att. Completed Pct Completed	93 29 2788 348.5 960 120.0 223 4.3 1828 228.5 293 179 61.1	51 107 11 2778 396.9 897 128.1 192 4.7 1881 268.7 275 183 66.5	51.4 95.8 15.2 2668.9 361.9 880.9 119.4 200.8 4.4 1788.0 242.4 259.4 170.1 65.6
Penalty OPP YARDS GAINED Avg per Game OPP RUSHING(net) Avg per Game Rushes Yards per Rush OPP PASSING(net) Avg per Game Passes Att. Completed Pct Completed Sacked	93 29 2788 348.5 960 120.0 223 4.3 1828 228.5 293 179 61.1 17	51 107 11 2778 396.9 897 128.1 192 4.7 1881 268.7 275 183 66.5 7	51.4 95.8 15.2 2668.9 361.9 880.9 119.4 200.8 4.4 1788.0 242.4 259.4 170.1 65.6 16.5
Penalty OPP YARDS GAINED Avg per Game OPP RUSHING(net) Avg per Game Rushes Yards per Rush OPP PASSING(net) Avg per Game Passes Att. Completed Pct Completed Sacked Yards Lost	93 29 2788 348.5 960 120.0 223 4.3 1828 228.5 293 179 61.1 17 107	51 107 11 2778 396.9 897 128.1 192 4.7 1881 268.7 275 183 66.5 7	51.4 95.8 15.2 2668.9 361.9 880.9 119.4 200.8 4.4 1788.0 242.4 259.4 170.1 65.6 16.5 110.6
Penalty OPP YARDS GAINED Avg per Game OPP RUSHING(net) Avg per Game Rushes Yards per Rush OPP PASSING(net) Avg per Game Passes Att. Completed Pct Completed Sacked Yards Lost INTERCEPTED BY	93 29 2788 348.5 960 120.0 223 4.3 1828 228.5 293 179 61.1 17 107 5	51 107 11 2778 396.9 897 128.1 192 4.7 1881 268.7 275 183 66.5 7 62 9	51.4 95.8 15.2 2668.9 361.9 880.9 119.4 200.8 4.4 1788.0 242.4 259.4 170.1 65.6 16.5 110.6 5.9
Penalty OPP YARDS GAINED Avg per Game OPP RUSHING(net) Avg per Game Rushes Yards per Rush OPP PASSING(net) Avg per Game Passes Att. Completed Pct Completed Sacked Yards Lost	93 29 2788 348.5 960 120.0 223 4.3 1828 228.5 293 179 61.1 17 107	51 107 11 2778 396.9 897 128.1 192 4.7 1881 268.7 275 183 66.5 7	51.4 95.8 15.2 2668.9 361.9 880.9 119.4 200.8 4.4 1788.0 242.4 259.4 170.1 65.6 16.5 110.6
Penalty OPP YARDS GAINED Avg per Game OPP RUSHING(net) Avg per Game Rushes Yards per Rush OPP PASSING(net) Avg per Game Passes Att. Completed Pct Completed Sacked Yards Lost INTERCEPTED BY Yards Returned	93 29 2788 348.5 960 120.0 223 4.3 1828 228.5 293 179 61.1 17 107 5 25	51 107 11 2778 396.9 897 128.1 192 4.7 1881 268.7 275 183 66.5 7 62 9	51.4 95.8 15.2 2668.9 361.9 880.9 119.4 200.8 4.4 1788.0 242.4 259.4 170.1 65.6 16.5 110.6 5.9 77.3
Penalty OPP YARDS GAINED Avg per Game OPP RUSHING(net) Avg per Game Rushes Yards per Rush OPP PASSING(net) Avg per Game Passes Att. Completed Pct Completed Sacked Yards Lost INTERCEPTED BY Yards Returned Returned for TD OPP PUNT RETURNS Avg return	93 29 2788 348.5 960 120.0 223 4.3 1828 228.5 293 179 61.1 17 107 5 25 0 17 12.4	51 107 11 2778 396.9 897 128.1 192 4.7 1881 268.7 275 183 66.5 7 62 9 167 0 8 12.3	51.4 95.8 15.2 2668.9 361.9 880.9 119.4 200.8 4.4 1788.0 242.4 259.4 170.1 65.6 16.5 110.6 5.9 77.3 0.5 10.5 8.6
Penalty OPP YARDS GAINED Avg per Game OPP RUSHING(net) Avg per Game Rushes Yards per Rush OPP PASSING(net) Avg per Game Passes Att. Completed Pct Completed Sacked Yards Lost INTERCEPTED BY Yards Returned Returned for TD OPP PUNT RETURNS Avg return OPP KICKOFF RET	93 29 2788 348.5 960 120.0 223 4.3 1828 228.5 293 179 61.1 17 107 5 25 0 17 12.4 19	51 107 11 2778 396.9 897 128.1 192 4.7 1881 268.7 275 183 66.5 7 62 9 167 0 8 12.3 16	51.4 95.8 15.2 2668.9 361.9 880.9 119.4 200.8 4.4 1788.0 242.4 259.4 170.1 65.6 16.5 110.6 5.9 77.3 0.5 10.5 8.6 13.9
Penalty OPP YARDS GAINED Avg per Game OPP RUSHING(net) Avg per Game Rushes Yards per Rush OPP PASSING(net) Avg per Game Passes Att. Completed Pct Completed Sacked Yards Lost INTERCEPTED BY Yards Returned Returned for TD OPP PUNT RETURNS Avg return OPP KICKOFF RET Avg return	93 29 2788 348.5 960 120.0 223 4.3 1828 228.5 293 179 61.1 17 107 5 25 0 17 12.4 19 22.9	51 107 11 2778 396.9 897 128.1 192 4.7 1881 268.7 275 183 66.5 7 62 9 167 0 8 12.3 16 21.1	51.4 95.8 15.2 2668.9 361.9 880.9 119.4 200.8 4.4 1788.0 242.4 259.4 170.1 65.6 16.5 110.6 5.9 77.3 0.5 10.5 8.6 13.9 22.2
Penalty OPP YARDS GAINED Avg per Game OPP RUSHING(net) Avg per Game Rushes Yards per Rush OPP PASSING(net) Avg per Game Passes Att. Completed Pct Completed Sacked Yards Lost INTERCEPTED BY Yards Returned Returned for TD OPP PUNT RETURNS Avg return OPP KICKOFF RET Avg return OPP TOUCHDOWNS	93 29 2788 348.5 960 120.0 223 4.3 1828 228.5 293 179 61.1 17 107 5 25 0 17 12.4 19 22.9 14	51 107 11 2778 396.9 897 128.1 192 4.7 1881 268.7 275 183 66.5 7 62 9 167 0 8 12.3 16 21.1 24	51.4 95.8 15.2 2668.9 361.9 880.9 119.4 200.8 4.4 1788.0 242.4 259.4 170.1 65.6 16.5 110.6 5.9 77.3 0.5 10.5 8.6 13.9 22.2 21.5
Penalty OPP YARDS GAINED Avg per Game OPP RUSHING(net) Avg per Game Rushes Yards per Rush OPP PASSING(net) Avg per Game Passes Att. Completed Pct Completed Sacked Yards Lost INTERCEPTED BY Yards Returned Returned for TD OPP PUNT RETURNS Avg return OPP KICKOFF RET Avg return OPP TOUCHDOWNS Rushing	93 29 2788 348.5 960 120.0 223 4.3 1828 228.5 293 179 61.1 17 107 5 25 0 17 12.4 19 22.9 14 6	51 107 11 2778 396.9 897 128.1 192 4.7 1881 268.7 275 183 66.5 7 62 9 167 0 8 12.3 16 21.1 24 7	51.4 95.8 15.2 2668.9 361.9 880.9 119.4 200.8 4.4 1788.0 242.4 259.4 170.1 65.6 16.5 110.6 5.9 77.3 0.5 10.5 8.6 13.9 22.2 21.5 7.6
Penalty OPP YARDS GAINED Avg per Game OPP RUSHING(net) Avg per Game Rushes Yards per Rush OPP PASSING(net) Avg per Game Passes Att. Completed Pct Completed Sacked Yards Lost INTERCEPTED BY Yards Returned Returned for TD OPP PUNT RETURNS Avg return OPP KICKOFF RET Avg return OPP TOUCHDOWNS	93 29 2788 348.5 960 120.0 223 4.3 1828 228.5 293 179 61.1 17 107 5 25 0 17 12.4 19 22.9 14	51 107 11 2778 396.9 897 128.1 192 4.7 1881 268.7 275 183 66.5 7 62 9 167 0 8 12.3 16 21.1 24	51.4 95.8 15.2 2668.9 361.9 880.9 119.4 200.8 4.4 1788.0 242.4 259.4 170.1 65.6 16.5 110.6 5.9 77.3 0.5 10.5 8.6 13.9 22.2 21.5

2020 SCHEDULE & RESULTS

Week 9: Titans vs. Bears

Date	Opponent	W/L	Score
09/14	at Denver	W	16-14
09/20	Jacksonville	W	33-30
09/27	at Minnesota	W	31-30
10/13	Buffalo	W	42-16
10/18	Houston	W (OT)	42-36
10/25	Pittsburgh	L	24-27
11/01	at Cincinnati	L	20-31
11/08	Chicago		
11/12	Indianapolis		
11/22	at Baltimore		
11/29	at Indianapolis		
12/06	Cleveland		
12/13	at Jacksonville		
12/19-20	Detroit		
12/27	at Green Bay		
01/03	at Houston		

REGULAR SEASON

Date	Opponent	W/L	Score
09/13	at Detroit	W	27-23
09/20	N.Y. Giants	W	17-13
09/27	at Atlanta	W	30-26
10/04	Indianapolis	L	11-19
10/08	Tampa Bay	W	20-19
10/18	at Carolina	W	23-16
10/26	at L.A. Rams	L	10-24
11/01	New Orleans	L (OT)	23-26
11/08	at Tennessee		
11/16	Minnesota		
11/29	at Green Bay		
12/06	Detroit		
12/13	Houston		
12/20	at Minnesota		
12/27	at Jacksonville		
01/03	Green Bay		

20	120 REGU	LA	R SE	ASO	N IN	IDIV		۸L	LE/	ADERS	مر
Passing		Att	Cmp	Yds	Pct	Y/Att	TD	Int	La	Sack/Lost	Rtg
Titans	R. Tannehill	233	157	1,823	67.4	7.8	17	3	73t	8/63 1	_
Bears	rs N. Foles		151	1,411	64.8	6.1	8	7	50	13/113	80.2
	M. Trubisky	86	51	560	59.3	6.5	6	3	28t	7/58	87.3
Duching		No	Vdo	۸۷۰	Long	TD					
Rushing Titans D. Henry		No. 161	<u>Yds</u> 775	4.8	Long 94t	8					
IIIaiis	J. McNichols	21	137	6.5	20	0					
Bears	D. Montgomery		442	3.8	38	1					
Dou. o	M. Trubisky	9	90	10.0	45	0					
	C. Patterson	26	75	2.9	13	0					
December		NI-	V-I-	A		TD					
Receiving Titons C. Davis		No.	Yds 260		Long	TD ₂					
Titans	C. Davis A. Brown	29 27	369 356	12.7 13.2	38 73t	3 5					
	J. Smith	22	272	12.4	63	5					
	A. Humphries	22	219	10.0	23	2					
Bears	A. Robinson	50	631	12.6	42	3					
Dears	J. Graham	29	247	8.5	29	4					
	A. Miller	27	262	9.7	28t	2					
	D. Montgomery		200	7.4	28t	1					
	3 ,										
Interceptio		No.	Yds		Long	TD					
Titans	M. Butler	2	97	48.5	68	0					
_	A. Hooker	2	3	1.5	3	0					
Bears	T. Gipson	2	10	5.0	9	0					
Punting		No.	Yds	Avg	Net	ТВ	In	Lg	В		
Titans	B. Kern	20	965	48.3	41.4	2	11	66	0		
Bears	P. O'Donnell	37	1,718	46.4	39.6	2	16	64	0		
Punt Retur	ns	No.	FC	Yds	Avg	Lq	TD				
Titans	K. Raymond	13	3	92	7.1	40	0				
Bears	T. Ginn	5	1	24	4.8	10	0				
Kickoff Re	turne	No.	Yds	Avg	Lg	TD					
Titans	K. Raymond	14	261	18.6	30	0					
Bears	C. Patterson	22	606	27.5	47	0					
Scoring/Ki			PAT	FG	Pts						
Titans	S. Gostkowski		20/22		50						
Bears	C. Santos		15/15	14/16	57						
Sacks		Tot									
Titans	J. Simmons	2.0									
Bears	K. Mack	6.5									
Tackles		Tot	Solo								
Titans	J. Brown	55	32	23							
Bears	R. Smith	71	53	18							

(qualifiers only, where applicable)

Category	Team	Player	Stat	NFL Rank
Passer Rating	Titans	Ryan Tannehill	109.8	5
	Bears	Nick Foles	80.2	27
Passing Yards	Titans	Ryan Tannehill	1,823	19
	Bears	Nick Foles	1,411	25
Passing TDs	Titans	Ryan Tannehill	17	5
	Bears	Nick Foles	8	26
Rushing Yards	Titans	Derrick Henry	775	1
	Bears	David Montgomery	442	13
Rushing Average	Titans	Derrick Henry	4.8	t-14
	Bears	David Montgomery	3.8	t-39
Rushing TDs	Titans	Derrick Henry	8	t-2
	Bears	(two tied)	1	t-105
Receptions	Titans	Corey Davis	29	t-41
	Bears	Allen Robinson	50	8
Receiving Yards	Titans	Corey Davis	369	39
	Bears	Allen Robinson	631	6
Receiving TDs	Titans	(two tied)	5	t-9
	Bears	Jimmy Graham	4	t-16
Sacks	Titans	Jeffery Simmons	2.0	t-66
	Bears	Khalil Mack	6.5	t-4
Interceptions	Titans	(two tied)	2	t-8
	Bears	Tashaun Gipson	2	t-8

NOTABLE PERFORMANCES VS. THE BEARS

OLB VIC BEASLEY JR.

PLAYER NOTES

On 9/10/17 at Chicago, Beasley posted two tackles and one sack while with the Atlanta Falcons.

OLB JADEVEON CLOWNEY

On 9/11/16 against Chicago, Clowney totaled four tackles and one sack during his first Pro Bowl campaign with the Houston Texans.

K STEPHEN GOSTKOWSKI

- In three career games against Chicago, Gostkowski has converted five of five field goal tries, including a long of 52, and made all 13 extra point attempts.
- On 11/26/06 against Chicago, Gostkowski was successful on his lone field goal try, which went for 52 yards, and converted both extra points during his rookie season as a New England Patriot.
- On 10/26/14 against Chicago, Gostkowski converted all three field goals and all six extra point kicks while with the Patriots.

RB DERRICK HENRY

On 11/27/16 at Chicago, Henry carried the ball eight times for 60 yards and one touchdown as a rookie.

WR ADAM HUMPHRIES

- On 11/13/16 against Chicago, Humphries caught five passes for 46 yards while with the Tampa Bay Buccaneers.
- On 9/30/18 at Chicago, Humphries recorded six receptions for 36 yards during his tenure as a Buccaneer.

CB JOHNATHAN JOSEPH

On 10/25/09 against Chicago, Joseph posted seven tackles and one forced fumble while with the Cincinnati Bengals.

QB RYAN TANNEHILL

On 10/19/14 at Chicago, Tannehill completed 25 of 32 passes for 277 yards and two touchdowns with zero interceptions for a 123.6 passer rating while with the Miami Dolphins. He added six rushes for 48 yards.

S KENNY VACCARO

- On 10/6/13 at Chicago, Vaccaro posted six tackles and his first career sack as a rookie with the New Orleans Saints.
- On 10/29/17 against Chicago, Vaccaro tallied nine tackles and 0.5 sacks as a Saint.

LAST WEEK'S STARTERS

Titans vs. Bengals | Bears vs. Saints

	TITANS OFFENSE	BEARS DEFENSE						
WR	84 Corey Davis	DT	96	Akiem Hicks				
TE	81 Jonnu Smith	NT	98	Bilal Nichols				
LT	70 Ty Sambrailo	DE	95	Roy Robertson-Harris				
LG	76 Rodger Saffold III	OLB	52	Khalil Mack				
С	60 Ben Jones	ILB	58	Roquan Smith				
RG	64 Nate Davis	ILB	59	Danny Trevathan				
RT	71 Dennis Kelly	OLB	94	Robert Quinn				
TE	85 MyCole Pruitt	СВ	23	Kyle Fuller				
WR	11 A.J. Brown	S	38	Tashaun Gipson				
QB	17 Ryan Tannehill	S	39	Eddie Jackson				
RB	22 Derrick Henry	СВ	33	Jaylon Johnson				
	TITANS DEFENSE		ВЕ	ARS OFFENSE				
NT	TITANS DEFENSE 90 DaQuan Jones	WR		ARS OFFENSE Allen Robinson				
NT DT		WR TE						
	90 DaQuan Jones		12	Allen Robinson				
DT	90 DaQuan Jones 98 Jeffery Simmons	TE	12 80 70	Allen Robinson Jimmy Graham				
DT OLB	90 DaQuan Jones 98 Jeffery Simmons 99 Jadeveon Clowney	TE RT	12 80 70	Allen Robinson Jimmy Graham Bobby Massie				
DT OLB ILB	90 DaQuan Jones 98 Jeffery Simmons 99 Jadeveon Clowney 55 Jayon Brown	TE RT RG	12 80 70 74	Allen Robinson Jimmy Graham Bobby Massie Germain Ifedi				
DT OLB ILB ILB	90 DaQuan Jones 98 Jeffery Simmons 99 Jadeveon Clowney 55 Jayon Brown 54 Rashaan Evans	TE RT RG C	12 80 70 74 67 69	Allen Robinson Jimmy Graham Bobby Massie Germain Ifedi Sam Mustipher Rashaad Coward				
DT OLB ILB ILB	90 DaQuan Jones 98 Jeffery Simmons 99 Jadeveon Clowney 55 Jayon Brown 54 Rashaan Evans 58 Harold Landry III	TE RT RG C LG	12 80 70 74 67 69	Allen Robinson Jimmy Graham Bobby Massie Germain Ifedi Sam Mustipher Rashaad Coward				
DT OLB ILB ILB OLB CB	90 DaQuan Jones 98 Jeffery Simmons 99 Jadeveon Clowney 55 Jayon Brown 54 Rashaan Evans 58 Harold Landry III 35 Chris Jackson	TE RT RG C LG	12 80 70 74 67 69 72	Allen Robinson Jimmy Graham Bobby Massie Germain Ifedi Sam Mustipher Rashaad Coward Charles Leno Nick Foles				
DT OLB ILB ILB OLB CB	90 DaQuan Jones 98 Jeffery Simmons 99 Jadeveon Clowney 55 Jayon Brown 54 Rashaan Evans 58 Harold Landry III 35 Chris Jackson 33 Johnathan Joseph	TE RT RG C LG LT QB	12 80 70 74 67 69 72 9	Allen Robinson Jimmy Graham Bobby Massie Germain Ifedi Sam Mustipher Rashaad Coward Charles Leno Nick Foles				
DT OLB ILB ILB OLB CB CB	90 DaQuan Jones 98 Jeffery Simmons 99 Jadeveon Clowney 55 Jayon Brown 54 Rashaan Evans 58 Harold Landry III 35 Chris Jackson 33 Johnathan Joseph 24 Kenny Vaccaro	TE RT RG C LG LT QB RB	12 80 70 74 67 69 72 9 32	Allen Robinson Jimmy Graham Bobby Massie Germain Ifedi Sam Mustipher Rashaad Coward Charles Leno Nick Foles David Montgomery				

THIS WEEK'S NFL SCHEDULE

All Times Central

Thursday, November 5

Green Bay at San Francisco (FOX/NFLN/Amazon) 7:20

Sunday, November 8

		
Denver	at Atlanta	(CBS) 12:00
Seattle	at Buffalo	(FOX) 12:00
Baltimore	at Indianapolis	(CBS) 12:00
Houston	at Jacksonville	(CBS) 12:00
Carolina	at Kansas City	(FOX) 12:00
Detroit	at Minnesota	(CBS) 12:00
Chicago	at Tennessee	(FOX) 12:00
N.Y. Giants	at Washington	(FOX) 12:00
Las Vegas	at L.A. Chargers	(FOX) 3:05
Miami	at Arizona	(CBS) 3:25
Pittsburgh	at Dallas	(CBS) 3:25
New Orleans	at Tampa Bay	(NBC) 7:20

Monday, November 9

New England at N.Y. Jets (ESPN) 7:15

Open Date: Cincinnati, Cleveland, L.A. Rams, Philadelphia



WHERE THE TEAMS RANK IN 2020

Week 9: Titans vs. Bears

2020 OFFENSIVE STATISTICS AND NFL RANKING													
TITANS BEARS													
OFFENSIVE CATEGORY	STAT (RANK)	STAT (RANK)											
Yards / Game	407.0 (5)	310.6 (29)											
Yards / Play	6.22 (5)	4.79 (30)											
Rushing Yards / Game	155.6 (4)	85.6 (31)											
Rushing Yards / Play	5.07 (3)	3.81 (29)											
Passing Yards / Game	251.4 (18)	225.0 (22)											
Passing Yards / Play	7.52 (8)	5.64 (28)											
Interception Rate	1.28% (6)	3.13% (27)											
Sacks / Pass Attempt	3.85% (8)	6.27% (17)											
First Downs / Game	24.3 (5)	19.5 (28)											
Punt Return Avg	7.1 (19)	4.7 (29)											
Kickoff Return Avg	17.1 (32)	25.6 (6)											
Field Goals Made	58.82% (32)	87.50% (15)											
3rd Down Pct	47.56% (7)	34.86% (31)											
4th Down Pct	80.00% (6t)	50.00% (22t)											
Red Zone Pct	79.31% (2)	47.83% (30)											
Goal to Go%	94.12% (3)	80.00% (18t)											
Avg Time of Possession	28:01 (26)	29:58 (17)											
Points / Game	29.7 (6)	20.1 (28)											
Turnover Ratio	+8 (2)	-1 (17t)											

2020 <u>DEFENSIVE</u> STATISTICS AND NFL RANKING												
	TITANS	BEARS										
DEFENSIVE CATEGORY	STAT (RANK)	STAT (RANK)										
Yards / Game	396.9 (25)	348.5 (12)										
Yards / Play	5.86 (22)	5.23 (9)										
Rushing Yards / Game	128.1 (22)	120.0 (16)										
Rushing Yards / Play	4.67 (23)	4.30 (15)										
Passing Yards / Game	268.7 (27)	228.5 (14)										
Passing Yards / Play	6.84 (17)	6.24 (4)										
Interception Rate	3.27% (7)	1.71% (22)										
Sacks / Pass Attempt	2.55% (31)	5.80% (19)										
First Downs / Game	24.1 (26)	21.9 (14)										
Punt Return Avg	12.3 (28)	12.4 (30)										
Kickoff Return Avg	21.1 (12)	22.9 (20)										
3rd Down Pct	61.86% (32)	29.82% (1)										
4th Down Pct	71.43% (24)	66.67% (22t)										
Red Zone Pct	80.77% (30)	40.00% (1)										
Goal to Go%	91.67% (23t)	61.54% (2t)										
Points / Game	26.3 (18)	20.8 (8)										
Point Differential / Game	3.4 (12)	-0.6 (15)										
Yard Differential / Game	10.1 (14)	-37.9 (24)										
	• •	. ,										

BEARS HEAD COACH MATT NAGY

MATT NAGY AT A GLANCE

- Regular season record: 25-15
- Postseason record: 0-1
- Overall record: 25-16
- vs. Titans: 0-0
- on the road vs. Titans: 0-0
- at home vs. Titans: 0-0
- vs. Mike Vrabel: 0-0
- Year as Bears head coach: 3
- Year as NFL head coach: 3



Matt Nagy's Assistant Coaching Staff:

Bill Lazor Offensive Coordinator Chuck Pagano **Defensive Coordinator Chris Tabor Special Teams Coordinator** Clancy Barone Tight Ends Juan Castillo Offensive Line **Kyle Childress** Coaching Assistant John DeFilippo Quarterbacks Mark DeLeone Inside Linebackers Sean Desai Safeties Mike Furrey Wide Receivers Brian Ginn Assistant Special Teams Mike Harris Offensive Assistant Asst. Wide Receivers/Offensive Quality Control Chris Jackson Casey Kramer Assistant Strength & Conditioning Charles London Running Backs Jason Loscalzo Head Strength & Conditioning

Ted Monachino Senior Defensive Assistant/Outside Linebackers

Pierre Ngo Strength & Conditioning Assistant

Dave Ragone Pass Game Coordinator Donovan Raiola Assistant Offensive Line

Jay Rodgers Defensive Line

Pass Rush Analyst/ Assistant Linebackers Bill Shuey

Secondary

Mike Snyder Offensive Quality Control **Shane Toub Defensive Quality Control** Deshea Townsend

Ronell Williams Defensive Quality Control

On Jan. 18, 2018, Matt Nagy was named the 16th head coach of the Chicago Bears.

In 2019, the Bears defense allowed 18.6 points per game, the fewest in the NFC and No. 4 overall in the NFL. Offensively, wide receiver Allen Robinson II become the first 1,000-yard receiver for the Bears since 2014 and quarterback Mitchell Trubisky finished the season with 3,138 passing yards, marking back-to-back 3,000-yard seasons.

In his first year as head coach (2018), Nagy captured the NFC North title and earned AP and PFWA Coach of the Year honors for his efforts. The Bears, who won nine of their last 10 that season, finished the regular season 12-4, the most wins since the 2006 NFC Championship season (13-3), and the most by a Bears head coach in their inaugural season in franchise history. In doing so, Chicago secured the NFC's No. 3 seed and hosted a playoff game for the first time since 2010.

An 11-year coaching veteran, Nagy joined the Bears after a fiveyear stint with the Kansas City Chiefs. Before being promoted to offensive coordinator for the 2017 season, he served as co-offensive coordinator in 2016 and the three seasons prior as the Chiefs quarterbacks coach.

During Nagy's first season as the Chiefs offensive coordinator in 2017, he helped guide the Chiefs to a 10-6 record after leading the offense that ranked fifth in the NFL in total offense, sixth in points per game (25.9), seventh in passing yards per game (256.5), ninth in rushing per game (118.9) and led the NFL with the fewest giveaways (8).

In 2016, Nagy helped lead Kansas City to the number two seed in the AFC, the team's first AFC West title in six years and a 12-4 regular season record.

In Nagy's first season with the Chiefs as the quarterback's coach, he helped guarterback Alex Smith achieve a season with five 100.0 plus quarterback ratings, including a perfect rating of 158.3 against the Oakland Raiders. He also helped improve the quarterback's ball protection with Smith throwing an AFC-low seven interceptions with a minimum of 300 attempts and a 1.4 interception percentage.

Nagy spent three years prior to arriving in Kansas City under the tutelage of Andy Reid with the Philadelphia Eagles, serving as a coaching assistant in 2010 and an offensive quality control coach from 2011-12. He was promoted within the Eagles organization after serving as a coaching intern for two training camps from 2008-09.

Before entering the coaching ranks, Nagy was a quarterback in the Arena Football league, playing six seasons for the New York Dragons (2002), Carolina Cobras (2004), Georgia Force (2005-06) and Columbus Destroyers (2007-08). During his time in the AFL, he threw for 18,866 yards, 374 touchdowns with a completion percentage of 65.5 and a quarterback rating of 115.1.

A four-year letterman at Delaware, Nagy earned All-America honors as a senior in 2000 after setting single-season records in attempts (379), yards (3,436) and touchdowns (29). He set multiple all-time school passing records at the time, including touchdowns (58) and passing yards (8,214).

TITANS-BEARS CONNECTIONS

- Titans tight end MyCole Pruitt spent part of the 2016 season with the Bears. He saw action in two games and snared one reception for six
- Titans running back Senorise Perry originally entered the NFL as an undrafted rookie free agent with the Bears following the 2014 NFL Draft. Perry totaled four kickoff returns for 88 yards, 10 special teams tackles and two special teams forced fumbles during his time in Chicago (2014-

FORMER TITANS

- Bears assistant wide receivers/quality control coach Chris Jackson played wide receiver for the Titans in 2000.
- Bears secondary coach Deshea Townsend served as the Titans secondary coach from 2016-2017.
- Bears quarterbacks coach Dave Ragone was the Titans wide receivers coach from 2011-12 and the team's quarterbacks coach in 2013.
- Bears running backs coach Charles London served as an offensive assistant and quality control coach for the Titans in 2011.
- Bears defensive tackle Brent Urban appeared in five games as a reserve for the Titans in 2019 before being waived and signed by the
- Bears cornerback Kyle Fuller is the brother of former Titans defensive back Vincent Fuller.
- Bears kicker Cairo Santos appeared in five games for the Titans in 2019, tying a then career-high 53-yard field goal in Week 2 at Cleveland.

BEARS WITH NASHVILLE/TENNESSEE AREA CONNECTIONS

- Bears wide receiver Cordarrelle Patterson attended the University of Tennessee (2012), earning All-SEC honors in 2012 after setting a school record with 1,858 all-purpose yards.
- Bears defensive back Buster Skrine attended Tennessee-Chattanooga from 2007-10. He started in 30 games and had 155 total tackles and five interceptions for the Mocs.
- Bears offensive lineman Alex Bars attended Montgomery Bell High School in Nashville, Tenn.
- Bears wide receiver Anthony Miller is a Memphis, Tenn., native and attended University of Memphis. Miller capped his career with 238 catches for 3,590 yards and 37 touchdowns and is the only player in Memphis history with over 3,000 career receiving yards (3,590). Miller holds career, single-season and single-game records in receiving yards, catches and receiving touchdowns.

TITANS WITH CHICAGO AREA/ILLINOIS CONNECTIONS

- Titans tight end MyCole Pruitt is from South Bend, Ind., and attended Southern Illinois University (2011-14). He finished his collegiate career as the Missouri Valley Football Conference's all-time leader in career receptions (211), receiving yards (2,601) and receiving touchdowns (25) among tight ends. Pruitt was named the best tight end in the history of the Missouri Valley Football Conference as part of the conference's 30-year anniversary and was also named a consensus First-Team All-American following the 2013 and 2014 seasons. Pruitt was twice named the CFPA's FCS Tight End of the Year (2013, 2014) and holds the Southern Illinois career record with 221 receptions and the Southern Illinois single-season record with 81 receptions.
- Titans wide receiver Corey Davis is from Wheaton, III., and attended Wheaton-Warrenville High School, where he totaled 45 receptions and six receiving touchdowns as a senior.
- Titans tackle Dennis Kelly is from Chicago Heights, Ill., and attended Marian Catholic High School where he was a three-year starter at tight end and named all-area and team captain as senior and honorable mention all-area his junior year.
- Titans assistant offensive line coach Mike Sullivan is a native of Chicago.
- Titans cornerback Adoree' Jackson is from East St. Louis, III.

COACHING CONNECTIONS

- Titans assistant offensive line coach Mike Sullivan held the same position with the Cleveland Browns while Bears defensive coordinator Chuck Pagano was the secondary coach for three seasons.
- Titans head coach Mike Vrabel, strength and conditioning assistant Brian Bell, outside linebackers coach Shane Bowen and quarterbacks coach Pat O'Hara and Bears running backs coach Charles London were all on the coaching staff for the Houston Texans from 2016-17. Vrabel served as the linebackers coach (2016) then the defensive coordinator (2017), Bell served in the same role, Bowen served as a

- defensive assistant, O'Hara served as an offensive assistant (2016) then added quarterbacks in 2017 and London served in the same role for the Texans.
- Titans head coach Mike Vrabel was a linebacker for the New England Patriots while Bears running backs coach Charles London served as a coaching intern in 2005.
- Titans offensive coordinator Arthur Smith served as a defensive assistant/quality control coach for the Washington Football Team while Bears offensive coordinator Bill Lazor served as the quarterbacks coach (2007-08).
- > Titans defensive line coach Terrell Williams served in the same role for the Miami Dolphins while Bears offensive coordinator Bill Lazor served in the same role (2015-16).
- Titans special teams coordinator Craig Aukerman served as a defensive assistant for the Denver Broncos while Bears tight ends coach Clancy Barone served as the offensive line coach and defensive line coach Jay Rodgers served as the defensive quality control coach during the 2010-11 season.
- Titans tight ends coach Todd Downing served in the same role for the Minnesota Vikings while Bears tight ends coach Clancy Barone served as the co-offensive line coach and quarterbacks coach John DeFilippo served as the offensive coordinator during the 2018-19 season.

COACH-PLAYER CONNECTIONS

- Titans tight end Anthony Firkser was on the Kansas City Chiefs practice squad while Bears head coach Matt Nagy was the offensive coordinator during the 2017-18 season.
- Titans tackle Dennis Kelly played for the Philadelphia Eagles while Bears head coach Matt Nagy served as an offensive quality control coach during the 2012-13 season.
- Titans defensive back Chris Milton played for the Indianapolis Colts while Bears defensive coordinator Chuck Pagano was the head coach and senior defensive assistant/outside linebackers coach Ted Monachino served as the defensive coordinator from 2016-17.
- Titans quarterback Ryan Tannehill played for the Miami Dolphins while Bears offensive coordinator Bill Lazor served in the same role from 2014-15.
- Titans wide receiver Kalif Raymond and tackle Ty Sambrailo were both on the roster for the Denver Broncos while Bears tight ends coach Clancy Barone served as the offensive line coach (2016) and then the tight ends coach (2017).
- Titans running back Jeremy McNichols and tight end Geoff Swaim were both on the Jacksonville Jaguars roster while Bears quarterbacks coach John DeFilippo was the offensive coordinator (2019-20).
- Titans outside linebacker Jadeveon Clowney, cornerback Johnathan Joseph, tight end MyCole Pruitt, and offensive lineman David Quessenberry were all on the Houston Texans roster while Bears running backs coach Charles London served in the same role (2017-
- Titans strength and conditioning assistant Mondray Gee served in the same role for the Seattle Seahawks while Bears tight end Jimmy Graham and right guard Germain Ifedi were on the roster (2015-17).
- Titans tight ends coach Todd Downing served as the quarterbacks coach (2016) and offensive coordinator (2017) for the Oakland Raiders and wide receivers coach Rob Moore served in the same role while Bears outside linebacker Khalil Mack was on the roster (2016-17).

NOTABLE PRO TEAMMATES

> Titans tackle Dennis Kelly with Bears quarterback Nick Foles at Philadelphia ... Titans safety Kenny Vaccaro with Bears tight end Jimmy Graham and defensive lineman Akiem Hicks at New Orleans ... Titans linebacker Daren Bates with Bears outside linebacker Khalil Mack at Oakland ... Titans tight end MyCole Pruitt with Bears wide receiver Cordarrelle Patterson at Minnesota.

NOTABLE COLLEGE TEAMMATES

Titans running back Derrick Henry and linebacker Rashaan Evans with Bears free safety **Eddie Jackson** at Alabama ... Titans offensive lineman Isaiah Wilson with Bears wide receiver Javon Wims, wide receiver Riley Ridley, and inside linebacker Roquan Smith at Georgia ... Titans defensive back Amani Hooker with Bears offensive lineman James Daniels (injured reserve) at lowa ... Titans defensive linemen DaQuan Jones and Jack Crawford with Bears wide receiver Allen Robinson II at Penn State.

CAREER GAME-BY-GAME STATS VS. THE BEARS: TITANS OFFENSE

Week 9: Titans vs. Bears

QUARTERBACKS

_		
Rvan	Tannehill	(Passing)

Date	Орр	W-L	G/S	Att	Cmp	Pct	Yds	Yd/A	TD	TD%	Int	Int%	Lg	Sk	Lst	Rate
10/19/14	@ Chi	W	QB	32	25	78.1	277	8.7	2	6.3	0	0.0	26	4	21	123.6
Totals		1-0	1/1	32	25	78.1	277	8.7	2	6.3	0	0.0	26	4	21	123.6

Ryan Tannehill (Rushing)

Date	Орр	W-L	G/S	Att	Yds	Avg	Lg	<u>TD</u>
10/19/14	@ Chi	W	QB	6	48	8.0	30	0
Totals		1-0	1/1	6	48	8.0	30	0

Logan Woodside

Totals

Date	Орр	W-L	G/S	Att	Cmp	Pct	Yds	Yd/A	TD	TD%	Int	Int%	Lg	Sk	Lst	Rate
None																
Totals		0-0	0/0	0	0	-	0	-	0	-	0	-	-	0	0	-

RUNNING BACKS

Khari Blasi	ingame (FE	3)			R	ushing			Receiving					
Date	Орр	W-L	G/S	Att	Yds	Avg	Lg	TD	Rec	Yds	Avg	Lg	TD	
None														
Totals		0-0	0/0	0	0	-	-	0	0	0	-	-	0	
Derrick He	nry				R	ushing				Re	eceiving			
Date	Орр	W-L	G/S	Att	Yds	Avg	Lg	TD	Rec	Yds	Avg	Lg	TD	
11/27/16	@ Chi	W		8	60	7.5	17	1	0	0	-	-	0	
Totals		1-0	1/0	8	60	7.5	17	1	0	0	-	-	0	
Jeremy Mc	Nichols			Rushing						Re	eceiving			
Date	Орр	W-L	G/S	Att	Yds	Avg	Lg	TD	Rec	Yds	Avg	Lg	TD	
None														

WIDE RECEIVERS

A.J. Brown	1							
Date	Орр	W-L	G/S	Rec	Yds	Avg	Lg	TD
None								
Totals		0-0	0/0	0	0	-	-	0
Corey Davi	is							
Date	Орр	W-L	G/S	Rec	Yds	Avg	Lg	TD
None								
Totals		0-0	0/0	0	0	-	-	0
Adam Hum	phries							
Date	Орр	W-L	G/S	Rec	Yds	Avg	Lg	TD
12/27/15	Chi	L		1	10	10.0	10	0
11/13/16	Chi	W		5	46	9.2	14	0
9/17/17	Chi	W		2	18	9.0	9	0
9/30/18	@ Chi	L	WR	6	36	6.0	11	0
Totals		2-2	4/1	14	110	7.9	14	0

0-0

0/0

Kalif Raymond

Date	Opp	VV-L	G/S	Rec	Yas	Avg	Lg	<u> </u>
None								
Totals		0-0	0/0	0	0	-	-	0
Nick Wes	tbrook-lkhi	ne						
Date	Орр	W-L	G/S	Rec	Yds	Avg	Lg	TD
None								
Totals		0-0	0/0	0	0	_	_	0

0

TIGHT ENDS

Anthony Fi	rkser												
Date	Орр	W-L	G/S	Rec	Yds	Avg	Lg	TD					
None													
Totals		0-0	0/0	0	0	-	-	0					
MyCole Pruitt													
MyCole Pru	ıitt												
MyCole Pru Date	ıitt Opp	W-L	G/S	Rec	Yds	Avg	Lg	TD					
•		W-L W	G/S	Rec 2	Yds 15	Avg 7.5	Lg 9	TD 0					
Date	Орр		G/S TE										

Jonnu Sm	ith							
Date	Орр	W-L	G/S	Rec	Yds	Avg	Lg	TD
None								
Totals		0-0	0/0	0	0	-	-	0
Geoff Swa	iim							
Date	Орр	W-L	G/S	Rec	Yds	Avg	Lg	TD
9/25/16	Chi	W	TE	0	0	-	-	0
Totals		1-0	1/1	0	0	-	-	

CAREER GAME-BY-GAME STATS VS. THE BEARS: TITANS SPECIALISTS

Week 9: Titans vs. Bears

KICKERS

240	nhan	Cootkowski
Sie	pnen	Gostkowski

Date	Орр	W-L	FGM	FGA	Pct	XPM	XPA	1-19	20-29	30-39	40-49	50+	Lg	KO	TB
11/26/06	Chi	W	1	1	100.0	2	2	0-0	0-0	0-0	0-0	1-1	52	4	0
10/26/14	Chi	W	3	3	100.0	6	6	0-0	2-2	1-1	0-0	0-0	39	10	5
10/21/18	@ Chi	W	1	1	100.0	5	5	0-0	1-1	0-0	0-0	0-0	29	7	3
Totals	-	3-0	5	5	100.0	13	13	0-0	3-3	1-1	0-0	1-1	52	21	8

PUNTERS

R	rett	Kerr

Date	Opp	W-L	Num	Blk	Yds	Avg	Lg	TB	In20 I	NetAvg
11/4/12	Chi	L	6	1	299	49.8	59	1	1	30.0
11/27/16	@ Chi	W	4	0	177	44.3	47	0	2	43.3
Totals		1-1	10	1	476	47.6	59	1	3	34.8

RETURNERS

Adam Humphries

Date	Opp	W-L	PR	FC	Yds	Avq	Lg	TD	KR	Yds	Avq	Lg	TD
12/27/15	Chi	L	0	0	0	-	-	0	0	0	-	-	0
11/13/16	Chi	W	1	3	5	5.0	5	0	1	9	9.0	9	0
9/17/17	Chi	W	0	0	0	-	-	0	0	0	-	-	0
9/30/18	@ Chi	L	0	1	0	-	-	0	0	0	-	-	0
Totals		2-2	1	4	5	5.0	5	0	1	9	9.0	9	0
Kalif Raym	nond												
Date	Орр	W-L	PR	FC	Yds	Avg	Lg	TD	KR	Yds	Avg	Lg	TD
None													
Totals		0-0	0	0	0	-	-	0	0	0	-	-	0

CAREER GAME-BY-GAME STATS VS. THE BEARS: TITANS DEFENSE

11/24/13	Daren Bate	s (LB)								
11/15/15 Chi L 0 0.0 0 0 0 Totals 1-1 2/0 0 0.0 0 0 Vic Beasley Jr. (OLB) Date Opp W-L G/S Tackle Sack Int FF FI 9/10/17 @ Chi W 2 1.0 0 0 Jayon Brown (LB) Date Opp W-L G/S Tackle Sack Int FF FI None Totals 0-0 0/0 0 0.0 0 0 Malcolm Butler (CB) Date Opp W-L G/S Tackle Sack Int FF FI 10/26/14 Chi W 0 0.0 0 0 Malcolm Byard (S) Date Opp W-L G/S Tackle Sack Int FF FI 11/27/16 @ Chi W FS 7 0.0 0 0 Madeveon Clowney (OLB) Date Opp W-L G/S Tackle Sack Int FF FI 11/27/16 @ Chi W FS 7 0.0 0 0 Jadeveon Clowney (OLB) Date Opp W-L G/S Tackle Sack Int FF FI 11/16 Chi W JACK 4 1.0 0 0 Jack Crawford (DL) Date Opp W-L G/S Tackle Sack Int FF FI 11/25/16 Chi W DE 0 0.0 0 0 Jack Crawford (DL) Date Opp W-L G/S Tackle Sack Int FF FI 11/25/16 Chi W DE 0 0.0 0 0 1 O 0 0 1 O 0 0 0 Date Opp W-L G/S Tackle Sack Int FF FI 11/25/16 Chi W DE 0 0.0 0 0 Date Opp W-L G/S Tackle Sack Int FF FI 11/25/16 Chi W DE 0 0.0 0 0 Date Opp W-L G/S Tackle Sack Int FF FI 11/25/16 Chi W DE 0 0.0 0 0 Date Opp W-L G/S Tackle Sack Int FF FI 11/25/16 Chi W DE 0 0.0 0 0	Date	Орр	W-L	G/S	Tackle	Sack	Int	FF	FR	
Totals	11/24/13	Chi	W		0	0.0	0	0	0	
Vic Beasley Jr. (OLB) Date Opp W-L G/S Tackle Sack Int FF FI 9/10/17 @ Chi W 2 1.0 0 0 0 Totals 1-0 1/0 2 1.0 0 0 0 Jayon Brown (LB) <td a="" color="" of="" par<="" part="" rows="" td="" the=""><td>11/15/15</td><td>Chi</td><td>L</td><td></td><td>0</td><td>0.0</td><td>0</td><td>0</td><td>0</td></td>	<td>11/15/15</td> <td>Chi</td> <td>L</td> <td></td> <td>0</td> <td>0.0</td> <td>0</td> <td>0</td> <td>0</td>	11/15/15	Chi	L		0	0.0	0	0	0
Date Opp W-L G/S Tackle Sack Int FF F 9/10/17 @ Chi W 2 1.0 0 0 Totals 1-0 1/0 2 1.0 0 0 Jayon Brown (LB) Date Opp W-L G/S Tackle Sack Int FF F None Totals 0-0 0/0 0 0.0 0 0 Malcolm Butler (CB) Date Opp W-L G/S Tackle Sack Int FF F 10/26/14 Chi W 0 0.0 0 0 Totals 1-0 1/0 0 0.0 0 0 Kevin Byard (S) Date Opp W-L G/S Tackle Sack Int FF F 11/27/16 @ Chi W FS 7 0.0 0 0 Jadeveon Clowney (OLB) Date Opp W-L G/S Tackle Sack Int FF F 9/11/16 Chi W JACK 4 1.0 0 0 Jack Crawford (DL) Date Opp W-L G/S Tackle Sack Int FF F 9/25/16 Chi W DE 0 0.0 0 0 9/10/17 @ Chi W DE 0 0.0 0 0 O O O O O O O O O	Totals		1-1	2/0	0	0.0	0	0	0	
9/10/17 @ Chi W 2 1.0 0 0 Totals 1-0 1/0 2 1.0 0 0 Jayon Brown (LB) Date Opp W-L G/S Tackle Sack Int FF F None Totals 0-0 0/0 0 0.0 0 0 Malcolm Butler (CB) Date Opp W-L G/S Tackle Sack Int FF F 10/26/14 Chi W 0 0.0 0 0 Mevin Byard (S) Date Opp W-L G/S Tackle Sack Int FF F 11/27/16 @ Chi W FS 7 0.0 0 0 Totals 1-0 1/1 7 0.0 0 0 Jadeveon Clowney (OLB) Date Opp W-L G/S Tackle Sack Int FF F 9/11/16 Chi W JACK 4 1.0 0 0 Totals 1-0 1/1 4 1.0 0 0 Jack Crawford (DL) Date Opp W-L G/S Tackle Sack Int FF F 9/25/16 Chi W DE 0 0.0 0 0 9/10/17 @ Chi W DE 0 0.0 0 0 9/10/17 @ Chi W DE 0 0.0 0 0	Vic Beasle	y Jr. (OLB)								
Totals 1-0 1/0 2 1.0 0 0 Jayon Brown (LB) Date Opp W-L G/S Tackle Sack Int FF F None Totals 0-0 0/0 0 0.0 0 0 Malcolm Butler (CB) Date Opp W-L G/S Tackle Sack Int FF F 10/26/14 Chi W 0 0.0 0 0 Totals 1-0 1/0 0 0.0 0 0 Kevin Byard (S) Date Opp W-L G/S Tackle Sack Int FF F 11/27/16 @ Chi W FS 7 0.0 0 0 Totals 1-0 1/1 7 0.0 0 0 Jadeveon Clowney (OLB) Date Opp W-L G/S Tackle Sack Int FF F 9/11/16 Chi W JACK 4 1.0 0 0 Totals 1-0 1/1 4 1.0 0 0 Jack Crawford (DL) Date Opp W-L G/S Tackle Sack Int FF F 9/25/16 Chi W DE 0 0.0 0 0 9/10/17 @ Chi W DE 0 0.0 0 0	Date	Орр	W-L	G/S	Tackle	Sack	Int	FF	FR	
Jayon Brown (LB) Date Opp W-L G/S Tackle Sack Int FF F None Totals 0-0 0/0 0 0.0 0 0 Malcolm Butler (CB) Date Opp W-L G/S Tackle Sack Int FF F 10/26/14 Chi W 0 0.0 0 0 0 Totals 1-0 1/0 0 0.0 0 0 0 Kevin Byard (S) Date Opp W-L G/S Tackle Sack Int FF F 11/27/16 @ Chi W FS 7 0.0 0 0 0 Jadeveon Clowney (OLB) Date Opp W-L G/S Tackle Sack Int FF F 9/11/16 Chi W JACK 4 1.0 0 0 Totals 1-0 1/	9/10/17	@ Chi	W		2	1.0	0	0	0	
Date Opp W-L G/S Tackle Sack Int FF F	Totals		1-0	1/0	2	1.0	0	0	0	
None Totals	Jayon Brov	wn (LB)								
Malcolm Butler (CB)	Date	Орр	W-L	G/S	Tackle	Sack	Int	FF	FR	
Malcolm Butler (CB) Date Opp W-L G/S Tackle Sack Int FF FI 10/26/14 Chi W 0 0.0 0 0 0 Totals 1-0 1/0 0 0.0 0 0 0 Kevin Byard (S) Date Opp W-L G/S Tackle Sack Int FF F 11/27/16 @ Chi W FS 7 0.0 0 0 0 Totals 1-0 1/1 7 0.0 0 0 0 Jack Colometric Colometr	None									
Date Opp W-L G/S Tackle Sack Int FF FI 10/26/14 Chi W 0 0.0 0 0 0 Totals 1-0 1/0 0 0.0 0 0 0 Kevin Byard (S) Byard System of the part of t	Totals		0-0	0/0	0	0.0	0	0	0	
10/26/14 Chi W 0 0.0 0 0 Totals 1-0 1/0 0 0.0 0 0 Kevin Byard (S) Date Opp W-L G/S Tackle Sack Int FF FI 11/27/16 @ Chi W FS 7 0.0 0 0 0 Totals 1-0 1/1 7 0.0 0 0 0 Jack Crawford (DL) W JACK 4 1.0 0 0 0 Jack Crawford (DL) Date Opp W-L G/S Tackle Sack Int FF FI 9/25/16 Chi W DE 0 0.0 0 0 9/10/17 @ Chi W DE 0 0.0 0 0	Malcolm B	utler (CB)								
Totals 1-0 1/0 0 0.0 0 0 Kevin Byard (S) Date Opp W-L G/S Tackle Sack Int FF FI 11/27/16 @ Chi W FS 7 0.0 0 0 Totals 1-0 1/1 7 0.0 0 0 Jadeveon Clowney (OLB) Date Opp W-L G/S Tackle Sack Int FF FI 9/11/16 Chi W JACK 4 1.0 0 0 Totals 1-0 1/1 4 1.0 0 0 Jack Crawford (DL) Date Opp W-L G/S Tackle Sack Int FF FI 9/25/16 Chi W DE 0 0.0 0 0 9/10/17 @ Chi W DE 0 0.0 0 0	Date	Орр	W-L	G/S	Tackle	Sack	Int	FF	FR	
Kevin Byard (S) Date Opp W-L G/S Tackle Sack Int FF F 11/27/16 @ Chi W FS 7 0.0 0 0 Totals 1-0 1/1 7 0.0 0 0 Jadeveon Clowney (OLB) Date Opp W-L G/S Tackle Sack Int FF F 9/11/16 Chi W JACK 4 1.0 0 0 0 Totals 1-0 1/1 4 1.0 0 0 0 Jack Crawford (DL) Date Opp W-L G/S Tackle Sack Int FF F 9/25/16 Chi W DE 0 0.0 0 0 9/10/17 @ Chi W DE 0 0.0 0 0	10/26/14	Chi	W		0	0.0	0	0	0	
Date Opp W-L G/S Tackle Sack Int FF FI 11/27/16 @ Chi W FS 7 0.0 0 0 Totals 1-0 1/1 7 0.0 0 0 Jadeveon Clowney (OLB) Date Opp W-L G/S Tackle Sack Int FF FI 9/11/16 Chi W JACK 4 1.0 0 0 0 Totals 1-0 1/1 4 1.0 0 0 0 Jack Crawford (DL) Date Opp W-L G/S Tackle Sack Int FF FI 9/25/16 Chi W DE 0 0.0 0 0 9/10/17 @ Chi W DE 0 0.0 0 0	Totals		1-0	1/0	0	0.0	0	0	0	
11/27/16 @ Chi W FS 7 0.0 0 0 Totals 1-0 1/1 7 0.0 0 0 Jadeveon Clowney (OLB) Date Opp W-L G/S Tackle Sack Int FF FI 9/11/16 Chi W JACK 4 1.0 0 0 Totals 1-0 1/1 4 1.0 0 0 Jack Crawford (DL) Date Opp W-L G/S Tackle Sack Int FF FI 9/25/16 Chi W DE 0 0.0 0 0 9/10/17 @ Chi W 0 0.0 0 0	Kevin Byar	d (S)								
Totals 1-0 1/1 7 0.0 0 0 Jadeveon Clowney (OLB) Date Opp W-L G/S Tackle Sack Int FF F 9/11/16 Chi W JACK 4 1.0 0 0 Totals 1-0 1/1 4 1.0 0 0 Jack Crawford (DL) Date Opp W-L G/S Tackle Sack Int FF F 9/25/16 Chi W DE 0 0.0 0 0 9/10/17 @ Chi W 0 0 0.0 0	Date	Орр	W-L	G/S	Tackle	Sack	Int	FF	FR	
Jadeveon Clowney (OLB) Date Opp W-L G/S Tackle Sack Int FF FI 9/11/16 Chi W JACK 4 1.0 0 0 Totals 1-0 1/1 4 1.0 0 0 Jack Crawford (DL) Date Opp W-L G/S Tackle Sack Int FF FI 9/25/16 Chi W DE 0 0.0 0 0 9/10/17 @ Chi W 0 0.0 0 0	11/27/16	@ Chi	W	FS	7	0.0	0	0	0	
Date Opp W-L G/S Tackle Sack Int FF FI 9/11/16 Chi W JACK 4 1.0 0 0 Totals 1-0 1/1 4 1.0 0 0 Jack Crawford (DL) Date Opp W-L G/S Tackle Sack Int FF FI 9/25/16 Chi W DE 0 0.0 0 0 9/10/17 @ Chi W 0 0.0 0 0	Totals		1-0	1/1	7	0.0	0	0	0	
9/11/16 Chi W JACK 4 1.0 0 0 Totals 1-0 1/1 4 1.0 0 0 Jack Crawford (DL) Date Opp W-L G/S Tackle Sack Int FF F 9/25/16 Chi W DE 0 0.0 0 0 9/10/17 @ Chi W 0 0.0 0 0	Jadeveon (Clowney (C	LB)							
Totals 1-0 1/1 4 1.0 0 0 Jack Crawford (DL) Date Opp W-L G/S Tackle Sack Int FF FI 9/25/16 Chi W DE 0 0.0 0 0 9/10/17 @ Chi W 0 0.0 0 0	Date	Орр	W-L	G/S	Tackle	Sack	Int	FF	<u>FR</u>	
Jack Crawford (DL) Date Opp W-L G/S Tackle Sack Int FF FI 9/25/16 Chi W DE 0 0.0 0 0 9/10/17 @ Chi W 0 0.0 0 0	9/11/16	Chi	W	JACK	4	1.0	0	0	0	
Date Opp W-L G/S Tackle Sack Int FF F 9/25/16 Chi W DE 0 0.0 0 0 9/10/17 @ Chi W 0 0.0 0 0	Totals		1-0	1/1	4	1.0	0	0	0	
9/25/16 Chi W DE 0 0.0 0 0 9/10/17 @ Chi W 0 0.0 0	Jack Crawl	ford (DL)								
9/10/17 @ Chi W 0 0.0 0	Date	Орр	W-L	G/S	Tackle	Sack	Int	FF	FR	
	9/25/16	Chi	W	DE	0	0.0	0	0	0	
Totals 2-0 2/1 0 0.0 0 0	9/10/17	@ Chi	W		0	0.0	0	0	0	
	Totals		2-0	2/1	0	0.0	0	0	0	

Dane Cruik	shank (DB)							
Date	Opp	W-L	G/S	Tackle	Sack	Int	FF	FR
None								
Totals		0-0	0/0	0	0.0	0	0	0
Matt Dicke	rson (DE)							
Date	Орр	W-L	G/S	Tackle	Sack	Int	FF	FR
None								
Totals		0-0	0/0	0	0.0	0	0	0
Nick Dzubr	nar (LB)							
Date	Орр	W-L	G/S	Tackle	Sack	Int	FF	FR
11/9/15	Chi	L		0	0.0	0	0	0
10/27/19	@ Chi	W		0	0.0	0	0	0
Totals		1-1	2/0	0	0.0	0	0	0
Rashaan E	vans (LB)							
Date	Орр	W-L	G/S	Tackle	Sack	Int	FF	FR
None								
Totals		0-0	0/0	0	0.0	0	0	0
Amani Hoo	ker (DB)							
Date	Opp	W-L	G/S	Tackle	Sack	Int	FF	FR
None								
Totals		0-0	0/0	0	0.0	0	0	0
Adoree' Ja	ckson (CB)							
Date	Opp	W-L	G/S	Tackle	Sack	Int	FF	FR
None								
Totals		0-0	0/0	0	0.0	0	0	0
Chris Jack	son (DB)							
Date	Opp	W-L	G/S	Tackle	Sack	Int	FF	FR
None	- 1-1-				,,,,,,			
Totals		0-0	0/0	0	0.0	0	0	0

CAREER GAME-BY-GAME STATS VS. THE BEARS: TITANS DEFENSE

Week 9: Titans vs. Bears

DaQuan Jo	nes (DL)							
Date	Opp	W-L	G/S	Tackle	Sack	Int	FF	FR
11/27/16	@ Chi	W	DE	0	0.0	0	0	0
Totals	•	1-0	1/1	0	0.0	0	0	0
Johnathan -	Joseph (C	В)						
Date	Орр	W-L	G/S	Tackle	Sack	Int	FF	FR
10/25/09	Chi	W	CB	7	0.0	0	1	0
11/11/12	@ Chi	W	CB	7	0.0	0	0	0
9/11/16	Chi	W	CB	4	0.0	0	0	0
Totals		3-0	3/3	18	0.0	0	1	0
Joshua Kal	u (DB)							
Date	Орр	W-L	G/S	Tackle	Sack	Int	FF	FR
None								
Totals		0-0	0/0	0	0.0	0	0	0
Desmond K	(ing (CB)							
Date	Орр	W-L	G/S	Tackle	Sack	Int	FF	FR
10/27/19	@ Chi	W	CB	6	0.0	0	0	0
Totals		1-0	1/1	6	0.0	0	0	0
Harold Land	dry III (OLE	3)						
Date	Орр	W-L	G/S	Tackle	Sack	Int	FF	FR
None								
Totals		0-0	0/0	0	0.0	0	0	0
David Long	Jr. (LB)							
Date	Орр	W-L	G/S	Tackle	Sack	Int	FF	FR
None								
Totals		0-0	0/0	0	0.0	0	0	0
Chris Milton	n (CB)							
Date	Орр	W-L	G/S	Tackle	Sack	Int	FF	FR
None								
Totals		0-0	0/0	0	0.0	0	0	0

Larrell Murc	hison (DL)							
Date	Орр	W-L	G/S	Tackle	Sack	Int	FF	FR
None								
Totals		0-0	0/0	0	0.0	0	0	0
Kareem Orr	(CB)							
Date	Орр	W-L	G/S	Tackle	Sack	Int	FF	FR
None								
Totals		0-0	0/0	0	0.0	0	0	0
Derick Robe	rson (OLB							
Date	Орр	W-L	G/S	Tackle	Sack	Int	FF	FR
None								
Totals		0-0	0/0	0	0.0	0	0	0
Jeffery Simr	nons (DL)							
-	, ,					_		
Date	Opp	W-L	G/S	Tackle	Sack	Int	FF	FR
Date None	, ,							
Date	, ,	W-L 0-0	G/S 0/0	Tackle 0	Sack 0.0	Int 0	FF 0	FR 0
Date None Totals	Орр							
Date None Totals Tye Smith (C	Opp Opp	0-0	0/0	0	0.0	0	0	0
Date None Totals Tye Smith (C	Opp CB) Opp	0-0 W-L		0 Tackle	0.0 Sack	0 Int	0 FF	0 FR
None Totals Tye Smith (C Date 9/27/15	Opp Opp	0-0 W-L W	0/0 G/S	0 Tackle	0.0 Sack 0.0	0 Int 0	0 FF 0	0 FR 0
Date None Totals Tye Smith (C	Opp CB) Opp	0-0 W-L	0/0	0 Tackle	0.0 Sack	0 Int	0 FF	0 FR
Date None Totals Tye Smith (C Date 9/27/15 Totals	Opp CB) Opp Chi	0-0 W-L W	0/0 G/S	0 Tackle	0.0 Sack 0.0	0 Int 0	0 FF 0	0 FR 0
Date None Totals Tye Smith (C Date 9/27/15 Totals Kenny Vacca	Opp CB) Opp Chi aro (S)	0-0 W-L W 1-0	0/0 G/S 1/0	0 Tackle 0 0	0.0 Sack 0.0 0.0	0 Int 0 0	0 FF 0 0	0 FR 0 0
Date None Totals Tye Smith (C Date 9/27/15 Totals	Opp CB) Opp Chi aro (S) Opp	0-0 W-L W	0/0 G/S	0 Tackle	0.0 Sack 0.0	0 Int 0	0 FF 0	0 FR 0
Date None Totals Tye Smith (C Date 9/27/15 Totals Kenny Vacca Date 10/6/13	Opp CB) Opp Chi aro (S) Opp @ Chi	0-0 W-L W 1-0	0/0 G/S 1/0 G/S	Tackle 0 0 Tackle	0.0 Sack 0.0 0.0 Sack	0 Int 0 0	0 FF 0 0	0 FR 0 0
Date None Totals Tye Smith (C Date 9/27/15 Totals Kenny Vacca Date 10/6/13 12/15/14	Opp CB) Opp Chi aro (S) Opp @ Chi @ Chi @ Chi	0-0 W-L W 1-0	0/0 G/S 1/0 G/S S	0 Tackle 0 0 Tackle 6 5	0.0 Sack 0.0 0.0 Sack 1.0 0.0	0 Int 0 0 Int 0 0 0	0 FF 0 0	0 FR 0 0
Date None Totals Tye Smith (C Date 9/27/15 Totals Kenny Vacca Date 10/6/13	Opp CB) Opp Chi aro (S) Opp @ Chi	0-0 W-L W 1-0	0/0 G/S 1/0 G/S	Tackle 0 0 Tackle 6	0.0 Sack 0.0 0.0 Sack 1.0	0 Int 0 Int 0	0 FF 0 0	0 FR 0 0



REGULAR TITANS LINEUP

Week 9: Titans vs. Bears

OFFENSIVE STARTERS

84-Corey Davis (6-3, 209, 4th Year, Western Michigan) - The fifth-overall draft pick in 2017 led the Titans in receptions (142) and receiving yards (1,867) over his first three seasons. He had 43 catches for 601 yards and two touchdowns in 2019.

	G	GS	Rec	Yds	Avg	Lg	TD
2020	5	5	29	369	12.7	38	3
Career	47	41	171	2,236	13.1	51	9

81-Jonnu Smith (6-3, 248, 4th Year, Florida International) - The 2017 third-round draft pick was the team's leading receiver among tight ends from 2018 through 2019 with 55 receptions, 697 yards and six touchdowns.

	G	GS	Rec	Yds	Avg	Lg	TD
2020	7	7	22	272	12.4	63	5
Career	52	46	95	1,126	11.9	63	13

- 70-Tv Sambrailo (6-5, 311, 6th Year, Colorado State) The former second-round pick spent his first five NFL seasons with the Broncos (2015-16) and Falcons (2017-19), appearing in 57 games with 13 starts in that time. He was added by the Titans as a free agent in 2020. 2020 G/GS: 7/2, Career G/GS: 64/15
- 76-Rodger Saffold III (6-5, 325, 11th Year, Indiana) The former secondround pick was signed in 2019 as an unrestricted free agent from the Rams. He started every game at left guard in 2019, his second consecutive season to do so.

2020 G/GS: 7/7, Career G/GS: 137/134

60-Ben Jones (6-3, 308, 9th Year, Georgia) - Added as an unrestricted free agent in 2016, the former fourth-round pick played in 64 games in four previous seasons with the Houston Texans. He started 63 of 64 possible games during his first four seasons in Tennessee.

2020 G/GS: 7/7, Career G/GS: 134/113

64-Nate Davis (6-3, 316, 2nd Year, Charlotte) - The 2019 third-round pick appeared in 41 games with 37 starts at Charlotte. As a rookie, he started 12 contests at right guard.

2020 G/GS: 7/7, Career G/GS: 20/19

71-Dennis Kelly (6-8, 321, 9th Year, Purdue) - The former fifth-round pick was acquired in a 2016 trade with the Eagles. In his first four seasons in Tennessee, he played in 58 games, with five starts at right tackle in 2018 and four starts at left tackle in 2019.

2020 G/GS: 7/7, Career G/GS: 95/38

10-Adam Humphries (5-11, 195, 6th Year, Clemson) - After entering the NFL as a rookie free agent, Humphries played four seasons in Tampa Bay before signing with the Titans in 2019. He appeared in 12 games in his first season in Tennessee, totaling 37 receptions for 374 yards and two scores.

Receivin	g	G	GS	Rec	Yds	Α	vg	Lg	TD		
2020		6	1	22	219	10	0.0	23	2		
Career		78	21	278	2,922	10	0.5	51	13		
Returns	PR	FC	Yds	Avg	Lg	TD	KR	Yds	Avg	Lg	TD
2020	0	0	0	-	-	0	0	0	-	-	0
Career	63	63	503	8.0	25	0	6	64			_

WR 11-A.J. Brown (6-1, 226, 2nd Year, Mississippi) - The second-round pick led all rookie receivers in 2019 with 1,051 receiving yards and ranked second in the NFL in receiving average (20.2). No NFL player had more receiving yards than him (605) over the final six games of 2019.

	G	GS	Rec	Yds	Avg	Lg	עו
2020	5	4	27	356	13.2	73	5
Career	21	15	79	1,407	17.8	91	13

17-Ryan Tannehill (6-4, 217, 9th Year, Texas A&M) - Acquired via trade from Miami in 2019, Tannehill took over the starting role for the Titans in Week 7. He was named to his first Pro Bowl after leading the NFL in passer rating (117.5) and passing average (9.6).

	G	GS	Att	Cmp	Pct	Yds	TD	Int	Lg	Sk	Rate
2020	7	7	233	157	67.4	1,823	17	3	73t	8	109.8
Career	107	105	3,430	2,187	63.8	24,999	162	84	91t	287	91.1

22-Derrick Henry (6-3, 247, 5th Year, Alabama) - The 2016 secondround pick and former Heisman winner led the Titans in rushing in 2017 (744 yards) and 2018 (1,059). In 2019, he earned Pro Bowl honors and won the NFL rushing title (1,540), followed by 446 playoff rushing yards.

	G	GS	Att	Yds	Avg	Lg	TD	Rec	Yds	Avg	Lg	TD
2020	7	7	161	775	4.8	94t	8	10	81	8.1	53	0
Career	69	38	965	4,608	4.8	99t	46	67	659	9.8	75t	3

OFFENSIVE RESERVES

41-Khari Blasingame (6-0, 233, 2nd Year, Vanderbilt) - Originally an undrafted free agent with the Vikings, he was signed by the Titans off Minnesota's practice squad during the 2019 campaign.

	G	GS	Att	Yds	Avg	Lg	TD	Rec	Yds	Avg	Lg	TD
2020	6	2	0	0	-	0	0	2	10	5.0	5	0
Career	12	5	0	0	-	0	0	6	64	10.7	24	0

G/C 75-Jamil Douglas (6-4, 309, 3rd Year, Arizona State) - Douglas arrived on the Titans practice squad in 2018 after previous experience with the Dolphins, Patriots, Falcons and Colts. He was a fourth-round pick with Miami in 2015.

2020 G/GS: 5/0, Career G/GS: 37/11

TE 86-Anthony Firkser (6-2, 246, 3rd year, Harvard) - The former undrafted free agent joined the Titans in 2018 after previous stints with the Jets and Chiefs. He appeared in a career-high 15 games in 2019.

	G	GS	Rec	Yds	Avg	Lg	TD
2020	7	1	21	225	10.7	45	1
Career	34	2	54	654	12.1	45	3

28-Jeremy McNichols (5-9, 205, 1st Year, Boise State) - Originally a fifth-round pick by Tampa Bay in 2017, McNichols re-joined the Titans after spending time with the team in 2018 and in the 2019 preseason. He also has spent time with San Francisco, Indianapolis, Denver and Jacksonville.

	G	GS	Att	Yds	Avg	Lg	TD	Rec	Yds	Avg	Lg	TD
2020	7	0	21	137	6.5	20	0	4	19	4.8	9	0
Career	11	0	23	141	6.1	20	0	4	19	4.8	9	0

85-MyCole Pruitt (6-2, 245, 5th year, Southern Illinois) - Pruitt was signed off Houston's practice squad in September 2018 after previous stints with the Vikings and Bears. He played in 31 games in his first two seasons in Tennessee, totaling 15 catches for 192 yards and two scores.

	G	GS	Kec	ras	Avg	Lg	<u>טו</u>
2020	5	3	3	17	5.7	10	1
Career	57	17	30	311	10.4	42	3

14-Kalif Raymond (5-8, 182, 3rd Year, Holy Cross) - After joining the Titans practice squad in 2018, he posted career highs with nine catches, 170 receiving yards and a touchdown in 2019.

Receivin	g	G	GS	Rec	Yds	s A	vg	Lg	TD		
2020		7	2	9	187	7 2	8.0	61	0		
Career		27	3	19	369	1:	9.4	61	1		
Returns	PR	FC	Yds	Avg	Lg	TD	KR	Yds	Avg	Lg	TD
2020	13	3	92	7.1	40	0	14	261	18.6	30	0
Career	46	28	347	7.5	40	Ω	52	1 072	20.6	45	Ω

79-<u>Isaiah Wilson</u> (6-6, 350, Rookie, Georgia) - The first-round pick (29th overall) started 24 total games (all at right tackle) for the Bulldogs from 2018 to 2019. As a sophomore (2019), Wilson was named second-team Associated Press All-SEC.

2020 G/GS: 0/0, Career G/GS: 0/0

5-Logan Woodside (6-1, 213, 1st Year, Toledo) - Originally a seventh-QB round draft pick with Cincinnati in 2018, he spent time on the practice squad as a rookie with the Titans in 2018 and re-signed in 2019. He spent the entire 2019 campaign on practice squad/injured list.

	G	GS	Att	Cmp	Pct	Yds	TD	Int	Lg	Sk	Rate
2020	0	0	0	0	-	0	0	0	-	0	-
Career	0	0	0	0	-	0	0	0	-	0	-

SPECIALISTS

6-Brett Kern (6-2, 214, 13th Year, Toledo) - Claimed off waivers from the Broncos during the 2009 season, he was named to the Pro Bowl in 2017, 2018 and 2019. He is the franchise's career and single-season leader (2017) in both gross and net punting average.

	G	Punt	Blk	Yds	Avg	Lg	TB	120	NetAvg
2020	7	20	0	965	48.3	66	2	11	41.4
Career	199	932	5	42,893	46	79	56	366	40.4

3-Stephen Gostkowski (6-1, 215, 15th Year, Memphis) - Signed by the Titans on Sept. 3, the four-time Pro Bowler and three-time Super Bowl champion played 14 seasons in New England, where he became the team's all-time leading scorer (1,775 points). Through 2019, his 87.4 field goal percentage (374 of 428) ranked fifth in NFL history.

	G	FGM	FGA	Pct	Lg	XPM	XPA	Pts
2020	7	10	17	58.8	55	20	22	50
Career	211	384	445	86.3	62	673	686	1.825



REGULAR TITANS LINEUP

DEFENSIVE STARTERS

DE	94-Jack Crawford (6-5, 274, 9th Year, Penn State) - The London native
	was signed as an unrestricted free agent in 2020 after spending his first
	eight seasons with Oakland (2012-13), Dallas (2014-16) and Atlanta
	(2017-19). He did not miss a game (15 total starts) from 2018-19.

	GP	GS	Tackle	Sack	TFL	QBP	Int	PD	FF	FR
2020	7	3	6	1.0	1	3	0	0	0	0
Career	100	29	138	17.0	23	NA	1	4	2	0

NT 90-<u>DaQuan Jones</u> (6-4, 322, 7th Year, Penn State) - The 2014 fourth-round pick started every contest from 2015-16 and 2018-19. He set career highs in 2019 with 21 quarterback pressures and three passes defensed.

	GP	GS	Tackle	Sack	TFL	QBP	Int	PD	FF	FR
2020	7	7	18	0.5	2	3	0	0	0	0
Career	90	84	250	7.5	13	73	0	4	1	2

DT 98-Jeffery Simmons (6-4, 305, 2nd Year, Mississippi State) - The two-time All-SEC selection and 2019 19th overall draft pick registered two sacks in nine regular season games as a rookie.

	GP	GS	Tackle	Sack	TFL	QBP	Int	PD	FF	FR
2020	6	6	25	2.0	2	10	0	2	0	1
Career	15	13	65	4.0	4	24	Ω	3	0	1

OLB 99-<u>Jadeveon Clowney</u> (6-5, 255, 7th Year, South Carolina) - The former first-overall draft pick (2014, Houston) joined the Titans a week prior to the start of the season. A three-time Pro Bowl selection, his career stats during his first six NFL seasons included 32 sacks, 71 tackles for loss and nine forced fumbles in 75 games.

	GP	GS	Tackle	Sack	TFL	QBP	Int	PD	FF	FR
2020	7	7	15	0.0	3	8	0	4	1	0
Career	82	73	187	32.0	74	88	1	18	10	7

ILB 54-Rashaan Evans (6-2, 232, 3rd Year, Alabama) - Drafted 22nd overall in 2018, he played in 15 games with seven starts as a rookie. In 2019, he led the team with 139 tackles and 11 tackles for loss.

	GP	GS	Tackle	Sack	TFL	QBP	Int	PD	FF	FR
2020	7	7	41	0.0	0	1	0	1	0	1
Career	38	30	243	2.5	13	18	0	5	0	2

ILB 55-Jayon Brown (6-0, 226, 4th Year, UCLA) - The 2017 fifth-round pick appeared in 46 games in his first three seasons. After posting six sacks in 2018, he set career highs in 2019 with 117 tackles (third on team) and nine passes defensed.

	GP	GS	Tackle	Sack	TFL	QBP	Int	PD	FF	FR
2020	7	7	55	0.0	3	3	1	6	1	0
Career	53	30	346	8.5	15	33	3	26	3	3

OLB 98-<u>Harold Landry III</u> (6-2, 252, 3rd Year, Boston College) - The 41st overall draft pick in 2018 started all 16 games in 2019 and led the team with nine sacks. His 28 quarterback pressures in 2019 ranked second.

	GP	GS	Tackle	Sack	TFL	QBP	Int	PD	FF	FR
2020	7	7	31	1.5	4	13	1	3	0	0
Career	38	26	158	15.0	10	59	2	6	2	2

CB 21-Malcolm Butler (5-11, 190, 7th Year, West Alabama) - Butler signed with the Titans in 2018 after spending his first four NFL seasons with New England, where he won two Super Bowls and earned two Pro Bowl bids. He was placed on injured reserve after nine games in 2019.

	GP	GS	Tackle	Sack	TFL	QBP	Int	PD	FF	FR
2020	7	7	49	0.0	1	0	2	9	0	0
Career	91	75	340	3.0	NA	NA	15	79	5	2

SS 24-Kenny Vaccaro (6-0, 214, 8th Year, Texas) - The Saints' former first-round pick was signed by the Titans as a free agent in August 2018. In his second season in Tennessee, his totals included 16 starts, 104 tackles and one interception.

	GP	GS	Tackle	Sack	TFL	QBP	Int	PD	FF	<u>FR</u>
2020	7	7	42	1.0	4	3	0	4	0	0
Career	104	103	698	11.5	NA	NA	10	43	5	3

FS 31-Kevin Byard (5-11, 212, 5th Year, Middle Tennessee State) - The 2016 third-round pick appeared in all 64 games with 55 starts during his first four seasons. He had five interceptions in 2019, and his 17 total interceptions from 2017-19 were the most in the NFL.

	GP	GS	Tackle	Sack	TFL	QBP	Int	PD	FF	FR
2020	7	7	39	0.0	0	1	0	4	1	0
Career	71	62	376	3.0	11	12	17	46	1	2

CB 33-Johnathan Joseph (5-11, 186, 15th Year, South Carolina) - The two-time Pro Bowl selection arrived in Tennessee with 31 career interceptions and 194 passes defensed in 14 seasons with the Cincinnati Bengals (2006-10) and Houston Texans (2011-19).

	GP	GS	Tackle	Sack	TFL	QBP	Int	PD	FF	FR
2020	7	6	28	0.0	2	0	1	4	1	0
Career	207	192	778	0.0	15	2	32	198	8	5

DEFENSIVE RESERVES

OLB 44-<u>Vic Beasley Jr.</u> (6-3, 246, 6th Year, Clemson) - After spending five seasons in Atlanta, the former first-round pick signed with the Titans as an unrestricted free agent in 2020. He totaled 37.5 sacks in 78 games with the Falcons, including eight sacks in 2019.

	GP	GS	Tackle	Sack	TFL	QBP	Int	PD	FF	<u>FR</u>
2020	5	0	3	0.0	1	0	0	0	1	0
Career	83	60	159	37.5	37	NA	1	12	12	2

DE 92-Matt Dickerson (6-5, 292, 3rd Year, UCLA) - Originally signed by the Titans as an undrafted free agent in 2018, Dickerson played in eight total games with five tackles during his first two seasons.

	GP	GS	Tackle	Sack	TFL	QBP	Int	PD	FF	FR
2020	3	0	2	0.0	0	0	0	0	0	0
Career	11	0	7	0.0	1	1	0	0	0	0

DB 37-<u>Amani Hooker</u> (5-11, 210, 2nd Year, lowa) - The fourth-round pick in 2019 played in all 16 games as a rookie, appearing on special teams and on defense in sub packages.

	GP	GS	Tackle	Sack	TFL	QBP	Int	PD	FF	FR
2020	7	0	10	0.0	0	0	2	4	0	0
Career	23	0	23	0.0	0	0	2	4	0	0

CB 25-Adoree' Jackson (5-11, 185, 4th Year, USC) - The 18th-overall draft pick in 2017 played in 43 games (39 starts) in his first three seasons and led the team in punt returns in each of his first two campaigns. In 2019, his totals included 40 tackles and seven passes defensed in 11 games.

Defense	GP	GS	Tackle	Sack	TFL	QBP	Int	PD	FF	FR
2020	0	0	0	0.0	0	0	0	0	0	0
Career	43	39	176	0.0	9	2	2	41	3	0

DB 35-<u>Chris Jackson</u> (5-10, 193, Rookie, Marshall) - The seventh-round pick started 48 games during a four-year collegiate career. His 45 passes defensed rank first in Marshall history, and he added 189 tackles and seven interceptions.

GP	GS	Tackle	Sack	TFL	QBP	Int	PD	FF	FR
'20/Career 5	3	18	0.0	1	0	0	1	0	0

CB <u>Desmond King</u> (5-10, 201, 4th Year, Iowa) - Acquired in a trade with the Chargers on Nov. 2, 2020, the former fifth-round pick earned AP All-Pro honors at cornerback and second-team All-Pro as a punt returner in 2018. He played primarily in slot coverage with the Chargers.

	GP	GS	Tackle	Sack	TFL	QBP	Int	PD	FF	FR
2020	6	3	23	1.0	0	1	0	0	0	0
Career	53	23	205	7.5	14	19	4	17	2	2

ILB 51-<u>David Long Jr.</u> (5-11, 227, 2nd Year, West Virginia) - As a rookie in 2019, the fifth-round pick appeared in 14 games during the regular season and all three playoff contests (one start).

	GP	GS	Tackle	Sack	TFL	QBP	Int	PD	FF	FR
2020	6	0	5	0.0	1	0	0	0	0	0
Career	20	0	20	0.0	3	0	Ο	1	1	0

OLB 50-<u>Derick Roberson</u> (6-3, 250, 2nd Year, Sam Houston State) - As an undrafted free agent in 2019, he spent most of his rookie year on the practice squad before finishing the season on the 53-man roster.

	GP	GS	Tackle	Sack	TFL	QBP	Int	PD	FF	FR
2020	1	0	0	0.0	0	0	0	0	0	0
Career	4	0	4	3.0	0	0	0	0	0	0

CB 23-Tye Smith (6-0, 195, 5th Year, Towson) - A fifth-round pick by the Seahawks in 2015, he joined the Titans in 2017. In 2019, he appeared in nine games and set career highs with three starts, 24 tackles and two forced fumbles. He added four stops on special teams.

	GP	GS	Tackle	Sack	TFL	QBP	Int	PD	FF	FR
2020	6	1	9	0.0	0	0	0	0	0	0
Career	34	5	44	0.0	0	0	1	1	2	0



LAST WEEK VS. THE BENGALS

Week 8: Titans 20, Bengals 31 Sunday, Nov. 1, 2020 • 1:00 p.m. ET • Paul Brown Stadium



In Week 8 of the 2020 season the Titans traveled to Cincinnati to face the Bengals and fell by a score of 31-20.

Cincinnati got on the board on their opening possession and never relinquished the lead. Bengals QB **Joe Burrow** constructed a 12-play, 57-yard drive that saw two first down receptions by Bengals WR **Tee Higgins** and culminated in a 33-yard field goal by Bengals K **Randy Bullock**. Cincinnati took a 3-0 lead. Later in the first quarter, Tennessee drove down the field into Bengals territory with aid by a 24-yard reception by WR **Corey Davis**. However, K **Stephen Gostkowski**'s 53-yard attempt hit the upright as the score remained 3-0.

In the second quarter, Cincinnati extended the lead with a nine-play, 57-yard scoring drive. Bengals WR **Tyler Boyd** contributed a 13-yard catch before Bengals RB **Samaje Perine** scored on a one-yard touchdown run for a 10-0 lead. However, Tennessee responded on the ensuing possession with a scoring drive of their own that featured eight consecutive run plays. RB **Derrick Henry** carried the ball six times for 43 yards, and RB **D'Onta Foreman** added two carries for 14 yards, before Henry found the end zone on a three-yard touchdown run. The Titans cut the lead, 10-7.

The Bengals put together a 73-yard scoring drive on their ensuing possession. Higgins contributed two first-down receptions which allowed Bengals HB **Giovani Bernard** to score on a 12-yard touchdown as Cincinnati took a 17-7 lead into halftime.

In the fourth quarter, Burrow found Boyd in the end zone for a seven-yard touchdown to extend Cincinnati's lead to 24-7. On the ensuing Titans possession, Tennessee put together a 75-yard scoring drive. With two first-down rushes contributed by Henry, a first-down catch by Davis, and another first-down carry added by RB **Jeremy McNichols**, Tannehill was then able to connect with WR **A.J. Brown** for a nine-yard touchdown, 24-14 Bengals.

Cincinnati responded with another touchdown on their following drive. Perine contributed a 16-yard run and Boyd caught an 18-yard reception before Burrow threw a six-yard touchdown strike to Bernard. The Bengals widened the lead, 31-14.

Trailing by 17, Tennessee replied on their ensuing possession with a touchdown score to inch closer to Cincinnati. TE **Anthony Firkser** caught two passes for 36 yards, and Davis added two receptions for 22 yards, before Tannehill connected with Davis for a 12-yard touchdown. The point after conversion attempt was unsuccessful, 31-20. Ultimately Tennessee could not construct a comeback and fell on the road to Cincinnati.

SCORING						
	1	2	3	4	Final	
Tennessee	0	7	0	13	20	
Cincinnati	3	14	0	14	31	

TEAM	SCORING PLAY	TIME
Bengals	R.Bullock 33 yd. Field Goal	1-9:48
Bengals	S.Perine 1 yd. run (R.Bullock kick)	2-10:26
Titans	D.Henry 3 yd. run (S.Gostkowski kick)	2-6:04
Bengals	G.Bernard 12 yd. run (R.Bullock kick)	2-0:32
Bengals	T.Boyd 7 yd. pass from J.Burrow (R.Bullock kick)	4-13:55
Titans	A.Brown 9 yd. pass from R.Tannehill (S.Gostkowski kick)	4-11:20
Bengals	G.Bernard 6 yd. pass from J.Burrow (R.Bullock kick)	4-7:30
Titans	C.Davis 12 yd. pass from R.Tannehill (pass failed)	4-5:56

Missed FGs: S. Gostkowski 53RU

Attendance: 9,712 Time of Game: 3:09

Weather: 48°, Sunny, wind W 24 mph

Referee: Scott Novak

CLICK TO WATCH HIGHLIGHTS



TEAM STATISTICS

	Titans	Bengals
TOTAL FIRST DOWNS	27	27
THIRD DOWN EFFICIENCY	5-9-56%	10-15-67%
FOURTH DOWN EFFICIENCY	1-1-100%	1-1-100%
TOTAL NET YARDS	441	367
Plays - Avg.	60-7.4	69-5.3
NET YARDS RUSHING	218	118
Rushes - Avg.	29-7.5	32-3.7
NET YARDS PASSING	223	249
Sacks - Yards Lost	1-10	0-0
PASS ATT-COMP-INT	30-18-1	
PUNTS - Avg.	2-36.0	
Net Punting Average	26.0	42.3
PUNT RETURNS - Yards	1-3	0-0
KICKOFF RETURNS - Yards	2-30	
INTERCEPTIONS - Yards	0-0	1-0
PENALTIES Number and Yards	7-68	7-45
FUMBLES - Lost	0-0	1-0
TOUCHDOWNS	3	4
EXTRA POINTS Made-Attempts	2-3	
FIELD GOALS Made-Attempts	0-1	1-1
RED ZONE EFFICIENCY	3-4-75%	
GOAL TO GO EFFICIENCY	2-3-67%	2-2-100%
SAFETIES	0	0
GIVEAWAYS	1	0
TAKEAWAYS	0	1
TIME OF POSSESSION	24:03	35:57

TITANS	STARTERS				BEN	IGAI	S STARTERS	3		
OFFENS	E	DEFE	NSE		OFF	ENS	E	DEFE	ENSE	
WR 84	C.Davis	DB	35	C.Jackson	WR	18	A.Green	LDE	91	A.Bledsoe
TE 81	J.Smith	NT	90	D.Jones	LOT	77	H.Adeniji	NT	99	C.Covington
LT 70	T.Sambrailo	DT	98	J.Simmons	LG	63	D.Calhoun	DT	76	M.Daniels
LG 76	R.Saffold III	OLB	99	J.Clowney	С	53	B.Price	RDE	58	C.Lawson
C 60	B.Jones	ILB	54	R.Evans	RG	62	A.Redmond	LB	56	J.Bynes
RG 64	N.Davis	ILB	55	J.Brown	ROT	74	F.Johnson	LB	57	G.Pratt
RT 71	D.Kelly	OLB	58	H.Landry III	TE	89	D.Sample	DE/D	T70	M.Hunt
TE 85	M.Pruitt	CB	33	J.Joseph	WR	19	A.Tate	CB	38	L.Sims
WR 11	A.Brown	SS	24	K.Vaccaro	WR	85	T.Higgins	CB	22	W.Jackson III
QB 17	R.Tannehill	FS	31	K.Byard	QB	9	J.Burrow	S	24	V.Bell
RB 22	D.Henry	CB	21	M.Butler	HB	25	G.Bernard	S	30	J.Bates III

Total

Rushing		Att		Yds	Avg		Lg	TD
D.Henry		18		112	6.2		21	1
J.McNichols		4		49	12.3		17	0
D.Foreman		5		37	7.4		15	0
R.Tannehill		2		20	10.0		15	0
Total		29		218	7.5		21	1
Passing	Att	Cn	np	Yds	TD	Lg	IN	Rt
R.Tannehill	30		18	233	2	27	1	92.8
Total	30		18	233	2	27	1	92.8
Receiving		No		Yds	Avg		Lg	TD
Receiving C.Davis		No 8		Yds 128	Avg 16.0		Lg 27	TD
		_						
C.Davis		8		128	16.0		27	1
C.Davis A.Brown		8		128 24	16.0 6.0		27 9	1 1
C.Davis A.Brown A.Firkser		8 4 2		128 24 36	16.0 6.0 18.0		27 9 26	1 1 0
C.Davis A.Brown A.Firkser J.Smith		8 4 2 2		128 24 36 29	16.0 6.0 18.0 14.5		27 9 26 19	1 1 0 0
C.Davis A.Brown A.Firkser J.Smith K.Raymond		8 4 2 2 1		128 24 36 29 11	16.0 6.0 18.0 14.5 11.0		27 9 26 19 11	1 1 0 0
C.Davis A.Brown A.Firkser J.Smith K.Raymond K.Blasingame		8 4 2 2 1 1		128 24 36 29 11 5	16.0 6.0 18.0 14.5 11.0 5.0		27 9 26 19 11 5	1 1 0 0 0

TITANS INDIVIDUAL STATISTICS

Leading	Tacklers	(Press Box T	otals)	
J. Brown	12-7-5; J.	Joseph 9-7-2	; M. Butl	er 8-5-3

Sacks: None FF: None

Rushing		Att	Yds	Avg		Lg	TD
G.Bernard		15	62	4.1		12	1
S.Perine		10	32	3.2		16	1
J.Burrow		3	9	3.0		7	0
T.Boyd		2	9	4.5		5	0
T.Higgins		2	6	3.0		6	0
Total		32	118	3.7		16	2
_							
Passing	Att	Cmp	Yds	TD	Lg	IN	Rt
J.Burrow	37	26	249	2	24	01	06.7

2 24 0106.7

BENGALS INDIVIDUAL STATISTICS

Receiving	No	Yds	Avg	Lg	TD
A.Tate	7	65	9.3	15	0
T.Higgins	6	78	13.0	24	0
T.Boyd	6	67	11.2	18	1
G.Bernard	3	16	5.3	10	1
A.Green	2	19	9.5	13	0
S.Perine	1	2	2.0	2	0
C.Carter	1	2	2.0	2	0
Total	26	249	9.6	24	2

26	249	9.6	24	
No	Yds	Avg	Lg	TD
1	0	0.0	0	0
1	0	0.0	0	0
		No Yds 1 0	No Yds Avg 1 0 0.0	No Yds Avg Lg 1 0 0.0 0

Leading Tacklers (Press Box Totals)

J. Bates 11-9-2; L. Sims 6-6-0; V. Bell 5-3-2

Sacks: L. Wilson 1 FF: None FR: None

NOTES FROM LAST WEEK'S GAME

TEAM NOTES

- The Titans <u>rushed for 218 yards as a team on 29 attempts</u>, hitting the 200-yard rushing mark for the second time in 2020 (Oct. 18 vs. Houston). The 7.5-yard rushing average was the their third-highest mark as a team since the beginning of the 2019 season, and it tied for the fifth-highest team average in the NFL in 2020.
- The Titans had <u>four players with at least 20 rushing yards</u>: Derrick Henry (112), Jeremy McNichols (49), D'Onta Foreman (37) and Ryan Tannehill (20). It was the team's first time having four different players with at least 20 rushing yards since Nov. 12, 2017, when DeMarco Murray, Marcus Mariota, Adoree' Jackson and Henry all did so.
- The offense totaled 27 first downs, the team's second best total of 2020 (31 vs. Houston on Oct. 18).
- The offense totaled 441 net yards, the team's third game of 2020 reaching the 400-yard mark (607 vs. Houston on Oct. 18; 444 at Minnesota on Sept. 27).

LS BEAU BRINKLEY

Passed Gregg Bingham (134) and tied Elvin Bethea (135) and Keith Bulluck (135) for sixth place on the franchise's all-time list with his 135th consecutive game played.

WR A.J. BROWN

Totaled four receptions for 24 yards and one touchdown, giving him his fourth consecutive game with at least one touchdown reception. He is the team's first player to do so since **Kenny Britt's** four-game streak from 2010 to 2011 and the team's first player to do so in a single season since Britt had a separate five-game streak in 2010.

ILB JAYON BROWN

Led the team and set a season high through seven games with <u>12</u> total tackles.

WR COREY DAVIS

Led the team with eight receptions for 128 yards, including a touchdown catch. It was his second consecutive game with a touchdown catch. His reception and yardage totals were each the second-best numbers.



- of his career. His only career game with more production came in a nine-catch, 161-yard effort against Philadelphia on Sept. 30, 2018. That was also the last time before his performance at Cincinnati that the Titans had a player with at least eight receptions and at least 120 receiving yards in a single game.
- Became the franchise's fourth player in the "Titans era" (since 1999) to have <u>multiple career games with at least eight receptions, at least 120 receiving yards and at least one touchdown catch.</u> The only others to accomplish the feat were **Delanie Walker** (two games), **Derrick Mason** (three games) and **Drew Bennett** (two games).
- Posted three receptions of 20-plus yards: 27- and 24-yard catches in the first quarter and a 23-yard reception in the third quarter.

TE ANTHONY FIRKSER

Posted two receptions for 36 yards, including a 26-yard grab in the fourth quarter.

RB D'ONTA FOREMAN

Made his <u>first appearance in a Titans uniform</u> and totaled five rushing attempts for 37 yards, including a 15-yard rushing attempt in the third quarter.

RB DERRICK HENRY

- Registered his <u>fourth 100-yard rushing game of 2020</u>. He totaled 112 yards and one touchdown on 18 rushing attempts, notching his 17th career 100-yard rushing game (including regular season and playoff games).
- Registered his eighth rushing touchdown of 2020 on a three-yard run in the second quarter. On the scoring drive, he carried the ball seven times for 46 yards.
- Recorded his <u>fifth consecutive game with at least one rushing touchdown</u>. It marks the fifth such streak in franchise history, matching a feat he achieved in 2019 to tie **Earl Campbell** (1979) and **DeMarco Murray** (2016) for the second-longest streak in team annals. Campbell holds the franchise record with a six-game streak scoring a rushing touchdown in 1983.
- His performance included a 21-yard run in the third quarter

P BRETT KERN

Tied Craig Hentrich (177) for fourth place on the franchise's all-time games played list with his 177th game. He is behind only Bruce Matthews (296), Elvin Bethea (210) and Brad Hopkins (194).

QB RYAN TANNEHILL

- Posted a <u>passer rating of 92.8</u>, completing 18 of 30 passes for 233 yards and two touchdowns with one interception. It marked his 15th passer rating of at least 92.0 in 17 games since taking over as a starter in 2019.
- Recorded his <u>fourth consecutive game with at least two touchdown passes</u> and his sixth two-touchdown performance in 2020. His touchdowns at Cincinnati included a nine-yard pass to A.J. Brown and a 12-yarder to Corey Davis.
- Matched his career high with two touchdown passes in the fourth quarter, achieving the feat the feat for the second time as a Titans starter.
- Had four completions of more than 20 yards, including passes of 27, 24 and 23 yards to Corey Davis and 26 yards to Anthony Firkser.
- Rushed for a pair of first downs, including a 15-yard run on third-andfive.

EVP/GENERAL MANAGER JON ROBINSON

Week 9: Titans vs. Bears

Video: Titans GM Jon Robinson on Social Justice

Video: Titans All Access recaps the 2020 NFL Draft

Video: Jon Robinson from the 2020 NFL Scouting

Combine

<u>Video: Jaimie Robinson's Work with Diabetes</u> <u>Nonprofit JDRF</u>

JDRF Event a Success, with Help of Titans GM Jon Robinson

Jon Robinson was hired as Titans general manager on Jan. 14, 2016 after spending two years as director of player personnel for the Tampa Bay Buccaneers. Nearly one year later, on Jan. 5, 2017, he was promoted to executive vice president/general manager.

In his first four years on the job, the Titans finished with four consecutive 9-7 seasons. It marked the first time the organization produced at least four consecutive winning seasons since a seven-year run of winning records from 1987–1993. The Titans were one of four NFL teams to accomplish the feat from 2016–2019, joining New England, Seattle and Kansas City.

Robinson became only the second general manager in franchise history whose first four teams finished above the .500 mark, joining **Mike Holovak** (1989-92).

Robinson's work helped the team go from three wins in the season prior to his arrival (2015) to a divisional round playoff finish following the 2017 campaign. He became the fifth general manager in franchise history to have the team in the playoffs within his first two full seasons.

Then, in 2019, the team he constructed advanced to the AFC Championship game. It was the organization's first appearance in the conference title game in 17 seasons (2002).

When the Titans took the field for the 2019 postseason, only seven players remained on the 53-man roster from prior to Robinson's arrival—a turnover rate of 87 percent. That included 23 free agents, 18 draft picks, four players acquired via trade and one waiver pickup. An additional six players he acquired (four free agents, one draft pick and one waiver claim) ended 2019 on injured reserve.

The 2020 NFL Draft was Robinson's fifth draft as general manager. In those five drafts, he selected 35 total players, and 21 of those players remained with the club at the beginning of training camp in 2020. During that same time period (as of July 28, 2020), he engineered 20 trades and made 11 waiver claims.

2020: Prior to the 2020 free agent signing period, the Titans reached an agreement on a multi-year contract to keep quarterback **Ryan Tannehill** in Tennessee. The Titans also re-signed tackle **Dennis Kelly**, among others.

After initially placing the franchise tag on running back **Derrick Henry**, the Titans and Henry were able to come to an agreement on a multi-year contract extension in July 2020.

Robinson also led the acquisition of unrestricted free agent outside linebacker Vic Beasley Jr. from the Atlanta Falcons. The former first-round



The Titans used their first-round pick in 2018 on Rashaan Evans.

pick spent his first five NFL seasons (2015-19) in Atlanta, capping his tenure there with eight sacks in 2019. He led the NFL with 15.5 sacks in 2016, and from his rookie season through 2019, he ranked 16th in the NFL in sacks by edge rushers (outside linebackers and defensive ends).

Robinson patiently waited to add two more significant free agents just prior to the beginning of the 2020 regular season, picking up kicker **Stephen Gostkowski** and outside linebacker **Jadeveon Clowney** during the first week of September. Gostkowski earned four Pro Bowl berths and three Super Bowl rings during 14 seasons with the Patriots, becoming the team's all-time leading scorer (1,775 points). Through 2019, he was the NFL's fifth-most accurate kicker in history (374 of 428). Clowney, a three-time Pro Bowl selection, joined **Aaron Donald** and **Chandler Jones** as the only NFL players with at least 60 tackles for loss, eight forced fumbles and 150 quarterback pressures from 2016 through 2019.

In the 2020 NFL Draft, the Titans had six total picks. The first of those was Georgia tackle **Isaiah Wilson** (first round, 29th overall), followed by Louisiana State cornerback **Kristian Fulton** (second round, 61st overall) and Appalachian State running back **Darrynton Evans** (third round, 93rd overall) in the first three rounds.

2019: Near the beginning of the 2019 free agent signing period, Robinson worked quickly to add several veterans from other teams who played key roles in 2019: Buccaneers wide receiver **Adam Humphries**, Rams guard **Rodger Saffold** and Tannehill in a trade with the Dolphins. Robinson also worked to re-sign starting safety **Kenny Vaccaro** and punter **Brett Kern**.

Then, in the 2019 NFL Draft, Robinson directed the selection of six total players, including Mississippi State defensive lineman **Jeffery Simmons** in the first round (19th overall), Ole Miss wide receiver **A.J. Brown** in the second round (51st overall) and Charlotte offensive lineman **Nate Davis** in the third round (82nd overall).

Tannehill, who proved to be one of the NFL's top acquisitions of 2019, started every game after Week 6, leading the team into the playoffs. He led the NFL and set franchise records with a 117.5 passer rating and a 9.6-yard passing average. In addition to being named to his first Pro Bowl, he earned Associated Press Comeback Player of the Year honors.

As a rookie, Brown led the Titans in every major receiving category. Among all rookies in 2019, he ranked first in receiving yards (1,051), tied for the rookie lead in touchdown receptions (eight) and placed fifth in receptions (52). Among all NFL players in 2019—rookies and veterans—Brown finished second in receiving average (20.2), behind only the Los Angeles Chargers' **Mike Williams** (20.4).

2018: The Titans' 2018 free agent class included Pro Bowl cornerback **Malcolm Butler**. In his first two seasons in Tennessee, Butler played in 25 games (20 starts) and totaled five interceptions. In early August, the Titans signed Vaccaro, who went on to start 13 games his first season in Tennessee and all 16 games in 2019.

Robinson's 2018 draft class was comprised of four players after he used multiple trades to go up and get his targets. It included first-round linebacker **Rashaan Evans** from Alabama (22nd overall pick) and second-round outside linebacker **Harold Landry III** from Boston College (41st overall). Evans started all 16 games in 2019 and led the team with 139 tackles. Landry appeared in 31 games (19 starts) in his first two seasons, and his 13.5 sacks from 2018–2019 (nine in 2019) ranked first on the team.

2017: During the 2017 offseason, Robinson used free agency to address needs on defense and special teams. Most notably, he spearheaded deals for cornerback **Logan Ryan** (New England) and special teams contributor and 2017 Pro Bowler **Brynden Trawick** (Oakland).

In the 2017 NFL Draft, Robinson spent first-round picks on wide receiver Corey Davis (fifth overall) and cornerback Adoree' Jackson (18th overall). It marked the first time the franchise had a pair of first-round draft selections since 1987. The Titans' 2017 draft haul also featured tight end Jonnu Smith in the third round and linebacker Jayon Brown in the fifth round.

The 2017 Titans advanced to the playoffs for the first time since 2008. Robinson became the fifth general manager in franchise history to have the team in the postseason within his first two full seasons.

2016: In his first year as an NFL general manager, Robinson's leadership and decision-making helped the Titans triple their win total from the previous season, finishing 9-7 in 2016 after a 3-13 finish in 2015. The sixwin improvement tied for the most in franchise history (1967 and 1974) and doubled the previous club benchmark for the most wins in the first year



Jon Robinson Executive Vice President/General Manager Vin Marino Vice President of Football Administration

Ryan Cowden Vice President of Player Personnel
Monti Ossenfort . . Director of Player Personnel

Brian Gardner ... Director of Pro Scouting
Jon Salge Director of College Scouting
Kevin Turks Assistant Director of Pro Scouting

Jay Thomas Personnel Analyst Mike Boni National Scout Dale Thompson .. National Scout Brandon Taylor .. Pro Scout Casey Callahan .. College Scout

Patrick Callaway . College Scout T.J. Earley College Scout Tom Roth College Scout Wes Slay College Scout

Rob Riederer Scouting Coordinator Patrick Woo Scouting Coordinator Matt Miller Scouting Assistant Blaise Taylor Scouting Assistant

Max Curtis Executive Assistant to EVP & General Manager/

Football Administration Coordinator

under a new general manager (three by **Bum Phillips** in 1975).

Within the first four months at his post, Robinson pulled the trigger on several key personnel decisions. On March 9, 2016, he made his first major acquisition, swapping fourth-round draft picks with the Philadelphia Eagles in exchange for running back **DeMarco Murray**. The trade provided major dividends in 2016, as Murray led the AFC and ranked third in the NFL with 1,287 rushing yards.

Around the same time, Robinson began to work the free agent market. Center **Ben Jones** and wide receiver **Rishard Matthews** highlighted the haul, and both were instrumental in helping to transform the Titans offense into the 11th-ranked unit in the NFL.

On April 14, 2016, two weeks before the NFL Draft, Robinson and the Titans dealt the first overall pick to the Los Angeles Rams in one of the biggest trades in recent NFL history. The Titans gave up the No. 1 pick and a fourth-rounder in order to receive the 15th overall pick, two second-rounders and a third-rounder in 2016, plus the Rams' first- and third-round picks in 2017. From 1990–2015, there were seven trades involving the No. 1 overall pick, but this was the first since 2004, when the San Diego Chargers selected **Eli Manning** with the first pick and dealt his rights to the New York Giants

The Titans had their hands at one point or another on 17 selections in the 2016 draft due to five different trades (including one trade in 2015), and in the end, they ended up with a class of 10 players, including four of the top 45 picks. Robinson swung a draft-day trade with the Cleveland Browns to move back up to the eighth slot to choose Michigan State tackle **Jack Conklin**.

All 10 members of Robinson's first draft class played in at least one game in 2016. They accumulated a total of 110 games played and 38 starts, including 16 starts at right tackle by Conklin. The eighth-overall pick capped his successful rookie campaign by being named first-team All-Pro by Associated Press.

Henry, a second-rounder in 2016, led the Titans in rushing every season from 2017 through 2019. In 2019, he won the NFL's rushing crown with 1,540 yards and tied for the NFL lead with 16 rushing touchdowns.

Third-round safety **Kevin Byard** earned first-team All-Pro honors in his second campaign. He led the NFL from 2017–2019 with 17 total interceptions also was named to the Pro Bowl in 2017.

PRIOR HISTORY: Robinson arrived in Tennessee with a wide range of experience from working his way up on the personnel side of the NFL. From 2014–2015, he served as director of player personnel for the Buccaneers

and oversaw both college and pro departments as the team rebuilt its roster. The 2015 Buccaneers draft class made a significant impact, including four rookie starters: quarterback Jameis Winston, tackle Donovan Smith, guard Ali Marpet and linebacker Kwon Alexander.

Prior to joining Tampa Bay, Robinson spent 12 years with the New England Patriots, including his last five years (2009-13) as the director of college scouting. In the five years heading up their college scouting, the Patriots added a number of key components to their roster that won the Super Bowl in 2014, including wide receiver Julian Edelman, defensive back Devin McCourty, tight end Rob Gronkowski, tackle Nate Solder and defensive end Chandler Jones. He joined the Patriots as an area scout in 2002, a role he served for four seasons. Robinson then spent two years (2006-07) as a regional scout, before being promoted to assistant director of college scouting in 2008 and then director of college scouting in 2009. In his time scouting for the Patriots the team won 10 division titles, four conference titles and two Super Bowls (2003, 2004).

Robinson played three years at Southeast Missouri State as a defensive lineman after starting his college career at the Air Force Academy. Following his college career as a player, he spent one season (1998) coaching at his alma mater and three years (1999-2001) coaching at Nicholls State

A native of Union City, Tenn., Robinson and his wife, Jaimie, have two daughters, Taylor and Bailey.

JON ROBINSON'S BACKGROUND:

2017-20: Tennessee Titans - Executive Vice President/General Manager

2016: Tennessee Titans - General Manager

2014-15: Tampa Bay Buccaneers - Director of Player Personnel 2009-13: New England Patriots - Director of College Scouting

2008: New England Patriots - Assistant Director of College Scouting

2006-07: New England Patriots - Regional Scout 2002-05: New England Patriots - Area Scout 1999-01: Nicholls State - Assistant Coach

1998: Southeast Missouri State - Assistant Coach

FOUR WINNING SEASONS

Jon Robinson constructed a roster that produced four consecutive winning seasons in Robinson's first four years on the job. The club went 9-7 in 2016, 2017, 2018 and 2019 with postseason berths following the 2017 and 2019 campaigns.

Robinson became only the second general manager in franchise history whose first four teams finished above the .500 mark, joining **Mike Holovak** (1989-92).

Most winning seasons in a general manager's first four seasons, franchise history:

	1st 4 Seasons	Seasons	4	- Year	Iotai		
New GM	(or fewer)	Over .500	W	L	Т	Pct	
Mike Holovak	1989-92	4	39	25	0	.609	
Jon Robinson	2016-19	4	36	28	0	.563	
Bum Phillips	1975-78	3	33	25	0	.569	
Don Suman	1961-62 (2)	2	21	6	1	.768	
Mike Reinfeldt	2007-10	2	37	27	0	.578	
Don Klosterma	n 1966-69	1	25	28	3	.473	
Frank "Pop" Ivy	/ 1963 (1)	0	6	8	0	.429	
Floyd Reese	1994-97	0	25	39	0	.390	
Sid Gillman	1973-74 (2)	0	8	20	0	.286	
Carroll Martin	1964-65 (2)	0	8	20	0	.286	
Ruston Webste	er 2012-15	0	18	46	0	.281	
Ladd Herzeg	1981-84	0	13	44	0	.228	
John Breen	1971-72 (2)	0	5	22	1	.196	

ROBINSON TO THE PLAYOFFS IN YEAR 2

Week 9: Titans vs. Bears

In January 2016, Titans controlling owner **Amy Adams Strunk** hired general manager **Jon Robinson**, who helped turn the Titans into a playoff team by his second season.

Robinson became the fifth general manager in franchise history to have the team in the playoffs within his first two full seasons.

Titans/Oilers general managers in the playoffs within their first two full seasons:

	First Full Season	Postseason Berths
Head Coach	as General Manager	in First Two Seasons
Jon Robinson	2016	2017 (Year 2)
Mike Reinfeldt	2007	2007, 2008 (Years 1 & 2)
Mike Holovak	1989	1989, 1990 (Years 1 & 2)
Don Klosterman	1966	1967 (Year 2)
Don Suman	1961	1961, 1962 (Years 1 & 2)

FREE AGENCY UNDER ROBINSON

2020

Free Agents Signed	Former Team
OLB Vic Beasley Jr.	Atlanta
DB Ibraheim Campbell	Green Bay
DL Jack Crawford	Atlanta
LB Nick Dzubnar	L.A. Chargers
CB Johnathan Joseph	Houston
RB Senorise Perry	Buffalo
T Ty Sambrailo	Atlanta

Free Agents Lost	New Team
T Jack Conklin	Cleveland
WR Darius Jennings	L.A. Chargers
DL Austin Johnson	N.Y. Giants
QB Marcus Mariota	Las Vegas
WR Tajaé Sharpe	Minnesota
CB LeShaun Sims	Cincinnati

2019

Free Agents Signed	Former Team
WR Adam Humphries	Tampa Bay
G Rodger Saffold	L.A. Rams
DL Brent Urban	Baltimore
OLB Cameron Wake	Miami
Free Agents Lost	New Team
TE Luke Stocker	Atlanta
G Quinton Spain	Buffalo

2018

Free Agents Signed	Former Team
CB Malcolm Butler	New England
WR Michael Campanaro	Baltimore
LB Will Compton	Washington
QB Blaine Gabbert	Arizona
RB Dion Lewis	New England
S Kendrick Lewis	Baltimore
DL Bennie Logan	Kansas City
G Kevin Pamphile	Tampa Bay
OL Xavier Su'a-Filo	Houston
S Kenny Vaccaro	New Orleans
WR Nick Williams	Atlanta



Malcolm Butler was signed as an unrestricted free agent in 2018.

Free Agents Lost	New Team
DB Curtis Riley	N.Y. Giants
QB Brandon Weeden	Houston
LB Avery Williamson	N.Y. Jets
G/C Brian Schwenke	New England
WR Eric Decker	New England

2017

Free Agents Signed	Former Team
LB Daren Bates	Oakland
S Johnathan Cyprien	Jacksonville
WR Eric Decker	N.Y. Jets
CB Demontre Hurst	Chicago
OL Tim Lelito	New Orleans
CB Logan Ryan	New England
S Brynden Trawick	Oakland
OLB Erik Walden	Indianapolis
KR/WR Eric Weems	Atlanta
NT Sylvester Williams	Denver

Free Agents Lost	New Team
T/G Byron Bell	Dallas
CB Valentino Blake	N.Y. Giants
TE Anthony Fasano	Miami
C/G Brian Schwenke	Indianapolis (later re-signed in Tennessee)
LB Sean Spence	Indianapolis
G Chance Warmack	Philadelphia
WR Kendall Wright	Chicago

2016

Los Angeles

Former Team
Miami
Houston
Dallas
Miami
Pittsburgh
Pittsburgh
Arizona
New Team
Buffalo
Pittsburgh
Dallas

CB Coty Sensabaugh

Middle Tennessee St.

Southern Mississippi

Massachusetts

Southern Utah

Arkansas

UCLA

JON ROBINSON'S DRAFT CLASSES

3

5

5

6

7

64

140

157

193

222

253

Bold = currently on the Titans roster, practice squad or reserve lists

2020							
Rd.	Pick	Player	Pos.	College			
1	29	Isaiah Wilson	Т	Georgia			
2	61	Kristian Fulton	CB	Louisiana State			
3	93	Darrynton Evans	RB	Appalachian State			
5	174	Larrell Murchison	DL	North Carolina State			
7	224	Cole McDonald	QB	Hawaii			
7	243	Chris Jackson	DB	Marshall			
2019							
Rd.	Pick	Player	Pos.	College			
1	19	Jeffery Simmons	DL	Mississippi State			
2	51	A.J. Brown	WR	Mississippi			
3	82	Nate Davis	OL	Charlotte			
4	116	Amani Hooker	DB	lowa			
5	168	D'Andre Walker	OLB	Georgia			
6	188	David Long Jr. LB		West Virginia			
2018							
Rd.	Pick	Player	Pos.	College			
1	22	Rashaan Evans	LB	Alabama			
2	41	Harold Landry III	OLB	Boston College			
5	152	Dane Cruikshank	DB	Arizona			
6	199	Luke Falk	QB	Washington State			

2017								
Rd.	Pick	Player	Pos.	College				
1	5	Corey Davis	WR	Western Michigan				
1	18	Adoree' Jackson	CB	Southern California				
3	72	Taywan Taylor	WR	Western Kentucky				
3	100	Jonnu Smith	TE	Florida International				
5	155	Jayon Brown	LB	UCLA				
6	217	Corey Levin	OL	Chattanooga				
7	227	Josh Carraway	OLB	Texas Christian				
7	236	Brad Seaton	Τ	Villanova				
7	241	Khalfani Muhammad	RB	California				
		2016	5					
Rd.	Pick	Player	Pos.	College				
1	8	Jack Conklin	Τ	Michigan State				
2	33	Kevin Dodd	OLB	Clemson				
2	43	Austin Johnson	DL	Penn State				
2	45	Derrick Henry	RB	Alabama				

S WR

CB

G

OLB

CB

2020 TITANS DRAFT CLASS

OL ISAIAH WILSON | 6-6, 350, Georgia

1st round, 29th overall

College: Following a redshirt season, Wilson started 24 total games for the Bulldogs from 2018 to 2019. All of his starts came at right tackle. As a sophomore (2019), Wilson was named second-team Associated Press All-SEC and was the co-winner of the Offensive "Up Front" Award. Wilson was named to the Football Writers Association of America Freshman All-America team and the 2018 Coaches Freshman All-SEC Team his redshirt freshman year (2018).

CB KRISTIAN FULTON | 5-11, 197, Louisiana State

2nd round, 61st overall

College: In a three-year career at LSU (2016-19), Fulton appeared in 28 games and made 25 starts. He finished his career with 65 tackles, 25 passes defended, two interceptions, and one forced fumble. As a senior in 2019, Fulton started all 15 games and posted 38 tackles, one tackle for loss, 15 passes defensed and one interception. He also earned second-team All-SEC recognition by the Associated Press. During his junior season (2018), Fulton started 10 games and tallied 25 tackles, one tackle for loss, 10 passes defensed, one interception and one forced fumble.

RB DARRYNTON EVANS | 5-10, 203, Appalachian State

3rd round, 93rd overall

College: In three on-field seasons at Appalachian State (2016, 2018-19), Evans appeared in 39 games and made 22 starts. He was a two-time All-Sun Belt first-team selection and was the Sun Belt's Offensive Player of the Year in 2019. Evans was a two-time Sun Belt Championship Game MVP and MVP of the 2019 New Orleans Bowl. He finished his career with 2,884 rushing yards (ninth all-time at Appalachian State) despite being the primary running back for just 23 career games. Evans set school records for most career rushes without a fumble (482) and singleseason rushes without a fumble (255 in 2019). Evans had 4,642 allpurpose yards, including 1,439 yards on kickoff returns and 319 yards as a receiver, plus 14 passing yards. Evans scored 34 total touchdowns with 25 rushing, six receiving and a program-record three as a kick returner. Evans totaled 11 runs of at least 50 yards in his final two seasons.

DL LARRELL MURCHISON | 6-2, 297, North Carolina State

Kevin Byard

Tajaé Sharpe

LeShaun Sims

Aaron Wallace

Kalan Reed

Sebastian Tretola

5th round, 174th overall

College: During a two-year stint as a defensive tackle at North Carolina State, Murchison started all 25 contests. As a senior in 2019, Murchison started all 12 games at defensive tackle and registered 51 tackles. He led the Wolfpack with 12 tackles for loss and seven sacks. Murchison was named a second-team All-ACC choice by the league and an honorable mention All-ACC by Pro Football Focus. Murchison ranked sixth in the ACC in sacks with 0.58 per game. In 2018 as a reshirt junior, Murchison ranked second on the team with four sacks, earned the team's Cary Brewbaker Award for Defensive Lineman of the Year. He finished his Wolfpack career with 85 tackles, 11 sacks, 20 tackles for loss, five quarterback hits, an interception, three passes defensed and three fumble recoveries. He started his collegiate career at Louisburg College and was named a NJCAA junior-college honorable mention All-American.

QB COLE MCDONALD | 6-3, 215, Hawaii

7th round, 224th overall

Currently not on the roster

College: After redshirting in 2016, McDonald was a reserve in 2017 before taking control as the starter in 2018. In 33 career games, including 24 starts, he completed 616 of 1,004 passes for 8,032 yards, 70 touchdowns and 24 interceptions. He added 880 yards and 12 touchdowns on 251 career rushing attempts. He finished in Hawaii's top five in nearly a dozen career statistical categories, including finishing fourth in all-time passing yards, attempts, completions, touchdowns and total offense (8,912).

DB CHRIS JACKSON | 5-10, 193, Marshall

7th round, 243th overall

College: During a four-year career at Marshall, started 48 games and posted 189 tackles, 6.5 tackles for loss, two sacks, seven interceptions with one returned for a touchdown, 45 passes defensed and two fumble recoveries with one returned for a score on kickoff coverage for the Thundering Herd. Jackson's 45 passes defensed rank first in Marshall history and his 48 career starts rank 14th in program history. He earned all-conference recognition in all four of his collegiate seasons.

TennesseeTitans.com/Media

TRADES BY JON ROBINSON

Week 9: Titans vs. Bears

2020 TRADES

Trade Date/Teams	Compensation		Overall	Player Selected	Note
1. March 19, 2020					
Tennessee Receives:	Draft Choice:	Round 7, 2020	#237	CB Thakarius Keyes	Pick originally from New England
Denver Receives:	Player:	DT Jurrell Casey			
2. April 25, 2020 (Draft Da	y Trade)				
Tennessee Receives:	Draft Choice:	Round 6, 2021			
Kansas City Receives:	Draft Choice:	Round 7, 2020	#237	CB Thakarius Keyes	Pick originally from New England through Denver
3. Oct. 14, 2020					
Tennessee Receives:	Draft Choice:	Round 6, 2021			
Jacksonville Receives:	Draft Choice:	Round 7, 2021			
	Player:	OLB Kamalei Corr	ea		
4. Nov. 2, 2020					
Tennessee Receives:	Player:	CB Desmond King	1		
L.A. Chargers Receive:	Draft Choice:	Round 6, 2021			

2019 TRADES

Trade Date/Teams	Compensation		Overall	Player Selected	Note
1. March 15, 2019	•			•	
Tennessee Receives:	Player: Draft Choice:	QB Ryan Tannehill Round 6, 2019	#188	LB David Long	
Miami Receives:	Draft Choice: Draft Choice:	Round 7, 2019 Round 4, 2020	#233 #135	RB Chandler Cox G Kevin Dotson	Pick traded to Pittsburgh
2. April 27, 2019 (Draft Day	Trade)				
Tennessee Receives:	Draft Choice: Draft Choice:	Round 4, 2019 Round 5, 2019	#116 #168	DB Amani Hooker OLB D'Andre Walker	Pick originally from Miami through New Orleans Pick originally from New Orleans
N.Y. Jets Receive:	Draft Choice: Draft Choice:	Round 4, 2019 Round 5, 2019	#121 #157	TE Trevon Wesco LB Blake Cashman	
3. August 29, 2019					
Tennessee Receives:	Player:	OLB Reggie Gilber	t		
Green Bay Receives:	Draft Choice:	Round 6, 2020	#208	C Jake Hanson	
4. August 31, 2019					
Tennessee Receives:	Draft Choice:	Round 7, 2020	#224	QB Cole McDonald	
Cleveland Receives:	Player:	WR Taywan Taylor			

2018 TRADES

Trade Date/Teams	Compensation		Overall	Player Selected	Note	
1. April 26, 2018 (Draft Day Trade)						
Tennessee Receives:	Draft Choice:	Round 1, 2018	#22	LB Rashaan Evans	Pick originally from Kansas City through Buffalo	
	Draft Choice:	Round 6, 2018	#215	C Bradley Bozeman	Pick traded back to Baltimore	
Baltimore Receives:	Draft Choice:	Round 1, 2018	#25	TE Hayden Hurst		
	Draft Choice:	Round 4, 2018	#125	DB Avonte Maddox	Pick traded to Philadelphia	
2. April 27, 2018 (Draft Day	y Trade)					
Tennessee Receives:	Draft Choice:	Round 2, 2018	#41	OLB Harold Landry III		
Oakland Receives:	Draft Choice:	Round 2, 2018	#57	DT P.J. Hall		
	Draft Choice:	Round 3, 2018	#89	T Joseph Noteboom	Pick traded to L.A. Rams	
3. April 28, 2018 (Draft Day	y Trade)					
Tennessee Receives:	Draft Choice:	Round 5, 2018	#152	DB Dane Cruikshank		
Baltimore Receives:	Draft Choice:	Round 5, 2018	#162	WR Jordan Lasley		
	Draft Choice:	Round 6, 2018	#215	C Bradley Bozeman	Pick originally from Baltimore	
4. August 28, 2018						
Tennessee Receives:	Player:			LB Kamalei Correa		
Baltimore Receives:	Draft Choice:	Round 6, 2019		DB Marcus Epps	Pick traded to Minnesota	

TRADES BY JON ROBINSON **2017 TRADES**

			2011	INADEO	
Trade Date/Teams	Compensation		Overall	Player Selected	Note
1. April 28, 2017 (Draft Day	/ Trade)			· · · · · · · · · · · · · · · · · · ·	
Tennessee Receives:	Draft Choice: Draft Choice:	Round 3, 2017 Round 6, 2017	#72 #200	WR Taywan Taylor T Adam Bisnowaty	Pick originally from Carolina Pick traded to N.Y. Giants; originally from Indianapolis
New England Receives:	Draft Choice: Draft Choice:	Round 3, 2017 Round 4, 2017	#83 #124	DE Derek Rivers LB Jalen Reeves-Maybin	Pick traded to Detroit
2. April 29, 2017 (Draft Day	/ Trade)				
Tennessee Receives:	Draft Choice:	Round 5, 2017	#155	LB Jayon Brown	
Philadelphia Receives:	Draft Choice: Draft Choice:	Round 5, 2017 Round 6, 2017	#164 #214	G Isaac Asiata DT Elijah Qualls	Pick traded to Miami Pick originally from Atlanta
3. April 29, 2017 (Draft Day	/ Trade)				
Tennessee Receives:	Draft Choice: Draft Choice:	Round 6, 2017 Round 7, 2017	#207 #241	DB Brandon Wilson RB Khalfani Muhammad	Pick traded to Cincinnati
N.Y. Giants Receive:	Draft Choice:	Round 6, 2017	#200	T Adam Bisnowaty	Pick originally from Indianapolis through New England
4. April 29, 2017 (Draft Day	/ Trade)				
Tennessee Receives:	Draft Choice: Draft Choice:	Round 6, 2017 Round 7, 2017	#217 #227	OL Corey Levin OLB Josh Carraway	Compensatory pick
Cincinnati Receives:	Draft Choice:	Round 6, 2017	#207	DB Brandon Wilson	Pick originally from N.Y. Giants
5. Sept. 1, 2017					

2016 TRADES

DB Keion Crossen

#243

DE David King Round 7, 2018

Trade Date/Teams	Compensation		Overall	Player Selected	Note
1. March 9, 2016			0.0.0	1 10,01 00.0000	
Tennessee Receives:	Player:	RB DeMarco Mur	rav		
	Draft Choice:	Round 4, 2016	#113	LB Nick Kwiatkoski	Pick traded from Tennessee to Los Angeles to Chicago
Philadelphia Receives:	Draft Choice:	Round 4, 2016	#100	QB Connor Cook	Pick traded from Philadelphia to Cleveland to Oakland
2. April 14, 2016					
Tennessee Receives:	Draft Choice: Draft Choice: Draft Choice: Draft Choice: Draft Choice:	Round 1, 2016 Round 2, 2016 Round 2, 2016 Round 3, 2016 Round 1, 2017	#15 #43 #45 #76 #5	WR Corey Coleman DL Austin Johnson RB Derrick Henry T Shon Coleman WR Corey Davis	Pick traded from Tennessee to Cleveland Pick originally from Philadelphia Pick traded from Tennessee to Cleveland
	Draft Choice:	Round 3, 2017	#100	TE Jonnu Smith	Compensatory pick
Los Angeles Receives:	Draft Choice: Draft Choice: Draft Choice:	Round 1, 2016 Round 4, 2016 Round 6, 2016	#1 #113 #177	QB Jared Goff LB Nick Kwiatkoski TE Temarrick Hemingway	Pick originally from Philadelphia; traded from Los Angeles to Chicago
3. April 28, 2016 (Draft D		D 14 0040	110	T	5
Tennessee Receives:	Draft Choice:	Round 1, 2016 Round 6, 2016	#8 #176	T Jack Conklin	Pick originally from Miami through Philadelphia Pick traded from Tennessee to Denver
Cleveland Receives:	Draft Choice: Draft Choice: Draft Choice:	Round 1, 2016 Round 3, 2016 Round 2, 2017	#176 #15 #76 #52	RB Andy Janovich WR Corey Coleman T Shon Coleman QB DeShone Kizer	Pick originally from Los Angeles Pick originally from Los Angeles
4. April 30, 2016 (Draft D	ay Trade)				
Tennessee Receives:	Draft Choice: Draft Choice:	Round 5, 2016 Round 7, 2016	#157 #253	CB LeShaun Sims CB Kalan Reed	Pick originally from N.Y. Jets
Denver Receives:	Draft Choice: Draft Choice:	Round 6, 2016 Round 6, 2017	#176 #203	RB Andy Janovich RB De'Angelo Henderson	Pick originally from Cleveland
5. Aug. 16, 2016					
Tennessee Receives:	Player:	G/T Dennis Kelly			
Philadelphia Receives:	Plaver	WR Dorial Green-	Beckham		

Philadelphia Receives: Player: WR Dorial Green-Beckham

Tennessee Receives:

Kansas City Receives:

Player:

Draft Choice:

PLAYER NOTES

Conditional draft choice; traded to New England

GAME PREVIEW

HEAD COACH MIKE VRABEL

Click For Complete Online Bio

Video: Mike Vrabel Recaps Offseason Program, Looks Ahead to 2020 Season

Video: Watch "The Mike Vrabel Show"

Video: Watch Mike Vrabel's latest press conference

Video: Introducing Mike Vrabel's Second and Seven **Foundation**

Video: Igniting the Fire - Who is Mike Vrabel?

Mike Vrabel enters his third season as head coach in 2020. He was named to the position on Jan. 20, 2018, becoming the 19th head coach in franchise history.

In Vrabel's first two years, he directed the Titans to a 20-15 record, including a 2-1 mark in the 2019 playoffs. His 20 wins made up the secondhighest total in franchise history for a head coach's first two seasons, behind only Jack Pardee's 21 wins from 1990-1991.

Vrabel became the first head coach in the organization's history to win multiple playoff games within his first two seasons. The Titans won a pair of road games—at New England in the wild card round and at Baltimore in the divisional round—to advance to the 2019 AFC championship game, falling at Kansas City to the eventual Super Bowl champion Chiefs.

The Titans began the 2019 campaign with two wins in their first six games but rallied to win seven of their final 10 games in the regular season. From the time the NFL went to its current playoff format in 1990 through 2019, 345 teams went 2-4 or worse in their first six games of a season. From that group, the Titans became only the third team to advance to a conference championship game, joining the 2002 Titans (2-4) and the 1996 Jacksonville Jaguars (2-4).

The 2019 Titans ranked in the NFL's top 10 in scoring margin (eighth, +71), turnover margin (sixth, +6), offensive yards per play (fourth, 6.12), rushing offense (third, 138.9 yards per game), red zone efficiency (first, 75.6 percent), total touchdowns (tied for third, 54) and third-down defense (eighth, 36.3 percent).

From 2018-2019, Vrabel's Titans were the second-least penalized NFL team (181). Over the same period of time, they were the fourth-best

rushing offense (129.2 yards per game), the fifth-best scoring defense (19.8 points allowed per game) and the seventh-best third-down defense (36.4 percent).

In his first season as head coach, Vrabel directed the Titans to a 9-7 record. His nine wins tied for the fourthhighest total in franchise history by a first-year head coach.

With only 82 penalties enforced against the Titans in 2018, Vrabel's team led the NFL and set a franchise record (16-game season) for fewest penalties in a season. The 2018 Titans also placed third in points allowed (18.9 per game), eighth in total defense (333.4 yards per game), sixth in passing defense (216.9), second in red zone defense (44.7 percent touchdown rate) and seventh in rushing offense (126.4) in the league rankings.

Vrabel arrived in Tennessee with 18 years of

Offensive Coordinator Craig Aukerman **Special Teams** Strength & Conditioning Outside Linebackers Offensive Line Asst. Special Teams **Running Backs** Strength & Conditioning Asst **Chandler Henley** Def. Quality Control Anthony Midget Rob Moore Secondary Wide Receivers Quarterbacks **Quality Control** Strength & Conditioning Offensive Assistant Coordinator of Football Development Terrell Williams Defensive Line

TITANS 2020

COACHING STAFF

Head Coach

Mike Vrabel

Brian Bell

Arthur Smith

Scott Booker

Shane Bowen Keith Carter

Todd Downing

Matt Edwards

Mondray Gee

Jim Haslett

Zak Kuhr

Pat O'Hara

Matt Pees

Frank Piraino

John Streicher

Mike Sullivan

Ryan Crow Tony Dews Page 22 of 108

NFL experience, including four seasons as a coach and 14 seasons as a player. His distinguished playing career included three Super Bowl wins (2001, 2003 and 2004), one Pro Bowl selection (2007) and an All-Pro honor (2007). Vrabel played in 206 NFL games and totaled 57 sacks, 496 tackles, 11 interceptions, 20 forced fumbles, nine fumble recoveries and 10 touchdown receptions. Additionally, his teams advanced to the playoffs eight times (20 postseason games), with Vrabel recording eight postseason sacks and two postseason touchdown receptions.

Vrabel joined the Titans after four seasons with the Houston Texans, spending the first three seasons (2014-16) coaching linebackers and one year (2017) as the team's defensive coordinator. During his time in Houston, the Texans built one of the best defenses in the NFL and experienced tremendous success as a team – earning two division titles (2015, 2016).

Between 2014-16, the Texans defense ranked third in the NFL in yards allowed per game (319.9) and net passing yards (218.4). Houston also ranked first in third-down defense (33.6), fourth in opponent completion percentage (59.5) and sixth in points allowed per game (19.8). The 2016 defense ranked number one in the NFL, for the first time in franchise history, in yards allowed (301.3).

In 2017, his first year as a defensive coordinator, the Texans finished the campaign with 19 players on injured reserve. Despite the injuries, Vrabel led the defense to the fifth-best third-down percentage in the NFL and a franchise-record 3.97 yards per carry by opponents. Houston also



MIKE VRABEL AT A GLANCE

- Year as Titans head coach: 3
- Year as NFL head coach: 3
- Regular season record: 23-16
- Postseason record: 2-1
- Overall record: 25-17
- Regular season home record: 13-7
- Regular season road record: 10-9
- vs. Bears: 0-0
- At home vs. Bears: 0-0
- On the road vs. Bears: 0-0
- vs. Matt Nagy: 0-0

Mike Vrabel's Career Coaching Ledger:

Years	Team	Position
2018-20	Tennessee Titans	Head Coach
2017	Houston Texans	Defensive Coordinator
2014-16	Houston Texans	Linebackers Coach
2012-13	Ohio State University	Defensive Line Coach
2011	Ohio State University	Linebackers Coach

Mike Vrabel's Career Playing Ledger:

Years	Team	Position
2009-10	Kansas City Chiefs	Linebacker
2001-08	New England Patriots	Linebacker
1997-00	Pittsburgh Steelers	Linebacker





had 18 different players record at least half a sack last year and 26 players tally at least one tackle for loss.

Vrabel spent his career playing and coaching with accomplished leaders, including Bill Belichick, Bill Cowher, Romeo Crennel, Urban Meyer, Bill O'Brien and Todd Haley.

As the Texans linebackers coach from 2014-16, Vrabel developed several players into top-notch performers, including Jadeveon Clowney (Pro Bowl, 2016), Whitney Mercilus, Benardrick McKinney (secondteam All-Pro, 2016) and Brian Cushing. The 2015 Texans defense had the top third-down defense in the NFL (28.5 percent), which was the lowest percentage in franchise history and the lowest by any NFL team since the 2003 Titans (27.7 percent). The 2015 defense also set a franchise mark for sacks in a season with 45 - 22.5 coming from Vrabel's linebacking corps.

Prior to joining the NFL coaching ranks, Vrabel transitioned immediately from an NFL player to college coach. He started as the linebacker coach at Ohio State in 2011 and coached the defensive line from 2012-2013. The 2012 Buckeyes finished the season undefeated at 12-0. He also was named Big Ten Recruiter of the Year by ESPN.com in 2012.

Vrabel was selected by the Pittsburgh Steelers in the third round (91st overall) of the 1997 NFL Draft, after his playing career at Ohio State, where he earned All-America honors and Big Ten Conference Defensive Lineman of the Year in both 1995 and 1996.

A native of Akron, Ohio, Vrabel attended Walsh Jesuit High School. He and his wife, Jennifer, have two sons: Tyler and Carter.

FASTEST TO 25 WINS

With the Titans' Oct. 18 overtime win against the Houston Texans, Titans head coach Mike Vrabel recorded his 25th win with the franchise, including playoffs.

Vrabel tied Jack Pardee as the fastest head coach in franchise history to 25 wins, reaching the number in only his 40th game since being hired in

The Titans went 9-7 in Vrabel's first two regular seasons, followed by a 2-1 record in the 2019 postseason.

Most wins in a head coach's first 40 games with the Titans/Oilers (regular season and playoffs):

Head Coach		d Coach	Seasons	Wins	Losses	Ties	Win Pct
	1.	Mike Vrabel	2018-2020	25	15	0	.625
		Jack Pardee	1990-1992	25	15	0	.625
	3.	Wally Lemm	1961, 1966-1968	22	17	1	.564*
	4.	Bum Phillips	1975–1977	21	19	0	.525
	5.	Mike Munchak	2011–2013	19	21	0	.475
		Mike Mularkey	2015-2017	19	21	0	.475
	7.	Jerry Glanville	1985–1988	18	22	0	.450
	8.	Jeff Fisher	1994–1997	17	23	0	.425

^{*} Prior to 1972, ties were not included in computing team winning percentage. Note: Includes games as interim head coach.

VRABEL LEADS TITANS TO AFC TITLE GAME

Week 9: Titans vs. Bears

Titans head coach Mike Vrabel became the franchise's sixth head coach in franchise annals to have the team in the playoffs within his first two full seasons

Vrabel is the fourth head coach in Titans/Oilers history to win at least one playoff game in his first two full seasons, joining Mike Mularkey (2017 playoff victory), Jack Pardee (1991) and Lou Rymkus (1960 and 1961). He is the first head coach in the team's history to win multiple playoff games within his first two seasons.

Titans/Oilers head coaches in the playoffs within their first two full seasons:

1st Full Season	Postseason Berths	Playoff Wins in
as Head Coach	in 1st 2 Seasons	1st 2 Seasons
2018	2019 (Year 2)	2
2016*	2017 (Year 2)	1
1990	1990, 1991 (Years 1 & 2)	1
1966*	1967 (Year 2)	0
1962	1962 (Year 1)	0
1960	1960 (Year 1)	1
	as Head Coach 2018 2016* 1990 1966* 1962	as Head Coach in 1st 2 Seasons 2018 2019 (Year 2) 2016* 2017 (Year 2) 1990 1990, 1991 (Years 1 & 2) 1966* 1967 (Year 2) 1962 1962 (Year 1)

* Mularkey served as interim head coach for the final nine games of the 2015 season. Lemm was the head coach for the 1961 AFL Champion Oilers after taking over as head coach for the final nine games of the season. He left the team following the season and returned in 1966.

TITANS/OI	LERS HEA	O CC	JACH	HISTO	RY 🗾
COACH	YEARS	WON	LOST	TIED	PCT.
Lou Rymkus	1960-61	12	7	1	.625
Wally Lemm	1961, 1966-70	38	40	4	.487
Frank "Pop" Ivy	1962-63	17	12	0	.586
Sammy Baugh	1964	4	10	0	.285
Hugh "Bones" Taylor	1965	4	10	0	.285
Ed Hughes	1971	4	9	1	.321
Bill Peterson	1972-73	1	18	0	.052
Sid Gillman	1973-74	8	15	0	.347
O.A. "Bum" Phillips	1975-80	59	38	0	.608
Ed Biles	1981-83	8	23	0	.258
Chuck Studley	1983	2	8	0	.200
Hugh Campbell	1984-85	8	22	0	.266
Jerry Glanville	1985-89	35	35	0	.500
Jack Pardee	1990-94	44	35	0	.556
Jeff Fisher	1994-2010	147	126	0	.538
Mike Munchak	2011-13	22	26	0	.458
Ken Whisenhunt	2014-15	3	20	0	.130
Mike Mularkey	2015-17	21	22	0	.488
Mike Vrabel	2018-20	25	17	0	.595

Records include postseason

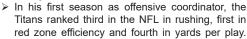


Week 9: Titans vs. Bears

ARTHUR SMITH OFFENSIVE COORDINATOR

Click For Complete Online Bio

Smith was promoted to offensive coordinator on Jan. 21, 2019 after working his way up the coaching ladder under four different head coaches during his time at the Titans.





- ➤ Seven games into the 2015 campaign, Smith was promoted from offensive assistant/tight ends to tight ends coach. From that point through 2018, the Titans ranked fifth in receiving yards by tight ends (3,779), sixth in receptions by tight ends (326), and tied for fifth in receiving touchdowns by tight ends (30).
- ➤ He was hired in 2011 as a defensive assistant/quality control coach, and from 2012–2013 he served as the offensive assistant/quality control coach.
- In 2010, he worked at Ole Miss as an administrative assistant/defensive intern and worked primarily with the linebackers.
- ➢ He spent two years (2007–2008) working for the Washington Redskins. He worked two years as defensive quality control coach after joining the organization as a college scouting assistant.
- The Memphis, Tenn., native graduated from North Carolina and played offensive line before joining the coaching staff for one season (2006) as a graduate assistant.

CRAIG AUKERMAN SPECIAL TEAMS

Click For Complete Online Bio

- Aukerman was promoted to special teams coach in 2018. He joined the Titans in January 2017 as the assistant special teams coach.
- In 2019, the Titans finished fourth in the NFL in net punting and tied for the NFL lead with four total blocked kicks. Brett Kern was named to his third consecutive Pro Bowl.
- ➤ The 2018 Titans set the NFL kickoff return average record (32.0).
- Prior to his arrival in Tennessee, he gained 17 years of coaching experience, including 10 seasons on the college level and seven years in the NFL.
- He spent four seasons (2013-16) with the San Diego Chargers working with their special teams, first as an assistant special teams coach (2013-15) and then as the special teams coordinator (2016).
- ➤ He also spent time in the NFL on the coaching staffs with the Jacksonville Jaquars (2011-12) and Denver Broncos (2010).
- In the college ranks, he coached at Findlay (2000), Miami (Ohio) (2001-02, 2005-08), Western Kentucky (2003-04), and Kent State (2009).
- Aukerman was a two-time NAIA All-American at the University of Findlay (Ohio), where he played defensive back and wide receiver from 1995-98.

BRIAN BELL STRENGTH & CONDITIONING ASSISTANT Click For Complete Online Bio

Bell joined the Titans in 2018 after spending three seasons with the Houston Texans as assistant strength and conditioning coach. He was a member of back-to-back AFC South Division Championships in his first two campaigns in Houston.



- ➢ Bell was an assistant strength and conditioning coach at Penn State from 2012-13 and the head football strength and conditioning coach at his high school alma mater, DeMatha Catholic, in Hyattsville, Md., from 2011-12.
- Bell was a tight end and fullback at Kent State from 2002-06. In 2007, Bell signed with the Washington Redskins as an undrafted free agent and served on the team's practice squad.

SCOTT BOOKER SAFETIES

Click For Complete Online Bio

- ➤ Booker joined the Titans in 2018 after spending 15 seasons in the college coaching ranks.
- After two seasons as a defensive assistant, he was promoted to safeties coach in 2020.
- He spent the 2017 season as the safeties coach/ special teams coordinator at Nebraska.
- Previously, Booker spent seven years (2010-16) at Notre Dame, as a tight ends/special teams coordinator (2012-16) and offensive intern (2010-11). He coached the secondary at Western Kentucky for one season (2009).
- Booker began his coaching career at his alma mater Kent State as a graduate assistant (2003-04) and secondary coach (2005-08).
- > The Pittsburgh, Pa., native played collegiately at Kent State.

SHANE BOWEN OUTSIDE LINEBACKERS

Click For Complete Online Bio

- Bowen joined the Titans in 2018 after spending two seasons (2016-17) as a defensive assistant for the Houston Texans. He arrived with nine years of coaching experience.
- In 2019, Harold Landry III (nine sacks) and Kamalei Correa (five) achieved career highs in sacks, while undrafted rookie Derick Roberson added three sacks.



- In 2018, the Titans defense ranked eighth overall (333.4 yards per game).
- In 2016, Bowen was part of a Texans staff that produced the NFL's number one defense (yards allowed) for the first time in franchise history. In 2017, the defense ranked fifth in third-down defense and set a franchise record for yards per carry by opponents (3.97).
- ➢ He also served at Kennesaw State as linebackers coach (2013-15), at Ohio State as a defensive graduate assistant (2012). He began his coaching career as an assistant at Georgia Tech (2009-11).
- ➤ A native of Pickerington, Ohio, Bowen was a three-year letter winner at Georgia Tech as an outside linebacker.

KEITH CARTER OFFENSIVE LINE

Click For Complete Online Bio

- Carter joined the Titans in 2018 with 13 years of prior coaching experience, including five seasons in the NFL.
- In 2019, the Titans finished third in the NFL in rushing offense with Derrick Henry leading the league in rushing yards (1,540). Rookie Nate Davis started 15 consecutive games (including playoffs) at right guard.



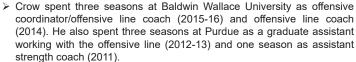
- In 2018, the Titans ranked seventh in the NFL in rushing, and left tackle Taylor Lewan was named to the Pro Bowl.
- ➢ Prior to arriving in Tennessee, he spent three seasons with the Atlanta Falcons as running backs coach (2017) and assistant offensive line coach (2015-16). The 2016 Falcons offensive line protected NFL MVP Matt Ryan and paved the way for the NFL's fifth-best rushing attack while also winning the NFC Championship.
- ➢ He tallied two seasons as the offensive quality control coach for the Seattle Seahawks (2012-13).
- ➢ In the college ranks, Carter has experience as the offensive line/run game coach at San Jose State (2014), tight ends (2009) and offensive line coach (2010-11) at the University of San Diego, offensive line coach at University of the Redlands (2007-08), tight ends coach at Wagner College (2006) and as an undergraduate assistant at UCLA (2005).
- > The Downington, Pa., native was a tight end, H-back and fullback at UCLA.

Week 9: Titans vs. Bears

RYAN CROW ASSISTANT SPECIAL TEAMS

Click For Complete Online Bio

- Crow joined the Titans in 2018 with seven previous seasons of coaching experience in the college ranks
- After serving as a defensive assistant for two seasons, his title was changed to assistant special teams coach in 2020.
- Crow served as a graduate assistant at Ohio State (2017) and worked primarily with linebackers.



A native of Findlay, Ohio, Crow played linebacker at Bowling Green and earned a scholarship after initially walking on.

TONY DEWS RUNNING BACKS

Click For Complete Online Bio

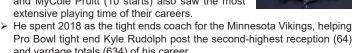
- > Dews joined the Titans in 2018 with 20 previous years of coaching in the college ranks.
- In 2019, the Titans finished third in the NFL in rushing offense with Derrick Henry leading the league with 1,540 rushing yards.
- In 2018, the Titans finished with the NFL's seventhranked rushing offense, and Derrick Henry ranked second in the AFC with 1,059 rushing yards.
- > Prior to his arrival in Tennessee, Dews coached running backs at West Virginia in 2017.
- Dews had stints coaching wide receivers at Arizona (2012-16), tight ends at Pittsburgh (2011), wide receivers at Michigan (2008-10), wide receivers at West Virginia (2007), linebackers at UNLV (2006), special teams (2005) and tackles/tight ends (2004) at Central Michigan, defensive line at Holy Cross (2002), offensive line at California (Pa.) and defensive line at Millersville (1998). He was a graduate assistant at West Virginia from 1999-2001.
- A native of Clifton, Va., Dews played tight end at Liberty University, where he was the team's leading receiver in both of his final two seasons.

TODD DOWNING TIGHT ENDS

Click For Complete Online Bio

- > Downing joined the Titans in 2019 with 18 years of previous NFL coaching experience.
- In his first season with the Titans, he helped Jonnu Smith set career highs in receptions (35) and yards (439). Anthony Firkser (15 games) and MyCole Pruitt (10 starts) also saw the most extensive playing time of their careers.

quarterbacks coach for the final three seasons.



- and yardage totals (634) of his career. Downing spent three seasons (2015-17) with the Oakland Raiders, first as quarterbacks coach and then one season as offensive coordinator. In
- Bowl invites. Downing coached the quarterbacks for one season (2014) in Buffalo and spent five seasons (2009-13) with the Detroit Lions. He originally joined the Lions as an offensive quality control coach and worked his way up to

all three seasons with the Raiders, quarterback Derek Carr earned Pro

- Downing began his NFL coaching career with the Minnesota Vikings (2001-05) and then the St. Louis Rams (2006-08).
- The Minneapolis, Minn., native attended the University of Minnesota.



MATT EDWARDS DEFENSIVE ASSISTANT

Click For Complete Online Bio

- Edwards joined the Titans in 2018 with 15 previous years of collegiate coaching experience.
- After serving as assistant special teams coach for two seasons, his title was changed to defensive assistant in 2020.
- He spent four seasons (2014-17) as the defensive coordinator at Tiffin University.
- > Edwards served as the defensive line/special teams coordinator at Florida Atlantic (2013), the linebackers/special teams coordinator (2012) and defensive ends coach (2011) at Miami (Ohio), and seven seasons (2004-10) at Kent State primarily coaching the defensive line. Edwards began his coaching career as linebackers coach at the College of Wooster.
- > A native of Cincinnati, Ohio, Edwards played linebacker and defensive end at Miami (Ohio).

MONDRAY GEE STRENGTH & CONDITIONING ASSISTANT Click For Complete Online Bio


Gee (pronounced "jee") joined the Titans in 2019 after spending nine seasons with the Seattle Seahawks (2010-18), where he served as an

- assistant strength and conditioning coach. Prior to joining the Titans, Gee accrued 19 seasons in coaching, including 18 seasons in the NFL.
- The Seahawks earned playoff berths in seven of his nine seasons there, including a Super Bowl XLVII victory following the 2013 season and an NFC title the following year.
- > From 2008-09, Gee was a strength and conditioning assistant with the Green Bay Packers. His stint in Green Bay followed seven seasons (2001-07) with the Detroit Lions as a strength and conditioning assistant.
- Gee also worked at Michigan State (1996-2001), first as an intern as an undergrad and then as a strength and conditioning graduate assistant.
- > He is a native of Detroit, Mich.

JIM HASLETT **INSIDE LINEBACKERS**

Click For Complete Online Bio

- > Haslett joined the Titans in 2020 with 24 years of NFL coaching experience and nine years of NFL playing experience.
- > He arrived in Tennessee after spending three seasons (2016-18) as the linebackers coach for the Cincinnati Bengals.
- > He holds the distinction as being the only person recognized as a College Football Hall of Fame member (as a player), an Associated Press NFL Defensive Rookie of the Year and an AP NFL Coach of the Year.
- > His 12 total seasons as an NFL coordinator include stints with New Orleans (1996), Pittsburgh (1997-99), St. Louis (2006-08) and Washington (2010-
- He coached Mike Vrabel during his stint as defensive coordinator in
- > His experience includes six seasons (2000-05) as the head coach for the New Orleans Saints, where he earned AP Coach of the Years honors in 2000. He also had stints as a head coach in 2008 on an interim basis with the St. Louis Rams, and for the Florida Tuskers in the United Football
- > A Pittsburgh native, Haslett was a four-time little All-America defensive player (LB and DE) at Indiana (Pa.) University. He was a second-round draft pick by the Buffalo Bills in 1979.







Week 9: Titans vs. Bears

CHANDLER HENLEY QUALITY CONTROL

Click For Complete Online Bio

- Chandler Henley joined the Titans in 2018 after spending the previous three years coaching tight ends at Yale, his alma mater.
- The 2019 Titans ranked third in the NFL in rushing, first in red zone efficiency and fourth in yards per play.
- The 2017 Yale squad earned its first outright Ivy League title since 1980, and Henley helped starting tight end Jaeden Graham win first-team All-Ivy League honors.
- ➤ Henley spent three total seasons at Vanderbilt University, starting as an offensive/recruiting graduate assistant (2012-13) and adding assistant quarterback coach to his responsibilities in 2014.
- A native of Littleton, Colo., Henley played wide receiver for Yale (2002-06), recording 110 receptions for 1,609 yards and 11 touchdowns during his career.

ZAK KUHR QUALITY CONTROL

Click For Complete Online Bio

- Offensive analyst at the University of Texas in 2019.
- Spent two seasons at Texas State. In addition to coaching running backs for the Bobcats from 2017-18, he was the co-offensive coordinator in 2017 and the offensive coordinator/assistant head coach in 2018.

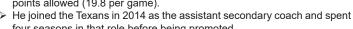


- Coached running backs at Rutgers in 2016.
- Spent two years on the coaching staff at James Madison, serving as cooffensive coordinator and running backs coach in 2015 after coaching the running backs during the previous season.
- > Served as a graduate assistant at Old Dominion in 2013.
- Interned under Urban Meyer at Ohio State for two seasons after a twoyear stint as a special teams coordinator at Edward Waters College.
- He is a native of Jacksonville, Fla.

ANTHONY MIDGET SECONDARY

Click For Complete Online Bio

- Midget was hired by the Titans in 2020 to coach the Titans secondary. He arrived in Tennessee with 14 years of coaching experience, including six seasons (2014-19) with the Houston Texans.
- From 2018-19, he was the Texans secondary coach. In 2018, the Texans finished ninth in the NFL with 15 interceptions and ranked fourth in points allowed (19.8 per game).



- four seasons in that role before being promoted.

 > Before joining the NFL, he spent one season at Penn State coaching safeties (2013) and five seasons (2008-12) at Georgia State, including his
- final season there as defensive coordinator.

 > His college coaching career started at his alma mater as a graduate assistant at Virginia Tech (2007) after entering coaching at Lake Worth
- > A Florida native, Midget was a three-year starter at cornerback for Virginia Tech and was a fifth-round selection by the Atlanta Falcons in 2000.

ROB MOORE WIDE RECEIVERS

Click For Complete Online Bio

(Fla.) High School from 2003-06.

- ➤ Moore joined the Titans in 2018 with 16 years of NFL experience as a player and coach.
- In 2019, A.J. Brown led the 2019 NFL rookie class in receiving yards (1,051), tied for the rookie lead in touchdown receptions (eight), ranked fifth among rookies in receptions (52) and ranked second among all NFL players in receiving average (20.2).



In 2018, Corey Davis, led the offense in his second season with 65 receptions, 891 receiving yards and four touchdowns, seeing dramatic increases from his rookie campaign. Davis' yardage total ranked ninth among all AFC receivers.

- Moore spent three seasons (2015-17) as the wide receivers coach for the Oakland Raiders and one year (2014) with the Buffalo Bills.
- ➤ During his three years in Oakland, he worked with Amari Cooper and Michael Crabtree, who totaled 435 receptions, 5,556 receiving yards and 43 touchdowns in that time.
- ➤ During his one year in Buffalo, he worked with Sammy Watkins, who set franchise records for a rookie with 65 receptions for 982 yards.
- Moore also spent time coaching at Syracuse (2010-13), Phoenix (Ariz.) Junior College (2009) and Montclair (N.J.) High School (2002-03).
- A native of Hempstead, N.Y., Moore had a 12-year NFL career playing for the New York Jets (1990-94) and Arizona Cardinals (1995-2001).

PAT O'HARA QUARTERBACKS

Click For Complete Online Bio

- O'Hara joined the Titans in 2018 after spending three seasons (2015-17) with the Houston Texans as an offensive assistant who helped coach quarterbacks. He arrived in Tennessee with 19 previous seasons of coaching experience.
- In 2019, Ryan Tannehill led the NFL in passer rating (117.5—fourth in NFL history) and passing average (9.6). Tannehill set franchise records in both categories in addition to the team's completion percentage benchmark (70.3).
- In 2018, quarterback Marcus Mariota set a then-franchise record with a 68.9 completion percentage. He also finished with a career-best average of 7.64 yards per attempt and a career-low eight interceptions.
- O'Hara spent 10 years coaching in the Arena Football League, including stints as a head coach for the Los Angeles Avengers (2009), Tri-Cities Fever (AF2, 2009), Orlando Predators (2010-11) and New Orleans Voo-Doo (2012-14).
- O'Hara was an offensive coordinator for the AFL's Tampa Bay Storm for three seasons (2005, 2007-08).
- A native of Santa Monica, Calif., O'Hara was a 10th round selection for the Tampa Bay Buccaneers in the 1991 NFL Draft.

FRANK PIRAINO STRENGTH & CONDITIONING

Click For Complete Online Bio

- Piraino joined the Titans in 2019 after serving as head strength and conditioning coach for football at Boston College, where he spent six total seasons (2013-18).
- Piraino joined head coach Steve Addazio at Boston College after spending two seasons (2011-12) as his head strength and conditioning coach
 - at Temple and one year as the head strength and conditioning coach for football at Marshall (2010).
- ➢ He served on the strength and conditioning staff at the University of Florida for five years (2005-09), during a stretch when Florida won a pair of national championships (2006 and 2008) under head coach Urban Meyer.
- ➤ He also spent time at Notre Dame (2004), Michigan State (2003-04) and Walsh Jesuit (Cuyahoga Falls, Ohio) High School (2000-03), as well as an internship with the Cleveland Indians (2000-01).
- Piraino graduated from the University of Akron and later earned a master's degree from Michigan State.

LUKE STECKEL OFFENSIVE ASSISTANT

Click For Complete Online Bio

- Steckel joined the Titans in 2013 as an assistant to the head coach and was promoted to offensive assistant the following season. He also served as assistant wide receivers coach in 2017.
- The 2019 Titans ranked third in the NFL in rushing, first in red zone efficiency and fourth in yards per play.
 - He joined the Titans after spending four seasons (2009-2012) with the Cleveland Browns as the assistant to the head coach.
- ➢ He spent three seasons as a linebacker at Princeton (2004-06), where he helped lead the Tigers to an Ivy League Championship.
- > He is the son of former Titans offensive coordinator Les Steckel and attended Brentwood (Tenn.) High School.





JOHN STREICHER **COORDINATOR OF FOOTBALL DEVELOPMENT**

Click For Complete Online Bio

Streicher joined the Titans in 2018 after spending the previous two years (2016-17) as Texas State's director of football operations. There he managed the day-to-day operations of the program and oversaw recruiting under Bobcats head coach Everett Withers.



Week 9: Titans vs. Bears

- From 2014-15, Streicher served on James Madison's football staff. He was promoted to the director of football operations and player personnel in 2015 after originally joining JMU as special assistant to the head coach.
- A native of Cincinnati, Ohio, Streicher went to James Madison after spending six seasons on the football staff at Ohio State.

MIKE SULLIVAN ASSISTANT OFFENSIVE LINE

Click For Complete Online Bio

- Sullivan is in his 17th season coaching in the NFL in 2019. His resume includes eight years as an NFL offensive line coach and five campaigns with the Titans.
- > In 2019, the Titans finished third in the NFL in rushing offense with Derrick Henry leading the league in rushing yards (1,540). Rookie Nate

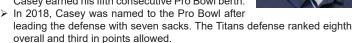


- Davis started 15 consecutive games (including playoffs) at right guard. He joined the Titans in 2014 after one season as offensive line coach for
- the Cleveland Browns (2013). Sullivan spent four seasons (2009-12) as offensive line coach for the San Diego Chargers. He had two other stints with the Browns as offensive line
- coach (2007-08) and assistant offensive line coach (2001-04). He has three seasons of college experience, as offensive line coach. for Western Michigan (2005-06) and as a graduate assistant for the University of Miami (Fla.) (2000).
- > Sullivan began his coaching career in 1997, spending five seasons coaching in Europe.
- A native of Chicago, III., Sullivan played in 48 games for the Tampa Bay Buccaneers from 1992-95.

TERRELL WILLIAMS DEFENSIVE LINE

Click For Complete Online Bio

- Williams joined the Titans in 2018 with 20 previous years of coaching experience, including six seasons in the NFL.
- > In 2019, he helped acclimate first-round rookie Jeffery Simmons to the NFL, while veteran Jurrell Casey earned his fifth consecutive Pro Bowl berth.



- > He spent three seasons coaching the defensive line with the Miami Dolphins (2015-17).
- During Williams' tenure with the Dolphins, Cameron Wake tallied 29 sacks, the eighth-highest total by a player, and Ndamukong Suh posted 15.5 sacks, the eighth-highest number of sacks among defensive tackles.
- Williams also spent three seasons coaching the defensive line with the Oakland Raiders (2012-14).
- Prior to joining the NFL coaching ranks, Williams spent time at Texas A&M (2010-11), Purdue (2006-09), Akron (2004-05), Youngstown State (2002-03), North Carolina A&T (1999-2001) and Fort Scott Community College (1998).
- A native of Los Angeles, Calif., Williams played collegiately at East Carolina as a nose tackle.

KEY NUMBERS

Consecutive games with at least one touchdown reception by A.J. Brown. He is the team's first player to do so since Kenny Britt's four-game streak from 2010 to 2011 and the team's first player to do so in a single season since Britt had a separate five-game streak in 2010.

Number of Titans players with at least 20 receptions and at least 200 receiving yards: Corey Davis (29 for 369), A.J. Brown (27 for 356), Jonnu Smith (22 for 272), Adam Humphries (22 for 219) and Anthony Firkser (21 for 225).

NFL players with multiple touchdown runs of 90-plus yards in their careers: Derrick Henry, Bo Jackson, Ahman Green, Chris Johnson and Lamar

The Titans' turnover margin in 2020, which ranks second in the NFL.

Sacks allowed by the Titans offense in 2020, tied for the third fewest allowed in the NFL.

Touchdown receptions by A.J. Brown in his first 21 career games.

Interceptions since the beginning of 2017 by fourth-year safety Kevin Byard, who owns the highest total in the NFL in that time period.

20

Career game-winning drives by quarterback Ryan Tannehill, including four game-winning drives in 2020.

Total wins, including playoffs, Mike Vrabel recorded in his first 40 games as a head coach, which tied for the best mark in franchise history through 40 contests (Jack Pardee).

Average points per game in 2020 by the Titans, who rank third in the AFC and fifth in the NFL in average scoring.

79.3

The Titans' touchdown percentage in the red zone in 2020. They have scored touchdowns on 23 of their 29 trips inside the opponent's 20-yard line to rank second in the NFL behind only the Seattle Seahawks (88.0 percent).

115.1

Passer rating by Ryan Tannehill since Week 7 of 2019, when he became the Titans starting quarterback. He ranks first in the NFL in the category during that time.

128

Receiving yards last week at Cincinnati by Corey Davis on eight receptions. His reception and yardage totals were the second-best figures of his career.

407.0

Average yards per game by the Titans in 2020. They rank fifth in the NFL in total offense.

775

Rushing yards in 2020 by Derrick Henry, who leads the NFL.

Week 9: Titans vs. Bears

WHAT TO LOOK FOR IN 2020

WHAT TO LOOK FOR - TEAM

- With their third win of the season at Nissan Stadium (Oct. 18 vs. Houston), the Titans reached 100 all-time wins there, including postseason. They entered 2020 with a combined regular season and postseason record at Nissan Stadium (opened in 1999) of 97-75.
- > The Titans can record their fifth consecutive season with a winning record. It would be the second-longest such streak in franchise history trailing only the Oilers' seven consecutive winning records from 1987 through 1993. Entering 2020, the Titans own the fourth-longest active streak of winning seasons in the NFL behind only the New England Patriots (19), Seattle Seahawks (eight) and Kansas City Chiefs (seven).

WR A.J. BROWN

- Needs 1,000 receiving yards to become the 11th player to reach 1,000 receiving yards in each of his first two NFL seasons. He would be the first NFL player since Michael Thomas (2016-17) and the only player in Titans/Oilers history other than Bill Groman (1960-61) to accomplish
- Needs 1,000 receiving yards, 50 receptions and five receiving touchdowns to become the ninth player in NFL history to accomplish the feat in each of his first two seasons.
- Needs five 100-yard receiving games to become the ninth NFL player with 10 such games through his first two seasons.

S KEVIN BYARD

- Needs three interceptions in 2020 (17 interceptions entering the season) to become the 15th player in franchise history to reach 20 career interceptions. The most recent Titans player to do so was safety Michael Griffin.
- Can record four or more interceptions for the fourth consecutive season. He would join Darryll Lewis (1994-98) as the only players to do so in franchise history.
- > Needs three interceptions and two sacks to become the sixth player with at least 20 interceptions and five sacks through his first five seasons in NFL history. He would join Kenny Easley, David Fulcher, Michael Downs, Erik McMillan and Greg Wesley.



RB DERRICK HENRY

- Can become the ninth player in NFL history to reach 1,000 rushing yards and 12 rushing touchdowns in three consecutive seasons. The most recent player to do so was LaDainian Tomlinson (2002-07).
- Passed Lorenzo White (4,079 rushing yards) for fourth place on the franchise's all-time rushing list. He trails only Eddie George (10,009), Earl Campbell (8,574) and Chris Johnson (7,965).
- Can become the fourth player in franchise history with three consecutive 1,000-yard rushing seasons, joining Earl Campbell (1978–1981), Eddie George (1996–2000) and Chris Johnson (2008–2013).
- Needs 13 rushing touchdowns in 2020 (38 entering the season) to pass Chris Johnson (50) for third place on the franchise's all-time rushing touchdowns list. He would sit behind only Earl Campbell (73) and Eddie George (64).
- Needs 1,500 rushing yards and 15 rushing touchdowns to become the fourth player in NFL history to accomplish the feat in consecutive seasons. He would join Terrell Davis (1997-98), Shaun Alexander



(2004-05) and Larry Johnson (2005-06).

> Needs two games with at least 200 rushing yards to become the third player in NFL history with four such games in his first five seasons. Only Earl Campbell and LaDainian Tomlinson have previously accomplished the feat.

CB JOHNATHAN JOSEPH

Can record his eighth career season with at least one interception return for a touchdown to tie Charles Woodson and Rod Woodson for first place in NFL history.

P BRETT KERN

- Can record his seventh total season and fourth consecutive campaign with a net punting average of at least 40.0 yards. No other punter in franchise history has had one such season.
- Needs 23 punts in 2020 (839 punts with the Titans entering the season) to pass Craig Hentrich (861) for the most career punts in franchise history.
- Became the seventh player in franchise history to play 12 seasons for the organization, joining Bruce Matthews (1983–2001), Elvin Bethea (1968-1983), Brad Hopkins (1993-2005), Gregg Bingham (1973-1983), Mike Munchak (1982-1993) and Craig Hentrich (1998-2009). Kern is the first to accomplish the feat exclusively in the "Titans era" (1999-present).
- Passed Gregg Bingham (173) for fifth place on the franchise's career games played list. He needs eight total games in 2020 to pass Craig Hentrich (177) for fourth place. He would trail only Bruce Matthews (296), Elvin Bethea (210) and Brad Hopkins (194).

GM JON ROBINSON

Can become the only Titans/Oilers general manager other than Mike Holovak (1989-1993) to oversee five consecutive winning seasons in his first five years on the job. Only two general managers in franchise history have presided over five total winning seasons with the organization: Bum Phillips and Holovak.

QB RYAN TANNEHILL

- Can produce his fifth career season with at least 3,000 passing yards and his third career season with at least 4,000 passing yards.
- Can become the first player in franchise history to produce consecutive seasons with a passer rating of at least 100.0 (117.5 in 2019).
- Entered 2020 with a current streak of seven consecutive regular season games with at least two touchdown passes and extended the streak to nine games, which is the best streak of his career (five in 2015) and the best streak in franchise history.
- Entered 2020 with a current streak of 10 consecutive regular season games with at least one touchdown pass and extended the streak to 12 games, the longest streak by a Titans quarterback since Steve McNair's franchise-record 23 straight games from 2001 to 2002.

HEAD COACH MIKE VRABEL

> Mike Vrabel can become the second head coach in franchise history to produce winning seasons in each of his first three seasons as head coach, joining Jack Pardee (four seasons: 1990-1993).

Page 29 of 108

NISSAN STADIUM

In 2015, the Titans and Nissan North America announced the formation of a 20-year, exclusive naming-rights partnership that



Week 9: Titans vs. Bears

rebranded Nashville's downtown stadium as Nissan Stadium.

Nissan Stadium hosts all Titans home football games, Tennessee State University football games, the Music City Bowl, the CMA Music Festival and numerous other events.

The procurement of naming rights to Nissan Stadium fit the automotive company's 'Fewer, Bigger, Better' marketing strategy, which has included ongoing sponsorships of NBC's 'The Voice,' the Heisman House college football program and a major advertising presence in this year's Super Bowl. Nissan is also now the official automotive partner of the Tennessee Titans.

Nissan's ever-growing footprint in Tennessee includes vehicle and powertrain manufacturing facilities in Smyrna and Decherd respectively, along with its North American headquarters in Franklin.

The Nissan Smyrna Plant began operations in 1983 and employs more than 8,400 people. In 2014, the Smyrna plant assembled more than 648,000 vehicles, making it the highest volume automotive assembly plant in North America. Nissan also has a major manufacturing presence in Canton, Miss., along with research and development groups in California, Arizona and Michigan. In total, the company employs more than 22,000 employees in the U.S.

One component of the Titans-Nissan partnership is assisting charitable organizations throughout Middle Tennessee in an array of community outreach programs. A centerpiece of this is the annual "Taste of Titans" charitable event, for which Nissan serves as presenting sponsor. During the course of a 20-year relationship, a total of more than \$1 million resulting from these annual events is anticipated to be distributed to local non-profit organizations.

Nissan Stadium is a city-owned venue that has housed the Titans since 1999. The naming rights agreement includes the opportunity for Nissan branding on the exterior of the stadium, as well as stadium signage and other unique displays inside the stadium. LP Building Products held the naming rights to the stadium from 2006 until the Nissan partnership was established in 2015.

Titans/Oilers all-time regular-season record by home venue:

Stadium	Seasons	W-L-T	Pct.
Jeppesen Stadium	1960-1964	25-11-0	.694
Rice Stadium	1965-1967	11-10-0	.524
Astrodome	1968-1996	113-103-2	.523
Liberty Bowl	1997	6-2-0	.750
Dudley Field (Vanderbilt Stadium)	1998	3-5-0	.375
Nissan Stadium	1999-2020	98-74-0	.570



NISSAN STADIUM RECORD WHEN ...

The Titans at Nissan Stadium (1999-present):

	Games	Record	Pct.	
Regular Season	172	98-74	.570	
Postseason	4	2-2	.500	
Combined	176	100-76	.568	

Record When	Reg. Season	Playoffs
September	20-15	-
October	23-21	
November	22-16	
December	31-21	
January	2-1	2-2
Thursday	4-2	
Friday	0-1	
Saturday	2-1	2-1
Sunday	85-67	0-1
Monday	6-3	
Tuesday	1-0	
Against own division	41-30	0-1
Against AFC	72-58	2-2
Against NFC	26-16	
Overtime games	7-6	1-0
In primetime	12-10	
Temperature 80+	7-6	
Temperature <40	8-10	1-0
Titans score 20 points	81-31	2-0
Titans score 30 points	36-5	1-0
Titans allow <20 points	63-13	1-1
Titans allow <10 points	13-0	
Titans net 300 yards	74-44	1-2
Opponents net <300 yard	ds 48-10	1-2
Titans commit 0 turnover	s 31-10	
Titans force 2 turnovers	64-23	

WINNING AT HOME

Since the midway point of the 2016 season, the Titans have been one of the NFL's most successful teams at home. In that time, the Titans have won 23 of their 32 games at Nissan Stadium.

In 2018, the Titans won six games and lost twice at Nissan Stadium. They followed that with a 4-4 home record in 2019.

Since the weekend of their 2016 home victory over the Jaguars (Oct. 27, 2016), the Titans' winning percentage in home games is one of the highest in the NFL.

Highest winning percentage in home games (regular season) since Week 8 of 2016 (Oct. 27, 2016):

Tea	m	Wins	Losses	Ties	Win Pct
1.	New England Patriots	25	7	0	.781
2.	Baltimore Ravens	25	8	0	.758
	New Orleans Saints	25	8	0	.758
4.	Kansas City Chiefs	24	9	0	.727
5.	Tennessee Titans	23	9	0	.719
	Pittsburgh Steelers	23	9	0	.719
7.	Green Bay Packers	21	9	1	.694
8.	Seattle Seahawks	22	11	0	.667
	Dallas Cowboys	22	11	0	.667
10.	Philadelphia Eagles	22	11	1	.662

GAME PREVIEW

TennesseeTitans.com/Media

FANS RETURN TO NISSAN STADIUM

On Sept. 17, the Titans announced that Nissan Stadium will open at limited capacity beginning with the Oct. 4 Titans home game against the Pittsburgh Steelers. The three October home games will gradually increase in capacity with the goal of reaching a fixed capacity for the remaining games in November and December.

The Oct. 4 game will be open to season ticket members up to 10 percent of the stadium's capacity, which is roughly 7,000 fans in the lower bowl and club levels. The next October home game (Oct. 11) will allow 12.5 percent and the third (Oct. 18) 15 percent. For November until the end of the season, capacity could reach 21 percent, which is the maximum capacity the facility can accommodate under current CDC guidelines. Outside of the seating bowl, suites will operate at a limited capacity.

"We are thrilled to welcome fans back to Nissan Stadium and can't thank Mayor Cooper and the Metro Nashville Public Health Department enough for their collaboration in making this possible," said Titans President and CEO Burke Nihill. "The health and safety of our fans, players and staff remains our top priority and we felt like a gradual capacity plan was the right call, knowing that we may need to be flexible as time goes on. We feel confident that our Safe Stadium Plan will give everyone a safe and comfortable experience as they return to our gates."

Detailed information on the Safe Stadium Plan can be found at www.tennesseetitans.com/safestadium. Key components include:

- · Socially-distant seating pods accommodating parties of one to a maximum of six people
- Mobile ticketing and parking, to eliminate physical contact while scanning passes
- · Mandatory face coverings at all times, except when actively eating or
- · Over 300 hand sanitizing stations throughout the stadium
- · Individually-wrapped food items at concession stands
- · Elimination of all smoking and vaping areas in the facility
- · Health screenings and personal protective equipment for all Nissan Stadium employees
- · A comprehensive cleaning plan during events for bathrooms and near concession areas

Fans will be asked to arrive early and head straight to the gates after they arrive. After consulting with local and national health experts, there will be no tailgating or pregame activities allowed outside of the stadium. The stadium will have dedicated security crews throughout Nissan Stadium to enforce all Safe Stadium policies.



TITANS ROSTER BREAKDOWN

On the Titans' 53-man roster (as of Nov. 1), there are 24 offensive players, 25 defensive players and three specialists. Seventeen of the 53 players were added to the roster since the end of the 2019 campaign.

The following is a closer breakdown of the 53-man roster (as of Nov. 1, 2020):

ears in NFL (including 2020):				
15th	2			
13th	1			
12th	0			
11th	1			
10th	0			
9th	5			
8th	2			
7th	3			
6th	5			
5th	5			
4th	3			
3rd	8			
2nd	10			
1st	3			
Rookie	5			

Week 9: Titans vs. Bears

By Age (53-man roster as of the first regular season game, Sept. 14, 2020):

20-24	17
25-28	22
29-32	11
33+	3
By Position:	
ILB	5

ILB	5
OLB	4
OL	10
CB	6
DL	6
WR	5
S	5
TE	4
RB/FB	3
Specialists	3
QB	2

y Draft Round:	
First Round	9
Second Round	5
Third Round	3
Fourth Round	5
Fifth Round	8
Sixth Round	2
Seventh Round	3
Undrafted	18

First-Round Draft Picks:

T Isaiah Wilson (2020) DL Jeffery Simmons (2019) ILB Rashaan Evans (2018) WR Corey Davis (2017) OLB Vic Beasley Jr. (2015) OLB Jadeveon Clowney (2014) S Kenny Vaccaro (2013) QB Ryan Tannehill (2012) CB Johnathan Joseph (2006)

OLB Vic Beasley (2016)

Pro Bowl Seasons:

CB Malcolm Butler (2015-16) S Kevin Byard (2017) OLB Jadeveon Clowney (2016-K Stephen Gostkowski (2008, 2013-15) RB Derrick Henry (2019) CB Johnathan Joseph (2011-12) P Brett Kern (2017-19) QB Ryan Tannehill (2019)

Super Bowl Victories:

CB Malcolm Butler (2014, 2016) K Stephen Gostkowski (2014, 2016, 2018)

Drafted by the Titans: 16 New players in 2020: 16 Oldest player: K Stephen Gostkowski (1/28/84) Youngest player: T Isaiah Wilson (2/12/99)

Tallest player: OL Dennis Kelly (6-8)

Shortest player: WR Kalif Raymond (5-8)

States that produced the most current Titans (high school location):

California - 10 (Jayon Brown, Dane Cruikshank, Matt Dickerson, Jamil Douglas, Nick Dzubnar, Jeremy McNichols, Daniel Munyer, David Quessenberry, Ty Sambrailo, Geoff Swaim)

Georgia - 5 (Vic Beasley Jr., Kevin Byard, Isaiah Mack, Chris Milton, Kalif Raymond)

Mississippi - 5 (Daren Bates, A.J. Brown, Malcolm Butler, Stephen Gostkowski, Jeffery Simmons)

Texas - 5 (Aaron Brewer, Joshua Kalu, Derick Roberson, Ryan Tannehill, Kenny Vaccaro)

Universities that produced the most current Titans:

Alabama, Clemson, Georgia, Indiana, Penn State, South Carolina, Texas, Toledo, UCLA (tie) - 2

TITANS/OILERS ALL-TIME RECORD

	W	L	Т	
Regular Season:	445	472	6	
Home	256	204	2	
Road	189	268	4	
As Titans (1999-present)	178	165	0	
As Oilers (1960-1998)	267	307	6	
Postseason:	17	21	0	
Home	6	5	0	
Road	11	15	0	
Super Bowl (XXXIV)	0	1	0	
As Titans (1999-present)	8	8	0	
As Oilers (1960-1998)	9	13	0	

All-time playoff appearances by the Oilers/Titans: 1960, 1961, 1962, 1967, 1969, 1978, 1979, 1980, 1987, 1988, 1989, 1990, 1991, 1992, 1993, 1999, 2000, 2002, 2003, 2007, 2008, 2017, 2019

All-time division titles by the Oilers/Titans: 1960, 1961, 1962, 1967, 1991, 1993, 2000, 2002, 2008

FOUR CONSECUTIVE WINNING SEASONS

In 2019, the Titans recorded their fourth season with a winning record in four seasons since Jon Robinson was hired as general manager.

In the "Titans era" (1999–present), it marks the first time the team has had as many as three consecutive winning campaigns.

With 9-7 records every season from 2016 through 2019, the Titans own the fourth-longest active streak of winning seasons in the NFL through 2019. Only the New England Patriots (19), Seattle Seahawks (eight) and Kansas City Chiefs (seven) have longer streaks.

Most current consecutive winning seasons (through 2019):

Team		Total	Seasons
1.	New England Patriots	19	2001-2019
2.	Seattle Seahawks	8	2012-2019
3.	Kansas City Chiefs	7	2013-2019
4.	Tennessee Titans	4	2016-2019
5.	New Orleans Saints	3	2017-2019
	Baltimore Ravens	3	2017-2019
	Philadelphia Eagles	3	2017-2019
	Los Angeles Rams	3	2017–2019

WINNING IN THE AFC SOUTH

From 2017 through 2019, the Titans were 11-7 in games versus AFC South opponents. Their .611 winning percentage was the best in the division during that time period.

The Titans finished the 2017 regular season with a 5-1 record in the AFC South, giving them their second-best divisional record since the formation of the AFC South in 2002. In 2018 and 2019, the Titans went 3-3 within the division.

Best division winning percentage in the AFC South from 2017–2020:

Team		Wins	Losses	Ties	Win %
1.	Tennessee Titans	13	7	0	.650
2.	Houston Texans	10	10	0	.500
3.	Indianapolis Colts	9	10	0	.474
4.	Jacksonville Jaguars	8	13	0	.381

Best final division records for the Titans since the AFC South was formed in 2002:

Season		Wins	Losses	Win %
1.	2002	6	0	1.000
2.	2017	5	1	.833
3.	2008	4	2	.667
	2003	4	2	.667
	2006	4	2	.667
	2007	4	2	.667
7.	2019	3	3	.500
	2018	3	3	.500
	2011	3	3	.500

TOP OFFENSES IN 2020

The 2020 Titans currently rank among the NFL leaders in total offense (yards per game) and scoring offense (points per game).

NFL's top-ranked offenses in 2020 (yards per game):

Team		Yards Per Game
1.	Arizona Cardinals	419.1
2.	Los Angeles Chargers	417.1
3.	Seattle Seahawks	414.4
4.	Kansas City Chiefs	410.5
5.	Tennessee Titans	407.0
6.	Atlanta Falcons	401.0
7.	Dallas Cowboys	398.9
8.	Los Angeles Rams	396.4
9.	Green Bay Packers	394.6
10.	New Orleans Saints	385.9

Most points per game in 2020:

Week 9: Titans vs. Bears

Team		Points Per Game
1.	Seattle Seahawks	34.3
2.	Tampa Bay Buccaneers	31.7
3.	Kansas City Chiefs	31.6
4.	Green Bay Packers	31.3
5.	Pittsburgh Steelers	30.1
6.	Tennessee Titans	29.7
7.	New Orleans Saints	29.4
8.	Baltimore Ravens	29.0
9.	Arizona Cardinals	29.0
10.	Indianapolis Colts	28.3

YARDS PER PLAY, 2019-2020

Since the start of the 2019 season, the Titans rank as one of the top NFL teams in average net yards per offensive play.

The 2019 Titans finished the season with 5,805 total yards on 949 total plays. Their average of 6.12 yards per play was the fourth-best in the NFL.

Highest average yards per play since 2019:

Tear	n	Yards Per Play	
1.	Kansas City Chiefs	6.24	
2.	Tennessee Titans	6.15	
3.	Dallas Cowboys	6.08	
4.	Baltimore Ravens	6.00	
5.	Minnesota Vikings	5.98	
6.	San Francisco 49ers	5.95	
7.	Seattle Seahawks	5.94	
8.	New Orleans Saints	5.89	
9.	Los Angeles Chargers	5.86	
10.	Houston Texans	5.85	

TOUCHDOWNS FROM

Since the beginning of the 2019 season, the Titans are near the top of the NFL in total touchdowns scored.

The Titans tied for third in the NFL in 2019 with 54 total touchdowns. That ranked second all-time for the franchise behind only the 1961 club, which had 66 touchdowns.

Most total touchdowns since 2019:

Tea	m	Total Touchdowns
1.	Baltimore Ravens	87
2.	San Francisco 49ers	82
3.	Seattle Seahawks	81
	Kansas City Chiefs	81
	Tampa Bay Buccaneers	81
6.	Tennessee Titans	80
7.	New Orleans Saints	75
8.	Green Bay Packers	71
9.	Dallas Cowboys	70
	Minnesota Vikings	70
	Los Angeles Rams	70

GAME PREVIEW



RED ZONE SUCCESS SINCE 2019

Since the start of the 2019 season, the Titans have been one of the NFL's most efficient teams in the red zone.

During the 2019 campaign, they scored touchdowns on 75.6 percent (34 of 45) of their drives inside the opponent's 20-yard line to lead the league. That was the third-best figure in the NFL since 1991 and the highest since the 2013 Denver Broncos (76.1 percent).

Top red zone offenses (touchdown percentage) from 2019-2020:

Team		ouchdowns	Drives	TD Pct.
1.	Tennessee Titans	57	74	77.0%
2.	Seattle Seahawks	60	85	70.6%
3.	Tampa Bay Buccanee	ers 57	82	69.5%
4.	Green Bay Packers	53	78	67.9%
5.	Baltimore Ravens	58	88	65.9%
6.	Philadelphia Eagles	52	79	65.8%
7.	Minnesota Vikings	51	78	65.4%
8.	Cleveland Browns	48	75	64.0%
9.	Houston Texans	47	74	63.5%
10.	Los Angeles Rams	57	90	63.3%

SCORING DEFENSE, 2018-20

The Titans defense allowed 18.9 points per game in 2018, which was the third-best average in the NFL. It was the Titans' lowest average points allowed since 2008 (14.6). The Titans surrendered 21 or fewer points in 10 of their 16 games in 2018, **Mike Vrabel's** first season as Titans head coach.

Since the beginning of the 2018 campaign, the Titans have allowed the sixth-fewest points in the NFL.

Fewest points allowed per game from 2018-2020:

Tea	m	Points Allowed/Game
1.	Baltimore Ravens	18.0
2.	New England Patriots	18.4
3.	Chicago Bears	18.7
4.	Pittsburgh Steelers	20.6
5.	Buffalo Bills	20.8
6.	Tennessee Titans	21.0
7.	Denver Broncos	21.7
8.	Indianapolis Colts	21.9
9.	Minnesota Vikings	22.0
	Kansas City Chiefs	22.0

LEAST PENALIZED TEAMS FROM 2018-2020

Under head coach **Mike Vrabel**, who was named to his current post in 2018, the Titans have been one of the NFL's least penalized teams.

From 2018-19, the Titans were called for the second-fewest total penalties in the NFL—181 total penalties.

In 2018, the Titans were called for only 82 penalties, leading the NFL and setting a team record for the lowest number in a 16-game season (since 1978, excluding strike-shortened 1982 and 1987 seasons). They received no more than four penalties in nine of their 16 games. The previous franchise record for fewest penalties in a 16-game season was 84 by the 1983 Oilers.

Fewest total penalties from 2018–2020:

Tea	m	Penalties
1.	New England Patriots	207
2.	Tennessee Titans	221
3.	Minnesota Vikings	222
4.	Carolina Panthers	225
5.	Miami Dolphins	231
6.	Indianapolis Colts	239
7.	New York Giants	241
8.	Philadelphia Eagles	245
9.	Houston Texans	246
10.	Los Angeles Rams	247
	Green Bay Packers	247

TURNOVER DIFFERENTIAL

The Titans currently stand in second place in the NFL with a plus-eight turnover differential in 2020. They have a total of 12 takeaways and four giveaways.

Highest turnover differential in 2020:

Week 9: Titans vs. Bears

				Turnover
Tea	m	Takeaways	Giveaways	Differential
1.	Kansas City Chiefs	14	5	+9
2.	Tennessee Titans	12	4	+8
3.	Seattle Seahawks	14	7	+7
4.	Tampa Bay Buccanee	rs 12	7	+5
	Indianapolis Colts	12	7	+5
	Pittsburgh Steelers	13	8	+5
7.	Cleveland Browns	14	10	+4
	Miami Dolphins	13	9	+4
9.	Baltimore Ravens	12	9	+3
10.	Carolina Panthers	11	9	+2
	Atlanta Falcons	9	7	+2

WINNING CLOSE GAMES

The Titans won their first three games of 2020 by a total of six points—a 16-14 victory at Denver followed by a 33-30 win against the Jaguars and a 31-30 win at Minnesota.

In 2019, with **Ryan Tannehill** piloting the offense, they earned a pair of three-point wins: 23-20 over the Los Angeles Chargers (Oct. 20) and 35-32 against the Kansas City Chiefs (Nov. 10).

Their five total wins in games decided by three points or less since the start of 2019 ties them for the second most in the NFL.

Most wins in games decided by three points or less, 2019-2020:

Tea	ım	Wins	
1.	New Orleans Saints	6	
2.	Tennessee Titans	5	
	Houston Texans	5	
	Seattle Seahawks	5	
5.	Detroit Lions	4	
	Buffalo Bills	4	
7.	Arizona Cardinals	3	
	Indianapolis Colts	3	
	Chicago Bears	3	
	Denver Broncos	3	
	San Francisco 49ers	3	
	Baltimore Ravens	3	





TITANS QUARTERBACKS

<u>No.</u>	Name	Ht	Wt	Exp	College
17	Tannehill, Ryan	6-4	217	9	Texas A&M
5	Woodside, Logan	6-1	213	1	Toledo

#17 - QB RYAN TANNEHILL

6-4, 207, 9th Year (2nd with Titans), Texas A&M Click for complete bio

Quarterback Ryan Tannehill is in his ninth NFL season and his second campaign with the Titans in 2020. He received a multi-year contract extension during the 2020 offseason.

In 2019, Tannehill took control as the team's starting quarterback in Week 7 and subsequently led the Titans to the playoffs and an appearance in the

AFC championship game. In his 13 starts, including the regular season and playoffs, the Titans went 9-4.

Tannehill set single-season franchise records and led the NFL with a 117.5 passer rating and a passing average of 9.6 yards per attempt. His passer rating was the fourth-highest figure in NFL history among qualifiers. Additionally, he set a club record and placed third in the NFL with a 70.3 completion percentage.

Tannehill was named AFC Offensive Player of the Month for December 2019 and was named to his first career Pro Bowl. He also won the Associated Press Comeback Player of the Year Award.

Originally a first-round selection (eighth overall) by the Miami Dolphins in the 2012 NFL Draft, Tannehill was acquired by the Titans in a trade with the Dolphins on March 15, 2019. The Titans sent a 2019 seventh-round pick and a 2020 fourth-round selection to Miami in exchange for Tannehill and a 2019 sixth-rounder.

Over his seven seasons in Miami, he started 88 games, threw for 20,434 yards and 123 touchdowns, and rushed for 1,210 yards and six scores. When he left Miami, he ranked second in franchise history behind Chad Pennington in both career completion percentage (62.8) and career passer rating (87.0). He authored 13 game-winning drives for the Dolphins.

During the first four seasons of his career (2012-15), Tannehill's passing yardage total—15,460 yards—was the third highest mark in NFL history, behind only Peyton Manning and Dan Marino. Tannehill's two 4,000-yard passing seasons (2015 and 2014) were the only ones recorded by a Dolphins quarterback other than Marino (six times). The Dolphins reached the playoffs in 2016, breaking an eight-year postseason drought.

A native of Big Spring, Texas, Tannehill attended Texas A&M, where he earned honorable mention All-America honors as a senior. He played both quarterback and wide receiver, passing for 5,450 yards and 42 touchdowns and adding 112 receptions for 1,596 yards and 10 scores.

2020 Notes:

- > At Denver (9/14), opened the season on Monday Night Football with a 97.9 passer rating after completing 29 of 43 passes for 249 yards with two touchdowns and no interceptions. He also rushed for 14 yards on three attempts. He registered his 17th career game-winning drive and his fourth as a member of the Titans. On the team's final drive, which ended with the go-ahead 25-yard field goal by Stephen Gostkowski, Tannehill completed five of seven attempts for 40 yards. His two touchdown passes included a one-yard pass to tight end MyCole Pruitt in the second quarter and a one-yard touchdown toss to tight end Jonnu Smith in the fourth quarter. He extended his streak to 11 consecutive regular season games with at least one touchdown pass and extended his streak to eight consecutive regular season games with at least two touchdown passes. His 43 passing attempts were his most in a game since Sept. 18, 2016 (45 vs. New England).
- > Against Jacksonville (9/20), registered his 100th career start in the regular season and recorded a 145.7 passer rating—the seventh best single-game passer rating in franchise history (minimum 20 attempts)by completing 18 of 24 attempts for 239 yards with four touchdowns and

no interceptions. It was the best passer rating for the club since Marcus Mariota's 149.8 against Green Bay on Nov. 13, 2016. It was Tannehill's second-highest career passer rating in a game with a minimum of 20 attempts, topped only by his 155.3 against the Oakland Raiders on Sept. 23, 2018. He tied his career high with four touchdown passes, becoming the first Titans quarterback with four or more touchdown passes in a game since Mariota's 2016 performance against Green Bay. Tannehill's four touchdown passes against the Jaguars included a 13-yard pass to tight end Jonnu Smith and a nine-yard strike to wide receiver Corey Davis in the first quarter, a four-yard touchdown to Smith in the second quarter, and finally an 18-yard toss to wide receiver Adam Humphries in the third quarter. He registered his 18th career game with three or more touchdown passes and reached 150 career touchdown passes on his third touchdown pass of the day. He extended his career-best streak and set a franchise record with his ninth consecutive regular season game with at least two touchdown passes. Marcus Mariota established the previous team record with eight consecutive games in 2016 with two touchdown passes. He also extended his streak to 12 consecutive regular season games with at least one touchdown pass, the longest streak by a Titans quarterback since Steve McNair set the franchise record from 2001 to 2002 with 23 consecutive games with a touchdown pass. He posted his NFL-high 10th game with at least two touchdown passes and no interceptions since he stepped into the starting lineup for the Titans in Week 7 of 2019, including the regular season and postseason. Tannehill owns 27 such games in his career. He registered his 18th career game-winning drive and his fifth as a member of the Titans.

- > At Minnesota (9/27), completed 23 of 37 passes for 321 yards with one interception. He registered his 20th career 300-yard passing game and his first of 2020. He had three passes of more than 35 yards: a 44-yard completion to Kalif Raymond during the opening series, a 38-yard strike to Corey Davis in the third guarter and a 61-yard bomb to Raymond in the third quarter. He became the first NFL quarterback since Matt Ryan in 2015 with a game-winning drive in each of his team's first three games of a season, logging his 19th career game-winning drive and his sixth as a member of the Titans. He led the offense to eight total scoring drives, including five scoring drives in the second half.
- Against Buffalo (10/13), completed 21 of 28 passes (75.0 percent) for 195 yards with three touchdowns and no interceptions. His passer rating of 129.3 was the ninth-best single-game mark of his career (minimum 20 attempts). He added 42 rushing yards, including a 10-yard rushing touchdown in the second quarter and a 23-yard run for a first down in the fourth quarter. He recorded the second game of his career with at least three passing touchdowns and at least one rushing touchdown, matching what he achieved as a member of the Miami Dolphins against the Denver Broncos on Nov. 23, 2014. His three touchdown passes included a 16-yard pass to A.J. Brown on his first attempt of the game, a four-yard touchdown pass to Jonnu Smith in the third quarter and a seven-yard toss to Smith in the fourth quarter.
- > Against Houston (10/18), completed 30 of 41 passes for 366 yards with four touchdowns and one interception for a passer rating of 122.6. His yardage total was the fifth-highest number of his career and his secondhighest figure in a Titans uniform. His four touchdown passes tied a career high and included a seven-yard pass to tight end Anthony Firkser and a six-yard strike to wide receiver A.J. Brown in the first quarter, a 22-yard touchdown to wide receiver Adam Humphries in the second quarter, and finally a seven-yard toss to Brown in the fourth quarter. He helped lead the Titans back from a late deficit with his second touchdown pass to A.J. Brown with four seconds remaining in the fourth quarter. The extra point tied the score at 36-36. During the game-tying two-minute drive, he completed eight of nine attempts for 76 yards. The Titans' overtime scoring drive registered as his 20th career game-winning drive and his seventh in a Titans uniform. It was his fourth game-winning drive of 2020. He completed his final 10 passes of the game in the fourth quarter and overtime. His 13 touchdown passes through five games tied for the second-highest total in franchise history through the first five games of a season, trailing only George Blanda, who holds the top spot for the franchise with 14 in 1962 and also had 13 in 1966. Tannehill's 364 passing yards ranked 11th for the franchise in its "Titans era" (since 1999). He registered his third career game with three touchdown passes in the first half. He was named FedEx Air Player of the Week for his performance.
- > Against Pittsburgh (10/25), completed 18 of 30 passes for 220 yards with two touchdowns and no interceptions for a passer rating of 104.9. His two touchdown passes included a five-yarder to Corey Davis in the second quarter and a 73-yarder to A.J. Brown in the third quarter. The latter tied for his fourth-longest career pass and his second-longest pass in a Titans uniform. It was his third consecutive game with multiple touchdown passes

12/19-20 vs. Det 12/27 at GB 1/3 at Hou

and his fifth such outing in six contests in 2020. He made his 16th regular season start with the Titans since first appearing in the starting lineup against the Los Angeles Chargers on Oct. 20, 2019. In that span of time, he was 327-of-473 passing (69.1 percent) for 4,188 yards, 37 touchdowns, seven interceptions and a NFL-best passer rating of 116.5. His 116.5 passer rating was the best in NFL history by a player in his first 16 starts with a team (starts only), topping the 111.8 passer rating by Kansas City's Patrick Mahomes in his first 16 starts from 2017-18. He reached 160 career touchdown passes against Pittsburgh.

> At Cincinnati (11/1), completed 18 of 30 passes for 233 yards and two touchdowns with one interception for a passer rating of 92.8. He recorded his fourth consecutive game with at least two touchdown passes and his sixth two-touchdown performance in 2020. His touchdowns included a nineyard pass to A.J. Brown and a 12-yarder to Corey Davis. He matched his career high with two touchdown passes in the fourth quarter, achieving the feat the feat for the second time as a Titans starter. He had four completions



of more than 20 yards, including passes of 27, 24 and 23 yards to Corey Davis and 26 yards to Anthony Firkser. He added a pair of rushing first downs, including a 15-yard run on third-and-five.

Tannehill's 2020	Tannehill's 2020 Game-by-Game Statistics:																			
				Р	assing											Rushing				
Date/Opp W-L	G/S	Att	Cmp	Pct	Yds	Yd/Att	TD	TD%	Int	Int%	Lg	Sack	Lost	Rate	Att	Yds	Avg	Lg	TD	
9/14 at Den W	QB	43	29	67.4	249	5.8	2	4.7	0	0.0	23	1	2	97.9	3	14	4.4	11	0	
9/20 vs. Jax W	QB	24	18	75.0	239	10.0	4	16.7	0	0.0	63	1	8	145.7	4	12	3.0	8	0	
9/27 at Min W	QB	37	23	62.2	321	8.7	0	0.0	1	2.7	61	1	11	78.8	4	9	2.3	10	0	
10/13 vs. Buf W	QB	28	21	75.0	195	7.0	3	10.7	0	0.0	20	0	0	129.3	4	42	10.5	23	1	
10/18 vs. Hou W	QB	41	30	73.2	366	8.9	4	9.8	1	2.4	53	2	26	122.6	0	0	-	-	0	
10/25 vs. Pit L	QB	30	18	60.0	220	7.3	2	6.7	0	0.0	73	2	10	104.9	2	5	2.5	4	0	
11/1 at Cin L	QB	30	18	60.0	233	7.8	2	6.7	1	3.3	27	1	10	92.8	2	20	10.0	15	0	
11/8 vs. Chi																				
11/12 vs. Ind																				
11/22 at Bal																				
11/29 at Ind																				
12/6 vs. Cle																				
12/13 at Jax																				

Tannehill's Career Regular Season Statistics (2012-18 with Miami):

					I	Passing											R	ushing		
Year	G	S	Att	Cmp	Pct	Yds	Yd/Att	TD	TD%	Int	Int%	Lg	Sack	Lost	Rate	Att	Yds	Avg	Lg	TD
2012	16	16	484	282	58.3	3,294	6.8	12	2.5	13	2.7	80	35	234	76.1	49	211	4.3	31	2
2013	16	16	588	355	60.4	3,913	6.7	24	4.1	17	2.9	67	58	399	81.7	40	238	6.0	48	1
2014	16	16	590	392	66.4	4,045	6.9	27	4.6	12	2.0	50	46	337	92.8	56	311	5.6	40	1
2015	16	16	586	363	61.9	4,208	7.2	24	4.1	12	2.0	54	45	420	88.7	32	141	4.4	28	1
2016	13	13	389	261	67.1	2,995	7.7	19	4.9	12	3.1	74	29	216	93.5	39	164	4.2	18	1
2017	0	0						I	njured F	Reserv	/e									
2018	11	11	274	176	64.2	1,979	7.2	17	6.2	9	3.3	75	35	279	92.7	32	145	4.5	20	0
2019	12	10	286	201	70.3	2,742	9.6	22	7.7	6	2.1	91	31	212	117.5	43	185	4.3	25	4
2020	7	7	233	157	67.4	1,823	7.8	17	7.3	3	1.3	73	8	63	109.8	19	102	5.4	23	1
Totals	107	105	3,430	2,187	63.8	24,999	7.3	162	4.7	84	2.4	91	287	2,160	91.1	310	1,497	4.8	48	11

Tannehill's Career Postseason Statistics:

					P	assing											R	ushing		
Year	G	S	Att	Cmp	Pct	Yds	Yd/Att	TD	TD%	Int	Int%	Lg	Sack	Lost	Rate	Att	Yds	Avg	Lg	TD
2016	0	0	0	0	-	0	-	0	-	0	-	-	0	0	-	0	0	-	-	0
2019	3	3	60	36	60.0	369	6.2	5	8.3	1	1.7	45	5	40	98.5	13	35	2.7	9	1
Totals	3	3	60	36	60.0	369	6.2	5	8.3	1	1.7	45	5	40	98.5	13	35	2.7	9	1

Tannehill's Regular Season Single-Game Highs:

Attempts - 58 at N.Y. Jets (11/29/15)

Completions - 35 vs. Minnesota (12/21/14)

Passing Yards - 431 at Arizona (9/30/12)

Touchdown Passes - 4 (Four times, last vs. Houston, 10/18/20)

Long Completion - 91t at Oakland (12/8/19)

Completion Percentage - 79.3 vs. L.A. Chargers (10/20/19)

Passer Rating - 155.3 vs. Oakland (9/23/18)

Rushing Attempts - 8 (Twice, last at N.Y. Jets 9/16/18)

Rushing Yards - 56 at Pittsburgh (12/8/13) Long Rush - 48 at Pittsburgh (12/8/13)

Rushing Touchdowns - 2 vs. Jacksonville (11/24/19)

Tannehill's Playoff Single-Game Highs:

Attempts - 31 at Kansas City (1/19/20)

Completions - 21 at Kansas City (1/19/20)

Passing Yards - 209 at Kansas City (1/19/20)

Touchdown Passes - 2 (Twice, last at Kansas City, 1/19/20)

Long Completion - 45t at Baltimore (1/11/20)

Completion Percentage - 67.7 at Kansas City (1/19/20)

Passer Rating - 108.1 at Kansas City (1/19/20)

Rushing Attempts - 6 at Baltimore (1/11/20)

Rushing Yards - 13 at Baltimore (1/11/20)

Long Rush - 9 at Baltimore (1/11/20)

Rushing Touchdowns - 1 at Baltimore (1/11/20)

2020 NFL PASSING LEADERS

Ryan Tannehill ranks among the 2020 NFL passing leaders in several categories.

Highest passer rating in 2020 (qualifiers only):

Play	ver	Team	Passer Rating			
1.	Russell Wilson	Seattle Seahawks	120.8			
2.	Patrick Mahomes	Kansas City Chiefs	115.0			
3.	Aaron Rodgers	Green Bay Packers	113.0			
4.	Derek Carr	Las Vegas Raiders	110.2			
5.	Ryan Tannehill	Tennessee Titans	109.8			
6.	Deshaun Watson	Houston Texans	108.7			
7.	Drew Brees	New Orleans Saints	106.5			
8.	Justin Herbert	Los Angeles Chargei	rs 104.5			
9.	Tom Brady	Tampa Bay Buccane	ers 102.7			
10.	Josh Allen	Buffalo Bills	102.4			

Highest completion percentage in 2020 (qualifiers only):

Play	/er	Team	Comp. Pct.	
1.	Drew Brees	New Orleans Saints	73.1	
2.	Teddy Bridgewater	Carolina Panthers	71.6	
3.	Russell Wilson	Seattle Seahawks	71.5	
4.	Derek Carr	Las Vegas Raiders	71.1	
5.	Ryan Fitzpatrick	Miami Dolphins	70.1	
6.	Philip Rivers	Indianapolis Colts	69.7	
7.	Deshaun Watson	Houston Texans	69.5	
8.	Dak Prescott	Dallas Cowboys	68.0	
9.	Ben Roethlisberger	Pittsburgh Steelers	67.9	
10.	Ryan Tannehill	Tennessee Titans	67.4	
11.	Justin Herbert	Los Angeles Chargers	67.4	

Most touchdown passes in 2020:

Play	yer	Team	TD Passes	
1.	Russell Wilson	Seattle Seahawks	26	
2.	Patrick Mahomes	Kansas City Chiefs	21	
3.	Aaron Rodgers	Green Bay Packers	20	
4.	Tom Brady	Tampa Bay Buccaneers	s 18	
5.	Ryan Tannehill	Tennessee Titans	17	
6.	Josh Allen	Buffalo Bills	16	
7.	(four tied)		15	

A NEW START

Since Ryan Tannehill's first start with the Titans, which took place Oct. 20, 2019 against the Los Angeles Chargers, he has been one of the NFL's passing leaders in several categories. He leads the NFL in that time period in passer rating.

Highest passer rating since Ryan Tannehill became the Titans starter in Week 7 of 2019 (minimum 224 attempts):

Play	/er	Att	Cmp	Pct	Yds	TD	Int	Rating
1.	Ryan Tannehill	503	345	68.6	4,421	39	8	115.1
2.	Drew Brees	583	431	73.9	4,469	38	5	113.8
3.	Lamar Jackson	396	253	63.9	2,963	37	5	112.4
4.	Patrick Mahomes	538	362	67.3	4,242	33	5	107.6
5.	Russell Wilson	583	387	66.4	4,557	43	11	106.7
6.	Derek Carr	587	410	69.8	4,775	29	7	105.7
7.	Justin Herbert	227	153	67.4	1,820	15	5	104.5
8.	Aaron Rodgers	599	380	63.4	4,360	38	4	103.6
9.	Matthew Stafford	364	232	63.7	3,028	23	8	101.8
10.	Jimmy Garoppolo	470	321	68.3	3,911	27	13	101.3

2019 NFL PASSING LEADERS

Ryan Tannehill led the NFL in 2019 with a 117.5 passer rating and a 9.6-yard passing average. He also placed third in completion percentage (70.3) and second in touchdown percentage (7.7).

Tannehill became the organization's only quarterback other than Steve McNair in 2003 to lead the NFL in passer rating. New Orleans' Drew Brees finished in second place behind Tannehill with a 116.3 passer rating.

Highest passer rating in 2019 (qualifiers only):

Pla	yer	Team	Passer Rating	
1.	Ryan Tannehill	Tennessee Titans	117.5	
2.	Drew Brees	New Orleans Saints	116.3	
3.	Lamar Jackson	Baltimore Ravens	113.3	
4.	Kirk Cousins	Minnesota Vikings	107.4	
5.	Russell Wilson	Seattle Seahawks	106.3	
6.	Matthew Stafford	Detroit Lions	106.0	
7.	Patrick Mahomes	Kansas City Chiefs	105.3	
8.	Jimmy Garoppolo	San Francisco 49ers	102.0	
9.	Derek Carr	Oakland Raiders	100.8	
10.	Dak Prescott	Dallas Cowboys	99.7	

Highest completion percentage in 2019 (qualifiers only):

Play	/er	Team	Comp. Pct.	
1.	Drew Brees	New Orleans Saints	74.3	
2.	Derek Carr	Oakland Raiders	70.4	
3.	Ryan Tannehill	Tennessee Titans	70.3	
4.	Kirk Cousins	Minnesota Vikings	69.1	
	Jimmy Garoppolo	San Francisco 49ers	69.1	
6.	Deshaun Watson	Houston Texans	67.3	
7.	Matt Ryan	Atlanta Falcons	66.2	
8.	Russell Wilson	Seattle Seahawks	66.1	
	Lamar Jackson	Baltimore Ravens	66.1	
10.	Philip Rivers	Los Angeles Chargers	66.0	

Highest passing average in 2019 (yards per attempt; qualifiers only):

Pla	iyer	Team	Yards/Att.	
1.	Ryan Tannehill	Tennessee Titans	9.6	
2.	Matthew Stafford	Detroit Lions	8.6	
3.	Jimmy Garoppolo	San Francisco 49ers	8.4	
4.	Patrick Mahomes	Kansas City Chiefs	8.3	
5.	Dak Prescott	Dallas Cowboys	8.2	
	Jameis Winston	Tampa Bay Buccaneers	8.2	
7.	Kirk Cousins	Minnesota Vikings	8.1	
8.	Russell Wilson	Seattle Seahawks	8.0	
9.	Derek Carr	Oakland Raiders	7.9	
	Drew Brees	New Orleans Saints	7.9	

Highest touchdown percentage in 2019 (qualifiers only):

Pla	yer	Team	TD Pct.	
1.	Lamar Jackson	Baltimore Ravens	9.0	
2.	Ryan Tannehill	Tennessee Titans	7.7	
3.	Drew Brees	New Orleans Saints	7.1	
4.	Matthew Stafford	Detroit Lions	6.5	
5.	Russell Wilson	Seattle Seahawks	6.0	
6.	Kirk Cousins	Minnesota Vikings	5.9	
7.	Jimmy Garoppolo	San Francisco 49ers	5.7	
8.	Patrick Mahomes	Kansas City Chiefs	5.4	
9.	Jameis Winston	Tampa Bay Buccaneers	5.3	
	Deshaun Watson	Houston Texans	5.3	



SINGLE-SEASON FRANCHISE RECORDS

Rvan Tannehill's 2019 regular season totals included 2.742 vards. 22 touchdowns and six interceptions on 201-of-286 passing. His passer rating of 117.5 ranked first in the NFL.

Tannehill set three of the franchise's major single-season passing records. He established new benchmarks for passer rating, completion percentage (70.3) and passing average (9.6).

Steve McNair established the franchise's single-season record with a passer rating of 100.4 in 2003, his MVP season. Marcus Mariota set the completion percentage mark for the club in 2018, completing 68.9 percent of his passes. For passing average (yards per attempt), George Blanda held the team record since 1961, the franchise's second season, when he averaged 9.2 yards per pass.

Single-season passer rating leaders, franchise history:

Pla	yer	Season	Rating	
1.	Ryan Tannehill	2019	117.5	
2.	Steve McNair	2003	100.4	
3.	Warren Moon	1990	96.8	
4.	Marcus Mariota	2016	95.6	
5.	Marcus Mariota	2018	92.3	

Single-season completion percentage leaders, franchise history:

Pla	yer	Season	Comp Pct
1.	Ryan Tannehill	2019	70.3
2.	Marcus Mariota	2018	68.9
3.	Cody Carlson	1992	65.6
4.	Warren Moon	1992	64.7
5.	Ken Stabler	1980	64.1

Single-season passing average leaders (yards per attempt), franchise history:

Pla	yer	Season	Yards/Att	
1.	Ryan Tannehill	2019	9.6	
2.	George Blanda	1961	9.2	
3.	Steve McNair	2003	8.0	
	Warren Moon	1990	8.0	
5.	Warren Moon	1988	7.9	

SEASON GAMES WITH A 130 RATING

Ryan Tannehill registered a total of six single-game passer ratings of 130 or greater in only 10 starts during the 2019 regular season. He tied Seattle's Russell Wilson with the most such performances in 2019 and also tied for the most by any NFL starting quarterback in any season since 1960. Green Bay's Aaron Rodgers (2011) and Dallas' Tony Romo (2014) are the only other quarterbacks to accomplish the feat.

In franchise history, former Oilers quarterback Chris Chandler previously had the most season games with a 130-plus passer rating, with four in 1995.

Most starts by a quarterback with a passer rating of 130.0 or greater, 1960-2019:

Pla	yer	Season	Team	Games
1.	Ryan Tannehill	2019	Tennessee Titans	6
	Russell Wilson	2019	Seattle Seahawks	6
	Tony Romo	2014	Dallas Cowboys	6
	Aaron Rodgers	2011	Green Bay Packers	6
5.	Lamar Jackson	2019	Baltimore Ravens	5
	Kirk Cousins	2019	Minnesota Vikings	5
	Matt Ryan	2016	Atlanta Falcons	5
	Aaron Rodgers	2014	Green Bay Packers	5
	Peyton Manning	2013	Denver Broncos	5
	Steve Young	1993	San Francisco 49ers	5
	Joe Montana	1989	San Francisco 49ers	5

CONSECUTIVE GAMES WITH A 130 RATING

Week 9: Titans vs. Bears

During the 2019 campaign. Rvan Tannehill produced a streak of four consecutive games with a passer rating greater than 130. The run included a 133.9 passer rating against the Kansas City Chiefs (Nov. 10), a 155.8 against the Jacksonville Jaguars (Nov. 24), a 131.2 at the Indianapolis Colts (Dec. 1) and a 140.4 at the Oakland Raiders (Dec. 8).

In franchise history, no quarterback prior to Tannehill had ever produced four consecutive starts with a passer rating of 100 or better (minimum 10 attempts per game). Marcus Mariota (2016) was the most recent of six Titans/Oilers signal callers to do so for three games before Tannehill.

Most consecutive games in a single season with a 100 passer rating, franchise history (minimum 10 attempts each game):

Pla	yer	Dates	Games	
1.	Ryan Tannehill	Nov. 10-Dec. 8, 2019	4	
2.	Marcus Mariota	Nov. 13-Nov. 27, 2016	3	
	Ryan Fitzpatrick	Nov. 10-Nov. 24, 2013	3	
	Steve McNair	Dec. 2-Dec. 16, 2001	3	
	Warren Moon	Oct. 22-Nov. 5, 1989	3	
	Dan Pastorini	Nov. 11-Nov. 22, 1979	3	
	George Blanda	Dec. 3-Dec. 17, 1961	3	

Tannehill joined Russell Wilson (2015) and John Hadl (1973) as the only players in NFL history to register four consecutive games with a minimum of 10 pass attempts and a passer rating of at least 130.

Most consecutive games in a single season with a 130 passer rating, NFL history (minimum 10 attempts each game):

Pla	yer	Team	Dates	Games
1.	Ryan Tannehill	Tennessee	Nov. 10-Dec. 8, 2019	4
	Russell Wilson	Seattle	Nov. 22-Dec. 13, 2015	4
	John Hadl	L.A. Rams	Sept. 16-Oct. 7, 1973	4
4.	(several tied)			3

SINGLE-SEASON NFL LEADERS

Ryan Tannehill established the fourth-highest single-season passer rating in NFL history in 2019. His 117.5 passer rating is surpassed in league annals by only Aaron Rodgers' 122.5 passer rating in 2011, Peyton Manning's 121.1 in 2004 and Nick Foles' 119.2 in 2013.

Meanwhile, his 9.6-yard passing average tied for eighth in NFL annals.

NFL all-time single-season passer rating leaders:

Play	<i>y</i> er	Team	Season	Rating
1.	Aaron Rodgers	Green Bay Packers	2011	122.5
2.	Peyton Manning	Indianapolis Colts	2004	121.1
3.	Nick Foles	Philadelphia Eagles	2013	119.2
4.	Ryan Tannehill	Tennessee Titans	2019	117.5
5.	Tom Brady	New England Patriots	2007	117.2
6.	Matt Ryan	Atlanta Falcons	2016	117.1
7.	Drew Brees	New Orleans Saints	2019	116.3
8.	Drew Brees	New Orleans Saints	2018	115.7
9.	Peyton Manning	Denver Broncos	2013	115.1
10.	Patrick Mahomes	Kansas City Chiefs	2018	113.8

NFL all-time single-season passing average leaders:

Pla	yer	Team	Season	Yds/Att
1.	Sid Luckman	Chicago Bears	1943	10.9
2.	Otto Graham	Cleveland Browns	1953	10.6
3.	Otto Graham	Cleveland Browns	1947	10.2
4.	Norm Van Brocklin	Los Angeles Rams	1954	10.1
5.	Ed Brown	Chicago Bears	1956	9.9
	Kurt Warner	St. Louis Rams	2000	9.9
7.	Otto Graham	Cleveland Browns	1949	9.8
8.	Chris Chandler	Atlanta Falcons	1998	9.6
	Ryan Fitzpatrick	Tampa Bay Buccaneers	2018	9.6
	Ryan Tannehill	Tennessee Titans	2019	9.6



RYAN TANNEHILL'S GAME-WINNING DRIVES

In his NFL career, guarterback Ryan Tannehill has led 20 game-winning drives in the fourth guarter or overtime, including the regular season and postseason. That includes three games in 2019, his first season with the Titans: a 23-20 win against the Los Angeles Chargers in his first start with the team (10/20), a 27-23 victory against the Tampa Bay Buccaneers (10/27) and a 35-32 win against the Kansas City Chiefs (11/10). He has four such performances in 2020—at Denver (9/14), against Jacksonville (9/20), at Minnesota (9/27) and against Houston (10/18).

Per the Elias Sports Bureau, a game-winning drive is defined as when a quarterback's team scores on an offensive possession to put the team ahead (whether tied or from behind) for good in the fourth guarter or overtime.

Ryan Tannehill's game-winning drives:

D-4-/0	Largest 4th	Score, Star		Tannehill's Drive	Drive	Drive	Come Winning Consists Plan	Final
Date/Opp.	Qtr Deficit/Tie	of Drive	Start	Stats (Att-Cmp-Yds, TD, Rushing)	Totals	End	Game-Winning Scoring Play	Score
Dolphins Ca								
11/25/12 at S	ea 14-21	21-21	1:32	4-3-51, 0 TD, 1 rush for 15 yds	7-65-1:32	0:00	D. Carpenter 43-yard FG	24-21
9/22/13 vs. A	tl 20-23	20-23	4:46	12-9-69, 1 TD, 0 rushes	13-75-4:08	0:38	Tannehill 1-yard pass to D. Sims	27-23
12/8/13 at Pit	24-28	24-28	4:31	3-3-25, 1 TD, 0 rushes	4-80-1:38	2:53	Tannehill 12-yard pass to C. Clay	34-28
12/15/13 vs.	NE 17-20	17-20	4:07	8-6-66, 1 TD, 0 rushes	9-60-2:52	1:15	Tannehill 14-yard pass to M. Thigpen	24-20
12/1/14 at NY	/J 6-13	13-13	5:42	5-4-43, 0 TD, 0 rushes	9-57-3:45	1:57	C. Sturgis 26-yard FG	16-13
11/15/15 at P	hi 13-16	13-16	3:09 (3rd Q)	3-3-62, 1 TD, 0 rushes	7-87-3:14	14:55	Tannehill 4-yard pass to J. Landry	20-19
1/3/16 vs. NE	10-10	10-10	9:50	4-4-77, 1 TD, 0 rushes	6-82-2:52	6:58	Tannehill 2-yard pass to J. Cameron	20-10
9/25/16 vs. C	le 24-24	24-24	9:39 (OT)	1-1-32, 0 TD, 0 rushes	3-44-1:13	8:26	J. Ajayi 11-yard run	30-24
10/23/16 vs.	Buf 14-17	14-17	7:45	1-1-18, 0 TD, 0 rushes	6-64-3:49	3:56	D. Williams 12-yard run	28-25
11/20/16 at L	AR 0-10	7-10	2:11	5-5-53, 1 TD, 0 rushes	7-75-1:35	0:36	Tannehill 9-yard pass to D. Parker	14-10
9/23/18 vs. C	ak 14-17	14-17	8:06	0-0-0, 0 TD, 1 rush for 18 yds	2-70-0:48	7:18	A. Wilson end around 52-yard pass to J. Grant	28-20
12/2/18 vs. B	uf 14-17	14-17	12:00	3-3-25, 1 TD, 0 rushes	6-75-3:18	8:42	Tannehill 13-yard pass to K. Stllls	21-17
12/9/18 vs. N	E 28-33	28-33	0:07	1-1-69, 1 TD, 0 rushes	1-69-0:07	0:00	K. Drake 69-yard pass play by R. Tannehill	34-33
Titans Caree	er:							
10/20/19 vs.	LAC 10-10	10-10	5:20 (3rd Q)	8-6-76, 1 TD, 1 rush for 2 yds	14-85-7:09	13:11	Tannehill 5-yard pass to T. Sharpe	23-20
10/27/19 vs.	TB 20-23	20-23	13:49	11-9-85, 1 TD, 0 rushes	12-90-6:54	6:55	Tannehill 8-yard pass to A. Brown	27-23
11/10/19 vs. l	KC 20-29	27-32	1:21	3-2-43, 1 TD, 1 rush for 18 yds	4-61-0:58	14:37	Tannehill 23-yard pass to A. Humphries	35-32
9/14/20 at De	n 13-14	13-14	3:05	7-5-40, 0 TD, 0 rushes	12-83-2:48	0:17	Gostkowski 25-yard FG	16-14
9/20/20 vs. Ja	ax 30-30	30-30	3:29	2-4-10, 0 TD, 0 rushes	8-29-1:53	1:36	Gostkowski 49-yard FG	33-30
9/27/20 at Mi	n 25-30	28-30	3:42	4-5-34, 0 TD, 0 rushes	9-44-1:58	1:44	Gostkowski 55-yard FG	31-30
10/18/20 vs.	Hou 29-36	36-36	10:00 (OT)	2-2-55, 0 TD, 0 rushes	6-82-3:30	6:30	Henry 5-yard run	42-36

2 TD PASSES W/ LESS THAN 2 INTS

To end the 2019 regular season, Ryan Tannehill completed multiple touchdown passes for seven consecutive games, one game shy of Marcus Mariota's 2016 franchise record of eight consecutive games with multiple touchdown passes.

However, Tannehill did establish a franchise benchmark in his final seven contests for most consecutive games with multiple touchdown passes and fewer than two interceptions. Over those seven games, he had two total interceptions—one each on Dec. 8 (at Oakland) and Dec. 15 (vs. Houston)—to go along with 19 touchdown passes and a 129.8 passer

During Mariota's 2016 season, he registered the previous franchisebest streak of four straight games with at least two touchdown passes and fewer than two interceptions.

Most consecutive games in a season in franchise history with multiple touchdown passes and fewer than two interceptions:

Pla	yer	Season	Consec. Games	
1.	Ryan Tannehill	2019	7	
2.	Marcus Mariota	2016	4	
	Warren Moon	1990	4	
4.	Marcus Mariota	2016	3	
	Steve McNair	2001	3	
	Don Trull	1968	3	
	George Blanda	1963	3	

Tannehill's streak was the best in the NFL in 2019. Drew Brees, Kirk Cousins and Jacoby Brissett had runs of four consecutive games with multiple touchdown passes and fewer than two interceptions, tying for second

Most consecutive games in 2019 with multiple touchdown passes and fewer than two interceptions:

Player		Team	Consec. Games
1.	Ryan Tannehill	Tennessee Titans	7
2.	Drew Brees	New Orleans Saints	4
	Kirk Cousins	Minnesota Vikings	4
	Jacoby Brissett	Indianapolis Colts	4
5.	(several tied)		3

TEAM SINGLE-GAME PASSER

On Sept. 20, 2020, Ryan Tannehill recorded a 145.7 passer rating against the Jacksonville Jaguars. It qualified as the seventh best singlegame passer rating in franchise history (minimum 20 attempts). He completed 18 of 24 attempts for 239 yards with four touchdowns and no interceptions. It was Tannehill's second-highest career passer rating in a game with a minimum of 20 attempts, topped only by his 155.3 as a member of the Miami Dolphins against the Raiders on Sept. 23, 2018.

Highest single-game passer ratings in franchise history (min. 20 attempts):

Play	/er	Opp	Date	Att	Cmp	Yds	TD	Int	Rtg
1.	Chris Chandler	at Cin	9/24/95	26	23	352	4	0	158.3
2.	Marcus Mariota	GB	11/13/16	26	19	295	4	0	149.8
3.	Marcus Mariota	Jax	10/27/16	22	18	270	2	0	148.1
4.	Marcus Mariota	at Hou	11/26/18	23	22	303	2	0	147.7
5.	Steve McNair	Hou	10/12/03	27	18	421	3	0	146.8
6.	Warren Moon	at Cle	11/18/90	32	24	322	5	0	146.1
7.	Ryan Tannehill	Jax	9/20/20	24	18	239	4	0	145.7
8.	Warren Moon	Buf	11/26/90	22	16	300	2	0	145.1
9.	Chris Chandler	Den	11/26/95	26	18	280	3	0	143.1
10.	Warren Moon	Mia	10/1/89	23	19	254	2	0	141.7

MOST TD PASSES IN A POSTSEASON

During the 2019 playoffs, Ryan Tannehill completed at least one touchdown pass in all three of the team's games and totaled five touchdown passes. Tannehill tied Warren Moon's 1991 franchise record for the most touchdown passes in a single postseason.

Most touchdown passes in a single postseason, franchise history:

Pla	yer	Season	TD Passes	
1.	Ryan Tannehill	2019	5	
	Warren Moon	1991	5	
3.	Marcus Mariota	2017	4	
	Warren Moon	1992	4	
	Dan Pastorini	1978	4	
6.	Steve McNair	2002	3	
	George Blanda	1960	3	



LEADING VETERAN QBS ON NEW TEAMS

In 2019, **Ryan Tannehill** set a new standard for veteran quarterbacks in their first year with a new team. Tannehill, who was acquired in a trade after seven years with the Miami Dolphins, had a passer rating of 117.5. No quarterback has ever finished with a passer rating that high in his first season with a new team after playing at least one year with another team.

Brett Favre held the distinction until 2019. In 2009, Favre's 107.2 passer rating with the Minnesota Vikings became the best figure in league annals by a veteran in his first campaign with a new club.

Highest passer rating in a veteran's first season with a new team:

Play	yer	Season	New Team	Former Team	Rating
1.	Ryan Tannehill	2019	Tennessee	Miami	117.5
2.	Brett Favre	2009	Minnesota	N.Y. Jets	107.2
3.	Peyton Manning	2012	Denver	Indianapolis	105.8
4.	Vinny Testaverde	1998	N.Y. Jets	Baltimore	101.6
5.	Kirk Cousins	2018	Minnesota	Washington	99.7
6.	Tyrod Taylor	2015	Buffalo	Baltimore	99.4
7.	Sam Bradford	2016	Minnesota	Philadelphia	99.3
8.	Len Dawson	1962	Dallas Texans	Cleveland	98.3
	Case Keenum	2017	Minnesota	L.A. Rams	98.3
10.	Brian Griese	2004	Tampa Bay	Miami	97.5

RYAN TANNEHILL'S STARTING RECORD WHEN ...

Record When Tannehill 2020 2019-20 Season Playoffs Starts at quarterback 5-2 12-5 54-51 2-1 Starts vs. division opponents 2-0 5-1 18-20 0-0 Passes for 300 or more yards 2-0 4-1 10-11 0-0 Completes 1 or more TD passes 4-2 11-5 48-36 2-1 Completes 2 or more TD passes 4-2 11-4 38-16 1-1 Completes 3 or more TD passes 3-0 5-1 16-4 0-0 Starts and passes for no INTs 3-1 8-2 33-17 1-1 Completes 70.0% of his passes 3-0 7-0 26-5 0-0 Has a passer rating of 80.0+ 4-2 11-5 48-25 1-1 Has a passer rating of 90.0+ 4-2 11-4 43-12 1-1 Has a passer rating of 100.0+ 3-1 10-2 28-6 1-1 Sacked 0 times 1-0 3-0 6-3 0-0 Rushes for 1 or more TDs 1-0 2-2 <th></th> <th></th> <th>Tetale</th> <th>Deguler</th> <th>Санаан</th>			Tetale	Deguler	Санаан
Starts at quarterback 5-2 12-5 54-51 2-1 Starts vs. division opponents 2-0 5-1 18-20 0-0 Passes for 300 or more yards 2-0 4-1 10-11 0-0 Completes 1 or more TD passes 4-2 11-5 48-36 2-1 Completes 2 or more TD passes 4-2 11-4 38-16 1-1 Completes 3 or more TD passes 3-0 5-1 16-4 0-0 Starts and passes for no INTs 3-1 8-2 33-17 1-1 Completes 70.0% of his passes 3-0 7-0 26-5 0-0 Has a passer rating of 80.0+ 4-2 11-5 48-25 1-1 Has a passer rating of 90.0+ 4-2 11-4 43-12 1-1 Has a passer rating of 100.0+ 3-1 10-2 28-6 1-1 Sacked 0 times 1-0 3-0 6-3 0-0 Rushes for 1 or more TDs 1-0 2-2 4-6 1-0 Rushes for 2 or more TDs 0-0 1-0			Totals	Regular	Career
Starts vs. division opponents 2-0 5-1 18-20 0-0 Passes for 300 or more yards 2-0 4-1 10-11 0-0 Completes 1 or more TD passes 4-2 11-5 48-36 2-1 Completes 2 or more TD passes 4-2 11-4 38-16 1-1 Completes 3 or more TD passes 3-0 5-1 16-4 0-0 Starts and passes for no INTs 3-1 8-2 33-17 1-1 Completes 70.0% of his passes 3-0 7-0 26-5 0-0 Has a passer rating of 80.0+ 4-2 11-5 48-25 1-1 Has a passer rating of 90.0+ 4-2 11-4 43-12 1-1 Has a passer rating of 100.0+ 3-1 10-2 28-6 1-1 Sacked 0 times 1-0 3-0 6-3 0-0 Rushes for 1 or more TDs 1-0 2-2 4-6 1-0 Rushes for 2 or more TDs 0-0 1-0 1-0 0-0	Record When Tannehill	2020	2019-20	Season	Playoffs
Passes for 300 or more yards 2-0 4-1 10-11 0-0 Completes 1 or more TD passes 4-2 11-5 48-36 2-1 Completes 2 or more TD passes 4-2 11-4 38-16 1-1 Completes 3 or more TD passes 3-0 5-1 16-4 0-0 Starts and passes for no INTs 3-1 8-2 33-17 1-1 Completes 70.0% of his passes 3-0 7-0 26-5 0-0 Has a passer rating of 80.0+ 4-2 11-5 48-25 1-1 Has a passer rating of 90.0+ 4-2 11-4 43-12 1-1 Has a passer rating of 100.0+ 3-1 10-2 28-6 1-1 Sacked 0 times 1-0 3-0 6-3 0-0 Rushes for 1 or more TDs 1-0 2-2 4-6 1-0 Rushes for 2 or more TDs 0-0 1-0 1-0 0-0	Starts at quarterback	5-2	12-5	54-51	2-1
Completes 1 or more TD passes 4-2 11-5 48-36 2-1 Completes 2 or more TD passes 4-2 11-4 38-16 1-1 Completes 3 or more TD passes 3-0 5-1 16-4 0-0 Starts and passes for no INTs 3-1 8-2 33-17 1-1 Completes 70.0% of his passes 3-0 7-0 26-5 0-0 Has a passer rating of 80.0+ 4-2 11-5 48-25 1-1 Has a passer rating of 90.0+ 4-2 11-4 43-12 1-1 Has a passer rating of 100.0+ 3-1 10-2 28-6 1-1 Sacked 0 times 1-0 3-0 6-3 0-0 Rushes for 1 or more TDs 1-0 2-2 4-6 1-0 Rushes for 2 or more TDs 0-0 1-0 1-0 0-0	Starts vs. division opponents	2-0	5-1	18-20	0-0
Completes 2 or more TD passes 4-2 11-4 38-16 1-1 Completes 3 or more TD passes 3-0 5-1 16-4 0-0 Starts and passes for no INTs 3-1 8-2 33-17 1-1 Completes 70.0% of his passes 3-0 7-0 26-5 0-0 Has a passer rating of 80.0+ 4-2 11-5 48-25 1-1 Has a passer rating of 90.0+ 4-2 11-4 43-12 1-1 Has a passer rating of 100.0+ 3-1 10-2 28-6 1-1 Sacked 0 times 1-0 3-0 6-3 0-0 Rushes for 1 or more TDs 1-0 2-2 4-6 1-0 Rushes for 2 or more TDs 0-0 1-0 1-0 0-0	Passes for 300 or more yards	2-0	4-1	10-11	0-0
Completes 3 or more TD passes 3-0 5-1 16-4 0-0 Starts and passes for no INTs 3-1 8-2 33-17 1-1 Completes 70.0% of his passes 3-0 7-0 26-5 0-0 Has a passer rating of 80.0+ 4-2 11-5 48-25 1-1 Has a passer rating of 90.0+ 4-2 11-4 43-12 1-1 Has a passer rating of 100.0+ 3-1 10-2 28-6 1-1 Sacked 0 times 1-0 3-0 6-3 0-0 Rushes for 1 or more TDs 1-0 2-2 4-6 1-0 Rushes for 2 or more TDs 0-0 1-0 1-0 0-0	Completes 1 or more TD passes	4-2	11-5	48-36	2-1
Starts and passes for no INTs 3-1 8-2 33-17 1-1 Completes 70.0% of his passes 3-0 7-0 26-5 0-0 Has a passer rating of 80.0+ 4-2 11-5 48-25 1-1 Has a passer rating of 90.0+ 4-2 11-4 43-12 1-1 Has a passer rating of 100.0+ 3-1 10-2 28-6 1-1 Sacked 0 times 1-0 3-0 6-3 0-0 Rushes for 1 or more TDs 1-0 2-2 4-6 1-0 Rushes for 2 or more TDs 0-0 1-0 1-0 0-0	Completes 2 or more TD passes	4-2	11-4	38-16	1-1
Completes 70.0% of his passes 3-0 7-0 26-5 0-0 Has a passer rating of 80.0+ 4-2 11-5 48-25 1-1 Has a passer rating of 90.0+ 4-2 11-4 43-12 1-1 Has a passer rating of 100.0+ 3-1 10-2 28-6 1-1 Sacked 0 times 1-0 3-0 6-3 0-0 Rushes for 1 or more TDs 1-0 2-2 4-6 1-0 Rushes for 2 or more TDs 0-0 1-0 1-0 0-0	Completes 3 or more TD passes	3-0	5-1	16-4	0-0
Has a passer rating of 80.0+ 4-2 11-5 48-25 1-1 Has a passer rating of 90.0+ 4-2 11-4 43-12 1-1 Has a passer rating of 100.0+ 3-1 10-2 28-6 1-1 Sacked 0 times 1-0 3-0 6-3 0-0 Rushes for 1 or more TDs 1-0 2-2 4-6 1-0 Rushes for 2 or more TDs 0-0 1-0 1-0 0-0	Starts and passes for no INTs	3-1	8-2	33-17	1-1
Has a passer rating of 90.0+ 4-2 11-4 43-12 1-1 Has a passer rating of 100.0+ 3-1 10-2 28-6 1-1 Sacked 0 times 1-0 3-0 6-3 0-0 Rushes for 1 or more TDs 1-0 2-2 4-6 1-0 Rushes for 2 or more TDs 0-0 1-0 1-0 0-0	Completes 70.0% of his passes	3-0	7-0	26-5	0-0
Has a passer rating of 100.0+ 3-1 10-2 28-6 1-1 Sacked 0 times 1-0 3-0 6-3 0-0 Rushes for 1 or more TDs 1-0 2-2 4-6 1-0 Rushes for 2 or more TDs 0-0 1-0 1-0 0-0	Has a passer rating of 80.0+	4-2	11-5	48-25	1-1
Sacked 0 times 1-0 3-0 6-3 0-0 Rushes for 1 or more TDs 1-0 2-2 4-6 1-0 Rushes for 2 or more TDs 0-0 1-0 1-0 0-0	Has a passer rating of 90.0+	4-2	11-4	43-12	1-1
Rushes for 1 or more TDs 1-0 2-2 4-6 1-0 Rushes for 2 or more TDs 0-0 1-0 1-0 0-0	Has a passer rating of 100.0+	3-1	10-2	28-6	1-1
Rushes for 2 or more TDs 0-0 1-0 1-0 0-0	Sacked 0 times	1-0	3-0	6-3	0-0
	Rushes for 1 or more TDs	1-0	2-2	4-6	1-0
Rushes and Passes for 1 TD 1-0 2-2 3-3 1-0	Rushes for 2 or more TDs	0-0	1-0	1-0	0-0
	Rushes and Passes for 1 TD	1-0	2-2	3-3	1-0



BAUGH, MONTANA & TANNEHILL

During the 2019 season, Titans quarterback **Ryan Tannehill** accomplished a statistical feat only reached previously by a pair of Pro Football Hall of Fame quarterbacks.

Tannehill's season statistics included a 70.3 completion percentage and an average of 9.6 yards per passing attempt.

In the history of the NFL, only two previous qualifying passers have enjoyed a season in which they completed at least 70.0 percent of their passes and averaged at least 9.0 yards per attempt: **Sammy Baugh** and **Joe Montana**.

Montana led the San Francisco 49ers to a Super Bowl XXIV title and won the NFL MVP award following a 1989 season in which he completed 70.2 percent of his passes (271 of 386) and averaged 9.1 yards per attempt (3.521 vards).

Baugh directed the Washington Redskins to the NFL Championship game in 1945, while completing 70.3 percent of his passes (128 of 182) and averaging 9.2 yards per attempt (1,669 yards).

Players in NFL history with a completion rate of at least 70.0 percent and a passing average of at least 9.0 yards per attempt (qualifiers only):

Player	Team	Year	Comp %	Yards/Att	
Ryan Tannehill	Tennessee	2019	70.3	9.6	
Joe Montana	San Francisco	1989	70.2	9.1	
Sammy Baugh	Washington	1945	70.3	9.2	

MORE TITANS QUARTERBACKS

5 - QB LOGAN WOODSIDE 6-1, 213, 1st Year, Toledo

Week 9: Titans vs. Bears

- ➤ Logan Woodside was re-signed by the Titans as a free agent on April 8, 2019 after spending three weeks on the Titans practice squad during the 2018 season.
- > He spent the entire 2019 season on the Titans' practice squad/injured list.
- Prior to rejoining the Titans during the 2019 offseason, he had a stint with the Alliance of American Football League's San Antonio Commanders. In seven AAF games, he completed 116-of-201 passes for 1,385 yards and seven touchdowns.
- > Woodside was originally selected by the Cincinnati Bengals in the seventh round (249th overall) of the 2018 NFL Draft.
- ➤ A native of Frankfort, Ky., he established program records at Toledo in passing yards (10,514), touchdowns (93), passing efficiency (162.87) and 300-yard games (17) during a four-year career. His 93 touchdown passes ranks fifth all-time in MAC history.
- ➤ As a senior for the Rockets in 2017, he led the MAC in completion percentage (64.2), passing efficiency (162.2), touchdowns (28), passing yards (3,882), yards per completion (14.7), and yards per attempt (9.45). He was named the MAC Offensive Player of the Year.
- ➤ Woodside attended Franklin County High School (Frankfort, Ky.) where he completed 138-of-212 passes for 2,951 yards and a school-record 41 touchdowns as a senior.



TITANS RUNNING BACKS

No.	Name	Ht	Wt	Exp	College
41	Blasingame, Khari	6-0	233	2	Vanderbilt
32	Evans, Darrynton (IR)	5-10	203	R	Appalachian State
22	Henry, Derrick	6-3	247	5	Alabama
28	McNichols, Jeremy	5-9	205	1	Boise State
20	Perry, Senorise (IR)	6-0	210	6	Louisville

#22 - RB DERRICK HENRY

6-3, 247, 5th Year, Alabama Click for complete bio

Running back Derrick Henry is in his fifth NFL season in 2020. He was selected by the Titans with the 45th overall pick in the second round of the 2016 NFL Draft and received a multi-year contract extension in 2020.



In 2019, Henry was named to his first career Pro Bowl and added second-team Associated Press

All-Pro honors after leading the NFL in rushing in 2019. In 15 games, he totaled 1,540 yards on 303 carries (5.1 avg.), joining Billy Cannon (AFL, 1961), Earl Campbell (1978-80) and Chris Johnson (2009) as the only running backs in franchise history to lead their respective leagues in rushing. Henry's single-season total ranked fourth in franchise annals behind Johnson's 2009 total (2,006) and Campbell's 1979 (1,697) and 1980 (1,934) performances. He was named the FedEx Ground Player of the

With 16 rushing touchdowns in 2019, Henry tied for the NFL lead (Aaron Jones) and finished second in team history (19 by Campbell in 1979). Adding his two receiving touchdowns, his 18 total touchdowns were third in the NFL and tied for second in franchise annals (19 by Campbell in 1979; 18 by Bill Groman in 1961).

Henry's performance late in the 2019 season was instrumental in the team's run to the AFC championship game. Over the final six games of the regular season plus three playoff appearances, Henry registered seven 100-yard games. During a three-game stretch (Dec. 29 at Houston, Jan. 4 at New England and Jan. 11 at Baltimore), he became the first player in NFL history to rush for at least 180 yards in three consecutive regular season and/or postseason games.

Henry authored his first career 1,000-yard season in 2018 and the 28th 1,000-yard rushing season in franchise history, totaling 1,059 yards and 12 touchdowns on 215 carries—all then-career highs.

His 2018 rushing yardage ranked second in the AFC to Joe Mixon's 1,168 yards, and he finished seventh in the NFL. Henry's 12 rushing touchdowns tied James Connor for third place in the NFL behind Todd Gurley (17) and Alvin Kamara (14).

Henry was named AFC Offensive Player of the Month for December 2018. His 625 rushing yards in the month were the most by any NFL player in any month during the season.

Against the Jacksonville Jaguars on Dec. 6, 2018, Henry recorded one of the greatest single games in franchise history in front of a national television audience. He broke Johnson's single-game franchise record (228) with 238 rushing yards, including a 99-yard touchdown run. He joined Tony Dorsett as the only two players in NFL history to rush for a 99-yard score.

In 2017, Henry shared time in the Titans backfield with DeMarco Murray. Henry led the team with 744 rushing yards on 176 carries, and he added 11 receptions for 136 yards and a touchdown. His five rushing touchdowns tied for second on the club.

As a rookie in 2016, Henry played in 15 games with one start, splitting reps in the backfield with Murray. He carried the ball 110 times for 490 yards and five touchdowns and added 137 yards on 13 receptions. Henry became the third rookie for the franchise in the "Titans era" to score at least five touchdowns in a season, joining Vince Young (seven rushing touchdowns in 2006) and Johnson (nine rushing and one receiving in 2008).

The Heisman Trophy winner played three seasons (2013–2015) at the

University of Alabama, where he set numerous school and SEC records while helping his team win a National Championship in 2015. He played in 39 games and totaled 602 carries for 3,591 yards and 42 rushing touchdowns and added 285 yards on 17 career receptions with three receiving scores. During Alabama's victory over Clemson in the 2016 College Football Playoff National Championship, he broke Shaun Alexander's record for most career rushing yards in Alabama history.

In his final collegiate season, Henry rushed for an Alabama and Southeastern Conference record 2,219 yards, which led the nation and ranked fifth in FBS history. He recorded 100-yard rushing games 10 times and had four 200-yard games during the season. His 28 rushing touchdowns were a national best and an SEC record, snapping Tim Tebow and Tre Mason's old mark of 23. In addition to the Heisman, he also won the Doak Walker Award, Walter Camp Award and Maxwell Award, among a multitude of other honors.

Henry is a native of Yulee, Fla.

2020 Notes:

Week 9: Titans vs. Bears

- > At Denver (9/14), rushed for 116 yards on 31 carries on Monday Night Football to notch his 14th career 100-yard rushing game (regular season and playoffs). He extended his streak to 10 consecutive regular season games with at least 80 scrimmage yards. His 31 rushing attempts made up the third-highest total of his career in the regular season.
- > Against Jacksonville (9/20), rushed for 84 yards on 25 carries and became the fifth player in franchise history to reach the 4,000-yard career rushing mark (4,033). He registered his third consecutive regular season game with at least 25 carries, dating back Dec. 29, 2019.
- > At Minnesota (9/27), rushed for 119 yards on 26 carries with two touchdowns, notching his 15th career 100-yard rushing game (regular season and playoffs). He became the fifth player in NFL history to have 25 or more rushing attempts in each of his team's first three games of a season, joining Buffalo's O.J. Simpson (1975), Dallas' Emmitt Smith (1994), Indianapolis' Edgerrin James (2002) and Houston's Arian Foster (2012). Henry passed Lorenzo White (4,079 career rushing yards) for fourth place on the franchise's all-time rushing list. He scored his first touchdown of the season on a one-yard plunge in the third quarter and added another one-yard touchdown run on the following series. He tallied his ninth career regular season game with at least two touchdown runs. It was his 11th career regular season game with at least two total touchdowns. He became the second player in franchise history to record 12 consecutive regular season games with at least 80 scrimmage yards, joining Chris Johnson (12 from 2009 to 2010) as the only Titans/Oilers to do so. Henry added 11 receiving yards on two catches to give him 130 total scrimmage yards, marking his 10th career regular season game with at least 130 scrimmage yards. He became the fourth player in franchise history to hit 40 career rushing touchdowns, joining Earl Campbell (73), Eddie George (64) and Chris Johnson (50).
- Against Buffalo (10/13), rushed for 57 yards and two touchdowns on 19 attempts. It was his 10th career game with at least two rushing touchdowns. He registered a one-yard touchdown run in the second quarter and added a nine-yard score in the fourth quarter. He rushed for two touchdowns in consecutive games for the third time in his career.
- Against Houston (10/18), totaled 22 carries for 212 yards and two touchdowns, recording his third career 200-yard rushing game. It was his second-highest rushing total for a single game (238). His 212 rushing yards were fifth in franchise history and put him in ownership of three of the top six single-game rushing performances in team annals. He scored the game-winning touchdown in overtime on a five-yard run out of the Wildcat formation, registering the second "walk-off" overtime touchdown run in franchise history and the first since Vince Young's 39-yard run to win in overtime at Houston on Dec. 10, 2006. Henry added 52 receiving yards, including a 53-yard reception—the third-longest catch of his career—in overtime, to give him 264 scrimmage yards. The scrimmage yardage total placed fourth in franchise history, and it was the most scrimmage yards by a Titans player in a game since Chris Johnson's 284 on Sept. 20, 2009. Henry's total of 264 scrimmage yards was the most by any NFL player since the New York Giants' Saquon Barkley had 279 at Washington on Dec. 22, 2019. Henry scored on a 94-yard touchdown run in the fourth quarter, tying Chris Johnson for the second-longest run in franchise history behind Henry's own 99-yard touchdown run (Dec. 6, 2018 vs. Jacksonville). Henry became the fifth NFL player to record two career rushing touchdowns of 90 or more yards, joining Bo Jackson, Ahman Green, Chris Johnson and Lamar Miller. Henry joined Miller (two 97-yard touchdown runs) as the only players to ever record multiple touchdown runs of at least 94 yards. With five 70-yard (or longer) career rushing touchdowns, Henry tied Barry Sanders (five) and O.J. Simpson (five) for the third-most in NFL history

TennesseeTitans.com/Media

behind only Chris Johnson (seven) and Adrian Peterson (seven). Henry became the first player in NFL history to record a game with 200-plus rushing yards in three consecutive seasons. He previously accomplished the feat against Jacksonville on Dec. 6, 2018 (238) and at Houston on Dec. 29, 2019 (211). He became the NFL's 15th player since the 1970 AFL-NFL merger to record at least three career 200-yard rushing games and the first to reach the mark since Jay Ajayi had his third 200-yard rushing game in 2016. Henry joined Chris Johnson (Sept. 20, 2009 vs. Houston) as the only NFL players since 1975 with a rushing attempt of at least 90 yards and a reception of at least 50 yards in a game. He notched his 16th career 100yard rushing game, including regular season and playoffs, and his third of 2020. He recorded his third consecutive game with at least two rushing touchdowns, joining Earl Campbell (1980) and Chris Johnson (2009) as the franchise's only players to do so. Henry joined Eddie George (1996-2003) as the franchise's only players to begin their careers with at least five rushing touchdowns in five consecutive seasons. He was named the AFC Offensive Player of the Week and the FedEx Ground Player of the Week for

- > Against Pittsburgh (10/25), totaled 20 rushing attempts for 75 yards and one touchdown. He scored on a one-yard plunge in the fourth quarter, reaching the end zone for the seventh time in 2020. It was his fourth consecutive game with at least one rushing touchdown. Reached 75 rushing yards for the fifth time in 2020 and for the 13th time in his last 15 games.
- > At Cincinnati (11/1), totaled 112 yards and one touchdown on 18 rushing attempts, notching his fourth 100-yard rushing game of 2020 and his 17th career 100-yard rushing game (including regular season and playoff games). He scored his eighth rushing touchdown of the campaign on a three-yard run in the second quarter. On the scoring drive, he carried the ball seven times for 46 yards. It was his fifth consecutive game with at least one rushing touchdown. It marks the fifth such streak in franchise history, matching a feat he achieved in 2019 to tie Earl Campbell (1979) and DeMarco Murray (2016) for the second-longest streak in team annals.

Henry's Career Regular Season Statistics:

Year	GP	GS	Att	Yds	Avg	Lg	TD	Rec	Yds	Avg	Lg	TD
2016	15	2	110	490	4.5	22	5	13	137	10.5	29	0
2017	16	2	176	744	4.2	75t	5	11	136	12.4	66t	1
2018	16	12	215	1,059	4.9	99t	12	15	99	6.6	21	0
2019	15	15	303	1,540	5.1	74t	16	18	206	11.4	75t	2
2020	7	7	161	775	4.8	94t	8	10	81	8.1	53	0
Totals	69	38	965	4,608	4.8	99t	46	67	659	9.8	75t	3

Henry's Career Postseason Statistics:

Totals	5	5	118	630	5.3	66	3	10	77	7.7	29	0
2019	3	3	83	446	5.4	66	2	5	21	4.2	22	0
2017	2	2	35	184	5.3	35t	1	5	56	11.2	29	0
Year	GP	GS	Att	Yds	Avg	Lg	TD	Rec	Yds	Avg	Lg	TD

Henry's Regular Season Single-Game Highs:

Rushing Attempts - 33 at N.Y. Giants (12/16/18)

Rushing Yards - 238 vs. Jacksonville (12/6/18)

Long Rush - 99t vs. Jacksonville (12/6/18)

Rushing Touchdowns - 4 vs. Jacksonville (12/6/18)

Receptions - 4 vs. Jacksonville (10/27/16)

Receiving Yards - 75 at Cleveland (9/8/19)

Long Reception - 75t at Cleveland (9/8/19)

Receiving Touchdowns - 1 (Three times, last at Carolina, 11/3/19)

Henry's Playoff Single-Game Highs:

Rushing Attempts - 34 at New England (1/4/20)

Rushing Yards - 195 at Baltimore (1/11/20)

Long Rush - 66 at Baltimore (1/11/20)

Rushing Touchdowns - 1 (Three times, last at Kansas City, 1/19/20)

Receptions - 3 at New England (1/13/18)

Receiving Yards - 35 at Kansas City (1/6/18)

Long Reception - 29 at Kansas City (1/6/18)

Receiving Touchdowns - (none)

2020 NFL RUSHING LEADERS

Titans running back Derrick Henry is currently in the lead for the NFL's 2020 rushing title.

NFL rushing leaders in 2020:

Play	/er	Team	Rushing Yards
1.	Derrick Henry	Tennessee Titans	775
2.	Dalvin Cook	Minnesota Vikings	652
3.	Clyde Edwards-Helaire	Kansas City Chiefs	572
4.	Todd Gurley	Atlanta Falcons	531
5.	Kareem Hunt	Cleveland Browns	529
6.	Josh Jacobs	Las Vegas Raiders	522
7.	Ezekiel Elliott	Dallas Cowboys	521
8.	Kenyan Drake	Arizona Cardinals	512
9.	Ronald Jones	Tampa Bay Buccane	ers 506
10.	James Conner	Pittsburgh Steelers	498

2019 NFL RUSHING LEADERS

Titans running back Derrick Henry claimed the NFL's 2019 rushing title with 1,540 yards on 303 carries (5.1 avg.). The next-closest finisher was Cleveland's Nick Chubb, who had 1,494 rushing yards.

Henry joined Billy Cannon (AFL, 1961), Earl Campbell (1978-80) and Chris Johnson (2009) as the only running backs in franchise history to lead their respective leagues in rushing.

NFL rushing leaders in 2019:

Pla	yer	Team	Rushing Yards
1.	Derrick Henry	Tennessee Titans	1,540
2.	Nick Chubb	Cleveland Browns	1,494
3.	Christian McCaffrey	Carolina Panthers	1,387
4.	Ezekiel Elliott	Dallas Cowboys	1,357
5.	Chris Carson	Seattle Seahawks	1,230
6.	Lamar Jackson	Baltimore Ravens	1,206
7.	Leonard Fournette	Jacksonville Jaguars	1,152
8.	Josh Jacobs	Oakland Raiders	1,150
9.	Joe Mixon	Cincinnati Bengals	1,137
10.	Dalvin Cook	Minnesota Vikings	1,135

SINGLE-SEASON FRANCHISE RUSHING LEADERS

Derrick Henry led the NFL with 1,540 yards on 303 rushing attempts in 2019 (5.1 avg.). In franchise history, his rushing yardage total ranks fourth for a single season. Only Chris Johnson (2,006 rushing yards in 2009) and Earl Campbell (1,934 in 1980; 1,697 in 1979) have rushed for more yards than Henry for the organization in a season.

Most rushing yards in a season, franchise history:

Play	ver	Season	Att	Yds	Avq	Long	TD
1.	Chris Johnson	2009	358	2,006	5.6	91	14
2.	Earl Campbell	1980	373	1,934	5.2	55	13
3.	Earl Campbell	1979	368	1,697	4.6	61	19
4.	Derrick Henry	2019	303	1,540	5.1	74	16
5.	Eddie George	2000	403	1,509	3.7	35	14
6.	Earl Campbell	1978	302	1,450	4.8	81	13
7.	Eddie George	1997	357	1,399	3.9	30	6
8.	Earl Campbell	1981	361	1,376	3.8	43	10
9.	Eddie George	1996	335	1,368	4.1	76	8
10.	Chris Johnson	2010	316	1,364	4.3	76	11

FRANCHISE ALL-TIME RUSHING LEADERS

On Sept. 27, 2020, Titans running back Derrick Henry passed Lorenzo White (4,079 career rushing yards) for fourth place on the franchise's all-time rushing list. Henry trails only Eddie George (10,009), Earl Campbell (8,574) and Chris Johnson (7,965) on the list.

Franchise all-time rushing leaders:

Play	/er	Seasons	Rushing Yards
1.	Eddie George	1996-2003	10,009
2.	Earl Campbell	1978-1984	8,574
3.	Chris Johnson	2008-2013	7,965
4.	Derrick Henry	2016-2020	4,608
5.	Lorenzo White	1988-1994	4,079
6.	Hoyle Granger	1966-1970,1972	3,514
7.	Steve McNair (QB)	1995-2005	3,439
8.	Mike Rozier	1985-1990	3,426
9.	Charles Tolar	1960-1966	3,277
10.	Ronnie Coleman	1974-1981	2.769

300 CARRIES/15 TOUCHDOWNS/5.0 AVG

Derrick Henry won the NFL's rushing title with 303 carries for 1,540 yards and 16 touchdowns in 2019.

He became the first player in franchise history and the ninth player in NFL history to produce a season with a minimum of 300 rushing attempts, a rushing average of at least 5.0 yards per carry and a minimum of 15 rushing touchdowns. The other players on the list are **O.J. Simpson** (1975), Terrell Davis (1998), Priest Holmes (2002), Ahman Green (2003), Larry Johnson (2005), Shaun Alexander (2005), LaDainian Tomlinson (2016) and Ezekiel Elliott (2016).

Players in NFL history with a minimum of 300 rushing attempts, 15 rushing touchdowns and a 5.0 rushing average in a single season:

Player	Team	Season	Att	Yards	Avg	TD
Derrick Henry	Tennessee	2019	303	1,540	5.1	16
Ezekiel Elliott	Dallas	2016	322	1,631	5.1	15
LaDainian Tomlinson	San Diego	2006	348	1,815	5.2	28
Shaun Alexander	Seattle	2005	370	1,880	5.1	27
Larry Johnson	Kansas City	2005	336	1,750	5.2	20
Ahman Green	Green Bay	2003	355	1,883	5.3	15
Priest Holmes	Kansas City	2002	313	1,615	5.2	21
Terrell Davis	Denver	1998	392	2,008	5.1	21
O.J. Simpson	Buffalo	1975	329	1,817	5.5	16

SINGLE-SEASON RUSHING TDS, TEAM HISTORY

Derrick Henry's 16 rushing touchdowns in 2019 gave him the secondhighest single-season total in team history. Only Earl Campbell—with 19 rushing touchdowns in 1979—had more.

Most rushing touchdowns in a season, franchise history:

Pla	yer	Season	Rushing TDs
1.	Earl Campbell	1979	19
2.	Derrick Henry	2019	16
3.	LenDale White	2008	15
4.	Eddie George	2000	14
	Chris Johnson	2009	14
6.	Earl Campbell	1978	13
	Earl Campbell	1980	13
8.	Derrick Henry	2018	12
	Earl Campbell	1983	12
	Eddie George	2002	12

2019 TOUCHDOWN LEADERS

Titans running back Derrick Henry tied Green Bay's Aaron Jones for the NFL lead with 16 rushing touchdowns in 2019.

Additionally, Henry ranked third in the NFL with 18 total touchdowns behind Carolina's Christian McCaffrey and Jones, who each scored 19 total touchdowns

NFL leaders in rushing touchdowns in 2019:

Week 9: Titans vs. Bears

Pla	yer	Team	Rushing TDs
1.	Derrick Henry	Tennessee Titans	16
	Aaron Jones	Green Bay Packers	16
3.	Christian McCaffrey	Carolina Panthers	15
4.	Dalvin Cook	Minnesota Vikings	13
5.	Todd Gurley	Los Angeles Rams	12
	Ezekiel Elliott	Dallas Cowboys	12
7.	Mark Ingram	Baltimore Ravens	10
8.	Josh Allen	Buffalo Bills	9
9.	(five tied)		8

NFL leaders in total touchdowns in 2019:

Play	yer	Team	Total TDs
1.	Christian McCaffrey	Carolina Panthers	19
	Aaron Jones	Green Bay Packers	19
3.	Derrick Henry	Tennessee Titans	18
4.	Mark Ingram	Baltimore Ravens	15
5.	Ezekiel Elliott	Dallas Cowboys	14
	Todd Gurley	Los Angeles Rams	14
7.	Dalvin Cook	Minnesota Vikings	13
8.	Kenny Golladay	Detroit Lions	11
	Austin Ekeler	Los Angeles Chargers	11
10.	(three tied)		10

ACTIVE RUSHING AVERAGE LEADERS

In passing 750 career rushing attempts on Dec. 8, 2019, Derrick Henry reached the minimum number of carries to qualify for franchise and NFL career rushing average records.

Among all active NFL running backs, Henry is at the top in career rushing average.

Best career rushing average (yards per carry) among all active NFL running backs (minimum 750 career attempts):

Play	/er	Rushing Average	
1.	Derrick Henry	4.78	
2.	Adrian Peterson	4.66	
3.	Mark Ingram	4.61	
4.	Ezekiel Elliott	4.55	
5.	LeSean McCoy	4.51	
6.	Frank Gore	4.30	
7.	Jordan Howard	4.27	
8.	Todd Gurley	4.22	
9.	Le'Veon Bell	4.15	
10.	Latavius Murray	4.14	

RUSHING YARDS SINCE WEEK 14 OF 2018

Since Dec. 6, 2018, when Derrick Henry set the franchise record with 238 rushing yards in a game, he has been the NFL's rushing leader. He has more rushing yards than any other player since that time.

NFL rushing yards leaders since Week 14 of 2018:

Play	yer	Rushing Yards	
1.	Derrick Henry	2,900	
2.	Ezekiel Elliott	2,163	
3.	Nick Chubb	2,131	
4.	Dalvin Cook	2,090	
5.	Chris Carson	2,000	
6.	Joe Mixon	1,978	
7.	Lamar Jackson	1,908	
8.	Christian McCaffrey	1,778	
9.	Josh Jacobs	1,672	
10.	Aaron Jones	1,559	

GAME PREVIEW

TennesseeTitans.com/Media

RUSHING TDS OF 50+ YARDS

Since he entered the NFL as a second-round draft pick in 2016, **Derrick Henry** has had a league-high eight touchdown runs of at least 50 yards, including three such runs in 2019 and one in 2020.

Chris Johnson (11) and DeMarco Murray (two) are the only other Tennessee players in the "Titans era" (1999–present) with more than one total rushing touchdown of at least 50 yards.

Most rushing touchdowns of 50 yards or more from 2016-2020:

Pla	yer	Rushing TDs	
1.	Derrick Henry	8	
2.	Saquon Barkley	6	
3.	Kenyan Drake	4	
4.	Nick Chubb	3	
	Isaiah Crowell	3	
	Christian McCaffrey	3	
7.	(several tied)	2	

65+ YARD SCRIMMAGE TOUCHDOWNS

Since the beginning of the 2017 campaign, **Derrick Henry** has scored eight total touchdowns—six rushing and two receiving—that have gone for 65 yards or more. He leads the NFL in that time period.

Most scrimmage touchdowns of 65-plus yards, 2017-20:

65+ Yard Scrimmage

Dia	ver	Touchdowns	
FIA		Touchdowns	
1.	Derrick Henry	8	
2.	Tyreek Hill	5	
3.	Robby Anderson	4	
	Saquon Barkley	4	
	Kenyan Drake	4	
	JuJu Smith-Schuster	4	
7.	A.J. Brown	3	
	Amari Cooper	3	
	Kareem Hunt	3	
	Christian Kirk	3	
	Tyrell Williams	3	

Derrick Henry's career scrimmage touchdowns of 65-plus yards:

Date	Opponent	Rush/Rec	Yards	
Dec. 6, 2018	Jacksonville	Rushing	99	
Oct. 18, 2020	Houston	Rushing	94	
Sept. 9, 2019	at Cleveland	Receiving	75	
Nov. 24, 2019	Jacksonville	Rushing	74	
Dec. 3, 2017	Houston	Rushing	75	
Oct. 16, 2017	Indianapolis	Rushing	72	
Nov. 10, 2019	Kansas City	Rushing	68	
Dec. 31, 2017	Jacksonville	Receiving	66	



HENRY'S CAREER 100-YARD RUSHING GAMES

Date	Opp	No.	Yds.	Avg.	Lg	<u>ID</u>
12/6/18	Jacksonville	17	238	14.0	99t	4
10/18/20	Houston	22	212	9.6	94t	2
12/29/19	at Houston	32	211	6.6	53t	3
1/11/20	at Baltimore*	30	195	6.5	66	0
11/10/19	Kansas City	23	188	8.2	68t	2
1/4/20	at New England*	34	182	5.4	29	1
12/16/18	at N.Y. Giants	33	170	5.2	22	2
11/24/19	Jacksonville	19	159	8.4	74t	2
1/6/18	at Kansas City*	23	156	6.8	35t	1
12/1/19	at Indianapolis	26	149	5.7	34	1
10/16/17	Indianapolis	19	131	6.9	72t	1
9/27/20	at Minnesota	26	119	4.6	16	2
9/14/20	at Denver	31	116	3.7	13	0
11/1/20	at Cincinnati	18	112	6.2	21	1
12/3/17	Houston	11	109	9.9	75t	1
12/8/19	at Oakland	18	103	5.7	24	2
9/29/19	at Atlanta	27	100	3.7	16	0

* Playoffs

Week 9: Titans vs. Bears

RUSHING IN THE FOURTH OUARTER

Since 2017, running back **Derrick Henry** has accumulated more rushing yards in the fourth quarter than any other NFL running back.

In 2019, 328 of Henry's 1,540 rushing yards came in the fourth quarter, which ranked third in the NFL.

In 2017, Henry accumulated 390 of his 744 rushing yards in the fourth quarter. The only player with more rushing yards in the fourth quarter that season was Kansas City's league-leading rusher, **Kareem Hunt**.

Most fourth-quarter rushing yards from 2017-2020:

Play	/er	Att	Yds	Avg	Lg	TD
1.	Derrick Henry	242	1,273	5.26	94	11
2.	Todd Gurley	222	977	4.40	36	11
3.	Ezekiel Elliott	220	923	4.20	27	10
4.	Kareem Hunt	195	912	4.68	69	7
5.	Joe Mixon	185	746	4.03	51	7
6.	Alvin Kamara	158	739	4.68	49	8
7.	Nick Chubb	119	724	6.08	88	7
8.	Leonard Fournette	142	722	5.08	90	5
9.	Kenyan Drake	144	713	4.95	69	7
10.	Melvin Gordon	159	705	4.43	43	4

FIVE CONSEC. TEAM GAMES WITH RUSHING TD

Derrick Henry has a streak of at least one rushing touchdown in five consecutive team games. It is his second such streak in as many seasons and ties for the longest such streak in franchise history. **DeMarco Murray** (2016) and **Earl Campbell** (twice—1979 and 1983) are the only other franchise players with five consecutive team games with a rushing touchdown.

Most consecutive team games with a rushing touchdown, franchise history:

			Consec. Team Games
Pla	yer	Season	with a Rushing TD
1.	Derrick Henry	2020	5
	Derrick Henry	2019	5
	DeMarco Murray	2016	5
	Earl Campbell	1983	5
	Earl Campbell	1979	5
6.	Derrick Henry	2018	4
	LenDale White	2008	4
	Eddie George	2000	4
	Gary Brown	1993	4
	Alonzo Highsmith	1989	4
	Earl Campbell	1981	4
	Earl Campbell	1979	4

Page 43 of 108

3 CONSEC. GAMES W/ 200 SCRIMMAGE YDS

From the final week of the 2019 regular season (Dec. 29 at Houston) through the Titans' first two playoff games (Jan. 4 at New England and Jan. 11 at Baltimore), Derrick Henry became the first player in NFL history to rush for at least 180 yards in three consecutive regular season or postseason games.

He also became only the third player since the 1970 NFL-AFL merger to have 200 scrimmage yards in three consecutive games. The other two players to accomplish the feat were Chicago Bears running back Walter Payton (1977) and Pittsburgh Steelers running back Le'Veon Bell (2014).

During the 2019 regular season and playoffs, Henry and Carolina Panthers running back Christian McCaffrey (two) were the only two players with multiple 200-yard scrimmage games. Together they accounted for five of the 14 such individual performances.

Most consecutive games with at least 200 scrimmage yards in the regular season and/or postseason, 1970-present:

Player		Team	Dates	Games
1.	Derrick Henry	Tennessee	Dec. 29, 2019-Jan. 11, 2020	3
	Le'Veon Bell	Pittsburgh	Nov. 17-Dec. 7, 2014	3
	Walter Payton	Chicago	Nov. 13-Nov. 24, 1977	3
4.	(several tied)	•		2

RUSHING YARDS IN A TITANS PLAYOFF GAME

On Jan. 4, 2020, Derrick Henry rushed for 182 yards and one touchdown on 34 attempts in a wild card playoff victory at New England. In doing so, he set a new franchise single-game postseason record for rushing yards in a game, surpassing Eddie George's 162 yards at Indianapolis on Jan. 16, 2000.

One week later, on Jan. 11, 2020, Henry broke his own record, going for 195 rushing yards on 30 carries at Baltimore.

Henry now owns two of the top three rushing games in franchise postseason history.

Most single-game rushing yards in franchise postseason history:

Player		Date	Opp	Att	Yds	Avg	TD
1.	Derrick Henry	1/11/20	at Bal	30	195	6.5	0
2.	Derrick Henry	1/4/20	at NE	34	182	5.4	1
3.	Eddie George	1/16/00	at Ind	26	162	6.2	1
4.	Derrick Henry	1/6/18	at KC	23	156	6.8	1
5.	Earl Campbell	12/31/78	at NE	27	118	4.4	1
6.	Eddie George	1/8/00	Buf	29	106	3.7	0
7.	Eddie George	1/30/00	StL (SB)	28	95	3.4	2

SCRIMMAGE YARDS IN A TITANS PLAYOFF GAME

Derrick Henry's 182 rushing yards and 22 receiving yards in the team's wild card playoff victory at New England on Jan. 4, 2020 gave him a franchise-record 204 scrimmage yards.

Henry broke his own record of 191 scrimmage yards in a wild card playoff contest at Kansas City on Jan. 6, 2018 (156 rushing, 35 receiving).

On Jan. 11, 2020, one week after establishing the current record, Henry had 202 scrimmage yards (195 rushing, seven receiving) at Baltimore, giving him the three biggest scrimmage yards totals in franchise postseason history.

Prior to Henry, the organization record stood for 57 years. It was set on Jan. 1, 1961, when Billy Cannon had 178 scrimmage yards against the Los Angeles Chargers.

Most single-game scrimmage yards in franchise postseason history:

Duch

				Nusii	rec	SCHIII	
Pla	yer	Date	Opp	Yards	Yards	Yards	
1.	Derrick Henry	1/4/20	at NE	182	22	204	
2.	Derrick Henry	1/11/20	at Bal	195	7	202	
3.	Derrick Henry	1/6/18	at KC	156	35	191	
4.	Billy Cannon	1/1/61	LAC	50	128	178	
5.	Eddie George	1/16/00	at Ind	162	14	176	
6.	Eddie George	1/7/01	Bal	91	52	143	
7.	Ernest Givins	12/31/89	at Pit	0	136	136	

RUSHING YARDS IN A SINGLE POSTSEASON

Derrick Henry accumulated 446 rushing yards during the 2019 playoffs. He had 182 yards on 34 carries in the wild card round at New England, followed by 195 yards on 30 attempts in the divisional round at Baltimore. In the AFC championship game, he had 69 yards on 19 rushing attempts

Henry's average of 148.7 rushing yards per game ranked fourth in NFL history for players with at least two games played. Only a trio of Pro Football Hall of Fame members-Denver Broncos running back Terrell Davis (156.0 in 1998), Los Angeles Raiders running back Marcus Allen (155.3 in 1983) and Washington Redskins running back John Riggins (152.5 in 1982) have averaged more rushing yards in a single postseason

In Titans/Oilers history, Eddie George established the previous record for average rushing yards in a single postseason during the 1999 playoffs. In four games, George carried the ball 108 times for 449 yards, or an average of 112.3 yards per contest.

Most rushing yards per game in a single NFL postseason (minimum two games):

					Rusn	Per	
Play	/er	Team	Season	Games	Yards	Game	
1.	Terrell Davis	Denver	1998	3	468	156.0	
2.	Marcus Allen	L.A. Raiders	1983	3	466	155.3	
3.	John Riggins	Washington	1982	4	610	152.5	
4.	Derrick Henry	Tennessee	2019	3	446	148.7	
5.	Eric Dickerson	L.A. Rams	1985	2	294	147.0	
6.	Terrell Davis	Denver	1997	4	581	145.3	
7.	Arian Foster	Houston	2011	2	285	142.5	
8.	Thurman Thomas	Buffalo	1990	3	390	130.0	
9.	Brian Westbrook	Philadelphia	2006	2	257	128.5	
10.	Fred Taylor	Jacksonville	1998	2	248	124.0	

George's 449 yards during the team's run to Super Bowl XXXIV also established the franchise benchmark for most total rushing yards in a single postseason. Henry came within three yards of the mark in one fewer game.

Most rushing yards in a single postseason, franchise history:

Player		Season	Games	Rush Yards	
1.	Eddie George	1999	4	449	
2.	Derrick Henry	2019	3	446	
3.	Earl Campbell	1978	3	264	
4.	Steve McNair	1999	4	209	
5.	Derrick Henry	2017	2	184	

Henry's 2019 playoff rushing yardage total ranked sixth in NFL history. It was the most by any NFL player since George's 1999 postseason.

Most total rushing yards in a single NFL postseason.

IVIOS	Most total rushing yards in a single Ni E postseason.									
					Rush					
Play	/er	Team	Season	Games	Yards					
1.	John Riggins	Washington	1982	4	610					
2.	Terrell Davis	Denver	1997	4	581					
3.	Terrell Davis	Denver	1998	3	468					
4.	Marcus Allen	L.A. Raiders	1983	3	466					
5.	Eddie George	Tennessee	1999	4	449					
6.	Derrick Henry	Tennessee	2019	3	446					
7.	Thurman Thomas	Buffalo	1990	3	390					
8.	Natrone Means	Jacksonville	1996	3	358					
9.	Le'Veon Bell	Pittsburgh	2016	3	357					
10.	Freeman McNeil	N.Y. Jets	1982	3	349					



FRANCHISE PLAYOFF RUSHING LEADERS

By improving his career playoff totals to 630 rushing yards on 118 attempts, **Derrick Henry** vaulted up the franchise's all-time postseason rushing list in 2019.

On Jan. 11, 2020, he passed **Earl Campbell** (420 career postseason rushing yards) for second place on the list, and he now trails only **Eddie George** (776).

Franchise career postseason rushing leaders:

Play	yer	Games	Att	Yards	Avg	TD	
1.	Eddie George	9	206	776	3.8	5	
2.	Derrick Henry	5	118	630	5.3	3	
3.	Earl Campbell	6	135	420	3.1	4	
4.	Steve McNair	9	54	349	6.5	6	
5.	Lorenzo White	7	76	264	3.5	1	

2018-20 RUSHING TOUCHDOWN LEADERS

Since **Derrick Henry** became the team's primary ball carrier in 2018, his 36 rushing touchdowns are second only to **Todd Gurley's** total for the most in the NFL.

NFL leaders in rushing touchdowns from 2018 to 2020:

Player		Rushing Touchdowns	
1.	Todd Gurley	37	
2.	Derrick Henry	36	
3.	Aaron Jones	29	
4.	Christian McCaffrey	26	
5.	Dalvin Cook	25	
6.	Ezekiel Elliott	23	
	Alvin Kamara	23	
8.	Melvin Gordon	22	
9.	James Conner	21	
	Josh Allen	21	

2018 NFL RUSHING LEADERS

Derrick Henry recorded 215 carries in 2018 for 1,059 yards. He ranked second in the AFC in rushing yardage behind Cincinnati's **Joe Mixon** (1,168) and ranked seventh overall in the NFL.

NFL rushing leaders in 2018 (rushing yards):

Play	er	Team	Rushing Yards
1.	Ezekiel Elliott	Dallas Cowboys	1,434
2.	Saquon Barkley	New York Giants	1,307
3.	Todd Gurley	Los Angeles Rams	1,251
4.	Joe Mixon	Cincinnati Bengals	1,168
5.	Chris Carson	Seattle Seahawks	1,151
6.	Christian McCaffrey	Carolina Panthers	1,098
7.	Derrick Henry	Tennessee Titans	1,059
8.	Adrian Peterson	Washington Redskins	1,042
9.	Phillip Lindsay	Denver Broncos	1,037
10.	Nick Chubb	Cleveland Browns	996

2018 RUSHING TOUCHDOWN LEADERS

Derrick Henry's scored a career-high 12 rushing touchdowns in 2018. He tied for the third-highest rushing touchdown total in the NFL.

Henry became the first Titans player with 12 rushing touchdowns in a season since **Chris Johnson** had 14 rushing touchdowns in 2009.

Most rushing touchdowns in 2018:

Week 9: Titans vs. Bears

Player		Team	Rushing TDs
1.	Todd Gurley	Los Angeles Rams	17
2.	Alvin Kamara	New Orleans Saints	14
3.	Derrick Henry	Tennessee Titans	12
4.	James Conner	Pittsburgh Steelers	12
5.	Saquon Barkley	New York Giants	11
6.	Melvin Gordon	Los Angeles Chargers	10
7.	Phillip Lindsay	Denver Broncos	9
8.	Chris Carson	Seattle Seahawks	9
9.	Marlon Mack	Indianapolis Colts	9
10.	Jordan Howard	Chicago Bears	9

DECEMBER TO REMEMBER

In five games in the month of December 2018, **Derrick Henry's** rushing totals included 97 carries for 625 yards and eight touchdowns. His 625 yards were the most by any NFL player in any calendar month in 2018.

Additionally, Henry authored one of only four calendar months for the franchise since 1970 in which a player rushed for at least 600 yards. **Chris Johnson** (800 rushing yards in November 2009) and **Earl Campbell** (633 in October 1980; 662 in November 1980) were the organization's only other players to accomplish the feat in that timespan.

Henry's December rushing totals included 40 yards against the New York Jets (Dec. 2), a franchise-record 238 yards against the Jacksonville Jaguars (Dec. 6), 170 yards at the New York Giants (Dec. 16), 84 yards against the Washington Redskins (Dec. 22) and 93 yards against the Indianapolis Colts (Dec. 30).

For his efforts, Henry was named AFC Offensive Player of the Month.

Titans/Oilers with 500 rushing yards in any calendar month from 1970-2019 (includes playoffs):

Pla	yer	Season	Month	Rushing Yards
1.	Chris Johnson	2009	November	800
2.	Earl Campbell	1980	November	662
3.	Earl Campbell	1980	October	633
4.	Derrick Henry	2018	December	625
5.	Earl Campbell	1979	September	569
6.	Derrick Henry	2019	December	549
7.	Eddie George	2000	October	548
8.	Earl Campbell	1979	November	534
9.	DeMarco Murray	2016	October	511
10.	Earl Campbell	1981	October	510

RUSHING YARDS IN A TWO-GAME SPAN

Following a franchise-record 238 rushing yards against the Jackson-ville Jaguars on Dec. 6, 2018, **Derrick Henry** then totaled 170 rushing yards at the New York Giants on Dec. 16 to give him a franchise record of 408 rushing yards in a two-game span.

The previous record of 405 rushing yards in two games was set by **Earl Campbell** in 1980, when Campbell posted 203 yards against Tampa Bay (Oct. 19) and 202 yards against Cincinnati (Oct. 26).

Most total rushing yards in two consecutive games, franchise history:

Player	Game 1	Yds	Game 2	Yds	Total
Derrick Henry	12/6/18 vs. Jax	238	12/16/18 at NYG	170	408
Earl Campbell	10/19/80 vs. TB	203	10/26/80 vs. Cin	202	405

GAME PREVIEW

RECORD-SETTING NIGHT

On Dec. 6, 2018, Derrick Henry had one of the most memorable rushing performances in NFL history on Thursday Night Football. He rushed for a team-record 238 yards and four touchdowns (tied), including a 99-yard touchdown run.

WATCH: Highlights from Derrick Henry's performance on 12/6/18

Henry's 238 rushing yards set a new franchise record, breaking Chris Johnson's mark of 228 yards against the Jaguars on Nov. 1, 2009. It was the highest single-game rushing total in the NFL in 2018 and the league's highest total since Doug Martin's 251 rushing yards for the Tampa Bay Buccaneers against the Oakland Raiders on Nov. 4, 2012.

Most rushing yards in a game, franchise history:

				Rushing	
Play	/er	Date	Opponent	Yards	
1.	Derrick Henry	12/6/18	Jacksonville	238	
2.	Chris Johnson	11/1/09	Jacksonville	228	
3.	Eddie George	8/31/97	Oakland	216	
	Billy Cannon	12/10/61	at New York	216	
5.	Derrick Henry	10/18/20	Houston	212	
6.	Derrick Henry	12/29/19	at Houston	211	
7.	Earl Campbell	11/16/80	at Chicago	203	
	Earl Campbell	10/19/80	Tampa Bay	203	
9.	Earl Campbell	10/26/80	Cincinnati	202	
10.	Eddie George	12/9/99	Oakland	199	
	Earl Campbell	11/20/78	Miami	199	

In the second quarter, Henry took a handoff from Marcus Mariota inside his own one-yard line and raced 99 yards for a touchdown. It was the second 99-yard run in NFL history, tying Tony Dorsett's record-setting touchdown run for the Dallas Cowboys against the Minnesota Vikings on Jan. 3, 1983. It was also the team record, topping Johnson's 94-yard touchdown run against the New York Jets on Dec. 17, 2012. The only other runs in franchise history of at least 90 yards were Johnson's 91-yard rush against the Houston Texans on Sept. 20, 2009 and a 91-yarder by Sid Blanks against the Jets on Dec. 13, 1964.

Henry's 99-yard touchdown run tied for the longest scrimmage play in NFL history. It was the 15th such play, including his and Dorsett's runs and 13 passing plays. The last 99-yard scrimmage play before Henry's was New York Giants wide receiver Victor Cruz's 99-yard reception from Eli Manning against the New York Jets on Dec. 24, 2011.

Longest runs from scrimmage in NFL history:

Pla	yer	Team	Date	Opponent	Rushing Yards
1.	Derrick Henry	Tennessee	12/6/18	Jacksonville	99t
	Tony Dorsett	Dallas	1/3/83	Minnesota	99t
3.	Ahman Green	Green Bay	12/28/03	Denver	98t
4.	Lamar Miller	Houston	11/26/18	Tennessee	97t
	Lamar Miller	Miami	12/28/14	N.Y. Jets	97t
	Andy Uram	Green Bay	10/8/39	Chi. Cardinals	97t
	Bob Gage	Pittsburgh	12/4/49	Chi. Bears	97t

Henry scored on a three-yard run in the first quarter, a 99-yard run in the second quarter, a 16-yard run in the third quarter, and finally a 54yard run in the third quarter. He tied the franchise record and became the third player in franchise history to rush for four touchdowns in a game, joining Earl Campbell (against Miami on Nov. 20, 1978) and Lorenzo White (against Cleveland on Dec. 9, 1990).

The only franchise player with more overall touchdowns in a game than Henry was Oilers running back Billy Cannon, who had five total touchdowns (three rushing, two receiving) at the New York Titans on Dec. 10, 1961. Henry became the first NFL player with four rushing touchdowns in a game since New England Patriots running back **Jonas Gray** at Indianapolis on Nov. 16, 2014.

Most rushing touchdowns in a game, franchise history:

				Rusillig	
Pla	yer	Date	Opponent	Touchdowns	
1.	Derrick Henry	12/6/18	Jacksonville	4	
	Lorenzo White	12/9/90	Cleveland	4	
	Earl Campbell	11/20/78	Miami	4	
4.	(several tied)			3	

Additionally, Henry's rushing performance against the Jaguars accomplished the following:

- > He became the ninth NFL player since 1975 with at least one 90-yard run and at least one 60-yard reception in his career. The others were Tony Dorsett, Garrison Hearst, Tiki Barber, Chris Johnson, Jamaal Charles, Herschel Walker, Warrick Dunn and Adrian Peterson.
- > Henry became the seventh NFL player since the 1970 AFL-NFL merger with at least four rushing touchdowns and at least 200 rushing yards in a game, joining Clinton Portis, Barry Sanders, Doug Martin, Jonas Gray, Mike Anderson and Corey Dillon. Henry became the first to accomplish the feat in fewer than 20 carries (17).
- Henry recorded his NFL-high three rushing attempts of at least 70 yards since the beginning of the 2017. Leonard Fournette (two) was the only other player with more than one through 14 weeks of the 2018 campaign.
- > He matched former Titans running back Chris Johnson as the only players in NFL history with a rushing touchdown of at least 90 yards and a rushing touchdown of at least 50 yards in the same game. Johnson accomplished the feat against the Houston Texans on Sept. 20, 2009.
- His 24 points tied for the fourth-highest single-game total in franchise history, trailing only Billy Cannon (30 on Dec. 10, 1961), Rob Bironas (26 on Oct. 21, 2007) and George Blanda (26 on Sept. 18, 1960). Earl Campbell (Nov. 20, 1978) and Lorenzo White (Dec. 9, 1990) also had 24 points on four touchdowns in a single game.
- ➤ His 238 rushing yards and four rushing touchdowns were each the most in any Thursday Night Football game in history.

MORE TITANS RUNNING BACKS

41 - RB/FB KHARI BLASINGAME 6-0, 233, 2nd Year, Vanderbilt

Week 9: Titans vs. Bears



In his rookie season (2019), he saw action in six games with three starts at fullback, catching four passes for 54 yards and collectng two special teams tackles, tying for the team lead in special teams tackles twice in 2019 (at IND, at NE).



- > The former Vanderbilt product played in all three postseason contests with a start at fullback and notched two special teams tackles and a forced fumble on coverage units.
- Made his first career start in his NFL debut against Jacksonville (11/24/19).
- Amassed 997 rushing yards and 15 rushing scores as well as 35 catches for 380 yards and two receiving touchdowns during his collegiate career at
- > The New Market, Ala., native was originally signed by the Minnesota Vikings as a rookie free agent on May 3, 2019.

2020 Notes:

> Placed on the reserve/COVID-19 list on Oct. 5 and removed from the list on Oct. 16.

32 - RB DARRYNTON EVANS 5-10, 203, Rookie, Appalachian State

- > The Oak Hill, Fla., native was selected by the Titans in the third round (93rd overall) of the 2020 NFI Draft
- > In three on-field seasons at Appalachian State (2016, 2018-19), Evans appeared in 39 games and made 22 starts.
- > He was a two-time All-Sun Belt first-team selection and was the Sun Belt's Offensive Player of the Year
- in 2019. Evans was a two-time Sun Belt Championship Game MVP and MVP of the 2019 New Orleans Bowl.

> He finished his career with 2,884 rushing yards (ninth all-time at Appalachian State) despite being the primary running back for just 23 career games. Set school records for most career rushes without a fumble (482) and single-season rushes without a fumble (255 in 2019). Had 4,642 all-purpose yards, including 1,439 yards on kickoff returns and 319 yards as a receiver, plus 14 passing yards on a forward-flipped jet sweep. Scored 34 total touchdowns with 25 rushing, six receiving and a program-record three as a kick returner. Totaled 11 runs of at least 50 yards in his final two seasons.



2020 Notes:

- > At Minnesota (9/27), made his NFL debut and recorded three rushing attempts for nine yards.
- > Placed on injured reserve on Oct. 15.

28 - RB JEREMY McNICHOLS 5-9, 205, 1st Year, Boise State

➤ The Long Beach, Calif. native was re-signed by the Titans on August 26, 2020. He previously spent time on the Titans practice squad in 2018 and played the 2019 preseason with Tennessee, rushing for 108 yards on 26 carries. He also scored a touchdown on a 15-yard completion.



> Originally a fifth-round pick by Tampa Bay in the 2017 NFL Draft out of Boise State, McNichols has

also spent time with the Jaguars, Bears, Broncos, Colts, and 49ers, playing in five games and registering four carries for eight yards.

➤ His junior year at Boise State (2016), he finished with 1,709 rushing yards (third in Boise State single-season history) and 23 rushing touchdowns (fourth) on 314 attempts (second). McNichols also caught 37 passes for 474 yards and four touchdowns. His 27 total touchdowns ranked second in the nation and third all-time in a single season at Boise State, while his 2,255 all-purpose yards were the second-most in a season in Boise State history.

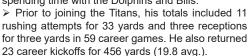
➤ He set a Boise State record with 40 carries against Colorado State and posted just the fifth 100-100 game (100 rushing yards and 100 receiving yards) in Boise State history against BYU.

2020 Notes

- > Spent the first two weeks of the 2020 season on the practice squad but played in each of the first two games after being elevated to the active roster (standard elevation).
- > Signed to the 53-man roster from the practice squad on Sept. 23.
- > Against Buffalo (10/13), set career highs with nine carries and 28 rushing yards.
- ➤ Against Houston (10/18), set a career high with 51 rushing yards on five attempts, including a career-long 20-yard run in the third quarter. He helped set up the game-winning touchdown in overtime with a 17-yard run.
 ➤ At Cincinnati (11/1), rushed for 49 yards on four attempts, including a 17-yard run.

20 - RB SENORISE PERRY 6-0, 210, 6th Year, Louisville

➤ Perry was signed by the Titans as a free agent on April 30, 2020 after originally signing as a rookie free agent with the Chicago Bears in 2014 and later spending time with the Dolphins and Bills.





- > In 2019, he appeared in 11 games for the Bills, totaling three carriers for three yards. He added six special teams tackles, which ranked second on the team.
- ➤ In four seasons (2010-13) at Louisville, he played in 46 games with six starts and posted 289 carries for 1,409 yards and 18 touchdowns to go along with 36 receptions for 359 yards and a score. Tallied 22 kickoff returns for 513 yards. Collected 30 tackles and a forced fumble on special teams.

2020 Notes:

- ➤ Against Jacksonville (9/20), totaled two carries for nine yards, including a six-yard run for a first down during a third-quarter touchdown drive. They were his first two rushing attempts with the Titans.
- Placed on injured reserve on Sept. 23.



Week 9: Titans vs. Bears

TITANS TIGHT ENDS

No.	Name	Ht	Wt	Exp	College
86	Firkser, Anthony	6-2	246	3	Harvard
85	Pruitt, MyCole	6-2	245	5	Southern Illinois
81	Smith, Jonnu	6-3	248	4	Florida International
87	Swaim, Geoff	6-4	260	6	Texas

#81 - TE JONNU SMITH

6-3, 248, 4th Year, Florida International Click for complete bio

Tight end **Jonnu Smith** is in his fourth NFL season in 2020. He was selected by the Titans in the third round (100th overall) of the 2017 NFL Draft.

In 2019, Smith returned from a serious knee injury in 2018 to play in all 16 games with a careerhigh 14 starts. He set career highs with 35 receptions and 439 receiving yards and tied his career high with



three touchdown catches. In the playoffs, he started all three games and contributed six receptions for 59 yards and one touchdown. He was named the team's 2019 Ed Block Courage Award recipient.

Smith's 2018 campaign came to a premature end when he suffered a knee injury against the Jacksonville Jaguars on Dec. 6 and was subsequently placed on injured reserve on Dec. 11. Prior to the injury, he played in 13 games with 12 starts and achieved then-career highs with 20 receptions, 258 receiving yards and three touchdowns. He led the club's tight ends in all three categories at the time of his injury.

During the 2017 regular season, Smith was one of three rookie tight ends to appear in all 16 games (**Gerald Everett** and **David Njoku**) and one of two rookie tight ends with at least 13 starts (**O.J. Howard**). He caught 18 passes for 157 yards and two touchdowns, ranking fifth among all rookie tight end in receptions. He also caught three passes for 19 yards in two postseason games.

Smith concluded his four-year career at Florida International University's all-time leader among tight ends in receptions and receiving yards, totaling 178 receptions for 2,001 yards and 18 touchdowns. On the school's all-time receiving list, regardless of position, Smith finished fourth in receptions, fifth in receiving yards and third in receiving touchdowns.

Smith finished his collegiate career registering at least one reception in every game he played. The 43-game streak was the second-longest streak of its kind in school annals.

During his senior campaign, he started 11 games and earned second-team All-Conference USA honors. He registered 42 receptions for 506 yards and four touchdowns.

As a sophomore (2014), led all college tight ends with 61 receptions, 710 receiving yards and eight touchdown catches.



2020 Notes:

➤ At Denver (9/14), totaled four receptions for 36 yards, including a oneyard touchdown reception on a pass from Ryan Tannehill in the fourth quarter. It was his ninth career touchdown reception. He also recorded a 22-yard reception on a screen play in the first quarter.

> Against Jacksonville (9/20), led the team with a career-high 84 receiving yards on four receptions, including a pair of touchdown catches. He set a career long with a 63-yard reception on the first play from scrimmage. His touchdowns included a 13-yard grab in the first quarter and a four-yard reception in the second quarter. It marked his first career game with multiple touchdowns. He improved his season total to three touchdown receptions after also posting a one-yard touchdown catch in the season opener at Denver, and it marked the third time in his career with at least one touchdown in back-to-back games. He improved his career total to 11 touchdown receptions. Additionally, he drew a 22-yard pass interference penalty in the second quarter on third down.

> At Minnesota (9/27), tied for the team lead with five receptions for a total of 61 yards. He went over the 1,000-yard career receiving mark with his 21-yard grab in the third quarter.

➤ Against Buffalo (10/13), registered five receptions for 40 yards and a team-high two touchdowns. His two touchdowns tied his career high, established two games earlier against Jacksonville (Sept. 20). His touchdown grabs against the Bills included a four-yard catch in the third quarter and a seven-yarder in the fourth quarter. He surpassed his previous career high for a season of three touchdown catches (2018 and 2019).

> Against Houston (10/18), logged his 50th career regular season game and recorded one reception for 13 yards before leaving the game with an injury.

> Against Pittsburgh (10/25), caught one pass for nine yards.

> At Cincinnati (11/1), caught two passes for 29 yards, including a long reception of 19 yards.

Smith's Career Regular Season Statistics:

Year	GP	GS	Rec	Yds	Avg	Lg	TD
2017	16	13	18	157	8.7	32t	2
2018	13	12	20	258	12.9	61t	3
2019	16	14	35	439	12.5	57	3
2020	7	7	22	272	12.4	63	<u>5</u>
Totals	52	46	95	1,126	11.9	63	13

Smith's Career Postseason Statistics:

Year	GP	GS	Rec	Yds	Avg	Lg	TD
2017	2	1	3	19	6.3	10	0
2019	3	3	6	59	9.8	22	1
Totals	5	4	9	78	8.7	22	1

Smith's NFL Regular Season Single-Game Highs:

Receptions - 6 (Twice, last vs. Tampa Bay, 10/27/19)

Receiving Yards - 84 vs. Jacksonville (9/20/20)

Long Reception - 63 vs. Jacksonville (9/20/20)

Touchdowns - 2 (Twice, last vs. Buffalo, 10/13/20)

Smith's NFL Playoff Single-Game Highs:

Receptions - 3 at Kansas City (1/19/20)

Receiving Yards - 38 at Kansas City (1/19/20)

Long Reception - 22 at Kansas City (1/19/20)

Receiving Touchdowns - 1 at Baltimore (1/11/20)



YARDS AFTER CATCH

Tight end **Jonnu Smith** emerged in 2019 as one of the team's top playmakers and one of the NFL's most capable tight ends in production after the catch. He had 35 receptions for 439 yards during the season, and according to Sportradar, 273 of his receiving yards came after the catch—an average of 7.8 yards after each reception.

Among all qualifying NFL tight ends in 2019 (minimum 32 receptions), Smith's 7.8 average yards after catch ranked second. Only Denver Broncos first-round pick **Noah Fant** (8.3) averaged more YAC than Smith.

Per Sportradar, tight ends with the highest average yards after catch per reception in 2019 (minimum 32 receptions):

				Rec		Avg
Play	er	Team	Rec	Yds	YAC	YAC
1.	Noah Fant	Denver Broncos	40	562	330	8.3
2.	Jonnu Smith	Tennessee Titans	35	439	273	7.8
3.	George Kittle	San Francisco 49ers	85	1,053	599	7.0
4.	Jordan Akins	Houston Texans	36	418	246	6.8
5.	Darren Waller	Oakland Raiders	90	1,145	570	6.3
	T.J. Hockenson	Detroit Lions	32	367	200	6.3
7.	Jimmy Graham	Green Bay Packers	38	447	226	5.9
	Jared Cook	New Orleans Saints	43	705	254	5.9
9.	Tyler Higbee	Los Angeles Rams	69	734	396	5.7
	Evan Engram	New York Giants	44	467	252	5.7

SMITH EXCEEDS 600 SNAPS

A year after leading all rookie tight ends with 13 starts in 2017, **Jonnu Smith** continued to see a high rate of offensive snaps in 2018, his second NFL season.

Despite spending the final three contests on injured reserve, he participated in 609 total offensive snaps in 2018 (including penalized plays), a total that ranked fourth among all tight ends in their rookie, first-year or second-year seasons. The only three such tight ends with more offensive snaps than Smith were San Francisco's **George Kittle** (925), Cleveland's **David Njoku** (863) and the New York Jets' **Christopher Herndon** (624).

Smith's offensive play total ranked third among all non-linemen on the Titans. Only wide receiver **Corey Davis** (870) and quarterback **Marcus Mariota** (773) had more.

Most offensive snaps in 2018 among rookie, first-year and second-year tight ends (includes offensive plays called back due to penalty):

Play	/er	Team	Offensive Snaps
1.	George Kittle	San Francisco 49ers	925
2.	David Njoku	Cleveland Browns	863
3.	Christopher Herndon	New York Jets	624
4.	Jonnu Smith	Tennessee Titans	609
5.	Ricky Seals-Jones	Arizona Cardinals	535
6.	Ian Thomas	Carolina Panthers	526
7.	Dallas Goedert	Philadelphia Eagles	520
8.	Evan Engram	New York Giants	471
9.	Jordan Thomas	Houston Texans	470
10.	O.J. Howard	Tampa Bay Buccaneers	s 433

MORE TITANS TIGHT ENDS

86 - TE ANTHONY FIRKSER 6-2, 246, 3rd Year, Harvard

> Anthony Firkser was signed by the Titans during the 2018 offseason.

➤ In 2019, he set career highs with 15 games played and one start and contributed 14 receptions for 204 yards and one touchdown. He added three catches for 45 yards and a team-high two touchdowns in three playoff games.

> In 2018, Firkser spent the first two weeks of the season on the Titans' 53-man roster and played one

season on the Titans' 53-man roster and played one game before spending the next three weeks on the practice squad. He was added back to the 53-man roster on Oct. 9 and went on to produce 19 receptions for 225 yards and one touchdown in 12 games.

> He was originally signed by the New York Jets as an undrafted free

GAME PREVIEW

agent on May 5, 2017. After his release from the Jets, he spent time as a rookie on the practice squad of the Kansas City Chiefs and stayed with the Chiefs for part of the 2018 offseason.

- > Firkser appeared in 29 games with 24 starts over four seasons at Harvard (2013-16) and caught 99 passes for 1,559 yards and 14 touchdowns. He finished his career ranked 12th all-time in school history in receptions, ninth all-time in receiving yards and sixth all-time in touchdown receptions. He was named to the All-Ivy League second team as both a junior and sophomore.
- He is a native of Manalapan, N.J.

2020 Notes:

- > Against Jacksonville (9/20), contributed four receptions for 45 yards and forced a crucial pass interference penalty on third down during the game-winning drive in the fourth quarter.
- > Against Buffalo (10/13), recorded three catches for 19 yards.
- ➤ Against Houston (10/18), led the team and registered career highs with eight receptions and 113 receiving yards. He notched his first touchdown reception of the season and the third touchdown catch of his career on a seven-yard pass from Ryan Tannehill in the first quarter. He posted a career-long 45-yard catch in the third quarter, topping his previous long of 39 yards (Dec. 8, 2019 at Oakland). During the game-tying drive late in the fourth quarter, he totaled two catches for 30 yards. His 113 receiving yards ranked 13th in franchise history among tight ends and were the most by a Titans tight end since Delanie Walker's 124 yards against the Green Bay Packers on Nov. 13, 2016. Firkser reached 50 career receptions on his final catch of the game.
- > At Cincinnati (11/1), posted two receptions for 36 yards, including a 26-yard grab in the fourth quarter.

85 - TE MyCOLE PRUITT

6-2, 245, 5th Year, Southern Illinois

- > MyCole Pruitt was signed by the Titans off the Houston Texans practice squad on Sept. 10, 2018, one day after the season opener.
- ➤ In 2019, he played in all 16 games for the second time in his career and set a career high with 10 starts. He posted six receptions for 90 yards and one touchdown, and he added four catches for 28 yards in three playoff games (one start).



- ➤ His 2018 totals included nine receptions for 102 yards and one touchdown in 15 games (one start).
- > He arrived in Tennessee with 21 games of NFL experience with the Texans, Chicago Bears and Minnesota Vikings. His statistics prior to joining the Titans included 12 receptions for 102 yards.
- > Pruitt was a fifth-round selection by the Vikings in the 2015 NFL Draft.
- ➤ A native of South Bend, Ind., he amassed multiple school records for tight ends during a four-year career at Southern Illinois, where he tallied 211 career receptions for 2,601 yards and 25 touchdowns. He earned All-America honors for both his junior and senior seasons. Pruitt also was named the best tight end in the 30-year history of Missouri Valley Conference.

2020 Notes:

- > At Denver (9/14), caught a one-yard touchdown pass from Ryan Tannehill in the second quarter on his only reception of the game. It was his third career touchdown reception.
- > Placed on the reserve/COVID-19 list on Oct. 8 and removed from the list on Oct. 20.

87 - TE GEOFF SWAIM 6-4, 260, 6th Year, Texas

- > Swaim was signed by the Titans prior to the start of the 2020 season.
- ➤ Originally a seventh-round pick by the Cowboys in the 2015 NFL Draft, Swaim played in 43 total games over five seasons with the Cowboys (2015-18) and the Jaguars (2019). His career totals in that time included 48 catches for 401 yards and a touchdown in his career.



- ➤ In 2019, Swaim appeared in six games with two starts for the Jaguars, totaling 13 receptions for 65 yards.
- As a senior at the University of Texas, he started all 13 games, spending most of his time helping block for a running game that rushed for 1,786 yards and seven touchdowns. He totaled 13 catches for 84 yards.
- > A native of Chico, Calif., Swaim played at Butte College in Oroville, Calif., for two years prior to transferring to Texas.

2020 Notes

Week 9: Titans vs. Bears

- > Against Buffalo (10/13), saw his first action of the season and registered his first start in a Titans uniform (21st career start).
- > Against Houston (10/18), registered his first two catches in a Titans uniform for 10 total yards.



TITANS WIDE RECEIVERS

No.	Name	Ht	Wt	Ехр	College
11	Brown, A.J.	6-1	226	2	Mississippi
84	Davis, Corey	6-3	209	4	Western Michigan
10	Humphries, Adam	5-11	195	6	Clemson
14	Raymond, Kalif	5-8	182	3	Holy Cross
15	Westbrook-Ikhine, Nick	6-2	211	R	Indiana

#11 - WR A.J. BROWN

6-1, 226, 2nd Year, Mississippi Click for complete bio

Wide receiver **A.J. Brown** is in his second NFL season in 2020. He was selected by the Titans in the second round (51st overall) of the 2019 NFL Draft.

As a rookie, Brown led the Titans in every major receiving category, totaling 52 catches for 1,051 yards and eight touchdowns. He added a 49-yard rushing touchdown. Among all rookies in franchise



history, Brown ranked third in receiving yards and fifth in receptions, and he tied for the third-highest receiving touchdown total.

Brown led the 2019 NFL rookie class in receiving yards and total touchdowns, and he tied for the rookie lead in touchdown receptions. He also placed fifth among rookies in receptions. Among all NFL players in 2019—rookies and veterans—Brown finished second in receiving average (20.2), behind only the Los Angeles Chargers' **Mike Williams** (20.4).

During a three-year career at Mississippi (2016-18), Brown became the program's all-time leading receiver with 2,984 yards. He ranked third in school history with 189 receptions and fifth all-time with 19 touchdowns. Brown averaged 15.8 yards per catch and 82.9 yards per game, and he tallied the most 100-yard receiving games in Ole Miss history with 12. He became the only receiver in Ole Miss history to tally 60 or more receptions in back-to-back seasons.

In 2018, Brown started all 12 games and set Ole Miss' single-season receiving records in yards (1,320) and catches (85), leading the SEC in both



categories. His 1,320 receiving yards ranked seventh in the nation. Brown caught six touchdowns, averaging 110.0 yards per game, and he topped the 100-yard receiving mark in six contests. He earned AP first-team All-SEC

and third-team All-American honors for the second consecutive season.

Brown was selected in the 19th round of the 2016 Major League
Baseball Draft by the San Diego Padres as a centerfielder and he
participated in the team's extended spring training program each summer
from 2016-18.

He is a native of Starkville, Miss.

2020 Notes:

- > At Denver (9/14), posted five receptions for 39 yards. It was his 17th consecutive regular season game with at least one reception to begin his career. On the game-winning drive late in the fourth quarter, he drew a key 16-yard pass interference penalty.
- > Against Jacksonville (9/20) and at Minnesota (9/27), he was inactive with a knee injury.
- ➤ Against Buffalo (10/13), returned to the lineup and led the team with seven receptions and 82 receiving yards, including a touchdown reception. It was the second-highest reception total of his career (eight vs. Houston on Dec. 15, 2019) and his seventh-highest receiving yardage total. He recorded his first touchdown of the season and the ninth touchdown reception of his career on a 16-yard pass from Ryan Tannehill in the first quarter.
- ➤ Against Houston (10/18), totaled five receptions for 58 yards and two touchdowns. He scored on a six-yard grab in the first quarter and a seven-yard reception late in the fourth quarter. His two touchdown receptions tied his career high, matching a feat he most recently accomplished at Oakland on Dec. 8, 2019. He registered the 10th and 11th touchdown receptions of his 19-game career, and in doing so, he became the franchise's first player since the 1970 AFL-NFL merger to reach 10 career touchdown receptions in less than 20 career games. Former wide receiver Chris Sanders held the previous franchise mark since 1970 with nine touchdown receptions in his first 20 games. With four seconds remaining in the fourth quarter, his seven-yard touchdown reception on a pass from Ryan Tannehill gave the Titans a chance to tie the score at 36-36 with the extra point and eventually win the game in overtime.
- > Against Pittsburgh (10/25), led the team and tied his career high with 153 receiving yards on six receptions with one touchdown. He matched the 153 yards he posted at Oakland on Dec. 8, 2019. He recorded a 73yard touchdown reception in the third quarter to notch the second-longest reception of his career (91 yards at Oakland on Dec. 8, 2019). The play gave him four touchdown receptions in 2020 and 12 career touchdown catches. He joined Robby Anderson (two) as the only NFL players with multiple touchdown receptions of at least 73 yards since the start of the 2019 season, and he joined Kenny Britt (two) and Nate Washington (two) as the only players in the franchise's "Titans era" (since 1999) with multiple career touchdown receptions of at least 73 yards. Brown became the first Titans player with a streak of three consecutive games catching a touchdown pass since Rishard Matthews accomplished the feat in 2016. His 153 receiving yards tied for the 10th-highest total by a player in the franchise's "Titans era" (since 1999). He recorded his sixth career game with at least 100 receiving yards (first of 2020), going over the 100-yard mark on a 20-yard grab in the fourth guarter.
- > At Cincinnati (11/1), totaled four receptions for 24 yards and one touchdown, giving him his fourth consecutive game with at least one touchdown reception. He became the team's first player to do so since Kenny Britt's four-game streak from 2010 to 2011 and the team's first player to do so in a single season since Britt had a separate five-game streak in 2010



Brown's Career Regular Season Statistics:

Year	Team	GP	GS	Rec	Yds	Avg	Lg	TD
2019	Ten	16	11	52	1,051	20.2	91t	8
2020	Ten	5	4	27	356	13.2	73t	5
Totals		21	15	79	1,407	17.8	91t	13

Brown's 2019/Career Postseason Statistics:

Year	Team	GP	GS	Rec	Yds	Avg	Lg	TD
2019	Ten	3	3	5	64	12.8	37	0

Brown's Regular Season Single-Game Highs:

Receptions - 8 vs. Houston (12/15/19)

Receiving Yards - 153 (twice, last vs. Pittsburgh, 10/25/20)

Long Reception - 91t at Oakland (12/8/19)

Touchdown Receptions - 2 (three times, last vs. Houston, 10/18/20)

Brown's Playoff Single-Game Highs:

Receptions - 3 at Kansas City (1/19/20)

Receiving Yards - 51 at Kansas City (1/19/20)

Long Reception - 37 at Kansas City (1/19/20)

Touchdown Receptions - (none)

BROWN'S FIRST 20 GAMES

Against the Pittsburgh Steelers on Oct. 25, **A.J. Brown** participated in his 20th career game. Brown's statistics in his first 20 games placed him in distinguished company. His totals included 75 receptions for 1,383 receiving yards—an 18.4-yard average—and 12 touchdown catches.

In the last 50 years (since 1970), Brown and **Randy Moss** are the only players to enter the NFL and reach 75 receptions and 12 touchdown catches while averaging at least 18.0 yards per reception in their first 20 career games.

NFL players since 1970 with 75 receptions, 12 touchdown receptions and an 18.0-yard receiving average through 20 career games (as of 2020 Week 7):

Player	Seasons	Team	Rec	Yards	Avg	Rec TD
Randy Moss	1998-1999	Minnesota	82	1,556	19.0	20
A.J. Brown	2019-2020	Tennessee	75	1.383	18.4	12

In his first 20 games, Brown had five performances in which he registered at least 100 receiving yards with one or more touchdown catches. Since 1970, only two players—Odell Beckham Jr. (eight) and Victor Cruz (six)—had more performances within their first 20 games in which they had 100 or more receiving yards and reached the end zone at least once. The others tied on the list with Brown are Martavis Bryant, T.Y. Hilton, Julio Jones, Anguan Boldin, Marcus Robinson and Moss.

Most receiving performances with a minimum of 100 yards and one touchdown in a player's first 20 career games, 1970-2020 (as of 2020 Week 7):

			G	iames w/ 100 Rec
Play	/er	Seasons	Team	Yards + Rec TD
1.	Odell Beckham Jr.	2014-2015	N.Y. Giants	8
2.	Victor Cruz	2010-2012	N.Y. Giants	6
3.	A.J. Brown	2019-2020	Tennessee	5
	Martavis Bryant	2014-2015	Pittsburgh	5
	T.Y. Hilton	2012-2013	Indianapolis	5
	Julio Jones	2011-2012	Atlanta	5
	Anquan Boldin	2003-2004	Arizona	5
	Randy Moss	1998-1999	Minnesota	5
	Marcus Robinson	1998-2000	Chicago	5
10.	(several tied)			4

BROWN'S RECEIVING PACE

Wide receiver **A.J. Brown** is off to one of the best beginnings to a career in franchise history. Since 1970, his pace to this point in his career ranks among the franchise's top players in both receiving yards and receiving touchdowns

Most touchdown receptions for the Titans/Oilers during a player's first 21 games with the team, 1970–present:

Pla	yer	Games	Rec TD	
1.	A.J. Brown	21	13	
2.	Drew Hill	21	11	
3.	Rishard Matthews	21	10	
4.	Nate Washington	21	9	
5.	Chris Sanders	21	9	
6.	Charlie Joiner	21	9	
7.	Delanie Walker	21	9	

Most <u>receiving yards</u> for the Titans/Oilers during a player's first <u>21 games</u> with the team, 1970–present:

Pla	yer	Games	Rec Yards	
1.	Ernest Givins	21	1,494	
2.	Drew Hill	21	1,467	
3.	A.J. Brown	21	1,407	
4.	Rishard Matthews	21	1,229	
5.	Yancey Thigpen	21	1,169	

FRANCHISE ROOKIE RECEIVING

Wide receiver **A.J. Brown** was the team's leading receiver in every major category during the 2019 regular season, and he vaulted high up the franchise's all-time rookie receiving charts.

Brown had 52 receptions for 1,051 yards for an average of 20.2 yards per catch, and he scored on eight touchdown receptions. He added a 49-yard rushing touchdown.

Among rookies in the history of the organization, Brown ranked third in receiving yards and fifth in receptions, and he tied for the third-highest receiving touchdown total.

Most receiving yards by a rookie in franchise history:

Play	yer	Season	Rec Yds	
1.	Bill Groman	1960	1,473	
2.	Ernest Givins	1986	1,062	
3.	A.J. Brown	2019	1,051	
3.	Chris Sanders	1995	823	
5.	Charlie Hennigan	1960	722	
6.	Kenny Britt	2009	701	
7.	Jerry LeVias	1969	696	
8.	Kendall Wright	2012	626	
9.	Mac Haik	1968	584	
10.	Dorial Green-Beckham	2015	549	

Most receptions by a rookie in franchise history:

Play	yer	Season	Receptions	
1.	Bill Groman	1960	72	
2.	Kendall Wright	2012	64	
3.	Ernest Givins	1986	61	
4.	Sid Blanks	1964	56	
5.	A.J. Brown	2019	52	
6.	Charlie Hennigan	1960	44	
7.	Chris Johnson	2008	43	
8.	Kenny Britt	2009	42	
	Jerry LeVias	1969	42	
10.	Tajaé Sharpe	2016	41	

Most touchdown receptions by a rookie in franchise history:

Week 9: Titans vs. Bears

Play	/er	Season	Rec TD	
1.	Bill Groman	1960	12	
2.	Chris Sanders	1995	9	
3.	A.J. Brown	2019	8	
	Mac Haik	1968	8	
5.	Charlie Hennigan	1960	6	
	Tony Jones	1990	6	
7.	Billy Cannon	1960	5	
	Curtis Duncan	1987	5	
	Jerry LeVias	1969	5	
10.	(several tied)		4	

ROOKIE & IST-YEAR RECEIVING LEADERS

Titans wide receiver **A.J. Brown**, a second-round pick in the 2019 NFL Draft (51st overall), led the 2019 rookie class in receiving yards (1,051), and he tied for the rookie lead in touchdown receptions (eight). He also placed fifth in receptions.

Most receiving yardage in 2019 by NFL rookies and first-year players:

Play	yer	Team	Position	Rec Yds
1.	A.J. Brown	Tennessee Titans	WR	1,051
2.	Terry McLaurin	Washington Redskins	WR	919
3.	DK Metcalf	Seattle Seahawks	WR	900
4.	Deebo Samuel	San Francisco 49ers	WR	802
5.	Darius Slayton	New York Giants	WR	740
6.	Diontae Johnson	Pittsburgh Steelers	WR	680
7.	Hunter Renfrow	Oakland Raiders	WR	605
8.	Marquise Brown	Baltimore Ravens	WR	584
9.	Noah Fant	Denver Broncos	TE	562
10.	Mecole Hardman	Kansas City Chiefs	WR	538

Most receptions in 2019 by NFL rookies and first-year players:

Play	yer	Team	Position	Rec	
1.	Diontae Johnson	Pittsburgh Steelers	WR	59	
2.	Terry McLaurin	Washington Redskins	WR	58	
	DK Metcalf	Seattle Seahawks	WR	58	
4.	Deebo Samuel	San Francisco 49ers	WR	57	
5.	A.J. Brown	Tennessee Titans	WR	52	
6.	Miles Sanders	Philadelphia Eagles	RB	50	
7.	Hunter Renfrow	Oakland Raiders	WR	49	
8.	Darius Slayton	New York Giants	WR	48	
9.	Marquise Brown	Baltimore Ravens	WR	46	
10.	Noah Fant	Denver Broncos	TE	40	

Most touchdown receptions in 2019 by NFL rookies and first-year players:

Pla	yer	Team	Position	TD	
1.	A.J. Brown	Tennessee Titans	WR	8	
	Darius Slayton	New York Giants	WR	8	
3.	DK Metcalf	Seattle Seahawks	WR	7	
	Terry McLaurin	Washington Redskins	WR	7	
	Marquise Brown	Baltimore Ravens	WR	7	
6.	Mecole Hardman	Kansas City Chiefs	WR	6	
7.	Diontae Johnson	Pittsburgh Steelers	WR	5	
	Foster Moreau	Oakland Raiders	TE	5	
9.	Hunter Renfrow	Oakland Raiders	WR	4	
	Steven Sims	Washington Redskins	WR	4	

BROWN'S CAREER 100-YARD RECEIVING GAMES

Date	Орр	No.	Yds.	Avg.	Lg	TD
12/08/2019	at Oakland	5	153	30.6	91t	2
10/25/2020	Pittsburgh	6	153	25.5	73t	1
11/24/2019	Jacksonville	4	135	33.8	65t	1
12/29/2019	at Houston	4	124	31.0	51t	1
12/15/2019	Houston	8	114	14.3	60	1
09/08/2019	at Cleveland	3	100	33.3	51	0

* Playoffs

2019 RECEIVING LEADERS, FINAL 6 GAMES

Over the final six regular season games of 2019, Titans second-round pick A.J. Brown not only led all rookies but also led all NFL players with 605 receiving yards and a remarkable average of 24.2 yards per catch. His five touchdown receptions in the final six games tied for the second-most in the NFL.

Most receiving yards in the final six games (team games) of 2019:

Player		Team	Rec	Yds	Avg	TD
1.	A.J. Brown	Tennessee	25	605	24.2	5
2.	DeVante Parker	Miami	32	598	18.7	5
3.	Michael Thomas	New Orleans	55	584	10.6	4
4.	Robert Woods	L.A. Rams	45	568	12.6	2
5.	Breshad Perriman	Tampa Bay	26	550	21.2	5
6.	Tyler Higbee	L.A. Rams	48	542	11.3	2
7.	Allen Robinson	Chicago	41	514	12.5	4
8.	George Kittle	San Francisco	39	512	13.1	3
	Julio Jones	Atlanta	40	512	12.8	2
10.	Travis Kelce	Kansas City	41	488	11.9	2
	Christian McCaffrey	Carolina	57	488	8.6	1

2019 RECEIVING AVERAGE LEADERS

Titans rookie wide receiver A.J. Brown finished second among all qualifying NFL players in 2019 in receiving average. Only the Chargers' Mike Williams (20.4) averaged more yards per reception than Brown.

Highest receiving average in 2019 (all players; minimum 16 receptions):

Play	yer	Rec	Rec Yds	Rec Avg	
1.	Mike Williams	49	1,001	20.4	
2.	A.J. Brown	52	1,051	20.2	
3.	Kenny Golladay	65	1,190	18.3	
4.	Stefon Diggs	63	1,130	17.9	
	Breshad Perriman	36	645	17.9	
6.	Mike Evans	67	1,157	17.3	
7.	Michael Gallup	66	1,107	16.8	
8.	James Washington	44	735	16.7	
	DeVante Parker	72	1,202	16.7	
10.	Chris Conley	47	775	16.5	

45+ YARD SCRIMMAGE PLAYS

A.J. Brown had a league-leading total among all players of nine scrimmage plays of at least 45 yards during the 2019 regular season. He had eight receptions that went for a minimum of 45 yards and added a 49yard rushing attempt for a touchdown.

Wide receivers Mike Williams of the Los Angeles Chargers and Stefon Diggs of the Minnesota Vikings tied for second in the NFL with six scrimmage plays of at least 45 yards in 2019.

Most scrimmage plays of 45 yards or more in 2019:

Week 9: Titans vs. Bears

			45+ Yard
Play	ver .	Team	Scrimmage Plays
1.	A.J. Brown	Tennessee Titans	9
2.	Mike Williams	Los Angeles Charge	ers 6
	Stefon Diggs	Minnesota Vikings	6
4.	Amari Cooper	Dallas Cowboys	5
	Saquon Barkley	New York Giants	5
6.	Derrick Henry	Tennessee Titans	4
	D.J. Moore	Carolina Panthers	4
	DeVante Parker	Miami Dolphins	4
	Kenny Golladay	Detroit Lions	4
	Leonard Fournette	Jacksonville Jaguar	rs 4
	Marquez Valdes-Scantling	Green Bay Packers	4
	Mike Evans	Tampa Bay Buccan	eers 4

45+ YARD RUN & 90+ YARD CATCH

A.J. Brown's longest scrimmage play of his rookie season was a 91yard touchdown reception at Oakland on Dec. 8. That play in combination with his 49-yard touchdown run on Dec. 22 against New Orleans made him only the fifth NFL player since 1948 with at least one touchdown catch of 90-plus yards and at least one touchdown run of 45-plus yards in the same

Prior to Brown, the last time a player did so was 1985, when New England Patriots running back Craig James had a 90-yard touchdown reception to go with touchdown runs of 65 and 57 yards.

NFL players since 1948 with a touchdown reception of at least 90 yards and a rushing touchdown of at least 45 yards in the same season:

			Long	Long
Player (Pos)	Team	Year	TD Rec	TD Run
A.J. Brown (WR)	Tennessee	2019	91	49
Craig James (RB)	New England	1985	90	65
Ollie Matson (RB/FL)	L.A. Rams	1961	96	69
John David Crow (RB/TE)	Chicago Cardinals	1958	91	83
Billy Grimes (RB)	Green Bay	1950	96	73

50 RECEPTIONS, 1,000 YARDS

A.J. Brown enjoyed one of the finest seasons in franchise history by a rookie wide receiver. His 2019 regular season totals included 52 receptions, 1,051 receiving yards and eight touchdown catches, and his 20.2-yard receiving average ranked second in the NFL.

Brown achieved a rare statistical combination matched by only three other NFL rookies since 1970. Since then, John Jefferson (1978), Bill Brooks (1986), Randy Moss (1998) and Brown are the league's only rookies to have a minimum of 50 receptions, 1,000 receiving yards and five receiving touchdowns while averaging at least 17.0 yards per catch.

NFL rookies since 1970 with 50 receptions, 1,000 receiving yards, five touchdown receptions and a 17.0-yard receiving average:

Player	Year	Team	Rec	Yards	TD	Avg
A.J. Brown	2019	Tennessee	52	1,051	8	20.2
Randy Moss	1998	Minnesota	69	1,313	17	19.0
Bill Brooks	1986	Indianapolis	65	1,131	8	17.4
John Jefferson	1978	San Diego	56	1,001	13	17.9

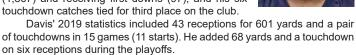
GAME PREVIEW

#84 - WR COREY DAVIS

6-3, 209, 4th Year, Western Michigan Click for complete bio

Wide receiver **Corey Davis** is in his fourth NFL season in 2020. He was selected by the Titans with the fifth overall pick in the 2017 NFL Draft.

During his first three seasons, Davis led the Titans in total receptions (142), receiving yards (1,867) and receiving first downs (97), and his six touchdown catches tied for third place on the club.



Davis led the Titans offense in 2018 with 65 receptions, 891 receiving yards and four touchdowns. His yardage total ranked ninth among all AFC wide receivers.

As a rookie, Davis totaled 34 receptions for 375 yards in 11 games (nine starts). He started both postseason contests and contributed nine receptions for 98 yards and a team-high two touchdowns.

In four seasons at Western Michigan (2013–2016), Davis played and started 50 games. He registered 332 career receptions for 5,285 yards and 52 touchdowns, setting the Mid-American Conference record in each category and becoming the only player in FBS history with 300 catches, 5,000 yards and 50 touchdowns. His 5,285 career receiving yards were the most in FBS history, and he ended his career ranked second all-time in FBS history with 52 career receiving touchdowns (60 by Jarett Dillard). Davis' 332 career receptions ranked fourth all-time in FBS annals.

As a senior, he set career highs with 97 receptions, 1,500 receiving yards and 19 touchdowns, ranking eighth, seventh and first (tied) in the FBS, respectively. He helped the Broncos win the MAC and go undefeated until suffering their first loss in the Cotton Bowl. Davis' record-setting, All-American campaign included five games of 100-plus yards and six games of two or more receiving touchdowns.

Davis is a native of Wheaton, III.

2020 Notes:

- > At Denver (9/14), led the team on Monday Night Football with seven receptions and 101 receiving yards, including a long reception of 23 yards in the second quarter. His reception total tied for the second-highest number of his career, and his yardage total ranked third in his career. He contributed a nine-yard catch for a first down during the game-winning scoring drive late in the fourth quarter. It was the eighth 100-yard receiving game in franchise history by a player in a Week 1 road game, most recently by A.J. Brown at Cleveland in 2019.
- > Against Jacksonville (9/20), totaled three receptions for 36 yards, including a touchdown on a nine-yard pass from Ryan Tannehill in the first quarter. It was his first touchdown of 2020 and the seventh touchdown of his four-year career. He reached 150 career receptions on his nine-yard touchdown catch and reached the 2,000-yard career receiving mark on his 17-yard catch in the third quarter.



- > At Minnesota (9/27), tied for the team lead with five receptions for 69 receiving yards. On his first reception, he extended his streak to 25 consecutive receptions resulting in a first down. The streak ended on his next catch. It was the longest active streak in the NFL at the time. He turned a pass from Ryan Tannehill into a 38-yard gain in the third quarter, leading to a Titans touchdown three plays later.
- > Placed on reserve/COVID-19 on Oct. 7 and activated from the list on Oct. 19.
- > Against Pittsburgh (10/25), tied for the team lead with six receptions for 35 yards and a touchdown. He registered a five-yard touchdown reception in the second quarter. It was his second touchdown reception of 2020 and his eighth career touchdown catch.
- > At Cincinnati (11/1), led the team with eight receptions for 128 yards, including a touchdown catch. His reception and yardage totals were each the second-best numbers of his career behind his nine-catch, 161-yard effort against Philadelphia on Sept. 30, 2018. That was also the last time before his performance at Cincinnati that the Titans had a player with at least eight receptions and at least 120 receiving yards in a single game. He became the franchise's fourth player in the "Titans era" (since 1999) to have multiple career games with at least eight receptions, at least 120 receiving yards and at least one touchdown catch. The only others to accomplish the feat were Delanie Walker (two games), Derrick Mason (three games) and Drew Bennett (two games). He posted three receptions of 20-plus yards: 27- and 24-yard catches in the first quarter and a 23-yard reception in the third quarter. It was his second consecutive game with a touchdown catch.

Davis' Career Regular Season Statistics:

Week 9: Titans vs. Bears

Year	Team	GP	GS	Rec	Yds	Avg	Lg	TD
2017	Ten	11	9	34	375	11.0	37	0
2018	Ten	16	16	65	891	13.7	51	4
2019	Ten	15	11	43	601	14.0	38	2
2020	Ten	5	5	29	369	12.7	38	3
Totals		47	41	171	2,236	13.1	51	9

Davis' Career Postseason Statistics:

Year	Team	GP	GS	Rec	Yds	Avg	Lg	TD
2017	Ten	2	2	9	98	10.9	17	2
2019	Ten	3	3	6	68	11.3	22	1
Playof	f Totals	5	5	15	166	11.1	22	3

Davis' Regular Season Single-Game Highs:

Receptions - 9 vs. Philadelphia (9/30/18)

Receiving Yards - 161 vs. Philadelphia (9/30/18)

Long Reception - 51 vs. Philadelphia (9/30/18)

Receiving Touchdowns - 1 (Nine times, last at Cincinnati, 11/1/20)

Davis' Playoff Single-Game Highs:

Receptions - 5 (Twice, last at Kansas City, 1/19/20)

Receiving Yards - 65 at Kansas City (1/19/20)

Long Reception - 22 at Kansas City, 1/19/20)

Receiving Touchdowns - 2 at New England (1/13/18)

PCT. OF RECEPTIONS FOR FIRST DOWNS

Since the beginning of the 2019 season, **Corey Davis** has been one of the NFL's most efficient receivers when it comes to catching passes for first downs.

Highest percentage of receptions for first downs from 2019–2020 (min. 50 receptions):

			Receiving		
Play	yer	Receptions	1st Downs	Percentage	
1.	Kenny Golladay	85	68	80.0	
2.	Mike Evans	92	73	79.3	
3.	Mike Williams	67	52	77.6	
4.	DeVante Parker	102	79	77.5	
5.	Corey Davis	72	55	76.4	
	Calvin Ridley	106	81	76.4	
7.	Michael Gallup	92	70	76.1	
8.	Chris Conley	62	47	75.8	
9.	Julio Jones	137	103	75.2	
10.	D.J. Moore	120	90	75.0	



CONVERTING THIRD DOWNS

Corey Davis led the team in overall receiving in 2018, and he also became a favorite target on third down.

Twenty-three of his 65 catches came on third down, and of those plays, 20 resulted in first downs. His 20 receptions to convert third downs tied for the eighth-highest total in the NFL and were the most by a Titans player since tight end Delanie Walker's 21 such catches in 2015.

Most third-down conversions on receptions in 2018:

	3rd Down	Converted
/er	Receptions	for 1st Down
Julio Jones	32	24
Tyler Boyd	24	22
Michael Thomas	30	22
DeAndre Hopkins	30	22
Adam Thielen	29	21
Travis Kelce	24	21
T.Y. Hilton	24	21
Corey Davis	23	20
Mike Evans	21	20
Davante Adams	27	19
Dede Westbrook	22	19
	Julio Jones Tyler Boyd Michael Thomas DeAndre Hopkins Adam Thielen Travis Kelce T.Y. Hilton Corey Davis Mike Evans Davante Adams	yer Receptions Julio Jones 32 Tyler Boyd 24 Michael Thomas 30 DeAndre Hopkins 30 Adam Thielen 29 Travis Kelce 24 T.Y. Hilton 24 Corey Davis 23 Mike Evans 21 Davante Adams 27

100 RECEPTIONS IN 29 GAMES

Against Indianapolis on Sept. 15, 2019, Corey Davis reached 100 career receptions. In doing so, he became one of the franchise's fastest players to 100 receptions.

Since the 1970 AFL-NFL merger, only wide receivers **Kendall Wright** (22 games) and Ernest Givins (24) hit 100 receptions with the Titans/Oilers within their first 30 games prior to Davis.

Fewest career NFL games needed to reach 100 receptions with the franchise, 1970-2019:

			Games to Reach	
Play	/er	Pos	100 Receptions	
1.	Kendall Wright	WR	22	
2.	Ernest Givins	WR	24	
3.	Corey Davis	WR	29	
4.	Kenny Britt	WR	31	
5.	Chris Johnson	RB	33	
6.	Haywood Jeffires	WR	37	
	Ben Troupe	TE	37	
8.	Kevin Dyson	WR	38	
9.	Billy Johnson	WR	39	
10.	Chris Sanders	WR	40	



AMONG FASTEST TO 1,000 REC YARDS

On Nov. 26, 2018 at Houston, Titans wide receiver Corey Davis hit the 1,000-yard career receiving mark in his 22nd NFL game.

Davis reached the 1,000-yard mark in fewer career games than all but two players for the franchise since 1970. In that time period, only Ernest Givins and Chris Sanders hit the mark in fewer games. Givins reached 1,000 receiving yards in his 14th career game in 1985, and Sanders took 21 games from 1995-1996 to reach the plateau. Davis tied Kendall Wright, who also hit 1,000 receiving yards in his 22nd game (2012-2013).

Titans/Oilers to reach 1,000 receiving yards in the fewest games at the beginning of a career, 1970-2018:

			Games to	
Pla	ayer	Season(s)	1,000 Rec Yards	
1.	Ernest Givins	1985	14	
2.	Chris Sanders	1995-1996	21	
3.	Corey Davis	2017-2018	22	
	Kendall Wright	2012-2013	22	
5.	Kenny Britt	2009-2010	23	

#10 - WR ADAM HUMPHRIES

5-11, 195, 6th Year, Clemson Click for complete bio

Week 9: Titans vs. Bears

Wide receiver Adam Humphries is in his sixth NFL season and his second campaign with the Titans in 2020. He was signed as an unrestricted free agent on March 15, 2019 after spending the first four years of his career (2015-18) with the Tampa Bay Buccaneers.



Humphries appeared in the first 12 games of the regular season before suffering an ankle injury, which caused him to be inactive for the final four games in December. His regular season totals included 37 receptions for 374 yards and a pair of touchdowns. He returned for the AFC Championship Game and registered four catches for 25 yards.

In 60 career games with the Buccaneers (17 starts), Humphries totaled 219 receptions for 2,329 yards and nine touchdowns, increasing his reception and yardage totals every season. He also returned 51 punts for

In 2018, Humphries set career highs with 76 receptions, 816 receiving yards and five touchdowns. Aligned in the slot (per Sportradar and Next Gen Stats), he ranked first in the NFL in receiving first downs (42), tied for second in receptions (59), and finished second in total yards after catch (319)

A native of Spartanburg, S.C., Humphries played four seasons at Clemson, where he accumulated 127 catches for 1,097 yards and three touchdowns in 53 career games.

He entered the NFL by signing with the Buccaneers as an undrafted free agent on May 11, 2015.

2020 Notes:

- > At Denver (9/14), finished second on the team with six receptions and 47 receiving yards. He had two receptions for 14 yards during the gamewinning drive in the fourth guarter. His six catches tied his high mark for number of receptions in a Titans uniform.
- > Against Jacksonville (9/20), posted a team-high five receptions for 48 yards and one touchdown. He scored on an 18-yard pass from Ryan Tannehill in the third quarter to register his first touchdown of 2020 and the 12th touchdown catch of his career.
- > At Minnesota (9/27), recorded four receptions for 41 yards, including a 23-vard catch
- Placed on reserve/COVID-19 on Oct. 2 and removed from the list on Oct. 14, 2020
- > Against Houston (10/18), finished second on the club with six receptions and 64 receiving yards. It was his third game of the season with at least five receptions. His 22-yard touchdown reception in the second quarter was his second touchdown catch of 2020 and his 13th career touchdown reception. He had three receptions for 24 yards during the game-tying drive late in the fourth quarter.
- > Against Pittsburgh (10/25), recorded a 19-yard reception during a second-quarter scoring drive.

GAME PREVIEW



Humphries' Career Regular Season Receiving Statistics:

Year	Team	GP	GS	Rec	Yds	Avg	Lg	TD
2015	TB	13	0	27	260	9.6	27	1
2016	TB	15	4	55	622	11.3	42t	2
2017	TB	16	3	61	631	10.3	43	1
2018	TB	16	10	76	816	10.7	51	5
2019	Ten	12	3	37	374	10.1	30	2
2020	Ten	6	1	22	219	10.0	23	2
Totals		78	21	278	2,922	10.5	51	13

Humphries' Career Regular Season Punt/Kickoff Return Statistics:

Year	Ieam	PK	Yds	Avg	Lg	טו	KK	Yds	Avg	Lg	<u> 10</u>
2015	TB	0	0	-	-	0	0	0	-	-	0
2016	TB	24	237	9.9	25	0	4	47	11.8	17	0
2017	TB	6	49	8.2	19	0	0	0	-	0	0
2018	TB	21	139	6.6	16	0	2	17	8.5	13	0
2019	Ten	12	78	6.5	21	0	0	0	-	-	0
2020	Ten	0	0	-	-	0	0	0	-	-	0
Totals		63	503	8.0	25	0	6	64	10.7	17	0

Humphries' 2019/Career Postseason Receiving Statistics:

Year	Team	GP	GS	Rec	Yds	Avg	Lg	TD
2019	Ten	1	0	4	25	6.3	9	0

Humphries' Regular Season Single-Game Highs:

Receptions - 10 vs. Carolina (1/1/17)

Receiving Yards - 102 vs. New Orleans (12/31/17)

Long Reception - 51 at Atlanta (10/14/18)

Receiving Touchdowns - 2 at Carolina (11/4/18)

Punt Returns - 5 at Arizona (9/18/16)

Punt Return Yards - 48 vs. Seattle (11/2716)

Punt Return Long - 25 at Arizona (9/18/16)

Kickoff Retuns - 1 (Six times, last vs. Philadelphia 9/16/18)

Kick Return Yards - 17 at San Francisco (10/23/16)

Kickoff Return Long - 17 at San Francisco (10/23/16)

Humphries' Playoff Single-Game Highs:

Receptions - 4 at Kansas City (1/19/20)

Receiving Yards - 25 at Kansas City (1/19/20)

Long Reception - 9 at Kansas City (1/19/20)

Receiving Touchdowns - (none)

2018 RECEIVING FROM THE SLOT

While playing for the Tampa Bay Buccaneers in 2018, **Adam Humphries** totaled 76 receptions for 816 yards and five touchdowns.

When he was aligned in the slot, Humphries was among the NFL's most productive players. Per Sportradar and Next Gen Stats, among all NFL wide receivers in the slot, Humphries ranked first in receiving first downs (42), tied for second in receptions (59), and finished second in total yards after catch (319).

Most first-down receptions from the slot among wide receivers in 2018:

Wic	de Receiver	1st Downs
1.	Adam Humphries	42
2.	Adam Thielen	38
3.	Cole Beasley	36
4.	JuJu Smith-Schuster	35
5.	Tyler Boyd	33

Week 9: Titans vs. Bears

Most receptions from the slot among wide receivers in 2018:

Wic	le Receiver	Receptions
1.	Adam Thielen	69
2.	Adam Humphries	59
	JuJu Smith-Schuster	59
4.	Dede Westbrook	55
5.	Cole Beasley	54

Most receiving yards from the slot among wide receivers in 2018:

Wic	le Receiver	Rec Yards
1.	Tyreek Hill	858
2.	JuJu Smith-Schuster	788
3.	Tyler Boyd	722
4.	Adam Thielen	718
5.	Adam Humphries	666

Most yards after catch from the slot among wide receivers in 2018:

Wid	e Receiver	Yards After Catch
1.	JuJu Smith-Schuste	er 349
2.	Adam Humphries	319
3.	Dede Westbrook	313
4.	Tyreek Hill	301
5.	Tyler Boyd	298

MORE TITANS WIDE RECEIVERS

14 - WR KALIF RAYMOND

5-8, 182, 3rd Year, Holy Cross

➤ Raymond joined the Titans as a member of the practice squad on Dec. 24, 2018. He was first promoted to the active roster from the practice squad on Oct. 26, 2019.

➤ In eight games in 2019, he produced nine receptions for 170 yards and one touchdown, four punt returns for 45 yards (11.3 avg.) and 18 kickoff returns for 403 yards (22.4 avg.). Additionally, he appeared in



two playoff games and totaled one reception for a 45-yard touchdown, one punt return for nine yards and four kickoff returns for 68 yards (17.0 avg.).

- > In 2018, Raymond spent a total of three games on the Titans practice squad, as well as one game on the New York Giants practice squad.
- > Raymond arrived in Tennessee with 12 games of NFL experience with the Denver Broncos, New York Jets and Giants. His statistics prior to joining the Titans included 29 punt returns for 210 yards and 20 kick returns for 408 yards.
- ➤ Raymond originally signed with the Broncos as a rookie free agent on May 6, 2016. He spent the majority of his rookie season on the Broncos practice squad before being elevated to the active roster and appearing in four contests. He tallied 11 punt returns for 111 yards and six kick returns for 137 yards.
- ➤ In 2017, Raymond spent time on the practice squads and active rosters of both the New York Jets and New York Giants. He appeared in two games for the Jets (Weeks 1-2) and returned five punts for 38 yards and three kicks for

85 yards. He was re-signed to the Jets practice squad for Weeks 3-4 before being waived and signed to the Giants' practice squad on Oct. 11, 2017. He was elevated to the active roster and saw action in six total contests for the Giants, returning 13 punts for six yards and 11 kicks for 186 yards.

- Raymond played in 40 games with 23 starts over four seasons (2012-15) as a wide receiver and return specialist for Holy Cross. He totaled 155 receptions for 1,683 yards and 14 touchdowns, returned 62 punts for 464 yards and a score, as well as 80 kick returns for 1,809 yards and two touchdowns.
- He is a native of Lawrenceville, Ga.

2020 Notes:

- > At Minnesota (9/27), led the team with a career-high 118 receiving yards on three receptions, logging his first career 100-yard game. He recorded a 44-yard reception during the first series of the game and then posted a career-long 61-yard catch in the third quarter, leading to a Titans touchdown two plays later. His receiving yardage total was the most by a Titans player on three or fewer receptions since Dec. 5, 2004, when Drew Bennett had 124 yards on three catches at Indianapolis. Raymond added a 30-yard kickoff return and two punt returns for five yards.
- Against Buffalo (10/13), recorded his second start of the season to set a career high. He totaled two receptions for 26 yards, two punt returns for 40 yards and two kickoff returns for 35 yards. He produced a career-long 40-yard punt return in the first quarter, beating his previous long of 25 yards (twice, last at Buffalo on Sept. 10, 2017). It was the longest punt return for the Titans since Adoree' Jackson's 46-yarder at Jacksonville on Sept. 17, 2017. He also caught a 20-yard pass to convert a third-and-20 in the first
- Against Houston (10/18), caught three passes for 32 yards (long of 20). He added three punt returns for 20 yards (long of 16) and three kickoff returns for 63 yards (long of 23).
- > Against Pittsburgh (10/25), returned one punt five yards and returned three kickoffs 43 yards (long of 23).

15 - WR NICK WESTBROOK-IKHINE (pronounced uh-KEEN-uh)

6-2, 211, Rookie, Indiana

- > The Lake Mary, Fla., native was originally signed by the Titans as an undrafted free agent on May 7, 2020. He was promoted to the Titans active roster on Sept 16 2020
- > The former Indiana product appeared in 52 games with 36 starts and totaled 144 receptions for 2,226 yards with 16 touchdowns over four collegiate
- ➤ Westbrook-Ikhine ranked sixth in school history in catches, seventh in yardage and touchdowns, and tied for seventh in 100-yard receiving games (six). He became the seventh Hoosier to reach 125 receptions and 2,000 yards.
- As a senior (2019), caught 42 passes for 572 yards and five touchdowns. His touchdowns total tied for the team lead.
- > As a junior (2018), recorded 42 catches for a team-leading 590 yards and four touchdowns. He averaged 49.2 yards per game and 14.0 yards per catch, which both ranked first on the team
- > As a sophomore (2016), totaled 995 receiving yards to lead the team and ranked seventh on Indiana's single-season list.

2020 Notes:

- > Against Jacksonville (9/20), made his NFL debut at wide receiver and on special teams.
- > Against Buffalo (10/13), registered his first NFL reception in the second quarter, picking up seven yards and a first down.
- > Against Houston (10/18), registered his first career start. He scored his first career points in the fourth quarter, catching a pass from Ryan Tannehill for a two-point conversion.





TITANS OFFENSIVE

CEN	IEK5
Nο	Name

No.	Name	Ht	Wt	Exp	College
62	Brewer, Aaron	6-1	274	R	Texas State
60	Jones, Ben	6-3	308	9	Georgia
52	Munver. Daniel	6-1	305	3	Colorado

GUARDS

No.	Name	Ht	Wt	Exp	College
64	Davis, Nate	6-3	316	2	Charlotte
75	Douglas, Jamil	6-4	309	3	Arizona State
76	Saffold III, Rodger	6-5	325	11	Indiana
	_				

TACKLES

No.	Name	Ht	Wt	Exp	College
71	Kelly, Dennis	6-8	321	9	Purdue
77	Lewan, Taylor (IR)	6-7	309	7	Michigan
72	Quessenberry, David	6-5	310	2	San Jose State
70	Sambrailo, Ty	6-5	311	6	Colorado State
79	Wilson, Isaiah	6-6	350	R	Georgia
					-

#64 - G NATE DAVIS

6-3, 316, 2nd Year, Charlotte Click for complete bio

Nate Davis is in his second NFL season in 2020. He was selected by the Titans in the third round (82nd overall) of the 2019 NFL Draft.

As a rookie in 2019, Davis played in 13 games with 12 starts at right guard. It was the highest number of starts at guard by a Titans rookie since Chance Warmack's 16 starts in 2013. He also started all three of the team's postseason games.



In four seasons at Charlotte (2015-18), Davis appeared in 41 career games with 37 starts. A four-year starter on the offensive line, Davis started at guard from 2015-17 before switching to right tackle for his senior season in 2018.

He is a native of Ashburn, Va.

Davis' Career Regular Season Games Played/Games Started:

Year	Team	GP	GS	Starts by Position	
2019	Ten	13	12	RG-12	
2020	Ten	7	7	RG-7	
NFL Totals		20	19	RG-19	

Davis' Career Postseason Games Played/Games Started:

Year	Team	GP	GS	Starts by Position	
2019	Ten	3	3	RG-3	
Playoff	Totals	3	3	RG-3	

STATISTICS

GAME PREVIEW

TEAM NOTES

PLAYER NOTES

6.3.203.04b

#60 • C BEN JONES

6-3, 303, 9th Year, Georgia Click for complete bio

Center **Ben Jones** is in his ninth NFL season and his fifth campaign with the Titans in 2020. He was signed as an unrestricted free agent on March 10, 2016.

From 2012 through 2019, Jones appeared in 127 of 128 possible regular season games, including starts in all but one game during his first four seasons in Tennessee.



Week 9: Titans vs. Bears

In 2019, Jones captained an offensive line that helped running back **Derrick Henry** win the NFL's rushing title (1,540 yards). He started all three playoff games en route to an AFC Championship Game appearance.

On Dec. 12, 2019, Jones was named the Titans nominee for the Walter Payton NFL Man of the Year Award. Considered one of the league's most prestigious honors, the award recognizes an NFL player for outstanding community service activities off the field, as well as excellence on the field.

On Nov. 3, 2019, Jones' streak of 120 consecutive games played and 88 consecutive starts came to an end when he was deactivated with a concussion. At the time, Jones' consecutive games streak tied Kansas City's **Mitchell Schwartz** for the longest active streak in the NFL among offensive linemen, and his starting streak ranked first in the NFL among all centers.

Jones started all 16 games at center in 2018, registering a start in every contest for the fifth consecutive season, dating back to his third year in Houston (2014).

In his first year in Tennessee, Jones played a key role in an offensive turnaround. The veteran was a key cog in a line that helped the Titans finish 11th overall in offense, third in rushing and tied for seventh in fewest sacks allowed.

Jones was originally selected by the Houston Texans in the fourth round (99th overall) of the 2012 NFL Draft. Over the following four seasons, he started contests at center and both guard spots. He was a starter on two playoff teams in Houston (2012 and 2015).

In 2015, Jones started every game at center, extending his streak of consecutive regular season games played to 64, which was the second-longest active streak among NFL centers at the conclusion of the season.

A native of Centreville, Ala., Jones attended the University of Georgia, where his 49 total starts ranked third in school annals. He was a two-time All-SEC selection by the league's coaches and was named to Georgia's Team of the Decade. As a senior (2011), the team captain earned All-SEC first-team honors.

Jones' Career Regular Season Games Played/Games Started:

Year	Team	GP	GS	Starts by Position
2012	Hou	16	10	RG-10
2013	Hou	16	1	RG-1
2014	Hou	16	16	LG-16
2015	Hou	16	16	C-16
2016	Ten	16	16	C-16
2017	Ten	16	16	C-16
2018	Ten	16	16	C-16
2019	Ten	15	15	C-15
2020	Ten	7	7	C-7
NFL To	tals	134	113	C-86, LG-16, RG-11

Jones' Career Postseason Games Played/Games Started:

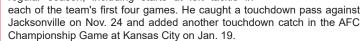
Year	Team	GP	GS	Starts by Position
2012	Hou	2	2	RG-2
2015	Hou	1	1	C-1
2017	Ten	2	2	C-2
2019	Ten	3	3	C-3
Playoff Totals		8	8	C6, RG-2

#71 - T DENNIS KELLY

6-8, 321, 9th Year, Purdue Click for complete bio

Dennis Kelly is in his ninth NFL season and his fifth campaign with the Titans in 2020. He was acquired in a trade with the Philadelphia Eagles on Aug. 16, 2016. In exchange for Kelly, the Titans dealt wide receiver Dorial Green-Beckham to the Eagles.

Kelly appeared in 15 games during the 2019 regular season, including starts at left tackle in



Kelly played in 11 games in 2018 with five starts at right tackle. It was the third-highest start total of his career.

Kelly played in all 16 games in both 2016 and 2017. During that time he had a regular role in the team's "heavy" personnel package and earned six total starts—six in 2016 and one in 2017. He helped the Titans rush for an average of 136.7 yards per game in 2016, which ranked third in the NFL.

Kelly entered the NFL as a fifth-round selection by the Eagles in the 2012 NFL Draft. In four seasons with the Eagles, he recorded 15 starts and 30 games played. He recorded nine starts with the Eagles at right tackle, four starts at right guard and two starts at left guard.

A native of Chicago Heights, Ill., Kelly was a team captain and a twotime offensive MVP at Purdue. He started his final three seasons at left tackle for the Boilermakers.

Kelly's Career Regular Season Games Played/Games Started:

Year	Team	GP	GS	Starts by Position	
2012	Phi	13	10	RG-3, RT-7	
2013	Phi	0	0		
2014	Phi	3	3	LG-2, RG-1	
2015	Phi	14	2	RT-2	
2016	Ten	16	6	TE-6	
2017	Ten	16	1	TE-1	
2018	Ten	11	5	RT-5	
2019	Ten	15	4	LT-4	
2020	Ten	7	7	RT-7	
NFL To	otals	95	38	LT-4, LG-2, RG-4, RT-21,	TE-7

Kelly's Career Postseason Games Played/Games Started:

Year	Team	GP	GS	Starts by Position
2017	Ten	2	0	
2019	Ten	3	0	
Dlavof	f Totale	5	0	

#77 - T TAYLOR LEWAN

6-7, 309, 7th Year, Michigan Click for complete bio

Tackle **Taylor Lewan** is in his seventh NFL season in 2020. He was selected by the Titans with the 11th overall pick of the 2014 NFL Draft and received a multi-year contract extension in 2018.

Lewan was placed on injured reserve on Oct. 19, 2020, one day after suffering a knee injury against the Houston Texans. He started each of the team's first five games of the season.



In 2019, Lewan registered 12 starts during the regular season, anchoring an offensive line that helped running back **Derrick Henry** win the NFL's rushing title (1,540 yards). He started all three playoff games, including the AFC Championship Game.

Lewan was named to the Pro Bowl for the third consecutive season in 2018. He played and started in 15 of the team's 16 games at left tackle, marking his fourth consecutive season with at least 15 starts.

In 2017, Lewan became the team's first offensive lineman to make multiple Pro Bowls since center **Kevin Mawae** from 2008–2009. Lewan started all 16 games for the second consecutive season in 2017 and added starts in both postseason contests.

In 2016, Lewan started all 16 games for the first time. The left tackle was the anchor a line that helped the Titans finish 11th overall in offense, third in rushing and tied for seventh in fewest sacks allowed.

TennesseeTitans.com/Media

As a rookie in 2014, Lewan played in 11 games with six starts before suffering an ankle injury. He played as a reserve for the first five games and then started in six consecutive contests before the injury caused him to be inactive the final five weeks. For his efforts, Lewan was named to the Pro Football Writers of America All-Rookie Team.

In four seasons at Michigan, Lewan appeared in 50 games with 48 starts at left tackle. He started the final 41 games of his career and was named the Big Ten Conference Offensive Lineman of the Year in 2012 and 2013. As a senior in 2013, he started all 13 games at left tackle for the third consecutive season and was named second-team *Associated Press* All-American.

At the 2014 NFL Scouting Combine, he ran the 40-yard dash in 4.87 seconds, beating all other offensive linemen in his class and clocking the fourth-fastest time among offensive linemen in the last five years (2010-14). He also ranked among the top offensive linemen at the 2014 combine in the broad jump (first at nine feet, nine inches), vertical jump (tied for third at 30.5 inches) and three-cone drill (fourth at 7.39 seconds).

A native of Cave Creek, Ariz., Lewan became the first offensive tackle selected by the Titans/Oilers in the first round since tackle Brad Hopkins (13th overall) in 1993.

Lewan's Career Regular Season Games Played/Games Started:

Year	Team	GP	GS	Starts by Position	_
2014	Ten	11	6	LT-6	
2015	Ten	15	15	LT-15	
2016	Ten	16	16	LT-16	
2017	Ten	16	16	LT-16	
2018	Ten	15	15	LT-15	
2019	Ten	12	12	LT-12	
2020	Ten	5	5	LT-5	
NFL To	tals	90	85	LT-85	

Lewan's Career Postseason Games Played/Games Started:

Year	Team	GP	GS	Starts by Position	_
2017	Ten	2	2	LT-2	
2019	Ten	3	3	LT-3	_
Playoff	Totals	5	5	LT-5	

#76 • G RODGER SAFFOLD III

6-5, 325, 11th Year, Indiana Click for complete bio

Guard **Rodger Saffold III** is in his 11th NFL season and his second campaign with the Titans in 2020. He was signed by the Titans as an unrestricted free agent from the Los Angeles Rams on March 15, 2019.

In 2019, Saffold started all 16 games for the second consecutive season and for the fourth time

in his career. He was a key member of an offensive line that helped running back **Derrick Henry** win the NFL's rushing title (1,540 yards). He started all three playoff games, including the AFC Championship Game.

During the first nine seasons of his career (2010-18), Saffold appeared in 114 regular season games with 111 starts. He also gained experience in the postseason, starting four career playoff games, including all three postseason contests on the Rams' run to Super Bowl LIII at the conclusion of 2018.

From 2017-18, Saffold played an integral role in one of the NFL's topranked offenses. According to STATS Inc., he allowed only two sacks during that time.

Saffold is extremely versatile, having started with the Rams at right tackle (three games), left tackle (36), right guard (13) and left guard (43).

A native of Bedford, Ohio, he spent four seasons at Indiana University (2006-09), where he started 41 career games and earned All-Big Ten honors as a senior.

Saffold was originally selected by the Rams in the second round (33rd overall) of the 2010 NFL Draft.

Saffold's Career Regular Season Games Played/Games Started:

Year	Team	GP	GS	Starts by Position
2010	StL	16	16	LT-16
2011	StL	9	9	LT-9
2012	StL	10	10	LT-10
2013	StL	12	9	RG-5, RT-3, LT-1
2014	StL	16	16	LG-13, RG-3
2015	StL	5	5	RG-5
2016	LAR	15	15	LG-12, LT-2, RT-1
2017	LAR	15	15	LG-15
2018	LAR	16	16	LG-16
2019	Ten	16	16	LG-16
2020	Ten	7	7	LG-7
NFL To	tals	137	134	LG-79, LT-38, RG-13, RT-4

Saffold's Career Postseason Games Played/Games Started:

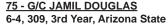
Year	Team	GP	GS	Starts by Position	
2017	LAR	1	1	LG-1	
2018	LAR	3	3	LG-3	
2019	Ten	3	3	LG-3	
Plavoff	Totals	7	7	LG-7	

MORE TITANS OFFENSIVE LINEMEN

62 - C AARON BREWER

6-1, 274, Rookie, Texas State

- ➤ Brewer was signed by the Titans as an undrafted free agent on May 7, 2020.
- > The Dallas, Texas, native appeared in 48 games with 47 consecutive starts in four seasons at Texas State.
- > He started at least five games at every position on the offensive line. He totaled eight starts at left tackle, seven starts at left guard, 15 starts at center, five starts at right guard and 12 starts at right tackle.
- ➤ As a senior, he started all 12 contests at right tackle and earned All-Sun Belt second-team recognition. He was the highest-graded offensive lineman in the Sun Belt Conference (82.8) by Pro Football Focus, surrendering just three combined sacks and hits in 496 snaps in pass protection.



- > Douglas was signed by the Titans to the practice squad on Oct. 3, 2018.
- ➤ The 6-foot-4-inch, 309-pounder was originally drafted by the Miami Dolphins in the fourth round (114th overall) of the 2015 NFL Draft and has also spent time with the New England Patriots, Atlanta Falcons and Indianapolis Colts.
- Falcons and Indianapolis Colts.

 In 2019, Douglas appeared in 15 games for the

 Titans and made four starts at right quard and one start a
- Titans and made four starts at right guard and one start at center. Made his postseason debut and saw action in all three playoff contests.
- Douglas helped open holes for Derrick Henry to lead the NFL with 1,540 rushing yards in 2019.
- ➤ In 2015, rookie Douglas saw action in a career-high 16 games for the Dolphins and made a career-high six starts with four at right guard and two at center.
- ➤ In four seasons at Arizona State (2011-14), Douglas appeared in 53 games and made 40 consecutive starts. A three-year starter, Douglas made 27 starts at guard and 13 at tackle.

52 - C DANIEL MUNYER 6-1, 305, 3rd Year, Colorado

- ➤ Munyer was signed by the Titans to the team's practice squad on Oct. 8, 2019 after previously spending time with the Kansas City Chiefs (2015-16), Arizona Cardinals (2016-2018) and Indianapolis Colts (2019).
- ➤ The 6-foot-1-inch, 305-pounder originally signed with Kansas City as a rookie free agent following the 2015 NFL Draft.
- > The Harbor City, Calif., native appeared in 16 total games with one start at right guard prior to joining the Titans.



GAME PREVIEW

PLAYER NOTES



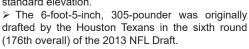


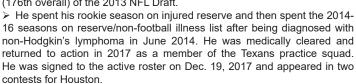
MORE TITANS OFFENSIVE LINEMEN

➤ In four seasons at Colorado (2011-14), Munyer played in 43 games with 39 starts, including 36 consecutive starts over his final three seasons. Thirty of his starts came at right guard, and he made six starts at center.

72 - OL DAVID QUESSENBERRY 6-5, 305, 2nd Year, San Jose State

➤ Quessenberry was promoted from the practice squad to the 53-man roster on Oct. 27, 2020. He spent the season's first seven weeks on the practice squad and appeared in two contests—one game as a COVID-19 replacement and one game as a standard elevation.





> The La Jolla, Calif., native appeared in a career-high four games in 2019 with the Titans and recorded his first career touchdown catch.

➤ In four seasons at San Jose State (2009-12), Quessenberry appeared in 49 games, starting the final 37 contests he appeared in at left tackle.

70 - T TY SAMBRAILO 6-5, 311, 6th Year, Colorado State

> Sambrailo was signed by the Titans as a free agent on March 25, 2020.

➤ The 6-foot-5-inch, 311-pounder was originally drafted by the Denver Broncos in the second round (59th overall) of the 2015 NFL Draft. He appeared in 57 games with 13 starts during his first five NFL seasons with the Broncos (2015-16) and the Atlanta Falcons (2017-19).



> He started 42 of 48 games during his career at Colorado State, seeing time at all five positions along the offensive line in four seasons with the Rams.

 \succ He helped lead the Rams to their best record (10-3) since 2000 and blocked for a 4,000-yard passer (Grayson - 4,006) and 1,200-yard rusher (Hart - 1,275).

> He is a native of Watsonville, Calif.

79 - T ISAIAH WILSON 6-6, 350, Rookie, Georgia

> The Brooklyn, N.Y., native was selected by the Titans in the first round (29th overall) of the 2020 NFL Draft.

After redshirting in 2017, Wilson played two seasons at Georgia (2018-19), appearing in 25 total games with 24 starts. All of his starts came at right tackle. The Bulldogs finished 11-3 in 2018 and 12-2 in 2019 in his two playing seasons in Athens.



> As a senior, Wilson played in 11 games, starting in 10. He played every offensive snap vs. Kentucky, Florida, Auburn and Texas A&M and over 95 percent of offensive snaps in three others: Vanderbilt, Tennessee and Missouri.



TITANS DEFENSIVE LINEMEN

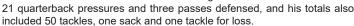
No.	Name	Ht	Wt	Exp	College
94	Crawford, Jack	6-5	274	9	Penn State
92	Dickerson, Matt	6-5	292	3	UCLA
90	Jones, DaQuan	6-4	322	7	Penn State
98	Simmons, Jeffery	6-4	305	2	Mississippi State
	•				

#90 - DL DAQUAN JONES

6-4, 322, 7th Year, Penn State Click for complete bio

Defensive lineman **DaQuan Jones** is in his seventh NFL season in 2020. He was selected by the Titans in the fourth round (112th overall) of the 2014 NFL Draft.

In 2019, Jones started all 16 games for the fourth time in his career and for the second consecutive season. He achieved career highs with



In 2018, Jones started all 16 games and tallied 39 tackles on the season. He added 14 quarterback pressures, a career-high four tackles for loss and one pass defensed.

Jones was placed on injured reserve on Dec. 4, 2017 due to a bicep injury he suffered the previous day against the Houston Texans. It concluded a season in which he totaled a career-high 3.5 sacks. The injury put an end to his streak of 45 consecutive starts.

Jones was one of two Titans who started every game from 2015–2016, holding down a spot at defensive end for consecutive seasons. Outside linebacker **Brian Orakpo** was the other member of the team to start every game in that time period.

As a rookie, Jones appeared in seven games with one start. He registered 13 tackles, a sack, three quarterback pressures, two tackles for loss and a forced fumble.

A leader at Penn State during a time of turmoil, Jones started 23 of 46 college games, with all of his starting assignments coming during the last two seasons. Jones finished his career with 92 tackles, adding 4.5 sacks for minus 28 yards, 15.5 stops for losses totaling 55 yards, two fumble recoveries and a pass deflection.



As a senior in 2013, he started all 12 games at defensive tackle, finishing fifth on the team with a career-high 56 tackles (33 solos). His tackle total was the most for any interior defensive lineman in the Big Ten during the 2013 campaign. Jones was named first-team All-Big Ten by the league's coaches and second-team All-Conference by the media. He was named Penn State's Outstanding Senior Player and the recipient of the team's Reid-Robinson Award.

Jones is a native of Johnson City, N.Y.

2020 Notes:

- > At Denver (9/14), registered two tackles on Monday Night Football.
- > Against Jacksonville (9/20), tallied four tackles.
- > At Minnesota (9/27), collected a pair of tackles and two quarterback pressures.
- > Placed on reserve/COVID-19 on Sept. 29 and removed from the list on Oct. 11.
- > Against Buffalo (10/13), posted a pair of tackles.
- ➤ Against Houston (10/18), recorded his first half sack of the season (7.5 career sacks) in the first quarter, teaming with Harold Landry III to drop Deshaun Watson for a three-yard loss. He totaled two tackles for loss in the contest.
- Against Pittsburgh (10/25), posted three tackles.
- > At Cincinnati (11/1), contributed one tackle.

Jones' Career Regular Season Statistics:

Year	GP	GS	Tackle	Sack	TFL	QBP	Int	PD	FF	FR
2014	7	1	13	1.0	2	3	0	0	1	0
2015	16	16	67	0.0	2	15	0	0	0	1
2016	16	16	29	1.5	1	8	0	0	0	1
2017	12	12	36	3.5	1	9	0	0	0	0
2018	16	16	39	0.0	4	14	0	1	0	0
2019	16	16	50	1.0	1	21	0	3	0	0
2020	7	7	18	0.5	2	3	0	0	0	0
Totals	90	84	250	7.5	13	73	0	4	1	2

Jones' Career Postseason Statistics:

Year	GP	GS	Tackle	Sack	TFL	QBP	Int	PD	FF	FR
2019	3	3	9	0.5	0	3	0	0	0	0

Jones' Regular Season Single-Game Highs:

Tackles - 7 (Three times, last at Buffalo, 10/7/18)

Sacks - 2 at Indianapolis (11/26/17)

Quarterback Pressures - 4 (Twice, last vs. L.A. Chargers, 10/20/19)

Forced Fumble - 1 vs. Indianapolis (12/28/14)

Fumble Recovery - 1 (Twice, last vs. Houston, 1/1/17)

Jones' Playoff Single-Game Highs:

Tackles - 4 at Kansas City (1/19/20)

Sacks - 0.5 at Kansas City (1/19/20)

#98 • DT JEFFERY SIMMONS

6-4, 305, 2nd Year, Mississippi State Click for complete bio

Defensive lineman **Jeffery Simmons** is in his second NFL season. He was selected by the Titans in the first round (19th overall) of the 2019 NFL Draft.

Simmons began his rookie season on the nonfootball injury list due to a knee injury he suffered during training in February 2019. He missed the first six games of the season before joining the 53-man roster in Week 7.



His rookie totals included 40 tackles, two sacks, two tackles for loss, 14 quarterback pressures and one pass defensed in nine games (seven starts). He added four tackles, three quarterback pressures and a fumble recovery in three playoff contests.

During a three-year career as a defensive tackle at Mississippi State, Simmons appeared in 38 contests with 28 starts. He finished his career ranked sixth in school history with 32.5 in tackles for loss. He also tied for sixth in MSU annals with five forced fumbles and tied for fourth with three blocked kicks. His totals also included 163 tackles, seven sacks, seven passes defensed and two defensive touchdowns.

He was a first-team All-SEC selection as a sophomore and junior



and was one of two players in the nation to be named a Bednarik Award Semifinalist in both 2017 and 2018.

As a junior in 2018, Simmons was named second-team All-American after totaling 63 tackles, 17 tackles for loss and two sacks. His 17 tackles for loss led the team, ranked fourth in the SEC and were the third-most in single-season school history.

During his sophomore season (2017), he set a career high with five sacks and added 12 tackles for loss. With three total blocked kicks and punts, he became the first SEC player since 2004 to lead the nation in the category.

Simmons is a native of Macon, Miss.

2020 Notes:

- > At Denver (9/14), tallied four tackles and a fumble recovery on Monday Night Football. He notched his first career fumble recovery in the second quarter on a reception by Melvin Gordon III (fumble forced by Kevin Byard). He recovered the ball at Denver's 23-yard line, and the offense scored a touchdown on the ensuing drive.
- ➤ Against Jacksonville (9/20), helped clinch the victory by batting a pass at the line of scrimmage that was then picked off by outside linebacker Harold Landry III on the Jaguars' final possession. It was the second consecutive game in which Simmons was involved in a takeaway after recovering a fumble in the season opener at Denver. He added three tackles against the Jaguars.
- > At Minnesota (9/27), produced five total tackles, one sack, one tackle for loss and a career-high five quarterback pressures. He forced the Vikings to punt with a six-yard sack of Kirk Cousins on third down in the first quarter. It was his first sack of 2020 and the third sack of his career.
- > Placed on reserve/COVID-19 on Oct. 3 and removed from the list on Oct. 15.
- > Against Houston (10/18), registered his second sack of the season and the fourth sack of his career in the fourth quarter, taking down Deshaun Watson for a 12-yard loss on third down. He tied his career high with six tackles and also batted down a pass by Watson on a two-point conversion attempt with less than two minutes remaining in the fourth quarter. The play kept the Titans' deficit to seven points (36-29), and the Titans offense subsequently drove to tie the score and force overtime.
- ➤ Against Pittsburgh (10/25), registered three tackles and a pass defensed. He deflected a Ben Roethlisberger pass in the third quarter that was subsequently intercepted by linebacker Jayon Brown. It was the second time in 2020 that Simmons tipped a pass that was then intercepted (Sept. 20 vs. Jacksonville).
- > At Cincinnati (11/1), contributed four tackles.

Simmons' Career Regular Season Statistics:

Year	GP	GS	Tackle	Sack	TFL	QBP	Int	PD	FF	FR	
2019	9	7	40	2.0	2	14	0	1	0	0	
2020	6	6	25	2.0	2	10	0	2	0	1	
Totals	15	13	65	4.0	4	24	0	3	0	1	

TEAM NOTES

NEC 5

Simmons' 2019/Career Postseason Statistics:

Year	GP	GS	Tackle	Sack	TFL	QBP	Int	PD	FF	FR
2019	3	0	4	0.0	0	3	0	0	0	1

Simmons' Regular Season Single-Game Highs:

Tackles - 6 (Three times, last vs. Houston, 10/18/20)

Sacks - 1 (Four times, last vs. Houston, 10/18/20)

Quarterback Pressures - 5 at Minnesota (9/27/20)

Tackles for Loss - 1 (Three times, last at Minnesota, 9/27/20)

Fumble Recoveries - 1 at Denver (9/14/20)

Simmons' Playoff Single-Game Highs:

Tackles - 2 (Twice, last at Baltimore, 1/11/20) Fumble Recoveries - 1 at Baltimore (1/11/20)

MORE TITANS DEFENSIVE LINEMEN

94 - DL JACK CRAWFORD 6-5, 274, 9th Year, Penn State

- > Crawford was signed by the Titans as an unrestricted free agent on April 8, 2020.
- > The London, United Kingdom, native was originally selected by the Oakland Raiders in the fifth round (158th overall) of the 2012 NFL Draft and was spent his first two seasons with the Raiders. He then played three seasons with the Dallas Cowboys (2014-16) and three seasons with the Atlanta Falcons (2017-2019).



- In 2019, he played in all 16 games with four starts for the Falcons and totaled 27 tackles, one tackle for loss and a half sack.
- In 2018, Crawford played in all 16 games with a career-best 11 starts for the Falcons and recorded career-bests with 35 tackles and six sacks.
- In 2016, his final season in Dallas, Crawford saw action in all 16 games and posted 27 tackles, 3.5 sacks, and 12 quarterback pressures.
- ➤ In 2015, Crawford played in all 16 games for the first time in his career and registered 18 tackles, four sacks which ranked fourth on the team, 10 quarterback pressures and three tackles for loss.
- In four seasons at Penn State, he saw action in 49 games with 33 starts and tallied 89 tackles, 14 sacks, 26.5 stops for loss, 11 passes defensed, three fumble recoveries and a forced fumble.

2020 Notes:

- At Denver (9/14), made his Titans debut on Monday Night Football.
- Against Jacksonville (9/20), recorded a 20-yard sack of quarterback Gardner Minshew in the second quarter. It was his first sack as a member of the Titans and the 17th sack of his career. It was the most sack yards recorded on a single play by the Titans since William Hayes registered a 21-yard sack at San Francisco on Nov. 8, 2009.

92 - DE MATT DICKERSON 6-5, 292, 3rd Year, UCLA

- > Matt Dickerson was signed by the Titans as an undrafted free agent on May 11, 2018.
- > His 2019 totals included two tackles, one quarterback pressure and one tackle for loss in five games. He added one tackle in three playoff contests.



- As a rookie in 2018, he totaled three tackles in
- > Dickerson appeared in 44 games with 16 starts over four seasons at UCLA. He totaled 97 tackles, seven tackles for loss, four passes defensed and 1.5 sacks as a Bruin.
- > As a senior in 2017, he started seven games before missing the remainder of the season due to injury. Prior to the injury he recorded 21 tackles and a tackle for loss.
- Dickerson is a native of San Mateo, Calif.

91 - DL LARRELL MURCHISON 6-2, 297, Rookie, North Carolina State

- > Murchison was selected by the Titans in the fifth round (174th overall) of the 2020 NFL Draft.
- > During a two-year stint as a defensive tackle at North Carolina State, Murchison started in all 25 contests. He finished his Wolfpack career with 85 tackles, 11 sacks, 20 tackles for loss, five quarterback hits, an interception, three passes defensed and three fumble recoveries.



- In 2019, Murchison was named second-team All-ACC after leading the Wolfpack with a 12 tackles for loss and seven sacks as a senior.
- In 2018, Murchison received N.C. State's Cary Brewbaker Award for Defensive Lineman of the Year, as well as the Alpha Wolf Rising Award, which is given to the Most Improved Player.
- > The Elizabethtown, N.C., native started his collegiate career at Louisburg (N.C.) College and was named a NJCAA junior-college honorable mention All-American

2020 Notes:

Week 9: Titans vs. Bears

> Against Jacksonville (9/20), made his NFL debut and was credited with one tackle.



TITANS INSIDE LINEBACKERS

No.	Name	Ht	Wt	Ехр	College
56	Bates, Daren	5-11	225	8	Auburn
55	Brown, Jayon	6-0	226	4	UCLA
49	Dzubnar, Nick	6-1	240	6	Cal Poly-San Luis Obispo
54	Evans, Rashaan	6-2	232	3	Alabama
51	Long Jr., David	5-11	227	2	West Virginia
	-				-

#55 • ILB JAYON BROWN

6-0, 226, 4th Year, UCLA Click for complete bio

Linebacker Jayon Brown is in his fourth NFL season in 2020. He was selected by the Titans in the fifth round (155th overall) of the 2017 NFL Draft.

Brown appeared in 14 contests in 2019 with a career-high 14 starts. He finished third on the team and set a career high with 117 tackles while adding one sack, four tackles for loss, seven quarterback



pressures, one interception, nine passes defensed and one fumble return for a touchdown. He added eight tackles and one pass defensed in two postseason contests.

Brown played in all 16 games with nine starts in 2018. He finished second on the defense with 107 tackles and six sacks, and his 18 quarterback pressures tied for the second-highest total on the team. He was one of only six NFL linebackers with at least six sacks, one interception, one forced fumble and one fumble recovery during the season.

As a rookie, Brown appeared in all 16 regular season games and both postseason games as the team's nickel linebacker. He registered 67 tackles, which tied for the 10th-highest total by a "Titans era" rookie (1999present) and ranked fifth among the team's rookie linebackers in that span.

In four seasons at UCLA (2013-16), Brown appeared in 49 games with 21 starts and totaled 220 tackles, three sacks, nine tackles for loss, three interceptions, 15 passes defensed, one forced fumble and four fumble recoveries. He started 21 games over his final two seasons and totaled nine games with double-digit tackles.

As a senior in 2016, he earned first-team All-Pac-12 honors after leading the Bruins with 119 tackles, which tied for 16th on the all-time school single-season list. He added 2.5 sacks, seven tackles for loss, three interceptions, 23 passes defensed and two fumble recoveries.

Brown is a native of Long Beach, Calif.

2020 Notes:

- > At Denver (9/14), registered five tackles and a tackle for loss on Monday Night Football.
- > Against Jacksonville (9/20), totaled seven tackles, one tackle for loss, one quarterback pressure and one pass defensed.
- > At Minnesota (9/27), led the defense with eight tackles and added a pass defensed and two quarterback pressures.
- > Against Buffalo (10/13), recorded five tackles and forced fumble (recovered by Buffalo) in his 50th career game.
- Against Houston (10/18), credited with a team-high 10 tackles, including a tackle for loss.
- > Against Pittsburgh (10/25), credited with an interception, a team-high and career-high four passes defensed, and tied for the team lead with eight tackles. He intercepted a Ben Roethlisberger pass in the third quarter for his first interception of 2020 on a pass that was deflected by Jeffery Simmons. The play gave Brown three career interceptions. He also helped cause an interception in the fourth quarter when he defended a pass from Ben Roethlisberger to JuJu Smith-Schuster that was then picked off by Amani
- At Cincinnati (11/1), led the team and set a season high through seven games with 12 total tackles.

Brown's Career Regular Season Statistics:

Year	GP	GS	Tackle	Sack	TFL	QBP	Int	PD	FF	FR
2017	16	0	67	1.5	2	6	0	4	0	1
2018	16	9	107	6.0	6	18	1	7	2	1
2019	14	14	117	1.0	4	7	1	9	0	1
2020	7	7	55	0.0	3	3	1	6	1	0
Totals	53	30	346	8.5	15	33	3	26	3	3

Brown's Career Postseason Statistics:

Year	GP	GS	Tackle	Sack	TFL	QBP	Int	PD	FF	FR
2017	2	0	5	0.0	0	0	0	1	0	0
2019	2	2	8	0.0	0	0	0	1	0	0
Totals	4	2	13	0.0	0	0	0	2	0	0

Brown's NFL Regular Season Single-Game Highs:

Tackles - 16 vs. Jacksonville (11/24/19)

Sacks - 1 (Seven times, last at Atlanta, 9/29/19)

Interceptions - 1 (Three times, last vs. Pittsburgh, 10/25/20)

Pass Defensed - 4 vs. Pittsburgh (10/25/20)

Forced Fumbles - 1 (Three times, last vs. Buffalo, 10/13/20) Fumble Recoveries - 1 (Three times, last at Oakland, 12/8/19)

Brown's NFL Playoff Single-Game Highs:

Tackles - 5 at Kansas City (1/19/20)



SACKS AMONG YOUNG NFL LINEBACKERS

Week 9: Titans vs. Bears

Inside linebacker Jayon Brown was one of the Titans' top pass rushers in 2018, his second NFL season. He finished second on the team with six sacks and also tied for second place on the defense with 18 quarterback pressures.

Brown was one of the NFL's top pass rushers among young linebackers. Counting both inside and outside linebackers in their rookie, first or second seasons, only three players ranked ahead of Brown in sacks-Pittsburgh Steelers 3-4 outside linebacker T.J. Watt (13.0), Denver Broncos 3-4 outside linebacker Bradley Chubb (12.0) and Indianapolis Colts 4-3 outside linebacker **Darius Leonard** (7.0). Brown tied with Detroit Lions 4-3 middle linebacker Jarrad Davis (6.0).

Most sacks in 2018 among rookie, first- or second-year linebackers:

Play	rer	Team	Position	Year	Sacks	
1.	T.J. Watt	Pittsburgh Steelers	OLB	2	13.0	
2.	Bradley Chubb	Denver Broncos	OLB	R	12.0	
3.	Darius Leonard	Indianapolis Colts	OLB	R	7.0	
4.	Jayon Brown	Tennessee Titans	ILB	2	6.0	
	Jarrad Davis	Detroit Lions	MLB	2	6.0	
6.	Roquan Smith	Chicago Bears	ILB	R	5.0	
7.	Harold Landry	Tennessee Titans	OLB	R	4.5	
	Genard Avery	Cleveland Browns	OLB	R	4.5	
9.	Lorenzo Carter	New York Giants	OLB	R	4.0	
	Haason Reddick	Arizona Cardinals	OLB	2	4.0	

BROWN IN ELITE GROUP IN 2018

Jayon Brown emerged in 2018 as one of the top playmakers on the Titans defense. He was one of only six NFL linebackers during the season to accumulate at least six sacks, one interception, one forced fumble and one opponent fumble recovery, joining Denver's Von Miller, Chicago's Khalil Mack, Kansas City's Justin Houston, Indianapolis' Darius Leonard and Buffalo's Lorenzo Alexander.

NFL linebackers in 2018 with at least six sacks, one interception, one forced fumble and one opponent fumble recovery:

				Forced	Орр
Player	Team	Sacks	Int	Fum	Fum Rec
Von Miller	Denver Broncos	14.5	1	4	3
Khalil Mack	Chicago Bears	12.5	1	6	2
Justin Houston	Kansas City Chiefs	9.0	1	5	3
Darius Leonard	Indianapolis Colts	7.0	2	4	2
Lorenzo Alexander	Buffalo Bills	6.5	2	2	1
Jayon Brown	Tennessee Titans	6.0	1	2	1

#54 - ILB RASHAAN EVANS

6-2, 232, 3rd Year, Alabama Click for complete bio

Linebacker Rashaan Evans is in his third NFL season in 2020. He was selected by the Titans with the 22nd pick in the first round of the 2018 NFL Draft. The Titans traded up from the 25th spot in order to take the former Alabama standout.

In 2019, Evans started all 16 games at inside linebacker and led the Titans with 139 tackles and

11 tackles for loss. He added 2.5 sacks, 11 quarterback pressures, one pass defensed and one fumble return for a touchdown. He started all three postseason games and finished second on the squad with 22 tackles, including a team-high three tackles for loss.

During his rookie season, Evans overcame an injury that kept him out of the preseason. He played in 15 games with seven starts at inside linebacker and totaled 63 tackles, six quarterback pressures, two tackles for loss and three passes defensed.

In four seasons with the Crimson Tide (2014-2017), Evans appeared in 53 games with 14 starts and totaled 152 tackles, 15.0 sacks, 23.5 tackles for loss, five passes defensed, 19 quarterback hurries, two forced fumbles and two fumble recoveries. During his four years there, he appeared in three CFP National Championship contests with two victories.

As a senior in 2017, Evans started 12 games and tied for the team lead with 74 tackles. He led the Crimson Tide with 13 tackles for loss despite



Following his senior campaign, he was named a first-team All-American by the AFCA, earned first-team All-SEC honors from Associated Press and second-team All-SEC honors from the conference coaches.

Evans is a native of Auburn, Ala.

2020 Notes:

GAME PREVIEW

- > Against Jacksonville (9/20), totaled seven tackles.
- > At Minnesota (9/27), recovered a fumble by Dalvin Cook in the first quarter and returned the ball 25 yards to help set up a field goal on the ensuing drive. It was his second career fumble recovery (first of 2020). He also tied for the team lead with seven tackles.
- > Against Buffalo (10/13), led the defense with nine tackles.
- > Against Houston (10/18), posted seven tackles and a quarterback pressure.
- Against Pittsburgh (10/25), totaled five tackles and one pass defensed.
- > At Cincinnati (11/1), notched six tackles.

Evans' Career Regular Season Statistics:

Year	GP	GS	Tackle	Sack	TFL	QBP	Int	PD	FF	FR
2018	15	7	63	0.0	2	6	0	3	0	0
2019	16	16	139	2.5	11	11	0	1	0	1
2020	7	7	41	0.0	0	1	0	1	0	1
Totals	38	30	243	2.5	13	18	0	5	0	2

Evans' 2019/Career Postseason Statistics:

Year	GP	GS	Tackle	Sack	TFL	QBP	Int	PD	FF	FR
2019	3	3	22	0.0	3	2	0	0	0	0

Evans' Regular Season Single-Game Highs:

Tackles - 14 vs. Tampa Bay (10/27/19)

Sacks - 1 (Twice, last vs. Jacksonville, 11/24/19)

Fumble Recoveries - 1 (Twice, last at Minnesota, 9/27/20)

Evans' Playoff Single-Game Highs:

Tackles - 12 at New England (1/4/20)

Tackles for Loss - 3 at New England (1/4/20)

2019 TITANS TACKLE LEADERS

Linebacker **Rashaan Evans** set a career high and led the Titans defense with 139 tackles during the 2019 regular season, according to the Titans coaches' film review. It was his first season to lead the team in tackles

Titans tackle leaders in 2019 (by total tackles)*:

Play	yer	Pos	Total	Solo	Assist
1.	Rashaan Evans	ILB	139	84	55
2.	Logan Ryan	CB	120	76	44
3.	Jayon Brown	ILB	117	89	28
4.	Kenny Vaccaro	S	104	62	42
5.	Kevin Byard	S	91	57	34
6.	Harold Landry III	OLB	81	56	25
7.	Jurrell Casey	DT	61	41	20
8.	DaQuan Jones	DL	50	34	16
9.	Wesley Woodyard	ILB	46	32	14
10.	Adoree' Jackson	CB	40	36	4

* Titans tackle statistics from coaches' tally



MORE TITANS INSIDE LINEBACKERS

56 - LB DAREN BATES

5-11, 225, 8th Year, Auburn

➤ Bates was promoted from the practice squad to the 53-man roster on Oct. 27. He spent the first seven weeks of the season on the practice squad, during which time he appeared in three games—two games as a COVID-19 replacement and one game as a standard elevation.



➤ Bates originally joined the Titans in 2017 after spending time with the St. Louis Rams (2013-15) and Oakland Raiders (2016).

- ➤ In 2019, he appeared in 13 games and led the team with 11 special teams tackles. He added a pair of special teams stops in three postseason games.
- For He was named a team captain (special teams) for the first time in his career prior to the 2018 campaign. He played in all 16 games and finished second on the squad with 10 special teams tackles.
- ➤ In 2017, Bates set a career high and ranked second on the team with 16 special teams tackles.
- ➤ Bates registered back-to-back seasons (2014-2015) of double-digit special teams tackles as a member of the St. Louis Rams.
- > The Memphis, Tenn., native appeared in 49 games during his career at Auburn, totaling 316 tackles, registering six double-digit tackle games in his collegiate career.

49 - LB NICK DZUBNAR

6-1, 240, 6th Year, Cal Poly-San Luis Obispo

- ➤ Dzubnar (pronounced duh-ZOOB-nar) was signed by the Titans as an unrestricted free agent on March 26, 2020.
- ➤ The Mission Viejo, Calif., native was originally signed by the San Diego Chargers as undrafted free agent on May 12, 2015.
- > In five seasons with the Chargers, he produced 61 special teams tackles in 65 games.
- > In 2019, Dzubnar appeared in all 16 games for the third time in his career, posting 12 special teams tackles.
- > In 2018, Dzubnar collected 15 special teams tackles on coverage units and tied for the team lead with three special teams tackles in the 2018 postseason.
- > In 2017, Dzubnar led the Chargers with a career-best 21 special teams tackles
- > Played four seasons (2011-14) at Cal Poly-San Luis Obispo, ending his Mustang career as the second-leading tackler in school history with 414 stops.

2020 Notes:

- > At Denver (9/14), made his Titans debut on Monday Night Football and registered a tackle.
- > Against Buffalo (10/13), led the team with three special teams tackles.

51 - LB DAVID LONG JR.

5-11, 227, 2nd Year, West Virginia

- > The Cincinnati, Ohio, native was selected by the Titans in the sixth round (188th overall) of the 2019 NFL Draft.
- > As a rookie in 2019, Long appeared in 14 games during the regular season. He also played in all three playoff contests with one start.
- > During a three-year career at West Virginia, he played in 34 games with 31 starts and totaled 252
- tackles, 14 sacks and 40 career tackles for loss which tied for third place on West Virginia's all-time list. In his final campaign in 2018, tied for the single-season program record with 19 tackles for loss.
- > As a junior at West Virginia in 2018, he was selected Big 12 Defensive Player of the Year by the coaches and the Associated Press. He also received second-team All-America honors by the Associated Press and first-team All-Big 12 accolades by the Associated Press.
- > Attended Winton Woods High School (Cincinnati, Ohio) where he finished with 283 career tackles, six sacks and six interceptions.

2020 Notes:

> At Denver (9/14), posted three tackles and a tackle for loss on Monday Night Football.



No.	Name	Ht	Wt	Exp	College
44	Beasley Jr., Vic	6-3	246	6	Clemson
99	Clowney, Jadeveon	6-5	255	7	South Carolina
58	Landry III, Harold	6-2	252	3	Boston College
50	Roberson, Derick	6-3	250	2	Sam Houston St.

#44 - OLB VIC BEASLEY JR.

6-3, 246, 6th Year, Clemson Click for complete bio

Outside linebacker **Vic Beasley Jr.** is in his sixth NFL season and his first campaign with the Titans. He was signed as an unrestricted free agent from the Atlanta Falcons in March 2020.

During his first five NFL seasons (2015-19), all of which were spent with the Falcons, Beasley saw action in 78 games with 60 starts. His career totals

with the team included 156 tackles, 37.5 sacks, one interception, 36 tackles for loss, 11 forced fumbles, 12 passes defensed and 46 quarterback hits.

His 37.5 sacks over his first five seasons ranked 16th among all NFL edge rushers (outside linebackers and defensive ends).

In his final season with the Falcons, Beasley notched a career-best 42 tackles, including eight tackles for loss and a team-high eight sacks.

In 2016, Beasley Jr. led the NFL with 15.5 sacks and added 39 tackles, 10 tackles for loss, six forced fumbles and 28 quarterback hurries. He was named to his first Pro Bowl and earned Associated Press All-Pro honors for his breakout performance.

A native of Adairsville, Ga., Beasley played in 48 games with 25 starts in four seasons at Clemson University (2011-14). He finished his collegiate career ranked first in school history in sacks (33) and fourth in tackles for loss (52.5). He was honored twice as a first-team All-American.

Beasley selected by the Atlanta Falcons in the first round (eighth overall) of the 2015 NFL Draft.

2020 Notes:

- > At Denver (9/14) and against Jacksonville (9/20), he was inactive due to a knee injury.
- > At Minnesota (9/27), made his debut in a Titans uniform.
- > Against Buffalo (10/13), registered one tackle.
- > Against Pittsburgh (10/25), registered two tackles, one tackle for loss and one forced fumble. In the first quarter, he was credited with a forced fumble (recovered by the Steelers) to give him his first forced fumble in 2020 and the 12th of his career.

Beasley's Career Regular Season Statistics:

rear	ream	GP	GS	Tackie	Sack	IFL	WDP	IIIt	רט	ГГ	<u>rr</u>
2015	Atl	16	16	26	4.0	2	NA	1	3	2	0
2016	Atl	16	12	39	15.5	11	NA	0	2	6	1
2017	Atl	14	8	29	5.0	8	NA	0	2	1	0
2018	Atl	16	9	20	5.0	7	NA	0	3	0	1
2019	Atl	16	15	42	8.0	8	NA	0	2	2	0
2020	Ten	5	0	3	0.0	1	0	0	0	1	0
Totals		83	60	159	37.5	37	NA	1	12	12	2



Beasley's Career Postseason Statistics:

Year	Team	GP	GS	Tackle	Sack	TFL	QBP	Int	PD	FF	FR
2016	Atl	3	2	2	0.0	0	NA	0	2	0	0
2017	Atl	2	2	6	1.0	1	NA	0	1	0	0
Totals		5	4	8	1.0	1	NA	0	3	0	0

Beasley's Regular Season Single-Game Highs:

Tackles - 8 at Denver (10/9/16)

Sacks - 3.5 at Denver (10/9/16)

Tackles for Loss - 2 (Six times, last vs. Arizona 12/16/18) **Forced Fumbles -** 2 (Twice, last vs. Carolina 12/8/19)

Fumble Recovery - 1 (Twice, last vs. Baltimore 12/2/18)

Passes Defensed - 2 vs. Arizona (12/16/18)

Beasley's Playoff Single-Game Highs:

Tackles - 3 (Twice, last at Philadelphia 1/13/18)

Sacks - 1 at L.A. Rams (1/6/18)

Tackles for Loss - 1 at L.A. Rams (1/6/18)

Passes Defensed - 1 (Three times, last at L.A. Rams 1/6/18)

#99 - OLB JADEVEON CLOWNEY

6-5, 255, 7th Year, South Carolina Click for complete bio

Jadeveon Clowney (first name pronounced juh-DEV-ee-on) is in his seventh NFL season and his first campaign with the Titans. He joined the Titans as an unrestricted free agent in September 2020.

Clowney played his first five NFL seasons with the Houston Texans after he was the first overall pick in the 2014 NFL Draft. He was traded to the Seattle Seahawks in 2019.

Seahawks in 2019.

In his first six NFL seasons, Clowney played in 75 games and tallied 236 tackles, 32 sacks, 71 tackles for loss, 14 passes defensed, nine forced fumbles and seven fumble recoveries. He also scored four total touchdowns—three on fumble recoveries and one on an interception return. Clowney was named to the Pro Bowl each season from 2016 through 2018, and he added second-team Associated Press All-Pro honors in 2016.

Over a four-season span from 2016 through 2019, Clowney was one of only three NFL players with at least 60 tackles for loss, eight forced fumbles and 150 quarterback pressures, per Sportradar. The others on the list were **Aaron Donald** and **Chandler Jones**. Clowney ranked fourth in the NFL over those four seasons with 60 tackles for loss.

In 2019, Clowney played for the Seattle Seahawks and tallied 31 tackles, three sacks, seven tackles for loss, a career-best four forced fumbles and two fumble recoveries in 13 games.

Before being traded to the Seahawks just prior to the 2019 season kicking off, Clowney played five seasons (2014-18) for the Texans. His best statistical output came in 2017, when he started 16 games and recorded 9.5 sacks, 21 quarterback hits, 21 tackles for loss, two forced fumbles and two fumble recoveries. He joined Jones as the only NFL players to register 20 or more tackles for loss and 20 or more quarterback hits.

A native of Rock Hill, S.C., Clowney had a three-year (2011-13) career at the University of South Carolina and became the third Gamecock to earn All-American honors twice during their career. His college career stats included 130 tackles, 24 sacks, 47 tackles for loss, a school-record nine forced fumbles and one fumble recovery in 36 games played.

GAME PREVIEW

TEAM NOTES

TennesseeTitans.com/Media

2020 Notes

- ➤ At Denver (9/14), started in his Titans debut on Monday Night Football. He totaled three tackles, including a tackle for loss, and one quarterback pressure
- Against Jacksonville (9/20), tallied a pair of tackles and three quarterback pressures.
- > At Minnesota (9/27), collected two tackles, one tackle for loss and one pass defensed
- > Against Buffalo (10/13), posted a tackle and two passes defensed.
- > Against Houston (10/18), credited with two tackles and a tackle for loss against his former team.
- F Against Pittsburgh (10/25), totaled four tackles, one pass defensed and one forced fumble. In the second quarter, his forced fumble (recovered by the Steelers) gave him his first forced fumble of 2020 and the 10th forced fumble of his career.
- > At Cincinnati (11/1), contributed one tackle.

Clowney's Career Regular Season Statistics:

Year	Team	GP	ĞS	Tackle	Sack	TFL	QBP	Int	PD	FF	FR
2014	Hou	4	2	7	0.0	3	0	0	0	0	0
2015	Hou	13	9	40	4.5	8	8	0	6	1	0
2016	Hou	14	14	52	6.0	16	17	0	2	1	0
2017	Hou	16	16	59	9.5	21	21	0	2	2	2
2018	Hou	15	14	47	9.0	16	21	0	1	1	3
2019	Sea	13	11	31	3.0	7	13	1	3	4	2
2020	Ten	7	7	15	0.0	3	8	0	4	1	0
Totals		82	73	187	32.0	74	88	1	18	10	7

Clowney's Career Postseason Statistics:

Year	Team	GP	GS	Tackle	Sack	TFL	QBP	Int	PD	FF	<u>FR</u>
2016	Hou	2	2	3	0	1	3	1	2	0	0
2018	Hou	1	1	5	0	0	3	0	0	0	0
2019	Sea	2	2	12	1.5	3	6	0	0	0	0
NFL T	otals	5	5	20	1.5	4	12	1	2	0	0

Clowney's Regular Season Single-Game Highs:

Tackles - 9 at Philadelphia (12/23/18)

Sacks - 2.0 (five times, last at Jacksonville, 10/21/18)

Tackles for Loss - 4 (three times, last at Indianapolis, 9/30/18) Forced Fumbles - 1 (10 times, last vs. Pittsburgh, 10/25/20)

Fumble Recovery - 1 (7 times, last at San Francisco, 11/11/19)

Interceptions - 1 at Arizona (9/29/19)

Passes Defensed - 2 at Carolina (9/20/15)

Touchdowns - 1 (four times, last at San Francisco, 11/11/19)

Clowney's Playoff Single-Game Highs:

Tackles - 7 at Green Bay (1/12/20)

Sacks - 1 at Philadelphia (1/5/20)

Tackles for Loss - 2 at Philadelphia (1/5/20)

Interceptions - 1 vs. Oakland (1/7/17)
Passes Defensed - 2 vs. Oakland (1/7/17)

TACKLES FOR LOSS. 2016-19

During a four-season span from 2016 through 2019, Jadeveon Clowney totaled 60 tackles for loss during his time with the Houston Texans (2016-18) and Seattle Seahawks (2019). Only three NFL players had more tackles for loss than Clowney in that time period: **Aaron Donald** (77), **Chandler Jones** (67) and **Cameron Jordan** (67).

In 2017, the last time current Titans head coach **Mike Vrabel** was Clowney's defensive coordinator in Houston, Clowney posted a careerhigh 21 tackles for loss, which ranked second in the NFL behind Jones' 28 tackles for loss.

Most tackles for loss from 2016 to 2019:

Play	/er	Tackles For Loss
1.	Aaron Donald	77
2.	Chandler Jones	67
	Cameron Jordan	67
4.	Jadeveon Clowney	60
5.	Danielle Hunter	59
6.	Michael Bennett	57
7.	Calais Campbell	56
8.	Von Miller	54
9.	Brandon Graham	53
	Joey Bosa	53

60 TFLs, 8 FFs, 150 QBPs

Week 9: Titans vs. Bears

From 2016 through 2019, **Jadeveon Clowney** was one of only three NFL players with at least 60 tackles for loss, eight forced fumbles and 150 quarterback pressures, per Sportradar. The others on the list are **Aaron Donald** and **Chandler Jones**.

Players with at least 60 tackles for loss, eight forced fumbles and 150 quarterback pressures from 2016-19 (per Sportradar):

	Tackles	Forced	Quarterback	
Player	For Loss	Fumbles	Pressures	
Aaron Donald	77	13	225.0	
Chandler Jones	67	17	183.0	
Jadeveon Clowney	60	8	159.0	

OUARTERBACK PRESSURES. 2018-19

From 2018 through 2019, **Jadeveon Clowney** totaled 78 quarterback pressures, per Sportradar—48 in 2018 and 30 in 2019. In that time period, he tied **Yannick Ngakoue** for the eighth-highest total in the NFL.

Most quarterback pressures from 2018-19 (per Sportradar):

Play	/er	Quarterback Pressures
1.	Aaron Donald	122
2.	T.J. Watt	97
3.	Khalil Mack	94
4.	Cameron Jordan	93
5.	J.J. Watt	86
6.	Za'Darius Smith	85
7.	Chandler Jones	80
8.	Jadeveon Clowne	y 78
	Yannick Ngakoue	78
10.	Chris Jones	76

#58 - OLB HAROLD LANDRY III

6-2, 252, 3rd Year, Boston College Click for complete bio

Outside linebacker **Harold Landry III** is in his third NFL season in 2020. He was selected by the Titans in the second round (41st overall) of the 2018 NFL Draft. The Titans traded up 16 spots in the second round (57 to 41) in order to take the former Boston College standout.



Landry started all 16 games in 2019 and led the

Titans with nine sacks. His 28 quarterback pressures ranked second, and he added 81 tackles, four tackles for loss, one pass defensed, one forced fumble and two fumble recoveries. He also started all three postseason games and registered a sack and a team-high eight quarterback pressures.

As a rookie in 2018, he played in 15 games with three starts. His 4.5 sacks tied for third place on the team, and he also tied for second on the defense with 18 quarterback pressures.

In 46 career games playing defensive end for Boston College, Landry totaled 160 tackles, 26 sacks, 47.5 tackles for loss, seven passes defensed, 10 forced fumbles, one fumble recovery and one interception. His 26 career sacks were exceeded in school history by only Mathias Kiwanuka (37.5 from 2002-05).

As a senior in 2017, Landry played and started eight games before a season-ending ankle injury ended his year. He finished second on the team with five sacks and totaled 38 tackles, 8.5 tackles for loss and two passes defensed.

In 2016, Landry set the school's single-season record with 16.5 sacks, which led the nation. He added seven forced fumbles, which also led the country, while his 22 tackles for loss ranked fifth nationally and ranked second all-time for the Eagles. His numerous honors included Walter Camp second-team All-America, AP second-team All-America and second-team All-ACC by the Atlantic Coast Sports Media Association and the league's head coaches.

He is a native of Spring Lake, N.C.

- > At Denver (9/14), registered four tackles, three quarterback pressures and a tackle for loss on Monday Night Football.
- > Against Jacksonville (9/20), credited with five tackles, three quarterback pressures and his second career interception. With less than a minute remaining in the fourth guarter, he sealed the victory with an interception of a Gardner Minshew II pass that was deflected at the line of scrimmage.
- > At Minnesota (9/27), collected five tackles, three quarterback pressures and one pass defensed.
- > Against Buffalo (10/13), produced his first sack of the season in the second quarter, dropping Josh Allen for a 10-yard loss. He totaled three tackles
- > Against Houston (10/18), registered five tackles, one tackle for loss and a half sack. In the first quarter, he teamed with DaQuan Jones to drop Deshaun Watson for a three-yard loss.
- > Against Pittsburgh (10/25), totaled three tackles, one quarterback pressure and one tackle for loss.
- At Cincinnati (11/1), registered five tackles.

Landry's Career Regular Season Statistics:

Year	GP	GS	Tackle	Sack	TFL	QBP	Int	PD	FF	FR
2018	15	3	46	4.5	2	18	0	2	1	0
2019	16	16	81	9.0	4	28	1	1	1	2
2020	7	7	31	1.5	4	13	1	3	0	0
Totals	38	26	158	15.0	10	59	2	6	2	

Landry's 2019/Career Postseason Statistics:

Year	GP	GS	Tackle	Sack	TFL	QBP	Int	PD	FF	FR
2019	3	3	8	1.0	1	8	0	1	0	0

Landry's Regular Season Single-Game Highs:

Tackles - 8 vs. Jacksonville (11/24/19)

Sacks - 2 at Atlanta (9/29/19)

Quarterback Pressures - 9 at N.Y. Giants (12/16/18)

Interceptions - 1 (Twice, last vs. Jacksonville, 9/20/20)

Forced Fumbles - 1 (Twice, last vs. Tampa Bay, 10/27/19)

Fumble Recovery - 1 (Twice, last vs. Tampa Bay, 10/27/19)


Passes Defensed - 1 (Three times, last at Carolina, 11/3/19)

Landry's Playoff Season Single-Game Highs:

Tackles - 5 at Baltimore (1/11/20)

Sacks - 1 at Baltimore (1/11/20)

Quarterback Pressures - 3 (Twice, last at Baltimore, 1/11/20)



2019 AFC SACK LEADERS

Titans second-year outside linebacker Harold Landry III tied for 10th place in the AFC with nine sacks during the 2019 regular season.

Most sacks in 2019 among AFC players:

Week 9: Titans vs. Bears

Play	/er	Team	Pos	Sacks
1.	T.J. Watt	Pittsburgh Steelers	LB	14.5
2.	Bud Dupree	Pittsburgh Steelers	LB	11.5
	Joey Bosa	Los Angeles Chargers	DE	11.5
4.	Justin Houston	Indianapolis Colts	DE	11.0
5.	Josh Allen	Jacksonville Jaguars	DE	10.5
6.	Maxx Crosby	Oakland Raiders	DE	10.0
	Myles Garrett	Cleveland Browns	DE	10.0
8.	Jordan Phillips	Buffalo Bills	DT	9.5
	Matt Judon	Baltimore Ravens	LB	9.5
10.	Harold Landry	Tennessee Titans	LB	9.0
	Cameron Heyward	Pittsburgh Steelers	DT	9.0
	Chris Jones	Kansas City Chiefs	DT	9.0
	Carlos Dunlap	Cincinnati Bengals	DE	9.0

SACKS IN FIRST 25 GAMES

Titans outside linebacker Harold Landry III produced 11.5 career sacks in his first 25 career games, placing him in select company for defensive performance in the early stages of a career.

Since individual sacks became an official statistic in 1982, his sack total ranks third for the club among players in their first 25 NFL games.

The only previous Titans/Oilers players to record more sacks than Landry in their initial 25 NFL outings were former defensive end Jevon Kearse (17.5) and defensive lineman Anthony Cook (12.0).

Most sacks for the Titans/Oilers in a player's first 25 NFL games (1982-present):

Play	/er	Seasons	Sacks	
1.	Jevon Kearse	1999-2000	17.5	
2.	Anthony Cook	1995-1997	12.0	
3.	Harold Landry III	2018-2019	11.5	
4.	Jason Jones	2008-2010	11.0	
5.	Jacob Ford	2008-2009	10.5	
6.	Carlos Hall	2002-2003	10.0	
7.	Zach Brown	2012-2013	8.5	
	Kenny Holmes	1997-1998	8.5	
	Travis LaBoy	2004-2005	8.5	
10.	Gary Walker	1995–1996	8.0	

MORE TITANS OUTSIDE LINEBACKERS

50 - DERICK ROBERSON

6-3, 250, 2nd Year, Sam Houston State

- > Roberson signed with the Titans as a rookie free agent on May 10, 2019.
- ➤ In 2019, Roberson played in three regular season games and totaled four tackles and three sacks. He also played in all three playoff games, adding two tackles, three quarterback pressures and one tackle for loss.
- ➤ He spent the first six games of his rookie season
- on the practice squad before being elevated to the 53-man roster on Oct. 19. He then spent the next four weeks on the practice squad before being re-signed to the 53-man roster on Nov. 26.
- > Roberson appeared in 32 games with 20 starts over three seasons at Sam Houston State (2016-18) and totaled 123 tackles, 23 sacks, eight passes defensed, one interception and seven forced fumbles.
- > Transferred to Sam Houston State from Texas where he played one season as a redshirt freshman. He saw action in 10 contests at Texas and registered six tackles, two sacks and one forced fumble.
- He is a native of San Antonio, Texas.





TITANS CORNERBACKS

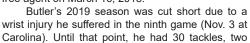
Week 9: Titans vs. Bears

No.	Name	Ht	Wt	Exp	College
21	Butler, Malcolm	5-11	190	7	West Alabama
26	Fulton, Kristian (IR)	5-11	197	R	Louisiana State
25	Jackson, Adoree' (IR)	5-11	185	4	Southern California
35	Jackson, Chris	5-10	193	R	Marshall
33	Joseph, Johnathan	5-11	186	15	South Carolina
	King, Desmond	5-10	201	4	lowa
30	Milton, Chris	5-11	190	5	Georgia Tech
36	Orr, Kareem	5-11	195	1	Chattanooga
23	Smith, Tye	6-0	195	5	Towson

#21 - CB MALCOLM BUTLER

5-11, 190, 7th Year, West Alabama Click for complete bio

Cornerback Malcolm Butler is in his seventh NFL season and his third campaign with the Titans in 2020. He was signed by the Titans as an unrestricted free agent on March 16, 2018.





In 2018, Butler led the Titans with 13 passes defensed in his first season as a Titan and was second on the team with three interceptions, which included an interception return for a touchdown. He added 56 tackles, one sack, one quarterback pressure, three tackles for loss and one forced fumble in 16 games (11 starts).

Prior to his arrival in Tennessee, Butler spent the first four seasons of his career with the New England Patriots. During his time in New England, he appeared in 59 career regular season games with 48 starts and amassed 204 tackles, eight interceptions, 47 passes defensed, four forced fumbles and two fumble recoveries.

Butler appeared in 11 career playoff games with seven starts with the Patriots. He started all three postseason contests on the Patriots' run to the Super Bowl LI title in 2016 and made the crucial, game-winning interception at the goal line in New England's Super Bowl XLIX victory over the Seattle Seahawks to conclude the 2014 campaign.

In 2017, he played in all 16 games during the regular season with 15 starts and amassed 60 tackles, two interceptions, a sack, 12 passes defensed and three forced fumbles. He saw action in all three postseason games (two starts) and posted four tackles.

In 2016, Butler earned his second consecutive Pro Bowl invitation and was named Associated Press second-team All-Pro after starting all 16 regular season games and recording 63 tackles, one sack, a career-high four interceptions and 17 passes defensed.

As a rookie free agent in 2014, Butler was involved in one of the most memorable plays in Super Bowl history. With 26 seconds remaining against the Seattle Seahawks in Super Bowl XLIX, he intercepted a pass intended for Ricardo Lockette at the goal line, preventing a go-ahead touchdown by the Seahawks and sealing New England's championship victory.

The Vicksburg, Miss., native was originally signed by the New England Patriots on May 19, 2014, following two seasons at the University of West Alabama, where he was a two-time first team All-Gulf South Conference selection at cornerback. He transferred to West Alabama from Hinds (Miss.) Community College.

- > At Denver (9/14), notched three tackles on Monday Night Football in his first action since being injured in Week 9 of the 2019 season.
- > Against Jacksonville (9/20), tied for the team lead with a career-high 11 total tackles and added two passes defensed.
- At Minnesota (9/27), totaled four tackles and a team-best two passes
- > Against Buffalo (10/13), registered his second career game with two

interceptions and his first since he played the New York Jets as a member of the New England Patriots on Dec. 24, 2016. Butler ended the Bills' first possession with an interception of a Josh Allen pass. He returned the ball 29 yards to help set up a Titans touchdown on the ensuing drive. It was Butler's first interception of the season. In the third quarter, he intercepted Allen and raced 68 yards on the return to set up a touchdown. It was his longest career interception return, topping his 56-yard touchdown return against Washington on Dec. 22, 2018. It was the longest interception return by a Titans player since Zach Brown's 79-yarder against Jacksonville on Dec. 30, 2012. His 97 total interception return yards were the most by an NFL player in 2020 through five weeks and the most by a Titans player since Brown's 109 yards against Jacksonville (Dec. 30, 2012). Butler registered his sixth consecutive season with at least two interceptions. He added seven tackles against the Bills, including a tackle for loss.

- > Against Houston (10/18), tallied eight tackles and a pass defensed.
- > Against Pittsburgh (10/25), shared the team lead with eight total tackles in the game.
- > At Cincinnati (11/1), produced eight tackles and two passes defensed.

Butler's Career Regular Season Statistics:

Year	Team	GP	GS	Tackle	Sack	TFL	QBP	Int	PD	FF	FR
2014	NE	11	1	14	0.0	NA	NA	0	3	0	0
2015	NE	16	16	67	0.0	NA	NA	2	15	0	0
2016	NE	16	16	63	1.0	NA	NA	4	17	1	2
2017	NE	16	15	60	1.0	NA	NA	2	12	3	0
2018	Ten	16	11	56	1.0	3	1	3	13	1	0
2019	Ten	9	9	30	0.0	0	0	2	10	0	0
2020	Ten	7	7	49	0.0	1	0	2	9	0	0
Totals		91	75	340	3.0	NΔ	NΔ	15	79	5	2

Butler's Career Postseason Statistics:

Year	Team	GP	GS T	Tackle	Sack	TFL	QBP	Int	PD	FF	FR	
2014	NE	3	0	4	0.0	NA	NA	1	3	0	0	
2015	NE	2	2	12	0.0	NA	NA	0	3	0	0	
2016	NE	3	3	11	0.0	NA	NA	0	1	0	0	
2017	NE	3	2	10	0.0	NA	NA	0	1	0	0	
2019	Ten	0	0		Injured Reserve							
Totals		11	7	37	0.0	NA	NA	1	8	0	0	

Butler's Regular Season Single-Game Highs:

Tackles - 11 vs. Jacksonville (9/20/20)

Interceptions - 2 (Twice, last vs. Buffalo, 10/13/20)

Sacks - 1 (Twice, last vs. Buffalo 12/24/17)

Passes Defensed - 4 vs. Cincinnati (10/16/16)

Forced Fumble - 1 (Five times, last vs. Philadelphia, 9/30/18)

Fumble Recoveries - 1 (Twice, last vs. N.Y. Jets 12/24/16)

Butler's Playoff Single-Game Highs:

Tackles - 7 at Denver (1/24/15) Interceptions - 1 vs. Seattle (2/1/15) Interception Long - 3 vs. Seattle (2/1/15) Passes Defensed - 3 vs. Seattle (2/1/15)





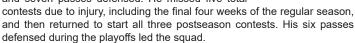
#25 - CB ADOREE' JACKSON

Week 9: Titans vs. Bears

5-11, 185, 4th Year, Southern California Click for complete bio

Cornerback Adoree' Jackson is in his fourth NFL season in 2020. He was selected by the Titans with the 18th overall pick in the first round of the 2017 NFL Draft.

Jackson played in 11 games with 10 starts in 2019 and totaled 40 tackles, two tackles for loss and seven passes defensed. He missed five total



In 2018, Jackson appeared in all 16 games for the second consecutive season with 13 starts. He set single-season career highs with 69 tackles and two interceptions. His 11 passes defensed ranked second on the squad, and he added one guarterback pressure and three tackles for loss. He also handled the team's punt return duties, averaging 9.3 yards on 16 returns.

In 2017, Jackson was the first rookie cornerback for the team in the "Titans era" (1999-present) to record 16 starts. His 1,260 total plays (1,017 defensive snaps, 231 special teams snaps and 12 offensive snaps) ranked second in the NFL among all players behind only Arizona Cardinals safety Tyrann Mathieu (1,261).

Jackson's rookie defensive totals included a team-high 23 passes defensed, 67 tackles, four tackles for loss, one quarterback pressures and three forced fumbles (tied for team lead). He ranked fifth in the NFL with 290 punt return yards (34 returns), ranked sixth in the NFL with a 23.1-yard kickoff return average (25 returns), and finished sixth with 868 combined kickoff return and punt return yards. He added 55 yards on five rushing attempts.

In three seasons at Southern California, Jackson appeared in 39 games with 36 starts. Although he was a starter at cornerback, he was a three-way threat, contributing as a returner and on offense. He scored 15 total touchdowns during his career in four different ways: via reception (6), interception (1), punt return (4) and kickoff return (4).

Jackson's career defensive totals with the Trojans included 139 tackles, 29 passes defensed, six interceptions, six stops for loss, three fumble recoveries and two forced fumbles.

As a return specialist, Jackson notched 79 kickoff returns for 2,141 yards with four touchdowns and 46 punt returns for 578 yards with four touchdowns. He tied two NCAA records with his eight career touchdowns on kick/punt returns and nine touchdowns on all runbacks. He also set Southern California career records for kickoff returns and kickoff return yards.

As a junior in 2016, Jackson was awarded the Jim Thorpe Award as the nation's top defensive back. Additionally, he was a consensus All-American, the 2016 Pac-12 Defensive Player of the Year, a team captain and the team MVP (the first Trojan to repeat as team MVP since 2004-05), and he earned first-team All-Pac-12 honors at two different positions (defensive back and return specialist). He started all 13 games at cornerback and led the team with five interceptions, 11 passes defensed and two fumble recoveries. He scored twice on kickoff returns, twice on punt returns and once on offense.

A native of East St. Louis, III., Jackson also made his name as a worldclass track athlete. He was a long jumper and sprinter on USC's track team in 2015 and 2016, winning the Pac-12 outdoor long jump title both years (and placing second in the Pac-12 100 meters in 2016) and earning All-American status both years after twice placing fifth in the NCAA long jump. He also placed 10th in the long jump in the U.S. Olympic Trials.

2020 Notes:

Placed on injured reserve on Sept. 14 due to a knee injury.

Jackson's Career Regular Season Defensive Statistics:

Year	Team	GP	GS	Tackle	Sack	TFL	QBP	Int	PD	FF	FR
2017	Ten	16	16	67	0.0	4	1	0	23	3	0
2018	Ten	16	13	69	0.0	3	1	2	11	0	0
2019	Ten	11	10	40	0.0	2	0	0	7	0	0
2020	Ten	0	0	0	0.0	0	0	0	0	0	0
Totals		43	39	176	0.0	9	2	2	41	3	0



Jackson's Career Regular Season Punt/Kickoff Return Statistics:

Year	Team	PR	Yds	Avg	Lg	TD	KR	Yds	Avg	Lg	TD
2017	Ten	34	290	8.5	46	0	25	578	23.1	57	0
2018	Ten	16	148	9.3	26	0	0	0	0.0	0	0
2019	Ten	3	26	8.7	17	0	2	23	11.5	23	0
2020	Ten	0	0	-	-	0	0	0	-	-	0
Totals		53	464	8.8	46	0	27	601	22.3	57	0

Jackson's Career Postseason Defensive Statistics:

Year	Team	GP	GS	Tackle	Sack	TFL	QBP	Int	PD	FF	FR
2017	Ten	2	2	7	0.0	0	0	0	3	0	0
2019	Ten	3	3	9	0.0	0	0	0	6	0	0
Playof	ff Totals	5	5	16	0.0	0	0	0	9	0	0

Jackson's Career Postseason Punt/Kickoff Return Statistics:

Year	Team	PR	Yds	Avg	Lg	TD	KR	Yds	Avg	Lg	TD
2017	Ten	4	18	4.5	13	0	6	126	21.0	25	0
2019	Ten	0	0	-	-	0	0	0	-	-	0
Plavof	f Totals	4	18	4.5	13	0	6	126	21.0	25	0

Jackson's NFL Regular Season Single-Game Highs:

Tackles - 10 vs. Jacksonville (11/24/19)

Interceptions - 1 (Twice, last at Buffalo, 10/7/18)

Pass Defensed - 4 vs. Baltimore (11/5/17)

Punt returns - 5 vs. Seattle (9/24/17)

Punt return yards - 55 at Jacksonville (9/17/17)

Long punt return - 46 at Jacksonville (9/17/17)

Kickoff returns - 5 at Pittsburgh (11/16/17)

Kickoff return yards - 109 vs. L.A. Rams (12/24/17)

Long kickoff return - 57 vs. L.A. Rams (12/24/17)

Jackson's NFL Playoff Single-Game Highs:

Tackles - 4 (Twice, last at Kansas City, 1/19/20)

Pass Defensed - 4 at Baltimore (1/11/20)

Punt returns - 3 at Kansas City (1/6/18)

Punt return yards - 18 at Kansas City (1/6/18)

Long punt return - 13 at Kansas City (1/6/18)

Kickoff returns - 4 at New England (1/13/18)

Kickoff return yards - 83 at New England (1/13/18)

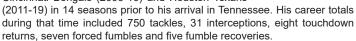
Long kickoff return - 25 at New England (1/13/18)



5-11, 186, 15th Year, South Carolina Click for complete bio

Cornerback Johnathan Joseph is in his 15th NFL season and his first campaign with the Titans in 2020. He was signed by the Titans as a free agent on May 6, 2020.

A two-time Pro Bowl selection (2012-13), Joseph appeared in 200 total games for the Cincinnati Bengals (2006-10) and Houston Texans



At the end of the 2019 campaign, Joseph ranked fourth among active NFL players with 31 career interceptions and led all active NFL cornerbacks with 750 career tackles. He also led all NFL players over a 20-year span (2000-2019) in passes defensed (194).

In 2019, his final season with the Texans, he recorded 51 tackles and one interception in 14 games. It marked his 11th consecutive season with at least 11 starts.

The Rock Hill, S.C., native played two years (2004-05) at the University of South Carolina after starting his college career at Coffeyville (Kan.) Community College.

He was originally drafted by the Bengals in the first round (24th overall) of the 2006 NFL Draft.

2020 Notes:

- > At Denver (9/14), started in his Titans debut on Monday Night Football and posted two tackles.
- Against Jacksonville (9/20), notched four tackles and one pass defensed.
- > At Minnesota (9/27), tied for the team lead with seven tackles to go along with an interception, a forced fumble and a tackle for loss. It was the first time in his 15-year career that he produced an interception and a forced fumble in the same game. He was credited with his eighth career forced fumble (first of 2020) in the first quarter on a run by Dalvin Cook. The ball was recovered by linebacker Rashaan Evans to set up a Titans field goal on the ensuing drive. Then, he registered his first interception in a Titans uniform and the 32nd interception of his career in the third quarter, picking off a pass by Kirk Cousins.
- Against Buffalo (10/13), tallied a pair of tackles and a pass defensed.
- > Against Pittsburgh (10/25), totaled three tackles, one tackle for loss and one pass defensed.
- At Cincinnati (11/1), contributed nine tackles.

Joseph's Career Regular Season Statistics:

Year	Team	GP	GS	Tackle	Sack	TFL	QBP	Int	PD	FF	FR
2006	Cin	16	9	57	0.0	0	1	0	20	0	1
2007	Cin	15	14	58	0.0	0	0	4	15	0	0
2008	Cin	8	7	42	0.0	1	0	1	13	1	1
2009	Cin	16	16	69	0.0	2	0	6	20	1	0
2010	Cin	12	12	42	0.0	2	0	3	8	0	0
2011	Hou	15	15	44	0.0	2	0	4	15	1	0
2012	Hou	14	14	57	0.0	0	0	2	10	0	0
2013	Hou	15	15	47	0.0	1	1	3	16	0	0
2014	Hou	16	16	75	0.0	1	0	2	11	2	2
2015	Hou	16	16	58	0.0	1	0	1	22	1	1
2016	Hou	13	11	45	0.0	0	0	0	9	1	0
2017	Hou	16	16	47	0.0	2	0	2	9	0	0
2018	Hou	14	14	58	0.0	1	0	2	13	0	0
2019	Hou	14	11	51	0.0	0	0	1	13	0	0
2020	Ten	7	6	28	0.0	2	0	1	4	1	0
Totals		207	192	778	0.0	15	2	32	198	8	5

Joseph's Career Postseason Statistics:

Year	Team	GP	GS	Tackle	Sack	TFL	QBP	Int	PD	FF	FR
2009	Cin	1	1	5	0.0	0	0	0	0	0	0
2011	Hou	2	2	8	0.0	1	0	1	5	0	0
2012	Hou	2	2	10	0.0	0	0	1	2	0	0
2015	Hou	1	1	2	0.0	0	0	0	0	0	0
2016	Hou	2	2	14	0.0	0	0	0	3	0	0
2018	Hou	1	1	6	0.0	0	0	0	0	0	0
2019	Hou	1	0	0	0.0	0	0	0	0	0	0
Totals		10	9	45	0.0	1	0	2	10	0	0

Joseph's Regular Season Single-Game Highs:

Tackles - 15 vs. Jacksonville (11/2/08)

Week 9: Titans vs. Bears

Interceptions - 2 (Twice, last vs. Cleveland 10/15/17)

Interception Return Yards - 85 vs. Cleveland (10/15/17)

Passes Defensed - 5 (Twice, last vs. Tampa Bay 9/27/15)

Forced Fumble - 2 at Oakland (9/14/14)

Fumble Recovery - 1 (Five times, last at Miami 10/25/15)

Special Teams Tackles - 3 vs. St. Louis (12/9/07)

Joseph's Playoff Single-Game Highs:

Tackles - 10 vs. Oakland (1/7/17)

Interceptions - 1 (Twice, last vs. Cincinnati 1/5/13)

Interception Return Yards - 14 vs. Cincinnati (1/5/13)

Passes Defensed - 3 (Twice, last vs. Oakland 1/7/17)

Tackles for Loss - 1 vs. Cincinnati (1/7/12)

INTS BY ACTIVE PLAYERS

Among all active NFL players in 2020, Johnathan Joseph ranks second behind only Richard Sherman in career interceptions.

Most interceptions among active players:

Pla	yer	Career Interceptions	
1.	Richard Sherman	35	
2.	Johnathan Joseph	32	
3.	Marcus Peters	29	
4.	Devin McCourty	28	
	Joe Haden	28	
6.	Patrick Peterson	27	
7.	Stephon Gilmore	25	
	Tashaun Gipson	25	
9.	Harrison Smith	24	
	Janoris Jenkins	24	

JOSEPH'S CAREER TOUCHDOWNS

Date	Team	Орр	Return Category	Yards
10/21/07	Cincinnati	N.Y. Jets	Interception Return	42
9/7/08	Cincinnati	at Baltimore	Fumble Return	65
9/27/09	Cincinnati	Pittsburgh	Interception Return	30
11/21/10	Cincinnati	Buffalo	Interception Return	21
10/21/12	Houston	Baltimore	Interception Return	52
11/23/14	Houston	Cincinnati	Interception Return	60
10/15/17	Houston	Cleveland	Interception Return	82
10/14/18	Houston	Buffalo	Interception Return	28

PASSES DEFENSED. 2000–2019

Over a 20-year period from 2000 through 2019, no NFL player produced more passes defensed than Johnathan Joseph, who had a total of 194 in that time period. Joseph entered the NFL in 2006 with the Bengals, and after five seasons in Cincinnati, he played for the Houston Texans from

Most total passes defensed from 2000-2019:

Play	yer	Passes Defensed	
1.	Johnathan Joseph	194	
2.	Champ Bailey	187	
3.	Terence Newman	183	
4.	Ronde Barber	179	
5.	Charles Woodson	168	
6.	Asante Samuel	164	
7.	Tramon Williams	152	
8.	Sheldon Brown	146	
	Dominique Rodgers-Cromarti	e 146	
10.	Nate Clements	144	

MORE TITANS CORNERBACKS

26 - CB KRISTIAN FULTON

5-11, 197, Rookie, Louisiana State

- > The Titans selected Kristian Fulton with the 61st overall pick in the second round of the 2020 NFL Draft.
- > The New Orleans, La., native was a two-year starter at Louisiana State. He appeared in 28 games with 25 starts and finished his career with 65 tackles, 25 passes defensed and two interceptions.
- > As a senior in 2019, he started all 15 games

and posted 38 tackles, one tackle for loss, 15 passes defensed and one interception. He was recognized with second-team All-SEC honors from the Associated Press.

In his final collegiate game, Fulton helped LSU secure a National Championship victory over Clemson with a career-high six tackles and one pass defensed.

2020 Notes:

- > At Denver (9/14), totaled four tackles in his NFL debut on Monday Night Football
- > Against Jacksonville (9/20), recorded his first career interception in the first quarter on a pass by Gardner Minshew. The second-round pick returned the ball 44 yards to Jacksonville's 30-yard line to help set up a touchdown on the ensuing drive. He added three tackles in the contest.
- > At Minnesota (9/27), registered two tackles, including his first career sack. In the fourth quarter, he blitzed and dropped quarterback Kirk Cousins for a seven-yard loss.
- Placed on reserve/COVID-19 on Oct. 1 and removed from the list on Oct. 13.
- > Placed on injured reserve on Oct. 31.

35 - DB CHRIS JACKSON 5-10, 193, Rookie, Marshall

- > The Tallahassee, Fla., native was selected by the Titans in the seventh round (243rd overall) of the 2020 NFL Draft.
- > During a four-year career at Marshall, he started 48 games and posted 189 tackles, 6.5 tackles for loss, two sacks, seven interceptions with one returned for a touchdown, 45 passes defensed and two fumble recoveries with one returned for a score for the Thundering Herd.



- > Jackson's 45 passes defensed rank first in Marshall history and his 48 career starts rank 14th in program history. He earned all-conference recognition in all four of his collegiate seasons.
- > Jackson earned all-Conference USA recognition each year of his collegiate career, including first-team all-conference as a senior in 2019 after recording a team-high 11 passes defensed.

2020 Notes:

- > At Denver (9/14), started and registered a tackle in his NFL debut on Monday Night Football. He became the franchise's first rookie drafted in the seventh round or later to start a Week 1 game since Sept. 10, 1989, when Oilers ninth-round rookie tight end Bob Mrosko started at Minnesota. In the seventh-round draft era (since 1994), only four players who were chosen later in the draft than Jackson (243rd) started the season opener (Marques Colston, Bill Nagy, Chris Carson and Will Whitticker). Among all NFL defensive backs drafted in the seventh round since 1994, Jackson became the third player to start his season opener (Marlon McCree and Jimmy Moreland).
- > Against Jacksonville (9/20), registered six tackles.
- Against Buffalo (10/13), started and totaled four tackles and one pass
- > At Cincinnati (11/1), started and produced four tackles, one tackle for loss and a team-high two stops on special teams.

CB DESMOND KING

5-10, 201, 4th Year, Iowa

- > Acquired in a trade with the Los Angeles Chargers on Nov. 2, 2020. The Titans dealt the Chargers a 2021 sixth-round draft choice for King.
- > In his time with the Chargers, he tallied 213 tackles, four interceptions, two forced fumbles, four fumble recoveries and 7.5 sacks in 53 games played (23 starts).



- > He earned AP All-Pro honors at cornerback and second-team All-Pro as a punt returner in 2018 for the Chargers. His 2018 totals included 60 tackles, three interceptions, one forced fumble, two fumble recoveries and an 13.8-yard average as a punt returner.
- ➤ During a four-year career at lowa (2013-16), he was a four-year starter and earned the Jim Thorpe Award, which is given to the nation's best defensive back. He also earned lowa's MVP award on defense and on special teams. His collegiate totals included 14 interceptions, including eight in his junior season, and three interceptions returned for touchdowns. He also posted a career punt return average of 11.2 yards.
- > He is a native of Detroit, Mich.

30 - CB CHRIS MILTON

Week 9: Titans vs. Bears

5-11, 190, 5th Year, Georgia Tech

- > Milton was claimed by the Titans off waivers from the Colts on Sept. 2, 2019.
- > The Folkstown, Ga., native excelled on special teams during his first four NFL campaigns.
- > He was limited to six games during his first season in Tennessee (2019) due to injuries. He totaled five special teams tackles before being placed on injured



- > The Georgia Tech product appeared in 35 games for the Colts from 2016-18 and notched 15 special teams tackles and two forced fumbles on coverage units.
- In 2018, Milton played in 15 games for the Colts and posted three tackles, seven special teams stops and one fumble recovery. He saw action in both postseason games and contributed on special teams with two tackles and one forced fumble.
- In 2017, Milton appeared in 14 games and recorded four tackles and one fumble recovery while adding five special teams tackles.
- > Milton was originally signed by the Indianapolis Colts as a rookie free agent on May 3, 2016 and spent time on the practice squad and active roster.
- ➤ He played in 53 games with 33 starts at Georgia Tech and collected 96 tackles, three tackles for loss, a forced fumble, 14 passes defensed and five interceptions with two returned for touchdowns. He finished his career with seven blocked kicks. Also recorded four kickoff returns for 44 yards and two punt returns for 39 yards.

2020 Notes:

> Against Buffalo (10/13), tackled punt returner Andre Roberts for a oneyard loss on Buffalo's nine-yard line in the first quarter. In the third quarter, he downed a punt on Buffalo's three-yard line.

36 - CB KAREEM ORR

5-11, 195, 1st Year, Chattanooga

- > Promoted from the practice squad to the 53-man roster on Oct. 31, 2020.
- The Chattanooga, Tenn., native was originally signed by the Titans as a rookie free agent on May 13 2019
- > As a rookie in 2019, he spent time on the practice squad and the 53-man active roster. He saw action in two games and totaled nine tackles and a special



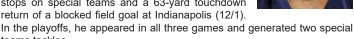
- ➤ He appeared in 20 games with 18 starts over two seasons at Chattanooga and totaled 81 tackles, six tackles for loss, five interceptions, 13 passes defensed, one forced fumble and three fumble recoveries.
- Orr played his first two seasons at Arizona State prior to transferring to Chattanooga, and was a consensus Freshman All-American after collecting six interceptions in 2015.

23 - CB TYE SMITH

teams tackles.

6-0, 195, 5th Year, Towson

- > Signed as a free agent on Jan. 1, 2017. The Raleigh, N.C. native made the Titans' roster out of training camp in 2017.
- In 2019, he played in nine games during the regular season and set career highs with three starts, 24 tackles and two forced fumbles. He added four stops on special teams and a 63-yard touchdown return of a blocked field goal at Indianapolis (12/1).



In 2019, Smith saw action in nine games and collected a career-best 24 tackles. He produced and a forced fumble that was returned 47 yards for a



score by Jayon Brown at Oakland.

- In 2018, he was placed on injured reserve on July 31 after suffering an injury during training camp.
- ➤ In 2017, Smith played in a career-high 15 games in his first season with the Titans and posted 11 tackles, an interception and eight special teams stops.
- > Spent the 2016 season as a member of the Seattle Seahawks and Washington Redskins practice squads.
- The Raleigh, N.C., native was originally selected by the Seattle Seahawks in the fifth round (170th overall) of the 2015 NFL Draft. He appeared in four games as a rookie for Seattle.
- > He played four years at Towson, where he recorded five career interceptions and earned AP FCS All-America honors.



TITANS SAFETIES

No.	Name	Ht	Wt	Exp	College
31	Byard, Kevin	5-11	212	5	Middle Tennessee St.
29	Cruikshank, Dane	6-1	209	3	Arizona
37	Hooker, Amani	5-11	210	2	lowa
46	Kalu, Joshua	6-0	203	2	Nebraska
24	Vaccaro, Kenny	6-0	214	8	Texas

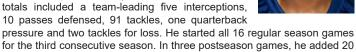
#31 - S KEVIN BYARD

5-11, 212, 5th Year, Middle Tennessee State Click for complete bio

Safety Kevin Byard is in his fifth NFL season in 2020. He was selected by the Titans in the third round (64th overall) of the 2016 NFL Draft.

From 2017 through 2019, no NFL player had more interceptions than Byard, who had 17. His 2019

tackles and one interception



In 2018, Byard finished with a team-leading four interceptions, 10 passes defensed, 96 tackles and two sacks in 16 games (all starts). He also completed a touchdown pass on a memorable fake punt to help defeat the Houston Texans (Sept. 16).

Byard experienced a breakthrough second-year season in 2017. He was named to the Pro Bowl and earned first-team Associated Press All-Pro honors after tying Detroit's Darius Slay for the NFL lead with eight interceptions. He added a pair of fumble recoveries to pace the league with 10 total takeaways.

As a rookie in 2016, Byard played in every game, starting the final seven contests at free safety. His 63 tackles were the most by a Titans rookie safety since Tank Williams' 69 tackles in 2002. He also ranked second on the squad with 10 special teams tackles.

During a four-year career at Middle Tennessee State University, he appeared in 49 games and notched 46 starts at safety while becoming one of the most prolific defenders in school history. He set school records with 19 career interceptions, 377 interception return yards and four interception returns for touchdowns, and he finished sixth in MTSU history with 312 career tackles. In total, he had a hand in 25 turnovers (19 interceptions, five forced fumbles and one fumble recovery) during his career and added 17 career passes defensed and five tackles for loss. He was twice named first-team All-Conference USA.

As a senior in 2015, Byard appeared in 12 games with nine starts as a permanent team captain and was named first-team All-Conference USA for the second consecutive year. He ranked fourth on the team with 66 tackles and led the squad with four interceptions and six additional pass breakups.

The Lithonia, Ga., native set a career high in college with six interceptions as a junior and forced to fumbles the same season.

Week 9: Titans vs. Bears

- > At Denver (9/14), recorded his first career forced fumble in the second quarter on a reception by Melvin Gordon III. The ball was recovered at Denver's 23-yard line by defensive tackle Jeffery Simmons, and the offense scored a touchdown on the ensuing drive. Byard also led the defense with nine tackles and added a pass defensed.
- > Against Jacksonville (9/20), posted three tackles.
- At Minnesota (9/27), totaled four tackles and one pass defensed.
- Against Buffalo (10/13), posted two tackles and one pass defensed.
- > Against Houston (10/18), credited with eight tackles.
- Against Pittsburgh (10/25), totaled six tackles.
- > At Cincinnati (11/1), produced seven tackles and one pass defensed.

Byard's Career Regular Season Statistics:

Year	GP	GS	Tackle	Sack	TFL	QBP	Int	PD	FF	FR
2016	16	7	63	1.0	5	3	0	4	0	0
2017	16	16	87	0.0	4	3	8	18	0	2
2018	16	16	96	2.0	0	4	4	10	0	0
2019	16	16	91	0.0	2	1	5	10	0	0
2020	7	7	39	0.0	0	1	0	4	1	0
Totals	71	62	376	3.0	11	12	17	46	1	2

Byard's Career Postseason Statistics:

Year	GP	GS	Tackle	Sack	TFL	QBP	Int	PD	FF	FR
2017	2	2	16	0.0	0	0	0	0	0	0
2019	3	3	20	0.0	0	0	1	1	0	0
Totals	5	5	36	0.0	0	0	1	1	0	0

Byard's Regular Season Single-Game Highs:

Tackles - 16 vs. Washington (12/22/18)

Sacks - 1 (Three times, last at N.Y. Giants, 12/16/18)

Tackles For Loss - 2 (Twice, last at Miami, 10/8/17)

Interceptions - 3 at Cleveland (10/22/17)

Passes Defensed - 3 (Twice, vs. Baltimore, 11/5/17)

Forced Fumbles - 1 at Denver (9/14/20)

Byard's Playoff Single-Game Highs:

Tackles - 11 at Baltimore (1/11/20) Interceptions - 1 at Baltimore (1/11/20)

INTERCEPTIONS FROM 2017-2020

Since the beginning of the 2017 campaign, Titans safety Kevin Byard leads the NFL lead with 17 interceptions.

Most interceptions from 2017-2020:

Player		Interceptions	
1.	Kevin Byard	17	
2.	Xavien Howard	16	
3.	Marcus Peters	15	
4.	Kyle Fuller	13	
	Darius Slay	13	
6.	J.C. Jackson	12	
	Tre'Davious White	12	
	Harrison Smith	12	
	Duron Harmon	12	
10.	(seven tied)	11	



2019 NFL INTERCEPTION LEADERS

Titans safety Kevin Byard tied for fourth place in the NFL with five interceptions in 2019.

Most interceptions in 2019:

Play	er	Interceptions	
1.	Stephon Gilmore	6	
	Anthony Harris	6	
	Tre'Davious White	6	
4.	Kevin Byard	5	
	J.C. Jackson	5	
	Devin McCourty	5	
	Janoris Jenkins	5	
	Marcus Peters	5	
	Minkah Fitzpatrick	5	
	Darius Leonard	5	
	Kevin King	5	
	Joe Haden	5	

INTERCEPTIONS IN FIRST FOUR SEASONS

Titans safety Kevin Byard totaled 17 interceptions from the time he entered the NFL in 2016 as a third-round draft pick through 2019. Since the 1970 NFL-AFL merger, his total ranked second among all franchise players in their first four seasons.

Most interceptions in a Titans/Oilers player's first four seasons, 1970-2019:

	First Four		
er (Position)	Seasons	Interceptions	
Mike Reinfeldt (S)	1976-1979	19	
Kevin Byard (S)	2016-2019	17	
Andre Dyson (CB)	2001-2004	16	
Michael Griffin (S)	2007-2010	15	
Cris Dishman (CB)	1988-1991	14	
Samari Rolle (CB)	1998-2001	14	
	Mike Reinfeldt (S) Kevin Byard (S) Andre Dyson (CB) Michael Griffin (S) Cris Dishman (CB)	Ver (Position) Seasons Mike Reinfeldt (S) 1976-1979 Kevin Byard (S) 2016-2019 Andre Dyson (CB) 2001-2004 Michael Griffin (S) 2007-2010 Cris Dishman (CB) 1988-1991	Ver (Position) Seasons Interceptions Mike Reinfeldt (S) 1976-1979 19 Kevin Byard (S) 2016-2019 17 Andre Dyson (CB) 2001-2004 16 Michael Griffin (S) 2007-2010 15 Cris Dishman (CB) 1988-1991 14

Among all active NFL players in 2019, only two had more interceptions than Byard in their first four NFL seasons: Richard Sherman and Marcus Peters.

Active NFL players with the most interceptions their first four NFL seasons (through 2019):

		First Four		
Pla	yer (Position)	Seasons	Interceptions	
1.	Richard Sherman (CB)	2011-2014	24	
2.	Marcus Peters (CB)	2015-2018	22	
3.	Kevin Byard (S)	2016-2019	17	
	Aqib Talib (CB)	2008-2011	17	
5.	Devin McCourty (S)	2010-2013	15	
	Earl Thomas (S)	2010-2013	15	
	Patrick Peterson (CB)	2011-2014	15	
	Trumaine Johnson (CB)	2012-2015	15	

SEASON INTERCEPTIONS, TEAM HISTORY

Kevin Byard recorded a team-high eight interceptions in 2017. His total tied for seventh in franchise history and was the highest by any franchise player since Oilers cornerback Rishard Johnson picked off eight passes in

Most interceptions in a season, franchise history:

Player		Season	Position	Interceptions
1.	Mike Reinfeldt	1979	S	12
	Fred Glick	1963	S	12
3.	Miller Farr	1967	CB	10
4.	Ken Houston	1971	S	9
	W.K. Hicks	1965	CB	9
	Jim Norton	1961	S	9
7.	Kevin Byard	2017	S	8
	Richard Johnson	1990	CB	8
	Pete Jaquess	1964	CB	8
	Jim Norton	1962	S	8
	Tony Banfield	1961	CB	8

2017 NFL INTERCEPTION LEADERS

Titans safety Kevin Byard tied for the NFL lead with eight interceptions in 2017, his second NFL season. He shared the top of the leaderboard with Detroit Lions cornerback Darius Slay.

Most interceptions in 2017:

Week 9: Titans vs. Bears

Player		Team	Position	Interceptions
1.	Kevin Byard	Tennessee	S	8
	Darius Slay	Detroit	CB	8
3.	Eric Weddle	Baltimore	S	6
	A.J. Bouye	Jacksonville	CB	6
5.	Micah Hyde	Buffalo	S	5
	Jordan Poyer	Buffalo	S	5
	Antoine Bethea	Arizona	S	5
	Marcus Peters	Kansas City	CB	5
	Marshon Lattimore	New Orleans	CB	5
	Tre Boston	LA Chargers	S	5
	Harrison Smith	Minnesota	S	5

Kevin Byard tied for the NFL interception lead in 2017. His eight interceptions matched Detroit cornerback Darius Slay's total for the most in the league.

Additionally, Byard recorded two fumble recoveries on defense. His 10 total defensive takeaways were the most in the NFL.

Slay ranked second with nine takeaways, while Kansas City cornerback Marcus Peters tied Baltimore safety Eric Weddle for third place with seven takeaways.

Most total defensive takeaways in 2017:

				Def. Fumble	Total
Play	/er	Team	Interceptions	Recoveries	Takeaways
1.	Kevin Byard	Ten	8	2	10
2.	Darius Slay	DeT	8	1	9
3.	Marcus Peters	KC	5	2	7
	Eric Weddle	Bal	6	1	7
5.	A.J. Bouye	Jax	6	0	6
	Jordan Poyer	Buf	5	1	6
	Casey Hayward	LAC	4	2	6
	Tre'Davious White	Buf	4	2	6
9.	(14 tied)				5



INTERCEPTIONS IN A GAME, TEAM HISTORY

With three interceptions at Cleveland on Oct. 22, 2017, safety Kevin Byard tied a franchise record and became the ninth player in franchise history to record three interceptions in a regular season game.

Byard became the first NFL player in 2017 to record three interceptions in a game and the first NFL player to do so since Philadelphia Eagles safety Kurt Coleman at Washington on Oct. 16, 2011. He was the first Titans player to record three interceptions in a game since linebacker Keith Bulluck accomplished the feat at New Orleans on Monday night, Sept. 24, 2007.

Most interceptions in a game, franchise history:

Player (Pos)		Date	Opp	Int	Yds	Avg	TD
1.	Kevin Byard (S)	10/22/17	Cle	3	60	20.0	0
	Keith Bulluck (LB)	9/24/07	NO	3	51	17.0	0
	Samari Rolle (CB)	12/26/99	Jac	3	66	22.0	0
	Marcus Robertson (S) 11/21/93	Cle	3	69	23.0	0
	Willie Alexander (CB)	11/14/71	Oak	3	40	13.3	0
	Ken Houston (S)	10/24/71	Pit	3	28	9.3	0
	Miller Farr (CB)	10/15/67	NYJ	3	128	42.7	1
	W.K. Hicks (CB)	10/31/65	Buf	3	50	16.7	0
	Jim Norton (S)	12/2/62	Den	3	22	7.3	0

PLAYERS WITH INTERCEPTION & TD PASS

In a victory over the Houston Texans on Sept. 16, 2018, Kevin Byard completed a 66-yard touchdown pass to defensive back Dane Cruikshank.

Byard became the first defensive player in franchise history to record a touchdown pass, while Cruikshank became the first defensive player in team annals to record a touchdown reception. Additionally, Byard's touchdown pass was the longest by a defensive player in the Super Bowl era. The previous long was held by Los Angeles Rams defensive back Ed Meador, who had an 18-yard touchdown pass at Atlanta on Nov. 19, 1967.

Byard, who tied for the NFL lead in 2017 with eight interceptions, also became only the fifth player in the Super Bowl era to throw at least one touchdown pass and record at least one career interception.

NFL players in the Super Bowl era with at least one career interception and one career touchdown pass (1966 through 2018):

		Career	Career
Player	NFL Seasons	Pass TDs	Interceptions
Kevin Byard	2016-2018	1	12
Randy Moss	1998-2012	2	1
Tom Myers	1972-1981	1	36
Eddie Meador	1966*-1970	1	26
Paul Krause	1966*-1979	1	63

^{*} Meador played from 1959–1970; Krause played from 1964–1979

FIVE INTERCEPTIONS IN TWO GAMES

On Oct. 22, 2017 at Cleveland, Titans safety Kevin Byard registered three interceptions. The following game, on Nov. 5, 2017 against Baltimore, Byard tallied two interceptions to become the first player in franchise history to record five interceptions in a two-game span.

Prior to Byard, the last NFL player to accomplish the feat was Washington Redskins cornerback DeAngelo Hall in 2010. On Oct. 24, 2010, Hall intercepted four passes at Chicago, and seven days later at Detroit, Hall picked off another pass.

Byard became only the fifth player since the 1970 AFL-NFL merger with five interceptions over two games. In addition to Byard and Hall, the others were Patriots cornerback Mike Haynes in 1976, Packers cornerback Willie Buchanon in 1978 and Chiefs cornerback Albert Lewis in 1985.

Intercentions

Most interceptions in a two-game span, 1970-2017:

				interceptions
Play	/er	Team	Season	in Two Games
1.	Kevin Byard	Ten	2017	5
	DeAngelo Hall	Was	2010	5
	Albert Lewis	KC	1985	5
	Willie Buchanon	GB	1978	5
	Mike Haynes	NE	1976	5

#24 - S KENNY VACCARO

6-0, 214, 8th Year, Texas Click for complete bio

Safety Kenny Vaccaro is in his eighth NFL season and his third campaign with the Titans in 2020. He was signed as a free agent on Aug. 4,

In 2019, Vaccaro started all 16 regular season games for the second time in his career and for the first time since 2015. He ranked fourth on the Titans

with 104 tackles and added one sack, one quarterback pressure, one tackle for loss, one interception, five passes defensed and seven special teams tackles. He also started all three postseason games and tallied 19 tackles and an interception.

Vaccaro recorded 13 starts in 13 games during his first year in Tennessee. He finished with 70 tackles, two sacks, three quarterback pressures, four tackles for loss, one interception and five passes defensed.

Vaccaro (6-0, 214) joined the Titans after five years as a starter with the New Orleans Saints. In 68 career games with 67 starts in New Orleans, he totaled 482 tackles, eight interceptions, 7.5 sacks, five forced fumbles and three fumble recoveries.

In 2017, Vaccaro started 12 games at strong safety and recorded three interceptions, seven passes defensed, 60 tackles, 1.5 sacks and one fumble recovery. He tallied three total interceptions in a three-game stretch from Weeks 3-6. He missed four total games due to injury, including spending the final two weeks of the campaign on injured reserve.

In 2016, Vaccaro started 11 games at strong safety and totaled 80 tackles (56 solo), one sack, six passes defensed, two forced fumbles, one fumble recovery, two interceptions and a special teams stop.

Vaccaro was named to the PFWA and Bleacher Report All-Rookie teams in 2013, and in 2014 he won the Jim Finks Good Guy Award for cooperation with the New Orleans media.

The Brownwood, Texas, native was selected by the Saints in the first round (15th overall) of the 2013 NFL Draft.

During his time at the University of Texas, Vaccaro appeared in 51 games with 32 starts and totaled 264 tackles and five interceptions. He earned first-team All-American honors as a senior and All-Big 12 first-team recognition from league coaches in each of his final two years. The versatile defender played four different positions including both safety spots for the Longhorns.

2020 Notes:

- At Denver (9/14), finished second on the team with six tackles to go with one tackle for loss and one pass defensed.
- > Against Jacksonville (9/20), notched his first sack of the season in the fourth quarter, dropping quarterback Gardner Minshew II for a four-yard loss. It gave Vaccaro 11.5 career sacks. He also tied for the team lead with 11 total tackles and added two tackles for loss, one quarterback pressure and two passes defensed.
- > At Minnesota (9/27), appeared in his 100th NFL regular season game and posted five tackles.



GAME PREVIEW

Against Buffalo (10/13), recorded his 100th NFL regular season start and posted four tackles, including a tackle for loss.

- > Against Houston (10/18), posted eight tackles and one pass defensed.
- Against Pittsburgh (10/25), produced four tackles.
- At Cincinnati (11/1), tallied four tackles.

Vaccaro's Career Regular Season Statistics:

Year	Team	GP	GS	Tackle	Sack	TFL	QBP	Int	PD	FF	FR
2013	NO	14	14	93	1.0	NA	NA	1	6	1	0
2014	NO	15	14	113	1.0	NA	NA	2	5	0	0
2015	NO	16	16	136	3.0	NA	NA	0	5	2	1
2016	NO	11	11	80	1.0	NA	NA	2	6	2	1
2017	NO	12	12	60	1.5	NA	NA	3	7	0	1
2018	Ten	13	13	70	2.0	4	3	1	5	0	0
2019	Ten	16	16	104	1.0	1	1	1	5	0	0
2020	Ten	7	7	42	1.0	4	3	0	4	0	0
Totals		104	103	698	11.5	NA	NA	10	43	5	3

Vaccaro's Career Postseason Statistics:

Year	Team	GP	GS	Tackle	Sack	TFL	QBP	Int	PD	FF	FR
2013	NO	0	0		I	njured	Reser	ve			
2019	Ten	3	3	19	0.0	1	0	1	2	0	0
Totals		3	3	19	0.0	1	0	1	2	0	0

Vaccaro's Regular Season Single-Game Highs:

Tackles - 16 (Twice, last at Houston, 11/29/15)

Interceptions - 1 (10 times, last vs. Houston, 12/15/19)

Sacks - 2 vs. Jacksonville (12/27/15)

Forced Fumble - 1 (Five times, last at San Francisco, 11/6/16)

Fumble Recovery - 1 (Three times, last vs. Detroit, 10/15/17)

Passes Defensed - 3 vs. Detroit (10/15/17)

Vaccaro's Playoff Single-Game Highs:

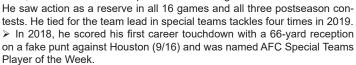
Tackles - 7 (Twice, last at Baltimore, 1/11/20)

Interceptions - 1 at Baltimore (1/11/20)

MORE TITANS SAFETIES

29 - DB DANE CRUIKSHANK 6-1, 209, 3rd Year, Arizona

- > The Chino Hills, Calif., native was selected by the Titans in the fifth round (152nd overall) of the 2018 NFL Draft.
- From 2018-19, Cruikshank tallied 18 special teams tackles which ranked second on the squad.
- In 2019, Cruikshank totaled a career-high 10 special teams tackles, which ranked second on the team, and blocked one extra point and one field goal.



During a two-year career at Arizona (2016-2017), he started all 25 games at 'spur' safety and cornerback. Cruikshank recorded 135 tackles, 1.5 sacks, seven tackles for loss, 17 passes defensed, one forced fumble and intercepted five passes for 68 yards

2020 Notes:

- Placed on injured reserve on Sept. 6.
- > Activated off injured reserve to the 53-man roster on Oct. 24.
- > Against Pittsburgh (10/25), returned from injured reserve to play in his first game of the season. He recorded his first career interception, picking off a Ben Roethlisberger pass in the end zone on the final play of the first half.

37 - DB AMANI HOOKER 5-11, 210, 2nd Year, Iowa

Week 9: Titans vs. Bears

- > The Minneapolis, Minn., native was selected by the Titans in the fourth round (116th overall) of the 2019 NFI Draft
- In 2019, Hooker played as a reserve safety in all 16 games as a rookie and collected 13 tackles while ranking third on the team with eight special teams
- > During a three-year career at lowa, he played in
- 36 games with 19 starts and totaled 125 tackles, six interceptions, a sack, 3.5 tackles for loss and nine passes defensed. He declared for the NFL Draft following his junior campaign.
- As a junior in 2018, Hooker received the Tatum-Woodson award given to the best defensive back in the Big Ten.

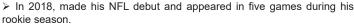
2020 Notes:

- > At Minnesota (9/27), clinched the victory with his first career interception. With 1 minute and 9 seconds remaining in the fourth quarter, the Minneapolis native intercepted a pass from Kirk Cousins to Adam Thielen on fourth down.
- > Against Pittsburgh (10/25), registered his second interception of 2020 and his second career interception, picking off a Ben Roethlisberger pass in the end zone in the fourth quarter. He totaled three tackles, two passes defensed and one special teams stop in the contest.

46 - DB JOSHUA KALU

6-0, 203, 2nd Year, Nebraska

- > The Houston, Texas, native was signed by the Titans as an undrafted free agent on May 11, 2018 and has spent time on the practice squad and active roster.
- In Week 10 of 2019 against Kansas City, Kalu secured the victory by coming off the edge and blocking Harrison Butker's potential game-tying 52-yard field goal as time expired.



- > Played in 48 games with 37 starts at cornerback and safety over four seasons at Nebraska. Totaled 215 tackles, two sacks, 27 passes defensed, seven interceptions for 78 yards and a score, three forced fumbles and one fumble recovery. His 27 passes defensed rank tied for seventh in Cornhusker history and his 215 career tackles rank fifth all-time among Nebraska defensive backs and among the top 30 overall tacklers in Cornhusker history. 2020 Notes:
- > At Denver (9/14), credited with a forced fumble on the final play of the first half. He also registered a tackle in the contest.
- > Against Jacksonville (9/20), credited with a two-yard kickoff return on one of the key plays of the game. With the Jaguars kicking off with 12 seconds remaining in the second quarter, he got in front of Josh Lambo's attempted squib kick at Tennessee's 49-yard line and moved the ball to the opposite 49. Two plays later, the Titans made a 51-yard field goal as the clock expired



6-4

260

9

Missouri



#48 - LS BEAU BRINKLEY

6-4, 260, 9th Year, Missouri Click for complete bio

Brinkley, Beau

Long snapper Beau Brinkley is in his ninth NFL season in 2020. He was signed by the Titans as an undrafted free agent on May 4, 2012.

In his first eight seasons, Brinkley never missed a game and handled all of the team's long snapping duties in that time period.

In 2019, he registered three special teams tackles while helping punter Brett Kern earn his third consecutive Pro Bowl appearance. Kern also was named first-team Associated Press All-Pro.

In 2018, Brinkley posted five special teams tackles and helped Kern get to his second consecutive Pro Bowl. Kicker Ryan Succop convert 26 of his 30 field goal attempts.

In 2017, Brinkley's efforts helped punter Kern earn Pro Bowl and second-team Associated Press All-Pro honors while setting new franchise records for gross punting and net punting average.

In 2016, Brinkley helped Succop make 22 of his 24 field goal attempts, with the only misses coming from 51 and 58 yards. Succop's 91.7 percent rate ranked third in the NFL in 2016 behind only Justin Tucker (97.4) and Matt Bryant (91.9).

In 2014, he Brinkley tied for third on the team with a career-high 10 special teams tackles.

The Kearney, Mo., native spent four seasons as Missouri's long snapper after joining the team as a preferred walk-on. Appeared in 50 career games during his time at Missouri.

Brinkley's Career Regular Season Statistics:

				Op.	
Year	Team	GP	GS	Tackles	
2012	Ten	16	0	6	
2013	Ten	16	0	6	
2014	Ten	16	0	10	
2015	Ten	16	0	7	
2016	Ten	16	0	6	
2017	Ten	16	0	2	
2018	Ten	16	0	5	
2019	Ten	16	0	3	
2020	Ten	7	0	0	
NFL T	otals	135	0	45	

Brinkley's Career Postseason Statistics:

				SpT
Year	Team	GP	GS	Tackles
2017	Ten	2	0	1
2019	Ten	3	0	1
Totals		5	0	2

#3 • K STEPHEN GOSTKOWSKI

Page 74 of 108

6-1, 215, 15th Year, Memphis Click for complete bio

Kicker Stephen Gostkowski (pronounced gost-COW-ski) is in his 15th NFL season and his first campaign with the Titans in 2020. He was signed by the Titans as a free agent on Sept. 3, 2020.

After entering the NFL as a fourth-round pick by the New England Patriots in 2006, he spent the next 14 years with the club, earning four Pro Bowl

selections (2008, 2013-15) and three Super Bowl championships (2014, 2016, 2018). He became the franchise's leading scorer with 1,775 career points over 204 games.

In his first 14 seasons, he made 374 of his 428 field goal attempts. At the end of the 2019 season, his 87.4 percent success rate on field goals made him the fifth-most accurate kicker in NFL history.

Gostkowski also scored 205 points in the postseason for the Patriots to rank second in NFL history in playoff scoring.

One of his finest statistical seasons came in 2017, when he scored 156 points, made 37 of 40 field goal attempts and made a career-long 62-

In 2019, he was limited to four games before being placed on injured reserve. He made seven of his eight field goal attempts in his final season in New England.

Gostkowski finished his collegiate career at the University of Memphis ranked 13th in NCAA Division 1-A history with 369 points and ranked 14th with 70 career field goals. He also played baseball at Memphis.

2020 Notes:

- At Denver (9/14), made his debut in a Titans uniform on Monday Night Football and connected on the game-winning 25-yard field goal with 17 seconds remaining in the fourth quarter. It was his 10th career gamewinning field goal (ninth in the regular season).
- > Against Jacksonville (9/20), made a 51-yard field goal as time expired in the second quarter and the game-winning 49-yard field goal with 1 minute and 36 seconds remaining in the fourth quarter. He added three extra points on four attempts. He hit a game-winning field goal for the second consecutive week, marking the second time in his career he made a game-winner in back-to-back games (Nov. 24-Dec. 1, 2013). His kick to beat the Jaguars was his 11th career game-winning field goal (10th in the regular season). He became the first kicker since Adam Vinatieri with New England in 1999 to make a game-winning field goal in the final two minutes of regulation in each of his team's first two games of a season.
- > At Minnesota (9/27), set a career high with six total field goals, including the game-winning field goal from 55 yards with 1 minute and 44 seconds remaining in the fourth quarter. In his 15-year career, he previously made five total field goals on two occasions, most recently against Kansas City on Oct. 14, 2018. In addition to his game-winner, he also connected on field goals of 39 and 31 yards in the first quarter, 30 yards in the second quarter, 51 yards in the third quarter and 54 yards in the fourth quarter. His yard field goal tied for the fourth-longest field goal in franchise history and





MEDIA

GAME PREVIEW

the second-longest game-winning field goal in team annals behind Rob Bironas' 60-yarder to beat Indianapolis on Dec. 3, 2006. His 54-yarder at Minnesota ranked as the eighth-longest field goal in team annals. He became the second player in franchise history to make at least six field goals in a game. The other is Rob Bironas, who set the team and NFL record with eight field goals at Houston on Oct. 21, 2007. Gostkowski became the first player in franchise history to record game-winning field goals in three consecutive games, as well as the first NFL player since the 1970 merger to kick a game-winning field goal in the final two minutes of regulation in each of his team's first three games of the season. He hit three field goals of at least 50 yards in distance for the first time in his career and was the first NFL player since Baltimore's Justin Tucker on Nov. 27, 2016 (vs. Cincinnati) to accomplish the feat. He extended his streak to a career-best 28 consecutive games with at least one field goal, which tied for the fifth-longest streak in NFL history (Jim Turner, 1970-72; Chip Lohmiller, 1988-90). He tied his career high with 19 total points in the contest. He was named AFC Offensive Player of the Week.

- Named AFC Offensive Player of the Month for September. It was his fifth career AFC Special Teams Player of the Month award.
- > Against Buffalo (10/13), made all six extra point attempts.
- > Against Houston (10/18), made all four extra point attempts, had a 27yard field goal blocked, and missed from 37 yards.
- > Against Pittsburgh (10/25), made one of two field goal attempts, including a successful field goal from 51 yards. He also made all three extra point attempts.
- > At Cincinnati (11/1), made both extra point attempts and missed a field goal from 53 yards.

Gostkowski's Career Regular Season Statistics:

GUST	ostkowski s Career <u>Negular Season</u> Statistics.											
Year	Team	GP	FGM	FGA	Pct	Lg	XPM	XPA	Pts			
2006	NE	16	20	26	76.9	52	43	44	103			
2007	NE	16	21	24	87.5	45	74	74	137			
2008	NE	16	36	40	90.0	50	40	40	148			
2009	NE	16	26	31	83.9	53	47	47	125			
2010	NE	8	10	13	76.9	43	26	26	56			
2011	NE	16	28	33	84.8	50	59	59	143			
2012	NE	16	29	35	82.9	53	66	66	153			
2013	NE	16	38	41	92.7	54	44	44	158			
2014	NE	16	35	37	94.6	53	51	51	156			
2015	NE	16	33	36	91.7	57	52	52	151			
2016	NE	16	27	32	84.4	53	46	49	127			
2017	NE	16	37	40	92.5	62	45	47	156			
2018	NE	16	27	32	84.4	52	49	50	130			
2019	NE	4	7	8	87.5	41	11	15	32			
2020	Ten	7	10	17	58.8	55	20	22	50			
NFL T	otals	211	384	445	86.3	62	673	686	1,825			

Gostkowski's Career Postseason Statistics:

Year	Team	GP	FGM	FGA	Pct	Lg	XPM	XPA	<u>Pts</u>
2006	NE	3	8	8	100.0	50	9	9	33
2007	NE	3	1	2	50.0	35	9	9	12
2009	NE	1	0	1	0.0	0	2	2	2
2011	NE	3	5	5	100.0	35	10	10	25
2012	NE	2	4	4	100.0	38	6	6	18
2013	NE	2	1	1	100.0	47	6	6	9
2014	NE	3	1	1	100.0	21	15	15	18
2015	NE	2	4	4	100.0	46	3	4	15
2016	NE	3	7	7	100.0	47	7	9	28
2017	NE	3	3	5	60.0	45	11	12	20
2018	NE	3	5	6	83.3	47	10	10	25
2019	NE			lı .	njured Re	eserve			
Playo	ff Totals	s 28	39	44	88.6	50	88	92	205

Gostkowski's Regular Season Single-Game Highs:

Field Goals Made - 6 at Minnesota (9/27/20)

Field Goal Attempts - 6 (Twice, last at Minnesota, 9/27/20)

Longest Field Goal - 62 at Oakland (11/19/17)

PATs Made - 8 (Three times, last vs. Indianapolis, 11/18/12)

PATs Attempted - 8 (Three times, last vs. Indianapolis, 11/18/12)

Points - 19 (Three times, last at Minnesota, 9/27/20)

Gostkowski's Playoff Single-Game Highs:

Field Goals Made - 3 (Four times, last vs. Pittsburgh, 1/22/17)

Field Goals Attempts - 3 (Six times, last vs. L.A. Rams in Super Bowl, 2/3/19)

Longest Field Goal - 50 at San Diego (1/14/07)

PATs Made - 6 (Twice, last vs. Indianapolis, 1/18/15)

PATs Attempted - 6 (Twice, last vs. Indianapolis, 1/18/15)

Points - 13 vs. N.Y. Jets (1/07/07)

NFL ALL-TIME LEADERS

Stephen Gostkowski ranks 12th in NFL history in career scoring. He is the only active kicker in the NFL's top 15 all-time leading scorers.

Most points in NFL history:

Play	ver	Career Points
1.	Adam Vinatieri	2,673
2.	Morten Andersen	2,544
3.	Gary Anderson	2,434
4.	Jason Hanson	2,150
5.	John Carney	2,062
6.	Matt Stover	2,004
7.	George Blanda	2,000
8.	Jason Elam	1,983
9.	John Kasay	1,970
10.	Sebastian Janikowski	1,913
11.	Phil Dawson	1,847
12.	Stephen Gostkowski	1,825
13.	Matt Bryant	1,758
14.	Norm Johnson	1,736
15.	David Akers	1,721

Additionally, Gostkowski is in the top 15 in NFL history in career field goals. He is second among active players behind Robbie Gould.

Most field goals in NFL history:

Play	/er	Career Field Goals
1.	Adam Vinatieri	599
2.	Morten Andersen	565
3.	Gary Anderson	538
4.	Jason Hanson	495
5.	John Carney	476
6.	Matt Stover	471
7.	John Kasay	461
8.	Phil Dawson	441
9.	Jason Elam	436
	Sebastian Janikowsk	i 436
11.	Matt Bryant	397
12.	Robbie Gould	391
13.	David Akers	386
14.	Stephen Gostkowsl	ki 384
15.	Nick Lowery	383





During his career, Gostkowski has made 86.3 percent of his field goal attempts, a rate that ranks ninth in NFL history.

Most accurate field goal kickers in NFL history (min. 50 attempts):

Pla	ver	FG Made	FG Att	Pct
1.	Justin Tucker	279	307	90.9
2.	Harrison Butker	109	121	90.1
3.	Josh Lambo	126	142	88.7
4.	Wil Lutz	134	152	88.2
5.	Chris Boswell	136	155	87.7
6.	Dan Bailey	240	276	87.0
7.	Robbie Gould	391	450	86.9
8.	Mike Vanderjagt	230	266	86.5
9.	Stephen Gostkowski	384	445	86.3
	Kai Forbath	132	153	86.3

GOSTKOWSKI'S GAME-WINNING FIELD GOALS

A game-winning field goal is defined as one that was the final score of the game and gave the kicker's team the lead at any time in the fourth quarter or overtime.

			FG	Time		Final
Date	Team	Орр	Distance	Left	Quarter	Score
9/27/20	Ten	@ Min	55	1:44	4th	31-30
9/20/20	Ten	Jax	49	1:36	4th	33-30
9/14/20	Ten	@ Den	25	0:17	4th	16-14
10/14/18	NE	KC	28	0:03	4th	43-40
9/11/16	NE	@ Ari	32	3:44	4th	23-21
11/15/15	NE	@ NYG	54	0:01	4th	27-26
12/1/13	NE	@ Hou	53	3:12	4th	34-31
11/24/13	NE	Den	31	1:56	ОТ	34-31
9/8/13	NE	@ Buf	35	0:05	4th	23-21
10/21/12	NE	NYJ	48	11:02	ОТ	29-26
10/17/10	NE	Bal	35	1:56	ОТ	23-20
1/14/07*	NE	@ SD	31	1:10	4th	24-21

* Playoffs

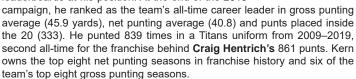
#6 - P BRETT KERN

6-2, 214, 13th Year, Toledo

Click for complete bio

Punter **Brett Kern** is in his 13th NFL season and his 11th full campaign with the Titans in 2019. He was claimed off waivers by the Titans during the 2009 season.

During his time in Tennessee, Kern has placed his name at the top of most of the franchise's leaderboards at his position. At the end of the 2019



In 2019, Kern was named to the Pro Bowl for the third consecutive season, and he earned first-team Associated Press All-Pro honors for the first time in his career. His 37 punts inside the 20 led the NFL, and his 43.1-yard net average ranked second in team history.

At the end of the 2019 campaign, Kern's 170 consecutive games played (regular season) ranked second in team history behind only **Bruce Matthews** (232). Kern's 170 career games ranked sixth in franchise annals and were the most in the organization's "Titans era" (1999–2019).

In 2018, his 47.1-yard gross average ranked fifth in team history, and his 41.7-yard net average ranked second in team annals. He set a franchise record and recorded a career high with 39 of his 74 punts inside the 20-yard line. He finished the season with a career-long streak of 16 consecutive punts placed inside the 20, including every punt in the final three games of the season.

In 2017, Kern had arguably one of the best seasons by a punter in NFL history and was named to his first career Pro Bowl in addition to earning second-team Associated Press All-Pro honors. He punted 75 times for 3,728 yards with 28 punts placed inside the 20-yard line. His 44.6-yard net average broke his own team record and finished second in NFL history behind only **Johnny Hekker's** 46.0-yard net average in 2016. Kern's 49.7-yard gross average also broke his team mark and finished eighth in NFL history.

In 2015, Kern continued his annual assault on the team's all-time punting records and accomplished a first-of-its-kind NFL feat, becoming the first punter in league history to record 80 or more punts, a net average of 40 yards, and one or zero touchbacks in a single season. His season totals included 88 punts (tied for fifth place in franchise history), a 47.4-yard gross average (second in franchise history), a 40.3 net average (third in franchise history), a career-high 34 punts inside the 20 (third in franchise history) and only one touchback (career low).

In 2014, Kern launched a career-high 88 total punts for a gross average of 46.8 yards and a net average of 40.8 yards, which broke his own single-season team record (40.4-yard net average in 2012).

Kern produced one of the best punting seasons in team history in 2012. He set then-franchise records with a gross punting average of 47.6 yards and a net punting average of 40.4 yards (he later broke both marks).

Kern was claimed by the Titans off waivers from the Denver Broncos on Oct. 27, 2009. He spent the entire 2008 season and the first six games of 2009 campaign in Denver, totaling 73 punts and a 46.5-yard average in 22 games with the Broncos.

In 2008, Kern ranked fifth in the league with a 46.7-yard punting average that marked the third-best season total by a Bronco in club history. At the time, his punting average was the best in NFL history by a rookie. He was named to the All-Rookie team by Pro Football Weekly/PFWA and The *Sporting News*.

The Grand Island, N.Y., native was originally signed by the Broncos as a rookie free agent on April 28, 2008, following four seasons at the University of Toledo.

2020 Notes:

➤ At Denver (9/14), punted four times for a 51.0-yard gross average and a 47.0-yard net average with two punts inside the 20, including a long punt of 66 yards to help pin the Broncos inside their 10-yard line in the second quarter. He became the seventh player in franchise history to play in 12 seasons with the organization, joining Bruce Matthews (1983–2001), Elvin Bethea (1968–1983), Brad Hopkins (1993–2005), Gregg Bingham (1973–1983), Mike Munchak (1982–1993) and Craig Hentrich (1998–2009). Kern became the first to accomplish the feat exclusively in the "Titans era"



(1999-present).

- ➤ Against Jacksonville (9/20), averaged 40.7 yards on three punts with all three punts placed inside the 20. He pinned the Jaguars on their own six-yard line with a 34-yard punt in the second quarter.
- At Minnesota (9/27), averaged 47.7 yards on three punts (41.0 net) with one punt inside the 20. He tied Gregg Bingham (1973-84) for fifth place on the franchise games played list with his 173rd game.
- ➤ Against Buffalo (10/13), passed Gregg Bingham (173 games) for fifth place on the franchise's career games played list by playing in his 174th game with the Titans. He averaged 42.7 yards (43.0 net) on three punts with all three punts placed inside the 20. He helped pin the Bills on their own nine-yard line with a 55-yard punt in the first quarter, and he pinned the Bills on their own three-yard line with a 41-yard punt in the third quarter.
- > Against Houston (10/18), recorded only one punt (54 yards) in a game for only the sixth time in his career and for the first time since Nov. 5, 2018 at Dallas.
- ➤ Against Pittsburgh (10/25), established a new franchise record and a career high with a gross punting average of 60.5 yards (minimum requirement of four punts). His four punts went, in order, for 63 yards, 59 yards, 61 yards and 59 yards. He eclipsed the old franchise record of 59.2 yards set by Greg Montgomery against Buffalo on Dec. 27, 1992. Kern's net average against Pittsburgh was 39.8 yards with one punt inside the 20. His 60.5-yard gross average ranked third in the NFL since 1970, trailing only Andy Lee's 63.0-yard average for Carolina at Denver on Sept. 8, 2016 and Kansas City's Tommy Townsend against New England on Oct. 5, 2020.
- > At Cincinnati (11/1), averaged 36.0 yards (26.0 net) on two punts with one punt inside the 20. He tied Craig Hentrich for fourth place on the franchise's all-time games played list with his 177th game, trailing only Bruce Matthews (296), Elvin Bethea (210) and Brad Hopkins (194).

Kern's Career Regular Season Statistics:

110111 3	Ourcer IX	cguit	<u> </u>	<u> </u>	Julionos	•				
Year	Team	GP	No	Blk	Yds	Avg	Lg	TB	In20	Net
2008	Den	16	46	0	2,150	46.7	64	4	13	37.8
2009	Den/Ten	16	64	0	2,910	45.5	67	10	27	38.5
2010	Ten	16	77	0	3,302	42.9	68	4	24	39.1
2011	Ten	16	86	0	3,747	43.6	64	7	31	39.4
2012	Ten	16	81	2	3,855	47.6	71	5	30	40.4
2013	Ten	16	78	1	3,386	43.4	63	2	32	39.7
2014	Ten	16	88	1	4,118	46.8	79	7	28	40.8
2015	Ten	16	88	0	4,175	47.4	61	1	34	40.3
2016	Ten	16	77	0	3,402	44.2	71	4	32	38.6
2017	Ten	16	75	0	3,728	49.7	74	5	28	44.6
2018	Ten	16	74	1	3,483	47.1	62	3	39	41.7
2019	Ten	16	78	0	3,672	47.1	70	2	37	43.1
2020	Ten	7	20	0	965	48.3	66	2	11	41.4
Totals		199	932	5	42,893	46	79	56	366	40.4

Kern's Career Postseason Statistics:

Year	Team	GP	No	Blk	Yds	Avg	Lg	TB	In20	Net
2017	Ten	2	10	0	447	44.7	62	0	4	41.2
2019	Ten	3	15	0	729	48.6	63	4	6	41.3
Totals		5	25	0	1.176	47.0	63	4	10	41.2

Kern's Regular Season Single-Game Highs:

Punts - 10 (Twice, last at Miami, 10/8/17)

Gross Avg. - 60.5 vs. Pittsburgh (10/25/20)

Net Avg. - 50.2 at Miami (10/8/17)

Long Punt - 79 vs. Indianapolis (12/28/14)

In20 - 8 at Denver (10/14/19)



Kern's Playoff Single-Game Highs:

Punts - 6 (Twice, last at Baltimore, 1/11/20)

Gross Avg. - 52.5 at Baltimore (1/11/20)

Net Avg. - 44.0 (three punts) at Kansas City (1/19/20)

Long Punt - 63 at Baltimore (1/11/20)

In20 - 4 at New England (1/4/20)

<u>Franchise Career Punting Leaders</u>

Brett Kern is the all-time career leader in Titans/Oilers history in both gross punting average and net punting average. He ranks second in team annals in career punts, behind only **Craig Hentrich** (861).

Highest career gross punting average, franchise history (minimum 250 punts):

<u>Pla</u>	yer	Years	Gross Avg.
1.	Brett Kern	2009-2020	46.0
2.	Greg Montgomery	1988-1993	43.6
3.	Craig Hentrich	1998-2009	42.9
4.	Jim Norton	1960-1968	42.1
5.	Cliff Parsley	1977-1982	39.8
6.	Dan Pastorini	1971-1979	39.7

Highest career <u>net</u> punting average, franchise history (since 1976, minimum 250 punts):

Player		Years	Net Avg.	
1.	Brett Kern	2009-2020	40.8	
2.	Craig Hentrich	1998-2009	37.2	
3.	Greg Montgomery	1988-1993	36.6	
4.	Cliff Parsley	1977-1982	32.3	

Most career punts, franchise history:

Pla	yer	Years	Punts
1.	Craig Hentrich	1998-2009	861
2.	Brett Kern	2009-2020	859
3	Jim Norton	1960-1968	522

2019 NFL PUNTING LEADERS

Titans punter **Brett Kern** ranks near the top of the NFL in gross punting average and net punting average in 2019.

He also is at the top of the NFL in total punts placed inside the 20.

Highest gross punting average in 2019:

Pla	yer	Team	Gross Average
1.	Tress Way	Washington Redskins	49.6
2.	Andy Lee	Arizona Cardinals	47.8
3.	Johnny Hekker	Los Angeles Rams	47.4
4.	Brett Kern	Tennessee Titans	47.1
5.	Ty Long	Los Angeles Chargers	47.0
6.	Logan Cooke	Jacksonville Jaguars	46.8
7.	Bryan Anger	Houston Texans	46.5
8.	Cameron Johnston	Philadelphia Eagles	46.4
9.	Jamie Gillan	Cleveland Browns	46.2
	Thomas Morstead	New Orleans Saints	46.2

Highest net punting average in 2019:

Play	yer	Team	Net Average
1.	Logan Cooke	Jacksonville Jaguars	44.5
	Bryan Anger	Houston Texans	44.5
3.	Tress Way	Washington Redskins	44.1
4.	Brett Kern	Tennessee Titans	43.1
	Thomas Morstead	New Orleans Saints	43.1
6.	Britton Colquitt	Minnesota Vikings	42.6
7.	Johnny Hekker	Los Angeles Rams	42.4
8.	Cameron Johnston	Philadelphia Eagles	42.3
	Riley Dixon	New York Giants	42.3
10.	Kevin Huber	Cincinnati Bengals	42.1

Most punts placed inside the 20 in 2019:

Player		Team	Inside the 20
1.	Brett Kern	Tennessee Titans	37
2.	Jake Bailey	New England Patriots	36
3.	Michael Dickson	Seattle Seahawks	34
	Corey Bojorquez	Buffalo Bills	34
5.	A.J. Cole	Oakland Raiders	33
6.	Sam Martin	Detroit Lions	31
7.	Kevin Huber	Cincinnati Bengals	30
	Tress Way	Washington Redskins	30
9.	Colby Wadman	Denver Broncos	29
	Thomas Morstead	New Orleans Saints	29
	J.K. Scott	Green Bay Packers	29
	Riley Dixon	New York Giants	29

PERCENT INSIDE THE 20

Titans punter Brett Kern set a franchise record with 39 punts placed inside the opponent's 20-yard line in 2018. He ranked second in the NFL in the category, but he led the NFL for the highest percentage of his punts placed inside the 20 at 52.7 percent (39 of 74).

Kern finished the season with a career-long streak of 16 consecutive punts placed inside the 20, including every punt in the final three games of the season.

His 52.7 percent of punts placed inside the 20 was the highest percentage for the franchise from 1991-2018.

Highest percentage of punts placed inside the 20 in 2018:

Play	/er	Team	Punt	In20	Pct In20	
1.	Brett Kern	Tennessee	74	39	52.7	
2.	Tress Way	Washington	79	41	51.9	
3.	Corey Bojorquez	Buffalo	45	22	48.9	
4.	Johnny Hekker	L.A. Rams	43	21	48.8	
5.	Trevor Daniel	Houston	74	36	48.6	
6.	Dustin Colquitt	Kansas City	45	21	46.7	
7.	Pat O'Donnell	Chicago	62	28	45.2	
8.	Sam Koch	Baltimore	60	27	45.0	
9.	Jordan Berry	Pittsburgh	63	28	44.4	
10.	Sam Martin	Detroit	74	32	43.2	

NET AVERAGE IN A SEASON, TEAM HISTORY

Titans punter Brett Kern owns the top eight net punting seasons in franchise history and nine of the team's top 11 net punting seasons.

In 2017, he shattered his own franchise record (40.76 net average in 2014) by averaging 44.56 net yards on 75 punts.

He initially set the club mark for the first time in 2011 with a 39.37-yard net average, eclipsing Craig Hentrich's 1998 net average of 39.22 yards.

Highest single-season net punting average, franchise history:

Play	/er	Year	Net Average
1.	Brett Kern	2017	44.56
2.	Brett Kern	2019	43.12
3.	Brett Kern	2018	41.69
4.	Brett Kern	2014	40.76
5.	Brett Kern	2012	40.36
6.	Brett Kern	2015	40.34
7.	Brett Kern	2013	39.70
8.	Brett Kern	2011	39.37
9.	Craig Hentrich	1998	39.22
10.	Greg Montgomery	1993	39.13
11.	Brett Kern	2010	39.06

SINGLE-SEASON NET AVG, NFL HISTORY

Week 9: Titans vs. Bears

Brett Kern led the NFL with a 44.6-yard net punting average in 2017. His average ranked second in NFL history. The only better single-season net punting average in NFL history was Rams punter Johnny Hekker's 46.0-yard net average in 2016.

Highest single-season net punting average, NFL history (through 2018):


Play	yer	Year	Team	Net Average
1.	Johnny Hekker	2016	LAR	46.0
2.	Brett Kern	2017	Ten	44.6
3.	Johnny Hekker	2017	LAR	44.3
4.	Johnny Hekker	2013	StL	44.2
	Sam Martin	2016	Det	44.2
6.	Andy Lee	2011	SF	44.0
7.	Shane Lechler	2009	Oak	43.9
8.	Johnny Hekker	2015	StL	43.7
9.	Sam Koch	2014	Bal	43.3
10.	(two tied)			43.2

SINGLE-SEASON GROSS AVG, TEAM HISTORY

Brett Kern's 2017 gross punting average (49.71) broke his own franchise record. He initially set the franchise mark in 2012 by surpassing Craig Hentrich's 47.22-yard gross average from 1998.

Highest single-season gross punting average, franchise history:

Play	/er	Year	Gross Average
1.	Brett Kern	2017	49.71
2.	Brett Kern	2012	47.59
3.	Brett Kern	2015	47.44
4.	Craig Hentrich	1998	47.22
5.	Brett Kern	2019	47.08
6.	Brett Kern	2018	47.07
7.	Greg Montgomery	1992	46.92
8.	Brett Kern	2014	46.80
9.	Greg Montgomery	1993	45.59
10.	Reggie Roby	1996	44.37



SINGLE-SEASON GROSS AVG, NFL HISTORY

Titans punter Brett Kern led the NFL with a 49.7-yard gross punting average in 2017. His average ranked eighth in NFL history and was the highest of any player since 2012.

Highest single-season gross punting average, NFL history (through 2018):

/er	Year	Team	Gross Average
Sammy Baugh	1940	Was	51.4
Shane Lechler	2009	Oak	51.1
Andy Lee	2011	SF	50.9
Shane Lechler	2011	Oak	50.8
Brandon Fields	2012	Mia	50.2
Thomas Morstead	2012	NO	50.1
Donnie Jones	2008	StL	50.0
Brett Kern	2017	Ten	49.7
Pat McAfee	2016	Ind	49.3
Shane Lechler	2007	Oak	49.1
	Shane Lechler Andy Lee Shane Lechler Brandon Fields Thomas Morstead Donnie Jones Brett Kern Pat McAfee	Sammy Baugh 1940 Shane Lechler 2009 Andy Lee 2011 Shane Lechler 2011 Brandon Fields 2012 Thomas Morstead 2012 Donnie Jones 2008 Brett Kern 2017 Pat McAfee 2016	Sammy Baugh 1940 Was Shane Lechler 2009 Oak Andy Lee 2011 SF Shane Lechler 2011 Oak Brandon Fields 2012 Mia Thomas Morstead 2012 NO Donnie Jones 2008 StL Brett Kern 2017 Ten Pat McAfee 2016 Ind

SINGLE-GAME GROSS AVERAGE, TEAM HISTORY

On Oct. 25, 2020 against Pittsburgh, Brett Kern set a new franchise record and a career high with a gross punting average of 60.5 yards (minimum requirement of four punts).

Kern has recorded seven of the franchise's top 11 single-game gross punting averages (minimum four punts).

Highest single-game gross punting average, since 1976 (min. 4 punts):

					Gross
Play	ver	Date	Орр	Punts	Avg
1.	Brett Kern	10/25/20	Pittsburgh	4	60.5
2.	Greg Montgomery	12/27/92	Buffalo	5	59.2
3.	Greg Montgomery	09/19/93	San Diego	5	57.6
4.	Craig Hentrich	11/04/01	Jacksonville	4	57.5
5.	Brett Kern	09/24/17	Seattle	6	56.8
6.	Brett Kern	11/12/17	Cincinnati	6	56.5
7.	Craig Hentrich	11/15/98	Pittsburgh	4	55.3
8.	Brett Kern	10/08/17	Miami	10	54.9
9.	Brett Kern	12/28/14	Indianapolis	7	54.7
10.	Brett Kern	12/20/15	New England	5	54.4
11.	Brett Kern	01/03/10	Seattle	4	53.5

SINGLE-GAME NET AVERAGE, TEAM HISTORY

On Oct. 8, 2017 at Miami, Brett Kern punted 10 times for 549 yards with no blocks and no touchbacks, averaging 54.9 yards per attempt. The Dolphins returned seven of the punts for 47 total yards. Kern's net punting average of 50.2 set a career high and set the franchise's singlegame record, topping Greg Montgomery's previous mark of a 49.8-yard net average against the San Diego Chargers on Sept. 19, 1993 (statistic tracked since 1976).

In doing so, Kern became the first NFL player to punt at least 10 times and finish a game with a net punting average of at least 50 vards.

Kern has recorded nine of the franchise's top 12 net punting performances.

Highest single-game net punting average, since 1976 (min. 4 punts):

Play	rer	Date	Орр	Punt	Gross Avg	ТВ	ln20	Net Avg
1.	Brett Kern	10/8/17	Mia	10	54.9	0	4	50.2
2.	Brett Kern	11/10/19	KC	4	51.0	0	2	49.8
3.	Greg Montgomery	9/19/93	SD	5	57.6	1	0	49.8
4.	Greg Montgomery	12/27/92	Buf	5	59.2	1	2	49.4
5.	Brett Kern	10/6/19	Buf	6	49.7	0	1	49.3
6.	Brett Kern	11/25/12	Jax	4	50.3	0	1	49.0
7.	Brett Kern	11/9/14	Bal	8	51.8	0	0	48.8
8.	Brett Kern	10/26/14	Hou	6	51.7	0	2	48.7
9.	Brett Kern	9/16/12	SD	7	51.6	1	3	48.6
10.	Craig Hentrich	11/4/01	Jac	4	57.5	0	2	48.5
11.	Brett Kern	10/1/17	Hou	5	49.2	0	1	48.4
12.	Brett Kern	9/24/17	Sea	6	56.8	1	2	48.2



2017 NFL PUNTING LEADERS

Titans punter Brett Kern finished in first place on the 2017 NFL leaderboard in gross punting average and net punting average.

Highest gross punting average in 2017:

Week 9: Titans vs. Bears

Play	/er	Team	Gross Average
1.	Brett Kern	Tennessee	49.7
2.	Shane Lechler	Houston	49.0
3.	Drew Kaser	LA Chargers	48.1
4.	Johnny Hekker	LA Rams	47.9
5.	Britton Colquitt	Cleveland	47.6
6.	Marquette King	Oakland	47.4
7.	Andy Lee	Arizona	47.3
8.	Thomas Morstead	New Orleans	47.0
	Pat O'Donnell	Chicago	47.0
10.	Kevin Huber	Cincinnati	46.6

Highest net punting average in 2017:

Player		Team	Net Average
1.	Brett Kern	Tennessee	44.6
2.	Johnny Hekker	LA Rams	44.3
3.	Marquette King	Oakland	42.7
4.	Rigoberto Sanchez	Indianapolis	42.6
5.	Michael Palardy	Carolina	42.4
6.	Thomas Morstead	New Orleans	42.2
7.	Justin Vogel	Green Bay	41.6
8.	Chris Jones	Dallas	41.4
9.	Drew Kaser	LA Chargers	41.3
	Shane Lechler	Houston	41.3

CONSECUTIVE GAMES.

Titans punter Brett Kern began the 2020 regular season with 170 consecutive games played in a Titans uniform. His streak currently ranks second in franchise history, behind only Hall of Fame offensive lineman Bruce Matthews (232).

Most consecutive games played in franchise history (regular season):

Play	ver	Position	Years	Consec. Games
1.	Bruce Matthews	OL	1987-2001	232
2.	Brett Kern	Р	2009-2020	177
3.	Robert Brazile	LB	1975–1984	147
4.	Craig Hentrich	Р	1998–2007	146
5.	Rob Bironas	K	2005-2013	144
6.	Beau Brinkley	LS	2012-2020	135
	Keith Bulluck	LB	2000-2009	135
	Elvin Bethea	DE	1968-1977	135
9.	Gregg Bingham	LB	1973-1981	134
10.	Eddie George	RB	1996–2003	128



TITANS PRACTICE SQUAD

No.	Name	Pos	Ht	Wt	Ехр	College
73	Adams, Paul	Т	6-5	315	1	Missouri
13	Batson, Cameron	WR	5-8	175	3	Texas Tech
39	Borders, Breon	CB	6-0	189	2	Duke
53	Compton, Will	LB	6-1	235	7	Nebraska
45	Foreman, D'Onta	RB	6-1	236	3	Texas
83	Hesse, Parker	TE	6-3	261	1	lowa
16	Hollister, Cody	WR	6-4	216	3	Arkansas
89	Hudson, Tommy *	TE	6-3	255	R	Arizona State
66	Kemp, Brandon	Т	6-6	317	R	Valdosta State
7	McCann, Tucker	K	6-0	218	R	Missouri
47	Overton, Matt	LS	6-1	243	8	Western Washington
57	Ray, Wyatt	OLB	6-3	255	1	Boston College
80	Rogers, Chester	WR	6-0	184	5	Grambling State
4	Siemian, Trevor	QB	6-3	220	6	Northwestern
59	Skipper, Tuzar	OLB	6-3	246	2	Toledo
78	Tart, Teair	DT	6-2	304	R	Florida International

^{*} Practice Squad/Suspended

TITANS PRACTICE SQUAD CAPSULES

73 - T PAUL ADAMS

6-5, 315, 1st Year, Missouri

- Signed by the Titans to the practice squad on Oct. 27, 2020 after spending the 2020 offseason and training camp with Washington.
- Entered the NFL as a rookie free agent with the New York Giants in 2019.
- As a rookie, he spent the majority of the season on Washington's practice squad after being released by the Giants at the end of training camp and then serving a brief stint on the Cleveland Browns practice squad.
- ➤ Played in 41 games over a four-year career at the University of Missouri (2015-18).
- Raised in Nashville. Adams earned Tennessee Titans Mr. Football honors as a high school senior at Christ Presbyterian Academy.

13 - WR CAMERON BATSON

5-8, 175, 3rd Year, Texas Tech

- ➤ Signed with the Titans as an undrafted free agent following the 2018 NFL Draft and made the 53-man roster out of training camp. Appeared in 11 games with two starts at wide receiver and posted eight catches for 82 yards as a rookie.
- Batson was roommates with Kansas City Chiefs quarterback Patrick Mahomes at Texas Tech.
- ➤ He was the valedictorian of his class at Millwood (Okla.) High School.
- Against Jacksonville (9/20), returned to the lineup for the first time since 2018 and snared two passes for 26 yards. Rushed once for 11 yards
- ➤ Placed on reserve/practice squad COVID-19 on Oct. 2 and removed from the list on Oct. 14, 2020.

39 - CB BREON BORDERS

6-0, 189, 2nd Year, Duke

- > Signed by the Titans to the team's practice squad during Week 3 of 2020.
- > Originally signed with the Oakland Raiders as an undrafted free agent following the 2017 NFL Draft. Has also spent time with the Buffalo Bills, Houston Texans, Jacksonville Jaguars, Washington Football Team, Pittsburgh Steelers and Miami Dolphins.
- In 2019, saw action in 12 games with one start, including 11 contests and one start for Jacksonville and one game for Washington. Recorded seven tackles and one fumble recovery.

- In 2018, played in one game for Jacksonville.
- ➤ A three-year starter for Duke, Borders played in 49 games with 35 starts over four seasons (2013-16). He finished his career ranked third in passes defensed (46) and tied for sixth in interceptions (12) in program history.

2020 Notes:

Week 9: Titans vs. Bears

> Placed on reserve/practice squad COVID-19 on Oct. 8 and removed from the list on Oct. 20.

53 - LB WILL COMPTON

6-1, 235, 7th Year, Nebraska

- Compton is in his seventh NFL season. He re-joined the Titans on August 27, 2020 after spending one season in Oakland.
- > Through the first six seasons of his NFL career, Compton played in 78 games with 39 starts.
- In 2019, he played in nine games with four starts for the Raiders and totaled 39 tackles and one special teams stop.
- ➤ In 2018, Compton played in 12 games for the Titans and led the team with 11 special teams tackles.
- > He entered the NFL as an undrafted college free agent with Washington in 2013, where he played five seasons (2013-17).
- > A native of Bonne Terre, Mo., Compton was a three-year starter at the University of Nebraska (2010-12) and finished his career with 247 tackles to rank 12th on the Nebraska all-time tackles chart, including 110 tackles in his senior season.

2020 Notes:

- > At Denver (9/14), registered three tackles on Monday Night Football.
- > Released from the 53-man roster on Oct. 26 and re-signed to the practice squad the following day.

45 - RB D'ONTA FOREMAN

6-1, 236, 3rd Year, Texas

- Signed by the Titans as a free agent on Sept. 29, 2020.
- Originally entered the NFL as a third-round pick (89th overall) of the Houston Texans in the 2017 NFL Draft.
- > Prior to his arrival in Tennessee, the University of Texas product appeared in 11 NFL contests with one start over two seasons (2017-18) with the Texans. He posted 326 rushing yards on 85 carries with two rushing touchdowns and added eight catches for 111 yards with a receiving score.
- > Foreman was released by the Texans during the 2019 preseason and was claimed off waivers by the Indianapolis Colts. He did not see any game action in 2019 after being waived injured by the Colts prior to the regular season.

2020 Notes:

> At Cincinnati (11/1), made his first appearance in a Titans uniform and totaled five rushing attempts for 37 yards, including a 15-yard rushing attempt in the third quarter.

49 - TE PARKER HESSE

6-3, 261, 1st Year, Iowa

- Originally signed by the Titans as a rookie free agent on May 13, 2019 following a rookie minicamp tryout and spent the entire 2019 season on the practice squad.
- Released by the Titans prior to the 2020 season and re-signed to the practice squad on Oct. 20.
- > Switch to tight end at the professional level after competing as a defensive end at lowa.
- At Iowa, appeared in 52 games with 46 starts over four seasons and totaled 182 tackles, 31 tackles for loss, 14 sacks, two interceptions, 11 passes defensed, four forced fumbles and three fumble recoveries as a Hawkeye.
- He is a native of LaCrosse, Wis.
- His last name is pronounced "HESS-ee."

16 - WR CODY HOLLISTER

6-4, 216, 3rd Year, Arkansas

- > Signed by the Titans as a free agent following a tryout during 2019 rookie minicamp. Appeared in five games and posted two catches for 13 yards on the season.
- > Originally signed by the New England Patriots as an undrafted free agent following the 2017 NFL Draft.
- > Hollister's twin brother, Jacob, was also signed by the New England Patriots along with Cody as rookie free agents in 2017. The two brothers were teammates with the Patriots for the 2017 and 2018 campaigns. Jacob was traded to the Seattle Seahawks during the 2019 offseason.





➤ Hollister is a talented singer/songwriter. He has used social media to post several song performances.

89 - TE TOMMY HUDSON

6-3, 255, Rookie, Arizona State

- > Signed by the Titans as an undrafted free agent following the 2020 NFL Draft
- In four seasons at Arizona State (2016-19), Hudson totaled 25 receptions for 205 yards and played primarily as a blocking tight end.
- > Hudson has always wanted to be in the military and has post-football plans of joining the Navy to become a Navy SEAL.

2020 Notes:

- ➤ Placed on reserve/practice squad COVID-19 on Sept. 29.
- Placed on reserve/practice squad suspended on Oct. 8.

66 - T BRANDON KEMP

6-6, 317, Rookie, Valdosta State

- ➤ Signed by the Titans as an undrafted free agent following the 2020 NFL
- Appeared in 41 games with 38 starts at tackle over four seasons at Valdosta State (2016-19).
- > As a senior (2019), he started all 11 games at tackle and earned D2CCA second team All-America and first-team all-conference recognition.
- As a junior (2018), recorded 11 starts at tackle and helped lead the Blazers to the first undefeated season in school history and the fourth national title in program history.

7 - K TUCKER MCCANN

6-0, 218, Rookie, Missouri

- Signed by the Titans as an undrafted free agent following the 2020 NFL Draft.
- > Appeared in 49 games over four seasons at Missouri and finished his career with 358 points which ranked second in program history. Was successful on 61 of 84 career field goals for a 72.6-percent career success rate. His 61 field goals were good for the second-most in Missouri history.

47 - LS MATT OVERTON

6-1, 243, 8th Year, Western Washington

- > Added to the Titans practice squad on Oct. 12, 2020.
- ➤ Joined the Titans with seven years and 100 games of NFL experience with the Indianapolis Colts (2012-16) and Jacksonville Jaguars (2017-18).
- Following the 2013 season, he was selected as the long snapper for the AFC's Pro Bowl team.
- > A native of Tracy, Calif., he entered the NFL as an undrafted college free agent with the Seattle Seahawks in 2007 following his collegiate career at Western Washington.

57 - OLB WYATT RAY

6-3, 255, 1st Year, Boston College

- > Signed by the Titans during 2020 training camp.
- Originally signed with the Cleveland Browns as an undrafted free agent following the 2019 NFL Draft. He has also spent time with the Houston Texans, Buffalo Bills and New York Jets.
- Ray is the grandson of the late legendary singer Nat King Cole, and is the nephew of the late Natalie Cole.

80 - WR CHESTER ROGERS

6-0, 184, 5th Year, Grambling State

- Signed by the Titans during Week 3 of the 2020 season.
- > Before arriving in Tennessee, Rogers gained 53 games of NFL experience, including 22 starts with the Indianapolis Colts over a four-year career. During that time he had 111 receptions for 1,221 yards and five touchdowns as a receiver, as well as a 9.2-yard career punt return average.
- In 2018, registered 53 receptions for 485 yards in 16 games for the Colts.

4 - QB TREVOR SIEMIAN

6-3, 220, 6th Year, Northwestern

- > Signed by the Titans during 2020 training camp.
- In 2016, Siemian started 14 games for Denver, completing 289 of 486 passes for 3,401 yards with 18 touchdowns and 10 interceptions.
- Siemian became the first quarterback in NFL history to throw for 300 yards, four touchdowns and zero interceptions in his first career road start when he accomplished the feat at Cincinnati (9/26/16).
- > Despite just 25 career NFL starts, Siemian has posted multiple wins on both Monday Night Football and Thursday Night Football.
- > Siemian was originally drafted by the Denver Broncos in the seventh round (250th overall) of the 2015 NFL Draft. He also spent time with the Minnesota Vikings and New York Jets.

59 - OLB TUZAR SKIPPER

6-3, 246, 2nd Year, Toledo

- > Signed by the Titans to the practice squad during Week 2 of the 2020
- > Originally signed as an undrafted free agent by the Pittsburgh Steelers following the 2019 NFL Draft. Skipper has also spent time with the New York Giants.
- In 2019, appeared in six games for the Giants and totaled two tackles, 0.5 sacks and a fumble recovery as a rookie.
- > His first name is pronounced "TWO-zahr."

78 - DT TEAIR TART

6-2, 304, Rookie, Florida International

- > Signed by the Titans as an undrafted free agent following the 2020 NFL Draft.
- > Tart appeared in 23 games with 10 starts over two seasons at Florida International (2018-19), and totaled 51 tackles, 19.0 tackles for loss, 6.0 sacks, one pass defensed, five quarterback pressures and two forced
- His first name is pronounced "tee-AIR."

Termessee mans.com/wedia

OLB VIC BEASLEY JR.

- ➤ Beasley Jr.'s late father, Victor, played football at Auburn from 1982-1984.
- ➤ Played running back in high school. During his senior year, he had 120 rushes for 828 yards and seven touchdowns. Also had seven punt returns for a 17.3-yard average and two touchdowns. In his only kickoff return, he took it 80 yards for a touchdown.
- > Beasley was named all-county and all-area as a junior and senior while playing high school and AAU basketball. He averaged a double-double for the Georgia All-Stars.
- ➤ He graduated Aug. 8, 2014, before his final season at Clemson with a degree in sociology.

FB/RB KHARI BLASINGAME

- Blasingame enjoys playing the saxophone.
- > He originally started his Vanderbilt career at linebacker before transitioning to running back as a sophomore in 2016.
- > After his football career, Blasingame's goal is to become the CEO of a hospital or health care system. Once there, he wants to focus on improving health care outcomes for disadvantaged populations.
- > He earned his undergraduate degree in medicine, health and society from Vanderbilt in 2017 and is working towards a master's degree in education, after playing his final collegiate season in 2018 as a graduate student.

C AARON BREWER

> The Dallas, Texas, native competed in throws for the track and field team in high school.

LS BEAU BRINKLEY

- > Brinkley's father, Mike, was an All-American defensive end and long snapper at Missouri Valley College. He taught Beau the skill of long snapping when he was just seven years old. Beau's football idol growing up was Kansas City Chiefs long snapper Kendall Gammon.
- > Brinkley raced four-wheelers in the Extreme Dirt Track Racing Series while growing up in Missouri. He traveled the country competing in both motor cross and flat track competitions and won a flat track regional title in 2005
- > As a true freshman at Missouri, he joined the team as a walk-on and improbably won the long-snapping job for both placekicks and punts in fall camp, despite his collegiate inexperience.

WR A.J. BROWN

- > Brown was selected in the 19th round of the 2016 Major League Baseball Draft by the San Diego Padres as a centerfielder and he participated in the team's extended spring training program each summer from 2016-18.
- ➤ He has a dog, Bentley Juan Brown, and runs an Instagram account for him @bentleyjuan1.
- ➤ During a pre-draft visit to San Francisco, Brown was able to link up and work out with Hall of Fame NFL receiver and fellow Mississippian Jerry Rice. Rice took Brown on the horse trail at Edgewood Park in Redwood City, known as one of Rice's training sites, where the pair ran hills as part of their work out. Brown's hometown Starkville, Miss., and Rice's hometown Crawford, Miss., are a 30-minute drive apart.

LB JAYON BROWN

- > Former Long Beach Poly and New England Patriots star Willie McGinest is a close friend of the Brown family.
- > Brown's younger brother, Joshua, is a defensive end at the University of Arizona, and his two older brothers also played college football. Jason played linebacker at Idaho, while Juwuan was a defensive lineman at Southern Oregon.
- ➤ He likes spending as much time as possible with his dogs, "a mutt named Lou" and a Rottweiler named Kali. He also enjoys puzzles and watching movies.

CB MALCOLM BUTLER

- \succ In February 2017, the production company Narrative Capital acquired the rights to the story of Butler for a film tentatively titled "The Secondary."
- > Following Butler's crucial goal line interception to seal Super Bowl XLIX, Patriots guarterback Tom Brady, who received a 2015 Chevrolet Colorado

- as part of his Super Bowl XLIX MVP Award, requested Chevrolet award the truck directly to Butler.
- > Prior to securing a rookie free agent tryout with the Patriots in 2014, Butler was operating the fryolator at a Popeye's restaurant.
- ➤ Every offseason since 2015, Butler has hosted free skills and multi-sport experience camps in his hometown of Vicksburg, Miss., for 500 boys and girls in first through 12th grades.

S KEVIN BYARD

- > In July 2020, Byard was named the official spokesperson for the United Way of Greater Nashville. His first order of business was to participate in the organization's virtual Stuff the Bus school supply drive.
- ➤ In May 2020, Byard was able to accomplish a goal of helping to purchase his mother, Artina Stanley, her "forever home."
- ➤ During the 2019 offseason, Byard hosted 200-plus youngsters at the inaugural Kevin Byard Football Camp at Ensworth School. He plans to hold the camp which was free every year.
- > The Titans had an inside track in their scouting of Byard. Titans general manager Jon Robinson received glowing reports on Byard from his friend and MTSU recruiting coordinator Steve Ellis. When Robinson was a linebackers coach at Nicholls State, Ellis was one of his pupils, and the two remained close through the years. Additionally, Patrick Callaway, college scout for the Titans, was Byard's high school teammate.
- > Byard says his football role models are Ed Reed, Brian Dawkins and Troy Polamalu.

OLB JADEVEON CLOWNEY (first name pronounced juh-DEV-ee-on)

- > Attended South Pointe High School in Rock Hill, S.C., where he was named South Carolina's 2010 Mr. Football and lettered for the school's basketball team.
- > Majored in African-American studies at South Carolina.

LB WILL COMPTON

- ➤ Prior to his first training camp as a rookie free agent, Compton typed out five personal goals in his iPad that he wanted to accomplish over the next five years. Although he truly never imagined being able to achieve each of the goals, he checked off all the boxes. They included playing a vital role for Washington, earning a starting spot, being named a captain, reaching a specific financial goal by age 27 and doing at least three speaking engagements a year despite no prior experience.
- > Compton is the co-founder of the popular podcast Bussin' With The Boys with teammate Taylor Lewan. The two friends host guests on an old Monte Carlo Budweiser bus and discuss any and everything.

DL JACK CRAWFORD

- > Crawford was born in London, England and moved to the United States in 2005. He initially moved to the United States to pursue a career playing basketball.
- > It wasn't until 2006 that Crawford joined the football team at St. Augustine Prep (N.J.), where he found immediate success. During his senior season, he emerged as a standout, being rated the No. 15 defensive end in the nation by Scout.com.

DB DANE CRUIKSHANK (pronounced CROOK-shank)

- ➤ Growing up a Southern California fan, his most memorable college football moment was playing the Trojans in the Coliseum. Cruikshank posted 10 tackles and one interception in the contest.
- > Cruikshank's nickname is 'Smoove.' He wore jersey No. 2 in high school, earning the nickname '2 Smoove,' which was then shortened to Smoove.
- > He lists owning his own business as a goal on his bucket list. He would one day like to open his own training facility.

WR COREY DAVIS

- ➤ Davis' brother, Titus, played football at Central Michigan and was signed by the Chargers as a rookie free agent in 2015. Titus also spent time with the Jets, Bills and Bears.
- ➤ One of Davis' favorite quotes is "Never die easy" by Walter Payton, who used the saying as the title to his autobiography.
- > Davis studied special education at Western Michigan.

GAME PREVIEW

OL NATE DAVIS

- > Growing up, Davis was 'always a pretty big kid.' He played on the offensive or defensive line during Pop Warner and estimates that in the fourth grade he weighed around 200 pounds.
- ➤ Davis was invited to the 2019 Senior Bowl, which he credits for helping him during the draft process. He went head-to-head with defensive linemen from larger conferences, and as an athlete from a smaller conference, he credits his performance at the Senior Bowl for helping put his name into the conversation ahead of the draft.
- > Davis' father purchased him a fishing rod as a child and would take him to the pond near their home in Ashburn, Va., to fish and relax.
- > Davis is a car enthusiast who has a knack for identifying the year, make and model of a car. He lists his dream car as a Rolls-Royce.

DE MATT DICKERSON

- > Dickerson's father, Clarence, played college football at Henderson State (Ark.).
- Dickerson has a twin sister named Megan.
- Dickerson played football for the first time as a high school freshman.
- Dickerson majored in political science at UCLA.

G JAMIL DOUGLAS (first name pronounced juh-MILL)

- > Douglas was on the New England Patriots practice squad when the team won Super Bowl LI.
- > He graduated with a degree in in Criminal Justice and Criminology from Arizona State in 2013.
- ➤ Played tight end/H-back as a senior in high school after primarily being featured at left tackle during the early part of his high school career. He caught three passes for 79 yards and one touchdown and carried four times for 19 yards.

LB NICK DZUBNAR (pronounced duh-ZOOB-nar)

- > Dzubnar feels he was better at hockey than football in high school. He participated as a Junior Anaheim Duck in his youth.
- ➤ His brother-in-law is former Chargers tackle Cory Lekkerkerker.
- ➤ Earned a degree in construction management from Cal Poly San Luis Obispo.
- \succ In high school, he was the senior class president and a four-year ASB member.

RB DARRYNTON EVANS

- > At the NFL Scouting Combine in February, Evans raised money and brought awareness to ECANA (Endometrial Cancer Action Network for African-Americans) by getting pledges for every inch of his vertical leap. He raised more than \$3,200 with a vertical of 37 inches.
- ➤ Evans grew up with and went to high school with San Francisco 49ers running back Raheem Mostert, Tampa Bay Buccaneers safety D'Cota Dixon and Washington linebacker Cole Holcolmb. Mostert, who led the NFC champion 49ers in rushing in 2019 and was among the first to reach out to Evans on social media during the draft, tweeting three simple words: "We built different!"
- ➤ Evans got a head start on the Titans' playbook during his final season at Appalachian State. Every year, the Mountaineer coaches' study one NFL offense and incorporate some of its principles into their own playbook. It just so happened that App State chose the Titans prior to the 2019 season.
- > Evans earned a grade point average of 3.34 and was tabbed the Sun Belt's Top Scholar by Street & Smith magazine.
- > Evans enjoys playing video games, particularly NBA2K, Call of Duty and Madden, solving Rubik's Cubes and producing music in his spare time.

LB RASHAAN EVANS

- > Upon being drafted by Tennessee, Evans was reunited with former Crimson Tide teammate Derrick Henry. Henry phoned Evans immediately after he was selected with the 22nd pick to congratulate him.
- > At Alabama, Evans shared the field with his brother, Alex, a member of the Crimson Tide spirit squad.
- \succ Growing up in rural Alabama, Evans would chase wild horses to work on improving his speed and athleticism.
- > Evans' father, Alan, was a star running back at Auburn. Evans' mother, Chenavis, received four degrees from Auburn, including her doctorate. Evans' older sister was a cheerleader at Auburn, and despite the family ties including his cousins attending Auburn, Evans stuck with his gut and

instead chose Alabama.

- > He has two pregame rituals. Evans prays before each game and pulls grass from the field early in pregame to get a feel for the turf.
- > His nickname is 'Razor, because I cut up.'

TE ANTHONY FIRSKER (pronounced FERK-sir)

- > Firkser grew up playing basketball and both roller and ice hockey at elite levels and didn't begin playing football until his sophomore year of high school.
- ➤ In the offseason, Firkser volunteers with his former high school football coach to help train and give advice to aspiring young football players in his hometown community of Manalapan, N.J.
- > His brother, Josh, played football at Wagner College.

CB KRISTIAN FULTON

- > Fulton's older brother, Keith Fulton, played wide receiver at LSU. Kristian and Keith were teammates in 2018.
- > Fulton wears jersey No. 26 to fuel his competitive fire. "It just reminds me every day that I had eight corners selected before me," Fulton told the Official Titans Podcast. Two plus six equals eight, "So, if you add it up, it's a reminder for me every day."
- > Graduated in December of 2019 with a degree in sports administration from LSU.

K STEPHEN GOSTKOWSKI (pronounced gost-COW-ski)

> The Madison, Miss., native received an athletic scholarship to pitch for the University of Memphis baseball team coming out of high school. He also made the football team as a walk-on and finished his college career as the team's all-time leading scorer with 369 points.

RB DERRICK HENRY

- ➤ In high school, Henry broke the 51-year-old national high school rushing record with 12,124 yards after compiling 4,261 rushing yards as a senior.
- ➤ Henry sealed an Iron Bowl victory with an epic, career-best 271 rushing yards against the Tigers. He put the Crimson Tide on his back by carrying the ball a school-record 46 times. His 271 rushing yards were 11 more yards than Auburn had in total offense (260). He ended the game with 14 consecutive rushes to run out the clock.
- ➤ His late grandmother, Gladys Henry, helped raise him and played a key inspirational role in his development. In 2018, he fulfilled a promise to her and graduated from Alabama with his bachelor's degree. He has a portrait tattoo of her on his chest.
- > Gladys Henry nicknamed him "Shocka" as a baby because he "shocked the whole family" when he was born.
- > Henry has been growing out his hair since he was in elementary school.

DB AMANI HOOKER

- ➤ Hooker was named a finalist for Minnesota's Mr. Football in 2015, yet he had just two FBS scholarship offers. When the in-state university showed hesitancy after multiple workouts, Hooker knew he belonged at Iowa saying, "love who loves me."
- > Amani's brother, Quinton, played basketball for North Dakota and helped take the team to the NCAA tournament his senior year. Quinton was Minnesota's Mr. Basketball in high school and currently plays basketball professionally in France.
- ➤ In February 2019, Hooker helped crowdfund about \$1,200 for the Park Center high school football program through a Pledge-It campaign raising a dollar amount for every inch of his vertical jump at the NFL Scouting Combine. His 37-inch jump ranked fifth among safeties and equaled money for better equipment at his alma mater.

WR ADAM HUMPHRIES

> Humphries was originally a rookie tryout invitee with the Tampa Bay Buccaneers following the 2015 NFL Draft. Titans general manager Jon Robinson was a member of the Bucs player personnel department at the time and saw the 5-foot-11-inch wideout grind it out in practice and eventually earn a spot on the team's 53-man roster. "Humph came in as a tryout and won a spot on the 90-man roster," said Robinson. "He was a tough guy to cover all through training camp and he kept working and working and working. I've always had an affinity for him and liked his style. He's earned everything he's got."

- ➤ Clemson head football coach Dabo Swinney took a visit to Humphries' high school, Dorman, before the 2011 season to scout eventual signee Charone Peake during a basketball game. But once the game began, Swinney couldn't help but notice Dorman's 5-foot-11 point guard running the show. "I go watch a basketball game at Dorman High School to see Charone Peake, and I'm going, 'Dang, who's this point guard?'" Swinney said. "And I've got Coach (Dave) Gutshall going, 'Well that's the best football player I've got on the team.' And I'm like, 'Really? We need to watch this guy a little bit.' He played corner, he played receiver, he played running back, he played quarterback. He was the best football player on the team. Adam Humphries was his name. I don't think he had any offers. So we offer the guy, 'Well, we're only offering the guy to get Charone Peake. No, no, no. We want Humphries."
- > Humphries maintains a friendship with former Clemson teammate DeAndre Hopkins.
- ➤ After going down with an injury in the 2019 season, Humphries adopted a shiba inu puppy, Gigi, to keep him company.
- > An avid golfer, Humphries is around a 7 handicap.
- ➤ During the unique 2020 offseason, Humphries helped pass the time by playing video games. His main purpose was to connect with old friends from high school and college, and former teammates from the Buccaneers. He enjoys Fortnite and Rory McIlroy PGA Tour.

CB ADOREE' JACKSON

TennesseeTitans.com/Media

- ➤ Jackson was a long jumper and sprinter on USC's track team in the springs of 2015 and 2016, winning the Pac-12 outdoor long jump title both years (and placing second in the Pac-12 100 meters in 2016) and earning All-American status both years after twice placing fifth in the NCAA long jump. He also placed 10th in the long jump during the U.S. Olympic Trials.
- > Vianca Jackson, a survivor of breast cancer, served as the team's Honorary 12th Titan prior to the team's 2017 Breast Cancer Awareness Game (Oct. 16).
- ➤ Jackson's father, Chris Jackson, is the ultimate grill master and can be found at Titans home games smoking turkey legs, Cornish hams, chicken, rabbits, alligator and frog legs for a pre-game tailgate among family and friends, as well as a post-game meal with players and coaches. He makes all of his own rubs and sauces and has been cooking since 1984.
- > Jackson, business partner James Moore, and Jay Levine co-founded Kor Media Entertainment (KME), a Los Angeles-based entertainment agency under the Warner Brothers Digital umbrella. Their tagline is "Where Creatives Come to Play" and their goal is to create culture relevance for both creators and brands through interactive and labs which a focus on gaming and esports.
- > Jackson is a Reese's Peanut Butter Cups enthusiast. He names creator Harry Burnett Reese as a historical person he would have loved to meet. "He's a genius. That's by far and away my favorite candy. I eat that like it ain't nothing."
- > Jackson watched the movie "Space Jam" continuously as a child to the point he memorized most of the movie.
- ➤ In May 2018, Jackson and his business partner James Moore paid for the burial costs of Jaylon McKenzie, an eighth-grade football player who was killed by a stray bullet. McKenzie, a St. Louis, III., native, grew up idolizing Jackson.

DB CHRIS JACKSON

- > A two-time state track champion in high school, Jackson runs a 4.47 second 40-yard dash. 'I still work out like a track athlete when I can,' Jackson said. 'I watch it a lot and keep up with it.'
- ➤ He has a love of cars that he attributes to his father and uncle, the latter of which does competitive drag racing. Jackson lists his top three cars as a 1969 Camaro, a 1984 Buick Grand National and a Ferrari F40.
- > Jackson was a two-time Florida state high school track champion in the 110-meter hurdles, and a runner-up in the 300 hurdles.

C BEN JONES

- > Jones switched from jersey #61 to #60 prior to his senior season at Georgia, to honor his father, Steve, a former collegiate star, who was killed in a helicopter crash when he was 10 years old.
- > Jones' pregame ritual consists of walking barefoot on the field "to get a feel for the turf." The routine began before one game with his brother in high school and after enjoying success that night, it has continued ever since.
- ➤ When he was 10 years old, Jones suffered a blow to the head with a

- baseball bat. The impact caused a blood clot to develop on his brain and fractured his skull. The injury kept him out of all athletic activity for a year.
- > In 2017, Jones established The Jones Mission Fund at The Community Foundation to provide at-risk youth with opportunities they might otherwise not have
- ➤ For the past three offseasons, Jones and his wife has hosted the annual Ben Jones Celebrity Clay Shoot. The three events combined have raised more than \$400,000 benefitting The Jones Mission Fund.
- > Jones hosts a free Friday Night Lights youth football camp in his native Alabama every June.
- > Jones sponsors a trip to a Titans game each fall for the seniors of his high school's football team in Alabama. The experience includes round trip transportation from his hometown, tickets, a private tailgate, swag bags, and a meet-and-greet with a tour of the Titans practice facility after the game with Jones.
- > Jones' brother, Clay, played baseball for the University of Alabama and then was drafted by the Detroit Tigers

DL DAQUAN JONES

- > Jones has a reputation as an upbeat, positive influence. "I've always had that positive mindset, even when things weren't as good," he says. "The guys laugh at me sometimes because I'm always smiling ... It's not that I'm happy all the time, but I just feel like in today's world, if you let anything get you down, it will. The smallest thing will turn into the biggest problem if you let it, so I just try my best to keep a positive mindset."
- > Jones majored in criminal justice at Penn State and spent a portion of his 2013 summer as an intern observing the Spring Township Police Department near State College.
- > Jones entered the Penn State program after being rated the second-best offensive lineman in the nation during his playing days at Johnson City High School. He switched to the other side of the ball and made an immediate impact as a true freshman.
- > Jones lists his father, Steve, as the most inspirational person in his life. Steve raised DaQuan as a single father and one of his father's greatest traits is that he works extremely hard in everything he does. Steve works as an executive chef at Cornell University.
- > Jones is in the process of launching his own non-profit organization called "Create Your Legacy." In June 2019, he hosted the DaQuan Jones Create Your Legacy Football Camp for more than 100 kids ages 11-18 at Johnson City (N.Y.) High School.
- > Jones has four dogs, one of which he named Titan.

CB JOHNATHAN JOSEPH

- > Joseph established the Johnathan Joseph Foundation in December 2012 to create and support programs that emphasize character development, to promote academic excellence and to support and create initiatives for disadvantaged youth from single-parent homes.
- > Joseph holds an annual football camp at Northwestern High School for youth in his hometown of Rock Hill, S.C.
- > Joseph annually hosts "Operation Backpack" to offer students in Rock Hill, S.C. new backpacks for the upcoming school year.
- > During the 2017 season, Joseph donated \$5,000 per interception, \$1,000 for every pass defensed and \$250 per tackle to Habitat for Humanity in Houston for Hurricane Harvey relief.
- > Joseph's father, John, worked at a cotton mill for over 30 years taking just one sick day over that timespan. He credits his father for molding him into the man he is today and instilling core values.

DB JOSHUA KALU (pronounced kuh-LOO)

- ➤ In the 2020 offseason during the COVID-19 pandemic, Kalu spent time giving back to his hometown of Houston, Texas. He partnered with local restaurants and hand-delivered free meals to healthcare workers fighting the pandemic.
- > Kalu was heavily involved in the Lincoln community while at Nebraska. He was named to the Brook Berringer Citizenship Team and the Tom Osborne Citizenship Team as a sophomore, junior and senior for his work with Make-A-Wish, NFL Fuel Up to Play 60, the Souper Bowl of Caring, Husker Heroes and Husker Hotline, as well as local hospital and school outreach events.
- > He earned his degree in child, youth and family studies in December of 2017, finishing his undergraduate work in 3 1/2 years.

T DENNIS KELLY

- ➤ Kelly went back to school during the 2014 offseason to earn his degree in organizational leadership from Purdue, and in May 2019, Kelly received his MBA from the Kelley School of Business at Indiana University.
- > Kelly is an avid professional wrestling fan that does not let the opportunity pass him by whenever a live WWE show is in town. He lists the Undertaker as the one person in the world he would like to have dinner with.
- > Kelly's brother, Tim, played football at Eastern Illinois and is currently the offensive coordinator for the Houston Texans.
- > Kelly's favorite football player growing up was former Titans great Jevon Kearse
- ➤ Kelly claims that the biggest influence on his life and career has been his entire family. "We're a Southside [Chicago] Irish family, so we share a really tight bond and they've inspired me to get to where I am today."

P BRETT KERN

- Kern's father, Cal, is a former professional soccer goalie.
- ➤ Kern is an avid golfer that sports a +1 handicap. He picked the game up late in his high school years and caddied for three summers at Inverness Golf Club while in college.
- ➤ Kern played basketball and was a long jumper and high hurdler in high school.

OLB HAROLD LANDRY III

- ➤ Landry could have entered the NFL Draft following his 16.5-sack junior season at Boston College. However, he chose to stay in school and received his degree in communications in December 2017.
- ➤ Landry enjoys traveling. One of his favorite getaways is Destin, Fla.
- He and his son, Greyson, share the same June 5 birthday.
- ➤ Landry's 26 career sacks at Boston College were exceeded in school history by only Mathias Kiwanuka (37.5 from 2002-05).
- > In 2016, he set a Boston College record and led the nation with 16.5 sacks. His seven forced fumbles also ranked first nationally.

T TAYLOR LEWAN (pronounced leh-WAHN)

- ➤ Lewan is the co-founder of the popular podcast Bussin' With The Boys with teammate Will Compton. The two friends host guests on an old Monte Carlo Budweiser bus and discuss any and everything.
- > Lewan owns a taxidermied beaver named Steve. The fedoradonning stuffed rodent, who was a gift from Lewan's wife, Taylin, makes appearances around the Titans locker room, often appearing at the locker of an unsuspecting rookie.
- > Lewan chose to wear jersey number 77 at Michigan and then at the pro level because of the legacy of Wolverine tackles who have donned the number, including Jake Long and Jon Jansen.
- > Lewan has a mustache tattooed on his right index finger and a stick figure tattooed on the outside edge of his right hand that he calls his "right-hand man."
- > One of Lewan's close friends is former Carolina Panthers defensive end Craig Roh. The two played together as high school seniors and then went to Michigan at the same time.
- > At the 2014 NFL Scouting Combine, Lewan ran the 40-yard dash in 4.87 seconds, beating all other offensive linemen in his class and clocking the fourth-fastest time among offensive linemen from 2010-14. He also ranked among the top offensive linemen at the 2014 combine in the broad jump (first at nine feet, nine inches), vertical jump (tied for third at 30.5 inches) and three-cone drill (fourth at 7.39 seconds).

LB DAVID LONG JR.

- > David's father, David Sr., is a former professional boxer who went 12-5-2 as a heavyweight. He once fought future world champ Deontay Wilder.
- ➤ During the offseason, Long still uses on-the-bell, three-minute-round boxing training to focus on his mental awareness. In 2018, Long Jr. went into the ring with headgear against his old man for the first time. They went for three 90-second rounds. "He busted up my lip, but it was fun," Long Jr. says. "He was really iffy that I knew how to throw my hands for real. It was just jabs, but it's grown-man strength."
- > Long was a high school teammate of safety Mike Edwards, who was drafted by the Tampa Bay Buccaneers in the third round of the 2019 NFL Draft.

DT ISAIAH MACK

- > For part of his time at Chattanooga, Mack's position coach was former Titans and Mocs defensive lineman Tony Brown.
- ➤ Mack is extremely close with his mother, Sequoyah, who calls him 'D' because his middle name is Dwight.
- ➤ Mack's mother is a nurse and he initially majored in nursing at Chattanooga. He switched to criminal justice after taking a course in violence against women as a freshman.
- > He lists his favorite hobby as 'going mudding' in his pickup truck, and also enjoys hunting, fishing and cooking

RB JEREMY MCNICHOLS

> McNichols was coached by hip-hop artist Snoop Dogg while playing youth football in the Snoop Youth Football League in Los Angeles, Calif. McNichols played both alongside and against numerous NFL players. The SYFL serves children between the ages of five and 13 years old, teaching them the values of teamwork, good sportsmanship, discipline, and self-respect, while also stressing the importance of academics.

CB CHRIS MILTON

- ➤ Milton is related to former NFL running back Tashard Choice, who played six seasons (2008-2013) in the NFL with the Dallas Cowboys, Washington, Buffalo Bills and Indianapolis Colts.
- > Milton had the opportunity to learn from Pro Football Hall of Famer Champ Bailey. Their families were close, and when Milton was getting ready for the NFL, he reached out to Bailey for tips. They trained together during the weeks leading up to the draft. Now if he ever has questions, he still reaches out to the legendary cornerback.
- > Milton enjoys fishing in his free time and when he is not playing or training for football he feels like a full-time fisherman on the water.

C DANIEL MUNYER

- > As a senior at Colorado, Munyer was awarded the department of communication's Academic Leadership Award for his dedication to learning and strong positive presence in the classroom.
- ➤ He earned his degree in communication, with a certificate in digital media from Colorado in December 2014. He was named to the honorable mention Pac-12 All-Academic Team as a redshirt freshman, sophomore and junior.
- ➤ He enjoys fishing, hiking, playing video games, handing out with friends and watching movies and lists the best movie he has seen recently as the Book of Eli.

DL LARRELL MURCHISON

- ➤ Murchison grew up working with his mother at her restaurant in Elizabethtown called Glenda's Just Desserts and Lunch Counter, which she has owned for 10 years. He would work doing whatever needed to be done mopping floors, sweeping, waiting tables and taking orders. "Everything is good, but if you go, I'd say start with the fried pork chops, mac and cheese and cabbage."
- > Murchison loves everything music and enjoys playing the drums. His dad played drums in the church when he was younger, and he just followed in his footsteps.

CB KAREEM ORR

- > Orr transferred to Chattanooga from Arizona State after his sophomore season because of the birth of his daughter, Scottie Jade.
- Orr is a big Liverpool fan and loves playing FIFA.

RB SENORISE PERRY (first name pronounce suh-NAH-riss)

- ➤ Perry wasn't among the rookie free agents signed in the days following the 2014 NFL Draft. He hit the tryout circuit and hoped to make an impression. Perry was one of two players signed by the Chicago Bears after a May tryout. He excelled on special teams in the preseason games and sealed his 53-man roster spot as an undrafted free agent.
- > Perry excelled in track and field as a high school senior, winning the Georgia state titles in the 100 meters and long jump.
- > Perry's hobbies include photography, and he has a desire to learn how to deep sea fish.

TE MYCOLE PRUITT

> The name MyCole has a unique origin. Pruitt's mother's name is Colette. Cole means "people's victory" in Greek baby names. She named him

GAME PREVIEW

MyCole for My-Victory. MyCole is his mother's victory.

- ➤ Named best tight end in Missouri Valley Football Conference history as part of the MVFC's 30-year anniversary celebration.
- > Pruitt graduated in December 2014 with a bachelor's degree in industrial technology from Southern Illinois.
- > Pruitt attended the same high school as former NFL wide receiver Jeremy Maclin.

WR KALIF RAYMOND

- ➤ Raymond was a dual-sport collegiate athlete, competing in football as well as track and field during his senior season at Holy Cross. He placed second in the 100-meter dash at the 2015 New England Outdoor Championship with a time of 10.71 seconds.
- ➤ Raymond received little interest from college football programs when he was a student at Greater Atlanta Christian (Ga.) High School, partly due to a serious injury he suffered as a senior. Undeterred, he began sending emails to colleges with football programs with high academic standards. The only schools to respond were Lehigh, Georgetown and Holy Cross, and he chose the latter.
- ➤ In preparation for the 2016 NFL Draft, Raymond, who was not invited to the NFL Scouting Combine, was allowed to participate in Harvard's pro day since Holy Cross did not host a pro day.

OLB DERICK ROBERSON (pronounced ROW-ber-son)

- > Roberson enjoys painting on and designing sneakers and cleats.
- > Roberson is unsure how many tattoos he has at this point, but he has drawn and designed some of the ones he has inked on his body.

G RODGER SAFFOLD III

- > Saffold is the owner of competitive "Call of Duty" and "Fortnite" teams called Rise Nation. He invested in the video game industry in April 2014.
- > His father, Rodger II, played football at the University of Iowa in the mid-1970s.
- ➤ Rodger and his wife Asia grew up on the same street as eight-year olds in Ohio. The childhood friend's romance didn't begin until quite awhile later when the two re-connected on Facebook during Saffold's second-year with the Rams.

T TY SAMBRAILO

- \succ Sambrailo is an avid skier who as a youth earned USSA titles in the slalom, giant slalom and super-G events for his age group.
- > Sambrailo's dad, Mark, graduated from the University of Colorado, where he was a pole vaulter, his brother, Erik, also is a CU graduate and competed as a skier in the Junior Olympics, his sister, Kiersten, played volleyball at Oregon State, and his grandfather, Bill Sambrailo, played football at Santa Clara, helping the team to a berth in the Orange Bowl.

DT JEFFERY SIMMONS

- > During college Simmons was a two-time member of the SEC Academic Honor Roll.
- > Simmons' brother, Dylan Bradley, played football at Southern Miss and then spent time with the Minnesota Vikings. His uncle, Jason Hatcher, played 10 total seasons with the Dallas Cowboys and Washington.
- Away from football, Simmons enjoys fishing and spending time outdoors.

TE JONNU SMITH (first name pronounced JAH-new)

- > Smith competed in weightlifting, finishing second in the county in the 219-pound weight class in high school at West Port.
- > Smith credits his mother, Karen, for his successes. Jonnu's father passed away as a result of a tow truck accident when he was four years old and his mother raised all six children by herself. "My mother is my rock. It was tough, but we always got what we needed—not necessarily what we wanted all the time—but what we needed. She was so strong all the time."
- > Smith endured a lot of challenges as a youngster in Philadelphia and after his brother was arrested and one of his friends was killed on the streets, a decision needed to be made. His family didn't have the financial means to just uproot, so for his own safety Jonnu moved in with his mother's sister and brother-in-law, Darla and Mike Kirkland, in Ocala, Fla. He started playing high school football and even though he was far from a touted recruit, he earned a scholarship to Florida International where his play took off.
- > Smith's best friend Willie "Quasim" Jefferson tragically died from a gun shot in October 2016. Jonnu gave his son the middle name Quasim in honor of him.

CB TYE SMITH

- ➤ In 2018, Smith began hosting the annual "Simple Greatness" youth football clinic at St. Augustine University in his hometown of Raleigh, N.C. Smith says Simple Greatness to him means, "It can't be measured. It means heart, dedication. It's all the intangibles that we as a society overlook because we look so much at things we can measure."
- > Smith enjoys volunteering his free time in the community and he helped raise money for Habitat for Humanity in 2018 with a bowling event and kids field day activity in his hometown of Raleigh, N.C.
- ➤ He has his own website, www.simplegns.com.

TE GEOFF SWAIM

- Two-time member of the Big 12 Commissioner's Honor Roll.
- ➤ Brother, Mycal, also attended Butte College and then played safety at Eastern Michigan (2012-13) before signing as a free agent with the Tampa Bay Buccaneers following the 2014 NFL Draft.

QB RYAN TANNEHILL

- > Ryan founded the Tannehill's A.C.E.S. (Achieving Community Educations Success) program with wife, Lauren, which consisted of 17 sophomores from American Senior High School and is focused on awarding scholarships to the participating students who strive for good grades and took on an active role in their community by hosting monthly events to reward the students and help them give back to the community.
- > Ryan's father, Tim, played wide receiver at Texas Tech from 1985-87.

S KENNY VACCARO

- ➤ Vaccaro traveled to Kenya during the 2016 offseason with former Texas and Saints teammate Alex Okafor and is involved in community and fundraising efforts to construct a school in the region.
- ➤ Vaccaro's uncle, A.J. Johnson, played for Washington (1989-94), helping them to Super Bowl XXVI win before spending a season with the San Diego Chargers (1995).
- > Vaccaro founded the Kenny Vaccaro Foundation to provide economically challenged students with literacy and education resources so that they can achieve academic excellence, develop confident personal skills, and make positive decisions to avoid high risk behavior.

WR NICK WESTBROOK-IKHINE (pronounced uh-KEEN-UH)

- > Westbrook-Ikhine attended Lake Mary (Fla.) High School where he set the program's career, single-season and single-game receiving yardage and touchdowns records.
- ➤ He also lettered in lacrosse and track and field in high school, participating in the 300-meter hurdles, long jump and triple jump.
- > Graduated with a business marketing degree in December 2019 from Indiana's No. 10 ranked Kelley School of Business.

T ISAIAH WILSON

- > Wilson enjoys watching cartoons, and he has a particular fondness for "SpongeBob SquarePants." "I can really dissect it deeply and learn a lot from it," he says.
- > Wilson is comfortable working in the kitchen, dishing out everything from French toast to mac and cheese and collard greens to his family. He was employed at a summer camp for three summers in high school, spending much of that time in the camp kitchen.
- > One of his rituals is eating an ice cream sundae the night before every game.
- > Wilson welcomed the opportunity to begin his career in Music City. He listens to a diverse range of music, listing Travis Scott, Brantley Gilbert, Aretha Franklin and Mötley Crüe as a sampling of his many favorites.
- > Prior to being drafted by the Titans, Wilson, a video game enthusiast, would choose the Titans when he played Madden NFL because of Derrick Henry. "You can't stop him," Wilson says.

QB LOGAN WOODSIDE

- > In his free time, Woodside enjoys playing golf and fishing in his home state of Kentucky.
- His hometown of Frankfort, Ky., is a three-hour drive from Nashville.
- > During the 2019 offseason, Woodside played for the Alliance of American Football League's San Antonio Commanders. In seven AAF games, he completed 116 of 201 passes for 1,385 yards and seven touchdowns.

GAME PREVIEW



THIS WEEK'S MEDIA CALENDAR

Week 9: Titans vs. Bears

All media availabilities will take place via video conferencing unless otherwise noted.

3 Tuesday	4 Wednesday	5 Thursday	6 Friday	7 Saturday	8 Sunday	9 Monday
11:20 a.m. Defensive assistant coaches available	11 a.m. Mike Vrabel Press Conference 11:15 a.m12 p.m. Ryan Tannehill, additional players available 12:20 p.m. Practice (stretch, individual periods open to media)	8:40-9:10 a.m. Coordinators available 11 a.m. Mike Vrabel Press Conference 11:15 a.m12 p.m. Derrick Henry, additional players available 12:20 p.m. Practice (stretch, individual periods open to media)	TBA Conference call for Nashville media with Bears coach Matt Nagy 11 a.m. Practice (stretch, individual periods open to media) 12:20 p.m. Mike Vrabel press conference, players available	No Access	Titans vs. Bears Noon CST Nissan Stadium	TBA Mike Vrabel Press Conference

TITANS RADIO AFFILIATES

Titans Radio brings football to fans across the Mid-South in one of the NFL's largest radio networks, including Nashville flagship 104.5 The Zone.

Play-by-play announcer Mike Keith connection with pro football across the Mid-South dates back to 1996, a year before the Oilers arrived in Tennessee, and he became the "Voice of the Titans" in 1999. Former Titans assistant coach and NFL head coach Dave McGinnis began serving as Titans Radio's color analyst in 2017, while Titans Radio gameday host Rhett Bryan's involvement with the broadcast dates back to 1997. Jonathan **Hutton** has been a member of the Titans Radio gameday crew since 2014, while Amie Wells has been reporting on the sidelines since 2018.

TITANS RADIO AFFILIATES:

Flagship				Tri-Cities	WXSM	AM	640
Nashville	WGFX	FM	104.5	Union City	WQAK	FM	105.7
				Waverly	WQMV	FM	93.5
Tennessee						AM	1060
Camden	WRJB	FM	95.9	Winchester	WCDT	AM	1340
	WFWL	AM	1220				
Centerville	WNKX	FM	96.7	Alabama			
Chattanooga	WGOW	FM	102.3	Birmingham	WJOX	FM	94.5
_		AM	1150	Florence	WQLT	FM	107.3
Clarksville	WKFN	AM	540	Huntsville	WUMP	AM	730
		FM	104.1			FM	103.9
Cleveland	WCLE	FM	104.1	Huntsville	WVNN	AM	770
Columbia	WMCP	AM	1280			FM	92.5
Cookeville	WKXD	FM	106.9	Scottsboro	WWIC	AM	1050
Fayetteville	WYTM	FM	105.5				
Jackson	WZDQ	FM	102.3	Kentucky			
Knoxville	WOKI	FM	98.7	Benton	WCBL	AM	1290
Lawrenceburg	WTNX	FM	106.7	Bowling Green	WPTQ	FM	105.3
Lebanon	WANT	FM	98.9	Cadiz	WKDZ	FM	106.5
Lebanon	WCOR	AM	1490	Elizabethtown	WIEL	FM	106.1
Lewisburg	WJJM	FM	94.3			AM	1400
Manchester	WMSR	FM	107.9	Hardinsburg	WXBC	FM	104.3
		AM	1230	Henderson	WSON	AM	860
Memphis	WMFS	FM	92.9			FM	96.5
•		AM	680	Madisonville	WWKY	FM	97.7
Memphis	WMC	AM	790	Owensboro	WVJS	FM	92.9
Morristown	WCRK	FM	105.7			AM	1420
Nashville	WGFX	FM	104.5	Paducah	WPAD	FM	99.5
Pulaski	WKSR	FM	100.9			AM	1560
		AM	1420				

MEDIA CONTACT INFORMATION

Titans Practice Facility/Training Camp Site: Saint Thomas Sports Park

460 Great Circle Road Nashville, TN 37228

Nissan Stadium:

One Titans Way Nashville, TN 37213

Media-Only Website/Credential Application:

www.TennesseeTitans.com/media/credentials (username and password available through Titans media relations)

Phone:

(615) 565-4000 (main)

(615) 565-4100 (media relations)

(615) 565-4200 (ticket office)

Titans Media Relations:

Robbie Bohren | Senior Director of Communications

(615) 565-4101 | rbohren@titans.nfl.com

Dwight Spradlin | Assistant Director of Media Relations

(615) 565-4102 | dspradlin@titans.nfl.com

Jared Puffer | Media Relations Manager

(615) 565-4107 | jpuffer@titans.nfl.com

Kate Guerra | Team Publicist

(615) 565-4139 | kguerra@titans.nfl.com

Kim Smith | Media Relations Coordinator

(615) 565-4103 | ksmith@titans.nfl.com

Arden Shirley | Media Relations Seasonal Assistant

(615) 565-4123 | ashirley@titans.nfl.com



Click to access the 2020 Titans Media Guide

TITANS TV RATINGS

2020 Titans television ratings in the Nashville market:

			Rating/	HH	
Date/Opp	Day/Time	Network	Share	(000)	Rank
9/14 at Den	Mon. 9:20 p.m.	ESPN/WZTV	18.4/43	182	1
9/20 vs Jax	Sun. noon	CBS	23.5/48	231	1
9/27 at Min	Sun. noon	CBS	23.7/47	218	1
10/13 vs Buf	Tues. 6 p.m.	CBS	24.1/41	222	1
10/18 vs Hou	Sun. noon	CBS	25.8/48	237	1
10/25 vs. Pit	Sun. noon	CBS	28.8/52	265	1
11/1 at Cin	Sun. noon	CBS	TBA	TBA	TBA
11/8 vs Chi	Sun. noon	FOX	-	-	-
11/12 vs Ind	Thu. 7:20 p.m.	FOX/NFLN	-	-	-
11/22 at Bal	Sun. noon	CBS	-	-	-
11/29 at Ind	Sun. noon	CBS	-	-	-
12/6 vs Cle	Sun. noon	CBS	-	-	-
12/13 at Jax	Sun. noon	CBS	-	-	-
12/19-20 vs Det	TBD	TBD	-	-	-
12/27 at GB	Sun. 7:20 p.m.	NBC	-	-	-
1/3 at Hou	Sun. noon	CBS	-	-	
2020 Regular Se	ason Average		24.1 / 47	226	

Note: One rating point is equal to 10,218 TV homes in the Nashville television market

Previous yearly Titans television ratings in the Nashville market (regular season only):

Season	Rtg/Shr	Season	Rtg/Shr	Season	Rtg/Shr
2019	24.1/44	2012	23.5/39	2005	21.8/42
2018	22.7/39	2011	27.7/46	2004	26.5/48
2017	19.9/35	2010	30.2/50	2003	33.4/57
2016	22.0/38	2009	30.9/50	2002	26.8/49
2015	21.3/37	2008	32.4/55	2001	24.5/42
2014	20.7/36	2007	28.6/49	2000	29.1/50
2013	25.0/41	2006	23.0/42	1999	19.8/35

FREE LIVE ONLINE STREAMING

Local & Primetime Games Only

Watch Titans games live for free in the official Titans Mobile App (iOS & Android) and on Tennessee Titans.com mobile web.

Primetime and nationally televised games are free and available to anyone located in the United States. Local market games are restricted. Please check local TV listings for availability.

Be sure to "Allow Location Access" if and when prompted to access the live stream.

For more information, CLICK HERE.

DOWNLOAD THE TITANS MOBILE APP

Geographic and device restrictions apply. Local & primetime games only. Data charges may apply.

TITANS ON THE AIR

Programs listed for the Nashville market. Outside of Nashville, check local listings for Titans Radio and "Titans All Access" stations and times.

MONDAYS

Radio

"The Mike Vrabel Show" | 6-7 p.m. | Titans Radio/104.5 The Zone TUESDAYS

Radio

"Titans Tonight" with Keith Bulluck | 6-7 p.m. | Titans Radio/104.5 The Zone

"The Mike Vrabel Show" | 6:30-7 p.m. | WKRN News 2

WEDNESDAYS

Radio

"Mac Talk" with Dave McGinnis | 6-7 p.m. | 104.5 The Zone

T۷

"Titans Blitz" with Eddie George | 6:30-7 p.m. | MyTV 30

SATURDAYS

TV

"Titans All Access" | 11:30 a.m.-noon | FOX 17

SUNDAYS

TV

"Titans All Access" | 10:30-11 a.m. | FOX 17

Radio (Noon Kickoff)

"Countdown to Kickoff" | 10-11 a.m. | 104.5 The Zone

"Titans Countdown" | 11 a.m.-12 p.m. | Titans Radio/104.5 The Zone

"Titans Postgame Show" | 3-5 p.m. | 104.5 The Zone

THE OTP: OFFICIAL TITANS PODCAST

Hosted by **Mike Keith** and **Amie Wells**, The OTP features contributions from TennesseeTitans.com senior writer/editor **Jim Wyatt**, Titans Radio analyst **Dave McGinnis** and various Titans players and guests each week throughout the season. The OTP is available at <u>TennesseeTitans.com/podcasts</u>.

TITANS ALL ACCESS

The Titans' 30-minute, official magazine-style TV show returns for its 18th season in 2020. **Mike Keith** and **Amie Wells** co-host the show, joined by Titans general manager **Jon Robinson**.

Titans All Access features a variety of longform stories every week. The show always reviews and previews Titans games, but also shares on-and-



off-field stories about the players, coaches and their families. Other Titans All Access staples include one-on-one chats with players and exclusive insight from Robinson, plus Titans news from TennesseeTitans.com senior writer/editor **Jim Wyatt**.

Titans All Access is shown locally on Nashville's FOX 17 Saturdays at 11:30 a.m. and Sundays at 10:30 a.m. It also airs in Nashville on CW 58 and on MyTV 30.

Titans All Access also has affiliates in Memphis, Knoxville, Chattanooga, Jackson, Huntsville and Paducah.

GAME PREVIEW

PLAYER NOTES

2020 Season

Opp.

Jax

at Den

Week

2

AFC DEFENSE

Rush

7T

11

Pass Pass

9

11

2020 NFL DIVISIONAL STANDINGS Div **AFC East** W Pct Home Road Conf **Buffalo Bills** 6 2 0 0.750 3-1 3-1 4-0 5-2 Miami Dolphins 4 3 0 0.571 2-2 2-1 1-2 2-2 **New England Patriots** 2 5 0 0.286 2-2 0-3 1-1 2-3 0 8 New York Jets 0 0.000 0-4 0-4 0-3 0-6 W Pct **AFC North** Road Div Conf Home Pittsburgh Steelers 7 0 0 1.000 4-0 3-0 2-0 5-0 5 2 0 2-2 3-0 2-1 **Baltimore Ravens** 0.714 3-2 Cleveland Browns 5 3 0 0.625 3-1 2-2 2-2 3-3 Cincinnati Bengals 2 5 1 0.313 2-2 0-3-1 0-3 2-5 **AFC South** W T Pct Home Road Div Conf 2 Tennessee Titans 5 0 0.714 3-1 2-1 2-0 4-2 5 2 0 0.714 3-0 2-2 0-1 2-2 Indianapolis Colts 1 6 0 0.143 1-3 0-3 1-1 1-4 Houston Texans 6 0 0.143 1-2 0-4 1-2 1-5 Jacksonville Jaguars 1 **AFC West** W т Pct Road Div Conf Home Kansas City Chiefs 7 1 0 0.875 3-1 4-0 2-1 7-1 Las Vegas Raiders 4 3 0 0.571 1-2 3-1 1-0 2-2 3 **Denver Broncos** 4 0 0.429 1-3 2-1 1-1 3-3 2 5 Los Angeles Chargers 0 0.286 1-2 1-3 0-2 2-2

NFL OFFENSE

Rush

14

14

Pass

12

18T

Tot

3T

10

Tot

12T

18

NFC East	W	L	Т	Pct	Home	Road	Div	Conf
Philadelphia Eagles	3	4	1	0.438	2-2-1	1-2	2-1	3-2
Washington Football Team	2	5	0	0.286	2-2	0-3	2-1	2-3
Dallas Cowboys	2	6	0	0.250	2-2	0-4	1-2	2-5
New York Giants	1	6	0	0.143	1-2	0-4	1-2	1-5
NFC North	w	L	т	Pct	Home	Road	Div	Conf
Green Bay Packers	5	2	0	0.714	2-1	3-1	2-1	4-2
Chicago Bears	5	3	0	0.625	2-2	3-1	1-0	5-2
Detroit Lions	3	4	0	0.429	0-3	3-1	0-2	2-3
Minnesota Vikings	2	5	0	0.286	0-3	2-2	1-1	1-3
NFC South	w	L	т	Pct	Home	Road	Div	Conf
New Orleans Saints	5	2	0	0.714	3-1	2-1	2-0	4-1
Tampa Bay Buccaneers	5	2	0	0.714	3-0	2-2	1-1	2-2
Carolina Panthers	3	5	0	0.375	1-3	2-2	1-3	2-4
Atlanta Falcons	2	6	0	0.250	0-4	2-2	1-1	2-6
NFC West	w	L	т	Pct	Home	Road	Div	Conf
Seattle Seahawks		1			4-0	2-1	1-1	4-1
	6	-	0	0.857				
Arizona Cardinals	5	2	0	0.714	2-1	3-1	2-0	4-2
Los Angeles Rams	5	3	0	0.625	3-0	2-3	0-1	5-1
San Francisco 49ers	4	4	0	0.500	1-3	3-1	1-2	2-3

NFL DEFENSE

Rush

13T

23

Tot

11

26

Pass

14

23

Tot

7

14

TITANS OFFENSIVE AND DEFENSIVE RANKINGS BY THE WEEK AND BY THE SEASON

Pass

4

9T

2020 Season

Opp.

Jax

at Den

Week

2

AFC OFFENSE

Rush

7

8

Week 9: Titans vs. Bears

_	JUAN	10	17	101	1 10	0	01	Z 04A	20	20	20	1 17	1.1	11
3	at Min	11	13	10	5	7	4	3 at Min	29	29	23	16	14	12
4	Bye	10	10	11	5	6	5	4 Bye	28	29	22	16	15	10
5	Buf	16	9	17	8	5	8	5 Buf	29	27	23	15	13	10
6	Hou	2	4	11	1	4	7	6 Hou	27	26	28	14	12	15
7	Pit	5	5	16	2	4	8	7 Pit	25	23	26	13	11	13
8	at Cin	5	4	18	3	3	8	8 at Cin	25	22	27	12	10	14
9	Chi							9 Chi						
10	Ind							10 Ind						
11	at Bal							11 at Bal						
12	at Ind							12 at Ind						
13	Cle							13 Cle						
14	at Jax							14 at Jax						
15	Det							15 Det						
16	at GB							16 at GB						
17	at Hou							_17 at Hou						
Final	regular sea	ason off	ensive te	am rankir	ıgs:			Final regular se	ason def	ensive te	am ranki	ngs:		
Titans	in 2019	12	3	21	5	2	9	Titans in 2019	21	12	24	11	7	13
Titans	in 2018	25	7	29	11	3	14	Titans in 2018	8	18	6	5	8	4
Titans	in 2017	23	15	23	9	8	11	Titans in 2017	13	4	25	5	1	12
	in 2016	11	3	25	5	2	11	Titans in 2016	20	2	30	11	1	16
Titans	in 2015	30	25	25T	16	10	14	Titans in 2015	12	18	7	8	12	3
Titans	in 2014	29	26	22	14	14	11	Titans in 2014	27	31	15	16	15	9
	in 2013	22	14	21	11	7	11	Titans in 2013	14	20	11	8	8	6
Titans	in 2012	26	21	22	12	10	11	Titans in 2012	27	24	26	15	11	14
	in 2011	17	31	12	8	16	5	Titans in 2011	18T	24	14	11	11	10
	in 2010	27	17	25	15	10	13	Titans in 2010	26	20	29	13	10	14
Titans	in 2009	12	2	23	6	2	10	Titans in 2009	28	11T	31	14	5T	16
Titans	in 2008	21	7	27	10	3	12	Titans in 2008	7	6	9	3	3	4
Titans	in 2007	21	5	27	10	3	14	Titans in 2007	5	5	10	4	3	9
Titans	in 2006	27	5	30	12	3	15	Titans in 2006	32	30	27	16	15	15
Titans	in 2005	17	23	9	10	12	5	Titans in 2005	19	22	17	10	11	7
T24	in 2004	11	14	10	6	10	5	Titans in 2004	27	18	26	13	11	12
litans	: 0000	8	26	5	4	14	3	Titans in 2003	12	1	30	9	1	15
Titans	In 2003		11	20	9	7	11	Titans in 2002	10	2	25	5	2	13
Titans	in 2003 in 2002	17	11	20	_			1	0.5	_		1		4.0
Titans Titans		17 8	12	8T	5	8	4	Titans in 2001	25	5	31	15	3	16
Titans Titans Titans	in 2002				5 8	8 6	4 8	Titans in 2001 Titans in 2000	25 1	3	31 1	15	3 2	16 1

TENNESSEE TITANS OFFENSIVE AND DEFENSIVE STATS, 1999-2019 (REGULAR SEASON) 1999-2019 TITANS - OFFENSE OFFFNSF 2019 2018 2017 2016 2015 2014 2013 2012 2011 2010 2009 2008 2007 2006 2005 2004 2003 2002 2001 2000 1999 GAMES (Won-Lost) 3-13 6-10 10-6 4-12 5-11 11-5 13-3 13-3 FIRST DOWNS 317 289 290 322 298 258 311 260 281 252 288 268 306 261 279 308 310 312 288 299 294 Rushing 104 106 97 115 66 75 103 70 71 73 115 108 118 105 72 85 84 112 87 107 109 177 157 175 195 185 143 171 191 200 211 182 179 167 Passing 156 159 172 166 155 154 133 167 Penalty 36 27 36 32 37 24 36 24 25 24 19 17 17 23 16 23 15 18 22 25 18 YDS GAINED (tot) 5,805 4,998 5,024 5,728 4,988 4,859 5,390 5,010 5,361 4,834 5,623 5,018 4,987 4,810 5,122 5,48 5,501 5,272 5,352 5,350 5,296 362.8 336.9 335.1 302.1 313.6 300.6 342.9 343.8 329.5 334.5 331.0 Avg per Game 312.4 314.0 358.0 311.8 303.7 313.1 351.4 311.7 320.1 334.4 1,525 1,952 2,187 1.447 1.894 1,438 2,199 2,109 2.214 1,871 **RUSHING** (net) 2223 2.023 1.833 1.485 1.687 1.727 2.592 1.623 1.794 2.085 1.811 138.9 126.4 114.6 136.7 92.8 90.4 118.4 105.4 89.9 107.9 162.0 137.4 131.8 95.3 116.9 101.4 122.0 112.1 130.3 113.2 Avg per Game Rushes 445 454 443 476 371 356 462 378 376 406 499 508 543 469 397 420 486 511 468 546 459 3.9 Yards per Rush 5.0 4.5 4 1 46 4 0 4 1 4 1 4.5 3.8 43 5.2 4.3 3.9 47 3.8 45 3.3 3.8 3.8 3.8 PASSING (net) 3,582 2,975 3,191 3.541 3.503 3.496 3,323 3,923 3.03 2.819 2,878 2.596 3.597 3,616 3,878 3,320 3,558 3,265 3.485 3.412 3,107 Avg per Game 223.9 185.9 199.4 221.3 218.9 213.3 218.5 207.7 245.2 194.2 189.4 176.2 179.9 162.3 224.8 226.0 242.4 207.5 222.4 204.1 217.8 Passes Att 496 551 533 540 474 476 453 464 594 589 502 500 515 462 342 328 353 273 271 265 288 226 358 286 297 293 306 307 299 318 356 315 306 307 304 Completed Pct Completed 66.3 67.0 61.7 60.9 62 1 58.3 61.5 58.9 60.4 57.6 56.9 58.5 62 1 50.6 60.3 60.4 62 7 612 59 6 619 57.7 Yards Gained 3.956 3.255 3.394 3.720 3.893 3.738 3.710 3.577 4.113 3.278 3.104 2.902 3.077 2.748 3.797 3.933 4.031 3.441 3.867 3.430 3.622 Sacked 56 47 35 28 54 50 37 39 24 27 15 12 30 29 31 44 25 21 43 28 25 Yards Lost 374 280 203 179 390 326 214 254 190 171 73 83 199 152 200 317 153 121 309 165 137 Had intercepted 8 12 17 11 17 16 16 16 14 15 15 17 19 14 19 15 17 16 13 Yards Opp Ret 204 219 262 203 263 214 132 260 167 120 121 88 116 250 293 306 264 179 163 236 227 Opp TDs on Inf 0 0 PUNTS 78 77 88 83 77 78 79 71 85 76 75 75 89 79 86 69 87 73 88 66 90 Avg Yards 47 1 46 4 49 7 44 2 47 4 46.3 42 9 46 4 43.6 42 9 43.4 42 8 419 42 7 43 2 42 9 43 9 413 42 0 40.8 42.5 PUNT RETURNS 22 27 36 30 38 30 31 31 27 33 34 42 37 45 40 37 28 36 53 40 11.6 9.0 Avg Return 7.7 8.8 8.5 7.9 8.1 6.9 7.7 15.3 10.4 12.2 6.7 9.7 8.7 12.6 9.3 4.3 7.8 7.8 12.7 Returned for TD Λ 0 0 Λ 0 0 Λ Λ Λ Λ KICKOFF RETURNS 30 23 28 33 33 48 44 63 32 64 69 52 52 79 70 79 68 50 71 47 56 Avg Return 21.3 32.0 22.1 19.1 20.6 23.4 24.9 23.6 26.0 24.3 20.5 25.4 21.1 23.2 24.2 19.7 19.1 19.6 19.9 26.1 18.6 Returned for TD Λ 0 PENALTIES 82 85 110 93 101 128 98 101 125 110 110 119 114 99 111 106 104 108 94 112 107 Yards Penalized 932 727 785 1,012 779 961 900 847 960 1,040 821 855 773 803 1,002 923 887 891 1,025 870 1,069 **FUMBLES BY** 21 18 10 17 25 23 27 21 17 22 27 18 32 29 27 33 24 20 18 24 17 16 12 12 12 9 9 7 10 9 12 8 14 16 8 17 10 11 14 Fumbles Lost 6 8 7 Opp Fumbles 16 14 23 12 16 24 15 20 25 20 28 26 19 20 22 21 22 21 39 39 Opp Fum Lost 8 12 11 12 13 13 24 POSS. TIME (avg) 28:31 29:28 29:51 30:32 29:25 27:31 30:00 27:18 27:52 25:54 28:27 29:09 31:38 27:17 31:13 31:40 32:52 32:47 31:29 33:48 31:30 TOUCHDOWNS 54 34 33 46 37 28 41 36 34 40 39 41 28 36 33 41 48 42 39 38 46 21 10 15 18 16 10 8 13 19 24 17 15 8 12 11 16 12 14 19 Rushing 6 16 Passing 29 16 14 29 25 20 22 17 22 24 16 13 9 13 20 27 30 22 23 18 23 3 q 6 **EXTRA-PT KICKS** 50/52 31/33 39/41 29/31 35/35 34/34 38/38 40/40 28/28 32/32 30/32 39/39 43/44 34/35 37/38 43/43 28/31 27/27 41/41 37/37 36/36 2-PT CONVERSIONS 1/2 0/1 0/0 0/5 3/5 0/1 0/0 1/1 0/0 1/2 1/2 1/1 0/0 3/3 0/1 1/2 3/4 2/6 3/4 0/0 1/3 FIELD GOALS/FGA 8/18 26/30 35/42 22/24 14/16 19/22 25/29 25/31 29/32 24/26 27/32 29/33 35/39 22/28 23/29 19/27 32/37 25/31 20/28 27/33 21/25 POINTS SCORED 381 375 402 310 334 299 254 362 330 325 356 354 301 324 299 344 435 367 336 346 392 TURNOVER DIFF. +6 0 -14 -10 0 +14 0 +2 -6 -1 +13 +4 0 +19 1999-2019 TITANS - DEFENSE DEFENSE 2019 2018 2017 2016 2015 2014 2013 2012 2011 2010 2009 2008 2007 2006 2005 2004 2003 2002 2001 2000 1999 POINTS ALLOWED 324 331 356 378 423 438 381 471 339 297 400 421 439 324 324 388 191 303 317 402 234 OPP FIRST DOWNS 335 298 323 324 317 357 320 358 324 356 323 276 268 320 294 318 275 297 300 215 300 Rushing 95 98 68 70 101 119 108 122 111 107 81 80 121 89 99 79 75 79 62 81 89 213 182 231 227 192 211 191 210 187 214 210 166 165 181 180 189 167 197 192 134 193 Passing Penalty 27 18 24 27 24 27 30 26 26 35 24 29 23 27 25 30 29 25 29 19 26 **OPP YARDS GAINED 5.752** 5,334 5.248 5.720 5.475 5,968 5.407 5.999 5.682 5.883 5.850 4.698 4.665 5.915 5.110 5.724 4.901 4.964 5.515 3.814 5.245 Avg per Game 359.5 333.4 328.0 357.5 342.2 373.0 337.9 374.9 355.1 367.7 365.6 293.6 291.6 369.7 319.4 357.8 306.3 310.3 344.7 238.4 327.8 OPP RUSHING(net) 1,672 1,863 1,420 1,413 1,797 2,195 1,795 2,035 2,053 1,851 1,502 1,478 2,313 1,894 1,917 1,295 1,424 1,431 1,390 1,550 128.3 96.9 104.5 116.4 88.8 88.3 112.3 137.2 112.2 127.2 115.7 106.9 93.9 92.4 144.6 118.4 119.8 80.9 89.0 89.4 86.9 Avg per Game Rushes 415 429 398 356 462 515 446 483 461 474 402 403 369 506 449 421 342 372 405 387 383 4.0 4.3 3.6 4.0 3.9 4.3 4.0 4.2 4.5 3.9 4.3 3.7 4.0 4.6 4.2 4.6 3.8 3.8 3.5 3.6 4.0 OPP PASSING(net) 3.828 3.540 2.424 3.471 4.307 3.678 3.773 3.612 3.964 3.629 4.032 3.196 3.187 3.602 3.216 3.807 3.606 4.084 3.695 4.080 4.139 Avg per Game 255.0 216.9 239.3 269.2 229.9 235.8 225.8 247.8 226.8 252.0 258.7 199.8 199.2 225 1 201.0 237.9 225 4 221.3 255.3 151.5 230.9 533 605 635 502 545 564 591 625 575 569 530 470 546 562 559 466 557 598 545 604 524 Passes Att Completed 386 337 369 388 319 347 344 374 369 410 404 342 349 335 296 333 332 339 328 242 312 Pct Completed 64.5 63.2 61.0 61.1 63.5 63.7 63.1 66.3 62.4 65.6 66.9 59.5 61.3 63.2 63.0 63.5 60.8 60.3 58.7 51.9 56.0 39 43 39 39 28 40 32 44 41 32 38 32 55 43 40 39 36 40 26 40 54 Sacked Yards Lost 276 248 272 278 271 222 227 241 180 272 224 262 241 148 246 220 223 213 175 337 305 INTERCEPTED BY 12 12 11 12 13 19 11 17 20 20 22 17 9 18 21 18 13 17 16 68 164 122 179 198 433 282 129 285 312 285 257 158 120 154 113 358 351 358 198 78 Yards Returned Returned for TD 0 0 4 3 3 3 n **OPP PUNT RETURNS** 30 33 41 36 47 43 35 39 36 35 29 32 31 33 32 31 30 28 28 45 12.9 Avg return 9.0 9.0 7.0 9.6 8.1 6.0 10.4 6.1 6.1 7.2 9.1 8.8 8.4 4.5 6.3 9.2 13.9 7.3 5.7 7.4 22 OPP KICKOFF RET 37 25 32 21 31 45 33 30 56 71 61 58 58 57 69 81 74 57 76 76 25.0 18.8 Avg return 23.7 27.8 23.4 22.0 27.2 27.6 24.4 26.1 22.7 24.8 24.1 24.2 21.8 22.6 20.1 20.0 24.9 20.9 21.0 OPP TOUCHDOWNS 39 32 36 43 51 48 40 55 34 32 48 25 35 46 51 52 35 40 46 20 39 10 17 21 10 12 11 20 12 10 8 Rushing 14 9 5 11 16 7 16 18 7 17 25 21 27 25 21 23 21 29 20 27 10 34 28 15 31 31 12 24 33 27 26 Passing Returns 0 2 4 8 6 3 4 8 3 2 3 2 6 5 5 6 2 3 5

Long TD

8

0

1

0

0

0

0

0

0

9

7

3

5

5

2

1

0 0

Long TD

94t

20

23

15

9

11

6

-3

94t

39t

38

73t

63

23

45

53

61

Yds

775

137

102

37

21

11

9

0

-3

1089

897

Yds

369

356

272

219

225

81

187

Avg

4.8

6.5

5.4

7.4

4.2

11.0

4.5

-3.0

5.1

4.7

Avg

12.7

13.2

12.4

10.0

10.7

8.1

20.8

No.

161

21

19

5

5

1

2

0

1

215

192

No.

29

27

22

22

21

10

9

2020 TENNESSEE TITANS REGULAR SEASON STATISTICS

Rushing

McNichols

Tannehill

Foreman

D. Evans

Humphries

Raymond

Receiving

C. Davis

A. Brown

J. Smith

Firkser

Henry

Humphries

Raymond

Batson

Perry

Team **Opponents**

Henry

Week 9: Titans vs. Bears

Won	5	1 004	2

Date	W-L	Score	ОТ	Opponent		<u>Attendance</u>
09/14	W	16-14		at Denver		0
09/20	W	33-30		Jacksonville		0
09/27	W	31-30		at Minnesota		0
10/13	W	42-16		Buffalo		8,403
10/18	W	42-36	OT	Houston		10,166
10/25	L	24-27		Pittsburgh		10,355
11/01	L	20-31		at Cincinnati		9,712
11/08				Chicago		
11/12				Indianapolis		
11/22				at Baltimore		
11/29				at Indianapoli	s	
12/06				Cleveland		
12/13				at Jacksonvill	е	
12/20				Detroit		
12/27				at Green Bay		
01/03				at Houston		
Statistic			Tei	nn.	Opp.	

<u>Statistic</u>	Tenn.	<u>Орр.</u>	
Total First Downs	170	169	
Rushing	58	51	
Passing	97	107	
Penalty	15	11	
3rd Down: Made/Att	39/82	60/97	
3rd Down Pct.	47.6	61.9	
4th Down: Made/Att	4/5	5/7	
4th Down Pct.	80.0	71.4	
Possession Avg.	28:01	31:59	
Total Net Yards	2849	2778	
Avg. Per Game	407.0	396.9	
Total Plays	458	474	
Avg. Per Play	6.2	5.9	
Net Yards Rushing	1089	897	
Avg. Per Game	155.6	128.1	
Total Rushes	215	192	
Net Yards Passing	1760	1881	
Avg. Per Game	251.4	268.7	
Sacked/Yards Lost	9/63	7/62	
Gross Yards	1823	1943	
Att./Completions	234/157	275/183	
Completion Pct.	67.1	66.5	
Had Intercepted	3	9	
Punts/Average	20/48.3	21/48.7	
Net Punting Avg.	20/41.4	21/43.4	
Penalties/Yards	40/372	45/352	
Fumbles/Ball Lost	4/1	13/3	
Touchdowns	26	24	
Rushing	9	7	
Passing	17	17	
Returns	0	0	

Score By Periods	Q1	Q2	Q3	Q4	OT	PTS
Team	41	55	39	67	6	208
Opponents	38	57	30	59	0	184

Scoring	TD	Rush	Rec	Ret	K-PAT	FG	s	PTS
Gostkowski	0	0	0	0	20/22	10/17	0	50
Henry	8	8	0	0			0	48
A. Brown	5	0	5	0			0	30
J. Smith	5	0	5	0			0	30
C. Davis	3	0	3	0			0	18
Humphries	2	0	2	0			0	12
Firkser	1	0	1	0			0	6
Pruitt	1	0	1	0			0	6
Tannehill	1	1	0	0			0	6
Westbrook	0	0	0	0			0	2
Team	26	9	17	0	20/22	10/17	0	208
Opponents	24	7	17	0	19/21	7/8	0	184

1823

1943

67.1

66.5

7.79

7.07

17

17

7.3

6.2

3

9

1.3

3.3

73t

71t

9/63

7/62

109.3

93.9

157

183

Team

Opponents

234

275

iotal First D	owns		17	U	10	69			McNicl	holo	4	19	4.8	9	0			
Rushing			58		5						3				0			
Passing			97		10	07			Batsor	1		39	13.0	18				
Penalty			15		1	1			Pruitt		3	17	5.7	10	1			
3rd Down:	Made	/Att	39	/82	60	0/97			Blasing	0	2	10	5.0	5	0			
3rd Down	Pct.		47	.6	6	1.9			Swaim		2	10	5.0	8	0			
4th Down:	Made/	'Att	4/5	5	5/	/7			Holliste		1	12	12.0	12	0			
4th Down			80			1.4			Westb	rook	1	7	7.0	7	0			
Possession			28			1:59			Tannel	hill	1	0	0.0	0	0			
Total Net Yai			28			778			Team		157	1823	11.6	73t	17			
Avg. Per 0				7.0		96.9			Oppor	nents	183	1943	10.6	71t	17			
0						90.9 74												
Total Plays			45						Interce	eptions	No.	Yds	Avg	Long	TD			
Avg. Per F	,		6.2			.9			Butler		2	97	48.5	68	0			
Net Yards Ru			10			97			Hooke	r	2	3	1.5	3	0			
Avg. Per 0				5.6		28.1			Fulton		1	44	44.0	44	0			
Total Rush	nes		21	5	19	92					1	13			0			
Net Yards Pa	assing		17	60	18	881			Cruiks				13.0	13	-			
Avg. Per C	3ame		25	1.4	20	68.7			J. Jose		1	5	5.0	5	0			
Sacked/Ya	ards Lo	st	9/6	3	7/	/62			J. Brov		1	0	0.0	0	0			
Gross Yar	ds		18	23	19	943			Landry		1	0	0.0	0	0			
Att./Comp	letions		23	4/157	2	75/183			T. Smit	th	0	5		5	0			
Completio			67			6.5			Team		9	167	18.6	68	0			
Had Interd			3		9				Oppor	nents	3	16	5.3	16	0			
Punts/Avera	•			/48.3		1/48.7												
	_			41.4		1/43.4			Puntin	ng	No.	Yds	Avg	Net	TB	In	Lg	В
Net Puntin									Kern		20	965	48.3	41.4	2	11	66	0
Penalties/Ya				/372		5/352			Team		20	965	48.3	41.4	2	11	66	0
Fumbles/Bal			4/1			3/3			Oppor	nents	21	1023	48.7	43.4	1	11	71	Ö
Touchdowns	3		26		2				Оррог	101110		.020	-1011	10.1	•	• • •	• • •	•
Rushing			9		7				Dunt E	Returns	Ret	FC	Yds	Avg	Long	TD		
Passing			17		1				Raymo		13	3	92	7.1	40	0		
Returns			0		0				,	Jila								
Score By Pe	riods	Q1	Q2	Q3	Q4	ОТ	Р	TS	Team		13	3	92	7.1	40	0		
Team		41	55	39	67	6		08	Oppor	nents	8	7	98	12.3	57	0		
Opponents		38	57	30	59	Ô		84					_					
Орронента		00	0,		00	•	•	04		<u>ff Returns</u>		Yds	Avg	Long				
Scoring	TD	Rush	Rec	Ret	K-PAT	FG	S	PTS	Raymo		14	261	18.6	30	0			
Gostkowski	0	0	0	0	20/22	10/17	0	50	Blasin	game	1	11	11.0	11	0			
Henry	8	8	0	0			0	48	Kalu		1	2	2.0	2	0			
A. Brown	5	0	5	0			0	30	Team		16	274	17.1	30	0			
J. Smith	5	0	5	0			0	30	Oppor	nents	16	338	21.1	49	0			
C. Davis	3	0	3	0			0	18										
		0	2	0			0	12	Field 0	Goals	1-19	20-29	30-39	40-49	50+			
Humphries	2	•		-			-		Gostko		0/0	1/2	3/4	1/5	5/6			
Firkser	1	0	1	0			0	6	Team	J W OI (I	0/0	1/2	3/4	1/5	5/6			
Pruitt	1	0	1	0			0	6	Oppor	nonte	0/0	0/0	5/5	2/3	0/0			
Tannehill	1	1	0	0			0	6	Орроі	ICIIIO	0/0	0/0	3/3	2/3	0/0			
Westbrook	0	0	0	0			0	2	Cootles		N 44D 42N	250) (51	C 40C)	(200 2	10 200	E10	E40 EE	C) ()
Team	26	9	17	0	20/22	10/17	0	208		,	N,44B,42N,	, ,	G,49G)	(396,3	16,300	5,5 IG	,54G,55	G) ()
Opponents	24	7	17	0	19/21	7/8	0	184			45N) (53N)		(000	000) (0				
									OPP: (() (35G) (4	1G,49N) (4	3G) (38G	3) (38G	,30G) (3	33G)			
2-Pt Conv: V	Vestbro	ok, TM 1	-3, OP	P 0-3														
Sacks: Simm	nons 2,	Landry	1.5, Cr	awford	1, Fulton	1, Vaccar	ro 1, D	. Jones 0.5,										
TM 7, OPP 9		,					,	-,										
FUM/Lost: Ta		II 3/1 Bri	nklev 1	/0														
			,		Vda	C0/	V-1- 1	A44 TD	TD0/	lmt	In 40/	l am ::	01-"		D-4!			
<u>Passing</u>		Att		mp	Yds	Cmp%		Att TD	TD%	Int		Long	Sack/l		Rating			
Tannehill		233		57	1823	67.4	7.82	17	7.3	3		73t	8/63		109.8			
Kern		1	0		0	0.0	0.00	0	0.0	0	0.0		0/0		39.6			
Humphries		0	0		0			0		0			1/0					
Toam		23/		57	1922	67 1	7 70	17	7 2	2	1 2	72+	0/63		100.3			

2020 TENNESSEE TITANS REGULAR SEASON DEFENSIVE STATISTICS

		TACKLE	S	SA	CKS			INTE	RCEPTIC	NS			FUME	BLES	
PLAYER	Tot	Solo	Asst	Sk	Yds	QBP	TFL	No	Yds	Lg	TD	PD	FF	FR	Yds
Brown, Jayon	55	32	23	0.0	0.0	3	3	1	0	0	0	6	1	0	0
Butler, Malcolm	49	42	7	0.0	0.0	0	1	2	97	68	0	9	0	0	0
Vaccaro, Kenny	42	34	8	1.0	4.0	3	4	0	0	0	0	4	0	0	0
Evans, Rashaan	41	26	15	0.0	0.0	1	0	0	0	0	0	1	0	1	25
Byard, Kevin	39	29	10	0.0	0.0	1	0	0	0	0	0	4	1	0	0
Landry III, Harold	31	23	8	1.5	11.5	13	4	1	0	0	0	3	0	0	0
Joseph, Johnathan	28	24	4	0.0	0.0	0	2	1	5	5	0	4	1	0	0
Simmons, Jeffery	25	14	11	2.0	18.0	10	2	0	0	0	0	2	0	1	0
Jones, DaQuan	18	11	7	0.5	1.5	3	2	0	0	0	0	0	0	0	0
Jackson, Chris	18	10	8	0.0	0.0	0	1	0	0	0	0	1	0	0	0
Fulton, Kristian	15	13	2	1.0	7.0	1	1	1	44	44	0	1	0	0	0
Clowney, Jadeveon	15	11	4	0.0	0.0	8	3	0	0	0	0	4	1	0	0
Hooker, Amani	10	8	2	0.0	0.0	0	0	2	3	3	0	4	0	0	0
Smith, Tye	9	7	2	0.0	0.0	0	0	0	0	0	0	0	0	0	0
Crawford, Jack	6	5	1	1.0	20.0	3	1	0	0	0	0	0	0	0	0
Orr, Kareem	5	5	0	0.0	0.0	0	0	0	0	0	0	0	0	0	0
Long Jr., David	5	3	2	0.0	0.0	0	1	0	0	0	0	0	0	0	0
Compton, Will	4	2	2	0.0	0.0	0	0	0	0	0	0	0	0	0	0
Beasley Jr., Vic	3	2	1	0.0	0.0	0	1	0	0	0	0	0	1	0	0
Borders, Breon	3	2	1	0.0	0.0	0	0	0	0	0	0	0	0	0	0
Murchison, Larrell	3	1	2	0.0	0.0	0	1	0	0	0	0	0	0	0	0
Correa, Kamalei	2	1	1	0.0	0.0	2	0	0	0	0	0	0	0	0	0
Mack, Isaiah	2	1	1	0.0	0.0	1	0	0	0	0	0	0	0	0	0
Dickerson, Matt	2	0	2	0.0	0.0	0	0	0	0	0	0	0	0	0	0
Dzubnar, Nick	1	1	0	0.0	0.0	0	0	0	0	0	0	0	0	0	0
Kalu, Joshua	1	1	0	0.0	0.0	0	0	0	0	0	0	0	1	0	0
Bates, Daren	0	0	0	0.0	0.0	0	0	0	0	0	0	0	0	0	0
Cruikshank, Dane	0	0	0	0.0	0.0	0	0	1	13	13	0	1	0	0	0
Jackson, Adoree'	0	0	0	0.0	0.0	0	0	0	0	0	0	0	0	0	0
Milton, Chris	0	0	0	0.0	0.0	0	0	0	0	0	0	0	0	0	0
Roberson, Derick	0	0	0	0.0	0.0	0	0	0	0	0	0	0	0	0	0
Total	432	308	124	7.0	62.0	49	27	9	162	68	0	44	6	2	25

-	-							_	-			-	ST	41.4	_
		Α.	1	 	_			I	•	_		_			

		TACKLE	S	FUM	BLES	В	LOCKS	
PLAYER	Tot	Solo	Asst	FF	FR	PAT	FG	PUNT
Dzubnar, Nick	6	3	3	0	0	0	0	0
Hooker, Amani	4	3	1	0	0	0	0	0
Bates, Daren	3	3	0	0	0	0	0	0
Kalu, Joshua	2	2	0	0	0	0	0	0
Milton, Chris	2	2	0	0	0	0	0	0
Compton, Will	2	1	1	0	0	0	0	0
Jackson, Chris	2	1	1	0	0	0	0	0
Long Jr., David	2	1	1	1	0	0	0	0
Douglas, Jamil	1	1	0	0	0	0	0	0
Perry, Senorise	1	1	0	0	0	0	0	0
Orr, Kareem	1	0	1	0	1	0	0	0
Swaim, Geoff	1	0	1	0	0	0	0	0
TEAM TOTALS:	27	18	9	1	1	0	0	0

MISCELLANEOUS STATISTICS

		TACKLI	ES	FUM	BLES
PLAYER	Tot	Solo	Asst	FF	FR
Raymond, Kalif	1	1	0	0	0
Sambrailo, Ty	1	0	1	0	0
Westbrook-Ikhine, Nic	ck 1	0	1	0	1
Kern, Brett	0	0	0	0	1
Tannehill, Ryan	0	0	0	0	1
TEAM TOTALS:	3	1	2	0	3

Legend: **Total Tackles** Solo.... Unassisted Tackles Asst. Assisted Tackles Quarterback Sacks Yards Lost on Sack

QBP.... Quarterback Pressure TFL Tackle for Loss Int Interceptions

Interception Return Yards TD Interceptions Return Touchdowns

PD Passes Defensed $\textbf{FF} \ldots \ldots \text{Forced Fumble}$ FR Fumble Recoveries Yds Yards on Fumble Returns

GAME PREVIEW

2020 CHICAGO BEARS REGULAR SEASON STATISTICS

Week 9: Titans vs. Bears

WON 5, LOST 3			* RUSHING	No. Yds Avg Long TD
09/13 W 27-23	at Detroit		Montgomery	117 442 3.8 38 1
09/20 W 17-13	N.Y. Giants		Trubisky	9 90 10.0 45 0
			-	
09/27 W 30-26	at Atlanta		Patterson	26 75 2.9 13 0
10/04 L 11-19	Indianapolis		Cohen	14 74 5.3 17 0
10/08 W 20-19	Tampa Bay		A. Miller	1 9 9.0 9 0
10/18 W 23-16	at Carolina	5,240	Foles	11 -11 7 1
10/26 L 10-24	at L.A. Rams		Robinson	1 -1 -1.0 -1 0
11/01 L 23-26 OT			Mooney	1 -3 -3.0 -3 0
			-	
11/08	at Tennessee		TEAM	180 685 3.8 45 2
11/16	Minnesota		OPPONENTS	223 960 4.3 37 6
11/29	at Green Bay		* RECEIVING	No. Yds Avg Long TD
12/06	Detroit		Robinson	50 631 12.6 42 3
12/13	Houston		Graham	29 247 8.5 29 4
			A. Miller	
12/20	at Minnesota			
12/27	at Jacksonville		Montgomery	27 200 7.4 28t 1
01/03	Green Bay		Mooney	26 305 11.7 50 2
	Chi.	Opp.	Patterson	13 78 6.0 25 0
TOTAL FIRST DOWN	s 156	175	De. Harris	7 45 6.4 9 0
Rushing	40	53	Kmet	6 79 13.2 38 1
_				
Passing	101	93	Cohen	
Penalty	15	29	Wims	5 35 7.0 12 1
3rd Down: Made	/Att 38/109	34/114	Ginn	3 40 13.3 29 0
3rd Down Pct.	34.9	29.8	Nall	2 4 2.0 2 0
4th Down: Made	/Att 6/12	8/12	Massie	1 4 4.0 4 0
4th Down Pct.	50.0	66.7	TEAM	202 1971 9.8 50 14
POSSESSION AVG.	29:58	30:02	OPPONENTS	179 1935 10.8 63 8
TOTAL NET YARDS	2485	2788	* INTERCEPTIONS	No. Yds Avg Long TD
Avg. Per Game	310.6	348.5	Ta. Gipson	2 10 5.0 9 0
Total Plays	519	533	Bush	1 10 10.0 10 0
Avg. Per Play	4.8	5.2	Fuller	1 5 5.0 5 0
NET YARDS RUSHIN		960	Houston-Carson	1 0 0.0 0 0
Avg. Per Game	85.6	120.0	TEAM	5 25 5.0 10 0
Total Rushes	180	223	OPPONENTS	10 87 8.7 34 0
NET YARDS PASSIN	G 1800	1828	* PUNTING	No. Yds Avg Net TB In Lg B
			* PUNTING O'Donnell	No. Yds Avg Net TB In Lg B
Avg. Per Game	225.0	228.5	O'Donnell	No. Yds Avg Net TB In Lg B 37 1718 46.4 39.6 2 16 64 0
Avg. Per Game Sacked/Yards L	225.0 ost 20/171	228.5 17/107	O'Donnell TEAM	No. Yds Avg Net TB In Lg B 37 1718 46.4 39.6 2 16 64 0 37 1718 46.4 39.6 2 16 64 0
Avg. Per Game Sacked/Yards L Gross Yards	225.0 ost 20/171 1971	228.5 17/107 1935	O'Donnell TEAM OPPONENTS	No. Yds Avg Net TB In Lg B 37 1718 46.4 39.6 2 16 64 0 0 37 1718 46.4 39.6 2 16 64 0 0 31 1419 45.8 42.3 3 14 63 0 0
Avg. Per Game Sacked/Yards L Gross Yards Att./Completio	225.0 ost 20/171 1971 ns 319/202	228.5 17/107 1935 293/179	O'Donnell TEAM OPPONENTS * PUNT RETURNS	No. Yds Avg Net TB In Lg B 37 1718 46.4 39.6 2 16 64 0 0 37 1718 46.4 39.6 2 16 64 0 0 31 1419 45.8 42.3 3 14 63 0 0 Ret FC Yds Avg Long TD
Avg. Per Game Sacked/Yards L Gross Yards	225.0 ost 20/171 1971 ns 319/202	228.5 17/107 1935	O'Donnell TEAM OPPONENTS	No. Yds Avg Net TB In Lg B 37 1718 46.4 39.6 2 16 64 0 0 37 1718 46.4 39.6 2 16 64 0 0 31 1419 45.8 42.3 3 14 63 0 0
Avg. Per Game Sacked/Yards L Gross Yards Att./Completio	225.0 ost 20/171 1971 ns 319/202 . 63.3	228.5 17/107 1935 293/179	O'Donnell TEAM OPPONENTS * PUNT RETURNS	No. Yds Avg Net TB In Lg B 37 1718 46.4 39.6 2 16 64 0 0 37 1718 46.4 39.6 2 16 64 0 0 31 1419 45.8 42.3 3 14 63 0 0 Ret FC Yds Avg Long TD
Avg. Per Game Sacked/Yards L Gross Yards Att./Completio Completion Pct Had Intercepte	225.0 ost 20/171 1971 ns 319/202 . 63.3	228.5 17/107 1935 293/179 61.1 5	O'Donnell TEAM OPPONENTS * PUNT RETURNS Ginn Dw. Harris LG	No. Yds Avg Net TB In Lg B 37 1718 46.4 39.6 2 16.64 0 37 1718 46.4 39.6 2 16.64 0 31 1419 45.8 42.3 3 14.63 0 Ret FC Yds Avg Long TD 5 1 24 4.8 10 0
Avg. Per Game Sacked/Yards L Gross Yards Att./Completio Completion Pct Had Intercepte PUNTS/AVERAGE	225.0 ost 20/171 1971 ns 319/202 . 63.3 d 10 37/46.4	228.5 17/107 1935 293/179 61.1 5 31/45.8	O'Donnell TEAM OPPONENTS * PUNT RETURNS Ginn Dw. Harris LG Dw. Harris TM	No. Yds Avg Net TB In Ig B 37 1718 46.4 39.6 2 16.64 0 31 1419 45.8 42.3 3 14.63 0 Ret FC Yds Avg Long TD 4.8 10 0 </td
Avg. Per Game Sacked/Yards L Gross Yards Att./Completio Completion Pct Had Intercepte PUNTS/AVERAGE NET PUNTING AVG.	225.0 ost 20/171 1971 ns 319/202 . 63.3 d 10 37/46.4 37/39.6	228.5 17/107 1935 293/179 61.1 5 31/45.8 31/42.3	O'Donnell TEAM OPPONENTS * PUNT RETURNS Ginn Dw. Harris LG Dw. Harris TM Cohen	No. Yds Avg Net TB In Ig B 37 1718 46.4 39.6 2 16.64 0 37 1718 46.4 39.6 2 16.64 0 31 1419 45.8 42.3 3 14.63 0 Ret FC Yds Avg Long TD 4 8 10 0 0 5 7 12 0 6 3 0 17 5.7 12 0 6 1 3 0 0.0 0 0 0 0
Avg. Per Game Sacked/Yards L Gross Yards Att./Completio Completion Pct Had Intercepte PUNTS/AVERAGE NET PUNTING AVG. PENALTIES/YARDS	225.0 ost 20/171 1971 ns 319/202 . 63.3 d 10 37/46.4 37/39.6 58/536	228.5 17/107 1935 293/179 61.1 5 31/45.8 31/42.3 54/507	O'Donnell TEAM OPPONENTS * PUNT RETURNS Ginn Dw. Harris LG Dw. Harris TM Cohen A. Miller	No. Yds Avg Net TB In Ig 37 1718 46.4 39.6 2 16.64 0 37 1718 46.4 39.6 2 16.64 0 31 1419 45.8 42.3 3 14.63 0 Ret FC Yds Avg Long TD 5 1 24 4.8 10 0 6 2 3 0 17 5.7 12 0 7 2 12 0 0 0 0 0 0 8 2 10 0 0 0 0 0 0
Avg. Per Game Sacked/Yards L Gross Yards Att./Completio Completion Pct Had Intercepte PUNTS/AVERAGE NET PUNTING AVG. PENALTIES/YARDS FUMBLES/BALL LOS	225.0 ost 20/171 1971 ns 319/202 . 63.3 d 10 37/46.4 37/39.6 58/536 T 6/0	228.5 17/107 1935 293/179 61.1 5 31/45.8 31/42.3 54/507 10/4	O'Donnell TEAM OPPONENTS * PUNT RETURNS Ginn Dw. Harris LG Dw. Harris TM Cohen A. Miller TEAM	No. Yds Avg Net TB In B 37 1718 46.4 39.6 2 16.64 0 37 1718 46.4 39.6 2 16.64 0 31 1419 45.8 42.3 3 14.63 0 Ret FC Yds Avg Long TD 4 .8 10 0 0 0 0 6 .9 3 0 17 5.7 12 0 7 .9 1 3 0 0.0 0 0 8 .9 1 6 6.0 6 0 0 9 .9 1 4.7 4.7 12 0
Avg. Per Game Sacked/Yards L Gross Yards Att./Completio Completion Pct Had Intercepte PUNTS/AVERAGE NET PUNTING AVG. PENALTIES/YARDS	225.0 ost 20/171 1971 ns 319/202 . 63.3 d 10 37/46.4 37/39.6 58/536	228.5 17/107 1935 293/179 61.1 5 31/45.8 31/42.3 54/507	O'Donnell TEAM OPPONENTS * PUNT RETURNS Ginn Dw. Harris LG Dw. Harris TM Cohen A. Miller	No. Yds Avg Net TB In Ig 37 1718 46.4 39.6 2 16.64 0 37 1718 46.4 39.6 2 16.64 0 31 1419 45.8 42.3 3 14.63 0 Ret FC Yds Avg Long TD 5 1 24 4.8 10 0 6 2 3 0 17 5.7 12 0 7 2 12 0 0 0 0 0 0 8 2 10 0 0 0 0 0 0
Avg. Per Game Sacked/Yards L Gross Yards Att./Completio Completion Pct Had Intercepte PUNTS/AVERAGE NET PUNTING AVG. PENALTIES/YARDS FUMBLES/BALL LOS	225.0 ost 20/171 1971 ns 319/202 . 63.3 d 10 37/46.4 37/39.6 58/536 T 6/0	228.5 17/107 1935 293/179 61.1 5 31/45.8 31/42.3 54/507 10/4	O'Donnell TEAM OPPONENTS * PUNT RETURNS Ginn Dw. Harris LG Dw. Harris TM Cohen A. Miller TEAM	No. Yds Avg Net TB In B 37 1718 46.4 39.6 2 16.64 0 37 1718 46.4 39.6 2 16.64 0 31 1419 45.8 42.3 3 14.63 0 Ret FC Yds Avg Long TD 4 .8 10 0 0 0 0 6 .9 3 0 17 5.7 12 0 7 .9 1 3 0 0.0 0 0 8 .9 1 6 6.0 6 0 0 9 .9 1 4.7 4.7 12 0
Avg. Per Game Sacked/Yards L Gross Yards Att./Completio Completion Pct Had Intercepte PUNTS/AVERAGE NET PUNTING AVG. PENALTIES/YARDS FUMBLES/BALL LOS TOUCHDOWNS Rushing	225.0 ost 20/171 1971 ns 319/202 . 63.3 d 10 37/46.4 37/39.6 58/536 T 6/0 17 2	228.5 17/107 1935 293/179 61.1 5 31/45.8 31/42.3 54/507 10/4 14 6	O'Donnell TEAM OPPONENTS * PUNT RETURNS Ginn Dw. Harris LG Dw. Harris TM Cohen A. Miller TEAM OPPONENTS * KICKOFF RETURNS	No. Yds Avg Net TB In Lg B 37 1718 46.4 39.6 2 16.64 0 31 1419 45.8 42.3 3 14.63 0 Ret FC Yds Avg Long TD 5 1 24 4.8 10 0 6 2 3 0 17 5.7 12 0 6 2 1 3 0 0 0 0 0 6 2 1 3 0 17 5.7 12 0 6 2 6 0 0 0 0 0 0 7 2 1 3 0
Avg. Per Game Sacked/Yards L Gross Yards Att./Completio Completion Pct Had Intercepte PUNTS/AVERAGE NET PUNTING AVG. PENALTIES/YARDS FUMBLES/BALL LOS TOUCHDOWNS Rushing Passing	225.0 ost 20/171 1971 ns 319/202 . 63.3 d 10 37/46.4 37/39.6 58/536 T 6/0 17 2 14	228.5 17/107 1935 293/179 61.1 5 31/45.8 31/42.3 54/507 10/4 14 6 8	O'Donnell TEAM OPPONENTS * PUNT RETURNS Ginn Dw. Harris LG Dw. Harris TM Cohen A. Miller TEAM OPPONENTS * KICKOFF RETURNS Patterson	No. Yds Avg Net TB In Lg B 37 1718 46.4 39.6 2 16.64 0 31 1419 45.8 39.6 2 16.64 0 Ret FC Yds Avg Long TD 5 1 24 4.8 10 0 3 0 17 5.7 12 0 4 1 3 6.0 0 0 0 0 1 1 6 6.0 6 0 0 0 10 5 47 4.7 12 0 0 10 5 47 4.7 42 0
Avg. Per Game Sacked/Yards L Gross Yards Att./Completio Completion Pct Had Intercepte PUNTS/AVERAGE NET PUNTING AVG. PENALTIES/YARDS TOUCHDOWNS Rushing Passing Returns	225.0 ost 20/171 1971 ns 319/202 . 63.3 d 10 37/46.4 37/39.6 58/536 T 6/0 17 2 14 1	228.5 17/107 1935 293/179 61.1 5 31/45.8 31/42.3 54/507 10/4 14 6 8 0	O'Donnell TEAM OPPONENTS * PUNT RETURNS Ginn Dw. Harris LG Dw. Harris TM Cohen A. Miller TEAM OPPONENTS * KICKOFF RETURNS Patterson Nall	No. Yds Avg Net TB In Lg B 37 1718 46.4 39.6 2 16.64 0 31 1419 45.8 42.3 3 14.63 0 Ret FC Yds Avg Long TD 3 0 17 5.7 12 0 4 4.8 0 0 0 0 0 3 0 17 5.7 12 0
Avg. Per Game Sacked/Yards L Gross Yards Att./Completio Completion Pct Had Intercepte PUNTS/AVERAGE NET PUNTING AVG. PENALTIES/YARDS FUMBLES/BALL LOS TOUCHDOWNS Rushing Passing Returns * SCORE BY PERIO	225.0 ost 20/171 1971 ns 319/202 . 63.3 d 10 37/46.4 37/39.6 58/536 T 6/0 17 2 14 1 DS Q1 Q2 Q3	228.5 17/107 1935 293/179 61.1 5 31/45.8 31/42.3 54/507 10/4 14 6 8 0 Q4 OT PTS	O'Donnell TEAM OPPONENTS * PUNT RETURNS Ginn Dw. Harris LG Dw. Harris TM Cohen A. Miller TEAM OPPONENTS * KICKOFF RETURNS Patterson Nall TEAM	No. Yds Avg Net TB In Lg B 37 1718 46.4 39.6 2 16.64 0 31 1419 45.8 42.3 3 14.63 0 Ret FC Yds Avg Long TD 3 0 17 5.7 12 0 4 3 0 17 5.7 12 0 1 3 0 17 5.7 12 0 1 3 0 17 5.7 12 0 1 3 0 10 0 0 0 0 1 4 4 4 7 12 0 1 3 0 10 0 0 0 0 1 1 4 4 12 0 0 0 0 0 0 0 0 0 0 0 0
Avg. Per Game Sacked/Yards L Gross Yards Att./Completio Completion Pct Had Intercepte PUNTS/AVERAGE NET PUNTING AVG. PENALTIES/YARDS FUMBLES/BALL LOS TOUCHDOWNS Rushing Passing Returns * SCORE BY PERIO TEAM	225.0 ost 20/171 1971 ns 319/202 . 63.3 d 10 37/46.4 37/39.6 58/536 T 6/0 17 2 14 1 DS Q1 Q2 Q3 26 53 7	228.5 17/107 1935 293/179 61.1 5 31/45.8 31/42.3 54/507 10/4 14 6 8 0 Q4 OT PTS 75 0 161	O'Donnell TEAM OPPONENTS * PUNT RETURNS Ginn Dw. Harris LG Dw. Harris TM Cohen A. Miller TEAM OPPONENTS * KICKOFF RETURNS Patterson Nall TEAM OPPONENTS	No. Yds Avg Net TB In Lg B 37 1718 46.4 39.6 2 16.64 0 31 1419 45.8 42.3 3 14.63 0 Ret FC Yds Avg Long TD 3 0 17 5.7 12 0 4 3 0 17 5.7 12 0 1 3 0 17 5.7 12 0 1 3 0 17 5.7 12 0 1 3 0 17 5.7 12 0 1 4 4 4 7 12 0 1 3 0 10 0 0 0 0 1 4 4 7 12 0 0 0 0 0 0 0 0 0 0 0 0 0
Avg. Per Game Sacked/Yards L Gross Yards Att./Completio Completion Pct Had Intercepte PUNTS/AVERAGE NET PUNTING AVG. PENALTIES/YARDS FUMBLES/BALL LOS TOUCHDOWNS Rushing Passing Returns * SCORE BY PERIO	225.0 ost 20/171 1971 ns 319/202 . 63.3 d 10 37/46.4 37/39.6 58/536 T 6/0 17 2 14 1 DS Q1 Q2 Q3	228.5 17/107 1935 293/179 61.1 5 31/45.8 31/42.3 54/507 10/4 14 6 8 0 Q4 OT PTS 75 0 161	O'Donnell TEAM OPPONENTS * PUNT RETURNS Ginn Dw. Harris LG Dw. Harris TM Cohen A. Miller TEAM OPPONENTS * KICKOFF RETURNS Patterson Nall TEAM	No. Yds Avg Net TB In Lg B 37 1718 46.4 39.6 2 16.64 0 31 1419 45.8 42.3 3 14.63 0 Ret FC Yds Avg Long TD 3 0 17 5.7 12 0 4 3 0 17 5.7 12 0 1 3 0 17 5.7 12 0 1 3 0 17 5.7 12 0 1 3 0 10 0 0 0 0 1 4 4 4 7 12 0 1 3 0 10 0 0 0 0 1 1 4 4 12 0 0 0 0 0 0 0 0 0 0 0 0
Avg. Per Game Sacked/Yards L Gross Yards Att./Completio Completion Pct Had Intercepte PUNTS/AVERAGE NET PUNTING AVG. PENALTIES/YARDS TOUCHDOWNS Rushing Passing Returns * SCORE BY PERIO TEAM OPPONENTS	225.0 ost 20/171 1971 ns 319/202 . 63.3 d 10 37/46.4 37/39.6 58/536 T 6/0 17 2 14 1 DS Q1 Q2 Q3 26 53 7	228.5 17/107 1935 293/179 61.1 5 31/45.8 31/42.3 54/507 10/4 66 8 0 Q4 OT PTS 75 0 161 33 3 166	O'Donnell TEAM OPPONENTS * PUNT RETURNS Ginn Dw. Harris LG Dw. Harris TM Cohen A. Miller TEAM OPPONENTS * KICKOFF RETURNS Patterson Nall TEAM OPPONENTS	No. Yds Avg Net TB In Lg B 37 1718 46.4 39.6 2 16.64 0 31 1419 45.8 42.3 3 14.63 0 Ret FC Yds Avg Long TD 3 0 17 5.7 12 0 4 3 0 17 5.7 12 0 1 3 0 17 5.7 12 0 1 3 0 17 5.7 12 0 1 3 0 17 5.7 12 0 1 4 4 4 7 12 0 1 3 0 10 0 0 0 0 1 4 4 7 12 0 0 0 0 0 0 0 0 0 0 0 0 0
Avg. Per Game Sacked/Yards L Gross Yards Att./Completio Completion Pct Had Intercepte PUNTS/AVERAGE NET PUNTING AVG. PENALTIES/YARDS FUMBLES/BALL LOS TOUCHDOWNS Rushing Passing Returns * SCORE BY PERIO TEAM OPPONENTS * SCORING T	225.0 ost 20/171 1971 ns 319/202 . 63.3 d 10 37/46.4 37/39.6 58/536 T 6/0 17 2 14 1 DS Q1 Q2 Q3 26 53 7 39 42 49 D-Ru-Pa-Rt K-PAT	228.5 17/107 1935 293/179 61.1 5 31/45.8 31/42.3 54/507 10/4 14 6 8 0 Q4 OT PTS 75 0 161 33 3 166 FG S PTS	O'Donnell TEAM OPPONENTS * PUNT RETURNS Ginn Dw. Harris LG Dw. Harris TM Cohen A. Miller TEAM OPPONENTS * KICKOFF RETURNS Patterson Nall TEAM OPPONENTS * FIELD GOALS Santos	No. Yds Avg Net TB In Lg B 37 1718 46.4 39.6 2 16.64 0 31 1419 45.8 42.3 3 14.63 0 Ret FC Yds Avg Long TD 3 0 17 5.7 12 0 4 3 0 17 5.7 12 0 1 3 0 17 5.7 12 0 1 3 0 17 5.7 12 0 1 3 0 17 5.7 12 0 1 3 0 0.0 0 0 0 0 1 4 4 4 7 12 0 1 3 4 4 7 12 0 1 4 4 7 12 0 1 1
Avg. Per Game Sacked/Yards L Gross Yards Att./Completio Completion Pct Had Intercepte PUNTS/AVERAGE NET PUNTING AVG. PENALTIES/YARDS FUMBLES/BALL LOS TOUCHDOWNS Rushing Passing Returns * SCORE BY PERIO TEAM OPPONENTS * SCORING T Santos	225.0 ost 20/171 1971 ns 319/202 . 63.3 d 10 37/46.4 37/39.6 58/536 T 6/0 17 2 14 1 DS Q1 Q2 Q3 26 53 7 39 42 49 D-Ru-Pa-Rt K-PAT 0 0 0 0 15/15	228.5 17/107 1935 293/179 61.1 5 31/45.8 31/42.3 54/507 10/4 14 6 8 0 Q4 OT PTS 75 0 161 33 0 166 FG S PTS 14/16 0 57	O'Donnell TEAM OPPONENTS * PUNT RETURNS Ginn Dw. Harris LG Dw. Harris TM Cohen A. Miller TEAM OPPONENTS * KICKOFF RETURNS Patterson Nall TEAM OPPONENTS * FIELD GOALS Santos TEAM	No. Yds Avg Net TB Lg B 37 1718 46.4 39.6 2 16.64 0 Ret FC Yds Avg Long TD 8 FC Yds Avg Long TD 10 3 0 17 5.7 12 0 1 3 0 17 5.7 12 0 1 3 0 17 5.7 12 0 1 3 0 17 5.7 12 0 1 3 0 17 5.7 12 0 1 3 4 4 4 7 12 0 1 4 4 4 7 12 0 0 1 1 4 4 7 12 0 0 0 0 0 0 0 0 0 0
Avg. Per Game Sacked/Yards L Gross Yards Att./Completio Completion Pct Had Intercepte PUNTS/AVERAGE NET PUNTING AVG. PENALTIES/YARDS FUMBLES/BALL LOS TOUCHDOWNS Rushing Passing Returns * SCORE BY PERIO TEAM OPPONENTS * SCORING T Santos Graham	225.0 ost 20/171 1971 ns 319/202 . 63.3 d 10 37/46.4 37/39.6 58/536 T 6/0 17 2 14 1 DS Q1 Q2 Q3 26 53 7 39 42 49 D-Ru-Pa-Rt K-PAT 0 0 0 0 15/15 4 0 4 0	228.5 17/107 1935 293/179 61.1 5 31/45.8 31/42.3 54/507 10/4 14 6 8 0 Q4 OT PTS 75 0 161 33 0 166 FG S PTS 14/16 0 57	O'Donnell TEAM OPPONENTS * PUNT RETURNS Ginn Dw. Harris LG Dw. Harris TM Cohen A. Miller TEAM OPPONENTS * KICKOFF RETURNS Patterson Nall TEAM OPPONENTS * FIELD GOALS Santos TEAM OPPONENTS	No. Yds Avg Net TB In Lg B 37 1718 46.4 39.6 2 16.64 0 37 1718 46.4 39.6 2 16.64 0 Ret FC Yds Avg Long TD 8 FC Yds Avg Long TD 10 3 0 17 5.7 12 0 1 3 0 17 5.7 12 0 1 3 0 17 5.7 12 0 1 3 0 0.0 0 0 0 0 10 5 47 4.7 12 0 0 10 10 5 47 4.7 12 0 10 10 8 2 1.7 17 0 10 3 3 5 1.7 17 0
Avg. Per Game Sacked/Yards L Gross Yards Att./Completio Completion Pct Had Intercepte PUNTS/AVERAGE NET PUNTING AVG. PENALTIES/YARDS FUMBLES/BALL LOS TOUCHDOWNS Rushing Passing Returns * SCORE BY PERIO TEAM OPPONENTS * SCORING T Santos Graham Robinson	225.0 ost 20/171 1971 ns 319/202 . 63.3 d 10 37/46.4 37/39.6 58/536 T 6/0 17 2 14 1 DS Q1 Q2 Q3 26 53 7 39 42 49 D-Ru-Pa-Rt K-PAT 0 0 0 0 15/15 4 0 4 0 3 0 3 0	$\begin{array}{c} 228.5\\ 17/107\\ 1935\\ 293/179\\ \hline & 61.1\\ 5\\ 31/45.8\\ 31/42.3\\ 54/507\\ \hline & 10/4\\ \hline & 14\\ \hline & 6\\ & 8\\ & 0\\ \hline \textbf{Q4} & \textbf{OT} & \textbf{PTS}\\ \hline & 75 & 0 & 161\\ 33 & & 3 & 166\\ \hline \textbf{FG} & \textbf{S} & \textbf{PTS}\\ \hline & 14/16 & 0 & 57\\ \hline & 0 & 24\\ & & 0 & 18\\ \hline \end{array}$	O'Donnell TEAM OPPONENTS * PUNT RETURNS Ginn Dw. Harris LG Dw. Harris TM Cohen A. Miller TEAM OPPONENTS * KICKOFF RETURNS Patterson Nall TEAM OPPONENTS * FIELD GOALS Santos TEAM OPPONENTS Santos: (35G,28G)(No. Yds Avg Net TB In Lg B 37 1718 46.4 39.6 2 16.64 0 37 1718 46.4 39.6 2 16.64 0 Ret FC Yds Avg Long TD 10 3 0 17 5.7 12 0 1 3 0 17 5.7 12 0 1 3 0 17 5.7 12 0 1 3 0 17 5.7 12 0 1 3 0 0.0 0
Avg. Per Game Sacked/Yards L Gross Yards Att./Completio Completion Pct Had Intercepte PUNTS/AVERAGE NET PUNTING AVG. PENALTIES/YARDS FUMBLES/BALL LOS TOUCHDOWNS Rushing Passing Returns * SCORE BY PERIO TEAM OPPONENTS * SCORING T Santos Graham Robinson Montgomery	225.0 ost 20/171 1971 ns 319/202 . 63.3 d 10 37/46.4 37/39.6 58/536 T 6/0 17 2 14 1 DS Q1 Q2 Q3 26 53 7 39 42 49 D-Ru-Pa-Rt K-PAT 0 0 0 0 15/15 4 0 4 0 3 0 3 0 2 1 1 0	228.5 17/107 1935 293/179 61.1 5 31/45.8 31/42.3 54/507 10/4 14 6 8 0 Q4 OT PTS 75 0 161 33 3 166 FG 5 PTS 14/16 0 57 0 24 6 18 0 18	O'Donnell TEAM OPPONENTS * PUNT RETURNS Ginn Dw. Harris LG Dw. Harris TM Cohen A. Miller TEAM OPPONENTS * KICKOFF RETURNS Patterson Nall TEAM OPPONENTS * FIELD GOALS Santos TEAM OPPONENTS Santos: (35G,28G)(38G)(31G,55G,31G)(No. Yds Avg Net TB In Lg B 37 1718 46.4 39.6 2 16.64 0 37 1718 46.4 39.6 2 16.64 0 Ret FC Yds Avg Long TD 10 3.0 17 5.7 12 0 1 3 0 17 5.7 12 0 1 3 0 17 5.7 12 0 1 3 0 17 5.7 12 0 1 3 0 0.0 0 0 0 0 10 5 47 4.7 12 0 0 10 7 12 42 4 4 7 12 0 10 8 47 4.7 12 0 0 10 0 0 0 0 0 0
Avg. Per Game Sacked/Yards L Gross Yards Att./Completio Completion Pct Had Intercepte PUNTS/AVERAGE NET PUNTING AVG. PENALTIES/YARDS FUMBLES/BALL LOS TOUCHDOWNS Rushing Passing Returns * SCORE BY PERIO TEAM OPPONENTS * SCORING T Santos Graham Robinson Montgomery A. Miller	225.0 ost 20/171 1971 ns 319/202 . 63.3 d 10 37/46.4 37/39.6 58/536 T 6/0 17 2 14 1 DS Q1 Q2 Q3 26 53 7 39 42 49 D-Ru-Pa-Rt K-PAT 0 0 0 0 15/15 4 0 4 0 3 0 3 0 2 1 1 0 2 0 2 0	228.5 17/107 1935 293/179 61.1 5 31/45.8 31/42.3 54/507 10/4 14 6 8 0 Q4 OT PTS 75 0 161 33 3 166 FG S PTS 14/16 0 57 0 24 0 18 0 14 0 12	O'Donnell TEAM OPPONENTS * PUNT RETURNS Ginn Dw. Harris LG Dw. Harris TM Cohen A. Miller TEAM OPPONENTS * KICKOFF RETURNS Patterson Nall TEAM OPPONENTS * FIELD GOALS Santos TEAM OPPONENTS Santos: (35G,28G)(38G)(31G,55G,31G)(OPP: (27G,32G,44G,	No. Yds Avg Net TB In Lg B 37 1718 46.4 39.6 2 16.64 0 Ret FC Yds Avg Long TD 6 2.16 64 0
Avg. Per Game Sacked/Yards L Gross Yards Att./Completio Completion Pct Had Intercepte PUNTS/AVERAGE NET PUNTING AVG. PENALTIES/YARDS FUMBLES/BALL LOS TOUCHDOWNS Rushing Passing Returns * SCORE BY PERIO TEAM OPPONENTS * SCORING T Santos Graham Robinson Montgomery A. Miller	225.0 ost 20/171 1971 ns 319/202 . 63.3 d 10 37/46.4 37/39.6 58/536 T 6/0 17 2 14 1 DS Q1 Q2 Q3 26 53 7 39 42 49 D-Ru-Pa-Rt K-PAT 0 0 0 0 15/15 4 0 4 0 3 0 3 0 2 1 1 0	228.5 17/107 1935 293/179 61.1 5 31/45.8 31/42.3 54/507 10/4 14 6 8 0 Q4 OT PTS 75 0 161 33 3 166 FG S PTS 14/16 0 57 0 24 6 18 0 18	O'Donnell TEAM OPPONENTS * PUNT RETURNS Ginn Dw. Harris LG Dw. Harris TM Cohen A. Miller TEAM OPPONENTS * KICKOFF RETURNS Patterson Nall TEAM OPPONENTS * FIELD GOALS Santos TEAM OPPONENTS Santos: (35G,28G)(38G)(31G,55G,31G)(OPP: (27G,32G,44G,	No. Yds Avg Net TB In Lg B 37 1718 46.4 39.6 2 16.64 0 37 1718 46.4 39.6 2 16.64 0 Ret FC Yds Avg Long TD 10 3.0 17 5.7 12 0 1 3 0 17 5.7 12 0 1 3 0 17 5.7 12 0 1 3 0 17 5.7 12 0 1 3 0 0.0 0 0 0 0 10 5 47 4.7 12 0 0 10 7 12 42 4 4 7 12 0 10 8 47 4.7 12 0 0 10 0 0 0 0 0 0
Avg. Per Game Sacked/Yards L Gross Yards Att./Completio Completion Pct Had Intercepte PUNTS/AVERAGE NET PUNTING AVG. PENALTIES/YARDS FUMBLES/BALL LOS TOUCHDOWNS Rushing Passing Returns * SCORE BY PERIO TEAM OPPONENTS * SCORING T Santos Graham Robinson Montgomery A. Miller Mooney	225.0 ost 20/171 1971 ns 319/202 . 63.3 d 10 37/46.4 37/39.6 58/536 T 6/0 17 2 14 1 DS Q1 Q2 Q3 26 53 7 39 42 49 D-Ru-Pa-Rt K-PAT 0 0 0 0 15/15 4 0 4 0 3 0 3 0 2 1 1 0 2 0 2 0	228.5 17/107 1935 293/179 61.1 5 31/45.8 31/42.3 54/507 10/4 14 6 8 0 Q4 OT PTS 75 0 161 33 3 166 FG S PTS 14/16 0 57 0 24 0 18 0 14 0 12	O'Donnell TEAM OPPONENTS * PUNT RETURNS Ginn Dw. Harris LG Dw. Harris TM Cohen A. Miller TEAM OPPONENTS * KICKOFF RETURNS Patterson Nall TEAM OPPONENTS * FIELD GOALS Santos TEAM OPPONENTS Santos: (35G,28G)(38G)(31G,55G,31G)(OPP: (27G,32G,44G,	No. Yds Avg Net TB In Lg B 37 1718 46.4 39.6 2 16.64 0 37 1718 46.4 39.6 2 16.64 0 Ret FC Yds Avg Long TD 5 1 24 4.8 10 0 3 0 17 5.7 12 0 1 3 0 17 5.7 12 0 1 1 6 6.0 6 0 0 10 5 47 4.7 12 0 0 10 5 47 4.7 12 0
Avg. Per Game Sacked/Yards L Gross Yards Att./Completio Completion Pct Had Intercepte PUNTS/AVERAGE NET PUNTING AVG. PENALTIES/YARDS TOUCHDOWNS Rushing Passing Returns * SCORE BY PERIO TEAM OPPONENTS * SCORING T Santos Graham Robinson Montgomery A. Miller Mooney Foles	225.0 ost 20/171 1971 ns 319/202 . 63.3 d 10 37/46.4 37/39.6 58/536 T 6/0 17 2 14 1 DS Q1 Q2 Q3 26 53 7 39 42 49 D-Ru-Pa-Rt K-PAT 0 0 0 0 15/15 4 0 4 0 3 0 3 0 2 1 1 0 2 0 2 0 2 0 2 0 1 1 0 0	228.5 17/107 1935 293/179 61.1 5 31/45.8 31/42.3 54/507 10/4 6 8 0 0 Q4 OT PTS 75 0 161 33 0 166 FG S PTS 14/16 0 57 0 24 0 18 0 14 0 12 0 12 0 6	O'Donnell TEAM OPPONENTS * PUNT RETURNS Ginn Dw. Harris LG Dw. Harris TM Cohen A. Miller TEAM OPPONENTS * KICKOFF RETURNS Patterson Nall TEAM OPPONENTS * FIELD GOALS Santos TEAM OPPONENTS Santos: (35G,28G)(38G)(31G,55G,31G)(OPP: (27G,32G,44G,(21G,30G,44G,30G)(No. Yds Avg Net TB In Lg B 37 1718 46.4 39.6 2 16.64 0 37 1718 46.4 39.6 2 16.64 0 Ret FC Yds Avg Long TD 5 1 24 4.8 10 0 3 0 17 5.7 12 0 1 3 0 17 5.7 12 0 1 1 6 6.0 6 0 0 10 5 47 4.7 12 0 0 10 5 47 4.7 12 0
Avg. Per Game Sacked/Yards L Gross Yards Att./Completio Completion Pct Had Intercepte PUNTS/AVERAGE NET PUNTING AVG. PENALTIES/YARDS TOUCHDOWNS Rushing Passing Returns * SCORE BY PERIO TEAM OPPONENTS * SCORING T Santos Graham Robinson Montgomery A. Miller Mooney Foles Jackson	225.0 ost 20/171 1971 ns 319/202 . 63.3 d 10 37/46.4 37/39.6 58/536 T 6/0 17 2 14 1 DS Q1 Q2 Q3 26 53 7 39 42 49 D-Ru-Pa-Rt K-PAT 0 0 0 0 15/15 4 0 4 0 3 0 3 0 2 1 1 0 2 0 2 0 2 0 2 0 1 1 0 0 1	228.5 17/107 1935 293/179 61.1 5 31/45.8 31/42.3 54/507 10/4 68 8 0 Q4 OT PTS 75 0 161 33 0 166 FG S PTS 14/16 0 57 0 24 0 18 0 14 0 12 0 12 0 66	O'Donnell TEAM OPPONENTS * PUNT RETURNS Ginn Dw. Harris LG Dw. Harris TM Cohen A. Miller TEAM OPPONENTS * KICKOFF RETURNS Patterson Nall TEAM OPPONENTS * FIELD GOALS Santos TEAM OPPONENTS Santos: (35G,28G)(38G)(31G,55G,31G)(OPP: (27G,32G,44G,(21G,30G,44G,30G)(No. Yds Avg Net TB In Lg B 37 1718 46.4 39.6 2 16.64 0 37 1718 46.4 39.6 2 16.64 0 Ret FC Yds Avg Long TD 5 1 24 4.8 10 0 3 0 17 5.7 12 0 1 3 0 17 5.7 12 0 1 1 6 6.0 6 0 0 10 5 47 4.7 12 0 0 10 5 47 4.7 12 0
Avg. Per Game Sacked/Yards L Gross Yards Att./Completio Completion Pct Had Intercepte PUNTS/AVERAGE NET PUNTING AVG. PENALTIES/YARDS FUMBLES/BALL LOS TOUCHDOWNS Rushing Passing Returns * SCORE BY PERIO TEAM OPPONENTS * SCORING T Santos Graham Robinson Montgomery A. Miller Mooney Foles Jackson Kmet	225.0 ost 20/171 1971 ns 319/202 . 63.3 d 10 37/46.4 37/39.6 58/536 T 6/0 17 2 14 1 DS Q1 Q2 Q3 26 53 7 39 42 49 D-Ru-Pa-Rt K-PAT 0 0 0 0 15/15 4 0 4 0 3 0 3 0 2 1 1 0 2 0 2 0 2 0 2 0 1 1 0 0 1 0 0 1 1 0 0 1	228.5 17/107 1935 293/179 61.1 5 31/45.8 31/42.3 54/507 10/4 14 6 8 0 Q4 OT PTS 75 0 161 33 3 166 FG S PTS 14/16 0 57 0 24 0 18 0 14 0 12 0 12 0 6 0 6	O'Donnell TEAM OPPONENTS * PUNT RETURNS Ginn Dw. Harris LG Dw. Harris TM Cohen A. Miller TEAM OPPONENTS * KICKOFF RETURNS Patterson Nall TEAM OPPONENTS * FIELD GOALS Santos TEAM OPPONENTS Santos: (35G,28G)(38G)(31G,55G,31G)(OPP: (27G,32G,44G,(21G,30G,44G,30G)(No. Yds Avg Net TB In Lg B 37 1718 46.4 39.6 2 16.64 0 37 1718 46.4 39.6 2 16.64 0 Ret FC Yds Avg Long TD 5 1 24 4.8 10 0 3 0 17 5.7 12 0 1 3 0 17 5.7 12 0 1 1 6 6.0 6 0 0 10 5 47 4.7 12 0 0 10 5 47 4.7 12 0
Avg. Per Game Sacked/Yards L Gross Yards Att./Completio Completion Pct Had Intercepte PUNTS/AVERAGE NET PUNTING AVG. PENALTIES/YARDS TOUCHDOWNS Rushing Passing Returns * SCORE BY PERIO TEAM OPPONENTS * SCORING T Santos Graham Robinson Montgomery A. Miller Mooney Foles Jackson Kmet Wims	225.0 ost 20/171 1971 ns 319/202 . 63.3 d 10 37/46.4 37/39.6 58/536 T 6/0 17 2 14 1 DS Q1 Q2 Q3 26 53 7 39 42 49 D-Ru-Pa-Rt K-PAT 0 0 0 0 15/15 4 0 4 0 3 0 3 0 2 1 1 0 2 0 2 0 2 0 2 0 1 1 0 0 1 0 0 1 1 0 1 0 1 0 1 0	228.5 17/107 1935 293/179 61.1 5 31/45.8 31/42.3 54/507 10/4 14 6 8 0 Q4 OT PTS 75 0 161 33 3 166 FG S PTS 14/16 0 57 0 24 0 18 0 14 0 12 0 12 0 6 0 6 0 6	O'Donnell TEAM OPPONENTS * PUNT RETURNS Ginn Dw. Harris LG Dw. Harris TM Cohen A. Miller TEAM OPPONENTS * KICKOFF RETURNS Patterson Nall TEAM OPPONENTS * FIELD GOALS Santos TEAM OPPONENTS Santos: (35G,28G)(38G)(31G,55G,31G)(OPP: (27G,32G,44G,(21G,30G,44G,30G)(No. Yds Avg Net TB In Lg B 37 1718 46.4 39.6 2 16.64 0 37 1718 46.4 39.6 2 16.64 0 Ret FC Yds Avg Long TD 5 1 24 4.8 10 0 3 0 17 5.7 12 0 1 3 0 17 5.7 12 0 1 1 6 6.0 6 0 0 10 5 47 4.7 12 0 0 10 5 47 4.7 12 0
Avg. Per Game Sacked/Yards L Gross Yards Att./Completio Completion Pct Had Intercepte PUNTS/AVERAGE NET PUNTING AVG. PENALTIES/YARDS TOUCHDOWNS Rushing Passing Returns * SCORE BY PERIO TEAM OPPONENTS * SCORING T Santos Graham Robinson Montgomery A. Miller Mooney Foles Jackson Kmet Wims	225.0 ost 20/171 1971 ns 319/202 . 63.3 d 10 37/46.4 37/39.6 58/536 T 6/0 17 2 14 1 DS Q1 Q2 Q3 26 53 7 39 42 49 D-Ru-Pa-Rt K-PAT 0 0 0 0 15/15 4 0 4 0 3 0 3 0 2 1 1 0 2 0 2 0 2 0 2 0 1 1 0 0 1 0 0 1 1 0 1 0 1 0 1 0	228.5 17/107 1935 293/179 61.1 5 31/45.8 31/42.3 54/507 10/4 14 6 8 0 Q4 OT PTS 75 0 161 33 3 166 FG S PTS 14/16 0 57 0 24 0 18 0 14 0 12 0 12 0 6 0 6	O'Donnell TEAM OPPONENTS * PUNT RETURNS Ginn Dw. Harris LG Dw. Harris TM Cohen A. Miller TEAM OPPONENTS * KICKOFF RETURNS Patterson Nall TEAM OPPONENTS * FIELD GOALS Santos TEAM OPPONENTS Santos: (35G,28G)(38G)(31G,55G,31G)(OPP: (27G,32G,44G,(21G,30G,44G,30G)(No. Yds Avg Net TB In Lg B 37 1718 46.4 39.6 2 16.64 0 37 1718 46.4 39.6 2 16.64 0 Ret FC Yds Avg Long TD 5 1 24 4.8 10 0 3 0 17 5.7 12 0 1 3 0 17 5.7 12 0 1 1 6 6.0 6 0 0 10 5 47 4.7 12 0 0 10 5 47 4.7 12 0
Avg. Per Game Sacked/Yards L Gross Yards Att./Completio Completion Pct Had Intercepte PUNTS/AVERAGE NET PUNTING AVG. PENALTIES/YARDS TOUCHDOWNS Rushing Passing Returns * SCORE BY PERIO TEAM OPPONENTS * SCORING T Santos Graham Robinson Montgomery A. Miller Mooney Foles Jackson Kmet Wims TEAM 1	225.0 ost 20/171 1971 ns 319/202 . 63.3 d 10 37/46.4 37/39.6 58/536 T 6/0 17 2 14 1 DS Q1 Q2 Q3 26 53 7 39 42 49 D-Ru-Pa-Rt K-PAT 0 0 0 0 15/15 4 0 4 0 3 0 3 0 2 1 1 0 0 2 0 2 0 2 0 2 0 1 1 0 0 0 1 0 0 1 1 0 1 0 7 2 14 1 15/15	228.5 17/107 1935 293/179 61.1 5 31/45.8 31/42.3 54/507 10/4 14 6 8 0 Q4 OT PTS 75 0 161 33 3 166 FG S PTS 14/16 0 57 0 24 0 18 0 14 0 12 0 12 0 6 0 6 0 6	O'Donnell TEAM OPPONENTS * PUNT RETURNS Ginn Dw. Harris LG Dw. Harris TM Cohen A. Miller TEAM OPPONENTS * KICKOFF RETURNS Patterson Nall TEAM OPPONENTS * FIELD GOALS Santos TEAM OPPONENTS Santos: (35G,28G)(38G)(31G,55G,31G)(OPP: (27G,32G,44G,(21G,30G,44G,30G)(No. Yds Avg Net TB In Lg B 37 1718 46.4 39.6 2 16.64 0 37 1718 46.4 39.6 2 16.64 0 Ret FC Yds Avg Long TD 5 1 24 4.8 10 0 3 0 17 5.7 12 0 1 3 0 17 5.7 12 0 1 1 6 6.0 6 0 0 10 5 47 4.7 12 0 0 10 5 47 4.7 12 0
Avg. Per Game Sacked/Yards L Gross Yards Att./Completio Completion Pct Had Intercepte PUNTS/AVERAGE NET PUNTING AVG. PENALTIES/YARDS TOUCHDOWNS Rushing Passing Returns * SCORE BY PERIO TEAM OPPONENTS * SCORING T Santos Graham Robinson Montgomery A. Miller Mooney Foles Jackson Kmet Wims TEAM 1	225.0 ost 20/171 1971 ns 319/202 . 63.3 d 10 37/46.4 37/39.6 58/536 T 6/0 17 2 14 1 DS Q1 Q2 Q3 26 53 7 39 42 49 D-Ru-Pa-Rt K-PAT 0 0 0 0 15/15 4 0 4 0 3 0 3 0 2 1 1 0 0 2 0 2 0 2 0 2 0 2 1 1 0 0 1 0 0 1 1 0 0 1 1 0 0 1 1 0 1 0 7 2 14 1 15/15 4 6 8 0 13/14	228.5 17/107 1935 293/179 61.1 5 31/45.8 31/42.3 54/507 10/4 14 6 8 0 Q4 OT PTS 75 0 161 33 3 166 FG S PTS 14/16 0 57 0 24 0 18 0 14 0 12 0 12 0 16 14/16 0 66 0 66 0 66 14/16 0 161 23/29 0 166	O'Donnell TEAM OPPONENTS * PUNT RETURNS Ginn Dw. Harris LG Dw. Harris TM Cohen A. Miller TEAM OPPONENTS * KICKOFF RETURNS Patterson Nall TEAM OPPONENTS * FIELD GOALS Santos TEAM OPPONENTS Santos: (35G,28G)(38G)(31G,55G,31G)(OPP: (27G,32G,44G,(21G,30G,44G,30G)(No. Yds Avg Net TB In Lg B 37 1718 46.4 39.6 2 16.64 0 37 1718 46.4 39.6 2 16.64 0 Ret FC Yds Avg Long TD 5 1 24 4.8 10 0 3 0 17 5.7 12 0 1 3 0 17 5.7 12 0 1 1 6 6.0 6 0 0 10 5 47 4.7 12 0 0 10 5 47 4.7 12 0
Avg. Per Game Sacked/Yards L Gross Yards Att./Completio Completion Pct Had Intercepte PUNTS/AVERAGE NET PUNTING AVG. PENALTIES/YARDS FUMBLES/BALL LOS TOUCHDOWNS Rushing Passing Returns * SCORE BY PERIO TEAM OPPONENTS * SCORING T Santos Graham Robinson Montgomery A. Miller Mooney Foles Jackson Kmet Wims TEAM 1 OPPONENTS 1 2-Pt Conv: Montg	225.0 ost 20/171 1971 ns 319/202 . 63.3 d 10 37/46.4 37/39.6 58/536 T 6/0 17 2 14 1 DS Q1 Q2 Q3 26 53 7 39 42 49 D-Ru-Pa-Rt K-PAT 0 0 0 0 15/15 4 0 4 0 3 0 3 0 2 1 1 0 2 0 2 0 2 0 2 0 1 1 0 0 0 1 0 1 0 7 2 14 1 15/15 4 6 8 0 13/14 omery, TM 1-2, 0	228.5 17/107 1935 293/179 61.1 5 31/45.8 31/42.3 54/507 10/4 14 6 8 0 Q4 OT PTS 75 0 161 33 3 166 FG S PTS 14/16 0 57 0 12 0 6 0 6 14/16 0 161 23/29 0 166 PP 0-0	O'Donnell TEAM OPPONENTS * PUNT RETURNS Ginn Dw. Harris LG Dw. Harris TM Cohen A. Miller TEAM OPPONENTS * KICKOFF RETURNS Patterson Nall TEAM OPPONENTS * FIELD GOALS Santos TEAM OPPONENTS Santos: (35G,28G)(38G)(31G,55G,31G)(OPP: (27G,32G,44G,(21G,30G,44G,30G)(48G)(22G,48B)(38G,	No. Yds Avg Net TB In Lg B 37 1718 46.4 39.6 2 16.64 0 37 1718 46.4 39.6 2 16.64 0 Ret FC Yds Avg Long TD 6 1.24 4.8 10 0 3 0 17 5.7 12 0 1 3 0 17 5.7 12 0 1 3 0 17 5.7 12 0 1 3 0 17 5.7 12 0 10 5 47 4.7 12 0 10 7 47 4.7 12 0 10 10 21 11.7 17 0 25 641 25.6 47 0 25 641 25.6 47 0 1-19
Avg. Per Game Sacked/Yards L Gross Yards Att./Completio Completion Pct Had Intercepte PUNTS/AVERAGE NET PUNTING AVG. PENALTIES/YARDS FUMBLES/BALL LOS TOUCHDOWNS Rushing Passing Returns * SCORE BY PERIO TEAM OPPONENTS * SCORING T Santos Graham Robinson Montgomery A. Miller Mooney Foles Jackson Kmet Wims TEAM 1 OPPONENTS 1 2-Pt Conv: Montg SACKS: K. Mack 6	225.0 ost 20/171 1971 ns 319/202 . 63.3 d 10 37/46.4 37/39.6 58/536 T 6/0 17 2 14 1 DS Q1 Q2 Q3 26 53 7 39 42 49 D-Ru-Pa-Rt K-PAT 0 0 0 0 15/15 4 0 4 0 3 0 3 0 2 1 1 0 2 0 2 0 2 0 2 0 1 1 0 0 0 1 0 0 1 1 0 1 0 1 0 1 0 7 2 14 1 15/15 4 6 8 0 13/14 omery, TM 1-2, 0 .5, Hicks 3.5, M	228.5 17/107 1935 293/179 61.1 5 31/45.8 31/42.3 54/507 10/4 14 6 8 0 Q4 OT PTS 75 0 161 33 3 166 FG S PTS 14/16 0 57 0 12 0 6 0 6 14/16 0 161 23/29 0 166 PP 0-0	O'Donnell TEAM OPPONENTS * PUNT RETURNS Ginn Dw. Harris LG Dw. Harris TM Cohen A. Miller TEAM OPPONENTS * KICKOFF RETURNS Patterson Nall TEAM OPPONENTS * FIELD GOALS Santos TEAM OPPONENTS Santos: (35G,28G)(38G)(31G,55G,31G)(OPP: (27G,32G,44G,(21G,30G,44G,30G)(48G)(22G,48B)(38G,	No. Yds Avg Net TB In Lg B 37 1718 46.4 39.6 2 16.64 0 37 1718 46.4 39.6 2 16.64 0 Ret FC Yds Avg Long TD 5 1 24 4.8 10 0 3 0 17 5.7 12 0 1 3 0 17 5.7 12 0 1 1 6 6.0 6 0 0 10 5 47 4.7 12 0 0 10 5 47 4.7 12 0
Avg. Per Game Sacked/Yards L Gross Yards Att./Completio Completion Pct Had Intercepte PUNTS/AVERAGE NET PUNTING AVG. PENALTIES/YARDS FUMBLES/BALL LOS TOUCHDOWNS Rushing Passing Returns * SCORE BY PERIO TEAM OPPONENTS * SCORING T Santos Graham Robinson Montgomery A. Miller Mooney Foles Jackson Kmet Wims TEAM 1 OPPONENTS 1 2-Pt Conv: Montg SACKS: K. Mack 6 Urban 1, TM 17,	225.0 ost 20/171 1971 ns 319/202 . 63.3 d 10 37/46.4 37/39.6 58/536 T 6/0 17 2 14 1 DS Q1 Q2 Q3 26 53 7 39 42 49 D-Ru-Pa-Rt K-PAT 0 0 0 0 15/15 4 0 4 0 3 0 3 0 2 1 1 0 2 0 2 0 2 0 2 0 1 1 0 0 1 0 1 0 1 0 7 2 14 1 15/15 4 6 8 0 13/14 omery, TM 1-2, 0 .5, Hicks 3.5, M OPP 20	228.5 17/107 1935 293/179 61.1 5 31/45.8 31/42.3 54/507 10/4 14 6 8 0 Q4 OT PTS 75 0 161 33 3 166 FG S PTS 14/16 0 57 0 24 0 18 0 14 0 12 0 12 0 6 0 6 14/16 0 161 23/29 0 166 PP 0-0 ingo 1.5, Vau	O'Donnell TEAM OPPONENTS * PUNT RETURNS Ginn Dw. Harris LG Dw. Harris TM Cohen A. Miller TEAM OPPONENTS * KICKOFF RETURNS Patterson Nall TEAM OPPONENTS * FIELD GOALS Santos TEAM OPPONENTS Santos: (35G,28G)(38G)(31G,55G,31G)(OPP: (27G,32G,44G,(21G,30G,44G,30G)(48G)(22G,48B)(38G,	No. Yds

FUM/LOST: Foles 1/0, Ginn 1/0, Graham 1/0, A. Miller 1/0, Mooney 1/0, Trubisky 1/0

* PASSING	Att Cr	mp Yds	Cmp% Y	ds/Att	TD	TD%	Int	Int%	Long	Sack/Lost	Rating
Foles	233	151 1411	64.8	6.06	8	3.4	7	3.0	50	13/ 113	80.2
Trubisky	86	51 560	59.3	6.51	6	7.0	3	3.5	28t	7/ 58	87.4
TEAM	319	202 1971	63.3	6.18	14	4.4	10	3.1	50	20/ 171	82.2
OPPONENTS	293	179 1935	61.1	6.60	8	2.7	5	1.7	63	17/ 107	82.5

REGULAR SEASON: THE LAST TIME THE TENNESSEE TITANS ...

GAMES WON

WON BY SCORING IN THE LAST TWO MINUTES OF REGULATION

By Titans—Stephen Gostkowski 55-yard FG (1:44 remaining) at Minnesota, 9/27/20 (W)

By Opponents—Stephen Hauschka 46-yard field goal (0:00 remaining), at Buffalo, 10/7/18 (L)

WON OVERTIME GAME

By Titans—Houston 36, at Tennessee 42, 10/18/20 (W)

By Opponents—vs. Arizona 37, Tennessee 34, 12/15/13 (L)

WON BY 20 OR MORE POINTS

By Titans—Tennessee 42, vs. Buffalo 16, 10/13/20 (W)

By Opponents—at Indianapolis 38, Tennessee 10, 11/18/18 (L)

WON BY SHUTOUT

By Titans—Tennessee 17, at New York Giants 0, 12/16/18 (W)

By Opponents—at Denver 16, Tennessee 0, 10/13/19 (L)

TEAM SCORING

SCORED 50 POINTS

By Titans—Never in Titans era (since 1999)

By Oilers—Houston 58, vs. Cleveland 14, 12/9/90 (W)

By Opponents—at Houston 57, Tennessee 14, 10/1/17 (L)

SCORED 40 POINTS

By Titans—Tennessee 42, vs. Houston 36, 10/18/20 (W)

By Opponents—at Pittsburgh 40, Tennessee 17, 11/16/17 (L)

SCORED 20 POINTS IN A QUARTER

By Titans—28 points in third quarter, vs. Jacksonville, 11/24/19 (W)

By Opponents—21 points in third quarter, vs. New Orleans, 12/22/19 (L)

SCORED 30 POINTS IN A HALF

By Titans—35 points in second half, vs. Jacksonville, 11/24/19 (W)

By Opponents—30 points in first half, at Houston, 10/1/17 (L)

SCORED TOUCHDOWNS ON OFFENSE, DEFENSE AND SPECIAL TEAMS

By Titans—One rushing, two interception returns, two punt returns, vs. Jacksonville, 12/30/12 (W)

By Opponents—Four passing, one interception return, two punt returns, at Oakland, 9/29/02 (L)

SCORED A TOUCHDOWN ON FIRST OFFENSIVE POSSESSION

By Titans—A.J. Brown 16-yard reception, vs. Buffalo, 10/13/20 (W)

By Opponents—Diontae Johnson 11-yard reception, vs. Pittsburgh,10/25/20 (L)

TEAM YARDAGE TOTALS

500 TOTAL NET YARDS

By Titans—vs. Houston (607 yards), 10/18/20 (W)

By Opponents—vs. Kansas City (530 yards), 11/10/19 (W)

400 TOTAL NET YARDS

By Titans—at Cincinnati (441 yards), 11/1/20 (L)
By Opponents—vs. Houston (412 yards),

TEAM DEFENSE

HELD OPPONENT WITHOUT A TOUCHDOWN

By Titans—Tennessee 17, at New York Giants 0, 12/16/18 (W)

By Opponents—at Denver 16, Tennessee 0, 10/13/19 (L)

HELD OPPONENT TO 200 OR FEWER NET YARDS OF OFFENSE

By Titans—at Miami (178 net yards), 10/8/17 (L) **By Opponents**—vs. Baltimore (106 net yards), 10/14/18 (L)

HELD OPPONENT TO 50 OR FEWER YARDS RUSHING

By Titans—vs. L.A. Chargers (39 yards), 10/20/19 (W)

By Opponents—at Denver (39 yards), 10/13/19

HELD OPPONENT TO 100 OR FEWER NET YARDS PASSING

By Titans—at Miami (78 net yards), 10/8/17 (L) **By Opponents**—vs. Baltimore (51 net yards), 10/14/18 (L)

SEVEN OR MORE SACKS BY TEAM

By Titans—at Arizona (8 sacks), 12/10/17 (L)

By Opponents—at Denver (7 sacks), 10/13/19 (L)

SIX OR MORE SACKS BY TEAM

By Titans—at Arizona (8 sacks), 12/10/17 (L)

By Opponents—at Indianapolis (6 sacks), 12/1/19 (W)

FIVE OR MORE SACKS BY TEAM

By Titans—at Atlanta (5 sacks), 9/29/19 (W)

By Opponents—vs. New Orleans (5 sacks), 12/22/19 (L)

FORCED FIVE OR MORE OPPONENT TURNOVERS

By Titans—vs. N.Y. Jets (4 interceptions, 1 fumble), 12/17/12 (W)

By Opponents—at Houston (4 interceptions, 1 fumble), 10/1/17 (L)

FORCED FOUR OR MORE OPPONENT TURNOVERS

By Titans—vs. Tampa Bay (2 interceptions, 2 fumbles), 10/27/19 (W)

By Opponents—at Pittsburgh (4 interceptions), 11/16/17 (L)

SPECIAL TEAMS

KICKOFF RETURNED FOR TOUCHDOWN

By Titans—Darius Jennings (94 yards) at Miami, 9/9/18 (L)

By Opponents—Jakeem Grant (102 yards) at Miami, 9/9/18 (L)

OPENING KICKOFF RETURNED FOR TOUCHDOWN

By Titans—Derrick Mason (101 yards) at Cincinnati, 11/18/01 (W)

By Opponents—Josh Huff (107 yards) at Philadelphia, 11/23/14 (L)

PUNT RETURNED FOR TOUCHDOWN

By Titans—Darius Reynaud (twice—69 yards and 81 yards) vs. Jacksonville, 12/30/12 (W)

By Opponents—Jakeem Grant (74 yards) at Miami, 10/9/16 (W)

FIELD GOAL BLOCKED

By Titans—(two) Austin Johnson and Dane Cruikshank at Indianapolis (Adam Vinatieri), 12/1/19 (W)

By Opponents—Justin Reid, vs. Houston (Stephen Gostkowski), 10/18/20 (W)

FIELD GOAL BLOCKED, RETURNED FOR TD

By Titans—Tye Smith (63 yards) at Indianapolis (Adam Vinatieri's FG blocked by Dane Cruikshank), 12/1/19 (W)

By Opponents—Rob Morris (68 yards) at Indianapolis (Gary Anderson's FG blocked by Montae Reagor), 12/5/04 (L)

PUNT BLOCKED

By Titans—Tim Shaw vs. Pittsburgh (Drew Butler), 10/11/12 (W)

By Opponents—Kevin Pierre-Louis vs. New York Jets (Brett Kern), 12/2/18 (W)

PUNT BLOCKED AND RETURNED FOR TD

By Titans—Jason McCourty vs. Indianapolis (Pat McAfee's punt blocked by Patrick Bailey and recovered in end zone by McCourty), 10/30/11

By Opponents—Mike Harris (19 yards) vs. Jacksonville (Brett Kern's punt blocked by Mike Harris), 12/30/12 (W)

FIVE FIELD GOALS

By Titans—Stephen Gostkowski (6) at Minnesota, 9/27/20 (W)

By Opponents—Jason Myers (5), vs. New York Jets, 12/2/18 (W)

FOUR FIELD GOALS

By Titans—Stephen Gostkowski (6) at Minnesota, 9/27/20 (W)

By Opponents—Harrison Butker, vs. Kansas City, 11/10/19 (W)

THREE FIELD GOALS

By Titans—Stephen Gostkowski (6) at Minnesota, 9/27/20 (W)

By Opponents—Harrison Butker (4), vs. Kansas City, 11/10/19 (W)

REGULAR SEASON: THE LAST TIME THE TENNESSEE TITANS ...

SUCCESSFUL ONSIDE KICK

By Titans—Rob Bironas kicks and Daimion Stafford recovers, vs. Arizona, 12/15/13 (L)

By Opponents—Connar Barth kicks and Adrian Amos recovers, at Chicago, 11/27/16 (W)

MISSED PAT

By Titans—Stephen Gostkowski vs. Jacksonville, 9/20/20 (W)

By Opponents—Ka'imi Fairbairn, vs. Houston, 10/18/20 (W)

TWO-POINT CONVERSIONS

TWO-POINT CONVERSION MADE

By Titans—Nick Westbrook-Ikhine (pass from Ryan Tannehill) vs. Houston, 10/18/20 (W)

By Opponents—DJ Chark (pass from Nick Foles), vs. Jacksonville, 11/24/19 (W)

TWO-POINT CONVERSION FAILED

By Titans—at Cincinnati (pass failed), 11/1/20 (L)

By Opponents—vs. Houston (pass failed), 10/18/20 (W)

INDIVIDUAL OFFENSIVE PERFORMANCES

INDIVIDUAL WITH 200 SCRIMMAGE YARDS

By Titans—Derrick Henry (264 yards) vs. Houston, 10/18/20 (W)

By Opponents—Todd Gurley (276 yards), vs. Los Angeles Rams, 12/24/17 (L)

RUSHING TOUCHDOWN AND RECEIVING TOUCHDOWN

By Titans—Derrick Henry (1 rushing, 1 receiving) at Carolina, 11/3/19 (L)

By Opponents—Giovani Bernard (1 rushing, 1 receiving), at Cincinnati, 11/1/20 (L)

RUSHING TOUCHDOWN AND PASSING TOUCHDOWN

By Titans—Ryan Tannehill (3 passing, 1 rushing) vs. Buffalo, 10/13/20 (W)

By Opponents—Deshaun Watson (2 passing, 1 rushing), at Houston, 11/26/18 (L)

INDIVIDUAL RUSHING

200 YARDS RUSHING

By Titans—Derrick Henry (212 yards) vs. Houston, 10/18/20 (W)

By Opponents—Le'Veon Bell (204 yards) vs. Pittsburgh, 11/17/14 (L)

150 YARDS RUSHING

By Titans—Derrick Henry (212 yards) vs. Houston, 10/18/20 (W)

By Opponents—Dalvin Cook (181 yards), at Minnesota, 9/27/20 (W)

100 YARDS RUSHING

By Titans—Derrick Henry (112 yards) at Cincinnati, 11/1/20 (L)

By Opponents—Dalvin Cook (181 yards), at Minnesota, 9/27/20 (W)

CONSECUTIVE 100-YARD RUSHING GAMES

By Titans— Derrick Henry (2) at Houston (211 yards), 12/29/19 (W); at Denver (116), 9/14/20 (W)

30 OR MORE CARRIES

By Titans—Derrick Henry (31 att) at Denver, 9/14/20 (W)

By Opponents—Melvin Gordon (32 carries) at San Diego, 11/6/16 (L)

RUSHING PLAY OF 80 OR MORE YARDS

By Titans—Derrick Henry (94 yards) vs. Houston, 10/18/20 (W)

By Opponents—Lamar Miller (97 yards), at Houston, 11/26/18 (L)

RUSHING PLAY OF 50 OR MORE YARDS

By Titans—Derrick Henry (94 yards) vs. Houston, 10/18/20 (W)

By Opponents—Christian McCaffrey (58 yards), at Carolina, 11/3/19 (L)

THREE TOUCHDOWNS RUSHING

By Titans—Derrick Henry (3) at Houston, 12/29/19 (W)

By Opponents—Corey Dillon (4) at Cincinnati, 12/4/97 (L)

TWO TOUCHDOWNS RUSHING

By Titans—Derrick Henry (2) vs. Houston, 10/18/20 (W)

By Opponents—Alvin Kamara (2), vs. New Orleans, 12/22/19 (L)

INDIVIDUAL PASSING

400 YARDS PASSING

By Titans—Ryan Fitzpatrick (402 yards) vs. Arizona, 12/15/13 (L)

By Opponents—Patrick Mahomes (446 yards), vs. Kansas City, 11/10/19 (W)

300 YARDS PASSING

By Titans—Ryan Tannehill (366 yards) vs. Houston, 10/18/20 (W)

By Opponents—Deshaun Watson (335 yards), vs. Houston, 10/18/20 (W)

CONSECUTIVE 300-YARD PASSING GAMES

By Titans—Matt Hasselbeck vs. Baltimore (358 yards), 9/18/11 (W), vs. Denver (311 yards), 9/25/11 (W)

FIVE TOUCHDOWN PASSES

By Titans—Steve McNair vs. Jacksonville, 12/26/99 (W)

By Opponents—Blake Bortles vs. Jacksonville, 12/6/15 (W)

FOUR TOUCHDOWN PASSES

By Titans—Ryan Tannehill vs. Houston, 10/18/20 (W)

By Opponents—Deshaun Watson, vs. Houston, 10/18/20 (W)

50 OR MORE PASS ATTEMPTS

By Titans—Zach Mettenberger (51 att) vs. Houston, 12/27/15 (L)

By Opponents—Patrick Mahomes (50 att), vs. Kansas City, 11/10/19 (W)

40 OR MORE PASS ATTEMPTS

By Titans—Ryan Tannehill (41 att) vs. Houston, 10/18/20 (W)

By Opponents—Ben Roethlisberger (49 att), vs. Pittsburgh, 10/25/20 (L)

30 OR MORE COMPLETIONS

By Titans—Ryan Tannehill (30 comp) vs. Houston, 10/18/20 (W)

By Opponents—Ben Roethlisberger (32 comp), vs. Pittsburgh, 10/25/20 (L)

NO SACKS ALLOWED

By Titans—vs. Buffalo, 10/13/20 (W)

By Opponents—at Cincinnati, 11/1/20 (L)

COMPLETION OF 80 OR MORE YARDS

By Titans—Ryan Tannehill (91 yards) at Oakland, 12/8/19 (W)

By Opponents—Jared Goff (80 yards), vs. Los Angeles Rams, 12/24/17 (L)

COMPLETION OF 50 OR MORE YARDS

By Titans—Ryan Tannehill (73 yards) vs. Pittsburgh, 10/25/20 (L)

By Opponents—Deshaun Watson (53 yards), vs. Houston, 10/18/20 (W)

INDIVIDUAL RECEIVING

200 YARDS RECEIVING

By Titans—Kenny Britt (225 yards) vs. Philadelphia, 10/24/10 (W)

By Opponents—DeAndre Hopkins (238 yards) at Houston, 11/30/14 (L)

150 YARDS RECEIVING

By Titans—A.J. Brown (153 yards) vs. Pittsburgh, 10/25/20 (L)

By Opponents—Justin Jefferson (175 yards), at Minnesota, 9/27/20 (W)

100 YARDS RECEIVING

By Titans—Corey Davis (128 yards) at Cincinnati, 11/1/20 (L)

By Opponents—Will Fuller (123 yards), vs. Houston, 10/18/20 (W)

CONSECUTIVE 100-YARD RECEIVING GAMES

By Titans—A.J. Brown at Oakland (153 yards), 12/8/19 (W), vs. Houston (114 yards), 12/15/19 (L)

10 OR MORE RECEPTIONS

By Titans—Delanie Walker (10 rec.) vs. Dallas, 9/14/14 (L)

By Opponents—Stefon Diggs (10 rec.), vs. Buffalo, 10/13/20 (W)

RECEPTION OF 80 OR MORE YARDS

By Titans—A.J. Brown (91 yards) at Oakland, 12/8/19 (W)

By Opponents—Todd Gurley (80 yards), vs. Los Angeles Rams, 12/24/17 (L)

GAME PREVIEW

TEAM NOTES

PLAYER NOTES

ROSTERS



RECEPTION OF 50 OR MORE YARDS

By Titans—A.J. Brown (73 yards) vs. Pittsburgh, 10/25/20 (L)

By Opponents—Will Fuller (53 yards), vs. Houston, 10/18/20 (W)

THREE TOUCHDOWN RECEPTIONS

By Titans—Kenny Britt vs. Philadelphia, 10/24/10 (W)

By Opponents—Antonio Brown at Pittsburgh, 11/16/17 (L)

TWO TOUCHDOWN RECEPTIONS

By Titans—A.J. Brown vs. Houston, 10/18/20 (W)

By Opponents—Diontae Johnson, vs Pittsburgh, 10/25/20 (L)

COMBINED OFFENSIVE PERFORMANCES BY TEAMMATES

100-YARD RUSHER AND 100-YARD RECEIVER IN A GAME

By Titans—Derrick Henry (112 rush.) and Corey Davis (128 rec.) at Cincinnati, 11/1/20 (L)

By Opponents—Dalvin Cook (181 rush.) and Justin Jefferson (175 rec.) at Minnesota, 9/27/20 (W)

By One Player (Opponent)—Todd Gurley (118 rush. and 158 receiving), vs. Los Angeles Rams, 12/24/17 (L)

100-YARD RUSHER, 100-YARD RECEIVER AND 300-YARD PASSER IN A GAME

By Titans—Derrick Henry (212 rush.), Anthony Firkser (113 rec.) and Ryan Tannehill (366 pass.) vs. Houston, 10/18/20 (W)

By Opponents—Todd Gurley (118 rush. and 158 rec.) and Jared Goff (301 pass.), vs. Los Angeles Rams, 12/24/17 (L)

300-YARD PASSER AND 100-YARD RECEIVER IN A GAME

By Titans— Ryan Tannehill (366 pass.) and Anthony Firkser (113 rec.) vs. Houston, 10/18/20 (W)

By Opponents—Deshaun Watson (335 pass.), Will Fuller (123 rec.), vs. Houston, 10/18/20 (W)

100-YARD RUSHER AND 300-YARD PASSER IN A GAME

By Titans—Derrick Henry (212 rush.) and Ryan Tannehill (366 pass.) vs. Houston, 10/18/20 (W)

By Opponents— Gardner Minshew II (339 pass.) and James Robinson (102 rush.), vs. Jacksonville, 9/20/20 (W)

TWO 100-YARD RUSHERS IN A GAME

By Titans—Chris Johnson (125 yards) and LenDale White (106 yards) at Detroit, 11/27/08 (W)

By Opponents—Arian Foster (115 yards) and Ben Tate (104 yards) vs. Houston, 10/23/11 (L)

TWO 100-YARD RECEIVERS IN A GAME

By Titans—Justin Hunter (109 yards) and Kendall Wright (103 yards) at Oakland, 11/24/13 (W)

By Opponents—Zach Ertz (112 rec.) and Alshon Jeffery (105 rec.), vs. Philadelphia, 9/30/18 (W)

INDIVIDUAL DEFENSE

INTERCEPTION RETURNED FOR TOUCHDOWN

By Titans—Malcolm Butler (38 yards) at Cleveland, 9/8/19 (W)

By Opponents—Trumaine Johnson (31 yards), vs. New York Jets, 12/2/18 (W)

FUMBLE RETURNED FOR TOUCHDOWN

By Titans—Jayon Brown (46 yards) at Oakland, 12/8/19 (W)

By Opponents—Yannick Ngakoue (67 yards) vs. Jacksonville, 12/31/17 (W)

SAFETY SCORED

By Titans—Browns quarterback Baker Mayfield sacked in end zone by Cameron Wake, at Cleveland, 9/8/19 (W)

By Opponents—Cameron Batson tackled in end zone vs. Jacksonville, 12/6/18 (W)

THREE INTERCEPTIONS

By Titans—Kevin Byard (3) at Cleveland, 10/22/17 (W)

By Opponents—Glover Quin (3) at Houston, 11/28/10 (L)

TWO INTERCEPTIONS

By Titans—Malcolm Butler (2) vs. Buffalo, 10/13/20 (W)

By Opponents—Reshad Jones at Miami, 9/9/18 (L)

THREE SACKS

By Titans—Jason Jones (3.5) vs. Pittsburgh, 12/21/08 (W)

By Opponents—Jordan Phillips, vs. Buffalo, 10/6/19 (L)

POSTSEASON: THE LAST TIME THE TENNESSEE TITANS ...

GAMES WON (PLAYOFFS)

WON BY SCORING IN THE LAST TWO MINUTES OF REGULATION

By Titans—Gary Anderson 46-yard field goal with 0:29 remaining, at Baltimore, 1/3/04 (W)

By Opponents—Matt Stover 43-yard field goal with 0:53 remaining, vs. Baltimore, 1/10/09 (L)

WON OVERTIME GAME

By Titans—Tennessee 34, vs. Pittsburgh 31, 1/11/03 (W)

By Opponents—at Buffalo 41, Houston 38, 1/3/93 (L)

WON BY 20 OR MORE POINTS

By Titans/Oilers—Never Happened

By Opponents—at New England 35, Tennessee 14, 1/13/18 (L)

WON BY SHUTOUT

By Titans/Oilers—Never Happened

By Opponents—Never Happened

TEAM SCORING (PLAYOFFS)

SCORED 50 POINTS

By Titans/Oilers—Never Happened

By Opponents—at Oakland 56, Houston 7, 12/21/69 (L)

SCORED 40 POINTS

By Titans/Oilers—Never Happened

By Opponents—at Oakland 41, Tennessee 24, 1/19/03 (L)

SCORED 20 POINTS IN A QUARTER

By Titans—Never in Titans era (since 1999)

By Oilers—21 points in second quarter, at Buffalo, 1/3/93 (L)

By Opponents—21 points in second quarter, at New England, 1/13/18 (L)

SCORED 30 POINTS IN A HALF

By Titans/Oilers—Never Happened

By Opponents—35 points in second half, at Buffalo, 1/3/93 (L)

SCORED TOUCHDOWNS ON OFFENSE, DEFENSE AND SPECIAL TEAMS

By Titans/Oilers—Never Happened

By Opponents—Never Happened

SCORED A TOUCHDOWN ON FIRST OFFENSIVE POSSESSION

By Titans—Anthony Firkser 12-yard pass from Ryan Tannehill, at New England, 1/4/20 (W)

By Opponents—Bethel Johnson 41-yard pass from Tom Brady, at New England, 1/10/04 (L)

TEAM YARDAGE TOTALS (PLAYOFFS)

500 TOTAL NET YARDS

By Titans/Oilers—Never Happened

By Opponents—at Baltimore (530 yards), 1/11/20 (W)

400 TOTAL NET YARDS

By Titans—vs. Pittsburgh (430 yards), 1/11/03

By Opponents—at Kansas City (404 yards), 1/19/20 (L)

POSTSEASON: THE LAST TIME THE TENNESSEE TITANS ...

TEAM DEFENSE (PLAYOFFS)

HELD OPPONENT WITHOUT A TOUCHDOWN

By Titans—Never in Titans era (since 1999) **By Oilers**—Houston 10, at San Diego 3,

By Oilers—Houston 10, at San Diego 3, 12/24/61 (W)

By Opponents—at San Diego 17, Tennessee 6, 1/6/08 (L)

HELD OPPONENT TO 200 OR FEWER NET YARDS OF OFFENSE

By Titans—vs. Baltimore (134 net yards), 1/7/01 (L)

By Opponents—vs. Buffalo (194 net yards), 1/8/00 (W)

HELD OPPONENT TO 50 OR FEWER YARDS RUSHING

By Titans—vs. Baltimore (50 yards), 1/10/09 (L) By Opponents—vs. Kansas City (39 yards), 1/16/94 (L)

HELD OPPONENT TO 100 OR FEWER NET YARDS PASSING

By Titans—vs. Buffalo (97 net yards), 1/8/00 (W)

By Opponents—at Baltimore (83 net yards), 1/11/20 (W)

SEVEN OR MORE SACKS BY TEAM

By Titans/Oilers—Never Happened

By Opponents—at New England (8 sacks), 1/13/18 (L)

SPECIAL TEAMS (PLAYOFFS)

KICKOFF RETURNED FOR TOUCHDOWN

By Titans—Derrick Mason (80 yards) at Jacksonville, 1/23/00 (W)

By Opponents—Never Happened

RETURNED OPENING KICKOFF FOR TOUCHDOWN

By Titans/Oilers—Never Happened

By Opponents—Never Happened

PUNT RETURNED FOR TOUCHDOWN

By Titans/Oilers—Never Happened

By Opponents—Never Happened

FIELD GOAL BLOCKED

By Titans/Oilers—Never Happened

By Opponents—Richard Seymour at New England (Gary Anderson), 1/10/04 (L)

FIELD GOAL BLOCKED, RETURNED FOR TD

By Titans/Oilers—Never Happened

By Opponents—Anthony Mitchell (90 yards) vs. Baltimore (Al Del Greco's FG blocked by Keith Washington), 1/7/01 (L)

PUNT BLOCKED

By Titans—Chris Coleman vs. Baltimore (Kyle Richardson, twice), 1/7/01 (L)

By Opponents—Jerry Olsavsky vs. Pittsburgh (Greg Montgomery), 12/31/89 (L)

PUNT BLOCKED AND RETURNED FOR TD

By Titans/Oilers—Never Happened

By Opponents—Never Happened

FIVE FIELD GOALS

By Titans/Oilers—Never Happened

By Opponents—Never Happened

FOUR FIELD GOALS

By Titans—Al Del Greco at Indianapolis, 1/16/00 (W)

By Opponents—Gary Anderson (OT) vs. Pittsburgh, 12/31/89 (L)

THREE FIELD GOALS

By Titans—Al Del Greco (4) at Indianapolis, 1/16/00 (W)

By Opponents—Jeff Reed vs. Pittsburgh, 1/11/03 (W)

MISSED PAT (KICK)

By Titans/Oilers—Never Happened

By Opponents—David Treadwell (Wide Left) at Denver, 1/4/92 (L)

TWO-POINT CONVERSIONS (PLAYOFFS)

TWO-POINT CONVERSION MADE

By Titans/Oilers—Never Happened

By Opponents—Plaxico Burress (pass from Hines Ward) vs. Pittsburgh, 1/11/03 (W)

TWO-POINT CONVERSION FAILED

By Titans—at New England (run failed), 1/4/20 (W)

By Opponents—at Baltimore (pass failed), 1/11/20 (W)

INDIVIDUAL OFFENSIVE PERFORMANCES (PLAYOFFS)

INDIVIDUAL WITH 200 SCRIMMAGE YARDS

By Titans—Derrick Henry (202 yards) at Baltimore, 1/11/20 (W)

By Opponents—Never Happened

RUSHING TOUCHDOWN AND RECEIVING TOUCHDOWN

By Titans—Never in Titans era (since 1999)

By Oilers—Allen Pinkett at Cleveland, 12/24/88 (W)

By Opponents—James White at New England, 1/13/18 (L)

RUSHING TOUCHDOWN AND PASSING TOUCHDOWN

By Titans—Ryan Tannehill at Baltimore, 1/11/20 (W)

By Opponents—Patrick Mahomes at Kansas City, 1/19/20 (L)

INDIVIDUAL RUSHING (PLAYOFFS)

GAME PREVIEW

TEAM NOTES

PLAYER NOTES

200 YARDS RUSHING

By Titans/Oilers—Never Happened

By Opponents—Never Happened

150 YARDS RUSHING

By Titans—Derrick Henry (195 yards) at Baltimore, 1/11/20 (W)

By Opponents—Paul Lowe (165 yards) vs. Los Angeles Chargers, 1/1/61 (W)

100 YARDS RUSHING

By Titans—Derrick Henry (195 yards) at Baltimore, 1/11/20 (W)

By Opponents—Fred Taylor (110 yards) at Jacksonville, 1/23/00 (W)

CONSECUTIVE 100-YARD RUSHING GAMES

By Titans—Derrick Henry at New England (182 yards), 1/4/20 (W), at Baltimore (195 yards), 1/11/20 (W)

30 OR MORE CARRIES

By Titans—Derrick Henry (30) at Baltimore, 1/11/20 (W)

By Opponents—Never Happened

RUSHING PLAY OF 80 OR MORE YARDS

By Titans/Oilers—Never Happened

By Opponents—Never Happened

RUSHING PLAY OF 50 OR MORE YARDS

By Titans—Derrick Henry (66 yards) at Baltimore, 1/11/20 (W)

By Opponents—Never Happened

THREE TOUCHDOWNS RUSHING

By Titans/Oilers—Never Happened

By Opponents—Never Happened

TWO TOUCHDOWNS RUSHING

By Titans—Steve McNair at Oakland, 1/19/03 (L)

By Opponents—Antowain Smith vs. Buffalo, 1/8/00 (W)

INDIVIDUAL PASSING (PLAYOFFS)

400 YARDS PASSING

By Titans/Oilers—Never Happened

By Opponents—Kurt Warner (414 yards) vs. St. Louis, 1/30/00 (L)

300 YARDS PASSING

By Titans—Steve McNair (338 yards) vs. Pittsburgh, 1/11/03 (W)

By Opponents—Lamar Jackson (365 yards), at Baltimore, 1/11/20 (W)

CONSECUTIVE 300-YARD PASSING GAMES Playoffs:

By Titans/Oilers—Never Happened

POSTSEASON: THE LAST TIME THE TENNESSEE TITANS ...

Week 9: Titans vs. Bears

FIVE TOUCHDOWN PASSES

By Titans/Oilers—Never Happened

By Opponents-Daryle Lamonica (6) at Oakland, 12/21/69 (L)

FOUR TOUCHDOWN PASSES

By Titans—Never in Titans era (since 1999)

By Oilers—Warren Moon at Buffalo. 1/3/93 (L)

By Opponents—Frank Reich at Buffalo. 1/3/93

50 OR MORE PASS ATTEMPTS

By Titans—Never in Titans era (since 1999)

By Oilers-Warren Moon (50 att) at Buffalo,

By Opponents-Lamar Jackson (59 att), at Baltimore, 1/11/20 (W)

40 OR MORE PASS ATTEMPTS

By Titans—Kerry Collins (42 att) vs. Baltimore, 1/10/09 (L)

By Opponents-Lamar Jackson (59 att), at Baltimore, 1/11/20 (W)

30 OR MORE COMPLETIONS

By Titans—Never in Titans era (since 1999)

By Oilers— Warren Moon (32 comp) vs. Kansas City, 1/16/94 (L)

By Opponents-Lamar Jackson (31 comp), at Baltimore, 1/11/20 (W)

NO SACKS ALLOWED

By Titans—at Baltimore, 1/3/04 (W)

By Opponents—at New England, 1/4/20 (W)

COMPLETION OF 80 OR MORE YARDS

By Titans/Oilers—Never Happened

By Opponents—Never Happened

COMPLETION OF 50 OR MORE YARDS

By Titans—Never in Titans era (since 1999)

By Oilers- Dan Pastorini (71 yards) at New England, 12/31/78 (L)

By Opponents-Patrick Mahomes (60 yards), at Kansas City, 1/19/20 (L)

INDIVIDUAL RECEIVING (PLAYOFFS)

200 YARDS RECEIVING

By Titans/Oilers—Never Happened

By Opponents—Never Happened

150 YARDS RECEIVING

By Titans/Oilers—Never Happened

By Opponents—Isaac Bruce (162 yards) vs. St. Louis, 1/30/00 (L)

100 YARDS RECEIVING

By Titans-Justin Gage (135 yards) vs. Baltimore, 1/10/09 (L)

By Opponents-Sammy Watkins (114 yards), at Kansas City, 1/19/20 (L)

CONSECUTIVE 100-YARD RECEIVING GAMES

By Titans—Never in Titans era (since 1999)

By Oilers—Ernest Givins at Denver (111 yards), 1/4/92 (L), at Buffalo (117 yards), 1/3/93 (L)

10 OR MORE RECEPTIONS

By Titans—Justin Gage (11 rec.) vs. Baltimore, 1/10/09 (L)

By Opponents-Danny Amendola (11 rec.) at New England, 1/13/18 (L)

RECEPTION OF 80 OR MORE YARDS

By Titans/Oilers—Never Happened

By Opponents—Never Happened

RECEPTION OF 50 OR MORE YARDS

By Titans—Never in Titans era (since 1999)

By Oilers- Ken Burrough (71 yards) at New England, 12/31/78 (L)

By Opponents-Sammy Watkins (60 yards), at Kansas City, 1/19/20 (L)

THREE TOUCHDOWN RECEPTIONS

By Titans/Oilers—Never Happened

By Opponents—Andre Reed at Buffalo, 1/3/93

TWO TOUCHDOWN RECEPTIONS

By Titans/Oilers—Corey Davis at New England, 1/13/18 (L)

By Opponents-Tyreek Hill, at Kansas City, 1/19/20 (L)

COMBINED OFFENSIVE PERFORMANCES BY **TEAMMATES (PLAYOFFS)**

100-YARD RUSHER AND 100-YARD RECEIVER **IN A GAME**

By Titans/Oilers—Never Happened

By Opponents—Lamar Jackson (143 rush.) and Marquis Brown (126 rec.), at Baltimore, 1/11/20 (W)

100-YARD RUSHER, 100-YARD RECEIVER AND 300-YARD PASSER IN A GAME

By Titans/Oilers—Never Happened

By Opponents-Lamar Jackson (143 rush.), Lamar Jackson (365 pass.) and Marquis Brown (126 rec.), at Baltimore, 1/11/20 (W)

300-YARD PASSER AND 100-YARD RECEIVER IN A GAME

By Titans—Steve McNair (338 pass.) and Frank Wycheck (123 rec.) vs. Pittsburgh, 1/11/03 (W)

By Opponents—Lamar Jackson (365 pass.) and Marquis Brown (126 rec.), at Baltimore, 1/11/20 (W)

100-YARD RUSHER AND 300-YARD PASSER IN A GAME

By Titans/Oilers—Never Happened

By Opponents—Lamar Jackson (143 rush. and 365 pass.), at Baltimore, 1/11/20 (W)

TWO 100-YARD RUSHERS IN A GAME

By Titans/Oilers—Never Happened

By Opponents—Hewritt Dixon (144 yards) and Pete Banaszak (116 yards) at Oakland, 12/31/67

TWO 100-YARD RECEIVERS IN A GAME

By Titans—Never in Titans era (since 1999)

By Oilers-Mike Barber (112 yards) and Ken Burrough (103 yards) at Miami, 12/24/78 (W)

By Opponents—Chris Chambers (121 yards) and Vincent Jackson (114 yards) at San Diego, 1/6/08 (L)

INDIVIDUAL DEFENSE (PLAYOFFS)

INTERCEPTION RETURNED FOR TOUCHDOWN

By Titans-Logan Ryan (9 yards) at New England, 1/4/20 (W)

By Opponents-Will Demps (56 yards), at Baltimore, 1/3/04 (W)

FUMBLE RETURNED FOR TOUCHDOWN

By Titans/Oilers—Never Happened

By Opponents—Never Happened

SAFETY SCORED

By Titans—Josh Evans and Jason Fisk (sacked Mark Brunell), at Jacksonville, 1/23/00 (W)

By Opponents- Dan Pastorini ran out of the End Zone, at Miami, 12/24/78 (W)

THREE INTERCEPTIONS

By Titans—Never in Titans era (since 1999)

By Oilers-Vernon Perry (4*) at San Diego, 12/29/79 (W)

By Opponents—Never Happened

TWO INTERCEPTIONS

By Titans—Never in Titans era (since 1999)

By Oilers-Bubba McDowell vs. N.Y. Jets, 12/29/91 (W)

By Opponents—Johnny Robinson vs. Dallas Texans, 12/23/62 (L)

THREE SACKS

By Titans—Never in Titans era (since 1999)

By Oilers-Andy Dorris vs. Denver, 12/23/79 (W)

By Opponents-Willie McGinest at New England, 1/10/04 (L)



LAST TIME IN A SEASON THE TITANS ...

TEAM OFFENSE

Ranked 1st in Overall Offense — 1990

Ranked 1st in Rushing Offense — 1967 (AFL)

Ranked 1st in Passing Offense — 1992

TEAM DEFENSE

Ranked 1st in Overall Defense — 2000 Ranked 1st in Rushing Defense — 2003

Ranked 1st in Passing Defense — 2000

GAMES WON (REGULAR SEASON)

10 Wins — 2008 (13-3)

11 Wins — 2008 (13-3)

12 Wins — 2008 (13-3) **13 Wins** — 2008 (13-3)

ADVANCED IN PLAYOFFS

Wild Card Round — 2019

Divisional Round — 2019

Conference Championship — 2019

Super Bowl — 1999

RUSHING

1,000 Yards — **Derrick Henry** (1,540), 2019

1,500 Yards — Derrick Henry (1,540), 2019

2,000 Yards — Chris Johnson (2,006), 2009

300 Attempts — Derrick Henry (303), 2019

400 Attempts — Eddie George (403), 2000

10 Touchdowns — Derrick Henry (16), 2019

15 Touchdowns — Derrick Henry (16), 2019

PASSING

3,000 Yards — Marcus Mariota (3,232), 2017

3,500 Yards — Matt Hasselbeck (3,571), 2011

4,000 Yards — Warren Moon (4,690), 1991

400 Attempts — Marcus Mariota (453), 2017

500 Attempts — Matt Hasselbeck (518), 2011

600 Attempts — Warren Moon (655), 1991

20 Touchdowns — Ryan Tannehill (22), 2019 30 Touchdowns — Warren Moon (33), 1990

90.0 Passer Rating — Ryan Tannehill (117.5), 2019

100.0 Passer Rating — Ryan Tannehill (117.5), 2019

RECEIVING

80 Receptions — Delanie Walker (94), 2015

90 Receptions — Delanie Walker (94), 2015

100 Receptions — Haywood Jeffires (100), 1991

1,000 Yards — **A.J. Brown** (1,051), 2019

1,500 Yards — Charlie Hennigan (1,546), 1964

10 Touchdowns — Drew Bennett (11), 2004

15 Touchdowns — Bill Groman (17), 1961

SCORING

100 Points — Derrick Henry (108), 2019

110 Points — Ryan Succop (136), 2017

120 Points — Ryan Succop (136), 2017

130 Points — Ryan Succop (136), 2017

30 Field Goals — Ryan Succop (35), 2017

35 Field Goals — Ryan Succop (35), 2017

10 Touchdowns — Derrick Henry (18), 2019

15 Touchdowns — Derrick Henry (18), 2019

DEFENSE

7 Interceptions — Kevin Byard (8), 2017

8 Interceptions — Kevin Byard (8), 2017

9 Interceptions — Mike Reinfeldt (12), 1979

10 Interceptions — Mike Reinfeldt (12), 1979

10 Sacks — Brian Orakpo (10.5), 2016

12 Sacks — Jason Babin (12.5), 2010 **14 Sacks** — Jevon Kearse (14.5), 1999

150 Tackles — Wesley Woodyard (172), 2017

175 Tackles — Keith Bulluck (180), 2002

200 Tackles — Gregg Bingham (212), 1980

TITANS RECORDS AT A GLANCE

Team record holders in major statistical categories

SCORING

Week 9: Titans vs. Bears

Points (Game) — 30 by Billy Cannon (5 TDs) at N.Y. Titans, 12/10/61 Points (Season) — 136 by Al Del Greco, 1998; by Ryan Succop, 2017

Points (Career) — 1,060 by Al Del Greco, 1991-00

Touchdowns (Game) — 5 by Billy Cannon at N.Y. Titans, 12/10/61

Touchdowns (Season) — 19 by Earl Campbell, 1979

Touchdowns (Career) — 74 by Eddie George, 1996-03

Field Goals (Game) — 8 by Rob Bironas at Hou., 10/21/07

Field Goals (Season) — 36 by Al Del Greco, 1998

Field Goals (Career) — 246 by Al Del Greco, 1991-00

RUSHING

Rushing Yards (Game) — 238 by Derrick Henry vs. Jax, 12/6/18

Rushing Yards (Season) — 2,006 by Chris Johnson, 2009

Rushing Yards (Career) — 10,009 by Eddie George, 1996-03

Rushing Touchdowns (Game) — 4 by Earl Campbell vs. Mia., 11/20/78;

Lorenzo White vs. Cle., 12/9/90; Derrick Henry vs. Jax, 12/6/18

Rushing Touchdowns (Season) — 19 by Earl Campbell, 1979 Rushing Touchdowns (Career) — 73 by Earl Campbell, 1978-84

PASSING

Passing Yards (Game) — 527 by Warren Moon at K.C., 12/16/90

Passing Yards (Season) — 4,690 by Warren Moon, 1991

Passing Yards (Career) — 33,685 by Warren Moon, 1984-93

Passing Touchdowns (Game) — 7 by George Blanda vs. N.Y. Titans,

11/19/61

Passing Touchdowns (Season) — 36 by George Blanda, 1961

Passing Touchdowns (Career) — 196 by Warren Moon, 1984-93

Passer Rating (Game) — 158.3 by Chris Chandler at Cin., 9/24/95

Passer Rating (Season) — 117.5 by Ryan Tannehill, 2019

Passer Rating (Career) — 90.5 by Marcus Mariota, 2015-19

RECEIVING

Receptions (Game) — 13 (three times, last by Drew Bennett at Oak., (12/19/04)

Receptions (Season) — 101 by Charlie Hennigan, 1964

Receptions (Career) — 542 by Ernest Givins, 1986-94

Receiving Yards (Game) — 272 by Charlie Hennigan at Bos., 10/13/61

Receiving Yards (Season) — 1,746 by Charlie Hennigan, 1961

Receiving Yards (Career) — 7,935 by Ernest Givins, 1986-94

Receiving Touchdowns (Game) — 3 (17 times, last by Kenny Britt vs.

Phi., 10/24/10)

Receiving Touchdowns (Season) — 17 by Bill Groman, 1961

Receiving Touchdowns (Career) — 51 by Charlie Hennigan, 1960-66

PUNTING

Punts (Game) — 11 (twice by Rich Camarillo, last at Pit., 12/3/95)

Punts (Season) — 96 by Rich Camarillo, 1994

Punts (Career) — 861 by Craig Hentrich, 1998-09

PUNT RETURNS

Punt Return Yards (Game) — 160 by Darius Reynaud vs. Jax., 12/30/12 Punt Return Average (Season) — 15.4 by Billy Johnson, 1977

Punt Return Average (Career) — 13.2 by Billy Johnson, 1974-80

KICKOFF RETURNS

Kickoff Return Yards (Game) — 240 by Bobby Jancik at Oak.,

Kickoff Return Average (Season) — 31.7 by Darius Jennings, 2018 Kickoff Return Average (Career) — 26.5 by Bobby Jancik, 1962-67

INTERCEPTIONS

Interceptions (Game) — 3 (nine times, last by Kevin Byard at Cle., 10/22/17)

Interceptions (Season) — 12 by Freddy Glick, 1963; by Mike Reinfeldt, 1979

Interceptions (Career) — 45 by Jim Norton, 1960-68

SACKS

Sacks (Game) — 4 (five times, last by William Fuller vs. Pit., 11/28/93)

Sacks (Season) — 17 by Elvin Bethea, 1973

Sacks (Career) — 105 by Elvin Bethea, 1968-83

Page 100 of 108

TennesseeTitans.com/Media

Tennessee	litans.co	m/ivied	ııa					vveek 9	: Titans	vs. Be	ars								Page 100	01 108
			Т	ENN	ESS	EE T	ITAN	IS 2	020	PΔI	RTIC	ΡΔΤ	'ION	CH/	\RT					1
	0/4.4	0/20														4/2		Caaaan	Tatala	
Player	9/14 @Den	9/20 Jax	9/27 @Min	10/13 Buf	10/18 Hou	10/25 Pit	11/1 @Cin	11/8 Chi	11/12 Ind	11/22 @Bal	11/29 @Ind	12/6 Cle	@Jax	12/19-2 Det	@GB	1/3 @Hou	GP	Season GS	DNP	IA
Adams, Paul		Х	Х	Х	X	Х	PS			<u></u>			000				0	0	0	0
Bates, Daren		PS	PS	P	Р	Р	Р										4	0	0	0
Batson, Cameron		P	WR P	R/PSC P	P P	PS P	PS P										3 5	1 0	0	0 2
Beasley Jr., Vic Blasingame, Khari		IA FB	P	R/C	FB	P	P										6	2	0	0
Borders, Breon		X	PS	R/PSC		PS	 P										1	0	0	0
Brewer, Aaron		DNP	IA	Р	DNP	Р	DNP										3	0	3	1
Brinkley, Beau		Р	Р	Р	Р	Р	Р										7	0	0	0
Brown, A.J Brown, Jayon		IA ILB	IA ILB	P ILB	WR ILB	WR ILB	WR ILB										5 7	4 7	0	2
Butler, Malcolm		CB	CB	CB	CB	CB	CB										7	7	0	0
Byard, Kevin		FS	FS	FS	FS	FS	FS										7	7	0	0
Clowney, Jadeveo		OLB	OLB	OLB	OLB	OLB	OLB										7	7	0	0
Compton, Will		Р	Р	Р	IA	P	PS										5	0	0	1
Correa, Kamalei Crawford, Jack		P DE	P DE	IA DE	X P	X P	X P										7	3	0	<u>1</u> 0
Cruikshank, Dane		IR	IR	IR	IR	Р	ΙA										1	0	0	1
Davis II, Jamal		X	X	X	X	X	X										0	0	0	0
Davis, Corey		WR	WR	R/C	R/C	WR	WR										5	5	0	0
Davis, Nate		RG	RG	RG	RG	RG	RG										7	7	0	0
Dickerson, Matt Douglas, Jamil		P IA	IA P	P P	IA P	IA P	IA P										3 5	0	0	4 2
Dzubnar, Nick		P	P	P	P	P	Р										7	0	0	0
Evans, Darrynton		ΙA	P	Р	IR	iR	iR										2	0	0	2
Evans, Rashaan.		ILB	ILB	ILB	ILB	ILB	ILB										7	7	0	0
Firkser, Anthony		P	P	TE	P	Р	P P										7	1	0	0
Foreman, D'Onta . Fulton, Kristian		X P	X P	PS IA	PS CB	PS CB	IR										1 5	0 2	0	0 1
Gostkowski, Steph		Р	Р	P	P	P	P										7	0	0	0
Henry, Derrick		RB	RB	RB	RB	RB	RB										7	7	0	0
Hesse, Parker		X	X	X	X	PS	PS										0	0	0	0
Hollister, Cody		PS P	PS P	P P	PS P	PS P	PS P										7	0	0	0
Hooker, Amani Hudson, Tommy		PS	PS	-	P/SUS		-										0	0	0	0
Humphries, Adam		P	WR	R/C	P	P	P										6	1	0	0
Jackson, Adoree'		IR	IR	IR	IR	IR	IR										0	0	0	0
Jackson, Chris		Р	IA	СВ	IA	Р	DB										5	3	0	2
Jones, Ben Jones, DaQuan		C NT	C NT	C NT	C NT	C NT	C NT										7 7	7 7	0	0
Joseph, Johnathar		CB	CB	CB	CB	P	CB										′7	6	0	0
Kalu, Joshua		Р	P	P	P	ΙA	P										6	0	0	1
Kelly, Dennis		RT	RT	RT	RT	RT	RT										7	7	0	0
Kemp, Brandon		PS P	PS P	PS P	PS P	PS P	PS P										0 7	0	0	0
Kern, Brett Landry III, Harold		OLB	OLB	OLB	OLB	OLB	OLB										′7	7	0	0
Lewan, Taylor		LT	LT	LT	LT	IR	IR										5	5	0	0
Long Jr., David	P	Р	Р	Р	Р	IA	Р										6	0	0	1
Mabin, Greg		X	PS	PS	PS	X	X										0	0	0	0
Mack, Isaiah McCann, Tucker		IA PS	P PS	P PS	P PS	P PS	P PS										6	0 0	0	1 0
McKinney, Anthony		R/0	R/0	R/O	R/O	R/0	R/O										0	0	0	0
McNichols, Jeremy		P	Р	Р	P	Р	Р										7	0	0	0
Milton, Chris		Р	Р	Р	Р	Р	Р										7	0	0	0
Munyer, Daniel		Р	Р	IA	IA	IA	IA										3	0	0	4
Murchison, Larrell Nelson, Picasso		P PS	P X	P X	P X	P X	P X						_				6	0	0	0
Orr, Kareem		PS	PS	P	P	PS	P										3	0	0	0
Overton, Matt	X	X	X	PS	PS	PS	PS										0	0	0	0
Perry, Senorise		P	IR	IR	IR	IR	IR										2	0	0	0
Pruitt, MyCole Quessenberry, Day		P PS	P PS	R/C P	R/C PS	TE P	TE P										5 3	<u>3</u> 0	0	0
Ray, Wyatt		PS	PS	PS	PS	PS	PS										0	0	0	0
Raymond, Kalif		WR	P	WR	P	P	P										7	2	0	0
Roberson, Derick		IA	IA	IA	Р	IA	IA										1	0	0	6
Rogers, Chester		X	PS	PS	PS	PS	PS										0	0	0	0
Saffold III, Rodger. Sambrailo, Ty		LG P	LG P	LG P	LG P	LG LT	LG LT										7 7	7 2	0	0
Siemian, Trevor		PS	PS	PS	PS	PS	PS										l ó	0	0	0
Simmons, Jeffery		DT	DT	R/C	DT	DT	DT										6	6	0	0
Skipper, Tuzar		PS	PS	PS	PS	PS	PS										0	0	0	0
Smith, Jonnu		TE	TE	TE	TE	TE	TE										7	7	0	0
Smith, Kobe Smith, Maurice		PS PS	X X	X PS	X PS	X X	X X										0	0 0	0	0
Smith, Tye		P	P	P	P	CB	ΙA										6	1	0	1
Swaim, Geoff		iA	İA	TE	Р	P	IA										3	1	0	4
Tannehill, Ryan	QB	QB	QB	QB	QB	QB	QB										7	7	0	0
Tart, Teair		PS	PS	PS	PS	PS	PS										0	0	0	0
Vaccaro, Kenny Westbrook-Ikhine,		SS P	SS P	SS P	SS WR	SS P	SS P										7 6	7 1	0	0 1
Wilson, Isaiah		R/C	R/C	R/C	IA	IA	IA										0	0	0	3
Woodside, Logan		DNP	DNP	DNP	DNP	DNP	DNP										0	0	7	0
<u> </u>																				

Starters indicated by position (QB, RB, MLB, etc.); P = played but did not start; DNP = active but did not play; IA = inactive for game; PS = practice squad; PS = practice squad injured; PS = practice squad/suspended; reserve; PS = practice squad/suspended; PS = practice squad/sus

TENNESSEE TITANS 2020 TRANSACTIONS

Week 9: Titans vs. Bears

	IENNESSEE IIIANS (ZUZU IK	ANSALIIUNS
January 20	Signed DE AMANI BLEDSOE, RB DALYN DAWKINS, LB NIGEL HARRIS, TE PARKER HESSE, C DANIEL MUNYER, CB KAREEM ORR, OL DAVID QUESSENBERRY, WR TREVION THOMPSON, RB SHAUN WILSON and QB		CB KAREEM ORR, T DAVID QUESSENBERRY, OLB WYATT RAY, NT KOBE SMITH, DT TEAIR TART, OLB D'ANDRE WALKER, WR NICK WESTBROOK-IKHINE and WR KRISTIAN WILKERSON
January 21	LOGAN WOODSIDE to future contracts Signed OLB JOSH SMITH to a future contract	September 6	Signed OLB JAMAL DAVIS II, TE TOMMY HUDSON, T BRANDON KEMP, K TUCKER McCANN, RB JEREMY McNICHOLS, CB KAREEM ORR, T DAVID
January 23	Signed CB KENNETH DURDEN to a future contract		QUESSENBERRY, OLB WYATT RAY, QB TREVOR SIEMIAN, NT KOBE
January 30	Hired ANTHONY MIDGET as secondary coach		SMITH, CB TYE SMITH, DT TEAIR TART and WR NICK WESTBROOK-IKHINE to the practice squad; placed DB DANE CRUIKSHANK on injured reserve; placed
February 3	Signed TE COLE HERDMAN to a future contract		T ISAIAH WILSON on reserve/COVID-19; signed free agents CB CHRIS MILTON
February 6	Hired JIM HASLETT as inside linebackers coach; elevated RYAN CROW to		and RB SENORISE PERRY
	assistant special teams coach, MATT EDWARDS to defensive assistant and SCOTT BOOKER to safeties coach	September 7	Waived WR CAMERON BATSON
February 24	Hired ZAK KUHR as defensive quality control	September 8	Signed free agent OLB JADEVEON CLOWNEY; signed DB CHRIS MILLER to the practice squad; waived OLB REGGIE GILBERT from reserve/injured with an
March 11	Terminated vested veteran CB CHRIS MILTON		injury settlement
March 12	Signed free agent CB CHRIS MILTON; terminated vested veterans RB DION LEWIS and OLB CAMERON WAKE	September 9	Signed WR CAMERON BATSON and LB MALIK JEFFERSON to the practice squad
March 13	Terminated vested veteran K RYAN SUCCOP; terminated vested veteran TE DELANIE WALKER with failed physical	September 13	Released LB MALIK JEFFERSON and DB CHRIS MILLER from the practice squad; signed LB DAREN BATES to the practice squad
March 16	Designated RB DERRICK HENRY as the Franchise Player	September 14	Placed CB ADOREE' JACKSON on injured reserve; signed CB TYE SMITH from
March 19	Traded DT JURRELL CASEY to the Denver Broncos for their 2020 seventh-round selection (237th overall)		the practice squad to the active roster; activated RB JEREMY McNICHOLS and WR NICK WESTBROOK-IKHINE from the practice squad to the active roster standard elevation
March 21 March 24	Signed unrestricted free agent T DENNIS KELLY Signed unrestricted free agent TE MYCOLE PRUITT	September 15	Waived WR CODY HOLLISTER; released OLB JAMAL DAVIS II from the practice squad; signed OLB TUZAR SKIPPER to the practice squad
March 25	Signed free agent T TY SAMBRAILO	September 16	Signed WR NICK WESTBROOK-IKHINE from the practice squad to the active
March 26	Signed unrestricted free agent LB NICK DZUBNAR		roster
March 31	Signed unrestricted free agent OLB VIC BEASLEY JR.	September 17	Signed WR CODY HOLLISTER, DB PICASSO NELSON and DB MAURICE
April 2	Signed RB DERRICK HENRY as the Franchise Player		SMITH to the practice squad
April 8	Signed unrestricted free agent DL JACK CRAWFORD	September 19	Activated WR CAMERON BATSON and RB JEREMY McNICHOLS from the practice squad to the active roster standard elevation
April 10	Signed unrestricted free agent OLB KAMALEI CORREA	September 21	Released DB PICASSO NELSON, DB MAURICE SMITH and NT KOBE SMITH
April 17	Signed free agent OL AVERY GENNESY	Doptombol 21	from the practice squad; signed CB BREON BORDERS, CB GREG MABIN and
April 21	Signed unrestricted free agent CB TYE SMITH		WR CHESTER ROGERS to the practice squad
April 23	Drafted T ISAIAH WILSON (first round, 29th overall)	September 23	Placed RB SENORISE PERRY on injured reserve; signed RB JEREMY
April 24	Drafted CB KRISTIAN FULTON (second round, 61st overall) and RB DARRYNTON EVANS (third round, 93rd overall)	Contombor 24	McNICHOLS from the practice squad to the active roster
April 25	Drafted DL LARRELL MURCHISON (fifth round, 174th overall) and QB COLE	September 24 September 26	Placed CB GREG MABIN on practice squad reserve/COVID-19 Activated WR CAMERON BATSON from the practice squad to the active roster
April 20	McDONALD (seventh round, 224th overall); traded a 2020 seventh-round pick	September 26	standard elevation
	(237th overall) to the Kansas City Chiefs for their 2021 sixth-round pick; drafted	September 29	Placed LS BEAU BRINKLEY and DL DaQUAN JONES on reserve/COVID-19;
A	DB CHRIS JACKSON (seventh round, 243rd overall)		placed TE TOMMY HUDSON on practice squad reserve/COVID-19; signed RB
April 29	Signed free agent G ZAC KERIN		D'ONTA FOREMAN and DB MAURICE SMITH to the practice squad
April 30	Signed free agent RB SENORISE PERRY	September 30	Placed OLB KAMALEI CORREA on reserve/COVID-19
May 1 May 6	Signed free agent DB IBRAHEIM CAMPBELL Signed free agent CB JOHNATHAN JOSEPH	October 1	Placed CB KRISTIAN FULTON on reserve/COVID-19
May 7	Signed the following undrafted free agents: C AARON BREWER, LB CALE	October 2	Placed WR ADAM HUMPHRIES on reserve/COVID-19; placed WR CAMERON BATSON on practice squad reserve/COVID-19
,	GARRETT, TE TOMMY HUDSON, LB KHAYLAN KEARSE-THOMAS, T	October 3	Placed DT JEFFERY SIMMONS on reserve/COVID-19
	BRANDON KEMP, WR MASON KINSEY, K TUCKER McCANN, T ANTHONY	October 5	Placed FB/RB KHARI BLASINGAME on reserve/COVID-19
	MCKINNEY, RB CAMERON SCARLETT, NT KOBE SMITH, DT TEAIR TART, WR NICK WESTBROOK-IKHINE, WR KRISTIAN WILKERSON and WR KYLE	October 7	Placed WR COREY DAVIS on reserve/COVID-19
May 27	WILLIAMS Signed fifth-round choice DL LARRELL MURCHISON and seventh-round choice	October 8	Placed TE MYCOLE PRUITT on reserve/COVID-19; placed CB BREON BORDERS on practice squad reserve/COVID-19; placed TE TOMMY HUDSON
	DB CHRIS JACKSON	Ostobor 40	on practice squad/suspended
June 22	Signed seventh-round choice QB COLE McDONALD	October 10	Activated T ISAIAH WILSON from reserve/COVID-19 with an exemption; restored CB GREG MABIN to the practice squad from practice squad reserve/COVID-19
July 22 July 26	Signed third-round choice RB DARRYNTON EVANS Terminated vested veteran G ZAC KERIN; waived DE AMANI BLEDSOE, LB	October 11	Activated LS BEAU BRINKLEY and DL DaQUAN JONES from reserve/ COVID-19
	NIGEL HARRIS, TE COLE HERDMAN and WR TREVION THOMPSON; waived RB SHAUN WILSON non-football injury	October 12	Signed LS MATT OVERTON to the practice squad
July 28	Signed second-round choice CB KRISTIAN FULTON; terminated vested veteran OLB JORDAN WILLIAMS; placed LB JAYON BROWN and WR COREY DAVIS	October 13	Activated OLB KAMALEI CORREA and CB KRISTIAN FULTON from reserve/ COVID-19; activated LB DAREN BATES, WR CODY HOLLISTER, CB KAREEM
	on physically unable to perform; placed OLB VIC BEASLEY JR. on reserve/did not report; placed T ANTHONY McKINNEY on reserve/voluntary opt-out; placed T ISAIAH WILSON on reserve/COVID-19	October 14	ORR and OL DAVID QUESSENBERRY from the practice squad to the active roster COVID-19 replacement Activated WR ADAM HUMPHRIES from reserve/COVID-19; restored WR
August 3	Signed first-round choice T ISAIAH WILSON; activated T ISAIAH WILSON off reserve/COVID-19; signed free agent G ZAC KERIN	October 14	CAMERON BATSON to the practice squad from practice squad reserve/
August 5	Moved LB JAYON BROWN from physically unable to perform to active roster	October 15	Activated DT JEFFERY SIMMONS from reserve/COVID-19; placed RB
August 7	Activated OLB VIC BEASLEY JR. from reserve/did not report; placed DL JACK		DARRYNTON EVANS on injured reserve; designated DB DANE CRUIKSHANK to return to practice; traded OLB KAMALEI CORREA and a 2021 seventh-round
· ·	CRAWFORD on reserve/COVID-19		draft choice to the Jacksonville Jaguars for their 2021 sixth-round draft choice
August 10	Placed OLB JOSH SMITH on reserve/COVID-19	October 16	Activated FB/RB KHARI BLASINGAME from reserve/COVID-19
August 11	Placed OLB VIC BEASLEY JR. on non-football injury; waived injured OLB REGGIE GILBERT	October 17	Activated LB DAREN BATES and WR CAMERON BATSON from the practice squad to the active roster COVID-19 replacement; activated CB KAREEM ORR
August 13	Signed free agent OLB WYATT RAY		from the practice squad to the active roster standard elevation
August 16	Signed free agent OLB JAMAL DAVIS II	October 19	Placed T TAYLOR LEWAN on injured reserve; activated WR COREY DAVIS from
August 17	Moved WR COREY DAVIS from physically unable to perform to active roster	October 20	reserve/COVID-19 Activated TE MYCOLE PRUITT from reserve/COVID-19; restored CB BREON
August 19	Waived RB DALYN DAWKINS, TE PARKER HESSE, QB COLE McDONALD and WR KYLE WILLIAMS; signed free agents WR KRISHAWN HOGAN, RB MARCUS MARSHALL, QB TREVOR SIEMIAN and TE GEOFF SWAIM	October 20	BORDERS to the practice squad from practice squad reserve/COVID-19; released CB GREG MABIN and DB MAURICE SMITH from the practice squad;
August 20	Activated DL JACK CRAWFORD off reserve/COVID-19	Octobor 24	signed TE PARKER HESSE to the practice squad Designated CB ADOREE' JACKSON to return to practice
August 22	Activated OLB JOSH SMITH off reserve/COVID-19; waived OLB JOSH SMITH	October 21 October 24	Activated DB DANE CRUIKSHANK from reserve/injured, designated for return;
August 26	Waived LB KHAYLAN KEARSE-THOMAS and RB CAMERON SCARLETT;	SCIONEI 24	activated LB DAREN BATES and OL DAVID QUESSENBERRY from the practice
August 27	signed free agent RB JEREMY McNICHOLS Signed free agent LB WILL COMPTON		squad to the active roster standard elevation
September 2	Waived OL AVERY GENNESY; signed free agent DB DOUG MIDDLETON	October 26	Terminated vested veteran LB WILL COMPTON
September 3	Waived OF AVERT GENNEST, signed free agent K STEPHEN GOSTKOWSKI	October 27	Signed LB DAREN BATES and OL DAVID QUESSENBERRY from the practice
September 5	Activated OLB VIC BEASLEY JR. from non-football injury; terminated vested		squad to the active roster; signed T PAUL ADAMS and LB WILL COMPTON to the practice squad
	veterans DB IBRAHEIM CAMPBELL, G ZAC KERIN, DB DOUG MIDDLETON,	October 28	Designated RB SENORISE PERRY to return to practice
	CB CHRIS MILTON, RB SENORISE PERRY, QB TREVOR SIEMIAN and CB TYE SMITH; waived OLB JAMAL DAVIS II, WR RASHARD DAVIS, CB	October 31	Placed CB KRISTIAN FULTON on injured reserve; signed CB KAREEM ORR
	KENNETH DURDEN, LB CALE GARRETT, WR KRISHAWN HOGAN, TE TOMMY HUDSON, DT JOEY IVIE, T BRANDON KEMP, WR MASON KINSEY, RB MARCUS MARSHALL, K TUCKER McCANN, RB JEREMY McNICHOLS,		from the practice squad to the active roster; activated CB BREON BORDERS and RB D'ONTA FOREMAN from the practice squad to the active roster standard elevation
		I .	

TennesseeTitans.com/Media

TENNESSEE TITANS UNOFFICIAL DEPTH CHART

OFFENSE

WR	84	Corey Davis	<u>15</u>	Nick Westbrook-Ikhine		
TE	81	Jonnu Smith	85	MyCole Pruitt	86	Anthony Firkser
					87	Geoff Swaim
LT	70	Ty Sambrailo	72	David Quessenberry		
LG	76	Rodger Saffold III	52	Daniel Munyer		
С	60	Ben Jones	62	Aaron Brewer		
RG	64	Nate Davis	75	Jamil Douglas		
RT	71	Dennis Kelly	79	Isaiah Wilson		
WR	10	Adam Humphries	14	Kalif Raymond		
WR	11	A.J. Brown				
QB	17	Ryan Tannehill	5	Logan Woodside		
RB	22	Derrick Henry	28	Jeremy McNichols	41	Khari Blasingame (FB)

DEFENSE

DE	94	Jack Crawford	91	Larrell Murchison		
NT	90	DaQuan Jones	92	Matt Dickerson		
DT	98	Jeffery Simmons				
OLB	99	Jadeveon Clowney	44	Vic Beasley Jr.		
ILB	54	Rashaan Evans	56	Daren Bates	49	Nick Dzubnar
ILB	55	Jayon Brown	51	David Long Jr.		
OLB	58	Harold Landry III	50	Derick Roberson		
СВ	33	Johnathan Joseph		Desmond King	<u>35</u>	Chris Jackson
					36	Kareem Orr
SS	24	Kenny Vaccaro	29	Dane Cruikshank	46	Joshua Kalu
FS	31	Kevin Byard	37	Amani Hooker		
СВ	21	Malcolm Butler	23	Tye Smith	30	Chris Milton

SPECIAL TEAMS

K	3	Stephen Gostkowski	6	Brett Kern		
KO	3	Stephen Gostkowski	6	Brett Kern		
Р	6	Brett Kern	3	Stephen Gostkowski		
Н	6	Brett Kern	17	Ryan Tannehill		
PR	14	Kalif Raymond	10	Adam Humphries		
KOR	14	Kalif Raymond	28	Jeremy McNichols		
LS	48	Beau Brinkley	60	Ben Jones	86	Anthony Firkser

As of Nov. 2, 2020

Rookies are underlined

TITANS PRONUNCIATION GUIDE

Kevin BYARD (BY-urd); Dane CRUIKSHANK (CROOK-shank); JAMIL Douglas (juh-MILL); Nick DZUBNAR (duh-ZOOB-nar); Anthony FIRKSER (FERK-sir); Stephen GOSTKOWSKI (gost-COW-ski); DAQUAN Jones (day-QUAN); Joshua KALU (kuh-LOO); TY SAMBRAILO (sam-BRY-low); JONNU Smith (JAH-new); Ryan TANNEHILL (TAN-uh-hill); Nick Westbrook-IKHINE (uh-KEEN-uh)

TennesseeTitans.com/Media

TENNESSEE TITANS ROSTER BY EXPERIENCE

		IENNESSEE III	N CNA	USIEK BI EAFER	KIENLE		
15TH YEAR		6TH YEAR		3RD YEAR		ROOKIE DRAFT P	CKS
Stephen Gostkowski	K	Vic Beasley Jr.	OLB	Dane Cruikshank	DB	Darrynton Evans (IR)	CB
Johnathan Joseph	CB	Nick Dzubnar	LB	Matt Dickerson	DE	Kristian Fulton (IR)	RB
		Adam Humphries	WR	Jamil Douglas	G	Chris Jackson	DB
13TH YEAR		Senorise Perry (IR)	RB	Rashaan Evans	LB	Larrell Murchison	DL
Brett Kern	Р	Ty Sambrailo	Т	Anthony Firkser	TE	Isaiah Wilson	Т
		Geoff Swaim	TE	Harold Landry III	OLB		
<u>11TH YEAR</u>				Daniel Munyer	С	ROOKIE FREE AGE	<u>ENTS</u>
Rodger Saffold III	G	<u>5TH YEAR</u>		Kalif Raymond	WR	Aaron Brewer	С
		Kevin Byard	S			Anthony McKinney (R/Opt-C	Out) T
<u>9TH YEAR</u>		Derrick Henry	RB	2ND YEAR		Nick Westbrook-Ikhine	WR
Beau Brinkley	LS	Chris Milton	CB	Khari Blasingame	FB/RB		
Jack Crawford	DL	MyCole Pruitt	TE	A.J. Brown	WR	As of Nov. 2, 2020	
Ben Jones	С	Tye Smith	CB	Nate Davis	OL		
Dennis Kelly	Τ			Amani Hooker	DB		
Ryan Tannehill	QB	<u>4TH YEAR</u>		Joshua Kalu	DB		
		Jayon Brown	LB	David Long Jr.	LB		
8TH YEAR		Corey Davis	WR	David Quessenberry	OL		
Daren Bates	LB	Adoree' Jackson (IR)	CB	Derick Roberson	OLB		
Kenny Vaccaro	S	Desmond King	CB	Jeffery Simmons	DT		
		Jonnu Smith	TE				
7TH YEAR				<u>1ST YEAR</u>			
Malcolm Butler	CB			Jeremy McNichols	RB		
Jadeveon Clowney	OLB			Kareem Orr	CB		
DaQuan Jones	DL			Logan Woodside	QB		
Taylor Lewan (IR)	Т						
				•		ı	

TENNESSEE TITANS ROSTER BY DRAFT ROUND

ROUND 4

Player	Pos.	Year
Isaiah Wilson	Т	2020
Jeffery Simmons	DT	2019
Rashaan Evans	LB	2018
Corey Davis	WR	2017
Adoree' Jackson (IR)	CB	2017
Vic Beasley Jr.	OLB	2015 (Atl)
Jadeveon Clowney	OLB	2014 (Hou)
Taylor Lewan (IR)	Т	2014
Kenny Vaccaro	S	2013 (NO)
Ryan Tannehill	QB	2012 (Mia)
Johnathan Joseph	CB	2006 (Cin)
ROUND 2	_	.,
Player	Pos.	Year
Kristian Fulton (IR)	CB	2020
A.J. Brown	WR	2019
Harold Landry III	OLB	2018
Derrick Henry	RB	2016
Ty Sambrailo	T	2015 (Den)
Rodger Saffold III	G	2010 (StL)
ROUND 3		
Player	Pos.	Year
Darrynton Evans (IR)	RB	2020
Nate Davis	OL	2019
Jonnu Smith	TE	2017
Kevin Byard	S	2016
Noviii Dyala	0	2010

ROUND 1

Player	Pos.	Year
Amani Hooker	DB	2019
Jamil Douglas	G	2015 (Mia)
DaQuan Jones	DL	2014
Ben Jones	С	2012 (Hou)
Stephen Gostkowski	K	2006 (NE)
ROUND 5		
Player	Pos.	Year
Larrell Murchison	DL	2020
Dane Cruikshank	DB	2018
Jayon Brown	LB	2017
Desmond King	CB	2017 (LAC)
Jeremy McNichols	RB	2017 (TB)
MyCole Pruitt	TE	2015 (Min)
Tye Smith	СВ	2015 (Sea)
Jack Crawford	DL O/T	2012 (Oak)
Dennis Kelly	G/T	2012 (Phi)
ROUND 6		
Player	Pos.	Year
David Long Jr.	LB	2019
David Quessenberry	OL	2013 (Hou)
ROUND 7		
Player	Pos.	Year
Chris Jackson	DB	2020
Logan Woodside	QB	2018 (Cin)
Geoff Swaim	TE	2015 (Dal)

UNDRAFTED		
Player	Pos.	Year
Aaron Brewer	С	2020
Anthony McKinney (R/Opt-Out)	Т	2020
Nick Westbrook-Ikhine	WR	2020
Khari Blasingame	FB/RB	2019 (Min)
Kareem Orr	CB	2019
Derick Roberson	OLB	2019
Matt Dickerson	DE	2018
Joshua Kalu	DB	2018
Anthony Firkser	TE	2017 (NYJ)
Chris Milton	CB	2016 (Ind)
Kalif Raymond	WR	2016 (Den)
Nick Dzubnar	LB	2015 (SD)
Adam Humphries	WR	2015 (TB)
Daniel Munyer	С	2015 (KC)
Malcolm Butler	CB	2014 (NE)
Senorise Perry (IR)	RB	2014 (Chi)
Daren Bates	LB	2013 (StL)
Beau Brinkley	LS	2012
Brett Kern	Р	2008 (Den)

As of Nov. 2, 2020

		HOW	THE TEN	NESSEE TITANS WER	E BUIL	
YEAR	DR	AFTEES (17)	FRE	EE AGENTS (32)	TR	ADES/WAIVERS (4)
2020	T DL DB	Isaiah Wilson (1) Larrell Murchison (5) Chris Jackson (7b)	T LB OLB DL CB C WR TE RB K CB OLB	Ty Sambrailo (FA) Nick Dzubnar (UFA-LAC) Vic Beasley Jr. (UFA-ATL) Jack Crawford (UFA-ATL) Johnathan Joseph (FA) Aaron Brewer (FA) Nick Westbrook-Ikhine (FA) Geoff Swaim (FA) Jeremy McNichols (FA) Stephen Gostkowski (FA) Chris Milton (FA) Jadeveon Clowney (FA) Daren Bates (FA)	СВ	Desmond King (T-LAC)
2019	DT WR OL DB LB	Jeffery Simmons (1) A.J. Brown (2) Nate Davis (3) Amani Hooker (4) David Long Jr. (6)	WR G QB OLB CB FB/R C	Adam Humphries (UFA-TB) Rodger Saffold III (UFA-LAR) Logan Woodside (FA) Derick Roberson (FA) Kareem Orr (FA) B Khari Blasingame (FA) Daniel Munyer (FA)	QB	Ryan Tannehill (T-MIA)
2018	LB OLB DB	Rashaan Evans (1) Harold Landry III (2) Dane Cruikshank (5)	CB DE S TE DB TE G/C WR	Malcolm Butler (UFA-NE) Matt Dickerson (FA) Kenny Vaccaro (FA) Anthony Firkser (FA) Joshua Kalu (FA) MyCole Pruitt (FA) Jamil Douglas (FA) Kalif Raymond (FA)		
2017	WR TE LB	Corey Davis (1a) Jonnu Smith (3b) Jayon Brown (5)	СВ	Tye Smith (FA)		
2016	RB S	Derrick Henry (2c) Kevin Byard (3)	С	Ben Jones (UFA-HOU)	Т	Dennis Kelly (T-PHI)
2014	DL	DaQuan Jones (4a)				
2012			LS	Beau Brinkley (FA)		
2009					Р	Brett Kern (W-DEN)

Reserve/Injured: RB Darrynton Evans (D3–2020); CB Kristian Fulton (D2-2020), CB Adoree' Jackson (D1-2017), T Taylor Lewan (D1-2014), RB Senorise Perry (FA-2020)

Reserve/Voluntary Opt-Out: T Anthony McKinney (FA-2020)

As of Nov. 2, 2020

-									
_		TEN	NESS	EE TI	TANS PO	ISIT	IONAL ROSTER	- OFFENSE	
QUA	RTERBACKS (2)								
17	Tannehill, Ryan	QB	6-4	217	7/27/88	9	Texas A&M	Big Spring, Texas	T (MIA)-'19
5	Woodside, Logan	QB	6-1	213	1/27/95	1	Toledo	Frankfort, Ky.	FA-'19
RUN	NING BACKS (3)								
41	Blasingame, Khari	FB/RB	6-0	233	7/1/96	2	Vanderbilt	New Market, Ala.	FA-'19
22	Henry, Derrick	RB	6-3	247	1/4/94	5	Alabama	Yulee, Fla.	D2c-'16
28	McNichols, Jeremy	RB	5-9	205	12/26/95	1	Boise State	Santa Margarita, Calif.	FA-'20
WIDI	E RECEIVERS (5)								
11	Brown, A.J.	WR	6-1	226	6/30/97	2	Mississippi	Starkville, Miss.	D2-'19
84	Davis, Corey	WR	6-3	209	1/11/95	4	Western Michigan	Wheaton, III.	D1a-'17
10	Humphries, Adam	WR	5-11	195	6/24/93	6	Clemson	Spartanburg, S.C.	UFA (TB)-'19
14	Raymond, Kalif	WR	5-8	182	8/8/94	3	Holy Cross	Lawrenceville, Ga.	FA-'18
15	Westbrook-Ikhine, Nick	WR	6-2	211	3/21/97	R	Indiana	Lake Mary, Fla.	FA-'20
TIGH	IT ENDS (4)								
86	Firkser, Anthony	TE	6-2	246	2/19/95	3	Harvard	Manalapan, N.J.	FA-'18
85	Pruitt, MyCole	TE	6-2	245	3/24/92	5	Southern Illinois	South Bend, Ind.	FA-'18
81	Smith, Jonnu	TE	6-3	248	8/22/95	4	Florida International	Ocala, Fla.	D3b-'17
87	Swaim, Geoff	TE	6-4	260	9/16/93	6	Texas	Chico, Calif.	FA-'20
CEN	TERS (3)								
62	Brewer, Aaron	С	6-1	274	10/28/97	R	Texas State	Dallas, Texas	FA-'20
60	Jones, Ben	С	6-3	308	7/2/89	9	Georgia	Brent, Ala.	UFA (HOU)-'16
52	Munyer, Daniel	С	6-1	305	3/4/92	3	Colorado	Harbor City, Calif.	FA-'19
GUA	RDS (3)								
64	Davis, Nate	OL	6-3	316	9/23/96	2	Charlotte	Ashburn, Va.	D3-'19
75	Douglas, Jamil	G/C	6-4	309	2/28/92	3	Arizona State	Cypress, Calif.	FA-'18
76	Saffold III, Rodger	G	6-5	325	6/6/88	11	Indiana	Bedford, Ohio	UFA (LAR)-'19
TACI	KLES (4)								
71	Kelly, Dennis	Т	6-8	321	1/16/90	9	Purdue	Chicago Heights, III.	T (PHI)-'16
72	Quessenberry, David	OL	6-5	310	8/24/90	2	San Jose State	La Jolla, Calif.	FA-'18 [°]
70	Sambrailo, Ty	Т	6-5	311	3/10/92	6	Colorado State	Watsonville, Calif.	FA-'20
79	Wilson, Isaiah	Т	6-6	350	2/12/99	R	Georgia	Brooklyn, N.Y.	D1-'20
LON	G SNAPPER (1)								
48	Brinkley, Beau	LS	6-4	260	1/25/90	9	Missouri	Kearney, Mo.	FA-'12
PLA	CEKICKERS (1)								
3	Gostkowski, Stephen	K	6-1	215	1/28/84	15	Memphis	Madison, Miss.	FA-'20
	, ,			-		-	•	•	

Week 9: Titans vs. Bears

As of Nov. 1, 2020

W (DEN)-'09

Grand Island, N.Y.

		TEN	INESS	EE TI	TANS P	DSIT	IONAL ROSTER -	DEFENSE	3
DEFE	ENSIVE LINEMEN (5)								
94	Crawford, Jack	DL	6-5	274	9/7/88	9	Penn State	London, United Kingdom	UFA (ATL)-'20
92	Dickerson, Matt	DE	6-5	292	11/9/95	3	UCLA	San Mateo, Calif.	FA-'18
90	Jones, DaQuan	DL	6-4	322	12/27/91	7	Penn State	Johnson City, N.Y.	D4a-'14
91	Murchison, Larrell	DL	6-2	297	4/24/97	R	North Carolina State	Elizabethtown, N.C.	D5-'20
98	Simmons, Jeffery	DT	6-4	305	7/28/97	2	Mississippi State	Macon, Miss.	D1-'19
LINE	BACKERS (9)								
56	Bates, Daren	LB	5-11	225	11/27/90	8	Auburn	Olive Branch, Miss.	FA-'20
44	Beasley Jr., Vic	OLB	6-3	246	7/8/92	6	Clemson	Adairsville, Ga.	UFA (ATL)-'20
55	Brown, Jayon	LB	6-0	226	2/26/95	4	UCLA	Long Beach, Calif.	D5-'17
99	Clowney, Jadeveon	OLB	6-5	255	2/14/93	7	South Carolina	Rock Hill, S.C.	FA-'20
49	Dzubnar, Nick	LB	6-1	240	8/15/91	6	Cal Poly-San Luis Obispo	Mission Viejo, Calif.	UFA (LAC)-'20
54	Evans, Rashaan	LB	6-2	232	11/8/95	3	Alabama	Auburn, Ala.	D1-'18
58	Landry III, Harold	OLB	6-2	252	6/5/96	3	Boston College	Spring Lake, N.C.	D2-'18
51	Long Jr., David	LB	5-11	227	10/12/96	2	West Virginia	Cincinnati, Ohio	D6-'19
50	Roberson, Derick	OLB	6-3	250	11/15/95	2	Sam Houston State	San Antonio, Texas	FA-'19
COR	NERBACKS (6)								
21	Butler, Malcolm	CB	5-11	190	3/2/90	7	West Alabama	Vicksburg, Miss.	UFA (NE)-'18
35	Jackson, Chris	DB	5-10	193	4/13/98	R	Marshall	Tallahassee, Fla.	D7b-'20
33	Joseph, Johnathan	CB	5-11	186	4/16/84	15	South Carolina	Rock Hill, S.C.	FA-'20
	King, Desmond	CB	5-10	201	12/14/94	4	Iowa	Detroit, Mich.	T (LAC)-'20
30	Milton, Chris	CB	5-11	190	9/15/92	5	Georgia Tech	Folkston, Ga.	W (IND)-'19
36	Orr, Kareem	CB	5-11	195	1/2/97	1	Chattanooga	Chattanooga, Tenn.	FA-'19
23	Smith, Tye	СВ	6-0	195	5/3/93	5	Towson	Raleigh, N.C.	FA-'17
SAFE	ETIES (5)								
31	Byard, Kevin	S	5-11	212	8/17/93	5	Middle Tennessee State	Lithonia, Ga.	D3-'16
29	Cruikshank, Dane	DB	6-1	209	4/27/95	3	Arizona	Chino Hills, Calif.	D5-'18
37	Hooker, Amani	DB	5-11	210	6/14/98	2	lowa	Minneapolis, Minn.	D4-'19
46	Kalu, Joshua	DB	6-0	203	8/28/95	2	Nebraska	Houston, Texas	FA-'18
24	Vaccaro, Kenny	S	6-0	214	2/15/91	8	Texas	Brownwood, Texas	FA-'18
PUN ⁻	TERS (1)								
		_							

As of Nov. 2, 2020

Kern, Brett

6-2

214

2/17/86

13

Toledo

			TEN	MESS	EE TITAL	15 A	LPHABETICAL R	USTER	
NO.	NAME	POS.	HT.	WT.	BIRTHDATE	EXP.	COLLEGE	HOMETOWN	ACQUIRED
56	Bates, Daren	LB	5-11	225	11/27/90	8	Auburn	Olive Branch, Miss.	FA-'20
14	Beasley Jr., Vic	OLB	6-3	246	7/8/92	6	Clemson	Adairsville, Ga.	UFA (ATL)-'20
41	Blasingame, Khari	FB/RB	6-0	233	7/1/96	2	Vanderbilt	New Market, Ala.	FA-'19
52	Brewer, Aaron	C	6-1	274	10/28/97	R	Texas State	Dallas, Texas	FA-'20
<u>18</u> 11	Brinkley, Beau Brown, A.J.	LS WR	6-4 6-1	260 226	1/25/90 6/30/97	9	Missouri Mississippi	Kearney, Mo. Starkville, Miss.	FA-'12 D2-'19
55	Brown, Jayon	LB	6-0	226	2/26/95	4	UCLA	Long Beach, Calif.	D5-'17
21	Butler, Malcolm	CB	5-11	190	3/2/90	7	West Alabama	Vicksburg, Miss.	UFA (NE)-'18
31	Byard, Kevin	S	5-11	212	8/17/93	5	Middle Tennessee State	Lithonia, Ga.	D3-'16
99	Clowney, Jadeveon	OLB	6-5	255	2/14/93	7	South Carolina	Rock Hill, S.C.	FA-'20
94	Crawford, Jack	DL	6-5	274	9/7/88	9	Penn State	London, United Kingdom	UFA (ATL)-'20
29	Cruikshank, Dane	DB	6-1	209	4/27/95	3	Arizona	Chino Hills, Calif.	D5-'18
84	Davis, Corey	WR	6-3	209	1/11/95	4	Western Michigan	Wheaton, III.	D1a-'17
64	Davis, Nate	OL	6-3	316	9/23/96	2	Charlotte	Ashburn, Va.	D3-'19
92	Dickerson, Matt	DE	6-5	292	11/9/95	3	UCLA	San Mateo, Calif.	FA-'18
75	Douglas, Jamil	G/C	6-4	309	2/28/92	3	Arizona State	Cypress, Calif.	FA-'18
49	Dzubnar, Nick	LB	6-1	240	8/15/91	6	Cal Poly - San Luis Obispo	Mission Viejo, Calif.	UFA (LAC)-'20
54 86	Evans, Rashaan	LB TE	6-2 6-2	232 246	11/8/95 2/19/95	3 3	Alabama Harvard	Auburn, Ala.	D1-'18 FA-'18
ou 3	Firkser, Anthony Gostkowski, Stephen	K	6-2 6-1	215	1/28/84	3 15	Memphis	Manalapan, N.J. Madison, Miss.	FA-'20
22	Henry, Derrick	RB	6-3	247	1/4/94	5	Alabama	Yulee, Fla.	D2c-'16
22 37	Hooker, Amani	DB	5-11	210	6/14/98	2	lowa	Minneapolis, Minn.	D4-'19
10	Humphries, Adam	WR	5-11	195	6/24/93	6	Clemson	Spartanburg, S.C.	UFA (TB)-'19
35	Jackson, Chris	DB	5-10	193	4/13/98	R	Marshall	Tallahassee, Fla.	D7b-'20
60	Jones, Ben	С	6-3	308	7/2/89	9	Georgia	Brent, Ala.	UFA (HOU)-'16
90	Jones, DaQuan	DL	6-4	322	12/27/91	7	Penn State	Johnson City, N.Y.	D4a-'14
33	Joseph, Johnathan	CB	5-11	186	4/16/84	15	South Carolina	Rock Hill, S.C.	FA-'20
46	Kalu, Joshua	DB	6-0	203	8/28/95	2	Nebraska	Houston, Texas	FA-'18
71	Kelly, Dennis	T	6-8	321	1/16/90	9	Purdue	Chicago Heights, III.	T (PHI)-'16
6	Kern, Brett	P	6-2	214	2/17/86	13	Toledo	Grand Island, N.Y.	W (DEN)-'09
	King, Desmond	CB	5-10	201	12/14/94	4	lowa	Detroit, Mich.	T (LAC)-'20
58	Landry III, Harold	OLB	6-2	252	6/5/96	3	Boston College	Spring Lake, N.C.	D2-'18
51 28	Long Jr., David McNichols, Jeremy	LB RB	5-11 5-9	227 205	10/12/96 12/26/95	2 1	West Virginia Boise State	Cincinnati, Ohio Santa Margarita, Calif.	D6-'19 FA-'20
20 30	Milton, Chris	CB	5-9 5-11	190	9/15/92	5	Georgia Tech	Folkston, Ga.	W (IND)-'19
52	Munyer, Daniel	C	6-1	305	3/4/92	3	Colorado	Harbor City, Calif.	FA-'19
91	Murchison, Larrell	DL	6-2	297	4/24/97	Ř	North Carolina State	Elizabethtown, N.C.	D5-'20
36	Orr, Kareem	СВ	5-11	195	1/2/97	1	Chattanooga	Chattanooga, Tenn.	FA-'19
85	Pruitt, MyCole	TE	6-2	245	3/24/92	5	Southern Illinois	South Bend, Ind.	FA-'18
72	Quessenberry, David	OL	6-5	310	8/24/90	2	San Jose State	La Jolla, Calif.	FA-'18
14	Raymond, Kalif	WR	5-8	182	8/8/94	3	Holy Cross	Lawrenceville, Ga.	FA-'18
50	Roberson, Derick	OLB	6-3	250	11/15/95	2	Sam Houston State	San Antonio, Texas	FA-'19
76	Saffold III, Rodger	G	6-5	325	6/6/88	11	Indiana	Bedford, Ohio	UFA (LAR)-'19
70	Sambrailo, Ty	T	6-5	311	3/10/92	6	Colorado State	Watsonville, Calif.	FA-'20
98	Simmons, Jeffery	DT	6-4	305	7/28/97 8/22/95	2	Mississippi State	Macon, Miss.	D1-'19 D3b-'17
81 23	Smith, Jonnu Smith, Tye	TE CB	6-3 6-0	248 195	5/3/93	4 5	Florida International Towson	Ocala, Fla. Raleigh, N.C.	FA-'17
23 87	Swaim, Geoff	TE	6-4	260	9/16/93	6	Texas	Chico, Calif.	FA-'20
17	Tannehill, Ryan	QB	6-4	217	7/27/88	9	Texas A&M	Big Spring, Texas	T (MIA)-'19
24	Vaccaro, Kenny	S	6-0	214	2/15/91	8	Texas	Brownwood, Texas	FA-'18
15	Westbrook-Ikhine, Nick	WR	6-2	211	3/21/97	R	Indiana	Lake Mary, Fla.	FA-'20
79	Wilson, Isaiah	T	6-6	350	2/12/99	R	Georgia	Brooklyn, N.Y.	D1-'20
5	Woodside, Logan	QB	6-1	213	1/27/95	1	Toledo	Frankfort, Ky.	FA-'19
PRA	CTICE SQUAD (15):								
73	Adams, Paul	T	6-5	315	5/17/95	1	Missouri	Nashville, Tenn.	FA-'20
13	Batson, Cameron	WR	5-8	175	12/20/95	3	Texas Tech	Oklahoma City, Okla.	FA-'18
39	Borders, Breon	CB	6-0	189	7/22/95	2	Duke	Statesville, N.C.	FA-'20
53	Compton, Will	LB	6-1	235	9/19/89	7	Nebraska	Bonne Terre, Mo.	FA-'20
45	Foreman, D'Onta Hesse, Parker	RB TE	6-1 6-3	236	4/24/96 5/26/95	3	Texas	Texas City, Texas Waukon, Iowa	FA-'20 FA-'20
83 16	Hesse, Parker Hollister, Cody	⊺E WR	6-3 6-4	261 216	5/26/95 11/18/93	1 3	lowa Arkansas	Waukon, Iowa Bend, Ore.	FA-'20 FA-'19
66	Kemp, Brandon	T	6-4 6-6	317	1/18/93	s R	Valdosta State	Atlanta, Ga.	FA- 19 FA-'20
7	McCann, Tucker	K	6-0	218	11/10/97	R	Missouri	O'Fallon, Ill.	FA-'20
, 47	Overton, Matt	LS	6-1	243	7/6/85	8	Western Washington	Tracy, Calif.	FA-'20
57	Ray, Wyatt	OLB	6-3	255	10/24/96	1	Boston College	Boca Raton, Fla.	FA-'20
80	Rogers, Chester	WR	6-0	184	1/12/94	5	Grambling State	Huntsville, Ala.	FA-'20
4	Siemian, Trevor	QB	6-3	220	12/26/91	6	Northwestern	Windermere, Fla.	FA-'20
	Skipper, Tuzar	OLB	6-3	246	6/5/95	2	Toledo	Norwich, Conn.	FA-'20
		DT	6-2	304	2/28/97	R	Florida International	Philadelphia, Pa.	FA-'20
59 78	Tart, Teair	٥.							
59 78 RES I	Tart, Teair ERVE/INJURED (5):				7/9/98	R	Appalachian State	Oak Hill, Fla.	D3-'20
59 78 RES I 32	Tart, Teair ERVE/INJURED (5): Evans, Darrynton	RB	5-10	203					
59 78 RES 32 26	Tart, Teair ERVE/INJURED (5): Evans, Darrynton Fulton, Kristian	RB CB	5-11	197	9/3/98	R	Louisiana State	New Orleans, La.	D2-'20
59 78 RES 32 26 25	Tart, Teair ERVE/INJURED (5): Evans, Darrynton Fulton, Kristian Jackson, Adoree'	RB CB CB	5-11 5-11	197 185	9/3/98 9/18/95	4	Southern California	East St. Louis, III.	D1b-'17
59 78 RES 32 26 25 77	Tart, Teair ERVE/INJURED (5): Evans, Darrynton Fulton, Kristian Jackson, Adoree' Lewan, Taylor	RB CB CB T	5-11 5-11 6-7	197 185 309	9/3/98 9/18/95 7/22/91	4 7	Southern California Michigan	East St. Louis, III. Cave Creek, Ariz.	D1b-'17 D1-'14
59 78 RES 32 26 25 77	Tart, Teair ERVE/INJURED (5): Evans, Darrynton Fulton, Kristian Jackson, Adoree' Lewan, Taylor Perry, Senorise	RB CB CB T RB	5-11 5-11	197 185	9/3/98 9/18/95	4	Southern California	East St. Louis, III.	D1b-'17
59 78 RES 32 26 25 77 20 PRA	Tart, Teair ERVE/INJURED (5): Evans, Darrynton Fulton, Kristian Jackson, Adoree' Lewan, Taylor Perry, Senorise CTICE SQUAD/SUSPEND	RB CB CB T RB	5-11 5-11 6-7 6-0	197 185 309 210	9/3/98 9/18/95 7/22/91 9/19/91	4 7 6	Southern California Michigan Louisville	East St. Louis, III. Cave Creek, Ariz. Summerville, Ga.	D1b-'17 D1-'14 FA-'20
59 78 RES 32 26 25 77 20 PRA 89	Tart, Teair ERVE/INJURED (5): Evans, Darrynton Fulton, Kristian Jackson, Adoree' Lewan, Taylor Perry, Senorise CTICE SQUAD/SUSPEND Hudson, Tommy	RB CB CB T RB FED (1):	5-11 5-11 6-7	197 185 309	9/3/98 9/18/95 7/22/91	4 7	Southern California Michigan	East St. Louis, III. Cave Creek, Ariz.	D1b-'17 D1-'14
59 78 RES 32 26 25 77 20 PRA 89	Tart, Teair ERVE/INJURED (5): Evans, Darrynton Fulton, Kristian Jackson, Adoree' Lewan, Taylor Perry, Senorise CTICE SQUAD/SUSPEND	RB CB CB T RB FED (1):	5-11 5-11 6-7 6-0	197 185 309 210	9/3/98 9/18/95 7/22/91 9/19/91	4 7 6	Southern California Michigan Louisville	East St. Louis, III. Cave Creek, Ariz. Summerville, Ga.	D1b-'17 D1-'14 FA-'20

Active Roster Count: 53 As of Nov. 2, 2020

HEAD COACH: MIKE VRABEL

TennesseeTitans.com/Media

HEAD COACH: MIKE VRABEL

ASSISTANT COACHES: ARTHUR SMITH (offensive coordinator), CRAIG AUKERMAN (special teams), BRIAN BELL (strength and conditioning assistant), SCOTT BOOKER (safeties), SHANE BOWEN (outside linebackers), KEITH CARTER (offensive line), RYAN CROW (assistant special teams), TONY DEWS (running backs), TODD DOWNING (tight ends), MATT EDWARDS (defensive assistant), MONDRAY GEE (strength and conditioning assistant), JIM HASLETT (inside linebackers), CHANDLER HENLEY (quality control), ZAK KUHR (defensive quality control), ANTHONY MIDGET (secondary), ROB MOORE (wide receivers), PAT O'HARA (quarterbacks), FRANK PIRAINO (strength and conditioning), LUKE STECKEL (offensive assistant), MIKE SULLIVAN (assistant offensive line), TERRELL WILLIAMS (defensive line)

					POPE	Ш	ANS NUMERICAL	. KUSIEK	
Ю.	NAME	POS.	HT.	WT.	AGE	EXP.		HOMETOWN	ACQUIRED
	Stephen Gostkowski	K	6-1	215	36	15	Memphis	Madison, Miss.	FA-'20
	Logan Woodside	QB	6-1	213	25	1	Toledo	Frankfort, Ky.	FA-'19
	Brett Kern	Р	6-2	214	34	13	Toledo	Grand Island, N.Y.	W (DEN)-'09
)	Adam Humphries	WR	5-11	195	27	6	Clemson	Spartanburg, S.C.	UFA (TB)-'19
	A.J. Brown	WR	6-1	226	23	2	Mississippi	Starkville, Miss.	D2-'19
	Kalif Raymond	WR	5-8	182	26	3	Holy Cross	Lawrenceville, Ga.	FA-'18
,	Nick Westbrook-Ikhine	WR	6-2	211	23	R	Indiana	Lake Mary, Fla.	FA-'20
	Ryan Tannehill	QB	6-4	217	32	9	Texas A&M West Alabama	Big Spring, Texas	T (MIA)-'19
	Malcolm Butler	CB	5-11	190	30	7		Vicksburg, Miss.	UFA (NE)-'18
<u></u>	Derrick Henry	RB CB	6-3 6-0	247 195	26 27	5 5	Alabama Towson	Yulee, Fla. Raleigh, N.C.	D2c-'16 FA-'17
) -	Tye Smith	S	6-0 6-0	214		5 8	Texas	Brownwood, Texas	FA- 17 FA-'18
	Kenny Vaccaro Jeremy McNichols	RB	5-9	205	29 24	1	Boise State	Santa Margarita, Calif.	FA- 10 FA-'20
	Dane Cruikshank	DB	5-9 6-1	209	25	3	Arizona	Chino Hills, Calif.	D5-'18
)	Chris Milton	CB	5-11	190	28	5	Georgia Tech	Folkston, Ga.	W (IND)-'19
_	Kevin Byard	S	5-11	212	27	5	Middle Tennessee State	Lithonia, Ga.	D3-'16
,	Johnathan Joseph	CB	5-11	186	36	15	South Carolina	Rock Hill, S.C.	FA-'20
;	Chris Jackson	DB	5-10	193	22	R	Marshall	Tallahassee, Fla.	D7b-'20
	Kareem Orr	CB	5-11	195	23	1	Chattanooga	Chattanooga, Tenn.	FA-'19
	Amani Hooker	DB	5-11	210	22	2	lowa	Minneapolis, Minn.	D4-'19
	Khari Blasingame	FB/RB	6-0	233	24	2	Vanderbilt	New Market, Ala.	FA-'19
	Vic Beasley Jr.	OLB	6-3	246	28	6	Clemson	Adairsville. Ga.	UFA (ATL)-'20
	Joshua Kalu	DB	6-0	203	25	2	Nebraska	Houston, Texas	FA-'18
	Beau Brinkley	LS	6-4	260	30	9	Missouri	Kearney, Mo.	FA-'12
	Nick Dzubnar	LB	6-1	240	29	6	Cal Poly - San Luis Obispo	Mission Viejo, Calif.	UFA (LAC)-'20
	Derick Roberson	OLB	6-3	250	24	2	Sam Houston State	San Antonio, Texas	FA-'19
	David Long Jr.	LB	5-11	227	24	2	West Virginia	Cincinnati, Ohio	D6-'19
	Daniel Munyer	C	6-1	305	28	3	Colorado	Harbor City, Calif.	FA-'19
	Rashaan Evans	LB	6-2	232	24	3	Alabama	Auburn, Ala.	D1-'18
	Jayon Brown	LB	6-0	226	25	4	UCLA	Long Beach, Calif.	D5-'17
	Daren Bates	LB	5-11	225	29	8	Auburn	Olive Branch, Miss.	FA-'20
	Harold Landry III	OLB	6-2	252	24	3	Boston College	Spring Lake, N.C.	D2-'18
	Ben Jones	C	6-3	308	31	9	Georgia	Brent, Ala.	UFA (HOU)-'16
	Aaron Brewer	Č	6-1	274	23	Ř	Texas State	Dallas, Texas	FA-'20
	Nate Davis	OL	6-3	316	24	2	Charlotte	Ashburn, Va.	D3-'19
	Ty Sambrailo	T	6-5	311	28	6	Colorado State	Watsonville, Calif.	FA-'20
	Dennis Kelly	Ť	6-8	321	30	9	Purdue	Chicago Heights, III.	T (PHI)-'16
	David Quessenberry	OL	6-5	305	30	2	San Jose State	La Jolla, Calif.	FA-'18
	Jamil Douglas	G/C	6-4	309	28	3	Arizona State	Cypress, Calif.	FA-'18
	Rodger Saffold III	G	6-5	325	32	11	Indiana	Bedford, Ohio	UFA (LAR)-'19
	Isaiah Wilson	T	6-6	350	21	R	Georgia	Brooklyn, N.Y.	D1-'20
	Jonnu Smith	TE	6-3	248	25	4	Florida International	Ocala, Fla.	D3b-'17
ļ	Corey Davis	WR	6-3	209	25	4	Western Michigan	Wheaton, III.	D1a-'17
,	MyCole Pruitt	TE	6-2	245	28	5	Southern Illinois	South Bend, Ind.	FA-'18
	Anthony Firkser	TE	6-2	246	25	3	Harvard	Manalapan, N.J.	FA-'18
	Geoff Swaim	TE	6-4	260	27	6	Texas	Chico, Calif.	FA-'20
	DaQuan Jones	DL	6-4	322	28	7	Penn State	Johnson City, N.Y.	D4a-'14
	Larrell Murchison	DL	6-2	297	23	R	North Carolina State	Elizabethtown, N.C.	D5-'20
	Matt Dickerson	DE	6-5	292	24	3	UCLA	San Mateo, Calif.	FA-'18
	Jack Crawford	DL	6-5	274	32	9	Penn State	London, United Kingdom	UFA (ATL)-'20
	Jeffery Simmons	DT	6-4	305	23	2	Mississippi State	Macon, Miss.	D1-'19
	Jadeveon Clowney	OLB	6-5	255	27	7	South Carolina	Rock Hill, S.C.	FA-'20
	Desmond King	СВ	5-10	201	25	4	lowa	Detroit, Mich.	T (LAC)-'20
A	CTICE SQUAD (15):							,	(- / -
	Trevor Siemian	QB	6-3	220	28	6	Northwestern	Windermere, Fla.	FA-'20
	Tucker McCann	K	6-0	218	22	R	Missouri	O'Fallon, III.	FA-'20
	Cameron Batson	WR	5-8	175	24	3	Texas Tech	Oklahoma City, Okla.	FA-'18
	Cody Hollister	WR	6-4	216	26	3	Arkansas	Bend, Ore.	FA-'19
	Breon Borders	CB	6-0	189	25	2	Duke	Statesville, N.C.	FA-'20
	D'Onta Foreman	RB	6-1	236	24	3	Texas	Texas City, Texas	FA-'20
	Matt Overton	LS	6-1	243	35	8	Western Washington	Tracy, Calif.	FA-'20
	Will Compton	LB	6-1	235	31	7	Nebraska	Bonne Terre, Mo.	FA-'20
	Wyatt Ray	OLB	6-3	255	24	1	Boston College	Boca Raton, Fla.	FA-'20
	Tuzar Skipper	OLB	6-3	246	25	2	Toledo	Norwich, Conn.	FA-'20
	Brandon Kemp	T	6-6	317	23	R	Valdosta State	Atlanta, Ga.	FA-'20
	Paul Adams	T	6-5	315	25	1	Missouri	Nashville, Tenn.	FA-'20
	Teair Tart	DT	6-2	304	23	R	Florida International	Philadelphia, Pa.	FA-'20
	Chester Rogers	WR	6-0	184	26	5	Grambling State	Huntsville, Ala.	FA-'20
	Parker Hesse	TE	6-3	261	25	1	lowa	Waukon, Iowa	FA-'20
S	ERVE/INJURED (5):								
	Senorise Perry	RB	6-0	210	29	6	Louisville	Summerville, Ga.	FA-'20
	Adoree' Jackson	CB	5-10	186	25	4	Southern California	East St. Louis, III.	D1b-'17
	Kristian Fulton	СВ	5-11	197	22	R	Louisiana State	New Orleans, La.	D2-'20
	Darrynton Evans	RB	5-10	203	22	R	Appalachian State	Oak Hill, Fla.	D3-'20
	Taylor Lewan	T	6-7	309	29	7	Michigan	Cave Creek, Ariz.	D1-'14
	CTICE SQUAD/SUSPEN		-				5	- ,	
	Tommy Hudson	TE (.).	6-3	255	23	R	Arizona State	San Jose, Calif.	FA-'20
_	ERVE/VOLUNTARY OPT							,	-
๖		/ . / .				_	T 01 : ::	Devistant III	
Š		T	6-7	316	23	R	Texas Christian	Rocktora, III.	FA-'20
S	Anthony McKinney	Т	6-7	316	23	R	Texas Christian	Rockford, III.	FA-'20

HEAD COACH: MIKE VRABEL

ASSISTANT COACHES: ARTHUR SMITH (offensive coordinator), CRAIG AUKERMAN (special teams), BRIAN BELL (strength and conditioning assistant), SCOTT BOOKER (safeties), SHANE BOWEN (outside linebackers), KEITH CARTER (offensive line), RYAN CROW (assistant special teams), TONY DEWS (running backs), TODD DOWNING (tight ends), MATT EDWARDS (defensive assistant), MONDRAY GEE (strength and conditioning assistant), JIM HASLETT (inside linebackers), CHANDLER HENLEY (quality control), ZAK KUHR (defensive quality control), ANTHONY MIDGET (secondary), ROB MOORE (wide receivers), PAT O'HARA (quarterbacks), FRANK PIRAINO (strength and conditioning), LUKE STECKEL (offensive assistant), MIKE SULLIVAN (assistant offensive line), TERRELL WILLIAMS (defensive line)