

ASCENSION SAINT THOMAS SPORTS PARK | 460 Great Circle Road | Nashville, TN 37228 | 615-565-4100 | TennesseeTitans.com | @Titans

 ROBBIE BOHREN
 Vice President of Football Communications
 DWIGHT SPRADLIN
 Director of Football Communications

 JARED PUFFER
 Associate Director of Football Communications
 KAYLEE CONNORS
 Coordinator of Football Communications

FOR IMMEDIATE RELEASE



TITANS HOST TEXANS IN WEEK 15



Tennessee Titans (5-8) vs. Houston Texans (7-6)

Sunday, Dec. 17, 2023 • Noon CST • Nissan Stadium • Nashville, Tenn. • TV: CBS

NASHVILLE — Following a dramatic Monday night win at Miami, the Tennessee Titans (5-8) host the division-rival Houston Texans (7-6) this week at Nissan Stadium (capacity 69,143). Kickoff is scheduled for noon CST on Dec. 17.

The Titans will wear their Oilers throwback uniforms on a day in which they will also induct Oilers legend **Billy "White Shoes" Johnson** into the franchise's Ring of Honor. The classic uniforms, which were first reintroduced on Oct. 29 against the Atlanta Falcons, feature Columbia Blue jerseys, white pants and white helmets adorned with the oil derrick logo. Apart from 2009, when the team donned throwbacks modeled after its 1960 inaugural club, the 2023 season marks the first time the team has played in Oilers attire since 1998, the final season before the franchise became the Titans.

THE BROADCAST

The contest will be regionally televised on CBS, including Nashville affiliate WTVF NewsChannel 5, as well as on Paramount+ in the Nashville market. The broadcast team includes play-by-play announcer **Spero Dedes**, analyst **Adam Archuleta** and reporter **Aditi Kinkhabwala**.

Fans in Nashville can stream live Titans games on mobile devices with NFL+, which offers access to local games and all primetime games on phones and tablets. Out of market, fans can watch every Sunday afternoon game with <u>Sunday Ticket</u>. More information on ways to watch NFL games <u>can be found here</u>.

The Titans Radio Network and Nashville flagship 104.5 The Zone carry all Titans games across the Mid-South with the "Voice of the Titans" **Mike Keith**, analyst **Dave McGinnis**, sideline reporter **Ramon Foster** and gameday host **Rhett Bryan**. Streaming is available at the <u>Titans Mobile App</u> for listeners in the Nashville market and available everywhere for desktop users.

Additionally, Compass Media Networks will broadcast the game to a national radio audience. Play-by-play announcer **Mike Morgan** and analyst **Brian Baldinger** have the call.

TITANS HAVE SHORT WEEK AFTER MONDAY GAME AT MIAMI

The Titans will have a short week to prepare for the Texans after traveling to Miami for a Monday night clash with the Dolphins. During a memorable comeback in which they scored 15 points in a span of 51 seconds, they erased a 14-point deficit to win 28-27. For the first time in franchise history, they won in regulation after trailing by 14 or more points with less than three minutes to go in the fourth quarter, and they became the first team to do so since the Oakland Raiders against the Pittsburgh Steelers on Sept. 12, 1976.

Rookie quarterback **Will Levis** started his seventh consecutive game and completed 23 of 38 passes for 327 yards and one touchdown. He registered his first career game-winning drive while also becoming the NFL's first rookie quarterback in the history of Monday Night Football to record a 300-yard passing game.

Elsewhere on offense, running back **Derrick Henry** registered his third consecutive game with two rushing touchdowns, while rookie running back **Tyjae Spears** accounted for 118 scrimmage yards, including 89 receiving yards. Wide receiver **DeAndre Hopkins** posted a game-high 124 yards on seven receptions, including a touchdown.

The defense was led by outside linebacker **Harold Landry III**, who tallied a careerhigh three sacks—all coming in the fourth quarter. Landry, who has 8.5 sacks in 2023, moved into 11th place in franchise history with 39.5 career sacks.

THE TEXANS

The Texans traveled to New York last week and lost 30-6 at the hands of the Jets. It was their largest margin of defeat this season. However, the Texans remain one game behind the 8-5 Jacksonville Jaguars and tied with the 7-6 Indianapolis Colts for second place in the AFC South race.

The Texans are in their first year under the leadership of head coach **DeMeco Ryans**. The former Texans linebacker spent the previous six years on the coaching staff of the San Francisco 49ers, including two campaigns as the defensive coordinator.

Texans rookie quarterback **C.J. Stroud** was selected from Ohio State University with the second overall pick in the 2023 NFL Draft. Although he is only 13 games into his rookie campaign, Stroud ranks second in the NFL this season in passing yards (3,631) and fifth in passer rating (98.7).

2023 TITANS SCHEDULE

REGULAR SEASON						
			Result/			
Day	Date	Opponent	Kickoff	Score/TV		
Sun	9/10	at New Orleans	L	15-16		
Sun	9/17	L.A. CHARGERS	W (OT)	27-24		
Sun	9/24	at Cleveland	L	3-27		
Sun	10/1	CINCINNATI	W	27-3		
Sun	10/8	at Indianapolis	L	16-23		
Sun	10/15	BALTIMORE (London)	L	16-24		
Sun	10/22	BYE				
Sun	10/29	ATLANTA	W	28-23		
Thu	11/2	at Pittsburgh	L	16-20		
Sun	11/12	at Tampa Bay	L	6-20		
Sun	11/19	at Jacksonville	L	14-34		
Sun	11/26	CAROLINA	W	17-10		
Sun	12/3	INDIANAPOLIS	L (OT)	28-31		
Mon	12/11	at Miami	W	28-27		
Sun	12/17	HOUSTON	Noon	CBS		
Sun	12/24	SEATTLE	Noon	CBS		
Sun	12/31	at Houston	Noon*	FOX		
Sat/Sun	1/6-7	JACKSONVILLE	TBD	TBD		

All kickoff times Central

* Time, TV subject to change

AFC SOUTH STANDINGS

TEAM	W	L	Т	PCT	CONF	DIV
Jacksonville Jaguars	8	5	0	.615	6-4-0	4-1-0
Indianapolis Colts	7	6	0	.538	5-4-0	3-2-0
Houston Texans	7	6	0	.538	4-4-0	1-2-0
Tennessee Titans	5	8	0	.385	3-6-0	0-3-0

LAST WEEK: IND 14 at CIN 34, JAX 27 at CLE 31, HOU 6 at NYJ 30, TEN 28 at MIA 27

THIS WEEK (CT): PIT at IND (Sat 3:30), HOU at TEN (Sun 12:00), BAL at JAX (Sun 7:20)

<u>NEXT WEEK (CT):</u> IND at ATL (Sun 12:00), CLE at HOU (Sun 12:00), SEA at TEN (Sun 12:00), JAX at TB (Sun 3:05)

DECEMBER 12, 2023

GAME INFORMATION

Kickoff Time Venue	Nissan Stadium Nashville, Tenn. 1999 Matrix Helix Turf
Home Team	Tennessee Titans (5-8)
Media Guide Franchise since	 www.TennesseeTitans.com www.TennesseeTitans.com/Media 1960 (1960-96 Houston Oilers; 1997-98 Tennessee Oilers) Amy Adams Strunk (Controlling Owner/ Co-Chairman, Board of Directors); Kenneth S. Adams, IV (Board of Directors Co-Chair); Barclay Adams;
General Manager Defensive Coordinator Offensive Coordinator 2023 NFL Offensive Ra	Mike Vrabel (since 2018) Ran Carthon (since 2023) r Shane Bowen
Visiting Team	Houston Texans (7-6)

Visiting ream
Website
Franchise since
Co-Founder & Senior Chair Janice McNair
Chairman & CEO D. Cal McNair
General Manager Nick Caserio (since 2021)
Head Coach DeMeco Ryans (since 2023)
Defensive Coordinator Matt Burke
Offensive Coordinator Bobby Slowik
Special Teams Coordinator Frank Ross
2023 NFL Offensive Rank 9 (Total), 25 (Rush), 4 (Pass)
2023 NFL Defensive Rank 20 (Total), 8 (Rush), 26 (Pass)

Referee.....Clete Blakeman

Television	.CBS
In Nashville	WTVF NewsChannel 5, Paramount+
Mobile*	NFL+
* Live local and primetime games	only. Subscription required.
Play-by-Play	Spero Dedes
Analyst	Adam Archuleta
Reporter	Aditi Kinkhabwala
Radio	. Titans Radio Network

Flagship	. WGFX 104.5 FM-The Zone
Streaming	. Titans Mobile App (Nashville market
	only), TennesseeTitans.com (desktop)
Satellite Radio	. Sirius 113, XM 230, SXM 230,
	<u>siriusxm.us/TitansSXM</u> , Internet 830
Play-by-Play	. Mike Keith
Analyst	. Dave McGinnis
Gameday Host	. Rhett Bryan
Reporter	. Ramon Foster
·	

Gameday Promotions & Entertainment (subject to change)

Chantable Drive
Fans Will Receive Trapper Hats, presented by Pinnacle
(limited supply)
Honorary 12th Titan TBA
Legend of the Game Kevin Dyson
Tailgate Stage Jenny Teator
National Anthem Tiera Kennedy
Halftime
Honor Ceremony



SERIES AT A GLANCE

- > Overall series (regular & postseason): Titans lead 23-19
- Regular season series: Titans lead 23-19
- > Postseason series: None
- > Total points: Titans 891, Texans 993
- Current streak: One win by Texans
- > Titans at home vs. Texans: 12-9
- > Titans on the road vs. Texans: 11-10
- > Longest winning streak by Titans: 7 (2005-08)
- > Longest losing streak by Titans: 5 (2014-16)
- > Titans vs. Texans at Nissan Stadium: 12-9
- Last time at Nissan Stadium: TEXANS 19 at Titans 14 (12-24-22)
- Titans vs. Texans at NRG Stadium: 11-10
- Last Time at NRG Stadium: TITANS 17 at Texans 10 (10-30-22)
- First time: Texans 10 at TITANS 17 (11-10-02)
- > Mike Vrabel's record vs. Texans: 6-4
- DeMeco Ryans' record vs. Titans: 0-0
- > Mike Vrabel's record vs. DeMeco Ryans: 0-0

A TITANS VICTORY WOULD ...

- > Give the Titans a 5-1 record at Nissan Stadium in 2023.
- Improve the Titans' all-time record at Nissan Stadium to 117-88, including the regular season and playoffs. A win would give the Titans more total wins at Nissan Stadium (117) than the Astrodome (116-105-2), which would be the most at any venue in franchise history.
- Improve Mike Vrabel's career record to 56-45 as a head coach, including regular season and playoffs.
- Improve rookie QB Will Levis' starting record to 4-4.

GAMEDAY CHARITABLE DRIVE

THIS WEEK'S PARTNER: Toys for Tots

ITEMS NEEDED: New and unwrapped toys

Fans attending Sunday's game are encouraged to donate new and unwrapped toys for the annual <u>U.S. Marine Corps Toys for Tots Drive</u>. Collection sites will be positioned near the Nissan Stadium entrances, staffed by members of the U.S. Marine Corps Reserve. All toys collected during the drive will be used in the Marine Corps Reserve Toys for Tots program and distributed to children in Middle Tennessee.

GAME PREVIEW

TEAM NOTES

From Last Week's Game

Game Center Gamebook (PDF) Watch Highlights Postgame Press Conference Video: Mike Vrabel Jim Wyatt: Six Things That Stood Out Game Photos

Titans Information

New Stadium Information Titans 2023 Media Guide Titans Tickets Titans in the Community Nissan Stadium Information Titans Podcasts

SERIES HISTORY

The Titans-Texans rivalry is in its 22nd year since the expansion Texans began play and the AFC South was formed in 2002. In 42 games, the Titans are 23-19 against the Texans, including a 12-9 mark at Nissan Stadium and an 11-10 record at NRG Stadium.

The Texans defeated the Titans in the most recent matchup at Nissan Stadium. On Dec. 24, 2022, the Texans prevailed 19-14 after kickoff was delayed an hour due to Nashville-area power issues caused by extremecold temperatures (20 degrees at kickoff). Quarterback **Davis Mills** recorded the start and the win for the Texans, out-dueling Titans rookie starter **Malik Willis**.

In the first meeting of 2022, played on Oct. 30, Willis recorded his first career start. The Titans leaned on **Derrick Henry**, who rushed for 219 yards and a pair of touchdowns, and the team's 314 rushing yards ranked second in franchise history. The defense allowed only 161 yards, and the Titans won 17-10.

Several recent late-season battles with the Texans have had playoff implications for the Titans. On Jan. 9, 2022, they won 28-25 at Houston to clinch the top seed in the AFC playoff field.

In the 2020 season finale (Jan. 3, 2021), the Titans traveled to Houston needing a win to secure their first AFC South title since 2008. They got it when **Sam Sloman's** 37-yard field goal provided the margin in a 41-38 win, capping an historic afternoon during which Henry established a franchise record with 250 rushing yards and concluded the season with a franchise-record 2,027 rushing yards.

In the 2019 finale, the two eventual playoff teams met at NRG Stadium. The Texans had already clinched the AFC South, while the Titans went into the day potentially needing a win to secure the wild card berth. The Texans had defended their home turf a series-record seven consecutive times against the Titans, but the Titans came away with a 35-14 win.

The Titans franchise has a rich and storied history with the city of Houston. Under late owner **K.S.** "**Bud**" Adams Jr., the Titans existed as the Houston Oilers from 1960-96. In Houston, the Oilers won the first two American Football League Championships and made a total of 15 playoff appearances. The team moved to Tennessee in 1997 and in 1999 adopted the "Titans" moniker.

Ten players who spent a significant portion of their careers in a Houston Oilers uniform are enshrined in the Pro Football Hall of Fame, including former quarterback **Warren Moon**, outside linebacker **Robert Brazile**, defensive tackle **Curley Culp** and offensive lineman **Bruce Matthews**.

Current Titans Controlling Owner and Chairman **Amy Adams Strunk** is a graduate of the University of Texas and resides in Waller, Texas.

MOST RECENT MATCHUPS

2021 Week 11 • Nov. 21, 2021 • TEXANS 22 at Titans 13

The Texans defeat the Titans despite being 1-8 entering the contest against an 8-2 Titans team ... Rain develops in the first half and continues steadily throughout the remainder of the game ... Houston scores the game's first 19 points ... The Texans force five turnovers, led by Desmond King II's two interceptions ... Houston quarterback Tyrod Taylor rushes for 28 yards and two touchdowns on top of his 107 passing yards ... Wide receiver Dez Fitzpatrick notches his first career touchdown reception for the Titans, while tight end Anthony Firkser recovers a fumble in the end zone for the team's other touchdown.

2021 Week 18 • Jan. 9, 2022 • TITANS 28 at Texans 25

With their win in the regular season finale, the Titans clinch the first seed in the AFC playoffs ... They build a 21-0 lead in the second quarter before the Texans score 18 consecutive points in the second half ... With the score 21-18 in the fourth quarter, Ryan Tannehill escapes a near sack to complete a 36-yard pass to Nick Westbrook-Ikhine, leading to the decisive threeyard touchdown catch by Julio Jones ... Tannehill passes for 287 yards and touchdowns to four different receivers, out-dueling Texans rookie Davis Mills (301 yards, three touchdowns) ... The Titans offense totals 405 yards and converts 61.5 percent on third down (8-13).

2022 Week 8 • Oct. 30, 2022 • TITANS 17 at Texans 10

Derrick Henry rushes for 219 yards and two touchdowns on 32 carries, and the team's 314 rushing yards make up the second-best total in franchise history ... Henry records his fourth consecutive game against Houston with 200 rushing yards and multiple touchdowns ... Henry scores his 75th career touchdown to break Eddie George's franchise record (74) ... Rookie quarterback Malik Willis records his first NFL start with Ryan Tannehill inactive ... The Titans defense limits the Texans to 161 total yards, the fewest by a Titans opponent since 2010 ... Texans quarterback Davis Mills is sacked three times and throws one interception (Kristian Fulton).

2022 Week 16 • Dec. 24, 2022 • TEXANS 19 at Titans 14

The Texans earn their second win of the season ... The temperature at kickoff is 20 degrees, making it the coldest home game in Titans/Oilers history ... Kickoff is delayed one hour due to Nashville area power issues caused by the cold ... Malik Willis starts for an injured Ryan Tannehill at quarterback ... The Texans force three turnovers and sack Willis four times ... Derrick Henry rushes for 126 yards, including a 48-yard score ... The Texans score the go-ahead touchdown on a six-yard pass from Davis Mills to Brandin Cooks with 2:52 remaining in the fourth quarter.

PLAYER NOTES

ALL-TIME SERIES RESULTS

TITANS vs. TEXANS Titans lead 23-19

Date	Site	W/L	Score	Date	Site	W/	L Score
11-10-02	Ten	W	17-10	12-2-12	Ten	L	10-24
12-29-02	Hou	W	13-3	9-15-13	Hou	L	24-30 OT
10-12-03	Ten	W	38-17	12-29-13	Ten	W	16-10
12-21-03	Hou	W	27-24	10-26-14	Ten	L	16-30
10-17-04	Ten	L	10-20	11-30-14	Hou	L	21-45
11-28-04	Hou	L	21-31	11-1-15	Hou	L	6-20
10-9-05	Hou	W	34-20	12-27-15	Ten	L	6-34
12-11-05	Ten	W	13-10	10-2-16	Hou	L	20-27
10-29-06	Ten	W	28-22	1-1-17	Ten	W	24-17
12-10-06	Hou	W 2	26-20 OT	10-1-17	Hou	L	14-57
10-21-07	Hou	W	38-36	12-3-17	Ten	W	24-13
12-2-07	Ten	W	28-20	9-16-18	Ten	W	20-17
9-21-08	Ten	W	31-12	11-26-18	Hou	L	17-34
12-14-08	Hou	L	12-13	12-15-19	Ten	L	21-24
9-20-09	Ten	L	31-34	12-29-19	Hou	W	35-14
11-23-09	Hou	W	20-17	10-18-20	Ten	W	42-36 OT
11-28-10	Hou	L	0-20	1-3-21	Hou	W	41-38
12-19-10	Ten	W	31-17	11-21-21	Ten	L	13-22
10-23-11	Ten	L	7-41	1-9-22	Hou	W	28-25
1-1-12	Hou	W	23-22	10-30-22	Hou	W	17-10
9-30-12	Hou	L	14-38	12-24-22	Ten	L	14-19

STATISTICS

WHAT TO LOOK FOR THIS WEEK

DL DENICO AUTRY

Enters the game with nine sacks in 2023, which ties his career high (2018 and 2021). He will establish a new career high with a half sack. With one sack, he could register the team's 11th double-digit sack season in its "Titans era" (1999–present) and the first since Harold Landry III in 2021 (12).

K NICK FOLK

- Enters the game with an all-time NFL-record streak of 77 consecutive field goals made on attempts from less than 40 yards.
- Needs one point (99 entering the game) for his 11th career season and fourth consecutive season with at least 100 points.

RB DERRICK HENRY

- Can set the franchise record by recording his fourth consecutive game with at least two rushing touchdowns. He would become the eighth NFL player since the 1970 NFL-AFL merger to accomplish the feat.
- Needs 125 rushing yards (875 entering the game) to record his fifth career 1,000-yard rushing season.
- A 125-yard rushing effort would also make him the 10th player in NFL history to record at least five seasons with 1,000 rushing yards and 10 rushing touchdowns.
- Can record his 41st total 100-yard rushing game, including regular season (38) and playoffs (three). He would surpass **Earl Campbell** (40) for the most such games in franchise history. His 38th such regularseason game would be only one game behind only Campbell (39) for the franchise record.
- With six career 200-yard rushing games, he needs one more to surpass Adrian Peterson (six) and O.J. Simpson (six) for the most such games all-time.
- Enters the game with 88 career rushing touchdowns, which ranks 15th in NFL history. He needs two rushing touchdowns to tie Eric Dickerson (90) and Curtis Martin (90) for 13th place all-time.
- Can register his seventh game of 2023 with 100 or more scrimmage yards and his 49th career game (regular season) with 100-plus scrimmage yards. In franchise history, only Eddie George (54) has more.
- With 1,964 career rushing attempts, he needs 16 more to pass Earl Campbell (1,979) for the second-highest total in franchise history behind Eddie George (2,733).

WR DeANDRE HOPKINS

- Can extend his active streak to 159 consecutive games with a reception—every game he has played since he entered the NFL. He would surpass Marshall Faulk (158) for the third-longest such streak to begin a career in NFL history behind only Marvin Harrison (190 consecutive games) and Keyshawn Johnson (167).
- Can register his 43rd career 100-yard receiving game and his fourth 100-yard game as a member of the Titans.
- Enters the week with six touchdown catches in his last seven games.
- With 102 receiving yards (898 entering the game), he will register his seventh career 1,000-yard receiving season.

OLB HAROLD LANDRY III

- > With 39.5 career sacks (11th in franchise history), he needs a half sack to become the 11th player in franchise history with 40 career sacks.
- Has 7.5 sacks in his last eight games.
- Entering the contest with 8.5 sacks in 2023, he needs 1.5 sacks to reach 10 sacks for the second time in his career (12 in 2021).

QB WILL LEVIS

- Can become the fourth rookie quarterback in franchise history to start at least eight games, joining **Dan Pastorini** (eight starts in 1971), **Vince Young** (13 starts in 2006) and **Marcus Mariota** (12 starts in 2015).
- Can become the first Titans quarterback with consecutive 300-yard passing games since Matt Hasselbeck in 2011.

NOTABLE PERFORMANCES VS. THE TEXANS

DL DENICO AUTRY

- In 11 career games against the Texans, Autry has tallied 6.5 sacks.
- On 9/30/18 against Houston, Autry posted a career-best nine tackles and two sacks while with the Indianapolis Colts.
- On 12/9/18 at Houston, Autry tallied four tackles and two sacks during his time with the Colts.
- On 12/20/20 against Houston, Autry recorded four sacks and 1.5 sacks as a member of the Colts.
- On 12/24/22 against Houston, Autry tallied a season-high seven tackles and one sack with one forced fumble.

K NICK FOLK

On 10/10/21 at Houston, Folk made all four field goal attempts and one of two extra point attempts. Made a 21-yard field goal with 17 seconds left in the game to give the Patriots a 25-22 lead and win. It was the 11th gamewinning field goal of his career.

CB KRISTIAN FULTON

> On 10/30/22 at Houston, Fulton tallied three tackles and one interception.

LB JACK GIBBENS

On 12/24/22 against Houston, Gibbens recorded seven tackles and his first career interception.

RB DERRICK HENRY

- In 12 career games against the division-rival Texans, Henry has logged 225 carries for 1,380 yards and 12 touchdowns, including rushing scores of 52, 53, 75 and 94 yards, and added eight receptions for 83 yards. He has earned AFC Offensive Player of the Week honors four times after performances against Houston as he rushed for over 200 yards each time.
- On 12/29/19 at Houston, Henry rushed for a season-best 211 yards and three touchdowns.
- On 10/18/20 against Houston, Henry rushed for 212 yards and two touchdowns. Sealed the 42-36 overtime victory with a game-winning fiveyard touchdown run out of the Wildcat formation. Added two receptions for 53 yards.
- On 1/3/21 at Houston, Henry carried the ball 34 times for a franchiserecord 250 rushing yards with two touchdowns in the Titans' divisionclinching victory, and in the process, became the eighth player in NFL history to eclipse 2,000 rushing yards in a season.
- On 10/30/22 at Houston, Henry rushed for 219 yards and two touchdowns on 32 carries. He recorded his sixth career 200-yard rushing performance to tie O.J. Simpson and Adrian Peterson for the most in NFL history.

S AMANI HOOKER

On 1/3/21 at Houston, Hooker tallied an interception and two tackles. The interception led to a Titans field goal.

CB SEAN MURPHY-BUNTING

On 12/21/19 against Houston, Murphy-Bunting tallied four tackles, one sack and one forced fumble as a member of the Tampa Bay Buccaneers. It was the first and only sack of his career thus far and his first career forced fumble.

QB RYAN TANNEHILL

- On 10/25/15 against Houston, Tannehill completed 18 of 19 passes for 282 yards and four touchdowns for a perfect 158.3 passer rating while with the Miami Dolphins. He was named AFC Offensive Player of the Week.
- On 10/18/20 against Houston, Tannehill completed 30 of 41 passes for 366 yards and four touchdowns with one interception for a passer rating of 122.6. His yardage total was the fifth-highest number of his career and his second-highest figure in a Titans uniform. Registered his 20th career game-winning drive, his seventh as a Titan, and his fourth in 2020.
- On 1/3/21 at Houston, Tannehill completed 18 of 27 passes for 216 yards and one touchdown with no interceptions for a 103.3 passer rating. Added seven carries for 38 yards and a career-high-tying two touchdowns in the team's division-clinching victory.
- On 1/9/22 at Houston, Tannehill was named AFC Offensive Player of the Week after completing 23 of 32 passes for 287 yards with a career-hightying four touchdowns for a season-best 138.9 passer rating.

WR NICK WESTBROOK-IKHINE

On 11/21/21 against Houston, Westbrook-Ikhine led the team with a career-high 107 receiving yards on a career-best seven receptions.

TITANS-TEXANS: THE LAST MEETING



2022 Week 16: Titans 14, Texans 19 Saturday, Dec. 24, 2022 • 1:02 p.m. CT • Nissan Stadium

In Week 16 of the 2022 season, the Titans hosted the Texans for a Saturday matchup against the division opponent and fell to Houston by a score of 19-14.

Tennessee put up the game's first points with a five-play scoring drive in the opening stanza. With a first down at the Houston 48-yard line, RB Derrick Henry took the handoff and raced into the end zone for a 48-yard score, 7-0 Titans. However, Houston responded on the ensuing possession with a game-tying score. Texans QB Davis Mills connected with Texans TE Jordan Akins for a 30-yard gain, but then on third-and-goal, Mills fumbled the football. However, it was recovered in the end zone by Texans RB Royce Freeman for a touchdown, 7-7.

In the second stanza, the Texans recorded a 13-play possession that included two first-down rushes by Freeman. Ultimately, the Titans' defense forced Houston to settle for a field goal as Texans K Ka'imi Fairbairn converted a 25-yard attempt, 10-7 Texans.

Tennessee took the lead back in the third quarter. With a drive that began at their own 48-yard line, QB Malik Willis scrambled for a 12-yard first down, WR Treylon Burks sprinted for a15 yards on a reverser, and then Willis logged his first career touchdown on a 14-yard rushing score. The Titans pulled ahead, 14-10.

However, Houston scored nine points in the final stanza to take the lead back and seal a win. First, Texans LB Jake Hansen forced Henry to fumble the ball and it was recovered by Texans DL Jonathan Greenard at the Houston 42-yard line. The Texans capitalized on the turnover and tacked on a 27-yard field goal to take the lead, 14-13.

Then later in the fourth quarter, Houston logged a five-play scoring possession that included a 20-yard pass from Mills to Texans WR Phillip Dorsett, and a 37-yard ball to Texans WR Amari Rodgers. Ultimately Mills found Texans WR Brandin Cooks in the end zone for a six-yard touchdown. Houston elected to attempt a two-point conversion, but the pass failed as the Texans were able to preserve a 19-14 victory at Nissan Stadium.



TEAM STATISTICS

	Texans	Titans
TOTAL FIRST DOWNS	15	16
THIRD DOWN EFFICIENCY	5-14-35.7%	4-12-33.3%
FOURTH DOWN EFFICIENCY	0-1-0.0%	1-2-50.0%
TOTAL NET YARDS	285	272
Plays - Avg.	63-4.5	58-4.7
NET YARDS RUSHING	70	184
Rushes - Avg.	30-2.3	31-5.9
NET YARDS PASSING	215	88
Sacks - Yards Lost	1-3	4-11
PASS ATT-COMP-INT	32-20-1	23-14-2
PUNTS - Avg.	5-44.2	6-50.2
Net Punting Average	41.0	43.3
PUNT RETURNS - Yards	5-41	2-16
KICKOFF RETURNS - Yards	2-51	4-85
INTERCEPTIONS - Yards	2-26	1-7
PENALTIES Number and Yards	4-35	5-30
FUMBLES Number and Lost	2-0	2-1
TOUCHDOWNS	2	2
EXTRA POINTS Made-Attempts	1-2	2-2
RED ZONE EFFICIENCY	2-4-50%	1-1-100%
GOAL TO GO EFFICIENCY	2-3-67%	0-0-0%
SAFETIES	0	0
GIVEAWAYS	1	3
TAKEAWAYS	3	1
TIME OF POSSESSION	33:03	26:57

SCORING						
	1	2	3	4	Final	
Houston	7	3	0	9	19	
Tennessee	7	0	7	0	14	

TEAM	SCORING PLAY	TIME
Titans	D.Henry 48 yd. run (R.Bullock kick)	1-8:48
Texans	R.Burkhead fumble recovery in end zone (K.Fairbairn kick)	1-2:34
Texans	K.Fairbairn 25 yd. Field Goal	2-6:50
Titans	M.Willis 14 yd. run (R.Bullock kick)	3-8:51
Texans	K.Fairbairn 22 yd. Field Goal	4-7:25
Texans	B.Cooks 6 yd. pass from D.Mills (pass failed)	4-2:52

Missed FGs: None Attendance: 66.634 Time of Game: 2:42 Weather: 20°, Wind W 10 mph Referee: Shawn Smith

ARTERS	DEFENSE	

CLICK TO WATCH

HIGHLIGHTS

TEX	ANS	STARTERS			
OFF	ENS	E	DEFE	NSE	
ΤE	6	J.Driskel	DE	55	J.Hughes
WR	15	C.Moore	DT	91	R.Lopez
LT	78	L.Tunsil	DT	96	M.Collins
LG	71	T.Howard	DE	45	O.Okoronkwo
С	54	S.Quessenberry	LB	48	C.Harris
RG	60	A.Cann	LB	58	C.Kirksey
RT	67	C.Heck	DB	2	T.Thomas
ΤE	88	J.Akins	DB	21	S.Nelson
WR	13	B.Cooks	CB	25	D.King
QB	10	D.Mills	S	36	J.Owens
RB	26	R Freeman	S	5	J Pitre

TEXANS INDIVIDUAL STATISTICS

Rushing		Att	Yds	Avg		Lg	TD
R.Freeman		16	32	2.0		5	0
D.Ogunbowale		8	28	3.5		8	0
D.Mills		4	8	2.0		5	0
J.Driskel		2	2	1.0		2	0
Total		30	70	2.3		8	0
	• · ·	•	N L	-			
Passing	Att	Cmp			Lg		Rt
D.Mills	28	17		1	37		76.2
J.Driskel	4	3		0	15		106.2
Total	32	20	218	1	37	1	79.9
Receiving		No	Yds	Avg		Lg	TD
B.Cooks		4	34	8.5		16	1
P.Dorsett		3	45	15.0		20	0
J.Akins		3	39	13.0		30	0
C.Moore		2	25	12.5		13	0
B.Jordan		2	21	10.5		15	0
R.Burkhead		2	7	3.5		5	0
A.Rodgers		1	37	37.0		37	0
R.Freeman		1	6	6.0		6	0
J.Driskel		1	4	4.0		4	0
T.Hairston		1	0	0.0		0	0
Total		20	218	10.9		37	1
Interceptions		No	Yds	Avg		Lq	TD
C.Harris		1	20	20.0		20	0
J.Pitre		1	6	6.0		6	Ő
Total		2	26	13.0		20	Ő
Loading Tackl	ore	Pros	e Boy I	Totals	•		

Leading Tacklers (Press Box Totals)

J.Pitre 9-7-2; C.Kirksey 6-6-0; C.Harris 6-5-1

Sacks: O.Okoronkwo 2; J.Owens 1; B.Cashman 1 FF: J.Hansen 1; J.Hughes 1 FR: J.Greenard 1

TITANS STARTERS									
OFF	ENS	E	DEFE	NSE					
WR	19	C.Conley	OLB	48	B.Dupree				
ΤE	87	G.Swaim	DT	98	J.Simmons				
LT	71	D.Daley	NT	93	T.Tart				
LG	55	A.Brewer	DL	96	D.Autry				
С	62	C.Levin	LB	56	M.Rice				
RG	70	J.Roos	LB	41	Z.Cunningham				
RT	78	N.Petit-Frere	CB	21	R.McCreary				
WR	15	N.Westbrook-Ikhine	CB	30	T.Avery				
WR	2	R.Woods	DB	28	J.Kalu				
QB	7	M.Willis	S	47	A.Adams				
RB	22	D.Henry	S	31	K.Byard				

TITANS INDIVIDUAL STATISTICS

Rushing		Att	Yds	Avg		Lg	TD
D.Henry		23	126	5.5		48	1
M.Willis		7	43	6.1		14	1
T.Burks		1	15	15.0		15	0
Total		31	184	5.9		48	2
_ .	• · · ·						
Passing	Att	Cmp		TD	Lg	IN	Rt
M.Willis	23	14		0	15	_	34.5
Total	23	14	99	0	15	2	34.5
Receiving		No	Yds	Avg		Lg	TD
R.Woods		4	30	7.5		10	0
N.Westbrook-II	khine	2	23	11.5		14	0
A.Hooper		2	20	10.0		15	0
H.Haskins		2	17	8.5		9	0
D.Henry		2	0	0.0		5	0
C.Okonkwo		1	10	10.0		10	0
G.Swaim		1	-1	-1.0		-1	0
Total		14	99	7.1		15	0
Interceptions		No	Yds	Avg		Lg	TD
J.Gibbens		1	7	7.0		7	0
Total		1	7	7.0		7	0

1 Leading Tacklers (Press Box Totals)

M.Rice 9-7-2; K.Byard 8-5-3; D.Autry 7-5-2; J.Gibbens 7-4-3

Sacks: D.Autry 1 FF: D.Autry 1 FR: None

STATISTICS

TENNESSEE

REGULAR SEASON

W/L

L W (OT)

L

W

W

L

L

1

W

W

L (OT)

L

Opponent

Cincinnati

Atlanta

Carolina

at Miami

Houston

Seattle

at Houston

Jacksonville

at New Orleans

L.A. Chargers at Cleveland

at Indianapolis

at Pittsburgh

at Tampa Bay

at Jacksonville

Indianapolis

Baltimore (London) L

Date 09/10

09/17

09/24

10/01

10/08

10/15

10/29

11/02

11/12

11/19

11/26

12/03

12/11

12/17

12/24

12/31

TBD

2023 TALE OF THE TAPE

2023 TAL	FOF		AHE
OFFENSE	Hou.	Contraction of the second s	NFL/Av
GAMES (Won-Lost) FIRST DOWNS	7-6 252	5-8 231	 251.6
Rushing	64	76	82.9
Passing	168	123	144.6
Penalty	20	32	24.1
YDS GAINED (tot) Avg per Game	4612 354.8	3908 300.6	4317.1
RUSHING (net)	1256	1390	1460.0
Avg per Game	96.6	106.9	112.3
Rushes	340	336	348.2
Yards per Rush PASSING (net)	3.7 3356	4.1 2518	4.2 2857.1
Avg per Game	258.2	193.7	219.8
Passes Att.	449	388	442.2
Completed Pct Completed	279 62.1	233 60.1	284.3 64.3
Yards Gained	3661	2797	3082.0
Sacked	37	43	34.0
Yards Lost	305	279	224.8
Had intercepted Yards Opp Ret	5 86	9 72	10.2 129.7
Opp TDs on Int	0	1	1.1
PUNTS	59	61	54.6
Avg Yards	46.4	51.4	47.3
PUNT RETURNS Avg Return	21 8.2	35 8.0	23.8 9.4
Returned for TD	0	0	0.2
KICKOFF RETURNS	12	16	13.2
Avg Return	25.7	20.4	22.9
Returned for TD PENALTIES	1 84	0 87	0.1 78.5
Yards Penalized	719	691	650.6
FUMBLES BY	14	15	15.8
Fumbles Lost	6 16	8 16	7.6 15.8
Opp Fumbles Opp Fum Lost	8	8	7.6
POSS. TIME (avg)	29:16	29:13	30:00
TOUCHDOWNS	31	23	30.9
Rushing Passing	9 21	12 11	11.4 17.6
Returns	1	0	1.8
	24/25	21/22	96%
2-PT CONVERSIONS	1/6	1/1	53%
FIELD GOALS/FGA POINTS SCORED	25/29 287	26/27 241	22/26 282.3
I OINTO SCORED	207		202.0
DEFENSE	Hou.	Tenn.	NFL/Av
POINTS ALLOWED	279	282	282.3
OPP FIRST DOWNS Rushing	260 86	252 83	251.6 82.9
Passing	145	139	144.6
Penalty	29	30	24.1
OPP YARDS GAINED	4453 342.5	4410 339.2	4317.1
Avg per Game OPP RUSHING(net)	342.5 1243	339.2 1432	1460.0
Avg per Game	95.6	110.2	112.3
Rushes	350	377	348.2
Yards per Rush OPP PASSING(net)	3.6	3.8	4.2
Avg per Game	3210 246.9	2978 229.1	2857.1 219.8
Passes Att.	445	424	442.2
Completed	306	286	284.3
Pct Completed Sacked	68.8 31	67.5	64.3 34.0
	31 226	37 254	34.0 224.8
Yards Lost		3	10.2
Yards Lost INTERCEPTED BY	11		129.7
INTERCEPTED BY Yards Returned	63	38	
INTERCEPTED BY Yards Returned Returned for TD	63 0	0	1.1
INTERCEPTED BY Yards Returned Returned for TD OPP PUNT RETURNS	63 0 18	0 23	1.1 23.8
INTERCEPTED BY Yards Returned Returned for TD	63 0	0	1.1
INTERCEPTED BY Yards Returned Returned for TD OPP PUNT RETURNS Avg return OPP KICKOFF RET Avg return	63 0 18 6.1 22 22.1	0 23 10.7 24 22.9	1.1 23.8 9.4 13.2 22.9
INTERCEPTED BY Yards Returned Returned for TD OPP PUNT RETURNS Avg return OPP KICKOFF RET Avg return OPP TOUCHDOWNS	63 0 18 6.1 22 22.1 29	0 23 10.7 24 22.9 26	1.1 23.8 9.4 13.2 22.9 30.9
INTERCEPTED BY Yards Returned Returned for TD OPP PUNT RETURNS Avg return OPP KICKOFF RET Avg return	63 0 18 6.1 22 22.1	0 23 10.7 24 22.9	1.1 23.8 9.4 13.2 22.9

2023 SCHEDULE & RESULTS

TEXANS

		REGULAR SE	ASON	
Score	Date	Opponent	W/L	Score
15-16	09/10	at Baltimore	L	9-25
27-24	09/17	Indianapolis	L	20-31
3-27	09/24	at Jacksonville	W	37-17
27-3	10/01	Pittsburgh	W	30-6
16-23	10/08	at Atlanta	L	19-21
16-24	10/15	New Orleans	W	20-13
28-23	10/29	at Carolina	L	13-15
16-20	11/05	Tampa Bay	W	39-37
6-20	11/12	at Cincinnati	W	30-27
14-34	11/19	Arizona	W	21-16
17-10	11/26	Jacksonville	L	21-24
28-31	12/03	Denver	W	22-17
28-27	12/10	at N.Y. Jets	L	6-30
	12/17	at Tennessee		
	12/24	Cleveland		
	12/31	Tennessee		
	01/07	at Indianapolis		

2023 REGULAR SEASON INDIVIDUAL LEADERS

Passing		Att	Cmp	Yds	Pct	Y/Att	TD	Int	Lg	Sack/Lost	
Titans	W. Levis	223	130	1,593	58.3	7.1	8	3	61t	20/114	8
	R. Tannehill	158		1,128	62.0	7.1	2	6	70	19/135	
Texans	C. Stroud	441	275	3,631	62.4	8.2	20	5	75t	35/301	9
Rushing		No.	Yds	Avg	Long	TD					
Titans	D. Henry	214	875	4.1	63	10					
	T. Spears	73	358	4.9	23	1					
Texans	D. Singletary	141	590	4.2	22	3					
	D. Pierce	133	391	2.9	22	2					
	C. Stroud	35	143	4.1	16	3					
Receiving	l	No.	Yds	Avg	Long	TD					
Titans	D. Hopkins	57	898	15.8	61t	6					
	C .Okonkwo	40	359	9.0	39	0					
	T. Spears	39	281	7.2	48	0					
	N. Westbrook-Ikh		337	12.5	33t	3					
	D. Henry	23	202	8.8	46	0					
Texans	N. Collins	60	1,004	16.7	59	6					
	T. Dell	47	709	15.1	68t	7					
	D. Schultz	40	455	11.4	31	5					
	R. Woods	31	324	10.5	26	1					
Intercepti	ons	No.	Yds	Avg	Long	TD					
Titans	(three tied)	1									
Texans	D. Stingley	4	17	4.3	14	0					
Punting		No.	Yds	Avg	Net	тв	In	Lg	в		
Titans	R. Stonehouse	e 53	2,812	53.1	43.9	10	28	74	1		
Texans	C. Johnston	45	2,146	47.7	44.1	3	18	74	0		
Punt Retu	rns	No.	FC	Yds	Avg	Lg	TD				
Titans	E. Garror	21	5	159	7.6	15	0				
Texans	T. Dell	11	6	100	9.1	20	0				
Kickoff Re	aturns	No.	Yds	Avg	Lg	TD					
Titans	T. Spears	13	270	20.8	33	0					
Texans	D. Singletary	4	90	22.5	35	Ő					
Toxuno	M. Boone	4	66	16.5	25	0					
Scoring/K	ickore	PAT	FG	Pts							
Titans		21/22	26/27	99							
Texans		14/14	18/19	68							
Sacks		Tot									
Titans	D. Autry	9.0									
Texans	J. Greenard	10.0									
Tackles		Tot	Solo	Asst							
Titans	A. Al-Shaair	124	64	60							
Texans	B. Cashman	85	50	35							

Rtg

86.8

71.9

98.8

2023 INDIVIDUAL NFL RANKINGS

(qualifiers only, where applicable)

Category	Team	Player	Stat	NFL Rank
Passer Rating	Titans	Will Levis	86.8	21
	Texans	C.J. Stroud	98.7	5
Passing Yards	Titans	Will Levis	1,593	29
	Texans	C.J. Stroud	3,631	2
Passing TDs	Titans	Will Levis	8	27t
	Texans	C.J. Stroud	20	9t
Rushing Yards	Titans	Derrick Henry	875	3
	Texans	Devin Singletary	590	31
Rushing Average	Titans	Derrick Henry	4.09	24
	Texans	Devin Singletary	4.18	20
Rushing TDs	Titans	Derrick Henry	10	4t
	Texans	D. Singletary, C. Stro	ud 3	39t
Receptions	Titans	DeAndre Hopkins	57	32t
	Texans	Nico Collins	60	27t
Receiving Yards	Titans	DeAndre Hopkins	898	16
	Texans	Nico Collins	1,004	11
Receiving TDs	Titans	DeAndre Hopkins	6	14t
	Texans	Tank Dell	7	6t
Sacks	Titans	Denico Autry	9.0	16t
	Texans	Jonathan Greenard	10.0	12t
Interceptions	Titans	(three tied)	1	76t
	Texans	Derek Stingley Jr.	4	4t

2023 SITUATIONAL RECORDS

TENNESS	EE TITANS	HOUSTO	N TEXANS
Home	4 - 2	Total	7 - 6
Away	1 - 6	Home	5 - 2
Grass	1 - 4	Away	2 - 4
Turf	4 - 4	Grass	1 - 1
AFC	3 - 6	Turf	6 - 5
NFC	2 - 2	AFC	4 - 4
In Division	0 - 3	NFC	3 - 2
Out Division	5 - 5	In Division	1 - 2
Indoor	0 - 1	Out Division	6 - 4
Outdoor	5 - 7	Indoor	5 - 2
Total	5 - 8	Outdoor	2 - 4
September	1 - 2	September	1 - 2
October	2 - 2	October	2 - 2
November	1 - 3	November	3 - 1
December	1 - 1	December	1 - 1
Sunday	4 - 7	Sunday	7 - 6
Monday	1 - 0		
Thursday	0 - 1		

THE TITANS ARE 10-5 ON SHORT WEEKS SINCE MIKE VRABEL WAS HIRED IN 2018

THIS WEEK'S NFL SCHEDULE

All Times Central

Thursday, Dec. 14			
Los Angeles Chargers	at Las Vegas	7:15	Prime Video
Coturday Dec 14			
Saturday, Dec. 16			
Minnesota	at Cincinnati	12:00	NFLN
Pittsburgh	at Indianapolis	3:30	NFLN
Denver	at Detroit	7:15	NFLN
Sunday, Dec. 10			a starter
Atlanta	at Carolina	12:00	FOX
Chicago	at Cleveland	12:00	FOX
Tampa Bay	at Green Bay	12:00	FOX
New York Jets	at Miami	12:00	CBS
Kansas City	at New England	12:00	FOX
New York Giants	at New Orleans	12:00	FOX
Houston	at Tennessee	12:00	CBS
San Francisco	at Arizona	3:05	CBS
Washington	at Los Angeles Rams	3:05	CBS
Dallas	at Buffalo	3:25	FOX
Baltimore	at Jacksonville	7:20	NBC
Monday, Dec. 11			
Philadelphia	at Seattle	7:15	ESPN

LAST WEEK'S STARTERS

Titans vs. Dolphins | Texans vs. Jets

	TI	TANS OFFENSE		TE	XANS DEFENSE
WR	10	DeAndre Hopkins	DE	51	Will Anderson
LT	79	Jaelyn Duncan	DT	96	Maliek Collins
LG	77	Peter Skoronski	DT	98	Sheldon Rankins
С	55	Aaron Brewer	DE	52	Jonathan Greenard
RG	60	Daniel Brunskill	WILL	48	Christian Harris
RT	75	Dillon Radunz	MIKE	6	Denzel Perryman
TE	88	Trevon Wesco	NKL	53	Blake Cashman
WR	15	Nick Westbrook-Ikhine	СВ	24	Derek Stingley
WR	16	Treylon Burks	СВ	21	Steven Nelson
QB	8	Will Levis	S	1	Jimmie Ward
RB	22	Derrick Henry	S	5	Jalen Pitre
		-			
				TE	

TITANS DEFENSE

DL	96	Denico Autry	TE	9
NT	93	Teair Tart	LT	78
DT	95	Kyle Peko	C/G	70
OLB	49	Arden Key	C/G	63
ILB	50	Jack Gibbens	G	69
ILB	2	Azeez Al-Shaair	Т	77
СВ	21	Roger McCreary	WR	2
СВ	23	Tre Avery	WR	85
СВ	0	Sean Murphy-Bunting	WR	12
S	35	K'Von Wallace	QB	7
S	37	Amani Hooker	RB	26

aerson
Collins
n Rankins
an Greenard
in Harris
Perryman
Cashman
Stingley
Nelson
Ward
itre

	TEXANS OFFENSE												
TE	9	Brevin Jordan											
LT	78	LaremyTunsil											
C/G	70	Juice Scruggs											
C/G	63	Michael Deiter											
G	69	Shaq Mason											
Т	77	George Fant											
WR	2	Robert Woods											
WR	85	Noah Brown											
WR	12	Nico Collins											
QB	7	C.J. Stroud											
RB	26	Devin Singletary											

Page 7

MEDIA

WHERE THE TEAMS RANK IN 2023

	2022 OFFENSIV	E STATISTICS AND N	IFL RANKING	2022 DEFENSIVE STATISTICS AND NFL RANKING						
		TITANS	TEXANS		TITANS	TEXANS				
1	OFFENSIVE CATEGORY	STAT (RANK)	STAT (RANK)	DEFENSIVE CATEGORY	STAT (RANK)	STAT (RANK)				
	Yards / Game	300.6 (25)	354.8 (9)	Yards / Game	339.2 (17)	342.5 (20)				
1	Yards / Play	5.10 (21)	5.58 (8)	Yards / Play	5.26 (16)	5.39 (22)				
	Rushing Yards / Game	106.9 (18)	96.6 (25)	Rushing Yards / Game	110.2 (14)	95.6 (8)				
5	Rushing Yards / Play	4.14 (17)	3.69 (29)	Rushing Yards / Play	3.80 (6)	3.55 (2)				
	Passing Yards / Game	193.7 (24)	258.2 (4)	Passing Yards / Game	229.1 (22)	246.9 (26)				
	Passing Yards / Play	6.49 (14)	7.47 (3)	Passing Yards / Play	7.02 (26)	7.21 (30)				
	Interception Rate	2.32% (19)	1.11% (1)	Interception Rate	0.71% (32)	2.47% (15)				
	Sacks / Pass Attempt	11.08% (29)	8.24% (23)	Sacks / Pass Attempt	8.73% (10)	6.97% (23)				
	First Downs / Game	17.8 (25)	19.4 (15t)	First Downs / Game	19.4 (17)	20.0 (20t)				
	Punt Return Avg	8.0 (23t)	8.2 (22)	Punt Return Avg	10.7 (22)	6.1 (3)				
2	Kickoff Return Avg	20.4 (27)	25.7 (7)	Kickoff Return Avg	22.9 (17)	22.1 (12)				
1	Field Goals Made	96.30% (4)	86.21% (15)	3rd Down Pct	37.64% (14)	39.31% (19)				
2	3rd Down Pct	32.72% (29)	39.89% (15)	4th Down Pct	64.71% (29t)	52.94% (20t)				
_	4th Down Pct	53.85% (11)	37.50% (30t)	Red Zone Pct	37.50% (1)	54.76% (17t)				
	Red Zone Pct	43.59% (30)	53.49% (18t)	Goal to Go%	41.67% (1)	72.00% (17t)				
1	Goal to Go%	58.82% (28t)	69.57% (19)	Points / Game	21.7 (17t)	21.5 (16)				
	Avg Time of Possession	29:13 (21)	29:16 (20)	Point Differential / Game	-3.2 (25)	0.6 (15)				
	Points / Game	18.5 (25)	22.1 (13)	Yard Differential / Game	-38.6 (22)	12.2 (12)				
	Turnover Ratio	-6 (25)	+8 (5)							

TEXANS HEAD COACH DeMECO RYANS

MEDIA

TEAM NOTES

GAME PREVIEW

- Regular season record: 7-6 **Overall record: 7-6**
- vs. Titans: 0-0

Stephen Adegoke

- on the road vs. Titans: 0-0 at home vs. Titans: 0-0 •
- vs. Mike Vrabel: 0-0

Leander Wallace

Rod Wright

- Year as Texans head coach: 1 Year as NFL head coach: 1

DeMeco Ryans' Assistant Coaching Staff:

Sean Baker
Danny Barrett
Ben Bolling
Matt Burke
Jacques Cesaire
Shane Day
Jarrod James
Jerrod Johnson
Chris Kiffin
Bill Lazor
Ben McDaniels
DeNarius McGhee
Ryan Milus
Jake Moreland
Jake Olson
Cole Popovich
Frank Ross
Bobby Slowik
Chris Strausser
Cory Undlin
Dino Vasso

Safeties Assistant Special Teams **Running Backs Defensive Assistant Defensive Coordinator Defensive Line** Senior Offensive Assistant **Offensive Assistant** Quarterbacks Linebackers Senior Offensive Assistant Wide Receivers/Pass Game Coordinator Offensive Assistant **Defensive Assistant Tight Ends** Assistant to the Coaches Assistant Offensive Line Special Teams Coordinator Offensive Coordinator Offensive Line **Defensive Passing Game Coordinator** Cornerbacks Offensive Quality Control Assistant Offensive Line

DeMeco Ryans was named the sixth head coach in Texans history on Jan. 31, 2023. Ryans arrived in Houston after six seasons with the 49ers, most recently as the team's defensive coordinator for two seasons (2021-22).

Ryans was named the 2022 PFWA Assistant Coach of the Year after helping lead San Fransisco to the NFC Championship. The 49ers ranked first in total defense (300.6 yards per game), total points allowed (277) and points allowed (16.3 per game). Under his leadership, 49ers defensive lineman Nick Bosa garnered AP Defensive Player of the Year honors in 2022, linebacker Fred Warner earned two first-team All-Pro honors (2020, 2022) and defensive back Talanoa Hufanga earned first-team All-Pro and Pro Bowl honors in 2022.

In his first season as defensive coordinator, Ryans helped the 49ers allow the third-fewest yards per game in the NFL (310.0) and surrender the sixth-fewest passing yards per game (206.5). Prior to his time as coordinator, Ryans served as the 49ers' inside linebackers coach from 2018 to 2020 and the team's defensive quality control coach in 2017, his first NFL coaching job.

As a player, Ryans was originally drafted by the Texas in the second round (33rd overall) of the 2006 NFL Draft. He was named first-team All-Pro in 2007, was selected to the Pro Bowl in 2007 and 2009, and currently sits as the second-leading tackler in franchise history (636).

A native of Bessemer, Ala., Ryans played collegiately at the University of Alabama from 2002 to 2005. As a senior, he was a unanimous All-American selection, Southeastern Conference Defensive Player of the Year and earned first team All-SEC honors.

DeMECO RYANS' COACHING BACKGROUND

2023-present: Houston Texans - Head Coach										
2021-22:	San Fransisco 49ers - Defensive Coordinator									
2018-20:	San Fransisco 49ers - Inside Linebackers									
2017:	San Fransisco 49ers - Defensive Quality Control									

STATISTICS



GAME PREVIEW

TEAM NOTES

TITANS-TEXANS CONNECTIONS

TEAM AND LOCAL CONNECTIONS

FORMER TITANS

- Texans wide receiver Robert Woods played for the Titans in 2022. In 17 games, he recorded 53 receptions for 527 yards and two touchdowns.
- Texans cornerback Desmond King II played for the Titans in 2020. The Titans traded for King from the Los Angeles Chargers prior to the 2020 trade deadline. King saw action in nine games with five starts and totaled 21 tackles, one sack and two passes defensed.
- > Texans defensive coordinator Matt Burke spent five total seasons with the Titans coaching staff as an administrative assistant from 2004-05 and a defensive assistant/quality control coach from 2006-08.

FORMER TEXANS

- > Titans head coach Mike Vrabel was with the Texans for four seasons, coaching linebackers from 2014-16 and serving as defensive coordinator in 2017. He was hired by the Titans in 2018.
- > Titans offensive coordinator Tim Kelly coached for the Texans from 2014-21. He served in several different coaching roles, including offensive quality control (2014-16), assistant offensive line (2016), tight ends (2017-18), offensive coordinator (2019-21) and quarterbacks (2020).
- Titans defensive coordinator Shane Bowen was a defensive assistant for the Texans from 2016-17
- Titans assistant director of sports performance Brian Bell served as strength and conditioning assistant for the Texans from 2015-17.
- Titans inside linebacker coach Bobby King coached for the Texans from 2017-22, leading the linebackers from 2017-20 and coaching the defensive line from 2021-22.

TEXANS WITH NASHVILLE/TENNESSEE AREA CONNECTIONS

> Texans offensive lineman Shaq Mason is a native of Columbia, Tenn., and attended Columbia Central High School, where he played offensive line and defensive tackle and was named all-state and all-district in 2009 and 2010.

TITANS WITH HOUSTON/TEXAS AREA CONNECTIONS

- Titans running backs coach and run game coordinator Justin Outten served as assistant head coach, offensive coordinator, and offensive line coach at Westfield High School in Houston.
- Titans offensive lineman Aaron Brewer was born in Dallas and attended Skyline (Texas) High School where he earned All-District 9-6A first-team honors at guards and was rated a two-star recruit by Rivals. He then played collegiately at Texas State from 2016-19, where he appeared in 48 games with 47 consecutive starts along all five offensive line positions.
- > Titans guarterback Rvan Tannehill was born in Lubbock. Texas. and grew up in Big Spring, Texas. He attended Big Spring High School, where he received first-team All-CIF honors. He played collegiately at Texas A&M, where he was a four-year letterman (2008-11) and two-year starter as a quarterback. He also played wide receiver for the Aggies.
- Titans linebacker Jack Gibbens was born in Bulverde, Texas, and attended Smithson Valley (Texas) High School, where he was named first-team all-district as a senior. Gibbens initially attended Abilene Christian University for four seasons (2017-2020) before graduating and transferring to the University of Minnesota.
- Titans outside linebacker Trevis Gipson was born in Cedar Hill, Texas, and spent his senior season at Cedar Hill High School after tranferring from Berkner High School (Richardson). His mother, Cassundra, ran track at North Texas and his father, Thomas, played basketball at the University of Texas.
- Titans defensive line coach Terrell Williams served in the same role at Texas A&M from 2010-11.
- Titans director of football administration John Streicher served as director of football operations at Texas State from 2016-17.
- Titans inside linebackers assistant Zak Kuhr coached running backs > and was co-offensive coordinator at Texas State from 2017-18. He then served as an offensive analyst at the University of Texas in 2019.
- Titans linebackers coach Bobby King played at the University of Texas-El Paso from 1998-2000 before becoming a student assistant on the staff for the Miners from 2002-03. He then coached defensive line at West Texas A&M in 2005 and returned to serve the same role from 2008-09.

FORMER COLLEGE TEAMMATES

Ë	WR Chris Moore RB Mike Boone	(2011-15) (2014-16)
N	Image: DL Khalil Davis	(2014-18) (2015-19)
FAU	LB Azeez Al-Shaair	(2015-18) (2016-18)

FORMER NFL TEAMMATES

	WR DeAndre Hopkins	(2020-22)	
\$	DE Myjai Sanders OL Josh Jones	(2022) (2020-22)	PLAYER NOTES
\	OL Daniel Brunskill	(2018-22)	ER NO
V 5	TE Eric Saubert	(2017-18)	OTES
	LB Luke Gifford	(2019-22)	
	DL Maliek Collins WR Noah Brown TE Dalton Schultz	(2016-19) (2017-22) (2018-22)	2
<u> </u>	DL Kyle Peko	(2019)	MEDIA
The state	DE Jerry Hughes RB Devin Singletary	(2013-21) (2019-21)	
<u> </u>	OLB Trevis Gipson TE Trevon Wesco	(2020-22) (2022)	
V	DB DeAndre Houston	(2016-22)	ST
No	DB Mike Brown	(2022)	STATISTICS
	QB Case Keenum DB Tavierre Thomas	(2020-21) (2018-20)	ICS

TITANS-TEXANS CONNECTIONS

	FOR	MER NFL TEAMMAT	ES			TE Trevon Wesco	(2019-21)
	1	Justin Outten (coach) TE Eric Saubert	(2022) (2021-22)	NEW YOUR	5	K Nick Folk DL Sheldon Rankins OL George Fant	(2010-16) (2021-22) (2020-22)
γ 3.		FB Andrew Beck DB Mike Boone	(2021-22) (2019-22) (2021-22)		X/	LB Neville Hewitt LB Blake Cashman	(2018-20) (2019-21)
	1	Justin Outten (coach)	(2019-21)	A	Ĩ	OL Andre Dillard	(2019-22)
9	W	DB Ka'dar Hollman	(2019-20)	(A	S>	DL Derek Barnett P Cameron Johnson	(2017-22) (2018-22)
	Ô	OLB Arden Key	(2020)			TE Kevin Rader DB Terrell Edmunds	(2020-22) (2018-22)
	D.	DB Desmond King	(2016-19)	Steelers	•	DB Steven Nelson	(2019-20)
		DL Jaleel Johnson	(2017-20)				
	S	DB Mike Boone QB Case Keenum	(2018-20) (2017)	S	¥0	LB Azeez Al-Shaair OL Daniel Brunskill OLB Arden Key	(2019-22) (2019-22) (2021)
FI	Ĩ	QB Ryan Tannehill Terrell Williams (coach)	(2012-18) (2015-17)		- Star	Ran Carthon (GM) DB Jimmie Ward	(2017-22) (2014-22)
- And	S	LB Neville Hewitt OL Laremy Tunsil	(2015-17) (2016-18)			CB Sean Murphy-Bunting	(2019-22)
			(0040.00)	200		Lori Locust (coach) RB Dare Ogunbowale	(2019-22)
		K Nick Folk	(2019-22)	B	- Sector And	OL Shaq Mason	(2022)
	3	OL Shaq Mason	(2015-21)				

CAREER GAME-BY-GAME STATS VS. THE TEXANS: TITANS OFFENSE QUARTERBACKS

Ryan Tannehill (Passing) Yd/A G/S Cmp TD TD% Int% Sk W-I Att Pct Yds Int Rate Date Opp Lg Lst 9/9/12 @Hou L QB 36 20 55.6 219 6.1 0 0.0 3 8.3 34 2 20 39.0 10/25/15 W QB 19 94.7 282 21.1 0 0.0 54t 41 158.3 Hou 18 148 4 4 12/15/19 Hou L QB 36 22 61.1 279 7.8 2 5.6 1 2.8 60 2 10 92.2 12/29/19 @Hou W QB 20 13 65.0 198 9.9 2 10.0 0 0.0 51t 0 0 130.8 10/18/20 W QB 41 30 366 8.9 4 53 2 22 122.6 Hou 73.2 9.8 1 2.4 1/3/21 @Hou W QB 27 18 66.7 216 8.0 1 3.7 0 0.0 52 2 12 103.3 11/21/21 QB 52 35 67.3 323 6.2 19 4 46 2 6 58 4 Hou 1 1 77 1/9/22 @Hou W QB 32 23 71.9 287 9.0 4 12.5 0 0.0 36 1 6 138.9 Totals 5-3 8/8 263 179 68.1 2,170 8.3 18 6.8 9 3.4 60 15 117 101.7 Ryan Tannehill (Rushing) G/S TD Yds Avg Date W-I Att Орр Lg 9/9/12 @Hou L QB 3 -4 -1.3 0 0 10/25/15 Hou W QB 1 3 3.0 3 0 12/15/19 10 Hou L QB 3 3.3 10 1 12/29/19 @Hou W QB 5 20 4.0 19 0 0 10/18/20 W QB 0 0 Hou -1/3/21 @Hou W QB 7 38 5.4 11 2 11/21/21 QB 2 3 1.5 3 0 Hou L W 2 1/9/22 @Hou QB -2 -1.0 -1 0 Totals 5-3 8/8 23 68 3.0 19 3 Will Levis (Passing) Date Opp W-L G/S Att Cmp Pct Yds Yd/A TD TD% Int Int% Lg Sk Lst Rate None Totals 0-0 0/0 0 0 0 0 0 0.0 0 0 -----

Page 10

TEAM NOTES

PLAYER NOTES

1-1

2/2

12

55

Totals

CAREER GAME-BY-GAME STATS VS. THE TEXANS: TITANS OFFENSE

Malik Willis	s (Passing)															
Date	Орр	W-L	G/S	Att	Cmp	Pct	Yds	Yd/A	TD	TD%	Int	Int%	Lg	Sk	Lst	Rate
10/30/22	@Hou	W	QB	10	6	60.0	55	5.5	0	0.0	1	10.0	16	3	15	35.4
12/24/22	Hou	L	QB	23	14	60.9	99	4.3	0	0.0	2	8.7	15	4	11	34.5
Totals		1-1	2/2	33	20	60.6	154	4.67	0	0.0	3	9.1	16	7	26	34.2
Malik Willis	Malik Willis (Rushing)															
Date	Орр	W-L	G/S	Att	Yds	Avg	Lg	TD								
10/30/22	@Hou	W	QB	5	12	2.4	6	0								
12/24/22	Hou	L	QB	7	43	6.1	14	1								

4 1 <u>RUNNING BACKS</u>

Derrick Hen		Rushing					Receiving						
Date	Орр	W-L	G/S	Att	Yds	Avg	Lg	TD	Rec	Yds	Avg	Lg	TD
10/2/16	@Hou	L		3	9	3.0	6	0	0	0	-	-	0
1/1/17	Hou	W		15	65	4.3	14	1	1	3	3.0	3	0
10/1/17	@Hou	L		6	7	1.2	3	0	0	0	-	-	0
12/3/17	Hou	W		11	109	9.9	75t	1	0	0	-	-	0
9/16/18	Hou	W	RB	18	56	3.1	9	0	0	0	-	-	0
11/26/18	@Hou	L		8	30	3.8	8	0	2	19	9.5	11	0
12/15/19	Hou	L	RB	21	86	4.1	23	0	0	0	-	-	0
12/29/19	@Hou	W	RB	32	211	6.6	53t	3	0	0	-	-	0
10/18/20	Hou	W	RB	22	212	9.6	94t	2	2	52	26.0	53	0
1/3/21	@Hou	W	RB	34	250	7.4	52t	2	0	0	-	-	0
10/30/22	@Hou	W	RB	32	219	6.8	41	2	1	9	9.0	9	0
12/24/22	Hou	L	RB	23	126	5.5	48	1	2	0	0.0	5	0
Totals		7-5	12/7	225	1380	6.1	94	12	8	83	10.4	53	0

4.6

14

Tyjae Spe		Rushing					Receiving						
Date	Орр	W-L	G/S	Att	Yds	Avg	Lg	TD	Rec	Yds	Avg	Lg	TD
None													
Totals		0-0	0/0	0	0	-	-	0	0	0	-	-	0

Jonathan \	Jonathan Ward				R	ushing				R	eceiving		
Date	Орр	W-L	G/S	Att	Yds	Avg	Lg	TD	Rec	Yds	Avg	Lg	TD
10/24/21	Hou	W		1	7	7.0	7	0	0	0	-	-	0
12/24/22	Hou	L		0	0	-	-	0	0	0	-	-	0
Totals		1-1	2/0	1	7	7.0	7	0	0	0	-	-	0

WIDE RECEIVERS

Treylon Bu	ırks								Kyle Philip	s							
Date	Орр	W-L	G/S	Rec	Yds	Avg	Lg	TD	Date	Орр	W-L	G/S	Rec	Yds	Avg	Lg	TD
12/24/22	Hou	L		0	0	-	-	0	None								
Totals		0-1	1/0	0	0	-	-	0	Totals		0-0	0/0	0	0	-	-	0
Colton Dov	well								Nick Westl	brook-lkhin	ne						
Date	Орр	W-L	G/S	Rec	Yds	Avg	Lq	TD	Date	Орр	W-L	G/S	Rec	Yds	Avg	Lg	TD
None									10/18/20	Hou	W	WR	0	0	-	-	0
Totals		0-0	0/0	0	0	-	-	0	1/3/21	@Hou	W		0	0	-	-	0
									11/21/21	Hou	L		7	107	15.3	46	0
DeAndre H	lopkins								1/9/22	@Hou	W		4	78	19.5	36	1
Date	Орр	W-L	G/S	Rec	Yds	Avg	Lg	TD	10/30/22	@Hou	W	WR	0	0	-	-	0
10/24/21	Hou	W	WR	7	53	7.6	 15	1	12/24/22	Hou	L	WR	2	23	11.5	14	0
Totals	nou	1-0	1/1	7	53	7.6	15	1	Totals		4-2	6/3	13	208	16.0	46	1
TOLAIS		1-0	1/1	1	55	7.0	15										
Chris Moo	re																
Date	Орр	W-L	G/S	Rec	Yds	Avg	Lg	TD									
11/27/17	Hou	W	WR	3	37	12.3	22	0									
Totals		1-0	1/1	3	37	12.3	22	0									

TIGHT ENDS

Chig Okon	kwo								Trevon We	sco							
Date	Орр	W-L	G/S	Rec	Yds	Avg	Lg	TD	Date	Орр	W-L	G/S	Rec	Yds	Avg	Lg	TD
10/30/22	@Hou	W		1	3	3.0	3	0	11/28/21	@Hou	W		0	0	-	-	0
12/24/22	Hou	L		1	10	10.0	10	0	9/25/22	Hou	W		0	0	-	-	0
Totals		1-1	2/0	2	13	6.5	10	0	Totals		2-0	2/0	0	0	-	-	0
Kevin Rade	er								Josh Whyl	e							
Date	Орр	W-L	G/S	Rec	Yds	Avg	Lg	TD	Date	Орр	W-L	G/S	Rec	Yds	Avg	Lg	TD
10/30/22	@Hou	W		0	0	-	-	0	None								
12/24/22	Hou	L		0	0	-	-	0	Totals		0-0	0/0	0	0	-	-	0
Totals		1-1	2/0	0	0	-		0									

GAME PREVIEW

CAREER GAME-BY-GAME STATS VS. THE TEXANS: TITANS SPECIALISTS RETURNERS

Date	Орр	W-L	PR	FC	Yds	Avg	Lg	TD	KR	Yds	Avg	Lq	TD
None													
Totals		0-0	0	0	0	-	-	0	0	0	-	-	0
Chris Moo	re												
Date	Орр	W-L	PR	FC	Yds	Avg	Lg	TD	KR	Yds	Avg	Lg	TD
11/27/17	Hou	W	0	0	0	-	-	0	0	0	-	-	0
Totals		1-0	0	0	0	-	-	0	0	0	-	-	0
Kyle Philip	s												
Date	Орр	W-L	PR	FC	Yds	Avg	Lg	TD	KR	Yds	Avg	Lg	TD
None													
Totals		0-0	0	0	0	-	-	0	0	0	-	-	0
Tyjae Spea	ars												
Date	Орр	W-L	PR	FC	Yds	Avg	Lg	TD	KR	Yds	Avg	Lg	TD
None													
Totals		0-0	0	0	0	_	-	0	0	0	_	_	0

Nick Folk W-L FGM FGA XPM TВ Date Opp Pct XPA 1-19 20-29 30-39 40-49 <u>50+</u> KO Lg 11/21/10 W 3 4 75.0 3 0-0 0-0 0-0 0-1 37 0 Hou 3 3-3 7 10/8/12 100.0 2 2 0-0 1-1 0-0 0-0 0-0 0 Hou L 1 1 21 3 11/22/20 @Hou 2 2 100.0 2 2 0-0 0-0 1-1 1-1 0-0 45 0 0 L 2 2-2 10/10/21 @Hou W 4 4 100.0 1 0-0 1-1 1-1 0-0 52 0 0 Totals 2-2 10 11 90.9 8 9 0-0 2-2 5-5 1-1 2-3 52 10 0

Ty Zentner Date	Орр	W-L I	Num	Blk	Yds	Avg	Lg	тв	In20 Ne	tAvg
None										
Totals		0-0	0	0	0	-	-	0	0	-

CAREER GAME-BY-GAME STATS VS. THE TEXANS: TITANS DEFENSE

PUNTERS

KICKERS

Azeez AI-S	haair (LB)								Mike Brow	n (S)							
Date	Орр	W-L	G/S	Tackle	Sack	Int	FF	FR	Date	Орр	W-L	G/S	Tackle	Sack	Int	FF	FR
None									12/4/22	@Hou	W		0	0.0	0	0	0
Totals		0-0	0/0	0	0.0	0	0	0	Totals	_	1-0	1/0	0	0.0	0	0	0
Denico Aut	try (DL)								Terrell Edm	nunds (S)							
Date	Орр	W-L	G/S	Tackle	Sack	Int	FF	FR	Date	Орр	W-L	G/S	Tackle	Sack	Int	FF	FR
11/21/16	Hou	W		2	0.0	0	0	0	9/27/20	Hou	W	SS	4	0.0	0	0	0
9/30/18	Hou	L	DT	9	2.0	0	0	0	Totals		1-0	1/1	4	0.0	0	0	0
12/9/18	@Hou	W	DT	4	2.0	0	0	0									
10/20/19	Hou	W	DT	1	0.0	0	0	0	Kristian Fu	Iton (CB)							
11/21/19	@Hou	L	DT	3	0.0	0	0	0	Date	Opp	W-L	G/S	Tackle	Sack	Int	FF	FR
12/6/20	@Hou	W	DT	1	0.0	0	0	0	10/18/20	Hou	W	CB	3	0.0	0	0	0
12/20/20	Hou	W	DE	4	1.5	0	0	0	1/3/21	@Hou	Ŵ	CD	1	0.0	0	0	0
11/21/21	Hou	L	DE	1	0.0	0	0	0	11/21/21	Hou	L	СВ	3	0.0	0	0	0
1/9/22	@Hou	W		3	0.0	0	0	0	1/9/22	@Hou	Ŵ	CB	3	0.0	0	0	0
10/30/22	@Hou	W		0	0.0	0	0	0	10/30/22	@Hou	Ŵ	CB	3	0.0	1	0	0
12/24/22	Hou	L	DT	7	1.0	0	1	0	Totals	Willou	4-1	5/4	13	0.0	1	Ő	Ő
Totals		7-4	11/8	35	6.5	0	1	0	Totals		4-1	5/4	15	0.0		v	v
Playoffs									Eric Garror								
1/7/17	@Hou	L		4	0.0	0	0	0		· · ·	W-L	G/S	Taakla	Seek	Int	FF	ED
1/5/19	@Hou	W	DT	0	0.0	0	0	0	Date	Орр	VV-L	6/5	Tackle	Sack	Int	FF	FR
Playoff Tot	als	1-1	2/1	4	0.0	0	0	0	None						-	-	-
									Totals		0-0	0/0	0	0.0	0	0	0
Tre Avery (
Date	Орр	W-L	G/S	Tackle	Sack	Int	FF	FR	Jack Gibbe	ens (LB)							
10/30/22	@Hou	W		0	0.0	0	0	0	Date	Орр	W-L	G/S	Tackle	Sack	Int	FF	FR
12/24/22	Hou	L	CB	2	0.0	0	0	0	12/24/22	Hou	L		7	0.0	1	0	0
Totals		1-1	2/1	2	0.0	0	0	0	Totals		0-1	1/0	7	0.0	1	0	0

MEDIA

PLAYER NOTES

GAME PREVIEW

TEAM NOTES

CAREER GAME-BY-GAME STATS VS. THE TEXANS: TITANS DEFENSE

Luke Giffor	. ,									don Jr. (DE)							
Date	Орр	W-L	G/S	Tackle	Sack	Int	FF	FR	Date	Орр	W-L	G/S	Tackle	Sack	Int	FF	FR
12/22/22 Totals	Hou	W 1-0	1/0	0 0	0.0 0.0	0 0	0 0	0 0	None Totals		0-0	0/0	0	0.0	0	0	C
Trevis Gips	ion (OLB)								Elijah Molo	den (CB)							
Date	Орр	W-L	G/S	Tackle	Sack	Int	FF	FR	Date	Орр	W-L	G/S	Tackle	Sack	Int	FF	FR
12/13/20	Hou	W		0	0.0	0	0	0	11/21/21	Hou	L		6	0.0	0	0	C
9/25/22	Hou	W		0	0.0	0	0	0	1/9/22	@Hou	W		6	0.0	0	0	C
Totals		2-0	2/0	0	0.0	0	0	0	Totals		1-1	2/0	12	0.0	0	0	C
Amani Hoo	ker (S)								Caleb Mur	phy (OLB)							
Date	Орр	W-L	G/S	Tackle	Sack	Int	FF	FR	Date	Орр	W-L	G/S	Tackle	Sack	Int	FF	FR
12/15/19	Hou	L		0	0.0	0	0	0	None								
12/29/19	@Hou	W		0	0.0	0	0	0	Totals		0-0	0/0	0	0.0	0	0	0
10/18/20	Hou	W		1	0.0	0	0	0									
1/3/21	@Hou	W	-	2	0.0	1	0	0	Sean Murp	hy-Bunting	(CB)						
11/21/21	Hou	L	S	4	0.0	0	0	0	Date	Opp	W-L	G/S	Tackle	Sack	Int	FF	FF
1/9/22	@Hou	W	S	2	0.0	0	0	0	12/21/19	Hou	L	CB	4	1.0	0	1	(
10/30/22	@Hou	W	S	1	0.0	0	0	0	Totals	nou	0-1	1/1	4	1.0	Ő	1	Ċ
Totals		5-2	7/3	10	0.0	1	0	0			0-1	1/1	4	1.0	Ū	'	
Jaleel John	nson (DT)								Kyle Peko	(DT)							
Date	Орр	W-L	G/S	Tackle	Sack	Int	FF	FR	Date	Орр	W-L	G/S	Tackle	Sack	Int	FF	FF
10/4/20	@Hou	W	DT	2	0.0	0	0	0	11/21/21	Hou	L		0	0.0	0	0	(
Totals	0	1-0	1/1	2	0.0	0	0	0	1/9/22	@Hou	W	DT	2	1.0	0	0	(
	<i>u</i> = 1			-		·	· ·	· ·	Totals	-	1-1	2/1	2	1.0	0	0	(
Joe Jones	• •		o /0		<u> </u>												
Date	Орр	W-L	G/S	Tackle	Sack	Int	FF	FR	Otis Reese	• •		a /a		<u> </u>			
11/4/18	Hou	L		0	0.0	0	0	0	Date	Орр	W-L	G/S	Tackle	Sack	Int	FF	FF
12/8/19	@Hou	W		0	0.0	0	0	0	None								
11/21/21	Hou	L		0	0.0	0	0	0	Totals		0-0	0/0	0	0.0	0	0	(
10/30/22	@Hou	W		0	0.0	0	0	0									
12/24/22	Hou	L 2-3	5/0	1 1	0.0 0.0	0 0	0 0	0 0	Jeffery Sin	nmons (DT))						
Totals		2-3	5/0	1	0.0	0	0	U	Date	Орр	W-L	G/S	Tackle	Sack	Int	FF	FF
Anthony Ke	endall (CB)								12/15/19	Hou	L	DE	4	0.0	0	0	(
Date	ÓqqO	W-L	G/S	Tackle	Sack	Int	FF	FR	12/29/19	@Hou	W		3	0.0	0	0	(
None			0,0		•				10/18/20	Hou	W	DT	6	1.0	0	0	(
Totals		0-0	0/0	0	0.0	0	0	0	1/3/21	@Hou	W	DT	0	0.0	0	0	(
Totals		0-0	0/0	U	0.0	U	U	U	11/21/21	Hou	L	DT	5	0.0	0	0	(
									1/9/22	@Hou	W	DT	2	1.0	0	0	(
Arden Key	. ,								10/30/22	@Hou	w	DT	2	1.0	0	0	(
Date	Орр	W-L	G/S	Tackle	Sack	Int	FF	FR	12/24/22	Hou	L	DT	4	0.0	0	0	0
10/27/19	@Hou	L		2	1.0	0	0	0	Totals		5-3	8/7	25	3.0	0	0	0
1/2/22	Hou	W		1	1.0	0	0	0	- · - ·								
10/9/22	Hou	L		0	0.0	0	0	0	Teair Tart	. ,				-	_		_
1/1/23	@Hou	W	LB	2	0.0	0	0	0	Date	Орр	W-L	G/S	Tackle		Int	FF	FF
Totals	-	2-2	4/1	5	2.0	0	0	0	11/21/21	Hou	L	DT	3	0.0	0	0	(
									10/30/22	@Hou	W	NT	4	0.0	0	0	(
Harold I an	dry III (OLB))							12/24/22	Hou	L	DT	4	0.0	0	0	(
Date	Opp	, W-L	G/S	Tackle	Sack	Int	FF	FR	Totals		1-2	3/3	11	0.0	0	0	(
9/16/18	Hou	W	5,0	0	0.0	0	0	0		(a)							
11/26/18	@Hou	L		7	0.5	0	0	0	K'Von Wall			e 1-	.	. .			
12/15/19	Hou	L	OLB	3	0.0	0	0	0	Date	Орр	W-L	G/S	Tackle		Int	FF	FF
									11/3/22	@Hou	W		3	0.0	0	0	(
12/29/19	@Hou	W	OLB	2	0.0	0	0	0	Totals		1-0	1/0	3	0.0	0	0	0
10/18/20	Hou	W	OLB	6	0.5	0	0	0									
1/3/21	@Hou	W	OLB	4	1.0	0	0	0	Rashad We	eaver (OLB)							
11/21/21	Hou	L	OLB	5	0.0	0	0	0	Date	Opp	W-L	G/S	Tackle	Sack	Int	FF	FF
11/21/21	@Hou	W	OLB	4	0.0	0	0	0	12/24/22	Hou	L		3	0.0	0	0	(
		5-3	8/6	31	2.0	0	0	0	Totals		0-1	1/0	3	0.0 0.0	0	0	0
1/9/22	0	3-3							1								
1/9/22 Totals	0	5-5															
1/9/22 Totals Roger McC	0	W-L	G/S	Tackle	Sack	Int	FF	FR									
1/9/22 Totals Roger McC Date 10/30/22	reary (CB)		G/S CB	Tackle 6	Sack 0.0	Int 0	FF	FR 0									
1/9/22 Totals Roger McC Date	reary (CB) Opp	W-L															

GAME PREVIEW

TEAM NOTES

PLAYER NOTES

MEDIA

STATISTICS

REGULAR TITANS LINEUP

OFFENSIVE STARTERS

WR 16-Treylon Burks (6-2, 225, 2nd Year/2nd with Titans, Arkansas) - The 18th overall pick in 2022 tied for third on the team in receiving yards (444) and tied for third in receptions (33) as a rookie. In three years at Arkansas (2019-21), he became the sixth all-time leading receiver in school history (146 receptions for 2,399 yards) and tied for the fifth-most touchdown catches in school annals (18).

	G	GS	Rec	Yds	Avg	Lg	TD
2023	7	6	9	123	13.7	70	0
Career	18	12	42	567	13.5	70	1

88-Trevon Wesco (6-3, 267, 5th year/1st with Titans, West Virginia) - A TE fourth-round pick in 2019, Wesco began his career with three years at the New York Jets (2019-21) and one season with the Bears (2022) before joining the Titans as an unrestricted free agent in 2023.

	G	GS	Rec	Yds	Avg	Lg	TD
2023	13	10	1	21	21.0	21	0
Career	67	23	9	134	14.9	32	0

- LT 79-Jaelyn Duncan (6-6, 306, Rookie, Maryland) - The sixth-round pick (186th overall) played five seasons at Maryland, where he appeared in 42 games with 39 starts at left tackle 2023 & Career G/GS: 7/3
- LG 77-Peter Skoronski (6-4, 313, Rookie, Northwestern) - The 11th overall pick did not miss a game or a start in his three seasons at Northwestern, appearing in 33 contests at left tackle. In his third year, he became the first unanimous first-team All-American in Northwestern history. 2023 & Career G/GS: 10/10
- С 55-Aaron Brewer (6-1, 295, 4th Year/4th with Titans, Texas State) - The former undrafted free agent emerged as a full-time starter in 2022 at left guard before shifting to center for 2023. He started 23 games from 2020-22. 2023 G/GS: 13/13, Career G/GS: 54/36
- 60-Daniel Brunskill (6-5, 300, 5th Year/1st with Titans, San Diego St.) -After entering the NFL as a rookie free agent in 2017, he spent two years with Atlanta before joining the 49ers in 2019. He started 42 total games at four different positions before arriving in Tennessee. 2023 G/GS: 12/12, Career G/GS: 73/54
- 75-Dillon Radunz (6-6, 301, 3rd Year/3rd with Titans, North Dakota State) RT - The 2021 second-round draft pick appeared in 23 games with five starts in his first two seasons, including four starts in 2022. He started 32 career games at left tackle in college. 2023 G/GS: 12/7, Career G/GS: 35/12
- 85-Chig Okonkwo (6-3, 238, 2nd Year/2nd with Titans, Maryland) The TE 2022 fourth-rounder set the franchise rookie tight end record with 450 receiving yards and tied for the third-best reception total (32) among Titans/ Oilers rookie tight ends. At Maryland (2018-21), he had 77 catches for 717 vards and eight touchdowns.

	G	GS	Rec	Yds	Avg	Lg	TD
023	13	8	40	359	9.0	39	0
areer	30	16	72	809	11.2	48	3

WR 10-DeAndre Hopkins (6-1, 212, 11th Year/1st with Titans, Clemson) - A first-round pick in 2013, the five-time Pro Bowler played in Houston from 2013-19 and in Arizona from 2020-22. During his first 10 seasons, he led the NFL in receptions (853) and was second in receiving yards (11,298).

	G	GS	Rec	Yds	Avg	Lg	TD
2023	13	13	57	898	15.8	61t	6
Career	158	158	910 1	2,196	13.4	76t	77

QB 8-Will Levis (6-4, 229, Rookie, Kentucky) - The second-round pick (33rd overall) spent two years at Kentucky after beginning his collegiate career at Penn State. He was 17-7 as a starter at Kentucky, passing for 5,233 yards and 43 touchdowns with 11 additional rushing touchdowns.

	G	GS	Att	Cmp	Pct	Yds	TD	Int	Lg	Sk	Rate
'23/Career	7	7	223	130	58.3	1.593	8	3	61t	20	86.8

22-Derrick Henry (6-3, 247, 8th Year/8th with Titans, Alabama) - The RB former Heisman winner, 2016 second-round pick and two-time NFL rushing champion (2019-20) finished second in the NFL in rushing in 2022 (1,538 yards). No NFL player had more rushing yards (8,335) or rushing touchdowns (78) from 2016 to 2022.

	G	GS	Att	Yds	Avg	Lg	TD	Rec	Yds	Avg	Lg	TD
2023	13	13	214	875	4.1	63	10	23	202	8.8	46	0
Career	115	84	1,964	9,210	4.7	99t	88	150	1,446	9.6	75t	3

OFFENSIVE RESERVES

71-Andre Dillard (6-5, 315, 5th Year/1st with Titans, Washington State) -LT The 22nd overall pick in 2019 spent four years in Philadelphia before signing with the Titans in 2023. He appeared in 43 games with nine starts for the Eagles.

2023 G/GS: 12/8. Career G/GS: 55/17

WR 14-Colton Dowell (6-3, 312, Rookie, Tennessee-Martin) - The seventhround pick and native of Lebanon, Tenn., appeared in 47 collegiate games and totaled 177 receptions for 2,796 yards and 19 touchdowns.

G GS Rec Yds Avg Lg TD 2023/Career 7 0 0 0 0

- 62-Corey Levin (6-4, 307, 5th Year/5th with Titans, Chattanooga) A sixth-C/G round pick in 2017, Levin re-joined the Titans in 2021 after being claimed off waivers from the N.Y. Jets. He also spent time with the Broncos, Bears and Patriots. His 17 games played and three starts in 2022 were career highs. 2023 G/GS: 12/0, Career G/GS: 57/4
- 11-Chris Moore (6-1, 200, 8th Year/1st with Titans, Cincinnati) A fourth-WR round pick in 2016, Moore spent five seasons with the Ravens before playing with the Texans from 2021-22. He had a career-best 48 receptions and 548 vards in 2022.

	G	GS	Rec	Yds	Avg	Lg	TD
2023	13	4	14	314	22.4	49	0
Career	102	17	130	1,600	12.3	67t	8

WR 18-Kyle Philips (5-11, 189, 2nd Year/2nd with Titans, UCLA) - The fifthround receiver was limited to four games as a rookie due to injuries. At UCLA, he totaled 163 receptions for 1,821 yards and 17 touchdowns, and he added 25 punt returns for 496 yards (19.8 avg.) and two scores.

	G	GS	Rec	Yds	Avg	Lg	TD
2023	8	0	13	166	12.8	29	0
Career	12	0	21	244	11.6	29	0

32-Tviae Spears (5-11, 195, Rookie, Tulane) - The third-round pick appeared RB in 33 games with 20 starts at Tulane, totaling 2,910 yards and 31 touchdowns on 427 carries and adding 48 receptions for 564 yards and three scores. He ended his career as the school's all-time leader in yards per carry (6.8). C CS Att Vdc Ave Let TD Poo

0	03	All	Tus	Avy	Ly		Nec	Tus	Avy	ĽŸ	
'23/Career 13	0	73	358	4.9	23	1	39	281	7.2	48	0

17-Ryan Tannehill (6-4, 217, 12th Year/5th with Titans, Texas A&M) -QB Acquired via trade from Miami in 2019, he led the Titans to three consecutive playoff appearances and two division titles in his first three seasons. From the time he took over as the Titans' starter in 2019 through 2022, his 100.7 passer rating ranked fourth in the NFL.

G GS Att Cmp Pct Yds TD Int Lg Sk Rate 2023 6 158 98 62.0 1,128 2 6 70 19 71.9 7 152 149 4,692 3,012 64.2 34,393 214 114 91t 402 91.2 Career

WR 15-Nick Westbrook-Ikhine (6-2, 211, 4th Year/4th with Titans, Indiana) -The former undrafted free agent emerged as a regular on offense in 2021, and in 2022, he set a career high in games (17) and starts (13).

	G	GS	Rec	Yds	Avg	Lg	TD	
2023	13	8	27	337	12.5	33t	3	
Career	60	29	93	1243	13.4	63t	10	

ΤE 81-Josh Whyle (6-7, 248, Rookie, Cincinnati) - The fifth-round pick appeared in 52 games with 20 starts over five seasons at Cincinnati, catching 88 passes for 1,062 yards. His 15 career touchdown grabs set the Bearcats' school record for a tight end.

	G	GS	Rec	Yds	Avg	Lg	TD
2023/Career	11	3	9	94	10.4	24	1

7-Malik Willis (6-1, 219, 2nd Year/2nd with Titans, Liberty) - The 2022 third-QB rounder appeared in eight games with three starts as a rookie. In college, he spent three years at Liberty after transferring from Auburn, and during two seasons as Liberty's starter (2020-21), he led the FBS with 74 total passing (47) and rushing (27) touchdowns.

	G	GS	Att	Cmp	Pct	Yds	TD	Int	Lg	Sk Rate
2023	3	0	5	4	80.0	74	0	0	48	4 118.8
Career	11	3	66	35	53.0	350	0	3	48	14 49.4

SPECIALISTS

LS 46-Morgan Cox (6-4, 233, 14th Year/3rd with Titans, Tennessee) - Cox earned his fifth Pro Bowl berth in 2022. He was signed as an unrestricted free agent in 2021 after playing his first 11 seasons in Baltimore, where he was selected to four Pro Bowls

2023 G/GS: 13/0, Career G/GS: 212/0

20 С

STATISTICS

κ

Ρ

D

Ν

D

0

L

L

0

С

GAME PREVIEW 90, 2nd Year/2nd with Titans, Auburn) - The all 17 games as a rookie and ranked third on the a two-year starter at Auburn, where he compiled es defensed in 42 games (23 starts). Sack QBP TFL Int PD FF FR 2.0 4 4 4 1 0 1 6 12 0 2.0 5 2 1), 5th Year/5th with Titans, Iowa) - The 2019 3 games with 24 starts in his first four seasons. n 2020-22 ranked second on the team. Injuries 2022. Sack QBP TFL PD FR Int FF 0.0 2 3 1 7 0 0 0.0 6 6 7 22 2 1 7, 4th Year/4th with Titans, Louisiana State) TEAM NOTES appeared in 30 games with 26 starts over his our interceptions and 20 passes defensed. He interception in 2022. Sack QBP TFL Int PD FF FR 0.0 0 2 0 5 0 0 1.0 1 6 4 25 1 SIVE RESERVES nd Year/2nd with Titans, Rutgers) - As an appeared in 14 games with three starts and led fensed. At Rutgers, he played 35 games with 22 interceptions. PD Sack QBP TFL Int FF FR PLAYER NOTES 0.0 0 2 0 1 0 0 0.0 0 2 0 0 11 0 ookie, Louisiana-Lafayette) - The undrafted s in college and totaled nine interceptions. He .4-yard average and three touchdowns. Sack QBP TFL Int PD FF FR 2 0.0 1 0 0 0 0 4th Year/1st with Titans, Tulsa) - Gipson was o the 2023 season after spending the first three ago, where he totaled 10 sacks in 40 games. Sack QBP FR TFL Int PD FF 1.0 6 0 0 0 1 0 11 0 5 11.0 59 6 1 3rd Year/3rd with Titans, Washington) - The overall) appeared in 16 games as a rookie in MEDIA in sub-packages. He was limited to two games wo separate stints on injured reserve. Sack QBP TFL Int PD FF FR 0.0 2 1 0 0 1 1 0.0 9 5 1 5 1 2 Year/2nd with Titans, Oregon State) - Peko 2023 preseason. He previously spent 2021 in s with the Broncos (2016-17, 2019), Bills (2018-(2022). Sack QBP Int 5 2 0 0 0.0 1 0 4 0 2.0 10 2 0 1 STATISTICS 4h Year/1st with Titans, Clemson) - Originally elphia in 2020, he was claimed by the Titans off 2, 2023. He appeared in 52 games with 12 starts Sack QBP PD TFL Int FF FR 0 4 0 0 1 1 1 0.0 2 2 1 6 0 1 9, 3rd Year/3rd with Titans, Pittsburgh) - The rom a season-ending injury in 2021 to appear in 5.5 sacks ranked fourth on the team. Sack QBP PD FR TFL Int FF 0.0 6 3 0 1 0 0 5.5 45 10 0 7 2 1 ROSTERS

	REG	ULAR TITAN	IS LINEUP
٢		2016), Tampa sent him from ve field goals (PA Pts	2022 second-rounder started a team with 85 tackles. He was a six interceptions and 35 passes GP GS Tackle 2023 11 7 56
	2023 13 26 27 96.3 53 21 Career 224 379 453 83.7 56 479 43	22 99 495 1616 S	Career 28 24 140 37- <u>Amani Hooker (5-11, 210,</u>
D	2023/Career 5 19 834 43.9 3 4 54	ed rookie was Stonehouse's ad then spent 4 punts. Ik <u>NetAvg</u> 0 40.3	fourth-round pick played in 53 His six total interceptions from limited him to nine games in 20 <u>GP GS Tackle</u> 2023 12 12 72 Career 65 36 237
	DEFENSIVE STARTERS	СВ	- The 2020 second-rounder a
DE	 96-<u>Denico Autry</u> (6-5, 285, 10th Year/3rd with Titans, Missis Originally a rookie free agent with the Raiders in 2014, he p Raiders (2014-17) and Colts (2018-20) before joining the Titans 17 sacks from 2021-22 led the Titans, as did his eight sacks in 2 GP GS Tackle Sack QBP TFL Int PD 	layed for the in 2021. His	first three seasons, totaling for produced 48 tackles and one ir GP GS Tackle 2023 11 11 46 Career 41 37 150
	2023 13 11 40 9.0 46 10 0 4 Career 138 86 315 56.5 188 78 0 33	2 0 7 3	DEFENSI
NT	93-Teair Tart (6-2, 304, 4th Year/4th with Titans, Florida Intropriginally an undrafted free agent in 2020, his production incres of his first three seasons, including career highs with 16 starts, 3-1.5 sacks in 2022. GP GS Tackle Sack QBP TFL Int PD 2023 11 9 21 1.0 12 7 0 0 Career 45 36 76 2.5 39 15 1 7	ernational) - CB ased in each	
т	98-Jeffery Simmons (6-4, 305, 5th Year/5th with Titans,		
	State) - The 19th overall draft pick in 2019 appeared in 56 ga starts in his first four seasons. From 2020-22, he led the team w including 7.5 sacks in 2022. He earned Pro Bowl berths in 2021 GP GS Tackle Sack QBP TFL Int PD	ames with 54 vith 19 sacks,	rookie appeared in 62 games also returned 93 punts for a 8.4 <u>GP GS Tackle</u> 2023/Career 8 1 13
	2023 12 12 44 5.5 38 11 0 1 Career 68 66 240 26.5 173 37 0 20	1 1 3 4 OL	B 51- <u>Trevis Gipson</u> (6-4, 263, 4
OLB	49-Arden Key (6-5, 240, 6th Year/1st with Titans, Louisia The former third-round pick signed in Tennessee in 2023 fol in Oakland/Las Vegas (2018-20), San Francisco (2021) and (2022). He totaled 14 sacks in 71 career games before arriving in GP GS Tackle Sack QBP TFL Int PD	lowing stops Jacksonville n Tennessee. FF FR	signed as a free agent prior to seasons of his career in Chicag <u>GP GS Tackle</u> 2023 7 0 6 Career 47 19 78
	2023 13 6 22 5.0 49 3 0 1 Career 84 19 120 19.0 167 21 0 6	1 0 1 1	24- <u>Elijah Molden</u> (5-10, 192, 3 third-round draft pick (100th o 2021, including seven starts in
В	2- <u>Azeez Al-Shaair</u> (6-2, 228, 5th Year/1st with Titans, Florid The former undrafted free agent signed with the Titans in 2023 afi in 56 games with 31 starts in four seasons with the 49ers (2019-	ter appearing	and one start in 2022 due to tw <u>GP GS Tackle</u> 2023 11 5 50
	GP GS Tackle Sack QBP TFL Int PD 2023 13 13 124 2.0 9 4 0 4	FF FR 0 1 0 4	Career 29 13 115 95- <u>Kyle Peko</u> (6-1, 305, 5th)
B	Career69443154.0181521150-Jack Gibbens(6-3, 242, 2nd Year/2nd with Titans, Minn 2022 undrafted rookie appeared in four games with one star college, he posted 92 tackles in one season at Minnesota (2021) four seasons at Abilene Christian (2017-20).	esota) - The t in 2022. In after playing	rejoined the Titans during the 2 Tennessee in addition to stints 19), Colts (2019) and Raiders (<u>GP GS Tackle</u> 2023 13 10 22
	GP GS Tackle Sack QBP TFL Int PD 2023 13 12 84 1.0 6 2 0 3 Career 18 14 111 1.0 6 2 1 4	FF FR 0 0 0 0	Career 42 13 56 35-K'Von Wallace (5-11, 205, 4
DLB	58- <u>Harold Landry III</u> (6-2, 252, 6th Year/6th with Titans, Bost - The 41st overall draft pick in 2018 totaled a team-high 31 sack 21. He started every game for the third consecutive season in 2 the defense with a career-high 12 sacks, earning his first Pro Bo missed the entire 2022 campaign while on injured reserve.	ss from 2018- 2021 and led owl berth. He	a fourth-round pick by Philadel waivers from Arizona on Oct. 2, prior to arriving in Tennessee. <u>GP GS Tackle</u> 2023 14 9 66 Career 59 16 118
	GP GS Tackle Sack QBP TFL Int PD 2023 13 8 54 8.5 37 9 0 0 Career 77 60 325 39.5 164 39 2 8	FF FR OL 0 0 3 2	B 99- <u>Rashad Weaver</u> (6-4, 259, fourth-round pick recovered fro
СВ	0- <u>Sean Murphy-Bunting</u> (6-0, 195, 5th Year/1st with Tita Michigan) - The 2019 second-rounder spent his first four sease Bay before signing with the Titans in 2023. In 53 career games w he notched 36 starts and six interceptions. GP GS Tackle Sack QBP TFL Int PD	ans, Central ons in Tampa	16 games in 2022, when his 5. GP GS Tackle 2023 11 0 12 Career 29 4 41
	2023 11 11 47 0.0 3 2 1 6 Career 64 47 225 1.0 10 8 7 27	2 1 6 2	

LAST WEEK VS. THE DOLPHINS



Week 14: Titans 28, Dolphins 27 Monday, Dec. 11, 2023 • 8:15 p.m. EST • Hard Rock Stadium

TITANS STARTERS OFFENSE

WR 10 D Hopkins

J.Duncan

A.Brewer

D.Brunskill

D.Radunz

N.Westbrook-IkhineCB

Att

17

7

4

1

29

Att Cmp

No

6

5

2

23

No

Leading Tacklers (Press Box Totals) A.Al-Shaair 10-7-3; S.Murphy-Bunting K.Wallace 7-6-1; R.McCreary 7-5-2

Sacks: H.Landry 3; J.Johnson 1; A.Key 1;

38 23

38 23 327 1 45

TWesco

T.Burks

W.Levis

D.Henry

P.Skoronski

IT. 79

LG

С 55

RG 60

RT 75

TF 88

WR 15

QB 8

RB 22

Rushing

D.Henry

T.Spears

W.Levis

T.Burks

Passing

W.Levis

D.Hopkins

C.Okonkwo

N.Westbrook-Ikhine

T.Spears

C.Moore

D.Henry

T.Burks

Interceptions

FF: J.Johnson 1

FR: T.McLendon 1

Total

None

Total Receiving

Total

WR 16

77



CLICK TO WATCH

HIGHLIGHTS

In Week 14 of the 2023 season, the Titans traveled to Miami for a prime time matchup against the Dolphins and staged a thrilling comeback to win by a score of 28-27 in the final minutes

After the Titans started the game going three and out, the Dolphins took over at their own 28-yard line. QB Tua Tagovaila drove Miami down the field with four passes for 48 yards to four different receivers. On the Titans two-yard line, facing second-and-goal, DL Jaleel Johnson knocked the ball loose from Tagovailoa and DL TK McLendon Jr. recovered it at the seven-yard line. However, just three plays later, QB Will Levis was intercepted by DL Zach Sieler at the Titans' five-yard line and returned it for a touchdown for the Dolphins to take an early 7-0 lead.

In the second quarter, the Titans strung together a 14-play, 86-yard drive that culminated in a RB Derrick Henry one-yard touchdown run. The drive featured a 22-yard reception by WR Chris Moore as well as a unsportsmanlike conduct penalty on LB Bradley Chubb to set the Titans up at the Miami 12-yard line. Levis rushed it 11 yards before Henry found the end zone to tie the game.

The Dolphins then drove down to the Titans 30-yard line before being forced to try a field goal. DL Denico Autry blocked the attempt to keep the score tied at 7-7 with 1:51 left in the half.

After trading punts, the Titans started a drive at their own 21-yard line with 28 seconds remaining. The Titans drove 69 yards in six plays including two completions to WR DeAndre Hopkins for 22 yards and 45 yards to bring the Titans to the Dolphins 10-yard line. After two incompletions, K Nick Folk hit the 28-yard field goal as time expired in the first half to give the Titans their first lead of the game at 10-7.

Miami tied the game on the opening possession of the second half with an 11-play, 77-yard drive that ended with a 20-yard field goal from K Jason Sanders after Tennessee stopped Miami's offense at the two-yard line.

With 5:53 remaining in the third quarter, Titans drove 60 yards to the Dolphins five-yard line. Levis found WR Nick Westbrook-Ikhine for what originally was called a touchdown but was later overturned as the Titans settled for a 23-yard field goal by Folk to take the 13-10 lead.

Miami answered with a 31-yard field goal by Sanders to tie the game at 13-13 with 12:37 left in the fourth.

After a muffed punt by DB Eric Garror was recovered at the Tennessee seven-yard line, RB Raheem Mostert scored on a five-yard touchdown run to give the Dolphins a 20-13 lead.

On the very next play. Levis tried to pitch the ball to Henry but the ball fell free and was recovered by the Dolphins at the Titans 12-yard line. Mostert scored three plays later on a five-yard run to make it 27-13 with 4:34 remaining in the game.

The Titans responded with a touchdown less than two minutes later. Levis drove the team nine plays for 75 yards with six completions to four different receivers before finding Hopkins for



TEAM STATISTICS

	Titans	Dolphins
TOTAL FIRST DOWNS	22	20
THIRD DOWN EFFICIENCY	5-13-38.5%	4-13-30.8%
FOURTH DOWN EFFICIENCY	0-0-0.0%	0-1-0.0%
TOTAL NET YARDS	403	366
Plays - Avg.	68-5.9	69-5.3
NET YARDS RUSHING	83	158
Rushes - Avg.	29-2.9	31-5.1
NET YARDS PASSING	320	208
Sacks - Yards Lost	1-7	5-32
PASS ATT-COMP-INT	38-23-1	33-23-0
PUNTS - Avg.	5-48.8	5-47.0
Net Punting Average	44.8	41.0
PUNT RETURNS - Yards	4-30	0-0
KICKOFF RETURNS - Yards	1-23	4-99
INTERCEPTIONS - Yards	0-0	1-5
PENALTIES Number and Yards	9-59	7-61
FUMBLES Number and Lost	3-2	2-1
TOUCHDOWNS	3	3
EXTRA POINTS Made-Attempts	3-3	3-3
RED ZONE EFFICIENCY	3-5-60%	2-5-40%
GOAL TO GO EFFICIENCY	2-4-50%	1-4-25%
SAFETIES	0	0
GIVEAWAYS	3	1
TAKEAWAYS	1	3
TIME OF POSSESSION	27:36	32:24

the three-yard score. The Titans went for two and Levis found Westbrook-Ikhine in the end zone to make it 27-21 with 2:40 remaining in the game.

The Tennessee defense forced a three and out to give the offense the ball back at their own 36yard line. Two completions for 52 yards later, the Titans were at the Miami 12-yard line. RB Tyjae Spears ran it six yards before Henry finished the drive off with his second touchdown of the day. The Tennessee defense got one more stop after sacking Tagovailoa on fourth-and-two to seal

the prime time road victory for the Titans.

DEFENSE

0

21

35

37

Avg

2.0

4.1

3.8

5.0

2.9

Yds TD Lg IN

1

Avg

17.7

14.8

9.2

14.0

22.0

17.0

1.0

14.2

Avg

45

Lg TD

6

8

11

5 0

11 2

1

Lg TD

45

30 0

16 0

23 0

22 0

17 0

45 1

1 0

TD Lg

7-7-0

2

0

0

Rt

86.2

1 86.2

DT 96

DT 93

DE 95

OLB 49

ILB 2

ILB 50

CB

CB 23

S

S

TITANS INDIVIDUAL STATISTICS

Yds

34

29

15

5

327

Yds

124

89

46

28

22

17

327

Yds

83

1 2 3 4 Final
Tennessee 0 10 3 15 28
Miami 7 0 3 17 27

TEAM	SCORING PLAY	TIME
Dolphins	Z.Sieler 5 yd. interception return (J.Sanders kick)	1-8:25
Titans	D.Henry 1 yd. run (N.Folk kick)	2-6:53
Titans	N.Folk 28 yd. Field Goal	2-0:00
Dolphins	J.Sanders 20 yd. Field Goal	3-9:35
Titans	N.Folk 23 yd. Field Goal	3-0:09
Dolphins	J.Sanders 31 yd. Field Goal	4-12:37
Dolphins	R.Mostert 3 yd. run (J.Sanders kick)	4-5:34
Dolphins	R.Mostert 5 yd. run (J.Sanders kick)	4-4:34
Titans	D.Hopkins 3 yd. pass from W.Levis (W.Levis-N.Westbrook-Ikhine	e pass) 4-2:40
Titans	D.Henry 3 yd. run (N.Folk kick)	4-1:49

Missed FGs: J.Sanders 44B Attendance: 66,068 Time of Game: 3:28 Weather: 64°, Partly Cloudy, Humidity 73%, Wind N 9 mph Referee: Adrian Hill

		DOL	PHIN	IS STARTERS	3			
		OFF	ENS	E	DEFENSE			
	D.Autry	WR	10	T.Hill	DT	94	C.Wilkins	
	T.Tart	ΤE	81	D.Smythe	DT	92	Z.Sieler	
	K.Peko	LT	70	K.Lamm	LB	43	A.Van Ginkel	
	A.Key	LG	66	L.Cotton	LB	45	D.Riley	
	A.Al-Shaair	С	58	C.Williams	LB	51	D.Long	
	J.Gibbens	RG	74	L.Eichenberg	LB	2	B.Chubb	
	S.Murphy-Bunting	RT	73	A.Jackson	CB	25	X.Howard	
	R.McCreary	WR	17	J.Waddle	CB	5	J.Ramsey	
	T.Avery	QB	1	T.Tagovailoa	CB	4	K.Kohou	
	K.Wallace	FB	30	A.Ingold	S	29	B.Jones	
	A.Hooker	RB	31	R.Mostert	S	21	D.Elliott	
1								

DOLPHINS INDIVIDUAL STATISTICS

Rushing		Att	Yds	Avg		Lg	TD
R.Mostert		21	96	4.6		15	2
D.Achane		7	47	6.7		15	0
T.Tagovailoa		3	15	5.0		8	0
Total		31	158	5.1		15	2
Passing	Att	Cmp	Yds	TD	Lg	IN	Rt
T.Tagovailoa	33	23	240	0	25	0	90.5
Total	33	23	240	0	25	0	90.5
Receiving		No	Vde	Ava		٦	тп

Receiving	No	Yds	Avg	Lg	TD
J.Waddle	6	79	13.2	16	0
D.Achane	5	24	4.8	11	0
T.Hill	4	61	15.3	25	0
C.Wilson	2	30	15.0	22	0
D.Smythe	2	16	8.0	9	0
B.Berrios	2	13	6.5	7	0
A.Ingold	1	13	13.0	13	0
R.Mostert	1	4	4.0	4	0
Total	23	240	10.4	25	0
Interceptions	No	Yds	Avg	Lg	TD
Z.Sieler	1	5	5.0	5	1
Total	1	5	5.0	5	1

Leading Tacklers (Press Box Totals) D.Long 8-5-3; D.Elliott 8-4-4; B.Jones 7-5-2

Sacks: C.Wilkins 1 FF: B.Jones 1 FR: B.Chubb 1

Page 16

Ň

STATISTICS

NOTES FROM LAST WEEK'S GAME

TEAM NOTES

- The Titans' 28-27 victory at Miami gave the franchise an all-time record of 26-19 on Monday Night Football. The Titans are 9-3 in their past 12 Monday night contests.
- Head coach Mike Vrabel coached his 100th game, including playoffs, since joining the Titans in 2018. He joined Jeff Fisher (273 games) as the only head coaches in franchise history to reach 100 career games.
- The Titans erased a 27-13 deficit with less than three minutes remaining in the fourth quarter to win by a final score of 28-27. They became the first team to win a game in regulation after trailing by 14-plus points with less than three minutes remaining in the fourth quarter since the Oakland Raiders against the Pittsburgh Steelers on Sept. 12, 1976 (Raiders trailed 28-14 and won 31-28). It was the first time in Titans/Oilers history the team accomplished the feat.
- It was the first win in the NFL since 2016 in which a team trailed by at least 14 points with three minutes remaining in the fourth quarter.
- Three members of the team made their Titans debuts: punter Ty Zentner, linebacker JoJo Domann and defensive tackle Marlon Davidson.
- A season-high 10 rookies participated in the game for the Titans.

TEAM NOTES – OFFENSE

- The Titans' 28 points tied their season high.
- The Titans scored on a field goal as time expired in the second quarter. It was the fourth time in 2023 that they made a field goal as the clock expired in the first half.
- The offense set season highs with 403 total yards of offense and 320 net passing yards.
- With a pass from Will Levis to Nick Westbrook-Ikhine in the fourth quarter, the Titans scored their first offensive two-point conversion in a calendar year. They last did so against Jacksonville on Dec. 11, 2022.

TEAM NOTES – DEFENSE

- The Titans limited the Dolphins to one touchdown and seven total points in the first half, and that touchdown was scored on an interception return by the Dolphins defense. It was the second time in 2023 the Dolphins offense did not score in the first half. Previously, the unit was kept scoreless in the first half at Kansas City on Nov. 5.
- The Dolphins did not score an offensive touchdown through the first three quarters of a game for the first time since Jan. 8, 2023 against the New York Jets.
- The Dolphins entered the contest with the NFL's top-ranked passing offense, averaging 285.1 passing yards per contest. The Titans limited them to 208 net passing yards, their third-lowest total of the campaign.
- The Titans defense allowed four conversions on 13 third-down attempts by the Dolphins (30.8 percent).
- The Dolphins were limited by the Titans defense to two touchdowns on five trips inside the red zone (40.0 percent). On four goal-to-go opportunities for the Dolphins, they scored only one touchdown.
- The Titans totaled five sacks in the contest—the most allowed by Miami through 13 games in 2023. The five sacks were the secondmost by the Titans in a game this season.
- The Titans defense logged its eighth game in 2023 with at least three sacks and one takeaway. Since the beginning of 2022, their 16 such games trails only the Baltimore Ravens.

ILB AZEEZ AL-SHAAIR

- Led the team with 10 tackles.
- Increased his season total to a team-leading 124 tackles.
- Notched his fifth game of the season in which he led the team in tackles.
- Logged his sixth double-digit tackle performance of the season.

DL DENICO AUTRY

- Totaled two tackles and a blocked field goal.
- Blocked a field goal attempt by Jason Sanders in the second quarter. It was his fourth career blocked field goal and his 12th career block on field goals, punts (one) and extra points (seven). His 12 blocks lead the NFL since he entered the league in 2014, and the next-closest total

is five blocks by **Rasheem Green**, **Henry Anderson**, **Margus Hunt** and **Ra'shede Hageman** (tied).

Became one of two players in 2023 to have two blocked kicks, along with Chicago's Rasheem Green (extra point and field goal).

CB TRE AVERY

- Started and recorded five tackles on defense.
- Led the team with two special teams tackles.
- Helped limit the NFL's top-ranked passing offense to 208 net yards.

K NICK FOLK

- Made both field goal attempts and both extra point attempts.
- Made a 28-yard field goal as time expired in the first half and added a 23-yard field goal in the third quarter.
- Extended his all-time NFL-record streak to 77 consecutive field goals made on attempts from less than 40 yards.

RB DERRICK HENRY

- Rushed for 34 yards and two touchdowns on 17 carries. He added one reception for 17 yards.
- Crossed the goal line on a one-yard run in the second quarter and helped the Titans win the game with a three-yard rushing touchdown with 1:49 remaining in the fourth quarter. The touchdown tied the game, and the extra point provided the winning margin in the 28-27 finish.
- With his 87th and 88th career rushing touchdowns, he surpassed Priest Holmes (86) for 15th place in NFL history. Eric Dickerson (90) and Curtis Martin (90) are the next two players directly in front of Henry on the all-time list, tied for 13th place.
- Matched the best streak of his career (Sept. 27–Oct. 18, 2020) by scoring two rushing touchdowns in three consecutive games. Henry, Earl Campbell (1980) and Chris Johnson (2009) are the franchise's only players to do so, and Henry is the only one from the group to accomplish the feat twice.
- Joined Jacksonville's Travis Etienne as the NFL's only players in 2023 with a pair of rushing touchdowns in three consecutive games.
- With his ninth and 10th rushing touchdowns of the season, he became the third player in NFL history to record 10 or more rushing touchdowns in six consecutive seasons, joining LaDainian Tomlinson (nine seasons) and Adrian Peterson (seven).
- Became the third player in NFL history with 1,000 scrimmage yards and 10 rushing touchdowns in six consecutive seasons, joining LaDainian Tomlinson (eight seasons from 2001-08) and Adrian Peterson (seven seasons from 2007-13).

S AMANI HOOKER

Posted five tackles and one pass defensed.

WR DeANDRE HOPKINS

- Led the team with seven receptions and 124 receiving yards, including a touchdown.
- Registered his 42nd career 100-yard receiving game and his third 100yard game as a member of the Titans.
- Notched his 20th career performance with at least seven receptions, 100 receiving yards and one touchdown reception.
- Extended his active streak to 158 consecutive games with a reception—every game he has played since he entered the NFL. He tied Marshall Faulk (158) for the third-longest such streak to begin a career in NFL history behind only Marvin Harrison (190 consecutive games) and Keyshawn Johnson (167).
- Caught a 45-yard pass from Will Levis late in the second quarter, leading to a field goal as time expired in the second quarter.
- Helped set up the game-winning score in the final two minutes of the game with a 36-yard reception.
- With six touchdown catches over a seven-game span, he tied Tampa Bay's Mike Evans for the second-best total in the NFL behind only Dallas' CeeDee Lamb (seven).
- Increased his career totals to 910 receptions (23rd in NFL history), 12,196 receiving yards (23rd) and 77 receiving touchdowns (tied-35th).

GAME PREVIEW

NOTES FROM LAST WEEK'S GAME

 \geq

GAME PREVIEW

STATISTICS

ROSTERS

DT JALEEL JOHNSON Forced a turnover in the first quarter to help prevent a Dolphins score,

stripping the ball from quarterback Tua Tagovailoa. The ball was recovered by teammate T.K. McLendon at Tennessee's seven-yard line. Johnson was credited with his second career forced fumble (first of 2023) and increased his career total to 7.5 sacks (first of 2023). \triangleright Totaled two tackles.

OLB ARDEN KEY

Posted two tackles, including a sack.

Recorded a five-yard sack of Tua Tagovailoa in the second quarter, improving his season total to five sacks and his career total to 19 sacks.

OLB HAROLD LANDRY III

- Led the team and established a new career high with three sacks-all \geq coming in the fourth quarter. His previous career high was two sacks, which he accomplished on four prior occasions.
- Notched the team's first three-sack performance in the regular season since Jeffery Simmons (three) at the Los Angeles Rams on Nov. 7, 2021.
- Recorded a 10-yard sack of Tua Tagovailoa in the fourth quarter and added a nine-yard sack on Miami's next possession.
- Credited with a sack in the final 30 seconds of the fourth guarter to seal the one-point victory, taking down Tua Tagovailoa for a three-yard loss on fourth-and-two
- He improved his season total to 8.5 sacks and his career total to 39.5 sacks. In doing so, he passed Kyle Vanden Bosch (38.5) for 11th place on the team's all-time sack list. He owns the team's seventh-best total since individual sacks became an official NFL statistic in 1982.
- \geq His three sacks tied Jeffery Simmons' total from Nov. 7, 2021 at the Los Angeles Rams for the most sacks by a Titans player in a primetime game during the franchise's "Titans era" (1999 to present).
- Became the NFL's first player to record three sacks in the fourth quarter of a game since Tampa Bay's Devin White at Atlanta on Dec. 20, 2020. No Titans/Oilers player had previously accomplished the feat since at least 1991.

QB WILL LEVIS

- Completed 23 of 38 passes for 327 yards and a touchdown with one \geq interception (86.2 passer rating).
- Registered the fifth 300-yard passing game by a rookie in franchise history, joining Marcus Mariota (two in 2015), Zach Mettenberger (2014) and Jacky Lee (1960) as the team's only rookies to do so.
- Became the fourth rookie quarterback in franchise history to start at least seven games, joining Dan Pastorini (eight starts in 1971), Vince Young (13 starts in 2006) and Marcus Mariota (12 starts in 2015).
- \geq Became the franchise's first rookie starting quarterback to win a primetime game since the 1970 AFL-NFL merger.
- Totaled seven completions of 20-plus yards.
- Registered the team's first 300-yard individual passing performance since Ryan Tannehill's 333 passing yards at Green Bay on Nov. 17, 2022
- Led a 14-play, 86-yard touchdown drive in the second quarter that included a 22-vard completion to Chris Moore. He also rushed twice for 16 yards on the drive.
- Tossed a 45-yard pass to DeAndre Hopkins to set up a field goal as time expired in the first half.
- ≻ Led the team back from a 14-point deficit (27-13) with less than three minutes remaining in the fourth quarter, engineering a pair of touchdown drives. He completed a three-yard touchdown pass to DeAndre Hopkins with 2:40 on the clock, immediately followed by a completion to Nick Westbrook-Ikhine for a two-point conversion. On the offense's next drive, he led a 64-yard march for a touchdown that included back-to-back passes of 36 yards to Hopkins and 16 yards to Chig Okonkwo. A Derrick Henry touchdown run and subsequent extra point gave Levis the first game-winning drive of his career.

 \geq Became the first NFL rookie quarterback to pass for 300 or more yards on Monday Night Football. Previously, the most passing yards in a Monday night game by a rookie were 291 by Chicago's Justin Fields at Pittsburgh on Nov. 8, 2021.

CB ROGER McCREARY

- \geq Tied for second on the defense with seven tackles and added a pass defensed.
- \geq Helped limit the NFL's top-ranked passing offense to 208 net passing yards.

DE T.K. McLENDON JR.

 \geqslant Recorded his first career takeaway, recovering a fumble by Tua Tagovailoa at Tennessee's seven-yard line in the first quarter.

WR CHRIS MOORE

- Caught a 22-yard pass from Will Levis in the second quarter.
 - Added a 23-yard kickoff return.

CB SEAN MURPHY-BUNTING

- \geq Tied for second on the team with seven tackles, including two tackles for loss. He added one pass defensed.
- \geq Helped limit the NFL's top-ranked passing offense to 208 net passing yards.

TE CHIG OKONKWO

- Tallied five receptions for 46 yards.
- \geq Helped set up the game-winning score in the fourth quarter with a 16yard reception on the last play before the two-minute warning.

RB TYJAE SPEARS

- Caught six passes for 89 yards and added seven rushing attempts for \geq 29 yards. He finished with 118 scrimmage yards-the first game of his career with at least 100 scrimmage yards.
- \triangleright His 89 receiving yards ranked second in franchise history by a rookie running back and were the most since Sid Blanks' 131 at San Diego on Sept. 12, 1964.
- \geq His 89 receiving yards were the most by an NFL rookie running back in 2023 through 14 weeks.
- \geq Caught a 30-yard pass from Will Levis in the third quarter. It was his second-longest reception through 13 career games.
- \geq During a touchdown drive in the fourth quarter, he accounted for three receptions for 41 yards, including a 21-yard catch.

WR NICK WESTBROOK-IKHINE

- Totaled 28 yards on a pair of receptions.
- Helped set up the first of the team's final two touchdowns in the comeback win with a 23-yard grab. He capped the drive by scoring his second career two-point conversion on a pass from Will Levis.

P TY ZENTNER

- Made his Titans debut.
- \geq Averaged 48.8 gross yards and 44.8 net yards on five punts with two punts placed inside the 20.
- His first punt netted 47 yards after a fair catch.
- \geq Launched a 53-yard punt in the first quarter.

MONDAY, DEC. 11, 2023

HEAD COACH MIKE VRABEL

On the resiliency and the comeback.

We did a lot of things that were going to cost us obviously. The turnovers, the mistakes, but we did more positive things late. Defense kept giving us a chance. We got some stops. Then the offense needed to come through – they came through. It doesn't have to be that hard, but I'm proud of the character of this football team competing and then having to go in a different direction real quick and then coming back and getting stops late. Being able to move the football late in the game, score, and I was really proud of these guys.

What can you say about the red zone defense?

That's it. The whole thing was about getting the drive stopped. We said that they're probably going to get it down there, that's just what the nature of this offense is. We've done so well down there with sudden change unfortunately that I explained to them, hey, even if they drive it down there, just pretend it's sudden change and you guys were responsible for the sudden change, and have that type of mentality that, hey, we're down here and we get a stop. Guys were excited. That was the difference in the football game, being able to force them to kick field goals.

What did you see from the offense after going down 14?

We had a tough time running the football, and we had too many mistakes. But we also were able to protect the quarterback enough to throw it late in the game, and that was key. Tyjae (Spears) helped us out, Chig (Okonkwo) helped us out. Hop (DeAndre Hopkins) came up big. Nick (Westbrook-Ikhine) came up big down there and continues to do that.

I know it's a whole team effort but what does it mean for the young guys to be a part of a win like this?

I think they just realized it's never over – being able to keep our timeouts and being able to score and get the two-point conversion to be able to have a chance to win it in regulation.

After a tough week, how cool is it to hear the music blaring and the guys celebrating?

It's all credit to the players. We try to give them our best plan. Sometimes it needs to be tweaked as we go along and sometimes it doesn't. They stuck to it. They believed it. All the credit goes to the players.

What about the resilience you guys showed going down from 14, how big was that moment?

I think they all were and being able to answer back. Again, kind of the disbelief, the excitement of getting the stop, getting the drive stopped on third down and celebrating. And one minute mistakes, but just keep lining back up and playing and having a lot of time. I think it says a lot about this football team and our growth. It's not going to be easy, especially on the road against a good team on Monday night, but I'm proud of the way that they compete and they fight. We've just got to eliminate some of the mistakes that are going to be too costly most of the time.

Is this what makes coaching fun? Nobody gave you guys a chance, then you play to win and celebrate.

Yeah, I think just coaching -- watching players improve and watching players be happy and share in success is what coaching is about. It's about getting players to develop and improve and inspire them to go out and get better each week and compete against a really good football team. There's a lot of guys out there that people aren't real familiar with. That's the facts of it. But they'll fight. They'll compete, and that's why I love them.

I guess Eric Garror, I saw your conversation with him, what did you tell him?

I mean, there's aggressive and there's reckless, and that, to me, is reckless. Again, we've coached catching it on the first bounce. We've coached being square. We've coached not catching that in traffic. But sometimes there's an opportunity to catch it on the first bounce when there's not bodies around. We have to use better decisions when we're back there. Again, Eric (Garror) has caught the ball well, and we just can't make that kind of mistake. I said, but you're also going to have to go back out there and catch the ball and be our punt returner. We just have to make really good decisions with the football.

Was the two-point conversion a gut feeling thing you wanted to try to do once you were down 14?

I think that's just in the research we've done and analytics to give you the best chance to win in regulation, you go for two there. I liked the call. That's how it goes.

You've talked about the main guys. TK McLendon filling in for Jeff Simmons tonight, these guys, they wouldn't know any better than to go out and play football?

Probably not. I think we're just working with a rookie left tackle against a really good player. I thought he competed and gave us an opportunity. TK (McLendon) is out there battling and Jaleel (Johnson) and K'Von (Wallace) hadn't been here all that long. Roger (McCreary) goes down, Eric (Garror) goes in, Roger comes back. Again, there's just a lot. Calvin Throckmorton played some at right guard and (Daniel Brunskill) played. We'll just find out who we have available and get them ready to try to beat the Texans.

Did you always have the sense that this team was still capable of playing like this?

I think you sometimes second guess when you're -- just different moments. Then you remember what you practice, train, preach, about the resiliency and about our effort. We've got some great leaders that have been around and helped us win some really tough, close games. You've just got to remember that, when you come on the road, whatever situation you're in is about giving yourself a chance. We did that and make it a game and find a way to win it late. I guess it was disappointing because we were doing that. Then the mistakes that put us down, then to the players' credit, they responded, because that's what you have to do. You've got to make it a game. You've got to put them in the game and find a way to win it late. It looked like there for a few minutes that we were trying to lose it late, and we were able to come back.

What do you want fans to know about the guys in this locker room?

They'll play their hearts out for you. It's not going to be perfect. There's going to be mistakes. Hopefully there's not too many. They don't want to make the same mistake twice, but I know they're going to play their heart out for this team and for this organization and for our city.

QUARTERBACK WILL LEVIS

Yeah, that was awesome. I had to keep my composure a little bit, make sure we finished the job, but I had trust in our defense that they were going to get the job done, just like they did all night. They won us that game tonight, and they shut down a really potent offense. If it wasn't for those couple turnovers there in the red zone, it would have been even more impressive. Props to them, and then obviously we were able to get the job done with our operational efficiency on those two two-minute drives, so I'm just pumped all around.

It was your first 300-yard passing game and obviously your first come from behind game winning drive. As you go through that, what were some of the thoughts on that last drive there?

Just trusting what I'm seeing, trusting our guys to be in the right spots and just throwing it to the open guy. Sometimes it's as simple as that. Our guys held up up front, didn't feel any pressure for the most part. When that happens and we have time and dudes are in the right spots, it's a beautiful thing, and that's what happened on those two drives.

What did you do to regain your composure after the misfire on the catch? That was a nightmare. Obviously no one wanted to look at me, no one wanted to talk to me after that – sorry. I didn't want to talk to anybody after that, I just wanted to move on and be ready just to attack that next two-minute drive that I knew we'd be able to get. I said we'd put it behind us and still have a chance, and we did. I'm proud of our guys for bringing it and executing in that situation.

Down 13, you're the quarterback, what was your mindset going back out there? It seemed like you were throwing the ball with confidence and not forcing the run.

I was just sticking to the game plan, throwing to the open guy, trusting that I didn't necessarily need to be forcing anything, but we did need to get going. That happy medium of pushing it down the field but throwing to the open guy. Luckily a lot of stuff that we were dialing up was working and was able to get the ball to a bunch of different dudes and keep them guessing. Just proud of all the guys and how we were able to operate.

I know it obviously hasn't been the easiest season for the team. How nice is it to be able to enjoy a moment like this against a team like Miami?

Shoot, this is a big confidence booster for us, for sure. This is not the record we would hope to have at this point in the season, not the position we'd hope to be in the playoff race and all that. All we can to do is keep pushing. We talked about that all week. We had the opportunity to come and spoil their party and beat a really good football team and build confidence going forward. I'm so glad we were able to do that, excited to watch that HBO episode.

GAME PREVIEW

SELECT TITANS POSTGAME QUOTES

You had that throw down the field to WR DeAndre Hopkins, the concentration to bring it in, I think it was a 45-yarder. Do you ever just stop and say like, man, this dude is crazy?

Yeah, that was the one at the two-minute, the end of the half. He tells me sometimes, hey, man, just throw it up to me. I'm like, yeah, okay. Sometimes that's okay, sometimes it's not. Each and every week, I feel like I'm slowly believing that sometimes it is okay just to throw it to him, but got to be smart with it. He had him beat. I think I underthrew it a little bit. For him to have the body control to kind of track it and catch it, he's special in that respect. I'm glad that we were able to get him the ball as much as we did today.

You ran it more early. Is that just survival mode out there?

I'm just playing ball. I'm just reacting. I think one of them I was able to spin out of a sack, and it was really the only thing I could do. Trying to throw a screen to Derrick (Henry), and the d-end came up the field and almost turned into a draw, it looked design. Just instincts kicking in. Got to be smart using my body and maybe sliding here and there. I know I can use my legs, and I've got to use them when it's appropriate.

What can you say about the defense to keep getting the ball back the way they did?

It's awesome. Like I said in the beginning, they won the game for us. No one has played, I feel like, that offense as well as our defense did this season, if I'm not mistaken. We gave them the ball in the red zone a couple of times. For the most part, I felt they were able to make them pretty stagnant, which is not what you see out of that offense. Really cool, proud of the guys on all levels and being able to fight back on that red zone series. Sean, I was pumped for him on the holding call and to come back and make two huge plays to force the field goal, that was just the resilience we showed all night in all three phases of the ballgame. Eric dropping the punt and coming back and getting a nice little return there. I knew he was going to have an opportunity to help change the game after that, and I told him that. We've just got to be able to take the good and move forward, take the bad and move forward. Learn from it and use the confidence from the good to go forward as well.

LINEBACKER AZEEZ AL-SHAAIR

At that moment where all it all comes together, made it difficult yourself in the fourth quarter, but what happened there in the last five minutes?

It's being football man, staying the course. Same things we talk about every single week. It all just came together for us. I couldn't be more proud of everybody cause it was an entire team game. Nothing went our way at times and we were going back and forth. It was a heavyweight fight and we were the underdogs, we were the under dog and we came out victorious. That's what it's all about. I am so proud of the guys, the fight was really... really no words.

What were you guys saying to each other after the back to back fumbles when it looked bleak?

It didn't matter, like embrace it, embrace all of it. I'm smiling, I was just happy cause I know it was just an opportunity, an opportunity to go be great and every time we get a chance to step on that field, that's what we try to do. So like I said, just executing, planning together, staying together – offense, defense, and special teams. Picking each other up when we missed our plays, just keep fighting. That is what you saw everyone just kept fighting.

It is the other side of the ball but everyone in football is watching No. 8 to see if he can be the guy, what do you think Will Levis showed tonight? He just showed grit, poise. Obviously like I said, it looked dirty. It didn't look good, you know what I am saying. It's going to be like that in this league, you've got to fight for everything you want in life especially you are playing with the best of the best. I think that what you got, he's a fighter, just like everyone else on this team. I am proud of him. Obviously as a rookie, he's got so much more room to grow but I am so proud of everything he put on tape today, so it was good to see.

RUNNING BACK DERRICK HENRY

How much fun was it to be a part of this one?

Fun game, crazy game, made it harder than what it needed to be, but glad we were able to get the win.

What was it like coming in here after the game?

It was great. Great energy, great win, and everybody was happy. It was a swipe across the forehead because it was a close one. Closer than it needed to be. But just glad we got the win against a good team.

What did you learn about QB Will Levis on those last two drives?

He's resilient. Anybody else would probably get flustered. But being a rookie,

stepping up, being a leader, and just having that will, and his name's Will, but still having that drive to still believe and to lead us just speaks a lot about his character and he did a great job today.

WIDE RECEIVER DeANDRE HOPKINS

What's the feeling like when you guys are down two touchdowns with two and a half minutes left, and how did you manage to turn it? Well, just keep playing, keep trusting ourselves and keep fighting.

QB Will Levis said he's gradually gaining confidence in you with those, you-only-live-once type of throws. How do you feel that relationship is coming along?

I think it's coming along well. I think Will (Levis) is out there making some good choices. He's not having any turnovers, and I think that's all you can ask for from a young quarterback, is to go out there and play his game.

That deep reception that you had, the 45-yarder, can you just kind of take us through it, just the concentration it took as you were falling to the ground?

I knew Will (Levis) was going to give me a chance to make a play, and that's what I did. A lot of stuff happens fast, so I really can't go into detail. I just know I came down with the ball.

The last two drives, it all really came together. What was it about those two drives that were so effective? Us playing team ball.

OUTSIDE LINEBACKER ARDEN KEY

Everyone talked about the Dolphins. No. 1 offense, No. 1 red zone offense, No. 1 passing offense, all those sort of things, and you guys come in here and beat them. How'd you do it?

Just believing in one another and never giving up. There was times in the game when we could've easily given up, and we didn't. We had a lot of grit.

What was it in that fourth quarter especially, after a couple of things going against you, it would've been very easy to pack it in. How did you guys stay together and keep in it?

I think that's pretty much a story that's been going on all year. I think when stuff went bad on defense, we weren't blaming each other, we just stuck together. Unfortunately, we were on the short end of those sticks early, but today we were on the right end of the stick. I think everything we did was pretty much the same thing as we've been doing all year. DBs are playing better these past three games, DBs are definitely playing better, but we just stay together.

You said you've come up on the short end of the stick a few times and this last week was certainly one of those. To be on a different end, how did this feel?

It felt great. I haven't felt this feeling with this team this year yet. The first feeling is I hope everybody can enjoy it, take it in, and remember how this feels. Remember what we did to get this feeling and keep it.

RUNNING BACK TYJAE SPEARS

Those last two drives. Everybody was involved – big plays, 15 points in two drives. What clicked in that moment?

Just us being together, us understanding that we put ourselves in that position to be down 15 points so we had to fight back. Just to be down, so we had to fight back. We weren't going out without a fight.

Your heavy involvement in the passing game, is that something by design that they told you was going to happen this week, or was that just the way things roll?

I never go into the weeks getting my hopes up. I'm here to make plays. I'm able to make plays and I guess that's just what came about tonight. They just hit me when I was open and just hitting me on check-downs and we made something happen.

TITANS ROSTER BREAKDOWN

The following is a breakdown of the 53-man roster as of Dec. 11, 2023:				
Years in NFL (includin		First-Round Draft Picks:		
16th	1	OL Peter Skoronski (2023)		
14th	1	WR Treylon Burks (2022)		
12th	1	CB Caleb Farley (2021) **		
11th	1	T Andre Dillard (2019)		
10th	1	DT Jeffery Simmons (2019)		
8th	2	S Terrell Edmunds (2018)		
7th	1	WR DeAndre Hopkins (2013)		
6th	3	QB Ryan Tannehill (2012)		
5th	10			
4th	7	Pro Bowl Seasons:		
3rd	5	LS Morgan Cox (2015-16,		
2nd	6	2019-20, 2022)		
1st	2	K Nick Folk (2007)		
Rookie	12	RB Derrick Henry (2019-20,		
		2022)		
By Age:		DeAndre Hopkins (2015, 2017-		
20-24	17	20)		
25-28	25	DT Jeffery Simmons (2021-22)		
29-32	7	QB Ryan Tannehill (2019)		
33+	4			
		Drafted by the Titans: 19		
By Besition				
By Position:	0	-		
OL	8	New players in 2023: 27		
OL WR	6	New players in 2023: 27		
OL WR CB	6 6	New players in 2023: 27 Oldest player:		
OL WR CB DL	6 6 6	New players in 2023: 27		
OL WR CB DL S	6 6 6 5	New players in 2023: 27 Oldest player: K Nick Folk (11/5/84)		
OL WR CB DL S OLB	6 6 6 5 5	New players in 2023: 27 Oldest player: K Nick Folk (11/5/84) Youngest player:		
OL WR CB DL S OLB ILB	6 6 5 5 4	New players in 2023: 27 Oldest player: K Nick Folk (11/5/84)		
OL WR CB DL S OLB ILB TE	6 6 5 5 4 4	New players in 2023: 27 Oldest player: K Nick Folk (11/5/84) Youngest player: OL Peter Skoronski (7/31/01)		
OL WR CB DL S OLB ILB TE Specialists	6 6 5 5 4 4 3	New players in 2023: 27 Oldest player: K Nick Folk (11/5/84) Youngest player: OL Peter Skoronski (7/31/01) Tallest player:		
OL WR CB DL S OLB ILB TE Specialists QB	6 6 5 5 4 4 3 3	New players in 2023: 27 Oldest player: K Nick Folk (11/5/84) Youngest player: OL Peter Skoronski (7/31/01)		
OL WR CB DL S OLB ILB TE Specialists	6 6 5 5 4 4 3	New players in 2023: 27 Oldest player: K Nick Folk (11/5/84) Youngest player: OL Peter Skoronski (7/31/01) Tallest player: TE Josh Whyle (6-7)		
OL WR CB DL S OLB ILB TE Specialists QB RB	6 6 5 5 4 4 3 3	New players in 2023: 27 Oldest player: K Nick Folk (11/5/84) Youngest player: OL Peter Skoronski (7/31/01) Tallest player: TE Josh Whyle (6-7) Shortest player:		
OL WR CB DL S OLB ILB TE Specialists QB RB	6 6 5 5 4 4 3 3 3	New players in 2023: 27 Oldest player: K Nick Folk (11/5/84) Youngest player: OL Peter Skoronski (7/31/01) Tallest player: TE Josh Whyle (6-7)		
OL WR CB DL S OLB ILB TE Specialists QB RB By Draft Round: First Round	6 6 5 5 4 4 3 3 3 7	New players in 2023: 27 Oldest player: K Nick Folk (11/5/84) Youngest player: OL Peter Skoronski (7/31/01) Tallest player: TE Josh Whyle (6-7) Shortest player: DB Eric Garror (5-8)		
OL WR CB DL S OLB ILB TE Specialists QB RB By Draft Round: First Round Second Round	6 6 5 5 4 4 3 3 3 7 7	New players in 2023: 27 Oldest player: K Nick Folk (11/5/84) Youngest player: OL Peter Skoronski (7/31/01) Tallest player: TE Josh Whyle (6-7) Shortest player: DB Eric Garror (5-8) * Injured Reserve		
OL WR CB DL S OLB ILB TE Specialists QB RB By Draft Round: First Round Second Round Third Round	6 6 5 5 4 4 3 3 3 7 7 4	New players in 2023: 27 Oldest player: K Nick Folk (11/5/84) Youngest player: OL Peter Skoronski (7/31/01) Tallest player: TE Josh Whyle (6-7) Shortest player: DB Eric Garror (5-8)		
OL WR CB DL S OLB ILB TE Specialists QB RB By Draft Round: First Round Second Round Third Round Fourth Round	6 6 5 5 4 4 3 3 3 7 7 4 7	New players in 2023: 27 Oldest player: K Nick Folk (11/5/84) Youngest player: OL Peter Skoronski (7/31/01) Tallest player: TE Josh Whyle (6-7) Shortest player: DB Eric Garror (5-8) * Injured Reserve		
OL WR CB DL S OLB ILB TE Specialists QB RB By Draft Round: First Round Second Round Third Round Fourth Round Fifth Round	6 6 5 5 4 4 3 3 3 7 7 4 7 3	New players in 2023: 27 Oldest player: K Nick Folk (11/5/84) Youngest player: OL Peter Skoronski (7/31/01) Tallest player: TE Josh Whyle (6-7) Shortest player: DB Eric Garror (5-8) * Injured Reserve		
OL WR CB DL S OLB ILB TE Specialists QB RB By Draft Round: First Round Second Round Third Round Fourth Round Fifth Round Sixth Round	6 6 5 5 4 4 3 3 3 7 7 4 7 3 3	New players in 2023: 27 Oldest player: K Nick Folk (11/5/84) Youngest player: OL Peter Skoronski (7/31/01) Tallest player: TE Josh Whyle (6-7) Shortest player: DB Eric Garror (5-8) * Injured Reserve		
OL WR CB DL S OLB ILB TE Specialists QB RB By Draft Round: First Round Second Round Third Round Fourth Round Fifth Round	6 6 5 5 4 4 3 3 3 7 7 4 7 3	New players in 2023: 27 Oldest player: K Nick Folk (11/5/84) Youngest player: OL Peter Skoronski (7/31/01) Tallest player: TE Josh Whyle (6-7) Shortest player: DB Eric Garror (5-8) * Injured Reserve		

States that produced the most current Titans (high school location): Florida - 6 (Azeez Al-Shaair, Derrick Henry, Anthony Kendall, Chris Moore, Rashad Weaver, Nick Westbrook-Ikhine)

Georgia - 5 (Mike Brown, Arden Key, Corey Levin, Chig Okonkwo, Malik Willis)

California - 4 (Daniel Brunskill, Nick Folk, Kyle Peko, Kyle Philips) Texas - 4 (Aaron Brewer, Jack Gibbens, Trevis Gipson, Ryan Tannehill)

Universities that produced the most current Titans:

Central Michigan - 2 (Sean Murphy-Bunting, Jonathan Ward) Cincinnati - 2 (Chris Moore, Josh Whyle) Clemson - 2 (DeAndre Hopkins, K'Von Wallace) Iowa - 2 (Amani Hooker, Jaleel Johnson) Louisiana State - 2 (Kristian Fulton, Arden Key) Maryland - 2 (Jaelyn Duncan, Chig Okonkwo) Mississippi State - 2 (Denico Autry, Jeffery Simmons)

NEW FACES IN 2023

The following lists include executives, coaches and players who joined the Titans after the 2022 season ended. Players listed include only players on the 53-man roster.

General Manager and					
Ran Carthon	General Man				
Chad Brinker		neral Manager, Strategy			
Anthony Robinson	Assistant Ger	neral Manager, Personne	I		
Coaching Staff					
Justin Hamilton	Defensive Qu	ality Control Assistant Co	bach		
Chris Harris	Defensive Pa	ssing Game Coordinator			
Matt Jones		e Assistant Coach			
Anthony Levine	Special Team	s Assistant Coach			
Lo Locust		ality Control Assistant Co	bach		
Charles London		ssing Game Coordinator			
Justin Outten	Run Game C				
Tom Quinn	Special Team	s Assistant Coach			
Haley Roberts	Sports Performance Assistant				
Luke Stocker	Offensive Assistant				
Veteran Players with 1	wo or More Y	ears of Experience			
Azeez Al-Shaair	LB	Jaleel Johnson	DT		
Daniel Brunskill	OL	Arden Key	OLB		
Andre Dillard	Т	Chris Moore	WR		
Terrell Edmunds	S	Sean Murphy-Bunting	СВ		
Nick Folk	К	Kyle Peko	DT		
Luke Gifford	LB	Calvin Throckmorton	OL		
Trevis Gipson	OLB	K'Von Wallace	S		
DeAndre Hopkins	WR	Trevon Wesco	TE		
Chris Hubbard (IR)	OL				
Draft Picks (Round)					
Peter Skoronski (1)	OL	Jaelyn Duncan (6)	OL		
Will Levis (2)	QB	Colton Dowell (7)	WR		
Tyjae Spears (3)	RB	· · · · · · · · · · · · (·)			
Josh Whyle (5)	TE				
Undrafted Rookies (R)	and First-Yea	ar Free Agents (1)			
Eric Garror (R)	DB	Caleb Murphy (R)	OLB		
Anthony Kendall (R)	CB	Otis Reese IV (R)	LB		
TK McLendon Jr. (R)	DE	Ty Zentner (R)	P		

As of Dec. 11, 2023



GAME PREVIEW

The 2023 Titans draft class: (top row, left to right) OL Peter Skoronski, TE Josh Whyle, OL Jaelyn Duncan, (bottom row, left to right) WR Colton Dowell, QB Will Levis, RB Tyjae Spears

GENERAL MANAGER RAN CARTHON

Ran Carthon, Assistant GMs Brinker and Robinson open 2023 Training Camp

The OTP: Exlusive Interview with Ran Carthon

Video: Ran Carthon 1-on-1 with Mike Keith

Video: Ran Carthon Introduced as Titans GM



Ran Carthon was named the 14th general

manager in franchise history on Jan. 18, 2023. He joined the Titans after spending six seasons with the San Francisco 49ers, including the last two as the team's director of player personnel.

"We are excited to add Ran to our organization as our new general manager," Titans controlling owner **Amy Adams Strunk** said upon announcing the hire. "He brings a variety of valuable experiences to our team – as a former player and a successful personnel executive for multiple teams. I was impressed with his natural leadership qualities and his ability to connect with people. With talent evaluation being critical to this role, the roster they have built in San Francisco stands out. He played an important role there constructing one of our league's best teams."

Carthon arrived bringing a range of experience from multiple teams to Tennessee. While in San Francisco, he was the 49ers director of pro personnel for four seasons (2017-20) and then promoted to director of player personnel in 2021, serving in that capacity until joining the Titans. In his role as director of player personnel, Carthon was responsible for evaluating the top college prospects and assisting in the construction of the pro free agent board and evaluations. He joined the 49ers when head coach **Kyle Shanahan** and general manager **John Lynch** took over in 2017 and played a part in the team's three playoff appearances, two division titles and an NFC championship in 2019. Additionally, the 49ers had nine players account for 13 total Pro Bowl selections from 2021 (seven selections) to 2022 (six selections)–evidence of the talented roster the personnel staff amassed.

In his first offseason with the Titans, Carthon re-worked the roster adding wide receiver **DeAndre Hopkins**, tackle **Andre Dillard**, outside linebacker **Arden Key**, linebacker **Azeez Al-Shaair**, cornerback **Sean Murphy-Bunting**, tight end **Trevon Wesco** and linebacker **Luke Gifford** in free agency. In his first draft, offensive lineman **Peter Skoronski** and quarterback **Will Levis** were selected in the first two rounds.

Before joining San Francisco, Carthon spent five seasons (2012-16) with the St. Louis/Los Angeles Rams as their director of pro personnel. He entered the NFL scouting world as a pro scout with the Atlanta Falcons for four years (2008-11).

As a player, Carthon spent three seasons in the NFL (2004-06) primarily with the Indianapolis Colts, after entering the league as an undrafted college free agent. At the University of Florida, he tallied 1,353 career rushing yards over four seasons and was part of the Gators 2000 SEC Championship team.

Carthon was raised in an NFL family with his dad, Maurice, having a distinguished playing and coaching career. His father played for the New York Giants and Indianapolis Colts, and he coached for New England, New York Jets, Detroit, Dallas, Cleveland, Arizona and Kansas City.

Following his playing career, Carthon received his bachelor's degree in sociology from the University of Florida in 2008. As a member of the Rams (2013) and 49ers (2018) he was selected to participate in the NFL Career Development Symposium at the Wharton School of Business. And in 2022, he took part in the inaugural NFL coach and front office accelerator program.

Born Arandic Kornell Carthon in February of 1981, in Osceola, Ark., he attended Key West High School in Key West, Florida.

RAN CARTHON'S BACKGROUND:

2023: Tennessee Titans - General Manager
2021-22: San Francisco 49ers - Director of Player Personnel
2017-20: San Francisco 49ers - Director of Pro Personnel
2012-16: St. Louis/Los Angeles Rams - Director of Pro Personnel
2008-11: Atlanta Falcons - Pro Scout
2004-06: Indianapolis Colts* - Running Back
1999-03: University of Florida - Running Back

TITANS PLAYER PERSONNEL STAFF

Ran Carthon	General Manager
Chad Brinker	Assistant General Manager, Football
	Strategy
Anthony Robinson	Assistant General Manager, Personnel
Vin Marino	Vice President, Football Administration
Sarah Bailey	Director, Football Research &
	Development
Brian Gardner	Director, Pro Scouting
Jon Salge	Director, College Scouting
Kevin Turks	Assistant Director, Pro Scouting
Bryce Wasserman .	Manager, Football Strategy
Mike Boni	National Scout
Dale Thompson	National Scout
Brandon Taylor	Pro Scout
Casey Callahan	Area Scout
Patrick Callaway	Area Scout
TJ Earley	Area Scout
Matt Miller	College Scout
Tom Roth	Area Scout
Wes Slay	Area Scout
Max Curtis	Coordinator, Player Personnel
Rob Riederer	Coordinator, Pro Scouting
Patrick Woo	Coordinator, College Scouting
Corey Cooper	Assistant, Scouting
Mical Johnson	Assistant, Scouting
Aaron Sanders	Assistant, Scouting
Adam Bondi	Lead Developer, Football Technology
Matt lammarino	Assistant Developer, Analytical Football
	Research

FRANCHISE GENERAL MANAGER HISTORY

Ran Carthon became the 14th general manager in franchise history when he was hired in 2023. In the "Titans era," which began in 1999, he is the team's fifth general manager.

Franchise general managers (records include postseason):

General Manager	Seasons	w	L	т	Pct	
Ran Carthon	2023	5	8	0	.385	
Jon Robinson	2016–2022	69	47	0	.595	
Ruston Webster	2012–2015	18	46	0	.281	
Mike Reinfeldt	2007–2011	46	36	0	.561	
Floyd Reese	1994–2006	111	106	0	.512	
Mike Holovak	1989–1993	52	34	0	.605	
Ladd Herzeg	1981–1988	44	80	0	.355	
O.A. "Bum" Phillips	1975–1980	59	38	0	.608	
Sid Gillman	1973–1974	8	20	0	.286	
John Breen	1971–1972	5	22	1	.196	
Don Klosterman	1966–1969	25	30	3	.457	
Carroll Martin	1964–1965	8	20	0	.286	
Pop Ivy	1963	6	8	0	.429	
Don Suman	1961–1962	22	7	1	.750	

Note: No general manager title was held in 1960 or 1970.

PLAYER NOTES

GAME PREVIEW

STATISTICS

* Also spent time with the Green Bay Packers, Seattle Seahawks and Detroit Lions

RECENT TITANS FREE AGENCY

Page 23

RECENT TITANS	S FREE AGENCY	
2023	LB Justin March-Lillard	Dallas
Former Team	CB Kevin Peterson	Arizona
San Francisco	WR Josh Reynolds	L.A. Rams
San Francisco		
Philadelphia	Free Agents Lost	<u>New Team</u> Cleveland
Dallas	OLB Jadeveon Clowney WR Corey Davis	N.Y. Jets
Arizona Atlanta	DE Matt Dickerson	Las Vegas
Jacksonville	G/C Jamil Douglas	Buffalo
Houston	DT DaQuan Jones	Carolina
Tampa Bay	DB Joshua Kalu	N.Y. Giants
Arizona	CB Desmond King	Houston
Chicago	CB Chris Milton	N.Y. Giants
	TE MyCole Pruitt	San Francisco
New Team	WR Kalif Raymond TE Jonnu Smith	Detroit New England
Cincinnati	CB Tye Smith	Minnesota
Pittsburgh Chicago		Minnesota
San Francisco		2020
Arizona	Free Agents Signed	Former Team
Chicago	OLB Vic Beasley Jr.	Atlanta
Cleveland	DB Ibraheim Campbell	Green Bay
Seattle	DL Jack Crawford	Atlanta
Las Vegas	LB Nick Dzubnar	L.A. Chargers
New Orleans	CB Johnathan Joseph	Houston
Miami	RB Senorise Perry	Buffalo
Arizona	T Ty Sambrailo	Atlanta
Chicago		Nous Toom
2022	Free Agents Lost T Jack Conklin	<u>New Team</u> Cleveland
	WR Darius Jennings	L.A. Chargers
<u>Former Team</u> San Francisco	DL Austin Johnson	N.Y. Giants
Cleveland	QB Marcus Mariota	Las Vegas
Seattle	CB Logan Ryan	New York Giants
L.A. Rams	WR Tajaé Sharpe	Minnesota
Green Bay	CB LeShaun Sims	Cincinnati
Houston		
Houston		2019
New Team	Free Agents Signed	Former Team
<u>New Team</u> Atlanta	DL Frank Herron	New England
Chicago	TE Ryan Hewitt	Indianapolis
Las Vegas	WR Cody Hollister WR Adam Humphries	New England Tampa Bay
Chicago	G Rodger Saffold	L.A. Rams
Atlanta	DL Brent Urban	Baltimore
Atlanta	OLB Cameron Wake	Miami
Carolina		
San Francisco	Free Agents Lost	New Team
Atlanta	TE Luke Stocker	Atlanta
Las Vegas Buffalo	G Quinton Spain	Buffalo
Buildio		2019
2021	Eros Agonto Signad	2018 Former Team
Former Team	Free Agents Signed CB Malcolm Butler	New England
Pittsburgh	WR Michael Campanaro	Baltimore
Indianapolis	LB Will Compton	Washington
L.A. Chargers	QB Blaine Gabbert	Arizona
Denver	RB Dion Lewis	New England
N.Y. Jets	S Kendrick Lewis	Baltimore
Baltimore	DL Bennie Logan	Kansas City
Pittsburgh Pittsburgh	G Kevin Pamphile OL Xavier Su'a-Filo	Tampa Bay Houston
N.Y. Jets	S Kenny Vaccaro	Houston New Orleans
Carolina	WR Nick Williams	Atlanta
Carolina		
Atlanta	Free Agents Lost	New Team
New Orleans	DB Curtis Riley	N.Y. Giants
Cleveland	QB Brandon Weeden	Houston
Jacksonville	LB Avery Williamson	N.Y. Jets
Minnesota	G/C Brian Schwenke	New England
Cleveland Green Bay	WR Eric Decker	New England
Jacksonville		

Free Agents Signed

LB Azeez Al-Shaair OL Daniel Brunskill OL Andre Dillard LB Luke Gifford WR DeAndre Hopkins **DT** Jaleel Johnson OLB Arden Key WR Chris Moore CB Sean Murphy-Bunting LB Ben Niemann **TE Trevon Wesco**

Free Agents Lost

OLB Tarell Basham T Le'Raven Clark LB Dylan Cole WR Chris Conley T Dennis Daley G Nate Davis QB Joshua Dobbs DE Mario Edwards Jr. **TE Austin Hooper** DB Lonnie Johnson Jr. LB David Long Jr. DT Kevin Strong DE DeMarcus Walker

Free Agents Signed

RB Trenton Cannon **TE Austin Hooper OL** Jamarco Jones LB Justin Lawler WR Josh Malone DB A.J. Moore **DL DeMarcus Walker**

Free Agents Lost

WR Cameron Batson FB Khari Blasingame LB Jayon Brown S Dane Cruikshank LB Rashaan Evans TE Anthony Firkser RB D'Onta Foreman WR Marcus Johnson **RB** Jeremy McNichols DT Kyle Peko OL David Quessenberry

Free Agents Signed

OLB Ola Adeniyi **DL** Denico Autry LB B.J. Bello WR Fred Brown DT Trevon Coley LS Morgan Cox T Christian DiLauro **OLB Bud Dupree** S Matthias Farley DT Woodrow Hamilton IV **DT Bruce Hector RB** Brian Hill **CB** Jackrabbit Jenkins **CB** Kevin Johnson **DT Abry Jones CB** Chris Jones T Kendall Lamm WR Kalija Lipscomb CB Greg Mabin

2021

TITANS DRAFTS SINCE 2018

1 4

2023 College Rd Pick Player Pos. Peter Skoronski Northwestern OL 11 Will Levis QB 2a 33 Kentucky 2b 41 (Traded to Arizona) (Traded to Arizona) 72 3a 3b 81 Tyjae Spears RB Tulane 110 (Traded to Atlanta) 5 147 Josh Whyle TE Cincinnati 6a 186 Jaelyn Duncan OL Maryland 189 (Traded to L.A. Rams) 6b 7 228 Colton Dowell WR Tennessee-Martin

Draft Notes

General Manager: Ran Carthon

• 2a, 3b - Picks acquired from Arizona for 2b, 3a and a third-round pick in 2024

• 4 - Pick traded to Atlanta in 2021 (see 2022, 2b)

• 6a - Pick acquired from Atlanta in 2021 (see 2022, 2b)

· 6b - Pick traded to L.A. Rams in 2022 for WR Robert Woods

2022

Rd.	Pick	Player	Pos.	College
1a	18	Treylon Burks	WR	Arkansas
1b	26	(Traded to N.Y. Jets)		
2a	35	Roger McCreary	CB	Auburn
2b	58	(Traded to Atlanta)		
3a	69	Nicholas Petit-Frere	OL	Ohio State
3b	86	Malik Willis	QB	Liberty
3c	90	(Traded to Las Vegas)		
3d	101	(Traded to N.Y. Jets)		
4a	131	Hassan Haskins	RB	Michigan
4b	143	Chig Okonkwo	TE	Maryland
5a	163	Kyle Philips	WR	UCLA
5b	169	(Traded to Las Vegas)		
6a	204	Theo Jackson	S	Tennessee
6b	219	Chance Campbell	LB	Mississippi
7	247	(Traded to Miami)		

Draft Notes

General Manager: Jon Robinson

- 4b, 6b Awarded as a compensatory selections
- 1a, 3d Picks acquired from Philadelphia for WR A.J. Brown
- · 2b Pick traded with a fourth-round pick in 2023 to Atlanta for WR Julio Jones and a sixth-round pick in 2023
- 2a, 3a, 5a Picks acquired from N.Y. Jets for 1b, 3d

• 3b - Pick acquired from Las Vegas for 3c and 5b

7 – Pick traded with T Isaiah Wilson to Miami in 2021 (see 2021 7a)

2021

Rd.	Pick	Player	Pos.	College
1	22	Caleb Farley	CB	Virginia Tech
2	53	Dillon Radunz	OL	North Dakota State
3a	85	(Traded to Green Bay)		
3b	92	Monty Rice	LB	Georgia
3c	100	Elijah Molden	CB	Washington
4a	109	Dez Fitzpatrick	WR	Louisville
4b	126	(Traded to Carolina)		
4c	135	Rashad Weaver	OLB	Pittsburgh
5	166	(Traded to Carolina)		-
6a	185	(Traded to L.A. Chargers)	
6b	205	Racey McMath	WR	Louisiana State
6c	215	Brady Breeze	S	Oregon
7a	232	(Traded to Carolina)		
7b	249	(Traded to L.A. Rams)		

Draft Notes

General Manager: Jon Robinson

- 3b, 4c Picks acquired from Green Bay for 3a
- · 3c Awarded as a compensatory selection
- 4a Pick acquired from Carolina for 4b, 5 and 7a

· 6a - Pick acquired from Jacksonville in 2020 for OLB Kamalei Correa

and 7b; traded to L.A. Chargers in 2020 for CB Desmond King II

• 6c - Pick acquired from Kansas City in 2020 (see 2020, 7b)

• 7a - Pick originally from Atlanta acquired from Miami for T Isaiah Wilson and a seventh-round choice in 2022; traded to Carolina with 4b and 5 for 4a

• 7b - Pick and OLB Kamalei Correa traded to Jacksonville in 2020 for 6a

2020					
Rd.	Pick	Player	Pos.	College	
1	29	Isaiah Wilson	Т	Georgia	
2	61	Kristian Fulton	CB	Louisiana State	
3	93	Darrynton Evans	RB	Appalachian State	
4	135	(Traded to Miami)			
5	174	Larrell Murchison	DL	North Carolina State	
6	208	(Traded to Green Bay)			
7a	224	Cole McDonald	QB	Hawaii	
7b	237	(Traded to Kansas City)			
7c	243	Chris Jackson	DB	Marshall	

Draft Notes

General Manager: Jon Robinson

• 4 - Pick traded to Miami in 2019 (see 2019, 6a)

• 6 - Pick traded to Green Bay in 2019 for OLB Reggie Gilbert

• 7a - Pick acquired in a 2019 trade with Cleveland for WR Taywan Taylor • 7b - Pick acquired in a trade with Denver for DT Jurrell Casey and then

traded to Kansas City for a sixth-round choice in 2021

2019					
Rd.	Pick	Player	Pos.	College	
1	19	Jeffery Simmons	DT	Mississippi State	
2	51	A.J. Brown	WR	Mississippi	
3	82	Nate Davis	OL	Charlotte	
4a	116	Amani Hooker	DB	lowa	
4b	121	(Traded to N.Y. Jets)			
5a	157	(Traded to N.Y. Jets)			
5b	168	D'Andre Walker	OLB	Georgia	
6a	188	David Long	LB	West Virginia	
6b	191	(Traded to Baltimore)			
7	233	(Traded to Miami)			

Draft Notes

General Manager: Jon Robinson

• 4a, 5b - Picks acquired in a trade with N.Y. Jets for 4b and 5a

· 6a - Pick and QB Ryan Tannehill acquired in a trade with Miami for a

seventh-round pick (233 overall) and a fourth-round pick in 2020

· 6b - Pick acquired in a trade with Baltimore for LB Kamalei Correa

2018						
Rd.	Pick	Player	Pos.	College		
1a	22	Rashaan Evans	LB	Alabama		
1b	25	(traded to Baltimore)				
2a	41	Harold Landry III	OLB	Boston College		
2b	57	(traded to Oakland)				
3	89	(traded to Oakland)				
4	125	(traded to Baltimore)				
5a	152	Dane Cruikshank	DB	Arizona		
5b	162	(traded to Baltimore)				
6a	199	Luke Falk	QB	Washington State		
6b	215	(acquired from Baltimore a	and trad	ed back to Baltimore)		
7	243	(traded to Kansas City)				

Draft Notes

General Manager: Jon Robinson

• 1a, 6b - Picks acquired in a trade with Baltimore for 1b and 4 (6b later traded back to Baltimore)

• 2a - Pick acquired in a trade with Oakland for 2b and 3

• 5a - Pick acquired in a trade with Baltimore for 5b and 6b (6b originally traded from Baltimore to Tennessee before being traded back to Baltimore)

7 – Pick traded to Kansas City in 2017 for defensive lineman David King

NOT

STATISTICS

RECENT TITANS TRADE HISTORY

2023 TRADES

			2023	TRADES	
Trade Date/Teams	Compensation		Overal	Player Selected	Note
1. April 28, 2023 (Draft D				·	
Tennessee Receives:	Draft Choice:	Round 2, 2023	#33	QB Will Levis	Pick originally from Houston
	Draft Choice:	Round 3, 2023	#81	RB Tyjae Spears	Pick originally from Detroit
Arizona Receives:	Draft Choice:	Round 2, 2023	#41	OLB B.J. Ojulari	
	Draft Choice:	Round 3, 2023	#72	DB Garrett Williams	
		,	#1Z	DB Garrett Williams	
	Draft Choice:	Round 3, 2024			
2. Aug. 29, 2023					
Tennessee Receives:	Player:	K Nick Folk			
New England Receives:	Draft Choice:	Round 7, 2025			
3. Oct. 23, 2023	Discon	S Terrell Edmund			
Tennessee Receives:	Player:		S		
	Draft Choice:	Round 5, 2024			
	Draft Choice:	Round 6, 2024			
Philadelphia Receives:	Player:	S Kevin Byard			
			0000		
			2022	<u>TRADES</u>	
Frade Date/Teams	Compensation		Overal	Player Selected	Note
I. March 23, 2022					
ennessee Receives:	Player:	WR Robert Wood	ls		
.A. Rams Receive:	Draft Choice:	Round 6, 2023	#189	OLB Ochaun Mathis	
		-			
2. April 28, 2022 (Draft D					
Tennessee Receives:	Draft Choice:	Round 1, 2022	#18	WR Treylon Burks	Pick originally from New Orleans
	Draft Choice:	Round 3, 2022	#101	(TE Jeremy Ruckert)	Pick originally a New Orleans compensatory
					selection; traded to NY Jets
Philadelphia Receives:	Player:	WR A.J. Brown			
8. April 28, 2022 (Draft D					
Tennessee Receives:	Draft Choice:	Round 2, 2022	#35	CB Roger McCreary	
	Draft Choice:	Round 3, 2022	#69	OL Nicholas Petit-Frere	
	Draft Choice:	Round 5, 2022	#163	WR Kyle Philips	Pick originally from Pittsburgh
N.Y. Jets Receive:	Draft Choice:	Round 1, 2022	#26	OLB Jermaine Johnson	
	Draft Choice:	Round 3, 2022	#101	TE Jeremy Ruckert	Pick originally a New Orleans compensatory
					selection
4. April 29, 2022 (Draft D	ay Trade)				
Tennessee Receives:	Draft Choice:	Round 3, 2022	#86	QB Malik Willis	
as Vegas Receives:	Draft Choice:	Round 3, 2022	#90	G Dylan Parham	
-	Draft Choice:	Round 5, 2022	#169	(RB Ty Chandler)	Pick traded to Minnesota
				·	
5. Aug. 17, 2022					
Tennessee Receives:	Player:	S Tyree Gillespie			
as Vegas Receives:	Draft Choice:	Round 7, 2024			Conditional draft choice
5. Aug. 24, 2022					
Tennessee Receives:	Player:	DB Ugo Amadi			
	Draft Choice:	Round 7, 2024			
Philadelphia Receives:	Draft Choice:	Round 6, 2024			
7. Aug. 29, 2022	Diaura				
Tennessee Receives:	Player:	OL Dennis Daley			
	Draft Choice:	Round 7, 2024			
Carolina Receives:	Draft Choice:	Round 5, 2024			
			<u>2021</u>	TRADES	
			-		
Trade Date/Teams	Compensation		Overal	Player Selected	Note
1. March 17, 2021					
Tennessee Receives:	Draft Choice:	Round 7, 2021	#232	(DT Phil Hoskins)	Pick originally from Atlanta; traded to Carolina
Miami Receives:	Player:	T Isaiah Wilson			
	Draft Choice:	Round 7, 2022	#247	QB Skylar Thompson	

			, , , , , , , , , , , , , , , , , , ,	
Day Trade)				
Draft Choice:	Round 3, 2021	#92	ILB Monty Rice	
Draft Choice:	Round 4, 2021	#135	OLB Rashad Weaver	
Draft Choice:	Round 3, 2021	#85	WR Amari Rodgers	
	Draft Choice:	Draft Choice: Round 3, 2021 Draft Choice: Round 4, 2021	Draft Choice: Round 3, 2021 #92 Draft Choice: Round 4, 2021 #135	Draft Choice: Round 3, 2021 #92 ILB Monty Rice Draft Choice: Round 4, 2021 #135 OLB Rashad Weaver

GAME PREVIEW

TEAM NOTES

PLAYER NOTES

MEDIA

RECENT TITANS TRADE HISTORY

3. May 1, 2021 (Draft Da Tennessee Receives:	Draft Choice:	Round 4, 2021	#109	WR Dez Fitzpatrick	Pick originally from Houston
Carolina Receives:	Draft Choice:	Round 4, 2021 Round 4, 2021	#109	RB Chuba Hubbard	rick originally from rickson
Carolina Necelves.	Draft Choice:	Round 5, 2021	#120	DB Keith Taylor	
	Draft Choice:	Round 7, 2021	#232	DT Phil Hoskins	Pick originally from Atlanta through Miami
	Drait Offoldo.	100110 7, 2021	11202	BTTTIIITTOORIIIO	Tiok ong nany nonny tianta through mann
4. June 6, 2021					
Tennessee Receives:	Player:	WR Julio Jones			
	Draft Choice:	Round 6, 2023	#186		
Atlanta Receives:	Draft Choice:	Round 2, 2022	#58	LB Troy Andersen	
	Draft Choice:	Round 4, 2023	#110		Conditional draft choice
			<u>2020</u>	TRADES	
Trade Date/Teams	Compensation		Overal	I Player Selected	Note
1. March 19, 2020	compensation		Overai	i Flayer Selected	Note
Tennessee Receives:	Draft Choice:	Round 7, 2020	#237	(CB Thakarius Keyes)	Pick originally from New England; traded to Kansas C
Denver Receives:	Player:	DT Jurrell Casey		(
	,				
2. April 25, 2020 (Draft I	Day Trade)				
Tennessee Receives:	Draft Choice:	Round 6, 2021	#215	S Brady Breeze	
Kansas City Receives:	Draft Choice:	Round 7, 2020	#237	CB Thakarius Keyes	Pick originally from New England through Denve
3. Oct. 14, 2020		D 10 0004	11405		
Tennessee Receives:	Draft Choice:	Round 6, 2021	#185	(LB Nick Niemann)	Pick traded to L.A. Chargers
Jacksonville Receives:	Draft Choice: Player:	Round 7, 2021 OLB Kamalei Co	#249	(WR Ben Skowronek)	Pick traded to L.A. Rams
	Tidyet.		nea		
4. Nov. 2, 2020					
Tennessee Receives:	Player:	CB Desmond Kir	ng II		
L.A. Chargers Receive:	Draft Choice:	Round 6, 2021	#185	LB Nick Niemann	Pick originally from Jacksonville
			<u>2019</u>	TRADES	
Trade Date/Teams	Compensation		Overal	I Plaver Selected	Note
Trade Date/Teams 1. March 15, 2019	Compensation		Overal	I Player Selected	Note
	Compensation Player:	QB Ryan Tanneł		I Player Selected	Note
1. March 15, 2019 Tennessee Receives:	Player: Draft Choice:	Round 6, 2019	nill #188	LB David Long Jr.	Note
1. March 15, 2019	Player: Draft Choice: Draft Choice:	Round 6, 2019 Round 7, 2019	nill #188 #233	LB David Long Jr. RB Chandler Cox	
1. March 15, 2019 Tennessee Receives:	Player: Draft Choice:	Round 6, 2019	nill #188	LB David Long Jr.	Note Pick traded to Pittsburgh
1. March 15, 2019 Tennessee Receives: Miami Receives:	Player: Draft Choice: Draft Choice: Draft Choice:	Round 6, 2019 Round 7, 2019	nill #188 #233	LB David Long Jr. RB Chandler Cox	
1. March 15, 2019 Tennessee Receives: Miami Receives: 2. April 27, 2019 (Draft I	Player: Draft Choice: Draft Choice: Draft Choice: Daft Choice:	Round 6, 2019 Round 7, 2019 Round 4, 2020	nill #188 #233 #135	LB David Long Jr. RB Chandler Cox (G Kevin Dotson)	Pick traded to Pittsburgh
1. March 15, 2019 Tennessee Receives: Miami Receives:	Player: Draft Choice: Draft Choice: Draft Choice: Day Trade) Draft Choice:	Round 6, 2019 Round 7, 2019 Round 4, 2020 Round 4, 2019	nill #188 #233 #135 #116	LB David Long Jr. RB Chandler Cox (G Kevin Dotson) DB Amani Hooker	Pick traded to Pittsburgh Pick originally from Miami through New Orleans
1. March 15, 2019 Tennessee Receives: Miami Receives: 2. April 27, 2019 (Draft I Tennessee Receives:	Player: Draft Choice: Draft Choice: Draft Choice: Draft Choice: Draft Choice: Draft Choice:	Round 6, 2019 Round 7, 2019 Round 4, 2020 Round 4, 2019 Round 5, 2019	hill #188 #233 #135 #116 #168	LB David Long Jr. RB Chandler Cox (G Kevin Dotson) DB Amani Hooker OLB D'Andre Walker	Pick traded to Pittsburgh
1. March 15, 2019 Tennessee Receives: Miami Receives: 2. April 27, 2019 (Draft I	Player: Draft Choice: Draft Choice: Draft Choice: Draft Choice: Draft Choice: Draft Choice: Draft Choice:	Round 6, 2019 Round 7, 2019 Round 4, 2020 Round 4, 2019 Round 5, 2019 Round 4, 2019	hill #188 #233 #135 #116 #168 #121	LB David Long Jr. RB Chandler Cox (G Kevin Dotson) DB Amani Hooker OLB D'Andre Walker TE Trevon Wesco	Pick traded to Pittsburgh Pick originally from Miami through New Orleans
1. March 15, 2019 Tennessee Receives: Miami Receives: 2. April 27, 2019 (Draft I Tennessee Receives:	Player: Draft Choice: Draft Choice: Draft Choice: Draft Choice: Draft Choice: Draft Choice:	Round 6, 2019 Round 7, 2019 Round 4, 2020 Round 4, 2019 Round 5, 2019	hill #188 #233 #135 #116 #168	LB David Long Jr. RB Chandler Cox (G Kevin Dotson) DB Amani Hooker OLB D'Andre Walker	Pick traded to Pittsburgh Pick originally from Miami through New Orleans
1. March 15, 2019 Tennessee Receives: Miami Receives: 2. April 27, 2019 (Draft I Tennessee Receives:	Player: Draft Choice: Draft Choice: Draft Choice: Draft Choice: Draft Choice: Draft Choice: Draft Choice:	Round 6, 2019 Round 7, 2019 Round 4, 2020 Round 4, 2019 Round 5, 2019 Round 4, 2019	hill #188 #233 #135 #116 #168 #121	LB David Long Jr. RB Chandler Cox (G Kevin Dotson) DB Amani Hooker OLB D'Andre Walker TE Trevon Wesco	Pick traded to Pittsburgh Pick originally from Miami through New Orleans
 March 15, 2019 Tennessee Receives: Miami Receives: April 27, 2019 (Draft I Tennessee Receives: N.Y. Jets Receive: 	Player: Draft Choice: Draft Choice: Draft Choice: Draft Choice: Draft Choice: Draft Choice: Draft Choice:	Round 6, 2019 Round 7, 2019 Round 4, 2020 Round 4, 2019 Round 5, 2019 Round 4, 2019 Round 5, 2019	nill #188 #233 #135 #116 #168 #121 #157	LB David Long Jr. RB Chandler Cox (G Kevin Dotson) DB Amani Hooker OLB D'Andre Walker TE Trevon Wesco	Pick traded to Pittsburgh Pick originally from Miami through New Orleans
 March 15, 2019 Tennessee Receives: Miami Receives: April 27, 2019 (Draft I Tennessee Receives: N.Y. Jets Receive: August 29, 2019 	Player: Draft Choice: Draft Choice: Draft Choice: Draft Choice: Draft Choice: Draft Choice: Draft Choice: Draft Choice: Draft Choice:	Round 6, 2019 Round 7, 2019 Round 4, 2020 Round 4, 2019 Round 5, 2019 Round 4, 2019 Round 5, 2019	nill #188 #233 #135 #116 #168 #121 #157	LB David Long Jr. RB Chandler Cox (G Kevin Dotson) DB Amani Hooker OLB D'Andre Walker TE Trevon Wesco	Pick traded to Pittsburgh Pick originally from Miami through New Orleans
 March 15, 2019 Tennessee Receives: Miami Receives: April 27, 2019 (Draft I Tennessee Receives: N.Y. Jets Receive: 3. August 29, 2019 Tennessee Receives: Green Bay Receives: 	Player: Draft Choice: Draft Choice: Draft Choice: Day Trade) Draft Choice: Draft Choice: Draft Choice: Draft Choice: Draft Choice: Player:	Round 6, 2019 Round 7, 2019 Round 4, 2020 Round 4, 2019 Round 5, 2019 Round 4, 2019 Round 5, 2019	nill #188 #233 #135 #116 #168 #121 #157 peert	LB David Long Jr. RB Chandler Cox (G Kevin Dotson) DB Amani Hooker OLB D'Andre Walker TE Trevon Wesco LB Blake Cashman	Pick traded to Pittsburgh Pick originally from Miami through New Orleans
 March 15, 2019 Tennessee Receives: Miami Receives: April 27, 2019 (Draft I Tennessee Receives: N.Y. Jets Receive: 3. August 29, 2019 Tennessee Receives: Green Bay Receives: 4. August 31, 2019 	Player: Draft Choice: Draft Choice: Draft Choice: Draft Choice: Draft Choice: Draft Choice: Draft Choice: Draft Choice: Player: Draft Choice:	Round 6, 2019 Round 7, 2019 Round 7, 2019 Round 4, 2019 Round 5, 2019 Round 4, 2019 Round 5, 2019 Round 5, 2019 Round 5, 2019 Round 6, 2020	hill #188 #233 #135 #116 #168 #121 #157 pert #208	LB David Long Jr. RB Chandler Cox (G Kevin Dotson) DB Amani Hooker OLB D'Andre Walker TE Trevon Wesco LB Blake Cashman C Jake Hanson	Pick traded to Pittsburgh Pick originally from Miami through New Orleans
 March 15, 2019 Tennessee Receives: Miami Receives: April 27, 2019 (Draft I Tennessee Receives: N.Y. Jets Receive: 3. August 29, 2019 Tennessee Receives: Green Bay Receives: 	Player: Draft Choice: Draft Choice: Draft Choice: Day Trade) Draft Choice: Draft Choice: Draft Choice: Draft Choice: Draft Choice: Player:	Round 6, 2019 Round 7, 2019 Round 4, 2020 Round 4, 2019 Round 5, 2019 Round 4, 2019 Round 5, 2019	hill #188 #233 #135 #116 #168 #121 #157 eert #208 #224	LB David Long Jr. RB Chandler Cox (G Kevin Dotson) DB Amani Hooker OLB D'Andre Walker TE Trevon Wesco LB Blake Cashman	Pick traded to Pittsburgh Pick originally from Miami through New Orleans

STATISTICS

HEAD COACH MIKE VRABEL

Click For Complete Online Bio

The OTP: Exclusive Interview with Mike Vrabel

Video: Watch "The Mike Vrabel Show"

Video: Watch Mike Vrabel's latest press conference

<u>Video: Introducing Mike Vrabel's Second and Seven</u> Foundation

Mike Vrabel Named AP 2021 NFL Coach of the Year

Video: Igniting the Fire - Who is Mike Vrabel?

Mike Vrabel was named head coach of the Titans on Jan. 20, 2018, becoming the 19th head coach in franchise history.

Vrabel, who enters 2023 as the NFL's ninth-longest tenured head coach with his current team, is the organization's fourth head coach to serve for at least five complete seasons, joining **Wally Lemm** (1966–1970), **Bum Phillips** (1975–1980) and **Jeff Fisher** (1994–2010). Measured against each member of the group in years one through five of their respective terms, Vrabel's 50 wins from 2018 to 2022 set a new benchmark, and his .575 winning percentage (50-37) ranked second behind only Phillips, who was 48-32 (.600) in his initial five years with the Oilers.

Vrabel finished the 2022 campaign ranked third in Titans/Oilers history in total career wins among head coaches. His 50 wins trailed only franchise Ring of Honor members Fisher (147) and Phillips (59).

With three playoff appearances in his first five years (2019, 2020 and 2021), Vrabel is the sixth head coach in Oilers/Titans history to coach at least three playoff teams. The others are Fisher (six), **Jack Pardee** (four), Phillips (three), **Jerry Glanville** (three) and Lemm (three). The Titans won back-to-back AFC South titles in 2020 and 2021, marking the first time the organization accomplished the feat since the Oilers won the first three AFL Eastern division titles from 1960 to 1962.

In each of Vrabel's first five seasons, the Titans had a minimum of a win-and-in scenario to reach the postseason entering the final week of the regular season. The two non-playoff seasons under his leadership came down to such circumstances in 2018 and 2022.

Situationally, Vrabel's teams have fared among the NFL leaders in several categories. From 2018 to 2022, the Titans had a .640 winning percentage in three-point games (16-9), which ranked second in the league

MIKE VRABEL AT A GLANCE

- Year as Titans head coach: 6
- Year as NFL head coach: 6
- Regular season record: 53-42
- Postseason record: 2-3
- Overall record: 55-45
- Regular season home record: 29-18
- Regular season road record: 24-24
- vs. Texans: 6-4
- At home vs. Texans: 2-3
- On the road vs. Texans: 4-1
- vs. DeMeco Ryans: 0-0

Mike Vrabel's Career Coaching Ledger:

Years	Team	Position
2018-23	Tennessee Titans	Head Coach
2017	Houston Texans	Defensive Coordinator
2014-16	Houston Texans	Linebackers Coach
2012-13	Ohio State University	Defensive Line Coach
2011	Ohio State University	Linebackers Coach

Mike Vrabel's Career Playing Ledger:

Years	Team	Position	
2009-10	Kansas City Chiefs	Linebacker	
2001-08	New England Patriots	Linebacker	
1997-00	Pittsburgh Steelers	Linebacker	

behind only the Green Bay Packers (.658). In the same period, their .855 winning percentage (47-8) in regular season games in which they had a fourth-quarter lead tied for sixth in the NFL. Vrabel's team was 5-2 in overtime games from 2018 through 2022, tying the Kansas City Chiefs (5-0) for the second-most overtime wins behind the Las Vegas Raiders (7-3). On the road, the Titans were 28-18 (.561), tying for the league's sixth-best road record.

From 2018 to 2022, the Titans had the NFL's second-best rushing offense, averaging 139.9 yards per game on the ground. Only the Baltimore Ravens were better (170.8). The offense ranked first in the NFL in the red zone, scoring touchdowns on 66.8 percent of drives inside the opponent's 20-yard line (173 of 259), and the Titans also had the NFL's ninth-best team passer rating at 95.8.

On the other side of the ball, the Titans ranked fourth in rushing defense from 2018 to 2022, allowing 100.2 rushing yards per contest. Also Also in that five-year stretch, the Titans were seventh in scoring defense (21.8 opponent points per game).

During the 2022 season, the Titans led the NFL in total number players used for the second consecutive season. A total of 86 players took the field for at least one game, partly as a result of 31 players being placed on injured reserve from the time the roster was cut to 53 players through the end of the campaign. The Titans relied heavily upon their youth, as rookies combined for 145 games played (tied for third in the NFL) and 56 starts (sixth).

The 2022 Titans led the NFL in rushing defense for the first time as a team since 2003. They allowed only 1,307 total rushing yards for a leaguebest average of 76.9 yards per contest—the second-best finish in franchise history (73.4 in 1960). The Titans also ranked third in third-down defense in 2022, allowing a conversion rate of 34.2 percent (77 of 225).

Vrabel Honored as NFL's Top Coach in 2021

Vrabel was named the Associated Press NFL Coach of the Year in 2021 after directing the Titans to a 12-5 record during the regular season. The Titans won the AFC South, and they claimed the top seed in the AFC playoff field for the first time since 2008. They did so despite needing to use 91 total players during the season—the most in NFL history in a non-strike year. After the final preseason roster cuts through the end of the season, the team placed 26 different players on injured reserve and 21 different players on the reserve/COVID-19 list, plus additional practice squad players that received those designations.

The 2021 Titans ranked second in rushing defense (84.6 yards allowed per game), 12th in total defense (329.8), sixth on third down (36.7 percent), sixth in scoring defense (20.8 points per game) and ninth in sacks (43). Offensively, the Titans finished fifth in rushing (141.4 yards per game) despite missing **Derrick Henry** for nine games due to injury. The offense also ranked eighth on third down (43.6 percent), fifth in the red zone (63.9 percent) and first in goal-to-go efficiency (87.5 percent).

In 2021, Vrabel joined Pardee and Glanville as the only head coaches in team annals to preside over at least three playoff squads in their initial four seasons as head coach, and he tied Pardee (43-26) for the most total wins by a head coach in his first four seasons with the organization.

Titans Take the AFC South in Year 3 Under Vrabel

The Titans won the 2020 AFC South title with an 11-5 record in the regular season, claiming their best record and first division title since going 13-3 in 2008. They finished with a 5-1 record within the division and a 6-2 mark in road games, all while navigating the challenges of the COVID-19 pandemic.

The Titans led the NFL in 2020 with a plus-11 turnover differential. Their 23 takeaways ranked seventh in the NFL, while their 12 turnovers were the second-fewest in the league in 2020 and tied for the ninth-lowest number since the NFL went to a 16-game schedule in 1978.

In 2020, the Titans tied for second place in total offense (396.4 yards per game) and ranked fourth in scoring offense (30.7 points per game). They became the first team in NFL history to generate at least 2,500 rushing yards (2,690) and 3,500 net passing yards (3,653) while surrendering 25 or fewer sacks (25). Their 6,343 total yards and 381 first downs established franchise records, while their 491 points amounted to the organization's second-best total.

The 2020 Titans joined the 1997 Detroit Lions as the only teams in NFL history to feature a 2,000-yard rusher, a 3,000-yard passer and a 1,000-yard receiver. Henry led the NFL in rushing for the second consecutive season, and his 2,027 rushing yards gave him the fifth-best total in league history. Meanwhile, **Ryan Tannehill** passed for 3,819 yards, and his 106.5 passer rating was the fifth-best number in the NFL. **A.J. Brown** was named to the

Page 27

TITANS 2023 COACHING STAFF

Mike Vrabel	Head Coach
	Assistant Director of Sports Performance
Scott Booker	
	. Defensive Coordinator
Kylan Butler	
Ryan Crow	
Tony Dews	
	. Defensive Quality Control
	. Defensive Pass Game Coordinator/
	Cornerbacks
Jason Houghtaling	
	. Offensive Line Assistant
	. Offensive Coordinator
Bobby King	
	. Inside Linebackers Assistant
	. Special Teams Assistant
	. Defensive Quality Control
	. Pass Game Coordinator/Quarterbacks
	. Defensive Line Assistant
Rob Moore	
	. Passing Game Analyst
	. Run Game Coordinator/Running Backs
	. Director of Sports Performance
	. Special Teams Assistant
	. Sports Performance Assistant
	. Sports Performance Assistant
Luke Stocker	
	. Director of Football Administration
	. Assistant Offensive Line
Terrell Williams	. Assistant Head Coach–Defense/
	Defensive Line

Pro Bowl after recording his second consecutive 1,000-yard season (1,075) and tying for fifth place in the NFL with 11 touchdown catches.

Titans to AFC Championship Game in Vrabel's Second Season

In 2019, Vrabel became the first head coach in the organization's history to win multiple playoff games within his first two seasons. The Titans won a pair of road games—at New England in the wild card round and at Baltimore in the divisional round—to advance to the 2019 AFC championship game, falling at Kansas City to the eventual Super Bowl champion Chiefs.

The Titans began the 2019 campaign with two wins in their first six games but rallied to win seven of their final 10 games in the regular season. From the time the NFL went to its current playoff format in 1990 through 2019, 345 teams went 2-4 or worse in their first six games of a season. From that group, the Titans became only the third team to advance to a conference championship game, joining the 2002 Titans (2-4) and the 1996 Jacksonville Jaguars (2-4).

The 2019 Titans ranked in the NFL's top 10 in scoring margin (eighth, +71), turnover margin (sixth, +6), offensive yards per play (fourth, 6.12), rushing offense (third, 138.9 yards per game), red zone efficiency (first, 75.6 percent), total touchdowns (tied for third, 54) and third-down defense (eighth, 36.3 percent).

In his first season as head coach, Vrabel directed the Titans to a 9-7 record. His nine wins tied for the fourth-highest total in franchise history by a first-year head coach.

With only 82 penalties enforced against the Titans in 2018, Vrabel's team led the NFL and set a franchise record (16-game season) for fewest penalties in a season. The 2018 Titans also placed third in points allowed (18.9 per game), eighth in total defense (333.4 yards per game), sixth in passing defense (216.9), second in red zone defense (44.7 percent touchdown rate) and seventh in rushing offense (126.4) in the league rankings.

Background as a Player and Coach

Vrabel arrived in Tennessee with 18 years of NFL experience, including four seasons as a coach and 14 seasons as a player. His distinguished playing career included three Super Bowl wins (2001, 2003 and 2004), one Pro Bowl selection (2007) and an All-Pro honor (2007). Vrabel played in 206 NFL games and totaled 57 sacks, 496 tackles, 11 interceptions, 20 forced fumbles, nine fumble recoveries and 10 touchdown receptions. Additionally, his teams advanced to the playoffs eight times (20 postseason games), with Vrabel recording eight postseason sacks and two postseason touchdown receptions.

Vrabel joined the Titans after four seasons with the Houston Texans, spending the first three seasons (2014-16) coaching linebackers and one year (2017) as the team's defensive coordinator. During his time in Houston, the Texans built one of the best defenses in the NFL and experienced tremendous success as a team – earning two division titles (2015, 2016).

Between 2014-16, the Texans defense ranked third in the NFL in yards allowed per game (319.9) and net passing yards (218.4). Houston also ranked first in third-down defense (33.6), fourth in opponent completion percentage (59.5) and sixth in points allowed per game (19.8). The 2016 defense ranked number one in the NFL, for the first time in franchise history, in yards allowed (301.3).

In 2017, his first year as a defensive coordinator, the Texans finished the campaign with 19 players on injured reserve. Despite the injuries, Vrabel led the defense to the fifth-best third-down percentage in the NFL and a franchise-record 3.97 yards per carry by opponents. Houston also had 18 different players record at least half a sack and 26 players tally at least one tackle for loss.

Vrabel spent his career playing and coaching with accomplished leaders, including **Bill Belichick**, **Bill Cowher**, **Romeo Crennel**, **Urban Meyer**, **Bill O'Brien** and **Todd Haley**.

As the Texans linebackers coach from 2014-16, Vrabel developed several players into top-notch performers, including **Jadeveon Clowney** (Pro Bowl, 2016), **Whitney Mercilus**, **Benardrick McKinney** (second-team All-Pro, 2016) and **Brian Cushing**. The 2015 Texans defense had the top third-down defense in the NFL (28.5 percent), which was the lowest percentage in franchise history and the lowest by any NFL team since the 2003 Titans (27.7 percent). The 2015 defense also set a franchise mark for sacks in a season with 45 - 22.5 coming from Vrabel's linebacking corps.

Prior to joining the NFL coaching ranks, Vrabel transitioned immediately from an NFL player to college coach. He started as the linebacker coach at Ohio State in 2011 and coached the defensive line from 2012–2013. The 2012 Buckeyes finished the season undefeated at 12-0. He also was named Big Ten Recruiter of the Year by ESPN.com in 2012.

Vrabel was selected by the Pittsburgh Steelers in the third round (91st overall) of the 1997 NFL Draft, after his playing career at Ohio State, where he earned All-America honors and Big Ten Conference Defensive Lineman of the Year in both 1995 and 1996.

A native of Akron, Ohio, Vrabel attended Walsh Jesuit High School. He and his wife, Jennifer, have two sons: Tyler and Carter.

MOST WINS IN FRANCHISE HISTORY

In 2022, **Mike Vrabel** passed **Jack Pardee** for the third-highest win total in franchise history among head coaches. He trails only **Jeff Fisher** (147) and **Bum Phillips** (59).

Vrabel is also the sixth head coach in Oilers/Titans history to coach at least three playoff teams. The others are Fisher (six), Pardee (four), Phillips (three), **Jerry Glanville** (three) and **Wally Lemm** (three).

Franchise leaders in career wins among head coaches (including playoffs):

Неа	d Coach	Years	Won	Lost	Tied	Pct.	Playoff Seasons
1.	Jeff Fisher	1994-2010	147	126	0	.538	6
2.	O.A. "Bum" Phillips	1975-80	59	38	0	.608	3
3.	Mike Vrabel	2018-23	55	45	0	.550	3
4.	Jack Pardee	1990-94	44	35	0	.556	4
5.	Wally Lemm	1961, 1966-70	38	40	4	.487	3
6.	Jerry Glanville	1985-89	35	35	0	.500	3
7.	Mike Munchak	2011-13	22	26	0	.458	0
8.	Mike Mularkey	2015-17	21	22	0	.488	1
9.	Frank "Pop" Ivy	1962-63	17	12	0	.586	1
10.	Lou Rymkus	1960-61	12	7	1	.625	1

Records include postseason

Page 29

HEAD COACH CLASS OF 2018

When **Mike Vrabel** was hired in 2018, he joined six other head coaches who joined (or rejoined) their respective clubs in the same offseason: **Jon Gruden** (Oakland/Las Vegas Raiders), **Matt Nagy** (Chicago Bears), **Matt Patricia** (Detroit Lions), **Frank Reich** (Indianapolis Colts), **Pat Shurmur** (New York Giants) and **Steve Wilks** (Arizona Cardinals). Of those seven coaches, Vrabel was the only one still with his team at the conclusion of 2022 and had the most wins of the group. Vrabel's three playoff appearances also was the highest number among the coaches.

Most total wins from 2018 to 2022 by head coaches hired during the 2018 offseason (through 2022):

							Ριαγοπ
Coach		Team	Wins	Losses	Ties	Pct. A	ppearances
1.	Mike Vrabel	Tennessee	50	37	0	.575	3
2.	Frank Reich	Indianapolis	38	30	0	.559	2
3.	Matt Nagy	Chicago	34	33	0	.507	2
4.	Jon Gruden	Las Vegas	22	31	0	.415	0
5.	Matt Patricia	Detroit	13	29	1	.314	0
6.	Pat Shurmur	N.Y. Giants	9	23	0	.281	0
7.	Steve Wilks	Arizona	3	13	0	.188	0

MOST WINS IN FIRST FIVE SEASONS

Mike Vrabel won 50 games in his first five seasons after joining the Titans as head coach in 2018. In doing so, he surpassed **Bum Phillips** for the most total wins by a head coach in his first five seasons with the organization. In Phillips' first five seasons as head coach from 1975 through 1979, the Oilers were 48-32, including playoffs.

Most total wins in Titans/Oilers history in a head coach's <u>first five</u> seasons, including playoffs*:

		F	Playoff Berths				
Coa	ch	Seasons	Season 1-5	W	L	Т	Pct
1.	Mike Vrabel	2018-2022	3	50	37	0	.575
2.	O.A. "Bum" Phillips	1975-1979	2	48	32	0	.600
3.	Jeff Fisher	1995-1999*	1	47	37	0	.560
4.	Jack Pardee	1990-1994*	4	44	35	0	.557
5.	Jerry Glanville	1986-1989*	3	35	33	0	.515
6.	Wally Lemm	1966-1970*	2	28	40	4	.417
7.	Mike Munchak	2011-2013	0	22	26	0	.458
8.	Mike Mularkey	2016-2017*	1	19	15	0	.559
9.	Frank "Pop" Ivy	1962-1963	1	17	12	0	.586
10.	Lou Rymkus	1960-1961	1	12	7	1	.625

* Does not include interim seasons

Note: Glanville, Munchak, Mularkey, Ivy and Rymkus coached fewer than five seasons

Head Coach	Years	Won	Lost	Tied	Pct
Mike Vrabel	2018-23	55	45	0	.55
Mike Mularkey	2015-17	21	22	0	.48
Ken Whisenhunt	2014-15	3	20	0	.13
Mike Munchak	2011-13	22	26	0	.45
Jeff Fisher	1994-2010	147	126	0	.53
Jack Pardee	1990-94	44	35	0	.55
Jerry Glanville	1985-89	35	35	0	.50
Hugh Campbell	1984-85	8	22	0	.26
Chuck Studley	1983	2	8	0	.20
Ed Biles	1981-83	8	23	0	.25
O.A. "Bum" Phillips	1975-80	59	38	0	.60
Sid Gillman	1973-74	8	15	0	.34
Bill Peterson	1972-73	1	18	0	.05
Ed Hughes	1971	4	9	1	.32
Wally Lemm	1961, 1966-70	38	40	4	.48
Hugh "Bones" Taylor	1965	4	10	0	.28
Sammy Baugh	1964	4	10	0	.28
Frank "Pop" Ivy	1962-63	17	12	0	.58
Lou Rymkus	1960-61	12	7	1	.62

VRABEL'S RECORD VS. THE NFL

Mike Vrabel's record by opponent since becoming Titans head coach in 2018:

	Regu	lar Sea	ason	Playoffs
Opponent	Ŵ	L	Т	WL
Arizona	0	1	0	
Atlanta	2	0	0	
Baltimore	1	2	0	1 1
Buffalo	2	3	0	
Carolina	1	1	0	
Chicago	1	0	0	
Cincinnati	1	2	0	0 1
Cleveland	1	2	0	
Dallas	1	1	0	
Denver	2	1	0	
Detroit	1	0	0	
Green Bay	1	1	0	
Houston	6	4	0	
Indianapolis	6	6	0	
Jacksonville	7	4	0	
Kansas City	2	1	0	0 1
L.A. Chargers	2	2	0	
L.A. Rams	1	0	0	
Las Vegas	2	0	0	
Miami	2	1	0	
Minnesota	1	0	0	
N.Y. Giants	1	1	0	
N.Y. Jets	1	1	0	
New England	1	1	0	1 0
New Orleans	1	2	0	
Philadelphia	1	1	0	
Pittsburgh	0	3	0	
San Francisco	1	0	0	
Seattle	1	0	0	
Tampa Bay	1	1	0	
Washington	2	0	0	



SHANE BOWEN DEFENSIVE COORDINATOR

Click For Complete Online Bio

- Bowen was promoted to defensive coordinator in 2021 after spending his first three seasons with the Titans as outside linebackers coach.
- In 2022, the Titans led the NFL in rushing defense for the first time since 2003, surrendering a league-best average of 76.9 yards per contest for

the second-best finish in franchise history (73.4 in 1960). The Titans also ranked third in third-down defense in 2022, allowing a conversion rate of 34.2 percent (77 of 225). The 28 total starters used on defense was the second-highest total in the NFL, and the 40 total players used on defense led the league.

- In 2021, the Titans ranked second in rushing defense (84.6), 12th in total defense (329.8 per game), sixth on third down (36.7 percent) and sixth in scoring defense (20.8 points per game). They tied for ninth in sacks (43), while outside linebacker Harold Landry III (12 sacks) and defensive linemen Denico Autry (nine sacks) and Jeffery Simmons (8.5) made the Titans the only NFL team in 2021 to have three players with at least eight sacks. Landry, Simmons and safety Kevin Byard were all named to the Pro Bowl, with Byard adding first-team All-Pro honors.
- In 2020, he added defensive play-caller to his responsibilities as outside linebackers coach. The Titans defense ranked seventh in the NFL with 23 takeaways, which tied for the most by a Titans defense since 2013 (25). The Titans also tallied 15 interceptions, which ranked seventh in the NFL and the most by the Titans since 2012 (19).
- Bowen joined the Titans in 2018 after spending two seasons (2016-17) as a defensive assistant for the Houston Texans. He arrived with nine years of coaching experience.
- In 2016, Bowen was part of a Texans staff that produced the NFL's number one defense (yards allowed) for the first time in franchise history. In 2017, the defense ranked fifth in third-down defense and set a franchise record for yards per carry by opponents (3.97).
- He also served at Kennesaw State as linebackers coach (2013-15), at Ohio State as a defensive graduate assistant (2012). He began his coaching career as an assistant at Georgia Tech (2009-11).
- A native of Pickerington, Ohio, Bowen was a three-year letter winner at Georgia Tech as an outside linebacker.

TIM KELLY

OFFENSIVE COORDINATOR

Click For Complete Online Bio

Kelly was promoted to offensive coordinator in 2023 after initially joining the Titans in 2022 as passing game coordinator. Prior to joining the Titans, he spent three seasons as the offensive coordinator for the Houston Texans.

> Kelly arrived in Tennessee with eight years of

- NFL experience, all with the Texans. He initially joined the Texans as an offensive quality control coach in 2014 and then was named offensive quality control/assistant offensive line coach in 2016. He was promoted to tight ends coach in 2017 and then elevated to offensive coordinator in 2019.
- In 2021, he guided quarterback Davis Mills to the second-best passer rating (88.8) among all rookie quarterbacks.
- In 2020, he directed an offense that ranked fourth in passing yards and 13th overall. Quarterback Deshaun Watson led the NFL with a careerbest 4,823 passing yards, while also setting career marks in passing touchdowns (33), passer rating (112.7) and lowest interception total (seven).
- In 2019, his first season as offensive coordinator, Kelly's offense featured a 3,500-yard passer (Watson), a 1,000-yard receiver (DeAndre Hopkins) and a 1,000-yard rusher (Carlos Hyde).
- Kelly also has six years of college coaching experience with stops at Penn State (2012-13), Ball State (2011), Minnesota State–Moorhead (2010) and Illinois Wesleyan (2008-09).
- As a college player, Kelly played 48 games at defensive tackle and served as a team captain for Eastern Illinois.

BRIAN BELL

ASSISTANT DIRECTOR OF SPORTS PERFORMANCE

Click For Complete Online Bio

Bell joined the Titans in 2018 after spending three seasons with the Houston Texans as assistant strength and conditioning coach. He was a member of back-to-back AFC South Division Championships in his first two campaigns in Houston.



- Bell was an assistant strength and conditioning coach at Penn State from 2012-13 and the head football strength and conditioning coach at his high school alma mater, DeMatha Catholic, in Hyattsville, Md., from 2011-12.
- Bell was a tight end and fullback at Kent State from 2002-06. In 2007, Bell signed with the Washington Commanders as an undrafted free agent and served on the team's practice squad.

SCOTT BOOKER SAFETIES

Click For Complete Online Bio

Booker joined the Titans in 2018 after spending 15 seasons in the college coaching ranks. After two seasons as a defensive assistant, he was promoted to safeties coach in 2020.



 In 2022, Booker helped Kevin Byard lead the Titans with four interceptions and 106 tackles. It was Byard's second consecutive season in which he led the squad in interceptions, and it was his third straight campaign (2020-22) leading the

interceptions, and it was his third straight campaign (2020-22) leading the defense in tackles—all under Booker's tutelage. Safety Andrew Adams, who did not join the team until Week 3, recorded 11 starts, registered a career-high 60 tackles, and added an interception for a touchdown.

- In 2021, Booker helped Byard earn first-team All-Pro and Pro Bowl honors. Byard became the franchise's first player to lead the team in tackles (88) and interceptions (five) in the same season since the team began tracking individual tackle statistics in 1974. Byard's 13 passes defensed led all NFL safeties. Meanwhile, Amani Hooker was a full-time starter for the first time in his career and totaled a career-best 62 tackles.
- In 2020, the Titans defense ranked seventh in the NFL with 15 interceptions, which was most by the Titans since 2012. Byard led the defense and set a career high with 111 tackles.
- He spent the 2017 season as the safeties coach/special teams coordinator at Nebraska.
- Previously, Booker spent seven years (2010-16) at Notre Dame, as a tight ends/special teams coordinator (2012-16) and offensive intern (2010-11). He coached the secondary at Western Kentucky for one season (2009).
- Booker began his coaching career at his alma mater Kent State as a graduate assistant (2003-04) and secondary coach (2005-08).
- ➤ The Pittsburgh, Pa., native played collegiately at Kent State.

KYLAN BUTLER OFFENSIVE ASSISTANT

Click For Complete Online Bio > Butler joined the Titans for 2021 as part of the The



 after seven years coaching at the collegiate level.
 Before arriving in Tennessee, he spent two seasons coaching wide receivers at Morehead State University. He also served as co-special

NFL Bill Walsh Diversity Coaching Fellowship

teams coordinator in 2019 and was promoted to associate head coach for 2020-21. After the fall 2020 season was postponed due to the COVID-19 pandemic, Butler helped coach the team in its games during the spring of 2021.

- He spent two years at Glenville (W.Va.) State College, first as running backs coach in 2017 and then as offensive coordinator/wide receivers coach in 2018.
- Butler began his coaching career in 2014 at his alma mater, the University of Arizona, and spent three total seasons as an offensive graduate assistant.



ROSTERS

STATISTICS

PLAYER NOTES

> A native of Antioch, Calif., he appeared in 35 career games as a running back and on special teams for the Arizona Wildcats.

RYAN CROW OUTSIDE LINEBACKERS

Click For Complete Online Bio

- Crow was promoted to outside linebackers coach in 2021 after initially joining the Titans in 2018. He arrived with seven previous seasons of coaching experience in the college ranks.
- ≻ In 2022, Crow worked with versatile defender Denico Autry, who led the defense with eight sacks and a career-high 45 quarterback pressures despite being limited to 12 games. Autry, Rashad Weaver (5.5) and Bud Dupree (four) combined for 17.5 of the defense's 39 sacks.
- In 2021, Titans outside linebackers accounted for 19 total sacks, including 12 sacks by Harold Landry III, who led the team, set a career high and ranked 10th in the NFL. Landry was named to his first career Pro Bowl.
- After serving as a defensive assistant for his first two seasons with the Titans, his title was changed to assistant special teams coach in 2020.
- Crow served as a graduate assistant at Ohio State (2017) and worked primarily with linebackers.
- > Crow spent three seasons at Baldwin Wallace University as offensive coordinator/offensive line coach (2015-16) and offensive line coach (2014). He also spent three seasons at Purdue as a graduate assistant working with the offensive line (2012-13) and one season as assistant strength coach (2011).
- A native of Findlay, Ohio, Crow played linebacker at Bowling Green and earned a scholarship after initially walking on.

TONY DEWS

TIGHT ENDS

Click For Complete Online Bio

- > Dews joined the Titans in 2018 with 20 previous years of coaching in the college ranks. He spent his first five years with the club as running backs coach before moving to tight ends coach in 2023.
- \geq With Dews as his position coach from 2018 to 2022, Derrick Henry led the NFL with 7,101 rushing yards and 55 rushing touchdowns. During that time, Henry led the NFL in rushing two times (2019 and 2020) and was selected to three
- Pro Bowls. > In 2022, Henry was named to the Pro Bowl after finishing the season with 1,538 yards and 13 touchdowns. He finished second in the NFL in rushing yards behind Las Vegas Raiders tailback Josh Jacobs (1,653). With a career-high 398 receiving yards, Henry's 1,936 scrimmage yards
- ranked fifth in franchise history and was the second-best number of his career (2,141 in 2020). In 2021, the Titans were fifth in rushing offense, averaging 141.4 rushing yards per game. Henry ranked ninth in the NFL with 937 rushing yards
- despite missing nine games. With Henry out, D'Onta Foreman (566 rushing yards) and Dontrell Hilliard (350) each set career highs in rushing yards.
- > In 2020, the Titans had the NFL's second-ranked rushing offense (168.1 yards per game). Henry led the NFL in rushing for the second consecutive season and produced the eighth 2,000-yard rushing season in league history. Henry's 2,027 rushing yards ranked fifth in NFL history.
- In 2019, the Titans finished third in the NFL in rushing offense with Henry leading the league with 1,540 rushing yards.
- > In 2018, the Titans finished with the NFL's seventh-ranked rushing offense, as Henry ranked second in the AFC with 1,059 rushing yards.
- > Prior to his arrival in Tennessee, Dews coached running backs at West Virginia in 2017.
- Dews had stints coaching wide receivers at Arizona (2012-16), tight ends at Pittsburgh (2011), wide receivers at Michigan (2008-10), wide receivers at West Virginia (2007), linebackers at UNLV (2006), special teams (2005) and tackles/tight ends (2004) at Central Michigan, defensive line at Holy Cross (2002), offensive line at California (Pa.) and defensive line at Millersville (1998). He was a graduate assistant at West Virginia from 1999-2001.

> A native of Clifton, Va., Dews played tight end at Liberty University, where he was the team's leading receiver in both of his final two seasons.

JUSTIN HAMILTON **DEFENSIVE QUALITY CONTROL**

Click For Complete Online Bio

- > Hamilton joined the Titans in 2023 after 11 seasons coaching in the college ranks.
- > He was the defensive coordinator at Virginia Tech from 2020 to 2021. He initially joined the Hokies in 2018 as director of player development-defense and was then promoted to safeties coach in 2019.
- Prior to his time in Blacksburg, he coached four seasons at VMI, first as outside linebackers/co-special teams coach (2014-16) and one season (2017) as inside linebackers/co-special teams coach. He started his coaching career at Virginia-Wise for three seasons (2011-13).
- > Hamilton played 12 games in the NFL with Cleveland (10 games in 2006) and Washington (two games in 2008), after being a seventh-round selection by the Browns in the 2006 NFL Draft.
- > As a college player at Virginia Tech (2002-05), Hamilton played in 52 career games as a defensive back, running back and wide receiver.

CHRIS HARRIS DEFENSIVE PASS GAME COORDINATOR/ CORNERBACKS

Click For Complete Online Bio

> Harris was hired in 2023 as defensive pass game coordinator/cornerbacks coach.





- > He arrived in Tennessee with nine previous seasons in the NFL as a coach in addition to eight NFL seasons as a player.
- From 2020 to 2022, he was the defensive backs coach for the Washington Commanders.
- > From 2020-22, the Commanders defense ranked eighth in the NFL in passing yards allowed (213.1 yards per game) and fourth in total yards allowed (323.4 yards per game).
- The Commanders ended the 2022 season in the top 10 in a number \geq of categories, including total defense (third), passing yards allowed (fourth), points allowed (seventh), third-down defense (first) and redzone defense (eighth).
- > Prior to his time in Washington, Harris spent four seasons (2016-19) with the Los Angeles Chargers as assistant defensive backs coach.
- > He began his coaching career as a defensive quality control coach for the Chicago Bears from 2013 to 2014.
- Harris played eight seasons at safety with Chicago (2005-06, 2010-11), Carolina (2007-08), Detroit (2011) and Jacksonville (2012). He earned Associated Press second-team All-Pro honors in 2010 with the Bears. His career totals included 16 interceptions in 101 games (88 starts).
- Harris was selected by the Bears in the sixth round of the 2005 NFL Draft following his collegiate playing career at Louisiana-Monroe.

MEDIA

PLAYER NOTES

GAME PREVIEW





Page 32

JASON HOUGHTALING OFFENSIVE LINE

Click For Complete Online Bio

- > Houghtaling (pronounced "HO-tail-ing") was promoted to offensive line coach in 2023. He initially joined the Titans in 2021 as offensive line assistant.
- > In 2022, the Titans used six different starting offensive line combinations. Three members of

the line recorded career highs in starts: Aaron Brewer (17), Dennis Daley (15) and rookie Nicholas Petit-Frere (16). Petit-Frere became the fourth offensive lineman in the franchise's "Titans era" (1999-present) to start at least 16 games as a rookie, and center Ben Jones was named to his first Pro Bowl. The line helped Derrick Henry finish second in the NFL with 1,538 rushing yards.

- > In 2021, injuries forced the Titans to use seven different starting offensive line combinations, including five different starters at left tackle. However, the offense managed to finish fifth in rushing, averaging 141.4 rushing yards per game. Left guard Rodger Saffold III was named to his first career Pro Bowl.
- > Prior to arriving in Tennessee, he spent 2020 as the offensive line coach at Colgate.
- Houghtaling spent 12 total seasons over three stints at Wagner College (2006-09, 2011-12, 2014-19), including serving as head coach for the Seahawks from 2015 to 2019.
- > He also served as head coach at Hudson Valley Community College in 2010 and as the offensive coordinator at Cornell in 2013.
- > A native of Windsor, N.Y., he attended Lafayette College and played defensive line before injuries ended his career. He graduated from the University of Binghamton.

MATT JONES **OFFENSIVE LINE ASSISTANT**

Click For Complete Online Bio

- Jones joined the Titans in 2023 after spending four seasons (2019-22) at the University of Tennessee-Martin, as the team's run game coordinator and tight end/offensive tackle coach.
- > He helped the UT-Martin Skyhawks to back-toback Ohio Valley Conference titles in 2021 and 2022.
- > Prior to joining UT-Martin, Jones had stops as an offensive line coach at Texas Southern (2017-18), Jackson State (2016), Tulane (2014-15), Villanova (tight ends, 2013), Avila University (2011-12) and the University of Saint Francis (Illinois) (2009-10).
- A native of Chicago, III., Jones attended Eastern Illinois University.

BOBBY KING INSIDE LINEBACKERS

Click For Complete Online Bio

> King joined the Titans in 2022 after spending the previous five seasons with the Houston Texans.



> In 2022, five different players started multiple games at inside linebacker. Zach Cunningham, David Long Jr., Dylan Cole, Monty Rice and Jack Gibbens. Long set career highs with 12 starts

and 86 tackles, while Cole established career bests with eight starts and 51 tackles. The unit helped the Titans finish first in the NFL in rushing defense (76.9 opponent rushing yards per game).

- King arrived in Tennessee with 12 years of NFL coaching experience. including eight total seasons with the Houston Texans (2017-21, 2011-13). He coached the defensive line in 2021 after leading the inside linebackers from 2017 to 2020.
- > In 2020, linebacker Zach Cunningham led the NFL with a career-high 163 tackles on the season.
- In 2018, linebacker Benardrick McKinney earned Pro Bowl honors after posting 105 stops, seven passes defensed, five tackles for loss, 1.5 sacks, a forced fumble and an interception. The Texans 2018 defense led the league in opponent average rushing yards per carry (3.44) and

ranked third in rushing yards allowed (1,323).

- > Before returning to the Texans in 2017, King spent three seasons (2014-16) with the San Diego Chargers as assistant linebackers coach. His first stint in Houston was as assistant linebackers coach (2012-13) and defensive assistant (2011). He entered the NFL as defensive quality control/assistant linebackers coach for Dallas in 2010.
- \triangleright King spent seven seasons in the college game with stops at West Texas A&M (2008-09, 2005), Baylor (2006-07) and his alma mater, Texas-El Paso (2002-03), where he previously was a two-year starter on the defensive line.

ZAK KUHR

INSIDE LINEBACKERS ASSISTANT

Click For Complete Online Bio

Kuhr joined the Titans in 2020 after a season as offensive analyst at the University of Texas in 2019.



> In 2022, five different players started multiple games at inside linebacker. Zach Cunningham, David Long Jr., Dylan Cole, Monty Rice and Jack

Gibbens. Long set career highs with 12 starts and 86 tackles, while Cole established career bests with eight starts and 51 tackles. The unit helped the Titans finish first in the NFL in rushing defense (76.9 opponent rushing yards per game).

- > In 2021, the rotation at inside linebacker included Rashaan Evans, Jayon Brown, David Long Jr. and Zach Cunningham. The guartet accounted for 212 total tackles and five interceptions, including Long's career highs of 75 tackles and two interceptions.
- > He spent two seasons at Texas State. In addition to coaching running backs for the Bobcats from 2017-18, he was the co-offensive coordinator in 2017 and the offensive coordinator/assistant head coach in 2018.
- He coached running backs at Rutgers in 2016.
- > Following the 2013 season as a graduate assistant at Old Dominion, he spent two years at James Madison, where he coached running backs in 2014 and added co-offensive coordinator to his title in 2015.
- He interned under Urban Meyer at Ohio State from 2011 to 2012 after a two-year stint as a special teams coordinator at Edward Waters College.
- A native of Jacksonville, Fla., he attended the University of Florida.

ANTHONY LEVINE SPECIAL TEAMS ASSISTANT Click For Complete Online Bio

- > Levine joined the Titans in 2023 after spending
- the 2022 campaign working in coaching and scouting for the Baltimore Ravens.



- > He spent 10 years playing for the Ravens (2012-21), gaining notoriety as one of the league's top performers on special teams.
- > He originally entered the NFL in 2010 as an undrafted rookie with the Green Bay Packers and spent two campaigns on Green Bay's practice squad.
- > During his playing career, he appeared in 146 games and recorded 62 special teams stops, one forced fumble and one fumble recovery. As a defensive back/linebacker, he additionally tallied five starts, 149 tackles and two interceptions.
- > In Baltimore, he earned the nickname "Co-Cap" for his status as special teams captain.
- > A native of Abbeville, La., Levine was a defensive back for four seasons at Tennessee State University (2006-09).

STATISTICS



GAME PREVIEW



TEAM NOTES

LORI LOCUST DEFENSIVE QUALITY CONTROL

Click For Complete Online Bio

- Locust joined the Titans in 2023 after four seasons (2019-22) as the assistant defensive line coach for the Tampa Bay Buccaneers.
- During her four-year tenure in Tampa Bay, the Buccaneers led the NFL in rushing defense, allowing only 92.3 yards per game. Additionally,

the team ranked fifth in sacks (187), third in tackles for loss (348), first in quarterback hits (452) and fifth in takeaways (102). Nose tackle Vita Vea earned his first Pro Bowl selection (2021), while totaling 15 sacks between 2019 and 2022, a total that led all nose tackles. Locust joined fellow Buccaneers assistant Maral Javadifar in becoming the first women on an NFL coaching staff to win a Super Bowl (LV).

- Prior to joining Tampa Bay, Locust served as the assistant defensive line coach for the Birmingham Iron of the Alliance of American Football and served as a coaching intern with the Baltimore Ravens during their 2018 training camp.
- Locust also spent time coaching with the Lehigh Valley Steelhawks (National Arena League), Central Penn Capitals (NAL), the York Capitals (American Indoor Football), the Central Penn Piranha (semiprofessional) and her high school alma mater, Susquehanna Township (Harrisburg, Pa.) High School.
- She attended Temple University and also played football (2004-08) for the Central Penn Vipers in the Independent Women's Football League.

CHARLES LONDON PASS GAME COORDINATOR/ QUARTERBACKS

Click For Complete Online Bio

- London re-joined the Titans in 2023 after spending the 2021 and 2022 seasons with the Atlanta Falcons as quarterbacks coach. He previously served on the Titans staff in 2011.
- served on the Titans staff in 2011. ≻ In 2022, he worked with Falcons rookie
- quarterback Desmond Ridder, who started the final four games of the season and posted a quarterback rating of 86.4 with each game seeing a higher rating than the previous game. As an offense, the Falcons ranked 10th on third down and 14th in the red zone.
- Prior to joining the Falcons, London spent three seasons (2018-20) with the Chicago Bears as running backs coach. During his time with the Bears, he worked with a trio of running backs who reached 1,000 scrimmage yards in at least one season Jordan Howard (2018), Tarik Cohen (2018) and David Montgomery (2019 and 2020). Cohen and Montgomery posted career-high rushing totals under his tutelage.
- London spent four seasons with the Houston Texans (2014-17) as running backs coach after two seasons at Penn State (2012-13) as running backs coach/recruiting coordinator.
- He entered the coaching profession as a graduate assistant (2004-05) and then running backs coach (2006) at his alma mater, Duke, followed by a stint as offensive quality control coach in Chicago (2007-09), a season as a pro scout in Philadelphia (2010) and one season with the Titans as offensive assistant/quality control coach (2011).

CLINTON McMILLAN

DEFENSIVE LINE ASSISTANT

Click For Complete Online Bio

- McMillan initially joined the Titans in 2021 as part of the NFL's Bill Walsh Coaching Fellowship.
- Working with the defensive line in 2022, he helped the Titans finish first in the NFL in rushing defense (76.9 opponent rushing yards per game). Defensive tackle Jeffery Simmons was named to

the Pro Bowl after posting 7.5 sacks, while nose tackle Teair Tart recorded a career-high 16 starts. Defensive end DeMarcus Walker established career highs in several categories, including 32 tackles and seven sacks.

In 2021, McMillan primarily worked with the Titans outside linebackers. The group accounted for 19 total sacks, including 12 sacks by Harold Landry III, who led the team, set a career high and ranked 10th in the NFL. Landry was named to his first career Pro Bowl.

- McMillan was a senior analyst at Florida State from 2020 until joining the Titans in 2021.
- McMillan was defensive line coach at the University of Tennessee at Martin from 2017-19 and also held the titles of defensive run game coordinator and co-special teams coordinator in his time with the Skyhawks. He coached four all-conference performers during his tenure and in 2019 helped UTM lead the conference with 25 sacks.
- He began his coaching career at Sanford Seminole High School and Winter Park High School before stints at Weber State (2012-14), Marshall (2014-16) and Ohio Dominican (2017).
- McMillan played four years at defensive tackle for the University of Florida, appearing in 48 games and helping the Gators win the 2006 national championship.

ROB MOORE WIDE RECEIVERS

Click For Complete Online Bio

- Moore joined the Titans in 2018 with 16 years of NFL experience as a player and coach.
- In 2022, rookie wide receiver Treylon Burks ranked ninth among NFL rookies with 444 receiving yards on 33 catches. Nick Westbrooklkhine recorded a career-high 13 starts, while Robert Woods came back from a knee injury to

Robert Woods came back from a knee injury to lead the team with 53 catches and 527 yards in his first season in Tennessee.

- In 2021, A.J. Brown posted a team-best 63 receptions, 869 receiving yards and five touchdown catches, becoming the first player in franchise annals to begin his career with at least 50 receptions and five touchdown receptions in three consecutive seasons. Nick Westbrook-Ikhine set career highs with 38 receptions, 476 receiving yards and four touchdown catches, helping to make up for significant time lost in 2021 by the receiving corps due to injuries. Brown, Julio Jones, Marcus Johnson, Cameron Batson and Racey McMath all had at least one stint on injured reserve.
- In 2020, Brown was selected to the Pro Bowl in his second year after posting 70 receptions for 1,075 yards and 11 touchdowns. Corey Davis set career highs with 984 receiving yards and five touchdowns and tied his career high with 65 catches.
- In 2019, Brown led the 2019 NFL rookie class in receiving yards (1,051), tied for the rookie lead in touchdown receptions (eight), ranked fifth among rookies in receptions (52) and ranked second among all NFL players in receiving average (20.2).
- In 2018, Davis, led the offense in his second season with 65 receptions, 891 receiving yards and four touchdowns, seeing dramatic increases from his rookie campaign.
- Moore spent three seasons (2015-17) as the wide receivers coach for the Oakland Raiders and one year (2014) with the Buffalo Bills.
- During his three years in Oakland, he worked with Amari Cooper and Michael Crabtree, who totaled 435 receptions, 5,556 receiving yards and 43 touchdowns in that time.
- During his one year in Buffalo, he worked with Sammy Watkins, who set franchise records for a rookie with 65 receptions for 982 yards.
- Moore also spent time coaching at Syracuse (2010-13), Phoenix (Ariz.) Junior College (2009) and Montclair (N.J.) High School (2002-03).
- A native of Hempstead, N.Y., Moore had a 12-year NFL career playing for the New York Jets (1990-94) and Arizona Cardinals (1995-2001).





PAT O'HARA

GAME PREVIEW

PASSING GAME ANALYST

Click For Complete Online Bio

- O'Hara became the passing game analyst in 2023 after serving as quarterbacks coach from 2018 through 2022.
- He arrived in Tennessee in 2018 after spending three seasons (2015-17) with the Houston Texans as an offensive assistant who helped coach

quarterbacks. He arrived in Tennessee with 19 previous seasons of coaching experience.

- During his time as Titans quarterbacks coach, O'Hara helped Ryan Tannehill become the franchise career leader in passer rating (100.5 through 2022) and completion percentage (66.9) and rank sixth in passing yards (12,831) and fifth in passing touchdowns (89). From the time of Tannehill's first start in a Titans uniform (Oct. 20, 2019) through the conclusion of 2022, Tannehill's 100.7 passer rating ranked fourth in the NFL behind only Aaron Rodgers (106.0), Patrick Mahomes (103.3) and Jimmy Garoppolo (100.8).
- In 2021, Tannehill placed third on the franchise's single-season passing charts in attempts (531), completions (357) and completion percentage (67.2), and he ranked fourth with 3,734 passing yards.
- In 2020, Tannehill ranked fifth in the NFL with a 106.5 passer rating, which was second in franchise history behind Tannehill's own 2019 record of 117.5. Tannehill produced top-five numbers on several other franchise single-season lists in 2020, including 40 total touchdowns (first), 3,819 passing yards (third), 33 touchdown passes (tied for second), 65.5 completion percentage (fourth) and 7.9 yards per attempt (tied for fifth).
- In 2019, Tannehill led the NFL in passer rating (117.5—fourth in NFL history) and passing average (9.6). Tannehill set franchise records in both categories in addition to the team's completion percentage benchmark (70.3).
- In 2018, quarterback Marcus Mariota set a then-franchise record with a 68.9 completion percentage. He also finished with a career-best average of 7.64 yards per attempt and a career-low eight interceptions.
- O'Hara spent 10 years coaching in the Arena Football League, including stints as a head coach for the Los Angeles Avengers (2009), Tri-Cities Fever (AF2, 2009), Orlando Predators (2010-11) and New Orleans Voo-Doo (2012-14).
- He was an offensive coordinator for the AFL's Tampa Bay Storm for three seasons (2005, 2007-08).
- A native of Santa Monica, Calif., O'Hara was a 10th round selection for the Tampa Bay Buccaneers in the 1991 NFL Draft.

JUSTIN OUTTEN RUN GAME COORDINATOR/ RUNNING BACKS

Click For Complete Online Bio

- Outten (pronounced "OW-ten") joined the Titans coaching staff in 2023 after one season as the offensive coordinator for the Denver Broncos.
- Outten arrived in Tennessee with 17 years of coaching experience, including seven seasons in the NFL.
- In 2022, the Broncos tied for fifth place in the NFL in completions of 25plus yards, trailing only Kansas City (49), Philadelphia (38), Miami (37) and New England (36). Outten, who called plays for the Broncos in the last two games of the season, helped the offense post 471 total yards of offense in Week 18, which was the most by the team in a single game since Jan. 3, 2016.
- Outten coached tight ends with the Green Bay Packers from 2019 through 2021, during which time the unit collectively tallied 60-plus catches and 700-plus receiving yards in each of his three seasons. During his tenure in Green Bay, six different tight ends registered at least one touchdown reception, which tied for the second-most in the NFL during that span.
- In 2020, Outten coached tight end Robert Tonyan, who recorded 52 receptions for 586 yards (11.3 avg.). Tonyan totaled 11 touchdown receptions to set the single-season franchise mark for the position and tie All-Pro Travis Kelce for the league lead among tight ends.
- Outten joined the Atlanta Falcons in 2016 as an offensive intern and then as an offensive assistant in 2017 and 2018, helping to coach the

offensive line.

- In addition to his time in the NFL, Outten spent eight seasons (2008-15) coaching at Westfield High School in Houston after beginning his coaching career at his alma mater, Syracuse University (2007).
- The Doylestown, Pa., native was a three-year letterwinner at Syracuse, and over his final two seasons as a player (2005-06), he appeared in all 23 games (22 starts) at center and was named team captain as a senior.

FRANK PIRAINO DIRECTOR OF SPORTS PERFORMANCE

Click For Complete Online Bio

Piraino joined the Titans in 2019 after serving as head strength and conditioning coach for football at Boston College, where he spent six total seasons (2013-18).



Piraino joined head coach Steve Addazio at Boston College after spending two seasons (0011 40) a bis level steventing two seasons

(2011-12) as his head strength and conditioning coach at Temple and one year as the head strength and conditioning coach for football at Marshall (2010).

- He served on the strength and conditioning staff at the University of Florida for five years (2005-09), during a stretch when Florida won a pair of national championships (2006 and 2008) under head coach Urban Meyer.
- He also spent time at Notre Dame (2004), Michigan State (2003-04) and Walsh Jesuit (Cuyahoga Falls, Ohio) High School (2000-03), as well as an internship with the Cleveland Indians (2000-01).
- Piraino graduated from the University of Akron and later earned a master's degree from Michigan State.

TOM QUINN SPECIAL TEAMS

Click For Complete Online Bio

- Quinn joined the Titans in 2023 after one season on the staff at Army.
- He totaled 16 seasons (2006-21) on the staff at the New York Giants working with special teams. He first arrived in New York in 2006 as assistant special teams coach, and the following year he

was elevated to special teams coordinator, a position he held for 11 years (2007-17) before spending his final four seasons with the Giants (2018-21) as assistant special teams coach.

- During his Giants tenure, he worked under four different head coaches, starting with Tom Coughlin and ending with Joe Judge, and he helped the team capture two Super Bowl titles.
- Before joining the NFL coaching ranks, he served 15 seasons in college coaching, including four seasons (2002-05) at Stanford coaching special teams. He also had stints at Davidson, James Madison, Boston University, Holy Cross and San Jose State.
- A native of Pasadena, Calif., he played linebacker at Arizona from 1986 to 1990.

TYLER ROUSE SPORTS PERFORMANCE ASSISTANT

Click For Complete Online Bio

- Rouse joined the Titans in 2022 as sports performance assistant after five seasons coaching in the collegiate ranks.
- In 2021, Rouse was on the staff at Colorado State University as assistant strength and conditioning coach. He spent the previous four seasons (2017-20) with the same title at his alma mater, Boston College.
- During a four-year playing career as a running back at Boston College, Rouse appeared in 48 games and rushed for 852 yards and 12 touchdowns on 199 attempts. A three-year starter, he added 22 receptions for 284 yards and a score and also returned 24 punts for 313 yards.
- The Baldwinsville, N.Y., native received his bachelor's degree from Boston College in 2017 and added a master's in sport administration in 2019.



LUKE STOCKER **OFFENSIVE ASSISTANT**

Click For Complete Online Bio

- Stocker joined the coaching staff in 2023 following 11 years in the NFL as a player.
- > As a player, Stocker was signed by the Titans as a free agent during the 2017 campaign and staved with the club through 2018, head coach Mike Vrabel's first season in Tennessee. He also

returned for training camp in 2021. In 19 games with the Titans (13 starts), he totaled 16 receptions for 177 yards and two touchdowns, while serving in a key role as a blocker in the running game.

- A fourth-round pick by the Tampa Bay Buccaneers in the 2011 NFL Draft, Stocker spent six-plus seasons with the Buccaneers until joining the Titans. He later appeared in games for the Atlanta Falcons (2019-20) and Minnesota Vikings (2021). In 142 career games, he registered 91 starts and 85 receptions for 705 yards and five touchdowns. He also participated in two playoff games with the Titans in 2017.
- The Berea, Ky., native attended the University of Tennessee (2007-10), where he tied a then-school record with 52 career games played, totaling 85 receptions for 956 yards and eight touchdowns.

JOHN STREICHER DIRECTOR OF FOOTBALL ADMINISTRATION

Click For Complete Online Bio

Streicher was promoted to director of football \triangleright administration in 2023. He served as the coordinator of football development from 2020 to 2022 after beginning his tenure with the team as assistant to head coach Mike Vrabel from 2018 to 2019.



- > Working closely with Vrabel, Streicher helped the Titans finish with four winning records and three postseason appearances in his first five seasons with the organization (2018-22). Vrabel finished the 2022 campaign ranked third in Titans/Oilers history among head coaches with 50 career wins, including postseason.
- Streicher joined the Titans in 2018 following two years (2016-17) as Texas State's director of football operations. There he managed the dayto-day operations of the program and oversaw recruiting under Bobcats head coach Everett Withers.
- From 2014-15, Streicher served on James Madison's football staff. He was promoted to the director of football operations and player personnel in 2015 after originally joining JMU as special assistant to the head coach.
- > A native of Cincinnati, Ohio, Streicher went to James Madison after spending six seasons on the football staff at Ohio State.

MIKE SULLIVAN

ASSISTANT OFFENSIVE LINE

Click For Complete Online Bio

- Sullivan joined the Titans in 2014 and has worked with the offensive line since that time.
- In 2022, Sullivan completed his ninth season with the team. The Titans used six starting offensive line combinations, while three members of the line recorded career highs in starts: Aaron

Brewer (17), Dennis Daley (15) and Nicholas Petit-Frere (16). Petit-Frere became the fourth offensive lineman in the franchise's "Titans era" (1999-present) to start at least 16 games as a rookie, and center Ben Jones was named to his first Pro Bowl.

- > In 2021, injuries forced the team to use seven starting offensive line combinations, including five different starters at left tackle. The offense still managed to finish fifth in rushing (141.4 rushing yards per game). Left guard Rodger Saffold III was named to his first career Pro Bowl.
- ➢ In 2020, the Titans ranked second in rushing (168.1 yards per game) and sixth in sacks allowed (25). Henry recorded the fifth-highest single-

season rushing total in NFL history with an NFL-high 2,027 rushing yards.

- > In 2019, the Titans finished third in the NFL in rushing offense with Henry leading the league in rushing yards (1,540). Rookie Nate Davis started 15 consecutive games (including playoffs) at right guard.
- He joined the Titans in 2014 after one season as offensive line coach for the Cleveland Browns (2013). He had two other stints with the Browns (2001-04 and 2007-08) and also spent four seasons (2009-12) as offensive line coach for the San Diego Chargers.
- > He has three seasons of college experience, as offensive line coach for Western Michigan (2005-06) and as a graduate assistant for his alma mater, the University of Miami (Fla.) (2000). He began his coaching career in 1997, spending five seasons coaching in Europe.
- > A native of Chicago, III., Sullivan played in 48 games for the Tampa Bay Buccaneers from 1992-95.

TERRELL WILLIAMS

ASSISTANT HEAD COACH-DEFENSE/ DEFENSIVE LINE

Click For Complete Online Bio

tackles and seven sacks.

Pro Bowl berths.

۶

 \triangleright

categories, including sacks (8.5).

Oakland Raiders (2012-14).

Carolina as a nose tackle.

five passes defensed in the same season.

- > Williams was promoted to assistant head coachdefense/defensive line in 2023 after spending five seasons as defensive line coach.
- > He initially joined the Titans in 2018 with 20 previous years of coaching experience, including six seasons in the NFL.

allowed only 76.9 opponent rushing yards per game-the second-lowest

number in franchise history. Defensive tackle Jeffery Simmons was

named to his second Pro Bowl after posting 7.5 sacks, while nose tackle

Teair Tart recorded a career-high 16 starts. Defensive end DeMarcus

Walker established career highs in several categories, including 32

> In 2021, the Titans defensive line accounted for 22 total sacks, including

In 2020, Simmons became the first player in the franchise's "Titans era" (since 1999) to post at least three fumble recoveries, three sacks and

In 2018 and 2019, Williams helped Jurrell Casey earn his fourth and fifth

> Williams spent three seasons coaching the defensive line with the Miami

sacks, the eighth-highest number of sacks among defensive tackles.

Dolphins (2015-17). During that time, Cameron Wake tallied 29 sacks,

the eighth-highest total by a player, and Ndamukong Suh posted 15.5

Williams also spent three seasons coaching the defensive line with the

Williams also spent time at Texas A&M (2010-11), Purdue (2006-09), Akron (2004-05), Youngstown State (2002-03), North Carolina A&T

> A native of Los Angeles, Calif., Williams played collegiately at East

(1999-2001) and Fort Scott Community College (1998).

nine sacks by Denico Autry, who tied his career high. Simmons was

named to his first career Pro Bowl after setting career highs in several



In 2022, he helped the Titans lead the NFL in rushing defense, as the unit

TEAM NOTES

GAME PREVIEW



NISSAN STADIUM

NISSAN

STADIUM

In 2015, the Titans and Nissan North America announced the formation of an exclusive naming-rights partnership that rebranded

Nashville's downtown stadium as Nissan Stadium.

Eight years later, on Nov. 17, 2023, the Titans and Nissan North America announced a new agreement: a 20-year, exclusive naming-rights partnership that brands the new Titans home venue as 'Nissan Stadium.'

Slated for completion in 2027, the new Nissan Stadium will host Titans home games, Tennessee State University football games, concerts, large-scale events and other community events.

"This partnership is a natural extension of our already longstanding friendship with Nissan," said Burke Nihill, Titans President and CEO. "Our mission at the Titans is to Win, Serve, and Entertain. We pride ourselves on collaborating with organizations who love this city and state as much as we do, and for the past 40 years, Nissan has invested more than \$10.5 billion statewide, serving as a great example of an outstanding corporate steward and community advocate. We look forward to the continued positive impact of this relationship for the Titans organization and the City of Nashville."

"Since 2015 our fans and organization have called our home 'Nissan Stadium,' and we are proud to continue that tradition in the new stadium as we deepen and expand our relationship with them," said Titans Chief Revenue Officer Adam Nuse. "The new stadium will host the world's largest events, as well as serve as a community hub for our local neighbors. We're excited to have a partner like Nissan embark on this journey with us as we look towards the future."

The partnership will feature dedicated areas in the new stadium for brand experiences and displays, innovative technology integration, and involvement in Titans broadcast platforms. Nissan also will support a to-bedetermined program in the Titans' ONE Community philanthropic platform, which reaches Nashville's most underrepresented and marginalized communities with a focus on three areas – Opportunity, Neighborhoods and Education.

"Nissan Stadium is a centerpiece of the Nashville skyline and has become a household name in Middle Tennessee. It is important for Nissan to keep our name on the new stadium," said Jérémie Papin, chairperson, Nissan Americas. "As more people come to Nashville both to visit and to live in this wonderful city, Nissan Stadium is true showcase for our brand and for the career opportunities we've offered here for more than four decades. This partnership sends a strong message about the bright future for Nissan, the Titans, Nashville and the State of Tennessee."

Nissan's ever-growing footprint in Tennessee includes vehicle and powertrain manufacturing facilities in Smyrna and Decherd respectively, along with its North American headquarters in Franklin. Nissan is home to more than 11,000 employees across all three locations.

"Nissan has been a strong partner to middle Tennessee for four decades, and I'm thrilled that the Titans have united with a partner that invests in our community and its people," said Nashville Mayor Freddie O'Connell. "The familiarity and trust they've established with the Titans in the last eight years will undoubtedly be a great asset as we plan for the stadium's opening in 2027."

The new Nissan stadium will be built on the east side of the current stadium campus, along Nashville's East Bank. Features of the building include: a circular translucent roof; exterior porches with panoramic views of Nashville; improved sightlines for all spectators through a range of diverse



seating experiences; and a 12,000 square foot community space available for use year-round. A waitlist for those interested in purchasing PSLs or suites is now open at <u>NewNissanStadium.com</u>.

Titans/Oilers all-time regular-season record by home venue:

Stadium	Seasons	W-L-T	Pct.
Jeppesen Stadium	1960-1964	25-11-0	.694
Rice Stadium	1965-1967	11-10-0	.524
Astrodome	1968-1996	113-103-2	.523
Liberty Bowl	1997	6-2-0	.750
Dudley Field (Vanderbilt Stadium)	1998	3-5-0	.375
Nissan Stadium	1999-2023	114-84-0	.576

NISSAN STADIUM RECORD WHEN ...

The Titans at Nissan Stadium (1999-present):

	Games	Record	Pct.	
Regular Season	198	114-84	.576	
Postseason	6	2-4	.333	
Combined	204	116-88	.569	

Record When F	Reg. Season	Playoffs
September	23-17	
October	28-21	
November	26-19	
December	34-26	
January	3-1	2-4
Thursday	5-4	
Friday	0-1	
Saturday	2-2	2-2
Sunday	99-74	0-2
Monday	7-3	
Tuesday	1-0	
Against own division	44-35	0-1
Against AFC	82-65	2-4
Against NFC	32-19	
Overtime games	8-7	1-0
In primetime	14-12	
Temperature 80+	8-6	
Temperature <40	10-11	1-2
Titans score 20 points	94-35	2-0
Titans score 30 points	39-6	1-0
Titans allow <20 points	73-14	1-2
<u>Titans allow <10 points</u>	17-0	
Titans net 300 yards	84-51	1-3
Opponents net <300 yards	s 54-12	1-2
Titans commit 0 turnovers	39-12	
Titans force 2 turnovers		

WINNING AT HOME

Since the 2016 season, the Titans have been one of the NFL's most successful teams at home. From 2016 through 2023, their 40-23 record at home is tied for the league's 10th-best mark.

Highest winning percentage in home games (regular season) since 2016:

Теа	m	Wins	Losses	Ties	Win Pct
1.	Kansas City Chiefs	48	16	0	.750
2.	Green Bay Packers	46	16	1	.738
3.	Dallas Cowboys	46	18	0	.719
4.	Baltimore Ravens	44	20	0	.688
5.	Buffalo Bills	43	21	0	.672
6.	Pittsburgh Steelers	43	21	1	.669
7.	Philadelphia Eagles	41	21	1	.659
8.	Minnesota Vikings	41	22	0	.651
	Miami Dolphins	41	22	0	.651
10.	Tennessee Titans	40	23	0	.635
	Seattle Seahawks	40	23	0	.635

STATISTICS

TITANS/OILERS ALL-TIME RECORD

	w	L	т
Regular Season:	475	498	6
Home	272	215	2
Road	203	283	4
As Titans (1999-present)	208	191	0
As Oilers (1960-1998)	267	307	6
Postseason:	17	23	0
Home	6	7	0
Road	11	15	0
Super Bowl (XXXIV)	0	1	0
As Titans (1999-present)	8	10	0
As Oilers (1960-1998)	9	13	0

All-time playoff appearances by the Oilers/Titans: 1960, 1961, 1962, 1967, 1969, 1978, 1979, 1980, 1987, 1988, 1989, 1990, 1991, 1992, 1993, 1999, 2000, 2002, 2003, 2007, 2008, 2017, 2019, 2020, 2021

All-time division titles by the Oilers/Titans: 1960, 1961, 1962, 1967, 1991, 1993, 2000, 2002, 2008, 2020, 2021

WINNING IN THE AFC SOUTH

Since **Mike Vrabel** arrived as head coach in 2018, the Titans have built the best division record in the AFC South.

Best division winning percentage in the AFC South, 2018–2023:

Теа	ım	Wins	Losses	Ties	Win %
1.	Tennessee Titans	19	14	0	.576
2.	Houston Texans	17	15	1	.530
3.	Indianapolis Colts	18	16	1	.529
4.	Jacksonville Jaguars	13	22	0	.371

SEVEN-POINT COMEBACKS UNDER VRABEL

Mike Vrabel's Titans have won eight times after trailing by at least seven points in the fourth quarter, most recently accomplishing the feat after being 14 points down with three minutes remaining in the fourth quarter at Miami on Dec. 11, 2023. Since Vrabel's tenure began in 2018, only the Green Bay Packers have had more fourth-quarter comebacks of seven or more points than the Titans, who are tied with the Pittsburgh Steelers.

Most victories since 2018 after trailing by seven or more points in the fourth quarter:

Теа	m	Wins
1.	Green Bay Packers	9
2.	Tennessee Titans	8
	Pittsburgh Steelers	8
4.	Minnesota Vikings	7
5.	Kansas City Chiefs	6
	Tampa Bay Buccaneers	6
	New York Jets	6
8.	New Orleans Saints	5
	Washington Commanders	5
	Las Vegas Raiders	5
	Philadelphia Eagles	5
	New York Giants	5
	Los Angeles Chargers	5

Titans wins from 2018 to 2023 after trailing by seven or more points in the fourth quarter:

		Largest 4th	
Date	Opponent	Quarter Deficit	Final Score
Sept. 30, 2018	Philadelphia	10-17	26-23 (OT)
Dec. 2, 2018	N.Y. Jets	13-22	26-22
Nov. 10, 2019	Kansas City	20-29	35-32
Oct. 18, 2020	Houston	29-36	42-36 (OT)
Nov. 22, 2020	at Baltimore	13-21	30-24 (OT)
Sept. 19, 2021	at Seattle	16-30	33-30 (OT)
Oct. 18, 2021	Buffalo	24-31	34-31
Dec. 11, 2023	at Miami	13-27	28-27



WINNING CLOSE GAMES

Since the beginning of the 2018 season, when **Mike Vrabel** began his tenure as Titans head coach, no NFL team has more wins than the Titans in games decided by three points or less. From 2018 to 2022, they won 16 games by three points or less and had a .640 winning percentage in such contests (16-9).

Most wins in games decided by three points or less, 2018–2023:

Теа	m	w	L	т	Win%	
1.	Tennessee Titans	18	11	0	.621	
2.	New Orleans Saints	15	10	0	.600	
	Cleveland Browns	15	10	1	.596	
	Los Angeles Chargers	15	19	0	.441	
5.	Kansas City Chiefs	14	10	0	.583	
	Green Bay Packers	14	9	1	.604	
	Baltimore Ravens	14	13	0	.519	
	Seattle Seahawks	14	10	0	.583	
9.	Pittsburgh Steelers	13	10	2	.560	
	Houston Texans	13	12	1	.519	
	Las Vegas Raiders	13	12	0	.520	
	Minnesota Vikings	13	12	1	.519	

TITANS ON LONG REST

Since **Mike Vrabel** became the head coach of the Titans in 2018, the Titans are 6-0 following their bye. That includes a Week 8 win over the Atlanta Falcons following the Titans' bye in 2023.

Additionally, the Titans are 4-2 since 2018 on Sundays following a Thursday game the previous week.

Best winning percentage from 2018 to 2023 with nine or more rest days between games (regular season):

Теа	m	Games	Wins	Losses	Ties	Win Pct
1.	Pittsburgh Steelers	12	11	1	0	.917
2.	Tennessee Titans	12	10	2	0	.833
	Baltimore Ravens	12	10	2	0	.833
4.	Buffalo Bills	12	9	3	0	.750
	Atlanta Falcons	12	9	3	0	.750
6.	Indianapolis Colts	11	8	3	0	.727
	New Orleans Saints	11	8	3	0	.727
8.	Dallas Cowboys	14	10	4	0	.714
9.	Kansas City Chiefs	13	9	4	0	.692
10.	New England Patriots	s 11	7	4	0	.636

Note: Does not include season openers; nine-day rest period does not include game days



TOP RUSHING OFFENSES SINCE 2018

Since **Mike Vrabel** was hired as head coach in 2018, the Titans have had one of the NFL's most productive rushing offenses. From 2018 through 2022, their 139.9 rushing yards per game ranked second in the NFL behind only the Baltimore Ravens (170.8).

NFL's top-ranked <u>rushing offenses</u> from 2018 to 2023 (yards per game):

Теа	m	Rush Yards Per Game	_
1.	Baltimore Ravens	168.9	
2.	Tennessee Titans	135.4	
3.	Cleveland Browns	135.1	
4.	San Francisco 49ers	130.9	
5.	Philadelphia Eagles	130.3	
6.	Seattle Seahawks	126.8	
7.	Buffalo Bills	125.4	
8.	Chicago Bears	124.9	
	Dallas Cowboys	124.9	
10.	Indianapolis Colts	123.0	

RED ZONE SUCCESS SINCE 2019

During the last five seasons, the Titans have fielded one of the NFL's most efficient offenses in the red zone. From 2019 to 2022, they had 148 touchdowns in 212 possessions inside their opponent's 20-yard line (69.8 percent).

During the 2019 campaign alone, they scored touchdowns on 75.6 percent (34 of 45) of their drives inside the opponent's 20-yard line to lead the league. That was the third-best figure in the NFL since 1991 and the highest since the 2013 Denver Broncos (76.1 percent).

In 2022, the Titans ranked sixth in the NFL with a red-zone efficiency of 64.3 percent. They scored 27 touchdowns on 42 drives inside the 20.

Top red zone offenses (touchdown percentage) from 2019–2023:

Tear	m	RZ Drives	Touchdowns	TD Pct.
1.	Tennessee Titans	251	165	65.7%
2.	Philadelphia Eagles	268	171	63.8%
3.	Minnesota Vikings	271	168	62.0%
4.	Tampa Bay Buccaneer	rs 269	166	61.7%
	Buffalo Bills	295	182	61.7%
6.	Green Bay Packers	281	173	61.6%
7.	Miami Dolphins	252	154	61.1%
8.	Kansas City Chiefs	297	181	60.9%
	San Francisco 49ers	284	173	60.9%
10.	Cleveland Browns	245	149	60.8%

GOAL-TO-GO SINCE 2019

From 2019 through 2022, the Titans were the most efficient NFL team in scoring in goal-to-go situations. Over that time period, they reached the end zone 97 times in 107 total goal-to-go possessions (90.7 percent).

In 2022, they led the NFL in the category for the fourth consecutive season, crossing the goal line 15 times in 16 opportunities for a rate of 93.8 percent.

Since 2000, the Titans own the best two single-season goal-to-go percentages in the NFL. The 2020 squad established the best mark in that period with a 94.1 percentage (32 of 34), followed by their 2022 effort.

Best goal-to-go touchdown efficiency from 2019-2023:

Tea	m	Poss	TD	Pct
1.	Tennessee Titans	124	107	86.3%
2.	Seattle Seahawks	124	96	77.4%
3.	Philadelphia Eagles	163	126	77.3%
4.	Green Bay Packers	143	110	76.9%
5.	Los Angeles Rams	154	118	76.6%
	Kansas City Chiefs	175	134	76.6%
7.	New York Giants	101	77	76.2%
8.	Tampa Bay Buccaneers	171	130	76.0%
9.	Buffalo Bills	153	116	75.8%
10.	Detroit Lions	143	108	75.5%

RUSHING DEFENSE SINCE 2021

Since the beginning of the 2021 season, the Titans have had one of the NFL's stingiest defenses against the run.

In 2022, the Titans led the NFL in rushing defense for the first time since 2003. They allowed only 1,307 total rushing yards in 17 games for a league-best average of 76.9 yards per contest.

In 2021, the Titans placed second in the NFL in rushing defense. Their opponents rushed for an average of 84.6 yards per contest. Only the Baltimore Ravens (84.5) defense allowed fewer yards on the ground.

From 2021 through 2022, the Titans allowed a total of two individual 100-yard rushers—one each season. In 2021, they did not allow a 100-yard individual rushing performance after Jacksonville's **James Robinson** had 149 rushing yards in Week 5 (Oct. 10). In 2022, the New York Giants' **Saquon Barkley** opened the campaign with 164 rushing yards against the Titans, marking the first and only 100-yard game of the season by a Titans opponent.

Top rushing defenses from 2021 to 2023 (yards per game):

Tear	m	Opp Rush Yards	Per Game
1.	San Francisco 49ers	4,099	87.2
2.	Tennessee Titans	4,177	88.9
3.	Baltimore Ravens	4,357	92.7
4.	Miami Dolphins	4,860	103.4
5.	Tampa Bay Buccaneers	4,909	104.4
6.	New England Patriots	5,042	107.3
7.	Philadelphia Eagles	5,124	109.0
8.	Buffalo Bills	5,021	109.2
9.	Washington Commander	s 5,181	110.2
10.	Los Angeles Rams	5,182	110.3



NFL among qualifiers.

list.

THIRD-DOWN DEFENSE SINCE 2021

The Titans have fielded one of the NFL's best third-down defenses since the start of the 2021 season.

The Titans placed third in third-down defense in 2022. Opponents converted 77 of 225 attempts for a rate of 34.2 percent. Only the Washington Commanders (31.9) and Denver Broncos (34.1) were better.

They concluded 2021 ranked sixth on third down, allowing opponents to convert on 77 of their 210 chances for a rate of 36.7 percent. Over the final month of the 2021 campaign (Weeks 15-18), the Titans ranked third in the NFL by allowing opponents to convert only 28.6 percent on third down (12 of 42).

Top third-down defenses from 2021 to 2023:

		Орро	nents Third-	Down
Теа	m	Att	Conv	Pct
1.	Baltimore Ravens	603	213	35.3%
2.	Buffalo Bills	590	210	35.6%
3.	Tennessee Titans	613	221	36.1%
4.	Dallas Cowboys	620	225	36.3%
5.	Cleveland Browns	603	220	36.5%
6.	New York Giants	599	221	36.9%
7.	Denver Broncos	600	226	37.7%
8.	New England Patriots	633	241	38.1%
9.	Minnesota Vikings	613	234	38.2%
10.	Carolina Panthers	610	234	38.4%

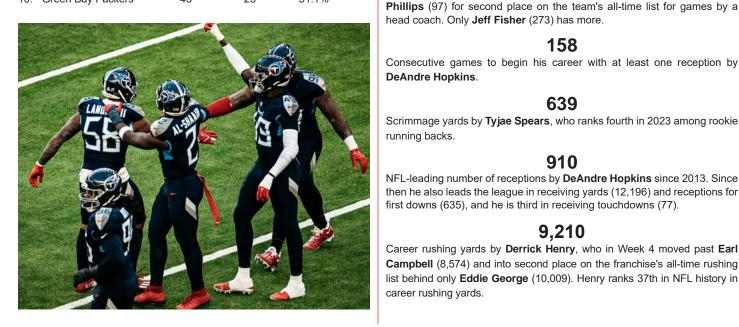
RED-ZONE DEFENSE IN 2023

With opposing offenses in the red zone, the Titans defense has been among the NFL's stingiest units during the 2023 season.

Since the beginning of the season, the Titans defense is allowing opponents to score touchdowns on 37.5 percent of drives inside the 20. That is the best defensive rate in the NFL.

Top red-zone defenses (touchdown percentage) in 2023:

Tea	m	Opp. RZ Drives	Opp. Touchdowns	Opp. TD Pct.
1.	Tennessee Titans	48	18	37.5%
2.	Baltimore Ravens	37	15	40.5%
	Atlanta Falcons	37	15	40.5%
4.	Tampa Bay Buccaneers	43	18	41.9%
5.	New York Jets	34	15	44.1%
6.	New England Patriots	37	17	45.9%
7.	Minnesota Vikings	33	16	48.5%
8.	Pittsburgh Steelers	37	18	48.6%
9.	San Francisco 49ers	30	15	50.0%
10.	Green Bay Packers	45	23	51.1%



KEY NUMBERS

6

Consecutive seasons by Derrick Henry with at least 1,000 scrimmage yards and 10 rushing touchdowns. He joined LaDainian Tomlinson (eight seasons) and Adrian Peterson (seven) as the NFL's only players to record such a streak.

10

Season-high number of Titans rookies who played in the game in Week 14 at Miami.

12.25 Average yards per completion by Will Levis in 2023. He ranks third in the

15 Points scored by the Titans within 51 seconds late in the fourth quarter last

25 Seasons the franchise has played as the Tennessee Titans, including 2023, since changing the team name and opening Nissan Stadium in 1999.

39.5

Career sacks by outside linebacker Harold Landry III, who passed Kyle

Vanden Bosch (38.5) for 11th place on the franchise's all-time career sack

55

Total wins, including playoffs, by Titans head coach Mike Vrabel, who is in

his sixth season with the franchise. He passed Jack Pardee (44-35) for the

77 Consecutive field goals made by Nick Folk on attempts from less than 40 yards. In Week 9, he broke Justin Tucker's mark for the NFL's all-time

88 Career rushing touchdowns by Derrick Henry, who in Week 14 moved into

100 Career games as a head coach by Mike Vrabel, who surpassed Bum

158

Consecutive games to begin his career with at least one reception by

639 Scrimmage yards by Tyjae Spears, who ranks fourth in 2023 among rookie

910

third-highest win total in franchise history.

sole possession of 15th place in NFL history.

longest such streak (70).

DeAndre Hopkins.

running backs.

week at Miami to allow the Titans to erase a 14-point deficit.

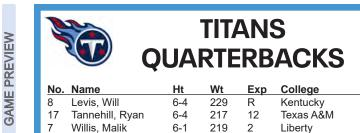
GAME PREVIEW

STATISTICS

NFL-leading number of receptions by DeAndre Hopkins since 2013. Since then he also leads the league in receiving yards (12,196) and receptions for ROSTERS

9,210 Career rushing yards by Derrick Henry, who in Week 4 moved past Earl Campbell (8,574) and into second place on the franchise's all-time rushing list behind only Eddie George (10,009). Henry ranks 37th in NFL history in career rushing yards.

Page 39



#17 • QB RYAN TANNEHILL

6-4, 207, 12th Year (5th with Titans), Texas A&M <u>Click for complete bio</u>

Quarterback **Ryan Tannehill** is in his 12th NFL season and his fifth campaign with the Titans in 2023.

During his first four seasons in Tennessee, Tannehill built a 36-19 record as a starting quarterback and led the team to the postseason three times (2019 to 2021), becoming the franchise's

first starting quarterback since **Warren Moon** (1987 to 1993) to direct his team to the playoffs in at least three consecutive seasons. After appearing in the AFC championship game as a wild card team in 2019, the Titans won consecutive division titles in 2020 and 2021, a first for the franchise since the Oilers took the first three AFL Eastern Division titles from 1960 to 1962.

Tannehill's 36 wins as a starting quarterback at the end of the 2022 season ranked fifth in franchise history and were more than any other player in team annals in his first four years with the club. His win total trailed only that of **Steve McNair** (76), Moon (70), **Dan Pastorini** (53) and **George Blanda** (44).

At the conclusion of 2022, Tannehill ranked among the franchise career leaders in several categories: first in passer rating (100.5), first in completion percentage (66.9), sixth in passing yards (12,831), fifth in passing touchdowns (89), sixth in passing attempts (1,623) and sixth in completions (1,085).

Since the week of Tannehill's first start in a Titans uniform (Oct. 20, 2019) through the conclusion of 2022, Tannehill's 100.7 passer rating ranked fourth in the NFL behind only **Aaron Rodgers** (106.0), **Patrick Mahomes** (103.3) and **Jimmy Garoppolo** (100.8).

Tannehill started every game from Week 7 of the 2019 campaign through the sixth game of 2022. His 49 consecutive starts in the regular season broke McNair's record (2001-03) for the most in franchise history by a starting quarterback.

In 2021, he placed third on the franchise's single-season passing charts in attempts (531), completions (357) and completion percentage (67.2), and he ranked fourth with 3,734 passing yards. He became the only quarterback other than Moon (1989–1991) to record multiple seasons with at least 3,500 passing yards with the franchise. Additionally, he rushed for 270 yards, and his seven rushing touchdowns ranked second among NFL signal callers behind **Jalen Hurts'** 10. Tannehill was the first quarterback in franchise annals with at least seven rushing touchdowns in back-to-back seasons.

After receiving a multi-year contract extension during the 2020 offseason, Tannehill responded with 16 starts for the first time since 2015 and produced one of the best seasons of any quarterback in franchise history. A Titans team captain for the first time, his statistics finished in the top five of several of the organization's single-season record lists, including 40 total touchdowns (first), a 106.5 passer rating (second), 3,819 passing yards (third), 33 touchdown passes (tied for second), 65.5 completion percentage (fourth) and 7.9 yards per attempt (tied for fifth). Tannehill became the fourth player in NFL history with a passer rating of at least 106.0 in consecutive seasons, joining **Drew Brees** (2018-20), **Russell Wilson** (2018-19) and Rodgers (2011-12).

Also in 2020, Tannehill and Buffalo's **Josh Allen** became the fourth and fifth quarterbacks in NFL history with at least 3,800 passing yards, 33 passing touchdowns and seven rushing touchdowns in the same season. Only **Cam Newton** (2015), **Daunte Culpepper** (2000) and **Steve Young** (1994) had done so previously.

In 2019, Tannehill set single-season franchise records and led the NFL with a 117.5 passer rating and a passing average of 9.6 yards per

attempt. His passer rating was the fourth-highest figure in NFL history among qualifiers. Additionally, he set a club record and placed third in the NFL with a 70.3 completion percentage.

Tannehill was named AFC Offensive Player of the Month for December 2019 and was named to his first career Pro Bowl. He also won the Associated Press Comeback Player of the Year Award.

Originally a first-round selection (eighth overall) by the Miami Dolphins in the 2012 NFL Draft, Tannehill was acquired by the Titans in a trade with the Dolphins on March 15, 2019. The Titans sent a 2019 seventh-round pick and a 2020 fourth-round selection to Miami in exchange for Tannehill and a 2019 sixth-rounder.

Over his seven seasons in Miami, he started 88 games, threw for 20,434 yards and 123 touchdowns, and rushed for 1,210 yards and six scores. When he left Miami, he ranked second in franchise history behind **Chad Pennington** in both career completion percentage (62.8) and career passer rating (87.0). He authored 13 game-winning drives for the Dolphins.

From 2012 through 2015, Tannehill's passing yardage total—15,460 yards—was the third highest mark in NFL history for a player's first four seasons, behind only **Peyton Manning** and **Dan Marino**. Tannehill's two 4,000-yard passing seasons (2015 and 2014) were the only ones recorded by a Dolphins quarterback other than Marino (six times). The Dolphins reached the playoffs in 2016, breaking an eight-year postseason drought.

A native of Big Spring, Texas, Tannehill attended Texas A&M, where he earned honorable mention All-America honors as a senior. He played both quarterback and wide receiver, passing for 5,450 yards and 42 touchdowns and adding 112 receptions for 1,596 yards and 10 scores.

2023 Game Notes:

> At New Orleans (9/10), completed 16 of 34 passes for 198 yards with three interceptions and added three rushing attempts for five yards. In the second quarter, he completed a screen pass to Derrick Henry for a 46-yard gain.

> Against the Los Angeles Chargers (9/17), completed 20 of 24 passes for 246 yards and one touchdown. He set a new career high and ranked fourth in franchise history in single-game completion percentage (minimum 20 attempts) with a rate of 83.3 percent. In leading an overtime win, he was credited with his 27th career game-winning drive (14th with the Titans), including the regular season and postseason. His 123.3 passer rating against the Chargers gave him 23 career games with a passer rating of 120.0 or better (minimum 20 attempts). He registered the 16th game of his career in which he completed at least one touchdown pass and rushed for at least one touchdown. In the second quarter, he completed a 70yard pass to Treylon Burks for the ninth-longest pass of his career and the team's longest completion since Tannehill and Corey Davis connected for a 75-yard touchdown against Detroit on Dec. 20, 2020. In the third quarter, he rushed for a 12-yard touchdown, his first of the season and the 27th rushing touchdown of his career. He completed a 49-yard pass to Chris Moore in the fourth quarter to help set up his four-yard touchdown pass to Nick Westbrook-Ikhine. During the contest, he surpassed Marcus Mariota (1,110 completions) for fourth place on the franchise's all-time completions list and also eclipsed Mariota (13,207 passing yards) for fifth place on the franchise's all-time passing yards list.





Tannehill's Career Regular Season Statistics (2012-18 with Miami):

					F	Passing											R	ushing		
Year	G	S	Att	Cmp	Pct	Yds	Yd/Att	TD	TD%	Int	Int%	Lg	Sack	Lost	Rate	Att	Yds	Avg	Lg	TD
2012	16	16	484	282	58.3	3,294	6.8	12	2.5	13	2.7	80	35	234	76.1	49	211	4.3	31	2
2013	16	16	588	355	60.4	3,913	6.7	24	4.1	17	2.9	67	58	399	81.7	40	238	6.0	48	1
2014	16	16	590	392	66.4	4,045	6.9	27	4.6	12	2.0	50	46	337	92.8	56	311	5.6	40	1
2015	16	16	586	363	61.9	4,208	7.2	24	4.1	12	2.0	54	45	420	88.7	32	141	4.4	28	1
2016	13	13	389	261	67.1	2,995	7.7	19	4.9	12	3.1	74	29	216	93.5	39	164	4.2	18	1
2017	0	0						h	njured F	Reserv	/e									
2018	11	11	274	176	64.2	1,979	7.2	17	6.2	9	3.3	75	35	279	92.7	32	145	4.5	20	0
2019	12	10	286	201	70.3	2,742	9.6	22	7.7	6	2.1	91	31	212	117.5	43	185	4.3	25	4
2020	16	16	481	315	65.5	3,819	7.9	33	6.9	7	1.5	75	24	173	106.5	43	266	6.2	45	7
2021	17	17	531	357	67.2	3,734	7.0	21	4.0	14	2.6	57t	47	327	89.6	55	270	4.9	28	7
2022	12	12	325	212	65.2	2,536	7.8	13	4.0	6	1.8	69	33	238	94.6	34	98	2.9	17	2
2023	7	6	158	98	62.0	1,128	7.1	2	1.3	6	3.8	70	19	135	71.9	12	40	3.3	13	1
Totals	152	149	4,692	3,012	64.2	34,393	7.3	214	4.6	114	2.4	91t	402	2,970	91.2	435	2,069	4.8	48	27

Tannehill's Career Postseason Statistics:

					Pa	assing											R	ushing		
Year	G	S	Att	Cmp	Pct	Yds	Yd/Att	TD	TD%	Int	Int%	Lg	Sack	Lost	Rate	Att	Yds	Avg	Lg	TD
2016	0	0	0	0	-	0	-	0	-	0	-	-	0	0	-	0	0	-	-	0
2019	3	3	60	36	60.0	369	6.2	5	8.3	1	1.7	45	5	40	98.5	13	35	2.7	9	1
2020	1	1	26	18	69.2	165	6.3	1	3.8	1	3.8	35	1	7	83.0	2	6	3.0	4	0
2021	1	1	24	15	62.5	220	9.2	1	4.2	3	12.5	41	1	7	66.7	3	12	4.0	8	0
Totals	5	5	110	69	62.7	754	6.9	7	6.4	5	4.5	45t	7	54	85.2	18	53	2.9	9	1

Tannehill's Regular Season Single-Game Highs: Attempts - 58 at N.Y. Jets (11/29/15) Completions - 35 (Twice, last vs. Houston, 11/21/21) Passing Yards - 431 at Arizona (9/30/12) Touchdown Passes - 4 (Five times, last at Houston, 1/9/22) Long Completion - 91t at Oakland (12/8/19) Completion Percentage - 83.3 vs. L.A. Chargers (9/17/23) Passer Rating - 155.3 vs. Oakland (9/23/18) Rushing Attempts - 8 (Twice, last at N.Y. Jets, 9/16/18) Rushing Yards - 56 (Twice, last vs. Indianapolis, 9/26/21) Long Rush - 48 at Pittsburgh (12/8/13) Rushing Touchdowns - 2 (Three times, last at Houston, 1/3/21) Tannehill's Playoff Single-Game Highs: Attempts - 31 at Kansas City (1/19/20) Completions - 21 at Kansas City (1/19/20) Passing Yards - 220 vs. Cincinnati (1/22/22) Touchdown Passes - 2 (Twice, last at Kansas City, 1/19/20) Long Completion - 45t at Baltimore (1/11/20) Completion Percentage - 69.2 vs. Baltimore (1/10/21) Passer Rating - 108.1 at Kansas City (1/19/20) Rushing Attempts - 6 at Baltimore (1/11/20) Rushing Yards - 13 at Baltimore (1/11/20) Long Rush - 9 at Baltimore (1/11/20) Rushing Touchdowns - 1 at Baltimore (1/11/20)

> At Cleveland (9/24), completed 13 of 25 passes for 104 yards. During a two-minute drive near the end of the first half, he completed a 26-yard pass to DeAndre Hopkins to convert a third down and a 33-yard pass to Chris Moore to convert a fourth down.

➤ Against Cincinnati (10/1), completed 18 of 25 passes for 240 yards with one touchdown and one interception for a 98.8 passer rating. He also rushed for 11 yards on six attempts. On three consecutive plays in the second quarter, he completed a 38-yard pass to DeAndre Hopkins to convert a third down, a 24-yard pass to Josh Whyle and a 13-yard touchdown pass to Nick Westbrook-Ikhine. He added a 44-yard pass to Chris Moore in the second quarter. It was the 51st game of his career with a passer rating of at least 98.0 (minimum 20 attempts).

> At Indianapolis (10/8), appeared in his 150th career game (regular season) and completed 23 of 34 passes for 264 yards. He helped convert a third-and-one with a 21-yard pass to Trevon Wesco in the first quarter. In the third quarter, he completed consecutive passes to DeAndre Hopkins of 16 yards and 36 yards, leading to a Titans touchdown on the next play. He became the seventh active NFL quarterback to reach 3,000 career completions, joining Aaron Rodgers, Matthew Stafford, Russell Wilson, Andy Dalton, Kirk Cousins and Derek Carr.

➤ Against Baltimore (10/15), completed eight of 16 passes for 76 yards before exiting in the fourth quarter with an injury. He surpassed Marcus Mariota (1,765) for fifth place on the franchise's all-time passing attempts list, trailing only Warren Moon (4,546), Steve McNair (3,871), George Blanda (2,784) and Dan Pastorini (2,768).

> Against Atlanta (10/29) and at Pittsburgh (11/2), he was inactive with an ankle injury.

> At Tampa Bay (11/12), he was the inactive/third quarterback.

ALL-TIME FRANCHISE PASSING LEADERS

Ryan Tannehill now ranks among the Titans/Oilers career passing leaders in several categories. He owns the franchise's top passer rating and top completion percentage among all qualifiers (minimum 1,500 attempts).

Franchise career passer rating leaders (min. 1,500 attempts):

Player		Years	Passer Rating
1.	Ryan Tannehill	2019-2023	98.0
2.	Marcus Mariota	2015-2019	89.6
3.	Steve McNair	1995–2005	83.3
4.	Warren Moon	1984–1993	80.4
5.	George Blanda	1960–1966	62.5
6.	Dan Pastorini	1971–1979	61.0

Franchise career completion percentage leaders (min. 1,500 attempts):

Player		Years	Completion %
1.	Ryan Tannehill	2019-2023	66.4
2.	Marcus Mariota	2015-2019	62.9
3.	Steve McNair	1995–2005	59.5
4.	Warren Moon	1984–1993	57.9
5.	Dan Pastorini	1971–1979	51.5
6.	George Blanda	1960–1966	48.4

GAME PREVIEW

TennesseeTitans.com/Media



Franchise career passing yardage leaders:

Play	/er	Years	Passing Yards
1.	Warren Moon	1984–1993	33,685
2.	Steve McNair	1995–2005	27,141
3.	George Blanda	1960–1966	19,149
4.	Dan Pastorini	1971–1979	16,846
5.	Ryan Tannehill	2019-2023	13,959
6.	Marcus Mariota	2015-2019	13,207

Franchise career passing touchdown leaders:

Pla	yer	Years	Passing TDs	
1.	Warren Moon	1984–1993	196	
2.	George Blanda	1960-1966	165	
3.	Steve McNair	1995–2005	156	
4.	Dan Pastorini	1971–1979	96	
5.	Ryan Tannehill	2019-2023	91	
6.	Marcus Mariota	2015-2019	76	

Franchise career completion leaders:

Pla	yer	Years	Completions
1.	Warren Moon	1984–1993	2,632
2.	Steve McNair	1995–2005	2,305
3.	Dan Pastorini	1971–1979	1,426
4.	Ryan Tannehill	2019-2023	1,183
5.	Marcus Mariota	2015-2019	1,110
6.	Vince Young	2006-2010	689

A NEW START

From the time of **Ryan Tannehill's** first start with the Titans, which took place Oct. 20, 2019 against the Los Angeles Chargers, through the end of the 2022 campaign, he was one of the NFL's passing leaders in several categories. In that span, his 100.7 passer rating ranked fourth in the NFL behind only **Aaron Rodgers** (106.0), **Patrick Mahomes** (103.3) and **Jimmy Garoppolo** (100.8).

Highest passer rating among active players from Ryan Tannehill's first start with the Titans in Week 7 of 2019 through 2022 (minimum 14 attempts per team game):

Play	/er	Att	Cmp	Pct	Yds	TD	Int	Rating
1.	Aaron Rodgers	1,949	1,304	66.9%	14,521	129	23	106.0
2.	Patrick Mahomes	2,148	1,433	66.7%	16,756	128	35	103.3
3.	Jimmy Garoppolo	1,219	829	68.0%	10,158	63	29	100.8
4.	Ryan Tannehill	1,607	1,072	66.7%	12,687	89	32	100.7
	Kirk Cousins	2,009	1,344	66.9%	15,262	114	37	100.7
6.	Deshaun Watson	1,008	674	66.9%	8,133	54	21	100.6
7.	Joe Burrow	1,530	1,044	68.2%	11,774	82	31	100.4
8.	Dak Prescott	1,597	1,063	66.6%	12,183	88	34	98.8
9.	Matthew Stafford	1,550	1,030	66.5%	12,169	87	38	98.7
10.	Lamar Jackson	1,290	829	64.3%	9,501	84	30	98.3

RYAN TANNEHILL'S STARTING RECORD WHEN ...

	R	egular Seas	on	Playoff
Record When Tannehill	2023	2019-23	Career	Career
Starts at quarterback	2-4	38-23	80-69	2-3
Starts vs. division opponents	0-1	15-5	28-24	0-0
Passes for 300 or more yards	0-0	6-3	12-13	0-0
Completes 1 or more TD passes	2-0	33-15	70-46	2-3
Completes 2 or more TD passes	0-0	22-7	49-19	1-1
Completes 3 or more TD passes	0-0	9-2	20-5	0-0
Starts and passes for no INTs		25-8	50-23	1-1
Completes 70.0% of his passes	2-0	21-1	40-6	0-0
Has a passer rating of 80.0+	2-0	35-12	72-32	1-1
Has a passer rating of 90.0+	2-0	33-9	65-17	1-1
Has a passer rating of 100.0+	1-0	25-4	43-8	1-1
Sacked 0 times	0-0	4-0	7-3	0-0
Rushes for 1 or more TDs		12-6	14-10	1-0
Rushes for 2 or more TDs	0-0	3-0	3-0	0-0
Rushes and Passes for 1 TD	1-0	10-4	11-5	1-0

QB WINNING PERCENTAGE SINCE 2019

Since the time he took over as the starting quarterback for the Titans in Week 7 of the 2019 season, **Ryan Tannehill** built one of the NFL's best records. From 2019 through 2022, his .655 winning percentage ranked eighth in the NFL among all signal callers with at least 25 starts during that time.

Highest winning percentage by starting quarterbacks from 2019 to 2023 (minimum 35 starts):

Qua	arterback	Starts	w	L	т	Win Pct.
1.	Patrick Mahomes	76	59	17	0	.776
2.	Lamar Jackson	67	49	18	0	.731
3.	Aaron Rodgers	66	48	18	0	.727
4.	Jalen Hurts	47	33	14	0	.702
5.	Josh Allen	78	54	24	0	.692
6.	Tom Brady	66	44	22	0	.667
7.	Jimmy Garoppolo	53	35	18	0	.660
8.	Tua Tagovailoa	47	30	17	0	.638
9.	Dak Prescott	62	39	23	0	.629
10.	Ryan Tannehill	61	38	23	0	.623

QB WINS, FIRST FOUR SEASONS

In 2022, Titans quarterback **Ryan Tannehill** improved to 36-19 as a starter since he was traded from the Dolphins to the Titans in 2019.

Tannehill is off to arguably the best beginning to any quarterback's tenure in franchise history. He has more regular season wins—36—than any other starting signal caller in franchise history over the player's first four years with the club, surpassing **George Blanda**, who won 34 regular season starts for the Oilers from 1960 to 1963.

Tannehill moved past **Vince Young** (30 wins) for fifth place on the team's all-time wins list for starting quarterbacks. He trails only **Steve McNair** (76), **Warren Moon** (70), **Dan Pastorini** (53) and Blanda (44).

Most wins by a starting quarterback in his first four regular seasons with the Titans/Oilers franchise:

		Wins in								
Quarterback		Years 1-4	Year 1	Year 2	Year 3	Year 4	Total			
1.	Ryan Tannehill	2019-2022	7	11	12	6	36			
2.	George Blanda	1960-1963	8	9	11	6	34			
3.	Marcus Mariota	2015-2018	3	8	9	7	27			
4.	Vince Young	2006-2009	8	9	1	8	26			
5.	Steve McNair	1995-1998	2	2	8	8	20			
	Warren Moon	1984-1987	3	4	5	7	19			

2020 NFL PASSING LEADERS

Ryan Tannehill finished among the 2020 NFL passing leaders in several categories.

Highest passer rating in 2020 (qualifiers only):

Play	/er	Team	Passer Rating
1.	Aaron Rodgers	Green Bay Packers	121.5
2.	Deshaun Watson	Houston Texans	112.4
3.	Patrick Mahomes	Kansas City Chiefs	108.2
4.	Josh Allen	Buffalo Bills	107.2
5.	Ryan Tannehill	Tennessee Titans	106.5
6.	Drew Brees	New Orleans Saints	106.4
7.	Russell Wilson	Seattle Seahawks	105.1
8.	Kirk Cousins	Minnesota Vikings	105.0
9.	Tom Brady	Tampa Bay Buccanee	ers 102.2
10.	Derek Carr	Las Vegas Raiders	101.4

Most touchdown passes in 2020:

Play	/er	Team	TD Passes
1.	Aaron Rodgers	Green Bay Packers	48
2.	Russell Wilson	Seattle Seahawks	40
	Tom Brady	Tampa Bay Buccaneer	s 40
4.	Patrick Mahomes	Kansas City Chiefs	38
5.	Josh Allen	Buffalo Bills	37
6.	Kirk Cousins	Minnesota Vikings	35
7.	Ryan Tannehill	Tennessee Titans	33
	Deshaun Watson	Houston Texans	33
	Ben Roethlisberger	Pittsburgh Steelers	33
10.	Justin Herbert	Los Angeles Chargers	31

Highest passing average in 2020 (yards per attempt):

Pla	yer	Team	Yards/Att	
1.	Deshaun Watson	Houston Texans	8.9	
2.	Kirk Cousins	Minnesota Vikings	8.3	
3.	Aaron Rodgers	Green Bay Packers	8.2	
4.	Patrick Mahomes	Kansas City Chiefs	8.1	
5.	Josh Allen	Buffalo Bills	7.9	
	Ryan Tannehill	Tennessee Titans	7.9	
	Derek Carr	Las Vegas Raiders	7.9	
8.	Ryan Fitzpatrick	Miami Dolphins	7.8	
9.	Matthew Stafford	Detroit Lions	7.7	
	Philip Rivers	Indianapolis Colts	7.7	

Highest touchdown-to-interception ratio in 2020:

Play	/er	Team	TDs per INT
1.	Aaron Rodgers	Green Bay Packers	9.60
2.	Patrick Mahomes	Kansas City Chiefs	6.33
3.	Ryan Tannehill	Tennessee Titans	4.71
	Deshaun Watson	Houston Texans	4.71
5.	Drew Brees	New Orleans Saints	4.00
6.	Josh Allen	Buffalo Bills	3.70
7.	Tom Brady	Tampa Bay Buccaneer	s 3.33
8.	Ben Roethlisberger	Pittsburgh Steelers	3.30
9.	Baker Mayfield	Cleveland Browns	3.25
10.	Gardner Minshew	Jacksonville Jaguars	3.20

SINGLE-SEASON FRANCHISE RECORDS

Ryan Tannehill has enjoyed one of the finest three-year statistical runs of any quarterback in Titans/Oilers franchise history. His performances have ranked among the franchise greats in several passing categories, including his 3,734 passing yards in 2021 (fourth in franchise history) and 67.2 completion percentage (third).

In 2019, Tannehill's passer rating of 117.5 ranked first in the NFL and was one of three major single-season passing records he set for the franchise. He also established new benchmarks for completion percentage (70.3) and passing average (9.6).

Single-season passing yardage leaders, franchise history:

Player		Season	Pass Yards	
1.	Warren Moon	1991	4,690	
2.	Warren Moon	1990	4,689	
3.	Ryan Tannehill	2020	3,819	
4.	Ryan Tannehill	2021	3,734	
5.	Warren Moon	1989	3,631	

Single-season touchdown pass leaders, franchise history:

Play	yer	Season	TD Passes	
1.	George Blanda	1961	36	
2.	Ryan Tannehill	2020	33	
	Warren Moon	1990	33	
4.	George Blanda	1962	27	
5.	Marcus Mariota	2016	26	

Single-season passer rating leaders, franchise history:

Player		Season	Rating
1.	Ryan Tannehill	2019	117.5
2.	Ryan Tannehill	2020	106.5
3.	Steve McNair	2003	100.4
4.	Warren Moon	1990	96.8
5.	Marcus Mariota	2016	95.6

Single-season completion percentage leaders, franchise history:

Player		Season	Comp Pct	
1.	Ryan Tannehill	2019	70.3	
2.	Marcus Mariota	2018	68.9	
3.	Ryan Tannehill	2021	67.2	
4.	Cody Carlson	1992	65.6	
5.	Ryan Tannehill	2020	65.5	

Single-season passing average leaders (yards per attempt), franchise history:

Pla	yer	Season	Yards/Att	
1.	Ryan Tannehill	2019	9.6	
2.	George Blanda	1961	9.2	
3.	Steve McNair	2003	8.0	
	Warren Moon	1990	8.0	
5.	Ryan Tannehill	2020	7.9	
	Warren Moon	1988	7.9	

Single-season <u>combined passing and rushing touchdown</u> leaders, franchise history:

Pla	yer	Season	Pass + Rush TD	
1.	Ryan Tannehill	2020	40	
2.	George Blanda	1961	36	
3.	Warren Moon	1990	35	
4.	Ryan Tannehill	2021	28	
	Steve McNair	2003	28	
	Marcus Mariota	2016	28	
	George Blanda	1960	28	

TANNEHILL'S CAREER 300-YARD PASSING GAMES

Date	Орр	W/L	Att	Cmp	Pct	Yds	TD	Int	Rtg
9/30/12	at Arizona	L	41	26	63.4	431	1	2	86.5
12/21/14	Minnesota	W	47	35	74.5	396	4	1	118.7
12/8/19	at Oakland	W	27	21	77.8	391	3	1	140.4
12/6/20	Cleveland	L	45	29	64.4	389	3		104.8
9/18/16	at New England	L	45	32	71.1	387	2	2	93.5
10/18/20	Houston	W	41	30	73.2	366	4	1	122.6
9/20/15	at Jacksonville	L	44	30	68.2	359	2	0	108.0
11/29/15	at N.Y. Jets	L	58	33	56.9	351	3		84.8
1/3/16	New England	W	38	25	65.8	350	2	0	112.8
9/19/21	at Seattle	W	40	27	67.5	347	0	0	94.5
12/14/14	at New England	L	47	29	61.7	346	1	2	73.5
11/17/22	at Green Bay	W	27	22	81.5	333	2	1	127.3
11/3/19	at Carolina	L	39	27	69.2	331	1	2	82.3
12/1/13	at N.Y. Jets	W	43	28	65.1	331	2	1	94.2
12/27/15	Indianapolis	L	38	26	68.4	329	0	1	84.2
11/21/21	Houston	L	52	35	67.3	323		4	58.4
9/27/20	at Minnesota	W	37	23	62.2	321	0		78.8
9/25/16	Cleveland	W	39	25	64.1	319	3	2	93.9
9/15/13	at Indianapolis	W	34	23	67.6	319		0	107.4
10/20/19	L.A. Chargers	W	29	23	79.3	312	2		120.1
12/15/13	New England	W	37	25	67.6	312	3	0	120.6
11/24/13	Carolina	L	42	28	66.7	310	1	1	86.4
11/8/15	at Buffalo	L	35	26	74.3	307	0	0	100.5
10/6/13	Baltimore	L	40	21	52.5	307	1	0	86.1
10/29/15	at New England	L	44	28	63.6	300	0	2	64.6
									AT A REAL PROPERTY AND

TEAM SINGLE-GAME PASSER RATING

On Dec. 20, 2020, **Ryan Tannehill** recorded a 145.8 passer rating against the Detroit Lions. It qualified as the seventh best single-game passer rating in franchise history (minimum 20 attempts) and was Tannehill's second-highest passer rating in a qualifying game (155.3 vs. Oakland on Sept. 23, 2018).

On Sept. 20, 2020, Tannehill posted a 145.7 passer rating against the Jacksonville Jaguars that at the time ranked seventh in team history.

Highest single-game passer ratings in franchise history (min. 20 attempts):

Play	ver	Орр	Date	Att	Cmp	Yds	TD	Int	Rtg
1.	Chris Chandler	at Cin	9/24/95	26	23	352	4	0	158.3
2.	Marcus Mariota	GB	11/13/16	26	19	295	4	0	149.8
3.	Marcus Mariota	Jax	10/27/16	22	18	270	2	0	148.1
4.	Marcus Mariota	at Hou	11/26/18	23	22	303	2	0	147.7
5.	Steve McNair	Hou	10/12/03	27	18	421	3	0	146.8
6.	Warren Moon	at Cle	11/18/90	32	24	322	5	0	146.1
7.	Ryan Tannehill	Det	12/20/20	27	21	273	3	0	145.8
8.	Ryan Tannehill	Jax	9/20/20	24	18	239	4	0	145.7
9.	Warren Moon	Buf	11/26/90	22	16	300	2	0	145.1
10.	Chris Chandler	Den	11/26/95	26	18	280	3	0	143.1



LEADING VETERAN QBS ON NEW TEAMS

In 2019, **Ryan Tannehill** set a new standard for veteran quarterbacks in their first year with a new team. Tannehill, who was acquired in a trade after seven years with the Miami Dolphins, had a passer rating of 117.5. No quarterback has ever finished with a passer rating that high in his first season with a new team after playing at least one year with another team.

Brett Favre held the distinction until 2019. In 2009, Favre's 107.2 passer rating with the Minnesota Vikings became the best figure in league annals by a veteran in his first campaign with a new club.

Highest passer rating in a veteran's first season with a new team (through 2019):

Play	/er	Season	New Team	Former Team	Rating
1.	Ryan Tannehill	2019	Tennessee	Miami	117.5
2.	Brett Favre	2009	Minnesota	N.Y. Jets	107.2
3.	Peyton Manning	2012	Denver	Indianapolis	105.8
4.	Vinny Testaverde	1998	N.Y. Jets	Baltimore	101.6
5.	Kirk Cousins	2018	Minnesota	Washington	99.7
6.	Tyrod Taylor	2015	Buffalo	Baltimore	99.4
7.	Sam Bradford	2016	Minnesota	Philadelphia	99.3
8.	Len Dawson	1962	Dallas Texans	Cleveland	98.3
	Case Keenum	2017	Minnesota	L.A. Rams	98.3
10.	Brian Griese	2004	Tampa Bay	Miami	97.5

SINGLE-SEASON NFL LEADERS

Ryan Tannehill established the fourth-highest single-season passer rating in NFL history in 2019. His 117.5 passer rating is surpassed in league annals by only **Aaron Rodgers'** 122.5 passer rating in 2011, **Peyton Manning's** 121.1 in 2004 and **Nick Foles'** 119.2 in 2013.

Meanwhile, his 9.6-yard passing average tied for eighth in NFL annals.

NFL all-time single-season passer rating leaders (through 2019):

Player		Team	Season	Rating
1.	Aaron Rodgers	Green Bay Packers	2011	122.5
2.	Peyton Manning	Indianapolis Colts	2004	121.1
3.	Nick Foles	Philadelphia Eagles	2013	119.2
4.	Ryan Tannehill	Tennessee Titans	2019	117.5
5.	Tom Brady	New England Patriots	2007	117.2
6.	Matt Ryan	Atlanta Falcons	2016	117.1
7.	Drew Brees	New Orleans Saints	2019	116.3
8.	Drew Brees	New Orleans Saints	2018	115.7
9.	Peyton Manning	Denver Broncos	2013	115.1
10.	Patrick Mahomes	Kansas City Chiefs	2018	113.8

NFL all-time single-season passing average leaders (through 2019):

Play	/er	Team	Season	Yds/Att
1.	Sid Luckman	Chicago Bears	1943	10.9
2.	Otto Graham	Cleveland Browns	1953	10.6
3.	Otto Graham	Cleveland Browns	1947	10.2
4.	Norm Van Brocklin	Los Angeles Rams	1954	10.1
5.	Ed Brown	Chicago Bears	1956	9.9
	Kurt Warner	St. Louis Rams	2000	9.9
7.	Otto Graham	Cleveland Browns	1949	9.8
8.	Chris Chandler	Atlanta Falcons	1998	9.6
	Ryan Fitzpatrick	Tampa Bay Buccaneers	2018	9.6
	Ryan Tannehill	Tennessee Titans	2019	9.6

2019 NFL PASSING LEADERS

Ryan Tannehill led the NFL in 2019 with a 117.5 passer rating and a 9.6-yard passing average. He also placed third in completion percentage (70.3) and second in touchdown percentage (7.7).

Tannehill became the organization's only quarterback other than **Steve McNair** in 2003 to lead the NFL in passer rating. New Orleans' **Drew Brees** finished in second place behind Tannehill with a 116.3 passer rating.

Highest passer rating in 2019 (qualifiers only):

Play	yer	Team	Passer Rating
1.	Ryan Tannehill	Tennessee Titans	117.5
2.	Drew Brees	New Orleans Saints	116.3
3.	Lamar Jackson	Baltimore Ravens	113.3
4.	Kirk Cousins	Minnesota Vikings	107.4
5.	Russell Wilson	Seattle Seahawks	106.3
6.	Matthew Stafford	Detroit Lions	106.0
7.	Patrick Mahomes	Kansas City Chiefs	105.3
8.	Jimmy Garoppolo	San Francisco 49ers	102.0
9.	Derek Carr	Oakland Raiders	100.8
10.	Dak Prescott	Dallas Cowboys	99.7

Highest completion percentage in 2019 (qualifiers only):

Play	yer	Team	Comp. Pct.
1.	Drew Brees	New Orleans Saints	74.3
2.	Derek Carr	Oakland Raiders	70.4
3.	Ryan Tannehill	Tennessee Titans	70.3
4.	Kirk Cousins	Minnesota Vikings	69.1
	Jimmy Garoppolo	San Francisco 49ers	69.1
6.	Deshaun Watson	Houston Texans	67.3
7.	Matt Ryan	Atlanta Falcons	66.2
8.	Russell Wilson	Seattle Seahawks	66.1
	Lamar Jackson	Baltimore Ravens	66.1
10.	Philip Rivers	Los Angeles Chargers	66.0

Highest passing average in 2019 (yards per attempt; qualifiers only):

Pla	yer	Team	Yards/Att.	
1.	Ryan Tannehill	Tennessee Titans	9.6	
2.	Matthew Stafford	Detroit Lions	8.6	
3.	Jimmy Garoppolo	San Francisco 49ers	8.4	
4.	Patrick Mahomes	Kansas City Chiefs	8.3	
5.	Dak Prescott	Dallas Cowboys	8.2	
	Jameis Winston	Tampa Bay Buccaneers	8.2	
7.	Kirk Cousins	Minnesota Vikings	8.1	
8.	Russell Wilson	Seattle Seahawks	8.0	
9.	Derek Carr	Oakland Raiders	7.9	
	Drew Brees	New Orleans Saints	7.9	

Highest touchdown percentage in 2019 (qualifiers only):

Pla	yer	Team	TD Pct.
1.	Lamar Jackson	Baltimore Ravens	9.0
2.	Ryan Tannehill	Tennessee Titans	7.7
3.	Drew Brees	New Orleans Saints	7.1
4.	Matthew Stafford	Detroit Lions	6.5
5.	Russell Wilson	Seattle Seahawks	6.0
6.	Kirk Cousins	Minnesota Vikings	5.9
7.	Jimmy Garoppolo	San Francisco 49ers	5.7
8.	Patrick Mahomes	Kansas City Chiefs	5.4
9.	Jameis Winston	Tampa Bay Buccaneers	5.3
	Deshaun Watson	Houston Texans	5.3

GAMES WITH A 130 PASSER RATING

During the 2019 campaign, **Ryan Tannehill** produced a streak of four consecutive games with a passer rating greater than 130. The run included a 133.9 passer rating against the Kansas City Chiefs (Nov. 10), a 155.8 against the Jacksonville Jaguars (Nov. 24), a 131.2 at the Indianapolis Colts (Dec. 1) and a 140.4 at the Oakland Raiders (Dec. 8).

In franchise history, no quarterback prior to Tannehill had ever produced four consecutive starts with a passer rating of 130 or better (minimum 10 attempts per game). **Marcus Mariota** (2016) was the most recent of six Titans/Oilers signal callers to do so for three games before Tannehill.

Most consecutive games in a single season with a 130 passer rating, franchise history (minimum 10 attempts each game):

Pla	yer	Dates	Games	
1.	Ryan Tannehill	Nov. 10–Dec. 8, 2019	4	
2.	Marcus Mariota	Nov. 13–Nov. 27, 2016	3	
	Ryan Fitzpatrick	Nov. 10–Nov. 24, 2013	3	
	Steve McNair	Dec. 2–Dec. 16, 2001	3	
	Warren Moon	Oct. 22–Nov. 5, 1989	3	
	Dan Pastorini	Nov. 11–Nov. 22, 1979	3	
	George Blanda	Dec. 3–Dec. 17, 1961	3	

Tannehill joined **Russell Wilson** (2015) and **John Hadl** (1973) as the only players in NFL history to register four consecutive games with a minimum of 10 pass attempts and a passer rating of at least 130.

Most consecutive games in a single season with a 130 passer rating, NFL history (through 2019; minimum 10 attempts each game):

Player		Team	Dates	Games
1.	Ryan Tannehill	Tennessee	Nov. 10–Dec. 8, 2019	4
	Russell Wilson	Seattle	Nov. 22–Dec. 13, 2015	4
	John Hadl	L.A. Rams	Sept. 16–Oct. 7, 1973	4
4.	(several tied)			3

Tannehill registered a total of six single-game passer ratings of 130 or greater in only 10 starts during the 2019 regular season. He tied Wilson with the most such performances in 2019 and also tied for the most by any NFL starting quarterback in any season since 1960. Green Bay's **Aaron Rodgers** (2011) and Dallas' **Tony Romo** (2014) are the only other quarterbacks to accomplish the feat.

In franchise history, former Oilers quarterback **Chris Chandler** previously had the most season games with a 130-plus passer rating, with four in 1995.

Most starts in a season by a quarterback with a passer rating of 130.0 or greater, 1960–2019:

Player		Season	Team	Games
1.	Ryan Tannehill	2019	Tennessee Titans	6
	Russell Wilson	2019	Seattle Seahawks	6
	Tony Romo	2014	Dallas Cowboys	6
	Aaron Rodgers	2011	Green Bay Packers	6
5.	(seven tied)		-	5

MOST TD PASSES IN A POSTSEASON

During the 2019 playoffs, **Ryan Tannehill** completed at least one touchdown pass in all three of the team's games and totaled five touchdown passes. Tannehill tied **Warren Moon's** 1991 franchise record for the most touchdown passes in a single postseason.

Most touchdown passes in a single postseason, franchise history:

Pla	yer	Season	TD Passes	
1.	Ryan Tannehill	2019	5	
	Warren Moon	1991	5	
3.	Marcus Mariota	2017	4	
	Warren Moon	1992	4	
	Dan Pastorini	1978	4	
6.	Steve McNair	2002	3	
	George Blanda	1960	3	

Page 45

RYAN TANNEHILL'S GAME-WINNING DRIVES

In his NFL career, quarterback **Ryan Tannehill** has led 27 game-winning drives in the fourth quarter or overtime, including the regular season and postseason. That includes 14 total games with the Titans from 2019 to 2023.

Per the Elias Sports Bureau, a game-winning drive is defined as when a quarterback's team scores on an offensive possession to put the team ahead (whether tied or from behind) for good in the fourth quarter or overtime.

Ryan Tannehill's game-winning drives:

	Largest 4th tr Deficit/Tie	Score, Star of Drive	rt Drive Start	Tannehill's Drive Stats (Att-Cmp-Yds, TD, Rushing)	Drive Totals	Drive End	Game-Winning Scoring Play	Final Score
Dolphins Care		OI DIIVE	Start	Stats (Att-Chip-Tus, TD, Rushing)	Totais	Liiu	Game-Winning Scoring Flay	30016
11/25/12 at Sea		21-21	1:32	4-3-51, 0 TD, 1 rush for 15 yds	7-65-1:32	0:00	D. Carpenter 43-yard FG	24-21
9/22/13 vs. Atl	20-23	20-23	4:46	12-9-69, 1 TD, 0 rushes	13-75-4:08	0:38	Tannehill 1-yard pass to D. Sims	27-23
12/8/13 at Pit	24-28	24-28	4:31	3-3-25, 1 TD, 0 rushes	4-80-1:38	2:53	Tannehill 12-yard pass to C. Clay	34-28
12/15/13 vs. NI	17-20	17-20	4:07	8-6-66, 1 TD, 0 rushes	9-60-2:52	1:15	Tannehill 14-yard pass to M. Thigpen	24-20
12/1/14 at NYJ	6-13	13-13	5:42	5-4-43, 0 TD, 0 rushes	9-57-3:45	1:57	C. Sturgis 26-yard FG	16-13
11/15/15 at Phi	13-16	13-16	3:09 (3rd Q)	3-3-62, 1 TD, 0 rushes	7-87-3:14	14:55	Tannehill 4-yard pass to J. Landry	20-19
1/3/16 vs. NE	10-10	10-10	9:50	4-4-77, 1 TD, 0 rushes	6-82-2:52	6:58	Tannehill 2-yard pass to J. Cameron	20-10
9/25/16 vs. Cle	24-24	24-24	9:39 (OT)	1-1-32, 0 TD, 0 rushes	3-44-1:13	8:26	J. Ajayi 11-yard run	30-24
10/23/16 vs. Bu	ıf 14-17	14-17	7:45	1-1-18, 0 TD, 0 rushes	6-64-3:49	3:56	D. Williams 12-yard run	28-25
11/20/16 at LA	R 0-10	7-10	2:11	5-5-53, 1 TD, 0 rushes	7-75-1:35	0:36	Tannehill 9-yard pass to D. Parker	14-10
9/23/18 vs. Oal	x 14-17	14-17	8:06	0-0-0, 0 TD, 1 rush for 18 yds	2-70-0:48	7:18	A. Wilson end around 52-yard pass to J. Grant	28-20
12/2/18 vs. Buf	14-17	14-17	12:00	3-3-25, 1 TD, 0 rushes	6-75-3:18	8:42	Tannehill 13-yard pass to K. Stills	21-17
12/9/18 vs. NE	28-33	28-33	0:07	1-1-69, 1 TD, 0 rushes	1-69-0:07	0:00	K. Drake 69-yard pass play by R. Tannehill	34-33
Titans Career:								
10/20/19 vs. LA	C 10-10	10-10	5:20 (3rd Q)	8-6-76, 1 TD, 1 rush for 2 yds	14-85-7:09	13:11	Tannehill 5-yard pass to T. Sharpe	23-20
10/27/19 vs. TE	3 20-23	20-23	13:49	11-9-85, 1 TD, 0 rushes	12-90-6:54	6:55	Tannehill 8-yard pass to A. Brown	27-23
11/10/19 vs. K0	20-29	27-32	1:21	3-2-43, 1 TD, 1 rush for 18 yds	4-61-0:58	14:37	Tannehill 23-yard pass to A. Humphries	35-32
9/14/20 at Den	13-14	13-14	3:05	7-5-40, 0 TD, 0 rushes	12-83-2:48	0:17	Gostkowski 25-yard FG	16-14
9/20/20 vs. Jax	30-30	30-30	3:29	4-2-10, 0 TD, 0 rushes	8-29-1:53	1:36	Gostkowski 49-yard FG	33-30
9/27/20 at Min	25-30	28-30	3:42	5-4-34, 0 TD, 0 rushes	9-44-1:58	1:44	Gostkowski 55-yard FG	31-30
10/18/20 vs. He	ou 29-36	36-36	10:00 (OT)	2-2-55, 0 TD, 0 rushes	6-82-3:30	6:30	Henry 5-yard run	42-36
11/22/20 at Bal	13-21	24-24	7:58 (OT)	3-3-36, 0 TD, 0 rushes	6-73-2:37	5:21	Henry 29-yard run	30-24
1/3/21 at Hou	31-35	38-38	0:18	1-1-52, 0 TD, 0 rushes	3-56-0:18	0:00	Sloman 37-yard FG	41-38
9/19/21 at Sea	16-30	30-30	7:19 (OT)	0-0-0, 0 TD, 0 rushes	5-21-2:34	4:45	Bullock 36-yard FG	33-30
10/18/21 vs. Bu	ıf 24-31	27-31	8:01	5-5-58, 0 TD, 0 rushes	8-70-4:56	3:05	Henry 13-yard run	34-31
10/31/21 at Ind	21-24	31-31	5:48 (OT)	1-2-13, 0 TD, 0 rushes	4-5-1:45	4:03	Bullock 44-yard FG	34-31
12/23/21 vs. SF	17-17	17-17	2:16	2-2-10, 0 TD, 2 rushes for 22 yds	8-49-2:16	0:04	Bullock 44-yard FG	20-17
9/17/23 vs. LAG	27-24	24-24	9:32 (OT)	2-2-20, 0 TD, 0 rushes	8-38-4:30	5:02	Folk 41-yard FG	27-24

GAME-WINNING DRIVES FROM 2019–2023

Since the time **Ryan Tannehill** joined the Titans in 2019, he has directed 14 total game-winning drives. Only Raiders quarterback **Derek Carr** (14), Vikings quarterback **Kirk Cousins** and Broncos quarterback **Russell Wilson** have more in that time period.

In 2023, Tannehill has been credited with one game-winning drive: against the Los Angeles Chargers (Sept. 17).

Per the Elias Sports Bureau, a game-winning drive is defined as when a quarterback's team scores on an offensive possession to put the team ahead (whether tied or from behind) for good in the fourth quarter or overtime.

Quarterbacks with the most game-winning drives from 2019 to 2023 (regular season):

Play	/er	GW Drives
1.	Derek Carr	18
2.	Kirk Cousins	16
	Russell Wilson	16
4.	Ryan Tannehill	14
	Tom Brady	14
	Justin Herbert	14
	Josh Allen	14
8.	Patrick Mahomes	12
9.	Aaron Rodgers	11
	Ben Roethlisberger	11
	Matthew Stafford	11
	Jared Goff	11

BAUGH, MONTANA & TANNEHILL

During the 2019 season, Titans quarterback **Ryan Tannehill** accomplished a statistical feat only reached previously by a pair of Pro Football Hall of Fame quarterbacks.

Tannehill's season statistics included a 70.3 completion percentage and an average of 9.6 yards per passing attempt.

In the history of the NFL, only two previous qualifying passers have enjoyed a season in which they completed at least 70.0 percent of their passes and averaged at least 9.0 yards per attempt: **Sammy Baugh** and **Joe Montana**.

Montana led the San Francisco 49ers to a Super Bowl XXIV title and won the NFL MVP award following a 1989 season in which he completed 70.2 percent of his passes (271 of 386) and averaged 9.1 yards per attempt (3,521 yards).

Baugh directed the Washington Redskins to the NFL Championship game in 1945, while completing 70.3 percent of his passes (128 of 182) and averaging 9.2 yards per attempt (1,669 yards).

Players in NFL history (through 2019) with a completion rate of at least 70.0 percent and a passing average of at least 9.0 yards per attempt (qualifiers only):

Player	Team	Year	Comp %	Yards/Att	
Ryan Tannehill	Tennessee	2019	70.3	9.6	
Joe Montana	San Francisco	1989	70.2	9.1	
Sammy Baugh	Washington	1945	70.3	9.2	

STATISTICS

#8 • QB WILL LEVIS

6-4, 229, Rookie, Kentucky <u>Click for complete bio</u>

Quarterback **Will Levis** was selected by the Titans in the second round (33rd overall) of the 2023 NFL Draft. He was the fourth quarterback chosen in the draft after the Titans traded up in the second round to select him.

Prior to entering the NFL, Levis spent two seasons at the University of Kentucky after

transferring from Penn State. In four combined college seasons, he appeared in 39 games with 26 starts. He completed 479 of his 738 passes (64.9 percent) for 5,876 yards with 46 touchdowns and 25 interceptions. He also rushed for 742 yards and 17 touchdowns.

At Kentucky, Levis went 17-7 as a starter, tying Terry Wilson for the second-most quarterback wins since 1993. The two-time team captain completed 418 of 636 passes for 5,233 yards with 43 passing touchdowns and 11 rushing scores for the Wildcats. His six 300-yard passing games were the fourth-most in school history.

As a senior in 2022, he started 11 games at quarterback and connected on 185 of 283 passes for 2,406 yards with 19 passing scores, while ranking fourth in the SEC in pass efficiency (151.9). He finished fifth in the SEC with 19 passing scores.

As a junior in 2021, he transferred from Penn State to Kentucky and started in all 13 games, helping to lead UK to 10 wins for the fourth time in school history. He totaled 3,203 yards total offense, becoming the seventh player in school history to reach 3,000 yards of total offense in a season. He was 233-of-353 passing for 2,826 yards and 24 touchdowns, and he also registered 107 rushes for 376 yards and a team-high tying nine rushing touchdowns.

He is a native of Madison, Conn.

2023 Game Notes:

Against Atlanta (10/29), recorded a start in the first game of his NFL career, becoming the 12th rookie starting quarterback in franchise history and the first since Malik Willis at Houston on Oct. 30, 2022. He completed 19 of 29 passes for 238 yards and four touchdowns without throwing an interception. His passer rating of 130.5 was the best in franchise history among qualifying players (minimum 20 attempts) in the first start of a rookie season. He became the fifth player in NFL history with a minimum 20 attempts and a passer rating of 130.0 or better in his first NFL game, joining San Francisco's Nick Mullens (151.9 vs. Oakland on Nov. 1, 2018), Minnesota's Fran Tarkenton (148.6 vs. Chicago on Sept. 17, 1961), Washington's Robert Griffin III (139.9 at New Orleans on Sept. 9, 2012) and St. Louis' Marc Bulger (134.1 vs. Oakland on Oct. 13, 2002). Levis also became the third player to record four touchdown passes in his NFL debut, joining Tarkenton and the Titans' Marcus Mariota. He registered his first NFL touchdown pass in the first quarter on a 47-yard bomb to



DeAndre Hopkins. He added touchdown passes to Hopkins of 16 yards in the second quarter and 61 yards in the third quarter. He also tossed a 33-yard touchdown pass to Nick Westbrook-Ikhine in the fourth quarter to join San Francisco's Brock Purdy (Oct. 8 vs. Dallas) and Miami's Tua Tagovailoa (Sept. 24 vs. Denver) as the NFL's only quarterbacks to date in 2023 to complete a touchdown pass in all four quarters of a game. Levis became the first Titans quarterback to accomplish the feat since at least the beginning of the 2000 season. Levis was the first Titans quarterback with four touchdown passes in a game since Ryan Tannehill at Houston on Jan. 9, 2022. He also rushed for 11 yards on seven attempts, including quarterback sneaks for first downs on each of his first two career rushing attempts. He was named the NFL Rookie of the Week for Week 8.

> At Pittsburgh (11/2), registered his second career start, becoming the 11th rookie in franchise history with two starts at quarterback. Within the franchise's "Titans era" (1999–present), he joined Vince Young (2006), Zach Mettenberger (2014), Marcus Mariota (2015) and Malik Willis (2022) as the only two-game rookie starters at quarterback. On Thursday Night Football, he completed 22 of 39 passes for 262 yards with one interception and had seven completions of 20-plus yards. During a touchdown drive in the second quarter, he delivered a 23-yard pass to Nick Westbrook-Ikhine. In the final minute of the first half, he recorded completions of 24 and 21 yards to Kyle Philips on consecutive plays to help set up a field goal. In the fourth quarter, he completed a 21-yard pass to Chris Moore. Levis directed at least one scoring drive in each of his first seven quarters after entering the starting lineup on Oct. 29 against Atlanta. The streak ended in the fourth quarter at Pittsburgh.

> At Tampa Bay (11/12), became the eighth rookie quarterback in franchise history to start at least three games. He completed 19 of 39 passes for 199 yards with one interception. In the fourth quarter, he found Kyle Philips for gains of 23 and 29 yards. Among eight rookies in franchise history with at least three starts at quarterback, his 699 passing yards through his first three starts ranked third behind only Marcus Mariota's 833 yards (2015) and Zach Mettenberger's 741 yards (2014).

> At Jacksonville (11/19), completed 13 of 17 passes for 158 yards with two touchdowns and no interceptions for a passer rating of 143.8. On the final play of the third quarter, he connected with DeAndre Hopkins on a 43-yard touchdown pass. In the fourth quarter, he tossed a two-yard touchdown pass to Jeffery Simmons. It gave him six touchdown passes through four games.

> Against Carolina (11/26), completed 18 of 28 passes for 185 yards without throwing an interception (83.2 passer rating). In the first quarter, he delivered a 25-yard pass to Chig Okonkwo to set up a touchdown. In the fourth quarter, he found Chris Moore for a 22-yard connection. He also completed a pair of 19-yard strikes to DeAndre Hopkins.

> Against Indianapolis (12/3), completed 16 of 33 passes for 224 yards with one touchdown and no interceptions (80.9 passer rating). He registered his third consecutive game without throwing an interception. In the fourth quarter, he tallied his seventh touchdown pass of the season on a three-yard strike to DeAndre Hopkins. During the first drive of the game, he found Chig Okonkwo for a 39-yard completion to help set up a touchdown. In the second quarter, he tossed a 27-yard pass to Hopkins, leading to a touchdown on the next snap. In the fourth quarter, Levis completed a 28-yard pass to Nick Westbrook-Ikhine during a touchdown drive. After losing a fumble to defensive end Samson Ebukam in the first quarter, he recovered a fumble by Ebukam to give the Titans possession and a first down.

> At Miami (12/11), completed 23 of 38 passes for 327 yards and a touchdown with one interception (86.2 passer rating). He registered the fifth 300-yard passing game by a rookie in franchise history, joining Marcus Mariota (two in 2015), Zach Mettenberger (2014) and Jacky Lee (1960) as the team's only rookies to do so. He became the fourth rookie quarterback in franchise history to start at least seven games, joining Dan Pastorini (eight starts in 1971), Vince Young (13 starts in 2006) and Marcus Mariota (12 starts in 2015). He was the franchise's first rookie starting guarterback to win a primetime game since the 1970 AFL-NFL merger. Tallying seven completions of 20-plus yards, he registered the team's first 300-yard individual passing performance since Ryan Tannehill's 333 passing yards at Green Bay on Nov. 17, 2022. In the second quarter, he led a 14-play, 86yard touchdown drive that included a 22-yard completion to Chris Moore. He also rushed twice for 16 yards on the drive. He tossed a 45-yard pass to DeAndre Hopkins to set up a field goal as time expired in the first half. With less than three minutes remaining in the fourth quarter, he led the team back from a 14-point deficit (27-13), engineering a pair of touchdown drives. He completed a three-yard touchdown pass to DeAndre Hopkins with 2:40 on the clock, immediately followed by a completion to Nick Westbrook-Ikhine for a two-point conversion. On the offense's next drive, he led a 64-

TennesseeTitans.com/Media

yard march for a touchdown that included back-to-back passes of 36 yards to Hopkins and 16 yards to Chig Okonkwo. A Derrick Henry touchdown run and subsequent extra point gave Levis the first game-winning drive of his career. Levis became the first NFL rookie quarterback to pass for 300 or more yards on Monday Night Football. Previously, the most passing yards in a Monday night game by a rookie were 291 by Chicago's Justin Fields at Pittsburgh on Nov. 8, 2021.

Levis' 2023/Career Regular Season Passing Statistics:

Year	G	GS	Att	Cmp	Pct	Yds	TD	Int	Lg	Sack	Rate
2023	7	7	223	130	58.3	1,593	8	3	61t	20	86.8

Levis' Regular Season Single-Game Highs:

Attempts - 39 (Twice, last at Tampa Bay, 11/12/23) Completions - 23 at Miami (12/11/23) Passing Yards - 327 at Miami (12/11/23) Touchdown Passes - 4 vs. Atlanta (10/29/23) Long Completion - 61t vs. Atlanta (10/29/23) Completion Percentage - 65.5 vs. Atlanta (10/29/23)

Levis' College Passing Statistics:

Year	Team	G	GŠ	Att	Cmp	Pct	Yds	Yd/Att	TD	INT	Lg
2019	Penn St	7	1	47	28	59.6	223	4.74	2	2	44t
2020	Penn St	8	1	55	33	60.0	421	7.65	1	0	74
2021	Kentucky	13	13	353	233	66.0	2,826	8.01	24	13	79
2022	Kentucky	11	11	283	185	65.4	2,406	8.50	19	10	70t
Colle	ge Totals	39	26	738	479	64.9	5,876	7.96	46	25	79

MORE TITANS QUARTERBACKS

7 - QB MALIK WILLIS

6-1, 219, 2nd Year, LibertyMalik Willis was selected by the Titans in the third

round (86th overall) of the 2022 NFL Draft.



➢ In 2022, he appeared in eight games with three starts as a rookie. He completed 31 of 61 passes for 276 yards with three interceptions and also rushed for 123 yards and a touchdown.

He was the third quarterback drafted in 2022 after

the Titans traded up four spots in the third round to select him.

> Willis spent three total years at Liberty, including a 2019 redshirt campaign, after transferring from Auburn. In four total seasons, he registered 38 games played with 23 starts, completing 388 of 618 passes for 5,186 yards and 48 touchdowns with 18 interceptions. He also rushed for 2,131 yards and 29 touchdowns on 366 career rushing attempts.

> During his two seasons as Liberty's starting signal caller, he directed the Flames to a 17-6 record in 23 starts, including two bowl victories. During those two seasons he led the FBS with 74 total passing (47) and rushing (27) touchdowns.

> In his final season at Liberty in 2021, Willis led the Flames to an 8-5 record and a bowl win. He completed 207 of 339 passes for 2,857 yards and 27 touchdowns to go along with 197 rushing attempts for 878 yards and 13 touchdowns.

> Willis was named the 2021 Bobby Bowden Trophy winner. The award is presented annually to "a college football player who epitomizes a student-athlete of faith and conducts himself as an exemplary model in the classroom, on the field, on the campus and in the community."

> As a junior in 2020, he started all 10 games in which he played in his first season as Liberty's quarterback after sitting out 2019 due to transfer rules. He won each of his first seven career starts and completed 170 of 265 passes for 2,260 yards, 20 touchdowns and six interceptions during the season. He added 141 rushing attempts for 944 yards and 14 touchdowns, leading all FBS quarterbacks in rushing yards and touchdowns.

He is a native of Atlanta, Ga.

2023 Game Notes:

> Against Baltimore (10/15), entered the game with 12:49 on the clock in the fourth quarter and completed four of his five passes for 74 yards, including a 48-yard completion to Tyjae Spears. He added 17 rushing yards on three attempts.

> Against Atlanta (10/29), rushed for four yards on two attempts.



TITANS RUNNING BACKS

No.	Name	Ht	Wt	Ехр	College
36	Chestnut, Julius (IR)	5-11	228	2	Sacred Heart
25	Haskins, Hassan (IR)	6-2	228	2	Michigan
22	Henry, Derrick	6-3	247	8	Alabama
32	Spears, Tyjae	5-11	195	R	Tulane
20	Ward, Jonathan	6-0	202	4	Central Michigan

#22 • RB DERRICK HENRY

6-3, 247, 8th Year, Alabama Click for complete bio

Running back **Derrick Henry** is in his eighth NFL season in 2023. He was selected by the Titans with the 45th overall pick in the second round of the 2016 NFL Draft.



From the time he entered the NFL in 2016 through 2022, Henry rushed for 8,335 yards and 78 yards on 1,750 attempts. No NFL player rushed for more yards or touchdowns than he did during that timespan.

Henry's 78 career rushing touchdowns and 81 total touchdowns (three receiving) at the conclusion of the 2022 campaign were the most in

franchise history. He also finished the season third in career rushing yards behind only **Eddie George** (10,009) and **Earl Campbell** (8,574). Henry tallied 34 100-yard rushing games from 2016 to 2022 (regular

season), which ranks fourth in team annals behind Campbell (39), George (36) and **Chris Johnson** (35). Additionally, Henry has authored three career postseason performances with 100-plus rushing yards. Henry's six career 200-yard rushing games are tied with **O.J. Simpson** and **Adrian Peterson** for the most in NFL history, and his six career games with at least 200 rushing yards and at least two rushing touchdowns are the most.

Henry was named to his third Pro Bowl in 2022 after finishing the season with 1,538 yards and 13 touchdowns on 349 rushing attempts (4.4 avg.). He finished second in the NFL in rushing yards behind Las Vegas Raiders tailback **Josh Jacobs** (1,653). His yardage total was the third-best of his career and ranked sixth in franchise history. With a career-high 398 receiving yards, his 1,936 scrimmage yards ranked fifth in franchise history and was the second-best number of his career (2,141 in 2020). His nine 100-yard rushing games ranked fifth in franchise history.

In 2021, Henry's season was affected by a foot injury that caused him to be placed on injured reserve for the final nine games of the regular season. Prior to the injury, he was leading the NFL with 937 rushing yards and 10 rushing touchdowns, numbers that still ranked ninth and tied for sixth, respectively, at the conclusion of the regular season. He returned to start in the team's divisional playoff contest and rushed for 62 yards and one score.

Henry was honored in 2021 with his first career nomination for the NFL's Walter Payton Man of the Year Award.

In 2020, Henry was named the Associated Press NFL Offensive Player of the Year after an historic campaign in which he totaled 378 rushing attempts for 2,027 yards and 17 touchdowns. His rushing yardage total established a new franchise record and led the NFL. As the eighth player in NFL annals to hit the 2,000-yard mark, his 2,027 yards finished fifth on the all-time single-season rushing charts. He was recognized with his second consecutive Pro Bowl, named first-team Associated Press All-Pro, and won the FedEx Ground Player of the Year Award for the second consecutive year.

Henry was a first-time team captain in 2020. He started all 16 regular season games for the first time and became the first player since Tomlinson (2006-07) to lead the NFL in rushing yards in consecutive years. He was the first player in more than 50 years to lead the league in rushing yards, attempts and rushing touchdowns in consecutive seasons and the fifth player ever to do so. The most recent prior to him was Cleveland's **Leroy Kelly** from 1967 to 1968.

Henry's 17 rushing touchdowns in 2020 set a career high and finished

as the second-best total in franchise history behind Campbell's 19 rushing touchdowns in 1979.

In 2019, Henry was named to his first Pro Bowl and added secondteam Associated Press All-Pro honors after leading the NFL in rushing. In 15 games, he totaled 1,540 yards on 303 carries (5.1 avg.), joining **Billy Cannon** (AFL, 1961), Campbell (1978-80) and Johnson (2009) as the only running backs in franchise history to lead their respective leagues in rushing. At the time, Henry's single-season total ranked fourth in franchise annals behind Johnson's 2009 total (2,006) and Campbell's 1979 (1,697) and 1980 (1,934) performances.

With 16 rushing touchdowns in 2019, Henry tied for the NFL lead (**Aaron Jones**). Adding his two receiving touchdowns, his 18 total touchdowns were third in the NFL and tied for second in franchise annals (19 by Campbell in 1979; 18 by **Bill Groman** in 1961).

Henry's performance late in the 2019 season was instrumental in the team's run to the AFC championship game. Over the final six games of the regular season plus three playoff appearances, Henry registered seven 100-yard games. During a three-game stretch (Dec. 29 at Houston, Jan. 4 at New England and Jan. 11 at Baltimore), he became the first player in NFL history to rush for at least 180 yards in three consecutive regular season and/or postseason games.

Henry authored his first career 1,000-yard season in 2018 and the 28th 1,000-yard rushing season in franchise history, totaling 1,059 yards and 12 touchdowns on 215 carries—all then-career highs.

His 2018 rushing yardage ranked second in the AFC to **Joe Mixon's** 1,168 yards, and he finished seventh in the NFL. Henry's 12 rushing touchdowns tied **James Connor** for third place in the NFL behind **Todd Gurley** (17) and **Alvin Kamara** (14).

Henry was named AFC Offensive Player of the Month for December 2018. His 625 rushing yards in the month were the most by any NFL player in any month during the season.

Against the Jacksonville Jaguars on Dec. 6, 2018, Henry recorded one of the greatest single games in franchise history in front of a national primetime television audience. He broke Johnson's single-game franchise record (228) with 238 rushing yards, including a 99-yard touchdown run one of his four touchdowns in the contest. He joined **Tony Dorsett** as the only two players in NFL history to rush for a 99-yard score.

In 2017, Henry shared time in the Titans backfield with **DeMarco Murray**. Henry led the team with 744 rushing yards on 176 carries, and he added 11 receptions for 136 yards and a touchdown. His five rushing touchdowns tied for second on the club.

As a rookie in 2016, Henry played in 15 games with one start, splitting reps in the backfield with Murray. He carried the ball 110 times for 490 yards and five touchdowns and added 137 yards on 13 receptions. Henry became the third rookie for the franchise in the "Titans era" to score at least five touchdowns in a season, joining **Vince Young** (seven rushing touchdowns in 2006) and Johnson (nine rushing and one receiving in 2008).

The Heisman Trophy winner played three seasons (2013–2015) at the University of Alabama, where he set numerous school and SEC records while helping his team win a National Championship in 2015. He played in 39



games and totaled 602 carries for 3,591 yards and 42 rushing touchdowns and added 285 yards on 17 career receptions with three receiving scores. During Alabama's victory over Clemson in the 2016 College Football Playoff National Championship, he broke **Shaun Alexander's** record for most career rushing yards in Alabama history.

In his final collegiate season, Henry rushed for an Alabama and Southeastern Conference record 2,219 yards, which led the nation and ranked fifth in FBS history. He recorded 100-yard rushing games 10 times and had four 200-yard games during the season. His 28 rushing touchdowns were a national best and an SEC record, snapping **Tim Tebow** and **Tre Mason's** old mark of 23. In addition to the Heisman, he also won the Doak Walker Award, Walter Camp Award and Maxwell Award, among a multitude of other honors.

Henry is a native of Yulee, Fla.

2023 Game Notes:

> At New Orleans (9/10), led the team with 119 scrimmage yards, including 63 rushing yards on 15 carries and 56 receiving yards on a pair of catches. He registered his 43rd career game with at least 100 scrimmage yards. His 18-yard run in the first quarter helped set up a Titans field goal. In the second quarter, he took a screen pass 46 yards to record the fifthlongest reception of his career.

> Against the Los Angeles Chargers (9/17), led the team with 95 scrimmage yards, including a team-high 80 rushing yards on 25 attempts and three receptions for 15 yards. It was the 36th regular-season game of his career with a minimum of 80 rushing yards and a rushing touchdown. He scored his first touchdown of the season and the 79th rushing touchdown of his career on a one-yard plunge in the second quarter.

> At Cleveland (9/24), rushed for 20 yards on 11 attempts.

Against Cincinnati (10/1), totaled 122 rushing yards and one touchdown on 22 carries (5.5 avg.) and added one reception for 11 yards. He also completed a two-yard touchdown pass. Early in the third quarter, he moved past Earl Campbell (8,574 rushing yards with the franchise) for second place on the franchise's all-time rushing list behind only Eddie George (10,009). In the second quarter, he rushed for a 29-yard touchdown to give him a franchise-best 80 career rushing touchdowns. He became the seventh NFL player in the Super Bowl era (1966-present) to reach 8,000 rushing yards and 80 rushing touchdowns within his first eight seasons, joining Eric Dickerson, Barry Sanders, Emmitt Smith, Shaun Alexander, LaDainian Tomlinson and Adrian Peterson. Henry took a shotgun snap and completed a two-yard touchdown pass to tight end Josh Whyle with 10 seconds remaining in the first half. It was Henry's third career touchdown pass in the regular season in addition to one in the postseason. He became the sixth running back in NFL history to rush for at least one touchdown and pass for at least one touchdown in multiple games during his career (at Green Bay on Nov. 17, 2022), joining Tomlinson (five games), Chuck Muncie (three), Walter Payton (three), Jerome Bettis (two) and Clinton Portis (two). His 38th career 100-yard rushing game, including regular season (35) and playoffs (three), tied Eddie George (38 total) for the second-most such games in franchise history, trailing only Earl Campbell (40). His 35th 100-yard rushing performance in the regular season tied Chris Johnson's mark for the thirdmost in franchise history, behind only Campbell (39) and George (36).

➤ At Indianapolis (10/8), led the offense with 43 rushing yards on 13 carries and added three receptions for 19 yards. In the first half, he moved into second place in franchise history in career scrimmage yards, surpassing Chris Johnson's career total (9,968). Henry finished the game with 10,008 career scrimmage yards, second only to Eddie George (12,153) in franchise annals.

> Against Baltimore (10/15), led the team with 97 yards on 12 rushing attempts, including a touchdown. He added 16 yards on a pair of receptions to account for 113 scrimmage yards. In the third quarter, he took a shotgun snap and raced 64 yards to set up a field goal. It was his ninth career rushing attempt of 60-plus yards, the highest total in the NFL since 2016. He also scored on a 15-yard run in the third quarter. His 81st career rushing touchdown matched Ottis Anderson and Frank Gore for the 19th-highest total in NFL history.

> Against Atlanta (10/29), led the team with 101 rushing yards on 22 carries (4.6 avg.) and added four receptions for 21 yards. He registered his 39th total 100-yard rushing game, including regular season (36) and playoffs (three). He surpassed Eddie George (38 total) for the second-most such games in franchise history, trailing only Earl Campbell (40). His 36th such regular-season game eclipsed Chris Johnson's mark (35) and tied George (36) for the second-most in franchise history, behind only Campbell (39). He logged his fourth game of 2023 (46th career game) with at least 100 scrimmage yards.

> At Pittsburgh (11/2), led the team with 75 rushing yards and one

Page 49

touchdown on 17 carries. He added three receptions for 27 yards to give him 102 total scrimmage yards. In the second quarter, he scored on a twoyard run for his 82nd career rushing touchdown, tying Corey Dillon for the 18th highest total in NFL history. He tallied his third consecutive game with 100 or more scrimmage yards and his 47th career game (regular season) with 100-plus scrimmage yards. In doing so, he surpassed Chris Johnson (46) for the second-most 100-yard scrimmage games in franchise history behind only Eddie George (54). He caught a screen pass for a 23-yard gain in the third quarter.

> At Tampa Bay (11/12), led the team with 24 rushing yards on 11 attempts.

> At Jacksonville (11/19), tied for the team lead with 38 rushing yards on 10 attempts. He added one reception for six yards. In the fourth quarter, he helped set up a Titans touchdown with a 16-yard rushing attempt.

> Against Carolina (11/26), led the team with 76 yards and two touchdowns on 18 attempts. He reached the end zone on a one-yard rushing attempt in the first guarter and scored his second touchdown of the game and his sixth rushing touchdown of the season on a 10-yard run in the second quarter. With his 83rd and 84th career rushing touchdowns, he surpassed Corey Dillon (82) and Jim Taylor (83) for the 17th highest total in NFL history. In the first quarter, he moved past the 9,000-yard career rushing mark to become the 38th player in NFL history to reach the plateau. He also became the eighth player in NFL history to reach 9,000 rushing yards and 80 rushing touchdowns before celebrating his 30th birthday, joining Adrian Peterson, Barry Sanders, Emmitt Smith, Jim Brown, LaDainian Tomlinson, Eric Dickerson and Marshall Faulk. It was his 21st career game with at least two rushing touchdowns, equaling Barry Sanders and Marshall Faulk for the 11th-highest total by a player since the 1970 NFL-AFL merger. He joined Marshall Faulk, LaDainian Tomlinson, Eddie George and Ricky Watters as the only NFL players in the Super Bowl era (since 1966) with at least five rushing touchdowns in each of their first eight career seasons.

Against Indianapolis (12/3), led the team with 102 rushing yards and two touchdowns on 21 attempts (4.9 avg.). He added one reception for 18 yards to give him 120 scrimmage yards in the contest. He exited the game in the fourth quarter with an injury. It was his 40th total 100-yard rushing game, including regular season (37) and playoffs (three), which tied Earl Campbell (40) for the most such games in franchise history. His 37th 100yard rushing performance in the regular season surpassed Eddie George (36) for the second-most in franchise history, behind only Campbell (39). Henry went over the 1,000-yard scrimmage mark for the sixth consecutive season, logging his sixth game of 2023 with 100 or more scrimmage yards and his 48th career game (regular season) with 100-plus scrimmage yards. In franchise history, only Eddie George (54) has more. He scored on a 22yard carry in the first quarter and a five-yard carry in the second quarter, marking the fifth time in his career he rushed for multiple touchdowns in the first half of a game. It was the second consecutive week in which he rushed for two touchdowns. With his 85th and 86th career rushing touchdowns, he moved past Marshawn Lynch (85) and tied Priest Holmes (86) for 15th place the NFL's all-time list for career rushing touchdowns. His 86 career rushing touchdowns put him in a tie with Eric Dickerson (86) and Adrian Peterson (86) for the fifth-most by a player in his first eight career seasons in NFL history, behind only LaDainian Tomlinson (126), Emmitt Smith (112), Jim Brown (89) and Shaun Alexander (100). Henry also became the sixth player in NFL annals with at least eight rushing touchdowns in six consecutive seasons, joining LaDainian Tomlinson (nine seasons), Jim Brown (seven), Emmitt Smith (seven), Adrian Peterson (seven) and Melvin Gordon (six).

At Miami (12/11), rushed for 34 yards and two touchdowns on 17 carries and added one reception for 17 yards. In the second quarter, he crossed the goal line on a one-yard run, and later he helped the Titans win the game with a three-yard rushing touchdown with 1:49 remaining in the fourth quarter. The touchdown tied the game, and the extra point provided the winning margin in the 28-27 finish. With his 87th and 88th career rushing touchdowns, he surpassed Priest Holmes (86) for 15th place in NFL history. Eric Dickerson (90) and Curtis Martin (90) are the next two players directly in front of Henry on the all-time list, tied for 13th place. With two rushing touchdowns in three consecutive games, he matched the best streak of his career (Sept. 27-Oct. 18, 2020). Henry, Earl Campbell (1980) and Chris Johnson (2009) are the franchise's only players to do so, and Henry is the only one from the group to accomplish the feat twice. With his ninth and 10th rushing touchdowns of the season, he became the third player in NFL history to record 10 or more rushing touchdowns in six consecutive seasons, joining LaDainian Tomlinson (nine seasons) and Adrian Peterson (seven). He also joined Tomlinson (eight seasons from 2001-08) and Peterson (seven seasons from 2007-13) as the only players in NFL annals with 1,000 scrimmage yards and 10 rushing touchdowns in six consecutive seasons.

Henry	Henry's Career Regular Season Statistics:											
Year	GP	GS	Att	Yds	Avg	Lg	TD	Rec	Yds	Avg	Lg	TD
2016	15	2	110	490	4.5	22	5	13	137	10.5	29	0
2017	16	2	176	744	4.2	75t	5	11	136	12.4	66t	1
2018	16	12	215	1,059	4.9	99t	12	15	99	6.6	21	0
2019	15	15	303	1,540	5.1	74t	16	18	206	11.4	75t	2
2020	16	16	378	2,027	5.4	94t	17	19	114	6.0	53	0
2021	8	8	219	937	4.3	76t	10	18	154	8.6	16	0
2022	16	16	349	1,538	4.4	56	13	33	398	12.1	69	0
2023	13	13	214	875	4.1	63	10	23	202	8.8	46	0
Totals	115	84	1,964	9,210	4.7	99t	88	150	1,446	9.6	75t	3

Henry's Career Postseason Statistics:

Year	GP	GS	Att	Yds	Avg	Lg	TD	Rec	Yds	Avg	Lg	TD
2017	2	2	35	184	5.3	35t	1	5	56	11.2	29	0
2019	3	3	83	446	5.4	66	2	5	21	4.2	22	0
2020	1	1	18	40	2.2	8	0	3	11	3.7	7	0
2021	1	1	20	62	3.1	9	1	0	0	-	-	0
Totals	7	7	156	732	4.7	66	4	13	88	6.8	29	0

Henry's Regular Season Single-Game Highs:

Rushing Attempts - 35 at Seattle (9/19/21) Rushing Yards - 250 at Houston (1/3/21) Long Rush - 99t vs. Jacksonville (12/6/18) Rushing Touchdowns - 4 vs. Jacksonville (12/6/18) Receptions - 6 at Seattle (9/19/21) Receiving Yards - 79 vs. Cincinnati (11/27/22)

Long Reception - 75t at Cleveland (9/8/19)

Receiving Touchdowns - 1 (Three times, last at Carolina, 11/3/19)

Henry's Playoff Single-Game Highs:

Rushing Attempts - 34 at New England (1/4/20) Rushing Yards - 195 at Baltimore (1/11/20) Long Rush - 66 at Baltimore (1/11/20) Rushing Touchdowns - 1 (Four times, last vs. Cincinnati, 1/22/22) Receptions - 3 (Twice, last vs. Baltimore, 1/10/21) Receiving Yards - 35 at Kansas City (1/6/18) Long Reception - 29 at Kansas City (1/6/18) Receiving Touchdowns - (none)

FRANCHISE ALL-TIME LEADERS

On Oct. 1, 2023, **Derrick Henry** passed **Earl Campbell** (8,574) for second place on the franchise's all-time rushing list. He trails only **Eddie George** (10,009) in franchise annals. On Dec. 11, 2022, Henry passed **Chris Johnson** (7,965 career rushing yards) for third place on the list.

Franchise all-time rushing leaders:

Play	/er	Seasons	Rushing Yards
1.	Eddie George	1996–2003	10,009
2.	Derrick Henry	2016-2023	9,210
3.	Earl Campbell	1978–1984	8,574
4.	Chris Johnson	2008–2013	7,965
5.	Lorenzo White	1988–1994	4,079
6.	Hoyle Granger	1966-1970,1972	3,514
7.	Steve McNair (QB)	1995–2005	3,439
8.	Mike Rozier	1985–1990	3,426
9.	Charles Tolar	1960–1966	3,277
10.	Ronnie Coleman	1974–1981	2,769

On Nov. 6, 2022, Henry moved into first place in franchise history for career rushing touchdowns. With his 74th rushing touchdown, he passed Campbell (73 career rushing touchdowns) for the franchise lead.

STATISTICS

Most career rushing touchdowns in franchise history:

Pla	yer	Seasons	Rushing TDs
1.	Derrick Henry	2016-2023	88
2.	Earl Campbell	1978–1984	73
3.	Eddie George	1996–2003	64
4.	Chris Johnson	2008-2013	50
5.	Steve McNair	1995–2005	36
6.	Lorenzo White	1988–1994	29
7.	Mike Rozier	1985–1990	27
8.	LenDale White	2006-2009	24
9.	(three tied)		21

On Oct. 30, 2022, Henry scored two touchdowns at Houston to establish the franchise's all-time career touchdown record. His 75th career touchdown broke George's mark of 74 (64 rushing, 10 receiving), followed Campbell (73 rushing) with 73.

Most total touchdowns in franchise history:

Play	/er	Seasons	Rush TDs	Rec TDs	Ret TDs	Total TDs
1.	Derrick Henry	2016-2023	88	3	0	91
2.	Eddie George	1996–2003	64	10	0	74
3.	Earl Campbell	1978–1984	73	0	0	73
4.	Chris Johnson	2008–2013	50	8	0	58
5.	Charlie Hennigan	1960–1966	0	51	0	51
6.	Ken Burrough	1971–1981	1	47	0	48
	Ernest Givins	1986–1994	1	46	1	48
8.	Drew Hill	1985–1991	0	47	0	47
	Haywood Jeffires	1987–1995	0	47	0	47
10.	Derrick Mason	1997–2004	0	37	3	40

On Oct. 8, 2023, Henry surpassed Johnson (9,968 scrimmage yards) for second place on the franchise's all-time scrimmage yards list. Only George (12,153) has more than Henry.

Most career scrimmage yards in franchise history:

Play	/er	Seasons	Rushing Yards	Receiving Yards	Scrimmage Yards
1.	Eddie George	1996–2003	10,009	2,144	12,153
2.	Derrick Henry	2016-2023	9,210	1,446	10,656
3.	Chris Johnson	2008–2013	7,965	2,003	9,968
4.	Earl Campbell	1978–1984	8,574	718	9,292
5.	Ernest Givins	1986–1994	345	7,935	8,280
6.	Drew Hill	1985–1991	1	7,477	7,478
7.	Ken Burrough	1971–1981	59	6,906	6,965
8.	Charlie Hennigan	1960–1966	0	6,823	6,823
9.	Haywood Jeffires	1987–1995	0	6,119	6,119
10.	Derrick Mason	1997–2004	2	6,114	6,116

2023 RUSHING LEADERS

Titans running back **Derrick Henry** once again ranks among the top rushers in the NFL. Prior to 2023, he had five consecutive top-10 finishes on the rushing yardage list (2018–2022), including three top-three finishes (first in 2019 and 2020; second in 2022).

NFL rushing yardage leaders in 2023:

Play	/er	Team	Rushing Yards		
1.	Christian McCaffrey	San Francisco 49ers	1,177		
2.	Raheem Mostert	Miami Dolphins	924		
3.	Derrick Henry	Tennessee Titans	875		
4.	D'Andre Swift	Philadelphia Eagles	822		
5.	Travis Etienne	Jacksonville Jaguars	806		
6.	Josh Jacobs	Las Vegas Raiders	805		
7.	Kyren Williams	Los Angeles Rams	801		
8.	Tony Pollard	Dallas Cowboys	796		
9.	Bijan Robinson	Atlanta Falcons	790		
10.	James Cook	Buffalo Bills	789		



NFL LEADERS SINCE HENRY'S ROOKIE YEAR

Since he entered the NFL as a second-round draft pick in 2016, **Derrick Henry** leads the NFL in rushing yards. Henry has accomplished the feat despite not being the Titans' regular starter until 2018.

NFL rushing yards leaders since 2016:

Player		Rushing Yards	
1.	Derrick Henry	9,210	
2.	Ezekiel Elliott	8,759	
3.	Nick Chubb	6,511	
4.	Dalvin Cook	6,203	
5.	Joe Mixon	6,146	
6.	Christian McCaffrey	5,903	
7.	Melvin Gordon	5,874	
8.	Alvin Kamara	5,699	
9.	Josh Jacobs	5,545	
10.	Aaron Jones	5,529	

Henry leads the NFL in rushing touchdowns since entering the league. From 2016 to 2022, his 78 rushing touchdowns were 10 more than the nextclosest rusher on the list, **Ezekiel Elliott** (68).

NFL rushing touchdown leaders since 2016:

Pla	yer	Rushing TDs	
1.	Derrick Henry	88	
2.	Ezekiel Elliott	70	
3.	Todd Gurley	57	
4.	Melvin Gordon	55	
5.	Alvin Kamara	54	
6.	Latavius Murray	50	
	Christian McCaffrey	50	
8.	Josh Allen	48	
	Nick Chubb	48	
	James Conner	48	

2022 RUSHING LEADERS

Titans running back **Derrick Henry** ranked second in the NFL in rushing in 2022 with 1,538 yards. He trailed only Raiders running back **Josh Jacobs** (1,653).

NFL rushing yardage leaders in 2022:

Play	yer	Team	Rushing Yards
1.	Josh Jacobs	Las Vegas Raiders	1,653
2.	Derrick Henry	Tennessee Titans	1,538
3.	Nick Chubb	Cleveland Browns	1,525
4.	Saquon Barkley	New York Giants	1,312
5.	Miles Sanders	Philadelphia Eagles	1,269
6.	Dalvin Cook	Minnesota Vikings	1,173
7.	Justin Fields	Chicago Bears	1,143
8.	Christian McCaffrey	San Francisco 49ers	s 1,139
9.	Travis Etienne	Jacksonville Jaguars	s 1,125
10.	Aaron Jones	Green Bay Packers	1,121

1,000 SCRIMMAGE YARDS/10 RUSHING TDs

In 2023, Titans running back **Derrick Henry** has become the organization's third player to reach the 1,000-yard scrimmage mark in six consecutive seasons, joining **Eddie George** (eight consecutive seasons) and **Chris Johnson** (six).

Henry has also secured his sixth consecutive campaign with at least 10 rushing touchdowns. In NFL history, only Henry, **LaDainian Tomlinson** (nine consecutive seasons) and **Adrian Peterson** (seven) have done so.

Furthermore, Henry joined Tomlinson (eight) and Peterson (seven) as the NFL's only players to reach both the 1,000-yard scrimmage mark and 10 rushing touchdowns in six consecutive seasons. The only additional player to reach five such consecutive seasons is **Shaun Alexander**.

Players who have accumulated at least 1,000 scrimmage yards and 10 rushing touchdowns for five consecutive seasons:

Play	yer	Team	Seasons	Total
1.	LaDainian Tomlinson	San Diego Chargers	2001–2008	8
2.	Adrian Peterson	Minnesota Vikings	2007–2013	7
3.	Derrick Henry	Tennessee Titans	2018-20223	6
4.	Shaun Alexander	Seattle Seahawks	2001–2005	5

1,000 RUSH YARDS/12 TOUCHDOWNS

From 2018 to 2022, **Derrick Henry** reached the 1,000-yard and 12-touchdown rushing marks in four out of five seasons, including rushing for 1,538 yards and 13 scores in 2022. He became the eighth player in NFL history to tally four or more seasons in which he rushed for at least 1,000 rushing yards and 12 touchdowns. He joined **Emmitt Smith** (six), **LaDainian Tomlinson** (six), **Shaun Alexander** (five), **Adrian Peterson** (four), **Eric Dickerson** (four), **Earl Campbell** (four) and **Jim Brown** (four).

Most seasons in NFL history with 1,000 rushing yards and 12 rushing touchdowns:

Pla	yer	Seasons	
1.	LaDainian Tomlinson	6	
	Emmitt Smith	6	
3.	Shaun Alexander	5	
4.	Derrick Henry	4	
	Adrian Peterson	4	
	Eric Dickerson	4	
	Earl Campbell	4	
	Jim Brown	4	

From 2018 to 2020, Henry accomplished the feat in three consecutive seasons. He became the first NFL player since Tomlinson (2002-07) and the ninth player in NFL history to record at least three consecutive seasons in which he rushed for at least 1,000 yards and 12 touchdowns. His streak was broken in 2021 with 937 yards and 10 rushing touchdowns when he was placed on injured reserve after eight games.

Players in NFL history with 1,000 rushing yards and 12 rushing touchdowns in three consecutive seasons:

Player	Team	Seasons	Total	
Derrick Henry	Tennessee	2018-2020	3	
LaDainian Tomlinson	San Diego	2002-2007	6	
Rudi Johnson	Cincinnati	2004-2006	3	
Shaun Alexander	Seattle	2001-2005	5	
Terrell Davis	Denver	1996–1998	3	
Emmitt Smith	Dallas	1994–1996	3	
Barry Sanders	Detroit	1989–1991	3	
Eric Dickerson	L.A. Rams	1983–1985	3	
Earl Campbell	Houston	1978–1980	3	

HENRY'S CAREER 100-YARD RUSHING GAMES

Date	Opp	W/L	No.	Yds.	Avg.	Lg	TD
1/3/21	at Houston	W	34	250	7.4	52t	2
12/6/18	Jacksonville	W	17	238	14.0	99t	4
10/30/22	at Houston	W	32	219	6.8	41	2
12/13/20	at Jacksonville	W	26	215	8.3	47	2
10/18/20	Houston	W	22	212	9.6	94t	2
12/29/19	at Houston	W	32	211	6.6	53t	3
1/11/20	at Baltimore*	W	30	195	6.5	66	0
11/10/19	Kansas City	W	23	188	8.2	68t	2
9/19/21	at Seattle	W	35	182	5.2	60t	3
1/4/20	at New England	* W	34	182	5.4	29	1
11/29/20	at Indianapolis	W	27	178	6.6	31	3
12/16/18	at N.Y. Giants	W	33	170	5.2	22	2
11/24/19	Jacksonville	W	19	159	8.4	74t	2
10/3/21	at N.Y. Jets	L	33	157	4.8	22	
1/6/18	at Kansas City*	W	23	156	6.8	35t	1
12/1/19	at Indianapolis	W	26	149	5.7	34	1
12/20/20	Detroit	W	24	147	6.1	33	
10/18/21	Buffalo	W	20	143	7.2	76t	3
11/22/20	at Baltimore	W	28	133	4.8	29t	1
10/16/17	Indianapolis	W	19	131	6.9	72t	1
10/10/21	at Jacksonville	W	29	130	4.5	15	3
10/23/22	Indianapolis	W	30	128	4.3	23	0
12/24/22	Houston	L	23	126	5.5	48t	
10/1/23	Cincinnati	W	22	122	5.5	29t	1
12/11/22	Jacksonville	L	17	121	7.1	50	1
9/27/20	at Minnesota	W	26	119	4.6	16	2
9/14/20	at Denver	W	31	116	3.7	13	0
11/6/22	at Kansas City	L	17	115	6.8	56	2
10/2/22	at Indianapolis	W	22	114	5.2	19t	1
9/26/21	Indianapolis	W	28	113	4.0	19	0
11/1/20	at Cincinnati	E.	18	112	6.2	21	1
1/7/23	at Jacksonville	L	30	109	3.6	14	0
12/3/17	Houston	w	11	109	9.9	75t	1
12/18/22	at L.A. Chargers	L	21	104	5.0	13	1
11/12/20	Indianapolis	Ē	19	103	5.4	20	0
12/8/19	at Oakland	w	18	103	5.7	24	2
12/3/23	Indianapolis	1	21	102	4.9	22t	2
10/9/22	at Washington	W	28	102	3.6	15	2
10/29/23	Atlanta	W	22	101	4.6	14	0
9/29/19	at Atlanta	W	27	100	3.7	16	0
5125113			- 21	100	- 3.1	- 10	- 0
* Playoffs							

* Playoffs

RUSHING TDs IN FIRST 7 SEASONS

Derrick Henry's 13 rushing touchdowns in 2022 gave him 78 total rushing touchdowns in the first seven seasons of his career. In NFL history, only six players reached the end zone more times in their first seven seasons than Henry: **LaDainian Tomlinson** (115), **Emmitt Smith** (108), **Shaun Alexander** (96), **Adrian Peterson** (86), **Jim Brown** (82) and **Eric Dickerson** (82).

Most rushing touchdowns in a player's first seven NFL seasons:

			Rushing
Player		Team(s)	ouchdowns
1.	LaDainian Tomlinson	San Diego Chargers	115
2.	Emmitt Smith	Dallas Cowboys	108
3.	Shaun Alexander	Seattle Seahawks	96
4.	Adrian Peterson	Minnesota Vikings	86
5.	Jim Brown	Cleveland Browns	82
	Eric Dickerson	Indianapolis Colts/L.A. Rams	82
7.	Derrick Henry	Tennessee Titans	78
8.	Earl Campbell	Houston Oilers/New Orleans Sair	nts 73
	Barry Sanders	Detroit Lions	73
	Jim Taylor	Green Bay Packers	73

TEAM NOTES



65+ YARD SCRIMMAGE TOUCHDOWNS

Since the beginning of the 2017 campaign, **Derrick Henry** has scored nine total touchdowns—seven rushing and two receiving—that went for 65 yards or more.

Most scrimmage touchdowns of 65-plus yards, 2017-23:

Dia	65+ Yard Scrimmage Player Touchdowns			
	<i>1</i> ·			
1.	Derrick Henry	9		
	Tyreek Hill	9		
3.	Robbie Chosen	6		
4.	A.J. Brown	5		
	Ja'Marr Chase	5		
6.	Jonathan Taylor	4		
	Marquez Valdes-Scantling	4		
	JuJu Smith-Schuster	4		
	Kenyan Drake	4		
	Saquon Barkley	4		
	Cooper Kupp	4		

Derrick Henry's career scrimmage touchdowns of 65-plus yards:

Date	Opponent	Rush/Rec	Yards	
Dec. 6, 2018	Jacksonville	Rushing	99	
Oct. 18, 2020	Houston	Rushing	94	
Oct. 18, 2021	Buffalo	Rushing	76	
Sept. 9, 2019	at Cleveland	Receiving	75	
Dec. 3, 2017	Houston	Rushing	75	
Nov. 24, 2019	Jacksonville	Rushing	74	
Oct. 16, 2017	Indianapolis	Rushing	72	
Nov. 10, 2019	Kansas City	Rushing	68	
Dec. 31, 2017	Jacksonville	Receiving	66	

RUSHING TDS OF 50+ YARDS

Since he entered the NFL as a second-round draft pick in 2016, **Derrick Henry** has had a league-high 11 touchdown runs of at least 50 yards.

Chris Johnson (11) and **DeMarco Murray** (two) are the only other Tennessee players in the "Titans era" (1999–present) with more than one total rushing touchdown of at least 50 yards.

Most rushing touchdowns of 50 yards or more from 2016–2023:

Play	ver	Rushing TDs	
<u>1.</u>	Derrick Henry	11	
2.	Saquon Barkley	6	
3.	Nick Chubb	5	
4.	Kenyan Drake	4	
	Christian McCaffrey	4	
	Jonathan Taylor	4	
	Dalvin Cook	4	
8.	Isaiah Crowell	3	
	Justin Fields	3	
	Aaron Jones	3	
	Tony Pollard	3	
	Miles Sanders	3	

RUSHING YARDS SINCE WEEK 14 OF 2018

Since Dec. 6, 2018, when **Derrick Henry** set a then-franchise record with 238 rushing yards in a game against Jacksonville, he has been the NFL's rushing leader. He is more than 1,500 yards ahead of any other player since that time.

NFL rushing yards leaders since Week 14 of 2018:

Play	yer	Rushing Yards	
1.	Derrick Henry	7,502	
2.	Nick Chubb	5,817	
3.	Josh Jacobs	5,545	
4.	Dalvin Cook	5,537	
5.	Ezekiel Elliott	4,996	
6.	Joe Mixon	4,765	
7.	Lamar Jackson	4,677	
8.	Christian McCaffrey	4,605	
9.	Aaron Jones	4,439	
10.	David Montgomery	4,379	

RUSHING IN THE FOURTH QUARTER

Since 2017, running back **Derrick Henry** has accumulated more rushing yards in the fourth quarter than any other NFL running back, including a league-high 523 fourth-quarter rushing yards in 2020.

Most fourth-quarter rushing yards from 2017-2023:

Play	yer	Att	Yards	Avg	TD	
1.	Derrick Henry	468	2,283	4.9	17	
2.	Nick Chubb	303	1,847	6.1	17	
3.	Ezekiel Elliott	369	1,518	4.1	14	
4.	Kareem Hunt	329	1,456	4.4	15	
5.	Joe Mixon	353	1,338	3.8	14	
6.	Alvin Kamara	320	1,279	4.0	13	
7.	Dalvin Cook	286	1,242	4.3	11	
8.	Melvin Gordon	266	1,192	4.5	9	
9.	Kenyan Drake	243	1,159	4.8	11	
10.	Aaron Jones	224	1,112	5.0	7	

ACTIVE RUSHING AVERAGE LEADERS BY RBs

Among active NFL running backs, **Derrick Henry** ranks among the career leaders in rushing average (min. 750 career rushing attempts).

Best career rushing average among all active NFL running backs (minimum 750 career attempts):

Page 53

FRANCHISE SINGLE-SEASON RUSHING

Derrick Henry recorded the top rushing season in franchise history with 2,027 rushing yards in 2020. He now owns three of the top six rushing seasons in franchise annals.

In 2019, Henry led the NFL with 1,540 yards, which is the fifth-best total for a single Titans/Oilers season. His 2022 total of 1,538 yards ranks sixth.

Most rushing yards in a season, franchise history:

Play	/er	Season	Att	Yds	Avg	Long	TD
1.	Derrick Henry	2020	378	2,027	5.4	94t	17
2.	Chris Johnson	2009	358	2,006	5.6	91	14
3.	Earl Campbell	1980	373	1,934	5.2	55	13
4.	Earl Campbell	1979	368	1,697	4.6	61	19
5.	Derrick Henry	2019	303	1,540	5.1	74	16
6.	Derrick Henry	2022	349	1,538	4.4	56	13
7.	Eddie George	2000	403	1,509	3.7	35	14
8.	Earl Campbell	1978	302	1,450	4.8	81	13
9.	Eddie George	1997	357	1,399	3.9	30	6
10.	Earl Campbell	1981	361	1,376	3.8	43	10

FRANCHISE SINGLE-SEASON RUSHING TDs

Derrick Henry's 17 rushing touchdowns in 2020 gave him the secondhighest single-season total in team history. Only **Earl Campbell**—with 19 rushing touchdowns in 1979—had more.

Most rushing touchdowns in a season, franchise history:

Play	yer	Season	Rushing TDs
1.	Earl Campbell	1979	19
2.	Derrick Henry	2020	17
3.	Derrick Henry	2019	16
4.	LenDale White	2008	15
5.	Eddie George	2000	14
	Chris Johnson	2009	14
7.	Derrick Henry	2022	13
	Earl Campbell	1978	13
	Earl Campbell	1980	13
10.	Derrick Henry	2018	12
	Earl Campbell	1983	12
	Eddie George	2002	12

SINGLE-SEASON SCRIMMAGE YARDS

Derrick Henry owns three of the top 10 seasons in franchise history in scrimmage yards production. His 2020 campaign in which he totaled 2,141 scrimmage yards ranks second for the franchise behind only **Chris Johnson's** NFL record-setting 2,509 yards in 2009. Henry's 1,936 scrimmage yards in 2022, including 1,538 rushing and 398 receiving yards, ranks fifth for the organization.

Most scrimmage yards in a season, franchise history:

Pla	yer	Season	Rushing Yards	Receiving Yards	Scrimmage Yards
1.	Chris Johnson	2009	2,006	503	2,509
2.	Derrick Henry	2020	2,027	114	2,141
3.	Earl Campbell	1980	1,934	47	1,981
4.	Eddie George	2000	1,509	453	1,962
5.	Derrick Henry	2022	1,538	398	1,936
6.	Lorenzo White	1992	1,226	641	1,867
7.	Earl Campbell	1979	1,697	94	1,791
8.	Eddie George	1999	1,304	458	1,762
9.	Derrick Henry	2019	1,540	206	1,746
	Charley Hennigan	1961	0	1,746	1,746



SINGLE-GAME FRANCHISE RUSHING

On Jan. 3, 2021, **Derrick Henry** rushed for 250 yards to break his own franchise single-game record. He now owns six of the top nine single-game rushing totals in team annals.

. .

Most rushing yards in a game, franchise history:

				Rushing	
Play	<i>y</i> er	Date	Opponent	Yards	
1.	Derrick Henry	1/3/21	at Houston	250	
2.	Derrick Henry	12/6/18	Jacksonville	238	
3.	Chris Johnson	11/1/09	Jacksonville	228	
4.	Derrick Henry	10/30/22	at Houston	219	
5.	Eddie George	8/31/97	Oakland	216	
	Billy Cannon	12/10/61	at New York	216	
7.	Derrick Henry	12/13/20	at Jacksonville	215	
8.	Derrick Henry	10/18/20	Houston	212	
9.	Derrick Henry	12/29/19	at Houston	211	
10.	Earl Campbell	11/16/80	at Chicago	203	
	Earl Campbell	10/19/80	Tampa Bay	203	
			-		

2021 NFL RUSHING LEADERS

Despite having not played from Week 9 to Week 18 due to injury, Titans running back **Derrick Henry** ranked ninth in the NFL in rushing in 2021 after taking the league's rushing crown for the 2019 and 2020 seasons.

Henry also tied for sixth place in the NFL in 2021 with 10 rushing touchdowns.

NFL rushing leaders in 2021:

shing
ards
,811
,259
,205
,200
,159
,037
,002
963
937
929

AYER NOTES

MEDIA

2020 NFL RUSHING LEADERS

Titans running back **Derrick Henry** won the NFL's 2020 rushing title with 2,027 yards in 2020, outdistancing the next-closest competitor by 470 yards (1,557 by **Dalvin Cook**).

Henry became the first player to lead the NFL in rushing in consecutive seasons since LaDainian Tomlinson in 2006 and 2007. Since the 1970 AFL-NFL merger, Henry is the eighth different player to lead the league in rushing in back-to-back seasons. The list includes Tomlinson, O.J. Simpson (1972-73, 1975-76), Earl Campbell (1978-80), Eric Dickerson (1983-84), Emmitt Smith (1991-93), Barry Sanders (1996-97) and Edgerrin James (1999–2000).

NFL rushing yardage leaders in 2020:

Play	/er	Team	Rushing Yards
1.	Derrick Henry	Tennessee Titans	2,027
2.	Dalvin Cook	Minnesota Vikings	1,557
3.	Jonathan Taylor	Indianapolis Colts	1,169
4.	Aaron Jones	Green Bay Packers	1,104
5.	James Robinson	Jacksonville Jaguars	1,070
	David Montgomery	Chicago Bears	1,070
7.	Nick Chubb	Cleveland Browns	1,067
8.	Josh Jacobs	Las Vegas Raiders	1,065
9.	Lamar Jackson	Baltimore Ravens	1,005
10.	Melvin Gordon	Denver Broncos	986

Henry also led the NFL with 17 rushing touchdowns in 2020. The total was tied for the second most in the NFL in a 10-year span (2011-20). In that time, only **LeGarrette Blount** (18 in 2016) had more than Henry, **Todd Gurley** (17 in 2018) and **LeSean McCoy** (17 in 2011).

NFL rushing touchdown leaders in 2020:

Play	/er	Team R	lushing TDs
1.	Derrick Henry	Tennessee Titans	17
2.	Alvin Kamara	New Orleans Saints	16
	Dalvin Cook	Minnesota Vikings	16
4.	Josh Jacobs	Las Vegas Raiders	12
	Cam Newton	New England Patriots	12
	Nick Chubb	Cleveland Browns	12
7.	Jonathan Taylor	Indianapolis Colts	11
	Antonio Gibson	Washington Football Te	am 11
	Kyler Murray	Arizona Cardinals	11
10.	Kenyan Drake	Arizona Cardinals	10

THE 2,000-YARD CLUB

Derrick Henry was the eighth player in NFL history to reach the 2,000yard rushing mark in a season. His 2,027 yards rank fifth all-time.

All-time NFL single-season rushing leaders:

				Rushing
Play	yer	Team	Season	Yards
1.	Eric Dickerson	Los Angeles Rams	1984	2,105
2.	Adrian Peterson	Minnesota Vikings	2012	2,097
3.	Jamal Lewis	Baltimore Ravens	2003	2,066
4.	Barry Sanders	Detroit Lions	1997	2,053
5.	Derrick Henry	Tennessee Titans	2020	2,027
6.	Terrell Davis	Denver Broncos	1998	2,008
7.	Chris Johnson	Tennessee Titans	2009	2,006
8.	O.J. Simpson	Buffalo Bills	1973	2,003



DERRICK HENRY IN 2020

- Led the NFL and set a franchise record with 2,027 rushing yards in 2020, becoming the <u>eighth player in league annals to rush for at</u> <u>least 2,000 yards in a season</u>. His 2,027 rushing yards gave him the fifth-highest total in NFL history behind **Eric Dickerson's** 2,105 (1984), Adrian Peterson's 2,097 (2012), Jamal Lewis' 2,066 (2003) and Barry Sanders' 2,053 (1997). Henry broke Chris Johnson's franchise mark of 2,006 rushing yards in 2009.
- Named the <u>Associated Press NFL Offensive Player of the Year</u> and was named to his second consecutive Pro Bowl. He won his second consecutive FedEx Ground Player of the Year Award and added firstteam AP All-Pro honors. Additionally, he earned first-team All-Pro honors from Pro Football Focus, Pro Football Writers of America and Sporting News and was the 101 Awards AFC Offensive Player of the Year.
- Became the first player since LaDainian Tomlinson (2006-07) to lead the NFL in rushing yards in consecutive seasons. Henry previously led the league in 2019 with 1,540 rushing yards.
- Became the <u>fifth all-time NFL player to lead the NFL in rushing yards, attempts and rushing touchdowns in consecutive seasons</u>. It is a feat that had not been attained since Cleveland's Leroy Kelly did it from 1967 to 1968. The only other players to achieve it are Jim Brown (1958-59), Steve Van Buren (1947-49) and Bill Paschal (1943-44).
- Established a single-game franchise record with 250 rushing yards on Jan. 3 at Houston. He broke his own club record of 238 rushing yards, established against the Jacksonville Jaguars on Dec. 6, 2018. Henry's 250 rushing yards tied for the 13th-best single-game total in the NFL since 1948.
- Became the first player in NFL history with <u>five career games with at least 200 rushing yards and two rushing touchdowns.</u>
- Became the fourth player in NFL history with at least <u>five career 200-yard rushing games</u>, joining **O.J. Simpson** (six), **Adrian Peterson** (six) and **Tiki Barber** (five).
- Set a career high with <u>17 rushing touchdowns in 2020</u>, finishing with the second-best total in franchise history behind **Earl Campbell's** 19 rushing touchdowns in 1979.
- Finished the 2020 season with <u>1.221 rushing yards in road games, the most by any NFL running back since 1948</u>. The previous high was held by **Eric Dickerson**, who had 1,087 rushing yards in road games for the Los Angeles Rams in 1984.
- Dating back to 2019, he had a streak of <u>nine consecutive road games</u> with at least 100 rushing yards, passing **Chris Johnson** (eight games from 2009-10) for the second-longest such streak in NFL history behind only Barry Sanders' 10-game road streak from 1996-97).
- Became the fifth player in NFL history with <u>three 200-yard rushing</u> <u>games in a season</u>, joining **Earl Campbell** (four in 1980), **O.J.** Simpson (1973), Tiki Barber (2005) and Jay Ajayi (2016).
- Became the first NFL player since LaDainian Tomlinson (2002-07) and the ninth player in NFL history to record <u>at least three consecutive</u> seasons in which he rushed for at least 1,000 yards and 12 touchdowns.
- Finished the season with <u>2,141 scrimmage yards</u> (2,027 rushing and 114 receiving), which ranks second in franchise history behind **Chris** Johnson's 2,509 scrimmage yards in 2009.
- Registered <u>10 games in 2020 with at least 100 rushing yards</u> to tie Earl Campbell (1980) for the third-most in franchise history. Only Campbell in 1979 (11) and Chris Johnson in 2009 (12) had more 100-yard rushing games in a Titans/Oilers season than Henry. Henry's 10 100-yard games in 2020 were the most in the NFL since Dallas running back DeMarco Murray had 12 in 2014.
- Became the NFL's <u>first player to rush for at least 175 and two</u> touchdowns four times in a season.
- Joined Terrell Davis (1997-98), Shaun Alexander (2004-05) and Larry Johnson (2005-06) as the <u>only players in NFL history to rush</u> for 1,500 yards and 15 touchdowns in two consecutive seasons.
- Established a streak of <u>20 consecutive games in the regular season</u> and playoffs with at least <u>18 rushing attempts</u>, the second-longest streak of its kind in the NFL since <u>1948</u>. The only player with more consecutive <u>18-carry</u> games in the regular season and postseason

Page 55

TennesseeTitans.com/Media



was **Emmitt Smith**, whose streak was 23 games with the Dallas Cowboys from 1995 to 1996.

- Became the <u>first player in NFL history to produce more than one</u> <u>overtime touchdown run in a season</u>. He joined LaDainian Tomlinson as the NFL's only players with multiple career touchdown runs in overtime. Tomlinson had three during his career.
- Joined Bo Jackson, Ahman Green, Chris Johnson and Lamar Miller as the only NFL players to record two career rushing touchdowns of at least 90 yards. Henry joined Miller (two 97-yard touchdown runs) as the only players to ever record multiple touchdown runs of at least 94 yards.

300 CARRIES/15 TOUCHDOWNS/5.0 AVG

Derrick Henry won the NFL's rushing title with 303 carries for 1,540 yards and 16 touchdowns in 2019. He followed in 2020 with 378 carries for 2,027 yards and 17 touchdowns.

He became the first player in NFL history to produce multiple seasons with a minimum of 300 rushing attempts, a rushing average of at least 5.0 yards per carry and a minimum of 15 rushing touchdowns

The only other players to do so once in their careers are **O.J. Simpson** (1975), **Terrell Davis** (1998), **Priest Holmes** (2002), **Ahman Green** (2003), **Larry Johnson** (2005), **Shaun Alexander** (2005), **LaDainian Tomlinson** (2016), **Ezekiel Elliott** (2016) and **Dalvin Cook** (2020).

Individual seasons in NFL history with a minimum of 300 rushing attempts, 15 rushing touchdowns and a 5.0 rushing average in a single season:

Player	Team	Season	Att	Yards	Avg	TD
Derrick Henry	Tennessee	2020	378	2,027	5.4	17
Dalvin Cook	Minnesota	2020	312	1,557	5.0	16
Derrick Henry	Tennessee	2019	303	1,540	5.1	16
Ezekiel Elliott	Dallas	2016	322	1,631	5.1	15
LaDainian Tomlinson	San Diego	2006	348	1,815	5.2	28
Shaun Alexander	Seattle	2005	370	1,880	5.1	27
Larry Johnson	Kansas City	2005	336	1,750	5.2	20
Ahman Green	Green Bay	2003	355	1,883	5.3	15
Priest Holmes	Kansas City	2002	313	1,615	5.2	21
Terrell Davis	Denver	1998	392	2,008	5.1	21
O.J. Simpson	Buffalo	1975	329	1,817	5.5	16

CONSECUTIVE 100-YARD ROAD GAMES

Titans running back **Derrick Henry** recorded 149 rushing yards at Indianapolis on Dec. 1, 2019. Over the course of the next year, he registered at least 100 rushing yards in eight more consecutive regular season road games, increasing his streak to nine games before it ended with a 98-yard effort at Green Bay on Dec. 27, 2020.

In NFL history, Henry's streak is the second-longest continuous stretch of its kind. Detroit's **Barry Sanders** had 10 road games in a row with 100-plus yards from 1996 to 1997.

Most consecutive road games with at least 100 rushing yards in NFL history:

ver	Team	Dates	Games
Barry Sanders	Detroit	11/24/1996–12/14/1997	10
Derrick Henry	Tennessee	12/1/2019–12/13/2020	9
Chris Johnson	Tennessee	10/18/2009–10/18/2010	8
Marcus Allen	L.A. Raiders	11/3/1985–9/14/1986	7
Arian Foster	Houston	12/22/2011-11/22/2012	6
Gerald Riggs	Atlanta	10/13/1985–12/22/1985	6
DeMarco Murray	Dallas	9/14/2014-12/4/2014	6
	Barry Sanders Derrick Henry Chris Johnson Marcus Allen Arian Foster Gerald Riggs	Barry SandersDetroitDerrick HenryTennesseeChris JohnsonTennesseeMarcus AllenL.A. RaidersArian FosterHoustonGerald RiggsAtlanta	Barry Sanders Detroit 11/24/1996–12/14/1997 Derrick Henry Tennessee 12/1/2019–12/13/2020 Chris Johnson Tennessee 10/18/2009–10/18/2010 Marcus Allen L.A. Raiders 11/3/1985–9/14/1986 Arian Foster Houston 12/22/2011–11/22/2012 Gerald Riggs Atlanta 10/13/1985–12/22/1985

FIVE CONSEC. TEAM GAMES WITH RUSHING TD

Derrick Henry recorded a streak in 2020 of at least one rushing touchdown in five consecutive team games. It was his second such streak in as many seasons and tied for the longest such streak in franchise history. **DeMarco Murray** (2016) and **Earl Campbell** (twice—1979 and 1983) are the only other franchise players with five consecutive team games with a rushing touchdown.

Most consecutive team games with a rushing touchdown, franchise history:

	-	Consec. Team Games		
Pla	yer	Season	with a Rushing TD	
1.	Derrick Henry	2020	5	
	Derrick Henry	2019	5	
	DeMarco Murray	2016	5	
	Earl Campbell	1983	5	
	Earl Campbell	1979	5	
6.	(eight tied)		4	

2019 NFL RUSHING LEADERS

Titans running back **Derrick Henry** claimed the NFL's 2019 rushing title with 1,540 yards on 303 carries (5.1 avg.). The next-closest finisher was Cleveland's **Nick Chubb**, who had 1,494 rushing yards.

Henry joined **Billy Cannon** (AFL, 1961), **Earl Campbell** (1978-80) and **Chris Johnson** (2009) as the only running backs in franchise history to lead their respective leagues in rushing.

NFL rushing leaders in 2019:

Player		Team	Rushing Yards
1.	Derrick Henry	Tennessee Titans	1,540
2.	Nick Chubb	Cleveland Browns	1,494
3.	Christian McCaffrey	Carolina Panthers	1,387
4.	Ezekiel Elliott	Dallas Cowboys	1,357
5.	Chris Carson	Seattle Seahawks	1,230
6.	Lamar Jackson	Baltimore Ravens	1,206
7.	Leonard Fournette	Jacksonville Jaguars	1,152
8.	Josh Jacobs	Oakland Raiders	1,150
9.	Joe Mixon	Cincinnati Bengals	1,137
10.	Dalvin Cook	Minnesota Vikings	1,135

2019 TOUCHDOWN LEADERS

Titans running back **Derrick Henry** tied Green Bay's **Aaron Jones** for the NFL lead with 16 rushing touchdowns in 2019.

Additionally, Henry ranked third in the NFL with 18 total touchdowns behind Carolina's **Christian McCaffrey** and Jones, who each scored 19 total touchdowns.

NFL leaders in rushing touchdowns in 2019:

Pla	yer	Team	Rushing TDs
1.	Derrick Henry	Tennessee Titans	16
	Aaron Jones	Green Bay Packers	16
3.	Christian McCaffrey	Carolina Panthers	15
4.	Dalvin Cook	Minnesota Vikings	13
5.	Todd Gurley	Los Angeles Rams	12
	Ezekiel Elliott	Dallas Cowboys	12

NFL leaders in total touchdowns in 2019:

Pla	yer	Team	Total TDs
1.	Christian McCaffrey	Carolina Panthers	19
	Aaron Jones	Green Bay Packers	19
3.	Derrick Henry	Tennessee Titans	18
4.	Mark Ingram	Baltimore Ravens	15
5.	Ezekiel Elliott	Dallas Cowboys	14
	Todd Gurley	Los Angeles Rams	14

3 CONSEC. GAMES W/ 200 SCRIMMAGE YDS

From the final week of the 2019 regular season (Dec. 29 at Houston) through the Titans' first two playoff games (Jan. 4 at New England and Jan. 11 at Baltimore), Derrick Henry became the first player in NFL history to rush for at least 180 yards in three consecutive regular season or postseason games.

He also became only the third player since the 1970 NFL-AFL merger to have 200 scrimmage yards in three consecutive games. The other two players to accomplish the feat were Chicago Bears running back **Walter Payton** (1977) and Pittsburgh Steelers running back **Le'Veon Bell** (2014).

During the 2019 regular season and playoffs, Henry and Carolina Panthers running back **Christian McCaffrey** (two) were the only two players with multiple 200-yard scrimmage games. Together they accounted for five of the 14 such individual performances.

Most consecutive games with at least 200 scrimmage yards in the regular season and/or postseason, 1970–2022:

Pla	yer	Team	Dates	Games
1.	Derrick Henry	Tennessee	Dec. 29, 2019–Jan. 11, 2020	3
	Le'Veon Bell	Pittsburgh	Nov. 17–Dec. 7, 2014	3
	Walter Payton	Chicago	Nov. 13–Nov. 24, 1977	3
4.	(several tied)	-		2

2018 NFL RUSHING LEADERS

Derrick Henry recorded 215 carries in 2018 for 1,059 yards. He ranked second in the AFC in rushing yardage behind Cincinnati's **Joe Mixon** (1,168) and ranked seventh overall in the NFL.

NFL rushing leaders in 2018 (rushing yards):

Play	/er	Team	Rushing Yards
1.	Ezekiel Elliott	Dallas Cowboys	1,434
2.	Saquon Barkley	New York Giants	1,307
3.	Todd Gurley	Los Angeles Rams	1,251
4.	Joe Mixon	Cincinnati Bengals	1,168
5.	Chris Carson	Seattle Seahawks	1,151
6.	Christian McCaffrey	Carolina Panthers	1,098
7.	Derrick Henry	Tennessee Titans	1,059
8.	Adrian Peterson	Washington Redskins	1,042
9.	Phillip Lindsay	Denver Broncos	1,037
10.	Nick Chubb	Cleveland Browns	996

2018 RUSHING TOUCHDOWN LEADERS

Derrick Henry's scored a career-high 12 rushing touchdowns in 2018. He tied for the third-highest rushing touchdown total in the NFL.

Henry became the first Titans player with 12 rushing touchdowns in a season since **Chris Johnson** had 14 rushing touchdowns in 2009.

Most rushing touchdowns in 2018:

Pla	yer	Team	Rushing TDs
1.	Todd Gurley	Los Angeles Rams	17
2.	Alvin Kamara	New Orleans Saints	14
3.	Derrick Henry	Tennessee Titans	12
	James Conner	Pittsburgh Steelers	12
5.	Saquon Barkley	New York Giants	11
6.	Melvin Gordon	Los Angeles Chargers	10
7.	Phillip Lindsay	Denver Broncos	9
	Chris Carson	Seattle Seahawks	9
	Marlon Mack	Indianapolis Colts	9
	Jordan Howard	Chicago Bears	9

DECEMBER TO REMEMBER

In five games in the month of December 2018, **Derrick Henry's** rushing totals included 97 carries for 625 yards and eight touchdowns. His 625 yards were the most by any NFL player in any calendar month in 2018.

Additionally, Henry authored one of only four calendar months for the franchise since 1970 in which a player rushed for at least 600 yards. **Chris Johnson** (800 rushing yards in November 2009) and **Earl Campbell** (633 in October 1980; 662 in November 1980) were the organization's only other players to accomplish the feat in that timespan.

Henry's December rushing totals included 40 yards against the New York Jets (Dec. 2), a franchise-record 238 yards against the Jacksonville Jaguars (Dec. 6), 170 yards at the New York Giants (Dec. 16), 84 yards against the Washington Redskins (Dec. 22) and 93 yards against the Indianapolis Colts (Dec. 30).

For his efforts, Henry was named AFC Offensive Player of the Month.

Titans/Oilers with 500 rushing yards in any calendar month from 1970-2021 (includes playoffs):

Play	<i>y</i> er	Season	Month	Rushing Yards
1.	Chris Johnson	2009	November	800
2.	Earl Campbell	1980	November	662
3.	Earl Campbell	1980	October	633
4.	Derrick Henry	2018	December	625
5.	Derrick Henry	2020	November	594
6.	Derrick Henry	2021	October	584
7.	Earl Campbell	1979	September	569
8.	Derrick Henry	2019	December	549
9.	Eddie George	2000	October	548
10.	Earl Campbell	1979	November	534
11.	Derrick Henry	2020	December	520
12.	DeMarco Murray	2016	October	511
13.	Earl Campbell	1981	October	510

RUSHING YARDS IN A TWO-GAME SPAN

Following a franchise-record 238 rushing yards against the Jacksonville Jaguars on Dec. 6, 2018, **Derrick Henry** then totaled 170 rushing yards at the New York Giants on Dec. 16 to give him a franchise record of 408 rushing yards in a two-game span.

The previous record of 405 rushing yards in two games was set by **Earl Campbell** in 1980, when Campbell posted 203 yards against Tampa Bay (Oct. 19) and 202 yards against Cincinnati (Oct. 26).

Most total rushing yards in two consecutive games, franchise history:

Player	Game 1	Yds	Game 2	Yds	Total
Derrick Henry	12/6/18 vs. Jax	238	12/16/18 at NYG	170	408
Earl Campbell	10/19/80 vs. TB	203	10/26/80 vs. Cin	202	405

RECORD-SETTING NIGHT

On Dec. 6, 2018, **Derrick Henry** had one of the most memorable rushing performances in NFL history on Thursday Night Football. He rushed for a then-team-record 238 yards and four touchdowns (tied franchise record), including a 99-yard touchdown run.

WATCH: Highlights from Derrick Henry's performance on 12/6/18

Henry's 238 rushing yards set a new franchise record, breaking **Chris Johnson's** mark of 228 yards against the Jaguars on Nov. 1, 2009. It was the highest single-game rushing total in the NFL in 2018 and the league's highest total since **Doug Martin's** 251 rushing yards for the Tampa Bay Buccaneers against the Oakland Raiders on Nov. 4, 2012.

Henry later broke his own record with 250 rushing yard at Houston on Jan. 3, 2021 to take possession of five of the top eight single-game rushing totals in team annals.

Most rushing yards in a game, franchise history:

			F	lushing
Play	yer	Date	Opponent	Yards
1.	Derrick Henry	1/3/21	at Houston	250
2.	Derrick Henry	12/6/18	Jacksonville	238
3.	Chris Johnson	11/1/09	Jacksonville	228
4.	Eddie George	8/31/97	Oakland	216
	Billy Cannon	12/10/61	at New York	216
6.	Derrick Henry	12/13/20	at Jacksonville	215
7.	Derrick Henry	10/18/20	Houston	212
8.	Derrick Henry	12/29/19	at Houston	211
9.	Earl Campbell	11/16/80	at Chicago	203
	Earl Campbell	10/19/80	Tampa Bay	203

In the second quarter, Henry took a handoff from **Marcus Mariota** inside his own one-yard line and raced 99 yards for a touchdown. It was the second 99-yard run in NFL history, tying **Tony Dorsett's** record-setting touchdown run for the Dallas Cowboys against the Minnesota Vikings on Jan. 3, 1983. It was also the team record, topping Johnson's 94-yard touchdown run against the New York Jets on Dec. 17, 2012. The only other runs in franchise history of at least 90 yards were Johnson's 91-yard rush against the Houston Texans on Sept. 20, 2009 and a 91-yarder by Sid Blanks against the Jets on Dec. 13, 1964.

Henry's 99-yard touchdown run tied for the longest scrimmage play in NFL history. It was the 15th such play, including his and Dorsett's runs and 13 passing plays. The last 99-yard scrimmage play before Henry's was New York Giants wide receiver **Victor Cruz's** 99-yard reception from **Eli Manning** against the New York Jets on Dec. 24, 2011.

Longest runs from scrimmage in NFL history:

					Rushing
Pla	yer	Team Date 0		Opponent	Yards
1.	Derrick Henry	Tennessee	12/6/18	Jacksonville	99t
	Tony Dorsett	Dallas	1/3/83	Minnesota	99t
3.	Ronald Jones	Tampa Bay	11/15/20	Carolina	98t
	Ahman Green	Green Bay	12/28/03	Denver	98t
5.	Lamar Miller	Houston	11/26/18	Tennessee	97t
	Lamar Miller	Miami	12/28/14	N.Y. Jets	97t
	Andy Uram	Green Bay	10/8/39	Chi. Cardinals	97t
	Bob Gage	Pittsburgh	12/4/49	Chi. Bears	97t

Henry scored on a three-yard run in the first quarter, a 99-yard run in the second quarter, a 16-yard run in the third quarter, and finally a 54-yard run in the third quarter. He tied the franchise record and became the third player in franchise history to rush for four touchdowns in a game, joining Earl Campbell (against Miami on Nov. 20, 1978) and Lorenzo White (against Cleveland on Dec. 9, 1990).

The only franchise player with more overall touchdowns in a game than Henry was Oilers running back **Billy Cannon**, who had five total touchdowns (three rushing, two receiving) at the New York Titans on Dec. 10, 1961. Henry became the first NFL player with four rushing touchdowns in a game since New England Patriots running back **Jonas Gray** at Indianapolis on Nov. 16, 2014.

Most rushing touchdowns in a game, franchise history:

Pla	ver	Date	Opponent	Rushing Touchdowns
1.	Derrick Henry	12/6/18	Jacksonville	4
	Lorenzo White	12/9/90	Cleveland	4
	Earl Campbell	11/20/78	Miami	4
4.	(several tied)			3

Additionally, Henry's rushing performance against the Jaguars accomplished the following:

- He became the ninth NFL player since 1975 with at least one 90-yard run and at least one 60-yard reception in his career. The others were Tony Dorsett, Garrison Hearst, Tiki Barber, Chris Johnson, Jamaal Charles, Herschel Walker, Warrick Dunn and Adrian Peterson.
- Henry became the seventh NFL player since the 1970 AFL-NFL merger with at least four rushing touchdowns and at least 200 rushing yards in a game, joining Clinton Portis, Barry Sanders, Doug Martin, Jonas Gray, Mike Anderson and Corey Dillon. Henry became the first to accomplish the feat in fewer than 20 carries (17).
- He matched former Titans running back Chris Johnson as the only players in NFL history with a rushing touchdown of at least 90 yards and a rushing touchdown of at least 50 yards in the same game. Johnson accomplished the feat against the Houston Texans on Sept. 20, 2009.
- His 24 points tied for the fourth-highest single-game total in franchise history, trailing only **Billy Cannon** (30 on Dec. 10, 1961), **Rob Bironas** (26 on Oct. 21, 2007) and **George Blanda** (26 on Sept. 18, 1960). **Earl Campbell** (Nov. 20, 1978) and **Lorenzo White** (Dec. 9, 1990) also had 24 points on four touchdowns in a single game.
- His 238 rushing yards and four rushing touchdowns were each the most in any Thursday Night Football game in history.

RUSHING YARDS IN A SINGLE POSTSEASON

Derrick Henry accumulated 446 rushing yards during the 2019 playoffs. He had 182 yards on 34 carries in the wild card round at New England, followed by 195 yards on 30 attempts in the divisional round at Baltimore. In the AFC championship game, he had 69 yards on 19 rushing attempts.

Henry's average of 148.7 rushing yards per game ranked fourth in NFL history for players with at least two games played. Only a trio of Pro Football Hall of Fame members—Denver Broncos running back **Terrell Davis** (156.0 in 1998), Los Angeles Raiders running back **Marcus Allen** (155.3 in 1983) and Washington Redskins running back **John Riggins** (152.5 in 1982) have averaged more rushing yards in a single postseason than Henry.

In Titans/Oilers history, **Eddie George** established the previous record for average rushing yards in a single postseason during the 1999 playoffs. In four games, George carried the ball 108 times for 449 yards, or an average of 112.3 yards per contest.

Most rushing yards per game in a single NFL postseason (minimum two games):

					Rush	Per
Play	/er	Team	Season	Games	Yards	Game
1.	Terrell Davis	Denver	1998	3	468	156.0
2.	Marcus Allen	L.A. Raiders	1983	3	466	155.3
3.	John Riggins	Washington	1982	4	610	152.5
4.	Derrick Henry	Tennessee	2019	3	446	148.7
5.	Eric Dickerson	L.A. Rams	1985	2	294	147.0
6.	Terrell Davis	Denver	1997	4	581	145.3
7.	Arian Foster	Houston	2011	2	285	142.5
8.	Thurman Thomas	Buffalo	1990	3	390	130.0
9.	Brian Westbrook	Philadelphia	2006	2	257	128.5
10.	Fred Taylor	Jacksonville	1998	2	248	124.0

EAM NOTES



George's 449 yards during the team's run to Super Bowl XXXIV also established the franchise benchmark for most total rushing yards in a single postseason. Henry came within three yards of the mark in one fewer game.

Most rushing yards in a single postseason, franchise history:

Player		Season	Games	Rush Yards	
1.	Eddie George	1999	4	449	
2.	Derrick Henry	2019	3	446	
3.	Earl Campbell	1978	3	264	
4.	Steve McNair	1999	4	209	
5.	Derrick Henry	2017	2	184	

Henry's 2019 playoff rushing yardage total ranked sixth in NFL history. It was the most by any NFL player since George's 1999 postseason.

Most total rushing yards in a single NFL postseason:

					Rush	
Pla	yer	Team	Season	Games	Yards	
1.	John Riggins	Washington	1982	4	610	
2.	Terrell Davis	Denver	1997	4	581	
3.	Terrell Davis	Denver	1998	3	468	
4.	Marcus Allen	L.A. Raiders	1983	3	466	
5.	Eddie George	Tennessee	1999	4	449	
6.	Derrick Henry	Tennessee	2019	3	446	
7.	Thurman Thomas	Buffalo	1990	3	390	
8.	Natrone Means	Jacksonville	1996	3	358	
9.	Le'Veon Bell	Pittsburgh	2016	3	357	
10.	Freeman McNeil	N.Y. Jets	1982	3	349	

FRANCHISE PLAYOFF RUSHING LEADERS

In the 2021 postseason, **Derrick Henry** increased his career playoff totals to 732 rushing yards on 156 attempts. He is second on the franchise's all-time postseason rushing list behind only **Eddie George** (776).

Henry is tied with **Earl Campbell** for third place on the franchise's alltime postseason leaderboard with four rushing touchdowns, trailing **Steve McNair** (six) and George (five).

Franchise career postseason rushing leaders:

Play	yer	Games	Att	Yards	Avg	TD	
1.	Eddie George	9	206	776	3.8	5	
2.	Derrick Henry	7	156	732	4.7	4	
3.	Earl Campbell	6	135	420	3.1	4	
4.	Steve McNair	9	54	349	6.5	6	
5.	Lorenzo White	7	76	264	3.5	1	

RUSHING YARDS IN A TITANS PLAYOFF GAME

On Jan. 4, 2020, **Derrick Henry** rushed for 182 yards and one touchdown on 34 attempts in a wild card playoff victory at New England. In doing so, he set a new franchise single-game postseason record for rushing yards in a game, surpassing **Eddie George's** 162 yards at Indianapolis on Jan. 16, 2000.

One week later, on Jan. 11, 2020, Henry broke his own record, going for 195 rushing yards on 30 carries at Baltimore.

Henry now owns two of the top three rushing games in franchise postseason history.

Most single-game rushing yards in franchise postseason history:

Play	yer	Date	Орр	Att	Yds	Avg	TD
1.	Derrick Henry	1/11/20	at Bal	30	195	6.5	0
2.	Derrick Henry	1/4/20	at NE	34	182	5.4	1
3.	Eddie George	1/16/00	at Ind	26	162	6.2	1
4.	Derrick Henry	1/6/18	at KC	23	156	6.8	1
5.	Earl Campbell	12/31/78	at NE	27	118	4.4	1
6.	Eddie George	1/8/00	Buf	29	106	3.7	0
7.	Eddie George	1/30/00	StL (SB)	28	95	3.4	2

SCRIMMAGE YARDS IN A TITANS PLAYOFF GAME

Derrick Henry's 182 rushing yards and 22 receiving yards in the team's wild card playoff victory at New England on Jan. 4, 2020 gave him a franchise-record 204 scrimmage yards.

Henry broke his own record of 191 scrimmage yards in a wild card playoff contest at Kansas City on Jan. 6, 2018 (156 rushing, 35 receiving).

On Jan. 11, 2020, one week after establishing the current record, Henry had 202 scrimmage yards (195 rushing, seven receiving) at Baltimore, giving him the three biggest scrimmage yards totals in franchise postseason history.

Prior to Henry, the organization record stood for 57 years. It was set on Jan. 1, 1961, when **Billy Cannon** had 178 scrimmage yards against the Los Angeles Chargers.

Most single-game scrimmage yards in franchise postseason history:

Pla	yer	Date	Орр	Rush Yards	Rec Yards	Scrim Yards
1.	Derrick Henry	1/4/20	at NE	182	22	204
2.	Derrick Henry	1/11/20	at Bal	195	7	202
3.	Derrick Henry	1/6/18	at KC	156	35	191
4.	Billy Cannon	1/1/61	LAC	50	128	178
5.	Eddie George	1/16/00	at Ind	162	14	176
6.	Eddie George	1/7/01	Bal	91	52	143
7.	Ernest Givins	12/31/89	at Pit	0	136	136

#32 • RB TYJAE SPEARS

5-11, 195, Rookie, Tulane <u>Click for complete bio</u>

Running back **Tyjae Spears** was selected by the Titans in the third round (81st overall) of the 2023 NFL Draft.

Spears spent four years at Tulane (2019-22) prior to entering the NFL. He appeared in 33 games with 20 starts at running back for the Green Wave, totaling 2,910 yards and 31 touchdowns

on 427 carries with an additional 48 receptions for 564 yards and three scores. He ended his career as the school's all-time leader in yards per carry (6.8), tied for second in 100-yard rushing games (15), tied for third in rushing touchdowns (31), fourth in rushing yards per game (85.6) and sixth in rushing yards (2,910) and total touchdowns (34). His 6.8 yards per carry from 2019 to 2022 ranked second in the FBS behind only Alabama-Birmingham running back **DeWayne McBride's** 7.3-yard average (minimum 400 attempts).

As a junior in 2022, he started all 14 games for the Green Wave, totaling 1,581 yards and 19 touchdowns on 229 rushing attempts and adding 22 receptions for 256 yards and two touchdowns. He tied for the national lead with 21 total touchdowns and tied for third in the country with 19 rushing touchdowns, a total that ranked second in Tulane single-season history. His 1,581 rushing yards led the conference and made up the Green Wave's all-time second-highest single-season total. His nine 100-yard rushing games included eight consecutive such efforts to finish the season. He was named the American Athletic Conference Offensive Player of the Year and also earned first-team All-AAC honors. His efforts helped Tulane earn a 12-2 record and win an American Athletic Conference title.

He is a native of Ponchatoula, La.

2023 Game Notes:

> At New Orleans (9/10), rushed for 27 yards on three carries and added a one-yard reception in his NFL debut.

Against the Los Angeles Chargers (9/17), totaled 49 rushing yards on eight attempts and added six yards on a pair of receptions. His 14-yard run in overtime helped lead to the game-winning field goal.

> At Cleveland (9/24), recorded a team-high four receptions for three yards and added four rushing attempts for six yards. He also registered his first career kickoff return for 21 yards.

> Against Cincinnati (10/1), rushed for 40 yards on five attempts (8.0 avg.) and added 18 yards on three receptions. He also had a 16-yard kickoff return. In the second quarter, he rushed for a 22-yard gain, which led to a Titans touchdown two plays later.

> At Indianapolis (10/8), totaled 34 yards and a touchdown on seven rushing attempts and added four receptions for 35 yards to give him

Page 59

TennesseeTitans.com/Media

Year

2019

2020

2021

2022

Totals



Lg TD

1

0

0

2

3

88t

44

30

MORE TITANS RUNNING BACKS

Lg TD

52t

69t

Rec

5

2

19

22

48

1

2

9

31

Yds Avg

133 26.6

145 7.6

256 11.6

30 15.0 16

564 11.8 88t

<u> 36 - RB JULIUS CHESTNUT</u>

14

5-11, 228, 2nd Year, Sacred Heart

Spears' College Statistics (Tulane):

Att

32

37

229

427

Yds Avg

6.0

7.4 42

6.7

6.9 75t 19

6.8 75t

192

274

863

1.581

2,910

GP GS

4 0

3 3

12 3 129

14

33 20

➢ Julius Chestnut was signed by the Titans as an undrafted free agent on May 13, 2022. He spent the first three games of his rookie season on the 53-man roster before being added to the practice squad on Oct. 4, 2022.



In 2022, he appeared in six games as a rookie. He rushed for 12 yards on nine attempts and added

41 yards on three catches. He also ranked second on the team with 10 kickoff returns for 215 yards (21.5 avg.).

> In four seasons at Sacred Heart (2018-21), he saw action in 32 games and logged 593 carries for 3,467 yards (5.8 avg.) and 29 touchdowns. He added 28 receptions for 412 yards (14.7 avg.) and five scores, plus 10 kickoff returns for 108 yards and two punt returns for 10 yards.

 \succ As a senior in 2021, played in five games and posted 91 rushes for 542 yards (6.0 avg.) and three touchdowns.

> As a junior in 2020, appeared in four games and rushed 93 times for 717 yards (7.7 avg.) and eight scores.

> He is a native of Bowie, Md.

2023 Game Notes:

> Against the Los Angeles Chargers (9/17), led the team with two special teams tackles.

At Cleveland (9/24), left the game with an injury during the first quarter.
 Placed on injured reserve on Sept. 26, 2023.

20 - RB JONATHAN WARD

6-0, 202, 4th NFL Season, Central Michigan

Rejoined the Titans as a free agent on Oct. 24, 2023 after being waived-injured at the end of 2023 training camp.

> Played in three games for the Titans in 2022, totaling five rushes for 25 yards along with two receptions for seven yards.



> Originally signed by the Cardinals as an undrafted free agent in 2020.

➢ Played in 41 games at Central Michigan (2016-2019) and rushed for 2,539 yards and 28 touchdowns on 472 carries.

Native of Kankakee, III.

a total of 69 scrimmage yards. In the third quarter, he scored his first NFL touchdown, rushing for a 19-yard score. In the second quarter, he converted a third-and-eight with a 14-yard reception. He added a 12-yard kickoff return.

> Against Baltimore (10/15), took a short pass from Malik Willis in the fourth quarter and raced 48 yards to help set up a field goal. He added four rushing attempts for 15 yards.

> Against Atlanta (10/29), rushed for 27 yards on three carries and added three receptions for nine yards. He rushed for a 23-yard gain on an attempt in the fourth quarter. It was his longest rushing attempt through seven career games.

> At Pittsburgh (11/2), totaled 18 yards on five rushing attempts, four receptions for four yards, and two kickoff returns for 46 yards. In the fourth quarter, he recorded a 29-yard kickoff return.

> At Tampa Bay (11/12), totaled 60 scrimmage yards, which ranked second on the team. He rushed for 18 yards on five attempts and added a team-high four receptions for 42 yards. In the third quarter, he converted a third-and-four with a 15-yard reception and converted a third-and-two with a 13-yard catch.

> At Jacksonville (11/19), totaled 14 rushing yards on four attempts, two receptions for 12 yards, and four kickoff returns for 81 yards (20.3 avg.).

> Against Carolina (11/26), returned two kickoffs for 54 yards, including a 33-yarder. He added six yards on two rushing attempts as well as one yard on a reception.

Against Indianapolis (12/3), rushed for 75 yards on 16 attempts and added four receptions for 13 yards. His attempts and yardage totals were the most through the first 12 games of his rookie season. On the first play of overtime, he rushed for a 19-yard gain to help set up a field goal. He added 40 total yards on a pair of kickoff returns.

> At Miami (12/11), caught six passes for 89 yards and added seven rushing attempts for 29 yards. He finished with 118 scrimmage yards—the first game of his career with at least 100 scrimmage yards. His 89 receiving yards ranked second in franchise history by a rookie running back and were the most since Sid Blanks' 131 at San Diego on Sept. 12, 1964. His 89 receiving yards were the most by an NFL rookie running back in 2023 through 14 weeks. In the third quarter, he caught a 30-yard pass from Will Levis to record his second-longest reception through 13 career games. During a touchdown drive in the fourth quarter, he accounted for three receptions for 41 yards, including a 21-yard catch.

Spears' 2023/Career <u>Regular Season</u> Statistics: Year GP GS Att Yds Avg Lg TD Rec

Year	GP	GS	Att	Yds	Avg	Lg	TD	Rec	Yds	Avg	Lg	TD
2023	13	0	73	358	4.9	23	1	39	281	7.2	48	0

Spears' Regular Season Single-Game Highs:

Rushing Attempts - 16 vs. Indianapolis (12/3/23) Rushing Yards - 75 vs. Indianapolis (12/3/23) Long Rush - 23 vs. Atlanta (10/29/23) Rushing Touchdowns - 1 at Indianapolis (10/8/23) Receptions - 6 at Miami (12/11/23) Receiving Yards - 89 at Miami (12/11/23) Long Reception - 48 vs. Baltimore (10/15/23) Receiving Touchdowns - (none)

No.

85

86

88

81

Name

Okonkwo, Chig

Rader, Kevin Wesco, Trevon

Whyle, Josh

Okonkwo's Career Regular Season Statistics:

Year	Team	GP	GS	Rec	Yds	Avg	Lg	TD
2022	Ten	17	8	32	450	14.1	48	3
2023	Ten	13	8	40	359	9.0	39	0
Totals		30	16	72	809	11.2	48	3

Okonkwo's Regular Season Single-Game Highs:

Receptions - 6 vs. Jacksonville (12/11/22)

Receiving Yards - 68 at Philadelphia (12/4/22) Long Reception - 48 at Kansas City (11/6/22)

Receiving Touchdowns - 1 (Three times, last at Jacksonville, 1/7/23)

NFL TIGHT ENDS IN 2022, WEEK 9-18

In 2022, Titans rookie Chig Okonkwo was one of the NFL's most productive tight ends during the second half of his rookie season. From Week 9 through the end of the season, his 398 receiving yards ranked fifth in the NFL behind only four veterans: Travis Kelce (785), T.J. Hockenson (519), George Kittle (446) and Evan Engram (436).

Most receiving yards among NFL tight ends in 2022 from Week 9 to Week 18:

Play	/er	Team	Rec	Yards	Avg	Lg	TD
1.	Travis Kelce	Kansas City Chiefs	63	785	12.5	52	5
2.	T.J. Hockenson	Minnesota Vikings	60	519	8.7	21	3
3.	George Kittle	San Francisco 49ers	32	446	13.9	54t	9
4.	Evan Engram	Jacksonville Jaguars	41	436	10.6	36	3
5.	Chig Okonkwo	Tennessee Titans	27	398	14.7	48	2
6.	Cole Kmet	Chicago Bears	36	385	10.7	50t	6
7.	Dalton Schultz	Dallas Cowboys	37	374	10.1	22	5
8.	Pat Freiermuth	Pittsburgh Steelers	31	365	11.8	57	1
9.	Dawson Knox	Buffalo Bills	31	359	11.6	45	4
10.	Mark Andrews	Baltimore Ravens	31	359	11.6	36	0

ROOKIE TIGHT ENDS IN 2022

the 2022 NFL Draft. He was the 143rd overall pick and the 10th tight end selected in the draft. Nevertheless, he led all tight ends in his rookie class with 450 receiving yards. His 32 receptions ranked fourth within the group, while his three touchdown catches tied for the lead (Isaiah Likely and

eighth.

Most receiving yards by rookie tight ends in 2022:

	Draft Round								
Play	/er	Team	(Overall)	Rec	Yards	Avg	TD		
1.	Chig Okonkwo	Ten	4 (143)	32	450	14.1	3		
2.	Greg Dulcich	Den	3 (80)	33	411	12.5	2		
3.	Cade Otton	ТВ	4 (106)	42	391	9.3	2		
4.	Isaiah Likely	Bal	4 (139)	36	373	10.4	3		
5.	Jelani Woods	Ind	3 (73)	25	312	12.5	3		
6.	Daniel Bellinger	NYG	4 (112)	30	268	8.9	2		
7.	Trey McBride	Ari	2 (55)	29	265	9.1	1		
8.	Jake Ferguson	Dal	4 (129)	19	174	9.2	2		
9.	Connor Heyward	Pit	6 (208)	12	151	12.6	1		
10.	Teagan Quitoriano	Hou	5 (170)	7	113	16.1	2		
	James Mitchell	Det	5 (177)	11	113	10.3	1		



TEAM NOTES

GAME PREVIEW

MEDIA

Chig Okonkwo was selected by the Titans in the fourth round of Jelani Woods).

Among rookies at all positions, Okonkwo's 450 receiving yards ranked

				Draft Round	1			
	Play	/er	Team	(Overall)	Rec	Yards	Avg	TD
'e	1.	Chig Okonkwo	Ten	4 (143)	32	450	14.1	3
	2.	Greg Dulcich	Den	3 (80)	33	411	12.5	2
	3.	Cade Otton	ΤВ	4 (106)	42	391	9.3	2
d	4.	Isaiah Likely	Bal	4 (139)	36	373	10.4	3
d	5.	Jelani Woods	Ind	3 (73)	25	312	12.5	3
	6.	Daniel Bellinger	NYG	4 (112)	30	268	8.9	2
	7.	Trey McBride	Ari	2 (55)	29	265	9.1	1
	8.	Jake Ferguson	Dal	4 (129)	19	174	9.2	2
	9.	Connor Heyward	Pit	6 (208)	12	151	12.6	1
	10	Teagan Quitoriano	Hou	5 (170)	7	113	16 1	2

- > Against Carolina (11/26), tied for the team lead with four receptions and

ranked second on the team with 45 receiving yards. In the first quarter, he caught a 25-yard pass from Will Levis to move the ball to the one-yard line, and the Titans scored a touchdown two plays later.

> Against Indianapolis (12/3), finished second on the team with 62 receiving yards and ranked third on the squad with three receptions. His yardage total was the second-best number of his career. He helped set up a touchdown on the game's opening drive with a 39-yard reception. It was the fourth-longest reception of his career.

#85 • TE CHIG OKONKWO

Ht

6-3

6-4

6-3

6-7

TITANS

TIGHT ENDS

3

R

Exp College

Maryland

Cincinnati

Youngstown State

West Virginia

Wt

238 2

250

267 5

248

6-3, 238, 2nd Year, Maryland Click for complete bio

Tight end Chig Okonkwo (pronounced "CHIGG oh-KAHN-kwoh") is in his second NFL season in 2023. He was selected by the Titans in the fourth round (143rd overall) of the 2022 NFL Draft.



During his rookie season, he appeared in all 17 games with eight starts and totaled 32 receptions for 450 yards (14.1 avg.) and three touchdowns. His

yardage total ranked second on the team. He also tied for fifth on the team with seven special teams tackles. He was named to the Pro Football Writers of America All-Rookie team.

Okonkwo's 450 receiving yards in 2022 established a new record for franchise rookie tight ends, surpassing Ben Troupe's 329 yards in 2004. Okonkwo tied Chris Dressel (32 receptions in 1983) for the third-best reception total among all Titans/Oilers rookie tight ends, trailing only Bo Scaife (37 in 2005) and Troupe (33 in 2004), and he became the second rookie tight end in franchise history with at least three touchdown catches, joining Dressel (four in 1983).

The Powder Springs, Ga., native appeared in 37 games with 20 starts over four seasons (2018-21) at Maryland and caught 77 passes for 717 yards and eight touchdowns. He added three carries for 72 yards and three touchdowns, including a career-long rush of 54 yards.

As a senior in 2021, he started all 13 games and posted career-high marks with 52 catches for 447 yards and a team-leading five touchdowns. His 52 receptions ranked second in Terrapins history for a single season by a tight end, behind only former Titans tight end Frank Wycheck (58 in 1990). Okonkwo's 447 receiving yards were the most by a Terps tight end in a season since Vernon Davis (871 in 2005).

He sat out the 2020 season with myocarditis due to COVID-19. Prior to then, he saw action in 12 games (four starts) as a freshman and 12 games (three starts) as a sophomore.

2023 Game Notes:

> Against the Los Angeles Chargers (9/17), tied for the team lead with four receptions for a total of 35 yards. He gained 20 yards on a reception during a third-quarter touchdown drive.

> At Cleveland (9/24), totaled seven yards on three receptions.

Against Cincinnati (10/1), caught three passes for 29 yards.

At Indianapolis (10/8), caught five passes for 33 yards. His five receptions gave him the second-highest total of his career.

Against Baltimore (10/15), totaled 18 yards on a pair of receptions.

Against Atlanta (10/29), tied for the team lead with four receptions and totaled 23 receiving yards. He took a handoff and rushed for four yards and a first down on third-and-one in the second quarter.

> At Pittsburgh (11/2), totaled 28 yards on three receptions.

At Tampa Bay (11/12), totaled three receptions for 27 yards.

> At Jacksonville (11/19), caught one pass for six yards.

FRANCHISE ROOKIE TIGHT ENDS

In 2022, **Chig Okonkwo** had one of the most productive seasons in franchise history by a rookie tight end. His 450 receiving yards established a new record for Titans/Oilers rookies at his position, while his 32 receptions tied for the third-best total among the organization's rookies at his position. The fourth-round pick from the University of Maryland also became the second Titans/Oilers rookie tight end with three or more touchdown receptions, joining **Chris Dressel**, who had four touchdown catches after entering the NFL in 1983.

Most receiving yards by a rookie tight end in franchise history:

Pla	yer	Rookie Year	Receiving Yards	
1.	Chig Okonkwo	2022	450	
2.	Ben Troupe	2004	329	
3.	Chris Dressel	1983	316	
4.	Bo Scaife	2005	273	
5.	Willie Frazier	1964	227	

Most receptions by a rookie tight end in franchise history:

Pla	yer	Rookie Year	Receptions	
1.	Bo Scaife	2005	37	
2.	Ben Troupe	2004	33	
3.	Chig Okonkwo	2022	32	
	Chris Dressel	1983	32	
5.	Erron Kinney	2000	19	

Most touchdown receptions by a rookie tight end in franchise history:

Pla	yer	Rookie Year	TD Receptions
1.	Chris Dressel	1983	4
2.	Chig Okonkwo	2022	3
3.	Jonnu Smith	2017	2
	Bo Scaife	2005	2
	Willie Frazier	1964	2

MORE TITANS TIGHT ENDS

<u>86 - TE KEVIN RADER</u>

6-4, 250, 2nd Year, Youngstown State

> Kevin Rader was signed from the practice squad to the 53-man roster on Oct. 4, 2022.

➢ Rader initially joined the Titans in 2022, signing to the practice squad on Sept. 1 and then to the 53man roster on Sept. 22. During the 2022 season, he appeared in 14 games with two starts and ranked fourth on the team with nine special teams tackles.

Prior to joining the Titans, Rader appeared in seven career NFL games, all with the Pittsburgh Steelers. His totals included two receptions for eight yards and three special teams tackles.

 In 2021, Rader registered six games played, one start and two receptions for eight yards with the Steelers.

> After originally entering the NFL as an undrafted free agent with the Green Bay Packers in 2018, Rader spent the majority of 2019 and 2020 on the Steelers practice squad.

> A native of Pittsburgh, Pa., Rader played 42 games for Youngstown State University, totaling 44 receptions for 601 yards and four touchdowns during his college career.

88 - TE TREVON WESCO

6-3, 267, 5th Year/1st with Titans, West Virginia

Trevon Wesco (name pronounced "tray-VON WESK-oh") was signed by the Titans as an unrestricted free agent on March 31, 2023.
 Joined the Titans after one season with the

Chicago Bears.

After he was selected by the New York Jets in the fourth round (121st overall) of the 2019 NFL Draft, he spent three seasons with the Jets before moving

on to the Bears. In 54 total games (13 starts) with the Jets and Bears, he accumulated 113 yards on eight receptions and added six special teams tackles.

Prior to the 2022 season, Wesco was acquired by the Bears off waivers from the Jets. He saw action in 14 games with one start for Chicago, catching two passes for 26 yards and adding a special teams stop. He also caught a pass for a two-point conversion.

> Wesco played three seasons at West Virginia University (2016-18) after transferring from Lackawanna College (2014-15). At West Virginia, he appeared in 35 games, totaling 28 receptions for 373 yards and two touchdowns. He was a first-team All-Big 12 selection as a senior after registering 26 catches for 366 yards and a score.

He is a native of Martinsburg, W.Va.

2023 Game Notes:

> At New Orleans (9/10), started in his Titans debut.

> At Indianapolis (10/8), kept a drive alive with a 21-yard reception to convert a third-and-one during the team's opening possession, leading to a field goal. The catch, which was his first of the season, was his longest reception since a 23-yarder as a member of the Chicago Bears at the New York Giants on Oct. 2, 2022.

81 - TE JOSH WHYLE

6-7, 248, Rookie, Cincinnati

> Josh Whyle (last name pronounced "WHY-lee") was selected by the Titans in the fifth round (147th overall) of the 2023 NFL Draft.

 \succ In five seasons at Cincinnati (2018-22), Whyle appeared in 52 games with 20 starts and tallied 88 receptions for 1,062 yards with 15 touchdowns with all but two catches coming in his final three seasons. He set the Cincinnati school record for career



touchdown receptions by a tight end (15), breaking Brent Celek's mark.

As a senior in 2022, he appeared in 12 games with 10 starts and collected All-AAC first-team honors. As a team captain, he hauled in 32 passes for 326 yards with three touchdowns.

As a junior in 2021, he played in 14 games with eight starts and earned All-AAC honorable mention accolades. He finished second on the squad with six touchdowns to go along with his 332 receiving yards on 26 catches. He scored five touchdowns in four weeks from Oct. 23 to Nov. 12.
 He is a native of Cincinnati. Ohio.

2023 Game Notes:

> At New Orleans (9/10), made his NFL debut.

Against Cincinnati (10/1), totaled two receptions for 26 yards and a touchdown. In the second quarter, he gained 24 yards on his first career reception on a pass from Ryan Tannehill to set up a Titans touchdown on the ensuing snap. With 10 seconds remaining in the first half, he scored his first career touchdown on a two-yard toss from running back Derrick Henry.
 At Indianapolis (10/8), logged his first career start and caught one pass for seven yards. He added a special teams tackle.

> Against Atlanta (10/29), he was inactive with a concussion.

> Against Indianapolis (12/3), he contributed to a touchdown drive in the third quarter with a 16-yard reception.

(102.6).

GAME PREVIEW

TEAM NOTES

PLAYER NOTES

TITANS WIDE RECEIVERS

No.	Name	Ht	Wt	Exp	College
16	Burks, Treylon	6-2	225	2	Arkansas
14	Dowell, Colton	6-3	212	R	Tennessee-Martin
10	Hopkins, DeAndre	6-1	212	11	Clemson
5	Jackson, Kearis (IR)	5-11	196	R	Georgia
11	Moore, Chris	6-1	200	8	Cincinnati
18	Philips, Kyle	5-11	189	2	UCLA
15	Westbrook-Ikhine, Nick	6-2	211	4	Indiana

#16 • WR TREYLON BURKS

6-2, 225, 2nd Year, Arkansas Click for complete bio

Wide receiver Treylon Burks is in his second NFL season in 2023. He was selected by the Titans in the first round (18th overall) of the 2022 NFL Draft.

As a rookie, Burks appeared in 11 games with six starts, totaling 33 receptions for 444 yards and one touchdown. His reception total tied for third place on the team, while his yardage total tied for

third on the squad. Among NFL rookies in 2022, Burks' 444 receiving yards ranked ninth.

In three seasons (2019-21) at the University of Arkansas, Burks appeared in 32 career games with 30 starts. He totaled 146 receptions for 2,399 yards and 18 touchdowns to go along with 32 rushing attempts for 222 vards and one score. He returned 13 punts for 134 vards (10.3-vard average) and returned 11 kickoff returns for 226 yards (20.5 avg.).

At the conclusion of his collegiate career, he ranked sixth in Razorbacks history in career receptions and receiving yards, and his touchdown reception total tied for fifth all-time. He set an Arkansas record with 10 career 100-yard receiving games, including a school-record six 100yard receiving performances in his final year.

Burks earned All-SEC honors in each of his three seasons: in 2019, second-team All-SEC as a returner and All-Freshman as a receiver: secondteam All-SEC in 2020; and first-team All-SEC in 2021.

The Warren, Ark., native was drafted with the highest pick of any Arkansas player since Darren McFadden was taken fourth overall in 2008, and Burks was the first Arkansas wide receiver to be selected in the first round since Matt Jones was taken 21st overall by Jacksonville in 2006.

As a junior in 2021, Burks was named first-team All-SEC after totaling 66 receptions (seventh in the SEC) for 1,104 yards (fourth) and 11 touchdowns (fourth). His 92.0 receiving yards per game ranked third in the SEC behind only Jameson Williams (104.8) and Wan'Dale Robinson



As a sophomore in 2020, he was named second-team All-SEC after contributing 51 receptions for 820 yards and seven touchdowns. His 91.1 receiving yards per game ranked third in the SEC behind only Elijah Moore (149.1) and DeVonta Smith (142.8).

2023 Game Notes:

> At New Orleans (9/10), caught two passes for 18 yards and rushed once for nine yards.

> Against the Los Angeles Chargers (9/17), led the offense with 76 receiving yards on three catches. He registered a career-long 70-yard catch in the second quarter, leading to a touchdown two plays later. It was the team's longest reception since a 75-yard touchdown catch by Corey Davis against Detroit on Dec. 20, 2020.

At Cleveland (9/24), caught one pass for five yards and forced a 26-yard pass interference penalty in the second quarter.

Against Cincinnati (10/1), at Indianapolis (10/8) and against Baltimore (10/15), he was inactive with a knee injury.

> Against Atlanta (10/29), returned to the lineup but did not record a catch.

At Pittsburgh (11/2), posted two receptions for 23 yards before leaving the game late in the fourth quarter with an injury. In the fourth quarter, he caught a 21-yard pass from Will Levis from the Titans' eight-yard line.

At Tampa Bay (11/12), at Jacksonville (11/19) and against Carolina (11/26), he was inactive with a concussion.

> Against Indianapolis (12/3), he returned after missing three games. > At Miami (12/11), started and recorded a one-yard reception and a fiveyard rushing attempt.

Burks' Career Regular Season Statistics:

Year	Team	GP	GS	Rec	Yds	Avg	Lg	TD
2022	Ten	11	6	33	444	13.5	51	1
2023	Ten	7	6	9	123	13.7	70	0
Totals		18	12	42	567	13.5	70	1

Burks' Regular Season Single-Game Highs:

Receptions - 7 at Green Bay (11/17/22) Receiving Yards - 111 at Green Bay (11/17/22) Long Reception - 70 vs. Los Angeles Chargers (9/17/23) Receiving Touchdowns - 1 at Philadelphia (12/4/22)

#10 • WR DeANDRE HOPKINS

6-1, 212, 11th Year/1st with Titans, Clemson Click for complete bio

Wide receiver DeAndre Hopkins is in his 11th NFL season and his first campaign with the Titans in 2023. He was signed by the team prior to training camp

Hopkins entered the league as the 27th overall pick in the 2013 NFL Draft out of Clemson and spent his first seven seasons with the Houston Texans before being traded to the Arizona Cardinals in 2020.

In his first 10 seasons, Hopkins established himself as one of the premier receivers in NFL history. During that 10-year period, he ranked first in receptions (853), first in first-down receptions (594), second in receiving yards (11,298), fourth in receiving touchdowns (71), and first in receptions of 25-plus vards (102).

From 2013 through 2022, Hopkins surpassed 100 receptions four times, had six seasons reaching 1,000 receiving yards, recorded three seasons with at least 10 touchdowns, and posted 100 or more receiving yards in a game 40 times.

He has been named to five Pro Bowls (2015, 2017-20) and received AP All-Pro honors four times-first-team All-Pro from 2017 to 2019 and second-team All-Pro in 2020.

Through 2022, he had at least one reception in all 145 career games he played during the regular season. That represents the longest active streak in the NFL at the conclusion of 2022 and the fourth-longest streak in the Super Bowl era to begin a career. Hopkins was the only NFL player to have 100-plus receptions every season between 2018-20.

During the 2022 campaign with the Cardinals, Hopkins finished with a team-high 64 receptions for 717 yards (second on the team) and three touchdowns despite being limited to nine contests. His average of 7.1 receptions per game ranked fourth in the NFL among all players. His three games with 10-plus receptions matched the second most in franchise



annals behind Larry Fitzgerald's four such performances in 2017.

At the conclusion of his tenure with the Texans (2013-19), Hopkins owned several franchise records, including franchise marks for career receiving average (13.6), receptions in a season (115 in 2018; tied Andre Johnson, 2008), receiving touchdowns in a season (13 in 2017) and receiving first downs in a season (83 in 2015). When he left Houston, he ranked second on the franchise's all-time career charts in receptions (632), receiving yards (8,602) and touchdown catches (54), trailing only **Andre Johnson** in each category.

The Central, S.C., native appeared in 39 games with 32 starts over three seasons (2010-12) at Clemson and totaled 206 receptions for 3,020 yards and 27 touchdowns. He left Clemson ranked first in school history in receiving yards, first in receiving touchdowns, first in 100-yard receiving games (12) and second in receptions. As a junior (2012), he led the team with 82 receptions for 1,405 yards and 18 touchdowns.

2023 Game Notes:

> At New Orleans (9/10), made his Titans debut and led the team with seven receptions for 65 yards, including a 16-yard catch to convert a thirdand-10 in the fourth quarter. He was the first Titans player with seven receptions in a contest since Treylon Burks (seven) at Green Bay on Nov. 17, 2022.

> Against the Los Angeles Chargers (9/17), tied for the team lead with four receptions and ranked third on the squad with 40 receiving yards. In the fourth quarter, he helped set up a go-ahead touchdown with a 14-yard catch to convert a third down. In overtime, he helped set up the game-winning field goal with another 14-yard grab.

> At Cleveland (9/24), totaled a team-best 48 receiving yards on three receptions. All three of his receptions resulted in first downs, including a 26-yarder in the second quarter.

> Against Cincinnati (10/1), registered a team-high 63 receiving yards on four receptions. In the second quarter, he caught a 38-yard pass from Ryan Tannehill to convert a third down, leading to a Titans touchdown two plays later.

> At Indianapolis (10/8), appeared in his 150th career game (regular season) and led the Titans with eight receptions and 140 receiving yards, averaging 17.5 yards per catch. In the third quarter, he recorded catches of 16 yards and 36 yards on consecutive plays, leading to a Titans touchdown on the following play. He hauled in a 20-yard pass later in the third quarter during a drive that ended in a field goal, and he caught a 25-yard pass in the fourth quarter. He registered his 40th career 100-yard receiving game, his first as a member of the Titans, and his first since Oct. 30, 2022 at Minnesota as a member of the Arizona Cardinals. It was the Titans' first individual 100yard receiving effort since Treylon Burks had 111 yards at Green Bay on Nov. 17, 2022, and Hopkins' 140 yards were the most by any Titans player in a game since A.J. Brown's 145 yards against the San Francisco 49ers on Dec. 23, 2021. Hopkins' eight receptions were his most in a game since a nine-catch effort against the San Francisco 49ers on Nov. 21, 2022 as a member of the Arizona Cardinals. It was the Titans' highest single-game total since A.J. Brown's 11 receptions against the 49ers on Dec. 23, 2021. Concluding the game with career totals of 879 receptions for 11,654 yards and 71 touchdowns, Hopkins recorded the fifth-highest total of receptions in

a player's first 150 career games in NFL history. The only players to catch more passes in their first 150 games were Antonio Brown (928 receptions in 146 games), Marvin Harrison (907), Andre Johnson (900) and Julio Jones (890). He became the fourth player in NFL history with at least one catch in each of his first 150 games, joining Marvin Harrison (190 consecutive games), Keyshawn Johnson (167) and Marshall Faulk (158).

Against Baltimore (10/15), caught one pass for 20 yards.

Against Atlanta (10/29), led the team with 128 receiving yards and three touchdowns on four catches (32.0 avg.). It was his first career game with at least 100 receiving yards and three touchdown receptions. He logged his 13th career game with at least two touchdown receptions and his second career game with three touchdown receptions (Oct. 8, 2017 vs. Kansas City). It was his 41st career 100-yard receiving game and his second as a member of the Titans. In the first quarter, he caught his first touchdown as a member of the Titans on a 47-yard pass from Will Levis. It was Levis' first career touchdown pass, and Hopkins became the third player in NFL history to catch the first career touchdown pass of four different players, joining Marvin Harrison and Joey Galloway. He added a 16-yard touchdown reception in the second quarter and a 61-yard touchdown catch in the third quarter. The latter tied for the fourth-longest reception of his career.

> At Pittsburgh (11/2), tied for the team lead with four receptions for 60 yards. He added a five-yard rushing attempt. In the first quarter, he converted a first-and-23 with a 29-yard reception. His 546 receiving yards ranked third for the franchise in its "Titans era" (1999 to present) for a player in the team's first eight games of a season, trailing only Derrick Mason's 599 yards in 2004 and Mason's 592 yards in 2003.

At Tampa Bay (11/12), totaled three receptions for 27 yards, including a 15-yard reception on the first offensive play of the game.

> At Jacksonville (11/19), led the team with four receptions and 59 receiving yards, including a touchdown. On the final play of the third quarter, he caught a 43-yard touchdown pass from Will Levis. He became the 40th player in NFL history with 75 or more touchdown catches.

> Against Carolina (11/26), led the team with 49 receiving yards and tied for third on the team with three receptions, including a pair of 19-yard grabs. He had a 19-yard reception on the first offensive play of the game.

> Against Indianapolis (12/3), led the team with five receptions and 75 yards, including a touchdown. In the second quarter, he gained 27 yards on his 900th career reception, setting up a touchdown on the ensuing play. He became the 25th player in NFL history to reach 900 career receptions. Later in the second quarter, he caught an 18-yard pass from Will Levis to become the 29th player in NFL history to reach the 12,000-yard career receiving mark. In the fourth quarter, he scored on a three-yard reception to secure his eighth career season with at least five touchdown catches. He became the fifth NFL player to record 900 receptions (903), 12,000 receiving yards (12,072) and 75 receiving touchdowns (76) within his first 11 seasons, joining Marvin Harrison, Jerry Rice, Brandon Marshall and Larry Fitzgerald. He became the 17th all-time player and the only active player to hit all three numbers within a career, regardless of number of seasons accumulated. At 31 years and 180 days old, he became the fourth-youngest player in NFL history to reach 12,000 career receiving yards, trailing only Randy Moss (30 years and 306 days), Julio Jones (30 years and 317 days) and Fitzgerald (31 years and 77 days). In his 157th career game, he tied Marshall (157) as the fifth-fastest player in NFL history to reach 900 career receptions. Only Antonio Brown (143), Harrison (149), Andre Johnson (150) and Jones (153) reached the mark in fewer games.

> At Miami (12/11), led the team with seven receptions and 124 receiving yards, including a touchdown. He produced his 42nd career 100-yard receiving game and his third 100-yard game as a member of the Titans. It was his 20th career performance with at least seven receptions, 100 receiving yards and one touchdown reception. Additionally, he extended his active streak to 158 consecutive games with a reception—every game he has played since he entered the NFL. He tied Marshall Faulk (158) for the third-longest such streak to begin a career in NFL history behind only Marvin Harrison (190 consecutive games) and Keyshawn Johnson (167). Late in the second quarter, he caught a 45-yard pass from Will Levis, leading to a field goal as time expired in the half. In the final two minutes of the game, he helped set up the game-winning score with a 36-yard reception. With six touchdown catches over a seven-game span, he tied Tampa Bay's Mike Evans for the second-best total in the NFL behind only Dallas' CeeDee Lamb (seven).

ROSTERS

STATISTICS

TennesseeTitans.com/Media

Hopkins' Career Regular Season Statistics:

Year	Team	GP	GS	Rec	Yds	Avg	Lg	TD
2013	Hou	16	16	52	802	15.4	66	2
2014	Hou	16	16	76	1,210	15.9	76t	6
2015	Hou	16	16	111	1,521	13.7	61t	11
2016	Hou	16	16	78	954	12.2	51	4
2017	Hou	15	15	96	1,378	14.4	72t	13
2018	Hou	16	16	115	1,572	13.7	49t	11
2019	Hou	15	15	104	1,165	11.2	43t	7
2020	Ari	16	16	115	1,407	12.2	60	6
2021	Ari	10	10	42	572	13.6	55	8
2022	Ari	9	9	64	717	11.2	33t	3
2023	Ten	13	13	57	898	15.8	61t	6
Totals		158	158	910	12,196	13.4	76t	77

Hopkins' Career Postseason Statistics:

Year	Team	GP	GS	Rec	Yds	Avg	Lg	TD
2015	Hou	1	1	6	69	11.5	17	0
2016	Hou	2	2	11	132	12.0	38	1
2018	Hou	1	1	5	37	7.4	13	0
2019	Hou	2	2	15	208	13.9	41	0
Playoff	Totals	6	6	37	446	12.1	41	1

Hopkins' Regular Season Single-Game Highs:

Receptions - 14 at San Francisco (9/13/20) Receiving Yards - 238 vs. Tennessee (11/30/14) Long Reception - 76t vs. Washington (9/7/14) Touchdowns - 3 (Twice, last vs. Atlanta, 10/29/23)

Hopkins' Playoff Single-Game Highs:

Receptions - 9 at Kansas City (1/12/20) Receiving Yards - 118 at Kansas City (1/12/20) Long Reception - 41 vs. Buffalo (1/4/20) Touchdowns - 1 vs. Oakland (1/7/17)

NFL LEADERS SINCE 2013

Since entering the NFL as a first-round pick in 2013, Titans wide receiver **DeAndre Hopkins** ranks among the league leaders in several receiving categories.

Most receptions since 2013:

Play	/er	Current/Last Team	Receptions
1.	DeAndre Hopkins	Tennessee Titans	910
2.	Keenan Allen	Los Angeles Chargers	904
3.	Travis Kelce	Kansas City Chiefs	894
4.	Davante Adams	Las Vegas Raiders	845
5.	Stefon Diggs	Buffalo Bills	790
6.	Antonio Brown	Tampa Bay Buccaneers	777
7.	Julio Jones	Philadelphia Eagles	775
8.	Mike Evans	Tampa Bay Buccaneers	745
9.	Jarvis Landry	New Orleans Saints	713
10.	Zach Ertz	Arizona Cardinals	709

Most receiving vards since 2013:

Play	/er	Current/Last Team	Receiving Yards
1.	DeAndre Hopkins	Tennessee Titans	12,196
2.	Julio Jones	Philadelphia Eagles	11,488
3.	Mike Evans	Tampa Bay Buccaneers	11,445
4.	Travis Kelce	Kansas City Chiefs	11,240
5.	Keenan Allen	Los Angeles Chargers	10,530
6.	Davante Adams	Las Vegas Raiders	10,504
7.	Antonio Brown	Tampa Bay Buccaneers	10,229
8.	Tyreek Hill	Miami Dolphins	9,882
9.	Stefon Diggs	Buffalo Bills	9,805
10.	Brandin Cooks	Dallas Cowboys	9,150

Most receiving touchdowns since 2013:

Play	/er	Current/Last Team	Receiving TDs
1.	Mike Evans	Tampa Bay Buccaneers	91
	Davante Adams	Las Vegas Raiders	91
3.	DeAndre Hopkins	Tennessee Titans	77
4.	Antonio Brown	Tampa Bay Buccaneers	76
5.	Tyreek Hill	Miami Dolphins	75
6.	Travis Kelce	Kansas City Chiefs	74
7.	Stefon Diggs	Buffalo Bills	67
8.	Jimmy Graham	New Orleans Saints	63
9.	Odell Beckham	Baltimore Ravens	59
	Keenan Allen	Los Angeles Chargers	59
	Adam Thielen	Carolina Panthers	59

Most 100-yard receiving games since 2013:

		100-Yard	
yer	Current/Last Team	Rec Games	
Julio Jones	Philadelphia Eagles	50	
Antonio Brown	Tampa Bay Buccaneers	43	
DeAndre Hopkins	Tennessee Titans	42	
Davante Adams	Las Vegas Raiders	40	
Keenan Allen	Los Angeles Chargers	38	
Travis Kelce	Kansas City Chiefs	37	
Stefon Diggs	Buffalo Bills	36	
Mike Evans	Tampa Bay Buccaneers	36	
Tyreek Hill	Miami Dolphins	33	
Amari Cooper	Cleveland Browns	33	
	Julio Jones Antonio Brown DeAndre Hopkins Davante Adams Keenan Allen Travis Kelce Stefon Diggs Mike Evans Tyreek Hill	Julio JonesPhiladelphia EaglesAntonio BrownTampa Bay BuccaneersDeAndre HopkinsTennessee TitansDavante AdamsLas Vegas RaidersKeenan AllenLos Angeles ChargersTravis KelceKansas City ChiefsStefon DiggsBuffalo BillsMike EvansTampa Bay BuccaneersTyreek HillMiami Dolphins	Julio JonesPhiladelphia Eagles50Antonio BrownTampa Bay Buccaneers43DeAndre HopkinsTennessee Titans42Davante AdamsLas Vegas Raiders40Keenan AllenLos Angeles Chargers38Travis KelceKansas City Chiefs37Stefon DiggsBuffalo Bills36Mike EvansTampa Bay Buccaneers36Tyreek HillMiami Dolphins33

CONSECUTIVE GAMES WITH RECEPTION

DeAndre Hopkins has at least one reception in every game he has played during his career. He owns the longest active streak in the NFL, and he is tied for the third-longest streak to begin a career in the Super Bowl era (since 1966).

Most consecutive games with at least one reception, active streak:

Play	/er	Current Team	Games	
1.	DeAndre Hopkins	Tennessee Titans	158	
2.	Travis Kelce	Kansas City Chiefs	155	
3.	Stefon Diggs	Buffalo Bills	132	
4.	Davante Adams	Las Vegas Raiders	127	
5.	Zach Ertz	Arizona Cardinals	123	
6.	George Kittle	San Francisco 49ers	95	
7.	Evan Engram	Jacksonville Jaguars	90	
8.	Keenan Allen	Los Angeles Chargers	71	
9.	Mike Evans	Tampa Bay Buccaneers	68	
10.	Tyreek Hill	Miami Dolphins	67	

Consecutive games with a reception to begin a career, Super Bowl era (1966-present):

Play	/er	Position	Games	
1.	Marvin Harrison	WR	190	
2.	Keyshawn Johnson	WR	167	
3.	DeAndre Hopkins	WR	158 (active)	
	Marshall Faulk	RB	158	
5.	Jeremy Shockey	TE	136	
6.	Calvin Johnson	WR	135	
7.	Stefon Diggs	WR	132 (active)	
8.	Michael Crabtree	WR	120	
9.	Allen Robinson	WR	116	
10.	Randy Moss	WR	101	

Page 66

PLAYERS WITH 900/12,000/75

Wide receiver **DeAndre Hopkins** is one of 17 players in NFL history to reach 900 receptions, 112,000 receiving yards and 75 touchdown catches during a career.

Players in NFL history with 900 receptions, 12,000 receiving yards and 75 touchdown catches:

Player	Games	Receptions	Yards	Rec TDs
Jerry Rice HOF	303	1,549	22,895	197
Larry Fitzgerald	263	1,432	17,492	121
Tony Gonzalez HOF	270	1,325	15,127	111
Marvin Harrison HOF	190	1,102	14,580	128
Cris Carter HOF	234	1,101	13,899	130
Tim Brown HOF	255	1,094	14,934	100
Terrell Owens HOF	219	1,078	15,934	153
Anquan Boldin	202	1,076	13,779	82
Reggie Wayne	211	1,070	14,345	82
Steve Smith Sr.	219	1,031	14,731	81
Isaac Bruce HOF	223	1,024	15,208	91
Hines Ward	217	1,000	12,083	85
Randy Moss HOF	218	982	15,292	156
Brandon Marshall	179	970	12,351	83
Andre Reed HOF	234	951	13,198	87
Antonio Brown	146	928	12,291	83
DeAndre Hopkins	158	910	12,196	77

HOF - Member of the Pro Football Hall of Fame

Among the players to accomplish the feat, Hopkins joined **Marvin Harrison**, **Jerry Rice**, **Brandon Marshall** and **Larry Fitzgerald** as the NFL's only players to reach each of the milestones—900 receptions, 12,000 receiving yards and 75 receiving touchdowns—within his first 11 seasons.

Players in NFL history with 900 receptions, 12,000 receiving yards and 75 receiving touchdowns in their first 11 seasons:

	First 11			
Player	Seasons	Receptions	Yards	Rec TDs
Marvin Harrison	1996–2006	1,022	13,697	122
Jerry Rice	1985–1995	942	15,123	146
Brandon Marshall	2006–2016	941	12,061	82
DeAndre Hopkins	2013–2023	910	12,196	77
Larry Fitzgerald	2004–2014	909	12,151	89

QUICKEST TO 900

On Dec. 3, 2023 against the Indianapolis Colts, DeAndre Hopkins recorded his 900th career reception in his 157th career game. He tied Brandon Marshall for the fifth-fewest games needed to reach the mark in NFL history.

Fewest games needed to reach 900 career receptions, NFL history:

Pla	yer	Games to Reach 900 Receptions
1.	Antonio Brown	143
2.	Marvin Harrison	149
3.	Andre Johnson	150
4.	Julio Jones	153
5.	DeAndre Hopkins	s 157
	Brandon Marshall	157

HOPKINS' CAREER 100-YARD RECEIVING GAMES

		10/10					TR
Date	Орр	W/L	Rec.	Yds.	Avg.	Lg	TD
11/30/14	Tennessee	W	9	238	26.4	58t	2
10/29/17	at Seattle	L	8	224	28.0	72t	1
12/15/18	at NY Jets	W	10	170	17.0	45t	2
10/8/15	Indianapolis	L	11	169	15.4	34	0
9/30/18	at Indianapolis	W	10	169	16.9	30	1
12/20/20	Philadelphia	W	9	169	18.8	45	1
10/30/22	at Minnesota	L	12	159	13.3	33	1
10/4/15	at Atlanta	L	9	157	17.4	28	0
10/7/18	Dallas	W	9	151	16.8	49	0
9/13/20	at San Francisco		14	151	10.8	33	0
12/10/17	San Francisco	L	11	149	13.5	29t	2
10/18/15	at Jacksonville	W	10	148	14.8	29	2
12/30/18	Jacksonville	W	12	147	12.3	43	0
10/8/23	at Indianapoli	<u>s L</u>	8	140	17.5	36	0
9/27/20	Detroit	L	10	137	13.7	30	0
12/13/20	at NY Giants	W	9	136	15.1	41	0
10/11/20	at NY Jets	W	6	131	21.8	45	1
10/29/23	Atlanta	W	4	128	32.0	61t	3
11/15/20	Buffalo	W	7	127	18.1	43t	1
11/27/17	at Baltimore	L	7	125	17.9	39	0
12/11/23	at Miami	W	7	124	17.7	45	1
1/1/17	at Tennessee	L	7	123	17.6	51	0
12/8/19	Denver	L	7	120	17.1	43t	
12/15/19	at Tennessee	W	6	119	19.8	35	0
11/22/15	NY Jets	W	5	118	23.6	61t	2
1/12/20 *	at Kansas City	L	9	118	13.1	38	0
9/15/13	Tennessee	W	7	117	16.7	28	1
12/27/15	at Tennessee	W	7	117	16.7	44	1
9/21/14	at NY Giants	L	6	116	19.3	49	0
11/2/14	Philadelphia	L	6	115	19.2	45	
9/18/16	Kansas City	W	7	113	16.1	35	1
11/12/17	at LA Rams	L	7	111	15.9	36	0
9/9/19	at New Orleans	L	8	111	13.9	38	2
9/16/18	at Tennessee	L	6	110	18.3	31	1
10/27/19	Oakland	W	11	109	9.9	21	0
10/20/14	at Pittsburgh	L	6	108	18.0	32	0
10/1/17	Tennessee	W	10	107	10.7	21	1
10/20/19	at Indianapolis	L	9	106	11.8	21	1
11/4/18	at Denver	W	10	105	10.5	16t	1
12/23/18	at Philadelphia	L	9	104	11.6	18	0
10/25/20	Seattle	W	10	103	10.3	35t	1
10/20/22	New Orleans	W	10	103	10.3	18	0
9/27/15	Tampa Bay	W	8	101	12.6	29	1
* Playoffs							

STATISTICS

YOUNGEST TO 12,000

On Dec. 3, 2023, **DeAndre Hopkins** had 75 yards against the Indianapolis Colts to surpass 12,000 receiving yards for his career. At 31 years, 180 days old, he became the fourth-youngest player in NFL history to reach the milestone.

Youngest players in NFL history to reach 12,000 career receiving yards:

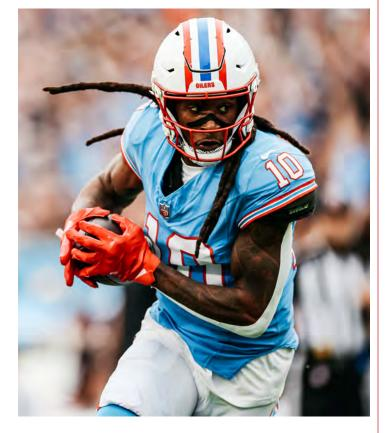
Pla	yer	Age Reaching 12,000 Yards
1.	Randy Moss	30 years, 306 days
2.	Julio Jones	30 years, 317 days
3.	Larry Fitzgerald	31 years, 77 days
4.	DeAndre Hopkins	31 years, 180 days

RECEPTIONS PER GAME IN 2022

DeAndre Hopkins totaled 64 receptions for 717 yards and three touchdowns in 2022 despite being limited to nine games. His average of 7.1 receptions per game ranked fourth in the NFL among all players.

Most receptions per game in 2022:

					Receptions
Play	/er	Team	Games	Receptions	Per Game
1.	Cooper Kupp	LA Rams	9	75	8.3
2.	Justin Jefferson	Minnesota	17	128	7.5
3.	Ja'Marr Chase	Cincinnati	12	87	7.3
4.	DeAndre Hopkins	Arizona	9	64	7.1
5.	Tyreek Hill	Miami	17	119	7.0
6.	Chris Godwin	Tampa Bay	15	104	6.9
7.	Stefon Diggs	Buffalo	16	108	6.8
8.	Amon-Ra St. Brown	Detroit	16	106	6.6
	Keenan Allen	LA Chargers	s 10	66	6.6
10.	Travis Kelce (TE)	Kansas City	17	110	6.5



#15 • WR NICK WESTBROOK-IKHINE

6-2, 211, 4th Year, Indiana <u>Click for complete bio</u>

Wide receiver **Nick Westbrook-Ikhine** is in his fourth NFL season in 2023. He was originally signed by the Titans as a rookie free agent on May 7, 2020.



Page 67

From the beginning of 2021, his second year in the NFL, through his third year, Westbrook-Ikhine led the Titans in receiving yards (873) and touchdown catches (seven), and his 63 receptions in that time tied for first place.

In 2022, Westbrook-Ikhine appeared in all 17 games with a careerhigh 13 starts. He posted 25 catches for 397 yards and three touchdowns.

In 2021, he played in 16 games with seven starts. He ranked second on the team and set career highs with 38 receptions, 476 receiving yards and four touchdown catches, and he added three tackles on special teams. Westbrook-Ikhine was named the team's 2021 recipient of the Ed Block Courage Award.

As a rookie in 2020, he appeared in 14 games with one start and totaled three receptions for 33 yards, two special teams tackles and one reception for a two-point conversion. In one playoff game, he registered two catches for 17 yards and a special teams tackle.

A native of Lake Mary, Fla., he appeared in 52 games with 36 starts at Indiana University, where he totaled 144 receptions for 2,226 yards with 16 touchdowns over four seasons. He ranked sixth in school history in catches, seventh in yardage and touchdowns, and tied for seventh in 100-yard receiving games (six). He became the seventh Hoosier to reach 125 receptions and 2,000 yards. As a senior in 2019, he caught 42 passes for 572 yards and five touchdowns.

2023 Game Notes:

> At New Orleans (9/10), ranked second on the team with four receptions and 58 receiving yards. He recorded catches of 21 and 24 yards in a span of three plays in the fourth quarter to help set up a field goal.

> Against the Los Angeles Chargers (9/17), caught three passes for 25 yards, including a four-yard touchdown with 2 minutes and 22 seconds remaining in the fourth quarter. It was his first touchdown reception of the season and his eighth career touchdown reception.

> Against Cincinnati (10/1), led the team with five receptions and finished second on the squad with 51 receiving yards. In the second quarter, he caught a 13-yard touchdown pass from Ryan Tannehill for his ninth career touchdown catch. Later in the second quarter, he added a 22-yard reception that preceded a Titans touchdown on the following play. During the contest he reached the 1,000-yard career receiving plateau.

> At Indianapolis (10/8), caught one pass for nine yards.

> Against Baltimore (10/15), led the offense with three receptions for 25 yards.

> Against Atlanta (10/29), hauled in a 33-yard touchdown pass from Will Levis in the fourth quarter. The play ultimately provided the winning margin in the 28-23 victory. It was his third touchdown reception of 2023 and his 10th career touchdown catch.

> At Pittsburgh (11/2), hauled in a 23-yard pass from Will Levis in the second quarter during a touchdown drive.

- > At Tampa Bay (11/12), caught one pass for nine yards.
- > At Jacksonville (11/19), registered one catch for seven yards.

> Against Carolina (11/26), tied for the team lead with four receptions and tied for third on the team with 41 receiving yards. He helped set up a field goal at the end of the first half with an 18-yard reception.

> Against Indianapolis (12/3), turned a pass from Will Levis into a 28yard gain in the fourth quarter during a touchdown drive.

> At Miami (12/11), totaled 28 yards on a pair of receptions. He helped set up the first of the team's final two touchdowns in the comeback win with a 23-yard grab. He capped the drive by scoring his second career two-point conversion on a pass from Will Levis.

Westbrook-Ikhine's Career Regular Season Statistics:

Year	Team	GP	GS	Rec	Yds	Avg	Lg	TD
2020	Ten	14	1	3	33	11.0	19	0
2021	Ten	16	7	38	476	12.5	46	4
2022	Ten	17	13	25	397	15.9	63t	3
2023	Ten	13	8	27	337	12.5	33t	3
Totals		60	29	93	1,243	13.4	63t	10

STATISTICS



Westbrook-Ikhine's Career Postseason Statistics:

Year	Team	GP	GS	Rec	Yds	Avg	Lg	TD
2020	Ten	1	0	2	17	8.5	12	0
2021	Ten	1	0	0	0	-	0	0
Totals		2	0	2	17	8.5	12	0

Westbrook-Ikhine's Regular Season Single-Game Highs: Receptions - 7 vs. Houston (11/21/21) Receiving Yards - 119 vs. Denver (11/13/22) Long Reception - 63t vs. Denver (11/13/22)

Receiving Touchdowns - 2 vs. Denver (11/13/22)

Westbrook-Ikhine's Playoff Single-Game Highs:

Receptions - 2 vs. Baltimore (1/10/21) Receiving Yards - 17 vs. Baltimore (1/10/21) Long Reception - 12 vs. Baltimore (1/10/21)

MORE TITANS WIDE RECEIVERS

14 - WR COLTON DOWELL

6-3, 312, Rookie, Tennessee-Martin

> The Titans selected Colton Dowell with the 228th overall pick in the seventh round of the 2023 NFL Draft.

➢ During six seasons at Tennessee-Martin, Dowell appeared in 47 games with 34 starts and recorded 177 receptions for 2,796 yards and 19 touchdowns. He established a new UT-Martin record for career receiving yardage and also registered 11 career 100,vard receiving performances



100-yard receiving performances. ➤ He earned first-team All-OVC honors in 2020 and 2022 and second-

team All-OVC honors in 2019 and 2021.

> As a graduate in 2022, he started all 11 games for the Skyhawks at wide receiver and tallied 67 receptions for 1,036 yards and six touchdowns to lead the team to an OVC Championship. He became the fourth player in program history to eclipse 1,000 receiving yards in a season, averaging 15.5 yards per reception and 94.7 all-purpose yards per game. Within the conference, he finished in the top five in receptions (second), receiving yards (second), receiving yards per game (second) and touchdowns (fourth). Among all FCS players, he ranked ninth in receiving yards per game, 13th in receiving yards and 19th in receptions per game.

> As a senior in 2021, he started six games for the Skyhawks before suffering a season-ending injury. His totals included 22 receptions for 398 yards and two touchdowns.

➢ He is a native of Lebanon, Tenn.

2023 Game Notes:

- > Against Cincinnati (10/1), made his NFL debut.
- > Against Carolina (11/26), led the team with two special teams tackles.

5 - WR KEARIS JACKSON 5-11, 196, Rookie, Georgia

> Kearis Jackson (first name pronounced "key-AIRiss") was signed by the Titans as a rookie free agent following the 2023 NFL Draft.

➢ Jackson appeared in 55 games with 14 starts over five seasons at Georgia (2018-22). His career totals included 78 receptions for 1,107 yards and four touchdowns, and he also returned 35 kickoffs for 805 yards and 42 punts for 338 yards.



> As a graduate in 2022, he played in all 15 games with three starts and finished with 21 receptions for 320 yards. He also returned 18 kickoffs for 391 yards. His efforts helped the Bulldogs to a perfect 15-0 record, an SEC championship and a second consecutive national championship.

> As a senior in 2021, he played in 15 games with two starts, totaling 16 receptions for 194 yards and one touchdown to go along with 22 punt returns for 189 yards (8.6-yard average) and six kickoff returns for 116 yards. He helped the Bulldogs to an FBS championship.

He is a native of Fort Valley, Ga.

2023 Game Notes:

> At New Orleans (9/10), returned four punts for 37 yards (9.3 avg.), including a 14-yard return, in his NFL debut.

> Placed on injured reserve on Sept. 22, 2023.

11 - WR CHRIS MOORE

6-1, 200, 4th Year/1st with Titans, Cincinnati > Chris Moore was signed by the Titans as an unrestricted free agent on April 19, 2023 after spending five seasons with the Baltimore Ravens (2016-20) and two seasons with the Houston Texans (2021-22).



> In 2022, he appeared in 16 games with seven starts for the Texans and tallied career highs in receptions (48) and receiving yards (548) to go along with two receiving scores.

> After being selected by the Ravens in the fourth round (107th overall) of the 2016 NFL Draft, Moore recorded 47 receptions for 511 yards with four touchdowns in five seasons with the team. He also excelled on special teams with the Ravens in returning kicks, as well as in punt coverage where he scored two touchdowns, one on a block return in 2016 and one recovering a loose ball in 2017.

> Moore played four seasons at the University of Cincinnati (2012-15), where he amassed 119 receptions for 2,301 yards and 26 touchdowns in 50 games played (34 starts). He left the school as the Bearcats' all-time leader in touchdown receptions and ranked sixth in receiving yards in program history.

> He is a native of Tampa, Fla.

2023 Game Notes:

> At New Orleans (9/10), made his Titans debut.

> Against the Los Angeles Chargers (9/17), caught a 49-yard pass from Ryan Tannehill in the fourth quarter to help set up a touchdown six plays later. It was the third-longest reception of his career.

> At Cleveland (9/24), totaled 41 yards on a pair of receptions, including a 33-yard catch on a pass from Ryan Tannehill late in the second quarter to convert a fourth down.



GAME PREVIEW

TEAM NOTES

> Against Cincinnati (10/1), caught a 44-yard pass from Ryan Tannehill in the second quarter. It was his third consecutive games with a reception of at least 33 yards.

> At Pittsburgh (11/2), caught a 29-yard pass from Will Levis in the fourth quarter.

> At Jacksonville (11/19), led the Titans with 87 scrimmage yards, including 38 rushing yards and 49 receiving yards. His scrimmage yardage total was the third-best figure of his career. In the first quarter, he rushed for a 38-yard gain on a reverse, logging the longest rushing attempt of his career. In the fourth quarter, his 49-yard reception helped set up a Titans touchdown. It tied for his longest reception of the season and tied for the third-longest catch of his career. It was also his third reception of the season of 40-plus yards.

> Against Carolina (11/26), appeared in his 100th NFL game (regular season) and totaled three receptions for 41 yards. He added a 21-yard kickoff return—his first kickoff return as a member of the Titans and his first since 2019 as a member of the Baltimore Ravens. In the fourth quarter, he caught a 22-yard pass from Will Levis in the fourth quarter.

> At Miami (12/11), caught a 22-yard pass from Will Levis in the second quarter. He added a 23-yard kickoff return.

18 - WR KYLE PHILIPS

5-11, 189, 2nd Year, UCLA

The Titans selected Kyle Philips with the 163rd overall pick in the fifth round of the 2022 NFL Draft.
 As a rookie in 2022, Philips appeared in four games before ending the campaign on injured reserve. He totaled eight receptions for 78 yards and five punt returns for 62 yards (12.4 avg.).



> Started 23 of his 34 games during a four-year career at UCLA, where he totaled 163 receptions for

1,821 yards and 17 touchdowns. He added 25 punt returns for 496 yards (19.8 avg.) with two touchdowns.

> He registered at least one reception in 32 of his 34 college games, including a streak of 29 straight games to end his career.

> At the end of his UCLA career, he ranked fourth on the school's all-time career receptions list. He was the first Bruin to lead the team in receptions in three straight seasons since Craig Bragg from 2001 to 2004.

> As a junior in 2021, he led the Bruins in receptions (59), receiving yards (739) and receiving touchdowns (10). He also led the team in punt returns (nine) and punt return average (22.6).

> As a redshirt freshman in 2019, he posted a career-high 60 receptions for 681 yards and five touchdowns.

> He is a native of San Marcos, Calif.

2023 Game Notes:

Placed on injured reserve on Aug. 31, 2023.

> Activated from injured reserve on Oct. 7, 2023.

> At Indianapolis (10/8), saw his first action of the season after spending the first four games on injured reserve. He gained 12 yards in the first quarter on his only punt return.

> Against Atlanta (10/29), caught three passes for 24 yards.

> At Pittsburgh (11/2), tied for the team lead with four receptions and led the team with 68 receiving yards. His yardage total established a new career high. In the final minute of the first half, he recorded catches of 24 and 21 yards on consecutive plays to help set up a field goal.

> At Tampa Bay (11/12), led the team in receiving yards for the second consecutive week, catching three passes for 61 yards. He hauled in passes from Will Levis of 29 and 23 yards in the fourth quarter.

> At Jacksonville (11/19), caught one pass for 10 yards.



TITANS OFFENSIVE LINEMEN

R

3

Northwestern

Oregon

313

311

CENTERS

No.	Name	Ht	Wt	Exp	College
55	Brewer, Aaron	6-1	295	4	Texas State
62	Levin, Corey	6-4	307	5	Chattanooga
	·				•
GU	ARDS				
No.	Name	Ht	Wt	Exp	College
60	Brunskill, Daniel	6-5	300	5	San Diego State
75	Radunz. Dillon	6-6	301	3	North Dakota State

77 Skoronski, Peter 6-472 Throckmorton, Calvin 6-5

TACKLES

No.	Name	Ht	Wt	Exp	College
71	Dillard, Andre	6-5	315	5	Washington State
79	Duncan, Jaelyn	6-6	306	R	Maryland
66	Hubbard, Chris (IR)	6-4	295	10	Alabama-Birmingham
78	Petit-Frere, Nicholas (IR) 6-5	316	2	Ohio State

#55 • OL AARON BREWER

6-1, 295, 4th Year, Texas State <u>Click for complete bio</u>

Aaron Brewer is in his fourth NFL season in 2023. He was signed by the Titans as an undrafted free agent on May 7, 2020.

In 2022, Brewer played in every game and started every game for the first time in his career. He started 15 contests at left guard and two games at center, and he helped running back **Derrick Henry** finish second in the NFL with 1,538 rushing yards.

In 2021, he appeared in 12 games with a career-high five starts, including three starts at right guard and two starts at left guard.

As a rookie in 2020, he appeared in 12 games with one start at left guard (Nov. 22 at Baltimore) before landing on reserve/COVID-19 for the postseason.

The Dallas, Texas, native appeared in 48 games with 47 consecutive starts in four seasons at Texas State. During his college career, he started at least five games at every position on the offensive line. He totaled eight starts at left tackle, seven starts at left guard, 15 starts at center, five starts at right guard and 12 starts at right tackle.

As a senior, he started all 12 contests at right tackle and earned All-Sun Belt second-team recognition. He was the highest-graded offensive lineman in the Sun Belt Conference (82.8) by Pro Football Focus, surrendering just three combined sacks and hits in 496 snaps in pass protection.

Brewer's Career Regular Season Games Played/Games Started:

Year	Team	GP	GS	Starts by Position
2020	Ten	12	1	LG-1
2021	Ten	12	5	LG-2, RG-3
2022	Ten	17	17	LG-15, C-2
2023	Ten	13	13	C-13
NFL To	otals	54	36	LG-18, RG-3, C-15

Brewer's Career Postseason Games Played/Games Started:							
Year	Team	GP	GS	Starts by Position			
2020	Ten	0	0	-			
2021	Ten	1	0				
Playoff	Totals	1	0				



MEDIA

PLAYER NOTES

#60 • OL DANIEL BRUNSKILL

6-5, 300, 5th Year/1st with Titans, San Diego State <u>Click for complete bio</u>

Daniel Brunskill is in his fifth NFL season and his first campaign with the Titans in 2023. He was signed as an unrestricted free agent on March 20, 2023.

Brunskill joined the Titans after spending four seasons (2019-22) with the San Francisco 49ers. In San Francisco, he appeared in 61 games and

totaled 42 starts, including starts at every offensive line position: one at left tackle, one at left guard, eight at center, 28 at right guard and four at right tackle. During his four years with San Francisco, the 49ers ranked fifth in the NFL in rushing yards (8,7720) and third in rushing touchdowns (84).

Brunskill also arrived in Tennessee with nine games of postseason experience, including a Super Bowl appearance during the 2019 season.

In 2022, Brunskill played in 14 contests with one start at left guard and one start at right guard. He contributed to an offense that ranked fifth in the league in total yards and sixth in scoring.

In 2021, he recorded a career-high 17 starts, all at right guard.

In 2017, Brunskill entered the NFL as an undrafted college free agent with the Atlanta Falcons. He spent two years on Atlanta's practice squad before signing with San Francisco in 2019.

The Valley Center, Calif., native played four seasons at San Diego State University (2013-16), where he appeared in 54 games with 32 starts. He switched from tight end to offensive line prior to his senior season and finished his college career with 15 receptions for 143 yards and three touchdowns.

Brunskill's Career Regular Season Games Played/Games Started:

Year	Team	GP	GS	Starts by Position
2019	SF	14	7	RT-4, RG-2, LT-1
2020	SF	16	16	RG-8, C-8
2021	SF	17	17	RG-17
2022	SF	14	2	RG-1, LG-1
2023	Ten	12	12	RG-12
NFL To	otals	73	54	RG-40, C-8, RT-4, LG-1, LT-1

Brunskill's Career Postseason Games Played/Games Started:

Year	Team	GP	GS	Starts by Position	
2019	SF	3	0		
2021	SF	3	3	RG-3	
2022	SF	3	0		
Playof	Totals	9	3	RG-3	

#71 • OL ANDRE DILLARD

6-5, 315, 5th Year/1st with Titans, Washington State Click for complete bio

Andre Dillard is in his fifth NFL season and his first campaign with the Titans in 2023. He was signed as an unrestricted free agent on March 20, 2023.

Dillard joined the Titans after spending four seasons (2019-22) with the Philadelphia Eagles. In Philadelphia, he played in 43 games with nine starts,

including eight starts at left tackle and one start at right tackle.

In 2022, he appeared in 12 games and added three games played during the postseason. He was part of a team that won the NFC and advanced to Super Bowl LVII.

In 2021, the Eagles led the NFL in rushing offense (159.7 yards/game). Dillard recorded 15 games played and five starts.

As a rookie in 2019, Dillard played in every game and notched four starts—three at left tackle and one at right tackle.

The Eagles selected Dillard in the first round (22nd overall) of the 2019 NFL Draft following his career at Washington State, where he earned All-America honors as a senior after allowing one sack in 722 pass-blocking snaps. He played 42 games during his college career, including 39 starts at left tackle to end his college career for the Cougars.

He is a native of Woodinville, Wash.



Dillard's Career Regular Season Games Played/Games Started:								
Year	Team	GP	GS	Starts by Position				
2019	Phi	16	4	LT-3, RT-1				
2020	Phi	0	0					
2021	Phi	15	5	LT-5				
2022	Phi	12	0					
2023	Ten	12	8	LT-8				

NFL Totals 55 17 LT-16, RT-1

Dillard's Career Postseason Games Played/Games Started:

Year	Team	GP	GS	Starts by Position
2019	Phi	1	0	-
2021	Phi	1	0	
2022	Phi	3	0	
Plavoff	Totals	5	0	

#78 • OL NICHOLAS PETIT-FRERE

6-5, 316, 2nd Year, Ohio State Click for complete bio

Nicholas Petit-Frere (pronounced "puh-TEET FRAIR") is in his second NFL season in 2023. He was selected by the Titans with the 69th overall pick in the third round of the 2022 NFL Draft.



as the only offensive linemen in the franchise's "Titans era" (1999–present) to start at least 16 games as a rookie. Petit-Frere helped running back **Derrick Henry** rush for 1,538 yards, which ranked second in the NFL.

In four seasons at Ohio State, Petit-Frere saw action in 35 career games with 20 starts. He was a member of three consecutive Big Ten Conference championship teams (2018-20) and was a part of two Ohio State teams that qualified for the College Football Playoffs (2019-2020).

As a junior in 2021, he was named first team All-Big Ten by both the coaches and media after starting all 12 games at left tackle, helping Ohio State lead the nation in total offense and scoring offense. He added first-team All-American honors by the Football Writers Association of America and CBS Sports.

As a sophomore in 2020, he received second-team All-Big Ten honors after starting seven games at right tackle for the eighth-ranked rushing attack in the country. He was an Academic All-Big Ten selection. Petit-Frere is a native of Tampa, Fla.

2023 Notes:

Placed on injured reserve on Nov. 11, 2023.

Petit-Fre	ere's Ca	reer <u>R</u>	egular	Season Games Played/Games Started:
Voar	Team	GP	65	Starts by Position

Icai	ream	GI	00	Starts by r Usition	
2022	Ten	16	16	RT-16	
2023	Ten	3	2	RT-1, LT-1	
NFL To	tals	19	18	RT-17, LT-1	

#77 • OL PETER SKORONSKI

6-4, 313, Rookie, Northwestern <u>Click for complete bio</u>

Peter Skoronski was selected by the Titans with the 11th overall pick in the first round of the 2023 NFL Draft.

During a three-year career at Northwestern University, Skoronski started all 33 games at left tackle without missing a game. He earned secondteam All-Big Ten honors as a freshman and first-team



recognition in each of the next two seasons. He became the first offensive lineman in program history to earn two All-Big Ten first-team awards. While he was a three-year starter at left tackle, he possesses the

versatility to move inside to guard. As a junior in 2022, he was named the Rimington-Pace Big Ten

Offensive Lineman of the Year—the first ever by a Northwestern lineman after starting all 12 games at left tackle. He was the first player in school history to become a unanimous first-team All-American and was named first-team All-Big Ten by coaches and media. He finished as a finalist for the

STATISTICS

2022 Outland Trophy, recognizing nation's best college interior lineman on both offense and defense.

When the Titans drafted Skoronski, he became Northwestern's highest draft selection since guard Chris Hinton went to Denver with the fourth pick in 1983, and he was the 11th player in program history to be picked in the first round.

His grandfather, Bob Skoronski Sr., was a left tackle for the Green Bay Packers, playing nine total seasons with the franchise. He was a permanent offensive captain for the Packers under Vince Lombardi and played on five NFL championship teams. In 1976, he was inducted into the Packers Hall of Fame. Bob Skoronski Jr., Peter's father, was an All-Ivy League football player at Yale.

Peter Skoronski attended Maine South High School in Park Ridge, III.

Skoronski's 2023/Career Regular Season Games Played/Games Started:

Year	Team	GP	GS	Starts by Position	
2023	Ten	10	10	LG-10	

Skoronski's College Games Played/Games Started:

Year	Team	GP	GS	Starts by Position
2020	Northwestern	9	9	LT-9
2021	Northwestern	12	12	LT-12
2022	Northwestern	12	12	LT-12
Playoff Totals		33	33	LT-33

MORE TITANS OFFENSIVE LINEMEN

79 - OL JAELYN DUNCAN

6-6, 306, Rookie, Maryland

> Jaelyn Duncan was selected by the Tennessee Titans in the sixth round (186th overall) of the 2023 NFL Draft.

> In five seasons at Maryland (2018-22), Duncan appeared in 42 games with 39 starts. A four-year starter on the offensive line, he won the starting left tackle position one game into his redshirt freshman campaign and went on to earn All-Big Ten honorable mention three times during his career (2020-22).

> As a senior in 2022, he played and started in 12 games at left tackle. He blocked for a Maryland passing offense that ranked third in the Big Ten in 2022 by averaging 259.8 yards per game through the air. Following the season, he was named honorable mention All-Big Ten and selected to participate in the Reese's Senior Bowl.

As a junior in 2021, Duncan appeared in all 13 games with 11 starts at left tackle. He was part of an offense that set a program record for most passing yards in a season with 3,960, protecting quarterback Taulia Tagovailoa, who broke program records in passing yards (3,860), passing touchdowns (26), completions (328), completion percentage (69.2%) and 300-yard passing games (seven). Duncan was named honorable mention All-Big Ten.

Duncan is a native of New Carrollton, Md.

66 - OL CHRIS HUBBARD

6-4, 295, 10th Year/1st with Titans, Alabama-Birmingham

> Chris Hubbard was signed by the Titans as a free agent on July 28, 2023.

> Hubbard entered the NFL as an undrafted rookie free agent with the Steelers in 2013. Over the next nine seasons, he played in 85 total games with 49 starts during his time with the Steelers (2013-17) and Cleveland Browns (2018-22). He recorded 41



starts at right tackle, four starts at right guard and four starts as an extra tight end.

> In 2022, he played in four games with one start for the Browns.

- > In 2019, Hubbard started 13 games at right tackle with the Browns.
- In 2018, he started a career-high 16 games in his first year in Cleveland. > During his college career at Alabama-Birmingham, he appeared in 40 games and notched 29 starts.

> A native of Columbus, Ga., Hubbard's uncle is former NFL player Brentson Buckner, currently the defensive line coach for the Jacksonville Jaquars.

He is a native of Columbus, Ga.

2023 Notes:

Placed on injured reserve on Nov. 25, 2023.

62 - C/G COREY LEVIN

Corey Levin was claimed by the Titans off waivers from the New York Jets on Sept. 1, 2021, rejoining the team that selected him in the sixth round (217th overall) of the 2017 NFL Draft. After spending the first four games of 2021 on the practice squad, he was signed to the 53-man roster on Oct. 8.



In 2022, he appeared in all 17 games, including starts at center in the final three games of the season. > In 2021, he appeared in 12 games as a reserve.

He played in 16 games during his previous stint with the Titans (2017-18) before spending time with Denver and Chicago in 2019 and New England in 2020. He signed with the Jets during the 2021 offseason and was there through the 2021 preseason.

> In 2018, he appeared in all 16 games for the Titans with one start (Oct. 21 vs. the Chargers in London).

> As a rookie in 2017, Levin spent the entire season on the 53-man roster but did not see game action. He was inactive 14 times and did not play in two other contests.

A native of Dacula, Ga., he appeared in 52 career games with 51 starts at Chattanooga, 45 of which were consecutive. He developed versatility over his four-year collegiate career, making starts at left guard, and both tackle spots.

75 - OL DILLON RADUNZ 6-6, 301, 3rd Year, North Dakota State

The Titans selected Dillon Radunz with the 53rd overall pick in the second round of the 2021 NFL Draft.

> In 2022, he appeared in 11 games, including four starts. He started two games at left guard and two games at right guard. His season came to an end on Dec. 21 when he was placed on injured reserve. > As a rookie in 2021, he appeared in 12 games



MEDIA

GAME PREVIEW

TEAM NOTES

with one start at left tackle. > A native of Becker, Minn., Radunz declared for the NFL Draft after North Dakota State's lone fall game his senior season, choosing to forego the Bisons' spring football schedule.

> He started 32 collegiate games at NDSU and was a member of four Missouri Valley Football Conference championship teams and three NCAA Division I football national championships.

> In 2020, he made his 32nd consecutive and final start at left tackle for the Bison in the Oct. 3 season opener against Central Arkansas and helped the Bison rush for 276 yards in the 39-28 victory.

> As a junior in 2019, he started all 16 games at left tackle. In 12 regular season games, he played 682 snaps with 63 knockdowns and zero sacks allowed. NDSU rushed for a school-record 4,601 yards.

He is a native of Becker, Minn.

72 - OL CALVIN THROCKMORTON 6-5, 311, 3rd Year, Oregon

> Claimed off waivers from the Carolina Panthers on Nov. 15, 2023.

> Prior to joining the Titans, played in 40 total games for the New Orleans Saints (2021-22) and Carolina Panthers (2023).

> Started seven games for the Panthers in 2023: four at right guard and three at left guard.

> Originally signed by Saints as a free agent rookie

in 2020. He spent his entire rookie season on New Orleans' practice squad before playing in 31 games with 20 starts from 2021-22.

Played collegiately at Oregon, where he made 52 consecutive starts for the Ducks at every offensive line position except left guard.

> Native of Bellevue, Wash.



STATISTICS



6-4, 307, 5th year, Chattanooga



No.	Name	Ht	Wt	Exp	College
96	Autry, Denico	6-5	285	10	Mississippi State
91	Brown, Shakel (IR)	6-3	295	R	Troy
94	Johnson, Jaleel	6-3	316	7	lowa
69	McLendon Jr., TK	6-4	275	R	Eastern Kentucky
95	Peko, Kyle	6-1	305	5	Oregon State
98	Simmons, Jeffery	6-4	305	5	Mississippi State
93	Tart, Teair	6-2	304	4	Florida International

TEAM NOTES

PLAYER NOTES

GAME PREVIEW

#96 • DL DENICO AUTRY

6-5, 285, 10th Year, Mississippi State <u>Click for complete bio</u>

Defensive lineman **Denico Autry** is in his 10th NFL season and his third season with the Titans in 2023. He was signed by the Titans as an unrestricted free agent on March 19, 2021.



During his first two seasons in Tennessee, Autry appeared in 29 games and led the Titans with 17 total sacks. It was the highest sack total of Autry's career in any two-year period.

Although injuries limited him to 12 games in 2022 (eight starts), he led the defense with eight sacks and a career-high 45 quarterback pressures. He also tallied 27 tackles, eight tackles for loss, four passes defensed, two forced fumbles and a blocked extra point.

Autry has been one of the NFL's best in blocking opponent kicks and punts. From 2014 to 2022, he recorded a league-high total of 10 blocks, including three field goals, six extra points and one punt. He blocked an extra point in 2022.

In 2021, Autry appeared in all 17 games with 11 starts and finished second on the team with nine sacks. His sack total tied his career high, matching the nine sacks he had in 2018 as a member of the Indianapolis Colts. He added 32 tackles, 44 quarterback pressures, 10 tackles for loss and six passes defensed.

After entering the NFL as a rookie free agent with the Oakland Raiders in 2014, Autry played four seasons with the Raiders (2014-17) and then three seasons with the Indianapolis Colts (2018-20). During that time he appeared in 96 games with 56 starts and amassed 200 tackles, 30.5 sacks, 53 quarterback hits, 17 passes defensed, three forced fumbles and three fumble recoveries.

In 2020, Autry collected 33 tackles, 7.5 sacks, 10 quarterback pressures and nine tackles for loss in 14 games with the Colts. His 13 starts were the second-highest total of his career (14 in 2019).

In 2018, Autry led the Colts with a career-best nine sacks in his first season in Indianapolis. He also posted career highs with 13 tackles for loss and two forced fumbles.

The Albemarle, N.C., native played in 26 games (23 starts) in two seasons at Mississippi State University, totaling 73 tackles, 16 tackles for loss, six sacks and three forced fumbles. He spent his first two collegiate seasons at East Mississippi Community College where he was an NJCAA All-American and national champion.

2023 Game Notes:

> At New Orleans (9/10), totaled 1.5 sacks, five total tackles and six quarterback pressures. He registered his 14th career game with at least 1.5 sacks and his third career game with at least 1.5 sacks and five tackles. He split a seven-yard sack of Derek Carr with Arden Key in the second quarter and added a seven-yard solo sack later in the second quarter.

Against the Los Angeles Chargers (9/17), notched five tackles, including a sack, and added two quarterback pressures. He ended the Chargers' first drive with a sack on third down, dropping Justin Herbert for a seven-yard loss. It was the 50th sack of Autry's 10-year NFL career, and it gave him 2.5 sacks in 2023. He became the 33rd NFL player to reach 50 sacks since he entered the NFL in 2014 and the 25th active player to do so.
At Cleveland (9/24), totaled two tackles, one sack, three quarterback

pressures and a forced fumble. In the second quarter, he was credited with a forced fumble and a 16-yard sack of Deshaun Watson. He notched his sixth career forced fumble (second in 2023). It was his third consecutive game with at least one sack, which tied for the second-longest such streak of his career.

> Against Cincinnati (10/1), contributed four tackles, a half sack and two quarterback pressures.

> At Indianapolis (10/8), tied for the team lead with three quarterback pressures and added two tackles.

> Against Baltimore (10/15), blocked an extra point attempt by Justin Tucker in the second quarter to notch his NFL-leading 11th total blocked kick since entering the NFL in 2014, including seven blocks on extra points, three on field goals and one on a punt. His blocked extra point was the team's first blocked kick since Autry blocked an extra point attempt at Green Bay on Nov. 17, 2022. He added four tackles, including a tackle for loss, and two quarterback pressures.

> Against Atlanta (10/29), totaled four tackles, one sack, three quarterback pressures and a team-high two passes defensed. In the second quarter, he sacked Desmond Ridder for a 10-yard loss to secure his sixth career season and his fourth consecutive season with at least five sacks.

> At Pittsburgh (11/2), tallied three tackles, one quarterback pressure and one pass defensed.

> At Tampa Bay (11/12), registered three tackles, including a sack, and led the team with five quarterback pressures. In the second quarter, he dropped Baker Mayfield for a one-yard loss. He secured his sixth career season and his fifth consecutive season with at least six sacks.

> At Jacksonville (11/19), registered a tackle for loss and tied for the team lead with three quarterback pressures.

> Against Carolina (11/26), led the team with two sacks and seven quarterback pressures and tied for the team lead with three tackles for loss. He registered his 11th career game with at least two sacks, including four such performances since joining the Titans in 2021. He helped stop Carolina's first drive with an eight-yard tackle for loss on third down against running back Miles Sanders. In the third quarter, he helped end a Carolina drive with a nine-yard sack of Bryce Young on third down. In the fourth quarter, he added an eight-yard sack for his eighth sack of 2023. In doing so, he became the franchise's first player since Jevon Kearse (1999 to 2001) to record eight or more sacks in three consecutive seasons.

➢ Against Indianapolis (12/3), totaled four tackles, one sack, five quarterback pressures, one pass defensed and one forced fumble. He recorded his fifth career strip-sack (second of 2023) in the second quarter. With the Colts at Tennessee's five-yard line, he knocked the ball out of the hands of Gardner Minshew II, and Elijah Molden recovered for the Titans. He was credited with his seventh career forced fumble and his second forced fumble in 2023. With his ninth sack of 2023, he tied his career high, first set in 2018 and later matched in 2021.

> At Miami (12/11), totaled two tackles, four quarterback pressures and a blocked field goal. In the second quarter, he blocked a field goal attempt by Jason Sanders to register his fourth career blocked field goal and his 12th career block on field goals, punts (one) and extra points (seven). His 12 blocks were the most in the NFL since he entered the league in 2014, and the next-closest total was five blocks by Rasheem Green, Henry Anderson, Margus Hunt and Ra'shede Hageman (tied). He became one of two players in 2023 to have two blocked kicks, along with Chicago's Rasheem Green (extra point and field goal).



MEDIA

Autry's Career Regular Season Statistics:

Year	Team	GP	GS	Tackle	Sack	QBP	TFL	Int	PD	FF	FR
2014	Oak	10	0	13	0.0	1	3	0	0	0	0
2015	Oak	14	8	29	3.0	7	6	0	4	0	0
2017	Oak	16	3	35	5.0	9	9	0	7	0	0
2018	Ind	12	11	37	9.0	11	13	0	1	2	1
2019	Ind	14	14	32	3.5	11	4	0	4	1	0
2020	Ind	14	13	33	7.5	10	9	0	0	0	0
2021	Ten	17	11	32	9.0	44	10	0	6	0	0
2022	Ten	12	8	27	8.0	45	8	0	4	2	0
2023	Ten	13	11	40	9.0	46	10	0	4	2	0
Totals		138	86	315	56.5	188	78	0	33	7	3

Autry's Career Postseason Statistics:

Year	Team	GP	GS	Tackle	Sack	QBP	TFL	Int	PD	FF	FR
2016	Oak	1	0	3	0.0	0	2	0	1	0	0
2018	Ind	2	2	4	1.0	3	2	0	0	0	0
2020	Ind	1	1	4	1.5	2	1	0	0	1	0
2021	Ten	1	1	3	1.5	2	0	0	1	0	0
Totals		1	1	3	1.5	2	0	0	1	0	0

Autry's Regular Season Single-Game Highs:

Tackles - 9 vs. Houston (9/30/18) Sacks - 3 at Jacksonville (12/2/18) Forced Fumbles - 2 at Jacksonville (12/2/18) Fumble Recovery - 1 (Three times, last vs. Miami, 11/25/18) Pass Defensed - 2 (Four times, last vs. Atlanta, 10/29/23) Tackles for Loss - 4 vs. Houston (9/30/18)

Autry's Playoff Single-Game Highs:

Tackles - 4 (Three times, last at Buffalo, 1/9/21) Sacks - 1.5 (Twice, last vs. Cincinnati, 1/22/22) Forced Fumbles - 1 at Buffalo (1/9/21) Passes Defensed - 1 (Twice, last vs. Cincinnati, 1/22/22) Tackles for Loss - 2 (Twice, last at Kansas City, 1/12/19)

MOST TOTAL BLOCKS FROM 2014–2023

Since entering the NFL in 2014, **Denico Autry** has recorded a total of 12 blocks, getting a hand on seven extra point attempts, four field goals and one punt. Autry leads the NFL in total blocks during that time.

Autry has blocked at least one kick in each of his first three seasons in Tennessee: a blocked field goal against Miami on Jan. 2, 2022; a blocked extra point at Green Bay on Nov. 17, 2022; a blocked extra point against Baltimore on Oct. 15, 2023; and a blocked field goal at Miami on Dec. 11, 2023.

Most total blocked field goals, extra points and punts, 2014 to 2023:

			Blocke	ed		
Play	/er	FG	PAT	Punt	Total	
1.	Denico Autry	4	7	1	12	
2.	Rasheem Green	3	2	0	5	
	Henry Anderson	3	1	1	5	
	Margus Hunt	2	3	0	5	
	Ra'Shede Hageman	1	4	0	5	
6.	William Gholston	2	2	0	4	
	Vincent Taylor	3	1	0	4	
	Shelby Harris	4	0	0	4	
	Cory Littleton	0	0	4	4	
	Derek Barnett	2	2	0	4	
	Miles Killebrew	0	0	4	4	

#98 • DT JEFFERY SIMMONS

6-4, 305, 5th Year, Mississippi State Click for complete bio

Defensive lineman **Jeffery Simmons** is in his fifth NFL season in 2023. He was selected by the Titans in the first round (19th overall) of the 2019 NFL Draft.

During his first four seasons, Simmons appeared in 56 games with 54 starts and earned two Pro Bowl berths. The two-time team captain (2021-

22) accumulated 196 tackles, 21 sacks, 19 passes defensed, two forced fumbles and three fumble recoveries. He was second on the defense in sacks during that span behind only **Harold Landry III** (26.5).

In 2022, Simmons appeared in 15 games and anchored a unit that ranked first in the NFL in rushing defense (76.9 opponent rushing yards per game). En route to his second consecutive Pro Bowl appearance, he totaled 53 tackles, 7.5 sacks, 43 quarterback pressures, nine tackles for loss, one forced fumble and a career-high seven passes defensed, which tied for the fourth-best mark among all NFL defensive linemen. Simmons and Arizona's **J.J. Watt** were the NFL's only players in 2022 with at least seven sacks and seven passes defensed.

Before the start of the 2021 season, Simmons was named a team captain for the first time in his career, and he went on to become one of six players on the roster to start all 17 games. He was named to his first career Pro Bowl and added Associated Press second-team All-Pro honors after setting career highs in several categories, including sacks (8.5), tackles (54), quarterback pressures (58), tackles for loss (12) and passes defensed (six). He led the squad in pressures and placed third in sacks. Among all defensive tackles in the NFL, his 8.5 sacks ranked sixth. In the divisional playoffs, he set a franchise postseason record with three sacks.

In 2020, Simmons appeared and started in 15 games. With three defensive fumble recoveries, he tied **Chase Young** for the most in the NFL in 2020 and was the first Titans defender with three fumble recoveries in a season since 2005, when linebacker **Brad Kassell** accomplished the feat. Simmons ranked second on the team with 19 quarterback pressures and added 49 tackles, three sacks, three tackles for loss, five passes defensed and one forced fumble. In the franchise's "Titans era" (since 1999), he became the first player to post at least three fumble recoveries, three sacks and five passes defensed in the same season. He also had three tackles and a tackle for loss in one playoff contest.

Simmons began his rookie season on the non-football injury list due to a knee injury he suffered during training in February 2019. He missed the first six games of the season before joining the 53-man roster in Week 7.





His rookie totals included 40 tackles, two sacks, two tackles for loss, 14 quarterback pressures and one pass defensed in nine games (seven starts). He added four tackles, three quarterback pressures and a fumble recovery in three playoff contests.

During a three-year career as a defensive tackle at Mississippi State, Simmons appeared in 38 contests with 28 starts. He finished his career ranked sixth in school history with 32.5 tackles for loss. He also tied for sixth in MSU annals with five forced fumbles and tied for fourth with three blocked kicks. His totals also included 163 tackles, seven sacks, seven passes defensed and two defensive touchdowns.

He was a first-team All-SEC selection as a sophomore and junior and was one of two players in the nation to be named a Bednarik Award Semifinalist in both 2017 and 2018.

As a junior in 2018, Simmons was named second-team All-American after totaling 63 tackles, 17 tackles for loss and two sacks. His 17 tackles for loss led the team, ranked fourth in the SEC and were the third-most in single-season school history.

During his sophomore season (2017), he set a career high with five sacks and added 12 tackles for loss. With three total blocked kicks and punts, he became the first SEC player since 2004 to lead the nation in the category.

Simmons is a native of Macon, Miss.

2023 Game Notes:

> At New Orleans (9/10), totaled five tackles, one sack, two tackles for loss and three quarterback pressures. He recorded his first sack of the season in the second quarter, dropping Derek Carr for a three-yard loss. It was his third consecutive Week 1 game with at least one sack.

Against the Los Angeles Chargers (9/17), credited with five tackles, including a sack, and also tied for the team lead with four quarterback pressures. In the third quarter, he ended a Chargers drive with a nine-yard sack on third down. It marked the first time in his career he posted at least one sack in Week 1 and Week 2.

> At Cleveland (9/24), led the team with four quarterback pressures and added a pair of tackles.

> Against Cincinnati (10/1), totaled two tackles, including a half sack, and led the team with five quarterback pressures. In the second quarter, he helped end a Bengals drive by combining with Denico Autry for an eight-yard sack of Joe Burrow. He recorded at least a half sack in three of the team's first four games of the season.

> At Indianapolis (10/8), tied for the team lead with three quarterback pressures and added three tackles.

> Against Baltimore (10/15), tallied two tackles and two quarterback pressures.

> Against Atlanta (10/29), tied for the team high with two sacks, led the team with six quarterback pressures, and added six total tackles and one forced fumble. In the first quarter, he dropped Desmond Ridder for a 10-yard sack. In the second quarter, he forced a turnover on his second career strip-sack. He stripped the ball from Ridder, and Azeez Al-Shaair recovered for the Titans, leading to a Titans touchdown on the ensuing drive. Simmons became the 11th Titans/Oilers player to reach 25 career sacks since individual sacks became an official NFL statistic in 1982.

 At Pittsburgh (11/2), posted seven tackles, one quarterback pressure and one tackle for loss. He also entered the game on offense and served as a blocker on Derrick Henry's two-yard touchdown run in the second quarter.
 At Tampa Bay (11/12), tallied four tackles, two quarterback pressures and one pass defensed.

> At Jacksonville (11/19), tallied two tackles, a tackle for loss and two quarterback pressures on defense. He also lined up on the offensive side of the ball and scored a touchdown on the first reception of his career—a twoyard touchdown reception on a pass from Will Levis in the fourth quarter. He became the Titans' first primarily-defensive player with a touchdown reception since safety Dane Cruikshank's touchdown catch on a fake punt against the Houston Texans on Sept. 16, 2018. Simmons also became the NFL's first defensive lineman with a touchdown reception since Miami's Christian Wilkins against the New York Jets on Dec. 19, 2021. He also served as a lead back on offense for Derrick Henry's fourth-and-one conversion on a five-yard run in the second quarter. Also in the second quarter, he helped stall a Jaguars drive with a one-yard tackle for loss on Travis Etienne on third-and-one.

> Against Carolina (11/26), accumulated five tackles, one sack, three tackles for loss and one fumble recovery. It was the first game of his career in which he reached all of those numbers, and he became the first NFL player to do so in 2023. The most recent was the New York Giants' Kayvon Thibodeaux at Washington on Dec. 18, 2022. His three tackles for loss tied his career high, matching his output at the Los Angeles Rams on



Nov. 7, 2021. In the second quarter, he recorded a takeaway, recovering a fumble by Bryce Young to set up a Titans touchdown on the ensuing drive. It was Simmons' fourth career fumble recovery and his first in 2023. In the third quarter, he sacked Bryce Young for a seven-yard loss to secure his third consecutive season with at least five sacks. He also notched five quarterback pressures in the contest.

> Against Indianapolis (12/3), posted two tackles and one quarterback pressure before exiting in the third quarter with an injury.

> At Miami (12/11), he was inactive with a knee injury.

Simmons' Career Regular Season Statistics:

Year	GP	GS	Tackle	Sack	QBP	TFL	Int	PD	FF	FR
2019	9	7	40	2.0	14	2	0	1	0	0
2020	15	15	49	3.0	20	3	0	5	1	3
2021	17	17	54	8.5	58	12	0	6	0	0
2022	15	15	53	7.5	43	9	0	7	1	0
2023	12	12	44	5.5	38	11	0	1	1	1
Totals	68	66	240	26.5	173	37	0	20	3	4

Simmons' Career Postseason Statistics:

Year	GP	GS	Tackle	Sack	QBP	TFL	Int	PD	FF	FR
2019	3	0	4	0.0	3	0	0	0	0	1
2020	1	1	3	0.0	0	1	0	0	0	0
2021	1	1	8	3.0	3	3	0	0	0	0
Totals	5	2	15	3.0	6	4	0	0	0	1

Simmons' Regular Season Single-Game Highs:

Tackles - 7 vs. Cleveland (12/6/20)

Sacks - 3 at Los Angeles Rams (11/7/21)

Forced Fumbles - 1 (Twice, last vs. N.Y. Giants, 9/11/22) Fumble Recoveries - 1 (Four times, last vs. Carolina, 11/26/23)

Simmons' Playoff Single-Game Highs:

Tackles - 8 vs. Cincinnati (1/22/22)

Sacks - 3 vs. Cincinnati (1/22/22)

Forced Fumbles - 1 (Twice, last vs. N.Y. Giants, 9/11/22) Fumble Recoveries - 1 at Baltimore (1/11/20)

2021-22 TACKLES, SACKS & PASSES DEFENSED

Jeffery Simmons earned his first two Pro Bowl berths in 2021 and 2022. Over those two seasons, he was one of only four NFL players with at least 100 total tackles, 15 sacks and 10 passes defensed. The rest of the group included Maxx Crosby, Cameron Heyward and T.J. Watt. Simmons and Heyward were the only interior defensive linemen in the league to accomplish the feat.

NFL players with a minimum of	100 tackles, 15 sacks and 10 passes
defensed from 2021 to 2022:	

		Total		Passes	
Player	Team	Tackles	Sacks	Defensed	
Jeffery Simmons	Tennessee	107	16.0	13	
Maxx Crosby	Las Vegas	144	20.5	11	
Cameron Heyward	Pittsburgh	163	20.5	13	
T.J. Watt	Pittsburgh	103	28.0	12	

TEAM NOTES

Year

4

#93 • NT TEAIR TART

6-2, 304, 4th Year, Florida International Click for complete bio

Nose tackle Teair Tart (first name pronounced "tee-AIR") is in his fourth NFL season in 2023. He joined the Titans as a rookie free agent following the 2020 NFL Draft.

Tart ascended in his first three seasons from an undrafted rookie with one start in 2020 to 16 starts in 2022. His statistics during his first three campaigns

included 55 tackles, 1.5 sacks, one interception and six passes defensed. In 2022, Tart's 16 starts at nose tackle established a career high. He also established career-best totals with 34 tackles, 1.5 sacks, 22 quarterback pressures, five tackles for loss, one interception, six passes defensed and one fumble recovery. He helped the Titans finish with the NFL's top rushing defense (76.9 opponent rushing yards per game).

In 2021, he appeared in 11 games with 10 starts. His totals included 16 tackles, three quarterback pressures and two tackles for loss, giving him career highs in each category.

In 2020, he appeared in seven games as a rookie and totaled five tackles, two quarterback pressures, one tackle for loss, one pass defensed.

The Philadelphia, Pa., native appeared in 23 games with 10 starts over two seasons at Florida International, totaling 51 tackles, 19.0 tackles for loss, six sacks, one pass defensed, five quarterback pressures and two forced fumbles.

Tart also played at Ellsworth (Iowa) Community College in 2017 and ASA (N.Y.) College in 2016.

2023 Game Notes:

> At New Orleans (9/10), totaled five tackles, including a tackle for loss.

> Against the Los Angeles Chargers (9/17), tallied two tackles, one tackle for loss and one quarterback pressure.

> At Cleveland (9/24), tallied three tackles, two quarterback pressures and one tackle for loss.

> Against Cincinnati (10/1), finished second on the team and tied a career high with four quarterback pressures.

> At Indianapolis (10/8) and against Baltimore (10/15), he was inactive due to a toe injury.

> Against Atlanta (10/29), returned to the lineup and posted one tackle and one quarterback pressure.

> At Pittsburgh (11/2), posted one tackle for loss and one quarterback pressure.

> At Tampa Bay (11/12), totaled three tackles, one sack and two tackles

for loss. He sacked Baker Mayfield for a seven-yard loss in the first quarter. > At Jacksonville (11/19), posted three tackles, a tackle for loss and a quarterback pressure.

Against Carolina (11/26), credited with a tackle for loss.

> Against Indianapolis (12/3), registered one tackle.

> At Miami (12/11), credited with one tackle and one quarterback pressure.



	Tart's C <u>Year</u>			<u>season</u> S Tackle	
3	Totals	45	36	76	
-	2023	11	9	21	
	2022	16	16	34	
	2021	11	10	16	
	2020	7	1	5	

GP

tistics:

Tart's Career Regular Season Statistics:

GS Tackle Sack QBP

0.0

0.0

15

1.0

2.5

Year	GP	GS	Tackle	Sack	QBP	TFL	Int	PD	FF	FR
2020	0	0	0	0.0	0	0	0	0	0	0
2021	0	0	0	0.0	0	0	0	0	0	0
Totals	0	0	0	0.0	0	0	0	0	0	0

TFI

2 0 0 0 0

5 1

15

2

3

22

12

39

PD

1

6 0 1

0

Int

0

0

Tart's Regular Season Single-Game Highs:

Tackles - 6 vs. Dallas (12/29/22)

Sacks - 1 (Twice, last at Tampa Bay, 11/12/23) Interceptions - 1 at Indianapolis (10/2/22) Fumble Recoveries - 1 vs. Dallas (12/29/22)

MORE TITANS DEFENSIVE LINEMEN

94 - DT JALEEL JOHNSON 6-3, 316, 7th Year, lowa

> Jaleel Johnson was re-signed to the practice squad on Sept. 20, 2023 after initially spending time with the Titans during the 2023 offseason and training camp. He was promoted to the 53-man roster on Oct. 28, 2023.



> Prior to 2023, he spent a total of six NFL seasons with the Minnesota Vikings (2017-20), Houston Texans (2021-22) and Atlanta Falcons (2022). In 74

career games during that time, he logged 21 starts, 125 tackles, 6.5 sacks, 11 tackles for loss, one forced fumble and two fumble recoveries

In 2022, he split the season between Atlanta (six games) and Houston (three games, one start). He totaled 15 tackles, one sack and one fumble recovery.

> In 2020, Johnson started all 16 games for the Vikings and totaled 44 tackles, 1.5 sacks and three tackles for loss.

> The Brooklyn, N.Y., native entered the NFL as a fourth-round selection by the Vikings in the 2017 NFL Draft from the University of Iowa, where he earned first-team All-Big 10 honors as a senior. During his Hawkeye career, he tallied 112 tackles and 13 sacks in 47 games.

2023 Game Notes:

> At Miami (12/11), forced a turnover in the first quarter to help prevent a Dolphins score, stripping the ball from quarterback Tua Tagovailoa. The ball was recovered by teammate T.K. McLendon at Tennessee's sevenyard line. Johnson was credited with his second career forced fumble (first of 2023) and increased his career total to 7.5 sacks (first of 2023). He totaled two tackles in the contest.

69 - DE TK McLENDON JR.

6-4, 275, Rookie, Eastern Kentucky

> TK McLendon Jr. was signed by the Titans as a rookie free agent on May 12, 2023.

In two seasons at Eastern Kentucky (2021-22), he appeared in 21 games with 15 starts. He transferred to Eastern Kentucky from Louisiana State after the 2020 season and switched positions from tight end to defensive end.



> As a graduate in 2022, started all 12 games for

Eastern Kentucky and led the team with 11.5 tackles for loss and six sacks. He added 58 tackles, two pass breakups, one forced fumble and one fumble recovery. He was an All-ASUN selection.

> He appeared in three games over two seasons at Louisiana State (2019-20).

Prior to attending Louisiana State, he was a tight end at Copiah-Lincoln Community College (2017-18), where he appeared in 18 games over two years and recorded eight receptions for 106 yards and two touchdowns. He is a native of Soperton, Ga.

2023 Game Notes:

> At Tampa Bay (11/12), registered two tackles in his NFL debut.

FR

0

0

0 1

0

0

GAME PREVIEW



> Against Carolina (11/26), registered his first career start and recorded one tackle.

> At Miami (12/11), recorded his first career takeaway, recovering a fumble by Tua Tagovailoa at Tennessee's seven-yard line in the first quarter.

95 - DT KYLE PEKO

6-1, 305, 5th Year, Oregon State

> Kyle Peko (last name pronounced "PECK-oh") rejoined the Titans as a free agent on August 14, 2023.

 Prior to rejoining the Titans in 2023, Peko appeared in 29 career NFL games with three starts, totaling two sacks, 34 tackles and one forced fumble.
 Most recently, he played in eight games for the Raiders in 2022 after spending time with the Denver

Broncos (2016-18, 2019-20), Buffalo Bills (2018-19), Indianapolis Colts (2019) and Titans (2021).

In 2022, he notched 11 tackles in eight games for the Raiders.

➢ In 2021, Peko appeared in eight games for the Titans, making three starts. He finished the year with 10 tackles and two sacks. He also recorded a half sack in the Titans' postseason game.

> He initially signed with Denver as an undrafted free agent in 2016.

➢ In one season at Oregon State, Peko started 12 games and was named Pac-12 All-Conference Honorable Mention. In that season, he was the top tackler among defensive lineman (45), recorded 4.5 tackles for loss, and blocked two kicks.

A native of La Habra, Calif., he is the cousin of NFL players Domata Peko (Bengals, 2006-20) and Siitupe Peko (Colts, 2001-06).

2023 Game Notes:

> At Tampa Bay (11/12), tied a career high with four tackles.

> At Miami (12/11), registered two tackles and two quarterback pressures prior to leaving the game in the third quarter with a calf injury.





NO.	Name	Ht	Wt	Exp	College
2	Al-Shaair, Azeez	6-2	228	5	Florida Atlantic
45	Campbell, Chance (IR)	6-2	232	2	Mississippi
50	Gibbens, Jack	6-3	242	1	Minnesota
57	Gifford, Luke	6-3	243	5	Nebraska
52	Jones, Joe (IR)	6-0	240	7	Northwestern
41	Reese IV, Otis	6-3	214	R	Mississippi

#2 • LB AZEEZ AL-SHAAIR

6-2, 228, 5th Year/1st with Titans, Florida Atlantic <u>Click for complete bio</u>

Linebacker **Azeez Al-Shaair** (name pronounced "uh-ZEEZ al-SHY-er") is in his fifth NFL season and his first campaign with the Titans in 2023. He was signed as an unrestricted free agent on March 20, 2023.



Prior to joining the Titans, Al-Shaair played 56 games with 31 starts in four seasons (2019-22) with

the San Francisco 49ers. He totaled 199 tackles, two sacks, 11 tackles for loss, two interceptions, seven passes defensed, two forced fumbles and three fumble recoveries.

In 2022, he appeared in 12 games with nine starts. San Francisco boasted the league's top-ranked defense, allowing only 300.6 yards and 16.2 points per game, both of which led the NFL.

In 2021, he set career marks with 13 starts, 103 tackles, two fumble recoveries and two sacks. He matched career highs with one interception and one forced fumble.

The Tampa, Fla., native entered the NFL in 2019 as undrafted college free agent from Florida Atlantic. During college, he was a four-year starter and recorded 397 tackles, 32.5 tackles for loss, 7.5 sacks, two forced fumbles and one interception. He earned all-conference honors following his junior season.

2023 Game Notes:

> At New Orleans (9/10), started and was credited with six tackles in his Titans debut.

> Against the Los Angeles Chargers (9/17), tied for second place on the defense with eight tackles.

> At Cleveland (9/24), tied for third on the defense with nine total tackles, including a sack and two tackles for loss. In the first quarter, he recorded his first sack of the season, dropping Deshaun Watson for a two-yard loss. It was his third career sack.

> Against Cincinnati (10/1), finished second on the defense with nine tackles, including a tackle for loss. He added a team-high two passes defensed and two quarterback pressures.

> At Indianapolis (10/8), led the defense and tied his career high with 15 tackles. The only previous time he reached the 15-tackle mark was as a member of the San Francisco 49ers at Seattle on Dec. 5, 2021. He became the first Titans defender to record 15 tackles in a game (press box tally) since Jayon Brown registered 15 total stops against the Jacksonville Jaguars on Nov. 24, 2019.

> Against Baltimore (10/15), led the defense and tied his career high with 15 tackles for the second consecutive week. He became the first Titans defender to record 15 tackles in back-to-back games (press box tackle statistics) since at least the beginning of the 2000 season, and he became the NFL's first player in 2023 to accomplish the feat. He added a quarterback pressure against the Ravens.

> Against Atlanta (10/29), led the defense with 11 tackles and added a fumble recovery and a quarterback pressure. He recorded a takeaway in the second quarter, pouncing on the ball after a Desmond Ridder fumble. It was his first fumble recovery of 2023 and his fourth career fumble recovery. The turnover led to a Titans touchdown on the ensuing drive.

> At Pittsburgh (11/2), led the team in tackles for the fourth consecutive week. He totaled 10 tackles and added a pass defensed.

> At Tampa Bay (11/12), ranked third on the defense with six tackles.

> At Jacksonville (11/19), totaled five tackles.

> Against Carolina (11/26), tied for second on the defense with eight tackles to reach the 100-tackle mark on the season (102) for the second time in his career (102 tackles in 2021).

> Against Indianapolis (12/3), finished second on the team with 12 tackles and tied for the team lead with one sack. He increased his season total to 114 tackles to establish a new career high, eclipsing the 102 tackles he had as a member of the San Francisco 49ers in 2021. He was credited with a sack of Gardner Minshew II when he dropped the quarterback for no gain in the second quarter. He notched his second sack of the season to tie his career high and improve his career total to four sacks.

> At Miami (12/11), led the team with 10 tackles and added a quarterback pressure. It was his fifth game of the season in which he led the team in tackles, and he logged his sixth double-digit tackle performance of the season.

Al-Shaair's Career Regular Season Statistics:

Year	Team	GP	GS	Tackle	Sack	QBP	TFL	Int	PD	FF	FR
2019	SF	15	4	11	0.0	0	0	0	0	0	0
2020	SF	16	5	34	0.0	1	1	1	2	1	0
2021	SF	13	13	102	2.0	5	9	1	5	1	2
2022	SF	12	9	44	0.0	3	1	0	0	0	1
2023	Ten	13	13	124	2.0	9	4	0	4	0	1
Totals		69	44	315	4.0	18	15	2	11	2	4

Al-Shaair's Career Postseason Statistics:

Year	Team	GP	GS	Tackle	Sack	QBP	TFL	Int	PD	FF	FR
2021	SF	3	1	13	0.0	2	0	0	0	0	0
2022	SF	3	3	12	0.0	0	0	0	0	0	0
Totals		6	4	25	0.0	2	0	0	0	0	Ō

Al-Shaair's Regular Season Single-Game Highs:

Tackles - 15 (Three times, last vs. Baltimore, 10/15/23)Sacks - 1 (Four times, last vs. Indianapolis, 12/3/23)Tackle For Loss - 3 at Cincinnati (12/12/21)Interceptions - 1 (Twice, last vs. Minnesota, 11/28/21)Passes Defensed - 2 (Twice, last vs. Cincinnati, 10/1/23)Forced Fumbles - 1 (Twice, last at Seattle, 12/5/21)Fumble Recoveries - 1 (Four times, last vs. Atlanta, 10/29/23)

Al-Shaair's Playoff Single-Game Highs:

Tackles - 7 vs. Dallas (1/22/23)



MORE TITANS INSIDE LINEBACKERS

45 - LB CHANCE CAMPBELL 6-2, 232, 2nd Year, Mississippi

The Titans selected Chance Campbell in the sixth

round (219th overall) of the 2022 NFL Draft.

 \succ In 2022, he spent his entire rookie season on injured reserve.

➢ In one season at Mississippi (2021), Campbell started all 13 games and led the team with 109 tackles. He added six sacks, 11 quarterback pressures, 12.5 tackles for loss, two passes defensed, three forced

fumbles and led the SEC with three fumble recoveries while with the Rebels. > A native of Ellicott City, Md., he transferred to Mississippi following three seasons (2018-20) at the University of Maryland, where he amassed 107 tackles, 1.5 sacks, 10 tackles for loss, one interception, four passes defensed, one forced fumble and one fumble recovery in 25 games.

As a junior in 2020, he saw action in five games and made four starts for the Terrapins, leading the squad with 43 tackles. He earned All-Big Ten honorable mention.

2023 Game Notes:

> At Cleveland (9/24), made his NFL debut. He totaled two tackles on defense and one tackle on special teams.

Placed on injured reserve on Nov. 15, 2023.

50 - LB JACK GIBBENS

6-3, 242, 2nd Year, Minnesota

Jack Gibbens was originally signed by the Titans as an undrafted free agent on May 13, 2022. He rejoined the team on the practice squad on Sept. 12 after being waived in the final roster cutdown.



As a rookie in 2022, he appeared in five games with two starts. His totals included 27 tackles, one interception and one special teams tackle.

 Prior to reaching the NFL, he appeared in 13 games with 13 starts in one season at Minnesota (2021), totaling 92 tackles, 4.5 tackles for loss, three passes defensed and one forced fumble.

> Transferred to Minnesota after playing four seasons at Abilene Christian (2017-20) where he saw action in 39 games and recorded 257 tackles, 22 tackles for loss, seven sacks, five interceptions, 11 passes defensed, one forced fumble, three fumble recoveries and one blocked kick.

Gibbens is a native of Bulverde, Texas.

2023 Game Notes:

> At New Orleans (9/10), started and ranked third on the defense with seven tackles, including a tackle for loss.

> At Cleveland (9/24), started and posted seven tackles, two quarterback pressures and one special teams tackle.

> Against Cincinnati (10/1), led the team and tied his career high with 10 tackles. He added a pass defensed.

> At Indianapolis (10/8), finished second on the team and matched his career high with 10 tackles.

> Against Baltimore (10/15), registered nine tackles and a quarterback pressure.

> Against Atlanta (10/29), totaled five tackles, including a sack. In the second quarter, he registered his first career sack, dropping Desmond Ridder for a nine-yard loss.

> At Pittsburgh (11/2), posted six tackles.

Against Indianapolis (12/3), led the team with a career-high 13 tackles and added a pass defensed and a quarterback pressure.

57 - LB LUKE GIFFORD

6-3, 243, 5th Year/1st with Titans, Nebraska → Luke Gifford was signed by the Titans as an unrestricted free agent on March 20, 2023.

Gifford joined the Titans after playing four years (2019-22) with the Dallas Cowboys as a standout special teams player. He totaled 40 tackles on defense and 30 special teams stops in 46 games.
 ➢ In 2022, he led the Cowboys with 12 special teams tackles and forced a fumble.



> In both 2021 and 2020, he was second on the team in special teams tackles with a combined 12 stops and a blocked punt.

> He played four seasons at Nebraska (2015-18), appearing in 29 games

GAME PREVIEW

ROSTERS

with 19 starts and totaling 109 tackles, seven sacks, 19 tackles for loss and three interceptions.

> As a senior captain, he tallied 62 tackles, 13 tackles for loss, 5.5 sacks, two interceptions and a forced fumble in 12 games, earning All-Big Ten honorable mention. His 5.5 sacks were the most by a Cornhusker linebacker since 2005

He is a native of Lincoln, Neb.

2023 Game Notes:

At New Orleans (9/10), saw action on special teams in his Titans debut. > At Cleveland (9/24), recorded his first career start, opening the game at outside linebacker. He led the team with two special teams tackles.

52 - LB JOE JONES 6-0, 240, 7th Year, Northwestern

> Re-signed with the Titans as a free agent on Oct. 24, 2023.

> Prior to 2023, played in 73 career games and tallied 47 special teams tackles.

> Jones spent the 2021 and 2022 seasons with the Titans, where he played in 24 games and led the team in special teams tackles in 2022, good for second-highest in the league.

> Before joining the Titans, Jones spent four seasons (2017-20) with Denver.

Jones originally signed with the Cowboys as a rookie free agent in 2017. He has also spent with the Chargers, Seahawks and Buccaneers.

> Appeared in 27 games at Northwestern (2013-16), where he totaled 70 tackles, three sacks, two passes defensed and one fumble recovery as a Wildcat.

> A native of Plano, Ill., Jones' father, Joseph, was a hurdler at Penn State.

2023 Game Notes:

Placed on injured reserve on Dec. 11, 2023.

41 - LB OTIS REESE IV 6-3, 214, Rookie, Mississippi

> Otis Reese IV was signed by the Titans as a rookie free agent on May 12, 2023.

> In three seasons at Mississippi (2020-22), he played in 29 games with 27 starts and recorded 198 tackles, 10 tackles for loss, 4.5 sacks, two interceptions, eight passes defensed, one forced fumble and one fumble recovery.

> As a graduate in 2022, he started all 11 games

and finished second on the team with 84 total tackles, including eight tackles for loss. He added three sacks, one interception, one fumble recovery and four passes defensed.

> He transferred to Mississippi from Georgia following the 2019 season. At Georgia, he saw action in 25 games with one start over two seasons (2018-19) and recorded 16 tackles.

He is a native of Leesburg, Ga.

2023 Game Notes:

> At New Orleans (9/10), recorded a special teams tackle in his NFL debut.





Name	Ht	Wt	Exp	College
Gipson, Trevis	6-4	263	4	Tulsa
Key, Arden	6-5	240	6	Louisiana State
Landry III, Harold	6-2	252	6	Boston College
Murphy, Caleb	6-3	254	R	Ferris State
Weaver, Rashad	6-4	259	3	Pittsburgh
	Gipson, Trevis Key, Arden Landry III, Harold Murphy, Caleb	Gipson, Trevis6-4Key, Arden6-5Landry III, Harold6-2Murphy, Caleb6-3	Gipson, Trevis 6-4 263 Key, Arden 6-5 240 Landry III, Harold 6-2 252 Murphy, Caleb 6-3 254	Gipson, Trevis 6-4 263 4 Key, Arden 6-5 240 6 Landry III, Harold 6-2 252 6 Murphy, Caleb 6-3 254 R

#49 • OLB ARDEN KEY

6-5, 240, 6th Year/1st with Titans, Louisiana State Click for complete bio

Outside linebacker Arden Key is in his sixth NFL season and his first campaign with the Titans in 2023. He was signed by the Titans as an unrestricted free agent on March 20, 2023.

Key originally entered the NFL as a thirdround pick (87th overall) of the Oakland Raiders in 2018 and spent his first three campaigns with the



organization. He then spent the 2021 campaign with the San Francisco 49ers and the 2022 season with the Jacksonville Jaguars. His statistical totals during his first five NFL seasons included 98 tackles and 14 sacks in 71 games (13 starts).

In 2022, Key played 17 games with three starts for the Jaguars and totaled 27 tackles, 4.5 sacks, 38 guarterback pressures, five tackles for loss and a fumble recovery. His 38 pressures ranked second for the Jaguars, and over the last five weeks of the season, he posted 25 pressures, which ranked second in the league behind Nick Bosa over that time frame. He was a key figure in helping the Jaguars win the AFC South and advance to the divisional round of the playoffs.

In 2021, Key notched a career-best 6.5 sacks to go along with 22 tackles and 25 quarterback pressures in his lone season with the 49ers.

During a three-year career at Louisiana State University, Key totaled 21 sacks and 26.5 tackles for loss. As a sophomore, he earned all-conference honors, while setting the school record for sacks in a season (12.0). He is a native of Atlanta, Ga.

2023 Game Notes:

> At New Orleans (9/10), made his Titans debut and tied for the team lead with 1.5 sacks. He also led the team with a career-high 11 quarterback pressures, the most by any NFL player in Week 1 through Sunday, Sept. 10. He tied his career high in sacks, equaling his previous high of 1.5 sacks against Dallas as a member of the Jacksonville Jaguars on Dec. 18, 2022. In the second quarter, he tallied his first sack of the season, dropping Derek Carr for a six-yard loss. Later in the second quarter he shared a seven-yard sack with Denico Autry later in the second quarter. His totals also included four total tackles, which tied his career high, and one pass defensed.

> Against the Los Angeles Chargers (9/17), tied for the team lead with four quarterback pressures.

> At Cleveland (9/24), tallied three tackles and three quarterback pressures.

Against Cincinnati (10/1), sacked Joe Burrow for a 10-yard loss in the fourth guarter. He also totaled two guarterback pressures.

> At Indianapolis (10/8), posted two tackles and two quarterback pressures.

> Against Baltimore (10/15), led the defense with four quarterback pressures.

Against Atlanta (10/29), registered two tackles and four quarterback pressures.

> At Pittsburgh (11/2), registered two tackles and one quarterback pressure.

> At Jacksonville (11/19), posted three tackles and tied for the team lead with three quarterback pressures.

> Against Carolina (11/26), totaled two tackles, four quarterback pressures, one sack and one forced fumble. In the second quarter, he recorded a strip-sack of Bryce Young to force a turnover. It was his first career forced fumble and his first career strip-sack. The ball was recovered



by defensive tackle Jeffery Simmons to set up a Titans touchdown on the ensuing drive.

> Against Indianapolis (12/3), teamed with Harold Landry III for a nineyard sack of Gardner Minshew II in the fourth quarter. The sack was on third down to force a Colts field goal. He also contributed five quarterback pressures.

> At Miami (12/11), posted two tackles, including a sack, and tied for the team lead with six quarterback pressures. In the second quarter, he recorded a five-yard sack of Tua Tagovailoa. He secured his second career season with at least five sacks (6.5 in 2021).

Key's Career Regular Season Statistics:

,											
Year	Team	GP	GS	Tackle	Sack	QBP	TFL	Int	PD	FF	FR
2018	Oak	16	10	30	1.0	13	4	0	0	0	0
2019	Oak	7	0	4	2.0	14	2	0	0	0	0
2020	LV	14	0	15	0.0	28	2	0	2	0	0
2021	SF	17	0	22	6.5	25	5	0	1	0	0
2022	Jax	17	3	27	4.5	38	5	0	2	0	1
2023	Ten	13	6	22	5.0	49	3	0	1	1	0
NFL To	otals	84	19	120	19.0	167	21	0	6	1	1

Key's Career Postseason Statistics:

Year	Team	GP	GS	Tackle	Sack	QBP	TFL	Int	PD	FF	FR
2021	SF	3	0	2	0.0	3	0	0	0	0	0
2022	Jax	2	0	2	0.0	2	0	0	1	0	0
Playof	f Totals	5	0	4	0.0	5	0	0	1	0	0

Key's Regular Season Single-Game Highs:

Tackles - 4 (Four times, last at New Orleans, 9/10/23)
Sacks - 1.5 (Two times, last at New Orleans, 9/10/23)
Quarterback Pressures - 11 at New Orleans (9/10/23)
Forced Fumbles - 1 vs. Carolina (11/26/23)
Fumble Recovery - 1 at Tennessee 12/11/22)
Passes Defensed - 1 (Six times, last at New Orleans, 9/10/23)

Key's Playoff Single-Game Highs:

Tackles - 1 (Four times, last at Kansas City, 1/21/23) Passes Defensed - 1 vs. L.A. Chargers (1/14/23)



#58 • OLB HAROLD LANDRY III

6-2, 252, 6th Year, Boston College <u>Click for complete bio</u>

Outside linebacker **Harold Landry III** is in his sixth NFL season in 2023. He was selected by the Titans in the second round (41st overall) of the 2018 NFL Draft after the Titans traded up 16 spots in the second round (57 to 41) in order to take the former Boston College standout.



Page 79

Landry was placed on injured reserve on Sept. 2, 2022, ending his fifth NFL season before Week 1.

From the start of his rookie campaign through 2021, Landry's 31 total sacks led the Titans. Other than **Jevon Kearse** (37), Landry produced the highest sack total by a Titans/Oilers player in his first four NFL seasons since individual sacks became an official NFL statistic in 1982.

From 2018 to 2021, Landry joined Pittsburgh's **Cameron Heyward** as the NFL's only players to be credited with at least 250 tackles (press box statistics), 30 sacks and two interceptions.

In 2021, Landry was named to his first Pro Bowl after starting all 17 games. He registered his third consecutive season to start every contest, extending his streaks to 64 consecutive games played and 52 consecutive starts. At the conclusion of 2021, his starting streak was the sixth-longest active streak in the NFL among all defensive players.

Landry's 12 sacks in 2021 led the Titans, ranked 10th in the NFL and established a career high. He became the first Titans player to record double-digit sacks in a season since **Brian Orakpo** (10.5) in 2016 and the first Titans player with 12 sacks in a season since **Jason Babin** (12.5) in 2010. Landry tied for second on the squad with 75 tackles, ranked second with a career-high 49 quarterback pressures, led the team with 14 tackles for loss, and added a forced fumble. He joined **Micah Parsons**, **Aaron Donald** and Heyward as the only NFL players in 2021 to post at least 75 tackles and 10 sacks.

Then, in the team's 2021 divisional playoff contest, he recorded 1.5 sacks. He improved his postseason career total to 4.5 sacks, becoming the organization's first player with at least four career postseason sacks since individual sacks became an official statistic in 1982.

In 2020, Landry recorded 16 starts for the second consecutive season. He led the team with 5.5 sacks, a then-career-high 32 quarterback pressures and a then-career-high 10 tackles for loss. He totaled 69 tackles and added one interception and a career-high five passes defensed. In one playoff contest, he led the team with 10 tackles and two sacks.

Landry started all 16 games in 2019 and led the Titans with nine sacks. His 28 quarterback pressures ranked second, and he added 81 tackles, four tackles for loss, one pass defensed, one forced fumble and two fumble recoveries. He also started all three postseason games and registered a sack and a team-high eight quarterback pressures.

As a rookie in 2018, he played in 15 games with three starts. His 4.5 sacks tied for third place on the team, and he also tied for second on the defense with 18 quarterback pressures.

In 46 career games playing defensive end for Boston College, Landry totaled 160 tackles, 26 sacks, 47.5 tackles for loss, seven passes defensed, 10 forced fumbles, one fumble recovery and one interception. His 26 career sacks were exceeded in school history by only **Mathias Kiwanuka** (37.5 from 2002-05).

As a senior in 2017, Landry played and started eight games before a season-ending ankle injury ended his year. He finished second on the team with five sacks and totaled 38 tackles, 8.5 tackles for loss and two passes defensed.

In 2016, Landry set the school's single-season record with 16.5 sacks, which led the nation. He added seven forced fumbles, which also led the country, while his 22 tackles for loss ranked fifth nationally and ranked second all-time for the Eagles. His numerous honors included Walter Camp second-team All-America, AP second-team All-America and second-team All-ACC by the Atlantic Coast Sports Media Association and the league's head coaches.

He is a native of Spring Lake, N.C.

2023 Game Notes:

> At New Orleans (9/10), made his first appearance in the regular season since 2021 and recorded one tackle and four quarterback pressures. He missed the entire 2022 campaign due to injury.

> Against the Los Angeles Chargers (9/17), posted three tackles, including a sack. In the final minute of the fourth quarter, he dropped Justin

FR

2 1

0

0

0

FF

0 0

FF FR

0

0 0

0 0

Herbert for an eight-yard sack on third down. It forced the Chargers to attempt a game-tying field goal to extend the game to overtime, when the Titans would win the game. Landry notched his 32nd career sack and his first sack since missing the 2022 campaign due to injury. He added three quarterback pressures against the Chargers.

At Cleveland (9/24), registered two tackles.

> Against Cincinnati (10/1), posted two tackles and one quarterback pressure.

> At Indianapolis (10/8), credited with four tackles.

> Against Baltimore (10/15), tallied five tackles, including a sack and two tackles for loss. In the third quarter, he ended a Baltimore drive with a twoyard sack of Lamar Jackson on third down.

Against Atlanta (10/29), tied for the team lead with two sacks and added five tackles and five quarterback pressures. In the first quarter, he helped stall a Falcons drive with a three-yard sack of Desmond Ridder on third down. In the fourth quarter, he sacked Taylor Heinicke for an eight-yard loss. He matched his career high and registered his fourth career game with two sacks. The last time he accomplished the feat was against Buffalo on Oct. 18, 2021.

> At Pittsburgh (11/2), led the defense with two quarterback pressures and added a tackle.

> At Tampa Bay (11/12), led the defense and set a career high with nine tackles, including a sack, and totaled three quarterback pressures. He helped end a Tampa Bay drive in the fourth quarter with a seven-yard sack of Baker Mayfield on third down. The play gave him four sacks in a fourgame span.

> At Jacksonville (11/19), tied for second on the team with six total tackles and tied for the team lead with three guarterback pressures.

> Against Carolina (11/26), tallied three tackles and one quarterback pressure.

> Against Indianapolis (12/3), led the defense with eight quarterback pressures and ranked third on the squad with eight tackles. In the fourth quarter, he teamed with Arden Key for a nine-yard sack of Gardner Minshew II. The sack was on third down to force a Colts field goal.

> At Miami (12/11), led the team and established a new career high with three sacks-all coming in the fourth quarter. His previous career high was two sacks, which he accomplished on four prior occasions. He notched the team's first three-sack performance in the regular season since Jeffery Simmons (three) at the Los Angeles Rams on Nov. 7, 2021. In the fourth quarter, he recorded a 10-yard sack of Tua Tagovailoa and added a nineyard sack on Miami's next possession. Then in the final 30 seconds of the fourth quarter, he was credited with a sack to seal the one-point victory after taking down Tagovailoa for a three-yard loss on fourth-and-two. While increasing his career total to 39.5 sacks, he surpassed Kyle Vanden Bosch (38.5) for 11th place on the team's all-time sack list. He owns the team's

Interceptions - 1 (Twice, last vs. Jacksonville, 9/20/20) Forced Fumbles - 1 (Three times, last at Indianapolis, 10/31/21) Fumble Recovery - 1 (Twice, last vs. Tampa Bay, 10/27/19) Landry's Playoff Single-Game Highs: Tackles - 10 vs. Baltimore (1/10/21) Sacks - 2 vs. Baltimore (1/10/21) Quarterback Pressures - 5 vs. Cincinnati (1/22/22)

FRANCHISE SACK LEADERS

In his sixth NFL season, Harold Landry III ranks in the top 12 in franchise history in career sacks. In the franchise's "Titans era" (1999present), his sack total ranks behind only Jevon Kearse (52), Jurrell Casey (51), Derrick Morgan (44.5) and Kyle Vanden Bosch (38.5).

seventh-best total since individual sacks became an official NFL statistic in 1982. His three sacks tied Simmons' total from Nov. 7, 2021 for the

most sacks by a Titans player in a primetime game during the franchise's

"Titans era" (1999 to present). Landry also was the NFL's first player to

record three sacks in the fourth quarter of a game since Tampa Bay's Devin

White at Atlanta on Dec. 20, 2020. No Titans/Oilers player had previously

accomplished the feat since at least 1991. At Miami, he also tied for the

18

28

29

49

37

8

4

5

17

164

Injured Reserve

TFL

2 0

4 1 1

10

14

9

39

TFL

1

3 0 PD

2 1 0

5

0 1

0

8 3 2

1

0

0 0 0

Int

1

0

2

Int PD

0

0

0

team lead with six quarterback pressures.

3

16

GP

15

16 16

16

17 17

> 0 0

13 8

77 60

GP GS

> 3 3

1 1

5 5

Year

2018

2019

2020

2021

2022

2023

Year

2019

2020

2021

Totals

Totals

Landry's Career Regular Season Statistics:

GS Tackle Sack QBP

4.5

9.0

5.5

8.5

Sack QBP

1.0

2.0

1.5

4.5

39.5

12.0

46

81

69

75

54

325

8

10

6

Quarterback Pressures - 9 at N.Y. Giants (12/16/18)

24

Landry's Regular Season Single-Game Highs:

Tackle

Landry's Career Postseason Statistics:

1

Tackles - 9 at Tampa Bay (11/12/23)

Sacks - 3 at Miami (12/11/23)

Franchise career sack leaders*:

Play	/er	Seasons	Sacks
1.	Elvin Bethea	1968–1983	105.0
2.	Ray Childress	1985–1995	75.5
3.	Jesse Baker	1979–1987	66.0
4.	William Fuller	1986–1993	59.0
5.	Sean Jones	1988–1993	57.5
6.	Jevon Kearse	1999–2003, 2008–2009	52.0
7.	Jurrell Casey	2011–2019	51.0
8.	Robert Brazile	1975–1984	48.0
9.	Ted Washington	1973–1982	45.0
10.	Derrick Morgan	2010–2018	44.5
11.	Harold Landry III	2018–2023	39.5
12.	Kyle Vanden Bosch	2005–2009	38.5
13.	Curley Culp	1974–1980	31.0

* Individual sacks did not become an official NFL statistic until 1982.



2021 NFL SACK LEADERS

With a career-high 12 sacks in 2021, Titans outside linebacker **Harold** Landry III ranked fifth in the AFC and 10th in the NFL.

In the franchise's "Titans era" (1999–present), his 12 sacks tied for the fourth-highest single-season total and were the most since **Jason Babin** produced 12.5 sacks in 2010.

Most sacks in 2021:

Play	/er	Team	Sacks
1.	T.J. Watt	Pittsburgh Steelers	22.5
2.	Robert Quinn	Chicago Bears	18.5
3.	Myles Garrett	Cleveland Browns	16.0
4.	Nick Bosa	San Francisco 49ers	15.5
5.	Trey Hendrickson	Cincinnati Bengals	14.0
6.	Micah Parsons	Dallas Cowboys	13.0
7.	Cameron Jordan	New Orleans Saints	12.5
	Matt Judon	New England Patriots	12.5
	Aaron Donald	Los Angeles Rams	12.5
10.	Harold Landry III	Tennessee Titans	12.0

CONSECUTIVE GAMES WITH A HALF SACK

When **Harold Landry III** registered a sack against the New Orleans Saints on Nov. 14, he joined **Jevon Kearse** as the only Titans/Oilers players since individual sacks became an official NFL statistic in 1982 to produce at least a half sack in eight consecutive games. Kearse had a half sack or more in each of the final 10 games of his 1999 NFL Defensive Rookie of the Year campaign and in the first two games of his second season.

In 2019, Landry recorded five consecutive games with at least a half sack.

Most consecutive games with at least a half sack for the Titans/Oilers (1982–present):

Pla	yer	Dates	Consecutive Games
1.	Jevon Kearse	Oct. 31, 1999–Sept. 10, 2000	12
2.	Harold Landry III	Sept. 26, 2021–Nov. 14, 2021	8
3.	Sean Jones	Nov. 4, 1990–Dec. 23, 1990	7
	Kevin Carter	Dec. 16, 2002–Sept. 28, 2003	7
5.	Jevon Kearse	Sept. 28, 2003–Nov. 9, 2003	6
	William Fuller	Sept. 8, 1991–Oct. 20, 1991	6
7.	Harold Landry III	Oct. 27, 2019–Dec. 1, 2019	5
	Brian Orakpo	Sept. 18, 2016–Oct. 16, 2016	5
	Sean Jones	Nov. 1, 1992–Nov. 26, 1992	5
	Lee Williams	Sept. 13, 1992–Oct. 18, 1992	5

SACKS IN FIRST FOUR SEASONS

From the start of his rookie season in 2018 through 2021, **Harold Landry III's** 31 total sacks led the Titans. Other than **Jevon Kearse** (37.0 sacks from 1999 through 2001), Landry produced the highest sack total by a Titans/Oilers player in his first four NFL seasons since individual sacks became an official NFL statistic in 1982.

Most sacks for the Titans/Oilers in a player's first three NFL seasons, 1982–2020:

Pla	yer	Seasons	Sacks
1.	Jevon Kearse	1999–2002	37.0
2.	Harold Landry III	2018–2021	31.0
3.	Ray Childress	1985–1988	23.0
4.	Kenny Holmes	1997–2000	22.5
5.	Jurrell Casey	2011–2014	21.0
6.	Travis LaBoy	2004–2007	19.5
7.	Derrick Morgan	2010–2013	16.5
8.	Gary Walker	1995–1998	16.0
9.	(two tied)		15.5

#99 • OLB RASHAD WEAVER

6-4, 259, 3rd Year, Pittsburgh <u>Click for complete bio</u>

Outside linebacker **Rashad Weaver** is in his third NFL season in 2023. He was selected by the Titans in the fourth round (135th overall) of the 2021 NFL Draft.



MEDIA

while his 39 quarterback pressures ranked third. His totals also included 27 tackles, seven tackles for loss, six passes defensed, two forced fumbles and one fumble recovery

As a rookie in 2021, Weaver totaled two tackles in two games before being placed on injured reserve on Sept. 28.

In four seasons at the University of Pittsburgh (2017-20), Weaver appeared in 35 games with 28 starts. He tallied 110 tackles, 34.5 tackles for loss, 17.0 sacks, nine passes defensed, 28 quarterback pressures, five forced fumbles and four fumble recoveries.

As a senior in 2020, he started nine games and totaled 35 tackles, 14.5 tackles for loss, 7.5 sacks, 12 quarterback pressures, two passes defensed, three forced fumbles and one fumble recovery. Weaver was also Awarded first team All-ACC honors and was a semifinalist for the Bednarik Award.

He is a native of Fort Lauderdale, Fla.

2023 Game Notes:

> Against Cincinnati (10/1), recorded a tackle for loss.

> At Jacksonville (11/19), posted two tackles, a tackle for loss and two quarterback pressures.

> Against Carolina (11/26), tied his career high with four tackles, including a tackle for loss, and added two quarterback pressures.

> At Miami (12/11), he registered a quarterback pressure and added a special teams tackle.

Weaver's Career Regular Season Statistics:

	<u>Internet of the second</u> of the second									
Year	GP	GS	Tackle	Sack	QBP	TFL	Int	PD	FF	FR
2021	2	0	2	0.0	0	0	0	0	0	0
2022	16	4	27	5.5	39	7	0	6	2	1
2023	11	0	12	0.0	6	3	0	1	0	0
Totals	29	4	41	5.5	45	10	0	7	2	1

Weaver's Regular Season Single-Game Highs: Tackles - 4 (Twice, last vs. Carolina, 11/26/23) Sacks - 2 vs. N.Y. Giants (9/11/22) Tackles for Loss - 2 vs. N.Y. Giants (9/11/22) Forced Fumbles - 1 (Twice, last vs. Denver 11/13/22) Fumble Recoveries - 1 at Jacksonville (1/7/23)

Passes Defensed - 2 vs. Jacksonville (12/11/22)

GAME PREVIEW

TEAM NOTES

MORE TITANS OUTSIDE LINEBACKERS

51 - OLB TREVIS GIPSON

6-4, 263, 4th Year/1st with Titans, Tulsa → Trevis Gipson was signed by the Titans as a free agent on Aug. 31, 2023.

Prior to joining the Titans, he played in 40 games with 19 starts in three seasons with the Chicago Bears (2020-22), totaling 72 tackles, 11 tackles for loss, five passes defensed and 10 sacks.

In 2022, he played in 17 games with 10 starts for the Bears. He totaled 31 tackles, four tackles for

loss, 11 quarterback hits and three sacks.

In 2021, he recorded a career-high seven sacks, along with 37 tackles, five forced fumbles, and one fumble recovery.

> Gipson was selected by Chicago in the fifth round (155th overall) of the 2020 NFL Draft after four collegiate seasons at Tulsa.

> At Tulsa, Gipson finished with 114 tackles, 25.5 tackles for loss, eight forced fumbles and 13 sacks in 49 games and 24 starts. He was a four-year letterwinner and two-year starter for the Golden Hurricane.

He is a native of Cedar Hill, Texas.

2023 Game Notes:

> At New Orleans (9/10), played in his first game as a member of the Titans.

> Against Cincinnati (10/1), notched his fourth career strip-sack, forcing a turnover against Joe Burrow in the third quarter. Kevin Byard recovered the fumble for the Titans. It was Gipson's 11th career sack and his first in a Titans uniform.

> At Pittsburgh (11/2), totaled four tackles and one quarterback pressure.

42 - OLB CALEB MURPHY

6-3, 254, Rookie, Ferris State

forced fumbles.

Caleb Murphy was signed by the Titans as a rookie free agent on May 12, 2023.
 Murphy played in 29 games over three seasons

at Ferris State (2020-22), where he totaled 156

tackles, 40 sacks, 60.5 tackles for loss and eight



As a senior in 2022, he started in 15 games at Ferris State and accumulated 93 tackles, 25.5

sacks, 39 tackles for loss and three forced fumbles. His 25.5 sacks set an NCAA single-season record. He also tied the NCAA record with 39 tackles for loss. His efforts helped Ferris State repeat as DII national champions.

> Murphy became the first DII player ever to win the Ted Hendricks Award, given to the nation's top defensive end. He also was named GLIAC Player of the Year; won the Gene Upshaw Award, given to the best DII lineman; and won the Cliff Harris award as the nation's small college defensive player of the year.

As a junior in 2021, he recorded 63 tackles, 14.5 sacks, 21.5 tackles for loss, five forced fumbles and one interception en route to being named the GLIAC Defensive Lineman of the Year and helping his team to the DII title.
 In 2019, he transferred to Ferris State from Grand Valley State, where he played in eight games and recorded 13 tackles and one sack.

He is a native of Dowagiac, Mich.

2023 Game Notes:

> Against Cincinnati (10/1), made his NFL debut.



TITANS CORNERBACKS

No.	Name	Ht	Wt	Exp	College
23	Avery, Tre	5-11	181	2	Rutgers
3	Farley, Caleb *	6-2	197	3	Virginia Tech
26	Fulton, Kristian	5-11	197	4	Louisiana State
33	Garror, Eric	5-8	174	R	Louisiana-Lafayette
40	Kendall, Anthony	5-10	177	R	Baldwin Wallace
21	McCreary, Roger	5-11	190	2	Auburn
0	Murphy-Bunting, Sean	6-0	195	5	Central Michigan

* Reserve/PUP

#26 • CB KRISTIAN FULTON

5-11, 197, 4th Year, Louisiana State Click for complete bio

Cornerback **Kristian Fulton** is in his fourth NFL season in 2023. He was selected by the Titans in the second round (61st overall) of the 2020 NFL Draft.

In 2022, Fulton appeared and started in 11 games and established a career high with 48 tackles. He added one interception, five passes defensed, three tackles for loss, one forced fumble and one



fumble recovery. His five passes defensed gave him 20 for his career, which ranked second on the team from 2020 to 2022 behind only **Kevin Byard** (26).

In 2021, Fulton became a mainstay in the Titans lineup, starting all 13 games in which he played. He contributed two interceptions and tied for 11th in the NFL with a team-high 14 passes defensed. Among all players in their first two NFL seasons, his 14 passes defensed in 2021 tied for the league's fourth-highest total. He also contributed 40 tackles during the regular season and added six stops in the team's divisional playoff contest.

In 2020, Fulton appeared in six games with two starts as a rookie. He totaled 16 tackles, one interception, one pass defensed, one sack, one quarterback pressure and one tackle for loss. He also played in one postseason contest.

Prior to entering the NFL, the New Orleans, La., native was a twoyear starter at Louisiana State. He appeared in 28 games with 25 starts and finished his career with 65 tackles, 25 passes defensed and two interceptions.

As a senior in 2019, he started all 15 games and posted 38 tackles, one tackle for loss, 15 passes defensed and one interception. He was recognized with second-team All-SEC honors from the Associated



Page 83

Press. In his final collegiate game, Fulton helped LSU secure a National Championship victory over Clemson with a career-high six tackles and one pass defensed.

2023 Game Notes:

> At New Orleans (9/10), registered two tackles.

> Against the Los Angeles Chargers (9/17), he was inactive due to injury.

> At Cleveland (9/24), established a career high and tied for third on the defense with nine total tackles, including a tackle for loss.

> Against Cincinnati (10/1), contributed two tackles and one pass defensed.

> At Indianapolis (10/8), tallied seven tackles and one pass defensed.

> Against Baltimore (10/15), posted four tackles and one pass defensed.

> Against Atlanta (10/29), finished second on the defense with eight tackles and added a pass defensed.

> At Pittsburgh (11/2), totaled five tackles, one tackle for loss and one pass defensed. It was his second career game with at least five tackles, one tackle for loss and one pass defensed (Sept. 25, 2022 vs. Las Vegas).

> At Tampa Bay (11/12), posted one tackle.

At Jacksonville (11/19), tallied five tackles.
 Against Carolina (11/26), recorded one tackle.

> Against Indianapolis (12/3), recorded one tackle prior to exiting with an injury during overtime.

> At Miami (12/11), he was inactive with a hamstring injury.

Fulton's Career Regular Season Statistics:

Year	GP	GS	Tackle	Sack	QBP	TFL	Int	PD	FF	FR
2020	6	2	16	1.0	1	1	1	1	0	0
2021	13	13	40	0.0	0	0	2	14	0	0
2022	11	11	48	0.0	0	3	1	5	1	1
2023	11	11	46	0.0	0	2	0	5	0	0
Totals	41	37	150	1.0	1	6	4	25	1	1

Fulton's Career Postseason Statistics:

Year	GP	GS	Tackle	Sack	QBP	TFL	Int	PD	FF	FR
2020	1	0	0	0.0	0	0	0	0	0	0
2021	1	1	6	0.0	0	0	0	0	0	0
Totals	2	1	6	0.0	0	0	0	0	0	0

Fulton's Regular Season Single-Game Highs:

Tackles - 9 at Cleveland (9/24/23)

Sacks - 1 at Minnesota (9/27/20)

Interceptions - 1 (Four times, last at Houston, 10/30/22) **Fumble Recoveries -** 1 at Indianapolis (10/2/22)

Fulton's Playoff Single-Game Highs:

Tackles - 6 vs. Cincinnati (1/22/22)

MOST PASSES DEFENSED IN 2021

In his second NFL season, cornerback **Kristian Fulton** tied for 11th place in the NFL and led the Titans defense with 14 passes defensed. Among all players in their first two NFL seasons in 2021, he tied for the fourth-highest total behind only **Trevon Diggs** (21), **A.J. Terrell** (16) and **Bryce Hall** (16).

Most passes defensed in 2021:

Play	<i>y</i> er	Team	Passes Defensed		
1.	J.C. Jackson	New England Patriots	23		
2.	Trevon Diggs *	Dallas Cowboys	21		
3.	Marshon Lattimore	New Orleans Saints	19		
4.	James Bradberry	New York Giants	17		
	Anthony Brown	Dallas Cowboys	17		
6.	Jalen Ramsey	Los Angeles Rams	16		
	Kendall Fuller	Washington Football Te	am 16		
	A.J. Terrell *	Atlanta Falcons	16		
	Bryce Hall *	New York Jets	16		
	Xavien Howard	Miami Dolphins	16		
11.	Kristian Fulton *	Tennessee Titans	14		
	Chidobe Awuzie	Cincinnati Bengals	14		
	Pat Surtain II *	Denver Broncos	14		
	Eric Stokes *	Green Bay Packers	14		

* Rookie, first-year or second-year player in 2021

#21 • CB ROGER McCREARY

5-11, 190, 2nd Year, Auburn Click for complete bio

Cornerback **Roger McCreary** is in his second NFL season in 2023. He was selected by the Titans in the second round (35th overall) of the 2022 NFL Draft.



As a rookie, McCreary was one of three players on the team to start all 17 games (Kevin Byard, Aaron Brewer), and he became the first Titans

rookie cornerback since **Adoree' Jackson** in 2017 to start every game. Only two other rookie cornerbacks in the NFL—Seattle's **Tariq Woolen** and the New York Jets' **Sauce Gardner**—started all 17 games in 2022. McCreary finished third on the Titans defense with 85 tackles, ranked second on the defense with eight passes defensed, and added one interception, two tackles for loss and one quarterback pressure.

During four seasons at Auburn (2018-21), McCreary appeared in 43 games with 23 starts and posted 135 tackles, five interceptions, 35 passes defensed, 10 stops for loss, a forced fumble and two fumble recoveries.

As a senior in 2021, McCreary started 12 games at cornerback for the Tigers and collected a career-best 49 tackles, an interception, a sack, two stops for loss and a team-best 16 passes defensed. He was a first-team All-America selection by The Athletic, Associated Press, ESPN and Reese's Senior Bowl.

As a junior in 2020, he established career highs with three interceptions and seven tackles for loss.

McCreary is a native of Mobile, Ala.

2023 Game Notes:

> Against the Los Angeles Chargers (9/17), posted six tackles, including a tackle for loss.

> At Cleveland (9/24), finished second on the defense with 10 tackles, including a sack. He notched his first career sack by dropping Deshaun Watson for an eight-yard loss in the third quarter. He also totaled two quarterback pressures.

> Against Cincinnati (10/1), credited with six tackles, including a tackle for loss.

> At Indianapolis (10/8), totaled eight tackles with a sack and a forced fumble. In the second quarter, he was credited with a 17-yard sack and his first career forced fumble against Anthony Richardson.

> Against Baltimore (10/15), registered one tackle and one quarterback pressure.

Against Atlanta (10/29) and at Pittsburgh (11/2), he was inactive with a hamstring injury.

> At Tampa Bay (11/12), intercepted a pass by Baker Mayfield and returned the ball 18 yards in the first quarter. It was his second career interception and his first in 2023. He added five tackles.

> At Jacksonville (11/19), tallied four tackles.

> Against Carolina (11/26), totaled four tackles, including a tackle for loss, and added one pass defensed.



ROSTERS

> Against Indianapolis (12/3), totaled five tackles and added a pass defensed.

> At Miami (12/11), tied for second on the defense with seven tackles and added a pass defensed. He helped limit the NFL's top-ranked passing offense to 208 net passing yards.

McCreary's Career Regular Season Statistics:

Year	GP	GS	Tackle	Sack	QBP	TFL	Int	PD	FF	FR
2022	17	17	85	0.0	1	2	1	8	0	0
2023	11	7	56	2.0	4	4	1	4	1	0
Totals	28	24	140	2.0	5	6	2	12	1	0

McCreary's Regular Season Single-Game Highs:

Tackles - 11 at Buffalo (9/19/22)

Sacks - 1 (Twice, last at Indianapolis, 10/8/23) Interceptions - 1 (Twice, last at Tampa Bay, 11/12/23) Passes Defensed - 2 at L.A. Chargers (12/18/22)

#0 • CB SEAN MURPHY-BUNTING

6-0, 195, 5th Year/1st with Titans, Central Michigan <u>Click for complete bio</u>

Cornerback **Sean Murphy-Bunting** is in his fifth NFL season and his first campaign with the Titans in 2023. He was signed by the Titans as an unrestricted free agent on March 21, 2023.



Murphy-Bunting joined the Titans after spending his first four NFL seasons (2019-22) with the Tampa Bay Buccaneers, who selected him in the

second round (39th overall) of the 2019 NFL Draft. During his four years in Tampa Bay, he played 53 games, including 36 starts, and totaled 188 tackles, six interceptions, 21 passes defensed, one sack and one fumble recovery.

In 2022, he accounted for 31 tackles, two interceptions and seven passes defensed for a unit that ranked ninth in yards allowed, ninth in pass yards allowed and sixth in third-down defense.

He also appeared in six playoff games with the Buccaneers, including a win in Super Bowl LV. During the Buccaneers' championship run, he tallied three postseason interceptions—one in each of his first three playoff games.

The Macomb, Mich., native played three seasons at Central Michigan University. Over his collegiate career, he tallied 104 tackles, seven interceptions, 15 passes defensed, four forced fumbles and a fumble recovery. During his junior season (2018), he earned all-conference honors and was named the Chippewas' Defensive Player of the Year.

2023 Game Notes:

> At New Orleans (9/10), posted six tackles and a forced fumble in his Titans debut. He was credited with a forced fumble on a carry by Jamaal Williams in the fourth quarter, but Williams recovered the ball.

> Against the Los Angeles Chargers (9/17), led the team and set a new career high with three passes defensed. He added five tackles.

> At Cleveland (9/24), totaled six tackles, one forced fumble and one fumble recovery. In the first quarter, he forced wide receiver Elijah Moore to fumble and then recovered the ball to give the Titans possession at Cleveland's 17-yard line. The takeaway resulted in a field goal. He tallied his sixth career forced fumble (second of 2023) and his second career fumble recovery (first of 2023).

Against Cincinnati (10/1), credited with five tackles.

> At Indianapolis (10/8), posted four tackles and added a quarterback pressure.

> Against Baltimore (10/15), intercepted a Lamar Jackson pass in the third quarter. It was his seventh career interception and his first as a member of the Titans. His interception and 10-yard return gave the Titans possession at Baltimore's 25-yard line, leading to a touchdown. He added three tackles.

> Against Atlanta (10/29), registered two tackles.

> At Pittsburgh (11/2), contributed one tackle before exiting the game in the first quarter with a thumb injury.

> At Tampa Bay (11/12) and at Jacksonville (11/19), he was inactive with a thumb injury.

Against Carolina (11/26), returned to the lineup after a two-game absence due to injury. He collected three tackles and one pass defensed.
 Against Indianapolis (12/3), totaled five tackles and a quarterback pressure.



> At Miami (12/11), tied for second on the team with seven tackles, including two tackles for loss. He added one pass defensed while helping to limit the NFL's top-ranked passing offense to 208 net passing yards.

Murphy-Bunting's Career Regular Season Statistics:

marpr	.y Danie		-u. 00	. <u>Itogan</u>	<u>ui 00u</u>	<u></u> ou					
Year	Team	GP	GS	Tackle	Sack	QBP	TFL	Int	PD	FF	FR
2019	TB	16	10	43	1.0	1	1	3	8	1	0
2020	TB	16	13	66	0.0	5	3	1	3	1	1
2021	TB	9	8	42	0.0	0	1	0	3	1	0
2022	TB	12	5	27	0.0	1	1	2	7	1	0
2023	Ten	11	11	47	0.0	3	2	1	6	2	1
NFL T	otals	64	47	225	1.0	10	8	7	27	6	2

Murphy-Bunting's Career Postseason Statistics:

Year	Team	ĞΡ	GS	Tackle	Sack	QBP	TFL	Int	PD	FF	FR
2020	TB	4	4	19	0.0	0	1	3	5	0	0
2021	TB	1	0	4	0.0	0	0	0	0	0	1
2022	ТВ	1	1	6	0.0	0	0	0	0	0	0
Playof	ff Totals	6	5	29	0.0	0	1	3	5	0	1

Murphy-Bunting's Regular Season Single-Game Highs: Tackles - 10 vs. L.A. Rams (11/23/20) Interceptions - 1 (Seven times, last vs. Baltimore, 10/15/23) Passes Defensed - 3 vs. L.A. Chargers (9/17/23) Quarterback Pressures - 2 at Las Vegas (10/25/20) Forced Fumble - 1 (Five times, last at Cleveland, 9/24/23) Fumble Recovery - 1 (Twice, last at Cleveland, 9/24/23)

Murphy-Bunting's Playoff Single-Game Highs:

Tackles - 6 (Three times, last vs. Dallas, 1/16/23) Interceptions - 1 (Three times, last at Green Bay, 1/24/21) Passes Defensed - 2 at New Orleans (1/17/21)

MORE TITANS CORNERBACKS

23 - CB TRE AVERY

5-11, 181, 2nd Year, Rutgers

 \succ Tre Avery was signed by the Titans as a rookie free agent on May 13, 2022.

➢ In 2022, Avery appeared in 14 games with three starts as a rookie. He led the team with nine passes defensed, a total that ranked sixth in the NFL among all rookies. He also contributed 23 tackles, one tackle for loss, six special teams tackles and one fumble recovery on coverage units.



➢ In four seasons at Rutgers (2018-21), Avery appeared in 35 games with 22 starts. He totaled 92 career tackles, 4.5 tackles for loss, one sack, four interceptions, 17 passes defensed and one forced fumble. He added eight kick returns for 169 yards.

 \succ As a senior in 2021, he appeared in 12 games with nine starts and tallied a career-high-tying 37 tackles to go along with 1.5 tackles for loss, one



Page 85

GAME PREVIEW

TEAM NOTES

PLAYER NOTES

As a junior in 2020, he started all nine games and recorded career-bests with 37 tackles, two tackles for loss and a team-high-tying eight passes defensed. He also had an interception and was named third-team All-Big Ten by the league's coaches and media.

Transferred to Rutgers in 2017 from Toledo, where he did not appear in a game.

> He is a native of Baltimore, Md.

2023 Game Notes:

> Against the Los Angeles Chargers (9/17), tied for second place on the team with a career-high eight tackles, including a tackle for loss. He added a pass defensed.

> At Miami (12/11), started and recorded five tackles on defense, helping to limit the NFL's top-ranked passing offense to 208 net yards. He also led the team with two special teams tackles.

3 - CB CALEB FARLEY

6-2, 197, 3rd Year, Virginia Tech

> Caleb Farley was selected by the Titans in the first round (22nd overall) of the 2021 NFL Draft.

> In 2022, Farley appeared in nine games with one start before landing on injured reserve to conclude the campaign. He totaled 10 tackles.

Farley appeared in three games with one start during his rookie season. He finished with four tackles and one pass defensed before his season

came to a premature end due to a knee injury. He spent the remainder of the season on injured reserve.

> Farley played two seasons at Virginia Tech, appearing in 24 games with 23 starts. His career totals included six interceptions, 25 passes defensed, 56 tackles, one sack, two quarterback hits and seven kickoff returns for 152 vards (21.7 avg.).

▶ In 2019, he started all 11 games in which he appeared for the Hokies and was named first team All-ACC after leading the conference with 16 passes defensed. His four interceptions tied for second place in the conference. He also totaled 20 tackles and a quarterback hit.

> Farley redshirted as a wide receiver in 2017 and then began playing cornerback for the first time in his redshirt freshman campaign in 2018. He continued playing for the Hokies in 2019 and then opted out of the 2020 campaign due to COVID-19 concerns.

He is a native of Maiden, N.C.

2023 Game Notes:

He was placed on reserve/physically unable to perform on Aug. 29, 2023.

33 - DB ERIC GARROR

5-8, 174, Rookie, Louisiana-Lafayette

Eric Garror (last name pronounced "GAIR-er") was signed by the Titans as a rookie free agent on May 15, 2023 after a rookie camp tryout.

In four seasons at Louisiana-Lafayette (2018-22), he appeared in 62 games and recorded 129 tackles, three tackles for loss, 35 passes defensed, one sack and nine interceptions. He also returned 93 punts for 778 yards and three touchdowns.

As a graduate in 2022, he played in 13 games and recorded 26 tackles, two interceptions and eight passes defense. He returned 26 punts for 392 yards and two touchdowns, ranking third in the nation with an average of 15.1 yards per punt return. He also returned three kickoffs for 51 yards. he was a first-team All-Sun Belt Conference selection.

> As a senior in 2021, he appeared in 14 games and tallied 23 tackles, two interceptions and nine passes defensed. He also returned 24 punts for 139 yards and three kickoffs for 38 yards. He earned second-team All-Sun Belt Conference honors.

> He is a native of Mobile, Ala.

2023 Game Notes:

> Against the Los Angeles Chargers (9/17), made his NFL debut.

> Against Atlanta (10/29), registered his first career start in the nickel defensive package and registered four tackles. He also served as the team's punt returner, totaling 32 yards on five returns for a 6.4-yard average. In the first quarter, he gained 15 yards on his first career punt return.

> Against Atlanta (10/29), registered his first career start in the nickel defensive package and registered four tackles. He also served as the team's punt returner, totaling 32 yards on five returns for a 6.4-yard average. In the



games and led the Yellow Jackets and the OAC with a career-high 12 pass breakups. He also had a career-high three interceptions, recorded a career-high 56 tackles and added four tackles for loss, his first career forced fumble and first career sack. He was named the 2022 Lee J. Tressel Ohio Athletic Conference Defensive Back of the Year. He also was selected as an American Football Coaches Association, Associated Press and D3football.com second-team All-American and an All-OAC first-team selection.

first quarter, he gained 15 yards on his first career punt return.

At Tampa Bay (11/12), posted five tackles, including a tackle for loss,

and a quarterback pressure. He also totaled 23 yards on three punt returns,

> Against Indianapolis (12/3), returned four punts for 36 yards (9.0 avg.),

> As a senior in 2021, he appeared in seven games and recorded 11 tackles, two tackles for loss and one pass breakup.

He is a native of Port Richey, Fla.

2023 Game Notes:

including a 15-yarder.

including a long return of 15 yards.

rookie free agent on May 12, 2023.

one forced fumble and one sack.

40 - CB ANTHONY KENDALL 5-10, 177, Rookie, Baldwin Wallace

> At New Orleans (9/10), led the team with three total special teams tackles in his NFL debut.



TITANS SAFETIES

No.	Name	Ht	Wt	Exp	College
44	Brown, Mike	6-1	215	1	Miami (Ohio)
38	Edmunds, Terrell	6-1	217	6	Virginia Tech
37	Hooker, Amani	5-11	210	5	lowa
24	Molden, Elijah	5-10	192	3	Washington
35	Wallace, K'Von	5-11	205	4	Clemson

TEAM NOTES

PLAYER NOTES

MEDIA

GAME PREVIEW

#37 • S AMANI HOOKER

5-11, 210, 5th Year, Iowa <u>Click for complete bio</u>

Safety **Amani Hooker** is in his fifth NFL season in 2023. He was selected by the Titans in the fourth round (116th overall) of the 2019 NFL Draft.



In 2022, Hooker was limited to nine games due to injuries. He contributed 46 tackles, one interception, three passes defensed, one forced fumble, one fumble recovery, four quarterback pressures and one tackle for loss.

Hooker appeared in 12 games in 2021 with a career-high 12 starts. He totaled a career-best 62 tackles, one tackle for loss, one interception, four passes defensed and one forced fumble. He added seven tackles and an interception in the team's divisional playoff contest.

In 2020, Hooker played 16 games with three starts. He tied **Malcolm Butler** for the team lead with four interceptions and ranked fourth on the team with seven special teams tackles. Additionally, he totaled one tackle for loss and eight passes defensed.

As a rookie in 2019, Hooker played as a reserve safety in all 16 games and collected 13 tackles while ranking third on the team with eight special teams tackles.

During a three-year career at Iowa, Hooker played in 36 games with 19 starts and totaled 125 tackles, six interceptions, a sack, 3.5 tackles for loss and nine passes defensed. He declared for the NFL Draft following his junior campaign.

Hooker is a native of Minneapolis, Minn.

2023 Game Notes:

> At New Orleans (9/10), recorded two takeaways: a fumble recovery on kickoff coverage and an interception. His game totals also included four tackles, one tackle for loss and a team-high two passes defensed. He forced and recovered a fumble on the opening kickoff of the game, stripping the ball from Rashid Shaheed to set up a field goal on the ensuing possession. It was Hooker's first career special teams forced fumble and special teams fumble recovery. It was the team's first time having a special teams forced fumble and recovery by the same player since Daren Bates did so on kickoff coverage against the Jacksonville Jaguars on Nov. 24, 2019. Hooker notched his seventh career interception when he picked off a pass by Derek Carr to end a Saints drive late in the first half. He returned the ball 10 yards.

> Against the Los Angeles Chargers (9/17), he was inactive due to injury.

> At Cleveland (9/24), led the team with 11 total tackles.

> Against Cincinnati (10/1), posted five tackles, one tackle for loss and one pass defensed.

> At Indianapolis (10/8), registered four tackles.

> Against Baltimore (10/15), totaled seven tackles, one tackle for loss and one special teams tackle.

> Against Atlanta (10/29), tied for third on the team with seven tackles and added a pass defensed. He also converted a fake punt for a first down with a two-yard rushing attempt on fourth-and-one in the first quarter.

- > At Pittsburgh (11/2), tied for second on the team with seven tackles.
- At Tampa Bay (11/12), recorded five tackles.
- At Jacksonville (11/19), posted four tackles.

> Against Carolina (11/26), led the defense with 10 tackles and added one tackle on special teams. He was credited with the game-sealing tackle



late in the fourth quarter, dropping DJ Chark for no gain on fourth down. > Against Indianapolis (12/3), posted three tackles, a team-high two passes defensed and added a special teams tackle. On a two-point attempt by the Colts in the third quarter, he picked off a pass from Gardner Minshew II and ran the ball to the opposite end zone for a defensive twopoint conversion, scoring his first career points. It was the first defensive two-point conversion in franchise history and the NFL's first defensive twopoint conversion since Nov. 29, 2021, when Seattle's Rasheem Green accomplished the feat against Washington.

At Miami (12/11), posted five tackles and one pass defensed while helping to limit the NFL's top-ranked passing offense to 208 net passing yards.

Hooker's Career Regular Season Statistics:

Year	GP	GS	Tackle	Sack	QBP	TFL	Int	PD	FF	FR
2019	16	0	13	0.0	0	0	0	0	0	0
2020	16	3	44	0.0	0	1	4	8	0	0
2021	12	12	62	0.0	0	1	1	4	1	0
2022	9	9	46	0.0	4	1	1	3	1	1
2023	12	12	72	0.0	2	3	1	7	0	0
Totals	65	36	237	0.0	6	6	7	22	2	1

Hooker's Career Postseason Statistics:

Year	GP	GS	Tackle	Sack	QBP	TFL	Int	PD	FF	FR
2019	3	0	3	0.0	0	0	0	0	0	0
2020	1	0	0	0.0	0	0	0	0	0	0
2021	1	1	7	0.0	0	0	1	2	0	0
Totals	5	1	10	0.0	0	0	1	2	0	0

Hooker's Regular Season Single-Game Highs:

Tackles - 12 at L.A. Rams (11/7/21)

Interceptions - 1 (Seven times, last at New Orleans, 9/10/23) Passes Defensed - 2 (Three times, last vs. Indianapolis, 12/3/23)

Hooker's Playoff Single-Game Highs:

Tackles - 7 vs. Cincinnati (1/22/22)

Interceptions - 1 vs. Cincinnati (1/22/22) Passes Defensed - 2 vs. Cincinnati (1/22/22)

#24 • DB ELIJAH MOLDEN

5-10, 192, 3rd Year, Washington Click for complete bio

Defensive back Elijah Molden is in his third NFL season in 2023. He was selected by the Titans in the third round (100th overall) of the 2021 NFL Draft.

In 2022, Molden was limited by injuries to two games and one start. He totaled five tackles, one guarterback pressure and one tackle for loss before his second stint on injured reserve ended his season.

As a rookie in 2021, Molden appeared in 16 games with seven starts. He ranked fifth on the team and first among Titans rookies with 60 tackles and registered one interception for a touchdown. He was one of six rookie defensive backs with at least 60 tackles and one interception. Additionally, he contributed six guarterback pressures, three tackles for loss, four passes defensed, one forced fumble, one fumble recovery and two stops on special teams. In the team's divisional playoff contest, he started and registered two tackles.

Prior to arriving in Tennessee, Molden totaled 153 tackles, five interceptions, 25 passes defensed, four forced fumbles and two fumble recoveries in 44 games at the University of Washington. He earned first team All-Pac-12 honors on defense as a junior and senior and was named second team All-Pac-12 as an all-purpose/special teams player as a sophomore.

In 2020, Washington's football season was limited to four games due to the COVID-19 pandemic. Molden started all four contests and finished third on the squad with 26 tackles to go with one interception and two passes defensed.

In 2019, Molden set career highs with a team-high 79 tackles, four interceptions and three forced fumbles with the Huskies.

He is a native of West Linn, Oregon.

2023 Game Notes:

> At New Orleans (9/10), tied for the team lead with eight tackles and added a pass defensed in his first regular-season action since Nov. 27, 2022. His eight tackles tied his career high.

> Against the Los Angeles Chargers (9/17), posted four tackles and added a stop on special teams.

- At Cleveland (9/24), tallied four tackles, including a tackle for loss.
- ≻ Against Cincinnati (10/1), he was inactive with a hamstring injury.

> At Indianapolis (10/8), notched three tackles and added a quarterback pressure.

- Against Baltimore (10/15), he was inactive with a hamstring injury.
- Against Atlanta (10/29), started at safety and tied for third on the ≻ defense with seven tackles.

> At Pittsburgh (11/2), registered five tackles.

> At Tampa Bay (11/12), ranked second on the team and tied his career high with eight tackles.

> At Jacksonville (11/19), posted five tackles and a quarterback pressure.



Against Carolina (11/26), tallied four tackles.

Against Indianapolis (12/3), posted two tackles and a fumble recovery. In the second quarter, he recovered a fumble by quarterback Gardner Minshew II to notch his second career fumble recovery and his first fumble recovery in 2023.

Molden's Career Regular Season Statistics:

Year	GP	GS	Tackle	Sack	QBP	TFL	Int	PD	FF	FR
2021	16	7	60	0.0	6	3	1	4	1	1
2022	2	1	5	0.0	1	1	0	0	0	0
2023	11	5	50	0.0	2	1	0	1	0	1
Totals	29	13	115	0.0	9	5	1	5	1	2

Molden's Career Postseason Statistics

moraon	0.00		0010040	<u>on</u> ou							
Year	GP	GS	Tackle	Sack	QBP	TFL	Int	PD	FF	FR	
2021	1	1	2	0.0	0	0	0	0	0	0	
Totals	1	1	2	0.0	0	0	0	0	0	0	

Molden's Regular Season Single-Game Highs:

Tackles - 8 (Five times, last at Tampa Bay, 11/12/23)

Interceptions - 1 at Indianapolis (10/31/21) Passes Defensed - 2 at Indianapolis (10/31/21) Forced Fumbles - 1 at Jacksonville (10/10/21)

Fumble Recoveries - 1 vs. Miami (1/2/22)

Molden's Playoff Single-Game Highs: Tackles - 2 vs. Cincinnati (1/22/22)

MORE TITANS SAFETIES

44 - S MIKE BROWN

6-1, 215, 1st Year, Miami (Ohio)

> Mike Brown was signed by the Titans off the practice squad of the Cleveland Browns on Jan. 2, 2023.

> With the Titans in 2022, he was inactive for the only game he was on the 53-man roster.

> Brown originally signed with the Minnesota Vikings as a rookie free agent on May 1, 2022. He spent training camp with the Vikings before being

released. After a stint on Green Bay's practice squad, he rejoined the Vikings practice squad on Oct. 5, was released on Oct. 18, and then joined the Browns on Oct. 25. He appeared in three games with the Browns and registered one special teams tackle.

> During his career at the Miami University (Ohio), he played in 54 games, tallying 196 total tackles, 15.5 tackles for loss and four interceptions.

- As a senior in 2021, he appeared in 13 games and posted a career high
- in tackles (64), tackles for loss (9.5) and sacks (1.5).
- > He is a native of Grand Rapids, Mich.

2023 Game Notes:

- Placed on injured reserve on Sept. 26, 2023.
- Activated from injured reserve on Nov. 18, 2023.

> At Jacksonville (11/19), set a career high with two total tackles on defense.

38 - S TERRELL EDMUNDS 6-1, 217, 6th Year, Virginia Tech

> The Titans acquired Terrell Edmunds in a trade with the Philadelphia Eagles on Oct. 23, 2023.

> Prior to joining the Titans, Edmunds joined the Eagles as an unrestricted free agent during the 2023 offseason. He appeared in seven games for the Eagles before being dealt to the Titans.

> Edmunds spent the first five seasons of his NFL career with the Pittsburgh Steelers, amassing

405 tackles, five sacks, five interceptions, 15 tackles for loss, 26 passes defensed and a fumble recovery.

In 2022, he started 15 games at safety for the Steelers and totaled 70 tackles, two sacks, five passes defensed and three tackles for loss.

He was originally selected by the Steelers in the first round (28th overall) of the 2018 NFL Draft.

In three collegiate seasons at Virginia Tech (2015-17), he appeared in 37 games with 31 starts. He totaled 196 tackles, 14 passes defensed, 6.5 ROSTERS

GAME PREVIEW

TEAM NOTES

PLAYER NOTES



tackles for loss and six interceptions with the Hokies.

 \succ A native of Danville, Va., he is one of three brothers to play in the NFL along with running back Trey Edmunds and linebacker Tremaine Edmunds.

2023 Game Notes:

> Against Atlanta (10/29), recorded one tackle at safety and one stop on special teams in his Titans debut.

> At Pittsburgh (11/2), notched his first start as a member of the Titans and totaled four tackles.

At Jacksonville (11/19), tallied four tackles, including a sack, and added a stop on special teams. In the second quarter, he was credited with a one-yard sack of Trevor Lawrence after he forced the quarterback out of bounds. It was his first sack of the season and the sixth sack of his career.

35 - S K'VON WALLACE

5-11, 205, 4th Year, Clemson

Claimed by the Titans off waivers from the Arizona
 Cardinals on Oct. 25, 2023.
 Entered the NFL as a fourth-round selection

(127th overall) by the Philadelphia Eagles in the

2020 NFL Draft. ➤ Prior to joining the Titans, he appeared in 52 games with 12 starts during time with the Eagles (2020-22) and Cardinals (2023). During that span,

he totaled 95 tackles, one interception, six passes defensed and one fumble recovery.

> Following training camp in 2023, he was waived by the Eagles and claimed by Arizona, where he played seven games with five starts. His totals with the Cardinals included 43 tackles, one interception and four passes defensed.

 \succ In three seasons with the Eagles (2020-22), he appeared in 45 games with seven starts.

Wallace was a captain and two-time national champion during his career at Clemson. From 2016 to 2019, he totaled 178 tackles, two sacks, five interceptions, 21 passes defensed and two fumble recoveries for the Tigers.

2023 Game Notes:

Against Atlanta (10/29), recorded one tackle on special teams in his Titans debut.

> At Jacksonville (11/19), logged his first start in a Titans uniform, opening the contest at safety. He tied for second on the team with six tackles.

> Against Carolina (11/26), started and tied for second on the defense with eight tackles. He added a stop on special teams.

> At Miami (12/11), tied for second on the defense with seven tackles while helping to limit the NFL's top-ranked passing offense to 208 net passing yards.



TITANS SPECIALISTS

PUN	PUNTERS										
No.	Name	Ht	Wt	Exp	College						
4	Stonehouse, Ryan (IR)	5-10	193	2	Colorado State						
13	Zentner, Ty	6-2	199	R	Kansas State						
	-										
KIC	KERS										
No.	Name	Ht	Wt	Exp	College						
6	Folk, Nick	6-1	225	16	Arizona						
LON	IG SNAPPERS										
No.	Name	Ht	Wt	Exp	College						
46	Cox, Morgan	6-4	233	14	Tennessee						

#46 • LS MORGAN COX

6-4, 233, 14th Year/3rd with Titans, Tennessee *Click for complete bio*

Long snapper **Morgan Cox** is in his 14th NFL season and his third campaign with the Titans in 2023. He was signed by the Titans as an unrestricted free agent on March 19, 2021.



In 2022, Cox handled all of the team's long snapping duties for the second consecutive season and was named to his fifth career Pro Bowl. He has more Pro Bowl appearances than any other player at h

more Pro Bowl appearances than any other player at his position since the league began naming long snappers to the Pro Bowl in 2004.

His steady play in 2022 helped rookie punter **Ryan Stonehouse** lead the league and set a new NFL record with a 53.1-yard gross punting average. Stonehouse also finished fourth in the NFL and set a rookie record with a 44.0-yard net average. Meanwhile, kicker **Randy Bullock** made 17 of 20 field goals (85.0 percent) and made all 28 extra point attempts.

In 2021, Cox handled all of the team's long snapping duties in 17 regular season games and one postseason game. He helped Bullock finish ninth in franchise history with 120 points in a single season, including three game-winning field goals (Sept. 19 at Seattle, Oct. 31 at Indianapolis and Dec. 23 against San Francisco). He also snapped for punter **Brett Kern**, who had the league's third-best ratio of punts inside the 20 to touchbacks (18:1).

In his first 11 seasons, Cox appeared in 165 regular season games for the Baltimore Ravens, serving as the team's primary long snapper after entering the NFL as an undrafted free agent in 2010. He was selected to four Pro Bowls and was a part of five playoff teams in Baltimore, totaling 10 postseason games played.

In 2020, he earned his fourth career Pro Bowl selection. He helped kicker Justin Tucker record his fifth consecutive season with at least 130 points, tying the NFL record of consecutive seasons with 130-plus points. Tucker connected on 26 of 29 field goals (89.7 percent) and was 52 of 53 on extra points (98.1 percent). Cox also snapped on all 51 of **Sam Koch's** 51 punts, as Koch was the NFL's only punter to place at least 20 punts (22) inside in the 20-yard line and have no more than one touchback.

A native of Collierville, Tenn., Cox played 38 games in three seasons (2007-09) as the primary long snapper at the University of Tennessee.

2023 Game Notes:

> At New Orleans (9/10), appeared in his 200th career regular-season game. He became the 11th active NFL player to do so and the third active long snapper to do so, joining Carolina's J.J. Jansen and Houston's Jon Weeks. He snapped for five field goals on five attempts by Nick Folk in the contest.

Team

Year

Cox's Career Regular Season Statistics:

GS

SpT Tackles

GP

Page 89

TEAM NOTES

PLAYER NOTES

SED

STATISTICS

> Against Cincinnati (10/1), made both of his field goal attempts (53 and 35 yards) and all three of his extra point attempts. His 53-yard field goal in the first quarter was the team's longest since a 53-yarder by Stephen Gostkowski at Jacksonville on Dec. 13, 2020. He improved his active streak to 18 consecutive field goals made, giving him his fourth career streak in which he made at least 18 field goals in a row (36 from 2020-21, 23 in 2013; 19 from 2010-11). His 35-yarder was his 65th consecutive field goal on attempts from less than 40 yards.

> At Indianapolis (10/8), made all three field goals (27, 53 and 34 yards)

Against Baltimore (10/15), made all three of his field goal attempts (26, 27 and 38 yards) and his only extra point attempt, increasing his streak to 24 consecutive successful field goals, including 16 consecutive field goals with the Titans. He established the second-longest streak of his 16-year career (36 from 2020-21). He made his 68th, 69th and 70th consecutive field goals from under 40 yards, tying Justin Tucker's NFL record. His 369 career field goals gave him sole possession of 20th place in NFL history,

> At Tampa Bay (11/12), made two of his three field goal attempts, including a 38-yarder in the first quarter that extended his streak to 28 consecutive field goals without a miss. The streak was broken in the second quarter on a 51-yard attempt. That also ended a streak of 20 consecutive field goals as a member of the Titans, which tied for the longest streak in franchise history. The record was first established by Al Del Greco (1998-99) and later matched three times by Rob Bironas (2007-08, 2010, 2011-12). In the fourth quarter, he added a 27-yard field goal, increasing his alltime NFL-record streak to 74 consecutive field goals made on attempts from less than 40 yards. With 374 career field goals, he surpassed Jan Stenerud (373) for 19th place in NFL history in career field goals.

> At Jacksonville (11/19), made both of his extra point attempts.

Against Carolina (11/26), made his only field goal attempt and both of his extra point attempts. As time expired in the first half, he made a 53-yard field goal.

> Against Indianapolis (12/3), made both field goal attempts and two of his three extra point attempts. He made a 24-yard field goal in the first quarter and a 46-yarder in overtime. In the fourth quarter, he was used as

2023 Game Notes:

At New Orleans (9/10), made his Titans debut and tied his career high with five field goals. It was his sixth career game with five field goals and the fifth occasion in which he connected on five field goals without a miss. He made a 50-yard field goal to cap the Titans' opening possession and a 27-varder to end their second drive. In the second quarter, he booted a 31yard field goal, and he added both a 45-yarder and a 29-yarder in the fourth quarter. He became the first Titans kicker with five field goals in a game since Stephen Gostkowski made six at Minnesota on Sept. 27, 2020. It was his 19th career game with four or more field goals.

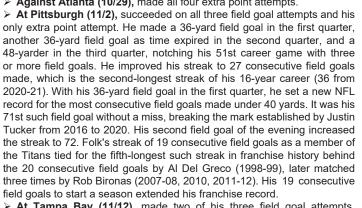
> Against the Los Angeles Chargers (9/17), made both field goal attempts, including a 33-yarder as time expired in the first half and a 41yard, game-winning field goal in overtime. The latter was the 13th gamewinning field goal of his career, including 12 in the regular season and one game-winner in the postseason. It was the organization's 54th all-time game winning field goal and the team's first since Randy Bullock's 44-yarder to beat the San Francisco 49ers on Dec. 23, 2021.

> At Cleveland (9/24), made a 44-yard field goal in the second quarter to improve his streak to 16 consecutive field goals made.

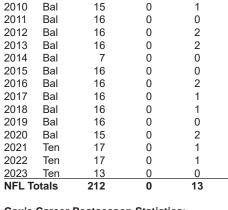
and his only extra point attempt. His 53-yarder in the second quarter was his seventh consecutive made field goal from 50-plus yards, including his first three such attempts as a member of the Titans in 2023. He improved his streak to 21 consecutive field goals made, marking the third time in his career he made at least 21 field goals in a row (36 from 2020-21; 23 in 2013).

surpassing Norm Johnson (366).

Against Atlanta (10/29), made all four extra point attempts.



ROSTERS



Cox's Career Postseason Statistics:

Year	Team	GP	GS	SpT Tackles
2011	Bal	2	0	0
2012	Bal	4	0	0
2018	Bal	1	0	0
2019	Bal	1	0	0
2020	Bal	2	0	0
2021	Ten	1	0	0
Playof	f Totals	11	0	0

#6 • K NICK FOLK

6-1, 225, 16th Year/1st with Titans, Arizona Click for complete bio

Kicker Nick Folk is in his 16th NFL season and his first campaign with the Titans in 2023. He was acquired by the Titans in a trade with the New England Patriots on Aug. 29, 2023.

In his first 15 NFL seasons, Folk appeared in 211 games during his time with the Dallas Cowboys (2007-09), New York Jets (2010-2016), Tampa Bay

Buccaneers (2017) and Patriots (2019-22). During that time, he connected on 82.9 percent (353 of 426) of his field goal attempts and 96.8 percent of his extra point attempts (458 of 473). He had 10 seasons with at least 100 points, including a league-leading 150 points in 2021 with the Patriots. He registered 11 game-winning field goals in the regular season and one in postseason play.

Folk ended the 2022 campaign with an active streak of 60 straight field goals made under 40 yards-every attempt in the regular season since his last miss on Oct. 5, 2017 against New England as a member of the Buccaneers. Through 2022, the NFL record was 70 by Justin Tucker of Baltimore (2016-20).

Over his four years with New England, Folk made 108 of his 121 field goal attempts (89.3 percent) in 57 games. He departed the Patriots in fifth place on the New England all-time field goal list and tied for seventh place on the franchise's all-time scoring list with 440 total points.

In 2022, he played in all 17 games for New England and totaled 128 points on 32-of-37 field goal attempts. He was also 32-of-35 on extra points. Folk became one of six all-time NFL players to have at least five seasons with 30 field goals, joining Justin Tucker (eight), Stephen Gostkowski (five), Robbie Gould (five), John Carney (five) and David Akers (five).

Folk established the NFL record for consecutive field goals made under 50 yards with a streak of 64 such kicks from Oct. 5, 2017 to Oct. 16, 2022. He broke the record (56 consecutive) set by Ryan Succop of the Titans from 2014 to 2017

While with the Patriots, he also set the franchise mark for consecutive field goals made (36) during a streak that spanned from 2020 to 2021 and posted the third-highest field goal percentage for a season by a Patriot in 2020 (92.9).

Folk entered the NFL as a sixth-round selection by the Dallas in the 2007 NFL Draft. As a rookie for the Cowboys, he earned a Pro Bowl selection and all-rookie honors.

A native of Sherman Oaks, Calif., Folk attended the University of Arizona, where he earned All-PAC 10 accolades in his final season.

the team's punter after Ryan Stonehouse was injured, marking the first time he punted in 16 NFL seasons. He punted two times (40 and 41 yards) for a 40.5-yard gross average and a 39.0-yard net average.

> At Miami (12/11), made both field goal attempts and both extra point attempts. He was successful on a 28-yard field goal as time expired in the first half and added a 23-yard field goal in the third quarter. His final extra point provided the winning one-point margin. He extended his all-time NFL-record streak to 77 consecutive field goals made on attempts from less than 40 yards.

Folk's Career <u>Regular Season</u> Statistics: Year Team GP FGM FGA Pct Lg XPM XPA Pts												
		-	-	-								
2007	Dal	16	26	31	83.9	53	53	53	131			
2008	Dal	16	20	22	90.9	52	42	42	102			
2009	Dal	14	18	28	64.3	51	36	36	90			
2010	NYJ	16	30	39	76.9	56	37	37	127			
2011	NYJ	16	19	25	76.0	51	44	44	101			
2012	NYJ	16	21	27	77.8	54	30	30	93			
2013	NYJ	16	33	36	91.7	54	27	27	126			
2014	NYJ	16	32	39	82.1	55	23	23	119			
2015	NYJ	8	13	16	81.3	55	19	19	58			
2016	NYJ	16	27	31	87.1	51	24	26	105			
2017	ТВ	4	6	11	54.5	50	7	9	25			
2019	NE	7	14	17	82.4	51	12	12	54			
2020	NE	16	26	28	92.9	51	30	33	108			
2021	NE	17	36	39	92.3	53	42	47	150			
2022	NE	17	32	37	86.5	54	32	35	128			
2023	Ten	13	26	27	96.3	53	21	22	99			
NFL T	otals	224	379	453	83.7	56	479	495	1,616			

Folk's Career Postseason Statistics:

Year	Team	GP	FGM	FGA	Pct	Lg	XPM	XPA	Pts
2007	Dal	1	1	1	100.0	34	2	2	5
2010	NYJ	3	2	3	66.7	42	8	8	14
2019	NE	1	2	2	100.0	36	1	1	7
2021	NE	1	1	1	100.0	44	2	2	5
Playof	f Totals	6	6	7	85.7	44	13	13	31

Folk's Regular Season Single-Game Highs:

Field Goals Made - 5 (six times, last at New Orleans, 9/10/23)
Field Goal Attempts - 6 vs. Tennessee (11/28/21)
Longest Field Goal - 56 at Denver (10/17/10)
PATs Made - 6 (five times, last vs. Cleveland, 11/14/21)
PATs Attempted - 7 vs. N.Y. Jets (10/24/21)
Points - 18 vs. Tennessee (11/28/21)

Folk's Playoff Single-Game Highs:

Field Goals Made - 2 vs. Tennessee (1/4/20) Field Goal Attempts - 2 vs. Tennessee (1/4/20) Longest Field Goal - 44 at Buffalo (1/15/22) PATs Made - 4 at New England (1/16/11) PATs Attempted - 4 at New England (1/16/11) Points - 6 vs. Tennessee (1/4/20)

FIELD GOAL LEADERS, ACTIVE PLAYERS

Among all active NFL kickers (currently on an active roster, practice squad or reserve list), **Nick Folk** ranks fourth in career field goals. Only Los Angeles Rams kicker **Mason Crosby**, Arizona's **Matt Prater** and Baltimore's **Justin Tucker** have more.

Through 2022, Folk's 353 career field goals put him in a tie with **Eddie Money** for 23rd in NFL history.

Most field goals among active NFL players:

Kicl	ker	Current Team	Career FGs
1.	Mason Crosby	Los Angeles Rams	395
2.	Matt Prater	Arizona Cardinals	393
3.	Justin Tucker	Baltimore Ravens	387
4.	Nick Folk	Tennessee Titans	379
5.	Graham Gano	New York Giants	324
6.	Greg Zuerlein	New York Jets	321
7.	Brandon McManus	Jacksonville Jaguars	247
8.	Chris Boswell	Pittsburgh Steelers	225
9.	Dustin Hopkins	Cleveland Browns	221
	Jason Myers	Seattle Seahawks	221

CONSECUTIVE FGs, FRANCHISE HISTORY

After joining the Titans in a trade on Aug. 29, 2023, **Nick Folk** made his first 20 field goals he attempted before his first miss from 51 yards at Tampa Bay on Nov. 12, 2023. His 20 straight field goals tied for the longest streak in franchise history. **AI Del Greco** established the benchmark from 1998 to 1999, and **Rob Bironas** later matched the record on three different occasions.

Folk's 20 consecutive field goals made to start a season are the most in franchise history.

Most consecutive field goals made, franchise history:

Player		Dates	Consecutive Field Goals
1.	Nick Folk	Sept. 10, 2023–Nov. 12, 2023	20
	Rob Bironas	Nov. 27, 2011–Sept. 23, 2012	20
	Rob Bironas	Oct. 3, 2010–Jan. 2, 2011	20
	Rob Bironas	Dec. 16, 2007–Oct. 27, 2008	20
	Al Del Greco	Nov. 15, 1998–Sept. 19, 1999	20
6.	Ryan Succop	Oct. 23, 2016-Sept. 10, 2017	19
	Rob Bironas	Oct. 14, 2007–Nov. 25, 2007	19
8.	Al Del Greco	Oct. 29, 1995–Sept. 1, 1996	18
9.	Ryan Succop	Sept. 17, 2017-Oct. 22, 2017	16
10.	Ryan Succop	Dec. 14, 2014–Nov. 8, 2015	15

* Franchise record for consecutive field goals made to start a season

CONSECUTIVE FGs FROM UNDER 40 YARDS

Titans kicker **Nick Folk** has continued a streak that began six years ago by making his last 75 field goals from under 40 yards. His last miss in that range was a 31-yarder against New England on Oct. 5, 2017, when he played for the Tampa Bay Buccaneers.

On Nov. 2 at Pittsburgh, Folk broke the NFL record for most consecutive field goals made from under 40 yards. Baltimore's **Justin Tucker** previously owned the record with 70 straight under-40-yarders from 2016 to 2020.

Most consecutive field goals made from under 40 yards, NFL history:

			Field Goals	
Pla	yer	Seasons	Under 40 Yards	
1.	Nick Folk	2017–2023	77	active streak
	Justin Tucker	2016–2020	70	
3.	Shayne Graham	2009–2015	67	



FIVE SEASONS WITH 30 FIELD GOALS

As a member of the Patriots in 2022, Titans kicker **Nick Folk** became one of six NFL players to have at least five seasons with 30 field goals.

Most NFL seasons with 30 or more field goals:

Pla	yer	Seasons
1.	Justin Tucker	8
2.	Nick Folk	5
	Stephen Gostkowski	5
	Robbie Gould	5
	John Carney	5
	David Akers	5
7.	Graham Gano	4
	Adam Vinatieri	4
	Matt Prater	4
	Jay Feely	4
	Matt Stover	4
	Matt Bryant	4

CONSECUTIVE FGs, NFL HISTORY

From 2020 to 2021, Nick Folk made 36 consecutive field goals as a member of the New England Patriots. Through the 2022 campaign, Folk's streak was tied for the sixth-longest such streak in NFL history.

Most consecutive field goals in NFL history (through 2022):

Play	/er	Team	Season(s)	Consecutive Field Goals
1.	Adam Vinatieri	Indianapolis	2015-2016	44
2.	Mike Vaderjagt	Indianapolis	2002–2004	42
3.	Gary Anderson	San Francisco/Minnesota	1997–1998	40
4.	Graham Gano	New York Giants	2020-2021	37
	Jason Myers	Seattle	2019–2021	37
6.	Nick Folk	New England	2020-2021	36
	Matt Stover	Baltimore	2005–2006	36
8.	Justin Tucker	Baltimore	2015–2016	35
	Adam Vinatieri	Indianapolis	2013–2014	35
10.	Robbie Gould	San Francisco	2017–2018	33
	Justin Tucker	Baltimore	2013	33

#4 • P RYAN STONEHOUSE

5-10, 193, 2nd Year, Colorado State Click for complete bio

Punter **Ryan Stonehouse** is in his second NFL season in 2023. He was signed by the Titans as a rookie free agent on May 13, 2022.

In 2022, Stonehouse finished the season with a gross average of 53.10 yards per punt on 90 total punts (4,779 total yards). In doing so, he broke **Sammy Baugh's** single-season NFL record of 51.40

yards per punt, which was established in 1940 and was never matched among qualifiers (2.5 punts per team game) until Stonehouse's rookie campaign. Stonehouse's mark also surpassed **Brett Kern's** franchise record of 49.7 yards per punt in 2017.

With a net punting average of 44.03 yards per punt in 2022, Stonehouse also established a new NFL record for the highest net average by a rookie punter. He broke the record set by Indianapolis' **Rigoberto Sanchez**, who averaged 42.64 net yards per punt as a rookie in 2017. Stonehouse finished fourth in the NFL in net punting behind veterans **Tommy Townsend** (45.6), **Michael Dickson** (44.5) and **Johnny Hekker** (44.1). In franchise history, his net average ranked second for a single season, trailing only Kern's 44.6 net average in 2017.

Stonehouse's 90 punts in 2022 made up the NFL's second-highest total. Only Denver's **Corliss Waitman** (96) had more. The 90 punts by Stonehouse tied **Craig Hentrich's** 1999 number for the fourth-highest total in team annals behind **Rich Camarillo** (96 punts in 1994) and Cliff Parsley (93 in 1979; 91 in 1978).

Stonehouse appeared in 53 games over five seasons at Colorado State (2017-21) and set an NCAA career record with a 47.8-yard gross punting average. His career totals included 244 punts for 11,656 yards with 91 punts



inside the 20. He totaled 106 punts of 50-plus yards and became the first player in Colorado State history to log 11,000 punting yards in a career.

During his final college season in 2021, Stonehouse appeared in 12 games and averaged 50.9 yards per attempt on 58 punts, including a careerlong 81-yard punt. He placed 27 punts inside the 20-yard line and totaled 32 punts of 50-plus yards en route to being named a second-team All-Mountain West selection and a Ray Guy Award semifinalist.

He is a native of La Verne, Calif.

2023 Game Notes:

> At New Orleans (9/10), used a 62-yard punt to pin the Saints on their own 13-yard line to end the first quarter.

> Against Los Angeles Chargers (9/17), established a new franchise single-game record with a gross average of 61.2 yards per punt (minimum four punts to qualify), totaling 306 yards on five punts. It topped Brett Kern's previous franchise record of 60.5 yards, set on Oct. 25, 2020 against Pittsburgh. Since 1960, Stonehouse registered the NFL's second-best gross average in an NFL game (minimum four attempts) behind only Carolina punter Andy Lee's 63.0 yards per punt against Denver on Sept. 8, 2016. Stonehouse recorded punts of 60, 63, 63, 58 and 62 yards and also averaged 44.6 net yards per attempt with one punt placed inside the 20.

> At Cleveland (9/24), punted seven times for a 53.4-yard gross average and a 46.1-yard net average. He tied his career high (three previous games) with four punts placed inside the 20. In the fourth quarter, he tied his career long (Nov. 13, 2022 vs. Denver) with a 74-yard punt to flip the field.

> Against Cincinnati (10/1), placed both of his punts inside the 20, averaging 46.5 gross yards and 45.5 net yards per punt.

> At Indianapolis (10/8), recorded one punt for 43 yards. It was the first time in his career with no more than one punt.

> Against Baltimore (10/15), averaged 52.6 yards on five punts (34.4 net) with two punts placed inside the 20. In the second quarter, he tallied a special teams tackle by forcing Ravens returner Devin Duvernay out of bounds to help prevent a touchdown.

> Against Atlanta (10/29), tied his career high with eight punts. It was his fourth career game with eight attempts. He averaged 52.5 yards per punt with a career-high six punts placed inside the 20. His net average was 46.8 yards per punt. He became the first punter for the team to place six punts inside the 20 in a game since Brett Kern's eight-such punts at Denver on Oct. 13, 2019. In the second quarter, he helped pin the Falcons on their seven-yard line with a 64-yard punt. On his next attempt, he hit a 54-yarder to the seven-yard line.

> At Pittsburgh (11/2), averaged 57.0 gross yards and 52.7 net yards on three punts. He placed all three punts inside the 20. His first attempt was a 59-yarder in the second quarter, followed a 61-yarder in the third quarter and 51-yarder in the fourth quarter to pin the Steelers at their own eight-yard line.

> At Tampa Bay (11/12), tied the eighth-best single-game gross punting average in franchise history (minimum four punts), averaging 56.8 yards on

GAME PREVIEW

TEAM NOTES

PLAYER NOTES

four punts with two placed inside the 20. His net average of 48.0 yards per punt ranked second in his career (minimum four punts). He hit a 62-yard punt in the first quarter and then booted three consecutive punts that went 55 yards.

> At Jacksonville (11/19), averaged 53.5 gross yards and 48.5 net yards on four punts with two punts placed inside the 20. His 48.5-yard net average set a career high and tied for the 10th-best single-game figure in team history (minimum four punts). In the first quarter, he booted a 61-yard punt. He punted 73 yards for a touchback in the third quarter to record the third-longest punt of his career.

Against Carolina (11/26), punted seven times for a 53.7-yard gross average and a 46.7-yard net average with five punts placed inside the 20. It was his fifth consecutive game with at least one punt of 60-plus yards for the NFL's longest such active streak. In the second quarter, he pinned the Panthers on their four-yard line with a 71-yard punt—his seventh punt of at least 70 yards in two NFL seasons. Through 12 weeks of the NFL season, his 53.7-yard average was the NFL's second best in any game for a punter with at least seven attempts (58.6 by Corey Bojorquez on Nov. 5). He earned his second career AFC Special Teams Player of the Week Award, becoming the franchise's second punter to win two of the awards (Craig Hentrich).

> Against Indianapolis (12/3), punted four times for a 54.5-yard gross average and a 35.2-yard net average with one punt blocked and one punt placed inside the 20. He exited the game in the fourth quarter with a seasonending left leg injury. In the second quarter, he booted a 63-yard punt to back up the Colts on their 12-yard line. It marked his sixth consecutive game with at least one punt of 60-plus yards—the NFL's longest active streak and the team's longest such streak during its "Titans era" (1999– present).

Placed on injured reserve on Dec. 11, 2023.

Stonehouse's Career Regular Season Statistics:

Year	Team	GP	No	Yds	Avg	ΤВ	In20	Lg	Blk	Net
2022	Ten	17	90	4,779	53.1	9	30	74	0	44.0
2023	Ten	12	53	2,812	53.1	10	28	74	1	43.8
Totals		29	143	7.591	53.1	19	58	74	1	44.0

Stonehouse's Regular Season Single-Game Highs:

Punts - 8 (Four times, last vs. Atlanta, 10/29/23) Gross Avg. - 61.2 vs. L.A. Chargers (9/17/23) Net Avg. - 48.5 at Jacksonville (11/19/23) Long Punt - 74 (Twice, last at Cleveland, 9/24/23) In20 - 6 vs. Atlanta (10/29/23)

GROSS AVERAGE, 2022–2023

Since he entered the NFL in 2022, Tennessee's **Ryan Stonehouse** has a higher gross punting average than every other NFL punter.

NFL gross punting average leaders from 2022 to 2023:

Play	yer	Current Team	Gross Punt Avg.
1.	Ryan Stonehouse	Tennessee Titans	53.1
2.	A.J. Cole	Las Vegas Raiders	50.1
3.	Ethan Evans	Los Angeles Rams	49.8
4.	Corey Bojorquez	Cleveland Browns	49.5
5.	Jake Camarda	Tampa Bay Buccanee	rs 49.4
6.	Bryan Anger	Dallas Cowboys	49.2
7.	Tommy Townsend	Kansas City Chiefs	49.0
8.	Michael Dickson	Seattle Seahawks	48.9
9.	Logan Cooke	Jacksonville Jaguars	48.3
10.	Cameron Johnston	Houston Texans	47.9
	Thomas Morstead	New York Jets	47.9

NFL RECORD: SINGLE-SEASON AVERAGE

In 1940, Washington's **Sammy Baugh** punted 35 times for 1,799 yards, averaging 51.40 yards per punt. Eighty-two seasons later, the mark still stood as the best qualifying single-season punting average in NFL history, until Titans rookie punter **Ryan Stonehouse** broke the record in 2022.

Stonehouse, an undrafted rookie from Colorado State University, averaged 53.10 yards per attempt on 90 total punts—1.70 yards per punt ahead of Baugh's number.

Prior to Stonehouse's rookie campaign, Baugh's mark was one of the NFL's longest-held records. In the 2022 NFL Record & Fact Book, only three single-season individual records predated Baugh's punting mark, and all three of those were later tied: most safeties in a season (two by Green Bay's **Tom Nash** in 1932 and subsequently tied 18 times), most fumbles returned for a touchdown in a season (two by Boston's **Harold McPhail** in 1934 and tied 44 times), and most opponent fumbles returned for a touchdown in a season (two by McPhail in 1934 and tied 41 times).

To qualify for the single-season average record, a punter needs a minimum of 2.5 attempts per team game.

Highest single-season punting average (gross average) in NFL history (minimum 2.5 punts per team game):

						Punting
Play	/er	Team	Season	Punts	Yards	Average
1.	Ryan Stonehouse	Tennessee	2022	90	4,779	53.10
2.	Sammy Baugh	Washington	1940	35	1,799	51.40
3.	Shane Lechler	Oakland	2009	96	4,909	51.14
4.	Andy Lee	San Francisco	2011	78	3,970	50.90
5.	Corey Bojorquez	Buffalo	2020	41	2,082	50.78
6.	Shane Lechler	Oakland	2011	78	3,960	50.77
7.	Tommy Townsend	Kansas City	2022	53	2,672	50.42
8.	Brandon Fields	Miami	2012	74	3,715	50.20
9.	Thomas Morstead	New Orleans	2012	74	3,707	50.09
10.	A.J. Cole	Las Vegas	2021	64	3,202	50.03

NFL ROOKIE RECORD: NET AVERAGE

In addition to the NFL single-season gross punting average record he set in 2022, Titans punter **Ryan Stonehouse** also established a new record for net punting average in a season by a rookie. His 44.03 net yards per attempt exceeded the previous record of 42.64 yards, set by Indianapolis Colts rookie punter **Rigoberto Sanchez** in 2017.

Highest net punting average by a rookie, NFL history:

Player		Team	Season	Net Avg
1.	Ryan Stonehouse	Tennessee Titans	2022	44.03
2.	Rigoberto Sanchez	Indianapolis Colts	2017	42.64
3.	Michael Dickson	Seattle Seahawks	2018	42.47
4.	Jamie Gillan	Cleveland Browns	2019	41.59

2022 NFL PUNTING LEADERS

Despite being a rookie, Titans punter **Ryan Stonehouse** led the NFL in punting average in 2022 and ranked fourth among the leaders in net punting average. He maintained his gross and net averages despite being ranked second in the NFL with 90 total punts. Only Denver's **Corliss Waitman** (96) had more punts than Stonehouse in 2022.

NFL gross punting average leaders in 2022:

Player		Team	Gross Punt Avg.
1.	Ryan Stonehouse	Tennessee Titans	53.10
2.	Tommy Townsend	Kansas City Chiefs	50.42
3.	Logan Cooke	Jacksonville Jaguars	49.34
4.	AJ Cole	Las Vegas Raiders	48.88
5.	Jake Camarda	Tampa Bay Buccanee	rs 48.85
6.	Jack Fox	Detroit Lions	48.56
7.	Corey Bojorquez	Cleveland Browns	48.51
8.	Michael Dickson	Seattle Seahawks	48.47
9.	Johnny Hekker	Carolina Panthers	48.46
10.	Bryan Anger	Dallas Cowboys	48.40

Page 93

Play	yer	Team	Net Punt Avg.
1.	Tommy Townsend	Kansas City Chiefs	45.58
2.	Michael Dickson	Seattle Seahawks	44.42
3.	Johnny Hekker	Carolina Panthers	44.12
4.	Ryan Stonehouse	Tennessee Titans	44.03
5.	AJ Cole	Las Vegas Raiders	43.90
6.	Logan Cooke	Jacksonville Jaguars	43.78
7.	Tress Way	Washington Commande	rs 42.89
8.	Bryan Anger	Dallas Cowboys	42.84
9.	Cameron Johnston	Houston Texans	42.59
10.	Drue Chrisman	Cincinnati Bengals	42.57

SINGLE-GAME GROSS AVERAGE, TEAM HISTORY

Against the Los Angeles Chargers on Sept. 17, 2023, Ryan Stonehouse established a new franchise single-game record with a gross average of 61.2 yards per punt (minimum four punts to qualify), totaling 306 yards on five punts. It topped Brett Kern's previous franchise record of 60.5 yards, set on Oct. 25, 2020 against Pittsburgh.

In only his second season, Stonehouse has recorded six of the franchise's top 12 single-game gross punting averages (minimum four punts).

Highest single-game gross punting average, franchise history (min. 4 punts):

Play	/er	Date	Opponent	Punts	Gross Avg
1.	Ryan Stonehouse	9/17/23	L.A. Chargers	5	61.2
2.	Brett Kern	10/25/20	Pittsburgh	4	60.5
3.	Greg Montgomery	12/27/92	Buffalo	5	59.2
4.	Greg Montgomery	9/19/93	at San Diego	5	57.6
5.	Craig Hentrich	11/4/01	Jacksonville	4	57.5
6.	Ryan Stonehouse	12/4/22	at Philadelphia	7	57.3
7.	Ryan Stonehouse	9/11/22	N.Y. Giants	6	57.0
8.	Ryan Stonehouse	11/12/23	at Tampa Bay	4	56.8
	Brett Kern	9/24/17	Seattle	6	56.8
10.	Brett Kern	11/12/17	Cincinnati	6	56.5
11.	Ryan Stonehouse	12/18/22	at L.A. Chargers	7	56.0
12.	Ryan Stonehouse	9/19/22	at Buffalo	6	55.5

FRANCHISE SINGLE-SEASON LEADERS

As a rookie in 2022, Ryan Stonehouse set franchise and NFL records with a 53.10 gross punting average. His 44.03 net average ranked second in franchise history, while his 90 punts tied for the fourth-highest figure for the organization.

Highest gross punting average in a season, franchise history:

Player		Season	Gross Average	
1.	Ryan Stonehouse	2022	53.10	
2.	Brett Kern	2017	49.71	
3.	Brett Kern	2012	47.59	
4.	Brett Kern	2015	47.44	
5.	Craig Hentrich	1998	47.22	
6.	Brett Kern	2019	47.08	
7.	Brett Kern	2018	47.07	
8.	Greg Montgomery	1992	46.92	
9.	Brett Kern	2014	46.80	
10.	Greg Montgomery	1993	45.59	



Highest net punting average in a season, franchise history:

Play	/er	Season	Net Average
1.	Brett Kern	2017	44.56
2.	Ryan Stonehouse	2022	44.03
3.	Brett Kern	2019	43.12
4.	Brett Kern	2018	41.69
5.	Brett Kern	2014	40.76
6.	Brett Kern	2021	40.43
7.	Brett Kern	2012	40.36
8.	Brett Kern	2015	40.34
9.	Brett Kern	2013	39.70
10.	Brett Kern	2011	39.37

Most punts in a season, franchise history:

Pla	yer	Season	Punt
1.	Rich Camarillo	1994	96
2.	Cliff Parsley	1979	93
3.	Cliff Parsley	1978	91
4.	Ryan Stonehouse	2022	90
	Craig Hentrich	1999	90
6.	Craig Hentrich	2006	88
	John James	1984	88
	Lee Johnson	1986	88
	Brett Kern	2015	88
	Brett Kern	2014	88

MORE TITANS SPECIALISTS

13 - P TY ZENTNER

6-2, 199, Rookie, Kansas State

> Signed to the Titans practice squad on Dec. 6, 2023. He was promoted to the 53-man roster on Dec. 11, 2023.

> Prior to joining the Titans, he played in four games for the Texans in 2023 to begin his NFL career. Punted 14 times for 590 yards with two touchbacks and two inside the 20 for a gross average of 42.1 yards per punt and net average of 38.6 yards per punt.



Originally signed by the Philadelphia Eagles as a rookie free agent following the 2023 NFL Draft.

> Played in 41 games at Kansas State, serving as the team's kicker and punter during his collegiate career. Finished second in school history in career punting average (43.37). He earned All-Big 12 honors in two of his seasons: second-team in 2022 and honorable mention in 2021.

> Started his collegiate career at Butler Community College before transferring to Kansas State.

Native of Topeka, Kan.

2023 Game Notes:

> At Miami (12/11), made his Titans debut, averaging 48.8 gross yards and 44.8 net yards on five punts with two punts placed inside the 20. His first punt in a Titans uniform netted 47 yards after a fair catch. Later in the first quarter he launched a 53-yard punt.



No. Name

Blacklock, Ross

Carter, Shyheim

Domann, JoJo

Kinsey, Mason

Ojukwu, John

Rush, Thomas

Smith, Shi

Gowan, Tay

Davidson, Marlon

Harrison, Tre'Shaun

Jackson, Matthew

Odukoya, Thomas

Rupcich, Andrew

Thompson, Josh

Simmons, Lachavious OL

90

28

92

47

30

82

39

12

89

61

76

48

73

80

29

TITANS PRACTICE SQUAD CAPSULES

the 2020 NFL Draft.

➢ Played collegiately at Auburn (2016-2019), where he started 51 games and earned second-team All-America honors in his final campaign. He tallied 175 tackles, 29.5 tackles for loss, 17 sacks, nine passes defensed, four forces fumbles, four fumbles recovered and three blocked kicks as a Tiger.

> Native of Greenville, Ala.

47 - LB JOJO DOMANN

6-1, 230, 2nd Year, Nebraska

Signed to the Titans practice squad on Dec. 6, 2023.

Spent his rookie season in 2022 with the Colts, playing exclusively on special teams. Recorded seven tackles on kickoff coverage and one tackle on punt coverage.

Scored a touchdown after returning a blocked punt against the Minnesota Vikings in Week 15.

 $\succ\,$ Originally signed with the Colts as a rookie free agent following the 2022 NFL Draft.

Played in 51 games at Nebraska. He tallied 209 tackles, 25.5 tackles for loss, 5.5 sacks, two interceptions, 18 passes defensed, nine forced fumbles and two fumble recoveries.

> A native of Colorado Springs, Colo. , he was ranked the No. 1 overall prospect in Colorado by 247 Sports in 2015.

30 - DB TAY GOWAN

6-2, 185, 2nd Year, Central Florida

> Signed to the practice squad on Oct. 9, 2023.

Gowan was originally drafted by the Cardinals in the sixth round (223rd overall) of the 2021 NFL Draft. He was traded to the Eagles during the 2021 season.

> Prior to joining the Titans, he played in five games, most recently for the Vikings (three games) in 2022.

➢ Gowan finished his college career at Central Florida after playing at Miami (Ohio) and Butler Community College. During his last season at Central Florida, he finished with 31 tackles, two interceptions, eight passes defensed, one fumble recovery and one tackle for loss.

> He is a native of Covington, Ga.

82 - WR TRE'SHAUN HARRISON

5-11, 188, Rookie, Oregon State

➢ Tre'Shaun Harrison was signed by the Titans as a rookie free agent on May 12, 2023.

➢ In three seasons at Oregon State (2020-22), he played in 27 games with 17 starts. His career totals included 90 receptions for 1,147 yards and eight touchdowns. His yardage total tied for 29th in the Oregon State record books.

➢ As a senior in 2022, he started all 12 games for the Beavers and led the offense with 52 receptions for 604 yards (11.6-yard average) and scored four touchdowns. He earned All-Pac-12 honorable mention.

He transferred to Oregon State after two seasons at Florida State (2018-19), where he saw action in 24 games. He recorded 37 receptions for 355 yards and three touchdowns with the Seminoles and also had nine kickoff returns for 174 yards.

> He is a native of Seattle, Wash.

39 - S MATTHEW JACKSON

6-1, 209, Rookie, Eastern Kentucky

Matthew Jackson was signed by the Titans as an undrafted free agent on May 12, 2023.

➢ Jackson appeared in 50 games with 27 starts over five seasons at Eastern Kentucky (2018-22). His totals there included 294 tackles, 27.5 tackles for loss, eight sacks, two interceptions, 14 passes defensed, three forced fumbles and five fumble recoveries.

➢ As a graduate in 2022, he started in 10 games and led the team with 87 tackles. He added 7.5 tackles for loss, two sacks, four passes defensed, one forced fumble and two fumble recoveries. He was named a third-team Stats Perform All-American, fourth-team Phil Steele/DraftScout All-American, Phil Steele first-team All-ASUN and an ASUN All-Conference selection.

> As a senior in 2021, started all 11 games and tied for the team high with 102 tackles, while also leading the squad with 11 tackles for loss and

90 - DT ROSS BLACKLOCK

6-5, 307, 4th Year, Texas Christian> Signed to practice squad on Nov. 15, 2023.

Arrived in Tennessee with 41 games of experience, including three starts. He played games for the Houston Texans (2020-21), Minnesota Vikings (2022) and Jacksonville Jaguars (2023). His career totals prior to joining the Titans included 38 tackles, three sacks and one forced fumble.

TITANS

PRACTICE SQUAD

307 4

303 4

230 2

185 2

209 R

253 1

309 R

318

251 R

315 3

194 2

5-10 190

1

3

5-10 194

Wt Exp College

1

Texas Christian

Central Florida

Eastern Kentucky

Eastern Michigan

Culver-Stockton

Tennessee State

South Carolina

Oregon State

Berry College

Boise State

Minnesota

Texas

Alabama

Nebraska

Auburn

Pos Ht

6-5

6-3

6-1

6-2

5-11 188 R

6-1

5-11 200 1

6-6

6-5

6-6

6-5

6-0

OLB 6-3

DT

DB

DT

LB

DB

WR

WR

ΤE

OL

OL

WR

DB

S

> Appeared in one game for the Jaguars in 2023, after appearing in 11 games for the Vikings in 2022 and registering one sack.

 \succ Initially drafted by the Texans in the second round (40th overall) of the 2020 NFL Draft. Played in 29 games for as a Texans with three starts, totaling 36 tackles, two sacks and three tackles for loss.

> Played collegiately at Texas Christian University, where he played in 26 total games and finished his college career with 67 total tackles, 15.5 tackles for loss and 5.5 sacks.

Native of Missouri City, Texas.

2023 Game Notes:

> Against Carolina (11/26), made his Titans debut and posted one tackle.

28 - DB SHYHEIM CARTER

5-10, 194, 2nd Year, Alabama

➢ The Titans re-signed Carter to the practice squad on Jan. 3, 2023 after he previously served on the practice squad from Week 5 to Week 9 of 2023. He also spent time on the team's practice squad in 2021.

> In 2022, he spent a total of six games on the practice squad.

> Carter originally entered the NFL as an undrafted college free agent with the New York Jets in 2020.

> He also spent time with Atlanta (2020) and Houston (2021).

The Kentwood, La., native tallied 101 tackles, three interceptions, two of which were returned for touchdowns, 18 passes defensed and two forced fumbles in 50 games at the University of Alabama.

2023 Game Notes:

> Against Cincinnati (10/1), made his NFL debut and recorded a special teams tackle.

92 - DT MARLON DAVIDSON

6-3, 303, 4th NFL Season, Auburn

Signed as a free agent on October 25, 2023.

 \succ Prior to joining the Falcons, Davidson played in 19 games with the Falcons and totaled 29 tackles, one sack, one tackle for loss, two passes defensed and one fumble recovery.

 \succ Also spent time with San Francisco in 2023 during the offseason and during the regular season as a member of the practice squad.

EAM NOTES

GAME PREVIEW

2

GAME PREVIEW

TEAM NOTES

TITANS PRACTICE SQUAD CAPSULES

tallying a pair of interceptions. He was an ASUN All-Conference selection. > A Nashville native, Jackson attended Hillsboro High School, where he was a team captain and the school's leading tackler as a senior in 2016. He was also a member of the track team, winning the city championship in the long jump.

2023 Game Notes:

> At New Orleans (9/10), made his NFL debut on special teams.

12 - WR MASON KINSEY

5-10, 198, 1st Year, Berry College

> Mason Kinsey rejoined the Titans during the 2021 offseason after previously signing with the team as a rookie free agent following the 2020 NFL Draft.

> In 2022, he spent the entire season with the Titans on the practice squad. He appeared in two games, totaling one reception for three yards and two punt returns for no yards.

In 2021, he spent the entire season on the Titans practice squad. He saw action in one contest (Oct. 24 against Kansas City).

He also spent time in 2020 on the New England Patriots' practice squad.

> A native of Demorest, Ga., he appeared in 43 games with 35 starts over four seasons at Berry College (2016-19). Totaled 203 receptions for 3,343 vards and 50 touchdowns, all of which rank first in program history. His career receiving yardage and touchdowns set Southern Athletic Association records.

> As a senior (2019), he started all 11 games and caught 65 passes for 1,221 yards and 16 touchdowns. Returned 13 kicks for 375 yards and one touchdown and returned 17 punts for 181 yards. Earned All-SAA first team recognition.

2023 Game Notes:

> Against Cincinnati (10/1), averaged 12.3 yards on three punt returns, including a career-long 21-yard punt return in the second quarter. It was the team's longest punt return since Robert Woods returned a punt 21 yards against Las Vegas on Sept. 25, 2022.

89 - TE THOMAS ODUKOYA

6-6, 253, 1st Year, Eastern Michigan

> Thomas Odukoya joined the Titans on May 13, 2022 as part of the NFL's International Player Pathway program, which allows participating teams a practice squad roster exemption.

> In 2022, Odukoya spent the entire season on the Titans practice squad as an international allocation.

> A native of Almere, Netherlands, Odukoya played four seasons at Eastern Michigan University (2018-21), where he saw action in 40 games with 30 starts. His career totals included 21 catches for 194 yards and four touchdowns.

> As a graduate in 2021, he started all 13 games and tallied career-best marks in receptions (13) and receiving yards (130) and tied his career-high mark with two touchdowns.

> He earned a scholarship to Eastern Michigan after competing at Garden City (Kan.) and West Hills-Coalinga (Calif.) junior colleges.

61 - OL JOHN OJUKWU

6-5, 309, Rookie, Boise State

> John Ojukwu (last name pronounced "oh-JOO-koo") was signed by the Titans as a rookie free agent on May 12, 2023.

> In six seasons at Boise State (2017-22), he played in 56 games with 51 starts. He made 18 starts as a right tackle during his first two seasons and then transitioned to left tackle and started in all 33 games he played in his final three seasons. He ended his career with 43 consecutive starts.

> As a graduate in 2022, he was the only Bronco to start all 14 games on offense. He did not allow a sack and did not commit a false start or a holding penalty. He was a team captain and was named to the All-Mountain West first team.

As a senior in 2021, he started all 12 games at left tackle and was named to the All-Mountain West first team.

He is a native of Boise, Idaho.

76 - OL ANDREW RUPCICH

6-6, 318, 1st Year, Culver-Stockton

> Andrew Rupcich (last name pronounced "RUPP-sitch") was signed by the Titans as a rookie free agent on May 13, 2022.

> In 2022, he spent all 17 games on the Titans practice squad.

> During his college career, Rupcich appeared in 48 games, registering 48 consecutive starts at left tackle. He became the first three-time All-American at the same position in the NAIA.

> As a fifth-year senior in 2021, he started all 11 games at left tackle and earned first-team All-American honors from the Associated Press, NAIA, and the American Football Coaches Association.

> He is a native of Wonder Lake, III.

48 - OLB THOMAS RUSH

6-3, 251, Rookie, Minnesota

Thomas Rush was signed by the Titans as a rookie free agent on May 12, 2023.

> In five seasons at the University of Minnesota (2018-22), Rush played in 58 games with 19 starts and recorded 86 tackles, 13.5 tackles for loss, 8.5 sacks, five passes defensed, one forced fumble and one fumble recovery.

> As a graduate in 2022, he started all 13 games and tallied 34 tackles, 2.5 tackles for loss, 1.5 sacks, two passes defensed and one forced fumble. He was named All-Big Ten honorable mention.

> As a senior in 2021, he appeared in 13 games with five starts and notched 31 tackles, 7.5 tackles for loss, 5.5 sacks and one pass defensed. He is a native of Marysville, Ohio.

73 - OL LACHAVIOUS SIMMONS

6-5, 315, 3rd NFL Season, Tennessee State

Signed to practice squad on November 7, 2023.

> Simmons joins the Titans with two games of NFL experience and three years of experience on the Bears (2020-22) and Cardinals (2022-23) practice squads.

> Originally drafted by the Bears in the seventh-round (227th overall) of the 2020 NFL Draft.

Played collegiately at Tennessee State (2015-19), where he started 26 of 41 games played and made starts are right guard, right tackle, left guard and left tackle during his college career.

Native of Selma, Ala.

80 - WR SHI SMITH

5-10, 190, 3rd Year, South Carolina

> Signed to the practice squad on Sept. 26, 2023.

> Smith was originally drafted by the Panthers in the sixth round (204th overall) of the 2021 NFL Draft and played two seasons in Carolina (2021-22).

In 23 career games and six starts prior to joining the Titans, Smith totaled 28 receptions for 400 yards and two touchdowns.

In 2022, Smith caught 22 passes for 296 yards and two touchdowns in 17 games played, all career highs.

He appeared in 43 games at South Carolina and started 35 games for the Gamecocks. He totaled 174 catches (fourth in school history) for 2,204 yards (eighth in school history) and 13 touchdowns in four seasons (2017-2020).

He is a native of Union, S.C.

29 - DB JOSH THOMPSON

6-0, 194, 2nd NFL Season, Texas

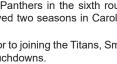
Signed to practice squad on November 7, 2023.

Rejoined the Titans after playing six games with the team in 2022. He was waived following 2023 training camp.

> Initially signed as a rookie free agent by the Jaguars in 2022. Was signed to the Titans active roster on October 17, 2022. Registered four special teams tackles in his rookie campaign.

Played collegiately at Texas (2017-21), where he appeared in 45 games with 22 starts and totaled 109 tackles, 5.5 tackles for loss, two interceptions, nine passes defensed and a fumble recovery.

Native of Nacogdoches, Texas.



CONTACT INFORMATION

Titans Practice Facility/Training Camp Site: Ascension Saint Thomas Sports Park 460 Great Circle Road Nashville, TN 37228

Nissan Stadium: One Titans Way Nashville, TN 37213

Media Resources: www.TennesseeTitans.com/media

Phone:

(615)	565-4000	(main)
(615)	565-4100	(media relations)
(615)	565-4200	(ticket office)

- Titans Football Communications: Robbie Bohren
 - Vice President of Football Communications rbohren@titans.nfl.com
 - Jim Wyatt Senior Writer/Editor
 - jwyatt@titans.nfl.com
 - Dwight Spradlin
 - Director of Football Communications dspradlin@titans.nfl.com
 - Jared Puffer
 - Associate Director of Football Communications jpuffer@titans.nfl.com
- Kaylee Connors Coordinator of Football Communications
- kconnors@titans.nfl.com

Travis McDaniel

Football Communications Seasonal Assistant tmcdaniel@titans.nfl.com

TITANS TV RATINGS

2023 Titans television ratings in the Nashville market:

			Rating/	HH	
Date/Opp	Day/Time	Network	Share	(000)	Rank
9/10 at NO	Sun. noon	CBS	20.2/55	236	1
9/17 vs. LAC	Sun. noon	CBS	19.8/55	231	1
9/24 at Cle	Sun. noon	CBS	16.5/48	193	1
10/1 vs. Cin	Sun. noon	FOX	19.0/57	222	1
10/8 at Ind	Sun. noon	CBS	18.8/57	220	1
10/15 vs. Bal (Londo	n)Sun. 8:30 a.m.	NFLN/WTVF	16.8/55	197	1
10/29 vs. Atl	Sun. noon	CBS	21.0/60	250	1
11/2 at Pit	Thu. 7:15 p.m.	Prime Video/WTVF	# 15.2/36	181	1
11/12 at TB	Sun. noon	CBS	17.1/48	204	1
11/19 at Jax	Sun. noon	CBS	16.9/53	202	1
11/26 vs. Car	Sun. noon	FOX	17.8/49	213	1
12/3 vs. Ind	Sun. noon	CBS	19.3/55	230	2
12/11 at Mia	Mon. 7:15 p.m.	ESPN	TBA	TBA	TBA
12/17 vs. Hou	Sun. noon	CBS			
12/24 vs. Sea	Sun. noon	CBS			
12/31 at Hou	Sun. noon	FOX			
TBD vs. Jax	TBD	TBD			
2023 Regular S	eason Average		18.3/52	216	

[#] Numbers for 11/2 at Pittsburgh are for WTVF only and do not include Prime Video streaming audience

Previous yearly Titans television ratings in the Nashville market (regular season only):

Season	Rtg/Shr/(000)	Season	Rtg/Shr/(000)	Season	Rtg/Shr
2022*	21.2/50/245	2013	25.0/41/259	2005	21.8/42
2021	27.1/50/239	2012	23.5/39/239	2004	26.5/48
2020	25.8/47/239	2011	27.7/46/285	2003	33.4/57
2019	24.1/44/238	2010	30.2/50/313	2002	26.8/49
2018	22.7/39/232	2009	30.9/50/315	2001	24.5/42
2017	19.9/35/204	2008	32.4/55/327	2000	29.1/50
2016	22.0/38/221	2007	28.6/49/276	1999	19.8/35
2015	21.3/37/211	2006	23.0/42/217		
2014	20.7/36/209				

* New ratings methodology instituted in January 2022, resulting in less meaningful comparisons to prior years across all programming.

TITANS PODCAST



The OTP: Official Titans Podcast

Hosted by Mike Keith and Amie Wells, The OTP features contributions from TennesseeTitans.com senior writer/editor Jim Wyatt, Titans Radio analyst Dave McGinnis and various Titans players and guests each week.



STATISTICS

Page 97

TITANS TV PROGRAMMING

Titans All Access

Airs locally throughout the season on Nashville's FOX 17 on Friday nights at 11:05 p.m., on MyTV 30 on Saturdays at 10;30 a.m., and on CW58 on Saturdays at 3 p.m.

Titans All Access also has affiliates in Chattanooga, Knoxville, Memphis, Jackson, Huntsville, Ala., and Paducah, Ky.



The Mike Vrabel Show

Airs throughout the season on Tuesday nights at 6:30 p.m. CT on WKRN Channel 2.



Titans Gameday

Chris Harris, Dave McGinnis and Mike Keith get you the last word before kickoff on Titans Gameday, Sundays at 10:30am on WSMV4.



TITANS RADIO

Titans Radio brings football to fans across the Mid-South in one of the NFL's largest radio networks, including Nashville flagship 104.5 The Zone. Play-by-play announcer **Mike Keith** connection with pro football across the Mid-South dates back to 1996, a year before the Oilers arrived in Tennessee, and he became the "Voice of the Titans" in 1999. Former Titans assistant coach and NFL head coach **Dave McGinnis** began serving as Titans Radio's color analyst in 2017, while Titans Radio gameday host **Rhett Bryan's** involvement with the broadcast dates back to 1997. **Amie Wells** has been reporting on the sidelines since 2018. Former Tennessee Volunteer and NFL offensive lineman **Ramon Foster** joins the Titans Radio crew in 2023.

TITANS RADIO WEEKLY PROGRAMMING

Monday: "The Mike Vrabel Show" | 6-7 p.m. | Titans Radio/104.5 The Zone

Tuesday:

"Mac Talk" with Dave McGinnis & Rhett Bryan | 6-7 p.m. | 104.5 The Zone

Wednesday:

"Titans Tonight" with Keith Bulluck | 6-7 p.m. | Titans Radio/104.5 The Zone

Sunday (Noon Kickoff):

"Countdown to Kickoff" | 10-11 a.m. | 104.5 The Zone "Titans Countdown" | 11 a.m.-12 p.m. | Titans Radio/104.5 The Zone "Titans Talkback" | 3-5 p.m. | 104.5 The Zone

TITANS RADIO AFFILIATES

				-	
Flagship				Tennessee	
Nashville	WGFX	FΜ	104.5	Waverly	WQMV
_					
Tennessee				Winchester	WCDT
Camden	WRJB	FΜ	95.9		
	WFWL	AM	1220	<u>Alabama</u>	
Chattanooga	WGOW	FΜ	102.3	Birmingham	WJOX
		AM	1150	Bridgeport	WJTW
Clarksville	WKFN	AM	540	Florence	WQLT
		FM	104.1	Huntsville	WUMP
Cleveland	WCLE	FM	104.1		
Columbia	WKOM	FM	101.7	Huntsville	WVNN
Cookeville	WKXD	FM	106.9		
Dickson	WDKN	AM	1260	Scottsboro	WWIC
Franklin	WAKM	AM	950		
Greeneville	WIKQ	FM	103.1	Kentucky	
Jackson	WZDQ	FM	102.3	Benton	WCBL
Knoxville	WOKI	FM	98.7	Bowling Greer	1WPTQ
Lebanon	WANT	FM	98.9	Cadiz	WKDZ
Lebanon	WCOR	AM	1490	Columbia	WAIN
Lewisburg	WJJM	FM	94.3		
Manchester	WMSR	FM	107.9	Henderson	WSON
		AM	1320		
Memphis	WKIM	FM	98.9	Madisonville	WWKY
Morristown	WCRK	FM	105.7	Owensboro	WVJS
Nashville	WGFX	FM	104.5	-	
Shelbyville	WZNG	FM	100.9		
, .		AM	1400		
Tri-Cities	WXSM	AM	640		
Union City	WQAK	FM	105.7		

PLAYER NOTES

FΜ

AM

AM

FM

AM

FΜ

AM

FΜ

AM

FM

AM

AM

FΜ

FΜ

FM

AM

AM

FM

FM

FM

AM

93.5

1060

1340

94.5

1480

107.3

103.9

730

770

92.5

1050

1290

105.3

106.5

101.9

1270

860

96.5

97.7

92.9

1420

NISSAN STADIUM GAMEDAY MEDIA INFORMATION

MEDIA RELATIONS CONTACTS

- Titans Media Relations (Press Box Seats 1-7): (615) 565-4450
- Robbie Bohren, Vice President, Football Communications
- Dwight Spradlin, Director of Football Communications
- Jared Puffer, Associate Director of Football Communications (Field Contact)
- Kaylee Connors, Coordinator of Football Communications
- Travis McDaniel, Football Communications Seasonal Assistant (Media Will Call)
- Visiting Team Media Relations (Press Box Seats 29-32): (615) 565-4452

DIRECTIONS TO NISSAN STADIUM

FROM AIRPORT TO NISSAN STADIUM (APPROXIMATELY 15 MINUTES): Take I-40 West toward Nashville/Memphis to I-24 West (before downtown). Exit at James Robertson Parkway (Exit 48). Turn left at first light (Interstate Drive). Turn right on Woodland Street. Nissan Stadium will be on the left. Follow signs to parking lot ("M" lot on northwest corner/river side of stadium).

NISSAN STADIUM MEDIA WILL CALL/MEDIA ENTRANCE

The media will call window and media entrance are located in the northwest corner of Nissan Stadium near Gate 6. The media will call window opens three hours prior to kickoff.

FIELD MEDIA VESTS

All members of the media with field access during the game must wear a media vest. Still and video photographers will be issued tan vests, while team-affiliated photographers and videographers (scoreboard, social, coaches' shows, etc.) will be issued gray vests. Additionally, media with in-game field access will be issued an armband. All vests and armbands must be obtained prior to each game at the check-in table. **Vest check-in is located on the third-floor landing near the press box.** All vests must be returned at the conclusion of the game to Titans personnel or to the vest check-in table.

NISSAN STADIUM PRESS BOX INTERNET ACCESS

Wireless internet access is available free of charge in the Nissan Stadium press box. The login information will be available upon arrival in the press box. A limited number of ethernet lines also are available. Accessing the wireless network works the same in the Nissan Stadium press box as it does in most areas with free connectivity. Titans staff may be able to assist in a limited manner, but you should first contact your company's I.T. department with any questions.

FROM NISSAN STADIUM PRESS BOX TO INTERVIEW ROOMS

Take the press box elevator (Level 3) to field level (Level 1). The Titans interview room is immediately on the right. Turn left and continue straight along the concourse to reach the visiting team's interview room (white line).

POSTGAME POLICIES

Reporters with press box credentials will not be allowed on the field during pre-game activities or during the game itself. Press box credentials do NOT provide access to the field at the two-minute warning in the fourth quarter. Media will be allowed to gather in the Titans interview room to watch the end of the game or remain in the press box to make the short walk down to the field level at the conclusion of the game. Interviews with Titans players are not permitted on the field following the game. The press conference will begin approximately 10 minutes following the conclusion of the game and will be held in the interview room. Simultaneously, the locker room will open to credentialed media members with a working function. The press conference audio will be played live over the press box speakers.

POSTGAME QUOTES

Quotes from each team's head coach and key players will be transcribed and distributed throughout the Nissan Stadium press box following the game. The quotes also will be available at www.TennesseeTitans.com/media.

POOL REPORTS

Pool reporters are assigned by the Pro Football Writers of America. Requests for pool reports with game officials must be made in advance through the home team's media relations. Interviews will be conducted virtually. Pool reports will be recorded, transcribed and then distributed in the press box.

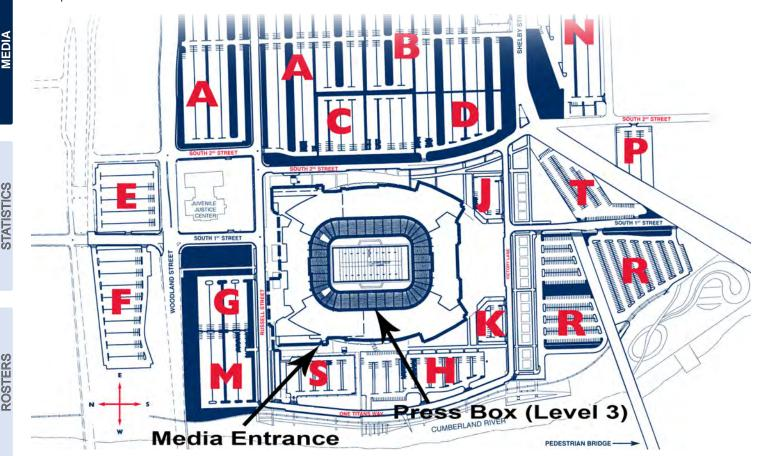
EXITING NISSAN STADIUM

FROM NISSAN STADIUM PRESS BOX TO STADIUM EXIT: Cross the press box catwalk to the third floor lobby. Take the stairs or elevator one floor down to Level 2. Exit through the doors and walk right to get to the "M" lot.

FROM NISSAN STADIUM TO AIRPORT (APPROXIMATELY 15 MINUTES): Take I-24 East toward Chattanooga to I-40 East toward Knoxville. The airport is at Exit 216A.

NISSAN STADIUM PARKING AND MEDIA ENTRANCE

The media will call window and media entrance are located in the northwest corner of Nissan Stadium near Gate 6. The media will call window opens three hours prior to kickoff.



2023 NFL SCHEDULE

Cincinnati, 19-16

LAR at Cin (Mon)

Games grouped by start times and listed alphabetically by home team. Times listed are local.

w	/EEK 1		
Thursday, Septembe	Thursday, September 7, 2023		
Det at KC (Thu)	Detroit, 21-20		
Sunday, September	10, 2023		
Car at Atl	Atlanta, 24-10		
Hou at Bal	Baltimore, 25-9		
Cin at Cle	Cleveland, 24-3		
Jax at Ind	Jacksonville, 31-21		
TB at Min	Tampa Bay, 20-17		
Ten at NO	New Orleans, 16-15		
SF at Pit	San Francisco, 30-7		
Ari at Was	Washington, 20-16		
GB at Chi	Green Bay, 38-20		
LV at Den	Las Vegas, 17-16		
Mia at LAC	Miami, 36-34		
Phi at NE	Philadelphia, 25-20		
LAR at Sea	LA Rams, 30-13		
Dal at NYG	Dallas, 40-0		
Monday, September	11, 2023		
Buf at NYJ (Mon)	NY Jets, 22-16 (OT)		

WEEK 2

Thursday, September 14, 2023		
Min at Phi (Thu)	Philadelphia, 34-28	
Sunday, September 1	7, 2023	
GB at Atl	Atlanta, 25-24	
LV at Buf	Buffalo, 38-10	
Bal at Cin	Baltimore, 27-24	
Sea at Det	Seattle, 37-31 (OT)	
Ind at Hou	Indianapolis, 31-20	
KC at Jax	Kansas City, 17-9	
Chi at TB	Tampa Bay, 27-17	
LAC at Ten	Tennessee, 27-24 (OT)	
NYG at Ari	NY Giants, 31-28	
SF at LAR	San Francisco, 30-23	
NYJ at Dal	Dallas, 30-10	
Was at Den	Washington, 35-33	
Mia at NE	Miami, 24-17	
Monday, September 18, 2023		
NO at Car (Mon)	New Orleans, 20-17	
Cle at Pit (Mon)	Pittsburgh, 26-22	

WEEK 3

Thursday, September 21, 2023		
NYG at SF (Thu)	San Francisco, 30-12	
Sunday, September 2	24, 2023	
Ind at Bal	Indianapolis, 22-19 (OT)	
Ten at Cle	Cleveland, 27-3	
Atl at Det	Detroit, 20-6	
NO at GB	Green Bay, 18-17	
Hou at Jax	Houston, 37-17	
Den at Mia	Miami, 70-20	
LAC at Min	LA Chargers, 28-24	
NE at NYJ	New England, 15-10	
Buf at Was	Buffalo, 37-3	
Car at Sea	Seattle, 37-27	
Dal at Ari	Arizona, 28-16	
Chi at KC	Kansas City, 41-10	
Pit at LV	Pittsburgh, 23-18	
Monday, September 25, 2023		
Phi at TB (Mon)	Philadelphia, 25-11	

WEEK 4 Thursday, September 28, 2023 Det at GB (Thu) Detroit, 34-20 Sunday, October 1, 2023 Atl vs Jax (Wembley) Jacksonville, 23-7 Mia at Buf Buffalo, 48-20 Min at Car Minnesota, 21-13 Den at Chi Denver, 31-28 Bal at Cle Baltimore, 28-3 Pit at Hou Houston, 30-6 LAR at Ind LA Rams, 29-23 (OT) TB at NO Tampa Bay, 26-9 Philadelphia, 34-31 (OT) Was at Phi Tennessee, 27-3 Cin at Ten LV at LAC LA Chargers, 24-17 Dallas, 38-3 NE at Dal Ari at SF San Francisco, 35-16 Kansas City, 23-20 KC at NYJ Monday, October 2, 2023 Sea at NYG (Mon) Seattle, 24-3

WEEK 5

Thursday, October 5,	2023	
Chi at Was (Thu)	Chicago, 40-20	
Sunday, October 8, 2	023	
Jax vs Buf (Tottenham)	Jacksonville, 25-20	
Hou at Atl	Atlanta, 21-19	
Car at Det	Detroit, 42-24	
Ten at Ind	Indianapolis, 23-16	
NYG at Mia	Miami, 31-16	
NO at NE	New Orleans, 34-0	
Bal at Pit	Pittsburgh, 17-10	
Cin at Ari	Cincinnati, 34-20	
Phi at LAR	Philadelphia, 23-14	
NYJ at Den	NY Jets, 31-21	
KC at Min	Kansas City, 27-20	
Dal at SF	San Francisco, 42-10	
Monday, October 9, 2023		
GB at LV (Mon)	Las Vegas, 17-13	

WEEK 6

Thursday, October 12, 2023		
Kansas City, 19-8		
2023		
Baltimore, 24-16		
Washington, 24-16		
Minnesota, 19-13		
Cincinnati, 17-13		
Cleveland, 19-17		
Houston, 20-13		
Jacksonville, 37-20		
Miami, 42-21		
Las Vegas, 21-17		
LA Rams, 26-9		
NY Jets, 20-14		
Detroit, 20-6		
Buffalo, 14-9		
Monday, October 16, 2023		
Dallas, 20-17		

W	EEK 7
Thursday, October 19	9, 2023
Jax at NO (Thu)	Jacksonville, 31-24
Sunday, October 22,	2023
Det at Bal	Baltimore, 38-6
LV at Chi	Chicago, 30-12
Cle at Ind	Cleveland, 39-38
Buf at NE	New England, 29-25
Was at NYG	NY Giants, 14-7
Atl at TB	Atlanta, 16-13
Pit at LAR	Pittsburgh, 24-17
Ari at Sea	Seattle, 20-10
GB at Den	Denver, 19-17
LAC at KC	Kansas City, 31-17
Mia at Phi	Philadelphia, 31-17
Monday, October 23,	2023
SF at Min (Mon)	Minnesota, 22-17

WEEK 8

Thursday, October 26	6, 2023
TB at Buf (Thu)	Buffalo, 24-18
Sunday, October 29,	2023
Hou at Car	Carolina, 15-13
LAR at Dal	Dallas, 43-20
Min at GB	Minnesota, 24-10
NO at Ind	New Orleans, 38-27
NE at Mia	Miami, 31-17
NYJ at NYG	NY Jets, 13-10 (OT)
Jax at Pit	Jacksonville, 20-10
Atl at Ten	Tennessee, 28-23
Phi at Was	Philadelphia, 38-31
Cle at Sea	Seattle, 24-20
Bal at Ari	Baltimore, 31-24
KC at Den	Denver, 24-9
Cin at SF	Cincinnati, 31-17
Chi at LAC	LA Chargers, 30-13
Monday, October 30,	2023
LV at Det (Mon)	Detroit, 26-14

WEEK 9

Thursday, November	2, 2023
Ten at Pit (Thu)	Pittsburgh, 20-16
Sunday, November 5	, 2023
Mia vs KC (Frankfurt)	Kansas City, 21-14
Min at Atl	Minnesota, 31-28
Sea at Bal	Baltimore, 37-3
Ari at Cle	Cleveland, 27-0
LAR at GB	Green Bay, 20-3
TB at Hou	Houston, 39-37
Was at NE	Washington, 20-17
Chi at NO	New Orleans, 24-17
Ind at Car	Indianapolis, 27-13
NYG at LV	Las Vegas, 30-6
Dal at Phi	Philadelphia, 28-23
Buf at Cin	Cincinnati, 24-18
Monday, November 6	5, 202 3
LAC at NYJ (Mon)	LA Chargers, 27-6

WEEK 10 Thursday, November 9, 2023 Car at Chi (Thu) Chicago, 16-13 Sunday, November 12, 2023 Ind vs NE (Frankfurt) Indianapolis, 10-6 Cle at Bal Cleveland, 33-31

GAME PREVIEW

GAME PREVIEW

TEAM NOTES

PLAYER NOTES

MEDIA

STATISTICS

ROSTERS

2023 Regular Season Week 15: Titans vs. Texans

Page	1	00
------	---	----

		2023 N	IFL SCHEDUI	.E			
Hou at Cin	Houston, 30-27	Mia at Was	Miami, 45-15		Ari at Chi	3:25p (CT)	FO
SF at Jax	San Francisco, 34-3	Car at TB	Tampa Bay, 21-	18	Dal at Mia	4:25p (ET)	FO
NO at Min	Minnesota, 27-19	Cle at LAR	LA Rams, 36-19)	NE at Den	6:15p (MT)	NFL
GB at Pit	Pittsburgh, 23-19	SF at Phi	San Francisco,	42-19	Monday, December	r 25, 2023	
Ten at TB	Tampa Bay, 20-6	KC at GB	Green Bay, 27-2	19	LV at KC (Mon)	12:00p (CT)	CB
Atl at Ari	Arizona, 25-23	Monday, Decembe	er 4, 2023		NYG at Phi (Mon)	4:30p (ET)	FO
Det at LAC	Detroit, 41-38	Cin at Jax (Mon)	Cincinnati, 34-3	1 (OT)	Bal at SF (Mon)	5:15p (PT)	AB
NYG at Dal	Dallas, 49-17						
Was at Sea	Seattle, 29-26		WEEK 14		v	NEEK 17	
NYJ at LV	Las Vegas, 16-12	Thursday, Decem	ber 7, 2023		Thursday, Decemb	er 28, 2023	
Monday, Novemb	er 13, 2023	NE at Pit (Thu)	New England, 2	1-18	NYJ at Cle (Thu)	8:15p (ET)	Prime Vide
Den at Buf (Mon)	Denver, 24-22	Sunday, Decembe	er 10, 2023		Saturday, Decembe	ər 30, 2023	
		TB at Atl	Tampa Bay, 29-	25	Det at Dal (Sat)	7:15p (CT)	ESPN/AB
	WEEK 11	LAR at Bal	Baltimore, 37-3	1 (OT)	Sunday, December	31, 2023	
Thursday, Novem	ıber 16, 2023	Det at Chi	Chicago, 82-13		Mia at Bal	1:00p (ET)	CB
Cin at Bal (Thu)	Baltimore, 34-20	Ind at Cin	Cincinnati, 34-1	4	NE at Buf	1:00p (ET)	CB
Sunday, Novemb	er 19, 2023	Jax at Cle	Cleveland, 31-2	7	Atl at Chi	12:00p (CT)	CB
Dal at Car	Dallas, 33-10	Car at NO	New Orleans, 2	8-6	Ten at Hou	12:00p (CT)	FO
Pit at Cle	Cleveland, 13-10	Hou at NYJ	NY Jets, 30-6		LV at Ind	1:00p (ET)	CB
Chi at Det	Detroit, 31-26	Min at LV	Minnesota, 3-0		Car at Jax	1:00p (ET)	CB
_AC at GB	Green Bay, 23-20	Sea at SF	San Francisco,	28-16	LAR at NYG	1:00p (ET)	FO
Ari at Hou	Houston, 21-16	Buf at KC	Buffalo, 20-17		Ari at Phi	1:00p (ET)	FO
Ten at Jax	Jacksonville, 34-14	Den at LAC	Denver, 24-7		NO at TB	1:00p (ET)	FO
LV at Mia	Miami, 20-13	Phi at Dal	Dallas, 33-13		SF at Was	1:00p (ET)	FO
NYG at Was	NY Giants, 31-19	Monday, Decembe	er 11, 2023		Pit at Sea	1:05p (PT)	FO
TB at SF	San Francisco, 27-14	Ten at Mia (Mon)	Tennessee, 28-2	27	LAC at Den	2:25p (MT)	CB
NYJ at Buf	Buffalo, 32-6	GB at NYG (Mon)	NY Giants, 24-2	22	Cin at KC	3:25p (CT)	CB
Sea at LAR	LA Rams, 17-16				GB at Min	7:20p (CT)	NBC
Vin at Den	Denver, 21-20		WEEK 15				
Monday, Novemb	er 20, 2023	Thursday, Decem	ber 14, 2023		v	NEEK 18	
Phi at KC (Mon)	Philadelphia, 21-17	LAC at LV (Thu)	5:15p (PT) Pri	ime Video	Saturday, January	6, 2024	
		Saturday, Decemb	oer 16, 2023		Game TBD	TBD	ESPN/ABC
	WEEK 12	Min at Cin	1:00p (ET)	NFLN	Game TBD	TBD	ESPN/AB0
Thursday, Novem	ıber 23, 2023	Pit at Ind	4:30p (ET)	NFLN	Sunday, January 7,	, 2024	
GB at Det	Green Bay, 29-22	Den at Det	8:15p (ET)	NFLN	Games TBD	TBD	CBS
Was at Dal	Dallas, 45-10	Sunday, Decembe	er 17, 2023		Games TBD	TBD	FOX
SF at Sea	San Francisco, 31-13	Atl at Car	1:00p (ET)	FOX	Games TBD	TBD	CBS
Friday, Novembe		Chi at Cle	1:00p (ET)	FOX	Games TBD	TBD	FOX
Mia at NYJ	Miami, 34-13	TB at GB	12:00p (CT)	FOX	Game TBD	TBD	NBC
Sunday, Novemb	er 26, 2023	NYJ at Mia	1:00p (ET)	CBS	Week 18 Game Poo	ol Date/Time/Ne	twork TBI
NO at Atl	Atlanta, 24-15	KC at NE	1:00p (ET)	FOX	Sea at Ari	TBD	TB
Pit at Cin	Pittsburgh, 16-10	NYG at NO	12:00p (CT)	FOX	Pit at Bal	TBD	TB
Jax at Hou	Jacksonville, 24-21	Hou at Ten	12:00p (CT)	CBS	TB at Car	TBD	ТВ
TB at Ind	Indianapolis, 27-20	SF at Ari	2:05p (MST)	CBS	Cle at Cin	TBD	TB
NE at NYG	NY Giants, 10-7	Was at LAR	1:05p (PT)	CBS	Min at Det	TBD	TB
Car at Ten	Tennessee, 17-10	Dal at Buf	4:25p (ET)	FOX	Chi at GB	TBD	TB
LAR at Ari	LA Rams, 37-14	Bal at Jax	8:20p (ET)	NBC	Hou at Ind	TBD	TB
Cle at Den	Denver, 29-12	Monday, Decembe	er 18, 2023		KC at LAC	TBD	TB
KC at LV	Kansas City, 31-17	Phi at Sea	5:15p (PT) E	SPN/ABC	Den at LV	TBD	TB
Buf at Phi	Philadelphia, 37-34 (OT)				Buf at Mia	TBD	TB
Bal at LAC	Baltimore, 20-10		WEEK 16		NYJ at NE	TBD	TB
Monday, Novemb	er 27, 2023	Thursday, Decem	ber 21, 2023		Atl at NO	TBD	TB
Chi at Min (Mon)	Chicago, 12-10	NO at LAR (Thu)	5:15p (PT) Pri	ime Video	Phi at NYG	TBD	TB
		Saturday, Decemb			LAR at SF	TBD	TB
	WEEK 13	Cin at Pit (Sat)	4:30p (ET)	NBC	Jax at Ten	TBD	TB
Thursday, Novem	ıber 30, 2023	Buf at LAC (Sat)	5:00p (PT)	Peacock	Dal at Was	TBD	TB
	Dallas, 41-35	Sunday, Decembe	,				
Sea at Dal (Thu)	er 3, 2023	Ind at Atl	1:00p (ET)	FOX	* - Select Prime Time	e games subjec ^r	t to change
		GB at Car	1:00p (ET)	FOX	Week 18 games TBI		5
Sunday, Decembe	LA Chargers, 6-0		/				
Sunday, Decembe _AC at NE	LA Chargers, 6-0 Detroit, 33-28	Cle at Hou	12:00p (CT)	CBS			
Sunday, Decembe LAC at NE Det at NO	_		,	CBS FOX			
Sea at Dal (Thu) Sunday, Decemb o LAC at NE Det at NO Atl at NYJ Ari at Pit	Detroit, 33-28 Atlanta, 13-8	Cle at Hou	12:00p (CT)	FOX			
Sunday, December LAC at NE Det at NO Atl at NYJ	Detroit, 33-28	Cle at Hou Det at Min	,				

2023 NFL DIVISIONAL STANDINGS

NFC East

Dallas Cowboys

AFC East	W	L	Т	Pct	Home	Road	Conf	Div
Miami Dolphins	9	4	0	.692	5-1-0	4-3-0	6-3-0	3-1-0
Buffalo Bills	7	6	0	.538	5-2-0	2-4-0	4-5-0	2-2-0
New York Jets	5	8	0	.385	3-5-0	2-3-0	3-6-0	1-3-0
New England Patriots	3	10	0	.231	1-6-0	2-4-0	3-5-0	2-2-0
AFC North	W	L	Т	Pct	Home	Road	Conf	Div
Baltimore Ravens	10	3	0	.769	5-2-0	5-1-0	6-3-0	3-2-0
Cleveland Browns	8	5	0	.615	6-1-0	2-4-0	6-3-0	3-2-0
Pittsburgh Steelers	7	6	0	.538	4-4-0	3-2-0	5-4-0	3-1-0
Cincinnati Bengals	7	6	0	.538	4-3-0	3-3-0	3-6-0	0-4-0
AFC South	w	L	т	Pct	Home	Road	Conf	Div
AFC South Jacksonville Jaguars	W 8	L 5	T 0	Pct .615		Road 5-1-0	Conf 6-4-0	Div 4-1-0
Jacksonville Jaguars	8	5	0	.615	3-4-0	5-1-0	6-4-0	4-1-0
Jacksonville Jaguars Indianapolis Colts	8 7	5 6	0 0	.615 .538	3-4-0 2-4-0	5-1-0 5-2-0	6-4-0 5-4-0 4-4-0	4-1-0 3-2-0
Jacksonville Jaguars Indianapolis Colts Houston Texans	8 7 7	5 6 6	0 0 0	.615 .538 .538	3-4-0 2-4-0 5-2-0	5-1-0 5-2-0 2-4-0	6-4-0 5-4-0 4-4-0	4-1-0 3-2-0 1-2-0
Jacksonville Jaguars Indianapolis Colts Houston Texans	8 7 7	5 6 6	0 0 0	.615 .538 .538	3-4-0 2-4-0 5-2-0 4-2-0	5-1-0 5-2-0 2-4-0	6-4-0 5-4-0 4-4-0 3-6-0	4-1-0 3-2-0 1-2-0
Jacksonville Jaguars Indianapolis Colts Houston Texans Tennessee Titans	8 7 7 5	5 6 6 8	0 0 0 0	.615 .538 .538 .385	3-4-0 2-4-0 5-2-0 4-2-0	5-1-0 5-2-0 2-4-0 1-6-0	6-4-0 5-4-0 4-4-0 3-6-0	4-1-0 3-2-0 1-2-0 0-3-0
Jacksonville Jaguars Indianapolis Colts Houston Texans Tennessee Titans AFC West	8 7 5 W	5 6 8 L	0 0 0 0 T	.615 .538 .538 .385 Pct	3-4-0 2-4-0 5-2-0 4-2-0 Home	5-1-0 5-2-0 2-4-0 1-6-0 Road	6-4-0 5-4-0 4-4-0 3-6-0 Conf	4-1-0 3-2-0 1-2-0 0-3-0 Div
Jacksonville Jaguars Indianapolis Colts Houston Texans Tennessee Titans <u>AFC West</u> Kansas City Chiefs	8 7 5 W 8	5 6 8 L 5	0 0 0 0 T	.615 .538 .538 .385 Pct .615	3-4-0 2-4-0 5-2-0 4-2-0 Home 4-3-0	5-1-0 5-2-0 2-4-0 1-6-0 Road 4-2-0	6-4-0 5-4-0 4-4-0 3-6-0 Conf 6-2-0 4-5-0	4-1-0 3-2-0 1-2-0 0-3-0 Div 3-1-0

Dallas Cowboys	10	3	0	.769	7-0-0	3-3-0	7-3-0	4-1-0
Philadelphia Eagles	10	3	0	.769	5-1-0	5-2-0	6-2-0	3-1-0
New York Giants	5	8	0	.385	3-3-0	2-5-0	4-4-0	2-2-0
Washington Commanders	4	9	0	.308	1-5-0	3-4-0	2-7-0	0-5-0
NFC North	W	L	Т	Pct	Home	Road	Conf	Div
Detroit Lions	9	4	0	.692	4-2-0	5-2-0	6-3-0	2-2-0
Minnesota Vikings	7	6	0	.538	2-4-0	5-2-0	6-3-0	2-1-0
Green Bay Packers	6	7	0	.462	4-2-0	2-5-0	4-4-0	2-2-0
Chicago Bears	5	8	0	.385	3-3-0	2-5-0	4-5-0	2-3-0
NFC South	W	L	Т	Pct	Home	Road	Conf	Div
Tampa Bay Buccaneers	6	7	0	.462	3-3-0	3-4-0	5-4-0	3-1-0
Atlanta Falcons	6	7	0	.462	4-3-0	2-4-0	4-5-0	3-1-0
New Orleans Saints	6	7	0	.462	3-3-0	3-4-0	3-5-0	2-2-0
	6 1	7 12	0 0			3-4-0 0-8-0		2-2-0 0-4-0
New Orleans Saints	-		-	.462				
New Orleans Saints	-		-	.462		0-8-0	0-9-0	
New Orleans Saints Carolina Panthers	1	12	0	.462 .077	1-4-0	0-8-0	0-9-0 Conf	0-4-0
New Orleans Saints Carolina Panthers NFC West	1 W	12 L	0 T	.462 .077 Pct	1-4-0 Home	0-8-0 Road	0-9-0 Conf 8-1-0	0-4-0 Div
New Orleans Saints Carolina Panthers <u>NFC West</u> x-San Francisco 49ers	1 W 10	12 L 3	0 T 0	.462 .077 Pct .769	1-4-0 Home 5-1-0	0-8-0 Road 5-2-0	0-9-0 Conf 8-1-0 4-4-0	0-4-0 Div 4-0-0
New Orleans Saints Carolina Panthers NFC West x-San Francisco 49ers Los Angeles Rams	1 W 10 6	12 L 3 7	0 T 0 0	.462 .077 Pct .769 .462	1-4-0 Home 5-1-0 3-3-0	0-8-0 Road 5-2-0 3-4-0 2-5-0	0-9-0 Conf 8-1-0 4-4-0	0-4-0 Div 4-0-0 4-1-0

Т

Pct Home Road Conf

700 330 730 410

W

3 0 760

x - Clinched Playoffs; y - Clinched Division; z - Clinched Home Field

TITANS OFFENSIVE AND DEFENSIVE RANKINGS BY THE WEEK AND BY THE SEASON NFL OFFENSE AFC OFFENSE 2023 Season AFC DEFENSE 2023 Season NFL DEFENSE Week Opp. Tot Rush Pass Tot Rush Pass Week Opp. Tot Rush Pass Tot Rush Pass at NO at NO LAC LAC 3T 25T at Cle at Cle Cin Cin at Ind at Ind Bal Bal Bve Bye Atl Atl at Pit at Pit at TB 27T at TB at Jax at Jax 28T 21T 14T Car Car Ind Ind at Mia at Mia Hou Hou Sea Sea at Hou at Hou Jax. Jax Final regular season offensive rankings: Final regular season defensive rankings: Titans in 2022 Titans in 2022 Titans in 2021 Titans in 2021 Titans in 2020 2T 2T Titans in 2020 Titans in 2019 Titans in 2019 Titans in 2018 Titans in 2018 Titans in 2017 Titans in 2017 Titans in 2016 Titans in 2016 Titans in 2015 25T Titans in 2015 Titans in 2014 Titans in 2014 Titans in 2013 Titans in 2013 Titans in 2012 Titans in 2012 Titans in 2011 Titans in 2011 18T Titans in 2010 Titans in 2010 Titans in 2009 Titans in 2009 11T 5T Titans in 2008 Titans in 2008 Titans in 2007 Titans in 2007 Titans in 2006 Titans in 2006 Titans in 2005 Titans in 2005 Titans in 2004 Titans in 2004 Titans in 2003 Titans in 2003 Titans in 2002 Titans in 2002 Titans in 2001 8T Titans in 2001 Titans in 2000 Titans in 2000 Titans in 1999 13T 5T Titans in 1999

Div

GAME PREVIEW

TEAM NOTES

2022 2021

194 203 177

7-10 12-5

277 362 381 317

104 134

153

20 34

2020 2019 2018

104

9-7

289

106

156 157

27 36

11-5 9-7

142

36 36

2017

3-13

2-14

75 103

24

9-7 9-7

290 322 298 258 311

97

115 66

175 195 159 172

32 37

Page 102

2000 1999

294

109

13-3 13-3

107

25 18

TENNESSEE TITANS OFFENSIVE AND DEFENSIVE STATS, 1999–2022 (REGULAR SEASON) 1999–2022 TITANS - <u>OFFENSE</u>

6-10

260 281

70

166

2009

115 108 118

19 17

10-6 8-8

306 261 279 308 310

17 23

6-10 8-8 13-3

252 288 268

9-7

71 73

185 155 154 143 171

25 24

2008 2007 | 2006 2005 2004 2003 | 2002 2001

85 84

12-4 11-5 7-9

15 18 22

312 288 299

112 87

182 179 167 167

4-12 5-11

72

16 23

105

133 191 200 211

2016 2015 | 2014 2013 2012 2011 | 2010

7-9

36 24

OFFENSE

GAMES (Won-Lost)

FIRST DOWNS

Rushing

Passing

Penalty

Auge Con 200.8 <	RUSHING (net) 2,131 2,404 2,690 2,223 2,0 Avg per Game 125.4 141.4 168.1 138.9 124 Yards per Rush 4.4 4.4 5.25 5.0 4.4 PASSING (net) 2,914 3,418 3,653 3,582 2.9 Avg per Game 171.4 201.1 228.3 223.9 186 Completed 285 359 316 297 22 Pct Completed 28.5 67.1 65.2 66.3 67 Yards Gained 3,227 3,745 3,826 3,966 3.2 Sacked 49 47 25 56 4 4 Yards Lost 313 327 73 374 28 Hai intercepted 11 14 7 8 30 22 2 Avg Yards 53.1 44.3 45.1 47.1 46 PUNT RETURNS 36 30 23 22 2		GAINED (tot)			,988 4,8		5,010	5,361	4,834	5,623	5,018	4,987	4,810	5,122	5,487	5,501	5,272	5,352	5,350	
Apper Particip Particip <t< td=""><td>Avg per Game 125.4 141.4 168.1 138.9 122 Rushes 487 551 521 445 45 Yards per Rush 4.4 4.4 521 50.1 445 PASSING (net) 2,914 3,418 3,653 3,582 2,9 Avg per Game 171.4 201.1 228.3 223.9 188 Passes Att. 456 535 485 448 43 Completed 225 56 44 43 45.1 47.7 25 56 44 Yards Cost 313 327 173 374 22 3745 3.74 20 21 21 21 21 21 21 21 22 21 21 21 21 21 21 23 22 23 23 22 22 24 29 23 23 22 21 24 33 22 24 33 30 22</td><td></td><td></td><td>358.0</td><td></td><td></td><td></td><td>313.1</td><td>335.1</td><td>302.1</td><td>351.4</td><td>313.6</td><td>311.7</td><td>300.6</td><td>320.1</td><td>342.9</td><td>343.8</td><td>329.5</td><td>334.5</td><td>334.4</td><td></td></t<>	Avg per Game 125.4 141.4 168.1 138.9 122 Rushes 487 551 521 445 45 Yards per Rush 4.4 4.4 521 50.1 445 PASSING (net) 2,914 3,418 3,653 3,582 2,9 Avg per Game 171.4 201.1 228.3 223.9 188 Passes Att. 456 535 485 448 43 Completed 225 56 44 43 45.1 47.7 25 56 44 Yards Cost 313 327 173 374 22 3745 3.74 20 21 21 21 21 21 21 21 22 21 21 21 21 21 21 23 22 23 23 22 22 24 29 23 23 22 21 24 33 22 24 33 30 22			358.0				313.1	335.1	302.1	351.4	313.6	311.7	300.6	320.1	342.9	343.8	329.5	334.5	334.4	
burs burs burs bit bit< bit bit bit	Rushes 487 551 521 521 445 445 Yards per Rush 4.4 4.4 5.2 5.0 4.4 PASSING (net) 2,914 3,418 3,653 3,652 2.9 Passes Att. 456 535 485 448 43 Completed 265 359 316 297 22 Pat Completed 62.5 67.1 65.2 66.3 67 Yards Gained 3,227 3,743 3.74 28 73 Yards Dop Ret 179 252 81 204 21 Yards Opp Ret 179 252 81 204 21 PUNT S 90 58 50 78 72 Avg Return 8.4 9.8 90 7.7 8 Returned for TD 0 0 1 0 1 PENALTIES 111 103 86 99 88 Yards Penalized	, ,	. ,	,		, ,	,	,	,	· '	,	,	,	'	,	,-	,	· ·	, -		,
Number point A A A <th< td=""><td>Yards per Rush 4.4 4.4 5.2 5.0 4.4 PASSING (net) 2,914 3,418 3,653 3,582 2,9 Passes Att. 466 535 485 448 436 Completed 225 571 65.2 66.3 677 Passes Att. 466 535 48.2 3,956 3,22 Sacked 49 47 25 56 44 Yards Lost 313 327 73 374 28 10 Yards Opp Ret 179 252 81 204 21 PUNTS 90 58 50 78 77 Avg Return 8.4 9.8 9.0 7.7 8 32 Returned for TD 0 0 11 103 86 992 83 Yards Penalized 956 973 783 932 72 Fumbles Lost 121 103 86 99 62<</td><td></td><td>51</td><td></td><td></td><td></td><td></td><td></td><td></td><td></td><td></td><td></td><td></td><td></td><td></td><td></td><td></td><td></td><td></td><td></td><td></td></th<>	Yards per Rush 4.4 4.4 5.2 5.0 4.4 PASSING (net) 2,914 3,418 3,653 3,582 2,9 Passes Att. 466 535 485 448 436 Completed 225 571 65.2 66.3 677 Passes Att. 466 535 48.2 3,956 3,22 Sacked 49 47 25 56 44 Yards Lost 313 327 73 374 28 10 Yards Opp Ret 179 252 81 204 21 PUNTS 90 58 50 78 77 Avg Return 8.4 9.8 9.0 7.7 8 32 Returned for TD 0 0 11 103 86 992 83 Yards Penalized 956 973 783 932 72 Fumbles Lost 121 103 86 99 62<		51																		
PASENG Vert Vert Vert Vert	PASSING (net) 2,914 3,418 3,653 3,582 2,9 Avg per Game 171.4 201.1 228.3 223.9 183 Passes Att. 456 535 485 448 43 Completed 285 359 316 297 25 Pact Completed 3,227 3,745 3,826 3,956 3,2 Yards Cained 3,227 3,745 3,826 3,956 3,2 Had intercepted 11 14 7 8 1 Yards Opp Ret 179 252 81 204 21 Avg Return 8.4 9.8 9.0 7.7 8 Returned for TD 0 0 10 1 0 1 PUNT RETURNS 37 40 38 30 22 12 Avg Return 21.4 19.5 20.2 21.3 32 72 FUMBLES BY 23 25 15 21 <td< td=""><td></td><td></td><td></td><td></td><td></td><td></td><td></td><td></td><td></td><td></td><td></td><td></td><td></td><td></td><td></td><td></td><td>-</td><td></td><td></td><td></td></td<>																	-			
Descr A B B B B <td>Passes Att. 456 535 485 448 432 Completed 285 359 316 297 25 Pct Completed 62.5 67.1 65.2 66.3 67 Yards Gained 3,227 3,745 3,826 3,956 4 Yards Copt 11 14 7 8 11 Yards Opp Ret 179 252 81 204 21 Opp TDs on In 0 0 0 0 1 45.1 47.1 46 PUNT RETURNS 36 30 23 22 2 Avg Return 8.4 9.8 9.0 7.7 8. Returned for TD 0 0 1 0 1 0 1 1 Yards Penalized 956 973 783 932 72 72 FUMBLES BY 23 25 15 21 1 1 1 10 10 1 12</td> <td></td>	Passes Att. 456 535 485 448 432 Completed 285 359 316 297 25 Pct Completed 62.5 67.1 65.2 66.3 67 Yards Gained 3,227 3,745 3,826 3,956 4 Yards Copt 11 14 7 8 11 Yards Opp Ret 179 252 81 204 21 Opp TDs on In 0 0 0 0 1 45.1 47.1 46 PUNT RETURNS 36 30 23 22 2 Avg Return 8.4 9.8 9.0 7.7 8. Returned for TD 0 0 1 0 1 0 1 1 Yards Penalized 956 973 783 932 72 72 FUMBLES BY 23 25 15 21 1 1 1 10 10 1 12																				
Complex Complex <t< td=""><td>Completed 285 359 316 297 225 Pct Completed 62.5 67.1 65.2 66.3 67 Yards Gained 3,227 3,745 3,826 3,956 3.2 Sacked 49 47 25 56 42 Yards Lost 113 127 173 374 22 Had intercepted 11 14 7 8 13 Yards Opp Ret 179 252 81 204 21 Avg Yards 53.1 44.3 45.1 47.1 46 PUNT RETURNS 36 30 23 22 2 Avg Return 8.4 9.8 9.0 7.7 8 Yards Penalized 956 973 783 932 72 FUMBLES BY 23 25 15 21 11 Fumbles Lost 12 11 5 9 62 Opp Fumbles 19 214<</td><td>85.9 199.4</td><td>j per Game</td><td>221.3</td><td>199.4 2</td><td>18.9 213</td><td>.3 218.5</td><td>, 207.7</td><td>, 245.2</td><td>194.2</td><td>, 189.4</td><td>, 176.2</td><td>, 179.9</td><td>162.3</td><td>, 224.8</td><td>226.0</td><td>242.4</td><td>207.5</td><td>222.4</td><td>204.1</td><td>, 217.8</td></t<>	Completed 285 359 316 297 225 Pct Completed 62.5 67.1 65.2 66.3 67 Yards Gained 3,227 3,745 3,826 3,956 3.2 Sacked 49 47 25 56 42 Yards Lost 113 127 173 374 22 Had intercepted 11 14 7 8 13 Yards Opp Ret 179 252 81 204 21 Avg Yards 53.1 44.3 45.1 47.1 46 PUNT RETURNS 36 30 23 22 2 Avg Return 8.4 9.8 9.0 7.7 8 Yards Penalized 956 973 783 932 72 FUMBLES BY 23 25 15 21 11 Fumbles Lost 12 11 5 9 62 Opp Fumbles 19 214<	85.9 199.4	j per Game	221.3	199.4 2	18.9 213	.3 218.5	, 207.7	, 245.2	194.2	, 189.4	, 176.2	, 179.9	162.3	, 224.8	226.0	242.4	207.5	222.4	204.1	, 217.8
Per General Per Selection Per Selection Per Selection Per Selectio	Pct Completed 62.5 67.1 65.2 66.3 67.7 Yards Gained 3,227 3,745 3,826 3,956 3,2 Sacked 49 47 25 56 4 Yards Lost 313 327 17.3 374 28 Had intercepted 11 14 7 8 1.2 Yards Opp Ret 179 252 81 204 21 Opp TDs on Int 1 0 0 0 1 PUNT RETURNS 36 30 23 22 2 Avg Return 8.4 9.8 9.0 7.7 8 Returned for TD 0 0 0 0 1 0 FUBLES 111 103 86 99 8 72 FUMBLES Lost 12 11 5 9 6 6 Opp Fumbles 19 21 21 16 1 20 <	437 496	sses Att.	504	496 5	551 51	3 533	540	584	474	476	453	464	447	594	589	502	500	515	462	527
stard Stard <th< td=""><td>Yards Gained 3,227 3,745 3,826 3,956 3,2 Sacked 49 47 25 56 4 Yards Lost 313 327 173 374 25 Had intercepted 11 14 7 8 20 Opp TDs on Int 1 0 0 0 1 PUNTS 90 58 50 78 77 Avg Return 84. 9.8 9.0 7.7 8 Returned for TD 0 0 0 0 0 0 VICKOFF RETURNS 37 40 38 30 22 21.3 32 FUMBLES BY 23 25 15 21 11 10 10 PENALTIES 111 103 86 99 8 33 322 72 FUMBLES BY 23 25 15 21 11 10 10 10 10 10 10 10 10 10 10 10 10 10 10 <</td><td>293 306</td><td>mpleted</td><td>307</td><td>306 3</td><td>342 29</td><td>9 328</td><td>318</td><td>353</td><td>273</td><td>271</td><td>265</td><td>288</td><td>226</td><td>358</td><td>356</td><td>315</td><td>306</td><td>307</td><td>286</td><td>304</td></th<>	Yards Gained 3,227 3,745 3,826 3,956 3,2 Sacked 49 47 25 56 4 Yards Lost 313 327 173 374 25 Had intercepted 11 14 7 8 20 Opp TDs on Int 1 0 0 0 1 PUNTS 90 58 50 78 77 Avg Return 84. 9.8 9.0 7.7 8 Returned for TD 0 0 0 0 0 0 VICKOFF RETURNS 37 40 38 30 22 21.3 32 FUMBLES BY 23 25 15 21 11 10 10 PENALTIES 111 103 86 99 8 33 322 72 FUMBLES BY 23 25 15 21 11 10 10 10 10 10 10 10 10 10 10 10 10 10 10 <	293 306	mpleted	307	306 3	342 29	9 328	318	353	273	271	265	288	226	358	356	315	306	307	286	304
Basked 40 47 25 60 47 20 20 70 70 70 70	Sacked 49 47 25 56 4 Yards Lost 313 327 173 374 28 Yards Opp Ret 179 252 81 204 21 Opp TDs on Int 1 0 0 0 1 PUNTS 90 58 50 78 77 Avg Yards 53.1 44.3 45.1 47.1 46 PUNT RETURNS 36 30 23 22 21 Avg Return 8.4 9.8 9.0 7.7 8. Returned for TD 0 0 1 0 1 FUMBLES BY 23 25 15 21 11 Fumbles Lost 12 11 5 9 6 6 8 9 6 2 33 29 10 Pop Fumbles 19 21 21 16 12 4 3 4 32 28 28		•																		
brack b	Yards Lost 313 327 173 374 28 Had intercepted 11 14 7 8 11 Yards Opp Ret 179 252 81 204 21 Opp TDs on Int 1 0 0 0 1 PUNTS 90 58 50 78 77 Avg Yards 53.1 44.3 45.1 47.1 46 PUNT RETURNS 36 30 23 22 2 Avg Return 8.4 9.8 9.0 7.7 8. Returned for TD 0 0 1 0 1 PENALTIES 111 103 86 99 88 Yards Penalized 956 973 783 932 72 FUBLES BY 23 25 15 21 11 16 14 Gopp Fumbles 19 211 16 14 24 3 4 33 POUCHDOWNS 34 49 62 54 3 34 35													· ·				· ·			,
bits bits <td>Had intercepted 11 14 7 8 17 Yards Opp Ret 179 252 81 204 21 Opp TDs on Int 1 0 0 0 7 Avg Yards 53.1 44.3 45.1 47.1 46 PUNT RETURNS 36 30 23 22 2 Avg Return 8.4 9.8 9.0 7.7 8. Returned for TD 0 0 0 0 0 10 PENALTIES 111 103 86 99 8. Yards Penalized 956 973 783 932 72 FUMBLES BY 23 25 15 21 11 Gop Fum Lost 6 6 8 9 6 OPS. TIME (avg) 29:16 32:40 28:28 28:31 29: TOUCHOOWNS 34 49 62 54 3 3 29 11 14</td> <td></td>	Had intercepted 11 14 7 8 17 Yards Opp Ret 179 252 81 204 21 Opp TDs on Int 1 0 0 0 7 Avg Yards 53.1 44.3 45.1 47.1 46 PUNT RETURNS 36 30 23 22 2 Avg Return 8.4 9.8 9.0 7.7 8. Returned for TD 0 0 0 0 0 10 PENALTIES 111 103 86 99 8. Yards Penalized 956 973 783 932 72 FUMBLES BY 23 25 15 21 11 Gop Fum Lost 6 6 8 9 6 OPS. TIME (avg) 29:16 32:40 28:28 28:31 29: TOUCHOOWNS 34 49 62 54 3 3 29 11 14																				
symposite 1 1 0 0 1 0 1 0 0 0 0<	Yards Opp Ret 179 252 81 204 21 Opp TDs on Int 1 0 0 0 1 PUNTS 90 58 50 78 77 Avg Yards 53.1 44.3 45.1 47.1 46 PUNT RETURNS 36 30 23 22 2 Avg Return 8.4 9.8 9.0 7.7 8. Returned for TD 0 0 1 0 1 PENALTIES 111 103 86 99 83 Yards Penalized 956 973 783 932 72 FUMBLES BY 23 25 15 21 16 14 Gpp Fumbles 19 21 21 16 14 16 16 16 16 16 16 16 16 16 16 16 16 17 17 16 16 16 16 16 16 16 16 16 16 16 16 16 16 16 </td <td></td>																				
Oper Divaris 1 0 0 0 <th< td=""><td>Opp TDs on Int 1 0 0 1 PUNTS 90 58 50 78 73 Avg Yards 53.1 44.3 45.1 47.1 46 PUNT RETURNS 36 30 23 222 2 Avg Return 8.4 9.8 9.0 7.7 8. Returned for TD 0 0 0 0 0 1 1 Yards Penalized 956 973 783 932 72 FUMBLES BY 23 25 15 21 11 Special String 16 23 26 21 11 Opp Fumbles 19 21 21 16 17 Mashing 16 23 26 21 11 Possing 16 23 26 21 11 Possing 16 22 33 29 11 Returns 2 4 3 <th< td=""><td></td><td>•</td><td></td><td></td><td></td><td></td><td></td><td></td><td></td><td></td><td></td><td></td><td></td><td></td><td></td><td></td><td></td><td></td><td></td><td></td></th<></td></th<>	Opp TDs on Int 1 0 0 1 PUNTS 90 58 50 78 73 Avg Yards 53.1 44.3 45.1 47.1 46 PUNT RETURNS 36 30 23 222 2 Avg Return 8.4 9.8 9.0 7.7 8. Returned for TD 0 0 0 0 0 1 1 Yards Penalized 956 973 783 932 72 FUMBLES BY 23 25 15 21 11 Special String 16 23 26 21 11 Opp Fumbles 19 21 21 16 17 Mashing 16 23 26 21 11 Possing 16 23 26 21 11 Possing 16 22 33 29 11 Returns 2 4 3 <th< td=""><td></td><td>•</td><td></td><td></td><td></td><td></td><td></td><td></td><td></td><td></td><td></td><td></td><td></td><td></td><td></td><td></td><td></td><td></td><td></td><td></td></th<>		•																		
PUNTs 90 98 90 78 77 78 78 78 77 78 78 78 77 78 78 78 77 78 77 78 78 77 78 78 77 78 77 78 77 78 77 78 78 77 78 78 78 7	PUNTS 90 58 50 78 77 Avg Yards 53.1 44.3 45.1 47.1 46 PUNT RETURNS 36 30 23 22 2 Avg Return 8.4 9.8 9.0 7.7 8. Returned for TD 0 0 0 0 0 KICKOFF RETURNS 37 40 38 30 22 Avg Return 21.4 19.5 20.2 21.3 32 Returned for TD 0 0 1 0 1 FUMBLES BY 23 25 15 21 16 Opp Fumbles 19 21 21 16 16 Opp Fum Lost 6 6 8 9 6 Rushing 16 23 26 21 11 12 0/ FILD GOALS/FGA 20/24 26/32 20/28 8/18 26/ POINTS SCORED 298																				
PUNT RETURNS 46 80 20 22 28 30 30 31 47 77 35 44 40 75 28 30 30 31 47 77 35 44 40 30 11 11 122 67 87	PUNT RETURNS 36 30 23 22 22 Avg Return 8.4 9.8 9.0 7.7 8. Returned for TD 0 0 0 0 0 0 Avg Return 21.4 19.5 20.2 21.3 32 Returned for TD 0 0 1 0 1 PENALTIES 111 103 86 99 8 Yards Penalized 956 973 783 932 72 FUMBLES BY 23 25 15 21 16 Opp Fumbles 19 21 21 16 1 Opp Fum Lost 6 8 9 6 7 POSS. TIME (avg) 29:16 32:40 28:28 28:31 29 TOUCHDOWNS 34 49 62 24 3 4 3 Passing 16 23 26 214 7 7 7					88 8	9 79	83	86	77	69	87	73		78		71			76	
body body <th< td=""><td>Avg Return 8.4 9.8 9.0 7.7 8. Returned for TD 0 0 0 0 0 0 KICKOFF RETURNS 37 40 38 30 22 Avg Return 21.4 19.5 20.2 21.3 32 Returned for TD 0 0 1 0 1 PENALTIES 111 103 86 99 83 Yards Penalized 956 973 783 932 72 FUMBLES BY 23 25 15 21 16 17 Opp Fumbles 19 21 21 16 14 10 16 14 10 14 12 16 14 12 11 12 14 12 14 14 14 12 14</td><td>46.4 49.7</td><td>g Yards</td><td>44.2</td><td>49.7 4</td><td>47.4 46</td><td>.3 42.9</td><td>46.4</td><td>43.6</td><td>42.9</td><td>43.4</td><td>42.8</td><td>41.9</td><td>42.7</td><td>43.2</td><td>42.9</td><td>43.9</td><td>41.3</td><td>42.0</td><td>40.8</td><td>42.5</td></th<>	Avg Return 8.4 9.8 9.0 7.7 8. Returned for TD 0 0 0 0 0 0 KICKOFF RETURNS 37 40 38 30 22 Avg Return 21.4 19.5 20.2 21.3 32 Returned for TD 0 0 1 0 1 PENALTIES 111 103 86 99 83 Yards Penalized 956 973 783 932 72 FUMBLES BY 23 25 15 21 16 17 Opp Fumbles 19 21 21 16 14 10 16 14 10 14 12 16 14 12 11 12 14 12 14 14 14 12 14	46.4 49.7	g Yards	44.2	49.7 4	47.4 46	.3 42.9	46.4	43.6	42.9	43.4	42.8	41.9	42.7	43.2	42.9	43.9	41.3	42.0	40.8	42.5
Number Numbr Numbr Numbr <td>Returned for TD 0 0 0 0 0 0 KICKOFF RETURNS 37 40 38 30 22 Avg Return 21.4 19.5 20.2 21.3 32 Returned for TD 0 0 1 0 1 PENALTIES 111 103 86 99 8 Yards Penalized 956 973 783 932 72 FUMBLES BY 23 25 15 21 16 Opp Fumbles 19 21 21 16 10 Opp Fum Lost 6 6 8 9 6 Possing 16 23 26 21 11 Passing 16 23 32 31 32 Rushing 16 23 20/28 8/18 26/ POINTS SCORED 298 419 491 402 31 TURNOVER DIFF. -3 -3 <</td> <td>27 36</td> <td>RETURNS</td> <td>30</td> <td>36</td> <td>38 3</td> <td>D 31</td> <td>31</td> <td>47</td> <td>27</td> <td>33</td> <td>34</td> <td>42</td> <td>37</td> <td>45</td> <td>40</td> <td>37</td> <td>28</td> <td>36</td> <td>53</td> <td>40</td>	Returned for TD 0 0 0 0 0 0 KICKOFF RETURNS 37 40 38 30 22 Avg Return 21.4 19.5 20.2 21.3 32 Returned for TD 0 0 1 0 1 PENALTIES 111 103 86 99 8 Yards Penalized 956 973 783 932 72 FUMBLES BY 23 25 15 21 16 Opp Fumbles 19 21 21 16 10 Opp Fum Lost 6 6 8 9 6 Possing 16 23 26 21 11 Passing 16 23 32 31 32 Rushing 16 23 20/28 8/18 26/ POINTS SCORED 298 419 491 402 31 TURNOVER DIFF. -3 -3 <	27 36	RETURNS	30	36	38 3	D 31	31	47	27	33	34	42	37	45	40	37	28	36	53	40
VICKOP RETURN 37 40 33 40 44 63 32 64 69 70 79 70 70 10	KICKOFF RETURNS 37 40 38 30 2 Avg Return 21.4 19.5 20.2 21.3 32 Returned for TD 0 0 1 0 1 PENALTIES 111 103 86 99 8 Yards Penalized 956 973 783 932 72 FUMBLES BY 23 25 15 21 16 Opp Fumbles Lost 12 11 5 9 6 Opp Fumbles 19 21 21 16 14 Opp Fumbles 19 21 21 16 14 Passing 16 23 26 21 11 Passing 16 23 20 24 3 34 Returns 2 43 34 35 26 PTCONVERSIONS 1/1 2/2 4/7 1/2 0/7 FIELD GOALS/FGA 20/2 2013		-							12.2											9.0
mode mode 1 1 1 1 <td>Avg Return 21.4 19.5 20.2 21.3 32 Returned for TD 0 0 1 0 1 PENALTIES 111 103 86 99 8 Yards Penalized 956 973 783 932 72 Fumbles Lost 12 11 5 9 6 Opp Fumbles 19 21 21 16 1 Opp Fumbles 19 21 21 16 1 Opp Fumbles 19 21 21 16 1 Mushing 16 23 26 21 11 Returns 2 4 3 4 32 EXTRA-PT KICKS 32/33 43/47 51/53 50/52 28 2-PT CONVERSIONS 1/1 2/2 4/7 1/2 0/7 FIELD GOALS/FGA 20/2 20/2 20/2 20/2 20/2 POINTS ALLOWED 359 354</td> <td></td> <td></td> <td>-</td> <td>-</td> <td></td> <td></td> <td>-</td> <td></td> <td></td> <td>-</td> <td>-</td> <td>-</td> <td></td> <td></td> <td>-</td> <td>-</td> <td></td> <td></td> <td>-</td> <td></td>	Avg Return 21.4 19.5 20.2 21.3 32 Returned for TD 0 0 1 0 1 PENALTIES 111 103 86 99 8 Yards Penalized 956 973 783 932 72 Fumbles Lost 12 11 5 9 6 Opp Fumbles 19 21 21 16 1 Opp Fumbles 19 21 21 16 1 Opp Fumbles 19 21 21 16 1 Mushing 16 23 26 21 11 Returns 2 4 3 4 32 EXTRA-PT KICKS 32/33 43/47 51/53 50/52 28 2-PT CONVERSIONS 1/1 2/2 4/7 1/2 0/7 FIELD GOALS/FGA 20/2 20/2 20/2 20/2 20/2 POINTS ALLOWED 359 354			-	-			-			-	-	-			-	-			-	
Destruction D 0 1 0 0 0	Returned for TD 0 0 1 0 1 PENALTIES 111 103 86 99 83 Yards Penalized 956 973 783 932 72 FUMBLES BY 23 25 15 21 11 Fumbles Lost 12 11 5 9 6 Opp Fum Lost 6 6 8 9 6 POSS.TIME (avg) 29:16 32:40 28:28 28:31 29 TOUCHDOWNS 34 49 62 54 33 Rushing 16 23 26 21 11 Passing 16 22 33 29 11 Returns 2 4 3 4 3 POINTS SCORED 298 419 491 402 31 TURNOVER DIFF. -3 -3 +11 +6 -7 POINTS ALLOWED 359 354 439																				
PENALTES 111 103 66 93 83 83 77 107 74 128 96 103 102 102 83 84 70 100 70 100 70 100 70 100 70 100 70 100 70 100 70 100 70 100 70 100 70 100 70 100 70 100 70 100 70 100 70 100 70 100 70 100 70 100 70 20 70 100 70 100 70	PENALTIES 111 103 86 99 8 Yards Penalized 956 973 783 932 72 FUMBLES BY 23 25 15 21 11 Fumbles Lost 12 11 5 9 6 Opp Fumbles 19 21 21 16 1 Opp Fum Lost 6 6 8 9 62 POSS.TIME (avg) 29:16 32:40 28:28 28:31 29 TOUCHDOWNS 34 49 62 54 3 Rushing 16 22 33 29 10 Returns 2 4 3 4 3 POINTS SCORED 298 419 402 31 30 TURNOVER DIFF. -3 -3 +11 +6 - POINTS ALLOWED 359 354 439 331 30 OPP FIRST DOWNS 339 313 37		0																		
wates public Set 27 78 97 78 97 78 97 98 99 97 78 98 98 98 97 98 98 98 97 98 98 98 97 18 97 98 98 98 98 <	Yards Penalized 956 973 783 932 72 FUMBLES BY 23 25 15 21 11 Fumbles Lost 12 11 5 9 6 Opp Fumbles 19 21 21 16 1 Opp Fum Lost 6 6 8 9 6 POSS. TIME (avg) 29:16 32:40 28:28 28:31 29 TOUCHDOWNS 34 49 62 54 3 Passing 16 22 33 29 10 Returns 2 4 3 4 3 EXTRA-PT KICKS 32/33 43/47 51/53 50/52 28/ 2-PT CONVERSIONS 1/1 2/2 4/7 1/2 0/ FIELD GOALS/FGA 20/24 26/32 20/28 8/18 26/ POINTS ALLOWED 359 354 439 331 30 30 Rushing 93 </td <td></td> <td></td> <td></td> <td>-</td> <td></td> <td>-</td>				-																-
Fund EVA 16 10 10 27 21 17 22 27 14 17 22 27 14 16 8 17 16 8 17 16 8 17 16 8 17 17 12 12 12 13 14 14 23 22 12 8 14 12 11 <td>FUMBLES BY 23 25 15 21 11 Fumbles Lost 12 11 5 9 6 Opp Fumbles 19 21 21 16 1. Opp Fum Lost 6 6 8 9 6 POSS. TIME (avg) 29:16 32:40 28:28 28:31 29: TOUCHDOWNS 34 49 62 54 3. Rushing 16 22 33 29 1. Returns 2 4 3 4 23 EXTRA-PT KICKS 32/33 43/47 51/53 50/52 28/ Z-PT CONVERSIONS 1/1 2/2 4/7 1/12 0/ FILD GOALS/FGA 20/24 26/32 20/28 8/18 26/ POINTS SCORED 298 419 491 402 31 TURNOVER DIFF. -3 -3 +11 +6 -7 POINTS ALLOWED 359 <</td> <td></td>	FUMBLES BY 23 25 15 21 11 Fumbles Lost 12 11 5 9 6 Opp Fumbles 19 21 21 16 1. Opp Fum Lost 6 6 8 9 6 POSS. TIME (avg) 29:16 32:40 28:28 28:31 29: TOUCHDOWNS 34 49 62 54 3. Rushing 16 22 33 29 1. Returns 2 4 3 4 23 EXTRA-PT KICKS 32/33 43/47 51/53 50/52 28/ Z-PT CONVERSIONS 1/1 2/2 4/7 1/12 0/ FILD GOALS/FGA 20/24 26/32 20/28 8/18 26/ POINTS SCORED 298 419 491 402 31 TURNOVER DIFF. -3 -3 +11 +6 -7 POINTS ALLOWED 359 <																				
Lumbos Lost 1 5 9 6 8 7 6 10 9 12 8 14 16 6 7 24 12 10 11 11 11 12 11 11 11 12 11 11 12 11 11 12 13 24 233 33 44 43 34 </td <td>Fumbles Lost 12 11 5 9 6 Opp Fumbles 19 21 21 21 16 1 Opp Fum Lost 6 6 6 8 9 6 POSS. TIME (avg) 29:16 32:40 28:28 28:31 29 TOUCHDOWNS 34 49 62 54 3 Rushing 16 23 26 21 11 Passing 16 23 329 11 12 Rushing 16 22 33 44 3 EXTRA-PT KICKS 32/33 43/47 51/53 50/52 28/ 2-PT CONVERSIONS 1/1 2/2 4/7 1/2 0/ FIELD GOALS/FGA 20/24 26/32 20/28 8/18 26/ POINTS SCORED 298 419 491 402 31 TURNOVER DIFF. -3 -3 +11 +6 -7 Passing</td> <td></td>	Fumbles Lost 12 11 5 9 6 Opp Fumbles 19 21 21 21 16 1 Opp Fum Lost 6 6 6 8 9 6 POSS. TIME (avg) 29:16 32:40 28:28 28:31 29 TOUCHDOWNS 34 49 62 54 3 Rushing 16 23 26 21 11 Passing 16 23 329 11 12 Rushing 16 22 33 44 3 EXTRA-PT KICKS 32/33 43/47 51/53 50/52 28/ 2-PT CONVERSIONS 1/1 2/2 4/7 1/2 0/ FIELD GOALS/FGA 20/24 26/32 20/28 8/18 26/ POINTS SCORED 298 419 491 402 31 TURNOVER DIFF. -3 -3 +11 +6 -7 Passing																				
Ope Dep B <td>Opp Fum Lost 6 6 8 9 6 POSS. TIME (avg) 29:16 32:40 28:28 28:31 29: TOUCHDOWNS 34 49 62 54 3 Rushing 16 23 26 21 11 Passing 16 22 33 29 11 Retums 2 4 3 4 3 EXTRA-PT KICKS 32/33 4/3/47 51/53 50/52 28/ 2-PT CONVERSIONS 1/1 2/2 4/7 1/2 0/ FIELD GOALS/FGA 20/24 26/32 20/28 8/18 26/ POINTS SCORED 298 419 491 402 31 TURNOVER DIFF. -3 -3 +11 +6 - PoiNTS ALLOWED 359 354 439 331 30 OPP FIRST DOWNS 339 301 137 31 27 14 Penalty</td> <td></td> <td>mbles Lost</td> <td></td>	Opp Fum Lost 6 6 8 9 6 POSS. TIME (avg) 29:16 32:40 28:28 28:31 29: TOUCHDOWNS 34 49 62 54 3 Rushing 16 23 26 21 11 Passing 16 22 33 29 11 Retums 2 4 3 4 3 EXTRA-PT KICKS 32/33 4/3/47 51/53 50/52 28/ 2-PT CONVERSIONS 1/1 2/2 4/7 1/2 0/ FIELD GOALS/FGA 20/24 26/32 20/28 8/18 26/ POINTS SCORED 298 419 491 402 31 TURNOVER DIFF. -3 -3 +11 +6 - PoiNTS ALLOWED 359 354 439 331 30 OPP FIRST DOWNS 339 301 137 31 27 14 Penalty		mbles Lost																		
POSS. TIME [rwg] 28:1 28:28 28:34 29:28 29:34 30:00 27:18 27:54 28:27 29:09 31:38 31:40	POSS. TIME (avg) 29:16 32:40 28:28 28:31 29: 32:40 TOUCHDOWNS 34 49 62 54 33 Rushing 16 23 26 21 11 Passing 16 22 33 29 11 Pertronversions 1/1 2/2 4/7 1/2 0/7 PIELD GOALS/FGA 20/24 26/32 20/28 8/18 26/ POINTS SCORED 298 419 491 402 31 TURNOVER DIFF. -3 -3 +11 +6 -7 DEFENSE 2022 2021 2020 2019 20 POINTS ALLOWED 359 354 439 331 30 OPP FIRST DOWNS 339	14 23	p Fumbles	12	23	16 7	24	15	20	25	20	28	26	19	20	22	21	22	21	39	39
TOUCHOOMNS 14 49 62 54 34 39 46 37 28 41 96 34 40 39 44 28 58 33 41 48 42 39 38 46 13 19 24 13 19 24 13 19 24 13 19 24 13 19 24 13 13 20 27 30 44 2 24 16 13 20 27 30 44 2 24 16 13 20 27 4 4 6 4 23 44 2 26 34 23 34 33 34 34 33 34 30 3 30 11 12 23 33 30 31 34 36 373 34 33 34 34 33 34 34 34 34 34 34 34 34 34	TOUCHDOWNS 34 49 62 54 3 Rushing 16 23 26 21 11 Passing 16 22 33 29 10 Returns 2 4 3 4 3 EXTRA-PT KICKS 32/33 43/47 51/53 50/52 28/ 2-PT CONVERSIONS 1/1 2/2 4/7 1/2 0/ FIELD GOALS/FGA 20/24 26/32 20/28 8/18 26/ POINTS SCORED 298 419 491 402 31 TURNOVER DIFF. -3 -3 +11 +6 - POINTS ALLOWED 359 354 439 331 30 OPP FIRST DOWNS 339 311 37 31 27 10 Penalty 31 37 31 27 10 Ayg per Game 351.6 329.8 398.3 35.5 33 Ayg per Game <				-																
Passing 16 23 29 15 16 16 10 2 17 16 18 12 14 15 28 15 50 22 13 29 13 20 13 20 13 20 23 20 2 3 4 4 <	Rushing 16 23 26 21 11 Passing 16 22 33 29 10 Retums 2 4 3 4 3 EXTRA-PT KICKS 32/33 43/47 51/53 50/52 28/ 2-PT CONVERSIONS 1/1 2/2 4/7 1/2 0/ FIELD GOALS/FGA 20/24 26/32 20/28 8/18 26/ POINTS SCORED 298 419 402 31 1402 31 TURNOVER DIFF. -3 -3 +11 +6 - - POINTS ALLOWED 359 354 439 331 30 30 QPP FIRST DOWNS 339 31 37 31 27 14 Passing 215 204 247 213 16 Penalty 31 37 31 27 14 Avg per Game 351.6 329.8 398.3 359.5 33 <td></td> <td>(0)</td> <td></td>		(0)																		
Passing 16 2 3 4 5 2 2 2 2 2 2 2 2 2 2 2 2 2 2 3 4 4 5 3 2 2 3 5 3 4 4 4 4 <td>Passing 16 22 33 29 11 Returns 2 4 3 4 3 EXTRA-PT KICKS 32/33 43/47 51/53 50/52 28/ 2-PT CONVERSIONS 1/1 2/2 4/7 1/2 0/ FIELD GOALS/FGA 20/24 26/32 20/28 8/18 26/ POINTS SCORED 298 419 491 402 31 TURNOVER DIFF. -3 -3 +11 +6 - POINTS ALLOWED 359 354 439 331 30 QPP FIRST DOWNS 339 31 37 31 27 11 Passing 215 204 247 213 18 94 Passing 215 204 247 213 18 27 11 OPP YARDS GAINED 5,978 5,607 6,372 5,752 5,3 325 335 335 335 335 335 335</td> <td></td>	Passing 16 22 33 29 11 Returns 2 4 3 4 3 EXTRA-PT KICKS 32/33 43/47 51/53 50/52 28/ 2-PT CONVERSIONS 1/1 2/2 4/7 1/2 0/ FIELD GOALS/FGA 20/24 26/32 20/28 8/18 26/ POINTS SCORED 298 419 491 402 31 TURNOVER DIFF. -3 -3 +11 +6 - POINTS ALLOWED 359 354 439 331 30 QPP FIRST DOWNS 339 31 37 31 27 11 Passing 215 204 247 213 18 94 Passing 215 204 247 213 18 27 11 OPP YARDS GAINED 5,978 5,607 6,372 5,752 5,3 325 335 335 335 335 335 335																				
Network 2 4 3 4 3 1 1 2 2 3 0 4 3 4 4 2 8 5 2 7 4 4 6 4 CTRA-PT CONVERSIONS 101 22 401 102 2001 2002 2002 2002 2002 2002 2002 2002 2004 2004 200 2004 200 2004 200 2004 200 2004 200 2004 200 2004 200 2004 20	Returns 2 4 3 4 3 EXTRA-PT KICKS 32/33 43/47 51/53 50/52 26/ 2-PT CONVERSIONS 1/1 2/2 4/7 1/2 0/ FIELD GOALS/FGA 20/24 26/32 20/28 8/18 26/ POINTS SCORED 298 419 491 402 31 TURNOVER DIFF. -3 -3 +11 +6 -7 POINTS ALLOWED 359 354 439 331 30 OPP FIRST DOWNS 339 311 391 335 29 Rushing 93 90 113 95 94 Passing 215 204 247 213 16 Penalty 31 37 31 27 11 OPP YARDS GAINED 5,978 5,607 6,372 5,752 5,3 Avg per Game 76.9 84.6 120.8 104.5 116 Rushes 390		•																		
Extra Pr Kicks 323 34/47 5165 2061 2011 3941 2947 41/41 3945 34/43 3947 40/40 2802 2072 3073 43/41 3947 43/41 3947 43/41 3947 43/41 3947 43/41 3947 43/41 3947 43/41 3947 43/41 3947 43/41 3947 43/41 3947 43/41 43/4 43/4 30 31 43/1 22/2 14/16 100 100 10 00 11 00 12/2 23/2 23/2 23/2 23/2 23/2 23/2 23/2 23/2 23/2 23/2 23/2 24/2 23/2 23/2 23/2 24/3 23/2 23/2 23/2 24/3 23/2 24/2 23/2 24/2 23/2 24/2 23/2 24/2 23/2 24/2 23/2 24/2 23/2 24/2 23/2 24/2 23/2 24/2 23/2 24/2 23/2	EXTRA-PT KICKS 32/33 43/47 51/53 50/52 28/ 2-PT CONVERSIONS 1/1 2/2 4/7 1/2 0// FIELD GOALS/FGA 20/24 26/32 20/28 8/18 26/ POINTS SCORED 298 419 491 402 31 TURNOVER DIFF. -3 -3 +11 +6 - DEFENSE 2022 2021 2020 2019 20 POINTS ALLOWED 359 354 439 331 30 OPP FIRST DOWNS 339 331 391 325 29 Passing 215 204 247 213 18 Penalty 31 37 31 27 14 OPP YARDS GAINED 5,978 5,607 6,372 5,752 5,33 OPP RUSHING(net) 1,307 1,438 1,933 1,672 1,8 Avg per Game 76.9 84.6 120.8 104.5 116 Q		-																		
2-PT CONVERSIONS 11 12 41 10 14 100 14 100 142 142 34 142 344 140 132 FELD GOALSIFGA 20/28 <	2-PT CONVERSIONS 1/1 2/2 4/7 1/2 0/ FIELD GOALS/FGA 20/24 26/32 20/28 8/18 26/ POINTS SCORED 298 419 491 402 31 TURNOVER DIFF. -3 -3 +11 +6 - POINTS ALLOWED 359 354 439 331 30 OPP FIRST DOWNS 339 301 35 29 Passing 215 204 247 213 18 Penalty 31 37 31 27 11 OPP YARDS GAINED 5,978 5,607 6,372 5,752 5,33 OPP RUSHING(net) 1,307 1,438 1,933 1,672 1,8 Avg per Game 76.9 84.6 120.8 104.5 14 Rushes 390 368 427 415 42 Yards per Rush 3.4 3.9 4.5 4.0 4. OPP PASSING(net) 4,671	-			-		-	-		-				-	-		-			-	
POINTS SCORED 288 419 491 402 301 334 381 290 254 362 336 354 375 301 324 299 344 435 367 366 364 392 TURNOVER DIFF. -3 -3 +11 +6 -1 40 -1 4 +14 -1 4 +14 0 +2 6 -1 +13 +4 4 4 0 +19 DEFENSE 2022 2021 2020 2021 2010 2011 2010 2000 2008 2007 2006 2005 2004 202 200 2001 2000 2008 2007 2004 202 200 2001 2000 2008 2007 2004 202 202 200 2001 2000 2008 2001 2011 2010 2011 2010 2011 2010 2011 2010 2011 2010 201 2011	POINTS SCORED 298 419 491 402 31 TURNOVER DIFF. -3 -3 +11 +6 -7 DEFENSE 2022 2021 2020 2019 20 POINTS ALLOWED 359 354 439 331 30 OPP FIRST DOWNS 339 311 395 29 Rushing 93 90 113 95 9 Passing 215 204 247 213 18 Penalty 31 37 31 27 14 OPP YARDS GAINED 5,978 5,607 6,372 5,752 5,33 Avg per Game 350. 326 4439 305. 333 Avg per Game 76.9 84.6 120.8 104.5 116 Rushes 390 368 427 415 42 Yards per Rush 3.4 3.9 4.5 4.0 4.4 OPP PASSING(net) 4,671 4,169	0/1 0/0	CONVERSIONS	0/5	0/0	3/5 0/	1 0/0	1/1	0/0	1/2	1/2	1/1	0/0	3/3	0/1	1/2	3/4	2/6	3/4	0/0	1/3
TURNOVER DIFF. 3 3 +11 +6 -1 -4 0 -10 0 4 +1 4 4 +14 0 +2 -6 -1 +13 +4 4 0 +19 DEFENSE 2022 2021 2020 2019 2018 2017 2016 2017 2006 2007 2006 2007 2006 2004 2003 2002 2001 2000 1999 POINTS ALLOWED 359 354 439 331 303 356 378 423 438 811 117 317 300 216 2017 2006 2017 200 2014 210 110 108 121 809 99 79 75 79 62 81 Pasing 215 204 247 71 18 241 27 30 26 26 545 541 541 541 541 541 541 5	TURNOVER DIFF. -3 -3 +11 +6 -7 DEFENSE 2022 2021 2020 2019 20 POINTS ALLOWED 359 354 439 331 30 OPP FIRST DOWNS 339 331 391 335 29 Rushing 93 90 113 37 31 27 11 OPP FIRST DOWNS 310 37 31 27 11 37 31 27 11 Penalty 31 37 31 27 13 27 14 OPP YARDS GAINED 5,978 5,607 6,372 5,752 5,3 Avg per Game 351.6 329.8 398.3 359.5 33 OPP RUSHING(net) 1,307 1,438 1,933 1,672 1,8 Avg per Game 76.9 84.6 120.8 104.5 116 Rushes 390 368 427 415 42 33 455 4																	25/31			
Defense 2022 2021 2021 2018 2016 2015 2015 2011 2011 2010 2009 2009 2006 2007 2006 2005 2004 2003 2002 2001 2000 1999 POINTS ALLOWED 359 354 439 324	DEFENSE 2022 2021 2020 2019 200 POINTS ALLOWED 359 354 439 331 30 OPP FIRST DOWNS 339 331 391 335 29 Rushing 93 90 113 95 90 Passing 215 204 247 213 18 Penalty 31 37 31 27 11 OPP YARDS GAINED 5,978 5,607 6,372 5,752 5,3 Avg per Game 351.6 329.8 398.3 359.5 335 OPP RUSHING(net) 1,307 1,438 1,933 1,672 1,8 Avg per Game 76.9 84.6 120.8 104.5 116 Rushes 390 368 427 415 42 Yards per Rush 3.4 3.9 4.5 4.0 4. Avg per Game 274.8 245.2 277.4 255.0 216 Pass																				
DEFENSE 2022 2021 2031 2019 2016 2015 2014 2011 2011 2010 2007 2005 2005 2003 2002 2001 2000 1999 POINTS ALLOWED 339 331 331 330 356 378 423 381 311 337 332 324 337 337 333 330 356 324 317 337 320 324 237 241 240 241 101 107 898 81 80 121 89 979 75 79 62 813 Passing 215 37.7 37.7 75	POINTS ALLOWED 359 354 439 331 30 OPP FIRST DOWNS 339 331 391 335 29 Rushing 93 90 113 95 90 Passing 215 204 247 213 18 Penalty 31 37 31 27 11 OPP YARDS GAINED 5,978 5,607 6,372 5,752 5,33 Avg per Game 351.6 329.8 398.3 359.5 333 Avg per Game 76.9 84.6 120.8 104.5 142 Avg per Game 76.9 84.6 120.8 104.5 142 Yards per Rush 3.4 3.9 4.5 4.0 4.2 Yards per Game 274.8 245.2 277.4 255.0 216 Passes Att. 671 628 630 598 53 26 Completed 439 395 423 386 33 Yads <t< td=""><td>-1 -4</td><td>IOVER DIFF.</td><td>0</td><td>-4</td><td>-14 -1</td><td>0 0</td><td>-4</td><td>+1</td><td>-4</td><td>-4</td><td>+14</td><td>0</td><td>+2</td><td>-6</td><td>-1</td><td>+13</td><td>+4</td><td>-4</td><td>0</td><td>+19</td></t<>	-1 -4	IOVER DIFF.	0	-4	-14 -1	0 0	-4	+1	-4	-4	+14	0	+2	-6	-1	+13	+4	-4	0	+19
DEFENSE 2022 2021 2031 2019 2016 2015 2014 2011 2011 2010 2007 2005 2005 2003 2002 2001 2000 1999 POINTS ALLOWED 339 331 331 330 356 378 423 381 311 337 332 324 337 337 333 330 356 324 317 337 320 324 237 241 240 241 101 107 898 81 80 121 89 979 75 79 62 813 Passing 215 37.7 37.7 75	POINTS ALLOWED 359 354 439 331 30 OPP FIRST DOWNS 339 331 391 335 29 Rushing 93 90 113 95 90 Passing 215 204 247 213 16 Penalty 31 37 31 27 11 OPP YARDS GAINED 5,978 5,607 6,372 5,752 5,33 Avg per Game 351.6 329.8 398.3 359.5 333 Avg per Game 76.9 84.6 120.8 104.5 142 Avg per Game 76.9 84.6 120.8 104.5 142 Yards per Rush 3.4 3.9 4.5 4.0 4.2 Yards per Game 274.8 245.2 277.4 255.0 216 Passes Att. 671 628 630 598 53 26 Completed 439 395 423 386 33 34					1	999–2022	TITANS	- DEFI	INSE											
OPP FIRST DOWNS 339 331 391 335 298 323 324 317 357 329 358 324 356 323 276 288 329 294 318 275 297 300 215 300 Passing 215 204 247 218 12 211 119 100 187 214 210 181 180 189 167 192 134 193 Penalty 31 37 31 27 182 24 27 24 27 30 26 35 24 29 23 27 25 30 499 55 334 344 344 374 357 303 714 403 499 739 749 356 364 374 357 303 344 324 373 374 374 345 345 344 344 344 344 347 367 360	OPP FIRST DOWNS 339 331 391 335 29 Rushing 93 90 113 95 94 Passing 215 204 247 213 18 Penalty 31 37 31 27 11 OPP YARDS GAINED 5,978 5,607 6,372 5,752 5,33 Avg per Game 351.6 329.8 398.3 359.5 333 OPP RUSHING(net) 1,307 1,438 1,933 1,672 1,8 Avg per Game 76.9 84.6 120.8 104.5 14 Rushes 390 368 427 415 42 Yards per Rush 3.4 3.9 4.5 4.0 4. OPP PASSING(net) 4,671 4,169 4,439 4,080 3,4 Avg per Game 274.8 245.2 277.4 255.0 216 Passes Att. 671 628 630 598 53 54.5 343	2018 2017	INSE	2016	2017 2						2009	2008	2007	2006	2005	2004	2003	2002	2001	2000	1999
Rushing 93 90 113 95 98 68 70 101 119 108 122 111 107 89 81 80 121 89 99 79 75 79 62 81 Penally 31 37 31 27 18 231 27 42 70 5.02 5.07 5.03 5.03 5.03 5.03 5.03 5.03 5.03 5.02 5.07 5.05 5.06 5.02 20.05	Rushing 93 90 113 95 99 Passing 215 204 247 213 18 Penalty 31 37 31 27 18 PP PARDS GAINED 5,978 5,607 6,372 5,752 5,33 OPP RUSHING(net) 1,307 1,438 1,933 1,672 1,8 Avg per Game 76.9 84.6 120.8 104.5 116 Rushes 390 368 427 415 42 Yards per Rush 3.4 3.9 4.55 4.0 4.4 OPP PASSING(net) 4,671 4,169 4,439 4,080 3,4 Avg per Game 274.8 245.2 277.4 255.0 216 Passes Att. 671 <	303 356	TS ALLOWED	378	356 3	423 43	8 381	471	317	339	402	234	297	400	421	439	324	324	388	191	324
Passing 215 204 247 213 182 211 191 210 187 214 210 166 165 181 180 180 167 192 133 333 333 132 133 133 143 139 143 179 122 133 157 136 248 468 143 189 187 193 193 184 183 183 189 167 192 13 183 183 180<	Passing 215 204 247 213 18 Penalty 31 37 31 27 13 OPP YARDS GAINED 5,978 5,607 6,372 5,752 5,33 Avg per Game 351.6 329.8 398.3 359.5 333 OPP RUSHING(net) 1,307 1,488 1,933 1,672 1,8 Avg per Game 76.9 84.6 120.8 104.5 116 Rushes 390 368 427 415 42 Yards per Rush 3.4 3.9 4.5 4.0 4. OPP PASSING(net) 4,671 4,169 4,439 4,080 3.4 Avg per Game 274.8 245.2 277.4 255.0 216 Passes Att. 671 628 630 588 53 Completed 439 395 423 386 33 Yards Lost 264 316 154 276 24 INTERCEPTE		FIRST DOWNS																		
Penaly 31 37 31 27 18 24 27 26 35 24 29 23 27 25 30 29 25 29 19 26 OPP XARDS GAINED 5978 5607 6,372 5,755 5,334 5,248 5,720 5,757 5,101 5,724 401 4,964 5,75 3,14 5,248 Avg per Game 3616 329.8 369.5 33.4 32.83 37.5 34.22 37.0 37.9 2,152 1,717 1,802 1,411 1,707 2,185 1,735 2,035 2,051 1,711 1,002 1,416 1,844 1,914 1,310 31.7 31.2 1,712 1,722 1,821 1,711 1,502 1,471 1,802 1,471 1,802 1,471 1,802 1,471 1,203 1,414 1,303 1,503 1,517 1,619 3,9 2,414 1,418 1,980 3,718 3,12 3,14 1,42	Penalty 31 37 31 27 11 OPP YARDS GAINED 5,978 5,607 6,372 5,752 5,3 Avg per Game 351.6 329.8 398.3 359.5 333 OPP RUSHING(net) 1,307 1,438 1,933 1,672 1,8 Avg per Game 76.9 84.6 120.8 104.5 116 Rushes 390 368 427 415 42 Yards per Rush 3.4 3.9 4.5 4.0 4. OPP PASSING(net) 4,671 4,169 4,439 4,080 3,4 Avg per Game 274.8 245.2 277.4 255.0 216 Passes Att. 671 628 630 598 53 33 Completed 439 395 423 386 33 34 34 34 34 34 34 34 34 34 34 34 34 34 34 34 34		•																		
OPP YARDS GAINED 5,978 5,607 6,372 5,752 5,752 5,475 5,668 5,407 5,999 5,683 5,883 5,850 4,695 5,110 5,724 4,901 4,964 5,515 3,14 2,243 320.0 37.7 365.6 293.6 210.6 300.7 319.4 357.7 319.4 357.8 30.6 310.7 319.4 37.7 319.4 37.7 2135 300.7 319.4 310.7 319.4 37.7 2135 10.5 11.10	OPP YARDS GAINED 5,978 5,607 6,372 5,752 5,3 Avg per Game 351.6 329.8 398.3 359.5 333 OPP RUSHING(net) 1,307 1,438 1,933 1,672 1,8 Avg per Game 76.9 84.6 120.8 104.5 116 Rushes 390 368 427 415 42 Yards per Rush 3.4 3.9 4.5 4.0 4.0 OPP PASSING(net) 4,671 4,169 4,439 4,080 3,4 Avg per Game 274.8 245.2 277.4 255.0 216 Passes Att. 671 628 630 598 53 Completed 439 395 423 386 33 Yards Lost 264 316 154 276 24 INTERCEPTED BY 14 16 15 14 12 Yards Returned 149 128 189 158 12		0																		
Arg per Game 351.6 329.8 359.5 333.4 328.0 357.5 342.2 37.0 37.9 37.9 35.1 367.7 365.6 291.6 369.7 319.4 357.8 310.3 344.7 238.4 327.8 Arg per Game 76.9 84.6 120.8 104.7 1,777 2,195 1,775 2,122 127.2 128.3 115.7 106.9 93.9 92.4 144.6 118.4 118.4 138.4 127.4 137.9 127.2 128.3 115.7 106.9 93.9 92.4 14.6 18.4 118.4 118.4 118.4 138.4 38.7 38.7 38.7 Wards per Rush 3.4 3.9 4.3 3.6 4.0 3.9 4.3 4.0 4.2 4.5 3.9 4.3 3.7 4.0 4.02 4.03 3.60 3.60 3.60 3.60 3.60 3.60 3.60 3.60 3.60 3.60 3.60 3.60 3.60	Avg per Game 351.6 329.8 398.3 359.5 333 OPP RUSHING(net) 1,307 1,438 1,933 1,672 1,8 Avg per Game 76.9 84.6 120.8 104.5 116 Rushes 390 368 427 415 42 Yards per Rush 3.4 3.9 4.5 4.0 4. OPP PASSING(net) 4,671 4,169 4,439 4,080 3,4 Avg per Game 274.8 245.2 277.4 255.0 216 Passes Att. 671 628 630 598 53 Completed 439 395 423 386 33 Pact Completed 65.4 62.9 67.1 64.5 63 Sacked 39 43 19 43 33 Yards Lost 264 316 154 276 24 INTERCEPTED BY 14 16 15 14 16 <td< td=""><td>-</td><td>,</td><td></td><td></td><td></td><td></td><td>-</td><td></td><td></td><td></td><td></td><td>-</td><td></td><td></td><td></td><td>-</td><td></td><td>-</td><td>-</td><td></td></td<>	-	,					-					-				-		-	-	
OPP RUSHING(net) 1,307 1,438 1,933 1,672 1,863 1,420 1,413 1,797 2,195 1,795 2,035 2,035 1,851 1,711 1,502 1,478 2,133 1,894 1,917 1,295 1,424 1,431 1,390 1,550 Aug per Game 76.9 84.6 12.0.8 104.5 116.4 88.8 88.3 112.3 137.2 112.2 127.2 128.3 115.7 106.9 9.9.9 92.4 144.6 118.4 119.8 80.0 89.0	OPP RUSHING(net) 1,307 1,438 1,933 1,672 1,8 Avg per Game 76.9 84.6 120.8 104.5 116 Rushes 390 368 427 415 42 Yards per Rush 3.4 3.9 4.5 4.0 4. OPP PASSING(net) 4,671 4,169 4,439 4,080 3,4 Avg per Game 274.8 245.2 277.4 255.0 216 Passes Att. 671 628 630 598 53 Completed 439 395 423 386 33 Pet Completed 65.4 62.9 67.1 64.5 53 Completed 39 43 19 43 33 Yards Lost 264 316 154 276 24 INTERCEPTED BY 14 16 15 14 17 Yards Returned for TD 1 2 0 1 22 OPP P			,				,	,	· '		,	,	1 '	· ·	,		1 '	5,515 344 7		,
Avg per Game 76.9 84.6 102.8 104.5 116.4 88.8 88.3 112.3 137.2 112.2 122.1 128.3 115.7 106.9 93.9 92.4 144.6 118.4 119.8 80.9 89.0 80.0 89.0 80.0	Avg per Game 76.9 84.6 120.8 104.5 146 Rushes 390 368 427 415 42 Yards per Rush 3.4 3.9 4.5 4.0 4. OPP PASSING(net) 4,671 4,169 4,439 4,080 3,4 Avg per Game 274.8 245.2 277.4 255.0 216 Passes Att. 671 628 630 598 53 Completed 439 395 423 386 33 Pot Completed 65.4 62.9 67.1 64.5 63 Sacked 39 43 19 43 33 144 15 Yards Lost 264 316 154 276 24 INTERCEPTED BY 14 16 15 14 12 Yards Returned 149 128 189 158 12 Returned for TD 1 2 0 37 37 24																		1 431		
Rushes 390 368 427 415 429 398 356 462 515 446 483 461 474 402 403 369 506 449 421 342 372 405 387 Yards per Rush 3.4 3.9 4.5 4.0 4.3 3.612 3.62 4.03 3.69 3.61 4.6 4.2 4.6 3.8 3.8 3.5 3.6 4.00 OPP PASSING(net) 4.671 4.169 4.33 3.612 3.612 3.612 3.622 4.03 3.612	Rushes 390 368 427 415 427 Yards per Rush 3.4 3.9 4.5 4.0 4. OPP PASSING(net) 4,671 4,169 4,439 4,080 3,4 Avg per Game 274.8 245.2 277.4 255.0 216 Passes Att. 671 628 630 598 53 Completed 439 395 423 386 33 Pct Completed 65.4 62.9 67.1 64.5 63 Sacked 39 43 19 43 33 Yards Lost 264 316 154 276 24 INTERCEPTED BY 14 16 15 14 17 Yards Returned 149 128 189 158 12 Returned for TD 1 2 0 1 2 OPP NUT RETURNS 59 22 20 30 3 Avg return 20.3 </td <td></td>																				
Yards per Rush 3.4 3.9 4.5 4.0 4.3 3.0 4.0 4.2 4.5 3.9 4.3 3.7 4.0 4.6 4.2 4.6 3.8 3.8 3.5 3.6 4.0 OPP PASSING(net) 4.671 4.16 4.43 4.08 4.30 3.678 3.678 3.678 3.628 4.032 4.13 3.167 3.167 3.628 4.032 4.13 3.167 3.167 3.628 4.032 4.13 3.167 3.167 3.628 4.032 4.13 3.167 3.167 3.167 3.62 4.03 4.0 3.167 3.678 3.62 4.03 4.03 4.03 4.03 4.03 4.03 4.03 4.03 4.03 4.03 4.03 4.03 4.04 4.04 4.04 3.04 3.04 3.04 3.04 3.04 3.04 3.04 3.04 3.04 3.04 3.04 3.04 3.04 3.04 3.04 3.04 3.04 3	Yards per Rush 3.4 3.9 4.5 4.0 4. OPP PASSING(net) 4,671 4,169 4,439 4,080 3,4 Avg per Game 274.8 245.2 277.4 255.0 216 Passes Att. 671 628 630 598 53 Completed 439 395 423 386 33 Pct Completed 65.4 62.9 67.1 64.5 63 Sacked 39 43 19 43 33 194 43 33 Yards Lost 264 316 154 276 24 INTERCEPTED BY 14 16 15 14 11 Yards Returned 149 128 189 158 12 Returned for TD 1 2 0 1 2 OPP PUNT RETURNS 59 22 20 30 33 Avg return 10.8 10.1 8.6 9.0 9.0 </td <td></td>																				
Avg per Game 274.8 245.2 277.4 25.0 216.9 239.3 269.2 229.9 235.8 225.8 247.8 226.8 250.0 255.7 199.8 199.2 225.1 201.0 237.9 225.4 213.2 253.3 151.5 230.9 Passes Att. 671 628 630 598 533 605 635 502 545 545 564 591 625 604 575 569 530 470 524 546 562 559 466 557 Completed 439 395 423 386 37 369 388 319 347 344 374 369 410 404 342 349 335 266 333 332 339 328 242 312 Yards Lost 264 316 154 276 248 272 278 271 222 227 241 180 272 24 262 241 148 246 220 213 175 337 305	Avg per Game 274.8 245.2 277.4 255.0 216 Passes Att. 671 628 630 598 53 Completed 439 395 423 386 33 Pct Completed 65.4 62.9 67.1 64.5 63 Sacked 39 43 19 43 33 Yards Lost 264 316 154 276 24 INTERCEPTED BY 14 16 15 14 12 Yards Returned 149 128 189 158 12 Returned for TD 1 2 0 1 2 OPP PUNT RETURNS 59 22 20 30 3 Avg return 10.8 10.1 8.6 9.0 9 OPP KICKOFF RET 32 40 37 37 27 Avg return 20.3 20.3 22.2 23.77 27 OPP TOUCHDOWNS 41																				
Passes Att. 671 628 630 598 533 605 635 502 545 545 564 591 625 604 575 569 530 470 524 546 562 559 466 557 Completed 439 395 423 386 337 369 388 319 347 344 374 369 410 404 342 349 335 296 333 332 339 328 242 312 Pct Completed 65.4 62.9 67.1 64.5 63.2 61.0 61.1 63.5 63.7 63.1 66.3 62.4 65.6 66.9 59.5 61.3 63.2 63.0 63.5 60.8 60.3 58.7 51.9 56.0 Sacked 39 43 40 39 39 36 39 28 40 32 44 40 26 41 32 38 40 32 55 54 Yards Los 264 189 158 12	Passes Att. 671 628 630 598 533 Completed 439 395 423 386 33 Pct Completed 65.4 62.9 67.1 64.5 63 Sacked 39 43 19 43 33 Yards Lost 264 316 154 276 24 INTERCEPTED BY 14 16 15 14 17 Yards Returned 149 128 189 158 12 Returned for TD 1 2 0 1 2 OPP PUNT RETURNS 59 22 20 30 33 Avg return 10.8 10.1 8.6 9.0 9.0 OPP KICKOFF RET 32 40 37 37 22 Avg return 20.3 20.3 22.2 23.7 27 OPP TOUCHDOWNS 41 38 55 39 33 Rushing 9 14 <td>,471 3,828</td> <td>PASSING(net)</td> <td>4,307</td> <td>3,828 4</td> <td>,678 3,7</td> <td>73 3,612</td> <td>3,964</td> <td>3,629</td> <td>4,032</td> <td>4,139</td> <td>3,196</td> <td>3,187</td> <td>3,602</td> <td>3,216</td> <td>3,807</td> <td>3,606</td> <td>3,540</td> <td>4,084</td> <td>2,424</td> <td>3,695</td>	,471 3,828	PASSING(net)	4,307	3,828 4	,678 3,7	73 3,612	3,964	3,629	4,032	4,139	3,196	3,187	3,602	3,216	3,807	3,606	3,540	4,084	2,424	3,695
Completed 439 395 423 386 337 369 388 319 347 344 374 369 410 404 342 349 335 296 333 332 339 328 242 312 Pct Completed 65.4 62.9 67.1 64.5 63.2 61.0 61.1 63.5 63.7 63.1 66.3 62.4 65.6 66.9 59.5 61.3 63.2 63.0 63.5 60.8 60.3 58.7 51.9 56.0 Sacked 39 43 40 39 39 36 39 28 40 32 44 40 26 41 32 38 40 32 55 54 Yards Lost 264 316 154 276 248 272 278 271 222 227 241 180 272 224 262 241 148 24 18 13 17 16 Yards Returned 149 128 188 164 122 113	Completed 439 395 423 386 33 Pct Completed 65.4 62.9 67.1 64.5 63 Sacked 39 43 19 43 33 Yards Lost 264 316 154 276 24 INTERCEPTED BY 14 16 15 14 17 Yards Returned 149 128 189 158 12 Returned for TD 1 2 0 1 2 OPP PUNT RETURNS 59 22 20 30 33 Avg return 10.8 10.1 8.6 9.0 9.0 OPP KICKOFF RET 32 40 37 37 22 Avg return 20.3 20.3 22.2 23.7 27 OPP FOUCHDOWNS 41 38 55 39 33 Rushing 9 14 18 14 59 Passing 29 24																				
Pct Completed 65.4 62.9 67.1 64.5 63.2 61.0 61.1 63.5 63.7 63.1 66.3 62.4 65.6 66.9 59.5 61.3 63.2 63.0 63.3 58.7 51.9 56.0 Sacked 39 43 19 43 39 43 40 39 39 36 39 28 40 32 44 40 26 41 32 38 40 32 55 54 Yards Lost 264 316 154 276 248 272 278 271 222 227 241 180 272 224 262 241 148 246 20 223 213 175 337 305 INTERCEPTED BY 14 16 15 14 11 12 13 358 179 198 433 351 358 282 129 285 317 18 13 17 16 Yards Returned for TD 1 2 0 1 1	Pct Completed 65.4 62.9 67.1 64.5 63.3 Sacked 39 43 19 43 33 Yards Lost 264 316 154 276 24 INTERCEPTED BY 14 16 15 14 17 Yards Returned 149 128 189 158 12 Returned for TD 1 2 0 1 2 OPP PUNT RETURNS 59 22 20 30 33 Avg return 10.8 10.1 8.6 9.0 9 OPP KICKOFF RET 32 40 37 37 37 Avg return 20.3 20.3 22.2 23.7 27 OPP KICKOFF RET 32 40 37 37 32 Avg return 20.3 20.3 22.2 23.7 27 OPP KUCHDOWNS 41 38 55 39 33 Rushing 9 14<																				
Sacked 39 43 19 43 39 43 40 39 39 36 39 28 40 32 44 40 26 41 32 38 40 32 55 54 Yards Lost 264 316 154 276 248 272 278 271 222 227 241 180 272 224 262 241 148 246 220 223 213 175 337 305 INTERCEPTED BY 14 16 15 14 11 12 12 11 12 13 36 179 198 433 351 358 282 120 12 14 12 13 358 179 198 433 351 358 282 120 283 31 17 18 21 18 13 17 16 Yards Returned for TD 1 2 0 1 1 1 4 1 1 4 3 2 2 1 <td< td=""><td>Sacked 39 43 19 43 33 Yards Lost 264 316 154 276 24 INTERCEPTED BY 14 16 15 14 17 Yards Returned 149 128 189 158 12 Returned for TD 1 2 0 1 2 OPP PUNT RETURNS 59 22 20 30 3 Avg return 10.8 10.1 8.6 9.0 9. OPP KICKOFF RET 32 40 37 37 22 Avg return 20.3 20.3 22.2 23.7 27 OPP TOUCHDOWNS 41 38 55 39 33 Rushing 9 14 18 14 59 Passing 29 24 36 25 24</td><td></td><td></td><td></td><td></td><td></td><td></td><td></td><td></td><td></td><td></td><td></td><td></td><td></td><td></td><td></td><td></td><td></td><td></td><td></td><td></td></td<>	Sacked 39 43 19 43 33 Yards Lost 264 316 154 276 24 INTERCEPTED BY 14 16 15 14 17 Yards Returned 149 128 189 158 12 Returned for TD 1 2 0 1 2 OPP PUNT RETURNS 59 22 20 30 3 Avg return 10.8 10.1 8.6 9.0 9. OPP KICKOFF RET 32 40 37 37 22 Avg return 20.3 20.3 22.2 23.7 27 OPP TOUCHDOWNS 41 38 55 39 33 Rushing 9 14 18 14 59 Passing 29 24 36 25 24																				
Yards Lost 264 316 154 276 248 272 278 271 222 227 241 180 272 224 262 241 148 246 220 223 213 175 337 305 INTERCEPTED BY 14 16 15 14 11 12 12 11 12 13 358 179 198 433 351 358 282 129 285 312 198 78 285 257 Returned for TD 1 2 0 1 1 1 4 1 1 4 3 2 2 2 1 3 3 0 4 1 OPP PUNT RETURNS 59 22 30 33 41 36 47 43 35 39 36 35 29 32 31 33 32 31 30 28 44 45 6.3 3	Yards Lost 264 316 154 276 24 INTERCEPTED BY 14 16 15 14 17 Yards Returned 149 128 189 158 122 Returned for TD 1 2 0 1 22 OPP PUNT RETURNS 59 22 20 30 33 Avg return 10.8 10.1 8.6 9.0 9. OPP KICKOFF RET 32 40 37 37 22 Avg return 20.3 20.3 22.2 23.7 27 OPP TOUCHDOWNS 41 38 55 39 33 Rushing 9 14 18 14 9 Passing 29 24 36 25 2		•																		
INTERCEPTED BY 14 16 15 14 11 12 12 11 12 13 19 11 17 20 20 22 17 9 18 21 18 13 17 16 Yards Returned 149 128 189 158 120 154 68 164 122 113 358 179 198 433 351 358 282 129 285 312 198 78 285 257 Returned for TD 1 2 0 1 1 14 1 1 4 3 2 2 2 1 3 3 0 4 1 OPP PUNT RETURNS 59 22 20 30 33 41 36 47 43 35 39 36 35 29 32 31 33 30 28 36 28 44 4.5 6.3 9.2 13.5 7.7 7.4 OPP NUT RETURNS 59 22 20 7.0	INTERCEPTED BY 14 16 15 14 17 Yards Returned 149 128 189 158 122 Returned for TD 1 2 0 1 2 OPP PUNT RETURNS 59 22 20 30 3 Avg return 10.8 10.1 8.6 9.0 9 OPP KICKOFF RET 32 40 37 37 22 Avg return 20.3 20.3 22.2 23.7 27 OPP TOUCHDOWNS 41 38 55 39 33 Rushing 9 14 18 14 9 Passing 29 24 36 25 2																				
Yards Returned 149 128 189 158 120 154 68 164 122 113 358 179 198 433 351 358 282 129 285 312 198 78 285 257 Returned for TD 1 2 0 1 2 0 0 1 1 4 1 1 4 3 2 2 2 1 3 3 0 4 1 OPP PUNT RETURNS 59 22 20 30 33 41 36 47 43 35 39 36 35 29 32 31 33 32 31 30 28 36 28 41 OPP PUNT RETURNS 59 22 20 30 34 41 36 47 43 35 39 36 35 29 32 31 43 44 45 43 35 79 92 31 43 32 41 43 35 77 76 <t< td=""><td>Yards Returned 149 128 189 158 122 Returned for TD 1 2 0 1 2 OPP PUNT RETURNS 59 22 20 30 33 Avg return 10.8 10.1 8.6 9.0 9. OPP KICKOFF RET 32 40 37 37 24 Avg return 20.3 20.3 22.2 23.7 27 OPP TOUCHDOWNS 41 38 55 39 33 Rushing 9 14 18 14 9 Passing 29 24 36 25 2</td><td></td><td></td><td></td><td></td><td></td><td></td><td></td><td></td><td></td><td></td><td></td><td></td><td></td><td></td><td></td><td></td><td></td><td></td><td></td><td></td></t<>	Yards Returned 149 128 189 158 122 Returned for TD 1 2 0 1 2 OPP PUNT RETURNS 59 22 20 30 33 Avg return 10.8 10.1 8.6 9.0 9. OPP KICKOFF RET 32 40 37 37 24 Avg return 20.3 20.3 22.2 23.7 27 OPP TOUCHDOWNS 41 38 55 39 33 Rushing 9 14 18 14 9 Passing 29 24 36 25 2																				
Returned for TD 1 2 0 1 2 0 0 1 1 1 4 1 1 4 3 2 2 2 1 3 3 0 4 1 OPP PUNT RETURNS 59 22 20 30 33 41 36 47 43 35 39 36 35 29 32 31 33 32 31 30 28 36 28 45 Avg return 10.8 10.1 8.6 9.0 9.0 7.0 9.6 12.9 8.1 6.0 10.4 6.1 7.2 9.1 8.8 8.4 4.5 6.3 9.2 13.9 7.3 5.7 7.4 OPP KICKOFF RET 32 40 37 37 25 32 21 22 31 45 33 30 56 71 61 58 58 57 69 81 74 57 76 76 76 Avg return 20.3 20.3 22.2 2	Returned for TD 1 2 0 1 2 OPP PUNT RETURNS 59 22 20 30 33 Avg return 10.8 10.1 8.6 9.0 9. OPP KICKOFF RET 32 40 37 37 24 Avg return 20.3 20.3 22.2 23.7 27 OPP TOUCHDOWNS 41 38 55 39 33 Rushing 9 14 18 14 9 Passing 29 24 36 25 2																				
OPP PUNT RETURNS 59 22 20 30 33 41 36 47 43 35 39 36 35 29 32 31 33 32 31 30 28 36 28 45 Avg return 10.8 10.1 8.6 9.0 9.0 7.0 9.6 12.9 8.1 6.0 10.4 6.1 7.2 9.1 8.8 8.4 4.5 6.3 9.2 13.9 7.3 5.7 7.4 OPP KICKOFF RET 32 40 37 37 25 32 21 22 31 45 33 30 56 71 61 58 58 57 69 81 74 57 76 76 Avg return 20.3 20.3 22.2 23.7 27.8 23.4 22.0 27.2 27.6 24.4 26.1 22.7 24.8 24.1 25.0 24.2 21.8 20.1 <td< td=""><td>OPP PUNT RETURNS 59 22 20 30 3 Avg return 10.8 10.1 8.6 9.0 9. OPP KICKOFF RET 32 40 37 37 22 Avg return 20.3 20.3 22.2 23.7 27 OPP TOUCHDOWNS 41 38 55 39 33 Rushing 9 14 18 14 9 Passing 29 24 36 25 2</td><td></td><td></td><td></td><td></td><td></td><td></td><td></td><td></td><td></td><td></td><td></td><td></td><td></td><td></td><td></td><td></td><td></td><td></td><td></td><td></td></td<>	OPP PUNT RETURNS 59 22 20 30 3 Avg return 10.8 10.1 8.6 9.0 9. OPP KICKOFF RET 32 40 37 37 22 Avg return 20.3 20.3 22.2 23.7 27 OPP TOUCHDOWNS 41 38 55 39 33 Rushing 9 14 18 14 9 Passing 29 24 36 25 2																				
OPP KICKOFF RET 32 40 37 37 25 32 21 22 31 45 33 30 56 71 61 58 57 69 81 74 57 76 76 Avg return 20.3 20.3 22.2 23.7 27.8 23.4 22.0 27.2 27.6 24.4 26.1 22.7 24.8 24.1 25.0 24.2 21.8 22.6 20.1 18.8 20.0 24.9 20.9 21.0 OPP TOUCHDOWNS 41 38 55 39 32 36 43 51 48 40 55 34 32 48 25 35 46 51 52 35 40 46 20.9 21.0 OPP TOUCHDOWNS 41 18 14 9 5 10 11 17 21 16 10 7 16 12 11 20 12 18 10	OPP KICKOFF RET 32 40 37 37 22 Avg return 20.3 20.3 22.2 23.7 27 OPP TOUCHDOWNS 41 38 55 39 33 Rushing 9 14 18 14 59 Passing 29 24 36 25 2																				
Avg return 20.3 20.4 22.2 23.7 27.8 23.4 22.0 27.6 24.4 26.1 22.7 24.8 24.1 25.0 24.2 21.8 22.6 20.1 18.8 20.0 24.9 20.9 21.0 OPP TOUCHDOWNS 41 38 55 39 32 36 43 51 48 40 55 34 32 48 25 35 46 51 52 35 40 46 20.9 21.0 Rushing 9 14 18 14 9 5 10 11 17 21 16 10 7 16 12 11 20 12 18 10 7 17 7 8 Passing 29 24 36 25 21 21 21 21 23 31 12 21 24 33 29 20 27 27 10 26 <	Avg return 20.3 20.3 22.2 23.7 27 OPP TOUCHDOWNS 41 38 55 39 33 Rushing 9 14 18 14 59 Passing 29 24 36 25 2					12.9 8.	1 6.0	10.4	6.1	6.1	7.2	9.1	8.8	8.4		6.3	9.2	13.9	7.3	5.7	7.4
OPP TOUCHDOWNS 41 38 55 39 32 36 43 51 48 40 55 34 32 48 25 35 46 51 52 35 40 46 20 39 Rushing 9 14 18 14 9 5 10 11 17 21 16 10 7 16 12 11 20 12 18 10 7 17 7 8 Passing 29 24 36 25 21 27 25 34 28 15 31 21 23 31 12 21 24 33 29 20 27 27 10 26	OPP TOUCHDOWNS 41 38 55 39 33 Rushing 9 14 18 14 9 Passing 29 24 36 25 2		KICKOFF RET	21	32	22 3	1 45	33	30	56	71	61	58	58	57	69	81	74	57	76	76
Rushing 9 14 18 14 9 5 10 11 17 21 16 10 7 16 12 11 20 12 18 10 7 17 7 8 Passing 29 24 36 25 21 27 25 34 28 15 31 21 23 31 12 21 24 33 29 20 27 27 10 26	Rushing 9 14 18 14 9 Passing 29 24 36 25 2	25 32	-																		
Passing 29 24 36 25 21 27 25 34 28 15 31 21 23 31 12 21 24 33 29 20 27 27 10 26	Passing 29 24 36 25 2	27.8 23.4		43																	
•	-	27.8 23.4 32 36			5																
returns 3 0 0 0 2 4 0 0 3 4 0 3 2 1 1 3 2 6 5 5 6 2 3 5	retuttis 3 U 1 U 2	27.8 23.4 32 36 9 5	•	10						23	31	12	21	24	33	29	20	27	27		
		27.8 23.4 32 36 9 5 21 27	ssing	10 25	27											F	E		0	0	

Page	103
------	-----

GAME PREVIEW

TEAM NOTES

PLAYER NOTES

MEDIA

-L	Score 15-16 27-24 3-27 27-3 16-23 16-24 28-23 16-20 6-20 14-34 17-10 28-31 28-27	от от	Oppone at New L.A. Ch at Cleve Cincinn at India Baltimo Atlanta at Pittst at Tamp at Jacks Carolina Indiana	Orleans argers eland ati napolis re ourgh oa Bay		70, 67, 67, 68, 65, 61, 68,	endance 024 438 919 951 287 011	Rushing Henry Spears Tannehill Moore Levis Willis Burks	No. 214 73 12 2 21	Yds 875 358 40 39	Avg 4.1 4.9 3.3 19.5	Long 63 23 13 38	TD 10 1 1 0		
,	15-16 27-24 3-27 27-3 16-23 16-24 28-23 16-20 6-20 14-34 17-10 28-31	от	at New L.A. Ch. at Cleve Cincinn at India Baltimo Atlanta at Pittsk at Tamp at Jacks Carolina	Orleans argers eland ati napolis re ourgh oa Bay		70, 67, 67, 68, 65, 61, 68,	024 438 919 951 287 011	Spears Tannehill Moore Levis Willis	73 12 2 21	358 40 39	4.9 3.3	23 13	1 1		
, ,	27-24 3-27 27-3 16-23 16-24 28-23 16-20 6-20 14-34 17-10 28-31		L.A. Ch at Cleve Cincinn at India Baltimo Atlanta at Pittst at Tamp at Jacks Carolina	argers eland ati napolis re ourgh oa Bay		67, 67, 68, 65, 61, 68,	438 919 951 287 011	Tannehill Moore Levis Willis	12 2 21	40 39	3.3	13	1		
, ,	3-27 27-3 16-23 16-24 28-23 16-20 6-20 14-34 17-10 28-31		at Cleve Cincinn at India Baltimo Atlanta at Pittsk at Tamp at Jacks Carolina	eland ati napolis re ourgh oa Bay		67, 68, 65, 61, 68,	919 951 287 011	Moore Levis Willis	2 21	39					
,	27-3 16-23 16-24 28-23 16-20 6-20 14-34 17-10 28-31	от	Cincinn at India Baltimo Atlanta at Pittsk at Tamp at Jacks Carolina	ati napolis re ourgh oa Bay		68, 65, 61, 68,	951 287 011	Levis Willis	21		19.5	38	0		
,	16-23 16-24 28-23 16-20 6-20 14-34 17-10 28-31	ОТ	at India Baltimo Atlanta at Pittsk at Tamp at Jacks Carolina	napolis re ourgh oa Bay		65, 61, 68,	287 011	Willis		~~			0		
,	16-23 16-24 28-23 16-20 6-20 14-34 17-10 28-31	от	at India Baltimo Atlanta at Pittsk at Tamp at Jacks Carolina	napolis re ourgh oa Bay		65, 61, 68,	287 011	Willis		32	1.5	11	0		
,	16-24 28-23 16-20 6-20 14-34 17-10 28-31	от	Baltimo Atlanta at Pittst at Tamp at Jacks Carolina	re burgh ba Bay		61, 68,	011		5	21	4.2	11	0		
,	28-23 16-20 6-20 14-34 17-10 28-31	от	Atlanta at Pittst at Tamp at Jacks Carolina	ourgh ba Bay		68,		BUIKS							
,	16-20 6-20 14-34 17-10 28-31	ОТ	at Pittst at Tamp at Jacks Carolina	a Bay					3	19	6.3	9	0		
,	6-20 14-34 17-10 28-31	от	at Tamp at Jacks Carolina	a Bay				Hopkins	2	9	4.5	5	0		
,	14-34 17-10 28-31	от	at Jacks Carolina			65,	969	Okonkwo	2	6	3.0	4	0		
,	14-34 17-10 28-31	ОТ	at Jacks Carolina			62.	725	Hooker	1	2	2.0	2	0		
,	17-10 28-31	ОТ	Carolina	Jonvino			175	Stonehouse	1	-11	-11.0	-11	0		
,	28-31	ОТ							336	1390	4.1	63	12		
		OT	Indiana				493	Team							
	28-27			•			262	Opponents	377	1432	3.8	56t	10		
owns			at Miam	ni		66,	068								
owns			Houstor	n				Receiving	No.	Yds	Avg	Long	TD		
owns			Seattle					Hopkins	57	898	15.8	61t	6		
owns			at Hous	ton				Okonkwo	40	359	9.0	39	0		
owns															
wns			Jacksor	IVIIIe				Spears	39	281	7.2	48	0		
wns		Те	nn.	0	<u>. aa</u>			Westbrook-Ikhine	27	337	12.5	33t	3		
		23		25				Henry	23	202	8.8	46	0		
			•					Moore	14	314	22.4	49	0		
		76	•	83				Philips	13	166	12.8	29	0		
		12	3	13											
		32		30)			Burks	9	123	13.7	70	0		
: Mad	e/Att	53	162	67	7/178			Whyle	9	94	10.4	24	1		
Pct.		32			7.6			Wesco	1	21	21.0	21	0		
: Made	->/ ∆ ++	7/1			.0 /17			J. Simmons	1	2	2.0	2t	1		
	5/All							Team	233	2797	12.0	70	11		
Pct.		53			1.7				235	3232	11.3	55	14		
Avg.		29	:13	30):47			Opponents	200	3232	11.3	55	14		
ds		39	08	44	10										
Game		30			39.2			Interceptions	No.	Yds	Avg	Long	TD		
s		76		83				McCreary	1	18	18.0	18	0		
								Hooker	1	10	10.0	10	0		
Play		5.1		5.3											
shing		13	90	14	32			Murphy-Bunting	1	10	10.0	10	0		
Game		10	6.9	11	0.2			Team	3	38	12.7	18	0		
hes		33		37				Opponents	9	72	8.0	28	1		
ssing		25			, 78										
-								Punting	No.	Yds	Avq	Net	тв	In	Lq
Game		19			29.1			Stonehouse	53	2812	53.1	43.9	10	28	74
ards L	ost		279		/254										
ds		27	97	32	232			Zentner	5	244	48.8	44.8	1	2	53
letion	s	38	8/233	42	24/286			Folk	2	81	40.5	39.0	0	0	41
								Team	61	3137	51.4	43.8	11	30	74
					.0			Opponents	56	2619	46.8	41.1	2	20	62
	1														
je								Dunt Deturne	D at	FC	Vda	A	1000	TD	
ng Avg	J.	61	43.8	56	6/41.1							-			
ds		87	691	77	7/616			-							
								K. Jackson	6	3	48	8.0	14	0	
			-					Kinsev	4	1	50	12.5	21	0	
		11		14	Ļ										
		0		2				Opponents	23	12	246	10.7	70	0	
ode	01		03		от		PTS								
<i>.</i> u3								Kickoff Returns	No.	Yds	Ανα	Lona	TD		
											-	-			
	56	64	76	80	6		282								
TD	<u>Rus</u> h	Rec	Ret	K-PAT	FG	S	PTS								
					-01-1			Team	16	327	20.4	33	0		
								Opponents	24	550	22.9	36	0		
													-		
3	0	3	0			0	20	Field Cools	4 40	20.00	20.20	40.40	50		
1	0	1	0			0	6								
								Folk							
								Team	0/0	9/9	8/8	5/5	4/5		
1	0							eppensino -	0.0				0.0		
	0	0	0			0	2		450 000	000 447			01/070	F00 0 1	
0	12	11	0	21/22	26/27	0	241			•					,
0 23															3,23G)
	n Pct. eptec e g Avg ds Lost D0 10 6 3 1 1 1 1 1 0 23	g Avg. ds Q1 45 56 TD Rush 0 0 10 10 6 0 3 0 1 0 1 1 1 1 1 1 1 0 0 0 23 12 26 10	n Pct. 60. epted 9 e 61. g Avg. 61. ds 87. Lost 15. 23 12 11 0 ds Q1 Q2 45 84 56 64 TD Rush Rec 0 0 0 10 10 0 6 0 6 3 0 3 1 0 1 1 1 0 1 1 0 1 1 0 1 0 1 0 0 0 23 12 11 26 10 14	n Pct. 60.1 epted 9 e 61/51.4 g Avg. 61/43.8 ds 87/691 Lost 15/8 23 12 12 11 0 ds Q1 Q2 Q3 45 84 52 56 64 76 TD Rush Rec Ret 0 0 0 0 10 10 0 0 6 0 6 10 0 1 1 0 1 1 0 0 1 0 1	n Pct. 60.1 67 epted 9 3 e 61/51.4 56 g Avg. 61/43.8 56 dis 87/691 77 Lost 15/8 16 23 26 12 10 11 1 4 0 2 dis Q1 Q2 Q3 Q4 45 84 52 54 56 64 76 80 TD Rush Rec Ret K-PAT 0 0 0 0 0 21/22 10 10 0 0 6 0 6 0 3 0 3 0 1 0 1 0 1 1 0 1 1 1 0 0 1 1 0 1 1 0 1 0 1 1 0 0 1 1 0 1 1 1 0 0 1 1 0 1 1 0 1 0 1 1 0 1 1 0 1 0 1 1 0 1 1 0 1 0 1 1 0 1 1 1 0 0 1 1 0 1 1 1 0 0 1 1 0 1 1 1 0 0 1 1 0 1 1 0 1 0 1 0 0 0 0	n Pct. 60.1 67.5 epted 9 3 e 61/51.4 56/46.8 g Avg. 61/43.8 56/41.1 ds 87/691 77/616 Lost 15/8 16/8 23 26 12 10 11 14 0 2 ds Q1 Q2 Q3 Q4 OT 45 84 52 54 6 56 64 76 80 6 TD Rush Rec Ret K-PAT FG 0 0 0 0 0 21/22 26/27 10 10 0 0 1 0 1 0 0 1 0 1 0 1 0 1 1 0 1 1 0 0 1 0 1 1 0 1 2 1/22 26/27 26 1 1 0 21/22 26/27 26 1 1 0 21/22 26/27 26 1 1 0 1 1 0 1 1 0 21/22 26/27 26 1 1 0 1 1 0 21/22 26/27 26 1 1 0 21/2 2 26 1		n Pct. 60.1 67.5 epted 9 3 e 61/51.4 56/46.8 g Avg. 61/43.8 56/41.1 is 87/691 77/616 Lost 15/8 16/8 12 10 11 14 0 2 ds Q1 Q2 Q3 Q4 OT PTS 45 84 52 54 6 282 TD Rush Rec Ret K-PAT FG S PTS 0 0 0 21/22 26/27 0 99 10 10 0 0 60 60 60 60 0 0 21/22 26/27 0 20 10 10 0 0 0 60 61 11 0 0 0 61 61 61 11 0 0 0 61 61 61 10 10 0 0	leading 360/233 424/260 Team n Pct. 60.1 67.5 Team opted 9 3 Punt Returns g Avg. 61/43.8 56/41.1 Garror ds 87/691 77/616 K. Jackson Lost 15/8 16/8 Kinsey 12 10 Team Opponents 12 10 Team Opponents 11 14 Opponents Team 0 2 0 Kickoff Returns 56 64 76 80 6 282 TD Rush Rec Ret K-PAT FG PTS 0 0 0 21/22 26/27 0 99 10 10 0 0 6 76 80 6 282 11 1 0 0 6 76 16 76 80 76 20 76 10 10 0 0 0 6 76 76 76	eendors 586/233 424/260 n Pct. 60.1 67.5 Team 61 opted 9 3 Team 61 g Avg. 61/43.8 56/41.1 Opponents 56 g Avg. 61/43.8 56/41.1 Garror 21 ds 87/691 77/616 K. Jackson 6 Lost 15/8 16/8 Kinsey 4 12 10 Team 61 Opponents 56 ds 87/691 77/616 K. Jackson 6 Kinsey 4 12 10 14 Team 35 Opponents 23 ds 84 52 54 6 241 Spears 13 Moore 2 99 36 99 36 99 11 14 90 99 10 10 0 0 6 282 99 99 16 11 0 0 0 6 91 16 91 10 10	eendlink 560/2/33 424/2/00 n Pct. 60.1 67.5 opted 9 3 e 61//3.8 56//2/31 g Avg. 61//3.8 56//4.1 js 87/691 77/616 Garror 21 5 Lost 15/8 16/8 K. Jackson 6 3 12 10 Team 35 9 0 2 0 23 26 Kinsey 4 1 11 14 0 76 80 6 282 0 7 7 45 84 52 54 6 241 Spears 13 270 Moore 2 44 9 99 99 99 1 13 700 10 0 0 21/22 26/27 0 99 1 13 70 10 1 0 0 0 6 24 550 31 0 0 0 6 76 99 <td>eutons 580/233 424/200 n Pct. 60.1 67.5 opted 9 3 e 61/51.4 56/46.8 g Avg. 61/43.8 56/41.1 is 87/691 77/616 Lost 15/8 16/8 12 10 1 11 14 0 0 2 26 11 14 0 0 2 26 11 14 0 0 2 280 Opponents 23 9 280 12 10 1 56 64 76 11 14 0 23 26 13 270 20.8 Moore 2 44 22.0 20.2 13 270 20.8 10 10 0 0 21/22 26/27 99 99 50 22.9 20.4 11 0 0 0 0 60 60 60 60 <t< td=""><td>endots 560/233 4/2/200 apted 9 3 apted 9 3 apted 9 3 apted 9/1/32 56/41.1 gAvg. 61/43.8 56/41.1 bis 87/691 77/616 Lost 15/8 16/8 12 10 11 11 14 0 0 2 26 111 14 0 0 2 280 8.0 61 3137 51.4 43.8 Corr 15/8 16/43.8 56 64 76 8.0 11 14 0 23 26 111 14 0 23 28.0 8.0 10 0 0 2.2 24 2.0 2.5 1.1 1.3 1.3.0 1.3 11 14 2 2.0 2.7 9 9 9 9 45 84 52 54 6 282 1.3</td><td>eutons 356/253 424/200 appled 9 3 appled 9 3 appled 9 3 appled 61/51.4 56/46.8 gAvg. 61/51.4 56/46.8 gAvg. 61/51.4 56/46.8 bis 87/691 77/616 Lost 15/8 16/8 23 26 12 12 10 12 11 14 0 0 2 2 ds Q1 Q2 Q3 Q4 OT 11 14 0 23 5.8 12 11 14 0 23 5.8 12 11 14 0 2 24 10.7 70 ds Q1 Q2 Q3 Q4 OT PTS 45 84 52 54 6 281 0 0 0 26/27 9 9 10 10 0 0 6</td><td>leading 330/233 424/200 Team 61 3137 51.4 43.8 11 30 epted 9 3 3 77.7616 56 2619 46.8 41.1 2 20 g Avg. 61/43.8 56/46.8 97.6 15 0 77.7616 K. Jackson 6 3 48 8.0 14 0 Lost 15/8 16/8 16/8 K. Jackson 6 3 48 8.0 14 0 12 10 11 14 14 0 77.0 0 ds 64 76 80 6 282 PTS 45 84 52 54 6 281 99 280 8.0 21 0 10 0 0 21/22 26/27 99 99 1 13 13.0 13 0 70 0 10 0 0 0 6 28/27 99 99 1 13 13.3 13.0 1 13</td></t<></td>	eutons 580/233 424/200 n Pct. 60.1 67.5 opted 9 3 e 61/51.4 56/46.8 g Avg. 61/43.8 56/41.1 is 87/691 77/616 Lost 15/8 16/8 12 10 1 11 14 0 0 2 26 11 14 0 0 2 26 11 14 0 0 2 280 Opponents 23 9 280 12 10 1 56 64 76 11 14 0 23 26 13 270 20.8 Moore 2 44 22.0 20.2 13 270 20.8 10 10 0 0 21/22 26/27 99 99 50 22.9 20.4 11 0 0 0 0 60 60 60 60 <t< td=""><td>endots 560/233 4/2/200 apted 9 3 apted 9 3 apted 9 3 apted 9/1/32 56/41.1 gAvg. 61/43.8 56/41.1 bis 87/691 77/616 Lost 15/8 16/8 12 10 11 11 14 0 0 2 26 111 14 0 0 2 280 8.0 61 3137 51.4 43.8 Corr 15/8 16/43.8 56 64 76 8.0 11 14 0 23 26 111 14 0 23 28.0 8.0 10 0 0 2.2 24 2.0 2.5 1.1 1.3 1.3.0 1.3 11 14 2 2.0 2.7 9 9 9 9 45 84 52 54 6 282 1.3</td><td>eutons 356/253 424/200 appled 9 3 appled 9 3 appled 9 3 appled 61/51.4 56/46.8 gAvg. 61/51.4 56/46.8 gAvg. 61/51.4 56/46.8 bis 87/691 77/616 Lost 15/8 16/8 23 26 12 12 10 12 11 14 0 0 2 2 ds Q1 Q2 Q3 Q4 OT 11 14 0 23 5.8 12 11 14 0 23 5.8 12 11 14 0 2 24 10.7 70 ds Q1 Q2 Q3 Q4 OT PTS 45 84 52 54 6 281 0 0 0 26/27 9 9 10 10 0 0 6</td><td>leading 330/233 424/200 Team 61 3137 51.4 43.8 11 30 epted 9 3 3 77.7616 56 2619 46.8 41.1 2 20 g Avg. 61/43.8 56/46.8 97.6 15 0 77.7616 K. Jackson 6 3 48 8.0 14 0 Lost 15/8 16/8 16/8 K. Jackson 6 3 48 8.0 14 0 12 10 11 14 14 0 77.0 0 ds 64 76 80 6 282 PTS 45 84 52 54 6 281 99 280 8.0 21 0 10 0 0 21/22 26/27 99 99 1 13 13.0 13 0 70 0 10 0 0 0 6 28/27 99 99 1 13 13.3 13.0 1 13</td></t<>	endots 560/233 4/2/200 apted 9 3 apted 9 3 apted 9 3 apted 9/1/32 56/41.1 gAvg. 61/43.8 56/41.1 bis 87/691 77/616 Lost 15/8 16/8 12 10 11 11 14 0 0 2 26 111 14 0 0 2 280 8.0 61 3137 51.4 43.8 Corr 15/8 16/43.8 56 64 76 8.0 11 14 0 23 26 111 14 0 23 28.0 8.0 10 0 0 2.2 24 2.0 2.5 1.1 1.3 1.3.0 1.3 11 14 2 2.0 2.7 9 9 9 9 45 84 52 54 6 282 1.3	eutons 356/253 424/200 appled 9 3 appled 9 3 appled 9 3 appled 61/51.4 56/46.8 gAvg. 61/51.4 56/46.8 gAvg. 61/51.4 56/46.8 bis 87/691 77/616 Lost 15/8 16/8 23 26 12 12 10 12 11 14 0 0 2 2 ds Q1 Q2 Q3 Q4 OT 11 14 0 23 5.8 12 11 14 0 23 5.8 12 11 14 0 2 24 10.7 70 ds Q1 Q2 Q3 Q4 OT PTS 45 84 52 54 6 281 0 0 0 26/27 9 9 10 10 0 0 6	leading 330/233 424/200 Team 61 3137 51.4 43.8 11 30 epted 9 3 3 77.7616 56 2619 46.8 41.1 2 20 g Avg. 61/43.8 56/46.8 97.6 15 0 77.7616 K. Jackson 6 3 48 8.0 14 0 Lost 15/8 16/8 16/8 K. Jackson 6 3 48 8.0 14 0 12 10 11 14 14 0 77.0 0 ds 64 76 80 6 282 PTS 45 84 52 54 6 281 99 280 8.0 21 0 10 0 0 21/22 26/27 99 99 1 13 13.0 13 0 70 0 10 0 0 0 6 28/27 99 99 1 13 13.3 13.0 1 13

Sacks: Autry 9, Landry 8.5, J. Simmons 5.5, Key 5, Al-Shaair 2, McCreary 2, Edmunds

LG 1, Edmunds TM 1, Gibbens 1, Gipson 1, Johnson 1, Tart 1, TM 37, OPP 43 FUM/Lost: Levis 5/3, Tannehill 3/0, Garror 2/2, Moore 1/0, Philips 1/1, Spears 1/0, Stonehouse 1/1, Willis 1/1

Lost Rating
86.8
5 71.9
118.8
95.8
81.9
98.1
)

(23G,46G, 23G,28G)(44B,20G,31G)

	2023	TENN	IESSI	EE TIT		REGU	LAR	SEAS	ON D	EFEN	SIVE	STAT	ISTIC	s	
		TACKLE	S	SA	скѕ				INTER	RCEPTIC	ONS		F	UMBLE	S
PLAYER	Tot	Solo	Asst	Sk	Yds	QBP	TFL	No	Yds	Lg	TD	PD	FF	FR	Yds
Al-Shaair, Azeez	124	64	60	2.0	2.0	9	4	0	0	0	0	4	0	1	0
Gibbens, Jack	84	52	32	1.0	9.0	6	2	0	0	0	0	3	0	0	0
Hooker, Amani	72	57	15	0.0	0.0	2	3	1	10	10	0	7	0	0	0
McCreary, Roger	56	38	18	2.0	25.0	4	4	1	18	18	0	4	1	0	0
_andry III, Harold	54	34	20	8.5	54.5	37	9	0	0	0	0	0	0	0	0
Molden, Elijah	50	31	19	0.0	0.0	2	1	0	0	0	0	1	0	1	1
Byard, Kevin	47	30	17	0.0	0.0	1	0	0	0	0	0	0	0	1	0
Murphy-Bunting, Sea	n 47	35	12	0.0	0.0	3	2	1	10	10	0	6	2	1	5
Fulton, Kristian	46	37	9	0.0	0.0	0	2	0	0	0	0	5	0	0	0
Simmons, Jeffery	44	30	14	5.5	37.0	38	11	0	0	0	0	1	1	1	2
Autry, Denico	40	25	15	9.0	68.5	46	10	0	0	0	0	4	2	0	0
Wallace, K'Von	23	20	3	0.0	0.0	0	0	0	0	0	0	0	0	0	0
Key, Arden	22	10	12	5.0	37.0	49	3	0	0	0	0	1	1	0	0
Peko, Kyle	22	12	10	0.0	0.0	5	2	0	0	0	0	1	0	0	0
Avery, Tre	21	19	2	0.0	0.0	0	1	0	0	0	0	2	0	0	0
Tart, Teair	21	15	6	1.0	7.0	12	7	0	0	0	0	0	0	0	0
Rice, Monty	17	8	9	0.0	0.0	0	1	0	0	0	0	0	0	0	0
Johnson, Jaleel	15	8	7	1.0	5.0	1	0	0	0	0	0	0	1	0	0
Garror, Eric	13	11	2	0.0	0.0	2	1	0	0	0	0	0	0	0	0
Weaver, Rashad	12	6	6	0.0	0.0	6	3	0	0	0	0	1	0	0	0
Edmunds, Terrell	9	8	1	1.0	1.0	2	1	0	0	0	0	0	0	0	0
Jones, Naquan	8	0	8	0.0	0.0	4	0	0	0	0	0	0	0	0	0
Gipson, Trevis	6	1	5	1.0	8.0	6	0	0	0	0	0	0	1	0	0
Brown, Mike	2	1	1	0.0	0.0	0	0	0	0	0	0	1	0	0	0
Campbell, Chance	2	1	1	0.0	0.0	0	0	0	0	0	0	0	0	0	0
Carter, Shyheim	2	1	1	0.0	0.0	0	0	0	0	0	0	0	0	0	0
Jackson, Matthew	1	0	1	0.0	0.0	0	0	0	0	0	0	0	0	0	0
Vildor, Kindle	1	1	0	0.0	0.0	0	0	0	0	0	0	0	0	0	0
Stallworth, Taylor	0	0	0	0.0	0.0	1	0	0	0	0	0	0	0	0	0
TEAM TOTALS:	861	555	306	37.0	254.0	236	67	3	38	10	0	41	9	5	8

TITANS SPECIAL TEAMS STATISTICS

	TACKLES			FUM	BLES	BLOCKS			
PLAYER	Tot	Solo	Asst	FF	FR	PAT	FG	PUNT	
Rice, Monty	9	6	3	0	0	0	0	0	
Kendall, Anthony	8	4	4	0	0	0	0	0	
Gifford, Luke	5	2	3	0	0	0	0	0	
Hooker, Amani	4	3	1	1	1	0	0	0	
Jackson, Matthew	4	2	2	0	0	0	0	0	
Rader, Kevin	4	2	2	0	0	0	0	0	
Dowell, Colton	3	2	1	0	0	0	0	0	
Gibbens, Jack	3	1	2	0	0	0	0	0	
Avery, Tre	2	1	1	0	0	0	0	0	
Chestnut, Julius	2	1	1	0	0	0	0	0	
Edmunds, Terrell	2	1	1	0	0	0	0	0	
Jones, Joe	2	0	2	0	0	0	0	0	
Moore, Chris	2	1	1	1	0	0	0	0	
Wallace, K'Von	2	2	0	0	0	0	0	0	
Weaver, Rashad	2	2	0	0	0	0	0	0	
Campbell, Chance	1	0	1	0	0	0	0	0	
Carter, Shyheim	1	0	1	0	0	0	0	0	
Domann, Jojo	1	0	1	0	0	0	0	0	
Molden, Elijah	1	1	0	0	0	0	0	0	
Okonkwo, Chig	1	0	1	0	0	0	0	0	
Reese IV, Otis	1	0	1	0	0	0	0	0	
Stonehouse, Ryan	1	1	0	0	0	0	0	0	
Whyle, Josh	1	1	0	0	0	0	0	0	
Autry, Denico	0	0	0	0	0	1	1	0	
TEAM TOTALS:	62	33	29	2	1	1	1	0	

MISCELLANEOUS STATISTICS

		TACKLI	ES	FUMBLES			
PLAYER	Tot	Solo	Asst	FF	FR		
Hopkins, DeAndre	2	2	0	0	0		
Spears, Tyjae	2	2	0	0	1		
Dowell, Colton	1	1	0	0	0		
Hooker, Amani	1	1	0	0	0		
Moore, Chris	1	1	0	0	0		
Henry, Derrick	0	0	0	0	1		
Levis, Will	0	0	0	0	2		
Okonkwo, Chig	0	0	0	0	1		
Tannehill, Ryan	0	0	0	0	1		
TEAM TOTALS:	7	7	0	0	6		

Legend:
Tot Total Tackles
Solo Unassisted Tackles
Asst Assisted Tackles
Sk Quarterback Sacks
Yds Yards Lost on Sack
QBP Quarterback Pressure
TFL Tackle for Loss
Int Interceptions
Yds Interception Return Yards
TD Interceptions Return Touchdowns
PD Passes Defensed
FF Forced Fumble
FR Fumble Recoveries
Yds Yards on Fumble Returns
Yds Yards on Fumble Returns

STATISTICS

MEDIA

2023 HOUSTON TEXANS REGULAR SEASON STATISTICS

WON 7, LOST 6			* RUSHING	No. Yds Avg Long TD
09/10 L 9-25	at Baltimore	-	Singletary	141 590 4.2 22 3
09/17 L 20-31	Indianapolis		Pierce	133 391 2.9 22 2
09/24 W 37-17	at Jacksonville		Stroud	35 143 4.1 16 3
10/01 W 30- 6	Pittsburgh	71,399		11 51 4.6 13 0
10/08 L 19-21	at Atlanta		Hutchinson	4 44 11.0 17 0
10/15 W 20-13	New Orleans	71,810		5 23 4.6 11 0
10/29 L 13-15	at Carolina		Ogunbowale	5 12 2.4 4 0
11/05 W 39-37	Tampa Bay	70,785		5 3 0.6 2 1
11/12 W 30-27	at Cincinnati	66,526		1 -1 -1.0 -1 0
11/19 W 21-16	Arizona	70,247		340 1256 3.7 22 9
11/26 L 21-24	Jacksonville	-	OPPONENTS	350 1243 3.6 23 15
12/03 W 22-17	Denver		* RECEIVING	No. Yds Avg Long TD
12/10 L 6-30	at N.Y. Jets	72,956	N. Collins	60 1004 16.7 59 6
12/17	at Tennessee		Dell	47 709 15.1 68t 7
12/24	Cleveland		Schultz	40 455 11.4 31 5
12/31	Tennessee		Woods	31 324 10.5 26 1
01/07	at Indianapolis		Brown	21 439 20.9 75t 1
	Hou.	Opp.	Singletary	19 117 6.2 33 0
TOTAL FIRST DOWN	IS 252	260	Metchie	13 144 11.1 22 0
Rushing	64	86	Jordan	12 159 13.3 27 1
Passing	168	145	Pierce	11 86 7.8 27 0
Penalty	20	29	Boone	7 40 5.7 12 0
3rd Down: Made	e/Att 71/178	68/173	Beck	6 45 7.5 26 0
3rd Down Pct.	39.9	39.3	Hutchinson	4 58 14.5 34 0
4th Down: Made	e/Att 6/16	9/17	Quitoriano	2 33 16.5 22 0
4th Down Pct.	37.5	52.9	Sims	2 25 12.5 23 0
POSSESSION AVG.	29:16	30:44	Ogunbowale	2 18 9.0 14 0
TOTAL NET YARDS	4612	4453	Saubert LG	1 5 5.0 5 0
Avg. Per Game	354.8	342.5	Saubert TM	1 5 5.0 5 0
Total Plays	826	826	Stroud	1 0 0.0 0 0
Avg. Per Play	5.6	5.4	TEAM	279 3661 13.1 75t 21
NET YARDS RUSHIN	IG 1256	1243	OPPONENTS	306 3436 11.2 64t 14
Avg. Per Game	96.6	95.6	* INTERCEPTIONS	No. Yds Avg Long TD
Total Rushes	340	350	Stingley	4 17 4.3 14 0
NET YARDS PASSIN	IG 3356	3210	St. Nelson	3 33 11.0 33 0
Avg. Per Game	258.2	246.9	Houston-Carson LG	1 13 13.0 13 0
Sacked/Yards I	lost 37/305	31/226	Houston-Carson TM	1 13 13.0 13 0
Gross Yards	3661	3436	Cashman	1 0 0.0 0 0
Att./Completic	ons 449/279	445/306	Griffin TM	1 0 0.0 0 0
Completion Pct	62.1	68.8	Ward	1 0 0.0 0 0
Had Intercepte	ed 5	11	TEAM	11 63 5.7 33 0
				TT 03 3.7 33 0
PUNTS/AVERAGE	59/46.4	53/46.8	OPPONENTS	5 86 17.2 46 0
PUNTS/AVERAGE NET PUNTING AVG.		53/46.8 53/42.0		
			OPPONENTS	5 86 17.2 46 0
NET PUNTING AVG.	59/42.8 84/719	53/42.0	OPPONENTS * PUNTING	5 86 17.2 46 0 No. Yds Avg Net TB In Lg B
NET PUNTING AVG. PENALTIES/YARDS	59/42.8 84/719	53/42.0 80/671	OPPONENTS <u>* PUNTING</u> Johnston	5 86 17.2 46 0 No. Yds Avg Net TB In Lg B 45 2146 47.7 44.1 3 18 74 0
NET PUNTING AVG. PENALTIES/YARDS FUMBLES/BALL LOS	59/42.8 84/719 ST 14/6	53/42.0 80/671 16/8	OPPONENTS <u>* PUNTING</u> Johnston Zentner TM	5 86 17.2 46 0 No. Yds Avg Net TB In Lg B 45 2146 47.7 44.1 3 18 74 0 14 590 42.1 38.6 2 2 54 0
NET PUNTING AVG. PENALTIES/YARDS FUMBLES/BALL LOS TOUCHDOWNS	59/42.8 84/719 ST 14/6 31	53/42.0 80/671 16/8 29	OPPONENTS * PUNTING Johnston Zentner TM TEAM	5 86 17.2 46 0 No. Yds Avg Net TB In Lg B 45 2146 47.7 44.1 3 18 74 0 14 590 42.1 38.6 2 2 54 0 59 2736 46.4 42.8 5 20 74 0
NET PUNTING AVG. PENALTIES/YARDS FUMBLES/BALL LOS TOUCHDOWNS Rushing	59/42.8 84/719 ST 14/6 31 9	53/42.0 80/671 16/8 29 15	OPPONENTS * PUNTING Johnston Zentner TM TEAM OPPONENTS	5 86 17.2 46 0 No. Yds Avg Net TB In Lg B 45 2146 47.7 44.1 3 18 74 0 14 590 42.1 38.6 2 2 54 0 59 2736 46.4 42.8 5 20 74 0 53 2479 46.8 42.0 4 21 67 0
NET PUNTING AVG. PENALTIES/YARDS FUMBLES/BALL LOS TOUCHDOWNS Rushing Passing	59/42.8 84/719 ST 14/6 31 9 21 1	53/42.0 80/671 16/8 29 15 14	OPPONENTS	5 86 17.2 46 0 No. Yds Avg Net TB In Lg B 45 2146 47.7 44.1 3 18 74 0 14 590 42.1 38.6 2 254 0 59 2736 46.4 42.8 5 20 74 0 53 2479 46.8 42.0 4 21 67 0 Ret FC Yds Avg Long TD 20 20 20
NET PUNTING AVG. PENALTIES/YARDS FUMBLES/BALL LOS TOUCHDOWNS Rushing Passing Returns	59/42.8 84/719 ST 14/6 31 9 21 1	53/42.0 80/671 16/8 29 15 14 0 Q4 OT PTS	OPPONENTS	5 86 17.2 46 0 No. Yds Avg Net TB In Lg B 45 2146 47.7 44.1 3 18 74 0 14 590 42.1 38.6 2 2 54 0 59 2736 46.4 42.8 5 20 74 0 53 2479 46.8 42.0 4 21 67 0 Ret FC Yds Avg Long TD 11 6 100 9.1 20 0
NET PUNTING AVG. PENALTIES/YARDS FUMBLES/BALL LOS TOUCHDOWNS Rushing Passing Returns * SCORE BY PERIC	59/42.8 84/719 ST 14/6 31 9 21 1 DDS Q1 Q2 Q3	53/42.0 80/671 16/8 29 15 14 0 Q4 OT PTS	OPPONENTS * PUNTING Johnston Zentner TM TEAM OPPONENTS * PUNT RETURNS Dell Woods King LG	5 86 17.2 46 0 No. Yds Avg Net TB In Lg B 45 2146 47.7 44.1 3 18 74 0 14 590 42.1 38.6 2 2 54 0 59 2736 46.4 42.8 5 20 74 0 53 2479 46.8 42.0 4 21.67 0 Ret FC Yds Avg Long TD 0 11 6 100 9.1 20 0 5 8 27 5.4 10 0
NET PUNTING AVG. PENALTIES/VARDS FUMBLES/BALL LOS TOUCHDOWNS Rushing Passing Returns * SCORE BY PERIC TEAM OPPONENTS	59/42.8 84/719 5T 14/6 9 21 1 0DS Q1 Q2 Q3 58 85 57	53/42.0 80/671 16/8 29 15 14 0 <u>Q4 OT PTS</u> 87 0 287	OPPONENTS * PUNTING Johnston Zentner TM TEAM OPPONENTS * PUNT RETURNS Dell Woods King LG	$ \begin{array}{c ccccccccccccccccccccccccccccccccccc$
NET PUNTING AVG. PENALTIES/YARDS FUMBLES/BALL LOS TOUCHDOWNS Rushing Passing Returns * SCORE BY PERIC TEAM OPPONENTS	59/42.8 84/719 5T 14/6 31 9 21 1 0DS Q1 Q2 Q3 58 85 57 65 43 94 CD-Ru-Pa-Rt K-PAT	53/42.0 80/671 16/8 29 15 14 0 <u>Q4 OT PTS</u> 87 0 287 77 0 279	OPPONENTS * PUNTING Johnston Zentner TM TEAM OPPONENTS * PUNT RETURNS Dell Woods King LG King TM	$ \begin{array}{c ccccccccccccccccccccccccccccccccccc$
NET PUNTING AVG. PENALTIES/YARDS FUMBLES/BALL LOS TOUCHDOWNS Rushing Passing Returns * SCORE BY PERIC TEAM OPPONENTS * SCORING	59/42.8 84/719 5T 14/6 31 9 21 1 0DS Q1 Q2 Q3 58 85 57 65 43 94 CD-Ru-Pa-Rt K-PAT	53/42.0 80/671 16/8 29 15 14 0 <u>Q4 OT PTS</u> 87 0 287 77 0 279 <u>FG S PTS</u> 18/10 0 68 0 42	OPPONENTS * PUNTING Johnston Zentner TM TEAM OPPONENTS * PUNT RETURNS Dell Woods King LG King IM Sims TEAM OPPONENTS	$ \begin{array}{c ccccccccccccccccccccccccccccccccccc$
NET PUNTING AVG. PENALTIES/YARDS FUMBLES/BALL LOS TOUCHDOWNS Rushing Passing Returns * SCORE BY PERIC TEAM OPPONENTS * SCORING T Fairbairn	59/42.8 84/719 5T 14/6 31 9 21 1 0DS Q1 Q2 Q3 58 85 57 65 43 94 CD-Ru-Pa-Rt K-PAT 0 0 0 0 14/14	53/42.0 80/671 16/8 29 15 14 0 <u>Q4 OT PTS</u> 87 0 287 77 0 279 <u>FG S PTS</u> 18/10 0 68 0 42	OPPONENTS * PUNTING Johnston Zentner TM TEAM OPPONENTS * PUNT RETURNS Dell Woods King LG King LG King TM Sims TEAM	5 86 17.2 46 0 No. Yds Avg Net TB In Lg B 45 2146 47.7 44.1 3 18 74 0 14 590 42.1 3 8 74 0 59 2736 46.4 42.8 5 20 74 0 S0 Q2136 46.8 42.0 4 2.8 5 20 74 0 53 2479 46.8 42.0 4 2.16 70 Ret FC Yds Avg Long <td< td=""> 10 11 6 100 9.1 20 0 5 8 27 5.4 10 0 3 3 29 9.7 22 0 2 1 16 8.0 8 0 21 18 172 8.2 22 0 18 24 110 6.1 22 0 </td<>
NET PUNTING AVG. PENALTIES/YARDS FUMBLES/BALL LOS TOUCHDOWNS Rushing Passing Returns * SCORE BY PERIC TEAM OPPONENTS * SCORING Fairbairn Dell N. Collins Schultz	$\begin{array}{cccccccccccccccccccccccccccccccccccc$	53/42.0 80/671 16/8 29 15 14 0 <u>Q4 OT PTS</u> 87 0 287 77 0 279 <u>FG S PTS</u> 18/19 0 68 0 42 0 36 0 30	OPPONENTS * PUNTING Johnston Zentner TM TEAM OPPONENTS * PUNT RETURNS Dell Woods King LG King TM Sims TEAM OPPONENTS * KICKOFF RETURNS King LG	$ \begin{array}{c c c c c c c c c c c c c c c c c c c $
NET PUNTING AVG. PENALTIES/YARDS FUMBLES/BALL LOS TOUCHDOWNS Rushing Passing Returns * SCORE BY PERIC TEAM OPPONENTS * SCORING Fairbairn Dell N. Collins Schultz Ammendola	$\begin{array}{cccccccccccccccccccccccccccccccccccc$	53/42.0 80/671 16/8 29 15 14 0 <u>Q4 CT PTS</u> 87 0 287 77 0 279 <u>FG S PTS</u> 18/19 0 68 0 42 0 36 0 30 6/ 9 0 28	OPPONENTS * PUNTING Johnston Zentner TM TEAM OPPONENTS * PUNT RETURNS Dell Woods King LG King LG King LG King LG King LG King LG	$ \begin{array}{c c c c c c c c c c c c c c c c c c c $
NET PUNTING AVG. PENALTIES/YARDS FUMBLES/BALL LOS TOUCHDOWNS Rushing Passing Returns * SCORE BY PERIC TEAM OPPONENTS * SCORING Fairbairn Dell N. Collins Schultz	$\begin{array}{cccccccccccccccccccccccccccccccccccc$	53/42.0 80/671 16/8 29 15 14 0 <u>Q4 OT PTS</u> 87 0 287 77 0 279 FG S PTS 18/19 0 68 0 42 0 36 0 30 6/ 9 0 28 0 20	OPPONENTS * PUNTING Johnston Zentner TM TEAM OPPONENTS * PUNT RETURNS Dell Woods King LG King IM Sims TEAM OPPONENTS * KICKOFF RETURNS King LG King LG King IM Boone	
NET PUNTING AVG. PENALTIES/YARDS FUMBLES/BALL LOS TOUCHDOWNS Rushing Passing Returns * SCORE BY PERIC TEAM OPPONENTS * SCORING Fairbairn Dell N. Collins Schultz Ammendola	$\begin{array}{cccccccccccccccccccccccccccccccccccc$	53/42.0 80/671 16/8 29 15 14 0 <u>Q4 OT PTS</u> 87 0 287 77 0 279 FG S PTS 18/19 0 68 0 42 0 36 0 30 6/ 9 0 28 0 20	OPPONENTS * PUNTING Johnston Zentner TM TEAM OPPONENTS * PUNT RETURNS Dell Woods King LG King LG King LG King LG King LG King LG	$ \begin{array}{c c c c c c c c c c c c c c c c c c c $
NET PUNTING AVG. PENALTIES/YARDS FUMBLES/BALL LOS TOUCHDOWNS Rushing Passing Returns * SCORE BY PERIC TEAM OPPONENTS * SCORING T Fairbairn Dell N. Collins Schultz Ammendola Stroud	$\begin{array}{cccccccccccccccccccccccccccccccccccc$	53/42.0 80/671 16/8 29 15 14 0 24 0 28 87 0 287 77 0 279 FG S PTS 18/19 0 42 0 36 0 30 6/ 9 0 28 0 20 0 18	OPPONENTS * PUNTING Johnston Zentner TM TEAM OPPONENTS * PUNT RETURNS Dell Woods King LG King IM Sims TEAM OPPONENTS * KICKOFF RETURNS King LG King LG King IM Boone	
NET PUNTING AVG. PENALTIES/YARDS FUMBLES/BALL LOS TOUCHDOWNS Rushing Passing Returns * SCORE BY PERIO TEAM OPPONENTS * SCORING Fairbairn Dell N. Collins Schultz Ammendola Stroud Singletary	$\begin{array}{cccccccccccccccccccccccccccccccccccc$	53/42.0 80/671 16/8 29 15 14 0 Q4 OT PTS 87 0 287 77 0 279 <u>FG S PTS</u> 18/19 0 68 0 422 0 30 6/ 9 0 288 0 30 6/ 9 0 288 0 20 0 30 6/ 9 0 288 0 12	OPPONENTS * PUNTING Johnston Zentner TM TEAM OPPONENTS * PUNT RETURNS Dell WoodS King LG King TM Sims TEAM OPPONENTS * KICKOFF RETURNS King LG King IG King IG Sing TM Boone Singletary Dell Beck	5 86 17.2 46 0 No. Yds Avg N=t In Lg B 45 2146 47.7 44.1 3 18 74 0 14 590 42.17 34.8 2 2 54 0 59 2736 46.4 42.8 5 20 74 0 53 2479 46.8 42.0 4 2.16 70 Ret FC Yds Avg Long TD 11 6 100 9.1 20 0 53 33 29 9.7 22 0 6 101 16 8.0 8 0 21 1 16 8.0 8 0 21 18 172 8.2 22 0 18 24 110 6.1 22 0 18 24 120 70 1 23 1 18 124 110 2.2 27
NET PUNTING AVG. PENALTIES/YARDS FUMBLES/BALL LOS TOUCHDOWNS Rushing Passing Returns * SCORE BY PERIC TEAM OPPONENTS * SCORING T Fairbairn Dell N. Collins Schultz Ammendola Stroud Singletary Beck Pierce Brown	$\begin{array}{cccccccccccccccccccccccccccccccccccc$	53/42.0 80/671 16/8 29 15 14 0 Q4 OT PTS 87 0 287 77 0 279 FG S PTS 18/19 0 68 0 42 0 30 6/ 9 0 288 0 30 0 12 0 12 0 68	OPPONENTS * PUNTING Johnston Zentner TM TEAM OPPONENTS * PUNT RETURNS Dell Woods King LG King TM Sims TEAM OPPONENTS * KICKOFF RETURNS King LG King IG King TM Boone Singletary Dell Beck TEAM	
NET PUNTING AVG. PENALTIES/YARDS FUMBLES/BALL LOS TOUCHDOWNS Rushing Passing Returns * SCORE BY PERIC TEAM OPPONENTS * SCORING Fairbairn Dell N. Collins Schultz Ammendola Stroud Singletary Beck Pierce Brown Jordan	$\begin{array}{cccccccccccccccccccccccccccccccccccc$	53/42.0 80/671 16/8 29 15 14 0 Q4 OT PTS 87 0 287 77 0 279 FG S PTS 18/19 0 68 0 42 0 30 6/ 9 0 288 0 300 6/ 9 0 288 0 200 0 18 0 12 0 6 0 6	OPPONENTS * PUNTING Johnston Zentner TM TEAM OPPONENTS * PUNT RETURNS Dell Woods King LG King IM Sims TEAM OPPONENTS * KICKOFF RETURNS King LG King IG King TM Boone Singletary Dell Beck TEAM OPPONENTS	5 86 17.2 46 0 No. Yds Avg N=t I L B 45 2146 47.7 44.1 3 18 74 0 14 590 42.1 3 18 74 0 59 2736 46.4 42.8 5 20 74 0 S0 2479 46.8 42.0 42 50 77.4 0 53 2479 46.8 42.0 42.0 74 0 0 54 100 9.1 20 0 1 70 0 70 8 27 5.4 10 0
NET PUNTING AVG. PENALTIES/YARDS FUMBLES/BALL LOS TOUCHDOWNS Rushing Passing Returns * SCORE BY PERIC TEAM OPPONENTS * SCORING T Fairbairn Dell N. Collins Schultz Ammendola Stroud Singletary Beck Pierce Brown Jordan Woods	$\begin{array}{cccccccccccccccccccccccccccccccccccc$	53/42.0 80/671 16/8 29 15 14 0 Q4 OT PTS 87 0 287 77 0 279 FG S PTS 18/19 0 68 0 42 0 30 6/ 9 0 28 0 30 6/ 9 0 6 0 6 0 6	OPPONENTS * PUNTING Johnston Zentner TM TEAM OPPONENTS * PUNT RETURNS Dell WoodS King LG King TM Sims TEAM OPPONENTS * KICKOFF RETURNS King LG King LG King IG Singletary Dell Beck TEAM OPPONENTS * FIELD GOALS	5 86 17.2 46 0 No. Yds Avg Net TB In Lg B 45 2146 47.7 44.1 3 18 74 0 14 590 42.1 3 8 74 0 59 2736 46.4 42.8 5 20 74 0 S0 42.4 8 5 20 74 0 53 2479 46.8 42.0 4 21.6 70 Ret FC Yds Avg Long TD 10 0 11 6 100 9.7 22 0 3 3 29 9.7 22 0 21 18 172 8.2 22 0 18 24 10 6.1 22 0 10 23 23.0 23 0 1 12 23 23.0 23 0 1 46 6 15.5 25
NET PUNTING AVG. PENALTIES/YARDS FUMBLES/BALL LOS TOUCHDOWNS Rushing Passing Returns * SCORE BY PERIC TEAM OPPONENTS * SCORING Pairbairn Dell N. Collins Schultz Ammendola Stroud Singletary Beck Pierce Brown Jordan Woods Ogunbowale	$\begin{array}{cccccccccccccccccccccccccccccccccccc$	53/42.0 80/671 16/8 29 15 14 0 Q4 OT PTS 87 0 287 77 0 279 <u>FG S PTS</u> 18/19 0 68 0 420 0 30 6/9 0 288 0 30 6/9 0 287 1000000000000000000000000000000000000	OPPONENTS * PUNTING Johnston Zentner TM TEAM OPPONENTS * PUNT RETURNS Dell WoodS King LG King TM Sims TEAM OPPONENTS * KICKOFF RETURNS King LG King LG King LG King TM Boone Singletary Dell Beck TEAM OPPONENTS * FIELD GOALS Fairbairn	5 86 17.2 46 0 No. Yds Avg Net TB In Lg B 45 2146 47.7 44.1 3 18<74
NET PUNTING AVG. PENALTIES/YARDS FUMBLES/BALL LOS TOUCHDOWNS Rushing Passing Returns * SCORE BY PERIC TEAM OPPONENTS * SCORING T Fairbairn Dell N. Collins Schultz Ammendola Stroud Singletary Beck Pierce Brown Jordan Woods Ogunbowale TEAM 3	$\begin{array}{cccccccccccccccccccccccccccccccccccc$	53/42.0 80/671 16/8 29 15 14 0 Q4 OT PTS 87 0 287 77 0 279 <u>FG S PTS</u> 18/19 0 68 0 42 0 30 6/9 0 287 0 20 0 12 0 66 0 12 0 66 1/1 0 3 25/29 0 287	OPPONENTS * PUNTING Johnston Zentner TM TEAM OPPONENTS * PUNT RETURNS Dell WoodS King LG King TM Sims TEAM OPPONENTS * KICKOFF RETURNS King LG King IG King IG King IG King TM Boone Singletary Dell Beck TEAM OPPONENTS * FIELD GOALS Fairbairn Ammendola	5 86 17.2 46 0 No. Yds Avg Net TB In Lg B 45 2146 47.7 44.1 3 18<74
NET PUNTING AVG. PENALTIES/YARDS FUMBLES/BALL LOS TOUCHDOWNS Rushing Passing Returns * SCORE BY PERIC TEAM OPPONENTS * SCORING T Fairbairn Dell N. Collins Schultz Ammendola Stroud Singletary Beck Pierce Brown Jordan Woods Ogunbowale TEAM 3 OPPONENTS 2	$\begin{array}{cccccccccccccccccccccccccccccccccccc$	53/42.0 80/671 16/8 29 15 14 0 Q4 OT PTS 87 0 279 FG S PTS 18/19 0 68 0 42 0 30 6/9 0 28 0 30 0 12 0 66 0 66 1/1 0 3 25/29 0 287	OPPONENTS * PUNTING Johnston Zentner TM TEAM OPPONENTS * PUNT RETURNS Dell Woods King LG King TM Sims TEAM OPPONENTS * KICKOFF RETURNS King LG King TM GOPONENTS * KICKOFF RETURNS King LG King TM Boone Singletary Dell Beck TEAM OPPONENTS * FIELD GOALS Fairbairn Ammendola Ogunbowale	5 86 17.2 46 0 No. Yds Avg N=t TB In Lg B 45 2146 47.7 44.1 3 18 74 0 14 590 42.1 3 6 2 2 54 0 59 2736 46.4 42.8 5 20 74 0 59 2736 46.8 42.0 4 21.67 0 53 2479 46.8 20 9.1 20 0 53 2479 46.8 22.0 3 0 0 1 60 0 53 2479 45.7 9.7 22.0 0 3 3 29 9.7 22.0 0 3 3 29 9.7 22.0 0 3 12 16 12.2 0 21 18 172 8.2 22.0 0 1 22.0 1 1 21 18 23.0 23.0
NET PUNTING AVG. PENALTIES/YARDS FUMBLES/BALL LOS TOUCHDOWNS Rushing Passing Returns * SCORE BY PERIC TEAM OPPONENTS * SCORING T Fairbairn Dell N. Collins Schultz Ammendola Stroud Singletary Beck Pierce Brown Jordan Woods Ogunbowale TEAM 3 OPPONENTS 2 2-Pt Conv: Strout	$\begin{array}{cccccccccccccccccccccccccccccccccccc$	53/42.0 80/671 16/8 29 15 14 0 <u>Q4</u> OT PTS 87 0 287 77 0 279 <u>FG S PTS</u> 18/19 0 68 0 30 6/ 9 0 28 0 42 0 30 6/ 9 0 28 0 30 6/ 9 0 28 0 30 6/ 9 0 28 0 30 72 0 20 0 30 0 42 0 32 0 42 0 42 0 42 0 30 0 42 0 42 0 42 0 42 0 42 0 42 0 5 0 28 0 42 0 42 0 42 0 5 0 42 0 42 0 5 0 42 0 42 0 5 0 42 0 42 0 5 0 42 0 6 0 0 28 0 6 0 42 0 6 0 0 6 0 42 0 6 0 7 0 287 25/30 0 287 25/30 0 27 4	OPPONENTS * PUNTING Johnston Zentner TM TEAM OPPONENTS * PUNT RETURNS Dell Woods King LG King TM Sims TEAM OPPONENTS * KICKOFF RETURNS King LG King TM Boone Singletary Dell Beck TEAM OPPONENTS * FIELD GOALS Fairbairn Ammendola Ogunbowale TEAM	5 86 17.2 46 0 No. Yds Avg Net TB In Lg B 45 2146 47.7 44.1 3 18 74 0 14 590 42.1 38.6 2 2 54 0 59 2736 46.4 42.8 5 20 74 0 50 2479 46.8 42.0 4 21.6 70 Ret FC Yds Avg Long TD 11 6 100 9.1 20 0 5 8 27 5.4 10 0 2 1 16 8.0 8 0 21 18 172 8.2 22 0 18 24 10 6.1 22 0 18 24 110 6.1 22 0 14 50 22.5 35 0 2 44 22.0 23 0
NET PUNTING AVG. PENALTIES/YARDS FUMBLES/BALL LOS TOUCHDOWNS Rushing Passing Returns * SCORE BY PERIC TEAM OPPONENTS * SCORING T Fairbairn Dell N. Collins Schultz Ammendola Stroud Singletary Beck Pierce Brown Jordan Woods Ogunbowale TEAM 3 OPPONENTS 2 2-Pt Conv: Strout	$\begin{array}{cccccccccccccccccccccccccccccccccccc$	53/42.0 80/671 16/8 29 15 14 0 <u>Q4</u> OT PTS 87 0 287 77 0 279 <u>FG S PTS</u> 18/19 0 68 0 30 6/ 9 0 28 0 42 0 30 6/ 9 0 28 0 30 6/ 9 0 28 0 30 6/ 9 0 28 0 30 72 0 20 0 30 0 42 0 32 0 42 0 42 0 42 0 30 0 42 0 42 0 42 0 42 0 42 0 42 0 5 0 28 0 42 0 42 0 42 0 5 0 42 0 42 0 5 0 42 0 42 0 5 0 42 0 42 0 5 0 42 0 6 0 0 28 0 6 0 42 0 6 0 0 6 0 42 0 6 0 7 0 287 25/30 0 287 25/30 0 27 4	OPPONENTS * PUNTING Johnston Zentner TM TEAM OPPONENTS * PUNT RETURNS Dell Woods King LG King TM Sims TEAM OPPONENTS * KICKOFF RETURNS King LG King TM GOPONENTS * KICKOFF RETURNS King LG King TM Boone Singletary Dell Beck TEAM OPPONENTS * FIELD GOALS Fairbairn Ammendola Ogunbowale	5 86 17.2 46 0 No. Yds Avg N=t TB In Lg B 45 2146 47.7 44.1 3 18 74 0 14 590 42.1 3 6 2 2 54 0 59 2736 46.4 42.8 5 20 74 0 59 2736 46.8 42.0 4 21.67 0 53 2479 46.8 20 9.1 20 0 53 2479 46.8 22.0 3 0 0 1 60 0 53 2479 45.7 9.7 22.0 0 3 3 29 9.7 22.0 0 3 3 29 9.7 22.0 0 3 12 16 12.2 0 21 18 172 8.2 22.0 0 1 22.0 1 1 21 18 23.0 23.0
NET PUNTING AVG. PENALTIES/YARDS FUMBLES/BALL LOS TOUCHDOWNS Rushing Passing Returns * SCORE BY PERIC TEAM OPPONENTS * SCORING D Fairbairn Dell N. Collins Schultz Ammendola Stroud Singletary Beck Pierce Brown Jordan Woods Ogunbowale TEAM S OPPONENTS 2 2-Pt Conv: Stroud SACKS: Greenard M. Collins 3.5,	$\begin{array}{cccccccccccccccccccccccccccccccccccc$	53/42.0 80/671 16/8 29 15 14 0 Q4 OT PTS 87 0 287 77 0 279 FG S PTS 18/19 0 68 0 42 0 30 6/ 9 0 288 0 30 6/ 9 0 288 0 20 0 12 0 6 0 6 1/ 1 0 3 25/29 0 287 25/30 0 279 4 Control 20 25/20 0 279 24 Control 20 Control 20	OPPONENTS * PUNTING Johnston Zentner TM TEAM OPPONENTS * PUNT RETURNS Dell WoodS King LG King IG King IG King IG King IG King LG King IG Sims TEAM OPPONENTS * KICKOFF RETURNS King LG King IG KICKOFF RETURNS KICKOFF RETUR	5 86 17.2 46 0 No. Yds Avg Net TB In Lg B 45 2146 47.7 44.1 3 18 74 0 14 590 42.1 38.6 2 2 54 0 59 2736 46.4 42.8 5 20 74 0 50 2479 46.8 42.0 4 21.67 0 Ret FC Yds Avg Long TD 11 6 100 9.1 20 0 5 8 27 5.4 10 0 2 1 16 8.0 8 0 21 18 172 8.2 22 0 18 24 10 6.1 22 0 18 24 110 6.1 22 0 12 30 22.5 35 0 2 44 22.0 23 0
NET PUNTING AVG. PENALTIES/YARDS FUMBLES/BALL LOS TOUCHDOWNS Rushing Passing Returns * SCORE BY PERIC TEAM OPPONENTS * SCORING D Fairbairn Dell N. Collins Schultz Ammendola Stroud Singletary Beck Pierce Brown Jordan Woods Ogunbowale TEAM S OPPONENTS 2 2-Pt Conv: Stroud SACKS: Greenard M. Collins 3.5,	$\begin{array}{cccccccccccccccccccccccccccccccccccc$	53/42.0 80/671 16/8 29 15 14 0 Q4 OT PTS 87 0 287 77 0 279 FG S PTS 18/19 0 68 0 42 0 30 6/ 9 0 288 0 30 6/ 9 0 288 0 20 0 12 0 6 0 6 1/ 1 0 3 25/29 0 287 25/30 0 279 4 Control 20 25/20 0 279 24 Control 20 Control 20	OPPONENTS * PUNTING Johnston Zentner TM TEAM OPPONENTS * PUNT RETURNS Dell Woods King LG King TM Sims TEAM OPPONENTS * KICKOFF RETURNS King LG King IG King IG King IG King TM Boone Singletary Dell Beck TEAM OPPONENTS * FIELD GOALS Fairbairn Ammendola Ogunbowale TEAM OPPONENTS Fairbairn: (356,38	5 86 17.2 46 0 No. Yds Avg Net TB In Lg B 45 2146 47.7 44.1 3 18<74
NET PUNTING AVG. PENALTIES/YARDS FUMBLES/BALL LOS TOUCHDOWNS Rushing Passing Returns * SCORE BY PERIC TEAM OPPONENTS * SCORING Fairbairn Dell N. Collins Schultz Ammendola Stroud Singletary Beck Pierce Brown Jordan Woods Ogunbowale TEAM SOPPONENTS 2 2-Pt Conv: Stroud SACKS: Greenard M. Collins 3.5, K. Davis 1, C. F	$\begin{array}{cccccccccccccccccccccccccccccccccccc$	53/42.0 80/671 16/8 29 15 14 0 Q4 OT PTS 87 0 287 77 0 279 <u>FG S PTS</u> 18/19 0 68 0 42 0 30 6/ 9 0 28 0 20 0 30 6/ 9 0 28 0 20 0 12 0 6 0 6 0 6 1/ 1 0 3 25/29 0 287 25/30 0 279 4 Control 10 Control 10 Contr	OPPONENTS * PUNTING Johnston Zentner TM TEAM OPPONENTS * PUNT RETURNS Dell Woods King LG King TM Sims TEAM OPPONENTS * KICKOFF RETURNS King LG King IG King IG King IG King TM Boone Singletary Dell Beck TEAM OPPONENTS * FIELD GOALS Fairbairn Ammendola Ogunbowale TEAM OPPONENTS Fairbairn: (356,38	$\begin{array}{c c c c c c c c c c c c c c c c c c c $
NET PUNTING AVG. PENALTIES/YARDS FUMBLES/BALL LOS TOUCHDOWNS Rushing Passing Returns * SCORE BY PERIO TEAM OPPONENTS * SCORING T Fairbairn Dell N. Collins Schultz Ammendola Stroud Singletary Beck Pierce Brown Jordan Woods Ogunbowale TEAM SoppONENTS 2 2-Pt Conv: Strout SACKS: Greenard M. Collins 3.5, K. Davis 1, C. F	$\begin{array}{cccccccccccccccccccccccccccccccccccc$	53/42.0 80/671 16/8 29 15 14 0 Q4 OT PTS 87 0 287 77 0 279 FG S PTS 18/19 0 68 0 42 0 36 0 42 0 30 6/ 9 0 28 0 20 0 18 0 12 0 6 0 6 1/ 1 0 3 25/29 0 287 25/30 0 279 4 cankins 5, 0 2, -, OPP 37	OPPONENTS * PUNTING Johnston Zentner TM TEAM OPPONENTS * PUNT RETURNS Dell Woods King LG King TM Sims TEAM OPPONENTS * KICKOFF RETURNS King LG King TM Boone Singletary Dell Beck TEAM OPPONENTS * FIELD GOALS Fairbairn Ammendola Ogunbowale TEAM OPPONENTS Fairbairn: (35G,38G,39G)((50G)()()()()()()()	$\begin{array}{c c c c c c c c c c c c c c c c c c c $
NET PUNTING AVG. PENALTIES/YARDS FUMBLES/BALL LOS TOUCHDOWNS Rushing Passing Returns * SCORE BY PERIC TEAM OPPONENTS * SCORING T Fairbairn Dell N. Collins Schultz Ammendola Stroud Singletary Beck Pierce Brown Jordan Woods Ogunbowale TEAM Schults 2-Pt Conv: Strou SACKS: Greenard M. Collins 3.5, K. Davis 1, C. H Byder LG 1, Perr FUM/LOST: Stroud	59/42.8 84/719 31 9 21 1 0DS Q1 Q2 31 9 21 1 0DS Q1 Q2 58 65 43 9 21 1 0 0 0 0 1 0 0 0 0 0 1 1 1 1 1 2 1 1 2 1 1 1 2 1 1 1 1 1 1 1 1	53/42.0 80/671 16/8 29 15 14 0 Q4 OT PTS 87 0 287 77 0 279 FG S PTS 18/19 0 68 0 42 0 36 0 30 6/ 9 0 28 0 20 0 18 0 12 0 6 1/ 1 0 3 25/29 0 287 25/30 0 279 4 Cankins 5,) 2, OPP 37 3000ne 1/0,	OPPONENTS * PUNTING Johnston Zentner TM TEAM OPPONENTS * PUNT RETURNS Dell Woods King LG King TM Sims TEAM OPPONENTS * KICKOFF RETURNS King LG King TM Boone Singletary Dell Beck TEAM OPPONENTS * FIELD GOALS Fairbairn Ammendola Ogunbowale TEAM OPPONENTS Fairbairn: (35G,38G 33G)(36G,38G,39G)((50G)()()()()	$\begin{array}{c c c c c c c c c c c c c c c c c c c $
NET PUNTING AVG. PENALTIES/YARDS FUMBLES/BALL LOS TOUCHDOWNS Rushing Passing Returns * SCORE BY PERIC TEAM OPPONENTS * SCORING T Fairbairn Dell N. Collins Schultz Ammendola Stroud Singletary Beck Pierce Brown Jordan Woods Ogunbowale TEAM Schults 2-Pt Conv: Strou SACKS: Greenard M. Collins 3.5, K. Davis 1, C. H Byder LG 1, Perr FUM/LOST: Stroud	59/42.8 84/719 ST 14/6 9 21 1 0 2 65 43 9 21 1 0 0 0 0 1 0 0 0 1 1 0 0 0 0 1 1 3 0 2 0 1 0 3 0 2 1 1 1 2 0 1 0 1 1 1 1 1 1 1 1 1 1 1 1 1 1 1 1 1 1 1 1 1 1	53/42.0 80/671 16/8 29 15 14 0 Q4 OT PTS 87 0 287 77 0 279 FG S PTS 18/19 0 68 0 42 0 36 0 30 6/ 9 0 28 0 20 0 18 0 12 0 6 1/ 1 0 3 25/29 0 287 25/30 0 279 4 Cankins 5,) 2, OPP 37 3000ne 1/0,	OPPONENTS * PUNTING Johnston Zentner TM TEAM OPPONENTS * PUNT RETURNS Dell Woods King LG King TM Sims TEAM OPPONENTS * KICKOFF RETURNS King LG King TM Boone Singletary Dell Beck TEAM OPPONENTS * FIELD GOALS Fairbairn Ammendola Ogunbowale TEAM OPPONENTS Fairbairn: (35G,38G 33G)(36G,38G,39G)((50G)()()()()	$\begin{array}{c c c c c c c c c c c c c c c c c c c $
NET PUNTING AVG. PENALTIES/YARDS FUMBLES/BALL LOS TOUCHDOWNS Rushing Passing Returns * SCORE BY PERIC TEAM OPPONENTS * SCORING T Fairbairn Dell N. Collins Schultz Ammendola Stroud Singletary Beck Pierce Brown Jordan Woods Ogunbowale TEAM Source Denvents 2-Pt Conv: Strou SACKS: Greenard M. Collins 3.5, K. Davis 1, C. F Hyder LG 1, Pern FUM/LOST: Stroud Dell 1/0, King(I	59/42.8 84/719 ST 14/6 9 21 1 0 2 65 43 9 21 1 0 0 0 0 1 0 0 0 1 1 0 0 0 0 1 1 3 0 2 0 1 0 3 0 2 1 1 1 2 0 1 0 1 1 1 1 1 1 1 1 1 1 1 1 1 1 1 1 1 1 1 1 1 1	53/42.0 80/671 16/8 29 15 14 0 Q4 OT PTS 87 0 287 77 0 279 FG S PTS 18/19 0 68 0 42 0 36 0 30 6/ 9 0 28 0 20 0 18 0 12 0 6 1/ 1 0 3 25/29 0 287 25/30 0 279 4 Cankins 5,) 2, OPP 37 3000ne 1/0,	OPPONENTS * PUNTING Johnston Zentner TM TEAM OPPONENTS * PUNT RETURNS Dell Woods King LG King TM Sims TEAM OPPONENTS * KICKOFF RETURNS King LG King TM Boone Singletary Dell Beck TEAM OPPONENTS * FIELD GOALS Fairbairn Ammendola Ogunbowale TEAM OPPONENTS Fairbairn: (35G,38G,39G)((50N,58N)(29G,38G,0))	$\begin{array}{c c c c c c c c c c c c c c c c c c c $
NET PUNTING AVG. PENALTIES/YARDS FUMBLES/BALL LOS TOUCHDOWNS Rushing Passing Returns * SCORE BY PERIC TEAM OPPONENTS * SCORING T Fairbairn Dell N. Collins Schultz Ammendola Stroud Singletary Beck Pierce Brown Jordan Woods Ogunbowale TEAM Source Denvents 2-Pt Conv: Strou SACKS: Greenard M. Collins 3.5, K. Davis 1, C. F Hyder LG 1, Pern FUM/LOST: Stroud Dell 1/0, King(I	59/42.8 84/719 ST 14/6 9 21 1 0 2 65 43 9 21 1 0 0 0 0 1 0 0 0 1 1 0 0 0 0 1 1 3 0 2 0 1 0 3 0 2 1 1 1 2 0 1 0 1 1 2 0 1 1 1 1 3 0 2 1 3 0 1 1 1 1 1 1 2 1	53/42.0 80/671 16/8 29 15 14 0 Q4 OT PTS 87 0 287 77 0 279 FG S PTS 18/19 0 68 0 42 0 36 0 30 6/ 9 0 28 0 20 0 18 0 12 0 6 1/ 1 0 3 25/29 0 287 25/30 0 279 4 Cankins 5,) 2, OPP 37 3000ne 1/0,	OPPONENTS * PUNTING Johnston Zentner TM TEAM OPPONENTS * PUNT RETURNS Dell Woods King LG King TM Sims TEAM OPPONENTS * KICKOFF RETURNS King LG King TM Boone Singletary Dell Beck TEAM OPPONENTS * FIELD GOALS Fairbairn Ammendola Ogunbowale TEAM OPPONENTS Fairbairn: (35G,38G,33G)((50G)()()()()()()) Ammendola: ()()()() OPP: (39G)(42G)(48	$ \begin{array}{c c c c c c c c c c c c c c c c c c c $

31G)(57G)(40G,48G,53G,55N)(34G)(51G,55G,44G)

* PASSING	Att	Cmp	Yds	Cmp%	Yds/Att	TD	TD%	Int	Int%	Long	Sack	/Lost	Rating
Stroud	441	275	3631	62.4	8.23	20	4.5	5	1.1	75t	35/	301	98.7
Mills	7	3	24	42.9	3.43	0	0.0	0	0.0	18	1/	3	52.1
Singletary	1	1	6	100.0	6.00	1	100.0	0	0.0	6t	0/	0	131.3
Dell	0	0	0			0		0			1/	1	
TEAM	449	279	3661	62.1	8.15	21	4.7	5	1.1	75t	37/	305	98.8
OPPONENTS	445	306	3436	68.8	7.72	14	3.1	11	2.5	64t	31/	226	91.7

GAME PREVIEW

REGULAR SEASON: THE LAST TIME THE TENNESSEE TITANS ...

GAMES WON

WON BY SCORING IN THE LAST TWO MINUTES **OF REGULATION**

By Titans-Derrick Henry 3-yard run and Nick Folk PAT (1:49 remaining) at Miami, 12/11/23 (W)

By Opponents—Cameron Dicker 43-vard field goal (0:04 remaining), at Los Angeles Chargers, 12/18/22 (L)

WON OVERTIME GAME

By Titans-at Tennessee 27, L.A. Chargers 24, 9/17/23 (W)

By Opponents-Indianapolis 31, at Tennessee 28, 12/3/23 (L)

WON BY 20 OR MORE POINTS

- By Titans-at Tennessee 27, Cincinnati 3, 10/1/23 (W)
- By Opponents-Tennessee 14, at Jacksonville 34, 11/19/23 (L)

WON BY SHUTOUT

By Titans-at Tennessee 20, Jacksonville 0, 12/12/21 (W) By Opponents-at Denver 16, Tennessee 0, 10/13/19 (L)

TEAM SCORING

SCORED 50 POINTS

By Titans—Never in Titans era (since 1999) By Oilers-Houston 58, vs. Cleveland 14, 12/9/90 (W) By Opponents-at Houston 57, Tennessee 14, 10/1/17 (L)

SCORED 40 POINTS

By Titans-at Houston 38, Tennessee 41, 1/3/21 (W) By Opponents-Tennessee 7, at Buffalo 41, 9/19/22 (L)

SCORED 20 POINTS IN A QUARTER

By Titans-21 points in second quarter, vs. Cincinnati, 10/1/23 (W) By Opponents-24 points in third guarter, at

Buffalo, 9/19/22 (L)

SCORED 30 POINTS IN A HALF

By Titans-35 points in first half, at Indianapolis, 11/29/20 (W)

By Opponents-38 points in first half, vs. Cleveland, 12/6/20 (L)

SCORED TOUCHDOWNS ON OFFENSE, DEFENSE AND SPECIAL TEAMS

By Titans-One rushing, two interception returns, two punt returns, vs. Jacksonville, 12/30/12 (W)

By Opponents-Four passing, one interception return, two punt returns, at Oakland, 9/29/02 (L)

SCORED A TOUCHDOWN ON FIRST OFFENSIVE POSSESSION

By Titans-Derrick Henry 22-yard run, vs. Indianapolis, 12/3/23 (L)

By Opponents-Alec Pierce 36-yard reception, vs. Indianapolis, 12/3/23 (L)

TEAM YARDAGE TOTALS

500 TOTAL NET YARDS

By Titans—at Seattle (532 yards), 9/19/21 (W) By Opponents-vs. Kansas City (530 yards), 11/10/19 (W)

400 TOTAL NET YARDS

By Titans—at Miami (403 yards), 12/11/23 (W) By Opponents-at Indianapolis (429 yards), 10/8/23 (L)

TEAM DEFENSE

HELD OPPONENT WITHOUT A TOUCHDOWN

By Titans-at Tennessee 27, Cincinnati 3, 10/1/23 (W)

By Opponents-at Tampa Bay 20, Tennessee 6, 11/12/23 (L)

HELD OPPONENT TO 200 OR FEWER NET YARDS OF OFFENSE

By Titans-at Houston (161 yards), 10/30/22 (W)

By Opponents-at Cleveland (94 net yards), 9/24/23 (L)

HELD OPPONENT TO 50 OR FEWER YARDS RUSHING

By Titans—at Jacksonville (19 yards), 1/7/23 (L) By Opponents-at Tampa Bay (42 yards), 11/12/23 (L)

HELD OPPONENT TO 100 OR FEWER NET YARDS PASSING

By Titans—at Miami (78 net yards), 10/8/17 (L) By Opponents-at Cleveland (68 net yards), 9/24/23 (L)

SEVEN OR MORE SACKS BY TEAM

By Titans—at Arizona (8 sacks), 12/10/17 (L) By Opponents—at N.Y. Jets (7 sacks), 10/3/21 (L)

SIX OR MORE SACKS BY TEAM

By Titans—vs. Atlanta (6 sacks), 10/29/23 (W) By Opponents-vs. Indianapolis (6 sacks), 12/3/23 (L)

FIVE OR MORE SACKS BY TEAM

By Titans—at Miami (5 sacks), 12/11/23 (W) By Opponents-vs. Indianapolis (6 sacks), 12/3/23 (L)

FORCED FIVE OR MORE OPPONENT TURNOVERS

By Titans-vs. N.Y. Jets (4 interceptions, 1 fumble), 12/17/12 (W)

By Opponents-vs. Houston (4 interceptions, 1 fumble), 11/21/21 (L)

FORCED FOUR OR MORE OPPONENT **TURNOVERS**

By Titans-vs. Jacksonville (4 interceptions, 0 fumbles), 12/12/21 (W)

By Opponents-vs. Jacksonville (1 interception, 3 fumbles), 12/11/22 (L)

SPECIAL TEAMS

KICKOFF RETURNED FOR TOUCHDOWN

By Titans-A.J. Brown (42 yards) at Indianapolis, 11/29/20 (W)

By Opponents-Jakeem Grant (102 yards) at Miami, 9/9/18 (L)

OPENING KICKOFF RETURNED FOR TOUCHDOWN

By Titans-Derrick Mason (101 yards) at Cincinnati, 11/18/01 (W) By Opponents-Josh Huff (107 yards) at Philadelphia, 11/23/14 (L)

PUNT RETURNED FOR TOUCHDOWN

By Titans-Darius Reynaud (twice-69 yards and 81 yards) vs. Jacksonville, 12/30/12 (W) By Opponents-Jakeem Grant (74 yards) at Miami, 10/9/16 (W)

FIELD GOAL BLOCKED

By Titans-Denico Autry at Miami (Jason Sanders), 12/11/23 (W)

By Opponents-Justin Reid, vs. Houston (Stephen Gostkowski), 10/18/20 (W)

FIELD GOAL BLOCKED, RETURNED FOR TD

By Titans-Tye Smith (63 yards) at Indianapolis (Adam Vinatieri's FG blocked by Dane Cruikshank), 12/1/19 (W)

By Opponents-Rob Morris (68 yards) at Indianapolis (Gary Anderson's FG blocked by Montae Reagor), 12/5/04 (L)

PUNT BLOCKED

By Titans-Tim Shaw vs. Pittsburgh (Drew Butler), 10/11/12 (W)

By Opponents-Nick Cross, vs. Indianapolis (Ryan Stonehouse), 12/3/23 (L)

PUNT BLOCKED AND RETURNED FOR TD

By Titans-Jason McCourty vs. Indianapolis (Pat McAfee's punt blocked by Patrick Bailey and recovered in end zone by McCourty), 10/30/11 (W)

By Opponents-Grant Stuard (18 yards), vs. Indianapolis (Ryan Stonehouse's punt blocked by Nick Cross), 12/3/23 (L)

FIVE FIELD GOALS

By Titans-Nick Folk (5) at New Orleans, 9/10/23 (L)

Bv Opponents-Justin Tucker (6), vs. Baltimore, 10/15/23 (L)

FOUR FIELD GOALS

By Titans-Nick Folk (5) at New Orleans, 9/10/23 (L)

By Opponents-Matt Gay (4), vs. Indianapolis, 12/3/23 (L)

THREE FIELD GOALS

By Titans-Nick Folk (3) at Pittsburgh, 11/2/23 (L)

By Opponents-Matt Gay (4), vs. Indianapolis, 12/3/23 (L)

PLAYER NOTES

MEDIA

STATISTICS

REGULAR SEASON: THE LAST TIME THE TENNESSEE TITANS...

SUCCESSFUL ONSIDE KICK

By Titans—Rob Bironas kicks and Daimion Stafford recovers, vs. Arizona, 12/15/13 (L) **By Opponents**—Connar Barth kicks and Adrian Amos recovers, at Chicago, 11/27/16 (W)

MISSED PAT

By Titans—Nick Folk vs. Indianapolis, 12/3/23 (L)

By Opponents— Justin Tucker (kick blocked), vs. Baltimore, 10/15/23 (L)

TWO-POINT CONVERSIONS

TWO-POINT CONVERSION MADE

By Titans—Nick Westbrook-Ikhine (pass from Will Levis) at Miami, 12/11/23 (W) **By Opponents**—Trey Pipkins (pass from Justin Herbert), vs. L.A. Chargers, 9/17/23 (W)

TWO-POINT CONVERSION FAILED

By Titans—vs. Cleveland (run failed), 12/6/20 (L)

By Opponents—vs. Houston (pass failed, 12/24/22 (L)

DEFENSIVE TWO-POINT CONVERSION

By Titans—Amani Hooker vs. Indianapolis, 12/3/23 (L)

INDIVIDUAL OFFENSIVE PERFORMANCES

INDIVIDUAL WITH 200 SCRIMMAGE YARDS

By Titans—Derrick Henry (228 yards) at Houston, 10/30/22 (W) By Opponents—Todd Gurley (276 yards), vs. Los Angeles Rams, 12/24/17 (L)

RUSHING TOUCHDOWN AND RECEIVING TOUCHDOWN

By Titans—Derrick Henry (1 rushing, 1receiving) at Carolina, 11/3/19 (L)By Opponents—Jerome Ford (1 rushing, 1receiving), at Cleveland, 9/24/23 (L)

RUSHING TOUCHDOWN AND PASSING TOUCHDOWN

By Titans—Derrick Henry (1 passing, 1 rushing) vs. Cincinnati, 10/1/23 (W)

By Opponents—Trevor Lawrence (2 passing, 2 rushing), at Jacksonville, 11/19/23 (L)

INDIVIDUAL RUSHING

200 YARDS RUSHING

By Titans—Derrick Henry (219 yards) at Houston, 10/30/22 (W) By Opponents—Le'Veon Bell (204 yards) vs. Pittsburgh, 11/17/14 (L)

150 YARDS RUSHING

By Titans—Derrick Henry (219 yards) at Houston, 10/30/22 (W) By Opponents—Zack Moss (165 yards), at Indianapolis, 10/8/23 (L)

100 YARDS RUSHING

By Titans—Derrick Henry (102 yards) vs. Indianapolis, 12/3/23 (L) By Opponents—Zack Moss (165 yards), at

Indianapolis, 10/8/23 (L)

CONSECUTIVE 100-YARD RUSHING GAMES

By Titans— Derrick Henry vs. Jacksonville, 12/11/22 (L); at Los Angeles Chargers, 12/18/22 (L); vs. Houston, 12/24/22 (L)

30 OR MORE CARRIES

By Titans—Derrick Henry (30 carries) at Jacksonville, 1/7/23 (L)

By Opponents—Melvin Gordon (32 carries) at San Diego, 11/6/16 (L)

RUSHING PLAY OF 80 OR MORE YARDS

By Titans—Derrick Henry (94 yards) vs. Houston, 10/18/20 (W)

By Opponents—Lamar Miller (97 yards), at Houston, 11/26/18 (L)

RUSHING PLAY OF 50 OR MORE YARDS

By Titans—Derrick Henry (63 yards) vs. Baltimore, 10/15/23 (L)

By Opponents—Zack Moss (56 yards), at Indianapolis, 10/8/23 (L)

THREE TOUCHDOWNS RUSHING

By Titans—Derrick Henry (3) vs. Buffalo, 10/18/21 (W)

By Opponents—Corey Dillon (4) at Cincinnati, 12/4/97 (L)

TWO TOUCHDOWNS RUSHING

By Titans—Derrick Henry (2) at Miami, 12/11/23 (W)

By Opponents—Raheem Mostert (2), at Miami, 12/11/23 (W)

INDIVIDUAL PASSING

400 YARDS PASSING

By Titans—Ryan Fitzpatrick (402 yards) vs. Arizona, 12/15/13 (L)

By Opponents—Patrick Mahomes (446 yards), at Kansas City, 11/6/22 (L)

300 YARDS PASSING

By Titans—Will Levis (327 yards) at Miami, 12/11/23 (W)

By Opponents—Gardner Minshew II (312 yards), vs. Indianapolis, 12/3/23 (L)

CONSECUTIVE 300-YARD PASSING GAMES

By Titans—Matt Hasselbeck vs. Baltimore (358 yards), 9/18/11 (W), vs. Denver (311 yards), 9/25/11 (W)

FIVE TOUCHDOWN PASSES

By Titans—Steve McNair vs. Jacksonville, 12/26/99 (W)

By Opponents—Blake Bortles vs. Jacksonville, 12/6/15 (W)

FOUR TOUCHDOWN PASSES

By Titans—Will Levis vs. Atlanta, 10/29/23 (W)

By Opponents—Josh Allen, at Buffalo, 9/19/22 (L)

50 OR MORE PASS ATTEMPTS

By Titans—Ryan Tannehill (52 att) vs. Houston, 11/21/21 (L)

By Opponents—Patrick Mahomes (68), at Kansas City, 11/6/22 (L)

40 OR MORE PASS ATTEMPTS

By Titans—Ryan Tannehill (52 att) vs. Houston, 11/21/21 (L)

By Opponents—Gardner Minshew II (42), vs. Indianapolis, 12/3/23 (L)

30 OR MORE COMPLETIONS

By Titans—Ryan Tannehill (35 comp) vs. Houston, 11/21/21 (L) By Opponents—Trevor Lawrence (30 comp), vs. Jacksonville, 12/11/22 (L)

NO SACKS ALLOWED

By Titans—vs. Buffalo, 10/18/21 (W) By Opponents—at Pittsburgh, 11/2/23 (L)

COMPLETION OF 80 OR MORE YARDS By Titans—Ryan Tannehill (91 yards) at Oakland, 12/8/19 (W) By Opponents—Jared Goff (80 yards), vs. Los Angeles Rams, 12/24/17 (L)

COMPLETION OF 50 OR MORE YARDS

By Titans—Will Levis (61 yards) vs. Atlanta, 10/29/23 (W)

By Opponents—Gardner Minshew II (55 yards), vs. Indianapolis, 12/3/23 (L)

INDIVIDUAL RECEIVING

200 YARDS RECEIVING

By Titans—Kenny Britt (225 yards) vs. Philadelphia, 10/24/10 (W)

By Opponents—DeAndre Hopkins (238 yards) at Houston, 11/30/14 (L)

150 YARDS RECEIVING

By Titans—A.J. Brown (155 yards) at Indianapolis, 10/31/21 (W) By Opponents—Evan Engram (162 yards), vs. Jacksonville, 12/11/22 (L)

100 YARDS RECEIVING

By Titans—DeAndre Hopkins (124 yards) at Miami, 12/11/23 (W)

By Opponents—Michael Pittman Jr. (105 yards) and Alec Pierce (100 yards), vs. Indianapolis, 12/3/23 (L)

CONSECUTIVE 100-YARD RECEIVING GAMES

By Titans—A.J. Brown vs. Kansas City (133 yards), 10/24/21 (W), at Indianapolis (155 yards), 10/31/21 (W)

10 OR MORE RECEPTIONS

By Titans—A.J. Brown (11 rec.) vs. San Francisco, 12/23/21 (W)

By Opponents—Michael Pittman Jr. (11 rec.), vs. Indianapolis, 12/3/23 (L)

STATISTICS

REGULAR SEASON: THE LAST TIME THE TENNESSEE TITANS ...

RECEPTION OF 80 OR MORE YARDS

By Titans—A.J. Brown (91 yards) at Oakland, 12/8/19 (W) By Opponents—Todd Gurley (80 yards), vs.

Los Angeles Rams, 12/24/17 (L)

RECEPTION OF 50 OR MORE YARDS

By Titans—DeAndre Hopkins (61 yards) vs. Atlanta, 10/29/23 (W)

By Opponents—Alec Pierce (55 yards), vs. Indianapolis, 12/3/23 (L)

THREE TOUCHDOWN RECEPTIONS

By Titans—DeAndre Hopkins vs. Atlanta, 10/29/23 (W) By Opponents—Stefon Diggs, at Buffalo,

9/19/22 (L)

TWO TOUCHDOWN RECEPTIONS

By Titans—DeAndre Hopkins (3) vs. Atlanta,
10/29/23 (W)By Opponents—Calvin Ridley (2), at
Jacksonville, 11/19/23 (L)

COMBINED OFFENSIVE PERFORMANCES BY TEAMMATES

100-YARD RUSHER AND 100-YARD RECEIVER

By Titans—Derrick Henry (101 rush.) and DeAndre Hopkins (128 rec.) DeAndre Hopkins vs. Atlanta, 10/29/23 (W)

By Opponents—AJ Dillon (124 rush.) and Davante Adams (142 rec.), at Green Bay, 12/27/20 (L)

By One Player (Opponent)—Todd Gurley (118 rush. and 158 receiving), vs. Los Angeles Rams, 12/24/17 (L)

100-YARD RUSHER, 100-YARD RECEIVER AND 300-YARD PASSER IN A GAME

By Titans—Derrick Henry (182 rush.), Julio Jones (128 rec.) and Ryan Tannehill (347 pass.) at Seattle, 9/19/21 (W)

By Opponents—Todd Gurley (118 rush. and 158 rec.) and Jared Goff (301 pass.), vs. Los Angeles Rams, 12/24/17 (L)

300-YARD PASSER AND 100-YARD RECEIVER IN A GAME

By Titans—Will Levis (327 pass.) and DeAndre Hopkins (124 rec.) at Miami, 12/11/23 (W)

By Opponents—Gardner Minshew II (312 pass.), Michael Pittman Jr. (105 rec.) and Alec Pierce (100 rec.), vs. Indianapolis, 12/3/23 (L)

100-YARD RUSHER AND 300-YARD PASSER IN A GAME

By Titans—Derrick Henry (182 rush.) and Ryan Tannehill (347 pass.) at Seattle, 9/19/21 (W)

By Opponents— Gardner Minshew II (339 pass.) and James Robinson (102 rush.), vs. Jacksonville, 9/20/20 (W)

TWO 100-YARD RUSHERS IN A GAME

By Titans—Dontrell Hilliard (131 yards) and D'Onta Foreman (109), at New England, 11/28/21 (L)

By Opponents—Arian Foster (115 yards) and Ben Tate (104 yards) vs. Houston, 10/23/11 (L)

TWO 100-YARD RECEIVERS IN A GAME

By Titans—Justin Hunter (109 yards) and Kendall Wright (103 yards) at Oakland, 11/24/13 (W)

By Opponents—Michael Pittman Jr. (105 rec.) and Alec Pierce (100 rec.), vs. Indianapolis, 12/3/23 (L)

INDIVIDUAL DEFENSE

INTERCEPTION RETURNED FOR TOUCHDOWN

By Titans— Andrew Adams (76 yards) against Indianapolis, 10/23/22 (W) By Opponents—Zach Sieler (5 yards), at Miami,

12/11/23 (W)

FUMBLE RETURNED FOR TOUCHDOWN

By Titans—Kevin Byard (30 yards) at Jacksonville, 10/10/21 (W)

By Opponents—Josh Allen (37 yards) at Jacksonville, 1/7/23 (L)

SAFETY SCORED

By Titans—Browns quarterback Baker Mayfield sacked in end zone by Cameron Wake, at Cleveland, 9/8/19 (W)

By Opponents—Ryan Tannehill sacked in end zone by Romeo Okwara vs. Detroit, 12/20/20 (W)

THREE INTERCEPTIONS

By Titans—Kevin Byard (3) at Cleveland, 10/22/17 (W)

By Opponents—Glover Quin (3) at Houston, 11/28/10 (L)

TWO INTERCEPTIONS

By Titans—Kevin Byard (2) vs. Dallas, 12/29/22 (L)

By Opponents—Desmond King (2), vs. Houston, 11/21/21 (L)

THREE SACKS

By Titans—Harold Landry III (3.0) at Miami, 12/11/23 (W)

By Opponents—Myles Garrett (3.5), at Cleveland, 9/24/23 (L)

POSTSEASON: THE LAST TIME THE TENNESSEE TITANS ...

GAMES WON (PLAYOFFS)

WON BY SCORING IN THE LAST TWO MINUTES

OF REGULATION By Titans—Gary Anderson 46-yard field goal with 0:29 remaining, at Baltimore, 1/3/04 (W)

By Opponents—Evan McPherson 52-yard field goal with 0:00 remaining, vs. Cincinnati, 1/22/22 (L)

WON OVERTIME GAME

By Titans—Tennessee 34, vs. Pittsburgh 31, 1/11/03 (W)

By Opponents—at Buffalo 41, Houston 38, 1/3/93 (L)

WON BY 20 OR MORE POINTS

By Titans/Oilers—Never Happened By Opponents—at New England 35, Tennessee 14, 1/13/18 (L)

WON BY SHUTOUT

By Titans/Oilers—Never Happened By Opponents—Never Happened

TEAM SCORING (PLAYOFFS)

SCORED 50 POINTS

By Titans/Oilers—Never Happened By Opponents—at Oakland 56, Houston 7, 12/21/69 (L)

SCORED 40 POINTS

By Titans/Oilers—Never Happened

By Opponents—at Oakland 41, Tennessee 24, 1/19/03 (L)

SCORED 20 POINTS IN A QUARTER

By Titans—Never in Titans era (since 1999) **By Oilers**—21 points in second quarter, at Buffalo, 1/3/93 (L)

By Opponents—21 points in second quarter, at New England, 1/13/18 (L)

SCORED 30 POINTS IN A HALF

By Titans/Oilers—Never Happened By Opponents—35 points in second half, at Buffalo, 1/3/93 (L) SCORED TOUCHDOWNS ON OFFENSE, DEFENSE AND SPECIAL TEAMS

By Titans/Oilers—Never Happened By Opponents—Never Happened

SCORED A TOUCHDOWN ON FIRST OFFENSIVE POSSESSION

By Titans—Anthony Firkser 12-yard pass from Ryan Tannehill, at New England, 1/4/20 (W) By Opponents—Bethel Johnson 41-yard pass from Tom Brady, at New England, 1/10/04 (L)

TEAM YARDAGE TOTALS (PLAYOFFS)

500 TOTAL NET YARDS

By Titans/Oilers—Never Happened By Opponents—at Baltimore (530 yards), 1/11/20 (W)

400 TOTAL NET YARDS

By Titans—vs. Pittsburgh (430 yards), 1/11/03 (W)

By Opponents—vs Baltimore (401 yards), 1/10/21 (L)

GAME PREVIEW

MEDIA

POSTSEASON: THE LAST TIME THE TENNESSEE TITANS ...

TEAM DEFENSE (PLAYOFFS)

HELD OPPONENT WITHOUT A TOUCHDOWN

By Titans—Never in Titans era (since 1999) By Oilers—Houston 10, at San Diego 3, 12/24/61 (W) By Opponents—at San Diego 17, Tennessee 6,

1/6/08 (L)

HELD OPPONENT TO 200 OR FEWER NET YARDS OF OFFENSE

By Titans—vs. Baltimore (134 net yards), 1/7/01 (L)

By Opponents—vs. Buffalo (194 net yards), 1/8/00 (W)

HELD OPPONENT TO 50 OR FEWER YARDS RUSHING

By Titans—vs. Baltimore (50 yards), 1/10/09 (L) By Opponents—vs. Kansas City (39 yards), 1/16/94 (L)

HELD OPPONENT TO 100 OR FEWER NET YARDS PASSING

By Titans—vs. Buffalo (97 net yards), 1/8/00 (W)

By Opponents—at Baltimore (83 net yards), 1/11/20 (W)

SEVEN OR MORE SACKS BY TEAM

By Titans/Oilers—vs. Cincinnati (9 sacks), 1/22/22 (L) By Opponents—at New England (8 sacks), 1/13/18 (L)

SPECIAL TEAMS (PLAYOFFS)

KICKOFF RETURNED FOR TOUCHDOWN

By Titans—Derrick Mason (80 yards) at Jacksonville, 1/23/00 (W) By Opponents—Never Happened

RETURNED OPENING KICKOFF FOR TOUCHDOWN

By Titans/Oilers—Never Happened

By Opponents—Never Happened

PUNT RETURNED FOR TOUCHDOWN

By Titans/Oilers—Never Happened

By Opponents—Never Happened

FIELD GOAL BLOCKED

By Titans/Oilers—Never Happened By Opponents—Richard Seymour at New England (Gary Anderson), 1/10/04 (L)

FIELD GOAL BLOCKED, RETURNED FOR TD

By Titans/Oilers—Never Happened

By Opponents—Anthony Mitchell (90 yards) vs. Baltimore (Al Del Greco's FG blocked by Keith Washington), 1/7/01 (L)

PUNT BLOCKED

By Titans—Chris Coleman vs. Baltimore (Kyle Richardson, twice), 1/7/01 (L) By Opponents—Jerry Olsavsky vs. Pittsburgh (Greg Montgomery), 12/31/89 (L)

PUNT BLOCKED AND RETURNED FOR TD By Titans/Oilers—Never Happened

By Opponents-Never Happened

FIVE FIELD GOALS

By Titans/Oilers—Never Happened By Opponents—Never Happened

FOUR FIELD GOALS

By Titans—Al Del Greco at Indianapolis, 1/16/00 (W) By Opponents—Evan McPherson, vs. Cincinnati, 1/22/22 (L)

THREE FIELD GOALS

By Titans—Al Del Greco (4) at Indianapolis, 1/16/00 (W)

By Opponents—Evan McPherson (4), vs. Cincinnati, 1/22/22 (L)

MISSED PAT (KICK)

By Titans/Oilers—Never Happened By Opponents—David Treadwell (Wide Left) at Denver, 1/4/92 (L)

TWO-POINT CONVERSIONS (PLAYOFFS)

TWO-POINT CONVERSION MADE

By Titans/Oilers—Never Happened By Opponents—Plaxico Burress (pass from Hines Ward) vs. Pittsburgh, 1/11/03 (W)

TWO-POINT CONVERSION FAILED

By Titans—vs. Cincinnati (run failed), 1/22/22 (L)

By Opponents—at Baltimore (pass failed), 1/11/20 (W)

INDIVIDUAL OFFENSIVE PERFORMANCES (PLAYOFFS)

INDIVIDUAL WITH 200 SCRIMMAGE YARDS

By Titans—Derrick Henry (202 yards) at Baltimore, 1/11/20 (W)

By Opponents—Never Happened

RUSHING TOUCHDOWN AND RECEIVING TOUCHDOWN

By Titans—Never in Titans era (since 1999) By Oilers—Allen Pinkett at Cleveland, 12/24/88 (W)

By Opponents—James White at New England, 1/13/18 (L)

RUSHING TOUCHDOWN AND PASSING TOUCHDOWN

By Titans—Ryan Tannehill at Baltimore, 1/11/20 (W)

By Opponents—Patrick Mahomes at Kansas City, 1/19/20 (L)

INDIVIDUAL RUSHING (PLAYOFFS)

200 YARDS RUSHING

By Titans/Oilers—Never Happened By Opponents—Never Happened

150 YARDS RUSHING

By Titans—Derrick Henry (195 yards) at Baltimore, 1/11/20 (W)

By Opponents—Paul Lowe (165 yards) vs. Los Angeles Chargers, 1/1/61 (W)

100 YARDS RUSHING

By Titans—Derrick Henry (195 yards) at Baltimore, 1/11/20 (W)

By Opponents—Lamar Jackson (136 yards), vs. Baltimore, 1/10/21 (L)

CONSECUTIVE 100-YARD RUSHING GAMES

By Titans—Derrick Henry at New England (182 yards), 1/4/20 (W), at Baltimore (195 yards), 1/11/20 (W)

30 OR MORE CARRIES

By Titans—Derrick Henry (30) at Baltimore, 1/11/20 (W) By Opponents—Never Happened

RUSHING PLAY OF 80 OR MORE YARDS

- By Titans/Oilers—Never Happened
- By Opponents—Never Happened

RUSHING PLAY OF 50 OR MORE YARDS

By Titans—Derrick Henry (66 yards) at Baltimore, 1/11/20 (W) By Opponents—Never Happened

THREE TOUCHDOWNS RUSHING

By Titans/Oilers—Never Happened By Opponents—Never Happened

TWO TOUCHDOWNS RUSHING

By Titans—Steve McNair at Oakland, 1/19/03 (L)

By Opponents—Antowain Smith vs. Buffalo, 1/8/00 (W)

INDIVIDUAL PASSING (PLAYOFFS)

400 YARDS PASSING

By Titans/Oilers—Never Happened By Opponents—Kurt Warner (414 yards) vs. St. Louis, 1/30/00 (L)

300 YARDS PASSING

- **By Titans**—Steve McNair (338 yards) vs. Pittsburgh, 1/11/03 (W)
- **By Opponents**—Joe Burrow (348 yards), vs. Cincinnati, 1/22/22 (L)

CONSECUTIVE 300-YARD PASSING GAMES Playoffs:

By Titans/Oilers—Never Happened

STATISTICS

Page 109

POSTSEASON: THE LAST TIME THE TENNESSEE TITANS ...

FIVE TOUCHDOWN PASSES

By Titans/Oilers—Never Happened By Opponents—Daryle Lamonica (6) at Oakland, 12/21/69 (L)

FOUR TOUCHDOWN PASSES

By Titans—Never in Titans era (since 1999) By Oilers—Warren Moon at Buffalo, 1/3/93 (L)

By Opponents—Frank Reich at Buffalo, 1/3/93 (L)

50 OR MORE PASS ATTEMPTS

By Titans—Never in Titans era (since 1999) **By Oilers**—Warren Moon (50 att) at Buffalo, 1/3/93 (L)

By Opponents—Lamar Jackson (59 att), at Baltimore, 1/11/20 (W)

40 OR MORE PASS ATTEMPTS

By Titans—Kerry Collins (42 att) vs. Baltimore, 1/10/09 (L) By Opponents—Lamar Jackson (59 att), at Baltimore, 1/11/20 (W)

30 OR MORE COMPLETIONS

By Titans—Never in Titans era (since 1999) **By Oilers**— Warren Moon (32 comp) vs. Kansas City, 1/16/94 (L)

By Opponents—Lamar Jackson (31 comp), at Baltimore, 1/11/20 (W)

NO SACKS ALLOWED

By Titans—at Baltimore, 1/3/04 (W)

By Opponents—at New England, 1/4/20 (W)

COMPLETION OF 80 OR MORE YARDS

By Titans/Oilers—Never Happened

By Opponents—Never Happened

COMPLETION OF 50 OR MORE YARDS

By Titans—Never in Titans era (since 1999) **By Oilers**— Dan Pastorini (71 yards) at New England, 12/31/78 (L)

By Opponents—Joe Burrow (57 yards), vs. Cincinnati, 1/22/22 (L)

INDIVIDUAL RECEIVING (PLAYOFFS)

200 YARDS RECEIVING

By Titans/Oilers—Never Happened By Opponents—Never Happened

150 YARDS RECEIVING

By Titans/Oilers—Never Happened By Opponents—Isaac Bruce (162 yards) vs. St. Louis, 1/30/00 (L)

100 YARDS RECEIVING

By Titans—A.J. Brown (142 yards) vs. Cincinnati, 1/22/22 (L) **By Opponents**—Ja'Marr Chase (109 yards), vs. Cincinnati, 1/22/22 (L)

CONSECUTIVE 100-YARD RECEIVING GAMES

By Titans—Never in Titans era (since 1999) By Oilers—Ernest Givins at Denver (111 yards), 1/4/92 (L), at Buffalo (117 yards), 1/3/93 (L)

10 OR MORE RECEPTIONS

By Titans—Justin Gage (11 rec.) vs. Baltimore, 1/10/09 (L)

By Opponents—Danny Amendola (11 rec.) at New England, 1/13/18 (L)

RECEPTION OF 80 OR MORE YARDS

By Titans/Oilers—Never Happened By Opponents—Never Happened

RECEPTION OF 50 OR MORE YARDS

By Titans—Never in Titans era (since 1999) By Oilers—Ken Burrough (71 yards) at New England, 12/31/78 (L)

By Opponents—Ja'Marr Chase (57 yards), vs. Cincinnati, 1/22/22 (L)

THREE TOUCHDOWN RECEPTIONS

By Titans/Oilers—Never Happened By Opponents—Andre Reed at Buffalo, 1/3/93 (L)

TWO TOUCHDOWN RECEPTIONS

By Titans/Oilers—Corey Davis at New England, 1/13/18 (L)

By Opponents—Tyreek Hill, at Kansas City, 1/19/20 (L)

COMBINED OFFENSIVE PERFORMANCES BY TEAMMATES (PLAYOFFS)

100-YARD RUSHER AND 100-YARD RECEIVER IN A GAME

By Titans/Oilers—Never Happened By Opponents—Lamar Jackson (136 rush.) and Marquise Brown (109 rec.), vs. Baltimore, 1/10/21 (L)

100-YARD RUSHER, 100-YARD RECEIVER AND 300-YARD PASSER IN A GAME

By Titans/Oilers—Never Happened By Opponents—Lamar Jackson (143 rush.), Lamar Jackson (365 pass.) and Marquis Brown (126 rec.), at Baltimore, 1/11/20 (W)

300-YARD PASSER AND 100-YARD RECEIVER IN A GAME

By Titans—Steve McNair (338 pass.) and Frank Wycheck (123 rec.) vs. Pittsburgh, 1/11/03 (W) By Opponents—Joe Burrow (348 pass.) and Ja'Marr Chase (109 rec.), vs. Cincinnati, 1/22/22 (L)

100-YARD RUSHER AND 300-YARD PASSER IN A GAME

By Titans/Oilers-Never Happened

By Opponents—Lamar Jackson (143 rush. and 365 pass.), at Baltimore, 1/11/20 (W)

TWO 100-YARD RUSHERS IN A GAME

By Titans/Oilers—Never Happened By Opponents—Hewritt Dixon (144 yards) and Pete Banaszak (116 yards) at Oakland, 12/31/67 (L)

TWO 100-YARD RECEIVERS IN A GAME

By Titans—Never in Titans era (since 1999) **By Oilers**—Mike Barber (112 yards) and Ken Burrough (103 yards) at Miami, 12/24/78 (W) **By Opponents**—Chris Chambers (121 yards) and Vincent Jackson (114 yards) at San Diego, 1/6/08 (L)

INDIVIDUAL DEFENSE (PLAYOFFS)

INTERCEPTION RETURNED FOR TOUCHDOWN

- By Titans—Logan Ryan (9 yards) at New England, 1/4/20 (W) By Opponents—Will Demps (56 yards), at Baltimore, 1/3/04 (W)
- FUMBLE RETURNED FOR TOUCHDOWN
 - By Titans/Oilers—Never Happened
 - By Opponents-Never Happened

SAFETY SCORED

By Titans—Josh Evans and Jason Fisk (sacked Mark Brunell), at Jacksonville, 1/23/00 (W) By Opponents— Dan Pastorini ran out of the End Zone, at Miami, 12/24/78 (W)

THREE INTERCEPTIONS

By Titans—Never in Titans era (since 1999) **By Oilers**—Vernon Perry (4*) at San Diego, 12/29/79 (W)

By Opponents—Never Happened

TWO INTERCEPTIONS

By Titans—Never in Titans era (since 1999) By Oilers—Bubba McDowell vs. N.Y. Jets, 12/29/91 (W) By Opponents—Johnny Robinson vs. Dallas Texans, 12/23/62 (L)

THREE SACKS

By Titans—Jeffery Simmons vs. Cincinnati, 1/22/22 (L)

By Opponents—Willie McGinest at New England, 1/10/04 (L)

STATISTICS

TEAM NOTES

MEDIA

Page 111

LAST TIME IN A SEASON THE TITANS ...

TEAM OFFENSE

Ranked 1st in Overall Offense — 1990 Ranked 1st in Rushing Offense — 1967 (AFL) Ranked 1st in Passing Offense — 1992

TEAM DEFENSE

Ranked 1st in Overall Defense — 2000 Ranked 1st in Rushing Defense — 2022 Ranked 1st in Passing Defense — 2000

GAMES WON (REGULAR SEASON)

10 Wins — 2021 (12-5) **11 Wins** — 2021 (12-5) **12 Wins** — 2021 (12-5) **13 Wins** — 2008 (13-3)

ADVANCED IN PLAYOFFS

Wild Card Round — 2021 Divisional Round — 2021 Conference Championship — 2019 Super Bowl — 1999

RUSHING

1,000 Yards — Derrick Henry (1,538), 2022 1,500 Yards — Derrick Henry (1,538), 2022 2,000 Yards — Derrick Henry (2,027), 2020 300 Attempts — Derrick Henry (349), 2022 400 Attempts — Eddie George (403), 2000 10 Touchdowns — Derrick Henry (10), 2023 15 Touchdowns — Derrick Henry (17), 2020

PASSING

3,000 Yards — Ryan Tannehill (3,734), 2021 3,500 Yards — Ryan Tannehill (3,734), 2021 4,000 Yards — Warren Moon (4,690), 1991 400 Attempts — Ryan Tannehill (531), 2021 500 Attempts — Ryan Tannehill (531), 2021 600 Attempts — Warren Moon (655), 1991 20 Touchdowns — Ryan Tannehill (21), 2021 30 Touchdowns — Ryan Tannehill (33), 2020 90.0 Passer Rating — Ryan Tannehill (94.6), 2022 100.0 Passer Rating — Ryan Tannehill (106.5), 2020

RECEIVING

80 Receptions — Delanie Walker (94), 2015
90 Receptions — Delanie Walker (94), 2015
100 Receptions — Haywood Jeffires (100), 1991
1,000 Yards — A.J. Brown (1,075), 2020
1,500 Yards — Charlie Hennigan (1,546), 1964
10 Touchdowns — A.J. Brown (11), 2020
15 Touchdowns — Bill Groman (17), 1961

SCORING

100 Points — Randy Bullock (120), 2021 **110 Points** — Randy Bullock (120), 2021 **120 Points** — Randy Bullock (120), 2021 **130 Points** — Ryan Succop (136), 2017 **30 Field Goals** — Ryan Succop (35), 2017 **35 Field Goals** — Ryan Succop (35), 2017 **10 Touchdowns** — Derrick Henry (13), 2022 **15 Touchdowns** — Derrick Henry (17), 2020

DEFENSE

7 Interceptions — Kevin Byard (8), 2017 8 Interceptions — Kevin Byard (8), 2017 9 Interceptions — Mike Reinfeldt (12), 1979 10 Interceptions — Mike Reinfeldt (12), 1979 10 Sacks — Harold Landry III (12), 2021 12 Sacks — Harold Landry III (12), 2021 14 Sacks — Jevon Kearse (14.5), 1999 150 Tackles — Wesley Woodyard (172), 2017 175 Tackles — Keith Bulluck (180), 2002 200 Tackles — Gregg Bingham (212), 1980

TITANS RECORDS AT A GLANCE

Team record holders in major statistical categories

SCORING

Points (Game) — 30 by Billy Cannon (5 TDs) at N.Y. Titans, 12/10/61 Points (Season) — 136 by Al Del Greco, 1998; by Ryan Succop, 2017 Points (Career) — 1,060 by Al Del Greco, 1991-00 Touchdowns (Game) — 5 by Billy Cannon at N.Y. Titans, 12/10/61 Touchdowns (Season) — 19 by Earl Campbell, 1979 Touchdowns (Career) — 89 by Derrick Henry, 2016-23 Field Goals (Game) — 8 by Rob Bironas at Hou., 10/21/07 Field Goals (Season) — 36 by Al Del Greco, 1998 Field Goals (Career) — 246 by Al Del Greco, 1991-00

RUSHING

Rushing Yards (Game) — 250 by Derrick Henry at Hou., 1/3/21 Rushing Yards (Season) — 2,027 by Derrick Henry, 2020 Rushing Yards (Career) — 10,009 by Eddie George, 1996-03 Rushing Touchdowns (Game) — 4 by Earl Campbell vs. Mia., 11/20/78; Lorenzo White vs. Cle., 12/9/90; Derrick Henry vs. Jax, 12/6/18 Rushing Touchdowns (Season) — 19 by Earl Campbell, 1979 Rushing Touchdowns (Career) — 86 by Derrick Henry, 2016-23

PASSING

Passing Yards (Game) — 527 by Warren Moon at K.C., 12/16/90
Passing Yards (Season) — 4,690 by Warren Moon, 1991
Passing Yards (Career) — 33,685 by Warren Moon, 1984-93
Passing Touchdowns (Game) — 7 by George Blanda vs. N.Y. Titans, 11/19/61
Passing Touchdowns (Season) — 36 by George Blanda, 1961

Passing Touchdowns (Career) — 196 by Warren Moon, 1984-93 Passer Rating (Game) — 158.3 by Chris Chandler at Cin., 9/24/95 Passer Rating (Season) — 117.5 by Ryan Tannehill, 2019 Passer Rating (Career) — 98.0 by Ryan Tannehill, 2019-23

RECEIVING

Receptions (Game) — 13 (three times, last by Drew Bennett at Oak., (12/19/04) Receptions (Season) — 101 by Charlie Hennigan, 1964

Receptions (Career) — 542 by Ernest Givins, 1986-94 Receiving Yards (Game) — 272 by Charlie Hennigan at Bos., 10/13/61 Receiving Yards (Season) — 1,746 by Charlie Hennigan, 1961 Receiving Yards (Career) — 7,935 by Ernest Givins, 1986-94 Receiving Touchdowns (Game) — 3 (18 times, last by DeAndre Hopkins vs. Atl., 10/29/23) Receiving Touchdowns (Season) — 17 by Bill Groman, 1961 Receiving Touchdowns (Career) — 51 by Charlie Hennigan, 1960-66

PUNTING

Punts (Game) — 11 (twice by Rich Camarillo, last at Pit., 12/3/95) Punts (Season) — 96 by Rich Camarillo, 1994 Punts (Career) — 923 by Brett Kern, 2009-21

PUNT RETURNS

Punt Return Yards (Game) — 160 by Darius Reynaud vs. Jax., 12/30/12 Punt Return Average (Season) — 15.4 by Billy Johnson, 1977 Punt Return Average (Career) — 13.2 by Billy Johnson, 1974-80

KICKOFF RETURNS

Kickoff Return Yards (Game) — 240 by Bobby Jancik at Oak., 12/22/63

Kickoff Return Average (Season) — 31.7 by Darius Jennings, 2018 Kickoff Return Average (Career) — 26.5 by Bobby Jancik, 1962-67

INTERCEPTIONS

Interceptions (Game) — 3 (nine times, last by Kevin Byard at Cle., 10/22/17) Interceptions (Season) — 12 by Freddy Glick, 1963; by Mike Reinfeldt, 1979 Interceptions (Career) — 45 by Jim Norton, 1960-68

SACKS

Sacks (Game) — 4 (five times, last by William Fuller vs. Pit., 11/28/93) Sacks (Season) — 17 by Elvin Bethea, 1973 Sacks (Career) — 105 by Elvin Bethea, 1968-83

TENNESSEE TITANS 2023 PARTICIPATION CHART 9/10 9/17 9/24 10/1 10/8 10/15 10/29 11/2 11/12 11/19 11/26 12/3 12/11 12/17 12/24 12/31 1/6-7 Season Totals @NO @Cle @Mia GP DNP Plaver LAC Cin @Ind Bal Atl @Pit @TB @Jax Car Ind Hou Sea @Hou Jax GS IA Al-Shaair, Azeez LB ILB ILB 0 13 0 Autry, Denico DI DI Р וח DI DI DI DI DI Р וח DI DI 13 11 0 0 Р P P Р Р Avery, Tre IA Р Ρ Ρ Р Ρ Ρ CB 12 0 1 PS Р Blacklock, Ross PS PS Х Х Х Х Х 0 0 Х Х Х Х 0 Brewer, Aaron 13 0 C 13 Brown, Mike IR IR IR IR IR IR IΔ 6 IR 0 0 Brown, Shakel IR IR 0 0 Brunskill, Daniel RG RG RG RG RG RG RG RG IA RG RG RG RG 12 12 0 WR WR IA WR Burks, Treylon WR IA IA IA WR WR IA IA 6 6 Byard, Kevin S SP S X X X PS 0 IR PS PS DNF ĪR ĪR ĪR Campbell, Chance 4 0 PS PS PS P PS P Х PS PS PS PS PS PS 2 0 Carter, Shyheim 0 0 Chestnut, Julius Р Р IR 3 0 0 Ρ 0 P Р Р Р Cox, Morgan Ρ Ρ Ρ Р Ρ Ρ Р Ρ Ρ 13 0 0 0 Cruikshank, Dane PS PS PS X 0 0 PS PS PS PS PS PS Davidson, Marlon Х X P IТ LT LT LT Dillard, Andre LT Р LT LT IA Ρ P 12 8 0 1 Х Р Domann, JoJo Х Х Х Х Х Х Х Х Х 0 0 0 Х Х Dowell, Colton IA IA IA Р IA IA IA Р P 0 6 0 Р Duncan, Jaelyn P IA IA IA IA IA Р Р LT LT LT Dwumfour, Michael PS PS Х X X Х X Х Х Х X X P P S P P Edmunds, Terrell Х Х Х Х Х Х IA IA 5 0 2 PUP PUP PUP PUP PUP PUP Farley, Caleb PUP PUP PUP PUP PUP PUP PUP 0 0 0 Folk, Nick Р Р P Р Р Р 13 0 0 0 CB CB СВ CB Fulton, Kristian CB IA CB CB CB CB CB CB IA 11 11 Λ PS PS PS PS DB 0 Garror, Eric 8 0 LB LB LB LB LB LB LB LB LB Ρ LB LB ILB 13 12 0 Gibbens, Jack 0 Gifford, Luke Р Р OLB IA IA IA Р Р Р Р Р P 10 n 3 Р Р Р IA Р Р IA IA Gipson, Trevis Ρ IA Ρ IA IA 7 0 0 6 PS PS PS PS PS Gowan, Tay PS PS PS 0 0 Harrison, Tre'Shaun PS Haskins, Hassan FX FX IR 0 0 0 0 Henry, Derrick RB 13 0 13 0 Hooker, Amani S IA S S S S s S S S S S 12 12 0 Hopkins, DeAndre WR WR WR WR WR WR WR WR WF WR WR WR WR 13 13 0 RT RT Hubbard, Chris R RT R RI RT IA RT RT IR IR IR C 9 0 IR Р Ρ IR IR IR IR IR IR IR 2 0 Jackson, Kearis IR IR IR 0 0 Р PS PS PS 9 0 0 Jackson, Matthew Р Р Ρ Ρ Р Р Р Р Х 0 Johnson, Jaleel Х Р PS Р Р Р IA Р Р Х P Р 8 0 Х Ω Jones, Joe Jones, Naquan Ρ PS PS Р Р Р IR 0 0 4 0 P N٦ D Х 8 0 Х Х Kendall, Anthony P P P Р Ρ P P Р P P P P P 13 0 0 P P 0 OLB Р Р OLB OLB Р OLB Key, Arden Ρ Ρ OLB OLB 13 6 0 0 PS PS PS PS PS PS PS PS PS Kinsey, Mason Ρ P PS PS 2 0 0 0 P OLB Landry III, Harold OLE OLB OLB OLB OLB Р Р OLB OLB 13 0 8 Levin, Corey DNF P P P P P 0 IA IA IA IA QB QB QB QB QB QB QB Levis, Will IA IA 7 7 0 6 Mack, Alizé IR 0 0 0 Х Х Х Х Х Х Х Х Х Х Х Х 0 PS PS PS PS Х Х Marsh, Arman PS Х 0 0 0 Х Х Х Х Х 0 CB PS McCreary, Roge Ρ CB Р CB CB IA IA CB СВ P СВ CB 11 8 PS PS DE McLendon Jr., TK P.S Ω P Molden, Elijah Р S Р IA Р S DB S DB Р 11 5 0 2 IA Р Р WR WR WR Р Р WR WR Ρ 13 5 0 Moore, Chris Ρ P 0 Murphy, Caleb IΔ IΔ I۵ Р IΔ I۵ IΔ IΔ IA IA IA IΔ IΔ 0 0 12 CB CB CB CB CB CB CB CB CB Murphy-Bunting, Sean CB CB IA IA 11 11 Murray, Justin PS 0 Х X PS Newman, Xavier DNP I G Р Р х Х х х х X PS х х 3 0 PS PS PS PS Odukoya, Thomas PS PS PS PS PS PS PS 0 0 0 0 PS PS PS PS PS PS Ojukwu, John PS PS PS PS PS PS PS 0 0 0 0 Okonkwo, Chig ΤE TE ΤE P TE ΤE TE TE Ρ Р ΤE Р 0 13 PS Patrick, Jacque PS PS PS X X X X 0 X X X X 0 IA X Ρ PS PS х PS Х Peevy, Jayden Х 1 0 0 1 Peko, Kyle DE DT DT DT DT Р DT DT DT DT Ρ DT 13 10 0 0 SUS SUS RT IR IR IR Petit-Frere, Nicholas SUS SUS ΕX LT IR IR 3 2 0 IR IR IR IR P Ρ Р Ρ Р P Р Philips, Kyle IA Rader, Kevin PS PS P PS 0 0 Radunz, Dillon IA Ρ LG LG P P P P RG ĹT RT RT RT 12 Reese IV, Otis Р PS PS PS PS PS IR PS PS PS Р 3 0 0 Ρ X P 0 Р Р Р Rice, Monty Ρ Ρ Ρ Ρ Р Ρ Ρ Ρ Х 12 0 0 0 Roos, Jordan PS 0 0 0 0 PS Rupcich, Andrew PS PS PS PS PS PS PS PS D C PS PS 0 0 PS PS Rush, Thomas PS 0 0 0 0 IR Х Shelvin, Tyler Х Х Х Х Х Х Х Х Х Х Х 0 0 0 0 DT DT DT DT DT DT DT Simmons, Jeffery DT DT DT DT DT IA 12 12 0 1 PS PS Simmons, Lachavious PS PS PS 0 0 X IA IA X P Skoronski, Peter LG LG PS LG LG LG LG LG LG 3 PS PS PS PS PS PS PS PS PS 0 0 Smith, Shi Х 0 0 Х Р Р Ρ Spears, Tyjae Р Р Ρ Р P 13 0 0 0 Stallworth, Taylor X P Х X P Х Р IR IR IR X P Х Х 0 0 0 Stonehouse, Ryan IR P P P Р Ρ P P 12 0 0 Λ QB QB QB QB QB QB IA IA IA DNF DNF DNF Tannehill, Ryan 6 3 Tart, Teair NT NT NT NT IA IA Ρ Ρ NT NT NT NT NT 11 9 0 2 Thompson, Josh Х Х Х Х Х Х Х Х PS PS PS PS PS 0 0 n 0 Throckmorton, Calvin Х Х Х Х Х Х Х Х Х IA Р Ρ Р 3 0 0 1 DNP DNP Vildor, Kindle IA Р Х 0 Wallace, K'Von S S S P 0 XX х Р Р Р Ward, Jonathan х Х Х Х Х PS PS 4 0 0 0 P P Weaver, Rashad Р Р Р Р Р Р IA IA Ρ 11 0 0 2 Wesco, Trevon ΤE Р ΤE TE ΤE ΤE Р ΤE ΤE ΤE Р ΤE 13 9 0 0 Westbrook-Ikhine, Nick Whyle, Josh WR WR WR WR WR WR WR P P WR P P 0 IA TE TE P IA 11 2 TF Ω DNP DNP Р DNP DNP Р P DNP DNF IA 4 Willis, Malik IA IA IA 3 0 6

ROSTERS

York, Cade

Zentner, Ty

PS

Х

PS PS

Х

Х

PS

Х

PS

Х

PS

Х

PS

Х

PS

Х

Starters indicated by position (QB, RB, ILB, etc.); P = played but did not start; DNP = active but did not play; IA = inactive for game; PS = practice squad; PS-I = practice squad injured; P/SUS = practice squad/suspended; X = not on roster; IR = injured reserve; SUS = reserve/suspended; NFI = non-football illness; PUP = physically unable to perform; EX = exempt

Х

Х

Х

х

Х

Р

0

0

0

0

0

0

0

Х

Х

TEAM NOTES

PLAYER NOTES

2023 TENNESSEE TITANS TRANSACTIONS Signed - fifth-round choice TE JOSH WHYLE, sixth-round choice OL JAELYN DUNCAN and January 2 seventh-round choice WR COLTON DOWELL Placed on injured reserve - DB ANDREW ADAMS Signed undrafted free agents - DT SHAKEL BROWN, WR JACOB COPELAND, WR Signed - S MIKE BROWN from the Cleveland Browns practice squad TRE'SHAUN HARRISON, S MATTHEW HARRISON, CB STEVEN JONES JR., S TYREQUE Signed to the practice squad - DB NATE MEADORS JONES, CB ANTHONY KENDALL, RB CHUCK McCLELLAND, DE TK McLENDON JR., January 3 OLB CALEB MURPHY, T JOHN OJUKWU, LB OTIS REESE IV, OLB THOMAS RUSH and Signed to the practice squad - DT CURTIS BROOKS, CB SHYHEIM CARTER, OLB SAM K TREY WOLFF OKUAYINONU May 15 January 9 Signed free agents – DB ALONZO DAVIS, C JAMES EMPEY, DB ERIC GARROR, WR Relieved of their duties - offensive line coach KEITH CARTER, offensive coordinator TODD GAVIN HOLMES, WR KEARIS JACKSON and DB ARMANI MARSH DOWNING, offensive skills assistant ERIK FRAZIER and secondary coach ANTHONY May 18 MIDGET Signed as free agent - TE ALIZÉ MACK January 10 May 25 Signed to future contracts - DT CURTIS BROOKS, CB SHYHEIM CARTER, OL ZACK Signed - third-round choice RB TYJAE SPEARS JOHNSON, WR MASON KINSEY, OLB ZACH McCLOUD, TE THOMAS ODUKOYA, OLB May 30 SAM OKUAYINONU, DT JAYDEN PEEVY, WR REGGIE ROBERSON JR., OL ANDREW RUPCICH, K CALEB SHUDAK Signed - first-round choice OL PETER SKORONSKI Signed as free agent - DT JALEEL JOHNSON January 12 Signed to a future contract - TE JUSTIN RIGG June 5 Signed as restricted free agent - NT TEAIR TART January 17 Signed to a future contract - OL JOHN LEGLUE July 20 Waived - RB CHUCK McCLELLAND January 18 Hired - RAN CARTHON as the franchise's 14th general manager Julv 23 Signed - second-round choice QB WILL LEVIS January 23 Declared physically unable to perform - CB CALEB FARLEY, OL DILLON RADUNZ Signed to a future contract - NT TYLER SHELVIN Declared non-football illness - DB JOSH THOMPSON February 7 Elevated to offensive coordinator - TIM KELLY July 24 Signed as free agent - WR DeANDRE HOPKINS Elevated to offensive line coach - JASON HOUGHTALING Hired as passing game coordinator/quarterbacks coach - CHARLES LONDON July 26 Hired as defensive pass game coordinator/cornerbacks coach - CHRIS HARRIS Waived - DT CURTIS BROOKS Hired as defensive quality control coach - JUSTIN HAMILTON Signed as free agent - S A.J. MOORE JR. Hired as defensive quality control coach - LORI LOCUST July 28 Waived - C JAMES EMPEY Moved to tight ends coach - TONY DEWS Moved to pass game analyst - PAT O'HARA Signed as free agent - OL CHRIS HUBBARD Moved to run game analyst - LUKE STECKEL August 2 Waived - WR JACOB COPELAND February 21 Elevated to assistant director of sports performance - BRIAN BELL Signed as free agent - C/G JIMMY MURRAY Elevated to assistant head coach - defense/defensive line coach - TERRELL WILLIAMS August 3 Elevated to director of football administration - JOHN STREICHER Terminated vested veteran - OL JAMARCO JONES Hired as run game coordinator/running backs coach - JUSTIN OUTTEN August 5 February 22 Signed as free agent - OL JUSTIN MURRAY Terminated vested veterans - K RANDY BULLOCK, WR ROBERT WOODS August 14 Terminated vested veterans failed physical - LB ZACH CUNNINGHAM, T TAYLOR LEWAN Passed physical - DB JOSH THOMPSON Placed on injured reserve - DT SHAKEL BROWN March 10 Terminated vested veteran failed physical - C BEN JONES Waived - CB CHRIS JACKSON Signed as free agents - RB JACQUES PATRICK, DT KYLE PEKO March 16 Terminated vested veteran - OLB BUD DUPREE August 16 Signed as exclusive rights free agent - DT NAQUAN JONES Waived - OLB ZACH McCLOUD Signed as free agent - WR NICK WESTBROOK-IKHINE Signed as free agent – DT MICHAEL DWUMFOUR March 20 August 20 Signed as unrestricted free agents - LB AZEEZ AL-SHAAIR, OL DANIEL BRUNSKILL, T Terminated vested veteran - S A.J. MOORE JR. ANDRE DILLARD, LB LUKE GIFFORD, OLB ARDEN KEY August 21 March 21 Signed as free agent - DT TREVON COLEY Signed as unrestricted free agent - CB SEAN MURPHY-BUNTING August 22 Hired as offensive line assistant - MATT JONES Waived - K CALEB SHUDAK, K TREY WOLFF Hired as special teams assistant - ANTHONY LEVINE Signed as free agent - K MICHAEL BADGLEY Hired as special teams assistant - TOM QUINN August 27 March 31 Terminated vested veteran - K MICHAEL BADGLEY Signed as unrestricted free agents - C/G COREY LEVIN, TE TREVON WESCO Waived - DB ALONZO DAVIS, WR GAVIN HOLMES, OL ZACK JOHNSON, C/G JIMMY April 4 MURRAY, TE JUSTIN RIGG Signed as restricted free agent - G/C AARON BREWER August 28 April 17 Waived injured - TE ALIZÉ MACK, DB JOSH THOMPSON, RB JONATHAN WARD Signed as unrestricted free agent - LB BEN NIEMANN Passed physical - OL DILLON RADUNZ April 19 Placed on injured reserve - RB HASSAN HASKINS Signed as unrestricted free agent - WR CHRIS MOORE August 29 Terminated vested veterans - DT TREVON COLEY, DT JALEEL JOHNSON, LB BEN April 27 NIEMANN, DT KYLE PEKO, TE KEVIN RADER, G JORDAN ROOS Drafted - OL PETER SKORONSKI (first round, 11th overall) Waived - LB CHANCE CAMPBELL, CB SHYHEIM CARTER, DT MICHAEL DWUMFOUR, April 28 DB ERIC GARROR, WR TRE'SHAUN HARRISON, CB STEVEN JONES JR., S TYREQUE JONES, WR MASON KINSEY, OL JOHN LEGLUE, DB ARMANI MARSH, DE TK Traded - a 2023 second-round pick (41st overall), a 2023 third-round pick (72nd overall) and a 2024 third-round pick to the Arizona Cardinals for their 2023 second-round pick (33rd overall) MCLENDON JR., WR RACEY MCMATH, TE THOMAS ODUKOYA, T JOHN OJUKWU, OLB and their 2023 third-round pick (81st overall) SAM OKUAYINONU, RB JACQUES PATRICK, WR REGGIE ROBERSON JR., OL ANDREW Drafted - QB WILL LEVIS (second round, 33rd overall), RB TYJAE SPEARS (third round, RUPCICH, OLB THOMAS RUSH 81st overall) Waived injured - NT TYLER SHELVIN April 29 Placed on reserve/physically unable to perform - CB CALEB FARLEY Drafted - TE JOSH WHYLE (fifth round, 147th overall), OL JAELYN DUNCAN (sixth round, Placed on Commissioner exempt list - RB HASSAN HASKINS 186th overall), WR COLTON DOWELL (seventh round, 228th overall) Placed on reserve/suspended by Commissioner - OL NICHOLAS PETIT-FRERE May 12

TEAM NOTES

PLAYER NOTES

MEDIA

STATISTICS

ROSTERS

2023 TENNESSEE TIT	ANS TRANSACTIONS
Traded – a 2025 seventh-round pick to the New England Patriots for K NICK FOLK	Traded – S KEVIN BYARD to the Philadelphia Eagles for S TERRELL EDMUNDS, their 202 fifth-round pick and their 2024 sixth-round pick
August 30	Released from the practice squad – RB JACQUES PATRICK
Claimed – CB KINDLE VILDOR off waivers from the Chicago Bears	Signed to the practice squad – LB JOE JONES, RB JONATHAN WARD
erminated vested veteran – C/G COREY LEVIN	October 25
Signed to the practice squad – LB CHANCE CAMPBELL, CB SHYHEIM CARTER, DT MICHAEL DWUMFOUR, DB ERIC GARROR, WR TRE'SHAUN HARRISON, WR MASON	Signed to the practice squad – DT MARLON DAVIDSON
(INSEY, DB ARMANI MARSH, DE TK MCLENDON JR., TE THOMAS ODUKOYA, T JOHN	Placed on injured reserve – DT TAYLOR STALLWORTH
DJUKWU, OLB SAM OKUAYINONU, DT KYLE PEKO, TE KEVIN RADER, G JORDAN	Claimed – S K'VON WALLACE off waivers from the Arizona Cardinals
ROOS, OL ANDREW RUPCICH, OLB THOMAS RUSH	
Vaived with an injury settlement – DB JOSH THOMPSON, RB JONATHAN WARD	October 28 Waived – LB CHANCE CAMPBELL, DB SHYHEIM CARTER
August 31	Signed to the active roster from the practice squad – DB ERIC GARROR, DT JALEEL
Placed on injured reserve – WR KYLE PHILIPS	JOHNSON
erminated vested veteran – OL JUSTIN MURRAY	Activated from the practice squad to the active roster standard elevation – LB JOE JONES.
Signed as free agents – C/G COREY LEVIN, OLB TREVIS GIPSON	RB JONATHAN WARD
Released from the practice squad – OLB SAM OKUAYINONU	October 30
Signed to the practice squad – K CADE YORK	Designated to return to practice – S MIKE BROWN
September 4	Signed to the practice squad – LB CHANCE CAMPBELL, DB SHYHEIM CARTER
Vaived with an injury settlement – TE ALIZÉ MACK	November 1
September 7	Activated from the practice squad to the active roster standard elevation - RB JONATHAN
Vaived with an injury settlement – NT TYLER SHELVIN	WARD
eptember 9	November 3
Activated from the practice squad to the active roster standard elevation – OL JUSTIN	Practice squad K CADE YORK signed to the N.Y. Giants active roster
	November 7
eptember 14	Waived – DT NAQUAN JONES
teleased from the practice squad – G JORDAN ROOS	Released from the practice squad – DB DANE CRUIKSHANK
ligned to the practice squad – RB JACQUES PATRICK	Signed to the practice squad - OL LACHAVIOUS SIMMONS, DB JOSH THOMPSON
September 16	November 11
Activated from the practice squad to the active roster standard elevation – CB ERIC	Placed on injured reserve – OL NICHOLAS PETIT-FRERE
GARROR, DT KYLE PEKO	Signed to the active roster from the practice squad – LB CHANCE CAMPBELL, RB
September 19	JONATHAN WARD
Vaived – DE JAYDEN PEEVY	Activated from the practice squad to the active roster standard elevation - DE TK McLEND
signed to the active roster from the practice squad – DT KYLE PEKO	JR., OL ANDREW RUPCICH
Released from the practice squad – DT MICHAEL DWUMFOUR	November 14
eptember 20	Waived from injured reserve – DT TAYLOR STALLWORTH
Signed to the practice squad – DT JALEEL JOHNSON	November 15
September 21	Signed to the practice squad – DT ROSS BLACKLOCK
Signed to the practice squad – DE JAYDEN PEEVY	Placed on injured reserve – LB CHANCE CAMPBELL
September 22	Claimed – OL CALVIN THROCKMORTON off waivers from the Carolina Panthers
Vaived – LB OTIS REESE IV	November 18
Placed on injured reserve – WR KEARIS JACKSON	Waived – DB MATTHEW JACKSON, RB JONATHAN WARD
Signed to the active roster from the practice squad – LB CHANCE CAMPBELL, WR MASON	Activated from injured reserve to the active roster – S MIKE BROWN
KINSEY	Signed to the active roster from the practice squad – DE TK McLENDON JR.
September 23	Activated from the practice squad to the active roster standard elevation - LB JOE JONES,
Reverted back to injured reserve from Commissioner exempt list – RB HASSAN HASKINS	OL ANDREW RUPCICH
Activated from the practice squad to the active roster standard elevation – DT JALEEL	November 20
IOHNSON, OL JUSTIN MURRAY	Signed to the practice squad – DB MATTHEW JACKSON, RB JONATHAN WARD
September 25	November 22
Signed to the practice squad – DB DANE CRUIKSHANK	Waived – DT JALEEL JOHNSON
September 26	November 25
Placed on injured reserve – S MIKE BROWN, RB JULIUS CHESTNUT	Placed on injured reserve – OL CHRIS HUBBARD
Signed to the active roster from the practice squad – OL JUSTIN MURRAY	Activated from the practice squad to the active roster standard elevation – DT ROSS
Signed to the practice squad – LB OTIS REESE IV, WR SHI SMITH	BLACKLOCK, LB JOE JONES
September 30	November 29
Activated from the practice squad to the active roster standard elevation – DB SHYHEIM	Signed as free agent – DT JALEEL JOHNSON
CARTER, TE KEVIN RADER	December 2
October 2	Signed to the active roster from the practice squad – LB JOE JONES
Vaived – WR MASON KINSEY, C/G XAVIER NEWMAN	December 4
Designated to return to practice – WR KYLE PHILIPS	Relieved of his duties – assistant head coach/special teams coordinator CRAIG AUKERMA
October 4	December 5
Signed to the active roster from the practice squad – TE KEVIN RADER	Waived – LB MONTY RICE
Signed to the practice squad – WR MASON KINSEY	December 6
October 7	Signed to the active roster from the practice squad – LB OTIS REESE IV
ctivated from the practice squad to the active roster standard elevation – DB DANE	Signed to the practice squad – LB JOJO DOMANN, P TY ZENTNER
RUIKSHANK, DT JALEEL JOHNSON	December 8
ctivated from injured reserve to the active roster – WR KYLE PHILIPS	Placed on injured reserve – LB JOE JONES, P RYAN STONEHOUSE
october 9	December 11
	Signed to the active roster from the practice squad – RB JONATHAN WARD, P TY ZENTN
Reinstated to active roster from Commissioner exempt list – OL NICHOLAS PETIT-FRERE	5
Reinstated to active roster from Commissioner exempt list – OL NICHOLAS PETIT-FRERE Released from the practice squad – DB ARMANI MARSH, DE JAYDEN PEEVY	Activated from the practice squad to the active roster standard elevation - DT MARLON
Reinstated to active roster from Commissioner exempt list – OL NICHOLAS PETIT-FRERE Released from the practice squad – DB ARMANI MARSH, DE JAYDEN PEEVY Signed to the practice squad – DB TAY GOWAN, DT TAYLOR STALLWORTH	
Reinstated to active roster from Commissioner exempt list – OL NICHOLAS PETIT-FRERE Released from the practice squad – DB ARMANI MARSH, DE JAYDEN PEEVY Signed to the practice squad – DB TAY GOWAN, DT TAYLOR STALLWORTH October 14	Activated from the practice squad to the active roster standard elevation – DT MARLON
Reinstated to active roster from Commissioner exempt list – OL NICHOLAS PETIT-FRERE Released from the practice squad – DB ARMANI MARSH, DE JAYDEN PEEVY Signed to the practice squad – DB TAY GOWAN, DT TAYLOR STALLWORTH October 14 Vaived – CB KINDLE VILDOR	Activated from the practice squad to the active roster standard elevation - DT MARLON
Reinstated to active roster from Commissioner exempt list – OL NICHOLAS PETIT-FRERE Released from the practice squad – DB ARMANI MARSH, DE JAYDEN PEEVY signed to the practice squad – DB TAY GOWAN, DT TAYLOR STALLWORTH October 14 Vaived – CB KINDLE VILDOR erminated vested veteran – OL JUSTIN MURRAY	Activated from the practice squad to the active roster standard elevation - DT MARLON
Reinstated to active roster from Commissioner exempt list – OL NICHOLAS PETIT-FRERE Released from the practice squad – DB ARMANI MARSH, DE JAYDEN PEEVY Signed to the practice squad – DB TAY GOWAN, DT TAYLOR STALLWORTH October 14 Vaived – CB KINDLE VILDOR Ferminated vested veteran – OL JUSTIN MURRAY Signed to the active roster from the practice squad – DB SHYHEIM CARTER, DT TAYLOR	Activated from the practice squad to the active roster standard elevation - DT MARLON
Reinstated to active roster from Commissioner exempt list – OL NICHOLAS PETIT-FRERE Released from the practice squad – DB ARMANI MARSH, DE JAYDEN PEEVY Signed to the practice squad – DB TAY GOWAN, DT TAYLOR STALLWORTH October 14 Vaived – CB KINDLE VILDOR Terminated vested veteran – OL JUSTIN MURRAY Signed to the active roster from the practice squad – DB SHYHEIM CARTER, DT TAYLOR STALLWORTH	Activated from the practice squad to the active roster standard elevation – DT MARLON
Reinstated to active roster from Commissioner exempt list – OL NICHOLAS PETIT-FRERE Released from the practice squad – DB ARMANI MARSH, DE JAYDEN PEEVY Signed to the practice squad – DB TAY GOWAN, DT TAYLOR STALLWORTH Detober 14 Waived – CB KINDLE VILDOR Ferminated vested veteran – OL JUSTIN MURRAY Signed to the active roster from the practice squad – DB SHYHEIM CARTER, DT TAYLOR STALLWORTH Activated from the practice squad to the active roster standard elevation – DB DANE SPUIKSHANK, DT JALEEL JOHNSON	Activated from the practice squad to the active roster standard elevation – DT MARLON

October 24

Page 115

OFFENSE

WR	16	Treylon Burks
TE	88	Trevon Wesco
LT	<u>79</u>	Jaelyn Duncan
LG	77	Peter Skoronski
С	55	Aaron Brewer
RG	60	Daniel Brunskill
RT	75	Dillon Radunz
TE	85	Chig Okonkwo
WR	10	DeAndre Hopkins
QB	8	Will Levis
RB	22	Derrick Henry

DE	96	Denico Autry
NT	93	Teair Tart
DT	98	Jeffery Simmons
OLB	49	Arden Key
ILB	2	Azeez Al-Shaair
ILB	50	Jack Gibbens
OLB	58	Harold Landry III
СВ	0	Sean Murphy-Bunting
S	24	Elijah Molden
S	37	Amani Hooker
СВ	26	Kristian Fulton

Κ	6	Nick Folk
ко	6	Nick Folk
Р	<u>13</u>	Ty Zentner
н	<u>13</u>	Ty Zentner
PR	<u>33</u>	Eric Garror
KOR	<u>32</u>	Tyjae Spears
LS	46	Morgan Cox

Rookies are underlined

As of Dec. 11, 2023

Chris Moore	18	Kyle Philips
Kevin Rader		
Andre Dillard		
Dillon Radunz		
Corey Levin		
Calvin Throckmorton		
Andre Dillard		
osh Whyle		
lick Westbrook-Ikhine	<u>14</u>	Colton Dowell
Ryan Tannehill	7	Malik Willis
<u>yjae Spears</u>	20	Jonathan Ward
	cevin Rader andre Dillard billon Radunz Corey Levin calvin Throckmorton andre Dillard <u>osh Whyle</u> lick Westbrook-Ikhine Ryan Tannehill	Cevin Rader andre Dillard billon Radunz Corey Levin Calvin Throckmorton andre Dillard osh Whyle lick Westbrook-Ikhine 2yan Tannehill

DEFENSE

		69	TK McLendon Jr.		
		95	Kyle Peko		
s		94	Jaleel Johnson		
		99	Rashad Weaver	42	Caleb Murphy
r		57	Luke Gifford		
		<u>41</u>	Otis Reese IV		
II		51	Trevis Gipson		
unting	/	21	Roger McCreary	40	Anthony Kendall
		38	Terrell Edmunds	44	Mike Brown
		35	K'Von Wallace		
		23	Tre Avery	<u>33</u>	Eric Garror

SPECIAL TEAMS

13	Ty Zentner
13	Ty Zentner
6	Nick Folk
17	Ryan Tannehill
18	Kyle Philips
11	Chris Moore
50	Jack Gibbens

AZEEZ AL-SHAAIR (uh-ZEEZ al-SHY-er); TREYLON Burks (TRAY-lin); Eric GARROR (GAIR-er); Chig OKONKWO (oh-KAHN-kwoh); Kyle PEKO (PECK-oh); Dillon RADUNZ (RAY-dinz); Peter SKORONSKI (skuh-RON-ski); TYJAE Spears (TAH-zhay); Ryan TANNEHILL (TAN-uh-hill); TEAIR Tart (tee-AIR); Nick Westbrook-IKHINE (uh-KEEN-ay); Josh WHYLE (WHY-lee); Ty ZENTNER (ZINT-ner)

TITANS PRONUNCIATION GUIDE

TENNESSEE TITANS ROSTER BY EXPERIENCE 16TH YEAR 6TH YEAR **3RD YEAR ROOKIE DRAFT PICKS** Terrell Edmunds Nick Folk Κ S Caleb Farley (PUP) CB Colton Dowell WR OLB Elijah Molden СВ Arden Key Jaelyn Duncan OL Kevin Rader 14TH YEAR Harold Landry III OLB ΤE Will Levis QB **Dillon Radunz** Morgan Cox LS OL Peter Skoronski OL 5TH YEAR Calvin Throckmorton RB OL Tyjae Spears Azeez Al-Shaair LB Rashad Weaver OLB Josh Whyle TE **12TH YEAR** Ryan Tannehill QB Daniel Brunskill OL UNDRAFTED ROOKIES Andre Dillard т 2ND YEAR **11TH YEAR** Luke Gifford LB Tre Avery CB Shakel Brown (IR) DT **DeAndre Hopkins** WR Amani Hooker S **Treylon Burks** WR Eric Garror СВ C/G Chance Campbell (IR) LB WR Corey Levin Kearis Jackson (IR) **10TH YEAR** Sean Murphy-Bunting СВ Julius Chestnut (IR) RB Anthony Kendall СВ OLB Hassan Haskins (IR) **Denico Autry** Kyle Peko DT RB TK McLendon Jr. DE TEAM NOTES Jeffery Simmons Roger McCreary СВ Caleb Murphy Chris Hubbard (IR) DT OLB OL Trevon Wesco ΤE Chig Okonkwo ΤE Otis Reese IV LB Nicholas Petit-Frere (IR) **8TH YEAR** OL Ty Zentner Ρ Derrick Henry 4TH YEAR RB **Kyle Philips** WR Chris Moore WR Aaron Brewer G/C Ryan Stonehouse (IR) Ρ As of Dec. 11, 2023 Kristian Fulton СВ Malik Willis QB 7TH YEAR OLB Trevis Gipson DT Jaleel Johnson Teair Tart DT **1ST YEAR** S LB K'Von Wallace Mike Brown Joe Jones (IR) S RB LB Jonathan Ward Jack Gibbens Nick Westbrook-Ikhine WR

TENNESSEE TITANS ROSTER BY DRAFT ROUND

	ROUND 1			ROUND 4			UNDRAFTED		
٢	Player	Pos.	Year	Player	Pos.	Year	Player	Pos.	Year
	Peter Skoronski	OL	2023	Hassan Haskins (IR)	RB	2022	Shakel Brown (IR)	DT	2023
	Treylon Burks	WR	2022	Chig Okonkwo	TE	2022	Eric Garror	CB	2023
	Caleb Farley (PUP)	CB	2021	Rashad Weaver	OLB	2021	Kearis Jackson (IR)	WR	2023
	Andre Dillard	Т	2019 (Phi)	K'Von Wallace	S	2020 (Phi)	Matthew Jackson	S	2023
	Jeffery Simmons	DT	2019	Amani Hooker	S	2019	Anthony Kendall	CB	2023
	Terrell Edmunds	S	2018 (Pit)	Trevon Wesco	TE	2019 (NYJ)	TK McLendon Jr.	DE	2023
	DeAndre Hopkins	WR	2013 (Hou)	Jaleel Johnson	DT	2017 (Min)	Caleb Murphy	OLB	2023
	Ryan Tannehill	QB	2012 (Mia)	Chris Moore	WR	2016 (Bal)	Otis Reese IV	LB	2023
_	-						Ty Zentner	Р	2023
	ROUND 2			ROUND 5			Tre Avery	CB	2022
	Player	Pos.	Year	Player	Pos.	Year	Mike Brown	S	2022 (Min)
	Will Levis	QB	2023	Josh Whyle	TE	2023	Julius Chestnut (IR)	RB	2022
	Roger McCreary	CB	2022	Kyle Philips	WR	2022	Jack Gibbens	LB	2022
	Dillon Radunz	Т	2021	Trevis Gipson	OLB	2020 (Chi)	Ryan Stonehouse (IR)	Р	2022
	Kristian Fulton	CB	2020				Aaron Brewer	G/C	2020
	Sean Murphy-Bunting	CB	2019 (TB)	ROUND 6			Teair Tart	DT	2020
	Harold Landry III	OLB	2018	Player	Pos.	Year	Calvin Throckmorton	OL	2020 (NO)
	Derrick Henry	RB	2016	Jaelyn Duncan	OL	2023	Jonathan Ward	RB	2020 (Ari)
				Chance Campbell (IR)	LB	2022	Nick Westbrook-Ikhine	WR	2020
	ROUND 3			Corey Levin	C/G	2017	Azeez Al-Shaair	LB	2019 (SF)
•	Player	Pos.	Year	Nick Folk	K	2007 (Dal)	Luke Gifford	LB	2019 (Dal)
5	Tyjae Spears	RB	2023				Kevin Rader	TE	2018 (GB)
	Nicholas Petit-Frere (IR)	OL	2022	ROUND 7			Daniel Brunskill	OL	2017 (Atl)
2	Malik Willis	QB	2022	Player	Pos.	Year	Joe Jones (IR)	LB	2017 (Dal)
٢	Elijah Molden	CB	2021	Colton Dowell	WR	2023	Kyle Peko	DT	2016 (Den)
2	Arden Key	OLB	2018 (Oak)				Denico Autry	OLB	2014 (Oak)
							Chris Hubbard (IR)	OL	2013 (Pit)
							Morgan Cox	LS	2010 (Bal)

As of Dec. 11, 2023

MEDIA

TEAM NOTES

PLAYER NOTES

MEDIA

		HO	V THE TE	NNESSEE TITANS WERI	E BUILT	
YEAR	DR/	AFTEES (19)	FRE	EE AGENTS (28)	TR	ADES/WAIVERS (6)
<u>YEAR</u> 2023	DR7 QB RB TE OL WR	AFTEES (19) Peter Skoronski (1) Will Levis (2) Tyjae Spears (3) Josh Whyle (5) Jaelyn Duncan (6) Colton Dowell (7)	LB OL T LB OLB CB TE WR DB CB OLB DE LB WR DT	Azeez Al-Shaair (UFA-SF) Daniel Brunskill (UFA-SF) Andre Dillard (UFA-PHI) Luke Gifford (UFA-DAL) Arden Key (UFA-JAX) Sean Murphy-Bunting (UFA-TB) Trevon Wesco (UFA-CHI) Chris Moore (UFA-HOU) Eric Garror (FA) Anthony Kendall (FA) Caleb Murphy (FA) TK McLendon Jr. (FA) Otis Reese IV (FA) DeAndre Hopkins (FA) Kyle Peko (FA)	K S S OL	ADES/WAIVERS (6) Nick Folk (T-NE) Terrell Edmunds (T-PHI) K'Von Wallace (W-ARI) Calvin Throckmorton (W-CAR)
2022	WR CB QB TE	Treylon Burks (1) Roger McCreary (2) Malik Willis (3b) Chig Okonkwo (4b)	OLB DT P CB LB TE RB	Trevis Gipson (FA) Jaleel Johnson (FA) Ty Zentner (FA) Tre Avery (FA) Jack Gibbens (FA) Kevin Rader (FA) Jonathan Ward (FA)		
2021	OL DB OLB	Kyle Philips (5) Dillon Radunz (2) Elijah Molden (3b) Rashad Weaver (4b)	S DL LS	Mike Brown (FA) Denico Autry (UFA-IND) Morgan Cox (UFA-BAL)	C/G	Corey Levin (W-NYJ)
2020	СВ	Kristian Fulton (2)	G/C DT WR	Aaron Brewer (FA) Teair Tart (FA) Nick Westbrook-Ikhine (FA)		
2019	DT S	Jeffery Simmons (1) Amani Hooker (4)			QB	Ryan Tannehill (T-MIA)
2018	OLB	Harold Landry III (2)				
2016	RB	Derrick Henry (2c)				

As of Dec. 11, 2023

TEAM NOTES

PLAYER NOTES

MEDIA

TENNESSEE TITANS POSITIONAL ROSTER - OFFENSE

QUAF	RTERBACKS (3)								
8	Levis, Will	QB	6-4	229	6/27/99	R	Kentucky	Madison, Conn.	D2-'23
17	Tannehill, Ryan	QB	6-4	217	7/27/88	12	Texas A&M	Big Spring, Texas	T (MIA)-'19
7	Willis, Malik	QB	6-1	219	5/25/99	2	Liberty	Atlanta, Ga.	D3b-'22
	IING BACKS (3)			0.47	414104	•			
22	Henry, Derrick	RB	6-3	247	1/4/94	8	Alabama	Yulee, Fla.	D2c-'16
32	Spears, Tyjae	RB	5-11	195	6/15/01	R	Tulane	Ponchatoula, La.	D3-'23
20	Ward, Jonathan	RB	6-0	202	9/30/97	4	Central Michigan	Kankakee, III.	FA-'22
WIDE	RECEIVERS (6)								
16	Burks, Treylon	WR	6-2	225	3/23/00	2	Arkansas	Warren, Ark.	D1-'22
14	Dowell, Colton	WR	6-3	212	4/19/99	R	Tennessee-Martin	Lebanon, Tenn.	D7-'23
10	Hopkins, DeAndre	WR	6-1	212	6/6/92	11	Clemson	Central, S.C.	FA-'23
11	Moore, Chris	WR	6-1	200	6/16/93	8	Cincinnati	Tampa, Fla.	UFA (HOU)-'23
18	Philips, Kyle	WR	5-11	189	6/17/99	2	UCLA	San Marcos, Calif.	D5-'22
15	Westbrook-Ikhine, Nick	WR	6-2	211	3/21/97	4	Indiana	Lake Mary, Fla.	FA-'20
TIGH	<u>Γ ENDS (4)</u>								
85	Okonkwo, Chig	TE	6-3	238	9/8/99	2	Maryland	Powder Springs, Ga.	D4b-'22
86	Rader, Kevin	TE	6-4	250	4/26/95	3	Youngstown State	Pittsburgh, Pa.	FA-'22
88	Wesco, Trevon	TE	6-3	267	9/12/95	5	West Virginia	Martinsburg, W.Va.	UFA (CHI)-'23
81	Whyle, Josh	TE	6-7	248	9/8/99	R	Cincinnati	Cincinnati, Ohio	D5-'23
CENT									
	ERS (2) Brower Aaron	G/C	6-1	295	10/28/97	4	Texas State	Dallas, Texas	FA-'20
55 62	Brewer, Aaron Levin, Corey	G/C C/G	6-4	295 307	8/12/94	4 5	Chattanooga	Dallas, Texas Dacula, Ga.	FA-20 FA-'21
02	Levin, Coley	0/0	0-4	307	0/12/94	5	Challahooga	Dacula, Ga.	FA-21
	<u>RDS (3)</u>								
60	Brunskill, Daniel	OL	6-5	300	1/27/94	5	San Diego State	Valley Center, Calif.	UFA (SF)-'23
77	Skoronski, Peter	OL	6-4	313	7/31/01	R	Northwestern	Park Ridge, III.	D1-'23
72	Throckmorton, Calvin	OL	6-5	311	8/16/96	3	Oregon	Bellevue, Wash.	W (CAR)-'23
TACK	LES (3)								
71	Dillard, Andre	Т	6-5	315	10/3/95	5	Washington State	Woodinville, Wash.	UFA (PHI)-'23
79	Duncan, Jaelyn	OL	6-6	306	7/8/00	R	Maryland	New Carrollton, Md.	D6-'23
75	Radunz, Dillon	OL	6-6	301	3/28/98	3	North Dakota State	Becker, Minn.	D2-'21
	SNAPPER (1)								
46	Cox, Morgan	LS	6-4	233	4/26/86	14	Tennessee	Collierville, Tenn.	UFA (BAL)-'21
			.			••			
PLAC	EKICKERS (1)								
6	Folk, Nick	K	6-1	225	11/5/84	16	Arizona	Sherman Oaks, Calif.	T (NE)-'23

As of Dec. 11, 2023

TENNESSEE TITANS POSITIONAL ROSTER - DEFENSE

DEFENSIVE LINEMEN (6)										
<u>96</u>	Autry, Denico	DL	6-5	285	7/15/90	10	Mississippi State	Albemarle, N.C.	UFA (IND)-'21	
94	Johnson, Jaleel	DT	6-3	316	7/12/94	7	lowa	Brooklyn, N.Y.	FA-'23	
69	McLendon Jr., TK	DE	6-4	275	2/27/99	R	Eastern Kentucky	Soperton, Ga.	FA-'23	
95	Peko, Kyle	DT	6-1	305	7/23/93	5	Oregon State	La Habra, Calif.	FA-'23	
98	Simmons, Jeffery	DL	6-4	305	7/28/97	5	Mississippi State	Macon, Miss.	D1-'19	
93	Tart, Teair	DT	6-2	304	2/28/97	4	Florida International	Philadelphia, Pa.	FA-'20	
LINEBACKERS (9)										
2	Al-Shaair, Azeez	LB	6-2	228	8/4/97	5	Florida Atlantic	Tampa, Fla.	UFA (SF)-'23	
50	Gibbens, Jack	LB	6-3	242	11/24/98	1	Minnesota	Bulverde, Texas	FA-'22	
57	Gifford, Luke	LB	6-3	243	8/28/95	5	Nebraska	Lincoln, Neb.	UFA (DAL)-'23	
51	Gipson, Trevis	OLB	6-4	263	6/13/97	4	Tulsa	Cedar Hill, Texas	FA-'23	
49	Key, Arden	OLB	6-5	240	5/3/96	6	Louisiana State	Atlanta, Ga.	UFA (JAX)-'23	
58	Landry III, Harold	OLB	6-2	252	6/5/96	6	Boston College	Spring Lake, N.C.	D2-'18	
42	Murphy, Caleb	OLB	6-3	254	12/15/99	R	Ferris State	Dowagiac, Mich.	FA-'23	
41	Reese IV, Otis	LB	6-3	214	7/2/98	R	Mississippi	Leesburg, Ga.	FA-'23	
99	Weaver, Rashad	OLB	6-4	259	11/10/97	3	Pittsburgh	Fort Lauderdale, Fla.	D4b-'21	
COR	NERBACKS (6)									
23	Avery, Tre	CB	5-11	181	2/26/97	2	Rutgers	Baltimore, Md.	FA-'22	
26	Fulton, Kristian	CB	5-11	197	9/3/98	4	Louisiana State	New Orleans, La.	D2-'20	
33	Garror, Eric	DB	5-8	174	3/31/00	R	Louisiana-Lafayette	Mobile, Ala.	FA-'23	
40	Kendall, Anthony	CB	5-10	188	12/17/99	R	Baldwin Wallace	Port Richey, Fla.	FA-'23	
21	McCreary, Roger	CB	5-11	190	2/10/00	2	Auburn	Mobile, Ala.	D2-'22	
0	Murphy-Bunting, Sean	CB	6-0	195	6/19/97	5	Central Michigan	Macomb, Mich.	UFA (TB)-'23	
<u>SAFI</u>	<u>ETIES (5)</u>									
44	Brown, Mike	S	6-1	215	4/7/99	1	Miami (Ohio)	Grand Rapids, Mich.	FA-'22	
38	Edmunds, Terrell	S	6-1	217	1/20/97	6	Virginia Tech	Danville, Va.	T (PHI)-'23	
37	Hooker, Amani	S	5-11	210	6/14/98	5	lowa	Minneapolis, Minn.	D4-'19	
24	Molden, Elijah	DB	5-10	192	1/30/99	3	Washington	West Linn, Ore.	D3b-'21	
35	Wallace, K'Von	S	5-11	205	7/25/97	4	Clemson	Highland Springs, Va.	W (ARI)-'23	
PUN	TERS (1)									
13	Zentner, Ty	Ρ	6-2	199	6/7/98	R	Kansas State	Topeka, Kan.	FA-'23	

As of Dec. 11, 2023

POS

I B

DL

СВ

G/C

OL

WR

LS

WR

OL

S

Κ

СВ

DB

LB

LB

OLB

RB

WR

DT

CB

OLB

OLB

QB

CB

DE

DB

WR

OLB

CB

TF

DT

WR

ΤE

OL

LB

DT

OL

RB

QB

DT

OL

S

RB

OLB

TE

WR

TE

QB

DT

DB

DT

LB

DB

WR

WR

ΤE

OL

OL

OL

WR

DB

DT

LB

RB

RB

OL

WR

OLB

S

Ρ

S

т

HΤ

6-2

6-5

5-11

6-1

6-1

6-5

6-2

6-4

6-5

6-3

6-6

6-1

6-1

5-11

5-8

6-3

6-3

6-4

6-3

5-11

6-1

6-3

5-10

6-5

6-2

6-4

6-4

6-4

6-1

6-3

6-0

6-3

6-1

5-11

6-4

6-6

6-3

6-4

6-4

5-11

6-4

6-2

6-5

5-11

6-0

6-4

6-3

6-2

6-7

6-1

6-2

6-5

5-10

6-3

6-1

6-2

5-11

6-1

5-11

6-6

6-5

6-6

6-3

6-5

5-10

6-0

6-3

6-2

5-11

6-2

6-4

5-11

5-11

5-10

WT.

228

285

181

295

215

300

225

233

315

212

306

217

225

197

174

242

243

263

247

210

212

316

188

240

252

307

229

190

275

192

200

254

195

238

305

189

250

301

214

305

313

195

217

304

311

205

202

259

267

211

248

219

199

307

194

303

230

185

188

209

200

253

309

318

251

315

190

194

295

232

228

228

295

196

BIRTHDATE

8/4/97

7/15/90

2/26/97

4/7/99

1/27/94

3/23/00

4/26/86

10/3/95

4/19/99

1/20/97

11/5/84

9/3/98

3/31/00

8/28/95

6/13/97

1/4/94

6/14/98

6/6/92

7/12/94

5/3/96

6/5/96

8/12/94

6/27/99

2/10/00

2/27/99

1/30/99

6/16/93

6/19/97

9/8/99

7/23/93

6/17/99

4/26/95

3/28/98

7/2/98

7/28/97

7/31/01

6/15/01

7/27/88

2/28/97

8/16/96

7/25/97

9/30/97

11/10/97

9/12/95

3/21/97

5/25/99

6/7/98

7/9/98

12/15/97

5/11/98

7/28/97

6/26/00

11/9/98

8/29/98

5/5/97

1/9/99

4/1/99

1/31/00

9/26/96

10/26/98

10/20/98

12/4/98

10/8/99

10/26/00

11/26/99

4/23/91

12/9/99

1/7/98

9/8/99

12/15/99

12/17/99

11/24/98

7/8/00

10/28/97

NAME

Al-Shaair, Azeez

Autry, Denico

Brewer, Aaron

Brunskill, Daniel

Burks, Treylon

Cox, Morgan

Dillard, Andre

Dowell, Colton

Folk, Nick

Garror, Eric

Duncan, Jaelyn

Fulton, Kristian

Gibbens, Jack

Gipson, Trevis

Henry, Derrick

Hooker, Amani

Johnson, Jaleel

Kendall, Anthony

Landry III, Harold Levin, Corey

McCreary, Roger

McLendon Jr., TK

Molden, Elijah

Murphy, Caleb

Okonkwo, Chia

Peko, Kyle

Philips, Kyle

Rader, Kevin

Radunz, Dillon

Reese IV, Otis

Simmons, Jeffery

Skoronski, Peter

Tannehill, Ryan

Wallace, K'Von

Ward, Jonathan

Weaver, Rashad

Wesco, Trevon

Whyle, Josh

Willis, Malik

Zentner, Ty

Blacklock, Ross

Carter, Shyheim

Domann, JoJo

Kinsey, Mason

Ojukwu, John

Rush. Thomas

Smith, Shi

Gowan, Tav

Davidson, Marlon

Harrison, Tre'Shaun

Jackson, Matthew

Odukoya, Thomas

Rupcich, Andrew

Thompson, Josh

Simmons, Lachavious

RESERVE/INJURED (9)

Chestnut, Julius * (9/26)

Haskins, Hassan (8/28)

Hubbard, Chris * (11/25)

Jackson, Kearis * (9/22)

Campbell, Chance * (11/15)

Brown, Shakel (8/14)

Throckmorton, Calvin

Westbrook-Ikhine, Nick

PRACTICE SQUAD (15):

Spears, Tyjae

Tart, Teair

Murphy-Bunting, Sean

Moore, Chris

Key, Arden

Levis, Will

Hopkins, DeAndre

Gifford, Luke

Edmunds, Terrell

Brown, Mike

Avery, Tre

NO

2

96

23

55

44

60

16

46

71

14

79

38

6

26

<u>33</u> 50

57

51

22

<u>37</u> 10

94

40 49

58

62

8

21

69

24

11

42

0 85

<u>95</u> 18

86

75

41

98 77

32

17

93

 $\frac{72}{35}$

20

99

88

15

81

7

13

90

28

92

47

30

82

39

12

89

<u>61</u> 76

48 73

80

29

91

45

36

25

66

5

TENNESSEE TITANS ALPHABETICAL ROSTER

EXP.

5

2

4

2

14

5

R

R

6

4

R

1

5

4

8

5

11

7

R

6

6

5

R

2

R

3

8 R

5 2

2

3

3

R

R

R

4

3

4

4

3

5

R

2 R

4

1

4

2

R

R

R

R

3

3

2

R

2

2

2

10

R

12

16

10

COLLEGE

Rutgers

Arkansas

Tennessee

Maryland

Arizona

Minnesota

Nebraska

Alabama

Clemson

Baldwin Wallace

Louisiana State

Boston College

Eastern Kentucky

Central Michigan

Youngstown State

Mississippi State

Northwestern

Texas A&M

North Dakota State

Florida International

Central Michigan

Chattanooga

Washington

Cincinnati

Marvland

UCLA

Tulane

Oregon

Clemson

Pittsburgh

Indiana

Liberty

Cincinnat

Alabama

Nebraska

Auburn

West Virginia

Kansas State

Texas Christian

Central Florida

Eastern Kentucky

Eastern Michigan

Culver-Stockton

Tennessee State

South Carolina

Oregon State

Berry College

Boise State

Minnesota

Mississipp

Michigan

Georgia

Sacred Heart

Alabama-Birmingham

Texas

Troy

Oregon State

Mississippi

Ferris State

Kentucky

Auburn

Tulsa

lowa

lowa

Virginia Tech

Louisiana State

Louisiana-Lafayette

Texas State

Miami (Ohio)

Florida Atlantic

Mississippi State

San Diego State

Washington State

Tennessee-Martin

ACQUIRED

UFA (SF)-'23 UFA (IND)-'21

UFA (SF)-'23

UFA (BAL)-'21

UFA (PHI)-'23

FA-'22

FA-'20

FA-'22

D1-'22

D7-'23

D6-'23

D2-'20

FA-'23

FA-'22

FA-'23

D4-'19

FA-'23

FA-'23

FA-'23

D2-'18

FA-'21

D2-'23

D2-'22

FA-'23

D3b-'21

FA-'23

D4b-'22

FA-'23

D5-'22

FA-'22

D2-'21

FA-'23

D1-'19

D1-'23

D3-'23

FA-'20

FA-'22

D4b-'21

FA-'20

D5-'23

D3b-'22

FA-'23

FA-'23

FA-'22

FA-'23

FA-'23

FA-'23

FA-'23

FA-'23

FA-'21

FA-'22

FA-'23

FA-'22

FA-'23

FA-'23

FA-'23

FA-'22

FA-'23

FA-'22

D4a-'22

FA-'23

FA-'23

D6b-'22

T (MIA)-'19

W (CAR)-'23

W (ARI)-'23

UFA (CHI)-'23

D2c-'16

T (PHI)-'23

T (NE)-'23

UFA (DAL)-'23

UFA (JAX)-'23

UFA (HOU)-'23

UFA (TB)-'23

HOMETOWN

Albemarle, N.C

Baltimore, Md

Dallas, Texas

Warren, Ark.

Collierville, Tenn

Lebanon, Tenn.

Danville, Va.

Mobile, Ala

Lincoln, Neb.

Central, S.C.

Brooklyn, N.Y.

Atlanta, Ga

Dacula, Ga

Mobile, Ala.

Tampa, Fla

Soperton, Ga

West Linn, Ore

Dowagiac, Mich.

Powder Springs, Ga.

Macomb, Mich.

La Habra, Calif.

Pittsburgh, Pa.

Becker, Minn.

Leesburg, Ga

Macon, Miss.

Park Ridge, Ill.

Ponchatoula, La.

Big Spring, Texas

Philadelphia, Pa.

Highland Springs, Va.

Fort Lauderdale, Fla

Martinsburg, W.Va.

Missouri City, Texas

Colorado Springs, Colo.

Bellevue, Wash

Kankakee, III.

Lake Mary, Fla.

Cincinnati, Ohio

Atlanta, Ga

Topeka, Kan

Kentwood, La

Greenville, Ala

Covington, Ga.

Seattle, Wash.

Nashville, Tenn

Demorest, Ga.

Wonder Lake, III.

Marysville, Ohio

Boise, Idaho

Selma, Ala,

Union, S.C.

Miami, Fla.

Bowie, Md

St. Louis, Mo

Columbus, Ga

Fort Valley, Ga.

Ellicott City, Md

Almere, Netherlands

Nacoddoches, Texas

San Marcos, Calif

Port Richey, Fla.

Spring Lake, N.C

Madison, Conn.

Yulee, Fla

Woodinville, Wash.

New Carrollton, Md.

Sherman Oaks, Calif.

New Orleans, La

Bulverde, Texas

Cedar Hill, Texas

Minneapolis, Minn

Grand Rapids, Mich.

Valley Center, Calif.

Tampa, Fla.

-
-
ш
$\overline{\mathcal{A}}$
Line .
۵.
ш
2
-
CD
-

 \geq

Jones, Joe * (12/8) 7 52 I R 6-0 240 2/21/94 Northwestern Plano, III. FA-'21 Petit-Frere, Nicholas * (11/11) OL 316 2 Tampa, Fla 78 6-5 9/15/99 Ohio State D3a-'22 Stonehouse, Rvan * (12/8) 2 4 5-10 193 5/11/99 Colorado State La Verne, Calif. Ρ FA-'22 RESERVE/PHYSICALLY UNABLE TO PERFORM (1): 3 . 197 11/2/98 3 D1-'21 Farley, Caleb CB 6-2 Virginia Tech Maiden, N.C Active Roster Count: 53 As of Dec. 11, 2023 * - Eligible to Return From Reserve/Injured; () - date placed on IR HEAD COACH: MIKE VRABEL ASSISTANT COACHES: SHANE BOWEN (defensive coordinator), TIM KELLY (offensive coordinator), BRIAN BELL (assistant director of sports performance), SCOTT BOOKER (safeties), KYLAN BUTLER (offensive assistant), RYAN CROW (outside linebackers), TONY DEWS (tight ends), JUSTIN HAMILTON (defensive quality control), CHRIS HARRIS (defensive pass game coordinator/cornerbacks), JASON HOUGHTALING (offensive line), MATT JONES (offensive line assistant), BOBBY KING (inside linebackers), ZAK KUHR (inside linebackers assistant), ANTHONY LEVINE (special teams assistant), LORI LOCUST (defensive quality control), CHARLES LONDON (pass game coordinator/quarterbacks), CLINTON McMILLAN (defensive line assistant), ROB MOORE (wide receivers), PAT O'HARA (passing game analyst), JUSTIN OUTTEN (run game coordinator/running backs), FRANK PIRAINO (director of sports performance), TOM QUINN (special teams), HALEY ROBERTS (sports performance assistant), TYLER ROUSE (sports performance assistant), LUKE STOCKER (offensive assistant), JOHN STREICHER (director of football administration), MIKE SULLIVAN (assistant offensive line), TERRELL WILLIAMS (assistant head coach - defense/defensive line)

TEAM NOTES

PLAYER NOTES

MEDIA

STATISTICS

ROSTERS

TENNESSEE TITANS NUMERICAL ROSTER									
	NAME	POS.	HT.	WT.	AGE	EXP.	COLLEGE	HOMETOWN	ACQUIRED
	Sean Murphy-Bunting	CB	6-0	195	26	5	Central Michigan	Macomb, Mich.	UFA (TB)-'23
	Azeez Al-Shaair	LB	6-2	228	26	5	Florida Atlantic	Tampa, Fla.	UFA (SF)-'23
	Nick Folk	K	6-1	225	39	16	Arizona	Sherman Oaks, Calif.	T (NE)-'23
	Malik Willis	QB	6-1	219	24	2	Liberty	Atlanta, Ga.	D3b-'22
	Will Levis	QB	6-4	229	24	R	Kentucky	Madison, Conn.	D2-'23
	DeAndre Hopkins	WR	6-1	212	31	11	Clemson	Central, S.C.	FA-'23
	Chris Moore	WR	6-1	200	30	8	Cincinnati	Tampa, Fla.	UFA (HOU)-'23
5	Ty Zentner	Р	6-2	199	25	R	Kansas State	Topeka, Kan.	FA-'23
Ļ	Colton Dowell	WR	6-3	212	24	R	Tennessee-Martin	Lebanon, Tenn.	D7-'23
	Nick Westbrook-Ikhine	WR	6-2	211	26	4	Indiana	Lake Mary, Fla.	FA-'20
i	Treylon Burks	WR	6-2	225	23	2	Arkansas	Warren, Ark.	D1-'22
	Ryan Tannehill	QB	6-4	217	35	12	Texas A&M	Big Spring, Texas	T (MIA)-'19
	Kyle Philips	ŴŔ	5-11	189	24	2	UCLA	San Marcos, Calif.	D5-'22
	Jonathan Ward	RB	6-0	202	26	4	Central Michigan	Kankakee, III.	FA-'22
	Roger McCreary	CB	5-11	190	23	2	Auburn	Mobile, Ala.	D2-'22
	Derrick Henry	RB	6-3	247	29	8	Alabama	Yulee, Fla.	D2c-'16
	Tre Avery	CB	5-11	181	26	2	Rutgers	Baltimore, Md.	FA-'22
		DB	5-10			2			D3b-'21
	Elijah Molden			192	24		Washington	West Linn, Ore.	
	Kristian Fulton	CB	5-11	197	25	4	Louisiana State	New Orleans, La.	D2-'20
	Tyjae Spears	RB	5-11	195	22	R	Tulane	Ponchatoula, La.	D3-'23
	Eric Garror	DB	5-8	174	23	R	Louisiana-Lafayette	Mobile, Ala.	FA-'23
	K'Von Wallace	S	5-11	205	26	4	Clemson	Highland Springs, Va.	W (ARI)-'23
	Amani Hooker	S	5-11	210	25	5	lowa	Minneapolis, Minn.	D4-'19
	Terrell Edmunds	S	6-1	217	26	6	Virginia Tech	Danville, Va.	T (PHI)-'23
	Anthony Kendall	CB	5-10	188	23	R	Baldwin Wallace	Port Richey, Fla.	FA-'23
	Otis Reese IV	LB	6-3	214	25	R	Mississippi	Leesburg, Ga.	FA-'23
	Caleb Murphy	OLB	6-3	254	23	R	Ferris State	Dowagiac, Mich.	FA-'23
	Mike Brown	S	6-1	215	24	1	Miami (Ohio)	Grand Rapids, Mich.	FA-'22
	Morgan Cox	LS	6-4	233	37	14	Tennessee	Collierville, Tenn.	UFA (BAL)-'21
	Arden Key	OLB	6-5	240	27	6	Louisiana State	Atlanta, Ga.	UFA (JAX)-'23
	Jack Gibbens	LB	6-3	242	25	1	Minnesota	Bulverde, Texas	FA-'22
	Trevis Gipson	OLB	6-4	263	26	4	Tulsa	Cedar Hill, Texas	FA-'23
	Aaron Brewer	G/C	6-1	295	26	4	Texas State	Dallas, Texas	FA-'20
	Luke Gifford	LB	6-3	243	28	5	Nebraska	Lincoln, Neb.	UFA (DAL)-'23
	Harold Landry III	OLB	6-2	252	27	6	Boston College	Spring Lake, N.C.	D2-'18
	Daniel Brunskill	OL	6-5	300	29	5	San Diego State	Valley Center, Calif.	UFA (SF)-'23
		C/G	6-4	307	29	5			FA-'21
	Corey Levin						Chattanooga	Dacula, Ga.	
	TK McLendon Jr.	DE	6-4	275	24	R	Eastern Kentucky	Soperton, Ga.	FA-'23
	Andre Dillard	T	6-5	315	28	5	Washington State	Woodinville, Wash.	UFA (PHI)-'23
	Calvin Throckmorton	OL	6-5	311	27	3	Oregon	Bellevue, Wash.	W (CAR)-'23
	Dillon Radunz	OL	6-6	301	25	3	North Dakota State	Becker, Minn.	D2-'21
7	Peter Skoronski	OL	6-4	313	22	R	Northwestern	Park Ridge, III.	D1-'23
)	Jaelyn Duncan	OL	6-6	306	23	R	Maryland	New Carrollton, Md.	D6-'23
1	Josh Whyle	TE	6-7	248	24	R	Cincinnati	Cincinnati, Ohio	D5-'23
5	Chig Okonkwo	TE	6-3	238	24	2	Maryland	Powder Springs, Ga.	D4b-'22
6	Kevin Rader	TE	6-4	250	28	3	Youngstown State	Pittsburgh, Pa.	FA-'22
3	Trevon Wesco	TE	6-3	267	28	5	West Virginia	Martinsburg, W.Va.	UFA (CHI)-'23
;	Teair Tart	DT	6-2	304	26	4	Florida International	Philadelphia, Pa.	FA-'20
	Jaleel Johnson	DT	6-3	316	29	7	lowa	Brooklyn, N.Y.	FA-'23
	Kyle Peko	DT	6-1	305	30	5	Oregon State	La Habra, Calif.	FA-'23
	Denico Autry	DL	6-5	285	33	10	Mississippi State	Albemarle, N.C.	UFA (IND)-'21
	Jeffery Simmons	DT	6-4	305	26	5	Mississippi State	Macon, Miss.	D1-'19
	Rashad Weaver	OLB	6-4 6-4	259	26 26	3	Pittsburgh	Fort Lauderdale, Fla.	D1-19 D4b-'21
		ULD	0-4	209	20	3	rittsbulgti	FUIL LAUUEIUAIE, FIA.	U4N- 2 I
	PRACTICE SQUAD (15):		E 44	200	05	1	Barn (Callaga	Demoraet C-	EA 121
	Mason Kinsey	WR	5-11	200	25	1	Berry College	Demorest, Ga.	FA-'21
	Shyheim Carter	DB	5-10	194	25	1	Alabama	Kentwood, La.	FA-'22
	Josh Thompson	DB	6-0	194	25	2	Texas	Nacogdoches, Texas	FA-'22
	Tay Gowan	DB	6-2	185	25	2	Central Florida	Covington, Ga.	FA-'23
	Matthew Jackson	S	6-1	209	25	R	Eastern Kentucky	Nashville, Tenn.	FA-'23
	JoJo Domann	LB	6-1	230	26	2	Nebraska	Colorado Springs, Colo.	FA-'23
	Thomas Rush	OLB	6-3	251	23	R	Minnesota	Marysville, Ohio	FA-'23
	John Ojukwu	OL	6-5	309	24	R	Boise State	Boise, Idaho	FA-'23
	Lachavious Simmons	OL	6-5	315	27	3	Tennessee State	Selma, Ala.	FA-'23
	Andrew Rupcich	OL	6-6	318	24	1	Culver-Stockton	Wonder Lake, III.	FA-'22
	Shi Smith	WR	5-10	190	25	3	South Carolina	Union, S.C.	FA-'23
	Tre'Shaun Harrison	WR	5-11	188	23	R	Oregon State	Seattle, Wash.	FA-'23
	Thomas Odukoya	TE	6-6	253	26	1	Eastern Michigan	Almere, Netherlands	FA-'22
	Ross Blacklock	DT	6-5	307	25	4	Texas Christian	Missouri City, Texas	FA-'23
	Marlon Davidson	DT	6-3	303	25	4	Auburn	Greenville, Ala.	FA-'23
	RESERVE/INJURED (9):		0-0	505	20	4	, abum	Greenville, Ala.	17-20
		Р	E 10	102	24	2	Colorado Stata		EA 122
	Ryan Stonehouse * (12/8)		5-10	193	24	2	Colorado State	La Verne, Calif.	FA-'22
	Kearis Jackson * (9/22)	WR	5-11	196	24	R	Georgia	Fort Valley, Ga.	FA-'23
	Hassan Haskins (8/28)	RB	6-2	228	24	2	Michigan	St. Louis, Mo.	D4a-'22
	Julius Chestnut * (9/26)	RB	5-11	228	23	2	Sacred Heart	Bowie, Md.	FA-'22
	Chance Campbell * (11/15)	LB	6-2	232	24	2	Mississippi	Ellicott City, Md.	D6b-'22
	Joe Jones * (12/8)	LB	6-0	240	29	7	Northwestern	Plano, III.	FA-'21
	Chris Hubbard * (11/25)	OL	6-4	295	32	10	Alabama-Birmingham	Columbus, Ga.	FA-'23
	Nicholas Petit-Frere * (11/11		6-5	316	24	2	Ohio State	Tampa, Fla.	D3a-'22
		DT	6-3	295	25	R	Irov	Ivijami, Fla	FA-20
	Shakel Brown (8/14)	DT NABLE TO	6-3 D PERFOR	295 M (1):	25	R	Troy	Miami, Fla.	FA-'23
					25 25	к 3	Virginia Tech	Mami, Fla. Maiden, N.C.	D1-'21

HEAD COACH: MIKE VRABEL

ASSISTANT COACHES: SHANE BOWEN (defensive coordinator), TIM KELLY (offensive coordinator), BRIAN BELL (assistant director of sports performance), SCOTT BOOKER (safeties), KYLAN BUTLER (offensive assistant), RYAN CROW (outside linebackers), TONY DEWS (tight ends), JUSTIN HAMILTON (defensive quality control), CHRIS HARRIS (defensive pass game coordinator/cornerbacks), JASON HOUGHTALING (offensive line), MATT JONES (offensive line assistant), BOBBY KING (inside linebackers), ZAK KUHR (inside linebackers assistant), ANTHONY LEVINE (special teams assistant), LORI LOCUST (defensive quality control), CHARLES LONDON (pass game coordinator/quarterbacks), CLINTON McMILLAN (defensive line assistant), ROB MOORE (wide receivers), PAT O'HARA (passing game analyst), JUSTIN OUTTEN (run game coordinator/running backs), FRANK PIRAINO (director of sports performance), TOM QUINN (special teams), HALEY ROBERTS (sports performance assistant), TYLER ROUSE (sports performance assistant), LUKE STOCKER (offensive assistant), JOHN STREICHER (director of football administration), MIKE SULLIVAN (assistant offensive line), TERRELL WILLIAMS (assistant head coach - defense/defensive line)

HOW ACQUIRED KEY: FA (free agent), UFA (unrestricted free agent), RFA (restricted free agent), D (draft pick), W (waivers), T (trade)