# **PRESS RELEASE**



2 419. 1

# **TENNESSEE TITANS**

Saint Thomas Sports Park | 460 Great Circle Road | Nashville, TN 37228 | 615-565-4100 | TennesseeTitans.com | @Titans ROBBIE BOHREN Senior Director of Communications | DWIGHT SPRADLIN Director of Media Relations JARED PUFFER Media Relations Manager | KIM SMITH Media Relations Coordinator

FOR IMMEDIATE RELEASE

MARCH 3, 2022

# 2021 TENNESSEE TITANS SEASON REVIEW

Titans enter 2022 with active streaks of six winning seasons, three playoff appearances and two AFC South titles

NASHVILLE — The Tennessee Titans move into the 2022 offseason having been to the playoffs in each of the past three seasons and having won the last two AFC South division titles.

Led by fourth-year head coach **Mike Vrabel** in 2021, the Titans endured a challenging regular season to finish with a 12-5 record, navigating the first 17-game season in NFL history with an unprecedented number of players lost for all or part of the campaign. From the final preseason roster cuts through the end of the season, the team placed 26 different players on injured reserve and 21 different players on the reserve/COVID-19 list, in addition to several practice squad players that received equivalent designations.

The Titans responded with a resilience that has become a hallmark of the team under Vrabel and executive vice president/general manager **Jon Robinson**. A total of 91 different players took the field for the team, which was the most by any NFL team in any season that did not include replacement players. They found a way to pull through in close games despite the weekly lineup changes. Half of their wins—a league-high six contests—were won by three points or less, including a 28-25 win in the regular season finale at Houston that clinched the top seed in the AFC playoffs. Vrabel was recognized as the Associated Press NFL Coach of the Year, becoming the first head coach in franchise history to win the award.

#### Titans Continue Winning Ways Under Current Leadership

For the third consecutive season, the Titans marked off an accomplishment that previously eluded the organization for an extended period. They tied the 12-5 Kansas City Chiefs for the best record in the AFC, and due to their head-to-head victory over the Chiefs on Oct. 24, they claimed the No. 1 seed in the AFC for the first time since 2008. It came on the heels of a 2020 division title that also was a first since 2008, and an appearance in the 2019 AFC championship game after a 17-year absence (2002).

Since the beginning of the 2020 season, there has been only one week—after their loss to the Arizona Cardinals on Sept. 12, 2021 in the season opener—that the Titans did not hold a share of the AFC South lead or hold the outright lead. Their 2021 division championship gave the franchise its first back-to-back division championships since the Oilers took the first three AFL Eastern division titles from 1960 to 1962. The team had not gone to the playoffs in three consecutive seasons since a seven-year stretch by the Oilers from 1987 to 1993.

The Titans have finished with a winning record each season since Robinson was hired by Titans controlling owner **Amy Adams Strunk** in 2016. The Chiefs are the only other franchise entering 2022 with an active streak of six consecutive winning seasons. In four of those six seasons—2017, 2019, 2020 and 2021—the Titans have earned playoff berths. Robinson is the first general manager in franchise history with six seasons above the .500 mark, surpassing **Bum Phillips** (1975, 1977–1980) and **Mike Holovak** (1989-93), and he already ranks in the top three in team annals for playoff appearances along with Holovak (five) and **Floyd Reese** (four).

Statistically, the 2021 Titans ranked second in rushing defense (84.6 yards allowed per game), 12th in total defense (329.8), sixth on third down

## 2021 TITANS SCHEDULE AND RESULTS

		REGULAR SEASON	(12-5)	THE .	and the second
Day	Date	Opponent	Result	Score	100
Sun.	Sept. 12	ARIZONA	L	13-38	
Sun.	Sept. 19	at Seattle	W (OT)	33-30	1
Sun.	Sept. 26	INDIANAPOLIS	W	25-16	2.2
Sun.	Oct. 3	at New York Jets	L (OT)	24-27	
Sun.	Oct. 10	at Jacksonville	W	37-19	1
Mon.	Oct. 18	BUFFALO	W	34-31	
Sun.	Oct. 24	KANSAS CITY	W	27-3	10
Sun.	Oct. 31	at Indianapolis	W (OT)	34-31	
Sun.	Nov. 7	at Los Angeles Rams	W	28-16	
Sun.	Nov. 14	NEW ORLEANS	W	23-21	
Sun.	Nov. 21	HOUSTON	L	13-22	
Sun.	Nov. 28	at New England	L	13-36	
Sun.	Dec. 5	Bye			
Sun.	Dec. 12	JACKSONVILLE	W	20-0	1
Sun.	Dec. 19	at Pittsburgh	L	13-19	28
Thu.	Dec. 23	SAN FRANCISCO	W	20-17	
Sun.	Jan. 2	MIAMI	W	34-3	
Sun.	Jan. 9	at Houston	W	28-25	-10
		POSTSEASON (0	0-1)		
Sat.	Jan. 22	CINCINNATI	L	16-19	-

## **2021 AFC SOUTH STANDINGS**

TEAM	W	L	T	РСТ	CONF	DIV
z-Tennessee Titans	12	5	0	.706	8-4-0	5-1-0
Indianapolis Colts	9	8	0	.529	7-5-0	3-3-0
Houston Texans	4	13	0	.235	4-8-0	3-3-0
Jacksonville Jaguars	3	14	0	.176	3-9-0	1-5-0

z - Clinched division and homefield advantage

(36.7 percent), sixth in scoring defense (20.8 points per game) and ninth in sacks (43). On offense, the Titans were fifth in rushing (141.4 yards per game) despite missing reigning NFL Offensive Player of the Year **Derrick Henry** for nine games due to injury. The offense also ranked eighth on third down (43.6 percent), fifth in the red zone (63.9 percent) and first in goal-to-go

TennesseeTitans.com/Media



efficiency (87.5 percent).

Four members of the team were named to the Pro Bowl: safety **Kevin Byard**, defensive tackle **Jeffery Simmons**, outside linebacker **Harold Landry III** and guard **Rodger Saffold III**. Byard added first-team Associated Press All-Pro honors, while Simmons was named second-team All-Pro.

#### **Titans Find Stability in Current Structure**

The Titans move into 2022 with the security of having foundational elements of their organization in place. Strunk, who has been the controlling owner of the team since 2015, announced contract extensions for Robinson and Vrabel early in the 2022 offseason.

"I am proud to say that Jon and Mike will be leading our football team for years to come," Strunk said on Feb. 8. "I have seen the team improve on a yearly basis under their direction, and I know their singular goal is to deliver a championship for our fans. Together they have developed a culture within our organization that has been essential to our success. Their values align with mine and what I want the Titans to be. They demand excellence from themselves and others, work well together, are always striving to improve and they care deeply for our players and staff."

Vrabel is now tied for the ninth-longest current NFL head-coaching tenure out of 32 coaches. The upcoming 2022 season will be the first under his watch and the club's first since 2017 it has not had a change in at least one of the defensive or offensive coordinator roles. **Shane Bowen** and **Todd Downing** will again assume those duties, respectively. The vast majority of the staff has been retained, supplemented by former Houston Texans coaches **Tim Kelly** as passing game coordinator and **Bobby King** as inside linebackers coach.

**Ryan Tannehill** heads into his fourth season as the team's starting quarterback in 2022. Since taking over the job in 2019, he has built a 30-13 record, compiling the most wins by a starting quarterback in franchise history during the player's first three seasons with the organization. He is

the first starting quarterback since **Warren Moon** (1987 to 1993) to lead the team to the playoffs in three consecutive seasons. During the 2021 regular season, he passed for 3,734 yards and 21 touchdowns, and he scored seven rushing touchdowns for the second straight year. Tannehill joined Moon as the only Titans/Oilers quarterbacks to record multiple seasons with at least 3,500 passing yards.

For the third consecutive season, Tannehill's top target in 2021 was wide receiver **A.J. Brown**, who totaled 63 receptions for 869 yards and five touchdowns. With 2,995 career receiving yards, Brown has more than any player in franchise history through his first three NFL seasons other than **Charlie Hennigan** (3,336 from 1960-62).

Prior to his injury at Indianapolis on Oct. 31, Henry rushed for 937 yards and 10 touchdowns on 219 carries, leading the league in each category through eight weeks. The 2019 and 2020 NFL rushing champion worked his way back for the team's divisional playoff contest against the Cincinnati Bengals on Jan. 22, rushing for 62 yards and one score. Henry approaches 2022 ranked fourth in team annals in career rushing yards (6,797) behind only **Eddie George** (10,009), **Earl Campbell** (8,574) and **Chris Johnson** (7,965), and his 65 career rushing touchdowns trail only Campbell's 73.

#### Free Agency and Draft Approaching

With many key pieces in place, Robinson will look to further shape the roster in the coming months through free agency and the NFL Draft. The unrestricted free agent signing period will begin at the start of the new league year on March 16, when all 2021 contracts expire. Players not under contract for 2022 are free to sign with another club at that point. Prior to the new league year, clubs can negotiate and re-sign their own players as well as players who have been released by their old clubs.

The trading period also begins upon the launch of the league year. After Robinson engineered 26 trades in his first six years on the job, it remains a viable method to supplement the roster.

Meanwhile, work is ongoing for the 2022 NFL Draft. With the Senior Bowl already passed, Robinson and his staff will get more first-hand interaction with draft prospects at the NFL Scouting Combine in Indianapolis (March 1-7), followed by pro days on college campuses and prospect visits to Saint Thomas Sports Park. The process culminates with the draft from April 28-30 in Las Vegas, Nev.

The Titans currently own the 26th overall pick in Round 1 of the draft and five total selections—one each in Rounds 1, 3, 4, 5 and 6. The Titans dealt their 2022 second-rounder to the Atlanta Falcons and their seventhrounder to the Miami Dolphins during trades that took place in 2021. Additionally, the Titans could be awarded one or more compensatory picks in 2022 as a result of net free agency losses a year ago. There are 32 such compensatory picks in Rounds 3-7, and the NFL typically announces those in March.

On April 18, NFL teams with returning head coaches are permitted to launch their offseason workout programs. Organized team activities (OTAs) take place in May and June, culminating with a June mandatory minicamp. Training camp begins in late July.

## **NOTEWORTHY IN 2021**

- The Titans won the AFC South in 2021, clinching their second consecutive division title. It was the organization's <u>first back-to-back</u> <u>division titles since the Oilers won the AFL Eastern division each season</u> <u>from 1960 to 1962</u>.
- The Titans went 12-5 during the regular season to tie the Kansas City Chiefs for the <u>AFC's best record</u>.
- The Titans earned the <u>No. 1 seed in the AFC playoffs</u> for the first time since 2008.
- The Titans made the playoffs for the third consecutive season, marking the first time that the team earned three consecutive playoff berths since the Oilers went to the postseason a franchise-best seven straight years from 1987 to 1993.
- The Titans finished with a <u>5-1 record within the AFC South</u> for the second consecutive season. It was their fourth time winning at least five divisional games since the AFC South was formed in 2002 (6-0 in 2002; 5-1 in 2017; 5-1 in 2020). The Titans won all three road games against AFC South foes for the second consecutive campaign.
- The Titans won six games by three points or less (6-1). Their six such wins led the NFL and were the most in franchise history.
- The Titans set an NFL record for a non-strike year by using <u>91 total</u> <u>players in 2021</u>.

- With a 7-2 record at Nissan Stadium, it marked the eighth time in franchise history and the <u>first time since 2008 that the Titans won at</u> <u>least seven home games</u> in a regular season.
- A 5-3 road record in 2021 gave the Titans <u>three consecutive seasons</u> with at least five road victories, tying for the longest such streak in franchise history. The team previously accomplished the feat from 1978 to 1980 and from 1998 to 2000.

## **EVP/GM JON ROBINSON**

- The Titans made their <u>fourth postseason appearance in six seasons</u> under general manager **Jon Robinson** (2017, 2019-21).
- With a 12-5 record, the Titans extended their streak to six consecutive winning seasons—every season since Robinson was hired in 2016. The Titans, and Kansas City Chiefs (2013-21) are the only teams entering 2022 with at least six consecutive winning seasons.
- Improved his total to 62 wins as general manager, including the regular season and postseason. He became the <u>second-winningest general</u> <u>manager in franchise history</u>, passing **Mike Holovak** (52 wins) and **Bum Phillips** (59). He trails only **Floyd Reese**, who totaled 111 career wins.

**STATISTICS** 

## **NOTEWORTHY IN 2021**

## HEAD COACH MIKE VRABEL

- The Titans made their third consecutive playoff appearance under head coach **Mike Vrabel**, whose first year with the club was 2018. Vrabel finished his fourth season as head coach with 43 total wins and a .614 winning percentage (43-27) in those four seasons, including the regular season and postseason. His <u>win total tied **Jack Pardee** (43-26 from 1990 to 1993) for the best in franchise history</u> over a head coach's first four seasons.
- Won the <u>Associated Press NFL Coach of the Year</u> award, becoming the franchise's first head coach to accomplish the feat. He also earned NFL Coach of the Year honors from the Pro Football Writers of America, Sporting News, 101 Awards and the NFL on FOX Awards.

## **OLB OLA ADENIYI**

Set career highs with 2.5 sacks, 20 quarterback pressures, two tackles for loss and one pass defensed.

## **DL DENICO AUTRY**

- Finished second on the team and <u>tied his career high (2018) with nine</u> sacks in 17 games.
- From 2018 to 2021, his <u>29 sacks ranked fifth among all NFL defensive</u> <u>tackles</u> behind **Aaron Donald** (59), **Chris Jones** (41), **DeForest Buckner** (36) and **Cameron Heyward** (31).
- His total of <u>nine blocked kicks and punts from 2014 to 2021 led the NFL</u> and included a blocked field goal in 2021.

## WR A.J. BROWN

- Led the team with <u>63 receptions</u>, <u>869 receiving yards and five touchdown</u> <u>catches</u> despite missing four games and exiting another contest in the first quarter due to injury.
- Became the first player in franchise annals to begin his career with <u>three</u> <u>consecutive seasons with at least 50 receptions and five touchdown</u> <u>catches</u>.
- Led the Titans from 2019 to 2021 with <u>185 receptions</u>, <u>2,995 receiving</u> yards, <u>a 16.2-yard receiving average and 24 touchdown catches</u>. Since 1970, Brown was only the fourth NFL player to reach all of those numbers within his first three seasons, joining **Randy Moss**, **Jerry Rice** and **John Jefferson**.
- Ranked seventh among NFL qualifiers from 2019 to 2021 with a <u>16.2-yard receiving average</u>.
- Tied for 10th in the NFL since the beginning of his rookie season with <u>24</u> receiving touchdowns.
- Established the <u>franchise single-game postseason record with 142</u> receiving yards in the divisional round against Cincinnati (Jan. 22), breaking the mark of 136 yards by **Ernest Givins** against Pittsburgh on Dec. 31, 1989.

## **ILB JAYON BROWN**

Recorded his fifth consecutive season with at least 55 tackles and notched his <u>fourth consecutive season with an interception</u>.

## K RANDY BULLOCK

- Ranked <u>ninth in franchise history with 120 points</u>, the most by a Titans player since **Ryan Succop** scored 136 points in 2017. He was 26-of-31 on field goals and 42-of-45 on extra points.
- Totaled a career-high <u>three game-winning field goals</u>: Sept. 19 at Seattle, Oct. 31 at Indianapolis and Dec. 23 against San Francisco.
- Earned AFC Special Teams Player of the Week honors for Week 8 at Indianapolis.

## **S KEVIN BYARD**

- Named to his second career Pro Bowl.
- Earned <u>first-team Associated Press All-Pro</u> honors for the second time in his career. He joined **Bruce Matthews** (1999–2000) and **Albert Haynesworth** (2007–2008) as the franchise's only players in its "Titans



era" (since 1999) to earn multiple first-team AP All-Pro honors. Byard also won All-Pro honors from the Pro Football Writers of America, Pro Football Focus and Sporting News.

- Named <u>AFC Defensive Player of the Month for October</u> after totaling 27 tackles, seven passes defensed, three interceptions, one forced fumble and one fumble return for a touchdown in five games during the month.
- Has not missed a game in his career (97 regular season and seven postseason games).
- Enters 2022 with a streak of <u>88 consecutive starts</u> in the regular season which ranks first in the NFL among defenders and sixth among all players.
- From 2017 through 2021, he led all NFL safeties and ranked third among all players with 23 interceptions. The only players with more interceptions in that time were cornerbacks Xavien Howard (27) and J.C. Jackson (25).
- Ranks <u>11th on the franchise's all-time interceptions list</u> and sixth among all Titans/Oilers safeties with 23 interceptions.
- Led the Titans in 2021 with five interceptions and 88 tackles, becoming the <u>franchise's first player to lead the team in tackles and interceptions</u> <u>in the same season</u> since the team began tracking individual tackle statistics in 1974.
- ▶ Led all NFL safeties in 2021 with <u>13 passes defensed</u>.
- Scored his first two career touchdowns—one on a fumble return and one on an interception return— and became the first Titans player with two defensive touchdowns in the same season since linebacker Zach Brown in 2012.
- > Named a team captain for the third time in his career.

## LS MORGAN COX

Handled all of the team's long snapping duties in every contest. It was the <u>ninth time in his 12 NFL seasons that he did not miss a game</u>.

## **DB DANE CRUIKSHANK**

> Registered career highs with four starts and 27 tackles.

## **ILB ZACH CUNNINGHAM**

- After being claimed off waivers from Houston, he started the final four games of the 2021 regular season and <u>led the defense over that stretch</u> with 25 tackles. In the team's divisional playoff contest, he led the defense with 10 tackles.
- From 2019 to 2021, his <u>392 total tackles ranked third in the NFL</u> behind only Seattle's **Bobby Wagner** (467) and Chicago's **Roquan Smith** (402).

## OLB BUD DUPREE

- Returned from a season-ending injury with the Steelers in 2020 to play in 11 games with six starts.
- > <u>Totaled three sacks</u> during his first season in Tennessee.

## LB NICK DZUBNAR

## **NOTEWORTHY IN 2021**

## **ILB RASHAAN EVANS**

Set career highs with two interceptions, three total takeaways (one fumble recovery) and one forced fumble.

## **S MATTHIAS FARLEY**

Fied for the team lead with <u>11 special teams tackles</u>.

## **TE ANTHONY FIRKSER**

- Totaled 34 receptions for 291 yards with a <u>career-high two touchdown</u> <u>catches</u>. He added a touchdown on an offensive fumble recovery.
- From 2018 to 2021, he ranked third on the team with 106 total receptions.

## **RB D'ONTA FOREMAN**

- Set <u>several career highs</u>, including three starts, 566 rushing yards, 133 carries, three rushing touchdowns, nine receptions and 123 receiving yards.
- Ranked sixth in the NFL from Week 12 to Week 18 with 482 rushing yards.

## **CB KRISTIAN FULTON**

Recorded two interceptions and <u>tied for 11th place in the NFL with a team-high 14 passes defensed</u>.

## **RB DERRICK HENRY**

- Honored as the team's <u>Walter Payton NFL Man of the Year nominee</u>.
- > <u>Named a team captain</u> for the second time in his career.
- Led the NFL with <u>937 rushing yards and 10 rushing touchdowns in the first eight weeks</u> of the season before missing the final nine games of the regular season with a foot injury. He returned to start in the team's divisional playoff contest and rushed for 62 yards and one score.
- Ranks second in the NFL with 6,797 rushing yards since his rookie season of 2016, trailing only Dallas Cowboys running back Ezekiel Elliott (7,386). Henry's 65 rushing touchdowns led the league over the same period.
- Led the NFL from 2017 to 2021 in rushing yards (6,307), rushing touchdowns (60), rushing yards per game (88.8) and rushing attempts of 10-plus yards (160).
- Ranks <u>fourth in franchise history in career rushing yards</u> (6,797) behind Eddie George (10,009), Earl Campbell (8,574) and Chris Johnson (7,965)
- Ranks second in franchise history in career rushing touchdowns (65) behind only Campbell (73).
- Won two AFC Offensive Player of the Week awards in 2021 for Week 2 and Week 6.



Won three FedEx Ground Player of the Week awards in 2021 for Week 2, Week 3 and Week 5.

## **RB DONTRELL HILLIARD**

Set <u>career highs with 56 rushing attempts and 350 rushing yards</u> and tied a career high with a pair of rushing touchdowns. He added 87 yards on a career-high 19 receptions and added eight kickoff returns for 177 yards (22.1 avg.).

## **S AMANI HOOKER**

Registered a <u>career-high 12 starts</u> and <u>tallied a career-best 62 tackles</u>.

## **CB JACKRABBIT JENKINS**

- > Recorded his 10th consecutive season with at least one interception.
- From 2012 through 2021, Jenkins ranked first in the NFL in passes defensed (125), first in defensive touchdowns scored (nine) and tied for fourth in interceptions (27).
- Finished 2021 tied for eighth place in NFL history with <u>eight career</u> interception returns for touchdowns.

## **C BEN JONES**

- Appeared in 160 of 161 possible regular season games from 2012 through 2021, including starts in all but one game during his first six seasons with the Titans. During those six seasons in Tennessee (2016-21), he was <u>one of only eight offensive linemen to start at least 96 of a</u> <u>possible 97 games</u>.
- Finished the 2021 campaign with an <u>active streak of 40 consecutive</u> <u>starts</u>, ranking third among centers.

## WR JULIO JONES

- Ranks first in NFL history with an average of 91.9 receiving yards per game. Hall of Famer Calvin Johnson previously held the record with 86.1 receiving yards per game.
- ➢ With <u>13,330 career receiving yards</u>, he ranks 17th in NFL history.
- His <u>59 career 100-yard receiving games</u> ties Marvin Harrison for third place all-time behind Hall of Famers Jerry Rice (76) and Randy Moss (64).
- Registered <u>31 catches for 434 yards and one touchdown</u> and missed seven contests due to injuries in his first season in Tennessee.

## P BRETT KERN

- Holds franchise career records for punts (923), gross average (45.9), net average (40.8) and punts inside the 20 (373).
- Ranks third in franchise history with 197 career games behind Bruce Matthews (296) and Elvin Bethea (210). Kern's total leads the franchise during its "Titans era" (since 1999).
- Recorded the league's <u>third-best ratio of punts inside the 20 to</u> <u>touchbacks (18:1)</u>. Additionally, his four punts placed inside the five-yard line gave him a rate of 8.5 percent, which ranked third in the NFL and set a career high.
- Named a team captain for the second time in his career.

## **OLB HAROLD LANDRY III**

- Named to his <u>first career Pro Bowl</u>.
- Led the team in sacks for the third consecutive season, finishing 2021 with a career-high 12 sacks. His 12 sacks ranked 10th in the NFL.
- Totaled a team-high <u>31 sacks in his first four seasons</u> (2018-21), second only to **Jevon Kearse** (37) for a Titans/Oilers player in his first four NFL seasons since individual sacks became an official NFL statistic in 1982.
- Joined Pittsburgh's Cameron Heyward as the NFL's only players to be credited with at least <u>250 tackles (press box statistics)</u>, <u>30 sacks and two</u> interceptions from 2018 to 2021.
- Concluded 2021 with a streak of 52 starts, the <u>sixth-longest consecutive</u> starting streak among all NFL defensive players.

## NOTEWORTHY IN 2021



- Became the first Titans player to record <u>double-digit sacks in a season</u> <u>since Brian Orakpo (10.5) in 2016</u> and the first Titans player with 12 sacks in a season since Jason Babin (12.5) in 2010.
- Joined Micah Parsons, Aaron Donald and Heyward as the only NFL players in 2021 to post at least <u>75 tackles and 10 sacks</u>.
- With <u>4.5 career postseason sacks</u>, he became the organization's first player with at least four career postseason sacks since individual sacks became an official statistic in 1982.

## T TAYLOR LEWAN

- > Returned from a season-ending knee injury in 2020 to <u>start in 13 games</u>.
- During the franchise's "Titans era" (1999 to present), his <u>98 starts rank</u> <u>ninth for the club and fifth among Titans offensive linemen</u>.

## ILB DAVID LONG JR.

Set a <u>career high with nine starts</u> and also established career bests in tackles (75), quarterback pressures (six), tackles for loss (four), interceptions (two) and passes defensed (six). His average of 7.5 tackles per game led the team.

## CB ELIJAH MOLDEN

Ranked fifth on the team and first among Titans rookies with 60 tackles and registered one interception for a touchdown. He was <u>one of six NFL</u> rookie defensive backs with at least 60 tackles and one interception.

## T DAVID QUESSENBERRY

Started all 17 games, marking the first time in his career he started every game in a season.

## TE MYCOLE PRUITT

Established <u>career highs with 14 receptions</u>, <u>145 receiving yards and three touchdowns</u> before finishing the season on injured reserve.

## WR CHESTER ROGERS

Totaled 30 receptions for 301 yards and one touchdown. As the team's primary returner, he set career highs with 30 punt returns, 293 punt return yards, 14 kickoff returns and 282 kickoff return yards (20.1 avg.). His <u>9.8-yard punt return average ranked fifth in the NFL</u> and was the best by a Titans player since 2012 (13.2 by **Darius Reynaud**).

## **G RODGER SAFFOLD III**

- ➢ Named to his <u>first career Pro Bowl</u>.
- From the beginning of his 2010 rookie season through 2021, he <u>ranked</u> <u>fifth among all offensive linemen with 157 starts</u>, trailing only Andrew Whitworth (181), Alex Mack (180), Duane Brown (171) and Jason Kelce (159).

## DT JEFFERY SIMMONS

- Named to his <u>first career Pro Bowl</u>.
- Earned second-team Associated Press All-Pro honors.
- Named a team captain for the first time in his career.
- Started all 17 games and <u>set career highs in several categories</u>, including sacks (8.5), tackles (54), quarterback pressures (58), tackles for loss (12) and passes defensed (six). He led the squad in pressures and placed third in sacks.
- ▶ Ranked sixth among all NFL defensive tackles in 2021 with 8.5 sacks.
- Established a <u>franchise single-game postseason record with three</u> <u>sacks</u> in the divisional playoff contest against Cincinnati (Jan. 22).

## TE GEOFF SWAIM

Established <u>career highs with 16 games played, 16 starts, 31 receptions</u> <u>and three touchdown catches</u>. His 210 receiving yards ranked second in his career.

## **QB RYAN TANNEHILL**

- Placed <u>third on the franchise's single-season passing charts</u> in attempts (531), completions (357) and completion percentage (67.2), and he ranked fourth with 3,734 passing yards.
- Improved his record to 30-13 as a starting quarterback and became the franchise's first starting quarterback since Warren Moon (1987 to 1993) to direct his team to the playoffs in three consecutive seasons.
- Compiled the most wins (30) by a starting quarterback in franchise history during the player's first three seasons with the organization.
- Tied Steve McNair (2001-03) for the most consecutive starts in franchise history by a quarterback. His streak of 43 consecutive starts is active heading into 2022.
- Totaled <u>13 total game-winning drives from 2019 to 2021</u> to rank second in the NFL behind only Raiders quarterback **Derek Carr** (14).
- Became the only quarterback other than Moon (1989–1991) to record <u>multiple seasons with at least 3,500 passing yards</u> with the franchise.
- Became the first quarterback in franchise history with at least <u>seven</u> <u>rushing touchdowns in back-to-back seasons</u>, and he was the NFL's only quarterback from 2020 to 2021 to accomplish the feat.
- <u>Named a team captain</u> for the second consecutive season with the Titans.
- > Earned <u>AFC Offensive Player of the Week</u> honors for Week 18.

## WR NICK WESTBROOK-IKHINE

- Ranked second on the team with 38 receptions, 476 receiving yards and four touchdown catches, which were all career highs, and he added three tackles on special teams.
- Won the team's Ed Block Courage Award.



Page 5

## **2022 IMPORTANT DATES**

February 22	
i <del>c</del> uiuai y 22	First day for clubs to designate Franchise or Transition Players.
March 1-7	NFL Scouting Combine at Lucas Oil Stadium, Indianapolis
March 8	Prior to 4:00 p.m., New York time, deadline for clubs to designate Franchise or Transition Players.
March 14-16	Clubs are permitted to contact, and enter into contract negotiations with, the certified agents of players who will become Unrestricted Free Agents upon the expiration of their 2021 player contracts at 4:00 p.m., New York time, on March 16.
March 16	Prior to 4:00 p.m., New York time, clubs must exercise options for 2022 on all players who have option clauses in their 2021 contracts.
March 16	Prior to 4:00 p.m., New York time, clubs must submit qualifying offers to their Restricted Free Agents with expiring contracts to retain a Right of First Refusal/ Compensation.
March 16	Prior to 4:00 p.m., New York time, clubs must submit a minimum salary tender to retain exclusive negotiating rights to their players with expiring 2021 contracts who have fewer than three accrued seasons of free agency credit.
March 16	Top 51 Rule begins. All clubs must be under the 2022 Salary Cap prior to 4:00 p.m., New York time.
March 16	All 2021 player contracts will expire at 4:00 p.m., New York time.
March 16	The 2022 league year and free agency period begin at 4:00 p.m., New York time.
March 16	The first day of the 2022 league year will end at 11:59:59 p.m., New York time, on March 16. Clubs will receive a personnel notice that will include all transactions submitted to the league office during the period between 4:00 p.m., New York time, and 11:59:59 p.m., New York time, on March 16.
March 16	Trading period for 2022 begins at 4:00 p.m., New York time, after expiration of all 2021 contracts.
March 27-30	Annual League Meeting in Palm Beach, Fla.
April 4	Clubs that hired a new head coach after the end of the 2021 season may begin offseason workout programs.
April 18	Clubs with returning head coaches may begin offseason
	workout programs.
•	workout programs. Deadline for Restricted Free Agents to sign offer sheets.
April 28-30	workout programs. Deadline for Restricted Free Agents to sign offer sheets. 2022 NFL Draft: Las Vegas, Nevada.
April 28-30	workout programs. Deadline for Restricted Free Agents to sign offer sheets.
April 22 April 28-30 May 2 May 2	workout programs. Deadline for Restricted Free Agents to sign offer sheets. 2022 NFL Draft: Las Vegas, Nevada. Deadline for prior club to send "May 2 Tender" to its unsigned Unrestricted Free Agents. If the player has not signed a player contract with a club by July 22 or the first scheduled day of the first NFL training camp, whichever is later, he may negotiate or sign a player contract from that date until the Tuesday following the 10th weekend of the regular season, at 4:00 p.m., New York time, only with his
April 28-30 May 2 May 2	<ul> <li>workout programs.</li> <li>Deadline for Restricted Free Agents to sign offer sheets.</li> <li>2022 NFL Draft: Las Vegas, Nevada.</li> <li>Deadline for prior club to send "May 2 Tender" to its unsigned Unrestricted Free Agents. If the player has not signed a player contract with a club by July 22 or the first scheduled day of the first NFL training camp, whichever is later, he may negotiate or sign a player contract from that date until the Tuesday following the 10th weekend of the regular season, at 4:00 p.m., New York time, only with his prior club.</li> <li>Deadline for clubs to exercise fifth-year option for players</li> </ul>
April 28-30 May 2 May 2	<ul> <li>workout programs.</li> <li>Deadline for Restricted Free Agents to sign offer sheets.</li> <li>2022 NFL Draft: Las Vegas, Nevada.</li> <li>Deadline for prior club to send "May 2 Tender" to its unsigned Unrestricted Free Agents. If the player has not signed a player contract with a club by July 22 or the first scheduled day of the first NFL training camp, whichever is later, he may negotiate or sign a player contract from that date until the Tuesday following the 10th weekend of the regular season, at 4:00 p.m., New York time, only with his prior club.</li> <li>Deadline for clubs to exercise fifth-year option for players selected in the first round of the 2019 NFL Draft.</li> <li>6Clubs may elect to hold their one three-day post-Draft rookie minicamp from Friday through Sunday or Saturday through Monday on one of the two weekends following</li> </ul>

## 2022 OPPONENTS

The Titans' opponents for 2022 are set under the NFL's 17-game scheduling formula.

As always, the Titans have home and road games against each of the AFC South rival Houston Texans, Indianapolis Colts and Jacksonville Jaguars.

Based upon the NFL's schedule rotation, the Titans will face every team from the AFC West in 2022. They will host the Denver Broncos and Las Vegas Raiders and travel to meet the Kansas City Chiefs and Los Angeles Chargers.

Additionally, the Titans will square off against the NFC East. They will have dates at Nissan Stadium against the Dallas Cowboys and New York Giants and road games versus the Philadelphia Eagles and Washington Commanders.

Every team plays two intraconference games that are determined by order of finish within its division. By winning the AFC South, they will square off in a 2022 home matchup with the AFC North's equivalent finisher, the first-place Cincinnati Bengals. The Titans will go on the road to meet the AFC East's 2021 champion, the Buffalo Bills.

Similarly, the NFL's new 17-game format unveiled for the first time in 2021 features interconference matchups based on the previous year's divisional standings. The AFC will be the road conference for the 17th game in 2022 after hosting in 2021. As a result, the Titans will travel for a date with the champions of the NFC North, the Green Bay Packers.

The complete league schedule with dates and times is typically released by the NFL in April or May.

For ticket inquiries and to purchase season tickets, fans can visit <u>TennesseeTitans.com/tickets</u>, email <u>ticketsales@titans.nfl.com</u> or call (615) 565-4200.

The Titans' home and away opponents for the 2022 regular season:

#### 2022 HOME OPPONENTS

Houston Texans Indianapolis Colts Jacksonville Jaguars Denver Broncos Las Vegas Raiders Dallas Cowboys New York Giants Cincinnati Bengals \* 2022 ROAD OPPONENTS

Houston Texans Indianapolis Colts Jacksonville Jaguars Kansas City Chiefs Los Angeles Chargers Philadelphia Eagles Washington Commanders Buffalo Bills \* Green Bay Packers \*

\* Opponent based on final division standings in 2021.



RECA

ROSTERS

## WHERE THE TITANS RANKED IN 2021

## 2021 OFFENSIVE STATISTICS AND NFL RANKING

OFFENSIVE STATS	STAT (RANK)
Yards / Game	342.5 (17)
Yards / Play	5.14 (22)
Rushing Yards / Game	141.4 (5)
Rushing Yards / Play	4.36 (14)
Passing Yards / Game	201.1 (24)
Passing Yards / Play	6.39 (20)
Interception Rate	2.62% (20)
Sacks / Pass Attempt	8.79% (26)
First Downs / Game	21.3 (9t)
Punt Return Avg	9.8 (9)
Kickoff Return Avg	19.5 (27)
Field Goals Made	81.25% (23)
3rd Down Pct	43.64% (8)
4th Down Pct	62.50% (7)
Red Zone Pct	63.93% (5)
Goal to Go%	87.50% (1)
Avg Time of Possession	32:40 (2)
Points / Game	24.6 (15)
Turnover Ratio	-3 (20t)

## 2021 DEFENSIVE STATISTICS AND NFL RANKING

DEFENSIVE STATS	STAT (RANK)
Yards / Game	329.8 (12)
Yards / Play	5.40 (17)
Rushing Yards / Game	84.6 (2)
Rushing Yards / Play	3.91 (4)
Passing Yards / Game	245.2 (25)
Passing Yards / Play	6.64 (18)
Interception Rate	2.55% (10)
Sacks / Pass Attempt	6.85% (13)
First Downs / Game	19.5 (10)
Punt Return Avg	10.1 (27)
Kickoff Return Avg	20.3 (8)
3rd Down Pct	36.67% (6)
4th Down Pct	58.33% (21)
Red Zone Pct	51.72% (7)
Goal to Go%	64.71% (10)
Points / Game	20.8 (5t)
Point Differential / Game	3.8 (11)
Yard Differential / Game	12.6 (15)

## **2021 INDIVIDUAL NFL RANKINGS**

#### (qualifiers only, where applicable)

Category	Player	Stat	NFL Rank	
Passer Rating	Ryan Tannehill	89.6	20	
Passing Yards	Ryan Tannehill	3,734	16	
Passing TDs	Ryan Tannehill	21	16	
Rushing Yards	Derrick Henry	937	9	
Rushing Average	Derrick Henry	4.28	26	
Rushing TDs	Derrick Henry	10	6t	
Receptions	A.J. Brown	63	45t	
<b>Receiving Yards</b>	A.J. Brown	869	32	
Receiving TDs	A.J. Brown	5	40t	
Sacks	Harold Landry III	12.0	10	
Interceptions	Kevin Byard	5	4t	

<b>2021 T</b>	ALE C	<b>OF THE T</b>	APE
OFFENSE	Titans	NFL Rank	NFL Avg
GAMES (Won-Lost)	12-5	i i i i i	
FIRST DOWNS	362 134	9t 6t	345.5
Rushing Passing	134	18	113.6 201.3 7
Penalty	34	6t	30.7
YDS GAINED (tot)	5,822	17	5,840.5
Avg per Game RUSHING (net)	342.5	17	343.6
Avg per Game	2,404 141.4	5 5	1,959.2 115.2
Rushes	551	1	452.9
Yards per Rush	4.4	14	4.3
PASSING (net)	3,418	24 24	3,881.3
Avg per Game Passes Att.	201.1 535	24 25t	228.3 584.8
Completed	359	19	378.8
Pct Completed	67.1	8	64.8
Yards Gained	3,745	23	4,150.0
Sacked Yards Lost	47 327	26 26	38.9 268.7
Had intercepted	14	14t	13.8
Yards Opp Ret	252	26	172.1
Opp TDs on Int	0	1t	1.3
PUNTS Avg Yards	58 44.3	9 24	64.9 45.6
PUNT RETURNS	30	10	27.5
Avg Return	9.8	9	8.8
Returned for TD	0	3t	0.1
KICKOFF RETURNS	40	5t	34.4
Avg Return Returned for TD	19.5 0	27 9t	22.2 0.3
PENALTIES	103	15t	100.5
Yards Penalized	973	23	867.0
FUMBLES BY	25	26t	20.4
Fumbles Lost Opp Fumbles	11 21	27t 14t	8.3 20.4
Opp Fum Lost	6	26t	8.3
POSS. TIME (avg)	32:40	2	30:00
TOUCHDOWNS	49	14t	44.5
Rushing Passing	23 22	3t 19	15.8 26.3
Returns	4	4t	20.5
EXTRA-PT KICKS	43/47	21	93%
2-PT CONVERSIONS	2/2	1t	49%
FIELD GOALS/FGA POINTS SCORED	26/32 419	23 15	27/32 390.7
POINTS SCORED	419	15	390.7
DEFENSE	Titans	NFL Rank	NFL Avg
POINTS ALLOWED OPP FIRST DOWNS	354 331	6 10	390.7 345.5
Rushing	90	3	113.6
Passing	204	17	201.3
Penalty	37	26t	30.7
OPP YARDS GAINED Avg per Game	5,607 329.8	12 12	5,840.5 343.6
OPP RUSHING(net)	1,438	2	1,959.2
Avg per Game	84.6	2	115.2
Rushes	368	2	452.9
Yards per Rush	3.9	4	4.3
OPP PASSING(net) Avg per Game	4,169 245.2	25 25	3,881.3 228.3
Passes Att.	628	30	584.8
Completed	395	20	378.8
Pct Completed	62.9	8	64.8
Sacked Yards Lost	43 316	9t 7	38.9 268.7
INTERCEPTED BY	16	, 10t	13.8
Yards Returned	128	22	172.1
Returned for TD	2	4t	1.3
OPP PUNT RETURNS	22	7t	27.5
Avg return OPP KICKOFF RET	10.1 40	27 25	8.8 34.4
Avg return	20.3	8	22.2
OPP TOUCHDOWNS	38	5	44.5
Rushing	14	11t	15.8
Passing Returns	24 0	7t 1t	26.3 2.4
Rotuino	0		

## **REGULAR TITANS LINEUP**

## **OFFENSIVE STARTERS**

WR 11-A.J. Brown (6-1, 226, 3rd Year/3rd with Titans, Mississippi) - The 2019 second-round pick and 2020 Pro Bowler became the second player in franchise history (Ernest Givins) with 850 receiving yards in each of his first three seasons. From 2019-21, he led the NFL in 50-yard catches (10) and tied for 10th in touchdown receptions (24).

	G	GS	Rec	Yds	Avg	Lg	TD
2021	13	13	63	869	13.8	57t	5
Career	43	36	185	2,995	16.2	91t	24
'21 Playoffs	1	1	5	142	28.4	41	1

87-Geoff Swaim (6-4, 260, 6th year/2nd with Titans, Texas) - Swaim was TE signed as a free agent in 2020 after previous stints with the Cowboys (2015-18) and Jaguars (2019). He was a seventh-round pick with Dallas in 2015.

	G	GS	Rec	Yds	Avg	Lg	10
2021	16	16	31	210	6.8	26	3
Career	69	44	88	694	7.9	43	5
'21 Playoffs	1	1	0	0	-	-	0

LT 77-Taylor Lewan (6-7, 309, 8th Year/8th with Titans, Michigan) - The team's first-round pick in 2014 (11th overall) was voted to the Pro Bowl each season from 2016-18. He appeared in 103 games (98 starts) in his first eight seasons, including 13 starts in 2021.

2021 G/GS: 13/13, Career G/GS: 103/98, 2021 Playoffs G/GS: 1/1

76-Rodger Saffold III (6-5, 325, 12th Year/3rd with Titans, Indiana) - The LG former second-round pick was signed in 2019 as an unrestricted free agent from the Rams. In his first three seasons in Tennessee, he started all but three contests at left guard.

2021 G/GS: 15/15, Career G/GS: 160/157, 2021 Playoffs G/GS: 1/1

- 60-Ben Jones (6-3, 308, 10th Year/6th with Titans, Georgia) Added as С an unrestricted free agent in 2016, the former fourth-round pick played four previous seasons with the Houston Texans. He started 96 of 97 possible games during his first five seasons in Tennessee.
  - 2021 G/GS: 17/17, Career G/GS: 160/139, 2021 Playoffs G/GS: 1/1
- 64-Nate Davis (6-3, 316, 3rd Year/3rd with Titans, Charlotte) The 2019 RG third-round pick started 12 contests at right guard as a rookie and followed with 16 starts in his second season and 14 starts in 2021 2021 G/GS: 14/14, Career G/GS: 43/42, 2021 Playoffs G/GS: 1/1
- 72-David Quessenberry (6-5, 305, 3rd Year/3rd with Titans, San Jose RT State) - The 2013 sixth-round pick entered the NFL with Houston. After battling non-Hodgkin's lymphoma, he spent most of 2017-19 on the practice squads of the Texans and Titans (2018-19) before getting his first starting opportunity during the 2020 campaign. He started all 17 games in 2021. 2021 G/GS: 17/17, Career G/GS: 35/23, 2021 Playoffs G/GS: 1/1
- 15-Nick Westbrook-Ikhine (6-2, 211, 2nd Year/2nd with Titans, Indiana) WR - The former undrafted free agent emerged as a regular on offense in 2021, appearing in 16 games with seven starts. He ranked second on the team in catches (38), receiving yards (476) and receiving touchdowns (four).

	G	GS	Rec	Yds	Avg	Lg	TD
2021	16	7	38	476	12.5	46	4
Career	30	8	41	509	12.4	46	4
'21 Playoffs	1	0	0	0	-	-	0

WR 2-Julio Jones (6-3, 220, 11th Year/1st with Titans, Alabama) - The Titans traded for Jones during the 2021 offseason, adding Atlanta's all-time leader in catches (848), receiving yards (12,896) and 100-yard receiving games (58). His 91.9 receiving yards per game through 2021 ranked first in NFL history.

	G	GS	Rec	Yds	Avg	Lg	TD	
2021	10	10	31	434	14.0	51	1	
Career	145	144	879	13,330	15.2	81t	61	
'21 Playoffs	1	1	6	62	10.3	16	0	

QB 17-Ryan Tannehill (6-4, 217, 10th Year/3rd with Titans, Texas A&M) -Acquired via trade from Miami in 2019, he led the Titans to three consecutive playoff appearances and two division titles in his first three seasons. From the time he took over as the Titans' starter in 2019 through 2021, his 102.3 passer rating ranked sixth in the NFL.

	G	GS	Att	Cmp	Pct	Yds	TD	Int	Lg	Sk	Rate
2021	17	17	531	357	67.2	3,734	21	14	57t	47	89.6
Career	133	131	4,209	2,702	64.2	30,729	199	102	91t	350	91.7
'21 Playo	ffs 1	1	24	15	62.5	220	1	3	41	1	66.7

22-Derrick Henry (6-3, 247, 6th Year/6th with Titans, Alabama) - The RB former Heisman winner, 2016 second-round pick and two-time NFL rushing champion (2019-20) was limited by injuries to eight games in 2021 after winning AP Offensive Player of the Year honors in 2020. No player had more rushing yards (6,307) or rushing touchdowns (60) from 2017 to 2021.

	G	GS	Att	Yds	Avg	Lg	TD	Rec	Yds	Avg	Lg	TD
2021	8	8	219	937	4.3	76t	10	18	154	8.6	16	0
Career	• 86	55	1,401	6,797	4.9	99t	65	94	846	9.0	75t	3
'21 Playe	offs 1	1	20	62	3.1	9	1	0	0	-	-	0

#### **OFFENSIVE RESERVES**

45-Khari Blasingame (6-0, 233, 3rd Year/3rd with Titans, Vanderbilt) -FB Originally an undrafted free agent with the Vikings, he was signed by the Titans off Minnesota's practice squad during the 2019 campaign.

	G	GS	Att	Yds	Avg	Lg	TD	Rec	Yds	Avg	Lg	TD
2021	11	3	3	6	2.0	3	0	2	4	2	5	0
Career	32	13	3	6	2.0	3	0	10	97	9.7	24	0
'21 Playoff	<b>s</b> 1	0	0	0	-	-	0	0	0	-	-	0

62-Aaron Brewer (6-1, 295, 2nd Year/2nd with Titans, Texas State) - The C/G former undrafted free agent appeared in 12 games in each of his first two seasons, including five starts in 2021. 2021 G/GS: 12/5, Career G/GS: 24/6, 2021 Playoffs G/GS: 1/0

TE 86-Anthony Firkser (6-2, 246, 4th year/4th with Titans, Harvard) - The former undrafted free agent joined the Titans in 2018 after time with the Jets and Chiefs. He set a career high with two touchdown catches in 2021.

	G	GS	Rec	Yds	Avg	Lg	TD
2021	15	1	34	291	8.6	24	2
Career	58	3	106	1,107	10.4	45	5
'21 Playoffs	1	0	0	0	-	-	0

7-D'Onta Foreman (6-1, 236, 4th year/2nd with Titans, Texas) - He rejoined RB the Titans in November 2021 after spending most of 2020 with the team. He was originally a third-round pick with Houston in 2017.

	G	GS	Att	Yds	Avg	Lg	TD	Rec	Yds	Avg	Lg	TD
2021	9	3	133	566	4.3	35	3	9	123	13.7	39	0
Career	26	4	240	987	4.1	39	5	18	239	13.3	39	2
'21 Playof	fs 1	0	4	66	16.5	45	0	0	0	-	-	0

40-Dontrell Hilliard (5-11, 202, 4th year/1st with Titans, Tulane) - The RB former undrafted free agent arrived in October 2021 after previous time in Cleveland (2018-20) and Houston (2020). He set career highs with five starts and 350 rushing yards in 2021.

	G	GS	Att	Yds	Avg	Lg	TD	Rec	Yds	Avg	Lg	TD
2021	8	5	56	350	6.3	68t	2	19	87	4.6	28	0
Career	40	5	78	447	5.7	68t	4	41	286	7.0	28	0
'21 Playoff	<b>s</b> 1	0	0	0	-	-	0	3	13	4.3	5	0

ТΕ 85-MyCole Pruitt (6-2, 245, 6th year, Southern Illinois) - The former fifthround pick originally signed with the Titans off Houston's practice squad in 2018. He set career highs in 2021 with 14 receptions, 145 yards and three touchdowns before ending the season on injured reserve.

	G	GS	Rec	Yds	Avg	Lg	TD
2021	16	9	14	145	10.4	22	3
Career	79	27	46	488	10.6	42	7
'21 Playoffs	0	0	0	0	-	-	0

WR 80-Chester Rogers (6-0, 184, 5th Year/1st with Titans, Grambling State) - Rogers caught 111 passes for 1,221 yards in four seasons with the Colts before stints with Miami and Tennessee in 2020. In 2021, he served as the

fitalis primary returner and tied a career night with to games played.										
Receiving	G	GS	Rec	Yds	A	vg	Lg	TD		
2021	16	2	30	301	10	0.0	39	1		
Career	69	24	141	1,522	10	).8	61t	6		
'21 Playoffs	1	0	1	3	3	3.0	3	0		
Returns PR	FC	Yds	Avg	Lg	TD	KR	Yds	Avg	Lg	TD
ReturnsPR202130	<b>FC</b> 20	<b>Yds</b> 293	<b>Avg</b> 9.8	<b>Lg</b> 55	<b>TD</b>	<b>KR</b> 14	<b>Yds</b> 282	<b>Avg</b> 20.1	<b>Lg</b> 37	<b>TD</b> 0
										<b>TD</b> 0 0

QB 5-Logan Woodside (6-1, 213, 2nd Year/2nd with Titans, Toledo) - Originally a seventh-round draft pick with Cincinnati in 2018, he initially joined the Titans practice squad in 2018. After spending 2019 on the practice squad/injured list, he appeared in 11 games from 2020-21 as Ryan Tannehill's understudy.

	G	GS	Att	Cmp	Pct	Yds	TD	Int	Lg	Sk	Rate
2021	5	0	0	0	-	0	0	0	0	0	-
Career	11	0	3	1	33.3	7	0	0	7	0	42.4
'21 Playoff	<b>s</b> 0	0	0	0	-	0	0	0	-	0	-

## **SPECIALISTS**

- 46-Morgan Cox (6-4, 233, 12th Year/1st with Titans, Tennessee) Cox was LS signed as an unrestricted free agent in 2021 after playing his first 11 seasons in Baltimore and earning three Pro Bowl berths.
- 2021 G/GS: 17/0, Career G/GS: 182/0, 2021 Playoffs G/GS: 1/0
- Ρ 6-Brett Kern (6-2, 214, 14th Year/13th with Titans, Toledo) - Claimed off waivers from the Broncos during the 2009 season, he was named to the Pro Bowl in 2017, 2018 and 2019. He is the franchise's career and single-season leader in every major punting category.

locator in	,								
	G	Punt	Blk	Yds	Avg	Lg	TB	120	NetAvg
2021	14	47	0	2,105	44.8	59	1	18	40.4
Career	219	996	5	45,728	45.9	79	58	395	40.5
'21 Playo	offs 1	4	0	166	41.5	50	0	3	41.5

49ers (2021). GP

'21 Playoffs 1

Career

GS Tackle

Sack QBP

0.0

3.5

0.0

REGULAR TITANS LINEUP

FF FR

TFL

Int PD

к	<b>14-<u>Randy Bullock</u> (5-9, 210, 10th Year/1st with Titans, Texas A&amp;M)</b> - After spending his first nine NFL seasons primarily in Houston (2012-15) and Cincinnati (2012-15), he was signed to the Titans practice squad prior to Week 1 and added to the 53-man roster prior to Week 2. His 120 points in 2021 ranked ninth in franchise history.	S	<b>31-Kevin Byard (5-11, 212, 6th Year/6th with Titans, Middle Tennessee State)</b> - The 2016 third-round pick appeared in all 97 games with 88 starts during his first six seasons. He ranked third in the NFL from 2017-21 with 23 total interceptions. His five interceptions in 2021 helped him earn AP All-Pro honors and his second career Pro Bowl.
	G         FGM         FGA         Pct         Lg         XPM         XPA         Pts           2021         16         26         31         83.9         51         42         45         120           Career         123         194         233         83.3         57         257         270         839           '21 Playoffs         1         1         100.0         34         1         1         4		GP         GS         Tackle         Sack         QBP         TFL         Int         PD         FF         FR           2021         17         17         88         1.0         2         1         5         13         2         1           Career         97         88         536         4.0         15         13         23         62         3         3           '21 Playoffs 1         1         3         0.0         0         0         0         0         0
	DEFENSIVE STARTERS	S	37- <u>Amani Hooker</u> (5-11, 210, 3rd Year/3rd with Titans, lowa) - The fourth-
DE	96-Denico Autry (6-5, 285, 8th Year/1st with Titans, Mississippi State) -		round pick in 2019 played in 44 games in his first three seasons. He made 12 starts in 2021 and set a career high with 62 tackles.
	Originally a rookie free agent with the Raiders in 2014, he totaled 96 games with the Raiders (2014-17) and Colts (2018-20) before joining the Titans. In		GP         GS         Tackle         Sack         QBP         TFL         Int         PD         FF         FR           2021         12         12         62         0.0         0         1         1         4         1         0
	2021, he played in all 17 games and matched a career high with nine sacks. GP GS Tackle Sack QBP TFL Int PD FF FR		Career         44         15         119         0.0         0         2         5         12         1         0           '21 Playoffs         1         1         7         0.0         0         1         2         0         0
	2021         17         11         32         9.0         44         10         0         6         0         0           Career         113         67         248         39.5         97         60         0         25         3         3	СВ	26-Kristian Fulton (5-11, 197, 2nd Year/2nd with Titans, Louisiana State)
	'21 Playoffs 1         1         3         1.5         5         1         0         1         0         0		- The 2020 second-rounder had one interception in six games as a rookie. He followed that with 13 starts, two interceptions and a team-high 14 passes
NT	93- <u>Teair Tart</u> (6-2, 304, 2nd Year/2nd with Titans, Florida International) - Originally an undrafted free agent in 2020, he totaled 18 games in his first two		defensed in his second campaign. GP GS Tackle Sack QBP TFL Int PD FF FR
	seasons, including 10 starts in 2021. GP GS Tackle Sack QBP TFL Int PD FF FR		<b>2021</b> 13 13 40 0.0 0 0 2 14 0 0 <b>Career</b> 19 15 56 1.0 1 1 3 15 0 0
	<b>2021</b> 11 10 16 0.0 3 2 0 0 0 0		<b>'21 Playoffs</b> 1 1 6 0.0 0 0 0 0 0 0
	Career         18         11         21         0.0         5         3         0         1         0         0           '21 Playoffs         0         0         0.0         0 <td></td> <td><b>DEFENSIVE RESERVES</b></td>		<b>DEFENSIVE RESERVES</b>
DT	<b>98-Jeffery Simmons (6-4, 305, 3rd Year/3rd with Titans, Mississippi State)</b> - The 19th overall draft pick in 2019 set career highs in several categories in 2021, including games (17), starts (17), tackles (54), sacks (8.5) and passes defensed. He appeared in 29 consecutive games through the end of 2021.	OLB	<b>92-<u>Ola Adeniyi</u> (6-1, 248, 4th Year/1st with Titans, Toledo)</b> - The former undrafted free agent with Pittsburgh in 2018 was signed by the Titans in 2021. He tied for third on the Titans in 2021 with 10 special teams tackles and added a career-high 2.5 sacks.
	GP         GS         Tackle         Sack         QBP         TFL         Int         PD         FF         FR           2021         17         17         54         8.5         58         12         0         6         0         0		GP         GS         Tackle         Sack         QBP         TFL         Int         PD         FF         FR           2021         16         0         11         2.5         20         2         0         1         0         0
	Career         41         39         143         13.5         92         17         0         12         1         3           '21 Playoffs         1         1         8         3.0         3         3         0         0         0         0		Career         48         1         30         2.5         20         3         0         1         0         1           '21 Playoffs         1         0         0         0.0         0
OLB	GP         GS         Tackle         Sack         QBP         TFL         Int         PTL         Int         PF         FR           2021         11         6         17         3.0         15         2         0         1         1         0           Career         92         72         248         42.5         79         55         1         12         9         3           '21 Playoffs         0         2         1.0         2         1         0         0         0         0	ILB	65-Jayon Brown (6-0, 226, 5th Year/5th with Titans, UCLA) - The 2017           fifth-round pick appeared in 66 games from 2017-21. He played 10 games with six starts in 2021, recording his fourth straight season with at least 55 tackles and an interception.           GP GS Tackle Sack QBP TFL Int PD FF FR           2021         10         6         55         0.0         0         1         2         0         0           Career 66         39         422         9.5         35         17         4         30         4         3           '21 Playoffs 1         0         2         0.0         0         0         0         0         0         0
ILB	51-David Long Jr. (5-11, 227, 3rd Year/3rd with Titans, West Virginia) -           The 2019 sixth-round pick emerged as a starter in the second half of 2020.           He set career highs in 2021 with nine starts and 75 tackles.           GP GS Tackle         Sack QBP TFL         Int         PD FF FR           2021         10         9         75         0.0         6         4         2         6         0         0           Career 38         14         140         0.0         7         8         2         9         1         0           '21 Playoffs         1         8         1.0         1         1         0         0         0	S	29-Dane         Cruikshank         (6-1, 209, 4th         Year/4th         with         Titans,         Arizona)         The           fifth-round pick         was a core special teamer with 24 special teams         tackles in his           first four years.         In 2021, he set career highs         with four starts and 38 tackles.           GP         GS         Tackle         Sack         QBP         TFL         Int         PD         FF         FR           2021         14         4         38         0.0         1         0
ILB	<b>41-Zach Cunningham (6-3, 238, 5th Year, Vanderbilt)</b> - The Pinson, Ala., native was claimed off waivers from Houston on Dec. 9, 2012. In four-plus seasons with the Texans, the second-round pick played 72 games with 570 tackles, 6.5 sacks and one interception. GP GS Tackle Sack QBP TFL Int PD FF FR	ILB	54-Rashaan Evans(6-2, 232, 4th Year/4th with Titans, Alabama) - The 22nd draft pick in 2018 appeared in 59 games with 50 starts in his first four seasons. In 2021, he posted 57 tackles and a career-high two interceptions.GPGS TackleSack QBPTFLIntPDFFFR20211211570.0132211
	2021         14         11         92         0.0         1         7         0         3         1         0           Career         76         70         579         6.5         12         29         1         18         5         3		Career         59         50         355         3.0         24         17         2         11         1         3           '21 Playoffs         0         0         0.0         0         0         0         0         0         0         0         0
	<b>'21 Playoffs</b> 1 1 10 0.0 0 1 0 0 0 0	СВ	24-Elijah Molden (5-10, 192, Rookie, Washington) - The third-round draft
OLB	58- <u>Harold Landry III</u> (6-2, 252, 4th Year/4th with Titans, Boston College) - The 41st overall draft pick in 2018 totaled a team-high 31 sacks from 2018-21.	-	pick (100th overall) played 44 collegiate games with 153 tackles and five interceptions. As a rookie, he appeared in 16 games with seven starts.
	He started every game for the third consecutive season in 2021 and led the		GP GS Tackle Sack QBP TFL Int PD FF FR
	defense with a career-high 12 sacks, earning his first Pro Bowl berth.           GP         GS         Tackle         Sack         QBP         TFL         Int         PD         FF         FR		'21/Career         16         7         60         0.0         6         3         1         4         1         1           '21 Playoffs         1         1         0.0         0<
	<b>2021</b> 17 17 75 12.0 49 14 0 0 1 0 <b>Career</b> 64 52 271 31.0 127 30 2 8 3 2 <b>210</b> Divergent 4 0 0 1 0	DL	90- <u>Naguan Jones</u> (6-3, 313, Rookie, Michigan State) - The undrafted rookie appeared in 46 games in four collegiate seasons, totaling 78 tackles
СВ	'21 Playoffs 1         1         6         1.5         5         1         0         0         0         0           20-Jackrabbit         Jenkins         (5-10, 190, 10th)         Year/1st         with         Titans,         North		and three sacks. As a rookie, he recorded five starts and 2.5 sacks in 13 games.
	Alabama) - Jenkins recorded one interception in 14 games in 2021, his first season with the Titans. The former second-rounder previously played for the		GP         GS         Tackle         Sack         QBP         TFL         Int         PD         FF         FR           '21/Career         13         5         29         2.5         4         4         0         2         0         0
	Rams (2012-15), Giants (2016-19) and Saints (2019-20).		<b>'21 Playoffs</b> 1 1 2 0.5 2 0 0 0 0 0
	GP         GS         Tackle         Sack         QBP         TFL         Int         PD         FF         FR           2021         14         13         55         0.0         0         0         1         6         1         0           Career         142         138         594         2.0         0         0         27         130         7         2           '21 Playoffs         1         2         0.0         0         0         1         0         0	СВ	<b>38-Buster Skrine (5-9, 187, 11th Year/1st with Titans, Chattanooga)</b> - The former fifth-round pick joined the Titans in Week 12 of 2021. He previously played for the Browns (2011-14), the Jets (2015-18), Bears (2019-20) and 49ers (2021)

**TEAM NOTES** 

## **EVP/GENERAL MANAGER JON ROBINSON**

Video: Jon Robinson 1-on-1 at the Senior Bowl

Jim Wyatt: Jon Robinson Tackles the Past, the Present, and What's Next for the Titans

The OTP: Jon Robinson recaps the regular season

Video: Titans GM Jon Robinson on Social Justice

<u>Video: Jaimie Robinson's Work with Diabetes</u> <u>Nonprofit JDRF</u>

#### JDRF Event a Success, with Help of Titans GM Jon Robinson

**Jon Robinson** was hired as Titans general manager on Jan. 14, 2016 after spending two years as director of player personnel for the Tampa Bay Buccaneers. Nearly one year later, on Jan. 5, 2017, he was promoted to executive vice president/general manager.

The Titans finished with a winning record in each of his first six seasons on the job. They had four consecutive 9-7 records from 2016 to 2019, followed by an 11-5 mark in 2020 and a 12-5 record in 2021. It was the first time the organization produced at least six consecutive winning seasons since a seven-year run of winning records from 1987–1993. The Titans and Kansas City Chiefs were the only NFL teams without a losing season from 2016 to 2021.

Robinson became the first general manager in franchise history with six seasons above the .500 mark, surpassing **Bum Phillips** (1975, 1977–1980) and **Mike Holovak** (1989-93). Robinson's winning records from 2016 to 2021 also eclipsed Holovak for the most consecutive winning seasons by a Titans/Oilers general manager.

The Titans went to the playoffs four times in Robinson's first six seasons with the club: 2017, 2019, 2020 and 2021. The four playoff appearances tied for the third-most in the league during that time, and only Kansas City (six) and the New England Patriots (five) had more. Robinson's four playoff campaigns already place him in the top three in team annals along with Holovak (five) and **Floyd Reese** (four).

Robinson's work helped the team go from three wins in the season prior to his arrival (2015) to a divisional round playoff finish following the 2017 campaign. He became the fifth general manager in franchise history to have the team in the playoffs within his first two full seasons.

Then, in 2019, the team he constructed advanced to the AFC championship game. It was the organization's first appearance in the conference title game in 17 seasons (2002).

In 2020, Robinson and the Titans clinched the 2020 AFC South title with an 11-5 record in the regular season, claiming their best record and first division title since going 13-3 in 2008. They did so while navigating the challenges associated with the COVID-19 pandemic.

Then, in 2021, the Titans won their second consecutive AFC South crown with a 12-5 mark, celebrating the franchise's first back-to-back division championships since the Oilers took the first three AFL Eastern division titles from 1960 to 1962.

Robinson has overseen a nearly complete overhaul of the roster during his tenure. In six drafts as general manager from 2016 to 2021, he selected 43 total players, and 23 of those players were still with the organization at the end of the 2021 season. The only members of the roster who predated Robinson at that time were punter **Brett Kern** and tackle **Taylor Lewan**. During that same time period (through June 2021), he engineered 26 trades and made 17 waiver claims.

**2021:** After the NFL's new league year began in March 2021, the Titans struck several deals with veterans in the initial days of free agency. The incoming players included Pittsburgh Steelers outside linebackers **Bud Dupree** and **Ola Adeniyi**, New Orleans Saints cornerback **Jackrabbit Jenkins**, Indianapolis Colts defensive lineman **Denico Autry**, New York Jets safety **Matthias Farley**, Browns tackle **Kendall Lamm** and Baltimore Ravens long snapper **Morgan Cox**. The Titans also re-signed several of their own free agents: tight ends **Anthony Firkser** and **Geoff Swaim** and inside linebacker **Jayon Brown**.

Autry proved to be a key addition for the defense. He appeared in every game in his first season with the club and finished second on the team with nine sacks. His sack total tied his career high, matching the nine sacks he had in 2018 as a member of the Indianapolis Colts.

During the 2021 NFL Draft, Robinson led the selection of eight total players, beginning with Virginia Tech cornerback **Caleb Farley** with the



22nd overall selection in the first round. In the second round, the Titans chose North Dakota State offfensive lineman **Dillon Radunz**, followed by Georgia linebacker **Monty Rice** and Washington defensive back **Elijah Molden** in Round 3.

Perhaps the most notable transaction of the organization's 2021 offseason was the trade for wide receiver **Julio Jones** on June 9. Robinson dealt draft picks in 2022 (second round) and 2023 (fourth round) to the Atlanta Falcons in exchange for Jones and a 2023 sixth-rounder.

Late in the 2021 campaign, Robinson claimed inside linebacker **Zach Cunningham** off waivers from the division rival Houston Texans. Over three seasons from 2019 to 2021, Cunningham's 392 total tackles were more than every NFL player other than Seattle's **Bobby Wagner** (467) and Chicago's **Roguan Smith** (402).

**2020:** Early in 2020, the Titans reached an agreement on a multi-year contract to keep quarterback **Ryan Tannehill** in Tennessee. The Titans also re-signed tackle **Dennis Kelly**, who would go on to start all 16 games at right tackle.

After initially placing the franchise tag on running back **Derrick Henry**, the Titans and Henry were able to come to an agreement on a multi-year contract extension in July 2020.

Robinson acquired Tannehill for the Titans in a 2019 trade with the Miami Dolphins. In his first three seasons in Tennessee, Tannehill built a 30-13 record as a starting quarterback and became the franchise's first starting quarterback since **Warren Moon** (1987 to 1993) to direct his team to the playoffs in at least three consecutive seasons. He started every game from Week 7 of the 2019 campaign through the end of 2021, and during that time, Tannehill's 102.3 passer rating ranked sixth in the NFL. He became the only quarterback other than Moon (1989–1991) to record multiple seasons with at least 3,500 passing yards with the franchise. Also, Tannehill's 13 total game-winning drives in that span ranked second in the NFL behind only Raiders quarterback **Derek Carr's** 14. In 2019, Tannehill was named to his first Pro Bowl earned the 2019 Associated Press Comeback Player of the Year Award.

After securing his multi-year extension in 2020, Henry produced one of the greatest seasons in NFL history by a running back. He led the NFL in rushing for the second consecutive season with 2,027 rushing yards, which was only the eighth 2,000-yard rushing season in league annals, and also paced the league with 17 rushing touchdowns. He was recognized with the Associated Press Offensive Player of the Year Award.

Henry, a second-round pick by Robinson in 2016, led the Titans in rushing every season from 2017 through 2021, during which time he also led the NFL with 6,307 total rushing yards. In 2019, he won his first of two consecutive NFL rushing crowns with 1,540 yards and tied for the NFL lead with 16 rushing touchdowns.

In the 2020 NFL Draft, the Titans had six total picks, including Louisiana State cornerback **Kristian Fulton** in the second round (61st overall). Fulton emerged as a full-time starter in 2021 and tied for 11th place in the NFL with a team-high 14 passes defensed.

**2019:** Near the beginning of the 2019 free agent signing period, Robinson worked quickly to add several veterans from other teams who played key roles, including Tannehill and former Rams guard **Rodger Saffold**. Robinson also worked to re-sign safety **Kenny Vaccaro** and punter **Brett Kern**.

Then, in the 2019 NFL Draft, Robinson directed the selection of six total players, including Mississippi State defensive lineman **Jeffery Simmons** in the first round (19th overall), Ole Miss wide receiver **A.J. Brown** in the second round (51st overall) and Charlotte offensive lineman **Nate Davis** in the third round (82nd overall).

In his first three seasons, Brown led the Titans in every major receiving category, totaling 185 receptions, 2,995 receiving yards, a 16.2-yard receiving average and 24 touchdown catches. Since 1970, Brown was only the fourth NFL player to reach all of those numbers within his first three seasons, joining **Randy Moss**, **Jerry Rice** and **John Jefferson**. He was named to the Pro Bowl in 2020 after totaling 70 receptions for 1,075 yards and 11 touchdowns.

Simmons was named to the Pro Bowl in 2021 and added Associated Press second-team All-Pro honors. He ranked sixth in the NFL among defensive tackles with 8.5 sacks, and he set a franchise single-game postseason record with three sacks.

Saffold also earned his first career Pro Bowl berth in 2021, the third consecutive season since he arrived in Tennessee in which the team finished in the top five in rushing.

**2018:** The Titans' 2018 free agent class included Pro Bowl cornerback **Malcolm Butler**. In his three seasons in Tennessee, Butler played in 41 games (36 starts) and totaled nine interceptions. In early August 2018, the Titans signed Vaccaro, who went on to start 42 games over his three seasons with the club.

Robinson's 2018 draft class was comprised of four players after he used multiple trades to go up and get his targets. It included first-round linebacker **Rashaan Evans** from Alabama (22nd overall pick) and second-round outside linebacker **Harold Landry III** from Boston College (41st overall).

From the start of his rookie season through 2021, Landry's 31 total sacks led the Titans, and other than **Jevon Kearse** (37), it was the highest total by a Titans/Oilers player in his first four NFL seasons since individual sacks became an official NFL statistic in 1982. In 2021, Landry was named to his first Pro Bowl after his career-high 12 sacks ranked 10th in the NFL.

**2017:** During the 2017 offseason, Robinson used free agency to address needs on defense and special teams. Most notably, he spearheaded deals for cornerback **Logan Ryan** (New England) and special teams contributor and 2017 Pro Bowler **Brynden Trawick** (Oakland).

In the 2017 NFL Draft, Robinson spent first-round picks on wide receiver **Corey Davis** (fifth overall) and cornerback **Adoree' Jackson** (18th overall). It marked the first time the franchise had a pair of first-round draft selections since 1987. The Titans' 2017 draft haul also featured tight end **Jonnu Smith** in the third round and linebacker **Jayon Brown** in the fifth round.

The 2017 Titans advanced to the playoffs for the first time since 2008. Robinson became the fifth general manager in franchise history to have the team in the postseason within his first two full seasons.

**2016:** In his first year as an NFL general manager, Robinson's leadership and decision-making helped the Titans triple their win total from the previous season, finishing 9-7 in 2016 after a 3-13 finish in 2015. The sixwin improvement tied for the most in franchise history (1967 and 1974) and doubled the previous club benchmark for the most wins in the first year





Click to play the latest episode of "Out of Bounds," a new lifestyle and sports podcast from Jaimie Robinson and Abby Flittner.

under a new general manager (three by **Bum Phillips** in 1975).

Within the first four months at his post, Robinson pulled the trigger on several key personnel decisions. On March 9, 2016, he made his first major acquisition, swapping fourth-round draft picks with the Philadelphia Eagles in exchange for running back **DeMarco Murray**. The trade provided major dividends in 2016, as Murray led the AFC and ranked third in the NFL with 1,287 rushing yards.

Around the same time, Robinson began to work the free agent market. Center **Ben Jones** and wide receiver **Rishard Matthews** highlighted the haul, and both were instrumental in helping to transform the Titans offense into the 11th-ranked unit in the NFL.

Jones became a foundational member of the offensive line. From 2016 to 2021, he was one of only eight offensive lineman to start at least 96 of a possible 97 games. He finished the 2021 campaign with an active streak of 40 consecutive starts, ranking third among centers.

On April 14, 2016, two weeks before the NFL Draft, Robinson and the Titans dealt the first overall pick to the Los Angeles Rams in one of the biggest trades in recent NFL history. The Titans gave up the No. 1 pick and a fourth-rounder in order to receive the 15th overall pick, two second-rounders and a third-rounder in 2016, plus the Rams' first- and third-round picks in 2017. From 1990–2015, there were seven trades involving the No. 1 overall pick, but this was the first since 2004, when the San Diego Chargers selected **Eli Manning** with the first pick and dealt his rights to the New York Giants.

The Titans had their hands at one point or another on 17 selections in the 2016 draft due to five different trades (including one trade in 2015), and in the end, they ended up with a class of 10 players, including four of the top 45 picks. Robinson swung a draft-day trade with the Cleveland Browns to move back up to the eighth slot to choose Michigan State tackle **Jack Conklin**.

All 10 members of Robinson's first draft class played in at least one game in 2016. They accumulated a total of 110 games played and 38 starts, including 16 starts at right tackle by Conklin. The eighth-overall pick capped his successful rookie campaign by being named first-team All-Pro by Associated Press.

Third-round safety **Kevin Byard** has become one of the most successful players at his position in franchise history. He finished the 2021 campaign as a three-time team captain, two-time Pro Bowl selection and a two-time Associated Press first-team All-Pro. Over a five-year period from 2017 through 2021, Byard led all NFL safeties and ranked third in the NFL with 23 interceptions. His career interception total was 11th on the franchise's all-time list and sixth among all Titans/Oilers safeties.

**PRIOR HISTORY:** Robinson arrived in Tennessee with a wide range of experience from working his way up on the personnel side of the NFL. From 2014–2015, he served as director of player personnel for the Buccaneers and oversaw both college and pro departments as the team rebuilt its roster. The 2015 Buccaneers draft class made a significant impact, including four rookie starters: quarterback Jameis Winston, tackle Donovan Smith, guard Ali Marpet and linebacker Kwon Alexander.

Prior to joining Tampa Bay, Robinson spent 12 years with the New England Patriots, including his last five years (2009-13) as the director of college scouting. In the five years heading up their college scouting, the Patriots added a number of key components to their roster that won the Super Bowl in 2014, including wide receiver **Julian Edelman**, defensive back **Devin McCourty**, tight end **Rob Gronkowski**, tackle **Nate Solder** and

2021 RECAP

defensive end **Chandler Jones**. He joined the Patriots as an area scout in 2002, a role he served for four seasons. Robinson then spent two years (2006-07) as a regional scout, before being promoted to assistant director of college scouting in 2008 and then director of college scouting in 2009. In his time scouting for the Patriots the team won 10 division titles, four conference titles and two Super Bowls (2003, 2004).

Robinson played three years at Southeast Missouri State as a defensive lineman after starting his college career at the Air Force Academy. Following his college career as a player, he spent one season (1998) coaching at his alma mater and three years (1999-2001) coaching at Nicholls State.

A native of Union City, Tenn., Robinson and his wife, Jaimie, have two daughters, Taylor and Bailey.

#### JON ROBINSON'S BACKGROUND:

 2017-21: Tennessee Titans - Executive Vice President/General Manager

 2016: Tennessee Titans - General Manager

- 2014-15: Tampa Bay Buccaneers Director of Player Personnel
- 2009-13: New England Patriots Director of College Scouting
- 2008: New England Patriots Assistant Director of College Scouting
- 2006-07: New England Patriots Regional Scout

2002-05: New England Patriots - Area Scout

1999-01: Nicholls State - Assistant Coach

**1998:** Southeast Missouri State - Assistant Coach

## WINNINGEST GMs IN FRANCHISE HISTORY

**Jon Robinson** constructed a roster that produced six consecutive winning seasons in Robinson's first six years on the job, including a 12-5 mark during the 2021 regular season. Prior to 2021, the club went 9-7 in 2016, 2017, 2018 and 2019 with postseason berths following the 2017 and 2019 campaigns. Then, in 2020, the Titans finished the regular season 11-5 and won the team's first division championship since 2008.

Robinson has the most winning seasons of any general manager in franchise history. His career win total ranks behind only **Floyd Reese** (111, including playoffs), and his four playoff seasons, including 2021, are tied with Reese for second place. Only **Mike Holovak** (five) oversaw more postseason qualifiers.

# Franchise general managers, in order of career wins (records include postseason):

I	Reg. Seasons	Playoff				
General Manager	Above .500	Seasons	W	L	Т	Pct
Floyd Reese (1994-2006)	4	4	111	106	0	.512
Jon Robinson (2016-2021)	6	4	62	42	0	.596
O.A. "Bum" Phillips (1975-1	980) 5	3	59	38	0	.608
Mike Holovak (1989-1993)	5	5	52	34	0	.605
Mike Reinfeldt 2007-2011)	3	2	46	36	0	.561
Ladd Herzeg (1981-1988)	2	2	44	80	0	.355
Don Klosterman (1966-1969	9) 1	1	25	30	3	.457
Don Suman (1961-1962)	2	2	22	7	1	.750
Ruston Webster (2012-2015	5) 0	0	18	46	0	.281
Carroll Martin (1964-1965)	0	0	8	20	0	.286
Sid Gillman (1973-1974)	0	0	8	20	0	.286
Pop Ivy (1963)	0	0	6	8	0	.429
John Breen (1971-1972)	0	0	5	22	1	.196

Note: No general manager title was held in 1960 or 1970.



TITANS FOOT	BALL ADMIN	ISTRATION/
		STAFF

		Ļ
Jon Robinson	Executive Vice President/General Manager	
Vin Marino	Vice President of Football Administration	
Ryan Cowden	Vice President of Player Personnel	
Monti Ossenfort	Director of Player Personnel	1
Brian Gardner	Director of Pro Scouting	
Jon Salge	Director of College Scouting	Ļ
Kevin Turks	Assistant Director of Pro Scouting	
Jay Thomas	Personnel Analyst	
Mike Boni		4.57
Dale Thompson	National Scout	
Blaise Taylor	Pro Scout	
Brandon Taylor	Pro Scout	1.00
Casey Callahan	College Scout	
Patrick Callaway .	College Scout	
T.J. Earley	College Scout	ł
Matt Miller	College Scout	1.2.2
Tom Roth		į
Wes Slay	College Scout	Ē
Rob Riederer	Pro Scouting Coordinator	l
Patrick Woo	Scouting Coordinator	ļ
Mical Johnson	Scouting Assistant	
Max Curtis	Executive Assistant to EVP & General	
	Manager/Football Administration	
	Coordinator	
Adam Bondi	Lead Developer of Football Technology	
Matt lammarino	Asst. Developer, Analytical Football	
	Research	

## SIX CONSECUTIVE WINNING SEASONS

With a winning record secured during the 2021 regular season, the Titans recorded their sixth season with a winning record in six seasons since **Jon Robinson** was hired as general manager.

In the "Titans era" (1999–present), the team never before had as many as three consecutive winning campaigns.

With this year's record, plus their 2020 finish of 11-5 and their 9-7 marks every season from 2016 through 2019, the Titans have built the second-longest active streak of winning seasons in the NFL.

#### Most current consecutive winning seasons (through 2021):

Теа	m	Total	Seasons
1.	Kansas City Chiefs	9	2013-2021
2.	Tennessee Titans	6	2016-2021
3.	Los Angeles Rams	5	2017–2021
	New Orleans Saints	5	2017–2021
5.	Buffalo Bills	3	2019–2021
	Green Bay Packers	3	2019–2021
7.	(four tied)	2	

## **TO THE PLAYOFFS IN YEAR 2**

In January 2016, Titans controlling owner **Amy Adams Strunk** hired general manager **Jon Robinson**, who helped turn the Titans into a playoff team by his second season.

Robinson became the fifth general manager in franchise history to have the team in the playoffs within his first two full seasons.

Titans/Oilers general managers in the playoffs within their first two full seasons:

Head Coach	First Full Season as General Manager	Postseason Berths in First Two Seasons
Jon Robinson	2016	2017 (Year 2)
Mike Reinfeldt	2007	2007, 2008 (Years 1 & 2)
Mike Holovak	1989	1989, 1990 (Years 1 & 2)
Don Klosterman	1966	1967 (Year 2)
Don Suman	1961	1961, 1962 (Years 1 & 2)

#### U ROBINSON

UNRESTRICTED FR	EE AGENCY UNDER
	2021
Free Agents Signed	Former Team
OLB Ola Adeniyi	Pittsburgh
DL Denico Autry	Indianapolis
LB B.J. Bello	L.A. Chargers
WR Fred Brown	Denver
DT Trevon Coley	N.Y. Jets
LS Morgan Cox	Baltimore
T Christian DiLauro	Pittsburgh
OLB Bud Dupree	Pittsburgh
S Matthias Farley	N.Y. Jets
DT Woodrow Hamilton IV	Carolina
DT Bruce Hector	Carolina
RB Brian Hill	Atlanta New Orleans
CB Jackrabbit Jenkins CB Kevin Johnson	New Orleans
	Cleveland
DT Abry Jones CB Chris Jones	Jacksonville Minnesota
T Kendall Lamm	Cleveland
WR Kalija Lipscomb	Green Bay
CB Greg Mabin	Jacksonville
LB Justin March-Lillard	Dallas
CB Kevin Peterson	Arizona
WR Josh Reynolds	L.A. Rams
Witt bosh itteynolds	L.A. Rams
Free Agents Lost	New Team
OLB Jadeveon Clowney	Cleveland
WR Corey Davis	N.Y. Jets
DE Matt Dickerson	Las Vegas
G/C Jamil Douglas	Buffalo
DT DaQuan Jones	Carolina
DB Joshua Kalu	N.Y. Giants
CB Desmond King	Houston
CB Chris Milton	N.Y. Giants
TE MyCole Pruitt	San Francisco
WR Kalif Raymond	Detroit
TE Jonnu Smith	New England
CB Tye Smith	Minnesota
	2020
Free Agents Signed	Former Team
OLB Vic Beasley Jr.	Atlanta Orașe Devi
DB Ibraheim Campbell	Green Bay
DL Jack Crawford	Atlanta
LB Nick Dzubnar	L.A. Chargers
CB Johnathan Joseph RB Senorise Perry	Houston Buffalo
T Ty Sambrailo	Atlanta
T Ty Sambrailo	Allania
Free Agents Lost	New Team
T Jack Conklin	Cleveland
WR Darius Jennings	L.A. Chargers
DL Austin Johnson	N.Y. Giants
QB Marcus Mariota	Las Vegas
CB Logan Ryan	New York Giants
WR Tajaé Sharpe	Minnesota
CB LeShaun Sims	Cincinnati

2019 Former Team

New England

Indianapolis

New England Tampa Bay

L.A. Rams Baltimore

New Team

Miami

Atlanta

Buffalo

#### Free Agents Signed

**DL Frank Herron** TE Ryan Hewitt WR Cody Hollister WR Adam Humphries G Rodger Saffold DL Brent Urban **OLB** Cameron Wake

#### Free Agents Lost **TE Luke Stocker**

G Quinton Spain

## Free Agents Signed **CB** Malcolm Butler WR Michael Campanaro LB Will Compton **QB** Blaine Gabbert **RB** Dion Lewis S Kendrick Lewis DL Bennie Logan G Kevin Pamphile OL Xavier Su'a-Filo S Kenny Vaccaro

Free Agents Lost New Team **DB** Curtis Riley N.Y. Giants **QB** Brandon Weeden Houston LB Avery Williamson N.Y. Jets New England G/C Brian Schwenke WR Eric Decker New England

WR Nick Williams

## 2017

2018

Former Team

New England

Baltimore

Arizona

Baltimore

Washington

New England

Kansas City

Tampa Bay

New Orleans

Houston

Atlanta

Free Agents Signed Former Team LB Daren Bates Oakland S Johnathan Cyprien Jacksonville WR Eric Decker N.Y. Jets **CB** Demontre Hurst Chicago OL Tim Lelito New Orleans CB Logan Ryan New England S Brynden Trawick Oakland **OLB Erik Walden** Indianapolis **KR/WR Eric Weems** Atlanta NT Sylvester Williams

## Free Agents Lost T/G Byron Bell

**CB** Valentino Blake TE Anthony Fasano C/G Brian Schwenke LB Sean Spence G Chance Warmack WR Kendall Wright

Free Agents Signed

Denver
New Team
Dallas
N.Y. Giants
Miami
Indianapolis (later re-signed in Tennessee)
Indianapolis
Philadelphia
Chicago

## 2016 Former Team

CB Brice McCain	Miami
C Ben Jones	Houston
QB Matt Cassel	Dallas
WR Rishard Matthews	Miami
LB Sean Spence	Pittsburgh
CB Valentino Blake	Pittsburgh
S Rashad Johnson	Arizona
Free Agents Lost	New Team
LB Zach Brown	Buffalo
LB Steven Johnson	Pittsburgh
OL Joe Looney	Dallas



Ben Jones was signed as an unrestricted free agent in 2016.

## **FREE AGENCY PRIMER**

#### Q. When does the 2022 free agency signing period begin?

A. At 4:00 p.m. ET on Wednesday, March 16.

# Q. When is the two-day negotiating period for potential unrestricted free agents?

A. From 12:00 p.m. ET on Monday, March 14 until 3:59:59 p.m. ET on Wednesday, March 16, clubs are permitted to contact and enter into contract negotiations with the certified agents of players who will become unrestricted free agents upon expiration of their 2021 player contracts at 4:00 p.m. ET on March 16.

#### Q. What are the categories of free agency?

A. Players are either "restricted free agents" or "unrestricted free agents." A restricted free agent may be subject to a "qualifying offer." A restricted or unrestricted free agent may be designated by his prior club as its franchise player or transition player.

#### Q. What is the time period for free agency signings this year?

A. For restricted free agents, from March 16 to April 22. For unrestricted free agents who have received a tender from their prior club by the Monday immediately following the final day of the NFL Draft for the 2022 League Year (i.e., May 2), from March 16 to July 22 (or the first scheduled day of the first NFL training camp, whichever is later). For franchise players, from March 16 until the Tuesday following Week 10 of the regular season, November 15. For transition players, from March 16 until July 22. After July 22 and until 4 p.m. ET on the Tuesday following Week 10 of the regular season, November 15, the prior club has exclusive negotiating rights to unrestricted free agents and transition players. If the above-listed players do not sign by November 15, they must sit out the season.

# **Q.** What is the difference between a restricted free agent and an unrestricted free agent?

A. In the 2022 league year, players with three accrued seasons who have received a qualifying offer become restricted free agents when their contracts expire at the conclusion of the 2021 league year on March 16. Unrestricted free agents have completed four or more accrued seasons. Upon expiration of his 2021 contract, an unrestricted free agent is free to sign with any club with no draft-choice compensation owed to his old club.

#### Q. What constitutes an "accrued season"?

A. Six or more regular season games on a club's active/inactive, reserve/ injured, reserve/COVID-19 or reserve/physically unable to perform lists.

#### Q. How do the free agency rules apply to restricted free agents?

A. If a player with three accrued seasons has received a "qualifying offer" (a salary tender predetermined by the Collective Bargaining Agreement between the league and its players) from his old club, he can negotiate with any club through April 22. If the restricted free agent signs an offer sheet with a new club, his old club can match the offer and retain him because the qualifying offer entitles it to a "right of first refusal" on any offer sheet the player signs. If the old club does not match the offer, it may receive draft-choice compensation depending on the amount of its qualifying offer. If an offer sheet is not executed on or before April 22, the player's negotiating rights revert exclusively to his old club. In addition, prior to the start of free agency a player who would otherwise be a restricted free agent may be designated by his old club as its franchise player or transition player.

#### Q. What determines an unrestricted free agent?

A. A player with four or more accrued seasons whose contract has expired. He is free to sign with any club, with no draft-choice compensation owed to his old club, through July 22 (or the first scheduled day of the first NFL training camp, whichever is later). At that point, his negotiating rights revert exclusively to his old club if by May 2 the old club tendered the player a one-year contract for 110 percent of his prior year's salary. His old club then has until the Tuesday following Week 10 of the regular season (November 15) to sign him. If he does not sign by that date, he must sit out the season. If no tender is offered by May 2, the player can be signed by any club at any time throughout the season.

#### Q. What determines a franchise player?

A. The salary offer by a player's club determines what type of franchise player he is: exclusive or non-exclusive.

An "exclusive" franchise player – not free to sign with another club – is offered the greater of (i) the average of the top five salaries at the player's position for the current year as of the end of the restricted free agent signing period on April 22; or (ii) the amount of the required tender for a non-exclusive franchise player, as explained below.

Article 10, Section 2(a)(i) of the CBA sets forth the methodology, known as the "Cap Percentage Average," for calculating the required tender for a non-exclusive franchise player:

The Nonexclusive Franchise Tender shall be a one year NFL Player Contract for (A) the average of the five largest Prior Year Salaries for players at the position ... at which the Franchise Player participated in the most plays during the prior League Year, which average shall be calculated by: (1) summing the amounts of the Franchise Tags for players at that position for the five preceding League Years; (2) dividing the resulting amount by the sum of the Salary Caps for the five preceding League Years ... ; and (3) multiplying the resulting percentage by the Salary Cap for the upcoming League Year ... (the "Cap Percentage Average") ... ; or (B) 120% of his Prior Year Salary, whichever is greater ....

If a club extends a required tender to a "non-exclusive" franchise player pursuant to this section, the player shall be permitted to negotiate a player contract with any club, except that draft-choice compensation of two first-round draft selections shall be made in the event he signs with a new club.

# **Q.** How many franchise players and transition players can a team designate each season?

A. A club can designate one franchise player or one transition player among its potential restricted or unrestricted free agents.

## Q. Can a club decide to withdraw its franchise or transition designation on a player?

A. Yes. A club can withdraw its franchise or transition designation, and the player then automatically becomes an unrestricted free agent, either immediately if the tender is withdrawn after the start of the 2022 league year, or when his 2021 contract expires if the tender is withdrawn before the start of the 2022 league year.

# **Q.** Have the Titans used the franchise or transition designations recently?

A. The last Titans player to receive the franchise designation was running back **Derrick Henry** in 2020. After receiving the franchise tag, Henry and the Titans reached a long-term contract agreement. Prior to Henry, the Titans used the franchise designation in 2012 on safety **Michael Griffin**, in 2009 on tight end **Bo Scaife**, and in 2008 on defensive tackle **Albert Haynesworth**. Before Haynesworth, the Titans had not applied the franchise tag to a player since **Blaine Bishop** in 1997. The transition designation has not been used by the Titans since they applied it to punter **Craig Hentrich** in 2003. The tag was removed after one week, and he was signed to a long-term contract.

#### Q. When must teams be in compliance with the salary cap?

A. At the start of the 2022 league year, which begins at 4:00 p.m. ET on Wednesday, March 16.

# Q. If a team is under the salary cap at the end of a given season, can the team "carry over" room to the next season?

A. Yes. A team may carry over room from one league year to the following league year by submitting notice to the NFL prior to 4:00 p.m. ET on the day following the team's final regular-season game, indicating the amount of room that the club wishes to carry over.

#### Q. What is the maximum amount of room that a club can carry over?

A. A club can carry over 100 percent of its remaining 2021 room to its adjusted salary cap for 2022.

## **TITANS SCHEDULED TO PICK 26TH**

The Titans currently own five total choices, including the 26th overall pick, in the 87th National Football League Player Selection Meeting. The first round will start on Thursday, April 28, in Las Vegas, Nev., with the second and third rounds on Friday, April 29, followed by rounds four through seven on Saturday, April 30.



**2022 TITANS** 

**DRAFT PICKS** 

**OVERALL** 

26

58

90

TBD

TBD TBD

TBD

ROUND

3

4

5

6

a trade

2\* (to Atl)

7\* (to Mia)

\* Acquired or dealt in

Note: List does not

in offseason)

include compensatory picks (announced later

Meanwhile, Titans executive vice president/general manager Jon Robinson, head coach Mike Vrabel and their

staffs will be headquartered at Saint Thomas Sports Park in MetroCenter, just north of downtown.

#### **FIVE PICKS**

The Titans' current picks are comprised of five of their seven original selections. They surrendered their second-round choice (58th overall) to the Atlanta Falcons in the 2021 trade that brought wide receiver **Julio Jones** to Tennessee, and their seventh-rounder

went to the Miami Dolphins along with offensive lineman **Isaiah Wilson** in a 2021 deal.

Additionally, the NFL will award a total of 32 compensatory picks to teams in Rounds 3-7, based on net unrestricted free agency losses in 2021. The NFL typically announces the compensatory picks in March.

#### THE 26TH PICK

In determining draft order, non-playoff clubs select first through 18th, according to the reverse order of their standing (i.e., the team with the worst record receives the first pick, the team with the second-worst record receives the second pick, etc.). Playoff teams select 19th through 32nd based on their level of advancement in the postseason.

The Titans finished 12-5 in the 2021 regular season and advanced to the divisional round.

Since they had the third-best record of the four teams to fall in the divisional round and were the only 12-5 team to do so, they received the 26th position in every round. After the 26th overall selection, the next choice the Titans are scheduled to have is the 90th overall pick in the third round. Exact selection numbers for Rounds 4-7 will be known once compensatory selections are awarded.

There has been only one prior occasion in franchise history in which the team used the 26th overall pick. In 1994, the Oilers chose Arkansas defensive end **Henry Ford** at the spot, and Ford played the next nine seasons with the club. He totaled 24 sacks in 129 games through 2002 and was a part of three playoff seasons (1999, 2000 and 2002).

The 26th pick a year ago was Northwestern cornerback **Greg Newsome II**, who was taken by the Cleveland Browns. Newsome was named to the 2021 Pro Football Writers of America All-Rookie team after appearing in 12 games with 11 starts for the Browns.

In 55 drafts since 1967, when the NFL and AFL agreed to a "common draft," there have been a total of 16 No. 26 overall picks (29.1 percent) that have gone on to make at least one Pro Bowl: linebacker Clay Matthews Jr. (selected in 2009 by the Green Bay Packers), tackle Duane Brown (2008, Houston Texans), defensive end Anthony Spencer (2007, Dallas Cowboys), defensive back Lito Sheppard (2002, Philadelphia Eagles), guard Alan Faneca (1998, Pittsburgh Steelers), linebacker Ray Lewis (1996, Baltimore Ravens), defensive tackle Dana Stubblefield (1993, San Francisco 49ers), defensive end Robert Porcher (1992, Detroit Lions), defensive back Henry Jones (1991, Buffalo Bills), quarterback Jim Harbaugh (1987, Chicago Bears), running back Greg Bell (1984, Buffalo Bills), center Don Mosebar (1983, Los Angeles Raiders), guard Kent Hill (1979, Los Angeles Rams), defensive back Dave Brown (1975, Pittsburgh Steelers), guard Joe DeLamielleure (1973, Buffalo Bills) and tackle Dave Foley (1969, New York Jets). Three of those picks eventuall became members of the Pro Football Hall of Fame: Faneca, Lewis and DeLamielleure.

2022 DRAFT O	RL	Έr					
	2021 Results						
Team	W	L	Т	Pct	Strength		
1. Jacksonville Jaguars	3	14	0	.176	.512		
2. Detroit Lions	3	13	1	.206	.528		
3. Houston Texans	4	13	0	.235	.498		
4. New York Jets	4	13	0	.235	.512		
5. New York Giants	4	13	0	.235	.536		
6. Carolina Panthers	5	12	0	.294	.509		
7. Chicago Bears* – traded to NY Giants	6	11	0	.353	.524		
8. Atlanta Falcons	7	10	0	.412	.472		
9. Denver Broncos	7	10	0	.412	.484		
10. Seattle Seahawks* – traded to NY Jets	7	10	0	.412	.519		
11. Washington Commanders	7	10	0	.412	.529		
12. Minnesota Vikings	8	9	0	.471	.507		
13. Cleveland Browns	8	9	0	.471	.514		
14. Baltimore Ravens	8	9	0	.471	.531		
15. Miami Dolphins* – traded to Philadelphia	9	8	0	.529	.464		
16. Indianapolis Colts* – traded to Philadelphi	<b>a</b> 9	8	0	.529	.495		
17. Los Angeles Chargers	9	8	0	.529	.510		
18. New Orleans Saints	9	8	0	.529	.512		
19. Philadelphia Eagles	9	8	0	.529	.469		
20. Pittsburgh Steelers	9	7	1	.559	.521		
21. New England Patriots	10	7	0	.588	.481		
22. Las Vegas Raiders	10	7	0	.588	.510		
23. Arizona Cardinals	11	6		.647	.490		
24. Dallas Cowboys	12	5	0	.706	.488		
25. Buffalo Bills	11	6	0	.647	.472		
26. Tennessee Titans	12	5	0	.706	.472		
27. Tampa Bay Buccaneers	13	4	0	.765	.467		
28. Green Bay Packers	13	4	0	.765	.479		
29. San Francisco 49ers* – <b>traded to Miami</b>	10	7	0	.588	.500		
30. Kansas City Chiefs	12	5	0	.706	.538		
31. Cincinnati Bengals	10	7	0	.588	.472		
32. Los Angeles Rams* – <b>traded to Detroit</b>	12	5	0	.706	.483		
* First-Round Selection traded							

2022 DRAFT ORDER

\* First-Round Selection traded Order as of Feb. 21, 2022 2021 RECAP

## FRANCHISE ALL-TIME FIRST-ROUND PICKS

First-round picks in the history of the Oilers/Titans:

## **TITANS BY THE PICK**

Titans' draft picks, overall selections 1-32, since 1967 (picks in Round 1 unless otherwise noted):

/ear	Pick	Player	Pos.	College	
021	22	Caleb Farley	CB	Virginia Tech	Pic
020	29	Isaiah Wilson	Т	Georgia	1.
019	19	Jeffery Simmons	DT	Mississippi State	
018	22	Rashaan Evans	LB	Alabama	2.
017	5	Corey Davis	WR	Western Michigan	
	18	Adoree' Jackson	СВ	Southern California	3.
016	8	Jack Conklin	Т	Michigan State	
015	2	Marcus Mariota	QB	Oregon	
014	11	Taylor Lewan	Т	Michigan	
013	10	Chance Warmack	G	Alabama	
012	20	Kendall Wright	WR	Baylor	
011	8	Jake Locker	QB	Washington	4.
010	16	Derrick Morgan	DE	Georgia Tech	5.
009	30	Kenny Britt	WR	Rutgers	
800	24	Chris Johnson	RB	East Carolina	6.
007	19	Michael Griffin	DB	Texas	
006	3	Vince Young	QB	Texas	-
005	6	Pacman Jones	CB	West Virginia	7.
004	Ū	(none)	OD	West Virginia	8.
004	28	Andre Woolfolk	СВ	Oklahoma	
003	15	Albert Haynesworth	DT	Tennessee	
) <u>02</u> )01	13	(none)	וט	1011103300	— <u>9</u> .
000	30	(none) Keith Bulluck	LB	Syracuse	10.
999	30 16	Jevon Kearse	DE	Florida	11.
	16	Kevin Dyson	WR	Utah	
998					
997 996	<u>18</u> 14	Kenny Holmes	DE	Miami (Fla.)	
		Eddie George	RB	Ohio State	12.
995	3	Steve McNair	QB	Alcorn State	13.
994	26	Henry Ford	DE	Arkansas	14.
993	13	Brad Hopkins	Т	Illinois	
992		(none)			- 45
991		(none)			15.
990	15	Lamar Lathon	LB	Houston	
989	23	David Williams	Т	Florida	
988	22	Lorenzo White	RB	Michigan State	
987	3	Alonzo Highsmith	RB	Miami (Fla.)	16.
	20	Haywood Jeffires	WR	NC State	
986	3	Jim Everett	QB	Purdue	
985	3	Ray Childress	DE	Texas A&M	17.
	11	Richard Johnson	DB	Wisconsin	18.
984	2	Dean Steinkuhler	Т	Nebraska	
983	9	Bruce Matthews	G	Southern California	19.
982	8	Mike Munchak	G	Penn State	
981		(none)			20.
980		(none)			
979		(none)			21.
978	1	Earl Campbell	RB	Texas	22.
977	11	Morris Towns	T	Missouri	
976		(none)			
975	6	Robert Brazile	LB	Jackson State	23.
	15	Don Hardeman	RB	Tex.A&M-Kingsville	24.
974	15	(none)	110	I OV TOTAL OF ALL OF AL	-
974 973	1	John Matuszak	DE	Tampa	25.
513	14	George Amundson	RB	lowa State	26.
070		-			20.
972	6	Greg Sampson	DE	Stanford	27.
971	3	Dan Pastorini	QB	Santa Clara	20.
970	14	Doug Wilkerson	G	NC Central	20
969	15	Ron Pritchard	LB	Arizona State	29.
968		(none)	. –		
967	5	George Webster	LB	Michigan St.	30.
	23	Tom Regner	G	Notre Dame	
966		Tommy Nobis	LB	Texas	
965		Lawrence Elkins	TE	Baylor	31.
964		Scott Appleton	DT	Texas	
963		Danny Brabham	LB	Arkansas	
962		Ray Jacobs	DT	Howard Payne	32.
961		Mlke Ditka	TE	Pittsburgh	_
501					

Year	Player	Pos	School
1978	Earl Campbell	RB	Texas
1973	John Matuszak	DE	Tampa
2015	Marcus Mariota	QB	Oregon
1984	Dean Steinkuhler	T	Nebraska
2006	Vince Young	QB	Texas
1995	Steve McNair	QB	Alcorn State
1987	Alonzo Highsmith	RB	Miami (Fla.)
1986	Jim Everett	QB	Purdue
1985	Ray Childress	DE	Texas A&M
1971	Dan Pastorini	QB	Santa Clara
(none)			
2017	Corey Davis	WR	Western Michigan
1967	George Webster	LB	Michigan State
2005	Adam Jones	CB	West Virginia
1975	Robert Brazile	LB	Jackson State
1972	Greg Sampson	DE	Stanford
(none)			
2016	Jack Conklin	Т	Michigan State
2011	Jake Locker	QB	Washington
1982	Mike Munchak	G	Penn State
1983	Bruce Matthews	G	Southern California
2013	Chance Warmack	G	Alabama
2014	Taylor Lewan	Т	Michigan
1985	Richard Johnson	DB	Wisconsin
1977	Morris Towns	Т	Missouri
(none)		_	
1993	Brad Hopkins	G	Illinois
1996	Eddie George	RB	Ohio State
1973	George Amundson	RB	Iowa State
1970	Doug Wilkerson	G	N.C. Central
2002	Albert Haynesworth	DT	Tennessee
1990	Lamar Lathon	LB	Houston
1975	Don Hardeman	RB	Texas A&M-Kingsville
1969	Ron Pritchard	LB	Arizona State
2010 1999	Derrick Morgan Jevon Kearse	DE DE	Georgia Tech Florida
1998	Kevin Dyson	WR	Utah
(none)	Revin Dyson	VVIN	Otan
2017	Adoree' Jackson	СВ	Southern California
1997	Kenny Holmes	DE	Miami (Fla.)
2019	Jeffery Simmons	DT	Mississippi State
2007	Michael Griffin	S	Texas
2012	Kendall Wright	WR	Baylor
1987	Haywood Jeffires	WR	North Carolina St.
(none)			
2021	Caleb Farley	СВ	Virginia Tech
2018	Rashaan Evans	LB	Alabama
1988	Lorenzo White	RB	Michigan State
1989	David Williams	Т	Florida
2008	Chris Johnson	RB	East Carolina
1967	Tom Regner	G	Notre Dame
(none)			
1994	Henry Ford	DE	Arkansas
(none)			
2003	Andre Woolfolk	CB	Oklahoma
1991 (Rnd 2)		DB	Indiana
2020	Isaiah Wilson	Т	Georgia
1984 (Rnd 2)	0	DL	Auburn
2009	Kenny Britt	WR	Rutgers
2000	Keith Bulluck	LB	Syracuse
	Harvey Salem	T	California
	Mike Stensrud	DE	Iowa State
1970 (Rnd 2)		DT	Texas
1967 (Rnd 2)	Bob Davis	QB	Virginia
(none)			

**2021 RECAP** 

DRAFT

## ALL-TIME 26TH OVERALL PICKS

Players selected with the 26th overall selection in the NFL Draft in the "common draft" era (1967-present):

Year	Team	Player	Pos	College	SECOND OVERALL PICK 2015 QB Marcus Mariota
2021	Cleveland Browns	Greg Newsome II	СВ	Northwestern	
2020	Green Bay Packers	Jordan Love	QB	Utah State	
2019	Washington Commanders	Montez Sweat	DE	Mississippi State	2006 QB Vince Young
2018	Atlanta Falcons	Calvin Ridley	WR	Alabama	26TH OVERALL PICK
2017	Atlanta Falcons	Takkarist McKinley	LB	UCLA	1994 DE Henry Ford
2016	Denver Broncos	Paxton Lynch	QB	Memphis	TWO PICKS IN THE FIRST ROUND
2015	Baltimore Ravens	Breshad Perriman	WR	UCF	2017 WR Corey Davis (5), CB Adore
2014	Philadelphia Eagles	Marcus Smith	LB	Louisville	THREE PICKS IN THE FIRST ROUND
2013	Green Bay Packers	Datone Jones	DE	UCLA	(never)
2012	Houston Texans	Whitney Mercilus	LB	Illinois	
2011	Kansas City Chiefs	Jon Baldwin	WR	Pittsburgh	2004 Traded out of the 27th position
2010	Arizona Cardinals	Dan Williams	DT	Tennessee	
2009	Green Bay Packers	Clay Matthews	LB	USC	TWO OR MORE SECOND-ROUND PICK
2008	Houston Texans	Duane Brown	Т	Virginia Tech	2016 (three) OLB Kevin Dodd (33), Henry (45)
2007	Dallas Cowboys	Anthony Spencer	LB	Purdue	
2006	Buffalo Bills	John McCargo	DT	North Carolina St.	TWO OR MORE THIRD-ROUND PICKS 2021 ILB Monty Rice (92), CB Elijah
2005	Seattle Seahawks	Chris Spencer	С	Mississippi	2021 IED wonty frice ( $92$ ), CD Elijan
2004	Cincinnati Bengals	Chris Perry	RB	Michigan	HAD THREE PICKS IN ANY ROUND
2003	San Francisco 49ers	Kwame Harris	Т	Stanford	2017 (seventh round) OLB Josh Ca Muhammad
2002	Philadelphia Eagles	Lito Sheppard	СВ	Florida	Mananinad
2001	Miami Dolphins	Jamar Fletcher	СВ	Wisconsin	HAD FOUR PICKS IN ANY ROUND
2000	Buffalo Bills	Erik Flowers	DE	Arizona State	(never happened)
1999	Jacksonville Jaguars	Fernando Bryant	СВ	Alabama	HAD 10 OR MORE PICKS
1998	Pittsburgh Steelers	Alan Faneca	G	LSU	2016 10 total picks
1997	San Francisco 49ers	Jim Druckenmiller	QB	Virginia Tech	HAD 11 OR MORE PICKS
1996	Baltimore Ravens	Ray Lewis	LB	Miami (FL)	2009 11 total picks
1995	Atlanta Falcons	Devin Bush	DB	Florida State	HAD 12 OR MORE PICKS
1994	Houston Oilers	Henry Ford	DE	Arkansas	2004 13 total picks
1993	San Francisco 49ers	Dana Stubblefield	DT	Kansas	· · · · · · · · · · · · · · · · · · ·
1992	Detroit Lions	Robert Porcher	DE	South Carolina St.	HAD SIX OR FEWER PICKS 2020 Six total picks
1991	Buffalo Bills	Henry Jones	S	Illinois	
1989	Los Angeles Rams	Cleveland Gary	RB	Miami (FL)	SELECTED A QUARTERBACK IN THE F
1988	Denver Broncos	Ted Gregory	NT	Syracuse	2015 Marcus Mariota (2)
1987	Chicago Bears	Jim Harbaugh	QB	Michigan	SELECTED A RUNNING BACK IN THE F
1986	New England Patriots	Reggie Dupard	RB	Southern Methodist	2008 Chris Johnson (24)
1985	Denver Broncos	Steve Sewell	RB	Oklahoma	SELECTED AN OFFENSIVE LINEMAN IN
1984	Buffalo Bills	Greg Bell	RB	Notre Dame	2020 Isaiah Wilson (29)
1983	Los Angeles Raiders	Don Mosebar	Т	USC	SELECTED A TIGHT END IN THE FIRST
1982	Cincinnati Bengals	Glen Collins	DE	Mississippi State	1965 Lawrence Elkins (2)
1981	Dallas Cowboys	Howard Richards	Т	Missouri	
1980	Green Bay Packers	George Cumby	LB	Oklahoma	SELECTED A WIDE RECEIVER IN THE F 2017 Corey Davis (5)
1979	Los Angeles Rams	Kent Hill	Т	Georgia Tech	
1978	Green Bay Packers	John Anderson	LB	Michigan	SELECTED A DEFENSIVE LINEMAN IN
1977	Baltimore Colts	Randy Burke	WR	Kentucky	2019 Jeffery Simmons (19)
1976	Los Angeles Rams	Kevin McLain	LB	Colorado State	SELECTED A LINEBACKER IN THE FIRS
1975	Pittsburgh Steelers	Dave Brown	DB	Michigan	2018 Rashaan Evans (22)
1974	Miami Dolphins	Don Reese	DE	Jackson State	SELECTED A CORNERBACK IN THE FI
1973	Buffalo Bills	Joe DeLamielleure	G	Michigan State	2021 Caleb Farley (22)
1972	Dallas Cowboys	Bill Thomas	RB	Boston College	SELECTED A SAFETY IN THE FIRST RC
1971	Baltimore Colts	Lenny Dunlap	DB	North Texas	2007 Michael Griffin (19)
1970	Kansas City Chiefs	Sid Smith	Т	USC	
1969	New York Jets	Dave Foley	Т	Ohio State	<b>TRADED UP IN THE FIRST ROUND</b> 2018 Traded with Baltimore to go fror
1968	Green Bay Packers	Bill Lueck	G	Arizona	
1967	New Orleans Saints	Les Kelley	LB	Alabama	TRADED BACK IN THE FIRST ROUND
					2016 Traded with the Rams to go fror

## LAST TIME IN A TITANS DRAFT ...

FIRST OVERALL PICK 1978 RB Earl Campbell

VO PICKS IN THE FIRST ROUND 2017 WR Corey Davis (5), CB Adoree' Jackson (18)

VO OR MORE SECOND-ROUND PICKS 2016 (three) OLB Kevin Dodd (33), DL Austin Johnson (43), RB Derrick Henry (45)

VO OR MORE THIRD-ROUND PICKS 2021 ILB Monty Rice (92), CB Elijah Molden (100)

AD THREE PICKS IN ANY ROUND 2017 (seventh round) OLB Josh Carraway, T Brad Seaton, RB Khalfani Muhammad

ELECTED A QUARTERBACK IN THE FIRST ROUND 2015 Marcus Mariota (2)

ELECTED A RUNNING BACK IN THE FIRST ROUND 2008 Chris Johnson (24)

ELECTED AN OFFENSIVE LINEMAN IN THE FIRST ROUND 2020 Isaiah Wilson (29)

ELECTED A TIGHT END IN THE FIRST ROUND 1965 Lawrence Elkins (2)

ELECTED A WIDE RECEIVER IN THE FIRST ROUND 2017 Corey Davis (5)

ELECTED A DEFENSIVE LINEMAN IN THE FIRST ROUND 2019 Jeffery Simmons (19)

ELECTED A LINEBACKER IN THE FIRST ROUND 2018 Rashaan Evans (22)

ELECTED A CORNERBACK IN THE FIRST ROUND 2021 Caleb Farley (22)

ELECTED A SAFETY IN THE FIRST ROUND 2007 Michael Griffin (19)

ADED UP IN THE FIRST ROUND 2018 Traded with Baltimore to go from the 25th pick to the 22nd pick

2016 Traded with the Rams to go from the first overall pick to the 15th pick

TEAM NOTES

## TITANS ERA DRAFTS (SINCE 1999)

2021				
Rd.	Pick	Player	Pos.	College
1	22	Caleb Farley	CB	Virginia Tech
2	53	Dillon Radunz	OL	North Dakota State
3a	85	(Traded to Green Bay)		
3b	92	Monty Rice	ILB	Georgia
3c	100	Elijah Molden	CB	Washington
4a	109	Dez Fitzpatrick	WR	Louisville
4b	126	(Traded to Carolina)		
4c	135	Rashad Weaver	OLB	Pittsburgh
5	166	(Traded to Carolina)		
6a	185	(Traded to L.A. Chargers)		
6b	205	Racey McMath	WR	Louisiana State
6c	215	Brady Breeze	S	Oregon
7a	232	(Traded to Carolina)		
7b	249	(Traded to L.A. Rams)		

#### Draft Notes

General Manager: Jon Robinson

3b, 4c – Picks acquired from Green Bay for 3a

• 3c – Awarded as a compensatory selection

 $\bullet$  4a – Pick acquired from Carolina for 4b, 5 and 7a

• 6a – Pick acquired from Jacksonville in 2020 for OLB Kamalei Correa and 7b; traded to L.A. Chargers in 2020 for CB Desmond King II

• 6c – Pick acquired from Kansas City in 2020 (see 2020, 7b)

 7a – Pick originally from Atlanta acquired from Miami for T Isaiah Wilson and a seventh-round choice in 2022; traded to Carolina with 4b and 5 for 4a

• 7b - Pick and OLB Kamalei Correa traded to Jacksonville in 2020 for 6a

2020

Rd.	Pick	Player	Pos.	College
1	29	Isaiah Wilson	Т	Georgia
2	61	Kristian Fulton	CB	Louisiana State
3	93	Darrynton Evans	RB	Appalachian State
4	135	(Traded to Miami)		
5	174	Larrell Murchison	DL	North Carolina State
6	208	(Traded to Green Bay)		
7a	224	Cole McDonald	QB	Hawaii
7b	237	(Traded to Kansas City)		
7c	243	Chris Jackson	DB	Marshall

#### Draft Notes

General Manager: Jon Robinson

• 4 - Pick traded to Miami in 2019 (see 2019, 6a)

• 6 – Pick traded to Green Bay in 2019 for OLB Reggie Gilbert

7a – Pick acquired in a 2019 trade with Cleveland for WR Taywan Taylor
7b – Pick acquired in a trade with Denver for DT Jurrell Casey and then

traded to Kansas City for a sixth-round choice in 2021

2	0	1	9

Rd.	Pick	Player	Pos.	College
1	19	Jeffery Simmons	DT	Mississippi State
2	51	A.J. Brown	WR	Mississippi
3	82	Nate Davis	OL	Charlotte
4a	116	Amani Hooker	DB	lowa
4b	121	(Traded to N.Y. Jets)		
5a	157	(Traded to N.Y. Jets)		
5b	168	D'Andre Walker	OLB	Georgia
6a	188	David Long	LB	West Virginia
6b	191	(Traded to Baltimore)		
7	233	(Traded to Miami)		
Draft	Notos			

#### Draft Notes

General Manager: Jon Robinson

• 4a, 5b - Picks acquired in a trade with N.Y. Jets for 4b and 5a

6a – Pick and QB Ryan Tannehill acquired in a trade with Miami for a seventh-round pick (233 overall) and a fourth-round pick in 2020
 6b – Pick acquired in a trade with Baltimore for LB Kamalei Correa



#### 2018

Rd.	Pick	Player	Pos.	College		
1a	22	Rashaan Evans	LB	Alabama		
1b	25	(traded to Baltimore)				
2a	41	Harold Landry	OLB	Boston College		
2b	57	(traded to Oakland)		-		
3	89	(traded to Oakland)				
4	125	(traded to Baltimore)				
5a	152	Dane Cruikshank	DB	Arizona		
5b	162	(traded to Baltimore)				
6a	199	Luke Falk	QB	Washington State		
6b	215	(acquired from Baltimore and traded back to Baltimore)				
7	243	(traded to Kansas City)				

#### Draft Notes

General Manager: Jon Robinson

 1a, 6b – Picks acquired in a trade with Baltimore for 1b and 4 (6b later traded back to Baltimore)

• 2a – Pick acquired in a trade with Oakland for 2b and 3

 5a – Pick acquired in a trade with Baltimore for 5b and 6b (6b originally traded from Baltimore to Tennessee before being traded back to Baltimore)

• 7 - Pick traded to Kansas City in 2017 for defensive lineman David King

	2017					
Rd.	Pick	Player	Pos.	College		
1a	5	Corey Davis	WR	Western Michigan		
1b	18	Adoree' Jackson	CB	Southern California		
2	52	(traded to Cleveland)				
3a	72	Taywan Taylor	WR	Western Kentucky		
3b	83	(traded to New England)				
3c	100	Jonnu Smith	ΤE	Florida International		
4	124	(Traded to New England)				
5a	155	Jayon Brown	LB	UCLA		
5b	164	(Traded to Philadelphia)				
6a	200	(Traded to N.Y. Giants)				
6b	203	(Traded to Denver)				
6c	207	(Traded to Cincinnati)				
6d	214	(Traded to Philadelphia)				
6e	217	Corey Levin	OL	Chattanooga		
7a	227	Josh Carraway	OLB	Texas Christian		
7b	236	Brad Seaton	Т	Villanova		
7c	241	Khalfani Muhammad	RB	California		

## Draft Notes

General Manager: Jon Robinson

• 2 – Pick traded to Cleveland during 2016 draft (see 2016, 1b)

• 3a, 6a – Picks acquired in a trade with New England for 3b and 4

• 3c – Compensatory selection; acquired in a trade with the Los Angeles Rams during the 2016 draft (see 2016, 1a)

- 5a Pick acquired in a trade with Philadelphia for 5b, 6d
- 6b Pick traded to Denver during 2016 draft (see 2016, 5b)
- 6c, 7c Picks acquired in a trade with the N.Y. Giants for 6a
- 6d Pick acquired in a trade with Atlanta in 2015 (see 2016, 6c)
- 6e, 7a Picks acquired in a trade with Cincinnati for 6c

2021 RECAP

DRAF

TEAM NOTES

**STATISTICS** 

## TITANS ERA DRAFTS (SINCE 1999)

2016				
Rd.	Pick	Player	Pos.	College
1a	1	(traded to Los Angeles R	lams)	
1b	8	Jack Conklin	Т	Michigan State
1c	15	(traded to Cleveland)		
2a	33	Kevin Dodd	OLB	Clemson
2b	43	Austin Johnson	DL	Penn State
2c	45	Derrick Henry	RB	Alabama
3a	64	Kevin Byard	S	Middle Tennessee St.
3b	76	(traded to Cleveland)		
4a	100	(traded to Philadelphia)		
4b	113	(traded to Los Angeles R	lams)	
5a	140	Tajae Sharpe	WR	Massachusetts
5b	157	LeShaun Sims	CB	Southern Utah
6a	176	(traded to Denver)		
6b	177	(traded to Los Angeles R	lams)	
6c	193	Sebastian Tretola	G	Arkansas
7a	222	Aaron Wallace	OLB	UCLA
7b	253	Kalan Reed	CB	Southern Mississippi

#### Draft Notes

General Manager: Jon Robinson

 $\bullet$  1b, 6a – Picks acquired in a trade with Cleveland for 1c, 3b and a 2017 second-round choice

• 1c, 2b, 2c, 3b - Picks and 2017 first-round and third-round choices

acquired in a trade with the L.A. Rams for 1a, 4b and 6b

- 4b – Pick acquired in a trade with Philadelphia for 4a and RB DeMarco Murray

- 5b,  $7b-\mbox{Picks}$  acquired in a trade with Denver for 6a and a 2017 sixthround choice

- 6c – Pick and a 2017 sixth-round choice acquired in 2015 from Atlanta for G Andy Levitre.

2015

Rd.	Pick	Player	Pos.	College
1	2	Marcus Mariota	QB	Oregon
2a	33	(traded to New York Giar	nts)	
2b	40	Dorial Green-Beckham	ŴR	Oklahoma
3	66	Jeremiah Poutasi	OL	Utah
4a	100	Angelo Blackson	DE	Auburn
4b	108	Jalston Fowler	FB	Alabama
5	138	David Cobb	RB	Minnesota
6a	177	Deiontrez Mount	OLB	Louisville
6b	208	Andy Gallik	С	Boston College
7a	219	(traded to New England)		
7b	245	Tre McBride	WR	William & Mary

#### Draft Notes

General Manager: Ruston Webster

• 2b, 4b, 7 - Picks acquired from New York Giants for 2a.

• 6b – Pick acquired in 2014 from New England for LB Akeem Ayers and

ſ	а	

#### 2014

Rd.	Pick	Player	Pos.	College
1	11	Taylor Lewan	Т	Michigan
2a	42	(traded to Philadelphia)		
2b	54	Bishop Sankey	RB	Washington
3	77	(traded to San Francisco)		
4a	112	DaQuan Jones	DL	Penn State
4b	122	Marqueston Huff	DB	Wyoming
5	151	Avery Williamson	LB	Kentucky
6a	178	Zach Mettenberger	QB	Louisiana State
6b	186	(traded to Washington)		
7	228	(traded to Washington)		

#### Draft Notes

General Manager: Ruston Webster

• 2b, 4b – Picks acquired in trade with Philadelphia for 2a.

• 3 – Pick traded to San Francisco during 2013 draft (see 2013, 2a).

 $\bullet$  6a – Pick acquired in trade with Washington for 6b and 7.

	2013					
Rd.	Pick	Player	Pos.	College		
1	10	Chance Warmack	G	Alabama		
2a	34	Justin Hunter	WR	Tennessee		
2b	40	(traded to San Francisco)				
3a	70	Blidi Wreh-Wilson	CB	Connecticut		
3b	97	Zaviar Gooden	LB	Missouri		
4	107	Brian Schwenke	С	California		
5	142	Lavar Edwards	DE	Louisiana State		
6a	176	(traded to Minnesota)				
6b	202	Khalid Wooten	CB	Nevada		
7a	216	(traded to San Francisco)				
7b	248	Daimion Stafford	S	Nebraska		

## Draft Notes

General Manager: Ruston Webster • 2a – Pick acquired in trade with San Francisco for 2b, 7a and a thirdround pick in 2014.

• 6a – Pick traded to Minnesota in 2012 for a seventh-round pick in 2012.

• 3b, 6b, 7b - Awarded as compensatory selections

2012					
Rd.	Pick	Player	Pos.	College	
1	20	Kendall Wright	WR	Baylor	
2	52	Zach Brown	LB	North Carolina	
3	82	Mike Martin	DT	Michigan	
4	115	Coty Sensabaugh	CB	Clemson	
5a	145	Taylor Thompson	TE	Southern Methodist	
5b	155	(traded to Miami)			
6	190	Markelle Martin	S	Oklahoma State	
7a	211	Scott Solomon	DE	Rice	
7b	227	(traded to Miami)			

#### Draft Notes

General Manager: Ruston Webster

• 5a - Pick acquired in trade with Miami for 5b and 7b

 $\bullet$  7a – Pick acquired in trade with Minnesota for a sixth-round choice in 2013

2011					
Rd.	Pick	Player	Pos.	College	
1	8	Jake Locker	QB	Washington	
2	39	Akeem Ayers	LB	UCLA	
3	77	Jurrell Casey	DT	Southern California	
4a	109	Colin McCarthy	LB	Miami (Fla.)	
4b	130	Jamie Harper	RB	Clemson	
5	142	Karl Klug	DL	lowa	
6	175	Byron Stingily	Т	Louisville	
7a	212	Zach Clayton	DT	Auburn	
7b	251	Tommie Campbell	DB	California (Pa.)	

## Draft Notes

General Manager: Mike Reinfeldt • 4b, 7b – Awarded as compensatory selections

	2010						
Rd.	Pick	Player	Pos.	College			
1	16	Derrick Morgan	DE	Georgia Tech			
2	47	(traded to New England)					
3a	77	Damian Williams	WR	Southern California			
3b	97	Rennie Curran	LB	Georgia			
4a	104	Alterraun Verner	CB	UCLA			
4b	111	(traded to Seattle)					
5	148	Robert Johnson	S	Utah			
6a	176	Rusty Smith	QB	Florida Atlantic			
6b	185	(traded to Seattle)					
6c	207	Myron Rolle	S	Florida State			
7a	222	Marc Mariani	WR	Montana			
7b	241	David Howard	DT	Brown			

#### **Draft Notes**

General Manager: Mike Reinfeldt

• 3b, 6c, 7b – Awarded as compensatory selections

2021 RECAP

2 – Traded to New England in 2009 (see 2009 3a)
4a, 6a – Picks acquired in trade with Seattle for RB LenDale White, DT Kevin Vickerson, 4b and 6b

2009						
Rd.	Pick	Player	Pos.	College		
1	30	Kenny Britt	WR	Rutgers		
2	62	Sen'Derrick Marks	DT	Auburn		
3a	89	Jared Cook	TE	South Carolina		
3b	94	Ryan Mouton	CB	Hawaii		
4a	130	Gerald McRath	LB	Southern Mississippi		
4b	135	Troy Kropog	T/G	Tulane		
5a	166	(Traded to Dallas)				
5b	173	Javon Ringer	RB	Michigan State		
6a	203	Jason McCourty	CB	Rutgers		
6b	206	Dominique Edison	WR	Stephen F. Austin		
7a	239	Ryan Durand	G	Syracuse		
7b	242	Nick Schommer	S	North Dakota State		

#### Draft Notes

General Manager: Mike Reinfeldt

• 4b, 5b, 6b, 7b – Awarded as compensatory selections

3a – Pick acquired in trade with New England for second round pick in 2010

• 5a - Pick traded to Dallas (see 2008 4c)

#### 2008

Rd.	Pick	Player	Pos.	College			
1	24	Chris Johnson	RB	East Carolina			
2	54	Jason Jones	DL	Eastern Michigan			
3	85	Craig Stevens	TE	California			
4a	103	William Hayes	DE	Winston-Salem State			
4b	124	(Traded to Washington)					
4c	126	Lavelle Hawkins	WR	California			
4d	134	Stanford Keglar	LB	Purdue			
5	157	(Traded to Washington)					
6	189	(Traded to Seattle)					
7	229	Cary Williams	CB	Washburn			
Draft	Draft Notes						
Cono	Conorol Monogory Mike Deinfoldt						

General Manager: Mike Reinfeldt

4d – Awarded as compensatory selection

• 4a – Pick acquired in trade with Washington for fourth round pick (#124

overall) and fifth round pick (#157 overall).

4b – Traded to Washington (see 4a)

• 4c - Pick acquired in trade with Dallas for Pacman Jones

• 5 – Pick traded to Washington (see 4a)

• 6 - Pick traded to Seattle for Bryce Fisher

#### 2007

Rd.	Pick	Player	Pos.	College
1	19	Michael Griffin	S	Texas
2	50	Chris Henry	RB	Arizona
3	80	Paul Williams	WR	Fresno State
4a	115	Leroy Harris	G/C	N.C. State
4b	128	Chris Davis	WR	Florida State
5	152	Antonio Johnson	DT	Mississippi State
6a	188	Joel Filani	WR	Texas Tech
6b	204	Jacob Ford	DE	Central Arkansas
6c	206	Ryan Smith	CB	Florida
7	223	Mike Otto	Т	Purdue

#### Draft Notes

General Manager: Mike Reinfeldt

• 4b - Pick acquired in trade with Baltimore for Steve McNair in 2006.

• 6b – Pick acquired in trade with San Diego for Billy Volek in 2006.

• 6c – Pick acquired in trade with Indianapolis for seventh round pick (#238 overall) in 2006. That selection was originally obtained from Indianapolis for Rocky Calmus.

	2006						
Rd.	Pick	Player	Pos.	College			
1	3	Vince Young	QB	Texas			
2a	39	(Traded to Philadelphia)					
2b	45	LenDale White	RB	Southern California			
3	70	(Traded to Buffalo)					
4a	102	Calvin Lowry	S	Penn State			
4b	116	Stephen Tulloch	LB	N.C. State			
5a	137	Terna Nande	LB	Miami (Ohio)			
5b	169	Jesse Mahelona	DT	Tennessee			
6	172	Jonathan Orr	WR	Wisconsin			
7a	215	Cortland Finnegan	CB	Samford			
7b	238	(Traded to Indianapolis)					
7c	245	Spencer Toone	LB	Utah			
7d	246	Quinton Ganther	RB	Utah			

## Draft Notes

General Manager: Floyd Reese

5b, 7c and 7d – awarded as compensatory selections

• 2a – Pick traded to Philadelphia (see 2b)

2b – Pick acquired from Philadelphia along with 2006 fourth round pick

(116 overall) for the Titans second round pick (39 overall)

3 – Pick traded to Buffalo for RB Travis Henry in 2005

- 7b – Pick acquired from Indianapolis for LB Rocky Calmus in 2005 and traded back to Indianapolis for sixth round selection in 2007

		2005		
Rd.	Pick	Player	Pos.	College
1	6	Adam Jones	CB	West Virginia
2a	37	(Traded to Detroit)		
2b	41	Michael Roos	Т	Eastern Washington
3a	68	Courtney Roby	WR	Indiana
3b	96	Brandon Jones	WR	Oklahoma
4a	108	Vincent Fuller	S	Virginia Tech
4b	113	David Stewart	Т	Mississippi State
4c	136	Roydell Williams	WR	Tulane
5a	142	Damien Nash	RB	Missouri
5b	150	Daniel Loper	Т	Texas Tech
6	179	Bo Scaife	TE	Texas
7	218	Reynaldo Hill	CB	Florida

## Draft Notes

General Manager: Floyd Reese

 $\cdot$  3b and 4c – awarded as compensatory selections

• 2a – Pick traded to Detroit (see 2b)

2b – Pick acquired from Detroit along with 2005 fourth round pick (113

overall) for the Titans second round pick (37 overall)

4b – Pick acquired from Detroit (see 2b)

• 5b - Pick acquired from Kansas City for DE Carlos Hall

		2004		
Rd.	Pick	Player	Pos.	College
1	27	(Traded to Houston)		
2a	40	Ben Troupe	TE	Florida
2b	42	Travis LaBoy	DE	Hawaii
2c	57	Antwan Odom	DE	Alabama
3a	71	Randy Starks	DT	Maryland
3b	92	Rich Gardner	CB	Penn State
4a	103	Bo Schobel	DE	TCU
4b	124	Michael Waddell	CB	North Carolina
5a	138	Jacob Bell	G	Miami (Ohio)
5b	159	(Traded to Houston)		
5c	165	Robert Reynolds	LB	Ohio State
6	191	Troy Fleming	RB	Tennessee
7a	230	Jared Clauss	DT	lowa
7b	239	Eugene Amano	С	S.E. Missouri State
7c	241	Sean McHugh	TE	Penn State

#### Draft Notes

General Manager: Floyd Reese

• 5c, 7b, 7c - awarded as compensatory selections

• 1 - Pick traded to Houston (see 2a)

• 2a - Pick acquired from Houston along with 2004 third round pick (71

2021 RECAP

**STATISTICS** 

## TITANS ERA DRAFTS (SINCE 1999)

overall), fourth round pick (103 overall) and fifth round pick (138 overall) for the Titans 2004 first round pick (27 overall) and fifth round pick (159 overall)

- 2b Pick acquired from New York Jets for WR Justin McCariens
- 3a Pick acquired in Houston trade (see 2a)
- 4a Pick acquired in Houston trade (see 2a)
- 5a Pick acquired in Houston trade (see 2a)
  5b Pick traded to Houston (see 2a)

2	n	n	2

Rd.	Pick	Player	Pos.	College
1	28	Andre Woolfolk	CB	Oklahoma
2	60	Tyrone Calico	WR	Middle Tennessee State
3	93	Chris Brown	RB	Colorado
4	126	Rien Long	DT	Washington State
5a	154	Donnie Nickey	S	Ohio State
5b	164	(Traded to New England)		
6	201	(Traded to New England)		
7a	225	Todd Williams	Т	Florida State
7b	243	(Traded to New England)		

#### Draft Notes

General Manager: Floyd Reese

• 5a – Pick acquired from New England along with 2003 seventh round pick (225 overall) for the Titans 2003 fifth round pick (164 overall), sixth round pick (201 overall) and seventh round pick (243 overall)

5b – Pick traded to New England (see 5a)

• 6 – Pick traded to New England (see 5a)

• 7a - Pick acquired in New England trade (see 5a)

7b – Pick traded to New England (see 5a)

2002

Rd.	Pick	Player	Pos.	College
1a	14	(Traded to N.Y. Giants)		-
1b	15	Albert Haynesworth	DT	Tennessee
2	45	Tank Williams	S	Stanford
3	77	Rocky Calmus	LB	Oklahoma
4a	110	Mike Echols	CB	Wisconsin
4b	115	Tony Beckham	CB	Wisconsin-Stout
4c	133	Rocky Boiman	LB	Notre Dame
5	151	Jake Schifino	WR	Akron
6	187	Justin Hartwig	G	Kansas
7a	225	Darrell Hill	WR	Northern Illinois
7b	240	Carlos Hall	DE	Arkansas

#### **Draft Notes**

General Manager: Floyd Reese

4c – awarded as compensatory selection

1a – Pick traded to N.Y. Giants (see 1b)

• 1b — Pick acquired from the New York Giants along with 2002 fourth round pick (115 overall) for the Titans 2002 first round pick (14 overall)

• 4b - Pick acquired in Giants trade (see 1b)

• 7b - Pick acquired from Green Bay for DT Rod Walker

2001					
Rd.	Pick	Player	Pos.	College	
1	29	(Traded to St. Louis)			
2	60	Andre Dyson	CB	Utah	
3	90	Shad Meier	TE	Kansas State	
4	124	Justin McCareins	WR	Northern Illinois	
5	159	Eddie Berlin	WR	Northern Iowa	
6a	192	Dan Alexander	RB	Nebraska	
6b	199	Adam Haayer	Т	Minnesota	
7a	229	(Traded to Oakland)			
7b	232	Keith Adams	LB	Clemson	

## Draft Notes

General Manager: Floyd Reese

6b, 7b – awarded as compensatory selections

• 1 - Pick traded to St. Louis for DE Kevin Carter

• 7a - Pick traded to Oakland for C Gennaro DiNapoli

2000								
Rd.	Pick	Player	Pos.	College				
1	30	Keith Bulluck	LB	Syracuse				
3a	68	Erron Kinney	TE	Florida				
3b	93	Byron Frisch	DE	Brigham Young				
4a	124	Bobby Myers	S	Wisconsin				
4b	128	Peter Sirmon	LB	Oregon				
5a	135	Aric Morris	S	Michigan State				
5b	160	Frank Chamberlin	LB	Boston College				
6	197	Robaire Smith	DE	Michigan State				
7a	213	Mike Green	RB	Houston				
7b	237	Wes Shivers	Т	Mississippi State				

## Draft Notes

General Manager: Floyd Reese

• 4b – awarded as compensatory selection

• 7a - Pick acquired from Chicago for LB Lemanski Hall

1999								
Rd.	Pick	Player	Pos.	College				
1	16	Jevon Kearse	DE	Florida				
2a	46	(Traded to New England)						
2b	52	John Thornton	DT	West Virginia				
3	81	Zach Piller	G	Florida				
4a	114	Brad Ware	S	Auburn				
4b	117	Donald Mitchell	CB	Southern Methodist				
5	151	Kevin Daft	QB	California-Davis				
6	186	Darran Hall	WR	Colorado State				
7	222	Phil Glover	LB	Utah				

## Draft Notes

General Manager: Floyd Reese

• 2a – Pick traded to New England (see 2b)

• 2b - Pick acquired from New England along with 1999 fourth round pick

(117 overall) for Titans 1999 second round pick (46 overall)

4b – Pick acquired in New England trade (see 2b)



ROSTERS

STATISTICS

2021 RECAP

DRAFT

## TRADES BY JON ROBINSON

			<u>2021</u>	TRADES	
Trade Date/Teams	Compensation		Overal	I Player Selected	Note
1. March 17, 2021	-			-	
Tennessee Receives:	Draft Choice:	Round 7, 2021	#232	(DT Phil Hoskins)	Pick originally from Atlanta; traded to Carolina
Miami Receives:	Player: Draft Choice:	T Isaiah Wilson Round 7, 2022			
2. April 30, 2021 (Draft I	Day Trade)				
Tennessee Receives:	Draft Choice:	Round 3, 2021	#92	ILB Monty Rice	
	Draft Choice:	Round 4, 2021	#135	OLB Rashad Weaver	
Green Bay Receives:	Draft Choice:	Round 3, 2021	#85	WR Amari Rodgers	
3. May 1, 2021 (Draft Da	av Trade)				
Tennessee Receives:	Draft Choice:	Round 4, 2021	#109	WR Dez Fitzpatrick	Pick originally from Houston
Carolina Receives:	Draft Choice:	Round 4, 2021	#126	RB Chuba Hubbard	5,
	Draft Choice:	Round 5, 2021	#166	DB Keith Taylor	
	Draft Choice:	Round 7, 2021	#232	DT Phil Hoskins	Pick originally from Atlanta through Miami
4. June 6, 2021					
Tennessee Receives:	Player:	WR Julio Jones			
	Draft Choice:	Round 6, 2023			
Atlanta Receives:	Draft Choice:	Round 2, 2022			
	Draft Choice:	Round 4, 2023			Conditional draft choice
			<u>2020</u>	TRADES	
Trade Date/Teams	Compensation		Overal	I Player Selected	Note
1. March 19, 2020	Componedation		orora		Noto
Tennessee Receives:	Draft Choice:	Round 7. 2020	#237	(CB Thakarius Keyes)	Pick originally from New England; traded to Kansas City
Denver Receives:	Player:	DT Jurrell Casey		(	······································
2. April 25, 2020 (Draft l	Day Trade)				
Tennessee Receives:	Draft Choice:	Round 6, 2021	#215	S Brady Breeze	
Kansas City Receives:	Draft Choice:	Round 7, 2020	#237	CB Thakarius Keyes	Pick originally from New England through Denver
3. Oct. 14, 2020					
Tennessee Receives:	Draft Choice:	Round 6, 2021	#185	(LB Nick Niemann)	Pick traded to L.A. Chargers
Jacksonville Receives:	Draft Choice:	Round 7, 2021	#249	(WR Ben Skowronek)	Pick traded to L.A. Rams
	Player:	OLB Kamalei Co		(	
4. Nov. 2, 2020					
Tennessee Receives:	Player:	CB Desmond Kir	ng II		
L.A. Chargers Receive:	Draft Choice:	Round 6, 2021	#185	LB Nick Niemann	Pick originally from Jacksonville
÷					



STATISTICS

## TRADES BY JON ROBINSON

## **2019 TRADES**

Trade Date/Teams	Compensation		Overa	I Player Selected	Note
1. March 15, 2019					
Tennessee Receives:	Player:	QB Ryan Tannel	nill		
	Draft Choice:	Round 6, 2019	#188	LB David Long	
Miami Receives:	Draft Choice:	Round 7, 2019	#233	RB Chandler Cox	
	Draft Choice:	Round 4, 2020	#135	(G Kevin Dotson)	Pick traded to Pittsburgh
2. April 27, 2019 (Draft I	Day Trade)				
Tennessee Receives:	Draft Choice:	Round 4, 2019	#116	DB Amani Hooker	Pick originally from Miami through New Orleans
	Draft Choice:	Round 5, 2019	#168	OLB D'Andre Walker	Pick originally from New Orleans
N.Y. Jets Receive:	Draft Choice:	Round 4, 2019	#121	TE Trevon Wesco	
	Draft Choice:	Round 5, 2019	#157	LB Blake Cashman	
3. August 29, 2019					
Tennessee Receives:	Player:	OLB Reggie Gilb	pert		
Green Bay Receives:	Draft Choice:	Round 6, 2020	#208	C Jake Hanson	
4. August 31, 2019					
Tennessee Receives:	Draft Choice:	Round 7, 2020	#224	QB Cole McDonald	
Cleveland Receives:	Player:	WR Taywan Tayl	or		

## **2018 TRADES**

Trade Date/Teams	Compensation		Overal	I Player Selected	Note
1. April 26, 2018 (Draft	Day Trade)				
Tennessee Receives:	Draft Choice: Draft Choice:	Round 1, 2018 Round 6, 2018	#22 #215	LB Rashaan Evans (C Bradley Bozeman)	Pick originally from Kansas City through Buffalo Pick traded back to Baltimore
Baltimore Receives:	Draft Choice: Draft Choice:	Round 1, 2018 Round 4, 2018	#25 #125	TE Hayden Hurst (DB Avonte Maddox)	Pick traded to Philadelphia
2. April 27, 2018 (Draft	Day Trade)				
Tennessee Receives:	Draft Choice:	Round 2, 2018	#41	OLB Harold Landry III	
Oakland Receives:	Draft Choice: Draft Choice:	Round 2, 2018 Round 3, 2018	#57 #89	DT P.J. Hall (T Joseph Noteboom)	Pick traded to L.A. Rams
3. April 28, 2018 (Draft	Day Trade)				
Tennessee Receives:	Draft Choice:	Round 5, 2018	#152	DB Dane Cruikshank	
Baltimore Receives:	Draft Choice: Draft Choice:	Round 5, 2018 Round 6, 2018	#162 #215	WR Jordan Lasley C Bradley Bozeman	Pick originally from Baltimore
4. August 28, 2018					
Tennessee Receives:	Player:			LB Kamalei Correa	
Baltimore Receives:	Draft Choice:	Round 6, 2019		(DB Marcus Epps)	Pick traded to Minnesota

## **2017 TRADES**

Trade Date/Teams	Compensation		Overall	Player Selected	Note		
1. April 28, 2017 (Draft Day Trade)							
Tennessee Receives:	Draft Choice: Draft Choice:	Round 3, 2017 Round 6, 2017	#72 #200	WR Taywan Taylor (T Adam Bisnowaty)	Pick originally from Carolina Pick traded to N.Y. Giants; originally from Indianapolis		
New England Receives:	Draft Choice: Draft Choice:	Round 3, 2017 Round 4, 2017	#83 #124	DE Derek Rivers (LB Jalen Reeves-Maybin	) Pick traded to Detroit		
2. April 29, 2017 (Draft D	ay Trade)						
Tennessee Receives:	Draft Choice:	Round 5, 2017	#155	LB Jayon Brown			
Philadelphia Receives:	Draft Choice: Draft Choice:	Round 5, 2017 Round 6, 2017	#164 #214	(G Isaac Asiata) DT Elijah Qualls	Pick traded to Miami Pick originally from Atlanta		
3. April 29, 2017 (Draft D	ay Trade)						
Tennessee Receives:	Draft Choice: Draft Choice:	Round 6, 2017 Round 7, 2017	#207 #241	(DB Brandon Wilson) RB Khalfani Muhammad	Pick traded to Cincinnati		
N.Y. Giants Receive:	Draft Choice:	Round 6, 2017	#200	T Adam Bisnowaty	Pick originally from Indianapolis through New England		

2021 RECAP

DRAFT

## **TRADES BY JON ROBINSON**

4. April 29, 2017 (Draft l	Dav Trade)				
Tennessee Receives:	Draft Choice: Draft Choice:	Round 6, 2017 Round 7, 2017	#217 #227	OL Corey Levin OLB Josh Carraway	Compensatory pick
Cincinnati Receives:	Draft Choice:	Round 6, 2017	#207	DB Brandon Wilson	Pick originally from N.Y. Giants
5. Sept. 1, 2017					
Tennessee Receives:	Player:	DE David King			
Kansas City Receives:	Draft Choice:	Round 7, 2018	#243	(DB Keion Crossen)	Conditional draft choice; traded to New Englar
			<u>2016</u>	TRADES	
Trade Date/Teams	Compensation		Overall	Player Selected	Note
1. March 9, 2016	-				
Tennessee Receives:	Player:	RB DeMarco Mu	,		
	Draft Choice:	Round 4, 2016	#113	(LB Nick Kwiatkoski)	Pick traded from Tennessee to Los Angeles to Chicago
Philadelphia Receives:	Draft Choice:	Round 4, 2016	#100	(QB Connor Cook)	Pick traded from Philadelphia to Cleveland to Oakland
2. April 14, 2016					
Tennessee Receives:	Draft Choice:	Round 1, 2016	#15	(WR Corey Coleman)	Pick traded from Tennessee to Cleveland
	Draft Choice:	Round 2, 2016	#43	DL Austin Johnson	Pick originally from Philadelphia
	Draft Choice:	Round 2, 2016	#45	RB Derrick Henry	
	Draft Choice:	Round 3, 2016	#76	(T Shon Coleman)	Pick traded from Tennessee to Cleveland
	Draft Choice:	Round 1, 2017	#5	WR Corey Davis	
	Draft Choice:	Round 3, 2017	#100	TE Jonnu Smith	Compensatory pick
Los Angeles Receives:	Draft Choice:	Round 1, 2016	#1	QB Jared Goff	
	Draft Choice:	Round 4, 2016	#113	(LB Nick Kwiatkoski)	Pick originally from Philadelphia; traded from L Angeles to Chicago
	Draft Choice:	Round 6, 2016	#177	TE Temarrick Hemingway	
3. April 28, 2016 (Draft I	Day Trade)				
Tennessee Receives:	Draft Choice:	Round 1, 2016	#8	T Jack Conklin	Pick originally from Miami through Philadelphia
	Draft Choice:	Round 6, 2016	#176	(RB Andy Janovich)	Pick traded from Tennessee to Denver
Cleveland Receives:	Draft Choice:	Round 1, 2016	#15	WR Corey Coleman	Pick originally from Los Angeles
	Draft Choice:	Round 3, 2016	#76	T Shon Coleman	Pick originally from Los Angeles
	Draft Choice:	Round 2, 2017	#52	QB DeShone Kizer	
4. April 30, 2016 (Draft l	Dav Trade)				
Tennessee Receives:	Draft Choice:	Round 5, 2016	#157	CB LeShaun Sims	Pick originally from N.Y. Jets
	Draft Choice:	Round 7, 2016	#253	CB Kalan Reed	
Denver Receives:	Draft Choice:	Round 6, 2016	#176	RB Andy Janovich	Pick originally from Cleveland
	Draft Choice:	Round 6, 2017	#203	RB De'Angelo Henderson	
5. Aug. 16, 2016					
Tennessee Receives:	Player:	G/T Dennis Kelly			
Philadelphia Receives:	Player:	WR Dorial Greer	n-Beckhan	n	



ROSTERS

DRAFT

# STATISTICS

ROSTERS

## HEAD COACH MIKE VRABEL

#### Click For Complete Online Bio

Mike Vrabel Named AP 2021 NFL Coach of the Year

Video: Watch "The Mike Vrabel Show"

Video: Watch Mike Vrabel's latest press conference

Video: Introducing Mike Vrabel's Second and Seven Foundation

#### Video: Igniting the Fire - Who is Mike Vrabel?

**Mike Vrabel** was named head coach of the Titans on Jan. 20, 2018, becoming the 19th head coach in franchise history.

In his first four seasons as head coach, Vrabel led the Titans to a 43-27 overall record, including three postseason appearances. He joined **Jack Pardee** and **Jerry Glanville** as the only head coaches in team annals to preside over at least three playoff squads in their initial four seasons as head coach, and he tied Pardee (43-26) for the most total wins by a head coach in his first four seasons with the organization. The Titans won back-to-back AFC South titles in 2020 and 2021, marking the first time the organization accomplished the feat since the Oilers won the first three AFL Eastern division titles from 1960 to 1962.

Vrabel was named the Associated Press NFL Coach of the Year in 2021 after directing the Titans to a 12-5 record during the regular season. The Titans won the AFC South, and they claimed the top seed in the AFC playoff field for the first time since 2008. They did so despite needing to use 91 total players during the season—the most in NFL history in a non-strike year. After the final preseason roster cuts through the end of the season, the team placed 26 different players on injured reserve and 21 different players on the reserve/COVID-19 list, plus additional practice squad players that received those designations.

The 2021 Titans ranked second in rushing defense (84.6 yards allowed per game), 12th in total defense (329.8), sixth on third down (36.7 percent), sixth in scoring defense (20.8 points per game) and ninth in sacks (43). Offensively, the Titans finished fifth in rushing (141.4 yards per game) despite missing **Derrick Henry** for nine games due to injury. The offense also ranked eighth on third down (43.6 percent), fifth in the red zone (63.9 percent) and first in goal-to-go efficiency (87.5 percent).

Situationally, Vrabel's teams fared well among the NFL leaders in his first four seasons as head coach. From 2018 to 2021, their .909 winning percentage (40-4) in regular season games in which they had a fourthquarter lead ranked second in the NFL behind the New Orleans Saints

## **MIKE VRABEL AT A GLANCE**

• Years as Titans head coach: 4

- Years as NFL head coach: 4
- Regular season record: 41-24
- Postseason record: 2-3
- Overall record: 43-27
- Regular season home record: 22-11
- Regular season road record: 19-13

Mike Vrabel's Career Coaching Ledger:

Years	Team	Position
2018-21	Tennessee Titans	Head Coach
2017	Houston Texans	Defensive Coordinator
2014-16	Houston Texans	Linebackers Coach
2012-13	Ohio State University	Defensive Line Coach
2011	Ohio State University	Linebackers Coach

Mike Vrabel's Career Playing Ledger:

Years	Team	Position	
2009-10	Kansas City Chiefs	Linebacker	
2001-08	New England Patriots	Linebacker	1
1997-00	Pittsburgh Steelers	Linebacker	

(.939). In the same time period, the Titans had a .714 winning percentage in three-point games (15-6), which led the league. Vrabel's team was 5-1 in overtime games from 2018 through 2021, tying the Saints (5-1) for the most overtime wins.
 From 2018 to 2021, the Titans had the NFL's second-best rushing offense, averaging 143.7 rushing yards per game. Only the Baltimore

offense, averaging 143.7 rushing yards per game. Only the Baltimore Ravens were better (173.6). On the other side of the ball, the Titans ranked seventh in rushing defense, allowing 106.2 rushing yards per contest. Also from 2018 to 2021, the Titans tied for eighth in scoring defense (22.0 opponent points per game) and tied for the eighth-best turnover margin (+13). The Titans were called for 370 penalties from 2018 through 2021, which was the sixth-fewest total in the NFL.

#### Titans Take the AFC South in Year 3 Under Vrabel

The Titans won the 2020 AFC South title with an 11-5 record in the regular season, claiming their best record and first division title since going 13-3 in 2008. They finished with a 5-1 record within the division and a 6-2 mark in road games, all while navigating the challenges of the COVID-19 pandemic.

The Titans led the NFL in 2020 with a plus-11 turnover differential. Their 23 takeaways ranked seventh in the NFL, while their 12 turnovers were the second-fewest in the league in 2020 and tied for the ninth-lowest number since the NFL went to a 16-game schedule in 1978.

In 2020, the Titans tied for second place in total offense (396.4 yards per game) and ranked fourth in scoring offense (30.7 points per game). They became the first team in NFL history to generate at least 2,500 rushing yards (2,690) and 3,500 net passing yards (3,653) while surrendering 25 or fewer sacks (25). Their 6,343 total yards and 381 first downs established franchise records, while their 491 points amounted to the organization's second-best total.

The 2020 Titans joined the 1997 Detroit Lions as the only teams in NFL history to feature a 2,000-yard rusher, a 3,000-yard passer and a 1,000-yard receiver. Henry led the NFL in rushing for the second consecutive season, and his 2,027 rushing yards gave him the fifth-best total in league history. Meanwhile, **Ryan Tannehill** passed for 3,819 yards, and his 106.5 passer rating was the fifth-best number in the NFL. **A.J. Brown** was named to the Pro Bowl after recording his second consecutive 1,000-yard season (1,075) and tying for fifth place in the NFL with 11 touchdown catches.

#### Titans to AFC Championship Game in Vrabel's Second Season

In 2019, Vrabel became the first head coach in the organization's history to win multiple playoff games within his first two seasons. The Titans won a pair of road games—at New England in the wild card round and at Baltimore in the divisional round—to advance to the 2019 AFC championship game, falling at Kansas City to the eventual Super Bowl champion Chiefs.

The Titans began the 2019 campaign with two wins in their first six games but rallied to win seven of their final 10 games in the regular season. From the time the NFL went to its current playoff format in 1990 through 2019, 345 teams went 2-4 or worse in their first six games of a season. From that group, the Titans became only the third team to advance to a conference championship game, joining the 2002 Titans (2-4) and the 1996 Jacksonville Jaguars (2-4).

The 2019 Titans ranked in the NFL's top 10 in scoring margin (eighth, +71), turnover margin (sixth, +6), offensive yards per play (fourth, 6.12), rushing offense (third, 138.9 yards per game), red zone efficiency (first, 75.6 percent), total touchdowns (tied for third, 54) and third-down defense (eighth, 36.3 percent).





#### Page 26

## TITANS COACHING STAFF

Mike Vrabel	Head Coach	and the second
		ALL A
Craig Aukerman		17.4
	Strength & Conditioning Assis	stant
Scott Booker		No. 1
Shane Bowen		1.2.4
Keith Carter		
Ryan Crow	Outside Linebackers	
Tony Dews	Running Backs	-
Todd Downing	Offensive Coordinator	
Erik Frazier	Offensive Skill Assistant	
Jason Houghtaling	Offensive Line Assistant	
Tim Kelly	Passing Game Coordinator	
Bobby King	Inside Linebackers	1.10
Zak Kuhr	Inside Linebackers Assistant	
Anthony Midget	Secondary	
Rob Moore	Wide Receivers	
Pat O'Hara	Quarterbacks	
Frank Piraino	Strength and Conditioning	
	Senior Defensive Assistant	
Luke Steckel		
	Assistant Offensive Line	
Terrell Williams		
James Wilhoit		-
Kylan Butler		
Clinton McMillan		1 10
	Coordinator of Football Devel	onme

In his first season as head coach, Vrabel directed the Titans to a 9-7 record. His nine wins tied for the fourth-highest total in franchise history by a first-year head coach.

With only 82 penalties enforced against the Titans in 2018, Vrabel's team led the NFL and set a franchise record (16-game season) for fewest penalties in a season. The 2018 Titans also placed third in points allowed (18.9 per game), eighth in total defense (333.4 yards per game), sixth in passing defense (216.9), second in red zone defense (44.7 percent touchdown rate) and seventh in rushing offense (126.4) in the league rankings.

#### Background as a Player and Coach

Vrabel arrived in Tennessee with 18 years of NFL experience, including four seasons as a coach and 14 seasons as a player. His distinguished playing career included three Super Bowl wins (2001, 2003 and 2004), one Pro Bowl selection (2007) and an All-Pro honor (2007). Vrabel played in 206 NFL games and totaled 57 sacks, 496 tackles, 11 interceptions, 20 forced fumbles, nine fumble recoveries and 10 touchdown receptions. Additionally, his teams advanced to the playoffs eight times (20 postseason games), with Vrabel recording eight postseason sacks and two postseason touchdown receptions.

Vrabel joined the Titans after four seasons with the Houston Texans, spending the first three seasons (2014-16) coaching linebackers and one year (2017) as the team's defensive coordinator. During his time in Houston, the Texans built one of the best defenses in the NFL and experienced tremendous success as a team – earning two division titles (2015, 2016).

Between 2014-16, the Texans defense ranked third in the NFL in yards allowed per game (319.9) and net passing yards (218.4). Houston also ranked first in third-down defense (33.6), fourth in opponent completion percentage (59.5) and sixth in points allowed per game (19.8). The 2016 defense ranked number one in the NFL, for the first time in franchise history, in yards allowed (301.3).

In 2017, his first year as a defensive coordinator, the Texans finished the campaign with 19 players on injured reserve. Despite the injuries, Vrabel led the defense to the fifth-best third-down percentage in the NFL and a franchise-record 3.97 yards per carry by opponents. Houston also had 18 different players record at least half a sack last year and 26 players tally at least one tackle for loss.

Vrabel spent his career playing and coaching with accomplished leaders, including **Bill Belichick**, **Bill Cowher**, **Romeo Crennel**, **Urban Meyer**, **Bill O'Brien** and **Todd Haley**.

As the Texans linebackers coach from 2014-16, Vrabel developed several players into top-notch performers, including **Jadeveon Clowney** (Pro Bowl, 2016), **Whitney Mercilus**, **Benardrick McKinney** (second-team All-Pro, 2016) and **Brian Cushing**. The 2015 Texans defense had the top third-down defense in the NFL (28.5 percent), which was the lowest percentage in franchise history and the lowest by any NFL team since the 2003 Titans (27.7 percent). The 2015 defense also set a franchise mark for sacks in a season with 45 - 22.5 coming from Vrabel's linebacking corps.

Prior to joining the NFL coaching ranks, Vrabel transitioned immediately from an NFL player to college coach. He started as the linebacker coach at Ohio State in 2011 and coached the defensive line from 2012–2013. The 2012 Buckeyes finished the season undefeated at 12-0. He also was named Big Ten Recruiter of the Year by ESPN.com in 2012.

Vrabel was selected by the Pittsburgh Steelers in the third round (91st overall) of the 1997 NFL Draft, after his playing career at Ohio State, where he earned All-America honors and Big Ten Conference Defensive Lineman of the Year in both 1995 and 1996.

A native of Akron, Ohio, Vrabel attended Walsh Jesuit High School. He and his wife, Jennifer, have two sons: Tyler and Carter.

## MOST WINS IN FIRST FOUR SEASONS

When the Titans defeated the Houston Texans on Jan. 9, 2022, **Mike Vrabel** won his 43rd game, including postseason, since taking over as Titans head coach in 2018. In doing so, he tied **Jack Pardee** for the most total wins by a head coach in his first four seasons with the organization. In Pardee's first four seasons as head coach from 1990 through 1993, the Oilers were 43-26, including playoffs.

Vrabel, Pardee and **Jerry Glanville** (1986–1989) are the only head coaches in team annals to preside over at least three playoff squads in their initial four seasons. All three of Pardee's first four teams made the postseason, while Glanville's Oilers advanced to the postseason in his second, third and fourth years.

Of all Titans/Oilers head coaches with at least four seasons with the franchise, Vrabel's career winning percentage ranks the highest.

# Most total wins in Titans/Oilers history in a head coach's first four seasons, including playoffs\*:

		F	Playoff Berths				
Coa	ch	Seasons	Season 1-4	W	L	Т	Pct
1.	Jack Pardee	1990-1993	4	43	26	0	.623
	Mike Vrabel	2018-2021	3	43	27	0	.614
3.	O.A. "Bum" Phillips	1975-1978	1	35	26	0	.574
	Jerry Glanville	1986-1989*	3	35	33	0	.515
5.	Jeff Fisher	1995-1998*	0	31	33	0	.484
6.	Wally Lemm	1966-1969*	2	25	30	3	.457
7.	Mike Munchak	2011-2013	0	22	26	0	.458
8.	Mike Mularkey	2016-2017*	1	19	15	0	.559
9.	Frank "Pop" Ivy	1962-1963	1	17	12	0	.586
10.	Lou Rymkus	1960-1961	1	12	7	1	.625

\* Does not include interim seasons

Note: Munchak, Mularkey, Ivy and Rymkus coached fewer than four seasons

When Vrabel was hired in 2018, he joined six other head coaches who joined (or rejoined) their respective clubs in the same offseason: Jon Gruden (Oakland/Las Vegas Raiders), Matt Nagy (Chicago Bears), Matt Patricia (Detroit Lions), Frank Reich (Indianapolis Colts), Pat Shurmur (New York Giants) and Steve Wilks (Arizona Cardinals). Of those seven coaches, Vrabel had the most wins from 2018 to 2021.

Vrabel, Reich and Nagy each led their respective teams to the playoffs twice in their first three seasons, while Vrabel was the only one from the group to go to the playoffs a third time in that span.

Most total wins from 2018 to 2021 by head coaches hired during the 2018 offseason (through 2021):

							Playoff
Coach		Team	Wins	Losses	Ties	Pct. A	ppearances
1.	Mike Vrabel	Tennessee	43	27	0	.614	3
2.	Frank Reich	Indianapolis	38	30	0	.559	2
3.	Matt Nagy	Chicago	34	33	0	.507	2
4.	Jon Gruden	Las Vegas	22	31	0	.415	0
5.	Matt Patricia	Detroit	13	29	1	.314	0
6.	Pat Shurmur	N.Y. Giants	9	23	0	.281	0
7.	Steve Wilks	Arizona	3	13	0	.188	0

## TITANS TO PLAYOFFS IN YEAR 2 UNDER VRABEL

In 2019, Titans head coach **Mike Vrabel** became the franchise's sixth head coach in franchise annals to have the team in the playoffs within his first two full seasons.

Vrabel was the fourth head coach in Titans/Oilers history to win at least one playoff game in his first two full seasons, joining **Mike Mularkey** (2017 playoff victory), **Jack Pardee** (1991) and **Lou Rymkus** (1960 and 1961). He became the first head coach in the team's history to win multiple playoff games within his first two seasons.

Titans/Oilers head coaches in the playoffs within their first two full seasons:

Head Coach	1st Full Season as Head Coach	Postseason Berths in 1st 2 Seasons	Playoff Wins in 1st 2 Seasons
Mike Vrabel	2018	2019 (Year 2)	2
Mike Mularkey	2016*	2017 (Year 2)	1
Jack Pardee	1990	1990, 1991 (Years 1 & 2)	1
Wally Lemm	1966*	1967 (Year 2)	0
Frank "Pop" Ivy	/ 1962	1962 (Year 1)	0
Lou Rymkus	1960	1960 (Year 1)	1

\* Mularkey served as interim head coach for the final nine games of the 2015 season. Lemm was the head coach for the 1961 AFL Champion Oilers after taking over as head coach for the final nine games of the season. He left the team following the season and returned in 1966.

TITANS/OI	LERS HEA	D CO	ACHH	IISTO	RY
СОАСН	YEARS	WON	LOST	TIED	PCT.
Lou Rymkus	1960-61	12	7	1	.625
Wally Lemm	1961, 1966-70	38	40	4	.487
Frank "Pop" Ivy	1962-63	17	12	0	.586
Sammy Baugh	1964	4	10	0	.285
Hugh "Bones" Taylor	1965	4	10	0	.285
Ed Hughes	1971	4	9	1	.321
Bill Peterson	1972-73	1	18	0	.052
Sid Gillman	1973-74	8	15	0	.347
O.A. "Bum" Phillips	1975-80	59	38	0	.608
Ed Biles	1981-83	8	23	0	.258
Chuck Studley	1983	2	8	0	.200
Hugh Campbell	1984-85	8	22	0	.266
Jerry Glanville	1985-89	35	35	0	.500
Jack Pardee	1990-94	44	35	0	.556
Jeff Fisher	1994-2010	147	126	0	.538
Mike Munchak	2011-13	22	26	0	.458
Ken Whisenhunt	2014-15	3	20	0	.130
Mike Mularkey	2015-17	21	22	0	.488
Mike Vrabel	2018-21	43	27	0	.614

Records include postseason



## TITANS ASSISTANT COACHES

SHANE BOWEN

#### DEFENSIVE COORDINATOR Click For Complete Online Bio

- Bowen was promoted to defensive coordinator in 2021 after spending his first three seasons with the Titans as outside linebackers coach.
- In 2021, the Titans ranked second in rushing defense (84.6), 12th in total defense (329.8 per game), sixth on third down (36.7 percent) and sixth in scoring defense (20.8 points per game).

They tied for ninth in sacks (43), while outside linebacker Harold Landry III (12 sacks) and defensive linemen Denico Autry (nine sacks) and Jeffery Simmons (8.5) made the Titans the only NFL team in 2021 to have three players with at least eight sacks. Landry, Simmons and safety Kevin Byard were all named to the Pro Bowl, with Byard adding first-team All-Pro honors.

- In 2020, he added defensive play-caller to his responsibilities as outside linebackers coach. The Titans defense ranked seventh in the NFL with 23 takeaways, which tied for the most by a Titans defense since 2013 (25). The Titans also tallied 15 interceptions, which ranked seventh in the NFL and the most by the Titans since 2012 (19).
- Bowen joined the Titans in 2018 after spending two seasons (2016-17) as a defensive assistant for the Houston Texans. He arrived with nine years of coaching experience.
- In 2016, Bowen was part of a Texans staff that produced the NFL's number one defense (yards allowed) for the first time in franchise history. In 2017, the defense ranked fifth in third-down defense and set a franchise record for yards per carry by opponents (3.97).
- He also served at Kennesaw State as linebackers coach (2013-15), at Ohio State as a defensive graduate assistant (2012). He began his coaching career as an assistant at Georgia Tech (2009-11).
- A native of Pickerington, Ohio, Bowen was a three-year letter winner at Georgia Tech as an outside linebacker.

## TODD DOWNING OFFENSIVE COORDINATOR

Click For Complete Online Bio

Downing was promoted to offensive coordinator in 2021 after initially joining the Titans in 2019 as tight ends coach. He came to the team with 18 years of previous NFL coaching experience.



In 2021, the Titans offense ranked fifth in rushing (141.4 yards per game) despite missing Derrick Henry for nine games due to injury. The offense also ranked eighth on third down (42.6 percent)

also ranked eighth on third down (43.6 percent), fifth in the red zone (63.9 percent) and first in goal-to-go efficiency (87.5 percent). Injuries led to the Titans tying for the league high with 39 total players used on offense. They had 25 offensive players with at least one scrimmage touch, which tied for the league's third-highest total.

- From 2019 to 2020, the Titans tight ends' 21 touchdowns tied for the third-highest total in the NFL among tight end groups. Over those two seasons the Titans tight ends also produced the league's seventh-best receiving yardage total (1,915) and tied for the eighth-best reception total (170).
- Among their peers in 2020, the Titans tight end corps ranked second in total touchdowns (14), third in touchdown receptions (12), sixth in receptions (94) and ninth in receiving yards (967). Jonnu Smith tied the franchise single-season record for tight ends with eight touchdown catches, which also tied for third place in the NFL in 2020.
- In his first season with the Titans (2019), Downing helped Smith set then-career highs in receptions (35) and yards (439), while Anthony Firkser (15 games) and MyCole Pruitt (10 starts) emerged as steady contributors.
- He spent 2018 as the tight ends coach for the Minnesota Vikings, helping Pro Bowl tight end Kyle Rudolph post the second-highest reception (64) and yardage totals (634) of his career.
- Downing spent three seasons (2015-17) with the Oakland Raiders, first as quarterbacks coach and then one season as offensive coordinator. In each of his three seasons with the Raiders, quarterback Derek Carr earned a Pro Bowl invitation.
- Downing coached the quarterbacks for one season (2014) in Buffalo and spent five seasons (2009-13) with the Detroit Lions. He originally joined the Lions as an offensive quality control coach and worked his way up to quarterbacks coach for the final three seasons.



**2021 RECAP** 

DRAFT

TEAM NOTES

## **TITANS ASSISTANT COACHES**

- Downing began his NFL coaching career with the Minnesota Vikings  $\geq$ (2001-05) and then the St. Louis Rams (2006-08).
- The Minneapolis, Minn., native attended the University of Minnesota.

## **CRAIG AUKERMAN** SPECIAL TEAMS

2021 RECAP

#### Click For Complete Online Bio

- Aukerman was promoted to special teams coach in 2018. He joined the Titans in January 2017 as the assistant special teams coach.
- > In 2021, kicker Randy Bullock finished ninth in franchise history with 120 points in a single season, while Brett Kern had the league's thirdbest ratio of punts inside the 20 to touchbacks

(18:1). Chester Rogers ranked fifth in the NFL with a 9.8-yard punt return average, the best by a Titans player since 2012 (13.2 by Darius Reynaud). The kickoff coverage unit ranked eighth in the league (20.3yard average).

- > In 2020, Titans punter Brett Kern's 59.5 percent (22 of 37) of punts placed inside the 20 was the best of any player with at least 30 punts in a season since 1991.
- ▶ In 2019, the Titans finished fourth in the NFL in net punting and tied for the NFL lead with four total blocked kicks. Brett Kern was named to his third consecutive Pro Bowl.
- The 2018 Titans set the NFL kickoff return average record (32.0).
- Prior to his arrival in Tennessee, he gained 17 years of coaching experience, including 10 seasons on the college level and seven years in the NFL.
- He spent four seasons (2013-16) with the San Diego Chargers working with their special teams, first as an assistant special teams coach (2013-15) and then as the special teams coordinator (2016).
- > He also spent time in the NFL on the coaching staffs with the Jacksonville Jaguars (2011-12) and Denver Broncos (2010).
- In the college ranks, he coached at Findlay (2000), Miami (Ohio) (2001-02, 2005-08), Western Kentucky (2003-04), and Kent State (2009).
- Aukerman was a two-time NAIA All-American at the University of Findlay (Ohio), where he played defensive back and wide receiver from 1995-98.

#### **BRIAN BELL**

#### **STRENGTH & CONDITIONING ASSISTANT** Click For Complete Online Bio

- Bell joined the Titans in 2018 after spending three seasons with the Houston Texans as assistant strength and conditioning coach. He was a member of back-to-back AFC South Division Championships in his first two campaigns in Houston.
- > Bell was an assistant strength and conditioning coach at Penn State from 2012-13 and the head football strength and conditioning coach at his high school alma mater, DeMatha Catholic, in Hyattsville, Md., from 2011-12.
- > Bell was a tight end and fullback at Kent State from 2002-06. In 2007, Bell signed with the Washington Redskins as an undrafted free agent and served on the team's practice squad.

## SCOTT BOOKER SAFETIES

## Click For Complete Online Bio

- Booker joined the Titans in 2018 after spending 15 seasons in the college coaching ranks. After two seasons as a defensive assistant, he was promoted to safeties coach in 2020.
- In 2021, Booker helped Kevin Byard earn firstteam All-Pro and Pro Bowl honors. Byard became the franchise's first player to lead the team in

tackles (88) and interceptions (five) in the same season since the team began tracking individual tackle statistics in 1974. Byard's 13 passes defensed led all NFL safeties. Meanwhile, Amani Hooker was a full-time starter for the first time in his career and totaled a career-best 62 tackles.

- > In 2020, the Titans defense ranked seventh in the NFL with 15 interceptions, which was most by the Titans since 2012. Safety Kevin Byard led the defense and set a career high with 111 tackles.
- > He spent the 2017 season as the safeties coach/special teams coordinator at Nebraska.

- > Previously, Booker spent seven years (2010-16) at Notre Dame, as a tight ends/special teams coordinator (2012-16) and offensive intern (2010-11). He coached the secondary at Western Kentucky for one season (2009).
- Booker began his coaching career at his alma mater Kent State as a graduate assistant (2003-04) and secondary coach (2005-08).
- > The Pittsburgh, Pa., native played collegiately at Kent State.

#### **KYLAN BUTLER OFFENSIVE ASSISTANT** Click For Complete Online Bio

- > Butler joined the Titans for 2021 as part of the The NFL Bill Walsh Diversity Coaching Fellowship after seven years coaching at the collegiate level.
- ۶ Before arriving in Tennessee, he spent two seasons coaching wide receivers at Morehead State University. He also served as co-special teams coordinator in 2019 and was promoted



to associate head coach for 2020-21. After the fall 2020 season was postponed due to the COVID-19 pandemic, Butler helped coach the team in its games during the spring of 2021.

- He spent two years at Glenville (W.Va.) State College, first as running backs coach in 2017 and then as offensive coordinator/wide receivers coach in 2018
- > Butler began his coaching career in 2014 at his alma mater, the University of Arizona, and spent three total seasons as an offensive graduate assistant.
- A native of Antioch, Calif., he appeared in 35 career games as a running back and on special teams for the Arizona Wildcats.

#### **KEITH CARTER OFFENSIVE LINE**


#### Click For Complete Online Bio

- > Carter joined the Titans in 2018 with 13 years of prior coaching experience, including five seasons in the NFL.
- > In 2021, injuries forced the Titans use seven different starting offensive line combinations, including five different starters at left tackle. However, the offense managed to finish fifth in



- rushing, averaging 141.4 rushing yards per game. Left guard Rodger Saffold III was named to his first career Pro Bowl.
- > In 2020, while using three different starting left tackles, the Titans had the NFL's second-ranked rushing offense (168.1 yards per game), and the unit's 25 sacks allowed was the sixth-best finish in the league. Derrick Henry (2,027 rushing yards) led the NFL in rushing for the second consecutive season and recorded the fifth-highest single-season rushing total in NFL history.
- > In 2019, the Titans finished third in the NFL in rushing offense with Henry leading the league in rushing yards (1,540). Rookie Nate Davis started 15 consecutive games (including playoffs) at right guard.
- ۶ Prior to arriving in Tennessee, he spent three seasons with the Atlanta Falcons as running backs coach (2017) and assistant offensive line coach (2015-16). The 2016 Falcons offensive line protected NFL MVP Matt Ryan and paved the way for the NFL's fifth-best rushing attack while also winning the NFC Championship.
- He tallied two seasons as the offensive quality control coach for the  $\geq$ Seattle Seahawks (2012-13).
- > In the college ranks, Carter has experience as the offensive line/run game coach at San Jose State (2014), tight ends (2009) and offensive line coach (2010-11) at the University of San Diego, offensive line coach at University of the Redlands (2007-08), tight ends coach at Wagner College (2006) and as an undergraduate assistant at UCLA (2005).
- The Downington, Pa., native was a tight end, H-back and fullback at UCLA.

PLAYER NOTES





**2021 RECAP** 

DRAFT

# TITANS ASSISTANT COACHES

## **RYAN CROW OUTSIDE LINEBACKERS**

Click For Complete Online Bio

- Crow was promoted to outside linebackers coach in 2021 after initially joining the Titans in 2018. He arrived with seven previous seasons of coaching experience in the college ranks.
- > In 2021, Titans outside linebackers accounted for 19 total sacks, including 12 sacks by Harold Landry III, who led the team, set a career high and
- ranked 10th in the NFL. Landry was named to his first career Pro Bowl. After serving as a defensive assistant for his first two seasons with the Titans, his title was changed to assistant special teams coach in 2020.
- > Crow served as a graduate assistant at Ohio State (2017) and worked primarily with linebackers.
- Crow spent three seasons at Baldwin Wallace University as offensive ≻ coordinator/offensive line coach (2015-16) and offensive line coach (2014). He also spent three seasons at Purdue as a graduate assistant working with the offensive line (2012-13) and one season as assistant strength coach (2011).
- > A native of Findlay, Ohio, Crow played linebacker at Bowling Green and earned a scholarship after initially walking on.

## TONY DEWS

## **RUNNING BACKS**

- Click For Complete Online Bio
- > Dews joined the Titans in 2018 with 20 previous years of coaching in the college ranks.
- In 2021, the Titans were fifth in rushing offense, averaging 141.4 rushing yards per game. Derrick Henry ranked ninth in the NFL with 937 rushing yards despite missing nine games. With Henry out, D'Onta Foreman (566 rushing yards) and



Dontrell Hilliard (350) each set career highs in rushing yards.

- In 2020, the Titans had the NFL's second-ranked rushing offense (168.1) yards per game). Derrick Henry led the NFL in rushing for the second consecutive season and produced the eighth 2,000-yard rushing season in league history. Henry's 2,027 rushing yards ranked fifth in NFL history.
- ➢ In 2019, the Titans finished third in the NFL in rushing offense with Henry leading the league with 1,540 rushing yards.
- In 2018, the Titans finished with the NFL's seventh-ranked rushing offense, as Henry ranked second in the AFC with 1,059 rushing yards.
- Prior to his arrival in Tennessee, Dews coached running backs at West Virginia in 2017.
- > Dews had stints coaching wide receivers at Arizona (2012-16), tight ends at Pittsburgh (2011), wide receivers at Michigan (2008-10), wide receivers at West Virginia (2007), linebackers at UNLV (2006), special teams (2005) and tackles/tight ends (2004) at Central Michigan, defensive line at Holy Cross (2002), offensive line at California (Pa.) and defensive line at Millersville (1998). He was a graduate assistant at West Virginia from 1999-2001.
- A native of Clifton, Va., Dews played tight end at Liberty University, where > he was the team's leading receiver in both of his final two seasons.

## **ERIK FRAZIER OFFENSIVE SKILL ASSISTANT**

## Click For Complete Online Bio

- > Frazier joined the Titans in 2021 after two seasons as wide receivers coach/pass game coordinator at Montana State.
- > In 2021, Frazier contributed to an offense that ranked fifth in rushing (141.4 yards per game) eighth on third down (43.6 percent), fifth in the red zone (63.9 percent) and first in goal-to-go efficiency (87.5 percent).
- ۶ Served as the Bill Walsh Minority Intern with the New York Giants (2019), Minnesota Vikings (2018) and Kansas City Chiefs (2017).
- > Also had previous stints coaching at Delaware Valley (wide receivers, 2014; wide receivers/quarterbacks, 2015), Dayton (wide receivers, 2016), Northwestern (graduate assistant, 2017) and Western Illinois (wide receivers, 2018).
- A native of Philadelphia, Pa., he earned Division II All-America honors in 2011 as a wide receiver at Kutztown University.

## JASON HOUGHTALING **OFFENSIVE LINE ASSISTANT**

## Click For Complete Online Bio

- Houghtaling (pronounced (HO-tail-ing) joined the Titans in 2021. He spent 2020 as offensive line coach with Colgate.
- > In 2021, injuries forced the Titans to use seven different starting offensive line combinations, including five different starters at left tackle. However, the offense managed to finish fifth in



rushing, averaging 141.4 rushing yards per game. Left guard Rodger Saffold III was named to his first career Pro Bowl.

- > Houghtaling spent 12 total seasons over three stints at Wagner College (2006-09, 2011-12, 2014-19), including serving as head coach for the Seahawks from 2015 to 2019.
- He also served as head coach at Hudson Valley Community College in 2010 and as the offensive coordinator at Cornell in 2013.
- > A native of Windsor, N.Y., he attended Lafayette College and played defensive line before injuries ended his career. He graduated from the University of Binghamton.

control/assistant offensive line coach in 2016. He was promoted to tight

ends coach in 2017 and then elevated to offensive coordinator in 2019.

In 2021, he guided quarterback Davis Mills to the second-best passer

> In 2020, he directed an offense that ranked fourth in passing yards and

13th overall. Quarterback Deshaun Watson led the NFL with a career-

best 4,823 passing yards, while also setting career marks in passing

touchdowns (33), passer rating (112.7) and lowest interception total

In 2019, his first season as offensive coordinator, Kelly's offense featured

a 3,500-yard passer (Watson), a 1,000-yard receiver (DeAndre Hopkins)

## TIM KELLY

(seven)

 $\geq$ 

## PASSING GAME COORDINATOR

- Click For Complete Online Bio
- Kelly joined the Titans in 2022 after three seasons as the offensive coordinator for the Houston Texans Kelly arrived in Tennessee with eight years of NFL

experience, all with the Texans. He initially joined

the Texans as an offensive quality control coach

in 2014 and then was named offensive quality

rating (88.8) among all rookie guarterbacks.



FEAM NOTES

- and a 1,000-yard rusher (Carlos Hyde). Kelly also has six years of college coaching experience with stops at Penn State (2012-13), Ball State (2011), Minnesota State-Moorhead (2010) and Illinois Wesleyan (2008-09).
- > As a college player, Kelly played 48 games at defensive tackle and served as a team captain for Eastern Illinois.

## **BOBBY KING INSIDE LINEBACKERS**

## Click For Complete Online Bio

- King joined the Titans in 2022 after spending the previous five seasons with the Houston Texans.
- King arrived in Tennessee with 12 years of NFL coaching experience, including eight total seasons with the Houston Texans (2017-21, 2011-13). He coached the defensive line in 2021 after leading the inside linebackers from 2017 to 2020
- > In 2020, linebacker Zach Cunningham led the NFL with a career-high 163 tackles on the season.
- > In 2018, linebacker Benardrick McKinney earned Pro Bowl honors after posting 105 stops, seven passes defensed, five tackles for loss, 1.5 sacks, a forced fumble and an interception. The Texans 2018 defense led the league in opponent average rushing yards per carry (3.44) and ranked third in rushing yards allowed (1,323).
- Before returning to the Texans in 2017, King spent three seasons (2014-16) with the San Diego Chargers as assistant linebackers coach. His first stint in Houston was as assistant linebackers coach (2012-13) and defensive assistant (2011). He entered the NFL as defensive quality control/assistant linebackers coach for Dallas in 2010.
- > King spent seven seasons in the college game with stops at West Texas





## **TITANS ASSISTANT COACHES**

A&M (2008-09, 2005), Baylor (2006-07) and his alma mater, Texas-El Paso (2002-03), where he previously was a two-year starter on the defensive line.

#### ZAK KUHR **INSIDE LINEBACKERS ASSISTANT**

#### Click For Complete Online Bio

2019.



- > In 2021, the rotation at inside linebacker included Rashaan Evans, Jayon Brown, David Long Jr. and Zach Cunningham. The quartet accounted for 212 total tackles and five interceptions, including
  - Long's career highs of 75 tackles and two interceptions.
- > He spent two seasons at Texas State. In addition to coaching running backs for the Bobcats from 2017-18, he was the co-offensive coordinator in 2017 and the offensive coordinator/assistant head coach in 2018.
- He coached running backs at Rutgers in 2016.
- Following the 2013 season as a graduate assistant at Old Dominion, he spent two years at James Madison, where he coached running backs in 2014 and added co-offensive coordinator to his title in 2015.
- He interned under Urban Meyer at Ohio State from 2011 to 2012 after a two-year stint as a special teams coordinator at Edward Waters College.
- > A native of Jacksonville, Fla., he attended the University of Florida.

## **CLINTON McMILLAN DEFENSIVE ASSISTANT**

#### Click For Complete Online Bio

- McMillan initially joined the Titans in 2021 as part of the NFL's Bill Walsh Coaching Fellowship.
- > In 2021, he primarily worked with the Titans outside linebackers. The group accounted for 19 total sacks, including 12 sacks by Harold Landry III, who led the team, set a career high and ranked 10th in the NFL. Landry was named to his first career Pro Bowl.
- McMillan was a senior analyst at Florida State from 2020 until joining the Titans in 2021.
- > McMillan was defensive line coach at the University of Tennessee at Martin from 2017-19 and also held the titles of defensive run game coordinator and co-special teams coordinator in his time with the Skyhawks. He coached four all-conference performers during his tenure and in 2019 helped UTM lead the conference with 25 sacks.
- > He began his coaching career at Sanford Seminole High School and Winter Park High School before serving as a graduate assistant at Weber State (2012-14) and then Marshall (2014-16).
- > McMillan played four years at defensive tackle for the University of Florida, appearing in 48 games and helping the Gators win the 2006 national championship.

#### ANTHONY MIDGET **SECONDARY**

#### Click For Complete Online Bio

#### > Midget was hired by the Titans in 2020 to coach the Titans secondary. He arrived in Tennessee with 14 years of coaching experience, including six seasons (2014-19) with the Houston Texans.



> In 2021, the Titans secondary incorporated new regular starters at cornerback (Kristian Fulton and Jackrabbit Jenkins), safety (Amani Hooker) and

nickelback (Elijah Molden). The defense tied for 10th place in the NFL with 16 interceptions and tied for fourth place in the NFL with 83 passes defensed. Safety Kevin Byard was a first-team All-Pro and Pro Bowl selection with a team-high five interceptions. Fulton tied for 11th place in the NFL with 14 passes defensed.

- > In 2020, Titans defense ranked seventh in the NFL with 15 interceptions. Cornerback Malcolm Butler's five combined interceptions in the regular season and postseason tied for fourth in the league. Safety Kevin Byard led the defense and set a career high with 111 tackles.
- From 2018-19, he was the Texans secondary coach. In 2018, the Texans finished ninth in the NFL with 15 interceptions and ranked fourth in points allowed (19.8 per game).

- > He joined the Texans in 2014 as the assistant secondary coach and spent four seasons in that role before being promoted.
- Before joining the NFL, he spent one season at Penn State coaching safeties (2013) and five seasons (2008-12) at Georgia State, including his final season there as defensive coordinator.
- > His college coaching career started at his alma mater as a graduate assistant at Virginia Tech (2007) after entering coaching at Lake Worth (Fla.) High School from 2003-06.
- A Florida native, Midget was a three-year starter at cornerback for Virginia Tech and was a fifth-round selection by the Atlanta Falcons in 2000.

## **ROB MOORE** WIDE RECEIVERS

## Click For Complete Online Bio

Moore joined the Titans in 2018 with 16 years of NFL experience as a player and coach.



> In 2021, wide receiver A.J. Brown posted a teambest 63 receptions, 869 receiving yards and five touchdown catches, becoming the first player in franchise annals to begin his career with three consecutive seasons with at least 50 receptions

and five touchdown receptions. Nick Westbrook-Ikhine set career highs with 38 receptions, 476 receiving yards and four touchdown catches, helping to make up for significant time lost in 2021 by the receiving corps with injuries. Brown, Julio Jones, Marcus Johnson, Cameron Batson and Racey McMath all had at least one stint on injured reserve.

- > In 2020, Brown was selected to the Pro Bowl in his second year after posting 70 receptions for 1,075 yards and 11 touchdowns. Corey Davis set career highs with 984 receiving yards and five touchdowns and tied his career high with 65 catches.
- In 2019, Brown led the 2019 NFL rookie class in receiving yards (1,051), ≻ tied for the rookie lead in touchdown receptions (eight), ranked fifth among rookies in receptions (52) and ranked second among all NFL players in receiving average (20.2).
- > In 2018, Davis, led the offense in his second season with 65 receptions, 891 receiving yards and four touchdowns, seeing dramatic increases from his rookie campaign.
- > Moore spent three seasons (2015-17) as the wide receivers coach for the Oakland Raiders and one year (2014) with the Buffalo Bills.
- During his three years in Oakland, he worked with Amari Cooper and Michael Crabtree, who totaled 435 receptions, 5,556 receiving yards and 43 touchdowns in that time.
- > During his one year in Buffalo, he worked with Sammy Watkins, who set franchise records for a rookie with 65 receptions for 982 yards.
- > Moore also spent time coaching at Syracuse (2010-13), Phoenix (Ariz.) Junior College (2009) and Montclair (N.J.) High School (2002-03).
- > A native of Hempstead, N.Y., Moore had a 12-year NFL career playing for the New York Jets (1990-94) and Arizona Cardinals (1995-2001).

## PAT O'HARA QUARTERBACKS

#### Click For Complete Online Bio

O'Hara joined the Titans in 2018 after spending three seasons (2015-17) with the Houston Texans as an offensive assistant who helped coach quarterbacks. He arrived in Tennessee with 19 previous seasons of coaching experience.



> In 2021, Ryan Tannehill placed third on the franchise's single-season passing charts in

attempts (531), completions (357) and completion percentage (67.2), and he ranked fourth with 3,734 passing yards. He became the only quarterback other than Moon (1989-1991) to record multiple seasons with at least 3,500 passing yards with the franchise.

- > In 2020. Tannehill ranked fifth in the NFL with a 106.5 passer rating, which was second in franchise history behind Tannehill's own 2019 record of 117.5. Tannehill produced top-five numbers on several other franchise single-season lists in 2020, including 40 total touchdowns (first), 3,819 passing yards (third), 33 touchdown passes (tied for second), 65.5 completion percentage (fourth) and 7.9 yards per attempt (tied for fifth).
- > In 2019, Tannehill led the NFL in passer rating (117.5-fourth in NFL history) and passing average (9.6). Tannehill set franchise records in both categories in addition to the team's completion percentage benchmark (70.3).

2021 RECAP

**2021 RECAP** 

DRAFT

TEAM NOTES

## **TITANS ASSISTANT COACHES**

- > In 2018, guarterback Marcus Mariota set a then-franchise record with a 68.9 completion percentage. He also finished with a career-best average of 7.64 vards per attempt and a career-low eight interceptions.
- O'Hara spent 10 years coaching in the Arena Football League, including stints as a head coach for the Los Angeles Avengers (2009), Tri-Cities Fever (AF2, 2009), Orlando Predators (2010-11) and New Orleans Voo-Doo (2012-14).
- > O'Hara was an offensive coordinator for the AFL's Tampa Bay Storm for three seasons (2005, 2007-08).
- A native of Santa Monica, Calif., O'Hara was a 10th round selection for the Tampa Bay Buccaneers in the 1991 NFL Draft.

## **FRANK PIRAINO STRENGTH & CONDITIONING**

#### Click For Complete Online Bio

- Piraino joined the Titans in 2019 after serving as ≻ head strength and conditioning coach for football at Boston College, where he spent six total seasons (2013-18).
- Piraino joined head coach Steve Addazio at Boston College after spending two seasons (2011-12) as his head strength and conditioning coach at Temple

and one year as the head strength and conditioning coach for football at Marshall (2010)

- > He served on the strength and conditioning staff at the University of Florida for five years (2005-09), during a stretch when Florida won a pair of national championships (2006 and 2008) under head coach Urban Mever.
- > He also spent time at Notre Dame (2004), Michigan State (2003-04) and Walsh Jesuit (Cuyahoga Falls, Ohio) High School (2000-03), as well as an internship with the Cleveland Indians (2000-01).
- > Piraino graduated from the University of Akron and later earned a master's degree from Michigan State.

## **JIM SCHWARTZ** SENIOR DEFENSIVE ASSISTANT

#### Click For Complete Online Bio

> Schwartz rejoined the Titans in 2021 as senior defensive assistant. He previously spent 10 seasons with the Titans from 1999 to 2008 and was the team's defensive coordinator from 2001 to 2008.



> In 2021, he helped the Titans finish second in rushing defense (84.6), 12th in total defense

(329.8 per game), sixth on third down (36.7 percent) and sixth in scoring defense (20.8 points per game).

- > He has 14 years of experience as an NFL defensive coordinator and an additional five years as the head coach of the Detroit Lions (2009-13).
- > From 2016 to 2020. Schwartz was the defensive coordinator with the Philadelphia Eagles. During his five seasons in Philadelphia, the Eagles ranked third in third-down defense (35.9 percent), sixth in red-zone defense (52.7 percent), third in rushing defense (99.1 yards per game) and seventh in sacks (208).
- > In 2020, the Eagles defense ranked third in the NFL with 49 sacks, and in 2019, the team led the NFL in forcing three-and-out drives (27.5 percent).
- In Philadelphia's 2017 Super Bowl winning season, he guided the Eagles to the league's best rushing defense (79.2 yards allowed), the third best third-down defense (32.2 percent) and the fourth best takeaway total (31).
- Schwartz originally joined the Titans as a defensive assistant (1999) and then linebackers/third-down package (2000) before taking the reins as defensive coordinator in 2001.
- He is a native of Baltimore, Md., and a graduate of Georgetown University.

#### LUKE STECKEL **TIGHT ENDS**

#### Click For Complete Online Bio

- Steckel was promoted to tight ends coach in 2021 following eight previous years with the organization.
- > In 2021, Steckel worked with a core group of tight ends that included Geoff Swaim, MyCole Pruitt and Anthony Firkser. Swaim set career highs in starts (16), receptions (31) and touchdowns

(three), while Pruitt established career bests in receptions (14), receiving yards (145) and touchdowns (three). Firkser totaled 34 catches for 291 vards and a career-best two touchdown receptions.

- > Steckel joined the Titans in 2013 as an assistant to the head coach and was promoted to offensive assistant the following season. He also served as assistant wide receivers coach in 2017.
- In 2020, the Titans offense ranked second overall (396.4 yards per game), second in rushing (168.1) and fourth in scoring (30.7 points per game).
- The 2019 Titans ranked third in the NFL in rushing, first in red zone efficiency and fourth in yards per play.
- $\geq$ He joined the Titans after spending four seasons (2009-2012) with the Cleveland Browns as the assistant to the head coach.
- > He spent three seasons as a linebacker at Princeton (2004-06), where he helped lead the Tigers to an Ivy League Championship.
- > He is the son of former Titans offensive coordinator Les Steckel and attended Brentwood (Tenn.) High School.

## JOHN STREICHER **COORDINATOR OF FOOTBALL** DEVELOPMENT

#### Click For Complete Online Bio

> Streicher was promoted to coordinator of football development in 2020 after previously serving the team as assistant to head coach Mike Vrabel.



Streicher joined the Titans in 2018 following two years (2016-17) as Texas State's director of

football operations. There he managed the dayto-day operations of the program and oversaw recruiting under Bobcats head coach Everett Withers.

- From 2014-15, Streicher served on James Madison's football staff. He was promoted to the director of football operations and player personnel in 2015 after originally joining JMU as special assistant to the head coach
- > A native of Cincinnati, Ohio, Streicher went to James Madison after spending six seasons on the football staff at Ohio State.

## MIKE SULLIVAN ASSISTANT OFFENSIVE LINE

#### Click For Complete Online Bio

- Sullivan joined the Titans in 2014 and has worked with the offensive line since that time.
- > In 2021, Sullivan completed his eighth season with the team. Injuries forced the Titans to use seven different starting offensive line combinations, including five different starters at left tackle. However, the offense managed to finish fifth in



rushing, averaging 141.4 rushing yards per game. Left guard Rodger Saffold III was named to his first career Pro Bowl.

- > In 2020, the Titans had the NFL's second-ranked rushing offense (168.1 yards per game), and the unit's 25 sacks allowed was the sixth-best finish in the league. Derrick Henry led the league and recorded the fifthhighest single-season rushing total in NFL history with 2,027 rushing yards.
- > In 2019, the Titans finished third in the NFL in rushing offense with Henry leading the league in rushing yards (1,540). Rookie Nate Davis started 15 consecutive games (including playoffs) at right guard.
- > He joined the Titans in 2014 after one season as offensive line coach for the Cleveland Browns (2013).
- > Sullivan spent four seasons (2009-12) as offensive line coach for the San Diego Chargers. He had two other stints with the Browns as offensive line coach (2007-08) and assistant offensive line coach (2001-04).
- > He has three seasons of college experience, as offensive line coach



PLAYER NOTES







## **TITANS ASSISTANT COACHES**

for Western Michigan (2005-06) and as a graduate assistant for the University of Miami (Fla.) (2000).

- Sullivan began his coaching career in 1997, spending five seasons coaching in Europe.
- A native of Chicago, Ill., Sullivan played in 48 games for the Tampa Bay Buccaneers from 1992-95.

## JAMES WILHOIT KICKING SPECIALIST

Click For Complete Online Bio

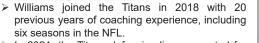
- Wilhoit joined the Titans in 2021 as a kicking specialist.
- In 2021, kicker Randy Bullock made 26 field goals on 31 attempts (83.9 percent) and added 42 extra points on 45 attempts (93.3 percent) in his first season with the Titans. Bullock's 120 points ranked ninth in franchise history and were



- the most by a Titans player since 2017 (136 by Ryan Succop). Bullock totaled a career-high three game-winning field goals.
- From 2010 to 2011, he served as a special teams intern at his alma mater, the University of Tennessee.
- He established the Wilhoit Kicking Academy to train kickers and punters across the state of Tennessee.
- A native of Hendersonville, Tenn., Wilhoit attended the University of Tennessee (2003-06), where he made 59 of 82 field goal attempts (71.9 percent) and booted 47 percent of his kickoffs for touchbacks over four years as the starting kicker. He finished his career as the school's second all-time leading scorer with 325 total points. He was named firstteam All-SEC in 2006.

# TERRELL WILLIAMS DEFENSIVE LINE

#### Click For Complete Online Bio



In 2021, the Titans defensive line accounted for 22 total sacks, including nine sacks by free agent acquisition Denico Autry, who tied his career high. Jeffery Simmons was named to his first career

Pro Bowl after setting career highs in several categories, including sacks (8.5), tackles (54), quarterback pressures (58), tackles for loss (12) and passes defensed (six).

- In 2020, Simmons continued to emerge as one of the NFL's top young talents. Simmons ranked second on the team with 19 quarterback pressures and became the first player in the franchise's "Titans era" (since 1999) to post at least three fumble recoveries, three sacks and five passes defensed in the same season.
- In 2019, Williams helped acclimate Simmons to the NFL as a first-round rookie, while veteran Jurrell Casey earned his fifth consecutive Pro Bowl berth.
- In 2018, Casey was named to the Pro Bowl after leading the defense with seven sacks. The Titans defense ranked eighth overall and third in points allowed.
- He spent three seasons coaching the defensive line with the Miami Dolphins (2015-17).
- During Williams' tenure with the Dolphins, Cameron Wake tallied 29 sacks, the eighth-highest total by a player, and Ndamukong Suh posted 15.5 sacks, the eighth-highest number of sacks among defensive tackles.
- Williams also spent three seasons coaching the defensive line with the Oakland Raiders (2012-14).
- Prior to joining the NFL coaching ranks, Williams spent time at Texas A&M (2010-11), Purdue (2006-09), Akron (2004-05), Youngstown State (2002-03), North Carolina A&T (1999-2001) and Fort Scott Community College (1998).
- A native of Los Angeles, Calif., Williams played collegiately at East Carolina as a nose tackle.

## TITANS 2021 GAME-BY-GAME RECAP

#### Week 1 • Sept. 12, 2021 • CARDINALS 38 at Titans 13 • 0-1

The Cardinals score the game's first 17 points ... Cardinals quarterback Kyler Murray passes for 289 yards and four touchdowns and rushes for another 20 yards and one touchdown ... Ryan Tannehill is sacked six times, including five sacks by Cardinals outside linebacker Chandler Jones, who also causes two fumbles ... The Cardinals force three turnovers and outgain the Titans 416 yards to 248 ... Derrick Henry is limited to 58 yards on 17 carries.

## Week 2 • Sept. 19, 2021 • TITANS 33 at Seahawks 30 (OT) • 1-1

Randy Bullock's 36-yard field goal in overtime caps a Titans comeback ... The Seahawks hold a 24-9 lead at halftime and a 30-16 lead in the fourth quarter, after which the Titans score the game's final 17 points ... Derrick Henry totals 35 rushing attempts for 182 yards and three touchdowns and adds 55 yards on six receptions ... In his second game with the Titans, Julio Jones catches six passes for 128 yards ... Russell Wilson completes three passes of 50-plus yards, including 68- and 63-yard touchdowns.

#### Week 3 • Sept. 26, 2021 • Colts 16 at TITANS 25 • 2-1

Ryan Tannehill passes for 197 yards and completes touchdown passes to running back Jeremy McNichols and wide receivers Nick Westbrook-Ikhine and Chester Rogers ... Derrick Henry rushes for 113 yards and adds another 31 receiving yards ... Tannehill is victimized by two Colts interceptions ... The Titans defense limits the Colts to 265 total yards, three third-down conversions on 12 attempts, and a 66.7 passer rating by Carson Wentz ... Outside linebacker Ola Adeniyi leads the Titans with a career-high 1.5 sacks.

## Week 4 • Oct. 3, 2021 • Titans 24 at JETS 27 (OT) • 2-2

The Titans tie the score with 16 seconds remaining in the fourth quarter on Ryan Tannehill's two-yard touchdown pass to Cameron Batson and subsequent PAT ... Jets kicker Matt Ammendola boots a 22-yard field goal on the first possession of overtime, and the Titans miss a 49-yard attempt in response ... Tannehill passes for 298 yards but is sacked seven times ... Derrick Henry totals 157 rushing yards and 20 receiving yards ... Jets rookie quarterback Zach Wilson (297 yards and two touchdowns) records his first career win.

#### Week 5 • Oct. 10, 2021 • TITANS 37 at Jaguars 19 • 3-2

Derrick Henry rushes for 130 yards and three touchdowns, including 99 yards and two touchdowns in the second half ... The Titans score 17 consecutive points in the second and third quarters, and the Jaguars end the game with two turnovers on downs and an interception on their final three drives ... One minute into the game, Kevin Byard returns a fumble (caused by Elijah Molden) 30 yards for a touchdown ... Jaguars rookie Trevor Lawrence passes for a touchdown and rushes for another, while Jaguars running back James Robinson rushes for 149 yards and a score.

#### Week 6 • Oct. 18, 2021 • Bills 31 at TITANS 34 • 4-2

In the Monday night game's final minute, Bills quarterback Josh Allen is stopped by Jeffery Simmons on a fourth-and-one quarterback sneak at Tennessee's three-yard line ... Derrick Henry rushes for 143 yards and three touchdowns on 20 carries, including a 76-yard touchdown ... Ryan Tannehill rushes for the Titans' other touchdown and completes all nine of his passes in the fourth quarter to help the Titans score the final 10 points of a game that featured seven lead changes ... Harold Landry III registers two sacks, and Kevin Byard sets up a touchdown with an interception ... Allen passes for 353 yards and three touchdowns for the Bills.

#### Week 7 • Oct. 24, 2021 • Chiefs 3 at TITANS 27 • 5-2

The Titans score the game's first 27 points—all in the first half—and hold the Chiefs to a field goal in the third quarter ... The Titans offense scores on its first five drives of the contest ... Ryan Tannehill throws two touchdown passes, including a 24-yarder to A.J. Brown ... Brown totals 133 yards on eight catches ... The Titans defense forces three turnovers (one interception, two fumble recoveries) and totals four sacks, including a pair of sacks by Denico Autry ... Chiefs quarterback Patrick Mahomes is held to a 62.3 passer rating.

2021 RECAP

**STATISTICS** 

## **TITANS 2021 GAME-BY-GAME RECAP**

#### Week 8 • Oct. 31, 2021 • TITANS 34 at Colts 31 (OT) • 6-2

Randy Bullock provides the game-winning score with a 44-yard field goal in overtime that is set up by Kevin Byard's interception of a Carson Wentz pass ... The Titans overcome a 14-0 deficit entering the second quarter ... Ryan Tannehill completes three touchdown passes, including a 57-yarder to A.J. Brown ... Brown totals 155 yards on 10 catches ... Elijah Molden's interception and two-yard touchdown return puts the Titans ahead late in the fourth quarter, but the Colts respond with a touchdown with 22 seconds remaining to force overtime.

#### Week 9 • Nov. 7, 2021 • TITANS 28 at Rams 16 • 7-2

On Sunday Night Football, the Titans play their first game in Los Angeles since 1994 ... The Titans score 21 unanswered points in the second quarter, including 14 points scored following interceptions ... David Long Jr.'s interception and return to the two-yard line leads to a Ryan Tannehill touchdown pass to Geoff Swaim, and on the Rams' next play from scrimmage, Kevin Byard intercepts another Matthew Stafford pass and goes 24 yards for a touchdown ... Jeffery Simmons registers three of the team's five sacks ... Adrian Peterson, signed earlier in the week after Derrick Henry landed on injured reserve, starts and scores on a one-yard run.

#### Week 10 • Nov. 14, 2021 • Saints 21 at TITANS 23 • 8-2

The Titans preserve a victory by thwarting a two-point conversion by the Saints and recovering an onside kick with less than two minutes remaining ... The Titans defense records four sacks of Trevor Siemian (all in the first half), including two by Jeffery Simmons ... Ryan Tannehill rushes for a oneyard touchdown and tosses a two-yard touchdown pass to MyCole Pruitt ... The Titans recover a fumble on the opening kickoff of the second half and convert the turnover to a touchdown ... The Saints miss a pair of extra point attempts in addition to their failed two-point try ... Titans receiver Marcus Johnson leads the club with five receptions for 100 yards.

## Week 11 • Nov. 21, 2021 • TEXANS 22 at Titans 13 • 8-3

The Texans defeat the Titans despite being 1-8 entering the contest against an 8-2 Titans team ... Rain develops in the first half and continues steadily throughout the remainder of the game ... Houston scores the game's first 19 points ... The Texans force five turnovers, led by Desmond King II's two interceptions ... Houston quarterback Tyrod Taylor rushes for 28 yards and two touchdowns on top of his 107 passing yards ... Wide receiver Dez Fitzpatrick notches his first career touchdown reception for the Titans, while tight end Anthony Firkser recovers a fumble in the end zone for the team's other touchdown.

#### Week 12 • Nov. 28, 2021 • Titans 13 at PATRIOTS 36 • 8-4

The Patriots score the game's final 20 points after leading 16-13 at halftime ... Patriots rookie quarterback Mac Jones passes for 310 yards with a pair of touchdowns to Kendrick Bourne, and Nick Folk connects on five field goals for the Patriots ... The Patriots defense records four takeaways, including three fumble recoveries ... Titans running back Dontrell Hilliard leads the team with 131 rushing yards, including a 68-yard touchdown ... D'Onta Foreman adds 109 rushing yards, as the Titans feature a pair of 100-yard ball carriers in the same game for the first time since 2008.

#### Week 14 • Dec. 12, 2021 • Jaguars 0 at TITANS 20 • 9-4

The Titans snap a two-game losing streak with their first shutout victory since Dec. 16, 2018 and their first at home since Dec. 25, 2000 ... The defense limits the Jaguars to eight rushing yards, 192 total yards and nine first downs ... Four players record an interception for the Titans in the second half off Jaguars rookie quarterback Trevor Lawrence: cornerbacks Kristian Fulton and Buster Skrine and linebackers Jayon Brown and Rashaan Evans ... Ryan Tannehill and D'Onta Foreman record rushing touchdowns for the Titans, and Randy Bullock adds two field goals.

#### Week 15 • Dec. 19, 2021 • Titans 13 at STEELERS 19 • 9-5

The Steelers come back after trailing 10-0 in the first half and 13-3 in the third quarter ... A late drive by the Titans ends on Pittsburgh's 10-yard line after a pass from Ryan Tannehill to Nick Westbrook-Ikhine is short on fourth down ... The Titans are victimized by four total turnovers (three fumbles and one interception), negating their advantage in total yards (318 to 168), first downs (22 to 12), rushing yards (201 to 35) and time of possession (39:08 to 20:52) ... Chris Boswell makes four field goals on five attempts for the Steelers ... Tannehill and Ben Roethlisberger account for the game's only touchdowns on one-yard quarterback sneaks.



## Week 16 • Dec. 23, 2021 • 49ers 17 at TITANS 20 • 10-5

In a Thursday night game, the Titans trail 10-0 before scoring 17 unanswered points ... Randy Bullock connects on a game-winning, 44-yard field goal with four seconds remaining ... A.J. Brown returns after missing three games and catches 11 passes for 145 yards, including an 18-yard touchdown pass from Ryan Tannehill ... The Titans offense converts six times on third-and-10-plus ... San Francisco's Deebo Samuel catches nine passes for 159 yards and adds 32 yards on five carries ... Jackrabbit Jenkins intercepts Jimmy Garoppolo in the end zone, and Amani Hooker's interception in 49ers territory sets up a touchdown.

#### Week 17 • Jan. 2, 2022 • Dolphins 3 at TITANS 34 • 11-5

The Titans never trail and limit the Dolphins to a field goal in the second quarter, clinching the AFC South title on a 36-degree, rainy afternoon at Nissan Stadium ... The Titans defense forces two turnovers, registers four sacks and never allows the Dolphins inside the red zone ... D'Onta Foreman rushes for a career-high 132 yards on 26 carries, including a 21-yard touchdown, as the Titans total 198 rushing yards ... Ryan Tannehill passes for 120 yards, including touchdown connections with tight ends Geoff Swaim and Anthony Firkser ... Dolphins quarterback Tua Tagovailoa is 18-of-38 passing for 205 yards with an interception.

#### Week 18 • Jan. 9, 2022 • TITANS 28 at Texans 25 • 12-5

With their win in the regular season finale, the Titans clinch the first seed in the AFC playoffs ... They build a 21-0 lead in the second quarter before the Texans score 18 consecutive points in the second half ... With the score 21-18 in the fourth quarter, Ryan Tannehill escapes a near sack to complete a 36-yard pass to Nick Westbrook-Ikhine, leading to the decisive threeyard touchdown catch by Julio Jones ... Tannehill passes for 287 yards and touchdowns to four different receivers, out-dueling Texans rookie Davis Mills (301 yards, three touchdowns) ... The Titans offense totals 405 yards and converts 61.5 percent on third down (8-13).

**Divisional Round • Jan. 22, 2022 • BENGALS 19 at Titans 16 • 12-6** Evan McPherson's 52-yard field goal as time expired lifts the Bengals over the Titans in the divisional playoffs ... The game-winner—McPherson's fourth field goal—is set up by linebacker Logan Wilson's interception at Cincinnati's 47-yard line with 28 seconds remaining, followed by a 19-yard completion from Joe Burrow to Ja'Marr Chase ... Chase accounts for 109 of Burrow's 348 passing yards ... The Titans defense ties the NFL postseason record with nine sacks of Burrow, led by Jeffery Simmons' three sacks ... The Bengals defense intercepts three total passes by Ryan Tannehill ... A.J. Brown sets a Titans franchise record with 142 receiving yards on five catches.

## TITANS ROSTER BREAKDOWN

Out of the 53 players on the Titans roster (<u>as of Jan. 22</u>), there are 24 offensive players, 26 defensive players and three specialists. Twenty-four players were added to the roster since the end of the 2020 campaign.

#### The following is a closer breakdown of the roster (as of Jan. 22, 2022):

Years in NFL (includi	ng 2021):	First-Round Draft Picks:
14th	1	CB Caleb Farley (2021) *
13th	0	DT Jeffery Simmons (2019)
12th	2	ILB Rashaan Evans (2018)
11th	2	OLB Bud Dupree (2015)
10th	4	T Taylor Lewan (2014)
9th	0	QB Ryan Tannehill (2012)
8th	2	WR Julio Jones (2011)
7th	4	
6th	3	Pro Bowl Seasons:
5th	4	WR A.J. Brown (2020)
4th	8	S Kevin Byard (2017, 2021)
3rd	0 11	LS Morgan Cox (2015-16,
2nd	7	2019-20)
1st	0	RB Derrick Henry (2019-20)
Rookie	5	CB Jackrabbit Jenkins (2016)
		WR Julio Jones (2012, 2014-
By Age (roster, age a		19)
opener on Sept. 12, 2	2021):	P Brett Kern (2017-19)
20-24	20	T Taylor Lewan (2016-18)
25-28	19	QB Ryan Tannehill (2019)
29-32	10	
33+	4	Drafted by the Titans: 19
By Position:		New players in 2021: 24
OL	9	
DL	7	Oldest player:
WR	6	P Brett Kern (2/17/86)
ILB	6	
CB	5	Youngest player:
S	4	WR Racey McMath (6/14/99)
RB/FB	4	
	4	Tallest player:
	4	
OLB	2	
TE	3	T Taylor Lewan (6-7)
TE Specialists	3	T Taylor Lewan (6-7)
TE		T Taylor Lewan (6-7) Shortest player:
TE Specialists QB	3	T Taylor Lewan (6-7) Shortest player: K Randy Bullock (5-9)
TE Specialists QB By Draft Round:	3 2	T Taylor Lewan (6-7) Shortest player:
TE Specialists QB By Draft Round: First Round	3	T Taylor Lewan (6-7) Shortest player: K Randy Bullock (5-9)
TE Specialists QB <b>By Draft Round:</b> First Round Second Round	3 2 6 8	T Taylor Lewan (6-7) Shortest player: K Randy Bullock (5-9)
TE Specialists QB By Draft Round: First Round	3 2 6	T Taylor Lewan (6-7) Shortest player: K Randy Bullock (5-9)
TE Specialists QB <b>By Draft Round:</b> First Round Second Round	3 2 6 8	T Taylor Lewan (6-7) Shortest player: K Randy Bullock (5-9)
TE Specialists QB <b>By Draft Round:</b> First Round Second Round Third Round	3 2 6 8 4	T Taylor Lewan (6-7) Shortest player: K Randy Bullock (5-9)
TE Specialists QB <b>By Draft Round:</b> First Round Second Round Third Round Fourth Round	3 2 6 8 4 3	T Taylor Lewan (6-7) Shortest player: K Randy Bullock (5-9)
TE Specialists QB <b>By Draft Round:</b> First Round Second Round Third Round Fourth Round Fifth Round	3 2 6 8 4 3 5	T Taylor Lewan (6-7) Shortest player: K Randy Bullock (5-9)

 States that produced the most current Titans (high school location):
 Texas - 7 (Ola Adeniyi, Aaron Brewer, Randy Bullock, D'Onta Foreman, Derick Roberson, Kevin Strong, Ryan Tannehill)

Alabama - 6 (Khari Blasingame, Zach Cunningham, Rashaan Evans, Ben Jones, Julio Jones, Chester Rogers)

**California -** 6 (Jayon Brown, Dane Cruikshank, Nick Dzubnar, Kyle Peko, David Quessenberry, Geoff Swaim)

**North Carolina -** 5 (Denico Autry, Matthias Farley, Kendall Lamm, Harold Landry III, Larrell Murchison)

Universities that produced the most current Titans: Alabama - 3 (Rashaan Evans, Derrick Henry, Julio Jones) Toledo - 3 (Ola Adeniyi, Brett Kern, Logan Woodside) Chattanooga, Indiana, Louisiana State, Mississippi State, Texas, Texas A&M, Vanderbilt - 2

## **NISSAN STADIUM**

In 2015, the Titans and Nissan North America announced the formation of a 20-year, exclusive namingrights partnership that



rebranded Nashville's downtown stadium as Nissan Stadium.

Nissan Stadium hosts all Titans home football games, Tennessee State University football games, the Music City Bowl, the CMA Music Festival and numerous other events.

The procurement of naming rights to Nissan Stadium fit the automotive company's 'Fewer, Bigger, Better' marketing strategy, which has included ongoing sponsorships of NBC's 'The Voice,' the Heisman House college football program and a major advertising presence in this year's Super Bowl. Nissan is also now the official automotive partner of the Tennessee Titans.

Nissan's ever-growing footprint in Tennessee includes vehicle and powertrain manufacturing facilities in Smyrna and Decherd respectively, along with its North American headquarters in Franklin.

The Nissan Smyrna Plant began operations in 1983 and employs more than 8,400 people. In 2014, the Smyrna plant assembled more than 648,000 vehicles, making it the highest volume automotive assembly plant in North America. Nissan also has a major manufacturing presence in Canton, Miss., along with research and development groups in California, Arizona and Michigan. In total, the company employs more than 22,000 employees in the U.S.

One component of the Titans-Nissan partnership is assisting charitable organizations throughout Middle Tennessee in an array of community outreach programs. A centerpiece of this is the annual "Taste of Titans" charitable event, for which Nissan serves as presenting sponsor. During the course of a 20-year relationship, a total of more than \$1 million resulting from these annual events is anticipated to be distributed to local non-profit organizations.

Nissan Stadium is a city-owned venue that has housed the Titans since 1999. The naming rights agreement includes the opportunity for Nissan branding on the exterior of the stadium, as well as stadium signage and other unique displays inside the stadium. LP Building Products held the naming rights to the stadium from 2006 until the Nissan partnership was established in 2015.

#### Titans/Oilers all-time regular-season record by home venue:

Stadium	Seasons	W-L-T	Pct.
Jeppesen Stadium	1960-1964	25-11-0	.694
Rice Stadium	1965-1967	11-10-0	.524
Astrodome	1968-1996	113-103-2	.523
Liberty Bowl	1997	6-2-0	.750
Dudley Field (Vanderbilt Stadium)	1998	3-5-0	.375
Nissan Stadium	1999-2021	107-78-0	.578

## **TICKETS ON SALE**

Tickets for the 2022 season at Nissan Stadium are now on sale. To find out about ticket options, fans can visit <u>TennesseeTitans.com/tickets</u>, email <u>ticketsales@titans.nfl.com</u> or call (615) 565-4200. Information on season ticket memberships, single-game tickets, flex plans, group tickets, suite sales and "Fireball Fast Passes" is available.

Titans season ticket members receive the best seat locations at the best price, flexible interest-free payment plans and playoff ticket priority. Additional benefits include access to exclusive VIP events year-round, special discounts on concession items, pre-sales to Nissan Stadium events and concerts, and a unique season ticket member gift each season.



## NISSAN STADIUM RECORD WHEN ...

The Titans at Nissan Stadium (1999-present):

	Games	Record	Pct.	
Regular Season	185	107-78	.578	
Postseason	6	2-4	.333	
Combined	191	109-82	.571	

September	g. Season 21-16 25-21 24-18	Playoffs
0.4.1		
October	2/ 10	
November	24-10	
December	34-22	
January	3-1	2-4
Thursday	5-3	
Friday	0-1	
Saturday	2-1	2-2
Sunday	92-70	0-2
Monday	7-3	
Tuesday	1-0	
Against own division	43-32	0-1
Against AFC	77-61	2-4
Against NFC	30-17	
Overtime games	7-6	1-0
In primetime	14-11	
Temperature 80+	7-6	
Temperature <40	9-10	1-2
Titans score 20 points	90-32	2-0
Titans score 30 points	39-6	1-0
Titans allow <20 points	69-13	1-2
Titans allow <10 points	16-0	
Titans net 300 yards	79-46	1-3
Opponents net <300 yards	51-11	1-2
Titans commit 0 turnovers	37-11	
Titans force 2 turnovers	70-23	

## WINNING AT HOME

Since the 2016 season, the Titans have been one of the NFL's most successful teams at home. In 2021, they went 7-2 at home. They were one of four teams to win at least seven games at home, along with Green Bay (8-0), Tampa Bay (7-1) and Kansas City (7-2).

# Highest winning percentage in home games (regular season) since 2016:

Теа	ım	Wins	Losses	Ties	Win Pct
1.	Green Bay Packers	37	10	1	.781
2.	Kansas City Chiefs	37	12	0	.755
3.	Pittsburgh Steelers	35	13	1	.724
4.	New England Patriots	35	14	0	.714
5.	Baltimore Ravens	34	15	0	.694
6.	Tennessee Titans	33	16	0	.673
7.	New Orleans Saints	32	16	0	.667
8.	Seattle Seahawks	31	17	0	.646
	Dallas Cowboys	31	17	0	.646
	Minnesota Vikings	31	17	0	.646



# TITANS/OILERS ALL-TIME RECORD

	W	L	т	
Regular Season:	463	480	6	
Home	265	208	2	
Road	198	272	4	
As Titans (1999-present)	196	173	0	
As Oilers (1960-1998)	267	307	6	
Postseason:	17	23	0	
Home	6	7	0	
Road	11	15	0	
Super Bowl (XXXIV)	0	1	0	
As Titans (1999-present)	8	10	0	
As Oilers (1960-1998)	9	13	0	

**All-time playoff appearances by the Oilers/Titans:** 1960, 1961, 1962, 1967, 1969, 1978, 1979, 1980, 1987, 1988, 1989, 1990, 1991, 1992, 1993, 1999, 2000, 2002, 2003, 2007, 2008, 2017, 2019, 2020, 2021

**All-time division titles by the Oilers/Titans:** 1960, 1961, 1962, 1967, 1991, 1993, 2000, 2002, 2008, 2020, 2021

## SIX CONSECUTIVE WINNING SEASONS

With a winning record secured during the 2021 regular season, the Titans recorded their sixth season with a winning record in six seasons since **Jon Robinson** was hired as general manager.

In the "Titans era" (1999–present), the team never before had as many as three consecutive winning campaigns.

With this year's record, plus their 2020 finish of 11-5 and their 9-7 marks every season from 2016 through 2019, the Titans have built the second-longest active streak of winning seasons in the NFL.

## Most current consecutive winning seasons (through 2021):

Теа	ım	Total	Seasons
1.	Kansas City Chiefs	9	2013-2021
2.	Tennessee Titans	6	2016-2021
3.	Los Angeles Rams	5	2017–2021
	New Orleans Saints	5	2017–2021
5.	Buffalo Bills	3	2019–2021
	Green Bay Packers	3	2019–2021
7.	(four tied)	2	

## WINNING IN THE AFC SOUTH

Since the start of the 2017 season, the Titans have built the best division record in the AFC South.

In six divisional games in 2021, the Titans finished with a 5-1 record for the second consecutive season. The mark tied (2017) for their second-best divisional record since the formation of the AFC South in 2002.

## Best division winning percentage in the AFC South from 2017–2021:

Теа	m	Wins	Losses	Ties	Win %
1.	Tennessee Titans	21	9	0	.700
2.	Indianapolis Colts	16	14	0	.533
3.	Houston Texans	14	16	0	.467
4.	Jacksonville Jaguars	9	21	0	.300

Best final division records for the Titans since the AFC South was formed in 2002:

Sea	ason	Wins	Losses	Win %
1.	2002	6	0	1.000
2.	2021	5	1	.833
	2020	5	1	.833
	2017	5	1	.833
3.	2008	4	2	.667
	2003	4	2	.667
	2006	4	2	.667
	2007	4	2	.667
7.	2019	3	3	.500
	2018	3	3	.500
	2011	3	3	.500

## WINNING CLOSE GAMES

Since the beginning of the 2018 season, no NFL team has more wins than the Titans in games decided by three points or less.

In 2021, the Titans were 6-1 in games decided by three points or less. Their six such wins led the NFL and were the most in franchise history. Twenty-seven teams in 2021 had no more than three wins of three points or less.

The Titans won their first three games of 2020 by a total of six points—a 16-14 victory at Denver followed by a 33-30 win against the Jaguars and a 31-30 win at Minnesota. They closed the season with a 41-38 win at Houston.

Most wins in games decided by three points or less, 2018-2021:

Tea	am	W	L	Т	Win%
1.	Tennessee Titans	15	6	0	.714
2.	Las Vegas Raiders	12	6	0	.667
3.	New Orleans Saints	11	6	0	.647
4.	Cleveland Browns	10	6	1	.618
	Houston Texans	10	8	0	.556
	Seattle Seahawks	10	9	0	.526
	Los Angeles Chargers	10	11	0	.476
8.	Green Bay Packers	9	5	1	.633
	Los Angeles Rams	9	6	0	.600
	Baltimore Ravens	9	8	0	.529

## CONSECUTIVE 11+ WIN SEASONS

With a 12-5 record in 2021, the Titans secured the franchise's fourth all-time set of back-to-back 11-win seasons. As the Oilers, the team went 11-5 in 1979 and in 1980. During the "Titans era" (since 1999), the team was 13-3 in both 1999 and 2000, and then 11-5 and 12-4 in 2002 and 2003, respectively.

Consecutive 11-win seasons, franchise history (regular season):

Season 1	Season 2	Total
2020 (11-5)	2021 (12-5)	2
2002 (11-5)	2003 (12-4)	2
1999 (13-3)	2000 (13-3)	2
1979 (11-5)	1980 (11-5)	2

## **TITANS ON LONG REST**

Since **Mike Vrabel** became the head coach of the Titans in 2018, the Titans are 4-0 following their bye. They won post-bye games in 2018 at the Dallas Cowboys, in 2019 and 2021 against the Jaguars, and in 2020 against the Buffalo Bills (bye adjusted in schedule due to COVID-19).

Additionally, the Titans are 4-0 since 2018 on long rest following Thursday night games. That includes wins in 2018 at the New York Giants, in 2019 at the Atlanta Falcons, in 2020 at the Baltimore Ravens and in 2021 against the Miami Dolphins.

The Titans are one of two undefeated NFL teams since 2018 in regular season games with nine or more rest days in between games. The Pittsburgh Steelers are the other such club.

Best winning percentage from 2018 to 2021 with nine or more rest days between games (regular season):

Теа	m	Games	Wins	Losses	Ties	Win Pct
1.	Tennessee Titans	8	8	0	0	1.000
	Pittsburgh Steelers	8	8	0	0	1.000
3.	Atlanta Falcons	9	7	2	0	.778
	Dallas Cowboys	9	7	2	0	.778
5.	Indianapolis Colts	8	6	2	0	.750
	Kansas City Chiefs	8	6	2	0	.750
	Baltimore Ravens	8	6	2	0	.750
8.	New Orleans Saints	7	5	2	0	.714
9.	Buffalo Bills	6	4	2	0	.667
10.	(three tied)					.625

Note: Does not include season openers; nine-day rest period does not include game days

## **DEFEATING LAST YEAR'S PLAYOFF TEAMS**

In 2021, the Titans played eight games against teams that made the NFL playoffs in 2020 and went 7-1 in those opportunities. Their record included wins against the Seattle Seahawks, Indianapolis Colts (twice), Buffalo Bills, Kansas City Chiefs, Los Angeles Rams and the New Orleans Saints, with their lone loss at the Pittsburgh Steelers.

With five such wins in consecutive fashion from Week 6 to Week 10, they became the second team in NFL history to win five straight contests with each of the wins coming at the expense of a participant in the previous year's postseason. They joined the 2003 Philadelphia Eagles as the only teams to do so.

Since the 1970 NFL-AFL merger, the Titans were one of eight teams to go 7-1 (.875) or better with a minimum of seven games against the previous season's playoff participants.

# Highest winning percentage in a season since 1970 against the previous year's playoff participants (minimum seven games):

Теа	m	Season	G	w	L	т	Win%
1.	New England Patriots	2007	8	8	0	0	1.000
	New England Patriots	2003	7	7	0	0	1.000
	New Orleans Saints	2002	7	7	0	0	1.000
4.	Tennessee Titans	2021	8	7	1	0	.875
	New Orleans Saints	2018	8	7	1	0	.875
	New England Patriots	2010	8	7	1	0	.875
	Indianapolis Colts	2000	8	7	1	0	.875
	Dallas Cowboys	1992	8	7	1	0	.875
9.	(10 tied)						.857

## SEVEN-POINT COMEBACKS UNDER VRABEL

The Titans' 34-31 come-from-behind victory over the Buffalo Bills on Oct. 18 marked the seventh time **Mike Vrabel's** Titans won after trailing by at least seven points in the fourth quarter, and it was the second such occasion in 2021. They were down 30-16 at Seattle (Sept. 19) before rallying to win 33-30 in overtime.

Since Vrabel's tenure began in 2018, the Titans have had the NFL's most fourth-quarter comebacks of seven or more points.

Most victories since 2018 after trailing by seven or more points in the fourth quarter:

Tear	n	Wins	
1.	Tennessee Titans	7	
2.	Kansas City Chiefs	5	
	Green Bay Packers	5	
4.	New Orleans Saints	4	
	Pittsburgh Steelers	4	
	Los Angeles Chargers	4	
7.	Baltimore Ravens	3	
	Chicago Bears	3	
	Washington Football Team	3	
	Las Vegas Raiders	3	
	New York Jets	3	
	Minnesota Vikings	3	

Titans wins from 2018 to 2021 after trailing by seven or more points in the fourth quarter:

	Largest 4th				
Date	Opponent	Quarter Deficit	Final Score		
Sept. 30, 2018	Philadelphia	10-17	26-23 (OT)		
Dec. 2, 2018	N.Y. Jets	13-22	26-22		
Nov. 10, 2019	Kansas City	20-29	35-32		
Oct. 18, 2020	Houston	29-36	42-36 (OT)		
Nov. 22, 2020	at Baltimore	13-21	30-24 (OT)		
Sept. 19, 2021	at Seattle	16-30	33-30 (OT)		
Oct. 18, 2021	Buffalo	24-31	34-31		

# **MOST PLAYERS/STARTERS IN 2021**

During the 2021 regular season, a total of 91 players appeared in at least one game for the Titans. More players participated in at least one game for the Titans than any other team in NFL history outside of the 1987 strike season that included replacement players.

A league-high total of 43 players were used on defense by the Titans in 2021. Their 39 players on offense tied the Jacksonville Jaguars for the most in the league, while their 78 special teams players tied the New York Jets for the highest total.

Additionally, the Titans were among this season's leaders in total number of starters used.

# Most total players used in 2021:

Team		Players	
1.	Tennessee Titans	91	
2.	New York Jets	87	
3.	Detroit Lions	85	
	Houston Texans	85	
	New Orleans Saints	85	
6.	Washington Football Team	82	
7.	Carolina Panthers	81	
8.	Jacksonville Jaguars	80	
9.	Cleveland Browns	79	

San Francisco 49ers 79

# Most players used in an NFL season (does not include 1987 season):

Tea	m	Season	Players
1.	Tennessee Titans	2021	91
2.	New York Jets	2021	87
2.	Houston Texans	2021	85
	Detroit Lions	2021	85
	New Orleans Saints	2021	85
6.	San Francisco 49ers	2020	84
	Miami Dolphins	2019	84
8.	Washington Football Team	2021	82
9.	Carolina Panthers	2021	81
9.	Philadelphia Eagles	2020	81
	Jacksonville Jaguars	2020	81

# Teams with the most players with at least one start in 2021:

Теа	m S	tarters
1.	New Orleans Saints	56
2.	Detroit Lions	55
3.	New York Jets	54
4.	Washington Football Team	53
5.	Houston Texans	51
6.	Chicago Bears	50
	Philadelphia Eagles	50
8.	Tennessee Titans	49
	Cincinnati Bengals	49
	Cleveland Browns	49
	Jacksonville Jaguars	49
	New York Giants	49



# TIME OF POSSESSION LEADERS IN 2021

The Titans built one of the NFL's best ball-control teams in the NFL in 2021. Their average of 32 minutes and 40 seconds of possession ranked second in the NFL behind only the Green Bay Packers (32:43).

# Highest average time of possession in 2021:

Теа	m	Time of Possession
1.	Green Bay Packers	32:43
2.	Tennessee Titans	32:40
3.	Baltimore Ravens	32:21
4.	Indianapolis Colts	31:44
5.	Buffalo Bills	31:33
6.	Arizona Cardinals	31:15
7.	Kansas City Chiefs	30:55
8.	Denver Broncos	30:48
	Cleveland Browns	30:48
10.	Washington Football Tea	m 30:43

# **RUSHING OFFENSE IN 2021**

During the 2021 regular season, the Titans ranked fifth in the NFL with 2,404 rushing yards, an average of 141.4 yards per game. They also tied for third place in the NFL with 23 total rushing touchdowns.

# NFL's top rushing offenses in 2021:

Tea	m	Rush Yards	Per Game	
1.	Philadelphia Eagles	2,715	159.7	
2.	Indianapolis Colts	2,540	149.4	
3.	Baltimore Ravens	2,479	145.8	
4.	Cleveland Browns	2,471	145.4	
5.	Tennessee Titans	2,404	141.4	
6.	Buffalo Bills	2,209	129.9	
7.	San Francisco 49ers	2,166	127.4	
8.	New England Patriots	2,151	126.5	
9.	Dallas Cowboys	2,119	124.6	
10.	Arizona Cardinals	2,076	122.1	

# Most rushing touchdowns in 2021:

Теа	m	Rush TD	
1.	Philadelphia Eagles	25	
2.	New England Patriots	24	
3.	Tennessee Titans	23	
	Arizona Cardinals	23	
5.	Indianapolis Colts	22	
	San Francisco 49ers	22	
7.	Buffalo Bills	20	
	Cleveland Browns	20	
9.	(four tied)	18	

# GOAL-TO-GO IN 2021

In 2021, the Titans led the NFL in goal-to-go efficiency for the third consecutive season. They scored touchdowns on 28 of their 32 goal-to-go possessions.

The 2020 Titans were a league-best 94.1 percent (32 of 34) in goal-togo situations. Their percentage was the best in the NFL since the beginning of 2000. In 2019, the Titans led the league by reaching the end zone on 88.0 percent (22 of 25) of their goal-to-go possessions.

# Best goal-to-go touchdown efficiency in 2021:

Team		Poss	TD	Pct	
1.	Tennessee Titans	32	28	87.5%	
2.	Dallas Cowboys	28	23	82.1%	
3.	Kansas City Chiefs	42	34	81.0%	
	Seattle Seahawks	21	17	81.0%	
5.	Cleveland Browns	24	19	79.2%	
6.	Miami Dolphins	32	25	78.1%	
7.	New England Patriots	31	24	77.4%	
8.	Buffalo Bills	40	30	75.0%	
	Tampa Bay Buccaneers	44	33	75.0%	
	Pittsburgh Steelers	24	18	75.0%	

# **TOP OFFENSES SINCE 2020**

Since the beginning of the 2020 campaign, the Titans have been one of the NFL's most productive offenses.

In 2021, the Titans finished with the fifth-ranked rushing offense (141.4 yards per game). They also placed 15th in scoring offense (24.65 points per game) and eighth in third-down percentage (43.6).

In 2020, the Titans tied for second place in total offense (396.4 yards per game), which was the franchise's highest ranking since finishing second in 1991. They also ranked second in rushing offense (168.1) and fourth in points per game (30.7).

The Titans also ranked fifth in the NFL from 2020 to 2021 on third down, converting 187 of their 418 attempts (44.7 percent).

# NFL's top-ranked rushing offenses from 2020 to 2021 (yards per game):

Теа	m	Rush Yards Per Game
1.	Baltimore Ravens	168.2
2.	Tennessee Titans	154.4
3.	Cleveland Browns	146.8
4.	Philadelphia Eagles	143.7
5.	Indianapolis Colts	137.5
6.	New England Patriots	3 136.3
7.	Arizona Cardinals	130.7
8.	New Orleans Saints	129.0
9.	Minnesota Vikings	127.7
10.	San Francisco 49ers	122.9

# Most points per game from 2020 to 2021:

Tear	m	Points Per Game	
1.	Tampa Bay Buccaneers	30.39	
2.	Buffalo Bills	29.82	
3.	Green Bay Packers	29.06	
4.	Kansas City Chiefs	28.88	
5.	Dallas Cowboys	28.03	
6.	Tennessee Titans	27.58	
7.	Indianapolis Colts	27.33	
8.	Arizona Cardinals	26.03	
9.	Los Angeles Chargers	26.00	
10.	Baltimore Ravens	25.91	
	Minnesota Vikings	25.91	

### Highest third-down percentage from 2020 to 2021:

Team		Third Down Pct.
1.	Kansas City Chiefs	50.6%
2.	Buffalo Bills	47.9%
3.	Green Bay Packers	46.3%
4.	Tampa Bay Buccaneers	45.4%
5.	Tennessee Titans	44.7%
	Los Angeles Chargers	44.7%
7.	Los Angeles Rams	43.6%
8.	Arizona Cardinals	42.6%
9.	Baltimore Ravens	42.4%
10.	New England Patriots	42.2%

# **TOUCHDOWNS SINCE 2019**

Since the beginning of the 2019 season, the Titans rank near the top of the NFL in total touchdowns scored.

In 2020, the Titans finished with 62 total touchdowns, which ranked second in the NFL and second all-time for the franchise (66 in 1961).

### Most total touchdowns from 2019 to 2021:

Team		Total Touchdowns
1.	Tampa Bay Buccaneers	176
2.	Tennessee Titans	165
3.	Kansas City Chiefs	164
	Green Bay Packers	164
5.	Baltimore Ravens	160
6.	Dallas Cowboys	155
7.	New Orleans Saints	154
8.	Seattle Seahawks	153
9.	Buffalo Bills	152
10.	San Francisco 49ers	151

# **RED ZONE SUCCESS SINCE 2019**

During the past three seasons, the Titans have fielded the NFL's most efficient offense in the red zone. From 2019 to 2021, they had 121 touchdowns in 170 possessions inside their opponent's 20-yard line.

During the 2019 campaign alone, they scored touchdowns on 75.6 percent (34 of 45) of their drives inside the opponent's 20-yard line to lead the league. That was the third-best figure in the NFL since 1991 and the highest since the 2013 Denver Broncos (76.1 percent).

In 2020, their 75.0 percent rate in the red zone (48 of 64) ranked second to the Green Bay Packers (80.0 percent).

In 2021, the Titans offense was fifth in the NFL with touchdowns on 63.9 percent of trips inside the opponent's 20-yard line (39 of 61).

### Top red zone offenses (touchdown percentage) from 2019–2021:

Team		RZ Drives	Touchdowns	TD Pct.
1.	Tennessee Titans	170	121	71.2%
2.	Green Bay Packers	180	121	67.2%
3.	Seattle Seahawks	164	110	67.1%
4.	Tampa Bay Buccaneer	rs 183	122	66.7%
5.	Minnesota Vikings	168	109	64.9%
6.	Cleveland Browns	153	99	64.7%
7.	New Orleans Saints	181	116	64.1%
8.	Baltimore Ravens	180	115	63.9%
9.	Philadelphia Eagles	161	102	63.4%
10.	San Francisco 49ers	171	106	62.0%

### Top red zone offenses (touchdown percentage) in 2021:

Теа	m RZ	Drives	Touchdowns	TD Pct.
1.	San Francisco 49ers	54	36	66.7%
2.	Tampa Bay Buccaneers	68	45	66.2%
3.	Seattle Seahawks	48	31	64.6%
4.	Los Angeles Chargers	75	48	64.0%
5.	Tennessee Titans	61	39	63.9%
6.	Dallas Cowboys	65	41	63.1%
7.	Buffalo Bills	77	48	62.3%
	Philadelphia Eagles	61	38	62.3%
	Minnesota Vikings	53	33	62.3%
10.	Cleveland Browns	50	31	62.0%



NOTES

**STATISTICS** 

# YARDS PER PLAY SINCE 2019

Since the start of the 2019 season, the Titans rank in the top 10 in the NFL in average net yards per offensive play.

The 2019 Titans finished the season with 5,805 total yards on 949 total plays. Their average of 6.12 yards per play was the fourth-best in the NFL. They finished fourth again in 2020, averaging 6.15 yards per play (1,031 plays, 6,343 yards).

### Highest average yards per play since 2019:

Теа	m	Yards Per Play
1.	Kansas City Chiefs	6.15
2.	Tampa Bay Buccaneer	s 5.99
3.	San Francisco 49ers	5.93
	Dallas Cowboys	5.93
5.	Minnesota Vikings	5.89
6.	Las Vegas Raiders	5.84
7.	Green Bay Packers	5.83
8.	Baltimore Ravens	5.79
9.	Tennessee Titans	5.77
10.	Seattle Seahawks	5.76

# **2021 RUSHING DEFENSE**

During the 2021 regular season, the Titans placed second in the NFL in rushing defense. Their opponents rushed for an average of 84.6 yards per contest. Only the Baltimore Ravens (84.5) defense allowed fewer yards on the around.

The Titans allowed only one individual 100-yard rusher in 2021 and did not allow one after Jacksonville's James Robinson had 149 rushing yards in Week 5 (Oct. 10).

In the final five weeks of the season, no team rushed for more than 83 yards against the Titans defense.

### Top rushing defenses in 2021 (yards per game):

Теа	m	Opp Rush Yards	Per Game				
1.	Baltimore Ravens	1,436	84.5				
2.	Tennessee Titans	1,438	84.6				
3.	Tampa Bay Buccaneers	1,573	92.5				
4.	New Orleans Saints	1,589	93.5				
5.	Cincinnati Bengals	1,742	102.5				
6.	Los Angeles Rams	1,754	103.2				
7.	San Francisco 49ers	1,760	103.5				
8.	Washington Football Tear	m 1,775	104.4				
9.	Philadelphia Eagles	1,834	107.9				
10.	Indianapolis Colts	1,854	109.1				

# **2021 THIRD-DOWN DEFENSE**

The Titans finished the 2021 season ranked sixth in third-down defense, allowing opponents to convert on 77 of their 210 chances for a rate of 36.7 percent.

Over the final month of the season (Weeks 15-18), the Titans ranked third in the NFL by allowing opponents to convert only 28.6 percent on third down (12 of 42). Only the Buffalo Bills (20.8) and Las Vegas Raiders (26.4) fared better in that span.

### Top third-down defenses in 2021:

•		Орро	nents Third-	Down	
Теа	m	Att	Conv	Pct	
1.	Buffalo Bills	214	66	30.8%	
2.	Dallas Cowboys	223	76	34.1%	
3.	Baltimore Ravens	201	70	34.8%	
4.	Minnesota Vikings	214	78	36.4%	
5.	New England Patriots	211	77	36.5%	
6.	Tennessee Titans	210	77	36.7%	
7.	Pittsburgh Steelers	232	86	37.1%	
8.	New Orleans Saints	240	89	37.1%	
9.	Carolina Panthers	217	82	37.8%	
10.	Arizona Cardinals	207	79	38.2%	

# **MOST SACKS IN 2021**

The Titans defense emerged as one of the top units in the NFL in sacking opposing quarterbacks in 2021. With 43 sacks, the Titans tied for ninth place in the NFL and tied for third in the AFC.

Outside linebacker Harold Landry III led the team with 12 sacks, followed by defensive linemen Denico Autry (nine) and Jeffery Simmons (8.5).

Landry, Autry and Simmons made the Titans the only NFL team in 2021 to feature three different players with at least eight sacks. The Pittsburgh Steelers and Tampa Bay Buccaneers accomplished the feat in 2020.

### Most sacks in 2021:

Tear	m	Sacks	
1.	Pittsburgh Steelers	55	
2.	Minnesota Vikings	51	
3.	Los Angeles Rams	50	
4.	Chicago Bears	49	
5.	San Francisco 49ers	48	
6.	Miami Dolphins	48	
7.	Tampa Bay Buccaneers	47	
8.	New Orleans Saints	46	
9.	Tennessee Titans	43	
	Cleveland Browns	43	

# **DEFENSE IN THE RED ZONE**

Opponents scored touchdowns on 30 of their 58 drives inside the red zone against the Titans in 2021. The Titans defense finished seventh in the NFL with a rate of 51.7 percent of opponent red-zone drives finishing with touchdowns.

# Top red zone defenses (touchdown percentage) in 2021:

		Орр		
Tea	m	<b>RZ Drives</b>	Touchdowns	TD Pct.
1.	New Orleans Saints	46	20	43.5%
2.	New England Patriots	48	23	47.9%
3.	Denver Broncos	42	21	50.0%
4.	Seattle Seahawks	61	31	50.8%
5.	Pittsburgh Steelers	59	30	50.8%
6.	Buffalo Bills	45	23	51.1%
7.	Tennessee Titans	58	30	51.7%
8.	Los Angeles Rams	56	29	51.8%
9.	New York Giants	71	37	52.1%
10.	Tampa Bay Buccaneers	59	31	52.5%

# **LEAST PENALIZED TEAMS FROM 2018-2021**

Under head coach Mike Vrabel, who was named to his current post in 2018, the Titans have been one of the NFL's least penalized teams.

From 2018-20, the Titans were called for the second-fewest total penalties in the NFL-267 total infractions. Only the New England Patriots (249) fared better.

In 2018, the Titans were called for only 82 penalties, leading the NFL and setting a team record for the lowest number in a 16-game season (since 1978, excluding strike-shortened 1982 and 1987 seasons). They received no more than four penalties in nine of their 16 games. The previous franchise record for fewest penalties in a 16-game season was 84 by the 1983 Oilers.

### Fewest total penalties from 2018-2021:

Теа	am	Penalties
1.	New England Patriots	344
2.	Green Bay Packers	361
	Los Angeles Rams	361
4.	Cincinnati Bengals	362
5.	Indianapolis Colts	369
6.	Tennessee Titans	370
7.	New York Giants	373
8.	Miami Dolphins	379
9.	Minnesota Vikings	381
	Carolina Panthers	381

Page 39

# **2021 HONORS**

# 2021 Titans Team Captains (Seasons as Titans Captain)

S Kevin Byard (3) RB Derrick Henry (2) P Brett Kern (2) DT Jeffery Simmons (1) QB Ryan Tannehill (2)

# Pro Bowl (Number of Pro Bowls with Titans, Total Career Selections)

S Kevin Byard (2,2) OLB Harold Landry III (1,1) G Rodger Saffold III (1,1) DT Jeffery Simmons (1,1)

### **Associated Press**

Coach of the Year: Mike Vrabel First-Team All-Pro: S Kevin Byard Second-Team All-Pro: DT Jeffery Simmons

Titans Walter Payton Man of the Year **RB** Derrick Henry

Ed Block Courage Award WR Nick Westbrook-Ikhine

### AFC Player of the Week

Week 2-Offense: RB Derrick Henry Week 6-Offense: RB Derrick Henry Week 8-Special Teams: K Randy Bullock Week 18–Offense: QB Ryan Tannehill

# AFC Player of the Month

October-Defense: S Kevin Byard

### FedEx Air & Ground Players of the Week

Week 2-Ground: RB Derrick Henry Week 3–Ground: RB Derrick Henry Week 5-Ground: RB Derrick Henry

### NFL on FOX Awards NFL Coach of the Year: Mike Vrabel

**Pro Football Focus** First-Team All-Pro: S Kevin Byard

# Pro Football Writers of America

All-NFL & All-AFC: S Kevin Byard

# Sporting News

Coach of the Year: Mike Vrabel All-Pro: S Kevin Byard

### 101 Awards AFC Coach of the Year: Mike Vrabel



# **KEY NUMBERS**

# 2

Consecutive division titles won by the Titans, marking the first time the franchise accomplished the feat since the Oilers won three consecutive division championships from 1960 to 1962.

# З

Titans defensive players with at least eight sacks in 2021: Harold Landry III (12), Denico Autry (nine) and Jeffery Simmons (8.5). Each player either matched a career high (Autry) or established a new career high (Landry and Simmons). The Titans were the only NFL team in 2021 to have three or more players with eight sacks each.

# 5

Players in 2021 with a minimum of 50 tackles, eight sacks and five passes defensed: Cameron Heyward, Maxx Crosby, T.J. Watt, Cameron Jordan and Jeffery Simmons.

# 6

Consecutive winning seasons for the Titans from 2016 to 2021-every season since executive vice president/general manager Jon Robinson joined the team. It is the second-longest such streak in franchise history trailing only the Oilers' seven consecutive winning records from 1987 through 1993. The Titans and Kansas City Chiefs were the only teams to post winning seasons every year from 2016 to 2021.

# 11

Career games by A.J. Brown with at least 100 yards and one touchdown receiving. Since he entered the NFL in 2019, his total ranks third behind only Davante Adams (14) and Cooper Kupp (14).

# 12

Wins by the Titans in 2021. For the fourth time in franchise history, the team won at least 11 games in consecutive seasons.

# 12

Career-high sacks by outside linebacker Harold Landry III in 2021. It was the highest total by any Titans player since Jason Babin had 12.5 sacks in 2010.

# 13

Game-winning drives by Ryan Tannehill since the time he arrived in Tennessee in 2019. He ranks second in the NFL (Derek Carr) in that time period.

# 23

Interceptions from 2017 to 2021 by Titans safety Kevin Byard, who ranks first among safeties and third in the NFL in that time period behind Xavien Howard (26) and J.C. Jackson (24).

# 25

Seasons, including 2021, that the Titans franchise has spent in Tennessee (1997 to 2021).

# 43

Total wins, including playoffs, by Mike Vrabel as a head coach. He tied Jack Pardee (43 wins 1990-1992) for the most wins in a head coach's first four seasons in franchise history.

# 91

League-high number of players who appeared in at least one game for the Titans during the regular season. It was the highest number in NFL history in any non-strike year.

# 6,797

Career rushing yards by Derrick Henry, who ranks fourth in franchise history and second among all NFL players since he entered the NFL in 2016 (7,386 by Ezekiel Elliott).

DRAFI

EAM NOTES

PLAYER NOTES

Coach of the Year: Mike Vrabel



NO.	Name	Ht	Wt	Exp	College	
17	Tannehill, Ryan	6-4	217	10	Texas A&M	
5	Woodside, Logan	6-1	213	2	Toledo	

# **#17 • QB RYAN TANNEHILL**

6-4, 207, 10th Year (3rd with Titans), Texas A&M <u>Click for complete bio</u>

Quarterback **Ryan Tannehill** completed his 10th NFL season and his third campaign with the Titans in 2021.

In his first three seasons in Tennessee, Tannehill built a 30-13 record as a starting quarterback and led the team to the postseason three times, becoming the franchise's first starting

quarterback since **Warren Moon** (1987 to 1993) to direct his team to the playoffs in at least three consecutive seasons. After appearing in the AFC championship game as a wild card team in 2019, the Titans won consecutive division titles in 2020 and 2021, a first for the franchise since the Oilers took the first three AFL Eastern Division titles from 1960 to 1962. Tannehill's 30 wins were the most by any starting quarterback in franchise history in the player's first three seasons with the organization, surpassing the 28 by **George Blanda** from 1960 to 1962.

Tannehill started every game from Week 7 of the 2019 campaign through the end of 2021. His 43 consecutive starts in the regular season tied **Steve McNair** (2001-03) for the most in franchise history by a starting quarterback. During that time, Tannehill's 102.3 passer rating ranked sixth in the NFL. Also, Tannehill's 13 total game-winning drives in that span ranked second in the NFL behind only Raiders quarterback **Derek Carr's** 14.

In 2021, he placed third on the franchise's single-season passing charts in attempts (531), completions (357) and completion percentage (67.2), and he ranked fourth with 3,734 passing yards. He became the only quarterback other than Moon (1989–1991) to record multiple seasons with at least 3,500 passing yards with the franchise. Additionally, he rushed for 270 yards, and his seven rushing touchdowns ranked second among NFL signal callers behind **Jalen Hurts'** 10. Tannehill was the first quarterback in franchise annals with at least seven rushing touchdowns in back-to-back seasons.

After receiving a multi-year contract extension during the 2020 offseason, Tannehill responded with 16 starts for the first time since 2015 and produced one of the best seasons of any quarterback in franchise history. A Titans team captain for the first time, his statistics finished in the top five of several of the organization's single-season record lists, including 40 total touchdowns (first), a 106.5 passer rating (second), 3,819 passing yards (third), 33 touchdown passes (tied for second), 65.5 completion percentage (fourth) and 7.9 yards per attempt (tied for fifth). Tannehill became the fourth player in NFL history with a passer rating of at least 106.0 in consecutive seasons, joining **Drew Brees** (2018-20), **Russell Wilson** (2018-19) and **Aaron Rodgers** (2011-12).

Also in 2020, Tannehill and Buffalo's **Josh Allen** became the fourth and fifth quarterbacks in NFL history with at least 3,800 passing yards, 33 passing touchdowns and seven rushing touchdowns in the same season. Only **Cam Newton** (2015), **Daunte Culpepper** (2000) and **Steve Young** (1994) had done so previously.

In 2019, Tannehill set single-season franchise records and led the NFL with a 117.5 passer rating and a passing average of 9.6 yards per attempt. His passer rating was the fourth-highest figure in NFL history among qualifiers. Additionally, he set a club record and placed third in the NFL with a 70.3 completion percentage.

Tannehill was named AFC Offensive Player of the Month for December 2019 and was named to his first career Pro Bowl. He also won the Associated Press Comeback Player of the Year Award.

Originally a first-round selection (eighth overall) by the Miami Dolphins in the 2012 NFL Draft, Tannehill was acquired by the Titans in a trade with

the Dolphins on March 15, 2019. The Titans sent a 2019 seventh-round pick and a 2020 fourth-round selection to Miami in exchange for Tannehill and a 2019 sixth-rounder.

Over his seven seasons in Miami, he started 88 games, threw for 20,434 yards and 123 touchdowns, and rushed for 1,210 yards and six scores. When he left Miami, he ranked second in franchise history behind **Chad Pennington** in both career completion percentage (62.8) and career passer rating (87.0). He authored 13 game-winning drives for the Dolphins.

From 2012 through 2015, Tannehill's passing yardage total—15,460 yards—was the third highest mark in NFL history for a player's first four seasons, behind only **Peyton Manning** and **Dan Marino**. Tannehill's two 4,000-yard passing seasons (2015 and 2014) were the only ones recorded by a Dolphins quarterback other than Marino (six times). The Dolphins reached the playoffs in 2016, breaking an eight-year postseason drought.

A native of Big Spring, Texas, Tannehill attended Texas A&M, where he earned honorable mention All-America honors as a senior. He played both quarterback and wide receiver, passing for 5,450 yards and 42 touchdowns and adding 112 receptions for 1,596 yards and 10 scores.

# 2021 Game Notes:

➤ Against Arizona (9/12), completed 21 of 35 passes for 212 yards with one touchdown and one interception (74.9 passer rating). He completed a 39-yard pass to Chester Rogers on a flea flicker in the second quarter and threw a 13-yard touchdown pass to A.J. Brown in the third quarter. It was his 14th consecutive game with at least one touchdown pass, tying George Blanda (14 games from 1961–1962) for the fifth-longest such streak in franchise history. He scored a touchdown on a one-yard rushing attempt in the second quarter to give him four consecutive games with at least one touchdown run, dating back to the 2020 season. He became the first quarterback in franchise history to rush for at least one touchdown in four consecutive contests. He also became the first player for the franchise and only the third NFL player since 1970 to register four consecutive games with at least one touchdown, joining Kyler Murray (five in 2020) and Michael Vick (four in 2010).

➤ At Seattle (9/19), completed 27 of 40 passes for 347 yards (94.5 passer rating), leading the team to an overtime victory. He added 27 rushing yards on four attempts. He recorded his 23rd career game-winning drive and his 10th game-winning drive since joining the Titans in 2019. It was his 23rd career 300-yard passing game and his 10th such performance since joining the Titans in 2019. He had a 51-yard completion to Julio Jones in the second quarter.

> Against Indianapolis (9/26), completed 18 of 27 passes for 197 yards with three touchdowns and two interceptions for a passer rating of 94.2. It was his 24th career game with at least three touchdown passes. He also tied his career high with 56 rushing yards on five attempts. He converted a third down with a 17-yard run in the first quarter and added a 28-yard run in the third quarter. All three touchdown passes were delivered to players with whom he had never previously connected for a touchdown: a six-yard touchdown pass to wide receiver Chester Rogers in the first quarter, an 18-yarder to wide receiver Nick Westbrook-Ikhine in the second quarter and a 10-yarder to running back Jeremy McNichols in the fourth quarter.

➤ At New York Jets (10/3), completed 30 of 49 passes for 298 yards with one touchdown and no interceptions (85.2 passer rating). His 49 attempts tied for the second-highest total of his career and were his most since his career-high 58 attempts at the Jets as a member of the Dolphins on Nov.



Page 41

29, 2015. His 30 completions tied for the fifth-highest total of his career. He helped tie the score in the final minute of the fourth quarter with a two-yard touchdown pass to Cameron Batson. He also completed a pass to MyCole Pruitt for a two-point conversion in the fourth quarter.

> At Jacksonville (10/10), completed 14 of 22 passes for 197 yards and a touchdown without throwing an interception (107.6 passer rating). He completed a 14-yard touchdown pass to MyCole Pruitt in the second quarter. He added 21 rushing yards on three attempts. The win improved his record to 10-2 within the AFC South since he became the Titans' starter in 2019.

Against Buffalo (10/18), completed 18 of 29 passes for 216 yards with one interception and added a rushing touchdown on Monday Night Football. In the second half, he was 14-of-17 for 145 yards with no interceptions (102.2 passer rating). He completed a 48-yard pass to Julio Jones in the second quarter and rushed for a four-yard touchdown in the second quarter. He was credited with his 24th career game-winning drive and his 11th game-winning drive since joining the Titans in 2019. He completed all five of his pass attempts for 58 total yards during the go-ahead drive in the fourth quarter.

Against Kansas City (10/24), completed 21 of 27 passes for 270 yards with one touchdown and one interception. He added two rushing attempts for six yards and a touchdown. His 105.2 passer rating gave him his 21st performance with the Titans in which he recorded at least a 100.0 passer rating, which ranks third in franchise history after passing Marcus Mariota (20) and trailing only Steve McNair (40) and Warren Moon (33). He had a streak of 21 consecutive pass completions before his first incompletion in the second quarter. He completed his last 10 passes in the previous game against Buffalo (Oct. 18) and his first 11 passes against the Chiefs. He rushed for a two-yard touchdown in the second quarter, notching his third rushing touchdown of 2021 and the 20th rushing touchdown of his career. It was his second game of 2021 and his 12th career game in which he had at least one passing touchdown and at least one rushing touchdown. In the second quarter, he found A.J. Brown for a 46-yard completion, and five plays later, he connected with Brown on a 24-yard touchdown pass.

> At Indianapolis (10/31), completed 23 of 33 passes for 265 yards with three touchdowns and two interceptions for a passer rating of 98.7. He added 26 rushing yards on two attempts. He threw a six-yard touchdown pass to Geoff Swaim and a 57-yard touchdown pass to A.J. Brown in the second quarter, and he tossed a five-yard touchdown pass to Nick Westbrook-Ikhine in the third quarter. He registered his second game of 2021 with three (or more) touchdown passes and the 24th such performance of his career. He was credited with his 25th career game-winning drive, including 12 game-winning drives since joining the Titans in 2019.

> At Los Angeles Rams (11/7), completed 19 of 27 passes for 143 yards with one touchdown and one interception (79.7 passer rating) on Sunday Night Football. He added a rushing touchdown. In the second quarter, he competed a two-yard touchdown pass to Geoff Swaim and rushed for a one-yard touchdown to convert a fourth down. Reached four rushing touchdowns for the third consecutive season. Prior to joining the Titans, his career high for rushing touchdowns in a season was two touchdowns as a rookie in 2012. He registered his third game of 2021 and the 13th game of his career with at least one passing touchdown and at least one rushing touchdown.

➢ Against New Orleans (11/14), completed 19 of 27 passes for 213 yards with one touchdown and no interceptions. He registered a 105.9 passer rating, improving his record to 19-3 in contests with a 100-plus passer rating since joining the Titans in 2019. He tossed a two-yard touchdown pass to MyCole Pruitt in the third quarter and rushed for a one-yard touchdown in the second quarter. He logged his fourth game of 2021 and the 14th game of his career with at least one passing touchdown and at least one rushing touchdown.

Against Houston (11/21), passed for 323 yards to record his 24th career 300-yard passing game and his eighth such performance since joining the Titans in 2019. His eight 300-yard games with the Titans put him in a tie with Marcus Mariota for fourth place in franchise history. He completed an 18-yard touchdown pass to Dez Fitzpatrick in the third quarter. His 52 pass attempts were the second-most passes of his career. It was the most passes attempted by a Titans quarterback since Ryan Fitzpatrick's 58 attempts in an overtime game against the Arizona Cardinals on Dec. 15, 2013. His 35 completions tied for the most in his career (35 against Minnesota on Dec. 21, 2014) and were the most passes completed by a Titans quarterback since Fitzpatrick's 36 completions against the Cardinals (Dec. 15, 2013). Tannehill's 35 completions tied for seventh in franchise history for a single game. He went over the 4,000-yard mark in pass attempts for his career (4,046).

> At New England (11/28), competed 11 of 21 passes for 93 yards with one touchdown and one interception. In the first half, he was 10-of-13



passing for 79 yards and one touchdown for a 117.1 passer rating. He completed his first eight passes of the game before his first incompletion in the second quarter. Also in the second quarter, he tossed a one-yard touchdown pass to Nick Westbrook-Ikhine. He added 24 rushing yards on five attempts.

➢ Against Jacksonville (12/12), completed 20 of 31 passes for 191 yards with no interceptions (81.5 passer rating). He rushed for 29 yards and three first downs on four attempts. His rushing performance included a 17-yard gain in the first quarter and a five-yard touchdown in the third quarter.

> At Pittsburgh (12/19), completed 23 of 32 passes for 153 yards with one interception and added five rushing attempts for 18 yards and a touchdown. He recorded his seventh rushing touchdown of the season on a one-yard run in the first quarter, tying the career high he set in 2020. He reached the 3,000-yard passing mark (3,118) for the second consecutive season and for the sixth time in his career. He also eclipsed 30,000 career passing yards, becoming the 51st player in NFL history to reach the mark.

Against San Francisco (12/23), completed 22 of 29 passes for 209 yards with one touchdown and no interceptions. He registered a passer rating of 106.8, earning his 45th career game with a passer rating of at least 100.0 and his 23rd such performance since joining the Titans in 2019. He added 22 rushing yards on three attempts, including a 23-yard scramble in the final two minutes of the fourth quarter to help set up the game-winning field goal. He was credited with the 26th game-winning drive of his career, including a league-high 13 game-winning drives since joining the Titans in 2019. In the fourth guarter, he recorded a 42-yard completion to A.J. Brown to convert a third-and-23, and four plays later, he found Brown for an 18-yard touchdown. On third down, he was 11-of-13 (84.6 percent) for 149 yards with a passer rating of 114.4. He converted a career-high nine third downs on passing attempts. He previously had two career games in which he converted eight third downs on passing attempts, most recently against Detroit on Dec. 20, 2020. With his passing touchdown, he extended his streak to 13 consecutive games with at least one passing or rushing touchdown. He notched his 30th total win since joining the Titans in 2019, including 28 wins in the regular season and a pair of victories in the postseason.

Against Miami (1/2), completed 13 of 18 passes for 120 yards with no interceptions and two touchdowns against his former team (127.1 passer rating). He registered his third game of 2021 with at least two touchdown passes, completing a one-yard touchdown pass to Geoff Swaim in the first quarter and a 15-yard touchdown pass to Anthony Firkser in the fourth quarter. His 29th win as a starter in regular-season games with the Titans gave him more wins than any other starting signal caller in franchise history over the player's first three years with the club. He eclipsed the benchmark set by George Blanda, who won 28 regular season starts for the Oilers from 1960 to 1962. He tied Marcus Mariota (29) for sixth place on the team's all-time wins list for starting quarterbacks. With the division-clinching win, he became the franchise's first starting quarterback since Warren Moon (1987 to 1993) to direct his team to the playoffs in at least three consecutive seasons.

> At Houston (1/9), completed 23 of 32 passes for 287 yards with four touchdowns and no interceptions. His four touchdown passes tied his career high, and his 138.9 passer rating was the fifth-best of his career in a game with the qualifying minimum of 20 attempts. He completed three touchdown passes in second quarter, marking the second occasion of his career with three touchdown passes in a single quarter (first quarter against Houston on Oct. 25, 2015). His second-quarter scoring tosses included a five-yard



one touchdown and three interceptions in a divisional playoff contest. His 220 passing yards established a postseason career high, surpassing his

209 yards at Kansas City on Jan. 19, 2020. He tossed a 33-yard touchdown

pass to A.J. Brown in the third quarter, and his completions also included a

41-yard pass to Brown in the second quarter and a 40-yard pass to Brown

in the third quarter. With his seventh career postseason touchdown pass

with the Titans, he passed Steve McNair (six) for sole possession of second

place on the franchise's postseason list behind only Warren Moon (15). He

extended his streak to a career-best 16 consecutive regular-season and/or

postseason games with at least one passing or rushing touchdown. He also

moved past Marcus Mariota (463 postseason passing yards) for fifth on the franchise's all-time postseason list with 534 passing yards in the playoffs.

his performance, he was named the AFC Offensive Player of the Week for the third time in his career.
> Against Cincinnati (1/22), completed 15 of 24 passes for 220 yards with

touchdown to Anthony Firkser, a 14-yarder to A.J. Brown and a four-yarder

to Nick Westbrook-Ikhine, and he added a three-yard touchdown pass to Julio Jones in the fourth quarter, which proved to be the difference in the

28-25 win. In the fourth quarter, he escaped pressure to complete a 36-

yard pass to Nick Westbrook-Ikhine and convert a third down. With 3,734

passing yards in 2021, he became the only quarterback other than Warren

Moon (1989–1991) to record multiple seasons with at least 3,500 passing

yards with the franchise. His 2021 passing yardage total ranked fourth in

franchise history. His 531 passing attempts in 2021 ranked third in franchise

history, as did his 357 completions and his 67.2 completion percentage. For

			-		Pa	assing											R	ushing		
Date/Opp	W-L	G/S	Att	Cmp	Pct	Yds	Yd/Att	TD	TD%	Int	Int%	Lg	Sack	Lost	Rate	Att	Yds	Avg	Lg	TD
9/12 vs. Ari	L	QB	35	21	60.0	212	6.06	1	2.9	1	2.9	39	6	56	74.9	2	17	8.5	16	1
9/19 at Sea	W	QB	40	27	67.5	347	8.68	0	0.0	0	0.0	51	3	27	94.5	4	27	6.8	19	0
9/26 vs. Ind	W	QB	27	18	66.7	197	7.30	3	11.1	2	7.4	26	1	9	94.2	5	56	11.2	28	0
10/3 at NYJ	L	QB	49	30	61.2	298	6.08	1	2.0	0	0.0	27	7	45	85.2	3	9	3.0	7	0
10/10 at Jax	W	QB	22	14	63.6	197	8.95	1	4.5	0	0.0	26	3	13	107.6	3	21	7.0	8	0
10/18 vs. Bu	fW	QB	29	18	62.1	216	7.45	0	0.0	1	3.4	48	0	0	70.5	2	3	1.5	4t	1
10/24 vs. KC	W	QB	27	21	77.8	270	10.00	1	3.7	1	3.7	46	1	9	105.2	2	6	3.0	4	1
<u>10/31 at Ind</u>	W	QB	33	23	69.7	265	8.03	3	9.1	2	6.1	57t	3	18	98.7	2	26	13.0	13	0
11/7 at LAR	W	QB	27	19	70.4	143	5.30	1	3.7	1	3.7	16	3	18	79.7	2	3	1.5	2	1
11/14 vs. NO	W	QB	27	19	70.4	213	7.89	1	3.7	0	0.0	50	2	15	105.9	5	1	0.2	2	1
11/21 vs. Ho	u L	QB	52	35	67.3	323	6.21	1	1.9	4	7.7	46	2	6	58.4	2	3	1.5	3	0
11/28 at NE	L	QB	21	11	52.4	93	4.43	1	4.8	1	4.8	24	2	8	60.2	5	24	4.8	11	0
12/12 vs. Jax	< W	QB	31	20	64.5	191	6.16	0	0.0	0	0.0	24	4	30	81.5	4	29	7.3	17	1
12/19 at Pit	L	QB	32	23	71.9	153	4.78	0	0.0	1	3.1	18	4	36	68.9	5	18	3.6	11	1
12/23 vs. SF	W	QB	29	22	75.9	209	7.21	1	3.4	0	0.0	42	4	21	106.8	3	22	7.3	23	0
1/2 vs. Mia	W	QB	18	13	72.2	120	6.67	2	11.1	0	0.0	28	1	10	127.1	4	7	1.8	5	0
1/9 at Hou	W	QB	32	23	71.9	287	8.97	4	12.5	0	0.0	36	1	6	138.9	2	-2	-1.0	-1	0
Postseason																				
1/22 vs Cin	L	QB	24	15	62.5	220	9.17	1	4.2	3	12.5	41	1	7	66.7	3	12	4.0	8	0
Tannehill's (	Caree	er <u>Reg</u>	ular S	Season	Statisti	cs (201	2-18 wit	h Mia	ami):											
					Pa	assing			-							Rushing				

						assing												usining		
Year	G	S	Att	Cmp	Pct	Yds	Yd/Att	TD	TD%	Int	Int%	Lg	Sack	Lost	Rate	Att	Yds	Avg	Lg	TD
2012	16	16	484	282	58.3	3,294	6.8	12	2.5	13	2.7	80	35	234	76.1	49	211	4.3	31	2
2013	16	16	588	355	60.4	3,913	6.7	24	4.1	17	2.9	67	58	399	81.7	40	238	6.0	48	1
2014	16	16	590	392	66.4	4,045	6.9	27	4.6	12	2.0	50	46	337	92.8	56	311	5.6	40	1
2015	16	16	586	363	61.9	4,208	7.2	24	4.1	12	2.0	54	45	420	88.7	32	141	4.4	28	1
2016	13	13	389	261	67.1	2,995	7.7	19	4.9	12	3.1	74	29	216	93.5	39	164	4.2	18	1
2017	0	0						h	njured F	Reserv	/e									
2018	11	11	274	176	64.2	1,979	7.2	17	6.2	9	3.3	75	35	279	92.7	32	145	4.5	20	0
2019	12	10	286	201	70.3	2,742	9.6	22	7.7	6	2.1	91	31	212	117.5	43	185	4.3	25	4
2020	16	16	481	315	65.5	3,819	7.9	33	6.9	7	1.5	75	24	173	106.5	43	266	6.2	45	7
<u>2021</u>	17	17	531	357	67.2	3,734	7.0	21	4.0	14	2.6	57t	47	327	89.6	55	270	4.9	28	7
Totals	133	131	4,209	2,702	64.2	30,729	7.3	199	4.7	102	2.4	91t	350	2,597	91.7	389	1,931	5.0	48	24
1																				

# Tannehill's Career Postseason Statistics:

					Pa	assing											R	ushing		I
Year	G	S	Att	Cmp	Pct	Yds	Yd/Att	TD	TD%	Int	Int%	Lg	Sack	Lost	Rate	Att	Yds	Avg	Lg	TD
2016	0	0	0	0	-	0	-	0	-	0	-	-	0	0	-	0	0	-	-	0
2019	3	3	60	36	60.0	369	6.2	5	8.3	1	1.7	45	5	40	98.5	13	35	2.7	9	1
2020	1	1	26	18	69.2	165	6.3	1	3.8	1	3.8	35	1	7	83.0	2	6	3.0	4	0
<u>2021</u>	1	1	24	15	62.5	220	9.2	1	4.2	3	12.5	41	1	7	66.7	3	12	4.0	8	0
Totals	5	5	110	69	62.7	754	6.9	7	6.4	5	4.5	45t	7	54	85.2	18	53	2.9	9	1

### Tannehill's Regular Season Single-Game Highs: Attempts - 58 at N.Y. Jets (11/29/15) Completions - 35 (Twice, last vs. Houston, 11/21/21) Passing Yards - 431 at Arizona (9/30/12) Touchdown Passes - 4 (Five times, last at Houston, 1/9/22) Long Completion - 91t at Oakland (12/8/19) Completion Percentage - 79.3 vs. L.A. Chargers (10/20/19) Passer Rating - 155.3 vs. Oakland (9/23/18) Rushing Attempts - 8 (Twice, last at N.Y. Jets, 9/16/18) Rushing Yards - 56 (Twice, last vs. Indianapolis, 9/26/21) Long Rush - 48 at Pittsburgh (12/8/13) Rushing Touchdowns - 2 (Three times, last at Houston, 1/3/21)

Completions - 21 at Kansas City (1/19/20) Passing Yards - 220 vs. Cincinnati (1/22/22) Touchdown Passes - 2 (Twice, last at Kansas City, 1/19/20) Long Completion - 45t at Baltimore (1/11/20) Completion Percentage - 69.2 vs. Baltimore (1/10/21) Passer Rating - 108.1 at Kansas City (1/19/20) Rushing Attempts - 6 at Baltimore (1/11/20)

Rushing Touchdowns - 1 at Baltimore (1/11/20)

Tannehill's Playoff Single-Game Highs:

Rushing Yards - 13 at Baltimore (1/11/20)

Long Rush - 9 at Baltimore (1/11/20)

Attempts - 31 at Kansas City (1/19/20)

# RYAN TANNEHILL'S STARTING RECORD WHEN ...

					- 24
	Re	gular Sea	son	Play	offs
Record When Tannehill	2021	2019-21	Career	2021	Career
Starts at quarterback	12-5	30-13	72-59	0-1	2-3
Starts vs. division opponents	5-1	13-3	26-22	0-0	0-0
Passes for 300 or more yards	1-1	5-3	11-13	0-0	0-0
Completes 1 or more TD passes	<b>9</b> -4	26-12	63-43	0-1	2-3
Completes 2 or more TD passes	<b>5</b> 4-0	19-5	46-17	0-0	1-1
Completes 3 or more TD passes	<b>3</b> -0	9-2	20-5	0-0	0-0
Starts and passes for no INTs	7-1	20-4	45-19	0-0	1-1
Completes 70.0% of his passes	6-1	16-1	35-6	0-0	0-0
Has a passer rating of 80.0+	10-1	27-8	64-28	0-0	1-1
Has a passer rating of 90.0+	9-0	26-5	58-13	0-0	1-1
Has a passer rating of 100.0+	6-0	22-3	40-7	0-0	1-1
Sacked 0 times	1-0	4-0	7-3	0-0	0-0
Rushes for 1 or more TDs	5-2	10-5	12-9	0-0	1-0
Rushes for 2 or more TDs	0-0	3-0	3-0	0-0	0-0
Rushes and Passes for 1 TD	3-1	8-4	9-5	0-0	1-0

# **A NEW START**

Since **Ryan Tannehill's** first start with the Titans, which took place Oct. 20, 2019 against the Los Angeles Chargers, he has been one of the NFL's passing leaders in several categories. He is in the NFL's top 10 in passer rating in that time period.

Highest passer rating since Ryan Tannehill became the Titans starter in Week 7 of 2019 (minimum 224 attempts):

Play	/er	Att	Cmp	Pct	Yds	TD	Int	Rating
1.	Drew Brees	720	521	72.4%	5,513	49	8	112.3
2.	Aaron Rodgers	1,407	954	67.8%	10,826	103	11	111.8
3.	Deshaun Watson	838	575	68.6%	7,031	47	16	105.0
4.	Kirk Cousins	1,366	920	67.3%	10,715	85	23	104.6
5.	Patrick Mahomes	1,500	998	66.5%	11,506	87	23	102.4
6.	Ryan Tannehill	1,282	860	67.1%	10,151	76	26	102.3
7.	Russell Wilson	1,285	847	65.9%	9,731	82	24	102.1
8.	Matthew Stafford	1,247	824	66.1%	10,082	77	30	101.4
9.	Dak Prescott	1,203	802	66.7%	9,323	65	19	101.4
10.	Lamar Jackson	964	626	64.9%	7,259	67	23	100.8

# **QB WINNING PERCENTAGE SINCE 2019**

From the time he took over as the starting quarterback for the Titans in Week 7 of the 2019 season through the end of the 2021 campaign, **Ryan Tannehill** built a 30-13 record. His .698 winning percentage ranked fifth in the NFL among all signal callers with at least 25 starts during that time.

Highest winning percentage by starting quarterbacks from 2019 to 2021 (minimum 25 starts):

Qua	arterback	Starts	W	L	т	Win Pct.
1.	Aaron Rodgers	48	39	9	0	.813
2.	Patrick Mahomes	46	37	9	0	.804
3.	Lamar Jackson	42	31	11	0	.738
4.	Tom Brady	49	36	13	0	.735
5.	Ryan Tannehill	43	30	13	0	.698
6.	Josh Allen	49	34	15	0	.694
7.	Jimmy Garoppolo	37	25	12	0	.676
8.	Ben Roethlisberger	33	21	12	0	.636
9.	Russell Wilson	46	29	17	0	.630
10.	Dak Prescott	37	21	16	0	.568

# **QB WINS, FIRST THREE SEASONS**

In leading the Titans to a 12-5 record during the 2021 regular season, Titans quarterback **Ryan Tannehill** improved to 30-13 as a starter since he was traded from the Dolphins to the Titans in 2019. He started every game from Week 7 of his initial season in Tennessee through the 2021 finale.

Tannehill is off to one of the best beginnings to any quarterback's tenure in franchise history. He has more regular season wins—30—than any other starting signal caller in franchise history over the player's first three years with the club, surpassing **George Blanda**, who won 28 regular season starts for the Oilers from 1960 to 1962.

Tannehill moved past **Marcus Mariota** (29 wins) and into a tie with **Vince Young** (30) for fifth place on the team's all-time wins list for starting quarterbacks. He trails only **Steve McNair** (76), **Warren Moon** (70), **Dan Pastorini** (53) and Blanda (44).

Most wins by a starting quarterback in his first three regular seasons with the Titans/Oilers franchise:

			۱	Nins in		
Qua	arterback	Years 1-3	Year 1	Year 2	Year 3	Total
1.	Ryan Tannehill	2019-2021	7	11	12	30
2.	George Blanda	1960-1962	8	9	11	28
3.	Marcus Mariota	2015-2017	3	8	9	20
4.	Vince Young	2006-2008	8	9	1	18
5.	Kenny Stabler	1980-1981	11	5	-	16
	Pete Beathard	1967-1969	7	3	6	16
7.	Kerry Collins	2006-2008	0	1	12	13
8.	Steve McNair	1995-1997	2	2	8	12
	Warren Moon	1984-1986	3	4	5	12
10.	Matt Hasselbeck	2011-2012	9	2	-	11
	Chris Chandler	1995-1996	5	6	-	11

# **RUSHING EFFICIENCY AMONG QBs**

Titans quarterback **Ryan Tannehill's** ability to rush efficiently has reaped benefits since he arrived in Tennessee. From 2019 through 2021, he had 69 first downs on 106 total non-kneel-down rushing attempts, and in that time period, his 65.1 percent conversion rate was the best in the league among signal callers with 50 such attempts.

Tannehill also ranked third in the NFL from 2019 through 2021 with 18 rushing touchdowns. Only **Josh Allen** (23) and **Kyler Murray** (20) had more.

Highest percentage of rushing attempts for first downs by quarterbacks from 2019 to 2021 (kneel-downs excluded; minimum 50 non-kneel-down attempts):

0	utoub colu	Rush	Vanda	TD	First	First Down
Qua	rterback	Att	Yards	TD	Down	Pct.
1.	Ryan Tannehill	106	754	18	69	65.1
2.	Justin Herbert	95	557	8	48	50.5
3.	Baker Mayfield	94	466	5	45	47.9
4.	Patrick Mahomes	130	952	6	61	46.9
	Josh Allen	286	1738	23	134	46.9
6.	Teddy Bridgewater	84	442	7	38	45.2
7.	Carson Wentz	149	758	7	67	45.0
8.	Sam Darnold	90	534	9	40	44.4
9.	Aaron Rodgers	78	473	7	34	43.6
10.	Jalen Hurts	188	1153	13	81	43.1

Most rushing touchdowns by quarterback from 2019 to 2021:

Qua	rterback	Rush TD	
1.	Josh Allen	23	
2.	Kyler Murray	20	
3.	Ryan Tannehill	18	
4.	Cam Newton	17	
5.	Lamar Jackson	16	
6.	Taysom Hill	14	
7.	Jalen Hurts	13	
8.	Deshaun Watson	10	
9.	Sam Darnold	9	
10.	Jacoby Brissett	8	
	Tom Brady	8	
	Justin Herbert	8	

# **2020 NFL PASSING LEADERS**

 $\ensuremath{\textbf{Ryan}}$  Tannehill finished among the 2020 NFL passing leaders in several categories.

# Highest passer rating in 2020 (qualifiers only):

Play	/er	Team	Passer Rating
1.	Aaron Rodgers	Green Bay Packers	121.5
2.	Deshaun Watson	Houston Texans	112.4
3.	Patrick Mahomes	Kansas City Chiefs	108.2
4.	Josh Allen	Buffalo Bills	107.2
5.	Ryan Tannehill	Tennessee Titans	106.5
6.	Drew Brees	New Orleans Saints	106.4
7.	Russell Wilson	Seattle Seahawks	105.1
8.	Kirk Cousins	Minnesota Vikings	105.0
9.	Tom Brady	Tampa Bay Buccanee	ers 102.2
10.	Derek Carr	Las Vegas Raiders	101.4

# Most touchdown passes in 2020:

Play	yer	Team	TD Passes
1.	Aaron Rodgers	Green Bay Packers	48
2.	Russell Wilson	Seattle Seahawks	40
	Tom Brady	Tampa Bay Buccaneers	s 40
4.	Patrick Mahomes	Kansas City Chiefs	38
5.	Josh Allen	Buffalo Bills	37
6.	Kirk Cousins	Minnesota Vikings	35
7.	Ryan Tannehill	Tennessee Titans	33
	Deshaun Watson	Houston Texans	33
	Ben Roethlisberger	Pittsburgh Steelers	33
10.	Justin Herbert	Los Angeles Chargers	31

### Highest passing average in 2020 (yards per attempt):

Pla	yer	Team	Yards/Att	
1.	Deshaun Watson	Houston Texans	8.9	
2.	Kirk Cousins	Minnesota Vikings	8.3	
3.	Aaron Rodgers	Green Bay Packers	8.2	
4.	Patrick Mahomes	Kansas City Chiefs	8.1	
5.	Josh Allen	Buffalo Bills	7.9	
	Ryan Tannehill	Tennessee Titans	7.9	
	Derek Carr	Las Vegas Raiders	7.9	
8.	Ryan Fitzpatrick	Miami Dolphins	7.8	
9.	Matthew Stafford	Detroit Lions	7.7	
	Philip Rivers	Indianapolis Colts	7.7	

## Highest touchdown-to-interception ratio in 2020:

Player		Team	TDs per INT
1.	Aaron Rodgers	Green Bay Packers	9.60
2.	Patrick Mahomes	Kansas City Chiefs	6.33
3.	Ryan Tannehill	Tennessee Titans	4.71
	Deshaun Watson	Houston Texans	4.71
5.	Drew Brees	New Orleans Saints	4.00
6.	Josh Allen	Buffalo Bills	3.70
7.	Tom Brady	Tampa Bay Buccaneer	s 3.33
8.	Ben Roethlisberger	Pittsburgh Steelers	3.30
9.	Baker Mayfield	Cleveland Browns	3.25
10.	Gardner Minshew	Jacksonville Jaguars	3.20



# SINGLE-SEASON FRANCHISE RECORDS

**Ryan Tannehill** has enjoyed one of the finest three-year statistical runs of any quarterback in Titans/Oilers franchise history. His performances have ranked among the franchise greats in several passing categories, including his 3,734 passing yards in 2021 (fourth in franchise history) and 67.2 completion percentage (third).

In 2019, Tannehill's passer rating of 117.5 ranked first in the NFL and was one of three major single-season passing records he set for the franchise. He also established new benchmarks for completion percentage (70.3) and passing average (9.6).

# Single-season passing yardage leaders, franchise history:

Play	yer	Season	Pass Yards	
1.	Warren Moon	1991	4,690	
2.	Warren Moon	1990	4,689	
3.	Ryan Tannehill	2020	3,819	
4.	Ryan Tannehill	2021	3,734	
5.	Warren Moon	1989	3,631	

## Single-season touchdown pass leaders, franchise history:

Pla	yer	Season	TD Passes	
1.	George Blanda	1961	36	
2.	Ryan Tannehill	2020	33	
	Warren Moon	1990	33	
4.	George Blanda	1962	27	
5.	Marcus Mariota	2016	26	

# Single-season passer rating leaders, franchise history:

Pla	yer	Season	Rating
1.	Ryan Tannehill	2019	117.5
2.	Ryan Tannehill	2020	106.5
3.	Steve McNair	2003	100.4
4.	Warren Moon	1990	96.8
5.	Marcus Mariota	2016	95.6

### Single-season completion percentage leaders, franchise history:

Player		Season	Comp Pct
1.	Ryan Tannehill	2019	70.3
2.	Marcus Mariota	2018	68.9
3.	Ryan Tannehill	2021	67.2
4.	Cody Carlson	1992	65.6
5.	Ryan Tannehill	2020	65.5

# Single-season passing average leaders (yards per attempt), franchise history:

Player		Season	Yards/Att	
1.	Ryan Tannehill	2019	9.6	
2.	George Blanda	1961	9.2	
3.	Steve McNair	2003	8.0	
	Warren Moon	1990	8.0	
5.	Ryan Tannehill	2020	7.9	
	Warren Moon	1988	7.9	

# Single-season <u>combined passing and rushing touchdown</u> leaders, franchise history:

yer	Season	Pass + Rush TD	
Ryan Tannehill	2020	40	
George Blanda	1961	36	
Warren Moon	1990	35	
Ryan Tannehill	2021	28	
Steve McNair	2003	28	
Marcus Mariota	2016	28	
George Blanda	1960	28	
	Ryan Tannehill George Blanda Warren Moon Ryan Tannehill Steve McNair Marcus Mariota	Ryan Tannehill2020George Blanda1961Warren Moon1990Ryan Tannehill2021Steve McNair2003Marcus Mariota2016	Ryan Tannehill         2020         40           George Blanda         1961         36           Warren Moon         1990         35           Ryan Tannehill         2021         28           Steve McNair         2003         28           Marcus Mariota         2016         28

Page 45

# TANNEHILL'S CAREER 300-YARD PASSING GAMES

									1. A. M
Date	Орр	W/L	Att	Cmp	Pct	Yds	TD	Int	Rtg
9/30/12	at Arizona	L	41	26	63.4	431	1	2	86.5
12/21/14	Minnesota	W	47	35	74.5	396	4	1	118.7
12/8/19	at Oakland	W	27	21	77.8	391	3	1	140.4
12/6/20	Cleveland	L	45	29	64.4	389	3	1	104.8
9/18/16	at New England	L	45	32	71.1	387	2	2	93.5
10/18/20	Houston	W	41	30	73.2	366	4	1	122.6
9/20/15	at Jacksonville	L	44	30	68.2	359	2	0	108.0
11/29/15	at N.Y. Jets	L	58	33	56.9	351	3	1	84.8
1/3/16	New England	W	38	25	65.8	350	2	0	112.8
9/19/21	at Seattle	W	40	27	67.5	347	0	0	94.5
12/14/14	at New England	L	47	29	61.7	346	1	2	73.5
11/3/19	at Carolina	L	39	27	69.2	331	1	2	82.3
12/1/13	at N.Y. Jets	W	43	28	65.1	331	2	1	94.2
12/27/15	Indianapolis	L	38	26	68.4	329	0	1	84.2
11/21/21	Houston	L	52	35	67.3	323	1	4	58.4
9/27/20	at Minnesota	W	37	23	62.2	321	0	1	78.8
9/25/16	Cleveland	W	39	25	64.1	319	3	2	93.9
9/15/13	at Indianapolis	W	34	23	67.6	319	1	0	107.4
10/20/19	L.A. Chargers	W	29	23	79.3	312	2	1	120.1
12/15/13	New England	W	37	25	67.6	312	3	0	120.6
11/24/13	Carolina	L	42	28	66.7	310	1	1	86.4
11/8/15	at Buffalo	L	35	26	74.3	307	0	0	100.5
10/6/13	Baltimore	L	40	21	52.5	307	1	0	86.1
10/29/15	at New England	L	44	28	63.6	300	0	2	64.6

# **TEAM SINGLE-GAME PASSER RATING**

On Dec. 20, 2020, **Ryan Tannehill** recorded a 145.8 passer rating against the Detroit Lions. It qualified as the seventh best single-game passer rating in franchise history (minimum 20 attempts) and was Tannehill's second-highest passer rating in a qualifying game (155.3 vs. Oakland on Sept. 23, 2018).

On Sept. 20, 2020, Tannehill posted a 145.7 passer rating against the Jacksonville Jaguars that at the time ranked seventh in team history.

Highest single-game passer ratings in franchise history (min. 20 attempts):

Play	ver	Орр	Date	Att	Cmp	Yds	TD	Int	Rtg
1.	Chris Chandler	at Cin	9/24/95	26	23	352	4	0	158.3
2.	Marcus Mariota	GB	11/13/16	26	19	295	4	0	149.8
3.	Marcus Mariota	Jax	10/27/16	22	18	270	2	0	148.1
4.	Marcus Mariota	at Hou	11/26/18	23	22	303	2	0	147.7
5.	Steve McNair	Hou	10/12/03	27	18	421	3	0	146.8
6.	Warren Moon	at Cle	11/18/90	32	24	322	5	0	146.1
7.	<b>Ryan Tannehill</b>	Det	12/20/20	27	21	273	3	0	145.8
8.	Ryan Tannehill	Jax	9/20/20	24	18	239	4	0	145.7
9.	Warren Moon	Buf	11/26/90	22	16	300	2	0	145.1
10.	Chris Chandler	Den	11/26/95	26	18	280	3	0	143.1

# LEADING VETERAN QBS ON NEW TEAMS

In 2019, **Ryan Tannehill** set a new standard for veteran quarterbacks in their first year with a new team. Tannehill, who was acquired in a trade after seven years with the Miami Dolphins, had a passer rating of 117.5. No quarterback has ever finished with a passer rating that high in his first season with a new team after playing at least one year with another team.

**Brett Favre** held the distinction until 2019. In 2009, Favre's 107.2 passer rating with the Minnesota Vikings became the best figure in league annals by a veteran in his first campaign with a new club.

Highest passer rating in a veteran's first season with a new team (through 2019):

Player		Season	New Team	Former Team	Rating
1.	Ryan Tannehill	2019	Tennessee	Miami	117.5
2.	Brett Favre	2009	Minnesota	N.Y. Jets	107.2
3.	Peyton Manning	2012	Denver	Indianapolis	105.8
4.	Vinny Testaverde	1998	N.Y. Jets	Baltimore	101.6
5.	Kirk Cousins	2018	Minnesota	Washington	99.7
6.	Tyrod Taylor	2015	Buffalo	Baltimore	99.4
7.	Sam Bradford	2016	Minnesota	Philadelphia	99.3
8.	Len Dawson	1962	Dallas Texans	Cleveland	98.3
	Case Keenum	2017	Minnesota	L.A. Rams	98.3
10.	Brian Griese	2004	Tampa Bay	Miami	97.5

# SINGLE-SEASON NFL LEADERS

**Ryan Tannehill** established the fourth-highest single-season passer rating in NFL history in 2019. His 117.5 passer rating is surpassed in league annals by only **Aaron Rodgers'** 122.5 passer rating in 2011, **Peyton Manning's** 121.1 in 2004 and **Nick Foles'** 119.2 in 2013.

Meanwhile, his 9.6-yard passing average tied for eighth in NFL annals.

### NFL all-time single-season passer rating leaders (through 2019):

Play	/er	Team	Season	Rating
1.	Aaron Rodgers	Green Bay Packers	2011	122.5
2.	Peyton Manning	Indianapolis Colts	2004	121.1
3.	Nick Foles	Philadelphia Eagles	2013	119.2
4.	Ryan Tannehill	Tennessee Titans	2019	117.5
5.	Tom Brady	New England Patriots	2007	117.2
6.	Matt Ryan	Atlanta Falcons	2016	117.1
7.	Drew Brees	New Orleans Saints	2019	116.3
8.	Drew Brees	New Orleans Saints	2018	115.7
9.	Peyton Manning	Denver Broncos	2013	115.1
10.	Patrick Mahomes	Kansas City Chiefs	2018	113.8

### NFL all-time single-season passing average leaders (through 2019):

Player		Team	Season	Yds/Att
1.	Sid Luckman	Chicago Bears	1943	10.9
2.	Otto Graham	Cleveland Browns	1953	10.6
3.	Otto Graham	Cleveland Browns	1947	10.2
4.	Norm Van Brocklin	Los Angeles Rams	1954	10.1
5.	Ed Brown	Chicago Bears	1956	9.9
	Kurt Warner	St. Louis Rams	2000	9.9
7.	Otto Graham	Cleveland Browns	1949	9.8
8.	Chris Chandler	Atlanta Falcons	1998	9.6
	Ryan Fitzpatrick	Tampa Bay Buccaneers	2018	9.6
	Ryan Tannehill	Tennessee Titans	2019	9.6

# **2019 NFL PASSING LEADERS**

**Ryan Tannehill** led the NFL in 2019 with a 117.5 passer rating and a 9.6-yard passing average. He also placed third in completion percentage (70.3) and second in touchdown percentage (7.7).

Tannehill became the organization's only quarterback other than **Steve McNair** in 2003 to lead the NFL in passer rating. New Orleans' **Drew Brees** finished in second place behind Tannehill with a 116.3 passer rating.

### Highest passer rating in 2019 (qualifiers only):

Play	yer	Team	Passer Rating
1.	Ryan Tannehill	Tennessee Titans	117.5
2.	Drew Brees	New Orleans Saints	116.3
3.	Lamar Jackson	Baltimore Ravens	113.3
4.	Kirk Cousins	Minnesota Vikings	107.4
5.	Russell Wilson	Seattle Seahawks	106.3
6.	Matthew Stafford	Detroit Lions	106.0
7.	Patrick Mahomes	Kansas City Chiefs	105.3
8.	Jimmy Garoppolo	San Francisco 49ers	102.0
9.	Derek Carr	Oakland Raiders	100.8
10.	Dak Prescott	Dallas Cowboys	99.7

### Highest completion percentage in 2019 (qualifiers only):

Play	yer	Team	Comp. Pct.
1.	Drew Brees	New Orleans Saints	74.3
2.	Derek Carr	Oakland Raiders	70.4
3.	Ryan Tannehill	Tennessee Titans	70.3
4.	Kirk Cousins	Minnesota Vikings	69.1
	Jimmy Garoppolo	San Francisco 49ers	69.1
6.	Deshaun Watson	Houston Texans	67.3
7.	Matt Ryan	Atlanta Falcons	66.2
8.	Russell Wilson	Seattle Seahawks	66.1
	Lamar Jackson	Baltimore Ravens	66.1
10.	Philip Rivers	Los Angeles Chargers	66.0

### Highest passing average in 2019 (yards per attempt; qualifiers only):

Pla	yer	Team	Yards/Att.	
1.	Ryan Tannehill	Tennessee Titans	9.6	
2.	Matthew Stafford	Detroit Lions	8.6	
3.	Jimmy Garoppolo	San Francisco 49ers	8.4	
4.	Patrick Mahomes	Kansas City Chiefs	8.3	
5.	Dak Prescott	Dallas Cowboys	8.2	
	Jameis Winston	Tampa Bay Buccaneers	8.2	
7.	Kirk Cousins	Minnesota Vikings	8.1	
8.	Russell Wilson	Seattle Seahawks	8.0	
9.	Derek Carr	Oakland Raiders	7.9	
	Drew Brees	New Orleans Saints	7.9	

### Highest touchdown percentage in 2019 (qualifiers only):

Pla	yer	Team	TD Pct.
1.	Lamar Jackson	Baltimore Ravens	9.0
2.	Ryan Tannehill	Tennessee Titans	7.7
3.	Drew Brees	New Orleans Saints	7.1
4.	Matthew Stafford	Detroit Lions	6.5
5.	Russell Wilson	Seattle Seahawks	6.0
6.	Kirk Cousins	Minnesota Vikings	5.9
7.	Jimmy Garoppolo	San Francisco 49ers	5.7
8.	Patrick Mahomes	Kansas City Chiefs	5.4
9.	Jameis Winston	Tampa Bay Buccaneers	5.3
	Deshaun Watson	Houston Texans	5.3

# **GAMES WITH A 130 PASSER RATING**

During the 2019 campaign, **Ryan Tannehill** produced a streak of four consecutive games with a passer rating greater than 130. The run included a 133.9 passer rating against the Kansas City Chiefs (Nov. 10), a 155.8 against the Jacksonville Jaguars (Nov. 24), a 131.2 at the Indianapolis Colts (Dec. 1) and a 140.4 at the Oakland Raiders (Dec. 8).

In franchise history, no quarterback prior to Tannehill had ever produced four consecutive starts with a passer rating of 130 or better (minimum 10 attempts per game). **Marcus Mariota** (2016) was the most recent of six Titans/Oilers signal callers to do so for three games before Tannehill.

# Most consecutive games in a single season with a 130 passer rating, franchise history (minimum 10 attempts each game):

Pla	yer	Dates	Games	
1.	Ryan Tannehill	Nov. 10–Dec. 8, 2019	4	
2.	Marcus Mariota	Nov. 13–Nov. 27, 2016	3	
	Ryan Fitzpatrick	Nov. 10–Nov. 24, 2013	3	
	Steve McNair	Dec. 2–Dec. 16, 2001	3	
	Warren Moon	Oct. 22–Nov. 5, 1989	3	
	Dan Pastorini	Nov. 11–Nov. 22, 1979	3	
	George Blanda	Dec. 3–Dec. 17, 1961	3	

Tannehill joined **Russell Wilson** (2015) and **John Hadl** (1973) as the only players in NFL history to register four consecutive games with a minimum of 10 pass attempts and a passer rating of at least 130.

# Most consecutive games in a single season with a 130 passer rating, NFL history (through 2019; minimum 10 attempts each game):

Player		Team	Dates	Games		
1.	Ryan Tannehill	Tennessee	Nov. 10–Dec. 8, 2019	4		
	Russell Wilson	Seattle	Nov. 22–Dec. 13, 2015	4		
	John Hadl	L.A. Rams	Sept. 16–Oct. 7, 1973	4		
4.	(several tied)			3		

Tannehill registered a total of six single-game passer ratings of 130 or greater in only 10 starts during the 2019 regular season. He tied Wilson with the most such performances in 2019 and also tied for the most by any NFL starting quarterback in any season since 1960. Green Bay's **Aaron Rodgers** (2011) and Dallas' **Tony Romo** (2014) are the only other quarterbacks to accomplish the feat.

In franchise history, former Oilers quarterback **Chris Chandler** previously had the most season games with a 130-plus passer rating, with four in 1995.

Most starts by a quarterback with a passer rating of 130.0 or greater, 1960–2019:

Player		Season	Team	Games
1.	Ryan Tannehill	2019	Tennessee Titans	6
	Russell Wilson	2019	Seattle Seahawks	6
	Tony Romo	2014	Dallas Cowboys	6
	Aaron Rodgers	2011	Green Bay Packers	6
5.	(seven tied)		-	5

# MOST TD PASSES IN A POSTSEASON

During the 2019 playoffs, **Ryan Tannehill** completed at least one touchdown pass in all three of the team's games and totaled five touchdown passes. Tannehill tied **Warren Moon's** 1991 franchise record for the most touchdown passes in a single postseason.

### Most touchdown passes in a single postseason, franchise history:

Pla	yer	Season	TD Passes	
1.	Ryan Tannehill	2019	5	
	Warren Moon	1991	5	
3.	Marcus Mariota	2017	4	
	Warren Moon	1992	4	
	Dan Pastorini	1978	4	
6.	Steve McNair	2002	3	
	George Blanda	1960	3	

Page 47

# RYAN TANNEHILL'S GAME-WINNING DRIVES

In his NFL career, quarterback **Ryan Tannehill** has led 26 game-winning drives in the fourth quarter or overtime, including the regular season and postseason. That includes 13 total games with the Titans from 2019 to 2021.

Per the Elias Sports Bureau, a game-winning drive is defined as when a quarterback's team scores on an offensive possession to put the team ahead (whether tied or from behind) for good in the fourth quarter or overtime.

### Ryan Tannehill's game-winning drives:

. ...

2021 RECAP

**PLAYER NOTES** 

	Largest 4th Score, Start Drive		t Drive	Tannehill's Drive	Drive	Drive		Final
Date/Opp. C	tr Deficit/Tie	of Drive	Start	Stats (Att-Cmp-Yds, TD, Rushing)	Totals	End	Game-Winning Scoring Play	Score
Dolphins Care	er:							
11/25/12 at Sea	14-21	21-21	1:32	4-3-51, 0 TD, 1 rush for 15 yds	7-65-1:32	0:00	D. Carpenter 43-yard FG	24-21
9/22/13 vs. Atl	20-23	20-23	4:46	12-9-69, 1 TD, 0 rushes	13-75-4:08	0:38	Tannehill 1-yard pass to D. Sims	27-23
12/8/13 at Pit	24-28	24-28	4:31	3-3-25, 1 TD, 0 rushes	4-80-1:38	2:53	Tannehill 12-yard pass to C. Clay	34-28
12/15/13 vs. NE	17-20	17-20	4:07	8-6-66, 1 TD, 0 rushes	9-60-2:52	1:15	Tannehill 14-yard pass to M. Thigpen	24-20
12/1/14 at NYJ	6-13	13-13	5:42	5-4-43, 0 TD, 0 rushes	9-57-3:45	1:57	C. Sturgis 26-yard FG	16-13
11/15/15 at Phi	13-16	13-16	3:09 (3rd Q)	3-3-62, 1 TD, 0 rushes	7-87-3:14	14:55	Tannehill 4-yard pass to J. Landry	20-19
1/3/16 vs. NE	10-10	10-10	9:50	4-4-77, 1 TD, 0 rushes	6-82-2:52	6:58	Tannehill 2-yard pass to J. Cameron	20-10
9/25/16 vs. Cle	24-24	24-24	9:39 (OT)	1-1-32, 0 TD, 0 rushes	3-44-1:13	8:26	J. Ajayi 11-yard run	30-24
10/23/16 vs. Bu	f 14-17	14-17	7:45	1-1-18, 0 TD, 0 rushes	6-64-3:49	3:56	D. Williams 12-yard run	28-25
11/20/16 at LAF	R 0-10	7-10	2:11	5-5-53, 1 TD, 0 rushes	7-75-1:35	0:36	Tannehill 9-yard pass to D. Parker	14-10
9/23/18 vs. Oak	: 14-17	14-17	8:06	0-0-0, 0 TD, 1 rush for 18 yds	2-70-0:48	7:18	A. Wilson end around 52-yard pass to J. Grant	28-20
12/2/18 vs. Buf	14-17	14-17	12:00	3-3-25, 1 TD, 0 rushes	6-75-3:18	8:42	Tannehill 13-yard pass to K. Stills	21-17
12/9/18 vs. NE	28-33	28-33	0:07	1-1-69, 1 TD, 0 rushes	1-69-0:07	0:00	K. Drake 69-yard pass play by R. Tannehill	34-33
Titans Career:								
10/20/19 vs. LA	C 10-10	10-10 5	5:20 (3rd Q)	8-6-76, 1 TD, 1 rush for 2 yds	14-85-7:09	13:11	Tannehill 5-yard pass to T. Sharpe	23-20
10/27/19 vs. TB	20-23	20-23	13:49	11-9-85, 1 TD, 0 rushes	12-90-6:54	6:55	Tannehill 8-yard pass to A. Brown	27-23
11/10/19 vs. KC	20-29	27-32	1:21	3-2-43, 1 TD, 1 rush for 18 yds	4-61-0:58	14:37	Tannehill 23-yard pass to A. Humphries	35-32
9/14/20 at Den	13-14	13-14	3:05	7-5-40, 0 TD, 0 rushes	12-83-2:48	0:17	Gostkowski 25-yard FG	16-14
9/20/20 vs. Jax	30-30	30-30	3:29	4-2-10, 0 TD, 0 rushes	8-29-1:53	1:36	Gostkowski 49-yard FG	33-30
9/27/20 at Min	25-30	28-30	3:42	5-4-34, 0 TD, 0 rushes	9-44-1:58	1:44	Gostkowski 55-yard FG	31-30
10/18/20 vs. Ho	u 29-36	36-36	10:00 (OT)	2-2-55, 0 TD, 0 rushes	6-82-3:30	6:30	Henry 5-yard run	42-36
11/22/20 at Bal	13-21	24-24	7:58 (OT)	3-3-36, 0 TD, 0 rushes	6-73-2:37	5:21	Henry 29-yard run	30-24
1/3/21 at Hou	31-35	38-38	0:18	1-1-52, 0 TD, 0 rushes	3-56-0:18	0:00	Sloman 37-yard FG	41-38
9/19/21 at Sea	16-30	30-30	7:19 (OT)	0-0-0, 0 TD, 0 rushes	5-21-2:34	4:45	Bullock 36-yard FG	33-30
10/18/21 vs. Bu	f 24-31	27-31	8:01	5-5-58, 0 TD, 0 rushes	8-70-4:56	3:05	Henry 13-yard run	34-31
10/31/21 at Ind	21-24	31-31	5:48 (OT)	1-2-13, 0 TD, 0 rushes	4-5-1:45	4:03	Bullock 44-yard FG	34-31
12/23/21 vs. SF	17-17	17-17	2:16	2-2-10, 0 TD, 2 rushes for 22 yds	8-49-2:16	0:04	Bullock 44-yard FG	20-17

# **GAME-WINNING DRIVES SINCE 2019**

From the time **Ryan Tannehill** joined the Titans in 2019 through the end of the 2021 regular season, he directed 13 total game-winning drives. Only Raiders quarterback **Derek Carr** (14) has more in that time period.

In 2021, Tannehill was credited with four game-winning drives: at Seattle (Sept. 19), against Buffalo (Oct. 18), at Indianapolis (Oct. 31) and against San Francisco (Dec. 23).

Per the Elias Sports Bureau, a game-winning drive is defined as when a quarterback's team scores on an offensive possession to put the team ahead (whether tied or from behind) for good in the fourth quarter or overtime.

Quarterbacks with the most game-winning drives from 2019 to 2021 (regular season):

Pla	yer	GW Drives
1.	Derek Carr	14
2.	Ryan Tannehill	13
3.	Ben Roethlisberger	11
4.	Tom Brady	9
	Matthew Stafford	9
	Russell Wilson	9
7.	Josh Allen	8
	Kirk Cousins	8
	Justin Herbert	8
10.	(five tied)	7



# **BAUGH, MONTANA & TANNEHILL**

During the 2019 season, Titans quarterback **Ryan Tannehill** accomplished a statistical feat only reached previously by a pair of Pro Football Hall of Fame quarterbacks.

Tannehill's season statistics included a 70.3 completion percentage and an average of 9.6 yards per passing attempt.

In the history of the NFL, only two previous qualifying passers have enjoyed a season in which they completed at least 70.0 percent of their passes and averaged at least 9.0 yards per attempt: **Sammy Baugh** and **Joe Montana**.

Montana led the San Francisco 49ers to a Super Bowl XXIV title and won the NFL MVP award following a 1989 season in which he completed 70.2 percent of his passes (271 of 386) and averaged 9.1 yards per attempt (3,521 yards).

Baugh directed the Washington Redskins to the NFL Championship game in 1945, while completing 70.3 percent of his passes (128 of 182) and averaging 9.2 yards per attempt (1,669 yards).

Players in NFL history (through 2019) with a completion rate of at least 70.0 percent and a passing average of at least 9.0 yards per attempt (qualifiers only):

Player	Team	Year	Comp %	Yards/Att	
Ryan Tannehill	Tennessee	2019	70.3	9.6	
Joe Montana	San Francisco	1989	70.2	9.1	
Sammy Baugh	Washington	1945	70.3	9.2	

# **MORE TITANS QUARTERBACKS**

### 5 - QB LOGAN WOODSIDE 6-1, 213, 2nd Year, Toledo

Logan Woodside was re-signed by the Titans as a free agent during the 2019 offseason after spending three weeks on the Titans practice squad during the 2018 campaign.



> In 2021, he appeared in five games as a backup to Ryan Tannehill but did not attempt a pass.

> In 2020, he spent the entire year on the 53-

man roster as the Titans' backup quarterback behind Ryan Tannehill. He appeared in six games during the regular season, attempting three passes with one completion for seven yards. He added seven rushing attempts for 10 yards.

 $\succ$  He spent the entire 2019 season on the Titans' practice squad/injured list.

Prior to rejoining the Titans during the 2019 offseason, he had a stint with the Alliance of American Football League's San Antonio Commanders. In seven AAF games, he completed 116-of-201 passes for 1,385 yards and seven touchdowns.

> Woodside was originally selected by the Cincinnati Bengals in the seventh round (249th overall) of the 2018 NFL Draft.

> A native of Frankfort, Ky., he established program records at Toledo in passing yards (10,514), touchdowns (93), passing efficiency (162.87) and 300-yard games (17) during a four-year career. His 93 touchdown passes ranks fifth all-time in MAC history.

> As a senior for the Rockets in 2017, he led the MAC in completion percentage (64.2), passing efficiency (162.2), touchdowns (28), passing yards (3,882), yards per completion (14.7), and yards per attempt (9.45). He was named the MAC Offensive Player of the Year.

> Woodside attended Franklin County High School (Frankfort, Ky.) where he completed 138-of-212 passes for 2,951 yards and a school-record 41 touchdowns as a senior.



# TITANS RUNNING BACKS

No.	Name	Ht	Wt	Exp	College
41	Blasingame, Khari	6-0	233	3	Vanderbilt
44	Carter, Tory	6-0	229	R	Louisiana State
32	Evans, Darrynton	5-10	203	2	Appalachian State
7	Foreman, D'Onta	6-1	236	4	Texas
22	Henry, Derrick	6-3	247	6	Alabama
40	Hilliard, Dontrell	5-11	202	4	Tulane

# **#22 • RB DERRICK HENRY**

### 6-3, 247, 6th Year, Alabama <u>Click for complete bio</u>

Running back **Derrick Henry** completed his sixth NFL season in 2021. He was selected by the Titans with the 45th overall pick in the second round of the 2016 NFL Draft.

From his rookie season through 2021, Henry ranked second in the NFL with 6,797 rushing yards, trailing only Dallas Cowboys running back **Ezekiel** 

**Elliott** (7,386). Henry's 65 rushing touchdowns led the league over the same period. In franchise history, Henry finished 2021 ranked fourth in career rushing yards behind **Eddie George** (10,009), **Earl Campbell** (8,574) and **Chris Johnson** (7,965), and his rushing touchdowns were second behind only Campbell (73).

In 2021, Henry's season was affected by a foot injury that caused him to be placed on injured reserve for the final nine games of the regular season. Prior to the injury, he was leading the NFL with 937 rushing yards and 10 rushing touchdowns, numbers that still ranked ninth and tied for sixth, respectively, at the conclusion of the regular season. He returned to start in the team's divisional playoff contest and rushed for 62 yards and one score.

Henry was honored in 2021 with his first career nomination for the NFL's Walter Payton Man of the Year Award.

In 2020, Henry was named the Associated Press NFL Offensive Player of the Year after an historic campaign in which he totaled 378 rushing attempts for 2,027 yards and 17 touchdowns. His rushing yardage total established a new franchise record and led the NFL. As the eighth player in NFL annals to hit the 2,000-yard mark, his 2,027 yards finished fifth on the all-time single-season rushing charts. He was recognized with his second consecutive Pro Bowl, named first-team Associated Press All-Pro, and won the FedEx Ground Player of the Year Award for the second consecutive year.

Henry was a first-time team captain in 2020. He started all 16 regular season games for the first time and became the first player since **LaDainian Tomlinson** (2006-07) to lead the NFL in rushing yards in consecutive years. He was the first player in more than 50 years to lead the league in rushing yards, attempts and rushing touchdowns in consecutive seasons and the fifth player ever to do so. The most recent prior to him was Cleveland's **Leroy Kelly** from 1967 to 1968.

Henry's 17 rushing touchdowns in 2020 set a career high and finished as the second-best total in franchise history behind Campbell's 19 rushing touchdowns in 1979.

In 2019, Henry was named to his first Pro Bowl and added secondteam Associated Press All-Pro honors after leading the NFL in rushing. In 15 games, he totaled 1,540 yards on 303 carries (5.1 avg.), joining **Billy Cannon** (AFL, 1961), Campbell (1978-80) and Johnson (2009) as the only running backs in franchise history to lead their respective leagues in rushing. At the time, Henry's single-season total ranked fourth in franchise annals behind Johnson's 2009 total (2,006) and Campbell's 1979 (1,697) and 1980 (1,934) performances.

With 16 rushing touchdowns in 2019, Henry tied for the NFL lead (**Aaron Jones**). Adding his two receiving touchdowns, his 18 total touchdowns were third in the NFL and tied for second in franchise annals (19 by Campbell in 1979; 18 by **Bill Groman** in 1961).

TEAM NOTES

Henry's performance late in the 2019 season was instrumental in the

**2021 RECAP** 

DRAF

team's run to the AFC championship game. Over the final six games of the regular season plus three playoff appearances, Henry registered seven 100-yard games. During a three-game stretch (Dec. 29 at Houston, Jan. 4 at New England and Jan. 11 at Baltimore), he became the first player in NFL history to rush for at least 180 yards in three consecutive regular season and/or postseason games.

Henry authored his first career 1,000-yard season in 2018 and the 28th 1,000-yard rushing season in franchise history, totaling 1,059 yards and 12 touchdowns on 215 carries—all then-career highs.

His 2018 rushing yardage ranked second in the AFC to **Joe Mixon's** 1,168 yards, and he finished seventh in the NFL. Henry's 12 rushing touchdowns tied **James Connor** for third place in the NFL behind **Todd Gurley** (17) and **Alvin Kamara** (14).

Henry was named AFC Offensive Player of the Month for December 2018. His 625 rushing yards in the month were the most by any NFL player in any month during the season.

Against the Jacksonville Jaguars on Dec. 6, 2018, Henry recorded one of the greatest single games in franchise history in front of a national television audience. He broke Johnson's single-game franchise record (228) with 238 rushing yards, including a 99-yard touchdown run—one of his four touchdowns in the contest. He joined **Tony Dorsett** as the only two players in NFL history to rush for a 99-yard score.

In 2017, Henry shared time in the Titans backfield with **DeMarco Murray**. Henry led the team with 744 rushing yards on 176 carries, and he added 11 receptions for 136 yards and a touchdown. His five rushing touchdowns tied for second on the club.

As a rookie in 2016, Henry played in 15 games with one start, splitting reps in the backfield with Murray. He carried the ball 110 times for 490 yards and five touchdowns and added 137 yards on 13 receptions. Henry became the third rookie for the franchise in the "Titans era" to score at least five touchdowns in a season, joining **Vince Young** (seven rushing touchdowns in 2006) and Johnson (nine rushing and one receiving in 2008).

The Heisman Trophy winner played three seasons (2013–2015) at the University of Alabama, where he set numerous school and SEC records while helping his team win a National Championship in 2015. He played in 39 games and totaled 602 carries for 3,591 yards and 42 rushing touchdowns and added 285 yards on 17 career receptions with three receiving scores. During Alabama's victory over Clemson in the 2016 College Football Playoff National Championship, he broke **Shaun Alexander's** record for most career rushing yards in Alabama history.

In his final collegiate season, Henry rushed for an Alabama and Southeastern Conference record 2,219 yards, which led the nation and ranked fifth in FBS history. He recorded 100-yard rushing games 10 times and had four 200-yard games during the season. His 28 rushing touchdowns were a national best and an SEC record, snapping **Tim Tebow** and **Tre Mason's** old mark of 23. In addition to the Heisman, he also won the Doak Walker Award, Walter Camp Award and Maxwell Award, among a multitude of other honors.

Henry is a native of Yulee, Fla.

### 2021 Game Notes:

> Against Arizona (9/12), led the team with 58 rushing yards on 17 attempts, including a long of 19 yards. He added three receptions for 19 yards.

> At Seattle (9/19), rushed for 182 yards and three touchdowns on a career-high 35 carries. His 182 rushing yards ranked seventh in his career during the regular season. It marked his 24th career 100-yard rushing game, including regular season and playoffs. He also established a career





high with six receptions for 55 yards. He became the fourth player in NFL history with 10 career games with at least 150 rushing yards and two rushing touchdowns, joining Jim Brown (13), LaDainian Tomlinson (12) and Barry Sanders (10). His 237 scrimmage yards was the 10th-best total in franchise history and the fourth-highest output of his career. His 187 scrimmage yards in the second half and overtime (147 rushing, 40 receiving) were the most by a Titans player since Kenny Britt's 199 yards in the second half against Philadelphia on Oct. 24, 2010. In the third quarter, he reversed field for a nine-yard touchdown run. In the fourth quarter, he scored on a 60-yard run and then helped send the game to overtime at 30-30 with a one-yard touchdown run with 29 seconds remaining in regulation. It was the third performance for the team in its "Titans era" (1999 to present) in which a player had three rushing touchdowns in the second half. Eddie George accomplished the feat on Nov. 19, 2000 against Cleveland, and Henry did so for the first time on Dec. 29, 2019 at Houston. On his first touchdown of the day, he passed Chris Johnson (58) for third place on the team's all-time touchdowns list behind only Eddie George (74) and Earl Campbell (73). His 60-yard touchdown run in the fourth guarter was his seventh career touchdown run of 60 yards or longer, placing him in a tie with Ahman Green for the fifth most in NFL history behind only Adrian Peterson (15), Jim Brown (nine), Chris Johnson (eight) and Barry Sanders (eight). Henry joined Eddie George (10,009), Earl Campbell (8,574) and Chris Johnson (7,965) as the only players in franchise history to reach 6,000 career rushing yards. He was named AFC Offensive Player of the Week and the FedEx Ground Player of the Week.

Against Indianapolis (9/26), recorded 28 rushing attempts for 113 yards and added three receptions for 31 yards. It was his 25th career 100-yard rushing game, including regular season and playoffs, and his second consecutive game to reach the 100-yard rushing mark. He registered his sixth consecutive divisional game with at least 100 rushing yards, dating back to the 2020 season. His 19-yard run in the first quarter set up a touchdown three plays later. In the fourth quarter, he scored his second career two-point conversion. During the contest he passed Ken Burrough (6,965) for the sixth-highest career scrimmage yards total in franchise history. Over a two-week span, including Week 2 at Seattle, he produced 381 scrimmage yards on 72 scrimmage touches. For the second consecutive week, he was named the FedEx Ground Player of the Week.

> At New York Jets (10/3), recorded 157 yards and one touchdown on 33 rushing attempts (4.8 avg.) and added 20 yards on two receptions. It was his third consecutive 100-yard game. He rushed for 22 yards on a carry in the fourth quarter and on the next play scored on a one-yard run. His 177 scrimmage yards gave him 13 career games with at least 175 scrimmage yards, including regular season (10 games) and playoffs (three). It was his third consecutive road game with at least 175 scrimmage yards. He became the third player in NFL history with at least 150 rushing yards in three consecutive road games, joining Earl Campbell and O.J. Simpson, and he also tied Earl Campbell for the franchise record with seven career 150-yard rushing performances in road games.

> At Jacksonville (10/10), rushed for 130 yards and three touchdowns on 29 attempts. It was his fifth career game with three or more touchdown runs and his second such game in a four-week span (three touchdown runs at Seattle on Sept. 19). He scored on runs of one yard in the second quarter, nine yards in the third quarter and 10 yards in the fourth quarter. With his first rushing touchdown of the day, he became the third player in franchise history to reach 60 rushing touchdowns, joining Earl Campbell (73) and

TennesseeTitans.com/Media

Eddie George (64). In notching his fifth career game with at least 100 rushing yards and three rushing touchdowns, he joined LaDainian Tomlinson (nine), Shaun Alexander (six), Joe Morris (five) and Adrian Peterson (five) as the only NFL players since 1967 with five such performances in their first six NFL seasons. He became the first player since Jim Brown (three) in 1958 to have multiple 100-yard, three-touchdown rushing performances within a team's first five games of a season. Henry posted his fourth consecutive 100-yard rushing game to tie his career-best streak (2019). He was named the FedEx Ground Player of the Week.

Against Buffalo (10/18), rushed for 143 yards and three touchdowns on 20 carries and added two receptions for 13 yards on Monday Night Football. He went over the 100-yard mark on a 19-yard run in the third quarter, marking his fifth consecutive 100-yard rushing game and the longest such streak of his career (four in 2019). He tied Eddie George (1998) for the fourth-longest such streak in franchise history. The last NFL player with 100 rushing yards in five consecutive games was DeMarco Murray (eight) in 2014. In notching his sixth career game with at least 100 rushing yards and three rushing touchdowns, he joined LaDainian Tomlinson (nine) and Shaun Alexander (six) as the only NFL players since 1967 with six such performances in their first six NFL seasons. Henry registered his third career 100-yard rushing game on Monday Night Football. He scored on a 76-yard run in the second quarter to give him the third-longest touchdown run of his career. The run was his fourth career rushing touchdown of at least 75 yards and his fifth overall touchdown of at least 75 yards (one receiving). He joined Chris Johnson (seven), Adrian Peterson (six), O.J. Simpson (five), Jamaal Charles (four), Tony Dorsett (four) and Barry Sanders (four) as the only players in NFL history with four or more rushing touchdowns of 75-plus yards. He added a three-yard touchdown run in the third quarter and a 13-yard touchdown run in the fourth quarter, the latter of which was the game-winning score. He became the NFL's first player since Atlanta's Devonta Freeman in 2015 with three or more rushing touchdowns in consecutive games. He scored his 65th career rushing touchdown to move past Eddie George (64) for second place on the franchise rushing touchdowns list behind only Earl Campbell (73). He joined Campbell (Oct. 23, 1978 and Nov. 20, 1978) as the only players in franchise history to rush for three or more touchdowns in a Monday Night Football game. Henry's 31st consecutive game with at least 50 rushing yards tied Seattle's Chris Warren (1993-95) for the second-longest such streak in the NFL since 1960 (Priest Holmes, 36 consecutive games from 2001-03). Henry joined Eric Dickerson (1983) as the NFL's only players since 1960 with 750 rushing yards and 10 rushing touchdowns in the first six games of a season. He was named AFC Offensive Player of the Week for the second time in 2021 and for the sixth time in his career.

➤ Against Kansas City (10/24), totaled 102 scrimmage yards, rushing for 86 yards on 29 attempts with two receptions for 16 yards. It was his sixth consecutive game with at least 100 scrimmage yards, extending his careerbest streak. On the first offensive series of the game, he took a shotgun snap and delivered a five-yard touchdown pass to tight end MyCole Pruitt. It was his first career touchdown pass in the regular season, in addition to his one postseason touchdown pass. He joined LaDainian Tomlinson (2005) as the only players with 10 or more rushing touchdowns and a passing touchdown in his team's first seven games of a season in the Super Bowl era.

At Indianapolis (10/31), carried the ball 28 times for 68 yards, bringing his 2021 totals through eight games to 937 rushing yards and 10 rushing touchdowns on 219 attempts, plus an additional 18 receptions for 154 yards to give him a total of 1,091 scrimmage yards. Of all players in NFL history with a 2,000-yard rushing season, his 937 rushing yards through eight games in 2021 were the most of any player in their first eight games in the season after hitting the 2,000-yard mark. The previous mark was held by Barry Sanders with 872 rushing yards in Detroit's first eight games of 1998.
 Placed on injured reserve on Nov. 1, 2021.

At Los Angeles Rams (11/7), after being placed on injured reserve, ended his streak of 25 consecutive starts, which was the longest active streak in the NFL among running backs.

> Activated from injured reserve on Jan. 21, 2022.

> Against Cincinnati (1/22), returned to the lineup for the first time since Oct. 31 to start in a divisional playoff contest. He totaled 62 rushing yards and a touchdown on a team-high 20 attempts and scored on a threeyard run in the second quarter to register his fourth career postseason rushing touchdown. He concluded the contest ranked second in franchise postseason history with 732 career rushing yards, trailing only Eddie George (776).

# Henry's 2021 Game-by-Game Statistics:

•		Rushing				Receiving					
Date/Opp	G/S	Att	Yds	Avg	Lg	TD	Rec	Yds	Avg	Lg	TD
9/12 vs Ari	RB	17	58	3.4	19	0	3	19	6.3	8	0
9/19 at Sea	RB	35	182	5.2	60t	3	6	55	9.2	15	0
9/26 vs Ind	RB	28	113	4.0	19	0	3	31	10.3	14	0
10/3 at NYJ	RB	33	157	4.8	22	1	2	20	10	16	0
10/10 at Jax	RB	29	130	4.5	15	3	0	0	-	-	0
10/18 vs Buf	RB	20	143	7.2	76t	3	2	13	6.5	9	0
10/24 vs KC	RB	29	86	3.0	11	0	2	16	8.0	13	0
10/31 at Ind	RB	28	68	2.4	9	0	0	0	-	-	0
11/7 at LAR	Р	laced	on Inju	red Re	serve	No۱	/. 1; a	ctivate	ed Jan.	21	
Postseason											
1/22 vs Cin	RB	20	62	3.1	9	1	0	0	-	-	0

### Henry's Career Regular Season Statistics:

	non y o oaroor <u>nogalar oodoon</u> olaliolioor											
Year	GP	GS	Att	Yds	Avg	Lg	TD	Rec	Yds	Avg	Lg	TD
2016	15	2	110	490	4.5	22	5	13	137	10.5	29	0
2017	16	2	176	744	4.2	75t	5	11	136	12.4	66t	1
2018	16	12	215	1,059	4.9	99t	12	15	99	6.6	21	0
2019	15	15	303	1,540	5.1	74t	16	18	206	11.4	75t	2
2020	16	16	378	2,027	5.4	94t	17	19	114	6.0	53	0
2021	8	8	219	937	4.3	76t	10	18	154	8.6	16	0
Totals	86	55	1,401	6,797	4.9	99t	65	94	846	9.0	75t	3

### Henry's Career Postseason Statistics:

Year	GP	GS	Att	Yds	Avg	Lg	TD	Rec	Yds	Avg	Lg	TD	
2017	2	2	35	184	5.3	35t	1	5	56	11.2	29	0	
2019	3	3	83	446	5.4	66	2	5	21	4.2	22	0	
2020	1	1	18	40	2.2	8	0	3	11	3.7	7	0	
<u>2021</u>	1	1	20	62	3.1	9	1	0	0	-	-	0	
Total	s 7	7	156	732	4.7	66	4	13	88	6.8	29	0	

### Henry's Regular Season Single-Game Highs:

Rushing Attempts - 35 at Seattle (9/19/21) Rushing Yards - 250 at Houston (1/3/21) Long Rush - 99t vs. Jacksonville (12/6/18) Rushing Touchdowns - 4 vs. Jacksonville (12/6/18) Receptions - 6 at Seattle (9/19/21) Receiving Yards - 75 at Cleveland (9/8/19) Long Reception - 75t at Cleveland (9/8/19) Receiving Touchdowns - 1 (Three times, last at Carolina, 11/3/19)

Henry's Playoff Single-Game Highs: Rushing Attempts - 34 at New England (1/4/20) Rushing Yards - 195 at Baltimore (1/11/20) Long Rush - 66 at Baltimore (1/11/20) Rushing Touchdowns - 1 (Four times, last vs. Cincinnati, 1/22/22) Receptions - 3 (Twice, last vs. Baltimore, 1/10/21) Receiving Yards - 35 at Kansas City (1/6/18) Long Reception - 29 at Kansas City (1/6/18) Receiving Touchdowns - (none)

# LEADERS SINCE HENRY'S ROOKIE YEAR

From the time he entered the NFL as a second-round draft pick in 2016 through the 2021 campaign, **Derrick Henry** ranked second in the NFL in rushing yards. He trailed only Dallas Cowboys running back **Ezekiel Elliott** in that time period, despite not being the Titans' regular starter until 2018.

NFL rushing yards leaders since 2016:

Play	/er	Rushing Yards	
1.	Ezekiel Elliott	7,386	
2.	Derrick Henry	6,797	
3.	Melvin Gordon	5,503	
4.	Todd Gurley	4,976	
5.	Dalvin Cook	4,820	
6.	Nick Chubb	4,816	
7.	Mark Ingram	4,683	
8.	Joe Mixon	4,564	
9.	Jordan Howard	4,361	
10.	Alvin Kamara	4,238	

2021 RECAP

During his first six NFL seasons, Henry compiled 65 rushing touchdowns. He led the NFL from 2016 to 2021, reaching the end zone eight more times than the next-closest rusher on the list, **Todd Gurley** (57).

### NFL rushing touchdown leaders since 2016:

Play	/er	Rushing Yards	
1.	Derrick Henry	65	
2.	Todd Gurley	57	
3.	Ezekiel Elliott	56	
4.	Melvin Gordon	53	
5.	Alvin Kamara	47	
6.	Aaron Jones	41	
	Latavius Murray	41	
8.	Dalvin Cook	39	
9.	Mark Ingram	38	
10.	James Conner	37	
	Jordan Howard	37	

# **RUSHING YARDS SINCE WEEK 14 OF 2018**

Since Dec. 6, 2018, when **Derrick Henry** set a then-franchise record with 238 rushing yards in a game against Jacksonville, he has been the NFL's rushing leader. He has over 900 yards more than any other player since that time.

### NFL rushing yards leaders since Week 14 of 2018:

Player		Rushing Yards	
1.	Derrick Henry	5,089	
2.	Dalvin Cook	4,154	
3.	Nick Chubb	4,122	
4.	Ezekiel Elliott	3,623	
5.	Lamar Jackson	3,269	
6.	Joe Mixon	3,183	
7.	Josh Jacobs	3,087	
8.	Aaron Jones	3,073	
9.	Jonathan Taylor	2,980	
10.	David Montgomery	2,808	

# FRANCHISE ALL-TIME LEADERS

On Sept. 27, 2020, Titans running back **Derrick Henry** passed **Lorenzo White** (4,079 career rushing yards) for fourth place on the franchise's all-time rushing list. Henry trails only **Eddie George** (10,009), **Earl Campbell** (8,574) and **Chris Johnson** (7,965) on the list.

### Franchise all-time rushing leaders:

Play	/er	Seasons	<b>Rushing Yards</b>
1.	Eddie George	1996–2003	10,009
2.	Earl Campbell	1978–1984	8,574
3.	Chris Johnson	2008–2013	7,965
4.	Derrick Henry	2016-2021	6,797
5.	Lorenzo White	1988–1994	4,079
6.	Hoyle Granger	1966-1970,1972	3,514
7.	Steve McNair (QB)	1995–2005	3,439
8.	Mike Rozier	1985–1990	3,426
9.	Charles Tolar	1960-1966	3,277
10.	Ronnie Coleman	1974–1981	2,769

On Oct. 19, 2021, Henry passed George (64 career rushing touchdowns) for the second-highest total of rushing touchdowns in franchise history. Only Campbell (73) has more with the franchise than Henry.

### Most career rushing touchdowns in franchise history:

Pla	yer	Seasons	Rushing TDs
1.	Earl Campbell	1978–1984	73
2.	Derrick Henry	2016-2021	65
3.	Eddie George	1996-2003	64
4.	Chris Johnson	2008-2013	50
5.	Steve McNair	1995–2005	36
6.	Lorenzo White	1988–1994	29
7.	Mike Rozier	1985–1990	27
8.	LenDale White	2006-2009	24
9.	(three tied)		21

Henry ranks third in franchise history in total touchdowns. George ranks first with 74 (64 rushing, 10 receiving), followed by Campbell with 73 (73 rushing) and then Henry.

## Most total touchdowns in franchise history:

			Rush	Rec	Ret	Total
Play	<i>y</i> er	Seasons	TDs	TDs	TDs	TDs
1.	Eddie George	1996–2003	64	10	0	74
2.	Earl Campbell	1978–1984	73	0	0	73
3.	Derrick Henry	2016-2021	65	3	0	68
4.	Chris Johnson	2008–2013	50	8	0	58
5.	Charlie Hennigan	1960–1966	0	51	0	51
6.	Ken Burrough	1971–1981	1	47	0	48
7.	Ernest Givins	1986–1994	1	46	1	48
8.	Drew Hill	1985–1991	0	47	0	47
9.	Haywood Jeffires	1987–1995	0	47	0	47
10.	Derrick Mason	1997–2004	0	37	3	40

# 2021 NFL RUSHING LEADERS

Despite having not played from Week 9 to Week 18 due to injury, Titans running back **Derrick Henry** ranked ninth in the NFL in rushing in 2021 after taking the league's rushing crown for the 2019 and 2020 seasons.

Henry also tied for sixth place in the NFL in 2021 with 10 rushing touchdowns.

### NFL rushing leaders in 2021:

				Rushing	
Play	/er	Team	Games	Yards	_
1.	Jonathan Taylor	Indianapolis Colts	17	1,811	
2.	Nick Chubb	Cleveland Browns	14	1,259	
3.	Joe Mixon	Cincinnati Bengals	16	1,205	
4.	Najee Harris	Pittsburgh Steelers	17	1,200	
5.	Dalvin Cook	Minnesota Vikings	13	1,159	
6.	Antonio Gibson	Washington Football Team	16	1,037	
7.	Ezekiel Elliott	Dallas Cowboys	17	1,002	
8.	Elijah Mitchell	San Francisco 49ers	11	963	
9.	Derrick Henry	Tennessee Titans	8	937	
10.	Damien Harris	New England Patriots	15	929	

# 65+ YARD SCRIMMAGE TOUCHDOWNS

Since the beginning of the 2017 campaign, **Derrick Henry** has scored nine total touchdowns—seven rushing and two receiving—that went for 65 yards or more. He leads the NFL in that time period.

### Most scrimmage touchdowns of 65-plus yards, 2017-21:

Die		Yard Scrimmage	
Play		Touchdowns	
1.	Derrick Henry	9	
2.	Tyreek Hill	7	
3.	A.J. Brown	4	
	Robby Anderson	4	
	Saquon Barkley	4	
	Ja'Marr Chase	4	
	Kenyan Drake	4	
	JuJu Smith-Schuster	4	
	Marquez Valdes-Scantling	4	
10.	(several tied)	3	

### Derrick Henry's career scrimmage touchdowns of 65-plus yards:

Date	Opponent	Rush/Rec	Yards
Dec. 6, 2018	Jacksonville	Rushing	99
Oct. 18, 2020	Houston	Rushing	94
Oct. 18, 2021	Buffalo	Rushing	76
Sept. 9, 2019	at Cleveland	Receiving	75
Dec. 3, 2017	Houston	Rushing	75
Nov. 24, 2019	Jacksonville	Rushing	74
Oct. 16, 2017	Indianapolis	Rushing	72
Nov. 10, 2019	Kansas City	Rushing	68
Dec. 31, 2017	Jacksonville	Receiving	66

DRAFT

# **RUSHING TDS OF 50+ YARDS**

Since he entered the NFL as a second-round draft pick in 2016, **Derrick Henry** has had a league-high 11 touchdown runs of at least 50 yards.

**Chris Johnson** (11) and **DeMarco Murray** (two) are the only other Tennessee players in the "Titans era" (1999–present) with more than one total rushing touchdown of at least 50 yards.

### Most rushing touchdowns of 50 yards or more from 2016-2021:

Play	/er	Rushing TDs	
1.	Derrick Henry	11	
2.	Saquon Barkley	6	
3.	Nick Chubb	5	
4.	Kenyan Drake	4	
5.	Isaiah Crowell	3	
	Aaron Jones	3	
	Christian McCaffrey	3	
	Miles Sanders	3	
	Jonathan Taylor	3	
10.	(several tied)	2	

# **RUSHING IN THE FOURTH QUARTER**

Since 2017, running back **Derrick Henry** has accumulated more rushing yards in the fourth quarter than any other NFL running back, including a league-high 523 fourth-quarter rushing yards in 2020.

### Most fourth-quarter rushing yards from 2017–2021:

Play	/er	Att	Yds	Avg	TD
1.	Derrick Henry	337	1,813	5.4	16
2.	Nick Chubb	214	1,336	6.2	11
3.	Ezekiel Elliott	284	1,258	4.4	11
4.	Kareem Hunt	267	1,207	4.5	12
5.	Melvin Gordon	243	1,102	4.5	8
6.	Todd Gurley	240	1,014	4.2	12
7.	Alvin Kamara	239	1,012	4.2	12
8.	Dalvin Cook	217	1,011	4.7	10
9.	Joe Mixon	243	997	4.1	12
10.	Kenyan Drake	199	949	4.8	10



RUSHING GAMES							
Date	Орр	W/L	No.	Yds.	Avg.	Lg	TTD
1/3/21	at Houston	W	34	250	7.4	52t	2
12/6/18	Jacksonville	W	17	238	14.0	99t	4
12/13/20	at Jacksonville	W	26	215	8.3	47	2
10/18/20	Houston	W	22	212	9.6	94t	2
12/29/19	at Houston	W	32	211	6.6	53t	3
1/11/20	at Baltimore*	W	30	195	6.5	66	.0
11/10/19	Kansas City	W	23	188	8.2	68t	2
9/19/21	at Seattle	W	35	182	5.2	60t	3
1/4/20	at New England	* W	34	182	5.4	29	- 1
11/29/20	at Indianapolis	W	27	178	6.6	31	. 3
12/16/18	at N.Y. Giants	W	33	170	5.2	22	2
11/24/19	Jacksonville	W	19	159	8.4	74t	2
10/3/21	at N.Y. Jets		33	157	4.8	22	1
1/6/18	at Kansas City*	W	23	156	6.8	35t	. 1
12/1/19	at Indianapolis	W	26	149	5.7	34	1
12/20/20	Detroit	W	24	147	6.1	33	1
10/18/21	Buffalo	W	20	143	7.2	76t	3
11/22/20	at Baltimore	W	28	133	4.8	29t	1
10/16/17	Indianapolis	W	19	131	6.9	72t	1
10/10/21	at Jacksonvill	e W	29	130	4.5	15	3
9/27/20	at Minnesota	W	26	119	4.6	16	2
9/14/20	at Denver	W	31	116	3.7	13	0
9/26/21	Indianapolis	W	28	113	4.0	19	0
11/1/20	at Cincinnati	L	18	112	6.2	21	1
12/3/17	Houston	W	11	109	9.9	75t	14
11/12/20	Indianapolis	- L	19	103	5.4	20	0
12/8/19	at Oakland	W	18	103	5.7	24	12
9/29/19	at Atlanta	W	27	100	3.7	16	0

**HENRY'S CAREER 100-YARD** 

\* Playoffs

# **ACTIVE RUSHING AVERAGE LEADERS BY RBS**

Among all active NFL running backs at the end of the 2021 campaign, Henry ranked third in career rushing average.

# Best career rushing average among all active NFL running backs (through 2021; minimum 750 career attempts):

Play	/er	Rushing Average	
1.	Nick Chubb	5.30	
2.	Aaron Jones	5.06	
3.	Derrick Henry	4.85	
4.	Dalvin Cook	4.73	
5.	Alvin Kamara	4.65	
6.	Kareem Hunt	4.61	
7.	Christian McCaffrey	4.59	
8.	Chris Carson	4.55	
9.	Mark Ingram	4.49	
10.	Ezekiel Elliott	4.48	

# SINGLE-GAME FRANCHISE RUSHING

On Jan. 3, 2021, **Derrick Henry** rushed for 250 yards to break his own franchise single-game record. He now owns five of the top eight single-game rushing totals in team annals.

Most rushing yards in a game, franchise history:

				Rushing
Pla	yer	Date	Opponent	Yards
1.	Derrick Henry	1/3/21	at Houston	250
2.	Derrick Henry	12/6/18	Jacksonville	238
3.	Chris Johnson	11/1/09	Jacksonville	228
4.	Eddie George	8/31/97	Oakland	216
	Billy Cannon	12/10/61	at New York	216
6.	Derrick Henry	12/13/20	at Jacksonville	215
7.	Derrick Henry	10/18/20	Houston	212
8.	Derrick Henry	12/29/19	at Houston	211
9.	Earl Campbell	11/16/80	at Chicago	203
	Earl Campbell	10/19/80	Tampa Bay	203

2021 RECAP

# SINGLE-SEASON FRANCHISE RUSHING

**Derrick Henry** recorded the top rushing season in franchise history with 2,027 rushing yards in 2020. He now owns two of the top five rushing seasons in franchise annals.

In 2019, Henry led the NFL with 1,540 yards, which at the time ranked fourth for a single Titans/Oilers season.

### Most rushing yards in a season, franchise history:

Pla	yer	Season	Att	Yds	Avg	Long	TD
1.	Derrick Henry	2020	378	2,027	5.4	94t	17
2.	Chris Johnson	2009	358	2,006	5.6	91	14
3.	Earl Campbell	1980	373	1,934	5.2	55	13
4.	Earl Campbell	1979	368	1,697	4.6	61	19
5.	Derrick Henry	2019	303	1,540	5.1	74	16
6.	Eddie George	2000	403	1,509	3.7	35	14
7.	Earl Campbell	1978	302	1,450	4.8	81	13
8.	Eddie George	1997	357	1,399	3.9	30	6
9.	Earl Campbell	1981	361	1,376	3.8	43	10
10.	Eddie George	1996	335	1.368	4.1	76	8

# SINGLE-SEASON RUSHING TDS, TEAM HISTORY

**Derrick Henry's** 17 rushing touchdowns in 2020 gave him the secondhighest single-season total in team history. Only **Earl Campbell**—with 19 rushing touchdowns in 1979—had more.

### Most rushing touchdowns in a season, franchise history:

Pla	yer	Season	Rushing TDs
1.	Earl Campbell	1979	19
2.	Derrick Henry	2020	17
3.	Derrick Henry	2019	16
4.	LenDale White	2008	15
5.	Eddie George	2000	14
	Chris Johnson	2009	14
7.	Earl Campbell	1978	13
	Earl Campbell	1980	13
9.	Derrick Henry	2018	12
	Earl Campbell	1983	12
	Eddie George	2002	12

# 1,000 RUSH YARDS/12 TOUCHDOWNS

Titans running back **Derrick Henry** rushed for 2,027 yards and 17 touchdowns in 2020. The performance came after he produced 1,059 rushing yards and 12 rushing touchdowns in 2018, followed by 1,540 rushing yards and 16 rushing touchdowns in 2019.

Henry became the first NFL player since **LaDainian Tomlinson** (2002-07) and the ninth player in NFL history to record at least three consecutive seasons in which he rushed for at least 1,000 yards and 12 touchdowns.

# Players in NFL history with 1,000 rushing yards and 12 rushing touchdowns in three consecutive seasons:

Player	Team	Seasons	Total	
Derrick Henry	Tennessee	2018-2020	3	
LaDainian Tomlinson	San Diego	2002-2007	6	
Rudi Johnson	Cincinnati	2004-2006	3	
Shaun Alexander	Seattle	2001–2005	5	
Terrell Davis	Denver	1996–1998	3	
Emmitt Smith	Dallas	1994–1996	3	
Barry Sanders	Detroit	1989–1991	3	
Eric Dickerson	L.A. Rams	1983–1985	3	
Earl Campbell	Houston	1978–1980	3	

# **2020 NFL RUSHING LEADERS**

Titans running back **Derrick Henry** won the NFL's 2020 rushing title with 2,027 yards in 2020, outdistancing the next-closest competitor by 470 yards (1,557 by **Dalvin Cook**).

Henry became the first player to lead the NFL in rushing in consecutive seasons since LaDainian Tomlinson in 2006 and 2007. Since the 1970 AFL-NFL merger, Henry is the eighth different player to lead the league in rushing in back-to-back seasons. The list includes Tomlinson, O.J. Simpson (1972-73, 1975-76), Earl Campbell (1978-80), Eric Dickerson (1983-84), Emmitt Smith (1991-93), Barry Sanders (1996-97) and Edgerrin James (1999–2000).

### NFL rushing vardage leaders in 2020:

Player		Team	Rushing Yards
1.	Derrick Henry	Tennessee Titans	2,027
2.	Dalvin Cook	Minnesota Vikings	1,557
3.	Jonathan Taylor	Indianapolis Colts	1,169
4.	Aaron Jones	Green Bay Packers	1,104
5.	James Robinson	Jacksonville Jaguars	1,070
6.	David Montgomery	Chicago Bears	1,070
7.	Nick Chubb	Cleveland Browns	1,067
8.	Josh Jacobs	Las Vegas Raiders	1,065
9.	Lamar Jackson	Baltimore Ravens	1,005
10.	Melvin Gordon	Denver Broncos	986

Henry also led the NFL with 17 rushing touchdowns in 2020. The total was tied for the second most in the NFL in a 10-year span (2011-20). In that time, only **LeGarrette Blount** (18 in 2016) had more than Henry, **Todd Gurley** (17 in 2018) and **LeSean McCoy** (17 in 2011).

### NFL rushing touchdown leaders in 2020:

Play	yer	Team I	Rushing TDs	
1.	Derrick Henry	Tennessee Titans	17	
2.	Alvin Kamara	New Orleans Saints	16	
	Dalvin Cook	Minnesota Vikings	16	
4.	Josh Jacobs	Las Vegas Raiders	12	
	Cam Newton	New England Patriots	12	
	Nick Chubb	Cleveland Browns	12	
7.	Jonathan Taylor	Indianapolis Colts	11	
	Antonio Gibson	Washington Football Te	am 11	
	Kyler Murray	Arizona Cardinals	11	
10.	Kenyan Drake	Arizona Cardinals	10	

# THE 2,000-YARD CLUB

**Derrick Henry** was the eighth player in NFL history to reach the 2,000yard rushing mark in a season. His 2,027 yards rank fifth all-time.

### All-time NFL single-season rushing leaders:

<u>s</u> 5
5
2
7
6
3
7
8
6
3
6



 $\geq$ 

yards.

# **DERRICK HENRY IN 2020**

- Led the NFL and set a franchise record with 2,027 rushing yards in 2020, becoming the eighth player in league annals to rush for at least 2,000 yards in a season. His 2,027 rushing yards gave him the fifth-highest total in NFL history behind Eric Dickerson's 2,105 (1984), Adrian Peterson's 2,097 (2012), Jamal Lewis' 2,066 (2003) and Barry Sanders' 2,053 (1997). Henry broke Chris Johnson's franchise mark of 2,006 rushing yards in 2009.
- Named the Associated Press NFL Offensive Player of the Year and  $\geq$ was named to his second consecutive Pro Bowl. He won his second consecutive FedEx Ground Player of the Year Award and added firstteam AP All-Pro honors. Additionally, he earned first-team All-Pro honors from Pro Football Focus, Pro Football Writers of America and Sporting News and was the 101 Awards AFC Offensive Player of the Year.
- $\geq$ Became the first player since LaDainian Tomlinson (2006-07) to lead the NFL in rushing yards in consecutive seasons. Henry previously led the league in 2019 with 1,540 rushing yards.
- ≻ Became the fifth all-time NFL player to lead the NFL in rushing yards, attempts and rushing touchdowns in consecutive seasons. It is a feat that had not been attained since Cleveland's Leroy Kelly did it from 1967 to 1968. The only other players to achieve it are Jim Brown (1958-59), Steve Van Buren (1947-49) and Bill Paschal (1943-44).
- Established a single-game franchise record with 250 rushing yards on Jan. 3 at Houston. He broke his own club record of 238 rushing yards, established against the Jacksonville Jaguars on Dec. 6, 2018. Henry's 250 rushing yards tied for the 13th-best single-game total in the NFL since 1948.
- Became the first player in NFL history with five career games with at least 200 rushing yards and two rushing touchdowns.
- Became the fourth player in NFL history with at least five career 200- $\geq$ yard rushing games, joining O.J. Simpson (six), Adrian Peterson (six) and Tiki Barber (five).
- Set a career high with 17 rushing touchdowns in 2020, finishing with the second-best total in franchise history behind Earl Campbell's 19 rushing touchdowns in 1979.
- $\triangleright$ Finished the 2020 season with 1,221 rushing yards in road games, the most by any NFL running back since 1948. The previous high was held by Eric Dickerson, who had 1,087 rushing yards in road games for the Los Angeles Rams in 1984.
- $\geq$ Dating back to 2019, he had a streak of nine consecutive road games with at least 100 rushing yards, passing Chris Johnson (eight games from 2009-10) for the second-longest such streak in NFL history behind only Barry Sanders' 10-game road streak from 1996-97).
- $\triangleright$ Became the fifth player in NFL history with three 200-yard rushing games in a season, joining Earl Campbell (four in 1980), O.J. Simpson (1973), Tiki Barber (2005) and Jay Ajayi (2016).
- Became the first NFL player since LaDainian Tomlinson (2002-07) and the ninth player in NFL history to record at least three consecutive seasons in which he rushed for at least 1,000 yards and 12 touchdowns.
- $\geq$ Finished the season with 2,141 scrimmage yards (2,027 rushing and 114 receiving), which ranks second in franchise history behind Chris Johnson's 2,509 scrimmage yards in 2009.
- Registered 10 games in 2020 with at least 100 rushing yards to tie Earl Campbell (1980) for the third-most in franchise history. Only Campbell in 1979 (11) and Chris Johnson in 2009 (12) had more 100-yard rushing games in a Titans/Oilers season than Henry. Henry's 10 100-yard games in 2020 were the most in the NFL since Dallas running back DeMarco Murray had 12 in 2014.
- Became the NFL's first player to rush for at least 175 and two touchdowns four times in a season.
- Joined Terrell Davis (1997-98), Shaun Alexander (2004-05) and Larry Johnson (2005-06) as the only players in NFL history to rush for 1,500 yards and 15 touchdowns in two consecutive seasons.
- $\triangleright$ Established a streak of 20 consecutive games in the regular season and playoffs with at least 18 rushing attempts, the second-longest streak of its kind in the NFL since 1948. The only player with more consecutive 18-carry games in the regular season and postseason



was Emmitt Smith, whose streak was 23 games with the Dallas Became the first player in NFL history to produce more than one overtime touchdown run in a season. He joined LaDainian Tomlinson

**TEAM NOTES** 

# 300 CARRIES/15 TOUCHDOWNS/5.0 AVG

as the NFL's only players with multiple career touchdown runs in

Joined Bo Jackson, Ahman Green, Chris Johnson and Lamar Miller

as the only NFL players to record two career rushing touchdowns of at least 90 yards. Henry joined Miller (two 97-yard touchdown runs) as

the only players to ever record multiple touchdown runs of at least 94

overtime. Tomlinson had three during his career.

Cowboys from 1995 to 1996.

Derrick Henry won the NFL's rushing title with 303 carries for 1,540 yards and 16 touchdowns in 2019. He followed in 2020 with 378 carries for 2,027 yards and 17 touchdowns.

He became the first player in NFL history to produce multiple seasons with a minimum of 300 rushing attempts, a rushing average of at least 5.0 yards per carry and a minimum of 15 rushing touchdowns

The only other players to do so once in their careers are O.J. Simpson (1975), Terrell Davis (1998), Priest Holmes (2002), Ahman Green (2003), Larry Johnson (2005), Shaun Alexander (2005), LaDainian Tomlinson (2016), Ezekiel Elliott (2016) and Dalvin Cook (2020).

Individual seasons in NFL history with a minimum of 300 rushing attempts, 15 rushing touchdowns and a 5.0 rushing average in a single season:

Player	Team	Season	Att	Yards	Avg	TD
Derrick Henry	Tennessee	2020	378	2,027	5.4	17
Dalvin Cook	Minnesota	2020	312	1,557	5.0	16
Derrick Henry	Tennessee	2019	303	1,540	5.1	16
Ezekiel Elliott	Dallas	2016	322	1,631	5.1	15
LaDainian Tomlinson	San Diego	2006	348	1,815	5.2	28
Shaun Alexander	Seattle	2005	370	1,880	5.1	27
Larry Johnson	Kansas City	2005	336	1,750	5.2	20
Ahman Green	Green Bay	2003	355	1,883	5.3	15
Priest Holmes	Kansas City	2002	313	1,615	5.2	21
Terrell Davis	Denver	1998	392	2,008	5.1	21
O.J. Simpson	Buffalo	1975	329	1,817	5.5	16

**2021 RECAP** 

DRAFI

# CONSECUTIVE 100-YARD ROAD GAMES

Titans running back **Derrick Henry** recorded 149 rushing yards at Indianapolis on Dec. 1, 2019. Over the course of the next year, he registered at least 100 rushing yards in eight more consecutive regular season road games, increasing his streak to nine games before it ended with a 98-yard effort at Green Bay on Dec. 27, 2020.

In NFL history, Henry's streak is the second-longest continuous stretch of its kind. Detroit's **Barry Sanders** had 10 road games in a row with 100-plus yards from 1996 to 1997.

Most consecutive road games with at least 100 rushing yards in NFL history:

Play	yer	Team	Dates	Games
1.	Barry Sanders	Detroit	11/24/1996–12/14/1997	10
2.	Derrick Henry	Tennessee	12/1/2019–12/13/2020	9
3.	Chris Johnson	Tennessee	10/18/2009–10/18/2010	8
4.	Marcus Allen	L.A. Raiders	11/3/1985–9/14/1986	7
5.	Arian Foster	Houston	12/22/2011-11/22/2012	6
	Gerald Riggs	Atlanta	10/13/1985–12/22/1985	6
	DeMarco Murray	Dallas	9/14/2014-12/4/2014	6

# FIVE CONSEC. TEAM GAMES WITH RUSHING TD

**Derrick Henry** recorded a streak in 2020 of at least one rushing touchdown in five consecutive team games. It was his second such streak in as many seasons and tied for the longest such streak in franchise history. **DeMarco Murray** (2016) and **Earl Campbell** (twice—1979 and 1983) are the only other franchise players with five consecutive team games with a rushing touchdown.

Most consecutive team games with a rushing touchdown, franchise history:

Pla	yer	Season	Consec. Team Games with a Rushing TD
1.	Derrick Henry	2020	5
	Derrick Henry	2019	5
	DeMarco Murray	2016	5
	Earl Campbell	1983	5
	Earl Campbell	1979	5
6.	(eight tied)		4

# **2019 NFL RUSHING LEADERS**

Titans running back **Derrick Henry** claimed the NFL's 2019 rushing title with 1,540 yards on 303 carries (5.1 avg.). The next-closest finisher was Cleveland's **Nick Chubb**, who had 1,494 rushing yards.

Henry joined **Billy Cannon** (AFL, 1961), **Earl Campbell** (1978-80) and **Chris Johnson** (2009) as the only running backs in franchise history to lead their respective leagues in rushing.

# NFL rushing leaders in 2019:

Play	yer	Team	Rushing Yards
1.	Derrick Henry	Tennessee Titans	1,540
2.	Nick Chubb	Cleveland Browns	1,494
3.	Christian McCaffrey	Carolina Panthers	1,387
4.	Ezekiel Elliott	Dallas Cowboys	1,357
5.	Chris Carson	Seattle Seahawks	1,230
6.	Lamar Jackson	Baltimore Ravens	1,206
7.	Leonard Fournette	Jacksonville Jaguars	1,152
8.	Josh Jacobs	Oakland Raiders	1,150
9.	Joe Mixon	Cincinnati Bengals	1,137
10.	Dalvin Cook	Minnesota Vikings	1,135

# **2019 TOUCHDOWN LEADERS**

Titans running back **Derrick Henry** tied Green Bay's **Aaron Jones** for the NFL lead with 16 rushing touchdowns in 2019.

Additionally, Henry ranked third in the NFL with 18 total touchdowns behind Carolina's **Christian McCaffrey** and Jones, who each scored 19 total touchdowns.

# NFL leaders in rushing touchdowns in 2019:

Pla	yer	Team	Rushing TDs
1.	Derrick Henry	Tennessee Titans	16
	Aaron Jones	Green Bay Packers	16
3.	Christian McCaffrey	Carolina Panthers	15
4.	Dalvin Cook	Minnesota Vikings	13
5.	Todd Gurley	Los Angeles Rams	12
	Ezekiel Elliott	Dallas Cowboys	12

# NFL leaders in total touchdowns in 2019:

Play	/er	Team	Total TDs
1.	Christian McCaffrey	Carolina Panthers	19
	Aaron Jones	Green Bay Packers	19
3.	Derrick Henry	Tennessee Titans	18
4.	Mark Ingram	Baltimore Ravens	15
5.	Ezekiel Elliott	Dallas Cowboys	14
	Todd Gurley	Los Angeles Rams	14

# **3 CONSEC. GAMES W/ 200 SCRIMMAGE YDS**

From the final week of the 2019 regular season (Dec. 29 at Houston) through the Titans' first two playoff games (Jan. 4 at New England and Jan. 11 at Baltimore), Derrick Henry became the first player in NFL history to rush for at least 180 yards in three consecutive regular season or postseason games.

He also became only the third player since the 1970 NFL-AFL merger to have 200 scrimmage yards in three consecutive games. The other two players to accomplish the feat were Chicago Bears running back **Walter Payton** (1977) and Pittsburgh Steelers running back **Le'Veon Bell** (2014).

During the 2019 regular season and playoffs, Henry and Carolina Panthers running back **Christian McCaffrey** (two) were the only two players with multiple 200-yard scrimmage games. Together they accounted for five of the 14 such individual performances.

Most consecutive games with at least 200 scrimmage yards in the regular season and/or postseason, 1970–present:

Play	yer	Team	Dates	Games
1.	Derrick Henry	Tennessee	Dec. 29, 2019–Jan. 11, 2020	3
	Le'Veon Bell	Pittsburgh	Nov. 17–Dec. 7, 2014	3
	Walter Payton	Chicago	Nov. 13–Nov. 24, 1977	3
4.	(several tied)	-		2

# **2018 NFL RUSHING LEADERS**

**Derrick Henry** recorded 215 carries in 2018 for 1,059 yards. He ranked second in the AFC in rushing yardage behind Cincinnati's **Joe Mixon** (1,168) and ranked seventh overall in the NFL.

### NFL rushing leaders in 2018 (rushing yards):

Player		Team	Rushing Yards
1.	Ezekiel Elliott	Dallas Cowboys	1,434
2.	Saquon Barkley	New York Giants	1,307
3.	Todd Gurley	Los Angeles Rams	1,251
4.	Joe Mixon	Cincinnati Bengals	1,168
5.	Chris Carson	Seattle Seahawks	1,151
6.	Christian McCaffrey	Carolina Panthers	1,098
7.	Derrick Henry	Tennessee Titans	1,059
8.	Adrian Peterson	Washington Redskins	1,042
9.	Phillip Lindsay	Denver Broncos	1,037
10.	Nick Chubb	Cleveland Browns	996

# 2018 RUSHING TOUCHDOWN LEADERS

**Derrick Henry's** scored a career-high 12 rushing touchdowns in 2018. He tied for the third-highest rushing touchdown total in the NFL. Henry became the first Titans player with 12 rushing touchdowns in a

season since **Chris Johnson** had 14 rushing touchdowns in 2009.

### Most rushing touchdowns in 2018:

Player Team Rushing TDs	
1. Todd Gurley Los Angeles Rams 17	
2. Alvin Kamara New Orleans Saints 14	
3. Derrick Henry Tennessee Titans 12	
4. James Conner Pittsburgh Steelers 12	
5. Saquon Barkley New York Giants 11	
6. Melvin Gordon Los Angeles Chargers 10	
7. Phillip Lindsay Denver Broncos 9	
8. Chris Carson Seattle Seahawks 9	
9. Marlon Mack Indianapolis Colts 9	
10. Jordan Howard Chicago Bears 9	

# **DECEMBER TO REMEMBER**

In five games in the month of December 2018, **Derrick Henry's** rushing totals included 97 carries for 625 yards and eight touchdowns. His 625 yards were the most by any NFL player in any calendar month in 2018.

Additionally, Henry authored one of only four calendar months for the franchise since 1970 in which a player rushed for at least 600 yards. **Chris Johnson** (800 rushing yards in November 2009) and **Earl Campbell** (633 in October 1980; 662 in November 1980) were the organization's only other players to accomplish the feat in that timespan.

Henry's December rushing totals included 40 yards against the New York Jets (Dec. 2), a franchise-record 238 yards against the Jacksonville Jaguars (Dec. 6), 170 yards at the New York Giants (Dec. 16), 84 yards against the Washington Redskins (Dec. 22) and 93 yards against the Indianapolis Colts (Dec. 30).

For his efforts, Henry was named AFC Offensive Player of the Month.

Titans/Oilers with 500 rushing yards in any calendar month from 1970-2021 (includes playoffs):

Play	/er	Season	Month	Rushing Yards
1.	Chris Johnson	2009	November	800
2.	Earl Campbell	1980	November	662
3.	Earl Campbell	1980	October	633
4.	Derrick Henry	2018	December	625
5.	Derrick Henry	2020	November	594
6.	Derrick Henry	2021	October	584
7.	Earl Campbell	1979	September	569
8.	Derrick Henry	2019	December	549
9.	Eddie George	2000	October	548
10.	Earl Campbell	1979	November	534
11.	Derrick Henry	2020	December	520
12.	DeMarco Murray	2016	October	511
13.	Earl Campbell	1981	October	510

# **RUSHING YARDS IN A TWO-GAME SPAN**

Following a franchise-record 238 rushing yards against the Jacksonville Jaguars on Dec. 6, 2018, **Derrick Henry** then totaled 170 rushing yards at the New York Giants on Dec. 16 to give him a franchise record of 408 rushing yards in a two-game span.

The previous record of 405 rushing yards in two games was set by **Earl Campbell** in 1980, when Campbell posted 203 yards against Tampa Bay (Oct. 19) and 202 yards against Cincinnati (Oct. 26).

### Most total rushing yards in two consecutive games, franchise history:

Player	Game 1	Yds	Game 2	Yds	Total
Derrick Henry	/ 12/6/18 vs. Jax	238	12/16/18 at NYG	170	408
Earl Campbell	10/19/80 vs. TB	203	10/26/80 vs. Cin	202	405

# **RECORD-SETTING NIGHT**

On Dec. 6, 2018, **Derrick Henry** had one of the most memorable rushing performances in NFL history on Thursday Night Football. He rushed for a then-team-record 238 yards and four touchdowns (tied franchise record), including a 99-yard touchdown run.

### WATCH: Highlights from Derrick Henry's performance on 12/6/18

Henry's 238 rushing yards set a new franchise record, breaking **Chris Johnson's** mark of 228 yards against the Jaguars on Nov. 1, 2009. It was the highest single-game rushing total in the NFL in 2018 and the league's highest total since **Doug Martin's** 251 rushing yards for the Tampa Bay Buccaneers against the Oakland Raiders on Nov. 4, 2012.

Henry later broke his own record with 250 rushing yard at Houston on Jan. 3, 2021 to take possession of five of the top eight single-game rushing totals in team annals.

# Most rushing yards in a game, franchise history:

			F	Rushing
Pla	yer	Date	Opponent	Yards
1.	Derrick Henry	1/3/21	at Houston	250
2.	Derrick Henry	12/6/18	Jacksonville	238
3.	Chris Johnson	11/1/09	Jacksonville	228
4.	Eddie George	8/31/97	Oakland	216
	Billy Cannon	12/10/61	at New York	216
6.	Derrick Henry	12/13/20	at Jacksonville	215
7.	Derrick Henry	10/18/20	Houston	212
8.	Derrick Henry	12/29/19	at Houston	211
9.	Earl Campbell	11/16/80	at Chicago	203
	Earl Campbell	10/19/80	Tampa Bay	203

In the second quarter, Henry took a handoff from **Marcus Mariota** inside his own one-yard line and raced 99 yards for a touchdown. It was the second 99-yard run in NFL history, tying **Tony Dorsett's** record-setting touchdown run for the Dallas Cowboys against the Minnesota Vikings on Jan. 3, 1983. It was also the team record, topping Johnson's 94-yard touchdown run against the New York Jets on Dec. 17, 2012. The only other runs in franchise history of at least 90 yards were Johnson's 91-yard rush against the Houston Texans on Sept. 20, 2009 and a 91-yarder by Sid Blanks against the Jets on Dec. 13, 1964.

Henry's 99-yard touchdown run tied for the longest scrimmage play in NFL history. It was the 15th such play, including his and Dorsett's runs and 13 passing plays. The last 99-yard scrimmage play before Henry's was New York Giants wide receiver **Victor Cruz's** 99-yard reception from **Eli Manning** against the New York Jets on Dec. 24, 2011.

### Longest runs from scrimmage in NFL history:

					Rushing
Play	/er	Team	Date	Opponent	Yards
1.	Derrick Henry	Tennessee	12/6/18	Jacksonville	99t
	Tony Dorsett	Dallas	1/3/83	Minnesota	99t
3.	Ronald Jones	Tampa Bay	11/15/20	Carolina	98t
	Ahman Green	Green Bay	12/28/03	Denver	98t
5.	Lamar Miller	Houston	11/26/18	Tennessee	97t
	Lamar Miller	Miami	12/28/14	N.Y. Jets	97t
	Andy Uram	Green Bay	10/8/39	Chi. Cardinals	97t
	Bob Gage	Pittsburgh	12/4/49	Chi. Bears	97t

Henry scored on a three-yard run in the first quarter, a 99-yard run in the second quarter, a 16-yard run in the third quarter, and finally a 54-yard run in the third quarter. He tied the franchise record and became the third player in franchise history to rush for four touchdowns in a game, joining Earl Campbell (against Miami on Nov. 20, 1978) and Lorenzo White (against Cleveland on Dec. 9, 1990).

The only franchise player with more overall touchdowns in a game than Henry was Oilers running back **Billy Cannon**, who had five total touchdowns (three rushing, two receiving) at the New York Titans on Dec. 10, 1961. Henry became the first NFL player with four rushing touchdowns in a game since New England Patriots running back **Jonas Gray** at Indianapolis on Nov. 16, 2014.

### Most rushing touchdowns in a game, franchise history:

Additionally, Henry's rushing performance against the Jaguars accomplished the following:

- He became the ninth NFL player since 1975 with at least one 90-yard run and at least one 60-yard reception in his career. The others were Tony Dorsett, Garrison Hearst, Tiki Barber, Chris Johnson, Jamaal Charles, Herschel Walker, Warrick Dunn and Adrian Peterson.
- Henry became the seventh NFL player since the 1970 AFL-NFL merger with at least four rushing touchdowns and at least 200 rushing yards in a game, joining Clinton Portis, Barry Sanders, Doug Martin, Jonas Gray, Mike Anderson and Corey Dillon. Henry became the first to accomplish the feat in fewer than 20 carries (17).
- He matched former Titans running back Chris Johnson as the only players in NFL history with a rushing touchdown of at least 90 yards and a rushing touchdown of at least 50 yards in the same game. Johnson accomplished the feat against the Houston Texans on Sept. 20, 2009.
- His 24 points tied for the fourth-highest single-game total in franchise history, trailing only **Billy Cannon** (30 on Dec. 10, 1961), **Rob Bironas** (26 on Oct. 21, 2007) and **George Blanda** (26 on Sept. 18, 1960). **Earl Campbell** (Nov. 20, 1978) and **Lorenzo White** (Dec. 9, 1990) also had 24 points on four touchdowns in a single game.
- His 238 rushing yards and four rushing touchdowns were each the most in any Thursday Night Football game in history.

# **RUSHING YARDS IN A SINGLE POSTSEASON**

**Derrick Henry** accumulated 446 rushing yards during the 2019 playoffs. He had 182 yards on 34 carries in the wild card round at New England, followed by 195 yards on 30 attempts in the divisional round at Baltimore. In the AFC championship game, he had 69 yards on 19 rushing attempts.

Henry's average of 148.7 rushing yards per game ranked fourth in NFL history for players with at least two games played. Only a trio of Pro Football Hall of Fame members—Denver Broncos running back **Terrell Davis** (156.0 in 1998), Los Angeles Raiders running back **Marcus Allen** (155.3 in 1983) and Washington Redskins running back **John Riggins** (152.5 in 1982) have averaged more rushing yards in a single postseason than Henry.

In Titans/Oilers history, **Eddie George** established the previous record for average rushing yards in a single postseason during the 1999 playoffs. In four games, George carried the ball 108 times for 449 yards, or an average of 112.3 yards per contest.

Most rushing yards per game in a single NFL postseason (minimum two games):

					Rush	Per
Play	ver	Team	Season	Games	Yards	Game
1.	Terrell Davis	Denver	1998	3	468	156.0
2.	Marcus Allen	L.A. Raiders	1983	3	466	155.3
3.	John Riggins	Washington	1982	4	610	152.5
4.	Derrick Henry	Tennessee	2019	3	446	148.7
5.	Eric Dickerson	L.A. Rams	1985	2	294	147.0
6.	Terrell Davis	Denver	1997	4	581	145.3
7.	Arian Foster	Houston	2011	2	285	142.5
8.	Thurman Thomas	Buffalo	1990	3	390	130.0
9.	Brian Westbrook	Philadelphia	2006	2	257	128.5
10.	Fred Taylor	Jacksonville	1998	2	248	124.0
7. 8. 9.	Arian Foster Thurman Thomas Brian Westbrook	Houston Buffalo Philadelphia	2011 1990 2006	2 3 2	285 390 257	

George's 449 yards during the team's run to Super Bowl XXXIV also established the franchise benchmark for most total rushing yards in a single postseason. Henry came within three yards of the mark in one fewer game.

Most rushing yards in a single postseason, franchise history:

Pla	yer	Season	Games	Rush Yards
1.	Eddie George	1999	4	449
2.	Derrick Henry	2019	3	446
3.	Earl Campbell	1978	3	264
4.	Steve McNair	1999	4	209
5.	Derrick Henry	2017	2	184

Henry's 2019 playoff rushing yardage total ranked sixth in NFL history. It was the most by any NFL player since George's 1999 postseason.

# Most total rushing yards in a single NFL postseason:

					Rush	
Player		Team	Season	Games	Yards	
1.	John Riggins	Washington	1982	4	610	
2.	Terrell Davis	Denver	1997	4	581	
3.	Terrell Davis	Denver	1998	3	468	
4.	Marcus Allen	L.A. Raiders	1983	3	466	
5.	Eddie George	Tennessee	1999	4	449	
6.	Derrick Henry	Tennessee	2019	3	446	
7.	Thurman Thomas	Buffalo	1990	3	390	
8.	Natrone Means	Jacksonville	1996	3	358	
9.	Le'Veon Bell	Pittsburgh	2016	3	357	
10.	Freeman McNeil	N.Y. Jets	1982	3	349	

# **RUSHING YARDS IN A TITANS PLAYOFF GAME**

On Jan. 4, 2020, **Derrick Henry** rushed for 182 yards and one touchdown on 34 attempts in a wild card playoff victory at New England. In doing so, he set a new franchise single-game postseason record for rushing yards in a game, surpassing **Eddie George's** 162 yards at Indianapolis on Jan. 16, 2000.

One week later, on Jan. 11, 2020, Henry broke his own record, going for 195 rushing yards on 30 carries at Baltimore.

Henry now owns two of the top three rushing games in franchise postseason history.

Most single-game rushing yards in franchise postseason history:

Play	yer	Date	Орр	Att	Yds	Avg	TD
1.	Derrick Henry	1/11/20	at Bal	30	195	6.5	0
2.	Derrick Henry	1/4/20	at NE	34	182	5.4	1
3.	Eddie George	1/16/00	at Ind	26	162	6.2	1
4.	Derrick Henry	1/6/18	at KC	23	156	6.8	1
5.	Earl Campbell	12/31/78	at NE	27	118	4.4	1
6.	Eddie George	1/8/00	Buf	29	106	3.7	0
7.	Eddie George	1/30/00	StL (SB)	28	95	3.4	2



**2021 RECAP** 

DRAFI

**TEAM NOTES** 

Derrick Henry's 182 rushing yards and 22 receiving yards in the team's wild card playoff victory at New England on Jan. 4, 2020 gave him a franchise-record 204 scrimmage yards.

Henry broke his own record of 191 scrimmage yards in a wild card playoff contest at Kansas City on Jan. 6, 2018 (156 rushing, 35 receiving).

On Jan. 11, 2020, one week after establishing the current record, Henry had 202 scrimmage yards (195 rushing, seven receiving) at Baltimore, giving him the three biggest scrimmage yards totals in franchise postseason history.

Prior to Henry, the organization record stood for 57 years. It was set on Jan. 1, 1961, when Billy Cannon had 178 scrimmage yards against the Los Angeles Chargers.

Most single-game scrimmage yards in franchise postseason history:

Player         1.       Derrick Henry         2.       Derrick Henry         3.       Derrick Henry         4.       Billy Cannon         5.       Eddie George         6.       Eddie George         7.       Ernest Givins	Date 1/4/20 1/11/20 1/6/18 1/1/61 1/16/00 1/7/01 12/31/89	Opp at NE at Bal at KC LAC at Ind Bal at Pit	Rush           Yards           182           195           156           50           162           91           0	Rec Yards 22 7 35 128 14 52 136	Scrim Yards 204 202 191 178 176 143 136	
--	--	---	--	---	---	--

# FRANCHISE PLAYOFF RUSHING LEADERS

In the 2021 postseason, Derrick Henry increased his career playoff totals to 732 rushing yards on 156 attempts. He is second on the franchise's all-time postseason rushing list behind only Eddie George (776).

Henry is tied with Earl Campbell for third place on the franchise's alltime postseason leaderboard with four rushing touchdowns, trailing Steve McNair (six) and George (five).

# Franchise career postseason rushing leaders:

Pla	yer	Games	Att	Yards	Avg	TD	
1.	Eddie George	9	206	776	3.8	5	
2.	<b>Derrick Henry</b>	7	156	732	4.7	4	
3.	Earl Campbell	6	135	420	3.1	4	
4.	Steve McNair	9	54	349	6.5	6	
5.	Lorenzo White	7	76	264	3.5	1	

# **MORE TITANS RUNNING BACKS**

# 45 - FB KHARI BLASINGAME

6-0, 233, 3rd Year, Vanderbilt

> Blasingame was signed by the Titans to their active roster from the Minnesota Vikings' practice squad on Nov. 13, 2019.



In 2021, he apeared in 11 games with three starts, totaling six yards on three rushing attempts and four yards on two receptions. He helped the Titans offense finish fifth in the NFL in rushing (141.4 yards per game).

> In 2020, he appeared in 15 games with seven starts during the regular season and caught four passes for 39 yards. He also started one postseason game. He was a key contributor as a blocker for Derrick Henry's 2,027 rushing yards, helping Henry become the eighth player in NFL history to reach the 2,000-yard rushing mark in a season.

> In his rookie season (2019), he saw action in six games with three starts at fullback, catching four passes for 54 yards and collecting two special teams tackles, tying for the team lead in special teams tackles twice in 2019 (at IND, at NE).

> The former Vanderbilt product played in all three postseason contests with a start at fullback and notched two special teams tackles and a forced fumble on coverage units.

> Made his first career start in his NFL debut against Jacksonville (11/24/19).

> Amassed 997 rushing yards and 15 rushing scores as well as 35 catches for 380 yards and two receiving touchdowns during his collegiate career at

# Vanderbilt

> The New Market, Ala., native was originally signed by the Minnesota Vikings as a rookie free agent on May 3, 2019.

# 2021 Game Notes:

> Placed on injured reserve on Nov. 6, 2021 and returned to the 53-man roster on Nov. 27.

At New England (11/28), registered the first three rushing attempts of his career for a total of six yards.

### 44 - FB TORY CARTER 6-0, 229, Rookie, Louisiana State

> Signed by the Titans as an undrafted free agent on May 14, 2021. He spent the first seven games of the 2021 season on the practice squad before being signed to the 53-man roster on Oct. 30.

> In 2021, he appeared in eight games with two starts before landing on injured reserve to finish the season. He recorded two special teams tackles and one fumble recovery on special teams.



A native of Valdosta, Ga., he appeared in 42 games with six starts at fullback/tight end over four seasons at Louisiana State (2017-20) and caught 16 passes for 157 yards and two touchdowns.

As a senior in 2020, Carter saw action in seven games with one start at fullback and caught four passes for 42 yards, including a long of 15. 2021 Game Notes:

Against Indianapolis (9/26), made his NFL debut.

> Against New Orleans (11/14), recovered a fumble on special teams, leading to an eventual Titans touchdown. On the opening kickoff of the second half, he was credited with a fumble recovery after Saints returner Deonte Harris lost the ball. The Titans offense scored a touchdown five plays later. The fumble recovery was the first of Carter's career.

- > Against Houston (11/21), registered his first career start.
- Placed on injured reserve on Dec. 18, 2021.

### 32 - RB DARRYNTON EVANS 5-10, 203, 2nd Year, Appalachian State

> The Oak Hill, Fla., native was selected by the

Titans in the third round (93rd overall) of the 2020 NFL Draft.

> In 2021, he rushed for seven yards on two carries and added two receptions for 11 yards in one game between two separate stints on injured reserve. He added a 17-yard kickoff return.



> In 2020, he appeared in five games as a rookie

during the regular season and totaled 14 rushing attempts for 54 yards. He added two receptions for 27 yards and a touchdown and nine kickoff returns for 206 yards. He also appeared in one postseason contest, registering two kickoff returns for 46 yards and one yard on one rushing attempt.

In three on-field seasons at Appalachian State (2016, 2018-19), Evans appeared in 39 games and made 22 starts.

> He was a two-time All-Sun Belt first-team selection and was the Sun Belt's Offensive Player of the Year in 2019. Evans was a two-time Sun Belt Championship Game MVP and MVP of the 2019 New Orleans Bowl.

> He finished his career with 2,884 rushing yards (ninth all-time at Appalachian State) despite being the primary running back for just 23 career games. Set school records for most career rushes without a fumble (482) and single-season rushes without a fumble (255 in 2019). Had 4,642 all-purpose yards, including 1,439 yards on kickoff returns and 319 yards as a receiver, plus 14 passing yards on a forward-flipped jet sweep. Scored 34 total touchdowns with 25 rushing, six receiving and a program-record three as a kick returner. Totaled 11 runs of at least 50 yards in his final two seasons.

# 2021 Game Notes:

- Placed on injured reserve on Sept. 2, 2021.
- > Activated from injured reserve on Oct. 23, 2021.

> Against Kansas City (10/24), made his season debut and caught two passes for 11 yards and rushed two times for seven yards. He added a 17vard kickoff return.

Placed on season-ending injured reserve on Oct. 29, 2021.



### 7 - RB D'ONTA FOREMAN 6-1, 236, 4th Year, Texas

Re-signed with the Titans to the practice squad on Nov. 2, 2021, and he was then signed to the 53-man roster on Nov. 6.

➢ In 2021, he apppeared in nine games and set career highs with three starts, 566 rushing yards, 133 carries, three rushing touchdowns, nine receptions and 123 receiving yards. He was the team's secondleading rusher behind Derrick Henry. He added 66

rushing yards in the team's divisional playoff contest. From Week 12 to Week 18, he ranked sixth in the NFL with 482 rushing yards.

➢ In 2020, he spent time with the Titans on the practice squad before being promoted to the 53-man roster. He appeared in six games during the regular season, totaling 22 carries for 95 yards and one reception for a five-yard touchdown.

> Originally entered the NFL as a third-round pick (89th overall) of the Houston Texans in the 2017 NFL Draft.

Prior to his arrival in Tennessee, the University of Texas product appeared in 11 NFL contests with one start over two seasons (2017-18) with the Texans. He posted 326 rushing yards on 85 carries with two rushing touchdowns and added eight catches for 111 yards with a receiving score.
 Foreman was released by the Texans during the 2019 preseason and was claimed off waivers by the Indianapolis Colts. He did not see any game action in 2019 after being waived injured by the Colts prior to the regular season.

### 2021 Game Notes:

> At Los Angeles Rams (11/7), led the Titans with 29 rushing yards on five attempts in his first game since re-signing with the team less than a week before the game.

> Against New Orleans (11/14), registered his second career start and his first start since his rookie season in 2017 with the Houston Texans. He totaled 78 scrimmage yards, the third-best total of his career. He rushed for a team-high 30 yards on 11 carries and added two receptions for 48 yards. In the third quarter, he took a screen pass 39 yards for the longest catch of his career, eclipsing his 34-yarder at New England as a member of the Houston Texans on Sept. 24, 2017.

> Against Houston (11/21), rushed for 35 yards on seven carries and added a 15-yard reception.

> At New England (11/28), posted career highs with 19 rushing attempts and 109 rushing yards, registering his first career 100-yard rushing game. His 19 attempts led the team. Foreman and Dontrell Hilliard (131 rushing yards) combined to become the franchise's first duo with at least 100 rushing yards each in the same game since Chris Johnson and LenDale White at Detroit on Nov. 27, 2008. It marked the eighth such occasion in franchise annals. In the third quarter, he recorded a 30-yard rushing attempt. He and Hilliard became the first players in 2021 to rush for at least 100 yards against the Patriots and the first to do so since Miami's Ahmed Salvon on Dec. 20, 2020.

Against Jacksonville (12/12), led the team with 47 rushing yards on a team-high 13 attempts and added 15 yards on a pair of receptions. His 47 rushing yards ranked fourth in his career. He registered his first rushing touchdown of the season (third career) on a five-yard run in the first quarter.
 At Pittsburgh (12/19), led the team with 108 rushing yards on a career-high 22 rushing attempts, including a 20-yard run in the fourth quarter. With

an additional 27 yards on two receptions, he set a career high with 135 scrimmage yards. He logged his second career 100-yard rushing game and his second 100-yard performance in a three-game span.

> Against San Francisco (12/23), totaled 17 yards and a touchdown on nine rushing attempts. He scored his second rushing touchdown of the season on a three-yard run in the third quarter.

> Against Miami (1/2), led the team with a career-high 132 rushing yards on 26 rushing attempts, which also was a career high. He scored on a 21yard run in the second quarter. He registered his second consecutive game with a touchdown run and his third game with a touchdown in a four-game span. It was his third 100-yard rushing performance in a five-game span. In the fourth quarter, he went over the 100-yard mark on a 35-yard run. The play was the second-longest rushing attempt of his career.

> At Houston (1/9), led the team with 69 yards on 21 rushing attempts. He added a 15-yard reception to Houston's one-yard line to help set up a touchdown in the second quarter. He finished the regular season ranked second on the team with a career-high 566 rushing yards on 133 attempts (4.3 avg.).

➤ Against Cincinnati (1/22), rushed for a team-high 66 yards on four rushing attempts, an average of 16.5 yards per attempt. He rushed for a 45-yard gain in the third quarter to register his longest career run in either the regular season or postseason. It was the longest run in the postseason by a Titans player since Derrick Henry's 66-yard carry at Baltimore on Jan. 11, 2020.

### 40 - RB DONTRELL HILLIARD 5-11, 202, 4th Year, Tulane

> The Titans signed Dontrell Hilliard to the practice squad on Oct. 27, 2021.

➢ In 2021, he appeared in eight games with five starts. He set career highs with 56 rushing attempts and 350 rushing yards and tied a career high with a pair of rushing touchdowns. He added 87 yards on a career-high 19 receptions and added eight kickoff returns for 177 yards (22.1 avg.). In the team's



divisional playoff game, he had three receptions for 13 yards and one kickoff return for 26 yards.

➢ Prior to joining the Titans, Hilliard appeared in 32 games over three seasons with stops in Cleveland (2018-20) and Houston (2020). He rushed 22 times for 97 yards and two touchdowns, also registering 22 receptions for 199 yards. As a returner, he posted a 7.1-yard average on 15 punt returns and 23.1-yard average on 23 kickoff returns.

➢ In 2020, Hilliard recorded nine rushes for 48 yards and returned seven kickoffs for 125 yards while with the Brown and Texans.

➢ He originally signed with the Cleveland Browns as a rookie free agent on May 4, 2018.

As a college player at Tulane, Hilliard played in 47 games and rushed for 2,948 yards and 30 touchdowns.

### 2021 Game Notes:

> At Indianapolis (10/31), made his Titans debut.

➤ Against Houston (11/21), rushed for 35 yards on seven carries, setting career highs in each category. He led the team and set a career high with eight receptions, tying Jeremy McNichols (Oct. 3 at New York Jets) for the most by a Titans running back through 11 games in 2021. Hilliard's 47 receiving yards also set a career high. He established a career high and ranked second on the team with 82 scrimmage yards. His rushing performance included a 16-yard gain in the third quarter. He added three kickoff returns for 65 yards (long of 26).

➢ At New England (11/28), registered his first career start and his first career 100-yard rushing game, leading the team with 131 yards on 12 attempts, including a touchdown. He averaged 10.9 yards per attempt. In the second quarter, he rushed for a career-long 68-yard touchdown. It was his third career rushing touchdown and his first in a Titans uniform. He combined with D'Onta Foreman (109 rushing yards) to become the franchise's first duo with at least 100 rushing yards each in the same game since Chris Johnson and LenDale White at Detroit on Nov. 27, 2008. It marked the eighth such occasion in franchise annals. He and Foreman became the first players in 2021 to rush for at least 100 yards against the Patriots and the first to do so since Miami's Ahmed Salvon on Dec. 20, 2020. He added two kickoff returns for 42 total yards.

Against Jacksonville (12/12), accumulated 13 yards on six carries.

> At Pittsburgh (12/19), totaled 49 yards on nine rushing attempts and 10 yards on four receptions. His four receptions tied for the team lead.

> Against San Francisco (12/23), started and rushed for 20 yards on five attempts.

Against Miami (1/2), rushed for 45 yards and a touchdown on eight attempts and added three receptions for 33 yards. His three catches tied for the team lead. He finished second on the team with 78 scrimmage yards and added a 24-yard kickoff return. In the fourth quarter, he scored on a 39-yard run, which was the second-longest rushing attempt of his career.

> At Houston (1/9), finished second on the team with 57 rushing yards on nine attempts. He helped seal the victory with an 11-yard run inside the two-minute warning in the fourth quarter. He concluded the season ranked third on the team with a career-high 350 rushing yards on 56 attempts, including a pair of touchdowns.

> Against Cincinnati (1/22), caught three passes for 13 yards and returned a kickoff 26 yards in the divisional playoffs.

No.

86

89

83

82

85

87

Name

Firkser, Anthony

Hudson, Tommy

Moore, Briley\*

Pruitt. MvCole

Izzo, Ryan

DRAFT

# Swaim, Geoff 7 6-4 260 Texas Spent the entire 2021 season on injured reserve

1

6

**TITANS** 

**TIGHT ENDS** 

Exp College

Harvard

Arizona State

Florida State

Kansas State

Southern Illinois

Wt

246 4

255

255 4

240 R

245

# **#86 • TE ANTHONY FIRKSER**

Ht

6-2

6-3

6-5

6-4

6-2

# 6-2, 246, 4th Year, Harvard Click for complete bio

Tight end Anthony Firkser completed his fourth NFL season in 2021. He was signed by the Titans during the 2018 offseason.

From 2018 to 2021, Firkser ranked third on the team with 106 total receptions, trailing only wide receivers A.J. Brown (185) and Corey Davis (173). His 1,107 receiving yards in the same time period

were fourth on the team behind Brown (2,995), Davis (2,476) and tight end Jonnu Smith (1.145).

In 2021, Firkser appeared in 15 games with one start. He totaled 34 receptions for 291 yards with a career-high two touchdown catches. He added a touchdown on an offensive fumble recovery.

In 2020, Firkser played in every game for the first time in his career. He set career highs with 39 receptions and 387 yards and caught one touchdown pass. His reception total and receiving yardage total each ranked fourth on the team and second among the club's tight ends. In one playoff contest, he registered a pair of receptions for 44 yards.

In 2019, he set career highs with 15 games played and one start and contributed 14 receptions for 204 yards and one touchdown. He added three catches for 45 yards and a team-high two touchdowns in three playoff games.

In 2018, Firkser spent time on the Titans' 53-man roster and practice squad. He produced a total of 19 receptions for 225 yards and one touchdown in 12 games.

He was originally signed by the New York Jets as an undrafted free agent on May 5, 2017. After his release from the Jets, he spent time as a rookie on the practice squad of the Kansas City Chiefs and stayed with the Chiefs for part of the 2018 offseason.

A native of Manalapan, N.J., Firkser appeared in 29 games with 24 starts over four seasons at Harvard (2013-16) and caught 99 passes for 1,559 yards and 14 touchdowns. He finished his career ranked 12th all-time in school history in receptions, ninth all-time in receiving yards and sixth alltime in touchdown receptions. He was named to the All-Ivy League second team as both a junior and sophomore.



# 2021 Game Notes:

- Against Arizona (9/12), caught three passes for 19 yards.
- > At Seattle (9/19) and against Indianapolis (9/26), he was inactive with a knee injury.
- > At New York Jets (10/3), returned from injury and caught three passes for 23 vards.
- At Jacksonville (10/10), gained 33 yards on three receptions.
- Against Buffalo (10/18), caught one pass for 11 yards.
- Against Kansas City (10/24), caught one pass for nine yards. > At Indianapolis (10/31), caught one pass for eight yards. He also
- recovered a fumble by defensive end Tyquan Lewis after an interception to get the ball back for Tennessee.
- At Los Angeles Rams (11/7), caught one pass for seven yards in his 50th career game.
- Against New Orleans (11/14), caught one pass for two yards.

> Against Houston (11/21), credited with a fumble recovery for a touchdown. In the fourth quarter, running back Dontrell Hilliard caught a pass and fumbled the ball into the end zone, where Firsker recovered it for the score. It was Firkser's fourth career touchdown (three receiving). He totaled five receptions for 26 yards against the Texans

At New England (11/28), caught one pass for seven yards.

> Against Jacksonville (12/12), tied for the team lead with four receptions and ranked second on the team with 34 receiving yards. All four of his receptions resulted in first downs, including three on third down.

> At Pittsburgh (12/19), posted two receptions for 19 yards. He went over the 1,000-yard career receiving mark during the contest.

> Against San Francisco (12/23), caught one pass for 13 yards to convert a third down.

> Against Miami (1/2), totaled 24 yards and a touchdown on three receptions, the latter of which tied for the team lead. He scored a touchdown on a 15-yard pass from Ryan Tannehill in the fourth quarter. He reached 100 career receptions on his first catch of the game.

> At Houston (1/9), registered four receptions for a season-high 56 yards, including a touchdown. In the second quarter, he hauled in a five-yard touchdown pass from Ryan Tannehill in the second quarter, marking his second consecutive game with a touchdown catch. His two touchdown receptions on the season set a career high and improved his career total to five touchdown receptions.

# Firkser's Career Regular Season Statistics:

I II KSCI	3 Gale	ei <u>ite</u> g		<u>ason</u> Sta	illolico.		
Year	GP	GS	Rec	Yds	Avg	Lg	TD
2018	12	0	19	225	11.8	28	1
2019	15	1	14	204	14.6	39	1
2020	16	1	39	387	9.9	45	1
2021	15	1	34	291	8.6	24	2
Totals	58	3	106	1,107	10.4	45	5

# Firkser's Career Postseason Statistics:

Year	GP	GS	Rec	Yds	Avg	Lg	TD
2019	3	0	3	45	15.0	22t	2
2020	1	0	2	44	22.0	35	0
2021	1	0	0	0	-	-	0
Totals	5	0	5	89	17.8	35	2

# Firkser's NFL Regular Season Single-Game Highs: Receptions - 8 vs. Houston (10/18/20)

Receiving Yards - 113 vs. Houston (10/18/20) Long Reception - 45 vs. Houston (10/18/20) Touchdowns - 1 (Five times, last at Houston, 1/9/22)

# Firkser's NFL Playoff Single-Game Highs:

Receptions - 2 (Twice, last vs. Baltimore, 1/10/21) Receiving Yards - 44 vs. Baltimore (1/10/21) Long Reception - 35 vs. Baltimore (1/10/21) Touchdowns - 1 (Twice, last at Kansas City, 1/19/20)



# **MORE TITANS TIGHT ENDS**

### **89 - TE TOMMY HUDSON** 6-3, 255, 1st Year, Arizona State

> The Titans signed Tommy Hudson as a rookie free agent following the 2020 NFL Draft.

> In 2021, he totaled three receptions for 31 yards in five games before finishing the campaign on injured reserve.

> In 2020, Hudson spent 10 games during the regular season and one game during the playoffs on the practice squad. He was on the reserve/practice squad suspended list for the remaining six contests.

> Hudson appeared in 40 games with 26 starts over four seasons at Arizona State (2016-19). He totaled 25 receptions for 205 yards and played primarily as a blocking tight end.

> As a senior at Arizona State (2019), he appeared in 13 games with 11 starts and caught 10 passes for a career-high 112 yards.

He is a native of San Jose, Calif.

### 2021 Game Notes:

> At Seattle (9/19), played his first career game and recorded a 14-yard reception on his first career catch. The play converted a third-and-three in the first quarter.

At New York Jets (10/3), caught one pass for 14 yards before leaving the game with an ankle injury in the third quarter.

Placed on injured reserve on Oct. 8, 2021 and activated on Nov. 20.

and established career highs with 14 receptions, 145 receiving yards and

> In 2020, he appeared in 11 games with four starts and totaled five

catches for 49 yards and a career-high two touchdowns. He also recovered

a fumble for a touchdown to give him three total touchdowns on the season.

Additionally, as a blocker he helped Derrick Henry become the NFL's eighth

In 2019, he played in all 16 games and set a career high with 10 starts.

He posted six receptions for 90 yards and one touchdown, and he added

> He arrived in Tennessee in 2018 with 21 games of NFL experience with

the Texans, Chicago Bears and Minnesota Vikings. His statistics prior to

Pruitt was a fifth-round selection by the Vikings in the 2015 NFL Draft. > A native of South Bend, Ind., he amassed multiple school records for

tight ends during a four-year career at Southern Illinois, where he tallied

211 career receptions for 2,601 yards and 25 touchdowns. He earned

All-America honors for both his junior and senior seasons. Pruitt also

> At Seattle (9/19), established new career highs with three receptions

> Against Indianapolis (9/26), converted a third-and-four with a seven-

> At New York Jets (10/3), caught a pass for a two-point conversion in

the fourth quarter to help give the Titans a seven-point lead. He added 14

> At Jacksonville (10/10), caught a 14-yard touchdown pass from Ryan

Tannehill in the second quarter. It was his first touchdown reception of 2021

yard catch in the fourth quarter. It helped lead to a Titans field goal.

> Placed on season-ending injured reserve on Dec. 11.

Pruitt rejoined the Titans on Sept. 3, 2021, when

he was signed to the practice squad, and he was

later promoted to the 53-man roster on Sept. 13.

He was previously with the team from 2018 to 2020

before a stint with the San Francisco 49ers during

In 2021, he appeared in 16 games with nine starts

three touchdowns. He finished the season on injured reserve.

all-time player to reach the 2,000-yard rushing mark (2,027).

four catches for 28 yards in three playoff games (one start).

joining the Titans included 12 receptions for 102 yards.

a 22-yard reception in the third quarter.

and the fifth touchdown of his career.

yards on one reception.

# **85 - TE MyCOLE PRUITT**

### 6-2, 245, 6th Year, Southern Illinois

the 2021 offseason and preseason.

2021 RECAP

was named the best tight end in the 30-year history of Missouri Valley Conference. 2021 Games Notes: and 43 receiving yards, topping his previous highs of two receptions (eight previous games) and 42 receiving yards (Dec. 8, 2019 at Oakland). He had

> Against Kansas City (10/24), totaled 27 yards and a touchdown on two receptions. He caught a five-yard touchdown pass from running back Derrick Henry in the first quarter and added a 22-yard reception in the second quarter to help set up a Titans field goal.

> Against New Orleans (11/14), caught a two-yard touchdown pass from Ryan Tannehill in the third quarter. He established a new career high with his third touchdown reception of the season.

> Against Miami (1/2), exited the game in the second quarter with an ankle injury and did not return.

Placed on injured reserve on Jan. 3, 2022.

# 87 - TE GEOFF SWAIM

# 6-4, 260, 7th Year, Texas

Swaim was signed by the Titans prior to the start of the 2020 season.

> In 2021, he established career highs with 16 games played, 16 starts, 31 receptions and three touchdown catches. His 210 receiving yards ranked second in his career. He also started the team's divisional playoff contest.



Originally a seventh-round pick by the Cowboys

in the 2015 NFL Draft, Swaim played in 43 total games over five seasons with the Cowboys (2015-18) and the Jaguars (2019). His career totals in that time included 48 catches for 401 yards and a touchdown in his career. > In 2020, he appeared in 10 games (eight starts) in his first season in Tennessee. He produced nine receptions for 83 yards and one touchdown and helped block for Derrick Henry's 2,027-yard rushing season. Swaim started one playoff game with one reception for five yards.

As a senior at the University of Texas, he started all 13 games, spending most of his time helping block for a running game that rushed for 1,786 yards and seven touchdowns. He totaled 13 catches for 84 yards.

A native of Chico, Calif., Swaim played at Butte College in Oroville, Calif., for two years prior to transferring to Texas.

### 2021 Game Notes:

Placed on reserve/COVID-19 on Aug. 26 and removed from the list on Sept. 6.

> Against Indianapolis (9/26), totaled three receptions for 27 yards, including a 26-yard catch in the second quarter.

> At Indianapolis (10/31), totaled four receptions for 23 yards and a touchdown. He caught a six-yard touchdown pass from Ryan Tannehill in the second guarter to notch his first touchdown catch of 2021 and the third touchdown reception of his career.

> At Los Angeles Rams (11/7), totaled four receptions for 29 yards and caught a two-yard touchdown pass from Ryan Tannehill in the second quarter. With touchdown catches in consecutive weeks, his two touchdowns in 2021 established a new career high for a season.

> Against Jacksonville (12/12), led the team with 45 receiving yards on three receptions. He turned a screen pass into a 24-yard gain in the third quarter.

> Against San Francisco (12/23), totaled 10 yards on three receptions, including two catches for 10 yards on the game-winning drive in the fourth quarter. On the same drive, he also forced a defensive pass interference penalty for six yards and a first down.

> Against Miami (1/2), totaled nine yards and a touchdown on three receptions, the latter of which tied for the team lead. He recorded a oneyard touchdown reception in the first quarter, increasing his career high to three touchdowns in 2021.

### 83 - TE RYAN IZZO 6-5, 255, 4th Year, Florida State

> Ryan Izzo was signed by the Titans as a free agent off the practice squad of the Seattle Seahawks on Jan. 5, 2022.

> In 2021, he appeared in one regular season game and one postseason game for the Titans after being signed off Seattle's practice squad late in the season.



> Prior to joining the Titans, Izzo appeared in 18

games with 16 starts for the New England Patriots from 2018 to 2020. He totaled 313 yards and one touchdown on 19 receptions.

> In 2020, he established career highs with the Patriots in games (12), starts (12), receptions (13) and receiving yards (199).

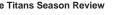
 $\succ$  Izzo was traded from New England to Houston on March 18, 2021, and then waived by the Texans following training camp. He then spent time on the New York Giants practice squad before joining the Seattle Seahawks practice squad on Sept. 21, 2021.

In three seasons at Florida State (2015-17), Izzo tallied 54 receptions, 761 yards and six touchdowns in 41 career games (37 starts).

# 2021 Game Notes:

> At Houston (1/9), made his Titans debut.

Against Cincinnati (1/22), he started in his first career playoff game.





15



Page 63

N.			<b>FAI</b> EC		VERS
No.	Name	Ht	Wt	Exp	College
13	Batson, Cameron	5-8	175	4	Texas Tech
11	Brown, A.J.	6-1	226	3	Mississippi
10	Fitzpatrick, Dez	6-2	208	R	Louisville
88	Johnson, Marcus	6-1	207	4	Texas
2	Jones, Julio	6-3	220	11	Alabama
81	McMath, Racey	6-3	217	R	Louisiana State
80	Rogers, Chester	6-0	184	5	Grambling State

#11 • WR A.J. BROWN

6-2 211 2 Indiana

# 6-1, 226, 3rd Year, Mississippi Click for complete bio

Westbrook-Ikhine, Nick

Wide receiver A.J. Brown completed his third NFL season in 2021. He was selected by the Titans in the second round (51st overall) of the 2019 NFL Draft.

In his first three years in the NFL, Brown led the Titans with 185 receptions, 2,995 receiving yards, a 16.2-yard receiving average and 24 touchdown

catches. Since 1970, Brown was only the fourth NFL player to reach all of those numbers within his first three seasons, joining Randy Moss, Jerry Rice and John Jefferson.

Brown posted a team-best 63 receptions, 869 receiving yards and five touchdown catches in 2021, despite missing four games due to injury. He became the first player in franchise annals to begin his career with three consecutive seasons with at least 50 receptions and five touchdown receptions.

In 2020, Brown became the 11th NFL player to reach 1,000 receiving yards in each of his first two NFL seasons, the first player to do so since Michael Thomas (2016-17) and the only player in Titans/Oilers history other than Bill Groman (1960-61) to accomplish the feat. From 1970 through 2020, Brown and Randy Moss were the only players to post at least 120 receptions and 19 touchdown catches while averaging 17.0 yards per reception in their first two seasons.

Brown was selected to his first Pro Bowl in 2020 after leading the team with 70 receptions, 1,075 receiving yards and 11 touchdown catches in 14 games (12 starts). He tied for fifth place in the NFL in touchdown receptions and joined Drew Bennett (11 in 2004) as the only players in the team's "Titans era" (since 1999) with 10 or more touchdown receptions in a season. He added a touchdown on a kickoff return.



As a rookie, Brown led the Titans in every major receiving category, totaling 52 catches for 1,051 yards and eight touchdowns. He added a 49-yard rushing touchdown. Among all rookies in franchise history, Brown ranked third in receiving yards and fifth in receptions, and he tied for the third-highest receiving touchdown total.

Brown led the 2019 NFL rookie class in receiving yards and total touchdowns, and he tied for the rookie lead in touchdown receptions. He also placed fifth among rookies in receptions. Among all NFL players in 2019-rookies and veterans-Brown finished second in receiving average (20.2), behind only the Los Angeles Chargers' Mike Williams (20.4).

During a three-year career at Mississippi (2016-18), Brown became the program's all-time leading receiver with 2,984 yards. He ranked third in school history with 189 receptions and fifth all-time with 19 touchdowns. Brown averaged 15.8 yards per catch and 82.9 yards per game, and he tallied the most 100-yard receiving games in Ole Miss history with 12. He became the only receiver in Ole Miss history to tally 60 or more receptions in back-to-back seasons.

In 2018, Brown started all 12 games and set Ole Miss' single-season receiving records in yards (1,320) and catches (85), leading the SEC in both categories. His 1,320 receiving yards ranked seventh in the nation. Brown caught six touchdowns, averaging 110.0 yards per game, and he topped the 100-yard receiving mark in six contests. He earned AP first-team All-SEC and third-team All-American honors for the second consecutive season.

Brown was selected in the 19th round of the 2016 Major League Baseball Draft by the San Diego Padres as a centerfielder and he participated in the team's extended spring training program each summer from 2016-18.

He is a native of Starkville, Miss.

# 2021 Game Notes:

Against Arizona (9/12), tied for the team lead with four receptions for 49 receiving yards with one touchdown. He caught a 13-yard touchdown pass from Ryan Tannehill in the third guarter. It was his 20th career touchdown reception, making him the 15th player in franchise history to reach 20 touchdown catches. He also recorded a solo tackle on defense on the final play of the first half.

At Seattle (9/19), caught three passes for 43 yards.

> Against Indianapolis (9/26), recorded a three-yard rushing attempt before leaving the game with an injury in the first guarter. It ended his streak of 32 consecutive games with a reception to begin his career.

> At New York Jets (10/3), he was inactive with a hamstring injury.

At Jacksonville (10/10), returned to the starting lineup after missing a week with an injury. He tied for the team lead with three receptions for 38 yards, including a 22-yard reception in the first quarter to help set up a touchdown two plays later.

Against Buffalo (10/18), led the team with seven receptions and 91 receiving yards, all of which came in the second half of the Monday night victory. He converted a fourth-and-two with a 14-yard reception in the third quarter to help set up a touchdown four plays later.

Against Kansas City (10/24), led the team with eight receptions for 133 yards, including a touchdown catch. His reception total tied for the secondhighest of his career, while his yardage total was the fifth-best of his career. He became the eighth player in franchise history with at least 10 career 100-yard receiving games and the first since Ernest Givins (1986-88) to accomplish the feat within his first three seasons. In the first quarter, he caught a 46-yard pass from Ryan Tannehill and later on the same drive registered a 24-yard touchdown catch.

> At Indianapolis (10/31), totaled 10 receptions for 155 yards and a touchdown. He tied his career high in receptions (Jan. 3, 2021 at Houston) and set a new career high in receiving yards. Previously, his best yardage total was 153 vards on two separate occasions (Dec. 8, 2019 at Oakland: Oct. 25, 2020 against Pittsburgh). He registered his fourth career game with at least 150 receiving yards and at least one touchdown reception. In the second quarter, he recorded a 57-yard touchdown reception, which was his league-leading seventh touchdown catch of 50-plus yards since entering the NFL in 2019. He went over the 150 career reception mark (157) and the 2,500 career receiving yardage mark (2,635). It was his 11th career 100-yard receiving game, as he became the only player for the franchise other than Bill Groman (16 games from 1960-61) and Charlie Hennigan (14 games from 1960-62) with at least 11 100-yard receiving games his first three seasons. His 155 receiving yards were the most by a Titans player since Corey Davis had 182 receiving yards against Cleveland on Dec. 6, 2020. In overtime, he helped set up with game-winning field goal in overtime with a 13-yard reception.

> At Los Angeles Rams (11/7), led the team with five receptions and 42 receiving yards.

Against New Orleans (11/14), caught one pass for 16 yards and added

TennesseeTitans.com/Media



seven rushing yards and a first down on one attempt.

Against Houston (11/21), recorded five receptions for 48 yards before leaving the contest in the third quarter due to a chest injury.

Placed on injured reserve on Nov. 27.

Against San Francisco (12/23), returned to the lineup after missing three games on injured reserve and led the team with 11 receptions for 145 yards and a touchdown. His 11 receptions set a career high, eclipsing his previous high of 10 catches (twice, last at Indianapolis on Oct. 31, 2021), and he produced the fifth-highest receiving yardage total of his career. With his 12th career 100-yard receiving game, he became the only player for the franchise other than Bill Groman (16 games from 1960-61) and Charlie Hennigan (14 games from 1960-62) with at least 12 100-yard receiving games in his first three seasons. On the final play of the third guarter, he recorded a 42-yard reception to convert a third-and-23. Later on the same drive, he went over the 100-yard mark on a 12-yard catch to convert a third-and-10 and then scored on an 18-yard reception. He caught eight total passes on third down, six of which resulted in first downs. Since 1978, he became the first player to produce eight or more catches on third down in a game, and his six receptions for third-down conversions were the most in the NFL since Green Bay's Davante Adams had seven against Houston on Oct. 25. 2020.

Against Miami (1/2), led the team with 41 receiving yards on a pair of receptions. He registered a 25-yard catch in the first quarter that helped lead to the team's first touchdown six plays later.

At Houston (1/9), caught four passes for 68 yards and a touchdown. In the second quarter, he caught a 24-yard pass from Ryan Tannehill and then scored on a 14-yard reception two plays later. He increased his 2021 total to five touchdown receptions and improved his career total to 24 touchdown catches. He finished the regular season with a team-high 63 receptions, 869 receiving yards and five touchdown catches.

> Against Cincinnati (1/22), led the team with 142 yards and a touchdown on five catches (second on team). His 142 receiving yards established a new franchise postseason record, breaking the mark of 136 yards by Ernest Givins against Pittsburgh on Dec. 31, 1989. It was his first career 100-yard playoff game and his 13th career 100-yard game, including regular season and playoffs. He caught a 41-yard pass from Ryan Tannehill in the second guarter, giving him the longest postseason reception of his career. In the third quarter, he added a 40-yard catch and a 33-yard touchdown reception, which was his second career postseason touchdown catch. His 28.4-yard receiving average was the best in franchise postseason history among players with a minimum of five receptions in a game and ranked seventh in NFL postseason history among players with a minimum of five receptions in a game.

Brown's Career	Regular	<u>Season</u>	Statistics:
----------------	---------	---------------	-------------

Year	Team	GP	GS	Rec	Yds	Avg	Lg	TD
2019	Ten	16	11	52	1,051	20.2	91t	8
2020	Ten	14	12	70	1,075	15.4	73t	11
2021	Ten	13	13	63	869	13.8	57t	5
Totals		43	36	185	2,995	16.2	91t	24

Brown'	s Career	Posts	eason	Statist	ics:			
Year	Team	GP	GS	Rec	Yds	Avg	Lg	TD
2019	Ten	3	3	5	64	12.8	37	0
2020	Ten	1	1	6	83	13.8	28	1
2021	Ten	1	1	5	142	28.4	41	1
Totals		5	5	16	289	18.1	41	2

2021 RECAP

Brown's Regular Season Single-Game Highs: Receptions - 11 vs. San Francisco (12/23/21)

Receiving Yards - 155 at Indianapolis (10/31/21) Long Reception - 91t at Oakland (12/8/19) Touchdown Receptions - 2 (three times, last vs. Houston, 10/18/20)

# Brown's Playoff Single-Game Highs:

Receptions - 6 vs. Baltimore (1/10/21) Receiving Yards - 142 vs. Cincinnati (1/22/22) Long Reception - 41 vs. Cincinnati (1/22/22) Touchdown Receptions - 1 (Twice, last vs. Cincinnati, 1/22/22)

# **BROWN'S RECEIVING PACE**

Wide receiver A.J. Brown is off to one of the best beginnings to a career in franchise history. Through the end of his third year, he appeared in 43 total games and produced 185 receptions for 2,995 yards and 24 touchdowns. Since 1970, his pace to this point in his career ranks among the franchise's top two in each category.

### Most touchdown receptions for the Titans/Oilers during a player's first 43 NFL games, 1970-present:

Pla	yer	Games	Rec TD
1.	A.J. Brown	43	24
2.	Kenny Britt	43	18
3.	Chris Sanders	43	16
4.	Ernest Givins	43	14
5.	Kevin Dyson	43	12
	Charlie Joiner	29*	12

\* Joiner appeared in 29 games for the Oilers, from 1970 to 1972, excluding his seven games with the Oilers as a rookie in 1969 (seven receptions for 77 yards and no touchdowns).

# Most receiving yards for the Titans/Oilers during a player's first 43 NFL games, 1970-present:

Pla	yer	Games	Rec Yards	
1.	A.J. Brown	43	2,995	
2.	Ernest Givins	43	2,971	
3.	Kendall Wright	43	2,338	
4.	Kenny Britt	43	2,292	
5.	Chris Sanders	43	2,066	

Most receptions for the Titans/Oilers during a player's first 43 NFL games, 1970-present:

Pla	yer	Games	Rec TD
1.	Kendall Wright	43	209
2.	A.J. Brown	43	185
3.	Ernest Givins	43	174
4.	Corey Davis	43	149
5.	Kenny Britt	43	142

# **BROWN'S FIRST THREE SEASONS**

Titans wide receiver A.J. Brown's statistics in his first three seasons placed him in distinguished company. His totals included 185 receptions for 2,995 receiving yards—a 16.2-yard average—and 24 touchdown catches. In the last 52 seasons (since 1970), Brown was only the fourth NFL player to reach all of those numbers within his first three seasons, joining Randy Moss, Jerry Rice and John Jefferson.

NFL players since 1970 with 185 receptions, 2,995 receiving yards, 24 touchdown receptions and a 16.2-yard receiving average in their first three seasons (through 2021):

Player	Seasons	Team	Rec	Yards	Avg	Rec TD
John Jefferson	1978–1980	San Diego	199	3,431	17.2	36
Jerry Rice	1985–1987	San Francisco	200	3,575	17.9	40
Randy Moss	1998–2000	Minnesota	226	4,163	18.4	43
A.J. Brown	2019–2021	Tennessee	185	2,995	16.2	24

### Page 65

# BROWN'S CAREER 100-YARD RECEIVING GAMES

Date         Opp         No.         Yds.         Avg.         Lg         TD           10/31/2021         at Indianapolis         10         155         15.5         57t         1           12/08/2019         at Oakland         5         153         30.6         91t         2           10/25/2020         Pittsburgh         6         153         25.5         73t         1           01/03/2021         at Houston         10         151         15.1         52         1           12/23/2021         San Francisco         11         145         13.2         42         1           1/22/2022         Cincinnati*         5         142         28.4         41         1           11/24/2019         Jacksonville         4         135         33.8         65t         1           10/24/2021         Kansas City         8         133         16.6         46         1           12/29/2019         at Houston         4         124         31.0         51t         1           12/13/2020         at Jacksonville         7         112         16.0         37t         1           11/08/2020         Chicago         4 <td< th=""><th></th><th></th><th></th><th></th><th></th><th></th><th></th><th>-048</th></td<>								-048
12/08/2019at Oakland5153 $30.6$ 91t210/25/2020Pittsburgh615325.5 $73t$ 101/03/2021at Houston1015115.152112/23/2021San Francisco1114513.24211/22/2022Cincinnati*514228.441111/24/2019Jacksonville413533.865t110/24/2021Kansas City813316.646112/29/2019at Houston412431.051t112/15/2019Houston811414.360112/13/2020at Jacksonville711216.037t111/08/2020Chicago410125.340t109/08/2019at Cleveland310033.3510	Date	Орр	No.	Yds.	Avg.	Lg	TD	
$\begin{array}{cccccccccccccccccccccccccccccccccccc$	10/31/2021	at Indianapolis	10	155	15.5	57t	1-	
01/03/2021at Houston1015115.152112/23/2021San Francisco1114513.24211/22/2022Cincinnati*514228.441111/24/2019Jacksonville413533.865t110/24/2021Kansas City813316.646112/29/2019at Houston412431.051t112/15/2019Houston811414.360112/13/2020at Jacksonville711216.037t111/08/2020Chicago410125.340t109/08/2019at Cleveland310033.3510	12/08/2019	at Oakland	5	153	30.6	91t	2	-
$ \begin{bmatrix} 12/23/2021 & \text{San Francisco} & 11 & 145 & 13.2 & 42 & 1 \\ 1/22/2022 & \text{Cincinnati}^* & 5 & 142 & 28.4 & 41 & 1 \\ 11/24/2019 & \text{Jacksonville} & 4 & 135 & 33.8 & 65t & 1 \\ \hline 10/24/2021 & \text{Kansas City} & 8 & 133 & 16.6 & 46 & 1 \\ 12/29/2019 & at Houston & 4 & 124 & 31.0 & 51t & 1 \\ 12/15/2019 & Houston & 8 & 114 & 14.3 & 60 & 1 \\ 12/13/2020 & at Jacksonville & 7 & 112 & 16.0 & 37t & 1 \\ 11/08/2020 & \text{Chicago} & 4 & 101 & 25.3 & 40t & 1 \\ 09/08/2019 & at Cleveland & 3 & 100 & 33.3 & 51 & 0 \\ \end{bmatrix} $	10/25/2020	Pittsburgh	6	153	25.5	73t	1	
1/22/2022Cincinnati*514228.441111/24/2019Jacksonville413533.865t110/24/2021Kansas City813316.646112/29/2019at Houston412431.051t112/15/2019Houston811414.360112/13/2020at Jacksonville711216.037t111/08/2020Chicago410125.340t109/08/2019at Cleveland310033.3510	01/03/2021	at Houston	10	151	15.1	52	1	
11/24/2019Jacksonville413533.865t110/24/2021Kansas City813316.646112/29/2019at Houston412431.051t112/15/2019Houston811414.360112/13/2020at Jacksonville711216.037t111/08/2020Chicago410125.340t109/08/2019at Cleveland310033.3510	12/23/2021	San Francisco	11	145	13.2	42	1.	
10/24/2021Kansas City813316.646112/29/2019at Houston412431.051t112/15/2019Houston811414.360112/13/2020at Jacksonville711216.037t111/08/2020Chicago410125.340t109/08/2019at Cleveland310033.3510	1/22/2022	Cincinnati*	5	142	28.4	41	1	
12/29/2019         at Houston         4         124         31.0         51t         1           12/15/2019         Houston         8         114         14.3         60         1           12/13/2020         at Jacksonville         7         112         16.0         37t         1           11/08/2020         Chicago         4         101         25.3         40t         1           09/08/2019         at Cleveland         3         100         33.3         51         0	11/24/2019	Jacksonville	4	135	33.8	65t	1	1
12/15/2019         Houston         8         114         14.3         60         1           12/13/2020         at Jacksonville         7         112         16.0         37t         1           11/08/2020         Chicago         4         101         25.3         40t         1           09/08/2019         at Cleveland         3         100         33.3         51         0	10/24/2021	Kansas City	8	133	16.6	46	1	1
12/13/2020         at Jacksonville         7         112         16.0         37t         1           11/08/2020         Chicago         4         101         25.3         40t         1           09/08/2019         at Cleveland         3         100         33.3         51         0	12/29/2019	at Houston	4	124	31.0	51t	1.	
11/08/2020         Chicago         4         101         25.3         40t         1           09/08/2019         at Cleveland         3         100         33.3         51         0	12/15/2019	Houston	8	114	14.3	60	1	-
09/08/2019 at Cleveland 3 100 33.3 51 0	12/13/2020	at Jacksonville	- 7	112	16.0	37t	1	一根
	11/08/2020	Chicago	4	101	25.3	40t	1	
* Playoffs	09/08/2019	at Cleveland	3	100	33.3	51	<u>0</u> _	
	* Playoffs						Real and	14-1-1-1-1-1-1-1-1-1-1-1-1-1-1-1-1-1-1-

# GAMES WITH 100 RECEIVING YARDS & 1 TD

From 2019 through 2021, **A.J. Brown's** had 11 games in the regular season with at least 100 receiving yards and a receiving touchdown. The only two NFL players with more in that time span were **Davante Adams** and **Cooper Kupp**, who each had 14.

Most games from 2019 to 2021 with at least 100 receiving yards and one touchdown reception:

Play	/er	Team	Games w/ 100 Rec Yards + Rec TD	
1.	Davante Adams	Green Bay	14	
	Cooper Kupp	L.A. Rams	14	
3.	A.J. Brown	Tennessee	11	
4.	Terry McLaurin	Washington	9	
5.	Chris Godwin	Tampa Bay	8	
	Tyreek Hill	Kansas City	8	
	Travis Kelce	Kansas City	8	
	Tyler Lockett	Seattle	8	
9.	(five tied)		7	

From 1970 through 2021, Brown was one of only five NFL players with 11 such performances in their first three NFL seasons. The only other players to do so in that time period were **Randy Moss** (16), **John Jefferson** (14), **Odell Beckham Jr.** (13) and **Anguan Boldin** (11).

Most games with at least 100 receiving yards and one touchdown reception within a player's first three seasons, 1970–2021:

Pla	yer	Seasons	Team	Games w/ 100 Rec Yards + Rec TD
1.	Randy Moss	1998–2000	Minnesota	16
2.	John Jefferson	1978–1980	San Diego	14
3.	Odell Beckham Jr.	2014–2016	N.Y. Giants	13
4.	A.J. Brown	2019–2021	Tennessee	11
	Anquan Boldin	2003–2005	Arizona	11
6.	Victor Cruz	2011–2012	N.Y. Giants	10
	T.Y. Hilton	2012–2014	Indianapolis	s 10
	Mike Quick	1983–1984	Philadelphia	a 10
9.	(eight tied)			9

# 50-YARD RECEPTIONS FROM 2019-21

Since entering the NFL in 2019, **A.J. Brown** has recorded a total of 10 receptions that have gone at least 50 yards. He owns the most such receptions in the NFL and also leads the league with seven 50-yard touchdown receptions.

Most 50-yard receptions from 2019-2021:

			50+ Yard	50+ Yard
Play	ver	Current Team	Receptions	TD Rec
1.	A.J. Brown	<b>Tennessee Titans</b>	10	7
2.	Stefon Diggs	Buffalo Bills	8	4
	D.J. Moore	Carolina Panthers	8	4
4.	Cooper Kupp	Los Angeles Rams	7	3
5.	Marquez Valdes-Scantling	Green Bay Packers	6	5
	DeSean Jackson	Las Vegas Raiders	6	5
	Ja'Marr Chase	Cincinnati Bengals	6	5
	DK Metcalf	Seattle Seahawks	6	3
	Mike Williams	Los Angeles Charg	ers 6	3
10.	(three tied)		5	

# 2019-21 RECEIVING TD LEADERS

Since the beginning of his rookie season, **A.J. Brown's** touchdown reception total ranks among the NFL's best. He had eight touchdown catches as a rookie, 11 in 2020, and five in 2021.

# Most total touchdown receptions from 2019 through 2021:

Play	yer	Current Team	Rec TD
1.	Mike Evans	Tampa Bay Buccaneers	35
2.	Davante Adams	Green Bay Packers	34
3.	Tyreek Hill	Kansas City Chiefs	31
4.	Adam Thielen	Minnesota Vikings	30
5.	Cooper Kupp	Los Angeles Rams	29
	DK Metcalf	Seattle Seahawks	29
7.	Mark Andrews	Baltimore Ravens	26
8.	Tyler Lockett	Seattle Seahawks	26
9.	Travis Kelce	Kansas City Chiefs	25
10.	A.J. Brown	Tennessee Titans	24
	Stefon Diggs	Buffalo Bills	24

Brown's 11 touchdown receptions in 2020 tied for fifth place in the NFL behind only **Davante Adams** (18), **Tyreek Hill** (15), **Adam Thielen** (14) and **Mike Evans** (13).

Brown additionally scored one touchdown on a kickoff return in 2020.

# Most touchdown receptions in 2020:

Play	/er	Team	Rec TD	
1.	Davante Adams	Green Bay Packers	18	
2.	Tyreek Hill	Kansas City Chiefs	15	
3.	Adam Thielen	Minnesota Vikings	14	
4.	Mike Evans	Tampa Bay Buccaneers	s 13	
5.	A.J. Brown	Tennessee Titans	11	
	Travis Kelce	Kansas City Chiefs	11	
	Robert Tonyan	Green Bay Packers	11	
8.	Tyler Lockett	Seattle Seahawks	10	
	DK Metcalf	Seattle Seahawks	10	
10.	(five tied)		9	



# FRANCHISE ROOKIE RECEIVING

Wide receiver **A.J. Brown** was the team's leading receiver in every major category during the 2019 regular season, and he vaulted high up the franchise's all-time rookie receiving charts.

Brown had 52 receptions for 1,051 yards for an average of 20.2 yards per catch, and he scored on eight touchdown receptions. He added a 49-yard rushing touchdown.

Among rookies in the history of the organization, Brown ranked third in receiving yards and fifth in receptions, and he tied for the third-highest receiving touchdown total.

### Most receiving yards by a rookie in franchise history:

yer	Season	Rec Yds	
Bill Groman	1960	1,473	
Ernest Givins	1986	1,062	
A.J. Brown	2019	1,051	
Chris Sanders	1995	823	
Charlie Hennigan	1960	722	
	Bill Groman Ernest Givins <b>A.J. Brown</b> Chris Sanders	Bill Groman         1960           Ernest Givins         1986           A.J. Brown         2019           Chris Sanders         1995	Bill Groman         1960         1,473           Ernest Givins         1986         1,062           A.J. Brown         2019         1,051           Chris Sanders         1995         823

### Most receptions by a rookie in franchise history:

Pla	yer	Season	Receptions	
1.	Bill Groman	1960	72	
2.	Kendall Wright	2012	64	
3.	Ernest Givins	1986	61	
4.	Sid Blanks	1964	56	
5.	A.J. Brown	2019	52	

### Most touchdown receptions by a rookie in franchise history:

Play	yer	Season	Rec TD	
1.	Bill Groman	1960	12	
2.	Chris Sanders	1995	9	
3.	A.J. Brown	2019	8	
	Mac Haik	1968	8	
5.	Charlie Hennigan	1960	6	
	Tony Jones	1990	6	

# **ROOKIE & 1ST-YEAR RECEIVING LEADERS**

Titans wide receiver **A.J. Brown**, a second-round pick in the 2019 NFL Draft (51st overall), led the 2019 rookie class in receiving yards (1,051), and he tied for the rookie lead in touchdown receptions (eight). He also placed fifth in receptions.

Most receiving vardage in 2019 by NFL rookies and first-year players:

Play	/er	Team	Position	Rec Yds	
1.	A.J. Brown	Tennessee Titans	WR	1,051	
2.	Terry McLaurin	Washington Redskins	WR	919	
3.	DK Metcalf	Seattle Seahawks	WR	900	
4.	Deebo Samuel	San Francisco 49ers	WR	802	
5.	Darius Slayton	New York Giants	WR	740	
6.	Diontae Johnson	Pittsburgh Steelers	WR	680	
7.	Hunter Renfrow	Oakland Raiders	WR	605	
8.	Marquise Brown	Baltimore Ravens	WR	584	
9.	Noah Fant	Denver Broncos	TE	562	
10.	Mecole Hardman	Kansas City Chiefs	WR	538	

### Most receptions in 2019 by NFL rookies and first-year players:

Play	yer	Team	Position	Rec	
1.	Diontae Johnson	Pittsburgh Steelers	WR	59	
2.	Terry McLaurin	Washington Redskins	WR	58	
	DK Metcalf	Seattle Seahawks	WR	58	
4.	Deebo Samuel	San Francisco 49ers	WR	57	
5.	A.J. Brown	Tennessee Titans	WR	52	
6.	Miles Sanders	Philadelphia Eagles	RB	50	
7.	Hunter Renfrow	Oakland Raiders	WR	49	
8.	Darius Slayton	New York Giants	WR	48	
9.	Marquise Brown	Baltimore Ravens	WR	46	
10.	Noah Fant	Denver Broncos	TE	40	



Most touchdown receptions in 2019 by NFL rookies and first-year players:

Pla	yer	Team	Position	TD	
1.	A.J. Brown	Tennessee Titans	WR	8	
	Darius Slayton	New York Giants	WR	8	
3.	DK Metcalf	Seattle Seahawks	WR	7	
	Terry McLaurin	Washington Redskins	WR	7	
	Marquise Brown	Baltimore Ravens	WR	7	
6.	Mecole Hardman	Kansas City Chiefs	WR	6	
7.	Diontae Johnson	Pittsburgh Steelers	WR	5	
	Foster Moreau	Oakland Raiders	TE	5	
9.	Hunter Renfrow	Oakland Raiders	WR	4	
	Steven Sims	Washington Redskins	WR	4	

# **2019 RECEIVING AVERAGE LEADERS**

Titans rookie wide receiver **A.J. Brown** finished second among all qualifying NFL players in 2019 in receiving average. Only the Chargers' **Mike Williams** (20.4) averaged more yards per reception than Brown.

### Highest receiving average in 2019 (all players; minimum 16 receptions):

Play	/er	Rec	Rec Yds	Rec Avg
1.	Mike Williams	49	1,001	20.4
2.	A.J. Brown	52	1,051	20.2
3.	Kenny Golladay	65	1,190	18.3
4.	Stefon Diggs	63	1,130	17.9
	Breshad Perriman	36	645	17.9
6.	Mike Evans	67	1,157	17.3
7.	Michael Gallup	66	1,107	16.8
8.	James Washington	44	735	16.7
	DeVante Parker	72	1,202	16.7
10.	Chris Conley	47	775	16.5

# **50 RECEPTIONS, 1,000 YARDS**

**A.J. Brown** enjoyed one of the finest seasons in franchise history by a rookie wide receiver. His 2019 regular season totals included 52 receptions, 1,051 receiving yards and eight touchdown catches, and his 20.2-yard receiving average ranked second in the NFL.

Brown achieved a rare statistical combination matched by only three other NFL rookies from 1970 to 2019. During that time, **John Jefferson** (1978), **Bill Brooks** (1986), **Randy Moss** (1998) and Brown were the league's only rookies to have a minimum of 50 receptions, 1,000 receiving yards and five receiving touchdowns while averaging at least 17.0 yards per catch.

NFL rookies since 1970 with 50 receptions, 1,000 receiving yards, five touchdown receptions and a 17.0-yard receiving average (through 2019):

Player	Year	Team	Rec	Yards	TD	Avg
A.J. Brown	2019	Tennessee	52	1,051	8	20.2
Randy Moss	1998	Minnesota	69	1,313	17	19.0
Bill Brooks	1986	Indianapolis	65	1,131	8	17.4
John Jefferson	1978	San Diego	56	1,001	13	17.9

# **#2 • WR JULIO JONES**

6-3, 220, 11th Year, Alabama Click for complete bio

Wide receiver Julio Jones completed his 11th NFL season and his first campaign with the Titans in 2021. He was acquired in a June 2021 trade in which the Titans sent a 2022 second-round draft pick and a conditional 2023 fourth-rounder to the Atlanta Falcons in exchange for Jones and a 2023 sixthround pick.



Through the 2021 campaign, Jones averaged 91.9 receiving yards per game, ranking first in NFL history. Hall of Famer Calvin Johnson established the previous record of 86.1 receiving yards per game.

Jones' 13,330 career receiving yards through 2021 put him 17th in league annals, while his 59 career 100-yard receiving games put him in a tie with Marvin Harrison for third place all-time behind Hall of Famers Jerry Rice (76) and Randy Moss (64). Among all players in NFL history with at least 879 career catches, only Moss' 15.6-yard average ranked higher than Jones' average of 15.2 yards per reception through 2021.

In his first season in Tennessee, Jones appeared in 10 games, missing seven contests due to injuries. He registered 31 catches for 434 yards and one touchdown and added six receptions for 62 yards in the playoffs.

The seven-time Pro Bowler and two-time first-team All-Pro selection arrived in Tennessee with 848 career receptions for 12,896 yards and 60 touchdowns in 135 games (134 starts) as a member of the Atlanta Falcons. He set Falcons franchise receiving records in both catches and yards, while his touchdowns ranked second all-time.

Jones eclipsed the 12,000-yard career receiving mark faster than any other player in NFL history, doing so in 125 games and shattering Rice's old record of 142 games.

Jones was selected to the Pro Bowl in 2012 and every season from 2014 to 2019. He earned Associated Press first-team All-Pro honors in both 2015 and 2016

In 2015, Jones posted one of the best seasons by a receiver in NFL history after leading the NFL with 1,871 receiving yards and tying for the NFL lead with 136 receptions. His final numbers ranked second all-time in receiving yards for a season and tied for second all-time in receptions for a season in NFL history.

A native of Foley, Ala., Jones established himself as one of the premier wide receivers in college football in three seasons at the University of Alabama. After 40 collegiate games, his 179 receptions ranked second alltime at Alabama, while his 2,653 receiving yards ranked second in school history and his 15 touchdowns tied for fourth in Crimson Tide annals. As a junior (2010), he garnered second-team All-American honors and was a first-team All-Southeastern Conference selection after leading the Tide and setting school records with 78 receptions and 1,133 receiving yards to go along with seven touchdown catches.

He was drafted by the Falcons with the sixth overall selection in the 2011 NFI Draft



### 2021 Game Notes:

with a hamstring injury.

three plays later.

for receiving yards.

and a touchdown.

games with at least one reception.

when he was a rookie with the Atlanta Falcons.

from Ryan Tannehill in the second quarter.

Against Arizona (9/12), made his Titans debut and caught three passes for 29 yards. He recorded his first reception with the Titans on a nine-yard

pass from Ryan Tannehill in the second quarter. He recorded his 850th

career reception in his 136th career game, surpassing Marvin Harrison (140 games) as the second-fastest player to reach 850 career receptions in NFL

history. Only Antonio Brown (133 games) reached the mark in fewer games.

> At Seattle (9/19), led the team with 128 receiving yards on six receptions

With 13,053 receiving yards in 137 career games, he became the fastest

player in NFL history to reach 13,000 receiving yards, surpassing Jerry Rice

(154 games). Jones also became the 20th overall player in NFL history

to reach the 13,000-yard career receiving mark. He passed Jason Witten

(13,046) for 19th place on the NFL's career leaderboard for receiving yards.

Jones recorded his 62nd career 100-yard receiving game in the regular

season and postseason. It was his 59th such performance in the regular

season, which placed him in a tie with Marvin Harrison for third place in NFL

> Against Indianapolis 9/26), totaled three receptions for 47 yards,

including a 25-yard catch in the second guarter. He passed Steve Largent

At New York Jets (10/3) and at Jacksonville (10/10), he was inactive

> Against Buffalo (10/18), totaled three receptions for 59 yards on

Monday Night Football. His totals included a 48-yard reception on a pass

> Against Kansas City (10/24), totaled 38 yards on a pair of receptions.

He took a pass 20 yards in the second quarter to help set up a touchdown

> At Los Angeles Rams (11/7), totaled four receptions for 35 yards. He

passed Andre Reed (13,198) for 17th place on the NFL's career leaderboard

Against Jacksonville (12/12), returned to the lineup after missing three

games on injured reserve. He tied for the team lead with four receptions for

Against San Francisco (12/23), caught one pass for seven yards.

Placed on Reserve/COVID-19 on Dec. 27, 2021 and activated on Jan. 3.

At Houston (1/9), registered 58 yards and a touchdown on a team-high

five receptions. In the fourth quarter, he caught a three-yard touchdown

pass from Ryan Tannehill, giving him his first touchdown as a member of

the Titans. He finished the regular season with 31 receptions for 434 yards

> Against Cincinnati (1/22), led the offense with six receptions for

62 yards in his first postseason game with the Titans. It was his eighth

performance with at least six receptions in nine career postseason games.

> At Indianapolis (10/31), he was inactive with a hamstring injury.

Placed on injured reserve on Nov. 13 and activated on Dec. 11.

(13,089 yards) for 18th place on the NFL's career list for receiving yards.

history behind only Jerry Rice (76) and Randy Moss (64).

(tied for team lead), including a 51-yard reception in the second quarter.

2021 RECAP

Page 67

**TEAM NOTES** 

STATISTICS

ROSTERS

At the conclusion of the game, he was tied for 15th place in NFL history with 67 career postseason catches and ranked 22nd in NFL history with 896 career postseason receiving yards.

# Jones' Career Regular Season Statistics:

Year	Team	GP	GS	Rec	Yds	Avg	Lg	TD
2011	Atl	13	13	54	959	17.8	80t	8
2012	Atl	16	15	79	1,198	15.2	80t	10
2013	Atl	5	5	41	580	14.1	81t	2
2014	Atl	15	15	104	1,593	15.3	79	6
2015	Atl	16	16	136	1,871	13.8	70t	8
2016	Atl	14	14	83	1,409	17.0	75t	6
2017	Atl	16	16	88	1,444	16.4	53	3
2018	Atl	16	16	113	1,677	14.8	58	8
2019	Atl	15	15	99	1,394	14.1	54t	6
2020	Atl	9	9	51	771	15.1	44	3
2021	Ten	10	10	31	434	14.0	51	1
Totals		145	144	879	13,330	15.2	81t	61

33 yards (long of 16). He extended his streak to 134 consecutive individual At Pittsburgh (12/19), left the game in the third quarter with an injury and did not return. His streak of 134 consecutive individual games with at least one reception came to an end. The streak dated back to Dec. 4, 2011,

### Jones' Career Postseason Statistics:

ounes oureer rostseason otatistics.									
Year	Team	GP	GS	Rec	Yds	Avg	Lg	TD	
2011	Atl	1	1	7	64	9.1	20	0	
2012	Atl	2	2	17	241	14.2	46t	2	
2016	Atl	3	3	19	334	17.6	73t	3	
2017	Atl	2	2	18	195	10.8	27	1	
2021	Ten	1	1	6	62	10.3	16	0	
Playof	f Totals	9	9	67	896	13.4	73t	6	

# Jones' Regular Season Single-Game Highs:

Receptions - 13 (Twice, last at San Francisco, 10/15/19) Receiving Yards - 300 vs. Carolina (10/2/16) Long Reception - 81t vs. St. Louis (9/15/13) Touchdowns - 2 (13 times, last at Minnesota, 10/18/20) Rushes - 2 at Indianapolis (11/6/11) Rushing Yards - 33 at Indianapolis (11/6/11) Long Rush - 19 at Indianapolis (11/6/11)

# Jones' Playoff Single-Game Highs:

Receptions - 11 vs. San Francisco (1/20/13) Receiving Yards - 182 vs. San Francisco (1/20/13) Long Reception - 73t vs. Green Bay (1/22/17) Touchdowns - 2 (Twice, last vs. Green Bay 1/22/17)

# **RECEIVING YARDS PER GAME, NFL HISTORY**

Since he entered the NFL in 2011, **Julio Jones** has averaged more receiving yards per game than any other player in NFL history with at least 100 career games.

**Calvin Johnson** held the previous record with an average of 86.1 receiving yards per contest.

### Most career receiving yards per game (min. 100 games):

	-			-	Rec Yds	
Play	/er	Games	Rec	Rec Yds	Per Game	
1.	Julio Jones	144	874	13,272	91.9	
2.	Calvin Johnson	135	731	11,619	86.1	
3.	Antonio Brown	146	928	12,291	84.2	
4.	DeAndre Hopkins	136	789	10,581	77.8	
5.	Torry Holt	173	920	13,382	77.4	
6.	Marvin Harrison	190	1,102	14,580	76.7	
7.	Mike Evans	121	600	9,212	76.2	
8.	Jerry Rice	303	1,549	22,895	75.6	
9.	Michael Irvin	159	750	11,904	74.9	
10.	Keenan Allen	115	724	8,483	73.6	


# **NFL CAREER RECEIVING YARDS TOP 20**

Titans wide receiver **Julio Jones** currently ranks 18th in NFL history in career receiving yards. He leads all active NFL players in the category.

# Most career receiving yards in NFL history:

Play	ver	Seasons	Receiving Yards
1.	Jerry Rice*	1985–2004	22,895
2.	Larry Fitzgerald	2004–2020	17,492
3.	Terrell Owens*	1996–2010	15,934
4.	Randy Moss*	1998–2012	15,292
5.	Isaac Bruce*	1994–2009	15,208
6.	Tony Gonzalez*	1997–2013	15,127
7.	Tim Brown*	1988–2004	14,934
8.	Steve Smith	2001–2016	14,731
9.	Marvin Harrison*	1996–2008	14,580
10.	Reggie Wayne	2001–2014	14,345
11.	Andre Johnson	2003–2016	14,185
12.	James Lofton*	1978–1993	14,004
13.	Cris Carter*	1987–2002	13,899
14.	Anquan Boldin	2003–2016	13,779
15.	Henry Ellard	1983–1998	13,777
16.	Torry Holt	1999–2009	13,382
17.	Julio Jones	2011–2021	13,330
18.	Andre Reed*	1985–2000	13,198
19.	Steve Largent*	1976–1989	13,089
20.	Jason Witten	2003-2020	13,046

\* Member of the Pro Football Hall of Fame; Italics = Active



# CAREER 100-YARD RECEIVING GAMES

**Julio Jones** has posted 59 career games with at least 100 receiving yards. In NFL history, only Hall of Famers **Jerry Rice** (76) and **Randy Moss** (64) have accounted for more than Jones and **Marvin Harrison**, who also has 59 such performances.

Jones' 58 career regular season games with 100 receiving yards from 2011 to 2020 were the most in NFL history by a player in his first 10 seasons. Moss held the previous mark with 51 such performances in his first 10 campaigns from 1998 to 2007.

# Most career 100-yard receiving games in NFL history:

Play	yer 100-Y	ard Receiving Games	
1.	Jerry Rice	76	
2.	Randy Moss	64	
3.	Julio Jones	59	
	Marvin Harrison	59	
5.	Andre Johnson	51	
	Terrell Owens	51	
	Steve Smith	51	
8.	Don Maynard	50	
9.	Larry Fitzgerald	49	
10.	Torry Holt	47	
	-		

# JONES' ATLANTA RECORDS

From the time the Atlanta Falcons selected **Julio Jones** with the sixth overall pick in the 2011 NFL Draft through his final season with the club in 2020, Jones set several franchise records. Here are the most notable:

- > 12,896 Most career receiving yards
- 1,871 Most receiving yards in a single season (2015)
- 959 Most receiving yards as a rookie (2011)
- 848 Most career receptions
- 300 Most receiving yards in a game (vs. Carolina, 10/2/16)
- 182 Most receiving yards in a playoff game (vs. San Francisco, 1/20/13)
- 136 Most receptions in a single season (2015)
- 58 Most career 100-yard receiving games
- 9 Most 100-yard receiving games in a season (2015 and 2018)
- 3 Most seasons with 100 receptions

DRAF

STATISTICS

2021 RECAP

DRAFT

**TEAM NOTES** 

PLAYER NOTES

# **MORE TITANS WIDE RECEIVERS**

## **13 - WR CAMERON BATSON** 5-8, 175, 4th Year, Texas Tech

Promoted from the practice squad to the 53-man roster on Nov. 7, 2020.

In 2021, he appeared in four games before being placed on injured reserve for the remainder of the campaign. He totaled two receptions for 15 yards and a touchdown, along with two rushing attempts for 15 yards and five kickoff returns for 80 yards.

> Originally signed with the Titans as an undrafted

free agent following the 2018 NFL Draft.

> In 2019, he spent the entire season on injured reserve after suffering an injury during training camp.

> In 2020, he appeared in 12 games with one start and totaled 12 receptions for 100 yards and one touchdown. He added four rushing attempts for 20 yards and 11 kickoff returns for 231 yards (21.0 avg.). He appeared in one playoff game and caught one pass for six yards.

> As a rookie, appeared in 11 games with two starts at wide receiver and posted eight catches for 82 yards.

> A native of Oklahoma City, Okla., he appeared in 50 games over four seasons at Texas Tech and totaled 157 receptions for 1,499 yards and 14 touchdowns. He also returned 22 kickoffs for 417 yards and returned 65 punts for 394 yards. Batson was roommates with Kansas City Chiefs quarterback Patrick Mahomes at Texas Tech.

> He was the valedictorian of his class at Millwood (Okla.) High School. 2021 Game Notes:

> At New York Jets (10/3), helped send the game to overtime with a twoyard touchdown reception with 16 seconds remaining in the fourth quarter. It was his second career touchdown reception and his first of 2021.

> Against Buffalo (10/18), returned five kickoffs for 80 yards before leaving the game in the second quarter with a knee injury.

Placed on injured reserve on Oct. 19, 2021.

# **10 - WR DEZ FITZPATRICK**

# 6-2, 208, Rookie, Louisville

> The Titans selected Dez Fitzpatrick in the fourth round (109th overall) of the 2021 NFL Draft. He spent the first nine games of his rookie season on the practice squad before being signed to the 53man roster on Nov. 13, 2021.

> In 2021, he appeared in four games as a rookie and caught five passes for 49 yards and one touchdown.

> A native of Farmington Hills, Mich., he played four seasons at Louisville (2017-20) and recorded 154 receptions for 2,589 yards with 21 touchdowns during his career. His 154 receptions ranked ninth in Louisville annals, and his 2,589 receiving yards ranked sixth in Cardinals history.

> He tied for fifth in program history with 21 career touchdown catches and tied for 10th in team annals with eight 100-yard receiving games.

> In 2020, he appeared in 11 games with nine starts and finished the season with 43 catches for 833 yards and three touchdowns.

### 2021 Game Notes:

> Against New Orleans (11/14), played his first NFL game and recorded his first NFL reception in the third quarter (no gain).

> Against Houston (11/21), totaled three receptions for 35 yards and one touchdown in his second career game. He recorded his first career touchdown reception, hauling in an 18-yard pass from Ryan Tannehill in the third quarter.

At New England (11/28), caught a 14-yard pass.

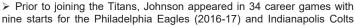
> Placed on reserve/COVID-19 on Dec. 14 and removed from the list on Dec. 24.

# **88 - WR MARCUS JOHNSON**

# 6-1, 207, 4th Year, Texas

> The Titans signed Marcus Johnson to the team's practice squad during the 2020 postseason to add depth and experience to the receiving corps.

> In 2021, he appeared in seven games with three starts before finishing the campaign on injured reserve. He totaled nine receptions for 160 yards and nine kickoff returns for 179 yards (19.9 avg.).



(2018-20) and caught 42 passes for 679 yards and three touchdowns. He has also spent time with the Seattle Seahawks.

> In 2020, Johnson appeared in 11 games with three starts, and hauled in 14 receptions for 255 yards while with the Colts.

> In 2019, Johnson set career-highs in games started (six), receptions (17), receiving yards (277) and receiving touchdowns (two).

While at the University of Texas, Johnson saw action in 42 games with 18 starts over four seasons at Texas (2012-15), and tallied 61 receptions for 793 yards and four touchdowns.

Johnson originally signed with the Philadelphia Eagles as a rookie free agent on May 5, 2016.

He is a native of Clear Springs, Texas.

### 2021 Game Notes:

- > Placed on injured reserve on Sept. 2, 2021.
- Activated from injured reserve on Oct. 9, 2021.

> At Jacksonville (10/10), started in his first game in a Titans uniform and led the team with 52 receiving yards on three receptions (tied for team lead). He sparked a touchdown drive with a 22-yard reception in the second quarter.

Against Buffalo (10/18), returned two kickoffs for 53 yards, including a 31-yard return.

> Against New Orleans (11/14), led the team with five receptions for 100 yards, tying his career high for receptions in a game (five against Cincinnati on Oct. 18, 2020). His yardage total ranked third in his career. He logged his third career 100-yard receiving game and his first such performance with the Titans. In the first quarter, he took a pass from Ryan Tannehill 50 yards to set up a field goal. The play tied for the second-longest reception of his career, and it was his longest catch since a 55-yarder as a member of the Indianapolis Colts against Cincinnati on Oct. 13, 2020.

Placed on season-ending injured reserve on Nov. 23.

### 81 - WR RACEY MCMATH 6-3, 217, Rookie, Louisiana State

> The Titans selected Racey McMath with the 205th overall pick in the sixth round of the 2021 NFL Draft. In 2021, he caught two passes for eight yards and added four special teams tackles in nine games.

> A native of New Orleans, La., he spent four seasons at LSU, appearing in 34 total games with six starts, 33 receptions for 522 yards and four touchdowns. He was a key contributor during the Tigers' 2019 national championship campaign.

> As a senior (2020), started all six games in which he appeared and caught 14 passes for 195 yards and one touchdown. Added a pair of special teams tackles and a forced fumble.

> In 2019, he appeared in 14 games producing career highs with 17 receptions, 285 receiving yards and three touchdowns during a national championship season.

He is a native of New Orleans, La.

- > Against Arizona (9/12), made his NFL debut.
- Placed on injured reserve on Oct. 8 and activated on Dec. 11.

> Against Jacksonville (12/12), gained nine yards on his first career reception in the third quarter.

# **80 - WR CHESTER ROGERS**

### 6-0, 184, 5th Year, Grambling State

Rogers joined the Titans as a member of their practice squad in September 2020. He spent the remainder of the 2020 campaign on the practice squad.

> In 2021, he appeared in 16 games with two starts and totaled 30 receptions for 301 yards and one touchdown. As the team's primary returner, he set career highs with 30 punt returns, 293 punt return

yards, 14 kickoff returns and 282 kickoff return yards (20.1 avg.). His 9.8yard punt return average ranked fifth in the NFL and was the best by a Titans player since 2012 (13.2 by Darius Reynaud).

> He entered the NFL as a rookie free agent with the Indianapolis Colts in 2016. In four seasons with the Colts, Rogers caught 111 passes for 1,221 yards and four touchdowns and returned 60 punts for a 9.2-yard average. Before joining the Titans, he had a stint with the Miami Dolphins.

> In 2019, he appeared in 12 games with six starts for the Colts and posted 16 receptions for 179 yards and two touchdowns.

career-highs with 53 receptions, 485 receiving yards and two touchdowns.

In 2018, Rogers appeared in all 16 games for the Colts and amassed

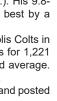









# 2021 Game Notes:









### TennesseeTitans.com/Media

> A native of Huntsville, Ala., he played in 40 games at Grambling State and finished with 155 receptions for 2,257 yards and 17 touchdowns. Also had seven carries for 72 yards, two kickoff returns for 61 yards and eight punt returns for 70 yards and one touchdown.

### 2021 Game Notes:

> Against Arizona (9/12), tied for the team lead with four receptions and led the club with 62 receiving yards, including a 39-yard catch on a flea flicker in the second quarter. He added a 14-yard kickoff return.

> At Seattle (9/19), totaled two receptions for 22 yards and three punt returns for 32 yards, while setting career highs with six kickoff returns for 100 yards.

> Against Indianapolis (9/26), caught a six-yard touchdown pass from Ryan Tannehill in the first quarter. It was his first touchdown reception in a Titans uniform and his sixth career touchdown catch. He also totaled 44 yards on three punt returns, including returns of 12 yards and 18 yards in the first quarter and 14 yards in the third quarter.

> At New York Jets (10/3), totaled five receptions for 63 yards and three punt returns for 44 yards (14.7 avg.). His five receptions were the most he had in a game since a seven-catch effort as a member of the Indianapolis Colts against the New York Giants on Dec. 23, 2018. His 63 receiving yards made up his best total since he had 66 yards for the Colts at the New England Patriots on Oct. 4, 2018. He recorded a 21-yard punt return in the first quarter.

> At Indianapolis (10/31), returned two punts for 21 yards, including a 19-yard return.

> Against Houston (11/21), caught four passes for 41 yards and added four punt returns for 20 yards, including a long punt return of 16 yards.

Against Jacksonville (12/12), caught one pass for 13 yards. He added three punt returns for 13 yards and one kickoff return for 25 yards.
 At Pittsburgh (12/19), tied for the team lead with four receptions and

finished second on the squad with 30 receiving yards. He added 48 total

yards on two punt returns and 40 yards on two kickoff returns. In the first

quarter, he recorded a career-long 55-yard punt return. His previous career

long was 51 yards against the Titans as a member of the Indianapolis Colts

on Nov. 18, 2018. Rogers recorded the longest punt return by a Titans

player since Darius Reynaud had 69- and 81-yard touchdown returns

Against San Francisco (12/23), established a new career long with a

37-yard kickoff return in the first guarter. His previous long was a 30-yarder

at New England on Nov. 28, 2021. He totaled 57 yards on two kickoff

> Against Miami (1/2), caught two passes for 13 yards and added three

> At Houston (1/9), totaled four punt returns for 23 yards and two

receptions for four yards. He increased his 2021 totals to a career-high 293

punt return yards on 30 attempts (9.8 avg.) and a career-high 282 kickoff

STATISTICS

# return yards on 14 attempts (20.1 avg.), leading the team in each category. 15 - WR NICK WESTBROOK-IKHINE (pronounced uh-KEEN-uh) 6-2, 211, 2nd year, Indiana

on Sept. 16, 2020.

punt returns for 28 total yards.

> In 2021, he appeared in 16 games with seven starts. He ranked second on the team and set career highs with 38 receptions, 476 receiving yards and

The Lake Mary, Fla., native was originally signed by the Titans as an undrafted free agent on May 7, 2020. He was promoted to the Titans active roster

against the Jacksonville Jaguars on Dec. 30, 2012.

returns and also had a three-yard reception.

four touchdown catches, and he added three tackles on special teams. Westbrook-Ikhine was named the team's 2021 recipient of the Ed Block Courage Award.

➢ In 2020, he appeared in 14 games with one start and totaled three receptions for 33 yards, two special teams tackles and one reception for a two-point conversion. In one playoff game, he registered two catches for 17 yards and a special teams tackle.

The former Indiana product appeared in 52 games with 36 starts and totaled 144 receptions for 2,226 yards with 16 touchdowns over four collegiate seasons.

Westbrook-Ikhine ranked sixth in school history in catches, seventh in yardage and touchdowns, and tied for seventh in 100-yard receiving games (six). He became the seventh Hoosier to reach 125 receptions and 2,000 yards.

As a senior (2019), caught 42 passes for 572 yards and five touchdowns. His touchdowns total tied for the team lead.

As a junior (2018), recorded 42 catches for a team-leading 590 yards and four touchdowns. He averaged 49.2 yards per game and 14.0 yards per catch, which both ranked first on the team.

As a sophomore (2016), totaled 995 receiving yards to lead the team and ranked seventh on Indiana's single-season list.

### 2021 Game Notes:

Against Indianapolis (9/26), established career highs and led the team with four receptions for 53 yards, including a touchdown. He scored his first career touchdown on an 18-yard pass from Ryan Tannehill in the second quarter. In the fourth quarter, he drew a 30-yard pass interference penalty to help set up a touchdown three plays later.

> At New York Jets (10/3), posted three receptions for 29 yards.

> Against Buffalo (10/18), totaled 27 yards on three receptions on Monday Night Football. All of his catches came during the game-winning touchdown drive in the fourth quarter. He added a special teams tackle.

> At Indianapolis (10/31), posted two receptions for 16 yards and a touchdown, and he added a special teams tackle. He registered a five-yard touchdown reception in the third quarter, giving him his second touchdown catch of 2021 (second career).

> Against New Orleans (11/14), caught one pass for 10 yards and also recovered the Saints' onside kick late in the fourth quarter to preserve the victory.

> Against Houston (11/21), led the team with 107 yards on seven receptions (second on team), setting career highs in both categories. He went over the 100-yard mark with a 14-yard catch in the fourth quarter to register his first career 100-yard game. He caught a 46-yard pass from Ryan Tannehill in the fourth quarter to record the longest reception of his career.

> At New England (11/28), started and recorded a team-high 25 yards on a pair of receptions (tied for team lead), including a touchdown. In the second quarter, he caught a one-yard touchdown pass from Ryan Tannehill to notch his third career touchdown reception and his third of 2021.

> Against Jacksonville (12/12), caught three passes for 31 yards.

> At Pittsburgh (12/19), led the offense with 32 receiving yards and tied for the team lead with four receptions.

> Against San Francisco (12/23), totaled 38 yards on two receptions, including a 24-yard catch to convert a third-and-15 during a third-quarter scoring drive.

Placed on Reserve/COVID-19 on Dec. 26, 2021 and activated on Dec. 31.

> At Houston (1/9), led the offense with 78 receiving yards on four catches, including a touchdown. His yardage made up the second-best total of his career, and his reception total tied for the second-best number of his career. In the second quarter, he caught a four-yard touchdown pass from Ryan Tannehill. He produced a 29-yard reception in the first quarter to convert a third down, and in the fourth quarter, he hauled in a 36-yard pass to convert a third down. It was the second-longest catch of his career. He finished second on the team in 2021 in receptions (38), receiving yards (476) and touchdown catches (four), establishing career highs in each category.



# TITANS OFFENSIVE

CEN	NTERS				
No.	Name	Ht	Wt	Ехр	College
60	Jones, Ben	6-3	308	10	Georgia
61	Levin, Corey	6-4	307	3	Chattanooga
GU	ARDS				
No.	Name	Ht	Wt	Ехр	College
62	Brewer, Aaron	6-1	295	2	Texas State
64	Davis, Nate	6-3	316	3	Charlotte
75	Radunz, Dillon	6-6	301	R	North Dakota St.
76	Saffold III, Rodger	6-5	325	12	Indiana
тас	KLES				
No.		Ht	Wt	Exp	College
66	Kemp, Brandon*	6-6	317	1	Valdosta State
71	Lamm, Kendall	6-5	310	7	Appalachian State
77	Lewan, Taylor	6-7	309	8	Michigan
72	Quessenberry, David	6-5	310	3	San Jose State

\* Spent the entire 2021 season on injured reserve

# #64 • G NATE DAVIS

# 6-3, 316, 3rd Year, Charlotte <u>Click for complete bio</u>

**Nate Davis** completed his third NFL season in 2021. He was selected by the Titans in the third round (82nd overall) of the 2019 NFL Draft.



Davis started 14 games at right guard in 2021, giving him 42 starts in his first three NFL seasons. Additionally, he started each of the club's five playoff games from 2019 to 2021. He helped the Titans

finish fifth in the NFL in rushing in 2021 (141.4 rushing yards per game), marking the third consecutive season the Titans ranked in the top five in rushing.

Davis was a part of a 2020 offense that tied for the second-overall ranking in the NFL (396.4 yards per game), finished second in rushing (168.1), and allowed the sixth-fewest sacks (25). Davis helped pave the way for **Derrick Henry** to produce the NFL's eighth all-time 2,000-yard rushing season (2,027).

As a rookie in 2019, Davis played in 13 games with 12 starts at right guard. It was the highest number of starts at guard by a Titans rookie since **Chance Warmack's** 16 starts in 2013. He also started all three of the team's postseason games.

In four seasons at Charlotte (2015-18), Davis appeared in 41 career games with 37 starts. A four-year starter on the offensive line, Davis started at guard from 2015-17 before switching to right tackle for his senior season in 2018.

He is a native of Ashburn, Va.

### Davis' Career Regular Season Games Played/Games Started:

Year	Team	GP	GS	Starts by Position
2019	Ten	13	12	RG-12
2020	Ten	16	16	RG-16
2021	Ten	14	14	RG-14
NFL To	tals	43	42	RG-42

# Davis' Career Postseason Games Played/Games Started:

Year	Team	GP	GS	Starts by Position	
2019	Ten	3	3	RG-3	
2020	Ten	1	1	RG-1	
2021	Ten	1	1	RG-1	
Playof	f Totals	5	5	RG-5	

# #60 • C BEN JONES

6-3, 303, 10th Year, Georgia <u>Click for complete bio</u>

Center **Ben Jones** completed his 10th NFL season and his sixth campaign with the Titans in 2021. He was signed as an unrestricted free agent on March 10, 2016.

From 2012 through 2021, Jones appeared in 160 of 161 possible regular season games, including starts in all but one game during his first

six seasons in Tennessee. During those six seasons in Tennessee (2016-21), he was one of only eight offensive linemen to start at least 96 of a possible 97 games. He finished the 2021 campaign with an active streak of 40 consecutive starts, ranking third among centers.

Jones started all 17 games in 2021 and helped the Titans finish fifth in the NFL in rushing (141.4 rushing yards per game), marking the fifth time in his six seasons in Tennessee that he helped the the offense rank in the top five in rushing.

From 2016 through 2021, the Titans averaged 137.7 rushing yards per game, posting the second-highest average in the NFL behind only the Baltimore Ravens (150.6). The Titans joined the Dallas Cowboys and Indianapolis Colts as the only teams in those six seasons to produce four individual 1,000-yard rushing seasons—three by **Derrick Henry** and one by **DeMarco Murray**.

In 2020, Jones started every game at center and was a part of an offense that tied for the second-overall ranking in the NFL (396.4 yards per game), finished second in rushing (168.1), and allowed the sixth-fewest sacks (25). He helped pave the way for Henry to produce the NFL's eighth all-time 2,000-yard rushing season (2,027).

In 2019, Jones captained an offensive line that helped Henry win the NFL's rushing title (1,540 yards). He started all three playoff games en route to an AFC Championship Game appearance.

On Dec. 12, 2019, Jones was named the Titans nominee for the Walter Payton NFL Man of the Year Award. Considered one of the league's most prestigious honors, the award recognizes an NFL player for outstanding community service activities off the field, as well as excellence on the field.

On Nov. 3, 2019, Jones' streak of 120 consecutive games played and 88 consecutive starts came to an end when he was deactivated with a concussion. At the time, Jones' consecutive games streak tied Kansas City's **Mitchell Schwartz** for the longest active streak in the NFL among offensive linemen, and his starting streak ranked first in the NFL among all centers.

Jones started all 16 games at center in 2018, registering a start in every contest for the fifth consecutive season, dating back to his third year in Houston (2014).

In his first year in Tennessee, Jones played a key role in an offensive turnaround. He was a key cog in helping the Titans finish 11th overall in offense, third in rushing and tied for seventh in fewest sacks allowed.

Jones was originally selected by the Houston Texans in the fourth round (99th overall) of the 2012 NFL Draft. Over the following four seasons, he started contests at center and both guard spots. He was a starter on two playoff teams in Houston (2012 and 2015).





**2021 RECAP** 

### TennesseeTitans.com/Media

In 2015, Jones started every game at center, extending his streak of consecutive regular season games played to 64, which was the second-longest active streak among NFL centers at the conclusion of the season.

A native of Centreville, Ala., Jones attended the University of Georgia, where his 49 total starts ranked third in school annals. He was a two-time All-SEC selection by the league's coaches and was named to Georgia's Team of the Decade. As a senior (2011), the team captain earned All-SEC first-team honors.

### Jones' Career Regular Season Games Played/Games Started:

301163	Caleel I	eguia	1 0003	<u>on</u> Games i layeu/Games Start
Year	Team	GP	GS	Starts by Position
2012	Hou	16	10	RG-10
2013	Hou	16	1	RG-1
2014	Hou	16	16	LG-16
2015	Hou	16	16	C-16
2016	Ten	16	16	C-16
2017	Ten	16	16	C-16
2018	Ten	16	16	C-16
2019	Ten	15	15	C-15
2020	Ten	16	16	C-16
2021	Ten	17	17	C-17
NFL To	otals	160	139	C-112, LG-16, RG-11

# Jones' Career Postseason Games Played/Games Started:

Year	Team	GP	GS	Starts by Position
2012	Hou	2	2	RG-2
2015	Hou	1	1	C-1
2017	Ten	2	2	C-2
2019	Ten	3	3	C-3
2020	Ten	1	1	C-1
2021	Ten	1	1	C-1
Playoff Totals 1			10	C-8, RG-2

# **#77 • T TAYLOR LEWAN**

# 6-7, 309, 8th Year, Michigan <u>Click for complete bio</u>

Tackle **Taylor Lewan** completed his eighth NFL season in 2021. He was selected by the Titans with the 11th overall pick of the 2014 NFL Draft.

In 2021, Lewan returned from a season-ending injury in 2020 to start in 13 games. He helped the Titans finish fifth in the NFL in rushing (141.4 rushing yards per game), marking the fifth time during his

career in Tennessee that the offense ranked in the top five in rushing.

During the franchise's "Titans era," beginning in 1999, Lewan's 98 starts at the conclusion of 2021 ranked ninth for the club. Among Titans offensive linemen, only **Michael Roos** (148), **Benji Olson** (139), **David Stewart** (116) and **Brad Hopkins** (101) had more starts than Lewan from 1999 through 2021.

Lewan's 2020 season was cut short after he was placed on injured reserve on Oct. 19, 2020, one day after suffering a knee injury against the Houston Texans. He started each of the team's first five games of the season.

In 2019, Lewan registered 12 starts during the regular season, anchoring an offensive line that helped running back **Derrick Henry** win the NFL's rushing title (1,540 yards). He started all three playoff games, including the AFC Championship Game.

Lewan was named to the Pro Bowl for the third consecutive season in 2018. He played and started in 15 of the team's 16 games at left tackle, marking his fourth consecutive season with at least 15 starts.

In 2017, Lewan became the team's first offensive lineman to make multiple Pro Bowls since center **Kevin Mawae** from 2008–2009. Lewan started all 16 games for the second consecutive season in 2017 and added starts in both postseason contests.

In 2016, Lewan started all 16 games for the first time. The left tackle was the anchor a line that helped the Titans finish 11th overall in offense, third in rushing and tied for seventh in fewest sacks allowed.

In 2015, Lewan started the first 15 games of the season at left tackle before missing the finale with a concussion.

As a rookie in 2014, Lewan played in 11 games with six starts before suffering an ankle injury. He played as a reserve for the first five games and then started in six consecutive contests before the injury caused him to be inactive the final five weeks. For his efforts, Lewan was named to the Pro Football Writers of America All-Rookie Team.

In four seasons at Michigan, Lewan appeared in 50 games with 48 starts at left tackle. He started the final 41 games of his career and was named the Big Ten Conference Offensive Lineman of the Year in 2012 and 2013. As a senior in 2013, he started all 13 games at left tackle for the third consecutive season and was named second-team *Associated Press* All-American.

At the 2014 NFL Scouting Combine, he ran the 40-yard dash in 4.87 seconds, beating all other offensive linemen in his class and clocking the fourth-fastest time among offensive linemen in the last five years (2010-14). He also ranked among the top offensive linemen at the 2014 combine in the broad jump (first at nine feet, nine inches), vertical jump (tied for third at 30.5 inches) and three-cone drill (fourth at 7.39 seconds).

A native of Cave Creek, Ariz., Lewan became the first offensive tackle selected by the Titans/Oilers in the first round since tackle Brad Hopkins (13th overall) in 1993.

### Lewan's Career Regular Season Games Played/Games Started:

Year	Team	GP	GS	Starts by Position	
2014	Ten	11	6	LT-6	
2015	Ten	15	15	LT-15	
2016	Ten	16	16	LT-16	
2017	Ten	16	16	LT-16	
2018	Ten	15	15	LT-15	
2019	Ten	12	12	LT-12	
2020	Ten	5	5	LT-5	
2021	Ten	13	13	LT-13	
NFL Totals		103	98	LT-98	

### Lewan's Career Postseason Games Played/Games Started:

Year	Team	GP	GS	Starts by Position
2017	Ten	2	2	LT-2
2019	Ten	3	3	LT-3
2020	Ten	0	0	
2021	Ten	1	1	LT-1
Playoff Totals		6	6	LT-6

# **#72 • T DAVID QUESSENBERRY**

6-5, 310, 3rd Year, San Jose State Click for complete bio

**David Quessenberry** first entered the NFL in 2013 and originally joined the Titans in 2018, spending the final 15 games of the season on the practice squad.



In 2021, Quessenberry won the job as the right tackle and started all 17 games, marking the first time in his career he started every game in a season.

He was one of six players for the club to start every contest, which included the team's divisional playoff game. The Titans offense finished fifth in the NFL in rushing in 2021 with an average of 141.4 rushing yards per game.

In 2020, Quessenberry was promoted from the Titans practice squad to the 53-man roster on Oct. 27. He appeared in 12 games and started the final six regular season games at left tackle, registering the first starting experience of his career. He was part of an offense that tied for the second-overall ranking in the NFL (396.4 yards per game), finished second in rushing (168.1), and allowed the sixth-fewest sacks (25). Quessenberry helped pave the way for **Derrick Henry** to produce the NFL's eighth all-time 2,000-yard rushing season (2,027). He also started the team's one postseason contest at left tackle.

The La Jolla, Calif., native appeared in four games in 2019 with the Titans and recorded his first career touchdown catch.

The 6-foot-5-inch, 305-pounder was originally drafted by the Houston Texans in the sixth round (176th overall) of the 2013 NFL Draft.

He spent his rookie season on injured reserve and then spent the 2014-16 seasons on reserve/non-football illness list after being diagnosed with non-Hodgkin's lymphoma in June 2014. He was medically cleared and returned to action in 2017 as a member of the Texans practice squad. He was signed to the active roster on Dec. 19, 2017 and appeared in two contests for Houston.

In four seasons at San Jose State (2009-12), Quessenberry appeared in 49 games, starting the final 37 contests he appeared in at left tackle.

STATISTICS



#### Quessenberry's Career Regular Season Games Played/Games Started:

Starteu	•			
Year	Team	GP	GS	Starts by Position
2017	Hou	2	0	-
2019	Ten	4	0	
2020	Ten	12	6	LT-6
2021	Ten	17	17	RT-17
NFL Totals		35	23	RT-17, LT-6

# Quessenberry's Career Postseason Games Played/Games Started:

Year	Team	GP	GS	Starts by Position	
2020	Ten	1	1	LT-1	
2021	Ten	1	1	RT-1	
Playoff	Totals	2	2	LT-1, RT-1	

# **#76 • G RODGER SAFFOLD III**

#### 6-5, 325, 12th Year, Indiana Click for complete bio

Guard Rodger Saffold III completed his 12th NFL season and his third campaign with the Titans in 2021. He was signed by the Titans as an unrestricted free agent from the Los Angeles Rams on March 15, 2019.

Saffold was named to his first career Pro Bowl at the conclusion of the 2021 campaign. He started 15 games and was part of an offense that finished fifth in the NFL in rushing with an average of 141.4 rushing yards per game. It was the third consecutive season since Saffold arrived in Tennessee in which the team finished in the top five in rushing.




From the beginning of his 2010 rookie season through 2021, Saffold totaled 157 starts during his time with the Rams and Titans. In that time period,

he ranked fifth among all offensive linemen in starts, trailing only Andrew Whitworth (181), Alex Mack (180), Duane Brown (171) and Jason Kelce (159)

In 2020, Saffold started 15 games at left guard in the NFL's secondoverall ranked offense (396.4 yards per game). The Titans also finished second in rushing (168.1) and allowed the sixth-fewest sacks (25) in the league. Saffold helped pave the way for Derrick Henry to produce the NFL's eighth all-time 2,000-yard rushing season (2,027).

In 2019, Saffold started all 16 games for the second consecutive season and for the fourth time in his career. He was a key member of an offensive line that helped Henry win the NFL's rushing title (1,540 yards). He started all three playoff games, including the AFC Championship Game.

During the first nine seasons of his career (2010-18), Saffold appeared in 114 regular season games with 111 starts for the Rams. He also gained experience in the postseason, starting four career playoff games, including all three postseason contests on the Rams' run to Super Bowl LIII at the conclusion of 2018.



From 2017-18, Saffold played an integral role in one of the NFL's topranked offenses. According to STATS Inc., he allowed only two sacks during that time.

Saffold is extremely versatile, having started with the Rams at right tackle (three games), left tackle (36), right guard (13) and left guard (43).

A native of Bedford. Ohio, he spent four seasons at Indiana University (2006-09), where he started 41 career games and earned All-Big Ten honors as a senior.

Saffold was originally selected by the Rams in the second round (33rd overall) of the 2010 NFL Draft.

#### Saffold's Career Regular Season Games Played/Games Started:

Ganoic		I INCOL		<u>son</u> Games i layea/Games Glart
Year	Team	GP	GS	Starts by Position
2010	StL	16	16	LT-16
2011	StL	9	9	LT-9
2012	StL	10	10	LT-10
2013	StL	12	9	RG-5, RT-3, LT-1
2014	StL	16	16	LG-13, RG-3
2015	StL	5	5	RG-5
2016	LAR	15	15	LG-12, LT-2, RT-1
2017	LAR	15	15	LG-15
2018	LAR	16	16	LG-16
2019	Ten	16	16	LG-16
2020	Ten	15	15	LG-15
2021	Ten	15	15	LG-15
NFL Totals 160		160	157	LG-102, LT-38, RG-13, RT-4

#### Saffold's Career Postseason Games Played/Games Started

I	Saliulu	s Galeel	FUSI	seasun	Games Flayeu/Games Star
	Year	Team	GP	GS	Starts by Position
	2017	LAR	1	1	LG-1
	2018	LAR	3	3	LG-3
	2019	Ten	3	3	LG-3
	2020	Ten	1	1	LG-1
	2021	Ten	1	1	LG-1
	Playoff Totals		9	9	LG-9
I	-				

# **MORE TITANS OFFENSIVE LINEMEN**

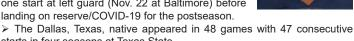
#### 62 - G/C AARON BREWER

#### 6-1, 295, 2nd year, Texas State

Brewer was signed by the Titans as an undrafted free agent on May 7, 2020.

In 2021, he appeared in 12 games with five starts, including three starts at right guard and two starts at left guard.

> As a rookie in 2020, he appeared in 12 games with one start at left guard (Nov. 22 at Baltimore) before landing on reserve/COVID-19 for the postseason.



starts in four seasons at Texas State.

> He started at least five games at every position on the offensive line. He totaled eight starts at left tackle, seven starts at left guard, 15 starts at center, five starts at right guard and 12 starts at right tackle.

> As a senior, he started all 12 contests at right tackle and earned All-Sun Belt second-team recognition. He was the highest-graded offensive lineman in the Sun Belt Conference (82.8) by Pro Football Focus, surrendering just three combined sacks and hits in 496 snaps in pass protection.

#### 71 - T KENDALL LAMM 6-5, 310, 7th Year, Appalachian State

> The Titans signed tackle Kendall Lamm during the 2021 offseason after he spent the 2019 and 2020 season with the Cleveland Browns.

> In 2021, he appeared in 12 games with one start at left tackle

> In his first six seasons, Lamm appeared in 74 games with 27 starts for the Texans (2015-18) and the Browns (2019-2020).

> In 2020, Lamm appeared in 15 games with one start. He also hauled in his first career touchdown as he caught a one-yard touchdown pass in the second quarter against Tennessee (12/6).

> He has primarily lined up at right tackle (15) during his NFL career, but has also made starts at left tackle (two) and as an extra tackle (10).

As a rookie in 2015, Lamm started four games for Houston and caught a



STATISTICS

ROSTERS

2021 RECAP

TennesseeTitans.com/Media



*IEAM NOTES* 

Ϋ́ΕR

2021 RECAP

seven-yard reception resulting in a first-down.

> The Charlotte, N.C. native was a four-year starter at Appalachian State (2011-14) where he appeared in 44 games with 42 starts at left tackle.

#### 61 - C/G COREY LEVIN 6-4, 307, 3rd year, Chattanooga

Levin was claimed by the Titans off waivers from the New York Jets on Sept. 1, 2021, rejoining the team that selected him in the sixth round (217th overall) of the 2017 NFL Draft. After spending the first four games of 2021 on the practice squad, he was signed to the 53-man roster on Oct. 8.



In 2021, he appeared in 12 games as a reserve.
 He played in 16 games during his previous stint

with the Titans (2017-18) before spending time with Denver and Chicago in 2019 and New England in 2020. He signed with the Jets during the 2021 offseason and was there through the 2021 preseason.

> In 2018, he appeared in all 16 games for the Titans with one start (Oct. 21 vs. the Chargers in London).

> As a rookie in 2017, Levin spent the entire season on the 53-man roster but did not see game action. He was inactive 14 times and did not play in two other contests.

> A native of Dacula, Ga., he appeared in 52 career games with 51 starts at Chattanooga, 45 of which were consecutive. He developed versatility over his four-year collegiate career, making starts at left guard, and both tackle spots.

# > <u>75 - OL DILLON RADUNZ</u>

#### 6-6, 301, Rookie, North Dakota State

The Titans used their second-round selection in the 2021 NFL Draft on offensive lineman Dillon Radunz.

> In 2021, he appeared in 12 games during his rookie season with one start at left tackle.

> A native of Becker, Minn., Radunz declared for the NFL Draft after North Dakota State's lone fall game his senior season, choosing to forego the Bisons' spring football schedule.

He started 32 collegiate games at NDSU and was a member of four Missouri Valley Football Conference championship teams and three NCAA Division I football national championships.

➢ In 2020, he made his 32nd consecutive and final start at left tackle for the Bison in the Oct. 3 season opener against Central Arkansas and helped the Bison rush for 276 yards in the 39-28 victory.

As a junior in 2019, he started all 16 games at left tackle. In 12 regular season games, he played 682 snaps with 63 knockdowns and zero sacks allowed. NDSU rushed for a school-record 4,601 yards.

He is a native of Becker, Minn.



No.	Name	Ht	Wt	Exp	College
96	Autry, Denico	6-5	285	8	Mississippi State
97	Coley, Trevon*	6-1	300	5	Florida Atlantic
90	Jones, Naquan	6-3	313	R	Michigan State
91	Murchison, Larrell	6-2	297	2	North Carolina St.
95	Peko, Kyle	6-1	305	3	Oregon State
98	Simmons, Jeffery	6-4	305	3	Mississippi State
97	Strong, Kevin	6-4	295	3	Texas-San Antonio
93	Tart, Teair	6-2	304	2	Florida International

\* Spent the entire 2021 season on injured reserve

# **#96 • DL DENICO AUTRY**

#### 6-5, 285, 8th Year, Mississippi State Click for complete bio

Defensive lineman **Denico Autry** completed his eighth NFL season and his first season with the Titans in 2021. He was signed by the Titans as an unrestricted free agent on March 19, 2021.



In 2021, Autry appeared in all 17 games with 11 starts and finished second on the team with nine sacks. His sack total tied his career high, matching

the nine sacks he had in 2018 as a member of the Indianapolis Colts. He added 32 tackles, 44 quarterback pressures, 10 tackles for loss and six passes defensed.

Over a four-season stretch from 2018 to 2021, Autry posted 29 sacks, ranking fifth among all NFL defensive tackles. Only **Aaron Donald** (59), **Chris Jones** (41), **DeForest Buckner** (36) and **Cameron Heyward** (31) had more during that time.

Autry also has been one of the NFL's best in blocking opponent kicks and punts. From 2014 to 2021, he recorded a league-high total of nine blocks, getting a hand on five extra point attempts, one punt and three field goals, including a blocked field goal in 2021.

After entering the NFL as a rookie free agent with the Oakland Raiders in 2014, Autry played four seasons with the Raiders (2014-17) and then three seasons with the Indianapolis Colts (2018-20). During that time he appeared in 96 games with 56 starts and amassed 200 tackles, 30.5 sacks, 53 quarterback hits, 17 passes defensed, three forced fumbles and three fumble recoveries.

In 2020, Autry collected 33 tackles, 7.5 sacks, 10 quarterback pressures and nine tackles for loss in 14 games with the Colts. His 13 starts were the second-highest total of his career (14 in 2019).

In 2018, Autry led the Colts with a career-best nine sacks in his first season in Indianapolis. He also posted career highs with 13 tackles for loss and two forced fumbles.

The Albemarle, N.C., native played in 26 games (23 starts) in two seasons at Mississippi State University, totaling 73 tackles, 16 tackles for loss, six sacks and three forced fumbles. He spent his first two collegiate seasons at East Mississippi Community College where he was an NJCAA All-American and national champion.

#### 2021 Game Notes:

> Against Arizona (9/12), registered a tackle in his Titans debut.

> At Seattle (9/19), registered a four-yard sack of Russell Wilson in the second quarter, and later in the same drive, he shared a seven-yard sack with Jeffery Simmons. His 1.5 sacks were his first as a member of the Titans. It was his ninth career game with 1.5 or more sacks. He totaled three tackles and two quarterback pressures in the contest.

> Against Indianapolis (9/26), recorded his first start of the season and tallied five quarterback pressures against his former team.

> At New York Jets (10/3), credited with three tackles, two tackles for loss and five quarterback pressures in his 100th career game in the regular season.

> At Jacksonville (10/10), posted one tackle and one quarterback pressure.



Against Buffalo (10/18), deflected a Josh Allen pass that was then intercepted by Kevin Byard in the second quarter, leading to a Titans touchdown on the subsequent drive. He added six quarterback pressures.
 Against Kansas City (10/24), totaled three tackles and a team-high two sacks, logging his eighth career game with at least two sacks. He recorded a 10-yard sack on third down in the third quarter, and on the next play the Chiefs missed a 57-yard field goal. He added an eight-yard sack to end a Chiefs drive on fourth down in the fourth quarter.

> At Indianapolis (10/31), posted three tackles.

At Los Angeles Rams (11/7), totaled three tackles, 1.5 sacks and two passes defensed. He registered a nine-yard sack of Matthew Stafford in the first quarter and split a six-yard sack with Harold Landry III in the third quarter. He secured the fourth season of his career with at least five sacks.
 Against New Orleans (11/14), posted one tackle, a quarterback pressure and one pass defensed.

> Against Houston (11/21), totaled one tackle and one pass defensed.

> At New England (11/28), posted a pair of quarterback pressures.

> Against Jacksonville (12/12), dropped Trevor Lawrence for a nine-yard sack in the first quarter. He led the team with four quarterback pressures and notched two total tackles.

> At Pittsburgh (12/19), registered a sack in the fourth quarter, dropping Ben Roethlisberger for a one-yard loss. It secured his second consecutive season with at least seven sacks and his third career season with at least seven sacks.

> Against San Francisco (12/23), recorded his third consecutive game with at least one sack, dropping Jimmy Garoppolo for a seven-yard loss on a third down in the second quarter. It marked the third three-game streak of his career with at least one sack. He reached the eight-sack mark for the second time in his career (nine in 2018). He totaled three tackles and three quarterback pressures.

> Placed on Reserve/COVID-19 on Dec. 28, 2021 and activated on Jan. 1.

> Against Miami (1/2), helped end Miami's first drive of the game with a six-yard sack of Tua Tagovailoa. He recorded his fourth consecutive game with at least one sack, which is the longest such streak of his career. His nine sacks in 2021 tied his career high, matching the nine sacks he had in 2018 as a member of the Indianapolis Colts. In the third quarter, he was credited with a blocked field goal, getting a hand on a 53-yard attempt by Jason Sanders that hit the crossbar. It gave him nine total career blocked field goals, extra points and punts. He was also credited with three total tackles and a quarterback pressure.

> At Houston (1/9), credited with three tackles, two quarterback pressures and one pass defensed.

> Against Cincinnati (1/22), totaled three tackles, 1.5 sacks and a pass defensed. His sack total tied his career playoff high, equaling his 1.5 sacks as a member of the Indianapolis Colts at Buffalo on Jan. 9, 2021. He shared a three-yard sack with Naquan Jones on Cincinnati's first offensive play and dropped Joe Burrow for a six-yard sack later in the first quarter, improving his career total to four postseason sacks. It was his third consecutive postseason game with at least one sack.

#### Autry's Career Regular Season Statistics:

Year	Team	GP	GS	Tackle	Sack	QBP	TFL	Int	PD	FF	FR
2014	Oak	10	0	13	0.0	1	3	0	0	0	0
2015	Oak	14	8	29	3.0	7	6	0	4	0	0
2017	Oak	16	3	35	5.0	9	9	0	7	0	0
2018	Ind	12	11	37	9.0	11	13	0	1	2	1
2019	Ind	14	14	32	3.5	11	4	0	4	1	0
2020	Ind	14	13	33	7.5	10	9	0	0	0	0
2021	Ten	17	11	32	9.0	44	10	0	6	0	0
Totals		113	67	248	39.5	97	60	0	25	3	3

#### Autry's Career Postseason Statistics:

Year	Team	GP	GS	Tackle	Sack	QBP	TFL	Int	PD	FF	FR
2016	Oak	1	0	3	0.0	0	2	0	1	0	0
2018	Ind	2	2	4	1.0	3	2	0	0	0	0
2020	Ind	1	1	4	1.5	2	1	0	0	1	0
2021	Ten	1	1	3	1.5	2	0	0	1	0	0
Totals		1	1	3	1.5	2	0	0	1	0	0

Autry's Regular Season Single-Game Highs:

Tackles - 9 vs. Houston (9/30/18) Sacks - 3 at Jacksonville (12/2/18) Forced Fumbles - 2 at Jacksonville (12/2/18) Fumble Recovery - 1 (Three times, last vs. Miami, 11/25/18) Pass Defensed - 2 (Three times, last at L.A. Rams, 11/7/21) Tackles for Loss - 4 vs. Houston (9/30/18)

#### Autry's Playoff Single-Game Highs:

Tackles - 4 (Three times, last at Buffalo, 1/9/21) Sacks - 1.5 (Twice, last vs. Cincinnati, 1/22/22) Forced Fumbles - 1 at Buffalo (1/9/21) Passes Defensed - 1 (Twice, last vs. Cincinnati, 1/22/22) Tackles for Loss - 2 (Twice, last at Kansas City, 1/12/19)

# SACKS BY DTs FROM 2018-21

In the past four seasons, Titans defensive tackle **Denico Autry** ranks in the NFL's top five in sacks among players at his position.

From 2018 to 2020, when Autry played for the Indianapolis Colts, he produced a total of 20 sacks. During that time, only five NFL players whose primary position was defensive tackle (or nose tackle) had more sacks than him.

Most total sacks among defensive tackles or nose tackles (primary position) from 2018 to 2021:

Play	/er	Sacks
1.	Aaron Donald	59.0
2.	Chris Jones	41.0
3.	DeForest Buckner	36.0
4.	Cameron Heyward	31.0
5.	Denico Autry	29.0
6.	Jonathan Allen	25.0
7.	Fletcher Cox	24.0
8.	Arik Armstead	22.5
	Javon Hargrave	22.5
10.	Jarran Reed	21.5

# MOST TOTAL BLOCKS FROM 2014-2021

During his first eight NFL seasons (2014-21), **Denico Autry** recorded a total of nine blocks, getting a hand on five extra point attempts, three field goals and one punt. Autry led the NFL in total blocks during that time, four ahead of the next-closest players on the list (five by **Margus Hunt** and **Ra'Shede Hageman**).

In 2021, Autry's first season in Tennessee, he was credited with a field goal block against the Miami Dolphins on Jan. 2.

# Most total blocked field goals, extra points and punts from 2014 to 2020:

		Blocked									
Play	/er	FG	PAT	Punt	Total						
1.	Denico Autry	3	5	1	9						
2.	Margus Hunt	2	3	0	5						
	Ra'Shede Hageman	1	4	0	5						
4.	William Gholston	2	2	0	4						
	Vincent Taylor	3	1	0	4						
	Shelby Harris	4	0	0	4						
	Cory Littleton	0	0	4	4						
	Derek Barnett	2	2	0	4						
	Henry Anderson	2	1	1	4						

10. (several tied)



Page 75

3

ROSTERS

STATISTICS

# **#98 • DT JEFFERY SIMMONS**

6-4, 305, 3rd Year, Mississippi State <u>Click for complete bio</u>

Defensive lineman **Jeffery Simmons** completed his third NFL season in 2021. He was selected by the Titans in the first round (19th overall) of the 2019 NFL Draft.

Before the start of the 2021 season, Simmons was named a team captain for the first time in his career, and he went on to become one of six players on the roster to start all 17 games. He was named to his first career Pro Bowl and added Associated Press second-team All-Pro honors after setting career highs in several categories, including sacks (8.5), tackles (54), quarterback pressures (58), tackles for loss (12) and passes defensed (six). He led the squad in pressures and placed third in sacks. Among all defensive tackles in the NFL, his 8.5





sacks ranked sixth. In the divisional playoffs, he set a franchise postseason record with three sacks.

In 2020, Simmons appeared and started in 15 games. With three defensive fumble recoveries, he tied **Chase Young** for the most in the NFL in 2020 and was the first Titans defender with three fumble recoveries in a season since 2005, when linebacker **Brad Kassell** accomplished the feat. Simmons ranked second on the team with 19 quarterback pressures and added 49 tackles, three sacks, three tackles for loss, five passes defensed and one forced fumble. In the franchise's "Titans era" (since 1999), he became the first player to post at least three fumble recoveries, three sacks and five passes defensed in the same season. He also had three tackles and a tackle for loss in one playoff contest.

Simmons began his rookie season on the non-football injury list due to a knee injury he suffered during training in February 2019. He missed the first six games of the season before joining the 53-man roster in Week 7.

His rookie totals included 40 tackles, two sacks, two tackles for loss, 14 quarterback pressures and one pass defensed in nine games (seven starts). He added four tackles, three quarterback pressures and a fumble recovery in three playoff contests.

During a three-year career as a defensive tackle at Mississippi State, Simmons appeared in 38 contests with 28 starts. He finished his career ranked sixth in school history with 32.5 in tackles for loss. He also tied for sixth in MSU annals with five forced fumbles and tied for fourth with three blocked kicks. His totals also included 163 tackles, seven sacks, seven passes defensed and two defensive touchdowns.

He was a first-team All-SEC selection as a sophomore and junior and was one of two players in the nation to be named a Bednarik Award Semifinalist in both 2017 and 2018.

As a junior in 2018, Simmons was named second-team All-American after totaling 63 tackles, 17 tackles for loss and two sacks. His 17 tackles for loss led the team, ranked fourth in the SEC and were the third-most in single-season school history.

During his sophomore season (2017), he set a career high with five sacks and added 12 tackles for loss. With three total blocked kicks and punts, he became the first SEC player since 2004 to lead the nation in the category.

Simmons is a native of Macon, Miss.

#### 2021 Game Notes:

 Against Arizona (9/12), totaled five tackles, including a sack. He ended a Cardinals drive with a seven-yard sack on third down in the third quarter.
 At Seattle (9/19), shared a seven-yard sack with Denico Autry in the second quarter and added a pair of quarterback pressures.

> Against Indianapolis (9/26), tallied three tackles, seven quarterback pressures and one pass defensed.

At New York Jets (10/3), posted four tackles, including a tackle for loss.
 At Jacksonville (10/10), totaled three tackles, four quarterback pressures, one tackle for loss and one pass defensed.

> Against Buffalo (10/18), totaled five tackles, one sack, one tackle for loss and six quarterback pressures. He sacked Josh Allen for a seven-yard loss in the fourth quarter. In the final minute of the fourth quarter, he made a game-saving tackle. The Bills faced a fourth-and-one at Tennessee's three-yard line with 22 seconds on the clock, when Simmons tackled Josh Allen for no gain on a quarterback sneak to preserve the victory.

Against Kansas City (10/24), registered two tackles and four quarterback pressures.

> At Indianapolis (10/31), registered one tackle and eight quarterback pressures.

> At Los Angeles Rams (11/7), totaled six tackles and three sacks, becoming the first Titans player with three sacks in a game since Dec. 21, 2008, when defensive lineman Jason Jones had 3.5 sacks against Pittsburgh. He registered a seven-vard sack of Matthew Stafford in the first quarter. In the second quarter, he ended a Rams drive with a 10-yard sack, dropping Stafford on third down. On the next Rams possession, he added a nine-yard sack. He became the franchise's first player in the "Titans era" (1999 to present) with at least three sacks in a primetime game. He also became the only Titans/Oilers players with three sacks in the first half of a game since individual sacks became an official NFL statistic in 1982. He joined Ray Childress (Jan. 2, 1994), William Fuller (Oct. 6, 1991), Kenny Holmes (Oct. 26, 1997) and Kyle Vanden Bosch (Dec. 9, 2007)-all of whom previously accomplished the feat in the second half-as the only players for the franchise since 1982 to record three sacks in either half. Additionally in the second guarter, Simmons caused an interception, getting his hands on Matthew Stafford in the end zone as Stafford attempted to pass. Stafford's throw was intercepted by David Long Jr. to set up a Titans touchdown on the next play.

> Against New Orleans (11/14), totaled four tackles, including an eightyard sack in the first quarter and a four-yard sack in the second quarter. With five sacks in two games (three at Los Angeles on Nov. 7), he recorded multiple sacks in consecutive games for the first time in his career. He also led the team with three quarterback pressures.

> Against Houston (11/21), credited with five tackles, one tackle for loss and one pass defensed.

> At New England (11/28), finished with six tackles.

> Against Jacksonville (12/12), totaled three tackles, three quarterback pressures, one tackle for loss and one pass defensed.

> At Pittsburgh (12/19), posted two tackles, a quarterback pressure and a pass defensed.

Against San Francisco (12/23), registered two tackles and a team-high four quarterback pressures.

> Against Miami (1/2), tied for the team lead with two quarterback pressures and added a tackle.

➢ At Houston (1/9), registered two tackles, one sack and a team-high four quarterback pressures. He dropped Davis Mills for a nine-yard sack in the third quarter to improve his season total to a career-high 8.5 sacks.

> Against Cincinnati (1/22), tallied three of the team's nine sacks to lead the defense and set the franchise's single-game postseason record. They were the first three sacks of his playoff career. The previous franchise mark was two sacks, reached four times and most recently by Harold Landry III against Baltimore on Jan. 10, 2021. His three sacks matched his careerbest performance in the regular season (Nov. 7, 2021 at the L.A. Rams). His three sacks of Joe Burrow included a 12-yarder in the second quarter, a six-yarder in the third quarter and a 10-yarder in the third quarter. He tied for second place on the team with eight tackles, which was the most of his career in any playoff game or regular-season contest.



**STATISTICS** 



#### Simmons' Career Regular Season Statistics:

Year	GP	GS	Tackle	Sack	QBP	TFL	Int	PD	FF	FR
2019	9	7	40	2.0	14	2	0	1	0	0
2020	15	15	49	3.0	20	3	0	5	1	3
2021	17	17	54	8.5	58	12	0	6	0	0
Totals	41	39	143	13.5	92	17	0	12	1	3

#### Simmons' Career Postseason Statistics:

Year	GP	GS	Tackle	Sack	QBP	TFL	Int	PD	FF	FR
2019	3	0	4	0.0	3	0	0	0	0	1
2020	1	1	3	0.0	0	1	0	0	0	0
2021	1	1	8	3.0	3	3	0	0	0	0
Totals	5	2	15	3.0	6	4	0	0	0	1

#### Simmons' Regular Season Single-Game Highs:

Tackles - 7 vs. Cleveland (12/6/20) Sacks - 3 at Los Angeles Rams (11/7/21) Forced Fumbles - 1 vs. Chicago (11/8/20) Fumble Recoveries - 1 (Three times, last vs. Detroit, 12/20/20)

#### Simmons' Playoff Single-Game Highs:

Tackles - 8 vs. Cincinnati (1/22/22) Sacks - 3 vs. Cincinnati (1/22/22) Fumble Recoveries - 1 at Baltimore (1/11/20)

# TACKLES, SACKS & PASSES DEFENSED IN '21

In 2021, Jeffery Simmons was named to his first Pro Bowl after setting career highs with 54 tackles, 8.5 sacks and six passes defensed. He was one of only five NFL players to produce at least 50 tackles, eight sacks and six passes defensed during the season, joining Maxx Crosby, Cameron Jordan, Cameron Heyward and T.J. Watt. Simmons and Heyward were the only interior defensive linemen in the league to accomplish the feat.

NFL players in 2021 with a minimum of 50 tackles, eight sacks and five passes defensed:

-		Total		Passes	
Player	Team	Tackles	Sacks	Defensed	
Cameron Heyward	Pittsburgh	89	10.0	9	
Maxx Crosby	Las Vegas	56	8.0	7	
T.J. Watt	Pittsburgh	64	22.5	7	
Cameron Jordan	New Orleans	59	12.5	6	
Jeffery Simmons	Tennessee	54	8.5	6	



# MORE TITANS DEFENSIVE LINEMEN

#### 90 - DL NAQUAN JONES 6-3, 313, Rookie, Michigan State

Signed by the Titans as an undrafted free agent

on May 14, 2021. ▶ In 2021, he appeared in 13 games as a rookie

III 2021, he appeared in 13 games as a rookie and registered five starts. He totaled 29 tackles, 2.5 sacks, four quarterback pressures, four tackles for loss and two passes defensed. He also started the team's divisional playoff contest and totaled two tackles and a half sack.



> A native of Foley, Ala., he appeared in 46 games with five starts on the defensive line over four seasons at Michigan State (2017-20) and totaled 78 tackles, 12.5 tackles for loss, three sacks, three passes defensed, one forced fumble and one fumble recovery over his career

> As a senior (2020), Jones saw action in all seven games and made four starts. He recorded 24 tackles, a career-high five stops for loss, one pass defensed and one fumble recovery.

#### 2021 Game Notes:

> At New York Jets (10/3), made his NFL debut as a reserve and tallied three tackles.

> Against New Orleans (11/14), logged his first career start and registered his first career sack in the opening quarter, dropping Trevor Siemian for a seven-yard loss.

> At New England (11/28), combined with outside linebacker Derick Roberson on a 10-yard sack of Mac Jones in the fourth quarter.

> At Pittsburgh (12/19), totaled four tackles, one sack, one quarterback pressure and a team-high two tackles for loss. He registered a five-yard sack of Ben Roethlisberger in the first quarter.

Against San Francisco (12/23), established a career high with five tackles and added a quarterback pressure and a pass defensed.

➢ Against Cincinnati (1/22), started in his first career postseason game, totaling two tackles and a half sack. He shared a three-yard sack with Denico Autry on Cincinnati's first offensive play.

# 91 - DL LARRELL MURCHISON

6-2, 297, 2nd year, North Carolina State

Murchison was selected by the Titans in the fifth round (174th overall) of the 2020 NFL Draft.

> In 2021, he appeared in 11 games with five starts. His totals included eight tackles, one quarterback pressure and one tackle for loss.



PLAYER NOTES

**TEAM NOTES** 

In 2020, he appeared in 10 games as a rookie and totaled five tackles. He added a tackle in one postseason contest.
 During a two-year stint as a defensive tackle at North Carolina State,

<sup>27</sup> During a two-year sunt as a defensive tackie at North Carolina State, Murchison started in all 25 contests. He finished his Wolfpack career with 85 tackles, 11 sacks, 20 tackles for loss, five quarterback hits, an interception, three passes defensed and three fumble recoveries.

 $\succ$  In 2019, Murchison was named second-team All-ACC after leading the Wolfpack with a 12 tackles for loss and seven sacks as a senior.

The Elizabethtown, N.C., native started his collegiate career at Louisburg (N.C.) College and was named a NJCAA junior-college honorable mention All-American.

### 2021 Game Notes:

> Against Arizona (9/12), logged his first career start and was credited with one tackle.

- Placed on injured reserve on Oct. 1, 2021.
- Activated from injured reserve on Oct. 23, 2021.

### <u>95 - DT KYLE PEKO</u>

#### 6-1, 305, 3rd Year, Oregon State

Peko rejoins the Titans, where he spent a portion of training camp, after being signed to the practice squad on Oct. 13, 2021.

> In 2021, he set career highs with eight games played, three starts, 10 tackles, two sacks, five quarterback pressures, two tackles for loss and one forced fumble. He added a half sack in the team's divisional playoff contest, giving him at least a half

sack in three consecutive games to end the season, including one each in the final two regular season games and the playoff contest.

Prior to joining the Titans, he appeared in 13 regular season games and amassed 13 career tackles with Denver and Buffalo.

In 2020, he was a COVID-19 opt out.



**2021 RECAP** 

DRAFT

#### TennesseeTitans.com/Media

#### 2021 Tennessee Titans Season Review

- ▶ In 2017, Peko saw action in six games and recorded a six tackles.
- Peko originally signed with the Broncos as an undrafted free agent in 2016, and has also spent time with the Indianapolis Colts.

> The La Habra, Calif., native started 12 games over one season (2014) at Oregon State and posted 45 tackles, two sacks, 4.5 tackles-for-loss, and two blocked kicks.

➢ Peko transferred to Oregon State before the 2015 season from Cerritos Community College where he recorded 85 tackles, 11 sacks, and 11.5 tackles-for-loss over two seasons (2012-2013).

#### 2021 Game Notes:

> Against New Orleans (11/14), posted three tackles and one quarterback pressure in his Titans debut.

At New England (11/28), registered his first career start.

Against Miami (1/2), credited with his first career sack, taking down Tua Tagovailoa for a two-yard loss in the fourth quarter. He also registered his first career forced fumble on the play, but the ball was recovered by the Dolphins. He was credited with two total tackles and a quarterback pressure in the contest.

> At Houston (1/9), registered his second career sack and his second consecutive game with a sack, dropping Davis Mills for a three-yard loss in the first quarter. He totaled two tackles, each of them a tackle for loss to tie for the team lead.

> Against Cincinnati (1/22), tallied a pair of tackles, including a half sack, in his NFL postseason debut. He combined with Harold Landry III to sack Joe Burrow for a seven-yard loss in the fourth quarter.

#### 97 - DE KEVIN STRONG

#### 6-4, 295, 3rd Year, Texas-San Antonio

> The Titans signed free agent Kevin Strong to the practice squad on Nov. 23, 2021. He was promoted to the 53-man roster on Jan. 8, 2022.



➢ In 2021, he appeared in five games for the Titans during the regular season after playing one contest with the Detroit Lions. His combined season totals included six tackles. He also played in the Titans' divisional playoff game.

> He played in 15 games with one start for the Lions during the previous three seasons (2019-21) and posted 16 tackles, a sack and a pass defensed.

In 2020, he saw action in six games with one start and totaled 15 tackles as well as his first career sack.

➢ The Cleveland, Texas, product saw action in 47 career games with 40 starts for the University of Texas-San Antonio and totaled 106 tackles, 26.5 tackles for loss, 7.5 sacks, two forced fumbles and two blocked field goals. 2021 Game Notes:

At New England (11/28), made his Titans debut as a reserve.

### <u>93 - DT TEAIR TART</u>

# 6-2, 304, 2nd year, Florida International

 $\succ$  Signed by the Titans as an undrafted free agent on May 7, 2020.

> In 2021, he appeared in 11 games with 10 starts. His totals included 16 tackles, three quarterback pressures and two tackles for loss, giving him career highs in each category.

> In 2020, he appeared in seven games with one

start as a rookie and totaled five tackles, two quarterback pressures, one tackle for loss, one pass defensed.

> The Philadelphia, Pa., native appeared in 23 games with 10 starts over two seasons at Florida International, totaling 51 tackles, 19.0 tackles for loss, six sacks, one pass defensed, five quarterback pressures and two forced fumbles.

Tart also played at Ellsworth (Iowa) Community College in 2017 and ASA (N.Y.) College in 2016.

> His first name is pronounced "tee-AIR."

#### 2021 Game Notes:

> At New York Jets (10/3), posted two tackles, including a tackle for loss.

> At Jacksonville (10/10), helped deny the Jaguars on a goal-line stand in the fourth quarter. His penetration allowed cornerback Chris Jackson to stuff running back Carlos Hyde for a three-yard loss on fourth-and-goal from the one-yard line.

> Against Houston (11/21), registered three tackles, one quarterback pressure and one tackle for loss.



55	Brown, Jayon	6-0	226	5	UCLA
53	Cole, Dylan	6-0	237	5	Missouri State
41	Cunningham, Zach	6-3	238	5	Vanderbilt
49	Dzubnar, Nick	6-1	240	7	Cal Poly-San Luis Obispo
54	Evans, Rashaan	6-2	232	4	Alabama
51	Long Jr., David	5-11	227	3	West Virginia
56	Rice, Monty	6-0	233	R	Georgia

\* Spent the entire 2021 season on injured reserve

### **#55 • ILB JAYON BROWN**

6-0, 226, 5th Year, UCLA <u>Click for complete bio</u>

Linebacker **Jayon Brown** completed his fifth NFL season in 2021. He was selected by the Titans in the fifth round (155th overall) of the 2017 NFL Draft.



Brown returned from a season-ending injury in 2020 to appear in 10 games with six starts in 2021. He tallied 55 tackles, one interception and two passes defensed. It was his fifth consecutive season

passes defensed. It was his fifth consecutive season with at least 55 tackles and his fourth consecutive season with an interception.

Brown was placed on injured reserve on Nov. 24, 2020 after starting the season's first 10 games. At the time, he led the team with 76 total tackles. His season statistics also included one sack, five tackles for loss, four quarterback pressures, one interception, eight passes defensed and two forced fumbles.

Brown appeared in 14 contests in 2019 with a career-high 14 starts. He finished third on the team and set a career high with 117 tackles while adding one sack, four tackles for loss, seven quarterback pressures, one interception, nine passes defensed and one fumble return for a touchdown. He added eight tackles and one pass defensed in two postseason contests.

Brown played in all 16 games with nine starts in 2018. He finished second on the defense with 107 tackles and six sacks, and his 18 quarterback pressures tied for the second-highest total on the team. He was one of only six NFL linebackers with at least six sacks, one interception, one forced fumble and one fumble recovery during the season.

As a rookie, Brown appeared in all 16 regular season games and both postseason games as the team's nickel linebacker. He registered 67 tackles, which tied for the 10th-highest total by a "Titans era" rookie (1999– present) and ranked fifth among the team's rookie linebackers in that span.

In four seasons at UCLA (2013-16), Brown appeared in 49 games with 21 starts and totaled 220 tackles, three sacks, nine tackles for loss, three interceptions, 15 passes defensed, one forced fumble and four fumble recoveries. He started 21 games over his final two seasons and totaled nine games with double-digit tackles.

As a senior in 2016, he earned first-team All-Pac-12 honors after leading the Bruins with 119 tackles, which tied for 16th on the all-time school single-season list. He added 2.5 sacks, seven tackles for loss, three interceptions, 23 passes defensed and two fumble recoveries.

Brown is a native of Long Beach, Calif.

#### 2021 Game Notes:

- > Against Arizona (9/12), tied for second on the defense with six tackles.
- > At Seattle (9/19), he was inactive with a hamstring injury.
- Against Indianapolis (9/26), posted one tackle.
- > At New York Jets (10/3), tallied one tackle.

> Placed on injured reserve (knee) on Oct. 8 and activated from injured reserve on Nov. 6.

> At Los Angeles Rams (11/7), returned to the lineup and totaled seven tackles.

- Against New Orleans (11/14), tied for the team lead with 10 tackles.
- > Against Houston (11/21), led the defense with 14 tackles.







At New England (11/28), totaled eight tackles and one pass defensed.
 Against Jacksonville (12/12), registered his first interception of the season, picking off a Trevor Lawrence pass in the third quarter. It was his fourth career interception. He added three tackles in the contest.

> Against San Francisco (12/23), tallied five tackles.

Placed on Reserve/COVID-19 on Dec. 28, 2021 and activated on Jan. 3.
 Against Cincinnati (1/22), recorded two tackles and one quarterback pressure.

#### Brown's Career Regular Season Statistics:

Year	GP	GS	Tackle	Sack	QBP	TFL	Int	PD	FF	FR
2017	16	0	67	1.5	6	2	0	4	0	1
2018	16	9	107	6.0	18	6	1	7	2	1
2019	14	14	117	1.0	7	4	1	9	0	1
2020	10	10	76	1.0	4	5	1	8	2	0
2021	10	6	55	0.0	0	0	1	2	0	0
Totals	66	39	422	9.5	35	17	4	30	4	3

#### Brown's Career Postseason Statistics:

Year	GP	GS	Tackle	Sack	QBP	TFL	Int	PD	FF	FR
2017	2	0	5	0.0	0	0	0	1	0	0
2019	2	2	8	0.0	0	0	0	1	0	0
2020	0	0	0	0.0	0	0	0	0	0	0
2021	1	0	2	0.0	1	0	0	0	0	0
Totals	5	2	15	0.0	1	0	0	2	0	0

#### Brown's NFL Regular Season Single-Game Highs:

Tackles - 16 vs. Jacksonville (11/24/19)

Sacks - 1 (Eight times, last vs. Chicago, 11/8/20) Interceptions - 1 (Four times, last vs. Jacksonville, 12/12/21) Pass Defensed - 4 vs. Pittsburgh (10/25/20) Forced Fumbles - 1 (Four times, last vs. Chicago, 11/8/20) Fumble Recoveries - 1 (Three times, last at Oakland, 12/8/19)

#### Brown's NFL Playoff Single-Game Highs:

Tackles - 5 at Kansas City (1/19/20)

# **BROWN IN ELITE GROUP IN 2018**

Jayon Brown emerged in 2018 as one of the top playmakers on the Titans defense. He was one of only six NFL linebackers during the season to accumulate at least six sacks, one interception, one forced fumble and one opponent fumble recovery, joining Denver's Von Miller, Chicago's Khalil Mack, Kansas City's Justin Houston, Indianapolis' Darius Leonard and Buffalo's Lorenzo Alexander.

NFL linebackers in 2018 with at least six sacks, one interception, one forced fumble and one opponent fumble recovery:

			-	Forced	Орр
Player	Team	Sacks	Int	Fum	Fum Rec
Von Miller	Denver Broncos	14.5	1	4	3
Khalil Mack	Chicago Bears	12.5	1	6	2
Justin Houston	Kansas City Chiefs	9.0	1	5	3
Darius Leonard	Indianapolis Colts	7.0	2	4	2
Lorenzo Alexander	Buffalo Bills	6.5	2	2	1
Jayon Brown	Tennessee Titans	6.0	1	2	1

# #41 • ILB ZACH CUNNINGHAM

#### 6-3, 238, 5th Year, Vanderbilt Click for complete bio

Inside linebacker **Zach Cunningham** completed his fifth NFL season and his first season with the Titans in 2021. He was claimed off waivers from the Houston Texans on Dec. 9, 2021.



After joining the Titans, Cunningham started the final four games of the 2021 regular season and led the defense over that stretch with 25 tackles. His totals also included three tackles for loss and one stop on special teams. In

the team's divisional playoff contest, he led the defense with 10 tackles. Cunningham joined the Titans after four-plus seasons (2017-21) in Houston, where he appeared in 72 games with 66 starts. During his time with the Texans, he tallied 570 tackles, 26 tackles for loss, 6.5 sacks, five

forced fumbles, thee fumble recoveries and one interception. In 2020, he started all 16 games and led the NFL with 163 total tackles while also notching a single-season career high with three sacks. He tallied 14 tackles (nine solo) in Week 16 against Cincinnati. He also joined **J.J. Watt** as the only players in Texans history with at least 10 total tackles, one tackle for loss and one forced fumble in a single game in Week 17 vs. Tennessee.

In 2019, Cunningham started in all 16 regular season games and both postseason contests. He finished the season with 137 total tackles, seven tackles for loss, two sacks, three quarterback hits, two passes defensed and two fumble recoveries, while tallying five tackles on special teams. His 137 tackles led the AFC and ranked seventh in the NFL, and he was the only player in the NFL to record over 100 tackles on defense and at least five tackles on special teams.

In 2018, he tied for the Texans team lead with a then-career-high 105 total tackles, five passes defensed, one interception returned for a touchdown, three tackles for loss, two forced fumbles and one fumble recovery.

As a rookie in 2017, Cunningham finished second on the team with 82 total tackles to go along with six passes defensed, five tackles for loss, two quarterback hits, 1.5 sacks and one forced fumble in 16 games. He tied for second among all NFL rookies in total tackles and fourth in franchise history among Houston rookies. He was the first player in franchise history to record 80 total tackles and eight special teams tackles in a single season.

The Pinson, Ala., native played three seasons (2014-16) at Vanderbilt University after redshirting the 2013 campaign. He finished his Commodores career ranked third in program history with 39.5 tackles for loss and totaled 295 career tackles.

Cunningham was originally selected by the Texans in the second round (57th overall) of the 2017 NFL Draft.

#### 2021 Game Notes:

> At Pittsburgh (12/19), after being added to the roster off waivers from the Houston Texans 10 days prior to the game, he started in his Titans debut and led the defense with six tackles.

> Against San Francisco (12/23), posted four tackles, including a tackle for loss.



Against Miami (1/2), tied for the team lead with six tackles.

> At Houston (1/9), started against his former team and led the Titans defense with nine tackles. His two tackles for loss tied for the team lead. He added a special teams tackle on punt coverage. It was his third game to either lead the defense or tie for the team lead in tackles.

> Against Cincinnati (1/22), led the team and set a career postseason high with 10 tackles, including a tackle for loss.

#### Cunningham's Career Regular Season Statistics:

Year	Team	GP	GS	Tackle	Sack	QBP	TFL	Int	PD	FF	FR
2017	Hou	16	13	82	1.5	2	5	0	6	1	0
2018	Hou	14	14	105	0.0	2	3	1	5	2	1
2019	Hou	16	16	137	2.0	3	7	0	2	0	2
2020	Hou	16	16	163	3.0	4	7	0	2	1	0
2021	Hou/Te	en 14	11	92	0.0	1	7	0	3	1	0
Totals		76	70	579	6.5	12	29	1	18	5	3

Year	Team	GP	GS	Tackle	Sack	QBP	TFL	Int	PD	FF	FR
2018	Hou	1	1	7	0.0	1	0	0	1	0	0
2019	Hou	2	2	16	0.0	1	2	0	2	0	0
2021	Ten	1	1	10	0.0	0	1	0	0	0	0
Totals		4	4	33	0.0	2	3	0	3	0	0

#### Cunningham's Regular Season Single-Game Highs:

Tackles - 16 (Twice, last vs. Denver 12/8/19) Sacks - 1 (Five times, last at Jacksonville 11/8/20) Interceptions - 1 vs. Cleveland (12/2/18) Passes Defensed - 3 vs. Pittsburgh (12/25/17) Forced Fumble - 1 (Five times, last at Tennessee 11/21/21) Fumble Recovery - 1 (Three times, last at Jacksonville 11/3/19)

Cunningham's Playoff Single-Game Highs:

Tackles - 10 vs. Cincinnati (1/22/22)

Passes Defensed - 1 (Three times, last at Kansas City 1/12/20)

# TOP TACKLERS FROM 2019 TO 2021

Over three seasons from 2019 to 2021, **Zach Cunningham** had more total tackles than every NFL player other than Seattle's **Bobby Wagner** (467) and Chicago's **Roquan Smith** (402). Cunningham had 392 total tackles during the three-season span.

#### Most total tackles from 2019 to 2021 (press box statistics):

Play	/er	Total	Solo	Assist
1.	Bobby Wagner	467	260	207
2.	Roquan Smith	402	258	144
3.	Zach Cunningham	392	250	142
4.	Joe Schobert	386	243	143
5.	Jordan Hicks	384	246	138
6.	Fred Warner	380	247	133
7.	Darius Leonard	375	232	143
8.	De'Vondre Campbell	373	245	128
9.	Foye Oluokun	365	212	153
10.	Budda Baker	363	257	106

STATISTICS

ROSTERS

# NFL LEADING TACKLERS IN 2020

As a member of the Houston Texans in 2020, inside linebacker **Zach Cunningham** led the NFL with a career-high 163 tackles. His total ranked second in Texans history for a single season.

2020 NFL leaders in total tackles (press box statistics):

Play	ver	Team	Total	Solo	Assist
1.	Zach Cunningham	Houston Texans	163	105	58
2.	Jaylon Smith	Dallas Cowboys	154	89	65
3.	Blake Martinez	New York Giants	151	86	65
4.	Joe Schobert	Jacksonville Jaguars	141	84	57
5.	Devin White	Tampa Bay Buccaneers	140	97	43
6.	Roquan Smith	Chicago Bears	139	98	41
7.	Bobby Wagner	Seattle Seahawks	138	81	57
8.	Darius Leonard	Indianapolis Colts	132	86	46
9.	Neville Hewitt	New York Jets	131	89	42
10.	Fred Warner	San Francisco 49ers	125	79	46

### **#54 • ILB RASHAAN EVANS**

6-2, 232, 4th Year, Alabama <u>Click for complete bio</u>

Linebacker **Rashaan Evans** completed his fourth NFL season in 2021. He was selected by the Titans with the 22nd pick in the first round of the 2018 NFL Draft. The Titans traded up from the 25th spot in order to take the former Alabama standout.



In 2021, Evans appeared in 12 games with 11 starts. He posted 57 tackles and set career highs

with two interceptions, three total takeaways (one fumble recovery) and one forced fumble.

In 2020, Evans started all 16 games at inside linebacker for the second consecutive season and finished third on the defense with 96 tackles. He also tallied six quarterback pressures, one tackle for loss, 0.5 sacks, five passes defensed and one fumble recovery. He added nine tackles, one quarterback pressure and one tackle for loss in one postseason contest.

In 2019, Evans started every game and led the Titans with 139 tackles and 11 tackles for loss. He added 2.5 sacks, 11 quarterback pressures, one pass defensed and one fumble return for a touchdown. He started all three postseason games and finished second on the squad with 22 tackles, including a team-high three tackles for loss.

During his rookie season, Evans overcame an injury that kept him out of the preseason. He played in 15 games with seven starts at inside linebacker and totaled 63 tackles, six quarterback pressures, two tackles for loss and three passes defensed.

In four seasons with the Crimson Tide (2014–2017), Evans appeared in 53 games with 14 starts and totaled 152 tackles, 15.0 sacks, 23.5 tackles for loss, five passes defensed, 19 quarterback hurries, two forced fumbles and two fumble recoveries. During his four years there, he appeared in three CFP National Championship contests with two victories.

As a senior in 2017, Evans started 12 games and tied for the team lead with 74 tackles. He led the Crimson Tide with 13 tackles for loss despite missing a pair of games due to injury and also posted seven quarterback hurries, six sacks, three passes defensed, one forced fumble and one fumble recovery.

Following his senior campaign, he was named a first-team All-American by the AFCA, earned first-team All-SEC honors from Associated Press and second-team All-SEC honors from the conference coaches.

Evans is a native of Auburn, Ala.

#### 2021 Game Notes:

Against Arizona (9/12), tied for second on the defense with six tackles.
 At Seattle (9/19), tallied four tackles.

> Against Indianapolis (9/26), tied for the team lead with eight tackles, including a tackle for loss.

> At New York Jets (10/3), tallied six tackles and a quarterback pressure.



#### TennesseeTitans.com/Media

- > At Jacksonville (10/10), recorded one tackle.
- Against Buffalo (10/18), totaled seven tackles.

> Against Kansas City (10/24), posted four tackles, one interception and one fumble recovery. In the second quarter, he recorded his first career interception, picking off a deflected Patrick Mahomes pass. It led to a Titans touchdown on the ensuing drive. In the fourth quarter, he recovered a fumble by Mecole Hardman, notching his first fumble recovery of 2021 and the third fumble recovery of his career. He became the 10th player in the team's "Titans era" (1999 to present) to register an interception and a fumble recovery in the same game.

> At Indianapolis (10/31), he was inactive with an ankle injury, ending his streaks of 54 consecutive games played and 39 consecutive starts.

> At Los Angeles Rams (11/7), against New Orleans (11/14), against Houston (11/21) and at New England (11/28), he was inactive with an ankle injury.

> Against Jacksonville (12/12), returned to the starting lineup after missing five games due to injury and led the defense with six tackles. He registered his second career interception (second of 2021) in the third quarter, picking off a deflected pass from Trevor Lawrence. He also had a tackle for loss.

At Pittsburgh (12/19), finished second on the defense with five tackles.
 Against San Francisco (12/23), tied for the team lead with seven tackles and added a forced fumble (recovered by the 49ers).

> Against Miami (1/2), credited with one tackle.

> At Houston (1/9), registered one tackle for loss.

#### Evans' Career Regular Season Statistics:

Year	GP	GS	Tackle	Sack	QBP	TFL	Int	PD	FF	FR
2018	15	7	63	0.0	6	2	0	3	0	0
2019	16	16	139	2.5	11	11	0	1	0	1
2020	16	16	96	0.5	6	1	0	5	0	1
2021	12	11	57	0.0	1	3	2	2	1	1
Totals	59	50	355	3.0	24	17	2	11	1	3

#### Evans' Career Postseason Statistics:

Year	GP	GS	Tackle	Sack	QBP	TFL	Int	PD	FF	FR
2019	3	3	22	0.0	2	3	0	0	0	0
2020	1	1	9	0.0	1	1	0	0	0	0
2021	0	0	0	0.0	0	0	0	0	0	0
Totals	4	4	31	0.0	3	4	0	0	0	0

#### Evans' Regular Season Single-Game Highs:

Tackles - 14 vs. Tampa Bay (10/27/19) Sacks - 1 (Twice, last vs. Jacksonville, 11/24/19) Interceptions - 1 (Twice, last vs. Jacksonville, 12/12/21) Fumble Recoveries - 1 (Three times, last vs. Kansas City, 10/24/21)

#### Evans' Playoff Single-Game Highs:

Tackles - 12 at New England (1/4/20) Tackles for Loss - 3 at New England (1/4/20)



# #51 • ILB DAVID LONG JR.

5-11, 227, 3rd Year, West Virginia <u>Click for complete bio</u>

Linebacker **David Long Jr.** completed his third NFL season in 2021. He was selected by the Titans in the sixth round (188th overall) of the 2019 NFL Draft.

In 2021, Long was limited to 10 total games due to injuries but nevertheless set a career high with nine starts. He also established career bests in tackles

(75), quarterback pressures (six), tackles for loss (four), interceptions (two) and passes defensed (six). His average of 7.5 tackles per game led the team.

In 2020, Long appeared in 14 games with five starts at inside linebacker. He totaled 50 tackles, one quarterback pressure, two tackles for loss, two passes defensed and four stops on special teams. He recorded a start in the playoffs and tallied five tackles and one quarterback pressure.

As a rookie in 2019, Long appeared in 14 games during the regular season. He also played in all three playoff contests with one start.

During a three-year career at West Virginia, he played in 34 games with 31 starts and totaled 252 tackles, 14 sacks and 40 career tackles for loss which tied for third place on West Virginia's all-time list. In his final campaign in 2018, tied for the single-season program record with 19 tackles for loss.

As a junior at West Virginia in 2018, he was selected Big 12 Defensive Player of the Year by the coaches and the Associated Press. He also received second-team All-America honors by the Associated Press and first-team All-Big 12 accolades by the Associated Press.

Long is a native of Cincinnati, Ohio.

#### 2021 Game Notes:

> At Seattle (9/19), started and totaled six tackles, including a tackle for loss.

> Against Indianapolis (9/26), started and tied for the team lead with eight tackles, including a tackle for loss.

> At New York Jets (10/3), tallied three tackles.

> At Jacksonville (10/10), led the team and tied his career high with 12 tackles, including a tackle for loss.

> Against Buffalo (10/18), led the team and set a career high with 14 tackles and added a pair of quarterback pressures.

➤ Against Kansas City (10/24), tied for the team lead with eight tackles, including a tackle for loss, and added two passes defensed. He helped cause an interception in the second quarter, deflecting Patrick Mahomes' pass that was intended for Josh Gordon and then intercepted by Titans linebacker Rashaan Evans.

> At Indianapolis (10/31), led the defense with nine total tackles and added a pass defensed.

> At Los Angeles Rams (11/7), posted six tackles, one interception and two passes defensed. He registered his first career interception in the second quarter, picking off Matthew Stafford's pass at the Los Angeles eight-yard line and returning the ball to the two-yard line to set up a Titans touchdown on the next play.

> Against New Orleans (11/14), against Houston (11/21), at New England (11/28), against Jacksonville (12/12), at Pittsburgh (12/19) and against San Francisco (12/23), he was inactive with a hamstring injury.

Against Miami (1/2), totaled four tackles and an interception in his first game back in action after missing six contests due to injury. In the fourth quarter, he picked off a Tua Tagovailoa pass that was intended for tight end Mike Gesicki. It was Long's second interception of the season (second career).

> At Houston (1/9), registered five tackles.

➢ Against Cincinnati (1/22), tied for second on the team and matched his postseason career high with eight tackles, including a sack. He dropped Joe Burrow for no gain in the second quarter to register his first career postseason sack.

#### Long's Career Regular Season Statistics:

Year	GP	GS	Tackle	Sack	QBP	TFL	Int	PD	FF	FR
2019	14	0	15	0.0	0	2	0	1	1	0
2020	14	5	50	0.0	1	2	0	2	0	0
2021	10	9	75	0.0	6	4	2	6	0	0
Totals	38	14	140	0.0	7	8	2	9	1	0





2021 RECAP

#### Long's Career Postseason Statistics:

Long 3	oligis ourcer rosiseuson olatistics.										
Year	GP	GS	Tackle	Sack	QBP	TFL	Int	PD	FF	FR	
2019	3	1	16	0.0	0	2	0	0	0	0	
2020	1	1	5	0.0	1	0	0	0	0	0	
2021	1	1	8	1.0	1	1	0	0	0	0	
Totals	5	3	29	1.0	2	3	0	0	0	0	

#### Long's Regular Season Single-Game Highs:

Tackles - 14 vs. Buffalo (10/18/21) Interceptions - 1 (Twice, last vs. Miami, 1/2/22) Forced Fumbles - 1 vs. Kansas City (11/10/19)

#### Long's Playoff Single-Game Highs:

Tackles - 8 (Twice, last vs. Cincinnati, 1/22/22) Sacks - 1 vs. Cincinnati (1/22/22) Tackle For Loss - 2 at Kansas City (1/19/20)

# **MORE TITANS INSIDE LINEBACKERS**

#### 53 - LB DYLAN COLE 6-0, 237, 5th Year, Missouri State

Cole was signed to the Titans practice squad on Oct. 13, 2021 and promoted to the 53-man roster on Nov. 16.

In 2021, he appeared in nine games and tied for third on the team with a career-high 10 special teams tackles. He added a forced fumble on special teams and also contributed six tackles, one quarterback pressure, one tackle for loss and one pass defense on defense.



Cole played four years with the Houston Texans (2017-20) after originally signing as an undrafted free agent. He played in 37 games for the Texans and totaled 67 tackles, two interceptions, one fumble recovery and 19 special teams stops.

In 2020, Cole saw action in six games and recorded six tackles.

# > In his rookie season in 2017, he played in 12 games with one start, and tallied career highs in tackles (32), interceptions (two), sacks (one) and tackles for loss (four).

A native of Springfield, Mo., Cole earned All-American honors as a senior at Missouri State after he led all FCS players in total tackles per game (12.9) and was second nationally in solo tackles per game (7.7).

#### 2021 Game Notes:

> Against New Orleans (11/14), forced a fumble on special teams, leading to a Titans recovery and eventual touchdown. On the opening kickoff of the second half, he was credited with causing a fumble by returner Deonte Harris. The Titans recovered the ball, and the offense scored a touchdown five plays later. The forced fumble was the first of Cole's career.

> Against Houston (11/21), totaled three tackles, one quarterback pressure, one tackle for loss and one special teams tackle.

> At Pittsburgh (12/19), led the team with two special teams tackles.

#### 49 - LB NICK DZUBNAR

#### 6-1, 240, 7th Year, Cal Poly-San Luis Obispo

> Dzubnar (pronounced duh-ZOOB-nar) re-signed with the Titans on Aug. 17, 2021. He initially joined the Titans as an unrestricted free agent on March 26, 2020.

➢ In 2021, he played in all 17 games and tied for first on the team with 11 special teams tackles. He added four tackles on defense.



> The Mission Viejo, Calif., native was originally

signed by the San Diego Chargers as undrafted free agent on May 12, 2015.

 $\succ\,$  In five seasons with the Chargers, he produced 61 special teams tackles in 65 games.

➢ In 2020, he appeared in every game for the third consecutive season and led the Titans with 13 special teams tackles. He added one defensive tackle. He started one postseason game and posted one tackle.

➢ In 2019, Dzubnar appeared in all 16 games for the third time in his career, posting 12 special teams tackles.

In 2018, Dzubnar collected 15 special teams tackles on coverage units and tied for the team lead with three special teams tackles in the 2018 postseason.

In 2017, Dzubnar led the Chargers with a career-best 21 special teams tackles.

Played four seasons (2011-14) at Cal Poly-San Luis Obispo, ending his Mustang career as the second-leading tackler in school history with 414 stops. 2021 Game Notes:

> At Indianapolis (10/31), led the team with three total special teams tackles.

#### 56 - LB MONTY RICE 6-0, 233, Rookie, Georgia

> The Titans selected Monty Rice in the third round (92nd overall) of the 2021 NFL Draft.

> In 2021, he appeared in 10 games with four starts before finishing the season on injured reserve. He registered 30 tackles and one pass defensed.



➢ The Huntsville, Ala., native played four seasons at Georgia (2017-20) where he appeared in 47 games with 28 starts and tallied 219 tackles, 10.5 tackles

for loss, two sacks, 21 quarterback pressures, five passes defensed, three forced fumbles and one fumble recovery returned for a touchdown for the Bulldogs.

➢ In 2020, Rice was named a finalist for the Butkus Award, which recognizes the nation's best linebacker, after amassing 49 tackles, four tackles for loss, one sack, one pass defensed, two forced fumbles and one fumble recovery returned for a score.

 $\succ$  As a junior in 2019, Rice was Georgia's leading tackler with 89 total stops.

> In 2018, he played in nine games and made five starts. Finished as Georgia's third-leading tackler with 59 stops. Also posted 1.5 tackles for loss, one sack, two quarterback pressures, one pass defensed and one forced fumble.

#### 2021 Game Notes:

- > Against Arizona (9/12), posted two tackles in his NFL debut.
- > At Indianapolis (10/31), logged his first career start and finished second on the team with seven tackles. He added a pass defensed.
- Against New Orleans (11/14), logged his second career start and tied for the team lead with 10 tackles. He added a stop on special teams.
- Against Houston (11/21), started and totaled seven tackles plus an additional tackle on special teams.

> At New England (11/28), started and totaled four tackles on defense with an additional stop on special teams before leaving the contest with an ankle injury.

> Placed on injured reserve on Nov. 30, 2021.

ROSTERS

STATISTICS

2021 RECAP

DRAFI

**TEAM NOTES** 

# TITANS OUTSIDE LINEBACKERS

No.	Name	Ht	Wt	Exp	College
92	Adeniyi, Ola	6-1	248	4	Toledo
48	Dupree, Bud	6-4	269	7	Kentucky
58	Landry III, Harold	6-2	252	4	Boston College
50	Roberson, Derick	6-3	250	3	Sam Houston St.
99	Weaver, Rashad	6-4	259	R	Pittsburgh

# #48 • OLB BUD DUPREE

#### 6-4, 269, 7th Year, Kentucky Click for complete bio

Outside linebacker **Bud Dupree** completed his seventh NFL season and his first campaign with the Titans in 2021. He was signed by the Titans as an unrestricted free agent on March 19, 2021.



Dupree returned from a season-ending injury with the Steelers in 2020 to play in 11 games with six starts for the Titans in 2021. He totaled 17 tackles,

three sacks, 15 quarterback pressures, two tackles for loss, one pass defensed and one forced fumble. In the team's divisional playoff game, he added two tackles, a sack and two quarterback pressures.

Dupree spent his first six NFL seasons in Pittsburgh after the Steelers chose him with the 22nd overall draft choice in the 2015 NFL Draft. His totals with the Steelers included 231 tackles, 39.5 sacks, 64 quarterback pressures, 53 tackles for loss, one interception, eight forced fumbles and three fumble recoveries in 81 games.

From 2019 to 2020, Dupree totaled 19.5 sacks, ranking eighth in the NFL despite missing five games. His six strip-sacks tied for fourth in the same period. In his final 17 games in Pittsburgh, he registered at least half a sack on 12 occasions.

In 2020, Dupree started the first 11 games but missed the final five contests due to injury. He totaled eight sacks, 15 quarterback hits, 31 tackles, eight tackles for loss, two forced fumbles and two passes defensed.

In 2019, Dupree posted a career-best 11.5 sacks, 68 tackles, 16 tackles for loss, 17 quarterback hits, four forced fumbles, two fumble recoveries and three passes defensed in a career-high 16 starts. His 16 tackles for loss ranked fourth in the NFL, while his sack total was the ninthbest in the league.

A native of Irwinton, Ga., Dupree played in 47 games with 38 starts at the University of Kentucky (2011-14) and finished with 247 tackles, 23.5 sacks, 38.0 tackles for loss and four forced fumbles. At the time he left school for the NFL, he ranked second in Wildcat history in career sacks.

### 2021 Game Notes:

> Against Arizona (9/12), registered one tackle and a team-best three quarterback pressures in his Titans debut.

- > At Seattle (9/19), recorded a tackle and a quarterback pressure.
- > Against Indianapolis (9/26), did not play due to an injury.

> At New York Jets (10/3) and at Jacksonville (10/10), he was inactive with a knee injury.

> Against Buffalo (10/18), returned from injury and tallied two tackles, a pass defensed and three quarterback pressures.

> Against Kansas City (10/24), credited with a sack and a forced fumble. He ended Kansas City's first offensive series with a sack on third down, dropping Patrick Mahomes for a seven-yard loss. He forced a fumble on the play, but the ball was recovered by the Chiefs. Dupree logged his first sack in a Titans uniform, which gave him 40.5 career sacks.

> At Indianapolis (10/31), posted two tackles and also helped cause an interception late in the fourth quarter. His pressure in the end zone helped force Carson Wentz to throw an errant pass that was intercepted by Elijah Molden and returned for a touchdown.

> At Los Angeles Rams (11/7), registered a quarterback pressure.

> Against New Orleans (11/14), left the contest in the first quarter due to an abdominal injury.

Placed on injured reserve on Nov. 20, 2021 and activated on Dec. 18.
 At Pittsburgh (12/19), returned to the field after missing three games due to injury. He registered a nine-yard sack against his former team, dropping Ben Roethlisberger in the third quarter. He totaled two tackles and two quarterback pressures in the contest.

> Against San Francisco (12/23), registered a sack in the fourth quarter, dropping Jimmy Garoppolo for a nine-yard loss. It was his second consecutive game with a sack since coming off injured reserve. He also totaled four tackles and two quarterback pressures.

Placed on Reserve/COVID-19 on Dec. 27, 2021 and activated on Jan. 1.
 Against Miami (1/2), posted one tackle and one quarterback pressure.

> At Houston (1/9), posted three tackles.

> Against Cincinnati (1/22), registered two tackles, one sack and two quarterback pressures. He dropped Joe Burrow for a 16-yard loss on third down to end a Bengals drive in the fourth quarter and take the Bengals out of field-goal range. It was the first solo sack of his postseason career and improved his career playoff total to 1.5 sacks.

#### Dupree's Career Regular Season Statistics:

Dupic	outous.										
Year	Team	GP	GS 1	Tackle	Sack	QBP	TFL	Int	PD	FF	FR
2015	Pit	16	5	26	4.0	6	4	0	1	0	0
2016	Pit	7	4	24	4.5	6	5	0	1	1	0
2017	Pit	15	15	40	6.0	7	12	0	1	0	1
2018	Pit	16	15	42	5.5	13	8	1	3	1	0
2019	Pit	16	16	68	11.5	17	16	0	3	4	2
2020	Pit	11	11	31	8.0	15	8	0	2	2	0
2021	Ten	11	6	17	3.0	15	2	0	1	1	0
NEL TO	otals	92	72	248	42 5	79	55	1	12	9	3

#### Dupree's Career Postseason Statistics:

Dupic	Dupice 3 Dareer <u>r Ostacason</u> Otatistics.										
Year	Team	GP	GS	Tackle	Sack	QBP	TFL	Int	PD	FF	FR
2015	Pit	2	2	6	0.0	0	2	0	0	0	0
2016	Pit	3	3	15	0.5	3	1	0	1	0	0
2017	Pit	1	1	4	0.0	0	0	0	0	0	0
2021	Ten	1	0	2	1.0	2	1	0	0	0	0
Playof	f Totals	7	6	27	1.5	5	4	0	1	0	0

#### Dupree's Regular Season Single-Game Highs:

Tackles - 7 vs. Cleveland (1/1/17)

Sacks - 2.5 at Buffalo (12/11/16)

Interceptions - 1 at Tampa Bay (9/24/18)

Forced Fumbles - 1 (Eight times, last at Baltimore, 11/1/20) Fumble Recovery - 1 (Three times, last at Cincinnati, 11/24/19) Passes Defensed - 2 at Cleveland (9/9/18)

#### Dupree's Playoff Single-Game Highs:

Tackles - 6 vs. Miami (1/8/17)

Sacks - 1 vs. Cincinnati (1/22/22) Passes Defensed - 1 at Kansas City (1/15/17)



🕡 TennesseeTitans.com/Media



**FEAM NOTES** 

PLAYER NOTES

**STATISTICS** 

# **SACKS FROM 2019 TO 2020**

In **Bud Dupree's** final two seasons in Pittsburgh, he ranked eighth in the NFL with 19.5 total sacks despite missing the final five games of the 2020 campaign. He posted 11.5 sacks in 2019 and eight sacks in 2020. Dupree also ranked ninth in the NFL from 2019 to 2020 with 24 tackles

for loss.

#### Most sacks in the NFL from 2019 to 2020:

Play	yer	Sacks
1.	T.J. Watt	29.5
2.	Shaquil Barrett	27.5
3.	Aaron Donald	26.0
	Za'Darius Smith	26.0
5.	Cameron Jordan	23.0
6.	Myles Garrett	22.0
7.	Chandler Jones	20.0
8.	Bud Dupree	19.5
9.	Joey Bosa	19.0
	Justin Houston	19.0

Out of Dupree's 19.5 sacks from 2019 to 2020, he forced a fumble on six of those plays. His six strip-sacks tied for fourth place in that period.

#### Most strip-sacks in the NFL from 2019 to 2020:

Pla	yer	Strip-Sacks	
1.	Shaquil Barrett	8	
2.	Yannick Ngakoue	7	
	Chandler Jones	7	
4.	Bud Dupree	6	
	Jason Pierre-Paul	6	
	Myles Garrett	6	
	T.J. Watt	6	
	Khalil Mack	6	
9.	Aaron Donald	5	
	Benson Mayowa	5	
	Haason Reddick	5	

# #58 • OLB HAROLD LANDRY III

6-2, 252, 4th Year, Boston College Click for complete bio

Outside linebacker **Harold Landry III** completed his fourth NFL season in 2021. He was selected by the Titans in the second round (41st overall) of the 2018 NFL Draft after the Titans traded up 16 spots in the second round (57 to 41) in order to take the former Boston College standout.

From the start of his rookie season through 2021, Landry's 31 total sacks led the Titans. Other than **Jevon Kearse** (37), Landry produced the highest sack total by a Titans/Oilers player in his first four NFL seasons since individual sacks became an official NFL statistic in 1982.





From 2018 to 2021, Landry joined Pittsburgh's **Cameron Heyward** as the NFL's only players to be credited with at least 250 tackles (press box statistics), 30 sacks and two interceptions.

In 2021, Landry was named to his first Pro Bowl after starting all 17 games. He registered his third consecutive season to start every contest, extending his streaks to 64 consecutive games played and 52 consecutive starts. At the conclusion of 2021, his starting streak was the sixth-longest active streak in the NFL among all defensive players.

Landry's 12 sacks in 2021 led the Titans, ranked 10th in the NFL and established a career high. He became the first Titans player to record double-digit sacks in a season since **Brian Orakpo** (10.5) in 2016 and the first Titans player with 12 sacks in a season since **Jason Babin** (12.5) in 2010. Landry tied for second on the squad with 75 tackles, ranked second with a career-high 49 quarterback pressures, led the team with 14 tackles for loss, and added a forced fumble. He joined **Micah Parsons**, **Aaron Donald** and Heyward as the only NFL players in 2021 to post at least 75 tackles and 10 sacks.

Then, in the team's 2021 divisional playoff contest, he recorded 1.5 sacks. He improved his postseaon career total to 4.5 sacks, becoming the organization's first player with at least four career postseason sacks since individual sacks became an official statistic in 1982.

In 2020, Landry recorded 16 starts for the second consecutive season. He led the team with 5.5 sacks, a then-career-high 32 quarterback pressures and a then-career-high 10 tackles for loss. He totaled 69 tackles and added one interception and a career-high five passes defensed. In one playoff contest, he led the team with 10 tackles and two sacks.

Landry started all 16 games in 2019 and led the Titans with nine sacks. His 28 quarterback pressures ranked second, and he added 81 tackles, four tackles for loss, one pass defensed, one forced fumble and two fumble recoveries. He also started all three postseason games and registered a sack and a team-high eight quarterback pressures.

As a rookie in 2018, he played in 15 games with three starts. His 4.5 sacks tied for third place on the team, and he also tied for second on the defense with 18 quarterback pressures.

In 46 career games playing defensive end for Boston College, Landry totaled 160 tackles, 26 sacks, 47.5 tackles for loss, seven passes defensed,



10 forced fumbles, one fumble recovery and one interception. His 26 career sacks were exceeded in school history by only Mathias Kiwanuka (37.5 from 2002-05).

As a senior in 2017, Landry played and started eight games before a season-ending ankle injury ended his year. He finished second on the team with five sacks and totaled 38 tackles, 8.5 tackles for loss and two passes defensed

In 2016, Landry set the school's single-season record with 16.5 sacks, which led the nation. He added seven forced fumbles, which also led the country, while his 22 tackles for loss ranked fifth nationally and ranked second all-time for the Eagles. His numerous honors included Walter Camp second-team All-America, AP second-team All-America and second-team All-ACC by the Atlantic Coast Sports Media Association and the league's head coaches.

He is a native of Spring Lake, N.C.

#### 2021 Game Notes:

> Against Arizona (9/12), ran Kyler Murray out of bounds in the first quarter for a two-yard sack, which was the 20th sack of his career. He totaled three tackles in the contest and added three guarterback pressures. > At Seattle (9/19), led the defense with seven tackles and added a teamhigh three quarterback pressures.

> Against Indianapolis (9/26), totaled four tackles, two quarterback pressures and a half sack. He shared a 10-yard sack with Ola Adeniyi in the third quarter. He appeared in his 50th career game, and in doing so, he joined Jevon Kearse as the only players to get at least 20 sacks (20.5) for the organization in their first 50 NFL games since individual sacks became an official statistic in 1982.

> At New York Jets (10/3), recorded an eight-yard sack of Zach Wilson on third down to stall a Jets drive in the second quarter. He was credited with a team-high seven tackles, including a team-high three tackles for loss, and three quarterback pressures.

> At Jacksonville (10/10), registered seven tackles and tied his career high with two sacks. He recorded a four-yard sack on Trevor Lawrence in the second quarter and then ended a Jaguars drive in the third quarter with a 13-yard sack on third down. It was his third consecutive game with at least a half sack.


> Against Buffalo (10/18), totaled eight tackles, two sacks and a tackle for loss. His two sacks matched his career high, as did his eight tackles. He ended a Bills drive with an eight-yard sack of Josh Allen in the first quarter and added a three-yard sack in the second quarter. It was his fourth consecutive game with at least a half sack, his third consecutive game with at least one sack, and his second consecutive game with two sacks. He became Tennessee's first player since Kyle Vanden Bosch in 2005 (Sept. 18-25) with two or more sacks in consecutive games.

Against Kansas City (10/24), recorded an eight-yard sack of Patrick Mahomes in the fourth quarter. It was his fifth consecutive game with at least a half sack and his fourth consecutive game with at least one sack. It marked the second time in his career he put together a streak of four or more games with a sack (five straight contests in 2019). With 7.5 sacks, he tied William Fuller (1991) and Kyle Vanden Bosch (2005) for most sacks by a Titans player through a season's first seven games since individual sacks became an official statistic in 1982. He added seven guarterback pressures.

At Indianapolis (10/31), totaled five tackles, one sack and one forced fumble. In the second quarter, he registered a seven-yard sack of Carson Wentz on third down to end a Colts drive. His 8.5 sacks through eight games were the most by a Titans/Oiler player In the first eight games of a season since individual sacks became an official statistic in 1982, eclipsing the previous mark of eight sacks by Ray Childress (1992) and Jevon Kearse (2001). Landry registered his sixth consecutive game with at least a half sack, which is the longest such streak of his career. He logged his fifth consecutive game with at least one sack, which tied the longest such streak of his career (2019) and tied for the seventh-longest such streak in franchise history. Additionally, he was credited with a forced fumble on Wentz in the second quarter (recovered by the Colts).

> At Los Angeles Rams (11/7), totaled five tackles, including a half sack. He split a six-yard sack with Denico Autry in the third quarter to match his career high for sacks in a season with nine (2019).

> Against New Orleans (11/14), totaled five tackles, including a three-yard sack of Trevor Siemian in the second quarter. With his 10th sack of 2021, he set a new career high for sacks in a season, eclipsing his nine sacks in 2019. He became the team's first player since Brian Orakpo (10.5) in 2016 to record double-digit sacks in a season. It was his eighth consecutive game with at least a half sack, extending the longest such streak of his career. He joined Jevon Kearse (12 consecutive games from 1999 to 2000)



> Against Jacksonville (12/12), totaled three tackles, including an eight-

yard sack of Trevor Lawrence in the first guarter. He became the first Titans

player with 11 sacks in a season since Jason Babin had 12.5 sacks in his

2010 Pro Bowl campaign. Landry became the ninth player since individual

sacks became an official statistic in 1982 to reach 30 career sacks for the

> At Pittsburgh (12/19), posted two tackles and a quarterback pressure.

> Against San Francisco (12/23), registered three tackles and a

Against Miami (1/2), helped stall a Miami drive in the third quarter by

dropping Tua Tagovailoa for an eight-yard sack on third down. He improved

his season total to 12 sacks, increasing his career high and becoming the

first Titans player with 12 sacks in a season since Jason Babin had 12.5

sacks in 2010. He totaled three tackles and tied for the team lead with two

At Houston (1/9), produced four tackles. He concluded the 2021 regular

Against Cincinnati (1/22), totaled six tackles and 1.5 sacks and tied

for the team lead with five quarterback pressures. He dropped Joe Burrow

for an eight-yard sack in the first quarter and split a seven-yard sack with

Kyle Peko in the fourth quarter. With 4.5 career postseason sacks in five

games, he became the organization's first player with at least four career

postseason sacks since individual sacks became an official statistic in

18

28

29

49

8

4

5

17

127

TFL

2

4

10

14

30

TFL

1 0 1 0 0

1

3 0

Int PD FF FR

0

1

1

0

2 8 3 2

Int PD

> 0 0 0 0

0

2

1 1 2

5 0 0

0

0

1

1

0 0

0 0

0

0

FR FF

Sack QBP

45

9.0

5.5

12 0

31.0

Sack QBP

10

2.0

1.5

4.5

became an official statistic in 1982.

and a team-high two tackles for loss.

franchise.

1982.

Year

2018

2019

2020

2021

Year

2019

2020

2021

Totals

Totals

quarterback pressure.

quarterback pressures.

GP GS

15

16 16

16 16

17 17

64 52

GP GS

> 3 3

1 1

1 1

5 5

3

At New England (11/28), posted three tackles.

season with a team-high and career-high 12 sacks.

Landry's Career Regular Season Statistics:

Tackle

46

81

69

75

271

Tackle

8

10

6

24

Landry's Career Postseason Statistics:

as the franchise's only players to accomplish the feat since individual sacks > Against Houston (11/21), totaled five tackles, one quarterback pressure

# Landry's Regular Season Single-Game Highs:

Tackles - 8 (Three times, last vs. Buffalo, 10/18/21) Sacks - 2 (Three times, last vs. Buffalo, 10/18/21) Quarterback Pressures - 9 at N.Y. Giants (12/16/18) Interceptions - 1 (Twice, last vs. Jacksonville, 9/20/20) Forced Fumbles - 1 (Three times, last at Indianapolis, 10/31/21) Fumble Recovery - 1 (Twice, last vs. Tampa Bay, 10/27/19)

#### Landry's Playoff Single-Game Highs:

Tackles - 10 vs. Baltimore (1/10/21) Sacks - 2 vs. Baltimore (1/10/21) Quarterback Pressures - 5 vs. Cincinnati (1/22/22)

# **2021 NFL SACK LEADERS**

With a career-high 12 sacks in 2021, Titans outside linebacker **Harold** Landry III ranked fifth in the AFC and 10th in the NFL.

In the franchise's "Titans era" (1999–present), his 12 sacks tied for the fourth-highest single-season total and were the most since **Jason Babin** produced 12.5 sacks in 2010.

#### Most sacks in 2021:

Play	yer	Team	Sacks
1.	T.J. Watt	Pittsburgh Steelers	22.5
2.	Robert Quinn	Chicago Bears	18.5
3.	Myles Garrett	Cleveland Browns	16.0
4.	Nick Bosa	San Francisco 49ers	15.5
5.	Trey Hendrickson	Cincinnati Bengals	14.0
6.	Micah Parsons	Dallas Cowboys	13.0
7.	Cameron Jordan	New Orleans Saints	12.5
	Matt Judon	New England Patriots	12.5
	Aaron Donald	Los Angeles Rams	12.5
10.	Harold Landry	Tennessee Titans	12.0

# FRANCHISE SACK LEADERS

At the conclusion of the 2021 season, his fourth NFL season, **Harold** Landry III had 31 career sacks, a total that tied for 12th in franchise history. In the franchise's "Titans era" (1999–present), his sack total ranks behind only Jevon Kearse (52), Jurrell Casey (51), Derrick Morgan (44.5) and Kyle Vanden Bosch (38.5).

#### Franchise career sack leaders\*:

Play	/er	Seasons	Sacks
1.	Elvin Bethea	1968–1983	105.0
2.	Ray Childress	1985–1995	75.5
3.	Jesse Baker	1979–1987	66.0
4.	William Fuller	1986–1993	59.0
5.	Sean Jones	1988–1993	57.5
6.	Jevon Kearse	1999–2003, 2008–2009	52.0
7.	Jurrell Casey	2011–2019	51.0
8.	Robert Brazile	1975–1984	48.0
9.	Ted Washington	1973–1982	45.0
10.	Derrick Morgan	2010–2018	44.5
11.	Kyle Vanden Bosch	2005–2009	38.5
12.	Harold Landry III	2018–2021	31.0
	Curley Culp	1974–1980	31.0

\* Individual sacks did not become an official NFL statistic until 1982.

# SACKS IN FIRST FOUR SEASONS

From the start of his rookie season in 2018 through 2021, **Harold Landry III's** 31 total sacks led the Titans. Other than **Jevon Kearse** (37.0 sacks from 1999 through 2001), Landry produced the highest sack total by a Titans/Oilers player in his first four NFL seasons since individual sacks became an official NFL statistic in 1982.

# Most sacks for the Titans/Oilers in a player's first three NFL seasons, 1982–2020:

Pla	yer	Seasons	Sacks
1.	Jevon Kearse	1999–2002	37.0
2.	Harold Landry III	2018-2021	31.0
3.	Ray Childress	1985–1988	23.0
4.	Kenny Holmes	1997–2000	22.5
5.	Jurrell Casey	2011–2014	21.0
6.	Travis LaBoy	2004–2007	19.5
7.	Derrick Morgan	2010-2013	16.5
8.	Gary Walker	1995–1998	16.0
9.	(two tied)		15.5

# **CONSECUTIVE GAMES WITH A HALF SACK**

When **Harold Landry III** registered a sack against the New Orleans Saints on Nov. 14, he joined **Jevon Kearse** as the only Titans/Oilers players since individual sacks became an official NFL statistic in 1982 to produce at least a half sack in eight consecutive games. Kearse had a half sack or more in each of the final 10 games of his 1999 NFL Defensive Rookie of the Year campaign and in the first two games of his second season.

In 2019, Landry recorded five consecutive games with at least a half sack.

Most consecutive games with at least a half sack for the Titans/Oilers (1982–present):

			Consecutive
Play	/er	Dates	Games
1.	Jevon Kearse	Oct. 31, 1999–Sept. 10, 2000	12
2.	Harold Landry III	Sept. 26, 2021–Nov. 14, 2021	8
3.	Sean Jones	Nov. 4, 1990–Dec. 23, 1990	7
	Kevin Carter	Dec. 16, 2002–Sept. 28, 2003	7
5.	Jevon Kearse	Sept. 28, 2003–Nov. 9, 2003	6
	William Fuller	Sept. 8, 1991–Oct. 20, 1991	6
7.	Harold Landry III	Oct. 27, 2019–Dec. 1, 2019	5
	Brian Orakpo	Sept. 18, 2016–Oct. 16, 2016	5
	Sean Jones	Nov. 1, 1992–Nov. 26, 1992	5
	Lee Williams	Sept. 13, 1992–Oct. 18, 1992	5

# **MORE TITANS OUTSIDE LINEBACKERS**

#### 92 - OLB OLA ADENIYI (Pronounced: OH-la ah-DAY-nee)

#### 6-1, 248, 4th Year, Toledo

> Adeniyi joined the Titans as a free agent in 2021 after spending his first three seasons with the Pittsburgh Steelers organization.

In 2021, he appeared in 16 games and set career highs with 2.5 sacks, 20 quarterback pressures, two tackles for loss and one pass defensed. He contributed 11 tackles on defense and tied for third on the team with a career bight 10 ensuicid team team



on the team with a career-high 10 special teams tackles. > Adeniyi appeared in 32 games with one start and tallied 25 tackles and

three forced fumbles during his three-year career with the Steelers. > In 2020, Adeniyi appeared in 15 games for the Steelers and tallied

career-highs with 16 tackles and eight special teams stops.

> The Fort Bend County, Texas native saw action in 34 games with 25 starts at Toledo (2015-17) and totaled 118 tackles, 28 tackles for loss, 12.5 sacks, three forced fumbles, a fumble recovery and a pass defensed in his collegiate career.

#### 2021 Game Notes:

> Against Arizona (9/12), made his Titans debut and led the club with two special teams tackles.



*IEAM NOTES* 

PLAYER NOTES

2021 RECAP



> At Seattle (9/19), recorded his first career sack, dropping Russell Wilson for a 12-yard loss at Seattle's one-yard line in overtime. The play, which came on third down, helped force a Seahawks punt, and the Titans won the game on the ensuing possession. He also led the club with two special teams tackles.

> Against Indianapolis (9/26), established career highs with 1.5 sacks and four tackles. He recorded his second consecutive game with a sack, taking down Carson Wentz for a six-yard loss in the second quarter. He later shared a 10-yard sack with Harold Landry III in the third quarter. He added three quarterback pressures.

# 50 - OLB DERICK ROBERSON

### 6-3, 250, 3rd Year, Sam Houston State

Roberson (pronounced ROW-ber-son) signed with the Titans as a rookie free agent on May 10, 2019.

In 2021, Roberson set a career high with 10 tackles in five games. His totals also included 1.5 sacks, four quarterback pressures and three tackles for loss.



> In 2020, he appeared in eight games with one

start and totaled six tackles, four quarterback pressures, one pass defensed and one forced fumble.

➢ In 2019, Roberson played in three regular season games and totaled four tackles and three sacks. He also played in all three playoff games, adding two tackles, three quarterback pressures and one tackle for loss.

> He spent the first six games of his rookie season on the practice squad before being elevated to the 53-man roster on Oct. 19. He then spent the next four weeks on the practice squad before being re-signed to the 53-man roster on Nov. 26.

➢ Roberson appeared in 32 games with 20 starts over three seasons at Sam Houston State (2016-18) and totaled 123 tackles, 23 sacks, eight passes defensed, one interception and seven forced fumbles.

 $\succ$  Transferred to Sam Houston State from Texas where he played one season as a redshirt freshman. He saw action in 10 contests at Texas and registered six tackles, two sacks and one forced fumble.

He is a native of San Antonio, Texas.

#### 2021 Game Notes:

> Against Arizona (9/12), set a career high with three tackles.

Placed on injured reserve on Sept. 28, 2021 and activated back to the 53-man roster on Nov. 16.

> At New England (11/28), totaled four tackles, a half sack, two quarterback pressures and two tackles for loss. In the fourth quarter, he combined with defensive tackle Naquan Jones on a 10-yard sack of Mac Jones.

➢ Against Jacksonville (12/12), provided a 20-yard sack in the fourth quarter, taking down Trevor Lawrence on third down to force a punt. His 20yard sack was the most yardage recorded on a sack by a Titans defender since Jacksonville's Gardner Minshew was sacked by Jack Crawford for a 20-yard loss on Sept. 20, 2020. He totaled three tackles in the contest.

#### 99 - OLB RASHAD WEAVER

#### 6-4, 259, Rookie, Pittsburgh

> Weaver was selected by the Titans in the fourth round (135th overall) of the 2021 NFL Draft.

> As a rookie in 2021, Weaver totaled two tackles in two games before finishing the season on injured reserve.

In four seasons at the University of Pittsburgh (2017-20), Weaver appeared in 35 games with 28 starts. He tallied 110 tackles, 34.5 tackles for loss,

17.0 sacks, nine passes defensed, 28 quarterback pressures, five forced fumbles and four fumble recoveries.

As a senior in 2020, he started nine games and totaled 35 tackles, 14.5 tackles for loss, 7.5 sacks, 12 quarterback pressures, two passes defensed, three forced fumbles and one fumble recovery. Weaver was also Awarded first team All-ACC honors and was a semifinalist for the Bednarik Award.
 He is a native of Fort Lauderdale, Fla.

#### 2021 Game Notes:

> At Seattle (9/19), made his NFL debut.

> Against Indianapolis (9/26), tallied his first two career tackles before leaving the game late in the third quarter with an ankle injury.

Placed on injured reserve on Sept. 28, 2021.



# TITANS CORNERBACKS

No.	Name	Ht	Wt	Ехр	College
3	Farley, Caleb	6-2	197	R	Virginia Tech
26	Fulton, Kristian	5-11	197	2	Louisiana State
35	Jackson, Chris	5-10	193	2	Marshall
20	Jenkins, Jackrabbit	5-10	190	10	North Alabama
30	Mabin, Greg	6-2	200	5	lowa
24	Molden, Elijah	5-10	192	R	Washington
38	Skrine, Buster	5-9	187	11	Chattanooga

DRAFI

TEAM NOTES

**2021 RECAP** 

# **#3 • CB CALEB FARLEY**

6-2, 197, Rookie, Virginia Tech <u>Click for complete bio</u>

Cornerback **Caleb Farley** was selected by the Titans in the first round (22nd overall) of the 2021 NFL Draft.

Farley appeared in three games with one start during his rookie season. He finished with four tackles and one pass defensed before his season came to a premature end due to a knee injury. He spent the remainder of the season on injured reserve.



Farley played two seasons at Virginia Tech, appearing in 24 games with 23 starts. His career totals included six interceptions, 25 passes defensed, 56 tackles, one sack, two quarterback hits and seven kickoff returns for 152 yards (21.7 avg.).

Farley redshirted as a wide receiver in 2017 and then began playing cornerback for the first time in his redshirt freshman campaign in 2018. He continued playing for the Hokies in 2019 and then opted out of the 2020 campaign due to COVID-19 concerns.

In 2019, he started all 11 games in which he appeared and was named first team All-ACC after leading the conference with 16 passes defensed. His four interceptions tied for second place in the conference. He also totaled 20 tackles and a quarterback hit.

In 2018, he earned honorable mention for the Mayo Clinic Comeback Player of the Year Award after registering 36 tackles, one tackle for loss, one sack, two interceptions and nine passes defensed. He also added seven kickoff returns for 152 total yards (21.7 avg.).

Farley is a native of Maiden, N.C.

#### 2021 Game Notes:

> Against Arizona (9/12), made his NFL debut as a reserve.

> At Seattle (9/19), against Indianapolis (9/26) and at New York Jets (10/3), he was inactive with a shoulder injury.

At Jacksonville (10/10), registered two tackles and a pass defensed.
 Against Buffalo (10/18), registered his first career start and tallied a pair of tackles before leaving the contest in the second quarter with a knee injury.

> Placed on injured reserve on Oct. 19, 2021.

#### Farley's 2021/Career Statistics:

i ancy .		/0410								
Year	GP	GS	Tackle	Sack	QBP	TFL	Int	PD	FF	FR
2021	3	1	4	0.0	0	0	0	1	0	0

#### Farley's College Statistics:

Year	Team	GP	GS	Tackle	Sack	QBP	TFL	Int	PD	FF	FR
2017	Va. Tecl	h 0	0		Red	dshirted	ł				
2018	Va. Tec	h 13	12	36	1.0	1	1	2	9	0	0
2019	Va. Tec	h 11	11	20	0.0	1	0	4	16	0	0
2020	Va. Tec	h 0	0	C	COVID-	19 Opt	-Out				
Totals		24	23	56	1.0	2	1	6	25	0	0



# **#26 • CB KRISTIAN FULTON**

5-11, 197, 2nd Year, Louisiana State <u>Click for complete bio</u>

Cornerback **Kristian Fulton** completed his second NFL season in 2021. He was selected by the Titans in the second round (61st overall) of the 2020 NFL Draft.

In 2021, Fulton became a mainstay in the Titans lineup, starting all 13 games in which he played. He contributed two interceptions and tied for 11th in the

NFL with a team-high 14 passes defensed. Among all players in their first two NFL seasons, his 14 passes defensed in 2021 tied for the league's fourth-highest total. He also contributed 40 tackles during the regular season and added six stops in the team's divisional playoff contest.

In 2020, Fulton appeared in six games with two starts as a rookie. He totaled 16 tackles, one interception, one pass defensed, one sack, one quarterback pressure and one tackle for loss. He also played in one postseason contest.

Prior to entering the NFL, the New Orleans, La., native was a twoyear starter at Louisiana State. He appeared in 28 games with 25 starts and finished his career with 65 tackles, 25 passes defensed and two interceptions.

As a senior in 2019, he started all 15 games and posted 38 tackles, one tackle for loss, 15 passes defensed and one interception. He was recognized with second-team All-SEC honors from the Associated Press. In his final collegiate game, Fulton helped LSU secure a National Championship victory over Clemson with a career-high six tackles and one pass defensed.

#### 2021 Game Notes:

> Against Arizona (9/12), set a career high and led the defense with two passes defensed in his third NFL start. He added three tackles.

At Seattle (9/19), recorded one tackle and one pass defensed.

> Against Indianapolis (9/26), tied his career high with four tackles and added a pass defensed.

> At New York Jets (10/3), recorded his second career interception, picking off a Zach Wilson pass in the second quarter and returning the ball 13 yards. He added three tackles.

> At Jacksonville (10/10), set a career high with five tackles and added a pass defensed.

Placed on injured reserve on Oct. 18 and returned to the 53-man roster on Nov. 13.

> Against New Orleans (11/14), returned to the starting lineup after returning from injured reserve. He posted two tackles and a team-high two passes defensed.

Against Houston (11/21), registered three tackles.

> At New England (11/28), posted four tackles and one pass defensed.

Against Jacksonville (12/12), recorded his second interception of the season, picking off a deep pass by Trevor Lawrence in the fourth quarter. It was his third career interception. He totaled four tackles and two passes defensed in the contest.

At Pittsburgh (12/19), registered three tackles





Against San Francisco (12/23), posted two tackles and a pass defensed.

> Against Miami (1/2), led the team with two passes defensed and helped limit Tua Tagovailoa to a 53.1 passer rating. He totaled three tackles in the contest.

> At Houston (1/9), registered three tackles.

> Against Cincinnati (1/22), registered his first career postseason start and totaled six tackles.

#### Fulton's Career Regular Season Statistics:

Year	GP	GS	Tackle	Sack	QBP	TFL	Int	PD	FF	FR
2020	6	2	16	1.0	1	1	1	1	0	0
2021	13	13	40	0.0	0	0	2	14	0	0
Totals	19	15	56	1.0	1	1	3	15	0	0

#### Fulton's Career Postseason Statistics:

Year	GP	GS	Tackle	Sack	QBP	TFL	Int	PD	FF	FR
2020	1	0	0	0.0	0	0	0	0	0	0
2021	1	1	6	0.0	0	0	0	0	0	0
Totals	2	1	6	0.0	0	0	0	0	0	0

#### Fulton's Regular Season Single-Game Highs:

Tackles - 5 at Jacksonville (10/10/21)

Sacks - 1 at Minnesota (9/27/20)

Interceptions - 1 (Three times, last vs. Jacksonville, 12/12/21)

#### Fulton's Playoff Single-Game Highs:

Tackles - 6 vs. Cincinnati (1/22/22)

# MOST PASSES DEFENSED IN 2021

In his second NFL season, cornerback **Kristian Fulton** tied for 11th place in the NFL and led the Titans defense with 14 passes defensed. Among all players in their first two NFL seasons in 2021, he tied for the fourth-highest total behind only **Trevon Diggs** (21), **A.J. Terrell** (16) and **Bryce Hall** (16).

#### Most passes defensed in 2021:

Play	/er	Team	Passes Defensed		
1.	J.C. Jackson	New England Patriots	23		
2.	Trevon Diggs *	Dallas Cowboys	21		
3.	Marshon Lattimore	New Orleans Saints	19		
4.	James Bradberry	New York Giants	17		
	Anthony Brown	Dallas Cowboys	17		
6.	Jalen Ramsey	Los Angeles Rams	16		
	Kendall Fuller	Washington Football Te	eam 16		
	A.J. Terrell *	Atlanta Falcons	16		
	Bryce Hall *	New York Jets	16		
	Xavien Howard	Miami Dolphins	16		
11.	Kristian Fulton *	Tennessee Titans	14		
	Chidobe Awuzie	Cincinnati Bengals	14		
	Pat Surtain II *	Denver Broncos	14		
	Eric Stokes *	Green Bay Packers	14		

\* Rookie, first-year or second-year player in 2021

**STATISTICS** 

# **#20 • CB JACKRABBIT JENKINS**

5-10, 190, 10th Year, North Alabama <u>Click for complete bio</u>

Cornerback **Jackrabbit Jenkins** completed his 10th NFL season and his first campaign with the Titans in 2021. He was signed by the Titans as a free agent on March 19, 2021.

From 2012 through 2021, Jenkins ranked first in the NFL in passes defensed (125), first in defensive touchdowns scored (nine) and tied for

fourth in interceptions (27). Jenkins registered at least one interception in each of his 10 seasons.

Jenkins appeared in 14 games with 13 starts during his first year in Tennessee. It was the ninth time in 10 seasons he started at least 13 games. His statistics included 55 tackles, one interception, six passes defensed and one forced fumble. He also started the team's divisional playoff contest, registering a pair of tackles and one pass defensed.

Prior to his arrival in Tennessee, Jenkins played 128 games (125 starts) in nine NFL seasons with the St. Louis Rams (2012-15), New York Giants (2016-19) and New Orleans Saints (2019-20). In that time, he tallied 26 interceptions, 118 passes defensed, six forced fumbles, two fumble recoveries and 522 tackles.

In 2020, Jenkins started 13 games for the Saints and recorded three interceptions, 12 passes defensed and 55 tackles. His interception total tied for the team lead.

In 2016, he earned his first Pro Bowl berth and Associated Press second-team All-Pro honors for the 11-5 Giants, as he totaled three interceptions and a career-best 18 passes defensed.

In 2012, Jenkins was named to the PFWA All-Rookie team after leading the Rams with four interceptions and tying the NFL rookie record with three interception returns for touchdowns.

Jenkins was a second-round selection by the Rams in the 2012 NFL Draft. He finished his college career at North Alabama after spending three seasons at the University of Florida.

#### 2021 Game Notes:

> Against Arizona (9/12), led the team with eight tackles in his Titans debut.

- > At Seattle (9/19), tallied six tackles and one pass defensed.
- > Against Indianapolis (9/26), posted four tackles.

> At New York Jets (10/3), credited with three tackles and a forced fumble (recovered by Jets).

- > At Jacksonville (10/10), registered three tackles.
- > Against Buffalo (10/18), credited with three tackles.
- Against Kansas City (10/24), posted three tackles.
- > At Indianapolis (10/31), recorded four tackles.

> At Los Angeles Rams (11/7), notched five tackles and one pass defensed.
 > Against New Orleans (11/14), tallied three tackles and one pass

defensed.

Against Houston (11/21), he was inactive with a chest injury.

> At New England (11/28), posted four tackles before leaving the contest with an injury in the fourth quarter.



> Against Jacksonville (12/12) and at Pittsburgh (12/19), he was inactive with an ankle injury.

➤ Against San Francisco (12/23), registered his first interception in a Titans uniform and the 27th interception of his career. He helped prevent a 49ers touchdown by picking off a Jimmy Garoppolo pass in the end zone in the first quarter.

> Against Miami (1/2), notched four tackles and one pass defensed, helping limit Tua Tagovailoa to a 53.1 passer rating.

At Houston (1/9), registered three tackles.

> Against Cincinnati (1/22), contributed two tackles and one pass defensed.

#### Jenkins' Career Regular Season Defensive Statistics:

Jenkins Career <u>Regular Season</u> Defensive Statistics.												
Year	Team	GP	GS	Tackle	Sack	QBP	TFL	Int	PD	FF	FR	
2012	StL	15	14	83	0.0	NA	NA	4	15	0	1	
2013	StL	16	16	69	1.0	NA	NA	1	19	0	1	
2014	StL	14	13	59	0.0	NA	NA	2	5	2	0	
2015	StL	15	15	64	0.0	NA	NA	3	15	1	0	
2016	NYG	15	15	49	1.0	NA	NA	3	18	1	0	
2017	NYG	9	9	31	0.0	NA	NA	3	9	1	0	
2018	NYG	16	16	69	0.0	NA	NA	2	15	1	0	
2019	NYG/N	1015	14	61	0.0	NA	NA	5	16	0	0	
2020	NO	13	13	54	0.0	NA	NA	3	12	0	0	
2021	Ten	14	13	55	0.0	0	0	1	6	1	0	
NFL To	otals	142	138	594	2.0	0	0	27	130	7	2	

#### Jenkins' Career Postseason Defensive Statistics:

0011111	Persident Persid											
Year	Team	GP	GS <sup>·</sup>	Tackle	Sack	QBP	TFL	Int	PD	FF	FR	
2016	NYG	1	1	1	0.0	NA	NA	0	0	0	0	
2019	NO	1	1	8	0.5	NA	NA	0	0	1	0	
2020	NO	2	2	9	0.0	NA	NA	0	1	0	0	
2021	Ten	1	1	2	0.0	0	0	0	1	0	0	
Playof	f Totals	5	5	20	0.5	NA	NA	0	2	1	0	

#### Jenkins' NFL Regular Season Single-Game Highs:

Tackles - 10 at Dallas (9/22/13)

Interceptions - 2 (Three times, last vs. Washington, 9/29/19) Interception Long - 99t at San Diego (11/23/14) Sacks - 1 (Twice, last at Cleveland 11/27/16)

Passes Defensed - 5 vs. Atlanta (11/22/20)

Forced Fumbles - 1 (Seven times, last at New York Jets, 10/3/21) Fumble Recoveries - 1 (Twice, last at Arizona, 12/8/13)

Jenkins' NFL Playoff Single-Game Highs:

Tackles - 8 vs. Minnesota (1/5/20)

Sacks - 0.5 vs. Minnesota (1/5/20)

Forced Fumbles - 1 vs. Minnesota (1/5/20)

Passes Defensed - 1 (Twice, last vs. Cincinnati, 1/22/22)

# **INTERCEPTION TD CAREER LEADERS**

Titans cornerback **Jackrabbit Jenkins** has eight career interception returns for touchdowns. He is tied with three others for eighth place in NFL history and leads all active players in the category.

#### Most career interception return touchdowns, NFL history:

Pla	yer	Seasons	Interception TDs
1.	Rod Woodson	1987–2003	12
2.	Darren Sharper	1997–2010	11
	Charles Woodson	1998–2015	11
4.	Aqib Talib	2008–2019	10
5.	Ken Houston	1967–1980	9
	Deion Sanders	1989–2005	9
	Aeneas Williams	1991–2004	9
8.	Jackrabbit Jenkins	2012-2021	8
	Eric Allen	1988–2001	8
	Ronde Barber	1997–2012	8
	Charles Tillman	2003–2015	8

**2021 RECAP** 



# JENKINS' CAREER TOUCHDOWNS

Date	Орр	Туре
11/25/12	at Arizona	Intercept
11/25/12	at Arizona	Intercept
12/02/12	San Francisco	Fumble I
12/23/12	at Tampa Bay	Intercept
09/21/14	Dallas	Intercept
11/23/14	at San Diego	Intercept
09/18/16	New Orleans	Blocked
10/15/17	at Denver	Intercept
11/23/17	at Washington	Intercept
09/13/20	Tampa Bay	Intercept

pe	rarc
terception Return	36
terception Return	39
Imble Return	2
terception Return	41
terception Return	25
terception Return	99
ocked Field Goal	65
terception Return	43
terception Return	53
terception Return	36

DRAFT

# **PASSES DEFENSED SINCE 2012**

Since entering the NFL as a second-round draft pick in 2012, **Jackrabbit Jenkins** has been one of the NFL's most productive cornerbacks. He ranks first in the NFL in that time period in passes defensed (press box statistics) and defensive touchdowns and also ranks fourth in interceptions.

#### Most passes defensed since 2012 (press box statistics):

Ö
Z
N
$\leq$
쁜

AYER NOTES

STATISTICS

Play	yer	Passes Defensed	
1.	Jackrabbit Jenkins	125	
2.	Darius Slay	119	
3.	Joe Haden	118	
4.	Stephon Gilmore	116	
5.	Johnathan Joseph	109	
	Casey Hayward	109	
7.	Richard Sherman	99	
8.	Logan Ryan	95	
9.	Xavier Rhodes	92	
10.	(three tied)	89	

#### Most interceptions since 2012:

Play	/er	Interceptions	
1.	Richard Sherman	33	
2.	Marcus Peters	31	
3.	Harrison Smith	29	
4.	Jackrabbit Jenkins	27	
	Tashaun Gipson	27	
	Patrick Peterson	27	
	Stephon Gilmore	27	
	Xavien Howard	27	
9.	Tyrann Mathieu	26	
10.	J.C. Jackson	25	
	Reggie Nelson	25	

#### Most defensive touchdowns since 2012:

<u>Pla</u>	yer	Defensive TDs	
1.	Jackrabbit Jenkins	9	
2.	Marcus Peters	7	
	Aqib Talib	7	
4.	Eddie Jackson	6	
	Reshad Jones	6	
	Malcolm Jenkins	6	
7.	Deion Jones	5	
	Captain Munnerlyn	5	
	William Gay	5	
10.	(several tied)	4	



# **MORE TITANS CORNERBACKS**

#### 35 - DB CHRIS JACKSON 5-10, 193, 2nd Year, Marshall

The Tallahassee, Fla., native was selected by the Titans in the seventh round (243rd overall) of the 2020 NFL Draft.

➢ In 2021, Jackson participated in 12 games with three starts. He finished with 33 tackles, two quarterback pressures, one tackle for loss, four passes defensed and one stop on special teams. He also played in the team's divisional playoff contest.



➢ In 2020, he appeared in 11 games with three starts as a rookie. He totaled 21 tackles, one tackle for loss, one pass defensed and three special teams stops.

> Jackson started and registered a tackle in his NFL debut on Monday Night Football at Denver on Sept. 14, 2020. He became the franchise's first rookie drafted in the seventh round or later to start a Week 1 game since Sept. 10, 1989, when Oilers ninth-round rookie tight end Bob Mrosko started at Minnesota.

> During a four-year career at Marshall, he started 48 games and posted 189 tackles, 6.5 tackles for loss, two sacks, seven interceptions with one returned for a touchdown, 45 passes defensed and two fumble recoveries with one returned for a score for the Thundering Herd.

> Jackson's 45 passes defensed rank first in Marshall history and his 48 career starts rank 14th in program history. He earned all-conference recognition in all four of his collegiate seasons.

> Jackson earned all-Conference USA recognition each year of his collegiate career, including first-team all-conference as a senior in 2019 after recording a team-high 11 passes defensed.

#### 2021 Game Notes:

> At Seattle (9/19), tied his career high with six tackles.

> At Jacksonville (10/10), credited with a tackle for loss and a pass defensed. He tallied a three-yard tackle for loss on a goal-line stand in the fourth quarter, when he stuffed running back Carlos Hyde on fourth-and-goal from the one-yard line.

Against Buffalo (10/18), totaled five tackles and a pass defensed.

> At Los Angeles Rams (11/7), posted a career-high seven tackles and a pass defensed.

Placed on injured reserve on Nov. 23, 2021 and activated on Dec. 23.

> Against Cincinnati (1/22), tallied one tackle on defense and added one stop on special teams in his postseason debut.

#### <u>30 - CB GREG MABIN</u> 6-2, 200, 5th Year, Iowa

➢ Mabin was re-signed by the Titans off Arizona's practice squad on Oct. 20, 2021. He had two previous stints with the Titans, originally joining Tennessee's practice squad in 2020 and then spending 2021 training camp with the organization.

➢ In 2021, he appeared in five games with two starts for the Titans. He finished the campaign with 10 tackles and one pass defensed.





DRAFT

Against Jacksonville (12/12), started and totaled five tackles. At Pittsburgh (12/19), totaled four tackles, one tackle for loss and a team-high three quarterback pressures.

also credited with two tackles and two passes defensed.

> Placed on Reserve-COVID-19 on Dec. 20 and removed from the list on Dec. 27.

Against Kansas City (10/24), recorded his second career start and tied

for the team lead with eight tackles, which also tied the career high he set in

> At Indianapolis (10/31), produced his first career interception and

his first career touchdown, picking off a Carson Wentz pass in the fourth

quarter and returning the ball two yards for a score. It was Tennessee's

first interception return for a touchdown since Malcolm Butler's 38-yard

interception return for a touchdown at Cleveland on Sept. 8, 2019. He was

Against Houston (11/21), recorded six tackles and a team-high two

Against Miami (1/2), recorded his first career fumble recovery in the first guarter, recovering the ball at Miami's 14-yard line after it was lost by Tua Tagovailoa. The takeaway led to a Titans field goal. He was also credited with one tackle and one pass defensed.

> At Houston (1/9), ranked second on the team with six tackles, including a tackle for loss.

> Against Cincinnati (1/22), started in his postseason debut and tallied a pair of tackles.

#### 38 - CB BUSTER SKRINE 5-9, 187, 11th Year, Chattanooga

the previous game against Buffalo.

quarterback pressures.

> The Titans signed veteran cornerback Buster Skrine to the team's 53-man roster on Nov. 23, 2021. In 2021, he appeared in one game with the San Francisco 49ers before arriving in Tennessee, where he played in six games with three starts. He totaled 17 tackles, one interception and three passes defensed during the regular season and then added a tackle in the team's divisional playoff contest.



Before joining the Titans, Skrine collected nine interceptions, 85 pass defensed and 539 tackles in 11 seasons with the Cleveland Browns (2011-

14), New York Jets (2015-18), Chicago Bears (2019-20) and 49ers (2021). > In 2020, he appeared in 12 games with three starts and totaled 66 tackles, three pass defensed and one forced fumble in his final season with the Bears. He also recorded a career-high 13 tackles at Green Bay on Nov. 29.

Skrine appeared in every game for five consecutive years (2011-2015) while with the Cleveland Browns and the New York Jets.

In his final year with Cleveland during the 2014 season, Skrine started all 16 games for the first time in his career and set career highs in interceptions (four) and pass defensed (18) and also added 66 tackles.

The Woodstock, Ga., native appeared in 42 games at the University of Tennessee-Chattanooga (2007-10) with 30 starts and totaled 155 career tackles and five interceptions including a 46-yard return for a touchdown. He also returned 40 kickoffs for 891 yards (22.3 avg.).

> Skrine originally entered the NFL as a fifth-round pick (137th overall) of the 2011 NFL Draft by the Cleveland Browns.

#### 2021 Game Notes:

At New England (11/28), recorded two tackles in his Titans debut.

> Against Jacksonville (12/12), recorded his first interception in a Titans uniform, picking off a Trevor Lawrence pass in the fourth quarter and returning the ball 17 yards. It was his 10th career interception. He totaled four tackles and two passes defensed in his first start for the Titans.

> At Pittsburgh (12/19), started and tallied three tackles.

> Against San Francisco (12/23), tied for the team lead with seven tackles.


- Placed on Reserve-COVID-19 on Dec. 27 and activated on Jan. 1.
- Against Cincinnati (1/22), tallied one tackle in his postseason debut.



TEAM NOTES

# STATISTICS

ROSTERS



> He originally signed with the Tampa Bay Buccaneers as a rookie free agent following the 2017 NFL Draft and has also spent time with the Buffalo Bills, San Francisco 49ers, Cincinnati Bengals and Jacksonville Jaguars. His career totals prior to his re-signing in 2021 with the Titans included 34 tackles, six passes defensed, one forced fumble and one fumble recovery in 34 games (five starts).

> In the final five games of the 2020 season with the Jaguars, he started four games at cornerback.

> Mabin initially accepted a scholarship to lowa to play wide receiver before switching to cornerback following his freshman season.

#### 2021 Game Notes:

> Against Kansas City (10/24), started in his first appearance in a Titans uniform and produced three tackles.

> Placed on Reserve-COVID-19 on Jan. 19, 2022 and activated from the list on Jan. 24.

# 24 - CB ELIJAH MOLDEN

#### 5-10, 192, Rookie, Washington

> The Titans selected Elijah Molden in the third round (100th overall) of the 2021 NFL Draft.

> As a rookie in 2021, Molden appeared in 16 games with seven starts. He ranked fifth on the team and first among Titans rookies with 60 tackles and registered one interception for a touchdown. He was one of six rookie defensive backs with at least 60 tackles and one interception. Additionally,

he contributed six quarterback pressures, three tackles for loss, four passes defensed, one forced fumble, one fumble recovery and two stops on special teams. In the team's divisional playoff contest, he started and registered two tackles.

> Prior to arriving in Tennessee, Molden totaled 153 tackles, five interceptions, 25 passes defensed, four forced fumbles and two fumble recoveries in 44 games at the University of Washington.

▶ In 2020, Washington's football season was limited to four games due to the COVID-19 pandemic. Molden started all four contests and finished third on the squad with 26 tackles to go with one interception and two passes defensed

> In 2019, Molden set career highs with a team-high 79 tackles, four interceptions and three forced fumbles with the Huskies.

> He earned first team All-Pac-12 honors on defense as a junior and senior and was named second team All-Pac-12 as an all-purpose/special teams player as a sophomore.

He is a native of West Linn, Oregon.

#### 2021 Game Notes:

Against Arizona (9/12), registered two tackles in his NFL debut.

> At Jacksonville (10/10), totaled three tackles and registered his first career forced fumble, which resulted in a Titans touchdown. On Jacksonville's first offensive series, he knocked the ball out of the hands of tight end Dan Arnold, and Kevin Byard picked it up and ran 30 yards for a touchdown. It was the Titans' first fumble return for a touchdown since Nov. 8, 2020 against Chicago (Desmond King II).

> Against Buffalo (10/18), posted eight tackles, including a tackle for loss, in addition to a special teams stop.







No.	Name	Ht	Wt	Exp	College
31	Byard, Kevin	5-11	212	6	Middle Tennessee St.
29	Cruikshank, Dane	6-1	209	4	Arizona
21	Farley, Matthias	5-11	209	6	Notre Dame
37	Hooker, Amani	5-11	210	3	lowa

# **#31 • S KEVIN BYARD**

5-11, 212, 6th Year, Middle Tennessee State <u>Click for complete bio</u>

Safety **Kevin Byard** completed his sixth NFL season in 2021. He was selected by the Titans in the third round (64th overall) of the 2016 NFL Draft.

Byard is one of the team's most accomplished defenders and is among the NFL's most successful safeties in recent years. He finished the 2021 campaign as a three-time team captain, two-time Pro Bowl selection and a two-time Associated Press first-team All-Pro. Since entering the league, he has been a part of six consecutive winning seasons and four playoff berths.

Byard did not miss a game from 2016 through 2021, totaling 97 games in the regular season and seven postseason games. At the conclusion of 2021, his 88 consecutive starts in the regular season was

the leading current streak among all Titans players, ranked first in the NFL among defenders, and was the sixth-longest active streak among all players.

PRO BOWL

Over a five-year period from 2017 through 2021, Byard led all safeties with 23 interceptions. The only players with more interceptions in that time were cornerbacks **Xavien Howard** (27) and **J.C. Jackson** (25). His interception total was 11th on the franchise's all-time list and sixth among all Titans/Oilers safeties.

In 2021, Byard was announced as a starter to his second career Pro Bowl and earned first-team Associated Press All-Pro honors for the second time in his career. He joined **Bruce Matthews** (1999–2000) and **Albert Haynesworth** (2007–2008) as the franchise's only players in its "Titans era" (since 1999) to earn multiple first-team AP All-Pro honors.

Byard led the Titans in 2021 with five interceptions and 88 tackles, becoming the franchise's first player to lead the team in tackles and interceptions in the same season since the team began tracking individual tackle statistics in 1974. It was his second consecutive season to lead the club in tackles and the fourth time in his career he was the interceptions leader. Additionally, his 13 passes defensed ranked second on the team and made up the highest total among NFL safeties. He also was credited with one sack, two quarterback pressures, one tackle for loss, two forced



fumbles, one fumble recovery and his first two career touchdowns—one on a fumble return and one on an interception return. He was the first Titans player with two defensive touchdowns in the same season since linebacker **Zach Brown** in 2012.

In 2020, Byard was a defensive team captain for the second consecutive season and the team's Walter Payton NFL Man of the Year nominee. His 111 tackles led the team and established a career high. Additionally, he registered one interception, seven passes defensed, two quarterback pressures, one tackle for loss and one forced fumble. In one playoff game he produced five tackles, one pass defensed and a quarterback pressure.

From 2017 through 2019, no NFL player had more interceptions than Byard, who had 17. His 2019 totals included a team-leading five interceptions, 10 passes defensed, 91 tackles, one quarterback pressure and two tackles for loss. In three postseason games, he added 20 tackles and one interception.

In 2018, Byard finished with a team-leading four interceptions, 10 passes defensed, 96 tackles and two sacks. He also completed a touchdown pass on a memorable fake punt to help defeat the Houston Texans (Sept. 16).

Byard experienced a breakthrough second-year season in 2017. He was named to the Pro Bowl and earned first-team Associated Press All-Pro honors after tying Detroit's **Darius Slay** for the NFL lead with eight interceptions. He added a pair of fumble recoveries to pace the league with 10 total takeaways.

As a rookie in 2016, Byard played in every game, starting the final seven contests at free safety. His 63 tackles were the most by a Titans rookie safety since **Tank Williams'** 69 tackles in 2002. He also ranked second on the squad with 10 special teams tackles.

During a four-year career at Middle Tennessee State University, he appeared in 49 games and notched 46 starts at safety while becoming one of the most prolific defenders in school history. He set school records with 19 career interceptions, 377 interception return yards and four interception returns for touchdowns, and he finished sixth in MTSU history with 312 career tackles. In total, he had a hand in 25 turnovers (19 interceptions, five forced fumbles and one fumble recovery) during his career and added 17 career passes defensed and five tackles for loss. He was twice named first-team All-Conference USA.

As a senior in 2015, Byard appeared in 12 games with nine starts as a permanent team captain and was named first-team All-Conference USA for the second consecutive year. He ranked fourth on the team with 66 tackles and led the squad with four interceptions and six additional pass breakups.

The Lithonia, Ga., native set a career high in college with six interceptions as a junior and forced to fumbles the same season.

#### 2021 Game Notes:

> Against Arizona (9/12), intercepted a Kyler Murray pass and returned the ball 12 yards in the third quarter. The takeaway led to a Titans touchdown on the ensuing possession. It was his 19th career interception, which tied Keith Bulluck (19) and Miller Farr (19) for 15th place on the franchise's career interception list.

At Seattle (9/19), totaled three tackles.

Against Indianapolis (9/26), totaled five tackles and a pass defensed.

> At New York Jets (10/3), started his 75th consecutive game and was credited with six tackles and a pass defensed.

> At Jacksonville (10/10), scored a touchdown on a fumble return, finished second on the team with 10 tackles, and posted an interception and a team-high two passes defensed. He registered his first career touchdown on his third career fumble recovery. On Jacksonville's first offensive series, Elijah Molden knocked the ball out of the hands of tight end Dan Arnold, and Byard picked it up and raced 30 yards for a touchdown. It was the Titans' first fumble return for a touchdown since Nov. 8. 2020 against Chicago (Desmond King II). On the final play of the game, he intercepted a Trevor Lawrence pass in the end zone to become the ninth player in Titans/ Oilers history with a fumble return for a touchdown and an interception in the same game. He became the first Titans player to accomplish the feat since cornerback Samari Rolle at Houston on Dec. 21, 2003. Byard was the NFL's first player to accomplish the feat since Denver's Kareem Jackson at Houston on Dec. 8, 2019. With his 20th career interception, he moved past Keith Bulluck (19) and Miller Farr (19) for sole possession of 15th place on the franchise's career interception list.

> Against Buffalo (10/18), intercepted a deflected Josh Allen pass in the second quarter and returned the ball 16 yards to Buffalo's 11-yard line to set up a Titans touchdown on the subsequent drive. With his 21st career interception, he tied Gregg Bingham (21) for 14th place on the franchise's career interception list. With an interception in back-to-back games, it marked the fourth time in his career he intercepted at least one pass in consecutive contests. His three interceptions in the first six games of 2021

2021 RECAP

tied his career high through the first six weeks of a season (2019). He added two tackles against the Bills.

> Against Kansas City (10/24), forced a fumble that was recovered by teammate Matthias Farley in the second quarter, punching the ball out of the hands of Chiefs quarterback Patrick Mahomes. It gave Byard his first forced fumble of 2021 and his second career forced fumble. He added four tackles in the contest.

> At Indianapolis (10/31), totaled four tackles, one interception and three passes defensed. He set up the game-winning scoring drive in overtime by intercepting a Carson Wentz pass in Indianapolis territory and returning the ball 14 yards. The Titans won the game with a field goal four plays later. He joined former safety Michael Griffin (Dec. 20, 2009 vs. Miami) as the only Titans/Oilers players with an interception in overtime since 1991. With his 22nd career interception, he tied Marcus Robertson for 13th place on the franchise's career interception list. It was his fourth consecutive game with either an interception or a forced fumble. He secured his fourth season in a five-year span with at least four interceptions.

Received his first career AFC Offensive Player of the Month Award after totaling 27 tackles, seven passes defensed, three interceptions, one forced fumble and one fumble recovery touchdown in five games during October. He was the only player to record three interceptions and a defensive touchdown in October. He became the fifth player in franchise history to earn Defensive Player of the Month honors and first since Michael Griffin in October 2010.

> At Los Angeles Rams (11/7), recorded his first career interception return for a touchdown, picking off Matthew Stafford's pass in the second quarter and returning the ball 24 yards for a touchdown. It was his second career touchdown and second in 2021 after returning a fumble for a score at Jacksonville on Oct. 10. He passed Marcus Robertson (22) and tied Willie Alexander (23) and Samari Rolle (23) for 11th place on the franchise's career interception list. It was his fifth consecutive game with either an interception, forced fumble or fumble recovery. He secured his third season with at least five interceptions (2017 and 2019). He added three tackles.

> Against New Orleans (11/14), totaled five tackles and added a pass defensed.

> Against Houston (11/21), tallied seven tackles. He reached 500 career tackles.

> At New England (11/28), led the team with 12 tackles, including an 11yard sack of Mac Jones in the third quarter. It was his fourth career sack and his first since 2018.

> Placed on Reserve-COVID-19 on Nov. 29 and returned to the 53-man roster on Dec. 7.

Against Jacksonville (12/12), tied for second on the team with five tackles and added one pass defensed.

> At Pittsburgh (12/19), registered four tackles.

On Dec. 22, he was announced as a starter to his second career Pro Bowl.

> Against San Francisco (12/23), finished third on the defense with six tackles and added a forced fumble (out of bounds).

> Against Miami (1/2), credited with four tackles and helped limit Tua Tagovailoa to a 53.1 passer rating.

> At Houston (1/9), posted five tackles to finish 2021 with a team-high 88 tackles. He also led the team in 2021 with five interceptions.

> On Jan. 14, he was named first-team Associated Press All-Pro for the second time in his career

Against Cincinnati (1/22), totaled three tackles.

In the Pro Bowl (2/6), started and produced two tackles and one interception.

#### Byard's Career Regular Season Statistics:

Year	GP	GS	Tackle	Sack	QBP	TFL	Int	PD	FF	FR
2016	16	7	63	1.0	3	5	0	4	0	0
2017	16	16	87	0.0	3	4	8	18	0	2
2018	16	16	96	2.0	4	0	4	10	0	0
2019	16	16	91	0.0	1	2	5	10	0	0
2020	16	16	111	0.0	2	1	1	7	1	0
2021	17	17	88	1.0	2	1	5	13	2	1
Totals	97	88	536	4.0	15	13	23	62	3	3

Byard's Career Postseason Statistics:

Year	GP	GS	Tackle	Sack	QBP	TFL	Int	PD	FF	FR
2017	2	2	16	0.0	0	0	0	0	0	0
2019	3	3	20	0.0	0	0	1	1	0	0
2020	1	1	5	0.0	1	0	0	1	0	0
2021	1	1	3	0.0	0	0	0	0	0	0
Totals	7	7	44	0.0	1	0	1	2	0	0

#### **Byard's Regular Season Single-Game Highs:**

Tackles - 16 vs. Washington (12/22/18) Sacks - 1 (Four times, last at New England, 11/28/21) Tackles For Loss - 2 (Twice, last at Miami, 10/8/17) Interceptions - 3 at Cleveland (10/22/17) Passes Defensed - 3 (Twice, last vs. Baltimore, 11/5/17) Forced Fumbles - 1 (Twice, last vs. Kansas City, 10/24/21) Fumble Recoveries - 1 (Three times, last at Jacksonville, 10/10/21)

#### Byard's Playoff Single-Game Highs:

Tackles - 11 at Baltimore (1/11/20) Interceptions - 1 at Baltimore (1/11/20)

# **MOST INTERCEPTIONS FROM 2017-2021**

Since the beginning of the 2017 campaign, Titans safety Kevin Byard leads all safeties and ranks third in the NFL with 23 interceptions.

#### Most interceptions from 2017-2021:

Pla	yer	Interceptions
1.	Xavien Howard	27
2.	J.C. Jackson	25
3.	Kevin Byard	23
4.	Justin Simmons	19
5.	Jordan Poyer	18
6.	Harrison Smith	17
7.	Tre'Davious White	16
8.	Marcus Williams	15
9.	(three tied)	14

# **2021 NFL INTERCEPTION LEADERS**

Titans safety Kevin Byard led the Titans and tied for fourth place in the NFL in 2021 with five interceptions. Only Cowboys cornerback Trevon Diggs, Patriots cornerback J.C. Jackson and Lions cornerback Amani Oruwariye had more.

#### Most interceptions in 2021:

Play	/er	Team	Interceptions
1.	Trevon Diggs	Dallas Cowboys	11
2.	J.C. Jackson	New England Patriots	8
3.	Amani Oruwariye	Detroit Lions	6
4.	Kevin Byard	Tennessee Titans	5
	Micah Hyde	Buffalo Bills	5
	Jordan Poyer	Buffalo Bills	5
	Quandre Diggs	Seattle Seahawks	5
	Justin Simmons	Denver Broncos	5
	Xavier McKinney	New York Giants	5
	Rasul Douglas	Green Bay Packers	5
	Xavien Howard	Miami Dolphins	5

# **2021 TITANS TACKLE LEADERS**

In addition to leading the Titans with five interceptions in 2021, safety Kevin Byard also led the defense with 88 total tackles. It was the second conscutive season in which Byard led the Titans in tackles after totaling 111 stops in 2020.

#### Titans tackle leaders in 2021:

Play	/er	Position	Total	Solo	Assist	
1.	Kevin Byard	S	88	57	31	
2.	Harold Landry III	OLB	75	51	24	
	David Long Jr.	ILB	75	46	29	
4.	Amani Hooker	S	62	38	24	
5.	Elijah Molden	CB	60	42	18	
6.	Rashaan Evans	ILB	57	35	22	
7.	Jayon Brown	ILB	55	35	20	
8.	Jackrabbit Jenkins	s CB	54	38	16	
	Jeffery Simmons	DT	54	42	12	
10.	Kristian Fulton	CB	40	30	10	

TennesseeTitans.com/Media



# **CONSECUTIVE STARTS, ACTIVE DEFENDERS**

Titans safety **Kevin Byard** has never missed a game in his NFL career and has started every game since the 10th game of his rookie season in 2016.

Among all current safeties, Byard's active consecutive starting streak ranks first in the NFL.

#### Longest current starting streak among active NFL safeties:

Pla	yer	Current Team	Active Consecutive Starting Streak
1.	Kevin Byard	Tennessee Titans	88
2.	Adrian Amos	Green Bay Packers	67
3.	Justin Simmons	Denver Broncos	65
4.	Duron Harmon	Atlanta Falcons	39
5.	Quandre Diggs	Seattle Seahawks	33

Byard not only has the longest starting streak among safeties, he now holds the longest starting streak among all NFL defensive players. Teammate **Harold Landry III** (52) ranks sixth.

The only offensive players in the NFL with a longer active starting streak at the conclusion of 2021 were offensive linemen **Jake Matthews** (127), **Charles Leno** (110), **Alejandro Villanueva** (107) and **Jason Kelce** (122) and quarterback **Tom Brady** (93).

#### Longest current starting streak among active NFL defensive players:

Play	er (Position)	Current Team	Active Consecutive Starting Streak
1.	Kevin Byard (S)	Tennessee Titans	88
2.	Adrian Amos (S)	Green Bay Packers	67
3.	Leonard Floyd (LB)	Los Angeles Rams	65
	Justin Simmons (S)	Denver Broncos	65
	DaQuan Jones (DT)	Carolina Panthers	65
6.	Harold Landry III (OLB)	Tennessee Titans	52

# FRANCHISE INTERCEPTION LEADERS

Titans safety **Kevin Byard** is tied with **Willie Alexander** and **Samari Rolle** for 11th place on the franchise's all-time interceptions list. He is in sixth place among all Titans/Oilers safeties.

#### Most career interceptions in franchise history:

Play	/er (Position)	Years	Int	Yds	Avg	Lg	TD
1.	Jim Norton (S)	1960-68	45	592	13.2	56	1
2.	Cris Dishman (CB)	1988-96	31	348	11.2	43	1
3.	Fred Glick (S)	1961-66	30	390	13.0	45	1
4.	Tony Banfield (CB)	1960-65	27	224	8.3	58	0
	W.K. Hicks (CB)	1964-69	27	457	16.9	62	0
	Darryll Lewis (CB)	1991-98	27	540	20.0	98t	5
7.	Mike Reinfeldt (S)	1976-83	26	375	14.4	39	0
8.	Michael Griffin (S)	2007-15	25	328	13.1	83t	1
	Ken Houston (S)	1967-72	25	650	26.0	78	9
10.	Zeke Moore (CB)	1967-77	24	444	18.5	74	2
11.	Kevin Byard (S)	2016-21	23	276	12.0	33	1
	Willie Alexander (CB)	1971-79	23	379	16.5	95t	1
	Samari Rolle (CB)	1998-04	23	349	15.2	81t	1
14.	Marcus Robertson (S)	1991-00	22	428	19.5	69	0
15.	Gregg Bingham (LB)	1973-84	21	279	13.3	54	0

# INTERCEPTIONS IN FIRST SIX SEASONS

Titans safety **Kevin Byard** totaled 23 interceptions from the time he entered the NFL in 2016 as a third-round draft pick through 2021. Since the 1970 NFL-AFL merger, his total tied for first among all franchise players in their first six seasons.

#### Most interceptions in a Titans/Oilers player's first six seasons, 1970– 2021:

		First Four	
Pla	ayer (Position)	Seasons	Interceptions
1.	Kevin Byard (S)	2016-2021	23
	Mike Reinfeldt (S)	1976-1981	23
	Cris Dishman (CB)	1988-1993	23
4.	Samari Rolle (CB)	1998-2003	22
5.	Michael Griffin (S)	2007-2012	21

Among all active NFL players in 2021, only four had more interceptions than Byard in their first six NFL seasons. No other safety had more than Byard's 23 interceptions in the first six seasons of his career.

# Active NFL players with the most interceptions their first six NFL seasons (through 2021):

		First Six		
Player (Position)		Seasons	Interceptions	
1.	Marcus Peters (CB)	2015-2020	31	
2.	Richard Sherman (CB)	2011–2016	30	
3.	Xavien Howard (CB)	2016-2021	27	
4.	J.C. Jackson (CB)	2018-2021	25	
5.	Kevin Byard (S)	2016-2021	23	

# **2019 NFL INTERCEPTION LEADERS**

Titans safety **Kevin Byard** tied for fourth place in the NFL with five interceptions in 2019.

#### Most interceptions in 2019:

Play	yer	Interceptions	
1.	Stephon Gilmore	6	
	Anthony Harris	6	
	Tre'Davious White	6	
4.	Kevin Byard	5	
	J.C. Jackson	5	
	Devin McCourty	5	
	Janoris Jenkins	5	
	Marcus Peters	5	
	Minkah Fitzpatrick	5	
	Darius Leonard	5	
	Kevin King	5	
	Joe Haden	5	

# SEASON INTERCEPTIONS, TEAM HISTORY

Kevin Byard recorded a team-high eight interceptions in 2017. His total tied for seventh in franchise history and was the highest by any franchise player since Oilers cornerback **Rishard Johnson** picked off eight passes in 1990.

#### Most interceptions in a season, franchise history:

Play	/er	Season	Position	Interceptions
1.	Mike Reinfeldt	1979	S	12
	Fred Glick	1963	S	12
3.	Miller Farr	1967	CB	10
4.	Ken Houston	1971	S	9
	W.K. Hicks	1965	CB	9
	Jim Norton	1961	S	9
7.	Kevin Byard	2017	S	8
	Richard Johnson	1990	CB	8
	Pete Jaquess	1964	CB	8
	Jim Norton	1962	S	8
	Tony Banfield	1961	CB	8

**STATISTICS** 

# 2017 NFL LEADERS

Titans safety **Kevin Byard** tied for the NFL lead with eight interceptions in 2017, his second NFL season. He shared the top of the leaderboard with Detroit Lions cornerback **Darius Slay**.

#### Most interceptions in 2017:

Player		Team	Position	Interceptions
1.	Kevin Byard	Tennessee	S	8
	Darius Slay	Detroit	CB	8
3.	Eric Weddle	Baltimore	S	6
	A.J. Bouye	Jacksonville	CB	6
5.	(five tied)			5

Additionally, Byard recorded two fumble recoveries on defense. His 10 total defensive takeaways were the most in the NFL.

Slay ranked second with nine takeaways, while Kansas City cornerback **Marcus Peters** tied Baltimore safety **Eric Weddle** for third place with seven takeaways.

#### Most total defensive takeaways in 2017:

				Def. Fumble	Total
Player		Team	Interceptions	Recoveries <sup>·</sup>	Takeaways
1.	Kevin Byard	Ten	8	2	10
2.	Darius Slay	Det	8	1	9
3.	Marcus Peters	KC	5	2	7
	Eric Weddle	Bal	6	1	7
5.	(four tied)				6

# **INTERCEPTIONS IN A GAME, TEAM HISTORY**

With three interceptions at Cleveland on Oct. 22, 2017, safety **Kevin Byard** tied a franchise record and became the ninth player in franchise history to record three interceptions in a regular season game.

Byard became the first NFL player in 2017 to record three interceptions in a game and the first NFL player to do so since Philadelphia Eagles safety **Kurt Coleman** at Washington on Oct. 16, 2011. He was the first Titans player to record three interceptions in a game since linebacker **Keith Bulluck** accomplished the feat at New Orleans on Monday night, Sept. 24, 2007.

#### Most interceptions in a game, franchise history:

Play	/er (Pos)	Date	Орр	Int	Yds	Avg	TD
1.	Kevin Byard (S)	10/22/17	Cle	3	60	20.0	0
	Keith Bulluck (LB)	9/24/07	NO	3	51	17.0	0
	Samari Rolle (CB)	12/26/99	Jac	3	66	22.0	0
	Marcus Robertson (S	) 11/21/93	Cle	3	69	23.0	0
	Willie Alexander (CB)	11/14/71	Oak	3	40	13.3	0
	Ken Houston (S)	10/24/71	Pit	3	28	9.3	0
	Miller Farr (CB)	10/15/67	NYJ	3	128	42.7	1
	W.K. Hicks (CB)	10/31/65	Buf	3	50	16.7	0
	Jim Norton (S)	12/2/62	Den	3	22	7.3	0

# **PLAYERS WITH INTERCEPTION & TD PASS**

In a victory over the Houston Texans on Sept. 16, 2018, **Kevin Byard** completed a 66-yard touchdown pass to defensive back **Dane Cruikshank**.

Byard became the first defensive player in franchise history to record a touchdown pass. Additionally, Byard's touchdown pass was the longest by a defensive player in the Super Bowl era. The previous long was held by Los Angeles Rams defensive back **Ed Meador**, who had an 18-yard touchdown pass at Atlanta on Nov. 19, 1967.

Byard, who tied for the NFL lead in 2017 with eight interceptions, also became only the fifth player in the Super Bowl era to throw at least one touchdown pass and record at least one career interception.

# NFL players in the Super Bowl era with at least one career interception and one career touchdown pass (1966 through 2018):

		Career	Career
<u>Player</u>	NFL Seasons	Pass TDs	Interceptions
Kevin Byard	2016–2018	1	12
Randy Moss	1998–2012	2	1
Tom Myers	1972–1981	1	36
Eddie Meador	1966*–1970	1	26
Paul Krause	1966*–1979	1	63

\* Meador played from 1959-1970; Krause played from 1964-1979

# **#37 • S AMANI HOOKER**

5-11, 210, 3rd Year, Iowa <u>Click for complete bio</u>

Safety **Amani Hooker** completed his third NFL season in 2021. He was selected by the Titans in the fourth round (116th overall) of the 2019 NFL Draft.



Page 95

Hooker appeared in 12 games in 2021 with a career-high 12 starts. He totaled a career-best 62 tackles, one tackle for loss, one interception, four passes defensed and one forced fumble. He added

seven tackles and an interception in the team's divisional playoff contest. In 2020, Hooker played 16 games with three starts. He tied **Malcolm Butler** for the team lead with four interceptions and ranked fourth on the team with seven special teams tackles. Additionally, he totaled one tackle for loss and eight passes defensed.

As a rookie in 2019, Hooker played as a reserve safety in all 16 games and collected 13 tackles while ranking third on the team with eight special teams tackles.

During a three-year career at lowa, Hooker played in 36 games with 19 starts and totaled 125 tackles, six interceptions, a sack, 3.5 tackles for loss and nine passes defensed. He declared for the NFL Draft following his junior campaign.

Hooker is a native of Minneapolis, Minn.

#### 2021 Game Notes:

> Against Arizona (9/12), caught a six-yard pass from Matthias Farley on a fake punt to convert a fourth-and-four in the first quarter. He also tied for second on the squad with six tackles before leaving the game late in the second quarter.

Placed on injured reserve on Sept. 15 and returned to the 53-man roster on Oct. 18.

> Against Buffalo (10/18), returned from injured reserve and started the game. He totaled a career-high nine tackles and a forced fumble.

Against Kansas City (10/24), he was inactive with a groin injury.

At Indianapolis (10/31), registered four tackles and one pass defensed.

> At Los Angeles Rams (11/7), led the team and set a new career high with 12 tackles.

Against New Orleans (11/14), totaled four tackles.

Against Houston (11/21), totaled four tackles.

At New England (11/28), registered five tackles.

> Against Jacksonville (12/12), finished with two tackles and one pass defensed.

> Against San Francisco (12/26), registered his first interception of the season and the fifth interception of his career, picking off a Jimmy Garoppolo pass in 49ers territory in the third quarter and returning the ball 21 yards. The takeaway led to a Titans touchdown four plays later. He added five tackles.

> Against Miami (1/2), tied for the team lead with six tackles and added a pass defensed.

> At Houston (1/9), posted two tackles, including a tackle for loss.

> Against Cincinnati (1/22), recorded his first career postseason start, totaling seven tackles, one interception and a team-high two passes defensed. He added a stop on special teams. In the third quarter, he registered his first career postseason interception, picking off Joe Burrow's pass. The takeaway led to a Titans touchdown two plays later.



#### Hooker's Career Regular Season Statistics:

Year	GP	GS	Tackle	Sack	QBP	TFL	Int	PD	FF	FR
2019	16	0	13	0.0	0	0	0	0	0	0
2020	16	3	44	0.0	0	1	4	8	0	0
2021	12	12	62	0.0	0	1	1	4	1	0
Totals	44	15	119	0.0	0	2	5	12	1	0

#### Hooker's Career Postseason Statistics:

Year	GP	GS	Tackle	Sack	QBP	TFL	Int	PD	FF	FR
2019	3	0	3	0.0	0	0	0	0	0	0
2020	1	0	0	0.0	0	0	0	0	0	0
2021	1	1	7	0.0	0	0	1	2	0	0
Totals	5	1	10	0.0	0	0	1	2	0	0

Hooker's Regular Season Single-Game Highs: Tackles - 12 at L.A. Rams (11/7/21) Interceptions - 1 (Five times, last vs. San Francisco, 12/23/21)

Passes Defensed - 2 (Twice, last at Baltimore, 11/22/20)

#### Hooker's Playoff Single-Game Highs:

Tackles - 7 vs. Cincinnati (1/22/22) Interceptions - 1 vs. Cincinnati (1/22/22) Passes Defensed - 2 vs. Cincinnati (1/22/22)

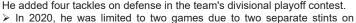
# **MORE TITANS SAFETIES**

#### 29 - DB DANE CRUIKSHANK

6-1, 209, 4th Year, Arizona

The Chino Hills, Calif., native was selected by the Titans in the fifth round (152nd overall) of the 2018 NFL Draft.

In 2021, he established his largest role in the defense to date, totaling four starts, 38 tackles, one quarterback pressure and one pass defensed in 14 games. He maintained his role as a special teams stalwart, posting five special teams tackles.



 In 2020, the was inflied to two games due to two separate stints on injured reserve. He totaled one interception and one special teams tackle.
 ➢ From 2018-19, Cruikshank tallied 18 special teams tackles, which ranked second on the squad.

In 2019, Cruikshank totaled a career-high 10 special teams tackles, which ranked second on the team, and blocked one extra point and one field goal. He saw action as a reserve in all 16 games and all three postseason contests. He tied for the team lead in special teams tackles four times in 2019.

➢ In 2018, he scored his first career touchdown with a 66-yard reception on a fake punt against Houston (9/16) and was named AFC Special Teams Player of the Week.

During a two-year career at Arizona (2016-2017), he started all 25 games at 'spur' safety and cornerback. Cruikshank recorded 135 tackles, 1.5 sacks, seven tackles for loss, 17 passes defensed, one forced fumble and intercepted five passes for 68 yards.

#### 2021 Game Notes:

Against Indianapolis (9/26), registered his first career start at safety and set a career high with six tackles.

> At New York Jets (10/3), tallied four tackles on defense and also forced a fumble on a Jets kickoff return (recovered by the Jets).

> At Jacksonville (10/10), set a career high with seven tackles.

> Against Kansas City (10/24), tied for the team lead and set a career high with eight tackles after starting the game.

Placed on injured reserve on Nov. 13 and activated on Dec. 11.

Against San Francisco (12/23), registered four tackles and helped limit George Kittle to 21 yards on two receptions.

Against Cincinnati (1/22), posted four tackles.



#### 21 - S MATTHIAS FARLEY 5-11, 209, 6th Year, Notre Dame

The Titans signed Matthias Farley as an unrestricted free agent during the 2021 offseason.
 In 2021, he appeared in all 17 games and tied for the team lead with 11 special teams tackles. On defense, he added five tackles, one forced fumble

and one fumble recovery. In the divisional playoff

contest, he contributed one special teams stop. > In his first five NFL seasons (2016-20) with



the Indianapolis Colts and N.Y. Jets, Farley amassed 132 tackles, three interceptions, 14 passes defensed, two forced fumbles and a fumble recovery, while adding 27 tackles on special teams.

In 2020, Farley was named a team captain for the Jets and led the team with seven special teams tackles.

> In 2017, Farley started 15 games at safety for the Colts and posted a career-high 95 tackles to go along with two interceptions, seven passes defensed, a forced fumble and a fumble recovery.

The Charlotte N.C., native played in 52 games with 26 starts in four seasons at Notre Dame and recorded 192 tackles, 9.5 tackles for loss, 3.5 sacks, eight interceptions, 13 passes defensed and a forced fumble. Collected 40 or more tackles in all four years with the Fighting Irish.

#### 2021 Game Notes:

> Against Arizona (9/12), made his Titans debut and completed a sixyard pass to Amani Hooker on a fake punt to convert a fourth-and-four in the first quarter.

> Against Kansas City (10/24), credited with three tackles, one forced fumble and one fumble recovery. In the second quarter, he recorded his first fumble recovery in a Titans uniform and his second career fumble recovery, scooping up the ball after it was lost by Patrick Mahomes. In the fourth quarter, he posted his first forced fumble in a Titans uniform and his third career forced fumble, knocking the ball from the hands of Mecole Hardman. The ball was recovered by Titans linebacker Rashaan Evans.

> Against New Orleans (11/14), led the team with four special teams tackles.

> At Houston (1/9), led the team with two special teams tackles.

DRAF

**TEAM NOTES** 

Ϋ́Ε

	TITANS SPECIALISTS							
PUNTERS								
No. Name	Ht	Wt	Exp	College				
6 Kern, Brett	6-2	214	14	Toledo				
KICKERS								
No. Name	Ht	Wt	Exp	College				
14 Bullock, Randy	5-9	210	10	Texas A&M				
4 Ficken, Sam*	6-1	192	3	Penn State				
LONG SNAPPERS								
No. Name	Ht	Wt	Exp	College				

No. NameHtWtExpCollege46Cox, Morgan6-423312Tennessee

\* Spent the entire 2021 season on injured reserve

# #46 • LS MORGAN COX

#### 6-4, 233, 12th Year, Tennessee <u>Click for complete bio</u>

Long snapper **Morgan Cox** completed his 12th NFL season and his first campaign with the Titans in 2021. He was signed by the Titans as an unrestricted free agent on March 19, 2021.



In 2021, Cox handled all of the team's long snapping duties in all 17 regular season games and one postseason game. He helped kicker **Randy** 

**Bullock** finish ninth in franchise history with 120 points in a single season, including three game-winning field goals (Sept. 19 at Seattle, Oct. 31 at Indianapolis and Dec. 23 against San Francisco). He also snapped for punter **Brett Kern**, who had the league's third-best ratio of punts inside the 20 to touchbacks (18:1).

In his first 11 seasons, Cox appeared in 165 regular season games for the Baltimore Ravens, serving as the team's primary long snapper after entering the NFL as an undrafted free agent in 2010. He was selected to four Pro Bowls and was a part of five playoff teams in Baltimore, totaling 10 postseason games played.

In 2020, he earned his fourth career Pro Bowl selection. He helped kicker Justin Tucker record his fifth consecutive season with at least 130 points, tying the NFL record of consecutive seasons with 130-plus points. Tucker connected on 26 of 29 field goals (89.7 percent) and was 52 of 53 on extra points (98.1 percent). Cox also snapped on all 51 of Sam Koch's 51 punts, as Koch was the NFL's only punter to place at least 20 punts (22) inside in the 20-yard line and have no more than one touchback.



A native of Collierville, Tenn., Cox played 38 games in three seasons (2007-09) as the primary long snapper at the University of Tennessee.

Cox's Career Regular Season Statistics:

Year	Team	GP	GS	SpT Tackles
2010	Bal	15	0	1
2011	Bal	16	0	0
2012	Bal	16	0	2
2013	Bal	16	0	2
2014	Bal	7	0	0
2015	Bal	16	0	0
2016	Bal	16	0	2
2017	Bal	16	0	1
2018	Bal	16	0	1
2019	Bal	16	0	0
2020	Bal	15	0	2
2021	Ten	17	0	1
NFL Totals		182	0	12

#### Cox's Career Postseason Statistics:

Year Team		GP	GS	SpT Tackles
2011	Bal	2	0	0
2012	Bal	4	0	0
2018	Bal	1	0	0
2019	Bal	1	0	0
2020	Bal	2	0	0
2021	Ten	1	0	0
Playof	f Totals	11	0	0

# **#14 • K RANDY BULLOCK**

#### 5-9, 210, 10th Year, Texas A&M Click for complete bio

Kicker **Randy Bullock** completed his 10th NFL season and his first campaign with the Titans in 2021. He was added to the practice squad on Sept. 11, 2021 and promoted to the 53-man roster four days later.

Bullock appeared in 16 games during the 2021 regular season. He made 26 field goals on 31

attempts (83.9 percent) and added 42 extra points on 45 attempts (93.3 percent). His 120 points ranked ninth in franchise history and were the most by a Titans player since **Ryan Succop** scored 136 points in 2017. He totaled a career-high three game-winning field goals: Sept. 19 at Seattle, Oct. 31 at Indianapolis and Dec. 23 against San Francisco. Bullock's 42 extra points tied for seventh in franchise annals. Additionally, he made one field goal and one extra point in the team's divisional playoff contest.

Prior to joining the Titans, Bullock appeared in 107 games over nine seasons with the Houston Texans (2012-15), New York Jets (2015), New York Giants (2016), Pittsburgh Steelers (2016 and Cincinnati Bengals (2016-20). He also had a stint with the Detroit Lions during the 2021 offseason.

Through his first nine seasons, he connected on 168 of 202 field goal attempts (83.2 percent) and 215 of 225 extra points (95.6 percent).

In 2020, he played in 12 games for the Bengals and made 21 of 26 field goal attempts and 24 of 25 extra point attempts.

In 2017, he registered a career-best rate of 90 percent on field goals (18 of 20) and also was 31 of 33 on extra point chances.

In four seasons at Texas A&M (2008-11), he set school records for total points (365), field goals (63) and extra points (176). As a senior in 2011, he was named first-team All-American and won the Lou Groza Award for college football's best placekicker.

### 2021 Game Notes:

> At Seattle (9/19), in his Titans debut, made four of his five field goal attempts, including the game-winning field goal in overtime. He was good from 33, 30, 24 and 36 yards, the latter of which gave the Titans a 33-30 win. It was his fifth career game-winning field goal. He notched his fifth career game with at least four field goals.

> Against Indianapolis (9/26), booted a 32-yard field goal in the fourth quarter and made both extra points during the game.

> At New York Jets (10/3), made three of his four field goal attempts and his only extra point attempt, logging his 24th career game with at least three field goals. He made a 44-yard field goal in the first quarter and added 46-and 36-yarders in the second quarter. It was his second game of 2021 with

ROSTERS

**2021 RECAP** 

DRAFI

TennesseeTitans.com/Media



three field goals in the first half (Sept. 19 at Seattle).

> At Jacksonville (10/10), made his only field goal attempt (34 yards in the second quarter) and made four of his five PAT attempts.

> Against Buffalo (10/18), made both field goals (43 yards in the second quarter and 38 yards in the fourth quarter) and made all four PATs.

> Against Kansas City (10/24), made both of his field goal attempts and all three of his extra point attempts. He hit both field goals in the second quarter from 34 yards and 51 yards. He booted all six of his kickoffs into the end zone for touchbacks, marking the third time in his career he had six or more kickoffs and had touchbacks on 100 percent of them.

> At Indianapolis (10/31), made a 46-yard field goal in the fourth quarter and delivered the game-winning score with a 44-yard field goal in overtime. It was his sixth career game-winning field goal and his second game-winner in 2021. He also made all four extra point attempts and put all seven of his kickoffs in the end zone (four touchbacks). His heroics earned him his second career AFC Special Teams Player of the Week Award.

At Los Angeles Rams (11/7), made all four extra point attempts.

➤ Against New Orleans (11/14), made all three field goals and both extra point attempts. He made a 28-yard field goal in the first quarter, a 36-yard field goal in the second quarter and another 36-yarder in the fourth quarter. It was the 25th game of his career with at least three field goals.

Against Houston (11/21), made one of his two extra point attempts.
 At New England (11/28), made one of his two extra point attempts and missed his only field goal attempt.

> Against Jacksonville (12/12), made two of his three field goal attempts, connecting on a 44-yard field goal in the second quarter and a 29-yarder in the fourth quarter. He also made both extra point attempts.

> At Pittsburgh (12/19), made both of his field goal attempts, hitting from 26 yards in the first quarter and from 32 yards in the second quarter. He also made his only extra point attempt.

> Against San Francisco (12/23), connected on the game-winning, 44yard field goal with four seconds remaining in the fourth quarter, breaking a 17-17 tie. It was his seventh career game-winning field goal and his third in his first season with the Titans (Sept. 19 at Seattle and Oct. 31 at Indianapolis). On a 38-yard field goal in the third quarter, he reached the 100-point mark on the season for the fourth time in his career.

> Against Miami (1/2), made both of his field goal attempts (23 and 44 yards) and all four of his extra point attempts despite cold, rainy conditions. He also booted five of his seven kickoffs into the end zone for touchbacks.

> At Houston (1/9), made all four extra points and missed his only field goal attempt. He finished the season with 120 points, which ranked ninth in franchise history and was the second-highest total of his career (130 in 2014 with the Texans).

> Against Cincinnati (1/22), made a 34-yard field goal in the third quarter and connected on his only extra point attempt in his first career postseason game.

Bullo	Bullock's Career Regular Season Statistics:								
Year	Team	GP	FGM	FGA	Pct	Lg	XPM	XPA	Pts
2013	Hou	16	26	35	74.3	51	26	26	104
2014	Hou	16	30	35	85.7	55	40	40	130
2015	Hou/NYJ	11	19	23	82.6	49	22	25	79
2016	NYG/Pit/C	in 5	8	9	88.9	44	9	10	33
2017	Cin	15	18	20	90.0	51	31	33	85
2018	Cin	16	19	23	82.6	51	39	41	96
2019	Cin	16	27	31	87.1	57	24	25	105
2020	Cin	12	21	26	80.8	55	24	25	87
<u>2021</u>	Ten	16	26	31	83.9	51	42	45	120
NFL 1	<b>fotals</b>	123	194	233	83.3	57	257	270	839

#### Bullock's Career Postseason Statistics:

Year	Team	GP	FGM	FGA	Pct	Lg	XPM	XPA	Pts
2021	Ten	1	1	1	100.0	34	1	1	4

#### Bullock's Regular Season Single-Game Highs:

Field Goals Made - 6 vs. Baltimore (12/21/14) Field Goal Attempts - 6 vs. Baltimore (12/21/14) Longest Field Goal - 57 at Miami (12/22/19) PATs Made - 6 vs. Tennessee (11/30/14) PATs Attempted - 6 vs. Tennessee (11/30/14) Points - 19 vs. Baltimore (12/21/14)

#### Bullock's Playoff Single-Game Highs:

Field Goals Made - 1 vs. Cincinnati (1/22/22) Field Goal Attempts - 1 vs. Cincinnati (1/22/22) Longest Field Goal - 34 vs. Cincinnati (1/22/22) PATs Made - 1 vs. Cincinnati (1/22/22) PATs Attempted - 1 vs. Cincinnati (1/22/22) Points - 4 vs. Cincinnati (1/22/22)

# FRANCHISE SINGLE-SEASON SCORING

During his first season with the Titans, kicker **Randy Bullock** made 26 field goals on 31 attempts and added 42 extra points on 45 attempts. Bullock's total of 120 points ranked ninth in franchise history and was the highest number by a Titans player since **Ryan Succop's** franchise-record-tying 136 points in 2017.

#### Most points in a season, franchise history:

Play	yer	Season	TD	XPM	FGM	2PT	Points
1.	Ryan Succop	2017	0	31	35	0	136
	Al Del Greco	1998	0	28	36	0	136
3.	Rob Bironas	2007	0	28	35	0	133
4.	Al Del Greco	1996	0	35	32	0	131
5.	Rob Bironas	2008	0	40	29	0	127
6.	Al Del Greco	1993	0	39	29	0	126
7.	Gary Anderson	2003	0	42	27	0	123
8.	Rob Bironas	2011	0	34	29	0	121
9.	Randy Bullock	2021	0	42	26	0	120
10.	Rob Bironas	2009	0	37	27	0	118
	Al Del Greco	2000	0	37	27	0	118

# #6 • P BRETT KERN

6-2, 214, 14th Year, Toledo Click for complete bio

Punter **Brett Kern** completed his 14th NFL season and his 12th full campaign with the Titans in 2021. The three-time Pro Bowl selection was claimed off waivers by the Titans during the 2009 season.

During his time in Tennessee, Kern has placed his name at the top of virtually every career record

list for his position. At the end of the 2021 campaign, he held franchise career benchmarks for punts (923), average (45.9), net average (40.8) and punts inside the 20 (373). He also established franchise records for single-season punting average (49.7 in 2017) and single-season net average (44.6 in 2017). Kern owns the top nine net punting seasons in franchise history and six of the team's top eight gross punting seasons.

With 197 career games with the Titans through 2021, Kern ranked third in franchise history behind **Bruce Matthews** (296) and **Elvin Bethea** (210). Kern's total was the most for any player during the franchise's "Titans era" (since 1999).

Kern's 2021 statistics in 14 games included 47 total punts for a 44.8yard gross average and a 40.4-yard net average with 18 punts placed inside the 20. He had the league's third-best ratio of punts inside the 20 to touchbacks (18:1). Additionally, his four punts placed inside the five-yard line gave him a rate of 8.5 percent, which ranked third in the NFL and set a career high.

In 2020, Kern appeared in 13 games, missing three contests on injured reserve. He punted 37 times for a 45.8 gross average and a 41.5-yard net average with 22 punts placed inside the 20. Since the 1991 season, Kern's 59.5 percent of punts placed inside the 20 in 2020 was the best of any player with at least 30 punts in a season. During the campaign he passed **Craig Hentrich** (861 punts) as the organization's all-time leading punter

When Kern was placed on injured reserve during the 2020 season, it ended his consecutive games played streak ended at 199 games, including his career with the Titans and Denver Broncos. At the time, he owned the fourth-longest active consecutive games played streak in the NFL. His streak with the Titans ended at 177 consecutive games played, finishing as the second-longest streak in franchise history behind **Bruce Matthews'** 232 consecutive games from 1987 to 2001.

In 2019, Kern was named to the Pro Bowl for the third consecutive season, and he earned first-team Associated Press All-Pro honors for the first time in his career. His 37 punts inside the 20 led the NFL, and his 43.1-yard net average ranked second in team history.

In 2018, his 47.1-yard gross average ranked fifth in team history, and his 41.7-yard net average ranked second in team annals. He set a franchise record and recorded a career high with 39 of his 74 punts inside the 20-yard line. He finished the season with a career-long streak of 16 consecutive punts placed inside the 20, including every punt in the final three games of the season.

In 2017, Kern had arguably one of the best seasons by a punter in NFL history and was named to his first career Pro Bowl in addition to earning second-team Associated Press All-Pro honors. He punted 75 times for 3,728 yards with 28 punts placed inside the 20-yard line. His 44.6-yard net average broke his own team record and finished second in NFL history behind only **Johnny Hekker's** 46.0-yard net average in 2016. Kern's 49.7-yard gross average also broke his team mark and finished eighth in NFL history.

In 2015, Kern continued his annual assault on the team's all-time punting records and accomplished a first-of-its-kind NFL feat, becoming the first punter in league history to record 80 or more punts, a net average of 40 yards, and one or zero touchbacks in a single season. His season totals included 88 punts (tied for fifth place in franchise history), a 47.4-yard gross average (second in franchise history), a 40.3 net average (third in franchise history) and only one touchback (career low).

In 2014, Kern launched a career-high 88 total punts for a gross average of 46.8 yards and a net average of 40.8 yards, which broke his own single-season team record (40.4-yard net average in 2012).

Kern produced one of the best punting seasons in team history in 2012. He set then-franchise records with a gross punting average of 47.6 yards and a net punting average of 40.4 yards (later broke both marks).

Kern was claimed by the Titans off waivers from the Denver Broncos on Oct. 27, 2009. He spent the entire 2008 season and the first six games of 2009 campaign in Denver, totaling 73 punts and a 46.5-yard average in 22 games with the Broncos.



In 2008, Kern ranked fifth in the league with a 46.7-yard punting average that marked the third-best season total by a Bronco in club history. At the time, his punting average was the best in NFL history by a rookie. He was named to the All-Rookie team by Pro Football Weekly/PFWA and The *Sporting News*.

The Grand Island, N.Y., native was originally signed by the Broncos as a rookie free agent on April 28, 2008, following four seasons at the University of Toledo.

#### 2021 Game Notes:

> Against Arizona (9/12), punted three times for a 50.3-yard gross average and a 42.3-yard net average. His first game of 2021 marked the beginning of his 13th season with the Titans. It put him in a tie with Brad Hopkins (13) for third place in franchise history for most seasons played behind only Bruce Matthews (19) and Elvin Bethea (16).

> At Seattle (9/19), averaged 47.0 gross yards (47.0 net) on two punts with one punt placed inside the 20.

> Against Indianapolis (9/26), recorded one punt for 42 yards.

> At New York Jets (10/3) and at Jacksonville (10/10), he was inactive with a groin injury.

Placed on the reserve/COVID-19 list on Oct. 12.

> Against Kansas City (10/24), averaged 47.0 gross yards (47.0 net) on two punts with both punts placed inside the five-yard line during the fourth quarter. On his first punt, he pinned the Chiefs on their three-yard line with a 45-yard punt out of bounds. On his second punt of the game, he pinned the Chiefs with a 49-yard punt that was downed by the Titans on the three-yard line.

> At Indianapolis (10/31), averaged 47.0 yards (40.3 net) on four punts with two punts placed inside the 20. Late in the fourth quarter, his 37-yard punt to the Indianapolis eight-yard line led to a Titans interception return for a touchdown on the next play. In overtime, his 49-yarder to the Indianapolis 15-yard line preceded an interception to set up the game-winning field goal.

> At Los Angeles Rams (11/7), averaged 43.4 yards (42.0 net) on five punts with three punts placed inside the 20. In the second quarter, he pinned the Rams on their four-yard line with a 57-yard punt in the second quarter.

> Against New Orleans (11/14), averaged 41.0 yards (40.2 net) on five punts with one punt placed inside the 20.

> Against Houston (11/21), averaged 40.0 yards (35.0 net) on two punts with one punt placed inside the 20. He became the first player in franchise history to reach 900 career punts with the team.

At New England (11/28), averaged 47.5 yards (36.0 net) on two punts.
 Against Jacksonville (12/12), averaged 38.4 yards (38.4 net) on five punts with two punts placed inside the 20.

> At Pittsburgh (12/19), averaged 47.7 yards (34.7 net) on three punts with a long punt of 54 yards.

➤ Against San Francisco (12/23), appeared in his 195th career game with the Titans, which put him ahead of Brad Hopkins (194 games from 1993 to 2005) for third on the franchise's all-time games played list. Only Bruce Matthews (296) and Elvin Bethea (210) have more career games with the Titans/Oilers. He averaged 46.0 yards (39.6 net) on five punts with two punts placed inside the 20, including a 59-yard punt to pin the 49ers on their own five-yard line in the fourth quarter.

🕡 TennesseeTitans.com/Media

➤ Against Miami (1/2), averaged 44.3 yards (40.5 net) on four punts with three punts placed inside the 20. In the third quarter, he pinned the Dolphins on their own two-yard line with a 46-yard punt, and in the fourth quarter, he placed a 37-yard punt on Miami's seven-yard line.

> At Houston (1/9), averaged 49.3 yards (43.3 net) on four punts with one punt inside the 20.

> Against Cincinnati (1/22), averaged 41.5 yards (41.5 net) on four punts with three punts placed inside the 20.

#### Kern's Career Regular Season Statistics:

Year	Team	GP	No	Blk	Yds	Avg	Lg	тв	In20	Net
2008	Den	16	46	0	2,150	46.7	64	4	13	37.8
2009	Den/Ten	16	64	0	2,910	45.5	67	10	27	38.5
2010	Ten	16	77	0	3,302	42.9	68	4	24	39.1
2011	Ten	16	86	0	3,747	43.6	64	7	31	39.4
2012	Ten	16	81	2	3,855	47.6	71	5	30	40.4
2013	Ten	16	78	1	3,386	43.4	63	2	32	39.7
2014	Ten	16	88	1	4,118	46.8	79	7	28	40.8
2015	Ten	16	88	0	4,175	47.4	61	1	34	40.3
2016	Ten	16	77	0	3,402	44.2	71	4	32	38.6
2017	Ten	16	75	0	3,728	49.7	74	5	28	44.6
2018	Ten	16	74	1	3,483	47.1	62	3	39	41.7
2019	Ten	16	78	0	3,672	47.1	70	2	37	43.1
2020	Ten	13	37	0	1,695	45.8	66	3	22	41.5
2021	Ten	14	47	0	2,105	44.8	59	1	18	40.4
Totals		219	996	5	45,728	45.9	79	58	395	40.5

#### Kern's Career Postseason Statistics:

Year	Team	GP	No	Blk	Yds	Avg	Lg	ΤВ	In20	Net
2017	Ten	2	10	0	447	44.7	62	0	4	41.2
2019	Ten	3	15	0	729	48.6	63	4	6	41.3
2020	Ten	1	5	0	228	45.6	53	0	4	45.6
2021	Ten	1	4	0	166	41.5	50	0	3	41.5
Totals		7	34	0	1,570	46.2	63	4	17	41.9

Kern's Regular Season Single-Game Highs: Punts - 10 (Twice, last at Miami, 10/8/17) Gross Avg. - 60.5 vs. Pittsburgh (10/25/20) Net Avg. - 50.2 at Miami (10/8/17) Long Punt - 79 vs. Indianapolis (12/28/14) In20 - 8 at Denver (10/14/19)

Kern's Playoff Single-Game Highs: Punts - 6 (Twice, last at Baltimore, 1/11/20) Gross Avg. - 52.5 at Baltimore (1/11/20) Net Avg. - 45.6 (five punts) vs. Baltimore (1/10/21) Long Punt - 63 at Baltimore (1/11/20) In20 - 4 (Twice, last vs. Baltimore, 1/10/21)

# **MOST GAMES PLAYED, TEAM HISTORY**

On Dec. 23, 2021, Titans punter **Brett Kern** passed **Brad Hopkins** (194) for third place in franchise history in career games. He now trails only **Bruce Matthews** (296) and **Elvin Bethea** (210). Kern was acquired by the Titans off waivers from Denver during the 2009 season.

#### Most games played, franchise history (regular season):

Play	/er	Position	Years	Games
1.	Bruce Matthews	OL	1983–2001	296
2.	Elvin Bethea	DE	1968–1983	210
3.	Brett Kern	Р	2009-2021	197
4.	Brad Hopkins	Т	1993–2005	194
5.	Craig Hentrich	Р	1998–2009	177
6.	Gregg Bingham	LB	1973–1984	173
7.	Ray Childress	DL	1985–1995	160
8.	Mike Munchak	G	1982–1993	159
9.	Keith Bulluck	LB	2000–2009	157
10.	Benji Olson	G	1998–2007	152

# FRANCHISE CAREER PUNTING LEADERS

On Nov. 30, 2020, **Brett Kern** passed **Craig Hentrich** (861 punts with the Titans) for first place on the franchise's all-time punting list. Kern also is the all-time career leader in Titans/Oilers history in both gross punting average and net punting average.

#### Most career punts, franchise history:

Play	yer	Years	Punts
1.	Brett Kern	2009-2021	923
2.	Craig Hentrich	1998-2009	861
3.	Jim Norton	1960-1968	522

Highest career <u>gross</u> punting average, franchise history (minimum 250 punts):

ver	Years	Gross Avg
Brett Kern	2009-2021	45.9
Greg Montgomery	1988-1993	43.6
Craig Hentrich	1998-2009	42.9
Jim Norton	1960-1968	42.1
Cliff Parsley	1977-1982	39.8
Dan Pastorini	1971-1979	39.7
	Brett Kern Greg Montgomery Craig Hentrich Jim Norton Cliff Parsley	Brett Kern         2009-2021           Greg Montgomery         1988-1993           Craig Hentrich         1998-2009           Jim Norton         1960-1968           Cliff Parsley         1977-1982

Highest career <u>net</u> punting average, franchise history (since 1976, minimum 250 punts):

Play	ver	Years	Net Avg.
1.	Brett Kern	2009-2021	40.8
2.	Craig Hentrich	1998-2009	37.2
3.	Greg Montgomery	1988-1993	36.6
4.	Cliff Parsley	1977-1982	32.3

# PCT. INSIDE THE 20 IN A SEASON SINCE 1991

Over a 30-season span from 1991 through 2020, no player with at least 30 punts in a season put a higher percentage of their punts inside the 20 than Titans punter **Brett Kern** in 2020. Twenty-two of Kern's 37 punts were placed inside the 20 for a rate of 59.5 percent.

# Highest percentage of punts in a season placed inside the 20 from 1991 to 2021 (minimum 30 punts):

				Total	Inside	Pct. Inside
Play	/er	Team	Season	Punts	the 20	the 20
1.	Brett Kern	Tennessee	2020	37	22	59.5
2.	Jake Bailey	New England	2020	55	31	56.4
3.	Dustin Colquitt	Kansas City	2012	83	45	54.2
4.	Andy Lee	San Francisco	2012	67	36	53.7
5.	Mike Scifres	San Diego	2013	56	30	53.6
6.	Bryan Anger	Houston	2019	45	24	53.3
7.	Bryan Anger	Tampa Bay	2016	70	37	52.9
8.	Mat McBriar	Dallas	2009	72	38	52.8
9.	Brett Kern	Tennessee	2018	74	39	52.7
10.	Sam Koch	Baltimore	2019	40	21	52.5



# **2019 NFL PUNTING LEADERS**

Titans punter **Brett Kern** ranks near the top of the NFL in gross punting average and net punting average in 2019.

He also is at the top of the NFL in total punts placed inside the 20.

#### Highest gross punting average in 2019:

Pla	yer	Team	Gross Average
1.	Tress Way	Washington Redskins	49.6
2.	Andy Lee	Arizona Cardinals	47.8
3.	Johnny Hekker	Los Angeles Rams	47.4
4.	Brett Kern	Tennessee Titans	47.1
5.	Ty Long	Los Angeles Chargers	47.0
6.	Logan Cooke	Jacksonville Jaguars	46.8
7.	Bryan Anger	Houston Texans	46.5
8.	Cameron Johnston	Philadelphia Eagles	46.4
9.	Jamie Gillan	Cleveland Browns	46.2
	Thomas Morstead	New Orleans Saints	46.2

#### Highest net punting average in 2019:

Play	<i>y</i> er	Team	Net Average
1.	Logan Cooke	Jacksonville Jaguars	44.5
	Bryan Anger	Houston Texans	44.5
3.	Tress Way	Washington Redskins	44.1
4.	Brett Kern	Tennessee Titans	43.1
	Thomas Morstead	New Orleans Saints	43.1
6.	Britton Colquitt	Minnesota Vikings	42.6
7.	Johnny Hekker	Los Angeles Rams	42.4
8.	Cameron Johnston	Philadelphia Eagles	42.3
	Riley Dixon	New York Giants	42.3
10.	Kevin Huber	Cincinnati Bengals	42.1

#### Most punts placed inside the 20 in 2019:

Pla	yer	Team	Inside the 20
1.	Brett Kern	Tennessee Titans	37
2.	Jake Bailey	New England Patriots	36
3.	Michael Dickson	Seattle Seahawks	34
	Corey Bojorquez	Buffalo Bills	34
5.	A.J. Cole	Oakland Raiders	33
6.	Sam Martin	Detroit Lions	31
7.	Kevin Huber	Cincinnati Bengals	30
	Tress Way	Washington Redskins	30
9.	Colby Wadman	Denver Broncos	29
	Thomas Morstead	New Orleans Saints	29
	J.K. Scott	Green Bay Packers	29
	Riley Dixon	New York Giants	29

# **PERCENT INSIDE THE 20 IN 2018**

Titans punter **Brett Kern** set a franchise record with 39 punts placed inside the opponent's 20-yard line in 2018. He ranked second in the NFL in the category, but he led the NFL for the highest percentage of his punts placed inside the 20 at 52.7 percent (39 of 74).

Kern finished the season with a career-long streak of 16 consecutive punts placed inside the 20, including every punt in the final three games of the season.

His 52.7 percent of punts placed inside the 20 was the highest percentage for the franchise from 1991–2018.

#### Highest percentage of punts placed inside the 20 in 2018:

Play	yer	Team	Punt	In20	Pct In20
1.	Brett Kern	Tennessee	74	39	52.7
2.	Tress Way	Washington	79	41	51.9
3.	Corey Bojorquez	Buffalo	45	22	48.9
4.	Johnny Hekker	L.A. Rams	43	21	48.8
5.	Trevor Daniel	Houston	74	36	48.6
6.	Dustin Colquitt	Kansas City	45	21	46.7
7.	Pat O'Donnell	Chicago	62	28	45.2
8.	Sam Koch	Baltimore	60	27	45.0
9.	Jordan Berry	Pittsburgh	63	28	44.4
10.	Sam Martin	Detroit	74	32	43.2

# NET AVERAGE IN A SEASON, TEAM HISTORY

Titans punter **Brett Kern** owns the top nine net punting seasons in franchise history and 10 of the team's top 12 net punting seasons.

In 2017, he shattered his own franchise record (40.76 net average in 2014) by averaging 44.56 net yards on 75 punts.

He initially set the club mark for the first time in 2011 with a 39.37-yard net average, eclipsing **Craig Hentrich's** 1998 net average of 39.22 yards.

#### Highest single-season net punting average, franchise history:

Play	/er	Year	Net Average
1.	Brett Kern	2017	44.56
2.	Brett Kern	2019	43.12
3.	Brett Kern	2018	41.69
4.	Brett Kern	2014	40.76
5.	Brett Kern	2021	40.43
6.	Brett Kern	2012	40.36
7.	Brett Kern	2015	40.34
8.	Brett Kern	2013	39.70
9.	Brett Kern	2011	39.37
10.	Craig Hentrich	1998	39.22
11.	Greg Montgomery	1993	39.13
12.	Brett Kern	2010	39.06

# SINGLE-SEASON NET AVG, NFL HISTORY

**Brett Kern** led the NFL with a 44.6-yard net punting average in 2017. His average ranked second in NFL history. The only better single-season net punting average in NFL history was Rams punter **Johnny Hekker's** 46.0-yard net average in 2016.

# Highest single-season net punting average, NFL history (through 2018):

Play	/er	Year	Team	Net Average
1.	Johnny Hekker	2016	LAR	46.0
2.	Brett Kern	2017	Ten	44.6
3.	Johnny Hekker	2017	LAR	44.3
4.	Johnny Hekker	2013	StL	44.2
	Sam Martin	2016	Det	44.2
6.	Andy Lee	2011	SF	44.0
7.	Shane Lechler	2009	Oak	43.9
8.	Johnny Hekker	2015	StL	43.7
9.	Sam Koch	2014	Bal	43.3
10.	(two tied)			43.2

# SINGLE-SEASON GROSS AVG, TEAM HISTORY

**Brett Kern's** 2017 gross punting average (49.71) broke his own franchise record. He initially set the franchise mark in 2012 by surpassing **Craig Hentrich's** 47.22-yard gross average from 1998.

#### Highest single-season gross punting average, franchise history:

Play	Player		Gross Average
1.	Brett Kern	2017	49.71
2.	Brett Kern	2012	47.59
3.	Brett Kern	2015	47.44
4.	Craig Hentrich	1998	47.22
5.	Brett Kern	2019	47.08
6.	Brett Kern	2018	47.07
7.	Greg Montgomery	1992	46.92
8.	Brett Kern	2014	46.80
9.	Greg Montgomery	1993	45.59
10.	Brett Kern	2021	44.79

2021 RECAP

# SINGLE-SEASON GROSS AVG, NFL HISTORY

Titans punter **Brett Kern** led the NFL with a 49.7-yard gross punting average in 2017. His average ranked eighth in NFL history and was the highest of any player since 2012.

# Highest single-season gross punting average, NFL history (through 2018):

Play	<i>y</i> er	Year	Team	Gross Average
1.	Sammy Baugh	1940	Was	51.4
2.	Shane Lechler	2009	Oak	51.1
3.	Andy Lee	2011	SF	50.9
4.	Shane Lechler	2011	Oak	50.8
5.	Brandon Fields	2012	Mia	50.2
6.	Thomas Morstead	2012	NO	50.1
7.	Donnie Jones	2008	StL	50.0
8.	Brett Kern	2017	Ten	49.7
9.	Pat McAfee	2016	Ind	49.3
10.	Shane Lechler	2007	Oak	49.1

### SINGLE-GAME GROSS AVERAGE, TEAM HISTORY

On Oct. 25, 2020 against Pittsburgh, **Brett Kern** set a new franchise record and a career high with a gross punting average of 60.5 yards (minimum requirement of four punts).

Kern has recorded seven of the franchise's top 11 single-game gross punting averages (minimum four punts).

Highest single-game gross punting average, since 1976 (min. 4 punts):

Play	/er	Date	Орр	Punts	Gross Avg
1.	Brett Kern	10/25/20	Pittsburgh	4	60.5
2.	Greg Montgomery	12/27/92	Buffalo	5	59.2
3.	Greg Montgomery	09/19/93	San Diego	5	57.6
4.	Craig Hentrich	11/04/01	Jacksonville	4	57.5
5.	Brett Kern	09/24/17	Seattle	6	56.8
6.	Brett Kern	11/12/17	Cincinnati	6	56.5
7.	Craig Hentrich	11/15/98	Pittsburgh	4	55.3
8.	Brett Kern	10/08/17	Miami	10	54.9
9.	Brett Kern	12/28/14	Indianapolis	7	54.7
10.	Brett Kern	12/20/15	New England	5	54.4
11.	Brett Kern	01/03/10	Seattle	4	53.5

#### SINGLE-GAME NET AVERAGE, TEAM HISTORY

On Oct. 8, 2017 at Miami, **Brett Kern** punted 10 times for 549 yards with no blocks and no touchbacks, averaging 54.9 yards per attempt. The Dolphins returned seven of the punts for 47 total yards. Kern's net punting average of 50.2 set a career high and set the franchise's single-game record, topping **Greg Montgomery's** previous mark of a 49.8-yard net average against the San Diego Chargers on Sept. 19, 1993 (statistic tracked since 1976).

In doing so, Kern became the first NFL player to punt at least 10 times and finish a game with a net punting average of at least 50 yards.

Kern has recorded nine of the franchise's top 12 net punting performances.

Highest single-game net punting average, since 1976 (min. 4 punts):

					-			•• •	
					Gross			Net	
Play	/er	Date	Орр	Punt	Avg	TB	In20	Avg	
1.	Brett Kern	10/8/17	Mia	10	54.9	0	4	50.2	
2.	Brett Kern	11/10/19	KC	4	51.0	0	2	49.8	
3.	Greg Montgomery	9/19/93	SD	5	57.6	1	0	49.8	
4.	Greg Montgomery	12/27/92	Buf	5	59.2	1	2	49.4	
5.	Brett Kern	10/6/19	Buf	6	49.7	0	1	49.3	
6.	Brett Kern	11/25/12	Jax	4	50.3	0	1	49.0	
7.	Brett Kern	11/9/14	Bal	8	51.8	0	0	48.8	
8.	Brett Kern	10/26/14	Hou	6	51.7	0	2	48.7	
9.	Brett Kern	9/16/12	SD	7	51.6	1	3	48.6	
10.	Craig Hentrich	11/4/01	Jac	4	57.5	0	2	48.5	
11.	Brett Kern	10/1/17	Hou	5	49.2	0	1	48.4	
12.	Brett Kern	9/24/17	Sea	6	56.8	1	2	48.2	

### MOST CONSECUTIVE GAMES, TEAM HISTORY

Punter **Brett Kern** played in 177 consecutive games for the Titans before the streak came to an end against the Chicago Bears on Nov. 8, 2020. His streak ranks second in franchise history, behind only Hall of Fame offensive lineman **Bruce Matthews** (232).

#### Most consecutive games played in franchise history (regular season):

Player		Position	Years	Consec. Games
1.	Bruce Matthews	OL	1987–2001	232
2.	Brett Kern	Р	2009-2020	177
3.	Robert Brazile	LB	1975–1984	147
4.	Craig Hentrich	Р	1998–2007	146
5.	Rob Bironas	К	2005–2013	144
6.	Beau Brinkley	LS	2012-2020	135
	Keith Bulluck	LB	2000–2009	135
	Elvin Bethea	DE	1968–1977	135
9.	Gregg Bingham	LB	1973–1981	134
10.	Eddie George	RB	1996–2003	128

### **2017 NFL PUNTING LEADERS**

Titans punter **Brett Kern** finished in first place on the 2017 NFL leaderboard in gross punting average and net punting average.

#### Highest gross punting average in 2017:

Player		Team	Gross Average
1.	Brett Kern	Tennessee	49.7
2.	Shane Lechler	Houston	49.0
3.	Drew Kaser	LA Chargers	48.1
4.	Johnny Hekker	LA Rams	47.9
5.	Britton Colquitt	Cleveland	47.6

#### Highest net punting average in 2017:

Player		Team	Net Average
1.	Brett Kern	Tennessee	44.6
2.	Johnny Hekker	LA Rams	44.3
3.	Marquette King	Oakland	42.7
4.	Rigoberto Sanchez	Indianapolis	42.6
5.	Michael Palardy	Carolina	42.4

### **MORE TITANS SPECIALISTS**

#### <u>4 - K SAM FICKEN</u>

6-1, 192, 3rd Year, Penn State

Ficken was claimed off waivers from the New York Jets on Aug. 1, 2021.

He spent his entire first season in Tennessee on injured reserve after suffering an injury during the week of the season opener.

Prior to joining the Titans, he appeared in 28 games over four seasons with the Los Angeles Rams (2017-18) and New York Jets (2019-20). During that



time he made 35 of 48 field goals (72.9 percent), including a long of 54, and 49 of 56 extra point tries (87.5 percent).

Additionally, Ficken recorded 111 kickoffs for 7,037 yards (63.4-yard avg.) with 63 touchbacks before joining the Titans.

➢ Ficken originally entered the NFL as an undrafted free agent with the Jacksonville Jaguars in 2016 and has also spent time with the Kansas City Chiefs, Seattle Seahawks and Green Bay Packers.

➢ A native of Valparaiso, Ind., he appeared in 40 games over four seasons at Penn State (2011-14) and finished his career ranked second in school annals in field goals made (54). He led the team in scoring each year from 2012-14, and as a senior (2014), he set the single-season school record for field goals made (24).

#### 2021 Game Notes:

Placed on injured reserve on Sept. 11, 2021.



DRAFT

**STATISTICS** 

# Page 103

# TITANS PRACTICE SQUAD CAPSULES



No.	Name	Pos	Ht	Wt	Exp	College
94	Bledsoe, Amani	DE	6-4	280	2	Oklahoma
36	Boddy-Calhoun, Briear	пCВ	5-9	193	4	Minnesota
25	Carter, Jamal	S	6-1	215	4	Miami (Fla.)
69	DiLauro, Christian	Т	6-6	300	1	Illinois
84	Fort, Austin	ΤE	6-4	244	3	Wyoming
66	Gray, Derwin	OL	6-4	320	2	Maryland
78	Hand, Da'Shawn	DE	6-3	297	4	Alabama
8	Hogan, Kevin	QB	6-3	218	4	Stanford
16	Hollister, Cody	WR	6-4	216	3	Arkansas
23	Jones, Chris	CB	6-0	200	3	Nebraska
42	Jones, Joe	LB	6-0	240	5	Northwestern
12	Kinsey, Mason	WR	5-10	198	1	Berry College
28	McNichols, Jeremy	RB	5-9	205	2	Boise State
52	Munyer, Daniel	С	6-1	305	4	Colorado
70	Roos, Jordan	G	6-3	302	3	Purdue
59	Skipper, Tuzar	OLB	6-3	246	2	Toledo
33	Wilkins, Jordan	RB	6-1	212	4	Mississippi

#### 94 - DE AMANI BLEDSOE

#### 6-4, 280, 2nd Year, Oklahoma

> Bledsoe rejoined the Titans practice squad on Sept. 2, 2021. He was then promoted to the 53-man roster on Oct. 8 and returned to the practice squad on Nov. 17. He originally signed as an undrafted college free agent in 2019.

> In 2021, he appeared in five games with two starts for the Titans, totaling one tackle and one pass defensed.

 $\succ$  After being waived by the Titans in 2020, he signed with Cincinnati, where he played in 14 games with four starts and totaled 17 tackles and two passes defensed.

In 2019, he spent his rookie season on the practice squad for Tennessee.
 A native of Lawrence, Kan., he played 30 games at the University of Oklahoma totaling 59 tackles and four sacks.

#### 36 - CB BRIEAN BODDY-CALHOUN

#### 5-9, 193, 4th Year, Minnesota

Boddy-Calhoun was signed by the Titans on July 28, 2021.

> In 2021, he spent the entire campaign on the Titans practice squad.

> Prior to arriving in Tennessee, he appeared in 47 career NFL games with 22 starts, tallying 151 tackles, three interceptions, one touchdown, two forced fumbles, and three sacks during his stints with Cleveland (2016-18), Indianapolis (2019), Houston (2019), and San Francisco (2020).

➢ In 2020, Boddy-Calhoun appeared in one game for the 49ers and spent the rest of the season on San Francisco's practice squad.

> In 2018, he appeared in a career-high 16 games making eight starts and setting career highs in tackles (56) and QB hits (3).

➢ In his NFL debut in 2016, Boddy-Calhoun recorded an interception and returned it for a touchdown on Sept. 25, 2016 at Miami. He would finish his rookie season with a career-high three interceptions.

> A native of Wilmington, Del., he appeared in 24 games collecting 99 tackles, nine interceptions, 24 pass defensed, and one touchdown.

### 25 - S JAMAL CARTER

#### 6-1, 215, 4th Year, Miami (Fla.)

> Signed by the Titans as an unrestricted free agent on August 18, 2021.

> In 2021, he spent 12 weeks on the practice squad and participated in one game before landing on the practice squad reserve/injured list.

> Prior to joining the Titans, Carter appeared in 28 games and recorded 26 tackles and two pass defensed during his time with Denver (2017) and Atlanta (2019-20).

> In 2020, he appeared in one game (Oct. 5) and made five tackles, four of which were solo. He spent the remainder of the season on Atlanta's practice squad.

> As a rookie in 2017, Carter saw action in 16 games and tallied a career-

#### high 11 tackles.

 $\succ$  The Naranja, Fla., native appeared in 37 games and finished with 156 tackles, one interception, and one forced fumble during his three years at the University of Miami (Fla.).

### 69 - OL CHRISTIAN DILAURO

#### 6-6, 300, 1st Year, Illinois

Christian DiLauro joined the Titans during the 2021 offseason.

In 2021, he spent all but two weeks of the season on the Titans practice squad and participated in one contest (Dec. 23 against San Francisco).

> DiLauro originally signed with the Cleveland Browns as an undrafted free agent following the 2018 NFL Draft and then spent most of his rookie campaign on the San Francisco 49ers' practice squad.

➢ In 2019, he spent most of the season with the Pittsburgh Steelers after a stint with the Houston Texans, and he remained with the Steelers through training camp in 2020.

> The Uniontown, Ohio, native played in 48 games with 38 starts during his career at the University of Illinois.

#### 84 - TE AUSTIN FORT

#### 6-4, 244, 3rd Year, Wyoming

Fort was signed to the practice squad on Sept. 14, 2021.

In 2021, he spent 15 games on the Titans practice squad and one game on the team's practice squad reserve/COVID-19 list.

➢ He originally entered the NFL as an undrafted college free agent with the Denver Broncos in 2019.

> As a rookie with the Broncos in 2019, he suffered an ACL injury during a preseason game that caused him to spend both 2019 and 2020 on injured reserve for the Broncos. He was released during Denver's 2021 training camp.

> A native of Gillette, Wyo., Fort appeared in 30 games as a tight end at the University of Wyoming after converting positions from quarterback.

#### 66 - OL DERWIN GRAY

#### 6-4, 320, 2nd Year, Maryland

➢ Gray initially joined the Titans when he was claimed off of waivers from the Jacksonville Jaguars on Aug. 25, 2021. He spent time on the practice squad prior to the regular season opener and then re-joined the practice squad on Oct. 12.

> In 2021, he was on the Titans practice squad for the final 12 games of the regular season and for the postseason.

➢ In 2020, Gray made his NFL Debut on Sept. 20, 2020 with the Pittsburgh Steelers. He would go on to appear in five total games during the season.

Originally selected by the Pittsburgh Steelers in the seventh round (219th overall) of the 2019 NFL Draft.

> A native of Washington, D.C., he appeared in 35 games and was a 2018 honorable mention All-Big Ten during his four-year career at the University of Maryland.

# 78 - DE Da'SHAWN HAND

#### 6-3, 297, 4th Year, Alabama

> The Titans signed defensive end Da'Shawn Hand to the team's practice squad on Jan. 5, 2022.

 $\succ$  In 2021, he played in three games with the Lions before concluding the season with the Titans. He played for the Titans in the regular season finale.

Prior to arriving in Tennessee, he recorded 54 tackles, three sacks, three forced fumbles and one fumble recovery over four seasons (2018-21) with the Detroit Lions. He also spent time on the Indianapolis Colts practice squad.

 $\succ$  In 2020, he played in 10 games with one start for the Lions and totaled 19 tackles, one tackle for loss and one forced fumble.

> During his rookie campaign in 2018, he appeared in 13 games with eight starts and recorded career highs in tackles (27), sacks (three), tackles for loss (four) and forced fumbles (two).

> The Woodbridge, Va., native appeared in 50 games at the University of Alabama (2015-17) and recorded 64 career tackles, eight sacks, 13.5 tackles for loss, one forced fumble and one fumble recovery.

# <u>8 - QB KEVIN HOGAN</u>

#### 6-3, 218, 4th Year, Stanford

The Titans signed Kevin Hogan to their practice squad on Nov. 10, 2021.
 In 2021, he spent the final eight games of the regular season and the postseason on the Titans practice squad, seeing action in one contest (Nov. 28 at New England).

> Prior to arriving in Tennessee, Hogan played in eight games with one start, all with the Cleveland Browns (2016-17). He has also spent time with Washington, Denver and Cincinnati.

In his eight games played before he joined the Titans, he completed 60 passes for 621 yards, four touchdowns and seven interceptions.

> Hogan was originally drafted in the fifth round (162nd overall) of the 2016 NFL Draft by the Kansas City Chiefs.

> The McLean, Va., native played in 46 games at Stanford and totaled 9,385 passing yards and 84 passing touchdowns along with 1,249 rushing yards and 17 rushing touchdowns.

#### **16 - WR CODY HOLLISTER**

#### 6-4, 216, 3rd Year, Arkansas

> Rejoined the Titans when he signed to the Titans practice squad on Nov. 16.2021.

> In 2021, he spent the final seven games of the regular season and the postseason on the Titans practice squad. He appeared in three games with one start, totaling 33 yards on four receptions.

In 2020, Hollister spent the majority of the season on the practice squad after initially making the 53-man roster in Week 1. He appeared in two total games and caught one pass for 12 yards.

> He initially signed with the Titans as a free agent following a tryout during 2019 rookie minicamp. During the 2019 season he appeared in five games and posted two catches for 13 yards on the season.

> Originally signed by the New England Patriots as an undrafted free agent following the 2017 NFL Draft.

> The Bend, Ore., native played in 29 games with 12 starts at Arkansas and caught 27 passes for 342 yards and a touchdown. Also rushed twice for 48 yards and one score.

#### 2021 Game Notes:

> At New England (11/28), registered his first career start and set career

highs with four receptions for 33 yards.

23 - CB CHRIS JONES

### 6-0, 200, 3rd Year, Nebraska

# The Titans signed Chris Jones as a free agent during the 2021 offseason.

He spent the first nine games of the 2021 season on the practice squad before being signed to the 53-man roster on Nov. 13.

In 2021, he appeared in seven games for the Titans, totaling five tackles, one pass defensed and one special teams stop.

> Jones spent time with the Lions (2018 and 2020), Arizona Cardinals (2018–2020) and Minnesota Vikings (2020) prior to arriving in Tennessee, totaling 22 games played and six starts with 41 tackles.

In 2020, Jones appeared in nine total games, including eight games and three starts with the Vikings. He registered 19 tackles with Minnesota to set a career high.

▶ In 2019, he established a then-career high with 11 games played (three starts) as well as a 18 tackles for the Cardinals.

> Jones was signed by the Detroit Lions as an undrafted free agent.

> A native of Jacksonville, Fla., he played 45 games in four years (2014-17) at Nebraska, totaling five interceptions and 16 passes defensed.

### 42 - LB JOE JONES

# 6-0, 240, 5th Year, Northwestern

> Jones was signed to the Titans practice squad on Sept. 13, 2021 and promoted to the 53-man roster on Oct. 8.

> Prior to joining the Titans, he totaled 49 games of experience over four seasons (2017-20) with the Denver Broncos, recording 26 career special teams stops.

During the 2021 offseason, he signed with Tampa Bay and was waived during training camp.

> Jones entered the NFL as an undrafted college free agent with the Dallas Cowboys in 2017, following his career at Northwestern.

#### 2021 Game Notes:

At Jacksonville (10/10), led the team and set a career high with three special teams tackles in his first game with the Titans. He previously had two special teams tackles in a game six times during his career.

Placed on Reserve/COVID-19 on Nov. 22, 2021 and returned to the 53man roster on Nov. 29.

#### 12 - WR MASON KINSEY

#### 5-10, 198, 1st Year, Berry College

> The Titans brought back Mason Kinsey during the 2021 offseason after they had originally signed him as a rookie free agent following the 2020 NFL Draft.

In 2021, he spent the entire season on the Titans practice squad. He saw action in one contest (Oct. 24 against Kansas City).

> He also spent time in 2020 on the New England Patriots' practice squad.

A native of Demorest, Ga., he appeared in 43 games with 35 starts over

four seasons at Berry College (2016-19). Totaled 203 receptions for 3,343 yards and 50 touchdowns, all of which rank first in program history. His career receiving yardage and touchdowns set Southern Athletic Association records.

> As a senior (2019), he started all 11 games and caught 65 passes for 1.221 vards and 16 touchdowns. Returned 13 kicks for 375 vards and one touchdown and returned 17 punts for 181 yards. Earned All-SAA first team recognition.

#### 28 - RB JEREMY McNICHOLS 5-9, 205, 2nd Year, Boise State

The Long Beach, Calif. native rejoined the Titans on August 26, 2020. He previously spent time on the Titans practice squad in 2018 and played the 2019 preseason with Tennessee, rushing for 108 yards on 26 carries. He also scored a touchdown on a 15-yard completion.

> In 2021, he spent all but one week (Week 18) on the 53-man roster and finished the campaign on the practice squad. He appeared in 14 games, totaling 156 yards on 41 rushing attempts. Additionally, he established career highs with 28 receptions, 240 receiving yards and one touchdown catch

> In 2020, he appeared in all 16 games for the first time in his career. He ranked second on the team with 47 rushing attempts and totaled 204 rushing yards with one touchdown. He added 12 receptions for 55 yards. In one postseason game, he posted one rushing attempt for four yards.

> Originally a fifth-round pick by Tampa Bay in the 2017 NFL Draft out of Boise State, McNichols has also spent time with the Jaguars, Bears, Broncos, Colts, and 49ers, playing in five games and registering four carries for eight yards.

His junior year at Boise State (2016), he finished with 1,709 rushing yards (third in Boise State single-season history) and 23 rushing touchdowns (fourth) on 314 attempts (second). McNichols also caught 37 passes for 474 yards and four touchdowns. His 27 total touchdowns ranked second in the nation and third all-time in a single season at Boise State, while his 2,255 all-purpose yards were the second-most in a season in Boise State history.

#### 2021 Game Notes:

> Against Indianapolis (9/26), totaled one reception for a 10-yard touchdown, two rushing attempts for six yards, and two kickoff returns for 31 yards. He caught a 10-yard touchdown pass from Ryan Tannehill in the fourth quarter. It was his first career touchdown reception (second overall touchdown).

> At New York Jets (10/3), set career highs and led the team with eight receptions and 74 receiving yards. He added one rushing attempt for 11 yards to give him a career-high 85 scrimmage yards in the contest. He converted a third down with a career-long 27-yard reception on a screen pass in the first quarter. He also caught a short pass and gained 23 yards in the third quarter. His eight receptions were the most by a Titans running back since the nine by Dion Lewis against Philadelphia on Sept. 30, 2018, and his 74 receiving yards were the most by a Titans running back since Derrick Henry's 75 yards at Cleveland on Sept. 8, 2019.

> At Jacksonville (10/10), converted a third down with a 25-yard reception in the first quarter. His game totals included two receptions for 26 yards and one rushing attempt for nine yards.

> At Los Angeles (11/7), totaled 24 yards on seven rushing attempts and added 11 yards on three receptions.

At Pittsburgh (12/19), totaled 51 scrimmage yards, including 26 rushing yards on six carries and 25 yards on three receptions.

> Against San Francisco (12/23), led the team with 31 rushing yards on seven attempts, including two carries for 10 yards during the game-winning drive in the fourth quarter. He helped set up a third-quarter touchdown with consecutive rushing attempts of five yards and 10 yards.

#### 52 - C DANIEL MUNYER

#### 6-1, 305, 4th Year, Colorado

> Munyer initially joined the Titans practice squad on Oct. 8, 2019 after previously spending time with the Kansas City Chiefs (2015-16), Arizona Cardinals (2016-2018) and Indianapolis Colts (2019).

> In 2021, he spent the first eight games on injured reserve and the remainder of the campaign on the practice squad. He was elevated for two games but did not see action.

> In 2020, he spent seven games on the Titans' 53-man roster and appeared in three games before being released on Nov. 7. On Nov. 10, he was re-signed to the practice squad, where he spent the remainder of the season. He was activated as a COVID-19 replacement for the team's wild card game but did not play.

The 6-foot-1-inch, 305-pounder originally signed with Kansas City as a

STATISTICS



2021 RECAP

DRAF

TEAM NOTES

PLAYER NOTES

rookie free agent following the 2015 NFL Draft.

> The Harbor City, Calif., native appeared in 16 total games with one start at right guard prior to joining the Titans.

➢ In four seasons at Colorado (2011-14), Munyer played in 43 games with 39 starts, including 36 consecutive starts over his final three seasons. Thirty of his starts came at right guard, and he made six starts at center.

#### 70 - G JORDAN ROOS

#### 6-3, 302, 3rd Year, Purdue

> Roos was signed by the Titans on Aug. 7, 2021 and later added to their practice squad on Sept. 1, 2021.

> In 2021, Roos spent the entire season on the Titans practice squad.

> Roos saw action in 14 games while with Seattle. He has also spent time with Las Vegas and New England.

> The Celina, Texas, native appeared in 47 games and registered 24 consecutive starts his final two years at Purdue University.

#### 59 - OLB TUZAR SKIPPER

#### 6-3, 246, 2nd Year, Toledo

> Skipper was re-signed by the Titans on Dec. 6, 2021 after a previous stint during the 2020 season and the 2021 offseason.

 $\succ$  In 2021, he was on the Titans practice squad for the final five games of the regular season and for the postseason.

➢ In 2020, he was signed by the Titans to the practice squad during Week 2. Although he spent the majority of the season on the practice squad, he appeared in four total games as either a standard elevation or a COVID-19 replacement and totaled five tackles with two starts at outside linebacker. He spent the final three weeks of the regular season on the practice squad/ injured list before rejoining the practice squad for the week of the wild card playoff game.

> He originally signed as an undrafted free agent by the Pittsburgh Steelers following the 2019 NFL Draft. Skipper has also spent time with the New York Giants.

In 2019, appeared in six games for the Giants and totaled two tackles, 0.5 sacks and a fumble recovery as a rookie.

> His first name is pronounced "TWO-zahr."

#### 33 - RB JORDAN WILKINS

#### 6-1, 212, 4th Year, Mississippi

The Titans signed Jordan Wilkins to the team's practice squad on Dec. 8, 2021.

➢ In 2021, he was on the Titans practice squad for the final five games of the regular season and for the postseason. He played in one contest for the Titans (Jan. 9 at Houston) after appearing in four games earlier in the season with the Indianapolis Colts.

➢ Prior to joining the Titans, Wilkins appeared in 49 games with four starts during his four years with the Colts (2018-21) and recorded 195 rushes for 951 yards and four touchdowns.

➢ In 2020, he saw action in 15 games for the Colts and tallied 84 carries for 308 yards and one touchdown, 12 receptions for 105 yards and one kickoff return for three yards. He set a career high in carries (20) and rushing yards (89) while adding one touchdown against the Lions on Nov. 1, 2020.

> In 2019, Wilkins appeared in 14 games with one start and totaled 51 carries for 307 yards and two touchdowns.

> As a rookie with the Colts in 2018, he appeared in all 16 games with three starts and had 60 carries for 336 yards and one touchdown as well as 16 receptions for 85 yards.

> Wilkins originally entered the NFL as a fifth round (169th overall) selection by the Indianapolis Colts in the 2018 NFL Draft.

> The Cordova, Tenn., native played in 38 games with 14 starts at Ole Miss (2013-17). Wilkins totaled 279 rushing attempts for 1,751 yards and 14 touchdowns and 32 receptions for 322 yards and one touchdown for the Rebels.

# MEDIA CONTACT INFORMATION

Titans Practice Facility/Training Camp Site: Saint Thomas Sports Park 460 Great Circle Road Nashville, TN 37228

Nissan Stadium: One Titans Way Nashville, TN 37213

Media Resources: www.TennesseeTitans.com/media

#### Phone:

(615) 565-4000 (main) (615) 565-4100 (media relations) (615) 565-4200 (ticket office)

- **Titans Media Relations:** 
  - Robbie Bohren | Senior Director of Communications rbohren@titans.nfl.com
  - Dwight Spradlin | Director of Media Relations dspradlin@titans.nfl.com
  - Jared Puffer | Media Relations Manager jpuffer@titans.nfl.com
  - Kim Smith | Media Relations Coordinator ksmith@titans.nfl.com
  - Lucas Medeiros | Media Relations Seasonal Assistant Lmedeiros@titans.nfl.com

# **TV RATINGS**

#### 2021 Titans television ratings in the Nashville market:

			Rating/	нн			
Date/Opp	Day/Time	Network	Share	(000)	Rank		
9/12 vs Ari	Sun. noon	CBS	24.9/48	229	1		
9/19 at Sea	Sun. 3:25 p.m.	CBS	29.4/48	270	1		
9/26 vs. Ind	Sun. noon	CBS	24.0/49	207	1		
10/3 at NYJ	Sun. noon	CBS	29.3/52	252	1		
10/10 at Jax	Sun. noon	CBS	24.1/48	207	1		
10/18 vs. Buf	Mon. 7:15 p.m.	ESPN/WZTV	29.9/48	257	1		
10/24 vs. KC	Sun. noon	CBS	28.2/55	243	1		
10/31 at Ind	Sun. noon	CBS	29.1/54	250	1		
11/7 at LAR	Sun. 7:20 p.m.	NBC	26.8/44	231	1		
11/14 vs. NO	Sun. noon	CBS	30.8/55	266	1		
11/21 vs. Hou	Sun. noon	CBS	25.9/50	223	1		
11/28 at NE	Sun. noon	CBS	25.8/48	222	1		
12/12 vs. Jax	Sun. noon	CBS	25.5/49	220	1		
12/19 at Pit	Sun. noon	CBS	24.7/49	213	1		
12/23 vs. SF	Thu. 7:20 p.m.	NFLN/WZTV	24.7/44	213	1		
1/2 vs. Mia	Sun. noon	CBS	29.5/54	254	1		
1/9 at Hou	Sun. noon	CBS	26.1/55	293	1		
2021 Regular Season Average 27.1/50 239							
Postseason							
1/22 vs. Cin	Sat. 3:30 p.m.	CBS	35.7/66	400	1		

Note: One rating point is equal to 1,121 TV homes in the Nashville television market (as of Jan. 6, 2022)

# Previous yearly Titans television ratings in the Nashville market (regular season only):

Season	Rtg/Shr	Season	Rtg/Shr	Season	Rtg/Shr	π
2020	25.8/47	2012	23.5/39	2004	26.5/48	ROS
2019	24.1/44	2011	27.7/46	2003	33.4/57	TS
2018	22.7/39	2010	30.2/50	2002	26.8/49	m
2017	19.9/35	2009	30.9/50	2001	24.5/42	RS
2016	22.0/38	2008	32.4/55	2000	29.1/50	
2015	21.3/37	2007	28.6/49	1999	19.8/35	
2014	20.7/36	2006	23.0/42			
2013	25.0/41	2005	21.8/42			

STATISTICS

#### **2021 NFL DIVISIONAL STANDINGS**

AFC East	w	L	т	Pct	Home	Road	Conf	Div
y-Buffalo Bills	11	6	0	.647	6-3-0	5-3-0	7-5-0	5-1-0
x-New England Patriots	10	7	0	.588	4-5-0	6-2-0	8-4-0	3-3-0
Miami Dolphins	9	8	0	.529	6-3-0	3-5-0	6-6-0	4-2-0
New York Jets	4	13	0	.235	3-6-0	1-7-0	4-8-0	0-6-0
AFC North	w	L	т	Pct	Home	Road	Conf	Div
y-Cincinnati Bengals	10	7	0	.588	5-4-0	5-3-0	8-4-0	4-2-0
x-Pittsburgh Steelers	9	7	1	.559	6-2-1	3-5-0	7-5-0	4-2-0
Cleveland Browns	8	9	0	.471	6-3-0	2-6-0	5-7-0	3-3-0
Baltimore Ravens	8	9	0	.471	5-4-0	3-5-0	5-7-0	1-5-0
AFC South	w	L	т	Pct	Home	Road	Conf	Div
z-Tennessee Titans	12	5	0	.706	7-2-0	5-3-0	8-4-0	5-1-0
Indianapolis Colts	9	8	0	.529	4-5-0	5-3-0	7-5-0	3-3-0
Houston Texans	4	13	0	.235	2-7-0	2-6-0	4-8-0	3-3-0
Jacksonville Jaguars	3	14	0	.176	3-6-0	0-8-0	3-9-0	1-5-0
AFC West	w	L	т	Pct	Home	Road	Conf	Div
y-Kansas City Chiefs	12	5	0	.706	7-2-0	5-3-0	7-5-0	5-1-0
x-Las Vegas Raiders	10	7	0	.588	5-4-0	5-3-0	8-4-0	3-3-0
Los Angeles Chargers	9	8	0	.529	5-4-0	4-4-0	6-6-0	3-3-0

NFC East	w	L	т	Pct	Home	Road	Conf	Div
y-Dallas Cowboys	12	5	0	.706	5-3-0	7-2-0	10-2-0	6-0-0
x-Philadelphia Eagles	9	8	0	.529	3-5-0	6-3-0	7-5-0	3-3-0
Washington Football Team	7	10	0	.412	3-5-0	4-5-0	6-6-0	2-4-0
New York Giants	4	13	0	.235	3-5-0	1-8-0	3-9-0	1-5-0
NFC North	W	L	Т	Pct	Home	Road	Conf	Div
z-Green Bay Packers	13	4	0	.765	8-0-0	5-4-0	9-3-0	4-2-0
Minnesota Vikings	8	9	0	.471	5-3-0	3-6-0	6-6-0	4-2-0
Chicago Bears	6	11	0	.353	3-5-0	3-6-0	4-8-0	2-4-0
Detroit Lions	3	13	1	.206	3-5-0	0-8-1	3-9-0	2-4-0
NFC South	W	L	Т	Pct	Home	Road	Conf	Div
y-Tampa Bay Buccaneers	13	4	0	.765	7-1-0	6-3-0	8-4-0	4-2-0
New Orleans Saints	9	8	0	.529	3-5-0	6-3-0	7-5-0	4-2-0
Atlanta Falcons	7	10	0	.412	2-6-0	5-4-0	4-8-0	2-4-0
Carolina Panthers	5	12	0	.294	2-6-0	3-6-0	3-9-0	2-4-0
NFC West	W	L	Т	Pct	Home	Road	Conf	Div
y-Los Angeles Rams	12	5	0	.706	5-3-0	7-2-0	8-4-0	3-3-0
x-Arizona Cardinals	11	6	0	.647	3-5-0	8-1-0	7-5-0	4-2-0
x-San Francisco 49ers	10	7	0	.588	4-4-0	6-3-0	7-5-0	2-4-0
Seattle Seahawks	7	10	0	.412	3-5-0	4-5-0	4-8-0	

x - Clinched Playoff Spot; y - Clinched Division; z - Clinched Home Field

.412 4-5-0 3-5-0 3-9-0 1-5-0

7 10 0

13T

5T

#### TITANS OFFENSIVE AND DEFENSIVE RANKINGS BY THE WEEK AND BY THE SEASON 2021 Season NFL DEFENSE NFL OFFENSE AFC OFFENSE 2021 Season AFC DEFENSE Pass Pass Week Rush Pass Pass Week Opp. Tot Rush Tot Rush Opp. Tot Tot Rush Ari Ari at Sea 16T at Sea Ind Ind at NYJ at NYJ at Jax at Jax Buf Buf 9T 6T KC KC at Ind at Ind at LAR at LAR NO NO Hou Hou at NE at NE Bye Bye Jax Jax at Pit at Pit SF SF Mia Mia at Hou at Hou Final regular season defensive rankings: Final regular season offensive rankings: Titans in 2021 Titans in 2021 Titans in 2020 2T 2T Titans in 2020 Titans in 2019 Titans in 2019 Titans in 2018 Titans in 2018 Titans in 2017 Titans in 2017 Titans in 2016 Titans in 2016 Titans in 2015 25T Titans in 2015 Titans in 2014 Titans in 2014 Titans in 2013 Titans in 2013 Titans in 2012 Titans in 2012 18T Titans in 2011 Titans in 2011 Titans in 2010 Titans in 2010 Titans in 2009 Titans in 2009 11T 5T Titans in 2008 Titans in 2008 Titans in 2007 Titans in 2007 Titans in 2006 Titans in 2006 Titans in 2005 Titans in 2005 Titans in 2004 Titans in 2004 Titans in 2003 Titans in 2003 Titans in 2002 Titans in 2002 Titans in 2001 8T Titans in 2001 Titans in 2000 Titans in 2000

Titans in 1999

**Denver Broncos** 

Titans in 1999

# TENNESSEE TITANS OFFENSIVE AND DEFENSIVE STATS, 1999–2021 (REGULAR SEASON)

OPTENDE         201         201         201         201         201         201         201         200        200         200<										1999–2	021 TIT	ANS - <u>O</u>	FFENS	E										
Pictor         Size         Size        Size        Size <th< th=""><th></th><th></th><th></th><th></th><th></th><th></th><th></th><th></th><th></th><th></th><th></th><th></th><th></th><th></th><th></th><th></th><th></th><th></th><th></th><th></th><th></th><th></th><th></th><th></th></th<>																								
basing         14         40         15         16         16         17        17         17	,		-	-	-	-	-																	
person         person<																								
	•	194	203	177	156	157	175	195	159	172	166	185	155	154	143	171	133	191	200	211	182	179	167	167
mbg         mbg <td>Penalty</td> <td>34</td> <td>36</td> <td>36</td> <td>27</td> <td></td> <td></td> <td>37</td> <td>24</td> <td></td> <td>24</td> <td>25</td> <td>24</td> <td>19</td> <td>17</td> <td>17</td> <td>23</td> <td>16</td> <td>23</td> <td></td> <td></td> <td>22</td> <td>25</td> <td></td>	Penalty	34	36	36	27			37	24		24	25	24	19	17	17	23	16	23			22	25	
Name	· · ·					,	,	,	1 '		-,		· ·				,	- ,	-, -				-,	
bep per lamis is a per lamis is per lamis is a per lamis is per lamis is a per lamis is																-								
burber         burber<	. ,							,	'		,		· ·										,	
starting	•																							
Apper         Both         Dit         Dits         Dits <th< td=""><td></td><td></td><td></td><td></td><td></td><td></td><td></td><td></td><td></td><td></td><td></td><td></td><td></td><td></td><td></td><td></td><td></td><td></td><td></td><td></td><td></td><td></td><td></td><td></td></th<>																								
Description         Description <thdescription< th=""> <thdescription< th=""></thdescription<></thdescription<>	PASSING (net)	3418	3653	3582	2,975	3,191	3,541	3,503	3,412	3,496	3,323	3,923	3,107	3,031	2,819	2,878	2,596	3,597	3,616	3,878	3,320	3,558	3,265	3,485
Description         Set         Set        Set         Set	Avg per Game																							
Partone         Partone <t< td=""><td></td><td></td><td></td><td></td><td></td><td></td><td></td><td></td><td></td><td></td><td></td><td></td><td></td><td></td><td></td><td></td><td></td><td></td><td></td><td></td><td></td><td></td><td></td><td></td></t<>																								
based         Same         Same        Same        Same        S	•																							
Besome         47         47         50         60         71         37         80         24         70        70         70																								
Inversion         3.77         1.73         3.74         2.70         2.71      <																								
starse         construction																								
Dep Tions int         0         0         1         7         <	Had intercepted	14	7	8	12	17	11	17	16	16	16	14	15	15	9	17	19	14	19	9	15	17	16	13
PINT         69         78         77         80         77         69         77         69         77         70         80         77         70         80         77         70         80         77         70         80         77         70         80         77         70         80         77         70         80         77         70         80         77         70        70         70         70																								
byp         Part RFLUNS PA         Part PA		-	-	-			-	-				-		-	-								-	
Purt Returnes         90         32         22         27         36         90         34         47         27         33         44         28         54         40         77         28         54         40         77         16         16         77         16         16         77         16         16         77         16         16         77         16         16         77         78         79        79         79        79																								
Amp         Amp         B         S <td></td>																								
network         or         0        0         0         0 </td <td></td>																								
Pertune         Pertune <t< td=""><td>•</td><td></td><td></td><td></td><td></td><td></td><td></td><td></td><td></td><td></td><td></td><td></td><td></td><td></td><td></td><td></td><td></td><td></td><td></td><td></td><td></td><td></td><td></td><td></td></t<>	•																							
Pertantine         Dis	KICKOFF RETURNS	40	38	30	23	28	33	33	48	44	63	32	64	69	52	52	79	70	79	68	50	71	47	56
PENALTES         103         86         99         82         85         110         104         106         104         128         194         102         110         107         112         110         107         112         110         107         110         100         017         100         017         100         017         100         017         100         017         100         017         100         017         100         017         100         017         100         017         100         017         100         017         100         101         12         11         11         11         12         11         11         12         11         11         11         11         11         11         11         11         11         11         11	•																							
Name         Particle SP         Partin SP         Particle SP         Pa		-		-		-		-		-				-	-		-	-	-				-	
Fund         EVA         16         21         24         16         71         25         23         24         71																	-							
Functor         11         2         9         6         8         7         12         12         12         12         11         14         4         9         9         12         16         14         12         15         12         16         14         13         12         16         14         13         14 <td></td>																								
Opp Fun Lost         6         8         4         12         5         12         11         11         12         11         11         12         11        11         11 <t< td=""><td></td><td></td><td></td><td></td><td></td><td></td><td></td><td></td><td></td><td></td><td></td><td></td><td></td><td></td><td></td><td></td><td></td><td></td><td></td><td></td><td></td><td></td><td></td><td></td></t<>																								
POSE         TIME (rwg)         32:40         82:32         82:31         80:32         27:7         31:40         32:30         27:7         31:40         32:30         28:47         31:29         34:48         31:30           TOUCHOOWIS         40         62         21         15         18         16         10         6         34         40         39         84         41         15         8         12:9         33:89         24         15         8         12:9         14         15         8         12:9         14         15         8         12:9         14         15         8         12:9         14         13         10         12:2         10         12:2         17:1         11:0         0         12:2         12:0         14:1         10         0         12:2         12:0         11:0         10:0         11:0         10:0         11:0         10:0         11:0         10:0         12:0         12:0         14:0         20:0         20:0         20:0         20:0         20:0         20:0         20:0         20:0         20:0         20:0         20:0         20:0         20:0         20:0         20:0         20:0         20:0	Opp Fumbles	21	21	16	14	23	12	16	7	24	15	20	25	20	28	26	19	20	22	21	22	21	39	39
TOUCHOWNS         49         62         54         41         36         34         40         39         41         28         36         31         14         28         36         31         14         28         36         31         14         28         36         31         15         8         33         41         48         42         39         36         44         15         8         32         11         15         8         30         21         15         8         32         17         15         8         30         12         11         15         8         30         13         10         12         17         17         10         11         10         11         10         11         10         11         10         11         10         11         10         11         10						-	-	-																
Basing Passing         22         36         24         16         16         10         6         10         7         20         16         1         1         2         2         3         0         4         16         16         16         16         16         16         16         16         16         16         17         22         3         0         4         16         16         16         16         17         24         4         2         8         5         27         7         2         4         6         4           EXTRAFICIONE         3473         444         20         17         14         100         17         17         27         17         44         2         8         3         303         223         303         303         233         303         234         293         333         232         333         344         433         341         24         34         341         34         341         343         341         343         341         34         34         34         34         341         34         341         34         341         343         341         <																								
Passing         2         3         2         3         4         3         4         3         9         1         9         1         9         1         0         2         7         8         5         0         2         7         0         2         7         0         0         1         0         1         0         1         0         1         0         1         0        0         0         0 </td <td></td> <td></td> <td></td> <td></td> <td></td> <td></td> <td>46</td> <td>31</td> <td></td> <td></td> <td>36</td> <td>34</td> <td>40</td> <td>39</td> <td>41</td> <td>28</td> <td>30</td> <td>33</td> <td>41</td> <td>48</td> <td>42</td> <td>39</td> <td>38</td> <td></td>							46	31			36	34	40	39	41	28	30	33	41	48	42	39	38	
Returns         4         3         4         3         4         3         4         2         8         5         2         7         4         4         6         4           ETRAP.F IGG         3133         3141         3133         3141         3153         3141         3153         3141         3153         3141         3153         3141         3153         3141         3153         3141         3153         3141         3153         3141         3153         3141         3153         3141         3153         3141         3153         3141         3153         3141         3153         3141         3153         3141         315         316         315         315       <					15	10	16	10	6	16	10	8	13	10	24	17	15	8	12	11	16	12	14	10
2PT CONVERSIONS         22         47         1/12         0/1         0/0         0/1         0/0         1/1         1/1         0/0         3/3         0/1         1/2         3/4         0/0         3/3         0/1         1/2         3/4         0/0         3/3         0/1         1/2         3/4         3/5         0/1         3/2         3/2         2/2         1/2         3/4         0/0         1/3         2/2         2/3         2/3         3/3         0/1         3/2         2/3         2/3         3/3         0/1         3/2         2/3         2/3         2/3         3/3         0/1         3/2         2/3         3/3         0/1         3/2         2/3         3/3         0/1         3/2         2/3         3/3         2/3         3/3         2/1         3/3         2/1         3/3         2/1         3/3	0																							
FIELD GOALS/FGA         26/32         29/28         41/16         61/22         28/29         28/26         27/23         28/27         28/31         29/27         28/31         29/27         28/31         29/27         28/31         29/27         28/31         29/32         28/35         356         350         324         299         344         455         367         366         366         392           DRINYS SCORED         4        4         4         4<	Passing	22	33	29	16	14	29	25	20	22	17	22	24	16	13	9	13	20	27	30	22	23	18	23
POINTS SCORED         419         401         402         301         334         381         299         244         362         330         325         356         354         375         301         324         299         344         435         367         336         346         392           TURNOVER DIFF.         -3         +11         +6         -1         4         0         -14         +1         0         -4         +1         4         +4         +1         0         -22         -6         -1         +13         +1         +19           DepEnsse         2021         2020         2019         2018         2017         2016         2017         2016         2005         2004         2003         2002         2001         1000         1999           POINTS ALLOWED         354         391         350         358         378         423         381         381         411         117         139         424         324         324         326         356         326         316         316         276         700         210         180         176         161         161         161         161         161         161	Passing Returns	22 4	33 3	29 4	16 3	14 1	29 1	25 2	20 2	22 3	17 9	22 4	24 3	16 4	13 4	9 2	13 8	20 5	27 2	30 7	22 4	23 4	18 6	23 4
TURNOVER DIFF.         -3         +11         +6         -1         -4         0         -10         0         -4         +1         4         -4         +14         0         +2         -6         -1         +13         +4         -4         0         +199           DEFENSE         2021         2020         2018         2017         2016         2012         2011         2011         2010         2006         2007         2006         2004         2021         2001         1200         1999           POINTS ALLOWED         354         378         384         371         339         402         244         297         400         421         439         324         324         388         411         107         89         81         801         11         107         89         81         801         121         899         77         77         76         762         81           Passing         204         247         213         182         217         218         217         192         131         197         177         79         62         81           Passing         204         298         393         <	Passing Returns EXTRA-PT KICKS 2-PT CONVERSIONS	22 4 43/47 5 2/2	33 3 <b>51/53</b> 4/7	29 4 <b>50/52</b> 1/2	16 3 28/31 0/1	14 1 <b>31/33</b> 0/0	29 1 <b>39/41</b> 0/5	25 2 <b>29/31</b> 3/5	20 2 27/27 0/1	22 3 41/41 0/0	17 9 <b>35/35</b> 1/1	22 4 <b>34/34</b> 0/0	24 3 38/38 1/2	16 4 <b>37/37</b> 1/2	13 4 <b>40/40</b> 1/1	9 2 28/28 0/0	13 8 <b>32/32</b> 3/3	20 5 <b>30/32</b> 0/1	27 2 <b>39/39</b> 1/2	30 7 <b>43/44</b> 3/4	22 4 <b>36/36</b> 2/6	23 4 <b>34/35</b> <b>3/4</b>	18 6 <b>37/38</b> 0/0	23 4 43/43 1/3
DepEnse         2021         2020         2019         2016         2015         2015         2014         2013         2012         2011         2010         2006         2007         2006         2005         2004         2003         2002         2001         2000         1999           POINTS ALLOWED         354         439         331         303         356         376         421         438         381         471         317         339         402         237         400         421         439         324         324         38         411         317         335         322         276         280         421         439         324         326         381         77         70         62         81           Passing         204         427         713         182         271         24         27         50         578         538         480         480         180         1807         1367         365         599         5425         383         5851         3717         178         231         171         1528         1408         1408         1303         447         248         278         263         599         510	Passing Returns EXTRA-PT KICKS 2-PT CONVERSIONS FIELD GOALS/FGA	22 4 43/47 2/2 26/32	33 3 <b>51/53</b> 4/7 20/28	29 4 <b>50/52</b> 1/2 8/18	16 3 28/31 0/1 26/30	14 1 <b>31/33</b> 0/0 35/42	29 1 <b>39/41</b> 0/5 22/24	25 2 <b>29/31</b> 3/5 14/16	20 2 27/27 0/1 19/22	22 3 41/41 0/0 25/29	17 9 <b>35/35</b> 1/1 25/31	22 4 <b>34/34</b> 0/0 29/32	24 3 38/38 1/2 24/26	16 4 <b>37/37</b> 1/2 27/32	13 4 40/40 1/1 29/33	9 2 28/28 0/0 35/39	13 8 <b>32/32</b> 3/3 22/28	20 5 <b>30/32</b> 0/1 23/29	27 2 <b>39/39</b> 1/2 19/27	30 7 <b>43/44</b> 3/4 32/37	22 4 36/36 2/6 25/31	23 4 <b>34/35</b> 3/4 20/28	18 6 <b>37/38</b> 0/0 27/33	23 4 43/43 1/3 21/25
DEFENSE         2021         2029         2019         2018         2017         2016         2016         2017         2010         2001         2000         2005         2004         2003         2002         2001        <	Passing Returns EXTRA-PT KICKS 2-PT CONVERSIONS FIELD GOALS/FGA POINTS SCORED	22 4 43/47 5 2/2 26/32 419	33 3 51/53 4/7 20/28 491	29 4 <b>50/52</b> 1/2 8/18 402	16 3 28/31 0/1 26/30 310	14 1 31/33 0/0 35/42 334	29 1 <b>39/41</b> <b>0/5</b> <b>22/24</b> <b>381</b>	25 2 29/31 3/5 14/16 299	20 2 27/27 0/1 19/22 254	22 3 41/41 0/0 25/29 362	17 9 <b>35/35</b> 1/1 25/31 330	22 4 34/34 0/0 29/32 325	24 3 38/38 1/2 24/26 356	16 4 37/37 1/2 27/32 354	13 4 40/40 1/1 29/33 375	9 2 28/28 0/0 35/39 301	13 8 32/32 3/3 22/28 324	20 5 <b>30/32</b> <b>0/1</b> 23/29 299	27 2 <b>39/39</b> 1/2 19/27 344	30 7 43/44 3/4 32/37 435	22 4 36/36 2/6 25/31 367	23 4 34/35 3/4 20/28 336	18 6 <b>37/38</b> <b>0/0</b> <b>27/33</b> <b>346</b>	23 4 43/43 1/3 21/25 392
POINTS ALLOWED         354         433         303         356         378         423         438         381         471         317         339         402         234         297         400         421         439         324         324         381         321           OPP FIRST DOWNS         331         391         355         288         324         377         357         329         358         324         316         215         300         29         284         318         275         297         300         215         300           Passing         204         247         213         182         221         11         101         108         167         118         190         192         134         193           Penalty         37         31         27         182         5215         5,59         5,68         5,59         5,68         5,59         5,68         5,59         5,68         5,57         5,18         1,416         1,89         3,10.3         3,14.3         3,179         3,19         3,17.3         3,171         1,71         1,50         4,748         2,313         1,894         1,917         1,256         4,448	Passing Returns EXTRA-PT KICKS 2-PT CONVERSIONS FIELD GOALS/FGA POINTS SCORED	22 4 43/47 5 2/2 26/32 419	33 3 51/53 4/7 20/28 491	29 4 <b>50/52</b> 1/2 8/18 402	16 3 28/31 0/1 26/30 310	14 1 31/33 0/0 35/42 334	29 1 <b>39/41</b> <b>0/5</b> <b>22/24</b> <b>381</b>	25 2 29/31 3/5 14/16 299	20 2 27/27 0/1 19/22 254	22 3 41/41 0/0 25/29 362	17 9 <b>35/35</b> 1/1 25/31 330	22 4 34/34 0/0 29/32 325	24 3 38/38 1/2 24/26 356	16 4 37/37 1/2 27/32 354	13 4 40/40 1/1 29/33 375	9 2 28/28 0/0 35/39 301	13 8 32/32 3/3 22/28 324	20 5 <b>30/32</b> <b>0/1</b> 23/29 299	27 2 <b>39/39</b> 1/2 19/27 344	30 7 43/44 3/4 32/37 435	22 4 36/36 2/6 25/31 367	23 4 34/35 3/4 20/28 336	18 6 <b>37/38</b> <b>0/0</b> <b>27/33</b> <b>346</b>	23 4 43/43 1/3 21/25 392
OPP FIRST DOWNS         331         391         335         298         323         326         323         326         323         276         268         329         294         318         275         297         300         215         300           Rushing         90         113         95         98         66         70         101         119         108         122         114         210         187         214         210         187         214         210         187         211         191         210         187         217         25         30         29         25         29         19         26           OPP VARDS GAINED 5607         6372         5732         5,345         5,246         5,475         5,966         5,407         5,999         5,66         266         266         266         2616         306         710         310.3         31.43         34.4         3.424         4.24         4.44         4.44         4.44         4.44         4.44         4.45         4.46         11.44         1.431         1.390         1.550           Arg pr Game         84.5         10.42         1.433         3.67         3.42	Passing Returns EXTRA-PT KICKS 2-PT CONVERSIONS FIELD GOALS/FGA POINTS SCORED TURNOVER DIFF.	22 4 43/47 5 2/2 26/32 419 -3	33 3 51/53 4/7 20/28 491	29 4 <b>50/52</b> 1/2 8/18 402 +6	16 3 28/31 0/1 26/30 310 -1	14 1 31/33 0/0 35/42 334 -4	29 1 <b>39/41</b> <b>0/5</b> <b>22/24</b> <b>381</b> <b>0</b>	25 2 29/31 3/5 14/16 299 -14	20 2 27/27 0/1 19/22 254 -10	22 3 41/41 0/0 25/29 362 0 1999–2	17 9 35/35 1/1 25/31 330 -4 021 TIT	22 4 <b>34/34</b> <b>0/0</b> <b>29/32</b> <b>325</b> +1	24 3 38/38 1/2 24/26 356 -4 EFENS	16 4 37/37 1/2 27/32 354 -4	13 4 40/40 1/1 29/33 375 +14	9 2 88/28 0/0 35/39 301 0	13 8 32/32 3/3 22/28 324	20 5 <b>30/32</b> <b>0/1</b> <b>23/29</b> <b>299</b> -6	27 2 39/39 1/2 19/27 344 -1	30 7 43/44 3/4 32/37 435 +13	22 4 36/36 2/6 25/31 367 +4	23 4 34/35 3/4 20/28 336	18 6 37/38 0/0 27/33 346 0	23 4 43/43 1/3 21/25 392 +19
Rushing         90         113         95         98         68         70         101         109         108         122         111         107         89         81         80         121         89         99         79         75         79         62         81           Penalty         37         31         27         18         24         27         192         211         191         210         187         24         20         25         25         29         192         124         192           OPP RUSHOR         5607         6372         5752         533         524         5720         533         524         5420         5351         374         375         365         682         685         691         610         197         129         1424         431         1303         1424         143         171         160         1471         160         1471         160         1471         160         1471         160         1471         160         1471         140         146         118         180         160         310.3         310.3         310.3         310.3         310.3         310.3         310.3     <	Passing Returns EXTRA-PT KICKS 2-PT CONVERSIONS FIELD GOALS/FGA POINTS SCORED TURNOVER DIFF. DEFENSE	22 4 43/47 2/2 26/32 419 -3 2021	33 3 51/53 4/7 20/28 491 +11 2020	29 4 50/52 1/2 8/18 402 +6 2019	16 3 28/31 0/1 26/30 310 -1 2018	14 1 31/33 0/0 35/42 334 -4 2017	29 1 39/41 0/5 22/24 381 0 2016	25 2 29/31 3/5 14/16 299 -14 2015	20 2 27/27 0/1 19/22 254 -10 2014	22 3 41/41 0/0 25/29 362 0 1999–2 2013	17 9 35/35 1/1 25/31 330 -4 021 TIT 2012	22 4 34/34 0/0 29/32 325 +1 ANS - D 2011	24 3 38/38 1/2 24/26 356 -4 EFENS 2010	16 4 37/37 1/2 27/32 354 -4 E 2009	13 4 40/40 1/1 29/33 375 +14 2008	9 28/28 0/0 35/39 301 0 2007	13 8 32/32 3/3 22/28 324 +2 2006	20 5 <b>30/32</b> <b>0/1</b> <b>23/29</b> <b>299</b> <b>-6</b> <b>2005</b>	27 2 39/39 1/2 19/27 344 -1 2004	30 7 43/44 3/4 32/37 435 +13 2003	22 4 36/36 2/6 25/31 367 +4	23 4 34/35 3/4 20/28 336 -4 2001	18 6 37/38 0/0 27/33 346 0 2000	23 4 43/43 1/3 21/25 392 +19
Passing         204         247         213         182         231         27         192         211         191         210         187         214         210         166         165         181         180         180         167         197         192         134         193           Pen VARDS GAINE 5607         6372         572         532         534         524         596         500         599         5682         586         566         4698         466         575         574         491         4964         575         5814         524         524         524         526         595         510         510         510         510         510         510         510         510         510         510         510         510         510         510         510         506         293.6	Passing Returns EXTRA-PT KICKS 2-PT CONVERSIONS FIELD GOALS/FGA POINTS SCORED TURNOVER DIFF. DEFENSE POINTS ALLOWED	22 4 43/47 5 2/2 26/32 419 -3 2021 354	33 3 51/53 4/7 20/28 491 +11 2020 439	29 4 <b>50/52</b> 1/2 8/18 402 +6 2019 331	16 3 28/31 0/1 26/30 310 -1 2018 303	14 1 31/33 0/0 35/42 334 -4 2017 356	29 1 39/41 0/5 22/24 381 0 2016 378	25 2 29/31 3/5 14/16 299 -14 2015 423	20 2 27/27 0/1 19/22 254 -10 2014 438	22 3 41/41 0/0 25/29 362 0 1999–2 2013 381	17 9 35/35 1/1 25/31 330 -4 021 TIT. 2012 471	22 4 34/34 0/0 29/32 325 +1 ANS - <u>D</u> 2011 317	24 3 38/38 1/2 24/26 356 -4 EFENS 2010 339	16 4 37/37 1/2 27/32 354 -4 2009 402	13 4 40/40 1/1 29/33 375 +14 2008 234	9 28/28 0/0 35/39 301 0 2007 297	13 8 32/32 3/3 22/28 324 +2 2006 400	20 5 <b>30/32</b> <b>23/29</b> <b>299</b> <b>-6</b> 2005 421	27 2 39/39 1/2 19/27 344 -1 2004 439	30 7 43/44 32/37 435 +13 2003 324	22 4 36/36 2/6 25/31 367 +4 2002 324	23 4 34/35 3/4 20/28 336 -4 2001 388	18 6 37/38 27/33 346 0 2000 191	23 4 43/43 1/3 21/25 392 +19 1999 324
Penaly         37         31         27         18         24         27         30         26         26         35         24         29         23         27         25         30         29         25         29         19         26           OPP RARDS GAINED 5607         5752         5334         5285         5475         5483         550         4598         5652         5493         5936         3997         319.4         37.8         306.4         310.3         310.4         37.8         306.4         310.4         37.8         306.4         310.4         37.8         310.4         37.8         310.4         37.8         310.4         37.8         310.4         37.8         310.4         37.8         310.4         37.8         310.4         37.8         310.4         37.8         310.4         310.	Passing Returns EXTRA-PT KICKS 2-PT CONVERSIONS FIELD GOALS/FGA POINTS SCORED TURNOVER DIFF. DEFENSE POINTS ALLOWED OPP FIRST DOWNS	22 4 43/47 2/2 26/32 419 -3 2021 354 331	33 3 51/53 4/7 20/28 491 +11 2020 439 391	29 4 50/52 1/2 8/18 402 +6 2019 331 335	16 3 28/31 0/1 26/30 310 -1 2018 303 298	14 1 31/33 0/0 35/42 334 -4 2017 356 323	29 1 39/41 0/5 22/24 381 0 2016 378 324	25 2 29/31 3/5 14/16 299 -14 2015 423 317	20 2 27/27 0/1 19/22 254 -10 2014 438 357	22 3 41/41 0/0 25/29 362 0 1999–2 2013 381 329	17 9 <b>35/35</b> 1/1 <b>25/31</b> <b>330</b> -4 <b>021 TIT</b> 2012 471 <b>358</b>	22 4 34/34 0/0 29/32 325 +1 ANS - D 2011 317 324	24 3 38/38 1/2 24/26 356 -4 EFENS 2010 339 356	16 4 37/37 1/2 27/32 354 -4 2009 402 323	13 4 40/40 1/1 29/33 375 +14 2008 234 276	9 28/28 0/0 35/39 301 0 2007 297 268	13 8 32/32 3/3 22/28 324 +2 2006 400 329	20 5 <b>30/32</b> <b>23/29</b> <b>299</b> <b>-6</b> <b>2005</b> <b>421</b> <b>294</b>	27 2 39/39 1/2 19/27 344 -1 2004 439 318	30 7 43/44 32/37 435 +13 2003 324 275	22 4 36/36 2/6 25/31 367 +4 2002 324 297	23 4 34/35 3/4 20/28 336 -4 2001 388 300	18 6 37/38 0/0 27/33 346 0 2000 191 215	23 4 43/43 1/3 21/25 392 +19 1999 324 300
Avg per Game         329.8         398.3         359.5         333.4         328.0         357.5         342.2         373.0         37.9         35.1         367.7         365.6         293.6         293.6         291.6         369.7         319.4         357.8         306.3         310.3         344.7         238.4         327.8           OPP RUSHING(net)         1438         120.8         1,413         1,797         2,195         1,851         1,711         1,502         1,424         1,413         1,300         1,550           Avg per Game         84.6         120.8         10.45         116.4         88.8         81.3         112.3         117.2         112.2         127.2         128.3         115.7         106.9         93.9         92.4         144.6         118.4         119.8         80.9         80.9         80.4         86.9         90.9           Yards per Rush         3.9         4.5         4.0         3.773         3.612         24.92         4.13         3.00         3.67         3.60         3.69         3.69         3.69         3.60         3.61         4.02         4.03         3.69         3.60         3.60         3.6         4.0         3.69         3.61	Passing Returns EXTRA-PT KICKS 2-PT CONVERSIONS FIELD GOALS/FGA POINTS SCORED TURNOVER DIFF. DEFENSE POINTS ALLOWED OPP FIRST DOWNS Rushing	22 4 3/47 2/2 26/32 419 -3 2021 354 331 90	33 3 51/53 4/7 20/28 491 +11 2020 439 391 113	29 4 50/52 8/18 402 +6 2019 331 335 95	16 3 28/31 0/1 26/30 310 -1 2018 303 298 98	14 1 31/33 0/0 35/42 334 -4 2017 356 323 68	29 1 39/41 0/5 22/24 381 0 2016 378 324 70	25 2 9/31 3/5 14/16 299 -14 2015 423 317 101	20 2 27/27 0/1 19/22 254 -10 2014 438 357 119	22 3 41/41 0/0 25/29 362 0 1999–2 2013 381 329 108	17 9 35/35 1/1 25/31 330 -4 021 TIT. 2012 471 358 122	22 4 34/34 0/0 29/32 325 +1 ANS - <u>D</u> 2011 317 324 111	24 3 38/38 1/2 24/26 356 -4 EFENS 2010 339 356 107	16 4 37/37 1/2 27/32 354 -4 2009 402 323 89	13 4 40/40 1/1 29/33 375 +14 2008 234 276 81	9 28/28 0/0 35/39 301 0 2007 297 268 80	13 8 32/32 3/3 22/28 324 +2 2006 400 329 121	20 5 <b>30/32</b> <b>23/29</b> <b>299</b> <b>-6</b> <b>2005</b> <b>421</b> <b>294</b> 89	27 2 39/39 1/2 19/27 344 -1 2004 439 318 99	30 7 43/44 3/4 32/37 435 +13 2003 324 275 79	22 4 36/36 2/6 25/31 367 +4 2002 324 297 75	23 4 34/35 3/4 20/28 336 -4 2001 388 300 79	18 6 37/38 0/0 27/33 346 0 2/00 191 2000 191 215 62	23 4 43/43 1/3 21/25 392 +19 324 300 81
OPF RUSHING(net)         1438         1933         1672         1,863         1,420         1,413         1,797         2,195         1,795         2,035         2,035         1,851         1,711         1,502         1,424         1,424         1,431         1,390         1,550           Avg per Game         84.6         120.8         104.5         116.4         88.8         88.3         112.3         137.2         112.2         127.2         128.3         115.7         106.9         93.9         92.4         14.46         118.4         119.8         80.0         89.0         80.0         50.0         50.0         50.0         50.0         <	Passing Returns EXTRA-PT KICKS 2-PT CONVERSIONS FIELD GOALS/FGA POINTS SCORED TURNOVER DIFF. DEFENSE POINTS ALLOWED OPP FIRST DOWNS Rushing Passing	22 4 3/47 2/2 26/32 419 -3 2021 354 331 90 204	33 3 51/53 4/7 20/28 491 +11 2020 439 391 113 247	29 4 <b>50/52</b> <b>1/2</b> <b>8/18</b> <b>402</b> <b>+6</b> <b>2019</b> <b>331</b> <b>335</b> 95 213	16 3 <b>28/31</b> <b>0/1</b> <b>26/30</b> <b>310</b> <b>-1</b> <b>2018</b> <b>303</b> <b>298</b> 98 182	14 1 31/33 0/0 35/42 334 -4 2017 356 323 68 231	29 1 39/41 0/5 22/24 381 0 2016 378 324 70 227	25 2 3/5 14/16 299 -14 2015 423 317 101 192	20 2 27/27 0/1 19/22 254 -10 2014 438 357 119 211	22 3 41/41 0/0 25/29 362 0 1999–2 2013 381 329 108 191	17 9 35/35 1/1 25/31 330 -4 021 TIT 2012 471 358 122 210	22 4 34/34 0/0 29/32 325 +1 ANS - D 2011 317 324 111 187	24 3 38/38 1/2 24/26 356 -4 EFENS 2010 339 356 107 214	16 4 37/37 1/2 27/32 354 -4 2009 402 323 89 210	13 4 1/1 29/33 375 +14 2008 234 234 276 81 166	9 28/28 0/0 35/39 301 0 2007 297 268 80 165	13 8 32/32 3/3 22/28 324 +2 2006 400 329 121 181	20 5 <b>30/32</b> <b>0/1</b> <b>23/29</b> <b>299</b> <b>-6</b> <b>2005</b> <b>421</b> <b>294</b> 89 180	27 2 39/39 1/2 19/27 344 -1 2004 439 318 99 189	30 7 43/44 3/4 435 +13 2003 324 275 79 167	22 4 36/36 25/31 367 +4 2002 324 297 75 197	23 4 34/35 3/4 20/28 336 -4 2001 388 300 79 192	18 6 27/38 27/33 346 0 2000 191 215 62 134	23 4 43/43 1/3 21/25 392 +19 324 300 81 193
Avg per Game       84.6       120.8       104.5       116.4       88.8       88.3       112.3       137.2       112.2       122.1       128.3       115.7       106.9       93.9       92.4       144.6       118.4       119.8       80.9       90.0       89.4       66.9       96.9         Yards per Rush       3.9       4.5       4.0       4.3       3.6       4.0       3.9       4.3       4.0       4.2       4.5       3.9       4.3       3.7       4.0       4.6       4.8       3.8       3.8       3.5       3.6       4.0         OPP PASING(net)       4169       4408       4311       8.8       8.9       9.0       89.4       66.9       69.9         Avg per Game       245.2       277.4       255.0       216.9       239.3       269.2       229.9       235.8       25.8       24.8       3.09       3.09       3.09       2.2       25.1       201.0       237.9       25.4       21.3       25.3       151.5       230.9       23.6       326       39.7       36.2       26.0       55.6       61.3       63.2       63.0       63.2       63.0       63.2       63.0       63.2       63.0       63.2       65.	Passing Returns EXTRA-PT KICKS 2-PT CONVERSIONS FIELD GOALS/FGA POINTS SCORED TURNOVER DIFF. DEFENSE POINTS ALLOWED OPP FIRST DOWNS Rushing Passing Penalty	22 4 43/47 2/2 26/32 419 -3 2021 354 331 90 204 37 20607	33 3 51/53 4/7 20/28 491 +11 2020 439 391 113 247 31 6372	29 4 50/52 8/18 402 +6 2019 331 335 95 213 27 27 5752	16 3 28/31 0/1 26/30 310 -1 2018 303 298 98 182 18 182 18 5,334	14 1 31/33 0/0 35/42 334 -4 2017 356 323 68 231 24 5,248	29 1 39/41 22/24 381 0 2016 378 324 70 227 27 27 5,720	25 2 3/5 14/16 299 -14 2015 423 317 101 192 24 5,475	20 2 27/27 0/1 19/22 254 -10 2014 438 357 119 211 27 5,968	22 3 41/41 0/0 25/29 362 0 1999–2 2013 381 329 108 191 30 5,407	17 9 35/35 1/1 25/31 330 -4 021 TIT 2012 471 358 122 210 26 5,999	22 4 34/34 0/0 29/32 325 +1 ANS - D 2011 317 324 111 187 26 5,682	24 3 38/38 1/2 24/26 356 -4 EFENS 2010 339 356 107 214 35 5,883	16 4 37/37 1/2 27/32 354 -4 2009 402 323 89 210 24 5,850	13 4 40/40 1/1 29/33 375 +14 2008 234 234 276 81 166 29 4,698	9 28/28 30/0 35/39 301 0 2007 297 268 80 165 23 4,665	13 8 32/32 3/3 22/28 324 +2 2006 400 329 121 181 27 5,915	20 5 <b>30/32</b> <b>23/29</b> <b>299</b> <b>-6</b> <b>2005</b> <b>421</b> <b>294</b> 89 180 25 <b>5,110</b>	27 2 39/39 1/2 19/27 344 -1 2004 439 308 99 189 300 5,724	30 7 43/44 3/4 435 +13 2003 324 275 79 167 29 4,901	22 4 36/36 25/31 367 +4 2002 324 297 75 197 25 4,964	23 4 34/35 3/4 20/28 336 -4 2001 388 380 79 192 29 5,515	18 6 37/38 27/33 346 0 27/33 346 0 191 215 62 134 19 3,814	23 4 43/43 1/3 21/25 392 +19 399 324 300 81 193 26 5,245
Rushes         368         427         415         429         398         356         462         515         446         483         461         474         402         403         369         506         449         421         342         372         405         387         383           OPP PASSING(net)         4169         443         4.0         4.3         4.0         4.2         4.3         3.7         4.0         4.6         4.2         4.6         3.8         3.8         3.5         3.6         4.0           OPP PASSING(net)         4169         4439         4080         3.471         3.678         3.773         3.612         3.964         3.629         4.032         4.139         3.167         3.602         3.216         3.80         3.80         3.80         3.80         3.80         3.80         3.612         3.90         4.33         3.77         4.00         4.03         4.13         3.17         3.602         3.216         3.80         3.80         3.80         3.80         3.80         3.80         3.80         3.80         3.80         3.80         3.80         3.80         3.80         3.80         3.80         3.80         3.80         3.80	Passing Returns EXTRA-PT KICKS 2-PT CONVERSIONS FIELD GOALS/FGA POINTS SCORED TURNOVER DIFF. DEFENSE POINTS ALLOWED OPP FIRST DOWNS Rushing Passing Penalty OPP YARDS GAINED Avg per Game	22 4 3/47 2/2 26/32 419 -3 2021 354 331 90 204 37 204 37 205607 329.8	33 3 51/53 4/7 20/28 491 +11 2020 439 391 113 247 31 6372 398.3	29 4 50/52 8/18 402 +6 2019 331 335 95 213 27 213 27 5752 359.5	16 3 28/31 0/1 26/30 310 -1 2018 303 298 98 182 18 182 18 5,334 333.4	14 1 31/33 0/0 35/42 334 -4 2017 356 323 68 231 24 24 5,248 328.0	29 1 39/41 22/24 381 0 2016 378 324 70 227 27 27 5,720 357.5	25 2 3/5 14/16 299 -14 2015 423 317 101 192 24 5,475 342.2	20 2 27/27 0/1 19/22 254 -10 2014 438 357 119 211 27 5,968 373.0	22 3 41/41 0/0 25/29 362 0 1999–2 2013 381 329 108 191 300 5,407 337.9	17 9 35/35 1/1 25/31 330 -4 021 TIT 2012 471 358 122 210 26 5,999 374.9	22 4 <b>34/34</b> <b>0/0</b> <b>29/32</b> <b>325</b> +1 <b>ANS - D</b> <b>2011</b> <b>317</b> <b>324</b> 111 187 26 <b>5,682</b> 355.1	24 3 38/38 1/2 24/26 356 -4 EFENS 2010 339 356 107 214 35 5,883 367.7	16 4 37/37 1/2 27/32 354 -4 2009 402 323 89 210 24 210 24 5,850 365.6	13 4 <b>40/40</b> <b>1/1</b> <b>29/33</b> <b>375</b> <b>+14</b> <b>2008</b> <b>234</b> <b>236</b> 81 166 29 <b>4,698</b> 293.6	9 28/28 30/0 35/39 301 0 2007 297 268 80 165 23 4,665 291.6	13 8 32/32 3/3 22/28 324 +2 2006 400 329 121 181 27 181 27 5,915 369.7	20 5 <b>30/32</b> <b>23/29</b> <b>299</b> <b>-6</b> <b>2005</b> <b>421</b> <b>294</b> 89 180 25 180 25 <b>5,110</b> 319.4	27 2 39/39 1/2 19/27 344 -1 2004 439 439 308 309 189 300 5,724 357.8	30 7 43/44 32/37 435 +13 2003 324 275 79 167 29 4,901 306.3	22 4 36/36 2/6 25/31 367 +4 2002 324 297 75 197 25 4,964 310.3	23 4 3/435 3/4 20/28 336 -4 2001 388 300 79 192 29 192 29 5,515 344.7	18 6 27/33 346 0 27/33 346 0 191 215 62 134 19 3,814 238.4	23 4 43/43 1/3 21/25 392 +19 392 324 300 81 193 26 5,245 327.8
Yards per Rush         3.9         4.5         4.0         4.3         3.6         4.0         3.9         4.3         3.7         4.0         4.6         4.2         4.6         3.8         3.8         3.5         3.6         4.0           OPP PASSING(net)         4169         4439         4000         3.471         3.828         4.307         3.678         3.773         3.612         3.964         3.622         4.139         3.16         3.187         3.602         3.216         3.807         3.605         3.54         4.084         2.424         3.695           Avg per Game         24.5.2         27.7.4         25.50         216.9         29.9         235.8         25.5         247.8         226.8         25.0         25.6         25.0         25.7         10.0         27.9         25.4         25.0         25.7         29.0         25.8         25.9         26.0         5.87         5.00         4.50         4.00         32.0         4.00         32.0         4.00         33.0         32.0         4.00         32.0         4.00         32.0         4.00         32.0         6.0.0         6.3.5         6.0.0         6.0.3         5.6.7         5.19         5.0.0         5.0.0	Passing Returns EXTRA-PT KICKS 2-PT CONVERSIONS FIELD GOALS/FGA POINTS SCORED TURNOVER DIFF. DEFENSE POINTS ALLOWED OPP FIRST DOWNS Rushing Passing Penalty OPP YARDS GAINEE Avg per Game OPP RUSHING(net)	22 4 3/47 2/2 26/32 419 -3 2021 354 331 90 204 37 204 37 5607 329.8 1438	33 3 51/53 4/7 20/28 491 +11 2020 439 391 113 247 31 6372 398.3 1933	29 4 50/52 8/18 402 +6 2019 331 335 95 213 27 5752 359.5 1672	16 3 28/31 0/1 26/30 310 -1 2018 303 298 98 182 18 5,334 333.4 1,863	14 1 31/33 0/0 35/42 334 -4 2017 356 323 68 231 24 5,248 328.0 1,420	29 1 39/41 22/24 381 0 2016 378 324 70 227 27 27 5,720 357.5 1,413	25 2 3/5 14/16 299 -14 2015 423 317 101 192 24 5,475 342.2 1,797	20 2 27/27 0/1 19/22 254 -10 2014 438 357 119 211 27 5,968 373.0 2,195	22 3 41/41 0/0 25/29 362 0 1999–2 2013 381 329 108 191 30 5,407 337.9 1,795	17 9 35/35 1/1 25/31 330 -4 021 TIT 2012 471 358 122 210 26 5,999 374.9 2,035	22 4 34/34 0/0 29/32 325 +1 ANS - D 2011 317 324 111 187 26 5,682 355.1 2,053	24 3 38/38 1/2 24/26 356 -4 EFENS 2010 339 356 107 214 35 5,883 367.7 1,851	16 4 37/37 1/2 27/32 354 -4 2009 402 323 89 210 24 5,850 365.6 1,711	13 4 40/40 1/1 29/33 375 +14 2008 234 276 81 166 29 4,698 293.6 1,502	9 28/28 35/39 301 0 2007 297 268 80 165 23 4,665 291.6 1,478	13 8 32/32 3/3 22/28 324 +2 2006 400 329 121 181 27 5,915 369.7 2,313	20 5 30/32 23/29 299 -6 2005 421 294 89 180 25 5,110 319.4 1,894	27 2 39/39 1/2 19/27 344 -1 2004 439 308 99 189 30 5,724 357.8 1,917	30 7 43/44 32/37 435 +13 2003 324 275 79 167 29 4,901 306.3 1,295	22 4 36/36 2/6 25/31 367 +4 2002 324 297 75 197 25 4,964 310.3 1,424	23 4 3/435 3/4 20/28 336 -4 2001 388 300 79 192 29 5,515 344.7 1,431	18 6 37/38 0/0 27/33 346 0 2000 191 215 62 134 19 3,814 238.4 1,390	23 4 43/43 1/3 21/25 392 +19 1999 324 300 81 193 26 5,245 327.8 1,550
OPP PASSING(net)         4169         4439         4080         3,471         3,828         4,307         3,678         3,773         3,612         3,964         3,629         4,032         4,139         3,196         3,187         3,602         3,216         3,807         3,606         3,540         4,084         2,424         3,695           Avg per Game         245.2         277.4         255.0         216.9         239.3         269.2         229.9         235.8         225.8         247.8         268.8         252.0         258.7         199.8         199.2         225.1         201.0         237.9         254.5         555         544         344         345         335         296         333         332         339         328         242         312           Pact Completed         62.9         67.1         64.1         34.0         39         39         36         39         28         40         32         44         400         26 <td>Passing Returns EXTRA-PT KICKS 2-PT CONVERSIONS FIELD GOALS/FGA POINTS SCORED TURNOVER DIFF. DEFENSE POINTS ALLOWED OPP FIRST DOWNS Rushing Passing Penalty OPP YARDS GAINED Avg per Game OPP RUSHING(net) Avg per Game</td> <td>22 4 43/47 26/32 26/32 419 -3 2021 354 354 354 354 30 204 37 204 37 204 37 204 37 84.6</td> <td>33 3 51/53 4/7 20/28 491 +11 2020 439 391 113 247 31 6372 398.3 1933 120.8</td> <td>29 4 50/52 8/18 402 +6 2019 331 335 95 213 27 5752 359.5 1672 104.5</td> <td>16 3 28/31 0/1 26/30 310 -1 2018 303 298 182 18 5,334 333.4 1,863 116.4</td> <td>14 1 31/33 35/42 334 -4 2017 356 328 68 231 24 5,248 328.0 1,420 88.8</td> <td>29 1 39/41 22/24 381 0 2016 378 324 70 227 27 27 5,720 357.5 1,413 88.3</td> <td>25 2 3/5 14/16 299 -14 2015 423 317 101 192 24 5,475 342.2 1,797 112.3</td> <td>20 2 27/27 0/1 19/22 254 -10 2014 438 357 119 211 27 5,968 373.0 2,195 137.2</td> <td>22 3 41/41 0/0 25/29 362 0 1999–2 2013 381 329 108 191 30 5,407 337.9 1,795 112.2</td> <td>17 9 35/35 1/1 25/31 330 -4 021 TIT 2012 471 358 122 210 26 5,999 374.9 2,035 127.2</td> <td>22 4 34/34 0/0 29/32 325 +1 ANS - D 2011 317 327 317 317 317 317 317 326 5,682 355.1 2,053 128.3</td> <td>24 3 38/38 1/2 24/26 356 -4 EFENS 2010 339 356 107 214 35 5,883 367.7 1,851 115.7</td> <td>16 4 37/37 1/2 27/32 354 -4 2009 402 323 89 210 24 5,850 365.6 1,711 106.9</td> <td>13 4 29/33 375 +14 2008 234 276 81 166 29 4,698 293.6 1,502 93.9</td> <td>9 28/28 35/39 301 0 2007 297 268 80 165 23 4,665 291.6 1,478 92.4</td> <td>13 8 32/32 3/3 22/28 324 +2 2006 400 329 121 181 27 5,915 369.7 2,313 144.6</td> <td>20 5 <b>30/32</b> <b>23/29</b> <b>299</b> <b>-6</b> <b>2005</b> <b>421</b> <b>294</b> 89 180 25 <b>5,110</b> 319.4 <b>1,894</b> 118.4</td> <td>27 2 39/39 1/2 19/27 344 -1 2004 439 308 309 189 30 5,724 357.8 1,917 119.8</td> <td>30 7 43/44 32/37 435 +13 2003 324 275 79 167 29 4,901 306.3 1,295 80.9</td> <td>22 4 36/36 25/31 367 +4 2002 324 297 75 197 25 4,964 310.3 1,424 89.0</td> <td>23 4 3/435 3/4 20/28 336 -4 2001 388 300 79 192 29 5,515 344.7 1,431 89.4</td> <td>18 6 37/38 9/0 27/33 346 0 2000 191 215 62 134 19 3,814 238.4 1,390 86.9</td> <td>23 4 43/43 1/3 21/25 392 +19 392 392 40 392 324 300 81 193 26 5,245 327.8 327.8 1,550 96.9</td>	Passing Returns EXTRA-PT KICKS 2-PT CONVERSIONS FIELD GOALS/FGA POINTS SCORED TURNOVER DIFF. DEFENSE POINTS ALLOWED OPP FIRST DOWNS Rushing Passing Penalty OPP YARDS GAINED Avg per Game OPP RUSHING(net) Avg per Game	22 4 43/47 26/32 26/32 419 -3 2021 354 354 354 354 30 204 37 204 37 204 37 204 37 84.6	33 3 51/53 4/7 20/28 491 +11 2020 439 391 113 247 31 6372 398.3 1933 120.8	29 4 50/52 8/18 402 +6 2019 331 335 95 213 27 5752 359.5 1672 104.5	16 3 28/31 0/1 26/30 310 -1 2018 303 298 182 18 5,334 333.4 1,863 116.4	14 1 31/33 35/42 334 -4 2017 356 328 68 231 24 5,248 328.0 1,420 88.8	29 1 39/41 22/24 381 0 2016 378 324 70 227 27 27 5,720 357.5 1,413 88.3	25 2 3/5 14/16 299 -14 2015 423 317 101 192 24 5,475 342.2 1,797 112.3	20 2 27/27 0/1 19/22 254 -10 2014 438 357 119 211 27 5,968 373.0 2,195 137.2	22 3 41/41 0/0 25/29 362 0 1999–2 2013 381 329 108 191 30 5,407 337.9 1,795 112.2	17 9 35/35 1/1 25/31 330 -4 021 TIT 2012 471 358 122 210 26 5,999 374.9 2,035 127.2	22 4 34/34 0/0 29/32 325 +1 ANS - D 2011 317 327 317 317 317 317 317 326 5,682 355.1 2,053 128.3	24 3 38/38 1/2 24/26 356 -4 EFENS 2010 339 356 107 214 35 5,883 367.7 1,851 115.7	16 4 37/37 1/2 27/32 354 -4 2009 402 323 89 210 24 5,850 365.6 1,711 106.9	13 4 29/33 375 +14 2008 234 276 81 166 29 4,698 293.6 1,502 93.9	9 28/28 35/39 301 0 2007 297 268 80 165 23 4,665 291.6 1,478 92.4	13 8 32/32 3/3 22/28 324 +2 2006 400 329 121 181 27 5,915 369.7 2,313 144.6	20 5 <b>30/32</b> <b>23/29</b> <b>299</b> <b>-6</b> <b>2005</b> <b>421</b> <b>294</b> 89 180 25 <b>5,110</b> 319.4 <b>1,894</b> 118.4	27 2 39/39 1/2 19/27 344 -1 2004 439 308 309 189 30 5,724 357.8 1,917 119.8	30 7 43/44 32/37 435 +13 2003 324 275 79 167 29 4,901 306.3 1,295 80.9	22 4 36/36 25/31 367 +4 2002 324 297 75 197 25 4,964 310.3 1,424 89.0	23 4 3/435 3/4 20/28 336 -4 2001 388 300 79 192 29 5,515 344.7 1,431 89.4	18 6 37/38 9/0 27/33 346 0 2000 191 215 62 134 19 3,814 238.4 1,390 86.9	23 4 43/43 1/3 21/25 392 +19 392 392 40 392 324 300 81 193 26 5,245 327.8 327.8 1,550 96.9
Passes Att.       628       630       598       533       605       635       502       545       545       564       591       625       604       575       569       530       470       524       546       562       559       466       557         Completed       395       423       386       337       369       388       319       347       344       374       369       410       404       342       349       335       296       333       332       339       328       242       312         Pct Completed       62.9       67.1       64.5       63.2       61.0       61.1       63.5       63.7       63.1       66.3       62.4       65.6       66.9       59.5       61.3       63.2       63.0       63.5       60.8       60.3       58.7       54       54         Yards Lost       316       154       276       248       400       32       44       400       26       41       32       38       40       32       25       54       54       54       557       569       50.5       61.3       63.2       63.0       63.5       50.0       53.3       332	Passing Returns EXTRA-PT KICKS 2-PT CONVERSIONS FIELD GOALS/FGA POINTS SCORED TURNOVER DIFF. DEFENSE POINTS ALLOWED OPP FIRST DOWNS Rushing Passing Penalty OPP YARDS GAINED Avg per Game RUSHING(net) Avg per Game Rushes	22 4 43/47 2/2 26/32 419 -3 2021 354 331 90 204 37 204 37 5607 329.8 84.6 368	33 3 51/53 4/7 20/28 491 +11 2020 439 391 113 247 31 6372 398.3 1933 120.8 427	29 4 50/52 8/18 402 +6 2019 331 335 95 213 27 5752 359.5 1672 104.5 415	16 3 28/31 0/1 26/30 310 -1 2018 303 298 98 182 18 303 298 98 182 18 5,334 333.4 1,863 116.4 429	14 1 31/33 0/0 35/42 334 -4 2017 356 323 68 231 24 5,248 328.0 1,420 88.8 398	29 1 <b>39/41</b> <b>0/5</b> <b>22/24</b> <b>381</b> <b>0</b> <b>2016</b> <b>378</b> <b>324</b> 70 227 27 27 <b>5,720</b> <b>357</b> .5 <b>1,413</b> 88.3 356	25 2 3/5 14/16 299 -14 2015 423 317 101 192 24 5,475 342.2 1,797 112.3 462	20 2 27/27 0/1 19/22 254 -10 2014 438 357 119 211 27 5,968 373.0 2,195 137.2 515	22 3 41/41 0/0 25/29 362 0 1999–2 2013 381 329 108 191 300 5,407 337.9 1,795 112.2 446	17 9 35/35 1/1 25/31 330 -4 021 TIT 2012 471 358 122 210 26 5,999 374.9 2,035 127.2 483	22 4 <b>34/34</b> <b>0/0</b> <b>29/32</b> <b>325</b> +1 <b>ANS - D</b> <b>2011</b> <b>317</b> <b>324</b> 111 187 <b>5,682</b> <b>355.1</b> <b>2,053</b> 128.3 461	24 3 38/38 1/2 24/26 356 -4 2010 339 356 107 214 35 5,883 367.7 1,851 115.7 474	16 4 37/37 1/2 27/32 354 -4 2009 402 323 89 210 24 2 2 5,850 365.6 1,711 106.9 402	13 4 40/40 1/1 29/33 375 +14 2008 234 234 276 81 166 29 4,698 293.6 1,502 93.9 403	9 28/28 0/0 35/39 301 0 2007 297 268 80 165 23 4,665 291.6 1,478 92.4 369	13 8 32/32 3/3 22/28 324 +2 2006 400 329 121 181 27 5,915 369.7 2,313 144.6 506	20 5 30/32 23/29 299 -6 2005 421 294 89 180 25 5,110 319.4 1,894 118.4 449	27 2 39/39 1/2 19/27 344 -1 2004 439 318 99 189 30 5,724 357.8 1,917 119.8 421	30 7 43/44 32/37 435 +13 2003 324 275 79 167 29 167 29 4,901 306.3 1,295 80.9 342	22 4 36/36 25/31 367 +4 2002 324 297 75 197 25 4,964 310.3 1,424 89.0 372	23 4 3/435 3/4 20/28 336 -4 2001 388 300 79 192 29 192 29 5,515 344.7 1,431 89.4 405	18 6 37/38 0/0 27/33 346 0 2000 191 215 62 134 19 19 3,814 238.4 1,390 86.9 387	23 4 43/43 1/3 21/25 392 +19 392 324 300 81 193 26 5,245 327.8 1,550 96.9 383
Completed       395       423       386       337       369       388       319       347       344       374       369       410       404       342       349       335       296       333       332       339       328       242       312         Pct Completed       62.9       67.1       64.5       63.2       61.0       61.1       63.5       63.7       63.1       66.3       62.4       65.6       66.9       59.5       61.3       63.2       63.0       63.5       60.8       60.3       58.7       51.9       56.0         Sacked       43       19       43       39       43       40       39       39       36       39       28       40       32       44       40       26       41       32       38       40       32       55       54         Yards Lost       316       154       14       11       12       13       19       11       17       20       20       22       17       9       18       21       18       13       17       16         Yards Returned       128       189       154       68       164       122       113       35<	Passing Returns EXTRA-PT KICKS 2-PT CONVERSIONS FIELD GOALS/FGA POINTS SCORED TURNOVER DIFF. DEFENSE POINTS ALLOWED OPP FIRST DOWNS Rushing Passing Penalty OPP YARDS GAINED Avg per Game Rushes Yards per Rush	22 4 3/47 26/32 26/32 419 -3 -3 -3 -3 -3 -3 -3 -3 -3 -3 -3 -3 -3	33 3 51/53 4/7 20/28 491 +11 2020 439 391 113 247 31 6372 398.3 1933 120.8 427 4.5	29 4 50/52 8/18 402 +6 2019 331 335 95 213 27 275 5752 359.5 1672 104.5 415 4.0	16 3 28/31 0/1 26/30 310 -1 2018 303 298 98 182 182 182 182 333.4 1,863 116.4 429 4.3	14 1 31/33 0/0 35/42 334 -4 -4 -4 -4 -4 -4 -2 -2 -2 -2 -2 -2 -2 -2 -2 -2	29 1 39/41 0/5 22/24 381 0 2016 378 324 70 227 27 5,720 357.5 1,413 356 4,0	25 2 3/5 14/16 299 -14 2015 423 317 101 192 24 5,475 342.2 1,797 112.3 462 3.9	20 27/27 0/1 19/22 254 -10 2014 438 357 119 211 27 5,968 373.0 2,195 137.2 5,15 4,3	22 3 41/41 0/0 25/29 362 0 1999–2 2013 381 329 108 191 337.9 1,795 1,795 446 4.0	17 9 35/35 1/1 25/31 330 -4 021 TIT 2012 471 358 122 210 26 5,999 374.9 2,035 5,999 2,035 127.2 483 4.2	22 4 34/34 0/0 29/32 325 +1 ANS - D 2011 317 324 111 187 26 355.1 2,053 128.3 461 4.5	24 38/38 1/2 24/26 356 -4 EFENS 2010 339 356 107 214 35 5,883 367.7 1,851 115.7 474 3.9	16 4 37/37 1/2 27/32 354 -4 2009 402 3053 5,850 365.6 1,711 1,711 1,06.9 402 4,3	13 4 40/40 1/1 29/33 375 +14 2008 234 236 81 166 29 81 166 29 3.9 4,698 293.6 1,502 93.9 403 3.7	9 28/28 35/39 301 0 2007 297 268 80 165 23 6 4,665 291.6 4,625 291.6 4,625 291.6	13 8 32/32 3/3 22/28 324 +2 2006 400 329 121 881 27 5,915 369.7 1,44.6 506 4.6	20 5 30/32 21/2 23/29 -6 -6 -6 -2 -2 -2 -2 -2 -2 -2 -2 -2 -2 -2 -2 -2	27 2 39/39 1/2 19/27 344 -1 2004 439 308 318 99 189 308 5,724 357.8 1,917 119.8 421 4.6	30 7 43/44 32/37 435 +13 2003 324 275 79 167 29 167 29 167 29 169 306.3 306.3 306.3 306.9 342 3.8	22 4 36/36 22/6 25/31 367 +4 2002 324 297 75 197 25 4,964 310.3 310.3 310.3 31,424 89.0 372 3.8	23 4 34/35 3/4 20/28 336 -4 -4 -4 -2 -2 9 192 29 5,515 344.7 7 9 4,42 5,515 344.7 1,431 8,44 405 3.5	18 6 37/38 0/0 27/33 346 0 2000 191 215 62 134 191 215 62 134 193 86.9 3,814 238.4 1,390 86.9 3,87 3.6	23 4 43/43 1/3 21/25 392 +19 322 324 300 81 193 26 5,245 327.8 1,550 96.9 383 4.0
Pct Completed       62.9       67.1       64.5       63.2       61.0       61.1       63.5       63.7       63.1       66.3       62.4       65.6       66.9       59.5       61.3       63.2       63.0       63.5       60.8       60.3       58.7       51.9       56.0         Sacked       43       19       43       39       43       40       39       39       36       39       28       40       32       44       40       26       41       32       38       40       32       55       54         Yards Lost       316       154       276       248       272       278       271       222       227       241       180       272       224       262       241       148       246       220       223       213       175       337       305         INTERCEPTED BY       16       15       14       11       12       13       19       11       17       20       20       22       17       9       18       21       18       13       17       16         Yards Returned for TD       2       0       1       1       4       1       4       3	Passing Returns EXTRA-PT KICKS 2-PT CONVERSIONS FIELD GOALS/FGA POINTS SCORED TURNOVER DIFF. DEFENSE POINTS ALLOWED OPP FIRST DOWNS Rushing Passing Penalty OPP YARDS GAINEE Avg per Game OPP RUSHING(net) Avg per Game Rushes Yards per Rush OPP PASSING(net)	22 4 33/47 26/32 419 -3 32021 331 331 331 331 339 0 204 37 329.8 4138 83.66 3.9 3.9 4169	33 3 51/53 4/7 20/28 491 +11 2020 439 391 113 247 31 6372 398.3 1933 120.8 427 4.5 4439	29 4 50/52 8/18 402 +6 2019 331 335 95 213 27 5752 359.5 164.5 415 4.0 4080	16 3 28/31 0/1 26/30 310 -1 2018 303 298 98 182 18 5,334 333.4 1,863 116.4 429 4.3 3,471	14 1 31/33 00 35/42 334 -4 2017 356 8231 24 5,248 328.0 1,420 8.88 8.38 3.6 3,628	29 1 39/41 0/5 22/24 381 0 2016 378 324 70 227 27 27 27 27 27 357.5 1,413 88.3 366 4.0 4.0	25 2 3/5 14/16 299 -14 2015 423 423 317 101 192 24 5,475 342.2 1,797 112.3 462 3.9 3,678	20 27/27 0/1 19/22 254 -10 2014 438 357 119 211 27 5,968 373.0 2,195 137.2 5,15 4.3 3,773	22 3 41/41 0/0 25/29 0 1999–2 2013 381 329 108 191 30 5,407 337.9 1,795 112.2 446 4.0 3,612	17 9 35/35 1/1 25/31 330 -4 021 TIT. 2012 2012 2012 2012 202 202 203 5,999 374.9 2,035 127.2 483 4.2 3,964	22 4 <b>34/34</b> <b>0/0</b> <b>29/32</b> <b>325</b> +1 <b>ANS - D</b> <b>2011</b> <b>317</b> <b>324</b> 1111 187 26 <b>5,682</b> 355.1 <b>2,053</b> 128.3 461 4.5 <b>3,629</b>	24 38/38 1/2 24/26 356 -4 EFENS 2010 339 356 339 356 356 339 356 107 214 35 367.7 1,851 115.7 4,883 367.7 4,932	16 4 37/37 1/2 27/32 354 -4 402 303 89 210 24 5,850 365.6 1,711 106.9 402 4.3 4,139	13 4 40/40 1/1 29/33 375 +14 2008 234 276 81 166 29 4,698 293.6 1,502 93.9 4,03 3.7 3,196	9 28/28 35/39 301 0 2007 297 268 80 165 23 4,665 291.6 1,478 92.4 369 4,0 3,187	13 8 32/32 3/3 22/28 324 +2 2006 400 329 121 181 27 5,915 369.7 2,313 369.7 2,313 369.7 4,46 5,66 5,66 3,602	20 5 30/32 23/29 299 -6 2005 421 294 89 180 255 5,110 319.4 1,894 118.4 9 4.2 3,2216	27 2 39/39 1/2 19/27 344 -1 2004 439 99 189 30 5,724 357.8 1,917 119.8 421 4.6 3,807	30 7 43/44 3/4 32/37 435 +13 2003 324 275 79 167 29 167 29 4,901 306.3 1,295 80.9 342 3.8 3,606	22 4 36/36 25/31 367 +4 2002 324 297 75 197 25 4,964 310.3 1,424 89.0 372 3.8 3,540	23 4 34/35 3/4 20/28 336 -4 2001 388 300 79 192 29 5,515 344.7 1,431 89.4 89.4 5,515 5,35 5,515 4,084	18 6 <b>37/38</b> <b>0/0</b> <b>27/33</b> <b>346</b> <b>0</b> <b>2000</b> <b>191</b> <b>215</b> 62 134 19 <b>3,814</b> 238.4 <b>1,390</b> 86.9 387 3.6 <b>2,424</b>	23 4 43/43 1/3 21/25 392 +19 1999 324 300 81 193 26 5,245 327.8 1,550 96.9 383 4.0 3,695
Sacked       43       19       43       39       43       40       39       39       36       39       28       40       32       44       40       26       41       32       38       40       32       55       54         Yards Lost       316       154       276       248       272       278       271       222       227       241       180       272       224       262       241       148       246       220       223       213       175       337       305         INTERCEPTED BY       16       15       14       11       12       12       11       12       13       19       11       17       20       20       22       17       9       18       21       18       13       17       16         Yards Returned for TD       2       0       1       1       1       4       1       1       4       3       2       2       2       1       3       3       0       4       1       4       3       2       2       2       1       3       3       0       4       1       4       3       3       2       2	Passing Returns EXTRA-PT KICKS 2-PT CONVERSIONS FIELD GOALS/FGA POINTS SCORED TURNOVER DIFF. DEFENSE POINTS ALLOWED OPP FIRST DOWNS Rushing Passing Penalty OPP YARDS GAINED Avg per Game Rushes Yards per Rush OPP RUSHING(net) Avg per Game Rushes Yards per Rush	22 4 3/47 26/32 26/32 419 -3 3 5 4 3 3 4 90 204 3 7 3 204 3 7 3 204 3 3 7 3 204 3 3 7 3 204 3 3 7 3 204 205 20 20 20 20 20 20 20 20 20 20 20 20 20	33 3 4/7 20/28 491 +11 2020 439 391 113 247 31 6372 398.3 1933 120.8 427 4.5 4439 277.4 630	29 4 50/52 8/18 402 +6 2019 331 335 213 27 5752 359.5 1672 104.5 415 4.0 4080 255.0 598	16 3 28/31 0/1 26/30 310 -1 2018 303 298 98 182 18 5,334 333.4 1,863 116.4 429 4.3 3,471 216.9 533	14 1 31/33 0/0 35/42 334 -4 2017 356 823 231 24 5,248 328.0 1,420 88.8 3,98 3,60 3,828 239.3 605	29 1 39/41 0/5 22/24 381 0 2016 378 324 70 227 27 7 27 27 5,720 357.5 1,413 88.3 3566 4.0 4.0 4.0 5,720 26,20 26,20 26,20 26,20 27,20	25 2 3/5 14/16 299 -14 2015 423 317 101 192 24 5,475 342.2 1,797 112.3 462 3.9 3,678 229.9 502	20 2 27/27 0/1 19/22 254 -10 2014 438 357 119 211 27 5,968 373.0 2,195 137.2 5,155 4,3 3,773 2,35.8 5,45	22 3 41/41 0/0 25/29 362 0 1999–2 2013 381 329 108 329 108 301 5,407 337.9 1,795 14.2 446 4.0 3,612 225.8 545	17 9 <b>35/35</b> 1/1 <b>25/31</b> <b>330</b> <b>-4</b> <b>021 TIT</b> <b>2012</b> <b>471</b> <b>358</b> 122 210 26 <b>5,999</b> <b>374.9</b> <b>2,035</b> <b>127.2</b> <b>483</b> <b>2,035</b> <b>127.2</b> <b>483</b> <b>2,035</b> <b>127.2</b> <b>3,964</b> 24,28 <b>5,954</b>	22 4 <b>34/34</b> <b>0/0</b> <b>29/32</b> <b>325</b> +1 <b>317</b> <b>324</b> 111 187 26 <b>5,682</b> 355.1 <b>2,053</b> 128.3 461 <b>4</b> .5 <b>3,629</b> 226.8 <b>591</b>	24 3 38/38 1/2 24/26 356 4 4 2010 339 356 107 214 35 5,883 367.7 1,851 115.7 4,74 3.9 4,032 252.0 625	16 4 37/37 1/2 27/32 354 -4 2009 402 323 89 402 323 89 210 24 5,850 365.6 1,711 106.9 402 4,3 4,139 258.7 604	13 4 40/40 1/1 29/33 375 +14 2008 234 234 276 81 166 29 4,698 293.6 1,502 93.9 403 3.7 3,196 199.8 575	9 28/28 35/39 301 0 2007 297 287 287 287 287 291 6 3 4,665 291.6 3 4,665 291.6 3,187 3,699 2.4 3,699 2.4 3,699 2.4 3,699 2.4 3,699 2.5 5,699 2.5 5,699 2,500 5,500 5,500 5,500 5,500 5,500 5,500 5,500 5,500 5,500 5,50,	13 8 32/32 3/3 22/28 324 +2 2006 400 329 121 181 27 5,915 369.7 2,313 144.6 506 4.6 3,602 2,25.1 530	20 5 30/32 23/29 299 -6 421 294 89 80 205 5,110 319.4 1,894 118.4 449 4.2 3,216 201.0 470	27 2 39/39 1/2 19/27 344 -1 2004 439 30 318 99 189 30 5,724 357.8 1,917 119.8 421 4.6 3,807 237.9 524	30 7 43/44 3/4 32/37 435 +13 2003 324 275 79 167 29 167 29 4,901 306.3 1,295 80.9 342 3.8 3.606 225.4 546	22 4 36/36 25/31 367 +4 2002 324 297 75 197 25 4,964 310.3 1,424 89.0 372 3.8 3,540 221.3 562	23 4 34/35 3/4 20/28 336 -4 -4 -4 -2 -2 -2 -2 -2 -2 -2 -2 -2 -2 -2 -2 -2	18 6 <b>37/38</b> <b>0/0</b> <b>27/33</b> <b>346</b> <b>0</b> <b>2000</b> <b>191</b> <b>215</b> 62 134 19 <b>3,814</b> 238.4 <b>1,390</b> 86.9 387 <b>3,814</b> 238.4 <b>1,390</b> 86.9 387 3.6 <b>2,424</b> 151.5 466	23 4 43/43 1/3 21/25 392 +19 324 300 81 193 26 5,245 327.8 1,550 96.9 383 4.0 3,695 230.9 557
Yards Lost       316       154       276       248       272       278       271       222       227       241       180       272       224       262       241       148       246       220       223       213       175       337       305         INTERCEPTED BY       16       15       14       11       12       12       11       12       13       19       11       17       20       20       22       17       9       18       21       18       13       17       16         Yards Returned       128       189       158       120       154       68       164       122       113       358       179       198       433       351       358       282       129       285       312       198       78       285       257         Returned for TD       2       0       1       1       1       4       1       1       4       3       2       2       2       1       3       0       4       1         QPP PUNT RETURNS       22       20       30       33       41       36       47       43       35       39       36       3	Passing Returns EXTRA-PT KICKS 2-PT CONVERSIONS FIELD GOALS/FGA POINTS SCORED TURNOVER DIFF. DEFENSE POINTS ALLOWED OPP FIRST DOWNS Rushing Passing Penalty OPP YARDS GAINED Avg per Game Rushes Yards per Rush OPP RUSHING(net) Avg per Game Rushes Yards per Rush OPP PASSING(net) Avg per Game Passes Att. Completed	22 4 3/47 26/32 26/32 419 -3 3 3 3 3 4 90 204 3 3 7 3 204 3 7 3 204 3 3 7 3 204 3 3 7 3 204 3 3 7 3 204 204 204 204 204 204 204 204 204 204	33 3 4/7 20/28 491 +11 2020 439 391 113 247 31 6372 398.3 1933 120.8 427 4.59 4439 277.4 630 423	29 4 50/52 1/2 8/18 402 +6 2019 331 335 213 27 5752 359.5 1672 104.5 415 415 415 415 4080 255.0 598 386	16 3 28/31 0/1 26/30 310 -1 2018 303 298 98 182 18 5,334 333.4 1,863 116.4 429 4.3 3,471 216.9 533 337	14 1 31/33 0/0 35/42 334 -4 2017 356 323 68 231 24 5,248 328.0 1,420 88.8 3.98 3.6 3,628 3,625 3,695 3,995	29 1 39/41 0/5 22/24 381 0 2016 378 324 70 227 27 7 7 7 27 5,720 357.5 1,413 88.3 3566 4.0 4.0 0 4.307 269.2 6355 388	25 2 3/5 14/16 299 -14 2015 423 317 101 192 24 5,475 342.2 1,797 112.3 462 3.9 3,678 229.9 502 319	20 2 27/27 0/1 19/22 254 -10 2014 438 357 119 211 27 5,968 373.0 2,195 137.2 5,155 4.3 3,773 2,35.8 545 347	22 3 41/41 0/0 25/29 362 0 1999–2 2013 381 329 108 301 329 108 361 329 108 361 40 3,612 446 4.0 3,612 225.8 545 344	17 9 35/35 1/1 25/31 330 -4 021 TIT 2012 471 358 122 210 26 5,999 374.9 2,035 127.2 483 4.2 3,964 4.2 3,964 374.8	22 4 <b>34/34</b> <b>0/0</b> <b>29/32</b> <b>325</b> +1 <b>317</b> <b>324</b> 111 187 26 <b>5,682</b> 355.1 <b>2,053</b> 128.3 461 <b>4</b> .5 <b>3,629</b> 226.8 <b>5</b> 91 369	24 3 38/38 1/2 24/26 356 -4 EFENS 2010 339 356 107 214 35 5,883 367.7 1,851 115.7 4,032 4,032 4,032 625.0 625 410	16 4 37/37 1/2 27/32 354 -4 2009 402 323 89 402 323 89 210 24 5,850 365.6 1,711 106.9 402 4.3 34,139 258.7 604 404	13 4 40/40 1/1 29/33 375 +14 2008 234 276 81 166 29 4,698 293.6 1,502 93.9 403 3.7 3,196 199.8 575 342	9 28/28 30/0 35/39 301 0 2007 297 297 297 297 297 297 291 6 3 4,665 291.6 3,187 4,0 3,187 199.2 569 349	13 8 32/32 3/3 22/28 324 +2 2006 400 329 121 181 27 5,915 369.7 2,313 144.6 506 4.6 3,602 2,5.1 530 335	20 5 30/32 23/29 299 -6 -6 -7 -7 -7 -7 -7 -7 -7 -7 -7 -7 -7 -7 -7	27 2 39/39 1/2 19/27 344 -1 2004 439 30 30 5,724 357.8 1,917 119.8 421 4.6 3,807 237.9 524 333	30 7 43/44 3/4 32/37 435 +13 2003 324 275 79 167 29 4,901 306.3 1,295 80.9 342 3.8 3,606 225.4 546 332	22 4 36/36 25/31 367 +4 2002 324 297 75 197 25 4,964 310.3 1,424 89.0 372 3.8 3,540 221.3 562 339	23 4 34/35 3/4 20/28 336 -4 -4 -4 -2 -2 -2 -2 -2 -2 -2 -2 -2 -2 -2 -2 -2	18 6 <b>37/38</b> <b>0/0</b> <b>27/33</b> <b>346</b> <b>0</b> <b>2000</b> <b>191</b> <b>215</b> 62 134 19 <b>3,814</b> 238.4 <b>1,390</b> 86.9 387 3.6 <b>2,424</b> 151.5 466 242	23 4 43/43 1/3 21/25 392 +19 324 300 81 193 26 5,245 327.8 1,550 96.9 383 4.0 3,695 230.9 557 312
INTERCEPTED BY       16       15       14       11       12       12       11       12       13       19       11       17       20       20       22       17       9       18       21       18       13       17       16         Yards Returned       128       189       158       120       154       68       164       122       113       358       179       198       433       351       358       282       129       285       312       198       78       285       257         Returned for TD       2       0       1       1       4       1       1       4       3       2       2       2       1       3       3       0       4       1         OPP PUNT RETURNS       22       20       30       33       41       36       47       43       35       39       36       35       29       32       31       33       32       31       30       28       36       28       45       33       90       46       16       17       29       38       84       4.5       6.3       9.2       13.9       7.3       5.7       7.4	Passing Returns EXTRA-PT KICKS 2-PT CONVERSIONS FIELD GOALS/FGA POINTS SCORED TURNOVER DIFF. DEFENSE POINTS ALLOWED OPP FIRST DOWNS Rushing Passing Penalty OPP YARDS GAINED Avg per Game Rushes Yards per Rush OPP PASSING(net) Avg per Game Rushes Yards per Rush OPP PASSING(net) Avg per Game Passes Att. Completed Pct Completed	22 4 3 22 26/32 419 -3 3 2024 334 90 204 331 90 204 331 90 204 331 90 204 334 331 90 204 334 34 84.6 38 84.6 38 84.6 39 2452 2452 2452 2452 2452 2552 2652 2652	33 3 4/7 20/28 491 +11 2020 439 391 113 247 398.3 1933 120.8 427 4.53 4439 277.4 630 423 67.1	29 4 50/52 1/2 8/18 402 +6 2019 331 335 213 27 5752 359.5 1672 104.5 415 415 415 408 255.0 4080 255.8 386 64.5	16 3 28/31 0/1 26/30 310 -1 2018 303 298 98 182 18 5,334 333.4 1,863 116.4 429 4.3 3,471 216.9 533 337 63.2	14 1 31/33 0/0 35/42 334 -4 -4 -4 -4 -2 -3 -68 -3 -2 -3 -2 -3 -2 -3 -2 -3 -2 -3 -3 -2 -3 -3 -3 -3 -3 -3 -3 -3 -3 -3	29 1 39/41 0/5 22/24 381 0 2016 378 324 70 227 27 5,720 357.5 1,413 88.3 356 4.0 269.2 6,35 388 61.1	25 2 3/5 14/16 299 -14 2015 423 317 101 192 24 5,475 342.2 1,797 112.3 462 3,97 112.3 462 3,97 502 3,678 229.9 502 319 63.5	20 2 27/27 0/1 19/22 254 -10 2014 438 357 119 211 27 5,968 373.0 2,195 137.2 5,968 373.0 2,195 137.2 5,55 5,45 347 63.7	22 3 41/41 0/0 25/29 362 0 1999–2 2013 381 329 108 191 30 5,407 337.9 1,795 112.2 446 4.0 3,612 225.8 5,45 3,44 63.1	17 9 35/35 1/1 25/31 330 -4 021 TIT 2012 471 358 122 210 26 5,999 374.9 2,035 127.2 483 4.2 483 4.2 483 4.2 5,64 3,74 8,65	22 4 <b>34/34</b> <b>0/0</b> <b>29/32</b> <b>325</b> +1 <b>ANS - D</b> <b>2011</b> <b>317</b> <b>324</b> 111 187 <b>26</b> <b>5,682</b> 355.1 <b>2,053</b> 128.3 461 4.5 <b>3,629</b> 226.8 <b>5</b> ,91 369 62.4	24 3 38/38 1/2 24/26 356 -4 EFENS 2010 339 356 107 214 35 5,883 367.7 1,851 115.7 4,74 3.9 4,032 25.0 625 410 65.6	16 4 37/37 1/2 27/32 354 -4 5 2009 402 323 89 210 24 5,850 365.6 1,711 106.9 402 4.3 258.7 604 4,139 258.7	13 4 40/40 1/1 29/33 375 +14 2008 234 276 81 166 29 4,698 293.6 1,502 93.9 403 3.7 5,196 199.8 575 342 59.5	9 28/28 30/0 35/39 301 0 2007 297 297 297 297 297 297 297 297 297 29	13 8 32/32 3/3 22/28 324 +2 2006 400 329 121 181 27 5,915 369.7 2,313 144.6 506 4.6 506 4.6 506 2,25.1 5,30 335 63.2	20 5 30/32 23/29 299 -6 -6 -7 -7 -7 -7 -7 -7 -7 -7 -7 -7 -7 -7 -7	27 2 39/39 1/2 19/27 344 -1 2004 439 308 5,724 357.8 1,917 119.8 421 4.6 3,807 237.9 5,24 333 63.5	30 7 43/44 3/4 32/37 435 +13 2003 324 275 79 167 29 4,901 306.3 1,295 80.9 342 3,606 225.4 546 332 60.8	22 4 36/36 25/31 367 +4 2002 324 297 75 197 25 4,964 310.3 1,424 89.0 372 3.8 3,540 221.3 5,62 339 60.3	23 4 34/35 3/4 20/28 3/6 4 3/86 3/00 79 192 29 5,515 3/44.7 1,431 89.4 4,054 3,5 4,084 2,553 5,59 5,55 5,59 3,28 5,59 3,28 5,59 3,28 5,59 5,59 5,59 5,59 5,59 5,59 5,59 5,5	18 6 <b>37/38</b> <b>0/0</b> <b>27/33</b> <b>346</b> <b>0</b> <b>2000</b> <b>191</b> <b>215</b> 62 134 62 134 215 62 134 19 <b>3,814</b> 238.4 <b>1,390</b> 86.9 387 3.6 <b>2,424</b> 151.5 466 242 51.9	23 4 43/43 1/3 21/25 392 +19 324 300 81 1939 324 300 81 1933 26 5,245 327.8 1,550 96.9 383 4.0 3,695 230.9 557 312 55.0
Yards Returned       128       189       158       120       154       68       164       122       113       358       179       198       433       351       358       282       129       285       312       198       78       285       257         Returned for TD       2       0       1       2       0       0       1       1       1       4       1       1       4       3       2       2       2       1       3       3       0       4       1         OPP PUNT RETURNS       22       20       30       33       41       36       47       43       35       39       36       35       29       32       31       33       32       31       30       28       36       28       45         Avg return       10.1       8.6       9.0       9.0       7.0       9.6       12.9       8.1       6.0       10.4       6.1       6.1       7.2       9.1       8.8       8.4       4.5       6.3       9.2       13.9       7.3       5.7       7.4         OPP KICKOFF RET       40       37       37       25       32       31	Passing Returns EXTRA-PT KICKS 2-PT CONVERSIONS FIELD GOALS/FGA POINTS SCORED TURNOVER DIFF. DEFENSE POINTS ALLOWED OPP FIRST DOWNS Rushing Passing Panalty OPP YARDS GAINED Avg per Game OPP RUSHING(net) Avg per Game Rushes Yards per Rush OPP PASSING(net) Avg per Game Passes Att. Completed Pct Completed Sacked	22 4 3 26/32 26/32 419 -3 3 2024 334 90 204 337 329.8 84.6 3.6 3.9 9 5607 329.8 84.6 3.6 84.6 3.9 9 4169 245.2 628 628 335 629 43	33 3 4/7 20/28 491 +11 2020 439 391 113 247 31 6372 398.3 120.8 427 4.5 4439 277.4 630 423 67.1 19	29 4 50/52 1/2 8/18 402 	16 3 28/31 0/1 26/30 310 -1 2018 303 298 98 182 18 5,334 333.4 116.4 429 4.3 3,471 216.9 533 337 63.2 39	14 1 31/33 0/0 35/42 334 -4 -4 -4 -4 -2 -2 -2 -2 -2 -2 -2 -2 -2 -2	29 1 39/41 0/5 22/24 381 0 2016 378 324 70 227 2,72 357.5 1,413 356 4.0 4.307 269.2 6358 63.5 75.5	25 2 3/5 14/16 299 -14 2015 423 317 101 192 24 5,475 342.2 1,797 112.3 462 3.9 3,678 2299 502 319 63.5 39	20 2 27/27 0/1 19/22 254 -10 2014 438 357 119 211 27 5,968 373.0 2,195 137.2 5,15 4.3 3,773 235.8 545 545 545 347 63.7 39	22 3 41/41 0/0 25/29 362 0 1999–2 2013 381 329 108 191 30 5,407 3,37.9 1,795 1,12.2 446 4.0 3,612 225.8 545 545 545 545	17 9 <b>35/35</b> 1/1 <b>25/31</b> <b>330</b> <b>-4</b> <b>021 TITT</b> <b>2012</b> <b>471</b> <b>358</b> 122 210 26 <b>5,999</b> <b>374.9</b> <b>2,035</b> 127.2 483 4.2 <b>3,964</b> 247.8 564 374 854 66.3 39	22 4 <b>34/34</b> <b>0/0</b> <b>29/32</b> <b>325</b> <b>+1</b> <b>ANS - D</b> <b>2011</b> <b>317</b> <b>324</b> 111 187 <b>26</b> <b>5,682</b> 355.1 <b>2,053</b> 128.3 461 4.5 <b>3,629</b> 226.8 <b>5</b> ,91 369 62.4 28	24 3 38/38 1/2 24/26 356 -4 EFENS 2010 339 356 107 214 35 5,883 356 7,7 1,851 115.7 4,74 3.9 4,032 252.0 625 410 65.6 40	16 4 37/37 1/2 27/32 354 -4 402 323 89 200 24 5,850 365.6 1,711 106.9 402 4.3 4,139 258.7 604 4,44 66.9 32	13 4 40/40 1/1 29/33 375 +14 2008 234 234 276 81 166 29 293.6 1,502 93.9 403 3.7 293.6 1,502 93.9 403 3.7 3,196 199.8 575 342 59.5 342	9 28/28 30/0 35/39 301 0 2007 297 268 80 165 297 268 291.6 1,478 92.4 369 4.0 3,187 199.2 569 4.0 3,49 4.0	13 8 32/32 3/3 22/28 3/24 +2 2006 3/29 121 181 181 2/27 5/915 3/69.7 2/313 144.6 5/66 4.6 5/66 4.6 5/66 2/25.1 5/30 5/30 2/25.1 5/30 5/31 2/25 2/26 12/2 2/26 12/2 2/26 12/2 12/2 12/2	20 5 30/32 23/29 299 -6 -6 -7 -7 -7 -7 -7 -7 -7 -7 -7 -7 -7 -7 -7	27 2 39/39 1/2 19/27 344 -1 2004 439 318 99 189 30 5,724 357.8 1,917 119.8 421 4.6 3,807 237.9 5,24 333 63.5 32	30 7 43/44 3/4 32/37 435 +13 2003 324 275 79 167 29 4,901 306.3 1,295 80.9 342 3.8 3,606 225.4 546 332 60.8 38	22 4 36/36 25/31 367 +4 2002 324 297 75 197 75 197 75 197 25 4,964 310.3 310.3 310.3 31.424 89.0 372 3.8 3,540 221.3 39 60.3 40	23 4 34/35 3/4 20/28 3/6 -4 -4 -4 -4 -5 -5 -5 -5 -5 -5 -5 -5 -5 -5	18 6 <b>37/38</b> <b>0/0</b> <b>27/33</b> <b>346</b> <b>0</b> <b>2000</b> <b>191</b> <b>215</b> 62 134 62 134 215 62 134 215 62 134 215 62 139 3,814 238,4 1,390 86.9 3,87 3,66 2,424 15,15 466 2422 51,9 55	23 4 43/43 1/3 21/25 392 +19 324 300 81 1939 324 300 81 1939 26 5,245 327.8 1,550 96.9 383 4.0 3,695 230.9 557 312 557 312 56.0 54
Returned for TD       2       0       1       2       0       0       1       1       1       4       1       1       4       3       2       2       2       1       3       3       0       4       1         OPP PUNT RETURNS       22       20       30       33       41       36       47       43       35       39       36       35       29       32       31       33       32       31       30       28       36       28       45         Avg return       10.1       8.6       9.0       9.0       7.0       9.6       12.9       8.1       6.0       10.4       6.1       7.2       9.1       8.8       8.4       4.5       6.3       9.2       13.9       7.3       5.7       7.4         OPP KICKOFF RET       40       37       37       25       32       21       22       31       45       33       30       56       71       61       58       58       57       69       81       74       57       76       76         Avg return       20.3       22.2       23.7       27.8       24.4       26.1       22.7       24.8	Passing Returns EXTRA-PT KICKS 2-PT CONVERSIONS FIELD GOALS/FGA POINTS SCORED TURNOVER DIFF. DEFENSE POINTS ALLOWED OPP FIRST DOWNS Rushing Passing Penalty OPP YARDS GAINEE Avg per Game OPP RUSHING(net) Avg per Game Rushes Yards per Rush OPP PASSING(net) Avg per Game Passes Att. Completed Pct Completed Sacked Yards Lost	22 4 43/47 26/32 26/32 419 -3 3 2024 331 90 204 30 204 337 329.8 84.6 368 3.9 245.2 628 84.6 3.9 245.2 628 245.2 628 395 62.9 43 316	33 3 4/7 20/28 491 +11 2020 439 391 113 247 398.3 120.8 427 4.5 4439 277.4 630 277.4 630 277.4 630 543 120.8 427 4.5 4439 277.4 630 423 67.1 19 154	29 4 50/52 1/2 8/18 402 	16 3 28/31 0/1 26/30 310 -1 2018 303 98 182 18 5,334 333.4 16.4 429 4.3 33.4 116.4 429 4.3 3,471 216.9 533 337 63.2 39 248	14 1 31/33 00 35/42 334 -4 2017 356 328 68 8231 24 5,248 328.0 1,420 4,838 328.0 3,68 83.8 3,6 3,68 83.8 3,6 3,68 3,68 3,69	29 39/41 0/5 2/2/4 381 0 207 378 324 70 227 2,70 357.5 1,413 88.3 356 4.0 4.307 269.2 6355 88.3 356 4.0 4.307 269.2 635 88.3 356 4.0 4.0 274 4.0 275 4.0 275 5.720 357.5 5.720	25 2 3/5 14/16 299 -14 2015 423 317 101 192 24 5,475 342.2 1,797 112.3 462 3,9 3,678 229.9 502 319 63.5 39 271	20 2 27/27 0/1 19/22 254 -10 2014 438 357 119 211 27 5,968 373.0 2,195 137.2 5,15 4.3 3,773 235.8 545 347 63.7 39 222	22 3 41/41 00 25/29 362 2013 381 329 108 108 108 108 108 300 5,407 337.9 1,795 112.2 446 4.0 3,612 225.8 545 344 63.1 36 227	17 9 35/35 1/1 25/31 330 -4 021 TIT 2012 471 358 122 210 26 5,999 374.9 2,035 127.2 483 4.2 3,964 247.8 564 247.8 564 374 66.3 39 241	22 4 <b>34/34</b> <b>0/0</b> <b>29/32</b> <b>325</b> +1 <b>317</b> <b>324</b> 111 187 <b>26</b> <b>5,682</b> <b>355</b> .1 <b>2,053</b> 128.3 461 4.5 <b>3,629</b> 226.8 <b>3,629</b> 226.8 <b>3,629</b> 226.8 <b>3,629</b> 226.8 <b>3,629</b> 226.8 <b>3,629</b> 226.8 <b>3,629</b> 226.8 <b>3,629</b> 226.8 <b>3,629</b> 226.8 <b>3,629</b> 226.8 <b>3,629</b> 226.8 <b>3,629</b> 226.8 <b>3,629</b> 226.8 <b>3,629</b> 226.8 <b>3,629</b> 226.8 <b>3,629</b> 226.8 <b>3,629</b> 226.8 <b>3,629</b> 226.8 <b>3,629</b> 226.8 <b>3,629</b> 226.8 <b>3,629</b> 226.8 <b>3,629</b> 226.8 <b>3,629</b> 226.8 <b>3,629</b> 226.8 <b>3,629</b> 226.8 <b>3,629</b> 226.8 <b>3,629</b> 226.8 <b>3,629</b> 226.8 <b>3,629</b> 226.8 <b>3,629</b> 226.8 <b>3,629</b> 226.8 <b>3,629</b> 226.8 <b>3,629</b> 226.8 <b>3,629</b> 226.8 <b>3,629</b> 369 369 369 369 369 369 369 369 369 369	24 3 38/38 1/2 24/26 356 -4 EFENS 2010 339 356 107 214 35 5,883 367.7 1,851 115.7 4,032 252.0 625 410 65.6 40 272	16 4 37/37 1/2 27/32 354 -4 2009 402 323 89 210 24 5,850 365.6 1,711 106.9 402 4,3 4,139 258.7 604 4,02 4,3 9 402 4,3 9 402 4,3 9 4,139 258.7 604 4,439 258.7 604 4,439 258.7 604 4,439 258.7 604 4,439 258.7 604 258.7 604 258.7 604 258.7 604 258.7 604 258.7 604 258.7 604 258.7 604 258.7 604 258.7 604 258.7 7 604 258.7 7 604 258.7 7 604 258.7 7 604 258.7 7 604 258.7 7 7 604 258.7 7 604 258.7 7 7 7 7 7 7 7 7 7 7 7 7 7 7 7 7 7 7	13 4 40/40 1/1 29/33 3755 +14 2008 234 276 81 166 29 4,698 293.6 1,502 93.9 403 3.7 4,03 3.7 5,75 342 59.5 342 59.5 44 262	9 28/28 30/0 35/39 301 0 2007 297 268 80 165 23 4,665 23 4,665 23 4,665 23 4,665 23 4,665 23 4,665 3,291.6 1,478 92.4 369 4,00 3,187 199.2 569 3,49 4,00 2,41 3,49 3,49 4,61,3 4,00 2,41 3,49 4,40 2,41 3,49 4,40	13 8 32/32 3/3 22/28 3/24 +2 2006 3/29 121 181 27 2,915 3,69.7 2,313 144.6 5,915 3,69.7 2,251 3,69.7 2,251 3,69.7 2,251 3,69.7 2,251 3,69.7 2,251 3,69.7 2,251 3,69.7 2,251 3,69.7 2,251 3,55 3,55 3,55 3,55 3,55 3,55 3,55 3,	20 5 30/32 23/29 299 -6 -6 -7 -7 -7 -7 -7 -7 -7 -7 -7 -7 -7 -7 -7	27 2 39/39 1/2 344 -1 2004 439 99 189 30 5,724 357.8 1,917 119.8 421 4.6 3,807 237.9 524 33807 237.9 524 3335 63.5 32 220	30 7 43/44 32/37 435 +13 2003 324 275 79 167 29 167 29 167 29 342 3,8 80.9 342 3,8 3,606 225.4 546 332 60.8 38 223	22 4 36/36 25/31 367 +4 2002 324 297 75 197 75 197 75 197 25 4,964 310.3 310.3 310.3 310.3 310.3 310.3 310.3 3560 221.3 3560 221.3 3560 221.3 3560 221.3 3560 221.3 3560 221.3 3560 221.3 3560 221.3 3560 221.3 3560 221.3 357 25 359 359 359 359 359 359 359 359 359 35	23 4 34/35 3/4 20/28 3/36 -4 -4 -4 -2 -2 -2 -2 -2 -2 -2 -2 -2 -2	18 6 <b>37/38</b> <b>0/0</b> <b>27/33</b> <b>346</b> <b>0</b> <b>2000</b> <b>191</b> <b>215</b> 62 134 19 <b>3,814</b> 238.4 <b>1,390</b> <b>3,814</b> 238.4 <b>1,390</b> 86.9 3,87 3.6 <b>2,424</b> 151.5 466 2422 51.9 55 337	23 4 43/43 1/3 21/25 392 +19 392 392 392 40 81 193 26 5,245 327.8 1,550 96.9 383 4.0 3,695 230.9 557 312 56.0 54 305
Avg return         10.1         8.6         9.0         9.0         7.0         9.6         12.9         8.1         6.0         10.4         6.1         7.2         9.1         8.8         8.4         4.5         6.3         9.2         13.9         7.3         5.7         7.4           OPP KICKOFF RET         40         37         37         25         32         21         22         31         45         33         30         56         71         61         58         58         57         69         81         74         57         76         76           Avg return         20.3         22.2         23.7         27.8         23.4         22.0         27.2         27.6         24.4         26.1         22.7         24.8         24.1         25.0         24.2         21.8         22.6         20.1         18.8         20.0         24.9         20.9         21.0           OPP TOUCHDOWNS         38         55         39         32         36         43         51         48         40         55         34         32         48         25         35         46         51         52         35         40         46	Passing Returns EXTRA-PT KICKS 2-PT CONVERSIONS FIELD GOALS/FGA POINTS SCORED TURNOVER DIFF. DEFENSE POINTS ALLOWED OPP FIRST DOWNS Rushing Passing Penalty OPP YARDS GAINED Avg per Game OPP RUSHING(net) Avg per Game Rushes Yards per Rush OPP PASSING(net) Avg per Game Passes Att. Completed Passes Att. Completed Sacked Yards Lost INTERCEPTED BY	22 4 33/47 20/32 419 -3 320 331 331 331 330 204 337 2024 337 329.8 4163 245.2 628 395 245.2 628 395 62.9 43 3316 245.2 625 243 3316	33 3 4/7 20/28 4/91 +11 2020 439 391 113 247 31 6372 398.3 193.8 427 4.5 4439 277.4 630 423 67.1 9 154 19	29 4 50/52 1/2 8/18 402 +6 2019 331 335 95 213 27 5752 359.5 1672 104.5 415 4.0 255.0 598 386 64.5 43 276	16 3 28/31 0/1 26/30 310 -1 2018 303 298 98 182 18 5,334 333.4 1,863 116.4 429 4.3 3,471 216.9 533 337 63.2 39 248 11	14 1 31/33 00 35/42 334 -4 2017 356 823 234 24 24 24 2328.0 1,420 88.8 328.0 1,420 5,248 328.0 1,420 5,248 328.0 1,420 5,248 328.0 1,420 5,248 328.0 1,420 5,248 328.0 1,420 5,248 328.0 1,420 5,248 328.0 1,420 5,248 328.0 1,420 5,248 328.0 1,420 5,248 328.0 1,420 5,248 328.0 1,420 5,248 328.0 1,420 5,248 328.0 1,420 5,248 328.0 1,420 5,248 328.0 1,420 5,248 3,68 3,68 6,59 5,248 3,68 6,59 5,248 3,68 6,59 5,248 3,68 6,59 5,248 3,68 6,59 5,248 3,69 6,59 5,248 3,69 6,59 5,248 3,69 6,59 5,248 3,69 6,59 5,248 3,69 6,59 5,248 3,69 6,59 5,248 3,69 6,59 5,248 3,69 6,59 5,248 3,69 6,59 5,248 3,69 6,59 5,249 3,69 6,59 5,249 5,248 3,69 6,59 5,249 5,248 3,69 6,59 5,369 6,59 5,369 6,59 5,369 6,59 5,369 6,5	29 1 39/41 0/5 22/24 381 0 2016 378 324 2016 378 324 324 324 4 325 5,720 357.5 1,413 388.3 356 4.0 4.0 4.0 269.2 635 388 61.1 40 278 278 278 278 278 279 279 279 279 279 279 279 279	25 2 3/5 14/16 299 -14 2015 423 423 317 101 192 24 5,475 342.2 1,797 112.3 462 3.9 3,678 229.9 502 319 63.5 39 271	20 2 27/27 0/1 19/22 254 -10 2014 438 357 119 211 27 5,968 373.0 2,195 5,155 4,3 37,73 2,35.8 5,45 347 63.7 39 222 222 12	22 3 41/41 0/0 25/29 362 0 1999–2 2013 381 329 108 191 30 5,407 337.9 1,795 112.2 446 3,612 225.8 545 344 63.1 36 227 13	17 9 35/35 1/1 25/31 330 -4 021 TIT. 2012 2012 200 26 5,999 374.9 2,035 127.2 3,964 4.2 4.2 3,964 4.2 4.7.8 5,64 3,39 64 3,30 2,41 3,50 2,51 5,51 5,51 5,51 5,51 5,51 5,51 5,51	22 4 <b>34/34</b> <b>0/0</b> <b>29/32</b> <b>325</b> +1 <b>317</b> <b>317</b> <b>324</b> 111 187 26 <b>5,682</b> 355.1 <b>2,053</b> 128.3 461 4.5 <b>3,629</b> 226.8 591 369 62.4 28 1369 62.4 28 180 <b>1</b>	24 3 38/38 1/2 24/26 356 -4 <b>EFENS</b> 2010 339 356 5,883 367.7 1,851 115.7 1,851 252.0 625 410 65.6 0 4,032 252.0 625 410 65.6 0 40 272 217	16 4 37/37 1/2 27/32 354 -4 2009 402 323 89 210 24 5,850 365.6 1,711 106.9 24 4,139 258.7 604 4,04 66.9 232 254 224	13 4 40/40 1/1 29/33 375 +14 2008 234 234 234 236 166 29 4,698 293.6 1,502 93.9 403 3.7 3,196 199.8 575 342 59.5 342 59.5 342 293.4	9 28/28 30/0 35/39 301 0 2007 297 268 80 165 231 4,665 231 4,665 231 4,665 234 92.4 3,69 4,0 3,49 61.3 3,49 61.3 4,0 241 241 241	13       8       3/2/28       3/3       22/28       3/24       +2       2006       400       329       121       181       27       5,915       369.7       2,313       144.6       506       3,602       225.1       530       3355       63.2       26       148       148       148	20 5 30/32 23/29 299 -6 2005 421 294 89 180 255 5,110 319.4 1,894 118.4 4.2 3,216 201.0 470 296 63.0 41 246 9	27 2 39/39 1/2 344 -1 2004 439 30 30 5,724 357.8 1,917 119.8 421 4.6 3,807 237.9 524 33.8 63.5 224 33.3 63.5 224 33.2 220	30 7 43/44 3/4 32/37 435 +13 2003 324 275 79 167 29 167 29 4,901 306.3 1,295 80.9 342 3.8 3,606 225.4 546 332 60.8 38 223	22 4 36/36 2/6 25/31 367 +4 2002 324 297 75 197 25 4,964 310.3 1,424 89.0 372 3.8 3,540 221.3 562 339 60.3 40 213 18	23 4 34/35 3/4 20/28 336 -4 2001 388 2001 388 2001 388 2001 388 2001 388 2001 388 2001 388 2001 388 2001 388 2001 2005 200	18 6 <b>37/38</b> <b>0/0</b> <b>27/33</b> <b>346</b> <b>0</b> <b>2000</b> <b>191</b> <b>215</b> 62 134 19 <b>3,814</b> 238.4 <b>1,390</b> 86.9 387 3.6 <b>2,424</b> 151.5 466 2422 51.5 466 2422 51.5 337	23 4 1/3 21/25 392 +19 392 392 392 392 392 392 392 324 300 81 193 26 5,245 327.8 1,550 96.9 383 4.0 3,695 230.9 557 312 557 312 557 312 56.0 54 305 54 305
OPP KICKOFF RET         40         37         37         25         32         21         22         31         45         33         30         56         71         61         58         58         57         69         81         74         57         76         76           Avg return         20.3         22.2         23.7         27.8         23.4         22.0         27.2         27.6         24.4         26.1         22.7         24.8         24.1         25.0         24.2         21.8         22.6         20.1         18.8         20.0         24.9         20.9         21.0           OPP TOUCHDOWNS         38         55         39         32         36         43         51         48         40         55         34         32         48         25         35         46         51         52         35         40         46         20         39           Rushing         14         18         14         9         5         10         11         17         21         16         10         7         16         12         11         20         12         18         10         7         17         7	Passing Returns EXTRA-PT KICKS 2-PT CONVERSIONS FIELD GOALS/FGA POINTS SCORED TURNOVER DIFF. DEFENSE POINTS ALLOWED OPP FIRST DOWNS Rushing Passing Penalty OPP YARDS GAINED Avg per Game OPP RUSHING(net) Avg per Game Rushes Yards per Rush OPP PASSING(net) Avg per Game Rushes Yards per Rush OPP PASSING(net) Avg per Game Passes Att. Completed Passes Att. Completed Sacked Yards Lost INTERCEPTED BY Yards Returned	22 4 3/47 26/32 26/32 419 -3 3 3 3 4 19 0 204 3 3 7 3 204 3 7 3 204 3 3 7 3 204 3 204 3 3 7 3 204 3 3 9 0 204 3 3 9 0 204 204 204 204 204 204 204 204 204 2	33 3 4/7 20/28 491 +11 2020 439 391 113 247 31 6372 398.3 1933 120.8 427 4.5 4439 277.4 630 423 67.1 9 154 15 189	29 4 50/52 1/2 8/18 402 +6 2019 331 335 95 213 27 5752 359.5 1672 104.5 415 4.0 255.0 598 386 64.5 43 276 64.5 43 276	16 3 28/31 0/1 26/30 310 -1 2018 303 298 98 182 18 5,334 333.4 1,863 116.4 429 4.3 3,471 216.9 533 337 63.2 39 248 11 120	14 1 31/33 0/0 35/42 334 -4 328 323 323 323 323 323 323 323	29 1 39/41 0/5 22/24 381 0 2016 378 324 70 227 277 5,720 357.5 1,413 356 4,307 269.2 635 388 61.1 40 278 278 278 278 289 299 201 201 201 201 201 201 201 201	25 2 3/5 14/16 299 -14 2015 423 317 101 192 24 5,475 342.2 1,797 112.3 462 3.9 3,678 229.9 502 319 63.5 39 271 111 164 1	20 2 27/27 0/1 19/22 254 -10 2014 438 357 119 211 27 5,968 373.0 2,195 137.2 5,155 347 4,3 3,773 2,35.8 5,45 3,47 6,3.7 39 2,222 12 12	22 3 41/41 0/0 25/29 362 0 1999–2 2013 381 329 108 381 329 108 361 225.8 5407 337.9 1,795 14.2 446 3,612 225.8 545 344 63.1 36 227 13 113 1	17 9 35/35 1/1 25/31 330 -4 021 TIT. 2012 210 26 5,999 374.9 2,035 127.2 483 3,964 24.2 3,964 3,964 3,964 3,964 3,964 3,964 3,964 3,964 3,964 3,964 3,964 3,964 3,964 3,964 3,97 3,964 3,97 4,97 3,97 4,97 3,97 4,97 3,964 3,97 4,97 4,97 4,97 4,97 4,97 4,97 4,97 4	22 4 <b>34/34</b> <b>0/0</b> <b>29/32</b> <b>325</b> +1 <b>317</b> <b>324</b> 111 187 26 <b>5,682</b> 355.1 <b>2,053</b> 128,3 461 <b>4</b> ,5 <b>3,629</b> 226,8 591 369 62,4 28 180 62,4 28 180 <b>11</b> 179	24 3 38/38 1/2 24/26 356 -4 EFENS 2010 339 356 5,883 367.7 1,851 115.7 4,74 4,74 3,9 252.0 625 410 65.6 40 272 272 198	16 4 37/37 1/2 27/32 354 -4 402 323 89 402 323 89 210 24 5,850 365.6 1,711 106.9 402 4,3 4,139 258.7 604 4,04 66.9 32 224 224 4,04 4,04 66.9 32 224 4,04 4,04 4,04 4,04 4,04 4,04 4,04	13 4 40/40 1/1 29/33 375 +14 2008 234 234 276 81 166 29 293.6 1,502 93.9 403 3.7 3.196 199.8 575 342 59.5 44 262 59.5 44 262 59.5	9 28/28 35/39 301 0 2007 297 268 80 165 231 165 231 165 231 165 231 4,665 291.6 1,478 92.4 369 92.4 369 349 61.3 40 61.3 40 241 241 241	13       8       3/2/22       3/3       22/28       3/24       +2       2006       400       329       121       181       27       506       369.7       2,313       144.6       506       3,602       225.1       530       3355       63.2       26       148       148       148       148       148       148       148       148       148	20 5 30/32 23/29 299 -6 421 294 89 2005 5,110 319.4 1,894 1,894 1,894 1,894 1,894 1,894 2,216 2,210 2,216 6,300 4,70 2,266 6,301 4,10 2,266 9 129	27 2 39/39 1/2 19/27 344 -1 2004 439 30 30 5,724 357.8 1,917 119.8 421 4.6 3,807 237.9 524 333 63.5 32 237.9 524 333 63.5 32 220 18	30 7 <b>43/44</b> <b>3/4</b> <b>32/37</b> <b>435</b> <b>+13</b> <b>2003</b> <b>324</b> <b>2003</b> <b>324</b> <b>279</b> 167 29 167 29 167 29 342 3,606 225,4 546 332 60,8 332 60,8 38 223 <b>21</b> 312	22 4 36/36 25/31 367 +4 2002 324 297 75 325 4,964 310.3 1,424 89.0 372 3.8 3,540 221.3 562 339 60.3 40 2213 18 198	23 4 34/35 3/4 20/28 336 -4 -4 -4 -5 -5 -5 -5 -5 -5 -5 -5 -5 -5	18 6 <b>37/38</b> <b>0/0</b> <b>27/33</b> <b>346</b> <b>0</b> <b>2000</b> <b>191</b> <b>215</b> 62 134 19 <b>3,814</b> 238.4 <b>1,390</b> 86.9 387 <b>3,814</b> 238.4 <b>1,390</b> 86.9 387 <b>3,814</b> 238.4 <b>1,390</b> 86.9 387 <b>3,6</b> 2,424 151.5 466 242 51.9 5337 <b>17</b> 285 337	23 4 43/43 1/3 21/25 392 +19 324 300 81 193 26 5,245 327.8 1,550 96.9 383 4.0 3,695 230.9 557 312 557 312 557 312 56.0 54 305 557 312 557 312 56.0 54 305 57 312 557 312 56.0 54 305 57 312 557 312 557 312 56.0 54 305 57 312 557 312 557 312 56.0 54 305 57 312 557 312 557 312 56.0 54 305 57 312 557 312 557 312 56.0 54 305 57 312 577 312 577 312 312 312 312 312 312 312 312 312 312
Avg return         20.3         22.2         23.7         27.8         23.4         22.0         27.2         27.6         24.4         26.1         22.7         24.8         24.1         25.0         24.2         21.8         22.6         20.1         18.8         20.0         24.9         20.9         21.0           OPP TOUCHDOWNS         38         55         39         32         36         43         51         48         40         55         34         32         48         25         35         46         51         52         35         40         46         20         39           Rushing         14         18         14         9         5         10         11         17         21         16         10         7         16         12         11         20         12         18         10         7         17         7         8           Passing         24         36         25         21         27         25         34         28         15         31         21         23         31         12         21         24         33         29         20         27         27         10	Passing Returns EXTRA-PT KICKS 2-PT CONVERSIONS FIELD GOALS/FGA POINTS SCORED TURNOVER DIFF. DEFENSE POINTS ALLOWED OPP FIRST DOWNS Rushing Passing Penalty OPP YARDS GAINED Avg per Game Rushes Yards per Rush OPP RUSHING(net) Avg per Game Passes Att. Completed Passes Att. Completed Passes Att. Completed Sacked Yards Lost INTERCEPTED BY Yards Returned Returned for TD OPP PUNT RETURNS	22 4 43/47 26/32 26/32 419 -3 354 331 90 204 37 329.8 84.6 368 3.9 4245.2 628 3.9 4169 245.2 628 3.9 5 62.9 43 316 16 128 22 5 22	33 3 4/7 20/28 491 +11 2020 439 391 113 247 31 6372 398.3 1933 120.8 427 4.5 277.4 630 423 67.1 19 154 630 423 67.1 19 154 154 189 0 20	29 4 50/52 1/2 8/18 402 +6 331 335 213 27 5752 359.5 1672 104.5 415 415 415 4080 255.0 2598 386 64.5 43 276 14 158 386 64.5 43 276 158 386	16 3 28/31 0/1 26/30 310 -1 2018 303 298 98 182 18 5,334 333.4 116.4 429 4.3 3,471 216.9 533 337 63.2 39 248 11 120 2 33	14 1 31/33 0/0 35/42 334 -4 328 34 328 323 368 323 323 323 323 323 323 323 32	29 1 39/41 0/5 22/24 381 0 2016 378 324 70 227 27 7 7 5,720 357.5 1,413 88.3 3566 4.0 4.00 4.007 2.357.5 1,413 88.3 3566 4.0 4.007 4.007 2.357.5 1,413 8.6 3.356 6.1 1,407 8.6 3.568 6.1 1,407 8.6 3.568 6.1 1,407 8.6 3.568 6.1 1,407 8.6 3.568 6.1 1,407 8.6 3.568 6.1 1,407 8.6 3.568 6.1 1,407 8.6 3.568 6.1 1,407 8.6 8.6 8.6 8.6 8.6 8.6 8.6 8.6	25 2 3/5 14/16 299 -14 2015 423 317 101 192 24 5,475 342.2 1,797 112.3 462 3.9 3,678 229.9 502 319 63.5 39 271 11 164 1 164 1 164 1	20 2 27/27 0/1 19/22 254 -10 2014 438 357 119 211 27 5,968 373.0 2,195 137.2 5,155 4.3 3,773 2,35.8 545 347 63.7 39 222 12 122 122 1	22 3 41/41 0/0 25/29 362 0 1999–2 2013 381 329 108 381 329 108 361 225.8 5407 337.9 1,795 112.2 446 4.0 3,612 225.8 545 344 63.1 361 225.8 545 344 63.1 361 225.8 545 344 63.1 361 225.8 545 344 63.1 361 225.8 545 344 63.1 361 225.8 545 344 63.1 361 225.8 344 63.1 361 225.8 344 63.1 361 225.8 345 345 345 345 345 345 345 345 345 345	17 9 35/35 1/1 25/31 330 -4 021 TIT 2012 471 358 122 210 26 5,999 374.9 2,035 127 2,035 127 2,035 4,2 3,964 4,2 3,964 4,2 3,964 4,2 3,964 4,2 3,964 3,42 3,964 3,39 4,1 19 3,58 4 3,58 4 3,58 3,59 4 3,58 3,59 4 3,58 3,59 4 3,58 3,59 4 3,59 4 3,59 4 3,59 4 3,59 4 3,59 4 3,59 4 3,59 4 3,59 5 5 4 3,59 5 5 3,59 5 5 5 5 5 5 5 5 5 5 5 5 5 5 5 5 5 5	22 4 <b>34/34</b> <b>0/0</b> <b>29/32</b> <b>325</b> +1 <b>317</b> <b>324</b> 111 187 26 <b>5,682</b> 355.1 <b>2,053</b> 128.3 461 <b>4</b> .5 <b>3,629</b> 226.8 <b>591</b> 369 62.4 28 180 62.4 28 180 <b>6</b> <b>11</b> 179 1 179 1 <b>36</b>	24 3 38/38 1/2 24/26 356 -4 EFENS 2010 339 356 107 214 35 5,883 367.7 1,851 115.7 474 4,032 2,020 625 410 65.6 400 272 17 198 198 1 198 1	16 4 37/37 1/2 27/32 354 -4 402 323 89 402 323 89 210 24 5,850 365.6 1,711 106.9 402 4,139 224 4,139 258.7 604 404 66.9 32 224 20 433 4 220	13 4 40/40 1/1 29/33 375 +14 2008 234 276 81 160 29 4,698 293.6 1,502 93.9 403 3.7 3,196 1,99.8 575 342 59.5 44 299.5 44 299.5 44 299.5	9 28/28 30/0 35/39 301 0 2007 297 297 297 297 297 297 297 29	13 8 32/32 3/3 22/28 324 +2 2006 400 329 121 181 27 5,915 369.7 2,313 144.6 506 3,602 2,25.1 530 335 63.2 2,26 148 17 2,82 2,26 148 17 7 2,82 2,2 2,83 14 14 14 14 14 14 15 14 14 14 14 14 14 14 14 14 14 14 14 14	20 5 30/32 23/29 299 -6 421 294 89 180 25 5,110 319.4 1,894 118.4 449 4.2 3,216 3,216 63.0 41 296 63.0 41 296 63.0 41 296 63.0 41 296 63.0 41 296 63.0 41 296 63.0 41 296 63.0 41 296 63.0 41 296 63.0 41 296 63.0 41 297 20 20 20 20 20 20 20 20 20 20 20 20 20	27 2 39/39 1/2 19/27 344 -1 2004 439 30 318 99 189 30 5,724 357.8 1,917 119.8 421 4.26 3,807 237.9 524 333 63.5 32 237.9 524 333 63.5 32 237.9 524 333 63.5 32 237.9 524 333 63.5 32 237.9 524 333 63.5 32 237.9 524 333 63.5 32 32 237.9 524 333 63.5 32 32 237.9 524 333 63.5 32 32 237.9 524 333 63.5 32 32 32 32 32 32 32 32 32 32 32 32 32	30 7 43/44 3/4 32/37 435 +13 2003 324 275 79 167 29 4,901 306.3 1,295 80.9 342 3.8 3,606 225.4 546 332 60.8 332 60.8 332 60.8 332 225.4 546 332 60.8 332 60.8 332 30 21 312 312 312 312 312 312 312 312 312	22 4 36/36 25/31 367 +4 2002 324 297 75 197 25 4,964 310.3 1,424 89.0 372 3.8 3,540 221.3 562 339 60.3 40 213 18 18 8 3 28	23 4 34/35 3/4 20/28 336 -4 388 300 79 192 29 5,515 344.7 1,431 89.4 405 3.5 344.7 1,431 89.4 405 3.5 559 328 55.9 55.9 328 55.9 328 55.9 328 55.9 328 55.9 328 55.9 328 55.9 328 55.9 328 55.9 328 55.9 328 55.9 328 55.9 35 55.9 55.9 328 55.9 55.9 55.9 55.9 55.9 55.9 55.9 55.	18 6 <b>37/38</b> <b>0/0</b> <b>27/33</b> <b>346</b> <b>0</b> <b>2000</b> <b>191</b> <b>215</b> 62 134 19 <b>238.4</b> <b>193</b> <b>3,814</b> 238.4 <b>1,390</b> 86.9 387 <b>3,814</b> 238.4 <b>1,390</b> 86.9 387 <b>3,814</b> <b>2,38.4</b> <b>1,390</b> 86.9 387 <b>3,61</b> <b>2,424</b> <b>151.5</b> 466 242 55 337 <b>17</b> 285 4 <b>28</b> <b>28</b> <b>4</b> <b>28</b>	23 4 43/43 1/3 21/25 392 +19 324 300 81 193 26 5,245 327.8 1,550 96.9 383 4.0 3,695 230.9 557 312 557 312 56.0 54 305 557 312 56.0 54 305 16 257 1 1
OPP TOUCHDOWNS         38         55         39         32         36         43         51         48         40         55         34         32         48         25         35         46         51         52         35         40         46         20         39           Rushing         14         18         14         9         5         10         11         17         21         16         10         7         16         12         11         20         12         18         10         7         17         7         8           Passing         24         36         25         21         27         25         34         28         15         31         21         23         31         12         21         24         33         29         20         27         27         10         26	Passing Returns EXTRA-PT KICKS 2-PT CONVERSIONS FIELD GOALS/FGA POINTS SCORED TURNOVER DIFF. DEFENSE POINTS ALLOWED OPP FIRST DOWNS Rushing Passing Penalty OPP YARDS GAINEE Avg per Game OPP RUSHING(net) Avg per Game Rushes Yards per Rush OPP PASSING(net) Avg per Game Passes Att. Completed Passes Att. Completed Sacked Yards Lost INTERCEPTED BY Yards Returned Returned for TD OPP PUNT RETURNS	22 4 3/47 26/32 26/32 419 -3 354 331 90 204 37 329.8 34 6 204 37 329.8 34 6 204 37 204 37 204 37 204 37 329.8 36 6 204 37 32 6 204 37 32 9 4 36 20 20 20 20 20 20 20 20 20 20 20 20 20	33 3 4/7 20/28 491 +11 2020 439 391 113 247 398.3 120.8 427 4.53 4439 277.4 630 423 67.1 19 154 67.1 19 154 15 189 0 0	29 4 50/52 1/2 8/18 402 +6 331 335 5752 359.5 1672 104.5 415 415 415 4080 255.0 598 386 64.5 43 276 598 386 64.5 43 276 14 158 380 64.5 43 276	16 3 28/31 0/1 26/30 310 -1 2018 303 298 98 182 18 5,334 33.4 11.863 116.4 429 4.3 3,471 216.9 533 337 63.2 39 248 11 120 2 2 39 248 11 22 33 9.0	14 1 31/33 0/0 35/42 334 -4 -4 -4 -4 -2 -2 -2 -2 -2 -2 -2 -2 -2 -2	29 1 39/41 0/5 22/24 381 0 2016 378 324 70 227 27 5,720 357.5 1,413 88.3 3560 4.0 0 269.2 5,828 61.1 400 278 388 61.1 400 278 61.1 400 788 61.1 400 788 61.1 400 788 61.1 400 788 61.1 400 788 61.1 400 788 61.1 400 788 61.1 400 788 61.1 400 788 61.1 400 788 61.1 400 788 788 788 788 788 788 788 7	25 2 3/5 14/16 299 -14 2015 423 317 101 192 24 5,475 342.2 1,797 112.3 462 3.9 3,678 229.9 502 319 63.5 39 271 11 63.5 39 271 11 164 11 164 11 12.9	20 2 27/27 0/1 19/22 254 -10 2014 438 357 119 211 27 5,968 373.0 2,195 137.2 5,968 373.0 2,195 137.2 5,15 4,3 3,773 235.8 5,45 347 63.7 39 222 122 122 122 122 122 122 122 122 12	22 3 41/41 0/0 25/29 362 0 1999–2 2013 381 329 108 191 30 5,407 337.9 1,795 112.2 446 4.0 3,612 225.8 545 344 63.1 36 227 13 3 113 3 113 113 5 5 6.0	17 9 35/35 1/1 25/31 330 -4 021 TIT 2012 471 358 122 210 26 5,999 374.9 2,035 127.2 483 4.2 2 3,964 247.8 5,64 3,74 66.3 39 241 19 358 3,46 241 2,72 4,83 4,23 3,96 4 2,74 3,74 2,74 3,74 3,96 4 3,74 3,74 3,74 3,74 3,74 3,74 3,74 3,	22 4 <b>34/34</b> <b>0/0</b> <b>29/32</b> <b>325</b> +1 <b>317</b> <b>324</b> 111 187 <b>26</b> <b>5,682</b> 355.1 <b>2,053</b> 128.3 461 4.5 <b>3,629</b> 226.8 <b>591</b> 369 62.4 28 180 <b>11</b> 179 12 <b>36</b> 6.1	24 3 38/38 1/2 24/26 356 -4 EFENS 2010 339 356 107 214 35 5,883 367.7 1,851 115.7 4,032 25.0 6,25 410 65.6 40 272 25.2 17 198 6,1	16 4 37/37 1/2 27/32 354 -4 402 323 89 200 24 323 89 200 24 365.6 1,711 106.9 402 4,33 258.7 604 4,139 258.7 604 4,139 258.7 604 4,02 4,33 224 20 24 20 20 20 21 20 22 22 20 20 20 20 20 20 20 20 20 20	13 4 40/40 1/1 29/33 375 +14 2008 234 276 81 166 29 4,698 293.6 1,502 93.9 403 3.7 6 1,99.8 575 342 59.5 44 262 59.5 44 262 59.5 44 262 59.5	9 2 28/28 0/0 35/39 301 0 2007 297 297 297 297 297 297 297 29	13 8 32/32 3/3 22/28 324 +2 2006 400 329 121 181 27 5,915 369.7 2,313 144.6 506 4.6 506 4.6 506 4.6 506 4.6 506 4.8 506 4.8 506 225.1 5,30 5,30 5,30 2,25 4,40 2,25 4,50 5,50 5,50 5,50 5,50 5,50 5,50 5,5	20 5 30/32 23/29 299 -6 -6 -7 -7 -7 -7 -7 -7 -7 -7 -7 -7 -7 -7 -7	27 2 39/39 1/2 19/27 344 -1 2004 439 30 30 5,724 357.8 1,917 119.8 421 4.6 3,807 237.9 524 333 63.5 32 220 18 285 1 237.9 524 333 63.5 32 220 18 285 1 1 237.9	30 7 3/4 3/4 3/3 435 +13 2003 324 275 79 167 29 4,901 306.3 1,295 80.9 342 3.606 225.4 546 332 60.8 332 60.8 332 60.8 332 60.8 332 223 21 312 30 30 9.2	22 4 36/36 25/31 367 +4 2002 324 297 75 197 25 4,964 310.3 1,424 89.0 372 3.8 3,540 221.3 3,540 221.3 3,540 221.3 3,540 21.3 3,9 40 21.3 3,9 40 21.3 3,540 3,540	23 4 34/35 3/4 20/28 336 4 300 79 192 29 5,515 344.7 1,431 89.4 405 3,50 5,515 3248 58.7 328 559 328 328 30 4 30 4 30 559 328 30 559 328 30 559 328 30 30 30 30 30 30 30 30 30 30 30 30 30	18 6 37/38 0/0 27/33 346 0 2000 191 215 62 134 215 62 134 215 62 387 387 387 387 387 387 387 387 387 387	23 4 43/43 1/3 21/25 392 +19 324 300 81 193 26 5,245 327.8 1,550 96.9 383 4.0 3,695 230.9 5557 312 56.0 54 305 16 257 312 56.0 54 305 16 257 312
Rushing         14         18         14         9         5         10         11         17         21         16         10         7         16         12         11         20         12         18         10         7         17         7         8           Passing         24         36         25         21         27         25         34         28         15         31         21         23         31         12         24         33         29         20         27         27         10         26	Passing Returns EXTRA-PT KICKS 2-PT CONVERSIONS FIELD GOALS/FGA POINTS SCORED TURNOVER DIFF. DEFENSE POINTS ALLOWED OPP FIRST DOWNS Rushing Passing Penalty OPP YARDS GAINEE Avg per Game Rushes Yards per Rush OPP RUSHING(net) Avg per Game Rushes Yards per Rush OPP PASSING(net) Avg per Game Passes Att. Completed Passes Att. Completed Sacked Yards Lost INTERCEPTED BY Yards Returned Returned for TD OPP PUNT RETURNS	22 4 4 3/47 26/32 26/32 4 19 3 3 4 19 0 204 3 3 1 9 0 204 3 3 1 9 0 204 3 3 1 9 0 204 3 3 1 9 5 607 3 29.8 8 4.6 3.9 5 245.2 24 5 628 395 629 43 316 24 5 628 395 629 43 316 24 5 628 395 629 43 305 24 5 628 395 629 43 305 24 5 628 305 24 5 628 305 24 5 628 305 24 5 628 305 24 5 607 20 20 20 20 20 20 20 20 20 20 20 20 20	33 3 4/7 20/28 491 +11 2020 439 391 113 247 398.3 1933 120.8 427 4.5 4439 277.4 630 423 67.1 19 154 637 277.4 630 423 67.1 19 154 637 277.4 630 423 67.1 19 154 637 277.4 630 423 67.1 19 154 637 77 4 5 77.4 630 67.1 19 154 637 77 4 5 77 7 7 7 7 7 7 7 7 7 7 7 7 7 7	29 4 50/52 1/2 8/18 402 +6 2019 331 335 95 213 335 5752 359.5 1672 104.5 415 4.0 255.0 1672 104.5 415 4.0 255.0 598 386 64.5 43 276 598 386 64.5 43 276 14 158 30 9.0 37	16 3 28/31 0/1 26/30 310 -1 2018 303 298 98 182 18 5,334 333.4 1,863 116.4 429 4.3 3,471 216.9 5.33 3,471 216.9 5.33 337 63.2 39 248 11 120 2 2 33 9.0 25	14 1 31/33 0/0 35/42 334 -4 -4 -4 -4 -4 -5,248 328.0 1,420 88.8 328.0 1,420 88.8 328.0 1,420 88.8 328.0 1,420 68 3,828 3,628 3,605 3,702 4,105 3,605 3,605 3,605 3,605 3,605 3,605 3,605 3,702 4,105 3,705 4,105 3,705 4,105 3,705 4,105 3,705 4,105 3,705 4,105 3,605 3,605 3,605 3,605 3,605 3,605 3,605 3,605 3,605 3,605 3,057 4,105 3,057 4,105 3,057 4,105 3,057 4,105 3,057 4,105 3,057 4,105	29 1 39/41 0/5 2/2/4 381 0 2016 378 324 70 227 5,720 357.5 1,413 88.3 356 4.0 27 5,720 357.5 1,413 88.3 356 4.0 269 20 4.307 269 263 388 61.1 40 278 263 388 61.1 40 278 263 388 61.1 40 278 263 388 61.1 40 278 263 388 61.1 40 278 263 388 61.1 40 278 263 388 61.1 40 278 263 388 61.1 40 278 263 388 61.1 40 278 263 388 61.1 40 278 263 388 61.1 40 278 263 388 61.1 40 278 263 388 61.1 40 278 263 388 61.1 40 278 278 263 388 61.1 40 278 263 388 61.1 40 278 263 388 61.1 40 278 263 388 61.1 40 278 278 278 278 278 278 278 278	25 2 3/5 14/16 299 -14 2015 423 317 101 192 24 5,475 342.2 1,797 112.3 462 3.9 3,678 229.9 502 319 63.5 39 271 11 163.5 39 2711 11 164 1 12.9 22	20 2 27/27 0/1 19/22 254 -10 2014 438 357 119 211 27 5,968 373.0 2,195 137.2 5,56 33,773 23,58 34,7 63,7 39 222 254 122 122 122 122 122 123 122 123 122 123 122 123 122 123 123	22 3 41/41 0/0 25/29 362 0 1999–2 2013 381 329 108 191 30 5,407 337.9 1,795 112.2 446 4.0 3,612 225.8 545 344 63.1 36 227 13 113 6.0 1 135 6.0 0	17 9 35/35 1/1 25/31 330 -4 021 TIT 2012 471 358 122 210 26 5,999 374.9 2,035 127.2 483 4.2 2 483 4.2 2 483 4.2 2 483 4.2 2 493 564 374 8564 374 8564 374 8564 374 8564 374 8564 374 8564 374 8564 374 8564 374 8564 374 8564 374 8564 374 8564 374 8564 374 8564 374 8564 374 8564 374 8564 374 8564 374 8564 375 856 375 857 857 857 857 857 857 857 857 857 8	22 4 <b>34/34</b> <b>0/0</b> <b>29/32</b> <b>325</b> +1 <b>317</b> <b>324</b> 111 187 <b>26</b> <b>5,682</b> <b>355.1</b> <b>2,053</b> 128.3 461 4.5 <b>3,629</b> 226.8 <b>591</b> 369 62.4 28 180 <b>11</b> 179 1 <b>36</b> 6.1 <b>30</b>	24 3 38/38 1/2 24/26 356 -4 EFENS 2010 339 356 107 214 35 5,883 367.7 1,851 115.7 4,74 3.9 4,032 252.0 625 410 65.6 40 272 217 198 1 135 6.1 35 6.1	16 4 37/37 1/2 27/32 354 4 4 2009 402 323 89 210 24 365.6 1,711 106.9 402 4.3 365.6 1,711 106.9 402 4.3 365.7 604 4,139 258.7 604 404 66.9 32 224 20 403 3 4 20 224 20 20 21 20 22 22 20 20 20 20 20 20 20 20 20 20	13 4 40/40 1/1 29/33 375 +14 2008 234 276 81 166 29 403 3.7 3,196 199.8 575 342 59.5 44 262 59.5 44 262 59.5 44 262 59.5 44 262 59.5	9 2 28/28 30/0 35/39 301 0 2007 297 297 297 297 297 297 297 29	13         8         32/32         333         22/28         324         +2         2006         400         329         121         181         27         5,915         369.7         144.6         506         4.6         335         63.2         26         148         17         282         20         333         8.4         58	20 5 30/32 23/29 299 -6 421 294 89 20 319.4 188 429 321 5,110 319.4 18.4 449 4.2 3,216 63.0 41 201.0 296 63.0 41 296 63.0 41 296 63.0 41 296 63.0 41 296 63.0 41 296 63.0 41 296 63.0 41 296 63.0 41 296 63.0 41 297 205 205 7 205 7 205 7 205 7 205 7 205 7 205 7 205 7 205 7 205 7 205 7 205 7 205 7 205 7 205 7 205 7 205 7 205 205 7 20 20 20 20 20 20 20 20 20 20 20 20 20	27 2 39/39 1/2 19/27 344 -1 2004 439 318 99 189 30 5,724 357.8 1,917 119.8 421 4.6 3,807 237.9 5,24 333 63.5 32 220 18 235 32 220 18 285 1 1 285 32 220 18 285 32 220 18 285 32 220 33 33 63.5 32 220 33 63.5 32 220 33 63.5 32 220 33 63.5 32 220 33 63.5 32 220 18 28 33 63.5 32 220 18 28 30 30 30 30 30 30 30 30 30 30 30 30 30	30 7 43/44 3/4 32/37 435 +13 2003 324 275 79 167 29 4,901 306.3 1,295 80.9 342 3.8 3,606 225.4 332 60.8 332 60.8 332 60.8 332 225.4 336 225.4 336 225.4 338 225 30 30 9.2 3 30 9.2	22 4 36/36 25/31 367 +4 2002 324 297 75 197 75 4,964 310.3 1,424 89.0 372 3.8 3,540 221.3 3,540 221.3 3,9 60.3 40 213 198 60.3 40 213 198 198 8 3,7 40 213 198 7 4	23 4 34/35 3/4 20/28 336 4 388 300 79 192 29 5,515 3247 4,084 405 3,50 5,515 324 4,084 405 3,55 5,515 5,315 324 4,084 4,054 3,55 328 5,515 5,515 5,515 328 4,0844,084 4,0844,084 4,0844,084 4,084 4,084 4,0844,084 4,084 4,0844,084 4,084 4,0844,084 4,084 4,0844,084 4,084 4,0844,084 4,084 4,0844,084 4,084 4,0844,084 4,084 4,0844,084 4,0844,084 4,084 4,0844,084 4,0844,084 4,0844,084 4,0844,084 4,0844,084 4,0844,084 4,0844,084 4,0844,084 4,0844,084 4,0844,084 4,0844,084 4,0844	18 6 37/38 0/0 27/33 346 0 2000 191 215 62 134 215 62 134 215 387 3.814 238.4 1,390 86.9 387 3.814 238.4 1,390 86.9 387 3.814 238.4 1,390 86.9 387 3.62 2,424 1,515 55 3.37 2,55 3.37 17 285 3.37 17 27 3.5 29 3.5 14 2424 3.5 15 3.5 3.5 17 2424 3.5 17 25 3.5 3.7 17 25 3.5 17 25 3.5 3.7 17 25 3.5 17 25 3.5 3.7 17 25 3.5 27 25 3.5 27 25 3.5 27 25 3.5 27 25 3.5 27 25 25 3.5 27 25 3.5 27 25 3.5 27 25 3.5 27 25 3.5 27 25 3.5 27 25 3.5 27 25 3.5 27 25 3.5 27 25 25 3.5 27 25 25 3.5 27 25 3.5 27 25 3.5 27 25 3.5 27 25 3.5 27 25 3.5 27 25 3.5 27 25 3.5 27 3.5 27 25 3.5 27 25 3.5 27 25 3.5 27 25 3.5 27 25 3.5 27 25 3.5 27 25 3.5 27 25 3.5 27 25 25 3.5 27 25 25 25 25 25 25 25 25 25 25 25 25 25	23 4 43/43 1/3 21/25 392 +19 324 300 81 1939 324 300 81 193 26 5,245 327.8 1,550 96.9 383 4.0 3,695 230.9 557 312 557 312 56.0 54 305 16 257 312 557 57 312 557 57 312 557 57 312 557 57 57 57 57 57 57 57 57 57 57 57 57
Passing 24 36 25 21 27 25 34 28 15 31 21 23 31 12 21 24 33 29 20 27 27 10 26	Passing Returns EXTRA-PT KICKS 2-PT CONVERSIONS FIELD GOALS/FGA POINTS SCORED TURNOVER DIFF. DEFENSE POINTS ALLOWED OPP FIRST DOWNS Rushing Passing Penalty OPP YARDS GAINEE Avg per Game OPP RUSHING(net) Avg per Game Rushes Yards per Rush OPP PASSING(net) Avg per Game Passes Att. Completed Sacked Yards Lost INTERCEPTED BY Yards Returned Returned for TD OPP PUNT RETURNS Avg return	22 4 43/47 26/32 419 -3 320 331 331 2020 204 37 2020 204 37 2020 204 37 2020 204 37 2020 204 37 2020 204 37 2020 204 37 2020 204 37 2020 204 37 2020 204 37 2020 204 37 2020 204 37 2020 204 37 2020 204 37 2020 204 204 204 204 204 204 204 204 20	33 3 4/7 20/28 4/91 +11 2020 4/39 391 113 247 31 6372 398.3 1933 1933 1933 120.8 427 4.5 4439 277.4 630 423 67.1 9 154 19 154 19 154 19 154 27 20 20 0 8.6 37 22.2	29 4 50/52 1/2 8/18 402 +6 2019 331 335 95 213 27 5752 359.5 167.5 415 4.0 255.0 598 386 64.5 598 386 64.5 43 276 43 276 14 158 386 64.5 598 386 598 386 598 386 598 386 598 386 598 386 598 386 598 386 598 386 598 386 598 386 598 386 598 386 598 386 598 386 598 386 598 386 595 395 395 395 395 395 395 395 395 395	16 3 28/31 0/1 26/30 310 -1 2018 303 298 98 182 18 5,334 333.4 1863 116.4 429 4.3 3,3471 216.9 533 337 63.2 39 248 11 120 2 33 9.0 25 27.8	14 1 31/33 00 35/42 334 -4 2017 356 328 231 24 5,248 328.0 1,420 4,20 3,68 8,88 3,68 8,88 3,68 8,88 3,68 8,88 3,68 8,88 3,68 8,88 3,68 8,88 3,68 8,88 3,68 8,88 3,68 8,88 3,68 8,88 3,68 8,88 3,68 8,88 3,68 8,88 3,69 1,420 1	29 1 39/41 0/5 22/24 381 0 2016 378 324 70 227 27 27 27 27 27 27 27 27 2	25 2 3/5 14/16 2993 -14 2015 423 423 317 101 192 24 5,475 342.2 1,797 112.3 462 3.9 3,678 229.9 502 319 63.5 39 271 11 164 1 164 1 12.9 22 27.2	20 2 27/27 0/1 19/22 254 -10 2014 438 357 119 211 27 5,968 373.0 2,195 5,15 5,15 5,15 5,15 5,15 5,15 5,15	22 3 41/41 0/0 25/29 362 2013 381 329 108 199–22 2013 30 337.9 1,795 1,795 1,795 1,426 4,0 3,612 225.8 545 344 63.1 36 227 13 13 6,0 45 24,4	17 9 35/35 1/1 25/31 330 -4 021 TIT. 2012 2012 2010 26 5,999 2,035 1222 210 26 5,999 2,035 374.9 2,035 374.9 2,035 3,064 24,2 3,964 24,2 3,964 24,2 3,964 3,39 24,1 19 3,58 4 39 10.4 33 326,1	22 4 <b>34/34</b> <b>0/0</b> <b>29/32</b> <b>325</b> <b>+1</b> <b>317</b> <b>324</b> 1111 187 26 <b>5,682</b> 355.1 <b>2,053</b> 128.3 3621 <b>2,053</b> 128.3 461 4.5 <b>3,629</b> 226.8 591 362,4 28 180 62.4 28 180 <b>11</b> 179 1 <b>36</b> 6.1 <b>30</b> 22.7	24 3 38/38 1/2 24/26 356 -4 <b>EFENS</b> 2010 339 356 5,883 367.7 1,851 107 214 35 5,883 367.7 1,851 4,032 252.0 625 410 625 410 625 410 65.6 65.6 63.0 272 17 188 1 35 6.1 56 24.8	16           4           37/37           1/2           27/32           354           -4           2009           402           323           89           210           24           5,850           365.6           1,711           06.9           258.7           604           402           224           224           258.7           604           405           32           224           20           433           4           29           43           4           274           23           24           25           20           433           4           29           7.2           71           24.1	13 4 40/40 1/1 29/33 375 +14 2008 234 234 276 81 166 29 4,698 293.6 1,502 93.9 4,03 3.7 3,196 199.8 575 342 59.5 342 59.5 342 59.5 342 29.1 3 20 351 3 2 9.1 1 61 25.0	9 28/28 35/39 301 0 2007 297 268 80 165 231 4,665 231.6 1,478 92.4 3.49 4.0 3.49 4.0 3.49 4.0 3.49 4.0 3.49 4.0 3.49 4.0 3.49 3.58 3.	13         8         32/32         3/3         22/28         324         +2         400         329         121         131         27/2         369.7         2,313         144.6         2,25.1         5,300         3355         63.2         2,26         148         7         2,335         63.2         2,26         148         7         2,335         63.2         2,26         148         7         2,26         148         7         2,335         8,4         2,33         3,4         8,4         2,1         3,35	20 5 30/32 23/29 299 -6 2005 421 294 89 2005 319.4 180 25 319.4 1,894 1849 4.2 201.0 470 296 3,216 6,3.0 470 296 3,216 201.0 470 296 3,216 20 20 3,216 20 20 3,216 20 20 3,216 20 20 20 20 20 20 20 20 20 20 20 20 20	27 2 39/39 1/2 344 -1 2004 439 99 189 30 5,724 357.8 1,917 119.8 421 4.6 3,807 237.9 524 333 63.5 220 524 333 63.5 220 18 225 1 1.5 24 333 63.5 220 18 220 18 220 18 220 18 220 18 220 18 220 18 220 18 220 18 220 20 18 220 20 18 220 20 20 20 20 20 20 20 20 20 20 20 20	30 7 <b>43/44</b> <b>3/4</b> <b>32/37</b> <b>435</b> <b>+13</b> <b>2003</b> <b>324</b> <b>275</b> 79 <b>167</b> 29 <b>4,901</b> 306.3 <b>1,295</b> <b>4,901</b> 306.3 <b>1,295</b> <b>4,901</b> 3042 3.8 <b>3,606</b> 225.4 546 332 60.8 338 225.4 546 332 60.8 338 225.4 546 332 60.8 338 225.4 546 332 60.8 338 225.4 546 332 60.8 338 225.4 546 332 60.8 338 225 4 546 332 60.8 338 223 60.8 338 223 60.8 338 223 60.8 338 223 60.8 338 223 60.8 338 223 60.8 338 223 60.8 338 225 7 9.9 2 7 7 9 7 9 7 9 7 9 7 9 7 9 7 9 7 9 7	22 4 36/36 2/6 25/31 367 44 2002 324 297 75 197 25 4,964 310.3 1,424 89.0 372 3.8 3,540 221.3 562 339 60.3 40 213 18 198 3 3 9 8 50 213 18 198 3 3 9 74 200 213 213 28 13.9 9 74 20.0	23 4 34/35 3/4 20/28 336 -4 2001 388 2001 388 2001 388 2001 388 2001 388 2001 388 2001 388 2001 388 2001 388 2001 200	18 6 <b>37/38</b> <b>0/0</b> <b>27/33</b> <b>346</b> <b>0</b> <b>2000</b> <b>191</b> <b>215</b> 62 134 19 <b>387</b> <b>238.4</b> <b>1390</b> <b>3,814</b> 238.4 <b>1,390</b> <b>3,814</b> 238.4 <b>1,390</b> <b>3,87</b> <b>3,6</b> <b>2,424</b> 151.5 466 2429 555 337 <b>2,424</b> 151.5 466 2425 <b>4</b> 555 337 <b>17</b> 285 <b>4</b> <b>2</b> <b>17</b> <b>2</b> <b>17</b> <b>1</b> <b>1</b> <b>1</b> <b>1</b> <b>1</b> <b>1</b> <b>1</b> <b>1</b> <b>1</b> <b>1</b>	23 4 43/43 1/3 21/25 392 +19 392 392 392 392 392 392 392 392 50 5,245 327.8 1,550 96.9 383 4.0 3,695 230.9 557 312 56.0 557 312 56.0 557 312 56.0 557 312 56.0 54 305 16 257 1 557 312 56.0 54 305 7.4 7.4
Returns 0 1 0 2 4 8 6 3 4 8 3 2 1 1 3 2 6 5 5 6 2 3 5	Passing Returns EXTRA-PT KICKS 2-PT CONVERSIONS FIELD GOALS/FGA POINTS SCORED TURNOVER DIFF. DEFENSE POINTS ALLOWED OPP FIRST DOWNS Rushing Passing Penalty OPP YARDS GAINED Avg per Game OPP RUSHING(net) Avg per Game Rushes Yards per Rush OPP PASSING(net) Avg per Game Passes Att. Completed Passes Att. Completed Sacked Yards Lost INTERCEPTED BY Yards Returned Returned for TD OPP PUNT RETURN: Avg return OPP TOUCHDOWNS	22 4 43/47 21/2 26/32 419 -3 331 334 334 2024 337 2024 339 2024 337 2024 339 2024 337 2024 339 2024 339 2024 339 2024 339 2025 2021 2025 2021 2025 2025 2025 2025	33 3 4/7 20/28 491 +11 2020 439 391 113 247 31 6372 398.3 1933 120.8 427 4.5 4439 277.4 6300 423 67.1 430 423 67.1 19 154 15 189 0 20 6.8 6 37 22.2 55	29 4 50/52 1/2 8/18 402 +6 2019 331 335 95 213 27 5752 359.5 1672 104.5 415 415 4.0 255.0 598 386 64.5 598 386 64.5 43 276 255.0 598 386 64.5 43 276 14 158 1 598 386 64.5 397 30 7 30 9.5 37 39 30 37 39 30 37 39 30 37 39 30 37 39 30 37 39 30 37 39 30 37 39 30 37 39 30 37 30 37 30 37 30 37 30 37 30 37 30 30 37 30 30 37 30 30 30 30 30 30 30 30 30 30 30 30 30	16 3 28/31 0/1 26/30 310 -1 2018 303 298 98 182 18 5,334 333.4 1,863 116.4 429 4.3 3,3.4 1,863 116.4 429 5,334 33.4 16.9 5,334 3,471 216.9 5,33 3,37 63.2 39 248 11 120 2 33 9.2 48 11 120 2 5 33 337 63.2 39 248 11 120 2 5 33 337 63.2 39 248 11 21 25 27.8 32	14 1 31/33 00 35/42 334 -4 2017 356 323 68 8231 24 24 2328 0 1,420 88.8 328.0 1,420 68.8 339.3 605 369 61.05 61.05 6	29 1 39/41 0/5 22/24 381 0 2016 378 324 70 227 27 27 27 27 27 27 27 357.5 1,413 356 6,33 88.3 356 61.1 4,307 269.2 635 388 61.1 40 278 635 388 0 278 635 388 61.1 40 278 635 388 61.1 40 278 635 388 61.1 40 278 635 635 635 645 70 635 70 70 70 70 70 70 70 70 70 70	25 2 3/5 14/16 299 -14 2015 423 423 317 101 192 24 5,475 342.2 1,797 112.3 462 3.9 502 319 63.57 8 229.9 502 319 63.50 39 271 11 164 1 164 1 164 1 12.9 22 27.2 27.2 51	20 2 27/27 0/1 19/22 254 -10 2014 438 357 119 211 27 5,968 373.0 2,195 137.2 5,15 5,15 5,15 5,45 347 63.7 39 222 12 12 12 12 12 12 12 12 2,16 43 13 2,25 6 3,47 2,25 4,3 3,47 2,25 4,3 3,47 2,25 4,3 2,35 8,45 2,45 4,45 2,45 4,57 4,57 4,57 4,57 4,57 4,57 4,57 4	22 3 41/41 0/0 25/29 362 0 1999–2 2013 381 329 108 337.9 1,795 142.6 446 3,612 225.8 545 344 63.1 36 227 13 113 1 35 6,0 6,0 6,0 1 36 227 13 113 1 35 6,0 6,0 1 1 1 1 1 1 1 1 1 1 1 1 1	17 9 35/35 1/1 25/31 330 -4 021 TIT. 2012 2010 26 5,999 374.9 2,035 1273 2,035 1273 3,964 2,41 247.8 564 3,74 66.3 9 241 19 358 4 9 241 19 358 4 10.4 33 26.1 55	22 4 <b>34/34</b> <b>0/0</b> <b>29/32</b> <b>325</b> +1 <b>317</b> <b>324</b> 111 187 26 <b>5,682</b> 355.1 <b>2,053</b> 128.3 461 <b>2,053</b> 128.3 461 <b>3,629</b> 226.8 591 369 62.4 28 180 61 179 1 179 1 179 1 36 6.1 30 22.7 <b>34</b>	24 3 38/38 1/2 24/26 356 -4 <b>EFENS</b> 2010 339 356 7 4 7 4 7 4 7 4 7 4 7 4 7 4 7 4 7 4 7	16           4           37/37           1/2           27/32           354           -4           2009           402           323           89           210           24           5,850           365.6           1,711           106.9           4,33           4,139           258.7           604           404           66.9           32           224           20           433           4           29           433           4           29           7.2           71           24.1	13 4 40/40 1/1 29/33 375 +14 2008 234 234 234 234 293.6 1,502 93.9 403 3.7 3,196 199.8 575 342 59.5 5 5 5 5 5 5 5 5 5 5 5 5 5 5 5 5 5	9 28/28 35/39 301 0 2007 297 268 80 165 231 165 231 4,665 231 4,665 231 4,665 231 4,665 231 4,665 231 4,665 231 4,665 234 92.4 369 241 256 349 261 358 262 262 358 358 358 358 358 358 358 358	13       8       3/2/28       3/3       22/28       3/24       +2       2006       400       329       121       181       27       5,915       369.7       2,313       144.6       506       369.7       369.7       2,313       144.6       506       335       63.2       26       148       17       282       2       335       63.2       26       148       17       282       2       334       58       21.8       46	20 5 30/32 23/29 299 -6 2005 421 294 89 2005 319.4 180 25 319.4 1.894 1.894 1.894 1.894 1.894 2.216 3.216 6.3.00 4.70 2.96 6.3.00 4.70 2.96 9 1.29 2.05 5,71 2.2.6 5,71 2.2.6 5,71 2.2.6	27 2 39/39 1/2 19/27 344 -1 2004 439 99 30 5,724 357.8 1,917 119.8 421 3,807 237.9 5,24 333 63.5 224 333 63.5 224 333 63.5 224 333 63.5 224 333 63.5 220 18 23.5 32 220 18 220 18 285 1 31 69 20.1 52	30 7 43/44 3/4 32/37 435 +13 2003 324 275 79 167 29 4,901 306.3 1,295 80.9 342 3.8 3.606 225.4 546 332 60.8 3.8 225.4 546 332 60.8 3.8 225.4 546 332 60.8 3.8 225.4 546 332 60.8 3.8 225.4 546 332 60.8 3.8 225.4 546 332 60.8 3.8 225.4 546 332 60.8 3.8 225.4 546 3.8 225.4 3.8 225.4 3.8 225.4 3.8 225.4 3.8 225.4 3.8 225.4 3.8 225.4 3.8 225.4 3.8 225.4 3.8 225.4 3.8 22 3.8 3.8 3.8 3.8 3.8 3.8 3.8 3.8 3.8 3.8	22 4 36/36 2/6 25/31 367 +4 2002 324 297 75 324 297 197 25 4,964 310.3 1,424 89.0 372 3.8 3,540 221.3 562 3.39 60.3 3,540 221.3 562 3.39 60.3 40 213 18 198 3 28 13.9 74 20.0 213 13.9 74 20.0 20 213 214 215 215 215 215 215 215 215 215 215 215	23 4 34/35 3/4 20/28 336 -4 2001 388 2001 200	18 6 37/38 0/0 27/33 346 0 2000 191 215 62 134 19 3814 238.4 1,390 86.9 387 3.6 2,424 151.5 466 242 51.5 466 242 51.5 466 242 51.5 337 7 17 285 4 4 285 4 285 4 285 5 5 337 76 20.9 20	23 4 43/43 1/3 21/25 392 +19 392 392 392 392 392 324 300 81 193 26 5,245 327.8 1,550 96.9 383 4.0 3,695 230.9 557 312 557 31 557 31 557 31 557 31 557 57 31 557 57 57 57 57 57 57 57 57 57 57 57 57
	Passing Returns EXTRA-PT KICKS 2-PT CONVERSIONS FIELD GOALS/FGA POINTS SCORED TURNOVER DIFF. DEFENSE POINTS ALLOWED OPP FIRST DOWNS Rushing Passing Penalty OPP YARDS GAINED Avg per Game OPP RUSHING(net) Avg per Game Rushes Yards per Rush OPP PASSING(net) Avg per Game Rushes Yards per Rush OPP PASSING(net) Avg per Game Passes Att. Completed Passes Att. Completed Sacked Yards Lost INTERCEPTED BY Yards Returned Returned for TD OPP PUNT RETURNS Avg return OPP TOUCHDOWNS Rushing	22 4 43/47 26/32 419 -3 354 331 90 204 37 204 329.8 846.6 308 846.6 309 245.2 62.9 305 62.9 43 305 62.9 43 305 62.9 43 305 62.9 245.2 62.8 305 62.9 245.2 62.8 305 62.9 101 10 10 10 10 10 10 10 10 10 10 10 10	33 3 4/7 20/28 491 +11 2020 439 391 113 247 31 6372 398.3 120.8 427 4.5 4439 277.4 630 423 67.1 193 67.1 19 423 67.1 19 54 423 67.1 19 54 277.4 630 423 67.1 19 55 18 9 0	29 4 50/52 1/2 8/18 402 +6 331 331 335 95 213 27 5752 359.5 1672 104.5 415 4080 255.0 598 386 64.5 433 276 255.0 598 386 64.5 43 386 64.5 43 386 64.5 43 37 27 7 598 386 64.5 43 37 23.7	16 3 28/31 0/1 26/30 310 -1 2018 303 298 98 182 18 5,334 33.4 1,863 116.4 429 4.3 3,471 216.9 533 337 63.2 39 248 11 120 2 33 9.248 11 120 2 9 248 9	14 1 31/33 0/0 35/42 334 -4 -4 -4 -2017 356 323 231 24 5,248 328.0 1,420 88.8 328.0 1,420 88.8 398 3,68 8.8 3,98 8.8 3,98 8.8 3,98 8.8 3,98 6.5 3,69 6.5 5.5 6.5 7.5 7.5 7.5 7.5 7.5 7.5 7.5 7	29 1 39/41 0/5 22/24 381 0 2016 378 324 70 227 27 27 27 27 357.5 1,413 356 4,307 269.2 635 388.3 61.1 40 269.2 635 388 61.1 40 0 278 278 278 279 279 277 277 277 277 277 277	25 2 3/5 14/16 299 -14 2015 423 317 101 192 24 5,475 342.2 1,797 112.3 462 3.9 5,475 342.2 1,797 112.3 462 3.9 5,02 319 63.5 39 63.5 39 63.5 310 22 319 63.5 310 22 319 63.5 310 22 319 111 111 111 111 1111 1111 111111111	20 2 27/27 0/1 19/22 254 -10 2014 438 357 119 211 27 5,968 373.0 2,195 137.2 515 515 515 5347 4.3 3,773 235.8 545 347 63.77 39 2222 12 122 12 122 1 227.6 <b>43</b> 8.1 31 227.6 48 17	22 3 41/41 0/0 25/29 362 0 1999–2 2013 381 329 108 331 331 333 108 341 30 5,407 337.9 1,795 112.2 446 3,612 225.8 344 4.0 3,612 225.8 344 4.0 3,612 225.8 344 4.0 3,612 227 13 113 1 35 6.0 45 227 13 13 13 1 35 446 5,455 344 4,0 3,612 227 13 13 1 3 1 3 1 3 1 3 1 3 1 3 1 3 1 3 1 3 1 3 1 3 1 3 1 3 1 3 1 3 1 3 1 3 1 3 1 1 3 1 1 3 3 1 1 1 3 1 1 3 3 1 1 1 3 3 1 1 3 1 1 3 1 1 3 1 1 3 1 1 3 1 1 2 2 3 3 1 1 2 2 3 3 1 1 3 3 1 3 1 3 3 1 3 3 1 3 3 3 1 3 3 3 3 3 3 3 3 3 3 3 3 3	17 9 35/35 1/1 25/31 330 -4 471 338 122 200 26 5,999 374.9 2,035 1282 3,964 483 3,964 247.8 564 3,74 9 3,964 241 19 358 4.2 241 19 358 4.2 3,964 3,9 6 4.3 3,9 5 6 4.3 3,9 5 6 4.3 3,9 5 5 5 5 5 5 5 5 5 5 5 5 5 5 5 5 5 5 5	22 4 <b>34/34</b> <b>0/0</b> <b>29/32</b> <b>325</b> +1 <b>317</b> <b>324</b> 111 187 26 <b>5,682</b> 355.1 <b>2,053</b> 128.3 461 <b>2,053</b> 128.3 461 <b>2,053</b> 128.3 463 <b>2,053</b> 128.3 465 <b>3,629</b> 226.8 591 369 62.4 28 369 62.4 1369 62.4 179 1 179 1 36 6.1 <b>30</b> 22.7 <b>34</b> 10	24 3 38/38 1/2 24/26 356 4 339 356 107 339 356 107 1,851 115.7 4,74 3,9 2,52.0 625 410 65.6 40 0 65.6 0 40 272 272 17 198 1 35 6,1 1 56 24.8 32 7	16           4           37/37           1/2           27/32           354           -4           2009           402           323           89           200           24           5,850           365.6           1,711           106.9           4,139           258.7           604           402           224           200           32           224           20           32           224           258.7           604           402           224           200           32           224           20           433           4           29           7.2           24.1           48           16	13 4 40/40 1/1 29/33 375 +14 2008 234 234 276 81 166 29 403 293.6 1,502 93.9 403 3.7 3,196 199.8 575 342 59.5 44 262 59.5 42 59.5 342 59.5 5 5 5 5 5 5 5 5 5 5 5 5 5 5 5 5 5	9         2           28/28         3           0/0         35/39           301         0           2007         297           268         80           201         165           233         4,665           291.6         1,478           92.4         369           3.4,00         3,187           199.2         569           349         61.3           4,00         2,410           2241         2,58           2         31           8.8         58           24.2         358           23         31	13       8       3/2/22       3/3       22/28       3/24       +2       20/06       400       329       121       181       27       506       369.7       2,313       369.7       2,313       369.7       2,313       364.6       225.1       530       335       63.2       26       144       530       335       63.2       26       148       147       282       2       33       8.4       58       21.8       46       20	20 5 30/32 23/29 299 -6 421 294 89 2005 5,110 319.4 1,894 1,894 1,894 1,894 1,894 4,49 201.0 4,70 296 63.0 4,70 296 63.0 4,70 296 63.0 4,70 296 63.0 4,70 296 63.0 4,70 296 63.0 4,70 296 63.0 4,70 296 63.0 5,70 206 5,70 206 5,70 206 5,70 206 5,70 206 5,70 206 5,70 206 5,70 206 5,70 206 5,70 206 5,70 20 20 5,70 20 20 5,70 20 20 20 20 20 20 20 20 20 20 20 20 20	27 2 39/39 1/2 19/27 344 -1 2004 439 30 318 99 30 5,724 357.8 1,917 119.8 421 357.8 1,917 119.8 421 357.8 5,724 333 63.5 32 237.9 524 333 63.5 32 220 18 285 1 1 6.3 6 9 9 20.1 52 18	30 7 3/4 3/4 3/3 435 +13 2003 324 275 79 167 29 167 29 4,901 306.3 1,295 80.9 342 3.8 3.606 225.4 546 332 60.8 332 60.8 332 60.8 332 3.606 225.4 546 332 3.606 225.4 546 332 3.606 225.4 546 332 8 3.606 225.4 546 332 6 3.8 3.8 3.8 3.6 3.8 3.8 3.8 3.8 3.8 3.8 3.8 3.8 3.8 3.8	22 4 36/36 25/31 367 +4 2002 324 297 75 322 4,964 310.3 1,424 89.0 372 3.8 3,540 221.3 562 339 60.3 542 2339 60.3 18 198 3 28 13.9 74 20.0 213 18 198 3 28 13.9 540 213 213 213 213 214 213 214 213 214 214 214 214 214 214 214 214 214 214	23 4 34/35 3/4 20/28 336 -4 -4 -4 -5 -5 -5 -5 -5 -5 -5 -5 -5 -5	18 6 <b>37/38</b> <b>0/0</b> <b>27/33</b> <b>346</b> <b>0</b> <b>2000</b> <b>191</b> <b>215</b> 62 134 191 <b>215</b> 62 134 19 <b>3814</b> 238.4 <b>1,390</b> 86.9 387 <b>3,814</b> 238.4 <b>1,390</b> 86.9 387 <b>3,814</b> 238.4 <b>1,390</b> 86.9 387 <b>3,814</b> 238.4 <b>1,390</b> 86.9 387 <b>3,814</b> 238.4 <b>1,390</b> 86.9 387 <b>3,814</b> 238.4 <b>1,390</b> 86.9 337 <b>17</b> 285 4 466 2422 51.9 55 3377 <b>17</b> 285 4 <b>2</b> 80 9 57 <b>17</b> 2000 <b>191</b> <b>1</b> <b>1</b> <b>1</b> <b>1</b> <b>1</b> <b>1</b> <b>1</b> <b>1</b> <b>1</b> <b></b>	23 4 1/3 21/25 392 +19 324 300 81 193 26 5,245 327.8 1,550 96.9 383 4.0 3,695 230.9 557 312 557 332 557 332 557 332 557 332 557 332 557 332 557 332 557 557 332 557 557 557 557 557 557 557 557 557 55

2021 RECAP

DRAFT

**TEAM NOTES** 

PLAYER NOTES

STATISTICS

Score

13-38

33-30

25-16

24-27

37-19

34-31

34-31

28-16

23-21

13-22

13-36

20-0

13-19

20-17

34-3

28-25

27-3

TD

10

3

2

7

0

0

0

0

0

0

0

0

0

23

14

TD

5

4

2

3

0

0 3

0

0

0

0

0

0

٥

0

0

0

22

24

TD

1

0

0

0

0

0

0

0

2

0

TB

In

18

Lq

59

в 0

0

0

2021 RECAP

Won 12, Lost 5

W-I

W

w

L

w

W W

Ŵ

W

W

L

L

W

L W

W

w

Date

09/12

09/19

09/26

10/03

10/10

10/18

10/24

10/31

11/07

11/14

11/21

11/28

12/12

12/19

12/23

01/02

01/09

Statistic

Total First Downs

4th Down: Made/Att 4th Down Pct.

Rushing Passing

Penalty 3rd Down: Made/Att 3rd Down Pct.

Possession Avg.

Avg. Per Game Total Plays

Avg. Per Game

Total Rushes

Avg. Per Game

Att./Completions

Completion Pct.

Had Intercepted Punts/Average

Net Punting Avg.

Penalties/Yards

Touchdowns

Rushing

Passing

Returns

Team

Scoring

Bullock

Henry Tannehill

Pruitt

Firkser

Swaim

Byard

Hilliard

Batson

Fitzpatrick

Ju. Jones

**McNichols** 

Molden

Peterson

Rogers

Badgley

Opponents

Team

Foreman

Opponents

A.J. Brown

Westbrook-Ikhine 4

Score By Periods

Fumbles/Ball Lost

Sacked/Yards Lost

**Net Yards Passing** 

Gross Yards

Avg. Per Play

Net Yards Rushing

Total Net Yards

ROSTERS

a - 30-yd fumble return at Jax, 10/10, and 24-yard interception return at LAR, 11/7; b - 2-yd interception return at Ind, 10/31; c - fumble recovery in end zone vs. Hou, 11/21

3

0

0

1

1

1

0

0

0

22

24

0

2a

0

0

0

0

0

1b

0

0

0

4

0

1/2

43/47

29/34

Q1

61

56

TD

10

0

7

5

3

3

3

3 2

2

1

1

0

49

38

Rush

0

7

0

0

0

0

3

0

0

2 0

0

0

0

0

1 0

0 23

14

10

2-Pt Conv: Henry, Pruitt, TM 2-2; OP 2-4

Sacks: Landry 12, Autry 9, Simmons 8.5, Dupree 3, Adeniyi 2.5, N. Jones 2.5, Peko 2, Roberson 1.5, Byard 1, (group) 1, TM 43, OPP 47

FUM/Lost: Tannehill 10/4, Rogers 4/1, Firkser 2/1, Foreman 2/1, Hilliard 2/1, Blasingame 1/1, Brewer 1/0, Henry 1/0, McMath 1/1, Westbrook-Ikhine 1/1

Bullock: () (33G,30G,24G,44N,36G) (32G) (44G,46G,36G,49N) (34G) (43G,38G) (34G,51G) (46G,44G) () (28G,36G,36G) () (44N) (47N,44G,29G) (26G,32G) (38G,44G) (23G,44G) (42N) TM: (46N) (33G,30G,24G,44N,36G) (32G) (44G,46G,36G,49N) (34G) (43G,38G) (34G,51G) (46G,44G) () (28G,36G,36G) () (44N) (47N,44G,29G) (26G,32G) (38G,44G) (23G,44G) (42N) OPP: (34G,43N) (31G) (43G,28G,24G,51N) (27G,22G) (53N) (24G,28G,52G) (42G,57N) (34G) (34G,22G,54G) (20G) (43G,24G,37G) (22G,37G,44G,53N,28G,52G) () (36G,56N,28G,46G,48G) (48G) (39G,53N) (31G)

Passing	Att	Cmp	Yds	Cmp%	Yds/Att	TD	TD%	Int	Int%	Long	Sack/Lost	Rating
Tannehill	531	357	3,734	67.2	7.03	21	4.0	14	2.6	57t	47/327	89.6
A.J. Brown	2	0	0	0.0	0.00	0	0.0	0	0.0		0/0	39.6
M. Farley	1	1	6	100.0	6.00	0	0.0	0	0.0	6	0/0	91.7
Henry	1	1	5	100.0	5.00	1	100.0	0	0.0	5t	0/0	127.1
Team	535	359	3,745	67.1	7.00	22	4.1	14	2.6	57t	47/327	90.0
Opponents	628	395	4,485	62.9	7.14	24	3.8	16	2.5	68t	43/316	86.4

0 0 0

0

0

0

0

0

0

0

0

0

0

0/1

26/32

31/38

18

18

12

12

6

6

6

6

6

6

6

419

354

/Media				2021 Tennessee Titans Season Review										
2	021 T	ENN	ESSE	ΕT		S RE	GULAR SEA	SON S	TATI	STIC	cs			
							Rushing	No.	Yds	Avq	Long			
от	Oppone	nt		Atte	endance		Henry	219	937	4.3	76t			
	Arizona			67,2			Foreman	133	566	4.3	35			
OT	at Seattle	e		68,	585		Hilliard	56	350	6.3	68t			
	Indianap			67,9			Tannehill	55	270	4.9	28			
OT	at N.Y. Je			70,2			McNichols	41	156	3.8	14			
	at Jackso	onville		58,2			Peterson	27	82	3.0	16			
	Buffalo			69,4			Batson	2	15	7.5	11			
<b>0T</b>	Kansas (			69,4			A.J. Brown	2	10	5.0	7			
OT	at Indian			59,			Rogers	1	9	9.0	9			
	at L.A. R New Orle			71,			D. Evans	2 3	7 6	3.5	5 3			
	Houston	ans		69,4 67,3			Blasingame Sargent	2	6 4	2.0 2.0	2			
	at New E	naland		65.8			M. Johnson	2	-2	-1.0	5			
	Jackson			67,8			Woodside	6	-6	-1.0	-1			
	at Pittsbu			59,			Team	551	2,404	4.4	76t			
	San Fran Miami			69,3 69,0	361		Opponents	368	1,438	3.9	58			
	at Housto	on		66,7			Receiving	No.	Yds	Avg	Long			
				,			A.J. Brown	63	869	13.8	57t			
	nn.		pp.		_		Westbrook-Ikhine	38	476	12.5	46			
36			31				Firkser	34	291	8.6	24			
13		9					Ju. Jones	31	434	14.0	51			
194	4		04				Swaim	31	210	6.8	26			
34	3/236	3	7 7/210				Rogers	30	301	10.0	39			
43.			6.7				McNichols	28	240	8.6	27			
43			4/24				Hilliard	19	87	4.6	28			
62.			4/24 8.3				Henry	18	154	8.6	16			
32			7:20				Pruitt Reynolds	14 10	145 90	10.4 9.0	22 12			
5,8			,607				M. Johnson	9	90 160	9.0 17.8	50			
34	2.5	3	, 29.8				Foreman	9	123	13.7	39			
113	33	1	039				Fitzpatrick	5	49	9.8	18t			
5.1		5	.4				Hollister	4	33	8.3	14			
2,4			,438				Peterson	4	8	2.0	5			
14			4.6				Hudson	3	31	10.3	14			
55			68				Batson	2	15	7.5	13			
3,4			,169				D. Evans	2	11	5.5	6			
20			45.2				McMath	2	8	4.0	9			
374	327		3/316 485				Blasingame	2	4	2.0	5			
	+5 5/359		400 28/395				Hooker	1	6	6.0	6			
67.			2.9				Team	359	3,745	10.4	57t			
14		1					Opponents	395	4,485	11.4	68t			
	44.3		- 7/44.6				Interceptions	No.	Yds	Avg	Long			
58/	39.8	6	7/38.7				Byard	5	66	13.2	24t			
10	3/973	1	18/1,070				Fulton	2	13	6.5	13			
25/	/11		1/6				Long	2	6	3.0	6			
49		3					R. Evans	2	1	0.5	1			
23		1					Hooker	1	21	21.0	21			
22		2					Skrine	1	17	17.0	17			
4		0					J. Brown	1	2	2.0	2			
Q2	Q3	Q4	от		PTS		Molden	1	2	2.0	2t			
167	65	120	6		419		Jenkins	1	0	0.0	0			
112	84	99	3		354		Team	16	128	8.0	24t			
Rec	Ret	K-PAT	FG	s	PTS		Opponents	14	252	18.0	82			
0	0	42/45	26/31	0	120		Punting	No.	Yds	Avg	Net			
0	0			0	62		Kern	47	2,105	44.8	40.4			
0	0			0	42		Townsend	11	465	42.3	37.0			
5	0			0	30		Team	58	2,570	44.3	39.8			
4	0			0	24		Opponents	67	2,986	44.6	38.7			
3	0			0	20		Bunt Boturno	Ret	FC	Yds	Ava			
2	1c 0			0	18 18		Punt Returns Rogers	30	20	293	Avg 9.8			
									~~	200				

1 COLL		2,100	44.0	40.4		10	00
Townsend	11	465	42.3	37.0	1	2	63
Team	58	2,570	44.3	39.8	2	20	63
Opponents	67	2,986	44.6	38.7	5	27	66
Punt Returns	Ret	FC	Yds	Avg	Long	TD	
Rogers	30	20	293	9.8	55	0	
Kinsey	0	1	0			0	
Team	30	21	293	9.8	55	0	
Opponents	22	16	223	10.1	18	0	
Kickoff Returns	No.	Yds	Avg	Long	TD		
Rogers	14	282	20.1	37	0		
M. Johnson	9	179	19.9	31	0		
Hilliard	8	177	22.1	26	0		
Batson	5	80	16.0	20	0		
McNichols	2	31	15.5	16	0		
Blasingame	1	12	12.0	12	0		
D. Evans	1	17	17.0	17	0		
Team	40	778	19.5	37	0		
Opponents	40	812	20.3	37	0		
Field Goals	1-19	20-29	30-39	40-49	<u>50+</u>		
Bullock	0/0	5/5	12/12	8/13	1/1		
Badgley	0/0	0/0	0/0	0/1	0/0		
Team	0/0	5/5	12/12	8/14	1/1		
Opponents	0/0	12/12	9/9	7/8	3/9		

2021 TENNESSEE TITANS REGULAR SEASON DEFENSIVE STATISTICS															
	1	ACKLES		SAC	KS	1				IS			FUM	BLES	
PLAYER	Tot	Solo	Asst	Sk	Yds	QBP	TFL	No	Yds	Lg	TD	PD	FF	FR	Yds
Byard, Kevin	88	57	31	1.0	11.0	2	1	5	66	24t	1	13	2	1	30t
Landry III, Harold	75	52	23	12.0	80.0	49	14	0	0	0	0	0	1	0	0
Long Jr., David	75	46	29	0.0	0.0	6	4	2	6	6	0	6	0	0	0
Hooker, Amani	62	38	24	0.0	0.0	0	1	1	21	21	0	4	1	0	0
Molden, Elijah	60	42	18	0.0	0.0	6	3	1	2	2t	1	4	1	1	0
Evans, Rashaan	57	35	22	0.0	0.0	1	3	2	1	1	0	2	1	1	0
Jenkins, Jackrabbit	55	39	16	0.0	0.0	0	0		0	0	Õ	6	1	0	Ő
Brown, Jayon	55	36	19	0.0	0.0	0	0	1	2	2	0	2	0	0	0
Simmons, Jeffery	54	42	12	8.5	64.5	58	12	0	0	0	0	6	Ő	Ő	Ő
Fulton, Kristian	40	30	10	0.0	0.0	0	0	2	13	13	0	14	0	0	Õ
Cruikshank, Dane	38	27	11	0.0	0.0	1	0	0	0	0	0	1	0	0	0
Jackson, Chris	33	28	5	0.0	0.0	2	1	0	0	0	0	4	0	0	0
Autry, Denico	32	25	7	9.0	60.5	44	10	0	0	0	0	4 6	0	0	0
Rice, Monty	32	25 15	15	9.0	0.0	0	0	0	0	0	0	1	0	0	0
Jones, Naguan	29	18	13	2.5	17.0	4	4	0	0	0	0	2	0	0	0
			7										0		
Cunningham, Zach	25	18	-	0.0	0.0	0	3	0	0	0	0	0	-	0	0
Dupree, Bud	17	13	4	3.0	23.0	15	2	0	0	0	0	1	1	0	0
Skrine, Buster	17	11	6	0.0	0.0	0	0	1	17	17	0	3	0	0	0
Tart, Teair	16	10	6	0.0	0.0	3	2	0	0	0	0	0	0	0	0
Adeniyi, Ola	11	8	3	2.5	23.0	20	2	0	0	0	0	1	0	0	0
Mabin, Greg	10	9	1	0.0	0.0	0	0	0	0	0	0	1	0	0	0
Peko, Kyle	10	7	3	2.0	5.0	5	2	0	0	0	0	0	1	0	0
Roberson, Derick	10	6	4	1.5	25.0	4	3	0	0	0	0	0	0	0	0
Murchison, Larrell	8	4	4	0.0	0.0	1	1	0	0	0	0	0	0	0	0
Jones, Chris	6	5	1	0.0	0.0	0	0	0	0	0	0	1	0	0	0
Simon, John	6	4	2	0.0	0.0	0	0	0	0	0	0	0	0	0	0
Cole, Dylan	6	2	4	0.0	0.0	1	1	0	0	0	0	1	0	0	0
Farley, Matthias	5	4	1	0.0	0.0	0	0	0	0	0	0	0	1	1	0
Farley, Caleb	4	4	0	0.0	0.0	0	0	0	0	0	0	1	0	0	0
Borders, Breon	4	3	1	0.0	0.0	0	0	0	0	0	0	2	0	0	0
Dzubnar, Nick	4	1	3	0.0	0.0	0	0	0	0	0	0	0	0	0	0
McDougald, Bradley	3	3	0	0.0	0.0	0	0	0	0	0	0	0	0	0	0
Strong, Kevin	3	1	2	0.0	0.0	0	0	0	0	0	0	0	0	0	0
Ankou, Eli	3	0	3	0.0	0.0	0	0	0	0	0	0	0	0	0	0
Weaver, Rashad	2	0	2	0.0	0.0	0	0	0	0	0	0	0	0	0	0
Bledsoe, Amani	1	1	0	0.0	0.0	1	0	0	0	0	0	1	Ő	0	0
Brown, A.J.	1	1	Õ	0.0	0.0	0	0	ŏ	0	Ő	0	0	Ő	Ő	Ő
Jones, Joe	1	0	1	0.0	0.0	2	0	Ő	0	0	0	0	Ő	0	Õ
Reid, Caraun	0	0	0	0.0	0.0	1	0	0	0	0	0	0	0	0	0
Total	956	645	311	42.0	309.0	226	<u>69</u>	16	128	24t	2	83	10	4	30t

# TITANS SPECIAL TEAMS STATISTICS

	TACKLES	FUM	BLES	BI				
PLAYER	Tot	Solo	Asst	FF	FR	PAT	FG	PUNT
Farley, Matthias	11	8	3	0	0	0	0	0
Dzubnar, Nick	11	5	6	0	0	0	0	0
Cole, Dylan	10	8	2	1	0	0	0	0
Adeniyi, Ola	10	6	4	0	0	0	0	0
Rice, Monty	6	2	4	0	0	0	0	0
Cruikshank, Dane	5	3	2	1	0	0	0	0
Jones, Joe	5	2	3	0	0	0	0	0
McMath, Racey	4	0	4	0	0	0	0	0
Westbrook-Ikhine, Nick	3	1	2	0	0	0	0	0
Blasingame, Khari	2	2	0	0	0	0	0	0
Carter, Tory	2	2	0	0	1	0	0	0
Molden, Elijah	2	1	1	0	0	0	0	0
Borders, Breon	1	1	0	0	0	0	0	0
Cox, Morgan	1	1	0	0	0	0	0	0
Cunningham, Zach	1	1	0	0	0	0	0	0
Jackson, Chris	1	1	0	0	0	0	0	0
Johnson, Marcus	1	1	0	0	0	0	0	0
Townsend, Johnny	1	1	0	0	0	0	0	0
Jones, Chris	1	0	1	0	0	0	0	0
Pruitt, MyCole	1	0	1	0	0	0	0	0
Roberson, Derick	1	0	1	0	0	0	0	0
Autry, Denico	0	0	0	0	0	0	1	0
Rogers, Chester	0	0	0	0	3	0	0	0
TEAM TOTALS:	80	46	34	2	4	0	1	0

# MISCELLANEOUS STATISTICS

	FUM	BLES			
PLAYER	Tot	Solo	Asst	FF	FR
Hilliard, Dontrell	3	2	1	0	1
Tannehill, Ryan	3	2	1	0	1
Brown, A.J.	2	2	0	0	1
Jones, Julio	2	2	0	0	0
Quessenberry, David	2	2	0	1	0
Swaim, Geoff	2	2	0	0	0
Davis, Nate	1	1	0	0	0
Firkser, Anthony	1	1	0	0	3
Fitzpatrick, Dez	1	1	0	0	0
McMath, Racey	1	1	0	0	0
McNichols, Jeremy	1	1	0	0	0
Radunz, Dillon	1	1	0	0	0
Brewer, Aaron	0	0	0	0	1
Foreman, D'Onta	0	0	0	0	1
Henry, Derrick	0	0	0	0	1
Jones, Ben	0	0	0	0	1
Lewan, Taylor	0	0	0	0	1
Peterson, Adrian	0	0	0	0	1
TEAM TOTALS:	20	18	2	1	12

Legend:	
Tot Total Tackles	Int Interceptions
Solo Unassisted Tackles	Yds Interception Return Yards
Asst Assisted Tackles	TD Interceptions Return Touchdowns
Sk Quarterback Sacks	PD Passes Defensed
Yds Yards Lost on Sack	FF Forced Fumble
QBP Quarterback Pressure	FR Fumble Recoveries
TFL Tackle for Loss	Yds Yards on Fumble Returns

2021 RECAP

DRAFT

**TEAM NOTES** 

PLAYER NOTES

В

0

\_q

50 0

50 0

48

# 2021 TENNESSEE TITANS POSTSEASON STATISTICS

Yds

66

62

12

65

140

Yds

62

142

220

348

Yds

15

15

19

Yds

166

166

203

FC

2

2

3

Yds

26

26 82

0/0

0/0

0/0

13

3

Avg

16.5

3.1

4.0

5.2

3.6

Avg

10.3

28.4

4.3

3.0

14.7

12.4

Avg

15.0

15.0

Avg

41.5

41.5

40.6

Yds

5

5

0

Avg

26.0

26.0

27.3

1/1

1/1

1/1

20-29 30-39 40-49 50+

Sack/Lost

1/7

1/7

9/68

6.3

Long TD

Long TD

0

1

0

1

0

1 0

0

1

0

0

0

0

TB

Long TD

5

5

----

0

0

0

0/0

0/0

2/2

Rating

66.7

66.7

93.1

Long TD

In

3

3

2

0

0

0

Long TD

45

9

8

45

16

41

5

3

41

57

15

15

19

Net

41.5 0

41.5 0

39.6 0

Avg

1.7

1.7

----

26

26

32

0/0

0/0

1/1

16t 1

# Won 0, Lost 1

0	Won 0, Lost	:1								Rushing	N	o.
AF			_							Foreman	4	
		V-L	Score	от	Oppon				endance	Henry	20	C
2	01/22 L		16-19		Cincinn	ati		69,2	242	Tannehill	3	
2										Team	27	7
2021 RECAP	<u>Statistic</u>				<u>ın.</u>		<u>.qc</u>			Opponents	18	8
64	Total First D	owns	5	16		17	,					
	Rushing			7		4				Receiving		o.
	Passing			9		13				Ju. Jones	6	
	Penalty			0		0				A.J. Brown	5	
	3rd Down	: Mad	e/Att	1/8		7/*	15			Hilliard	3	
	3rd Down	Pct.		12.	5	46	.7			Rogers	1	
	4th Down:	Made	e/Att	0/1		0/0	C			Team	15	5
	4th Down	Pct.		0.0		0.0	C			Opponents	28	8
	Possession	Avg.		26:	35	33	:25					
L.	Total Net Ya			353	3	34	5			Interception	ns No	о.
DRAFT	Avg. Per (	Game		353	3.0	34	5.0			Hooker	1	
H	Total Play	s		52		64				Team	1	
	Avg. Per F	Play		6.8		5.4	4			Opponents	3	
	Net Yards R	ushin	g	140	D	65						
	Avg. Per (	Game	-	140	0.0	65	.0			Punting	N	o.
	Total Rush	nes		27		18				Kern	4	
	Net Yards Pa	assin	g	213 280						Team	4	
	Avg. Per (			213	3.0	28	0.0			Opponents	5	
	Sacked/Ya	ards L	.ost	1/7		9/6	68					
	Gross Yar			220	C	34				Punt Return	ıs R	et
0	Att./Comp	Att./Completions 24/15								Rogers	3	
ш	Completio			62.	5	75	/28 .7			Team	3	
F	Had Interd			3		1				Opponents	0	
ž	Punts/Avera	•			1.5	5/4	40.6				-	
TEAM NOTES	Net Puntir		J.		1.5		39.6			Kickoff Ret	urns N	о.
	Penalties/Ya		,	2/1		6/4				Hilliard	1	
F	Fumbles/Ba		st	0/0		0/0	D			Team	1	
	Touchdown			2		1				Opponents	3	
	Rushing			1		1					-	
	Passing			1		0				Field Goals	1.	-19
	Returns			0		0				Bullock	0/	
				Ũ		U U				Team		/0
	Score By Pe	eriods	Q1	Q2	Q3	Q4	ОТ		PTS	Opponents	0/	
S	Team		0	6	10	0	0		16			-
Ë	Opponents		6	3	7	3	0		19	Bullock: (34)	G)	
2										TM: (34G)	- /	
PLAYER NOTES	Scoring	TD	Rush	Rec	Ret	K-PAT	FG	S	PTS	OPP: (38G,4	15G.54G.5	2G)
ш	A.J. Brown	1	0	1	0			0	6		,,.	/
≽	Henry	1	1	0	0			0	6			
Ž	Bullock	0	0	0	0	1/1	1/1	0	4			
	Team	2	1	1	0	1/1	1/1	0	16			
	Opponents	1	1	0	0	1/1	4/4	Ō	19			
	2-Pt Conv: 7	гм 0-4		.0								
	2-11 00114.1	101 0-	., 0.1.0	5								
	Sacks: Simn			.5, Lai	ndry 1.5	, Dupree	e 1, Long	g 1, N	I. Jones 0.	5,		
S	Peko 0.5, TN	19, O	PP 1									

FUM/Lost: 0/0

Cmp

15

15

28

Yds

220

220

348

Att

24

24

37

Cmp%

62.5

62.5

75.7

Yds/Att TD

1

1

0

9.17

9.17

9.41

TD%

4.2

4.2

0.0

Int

3

3

1

Int%

12.5

12.5

2.7

Long

41

41

57

Passing

Tannehill

Opponents

Team

2021 TENNESSEE TITANS POSTSEASON DEFENSIVE STATISTICS															
	TACKLES			SA	скз			INTE	RCEPTIC	ONS		F			
PLAYER	Tot	Solo	Asst	Sk	Yds	QBP	TFL	No	Yds	Lg	TD	PD	FF	FR	Yds
Cunningham, Zach	10	8	2	0.0	0.0	0	1	0	0	0	0	0	0	0	0
Simmons, Jeffery	8	7	1	3.0	28.0	3	3	0	0	0	0	0	0	0	0
Long Jr., David	8	6	2	1.0	0.0	1	1	0	0	0	0	0	0	0	0
Hooker, Amani	7	4	3	0.0	0.0	0	0	1	15	15	0	2	0	0	0
Fulton, Kristian	6	4	2	0.0	0.0	0	0	0	0	0	0	0	0	0	0
Landry III, Harold	6	3	3	1.5	11.5	5	1	0	0	0	0	0	0	0	0
Cruikshank, Dane	4	3	1	0.0	0.0	0	0	0	0	0	0	0	0	0	0
Byard, Kevin	3	3	0	0.0	0.0	0	0	0	0	0	0	0	0	0	0
Autry, Denico	3	1	2	1.5	7.5	5	1	0	0	0	0	1	0	0	0
Dupree, Bud	2	2	0	1.0	16.0	2	1	0	0	0	0	0	0	0	0
Brown, Jayon	2	1	1	0.0	0.0	1	0	0	0	0	0	0	0	0	0
Jenkins, Jackrabbit	2	1	1	0.0	0.0	0	0	0	0	0	0	1	0	0	0
Jones, Naquan	2	0	2	0.5	1.5	2	0	0	0	0	0	0	0	0	0
Molden, Elijah	2	0	2	0.0	0.0	0	0	0	0	0	0	0	0	0	0
Peko, Kyle	2	0	2	0.5	3.5	1	0	0	0	0	0	0	0	0	0
Jackson, Chris	1	1	0	0.0	0.0	0	0	0	0	0	0	0	0	0	0
Skrine, Buster	1	1	0	0.0	0.0	0	0	0	0	0	0	0	0	0	0
Total	69	45	24	9.0	68.0	20	8	1	15	15	0	4	0	0	0

# **POSTSEASON SPECIAL TEAMS STATISTICS**

		TACKLE	S	FUM	BLES	В		
PLAYER	Tot	Solo	Asst	FF	FR	PAT	FG	PUNT
Farley, Matthias	1	1	0	0	0	0	0	0
Hooker, Amani	1	1	0	0	0	0	0	0
Jackson, Chris	1	1	0	0	0	0	0	0
TEAM TOTALS:	3	3	0	0	0	0	0	0

# POSTSEASON MISC. STATISTICS

		FUM	BLES		
PLAYER	Tot	Solo	Asst	FF	FR
Firkser, Anthony	1	1	0	0	0
Jones, Julio	1	1	0	0	0
Tannehill, Ryan	1	1	0	0	0
TEAM TOTALS:	3	3	0	0	0

Legend:		
Tot Total Tackles	s Ir	nt Interceptions
Solo Unassisted	Tackles Y	ds Interception Return Yards
Asst Assisted Tac	ckles T	<b>D</b> Interceptions Return Touchdowns
Sk Quarterback	Sacks P	D Passes Defensed
Yds Yards Lost o	on Sack F	F Forced Fumble
QBP Quarterback	Pressure F	R Fumble Recoveries
TFL Tackle for Lo	oss Y	ds Yards on Fumble Returns
Sk Quarterback Yds Yards Lost o QBP Quarterback	s Sacks P on Sack F s Pressure F	D Passes Defensed F Forced Fumble R Fumble Recoveries

DRAFT

Page 111

# **REGULAR SEASON: THE LAST TIME THE TENNESSEE TITANS ...**

# **GAMES WON**

# WON BY SCORING IN THE LAST TWO MINUTES OF REGULATION

By Titans—Randy Bullock 44-yard FG (0:04 remaining) vs. San Francisco, 12/23/21 (W) By Opponents—Stephen Hauschka 46-yard field goal (0:00 remaining), at Buffalo, 10/7/18 (L)

### WON OVERTIME GAME

**By Titans**—Tennessee 34, at Indianapolis 31, 10/31/21 (W)

By Opponents—at N.Y. Jets 27, Tennessee 24, 10/3/21 (L)

# WON BY 20 OR MORE POINTS

By Titans—at Tennessee 34, Miami 3, 1/2/22 (W)

By Opponents—Tennessee 13, at New England 36, 11/28/21 (L)

### WON BY SHUTOUT

By Titans—at Tennessee 20, Jacksonville 0, 12/12/21 (W) By Opponents—at Denver 16, Tennessee 0, 10/13/19 (L)

# **TEAM SCORING**

# SCORED 50 POINTS

By Titans—Never in Titans era (since 1999) By Oilers—Houston 58, vs. Cleveland 14, 12/9/90 (W) By Opponents—at Houston 57, Tennessee 14, 10/1/17 (L)

### SCORED 40 POINTS

By Titans—at Houston 38, Tennessee 41, 1/3/21 (W) By Opponents—Tennessee 14, at Green Bay

40, 12/27/20 (L)

# SCORED 20 POINTS IN A QUARTER

By Titans—21 points in second quarter, at Houston, 1/9/22 (W) By Opponents—21 points in second quarter, at Seattle, 9/19/21 (W)

# SCORED 30 POINTS IN A HALF

By Titans—35 points in first half, at Indianapolis, 11/29/20 (W) By Opponents—38 points in first half, vs. Cleveland, 12/6/20 (L)

# SCORED TOUCHDOWNS ON OFFENSE, DEFENSE AND SPECIAL TEAMS

**By Titans**—One rushing, two interception returns, two punt returns, vs. Jacksonville, 12/30/12 (W)

**By Opponents**—Four passing, one interception return, two punt returns, at Oakland, 9/29/02 (L)

### SCORED A TOUCHDOWN ON FIRST OFFENSIVE POSSESSION

**By Titans**—D'Onta Foreman 5-yard run, vs. Jacksonville, 12/12/21 (W)

By Opponents—Jeff Wilson Jr. 1-yard run, vs. San Francisco, 12/23/21 (W)

# TEAM YARDAGE TOTALS

# 500 TOTAL NET YARDS

By Titans—at Seattle (532 yards), 9/19/21 (W) By Opponents—vs. Kansas City (530 yards), 11/10/19 (W)

### 400 TOTAL NET YARDS

By Titans—at Houston (405 yards), 1/9/22 (W) By Opponents—vs. Buffalo (417 yards), 10/18/21 (W)

# TEAM DEFENSE

### HELD OPPONENT WITHOUT A TOUCHDOWN

By Titans—at Tennessee 34, Miami 3, 1/2/22 (W)

By Opponents—at Denver 16, Tennessee 0, 10/13/19 (L)

### HELD OPPONENT TO 200 OR FEWER NET YARDS OF OFFENSE

By Titans—at Pittsburgh (168 yards), 12/19/21 (L)

By Opponents—at L.A. Rams (194 net yards), 11/7/21 (W)

### HELD OPPONENT TO 50 OR FEWER YARDS RUSHING

By Titans—at Pittsburgh (35 yards), 12/19/21 (L)

By Opponents—at Denver (39 yards), 10/13/19 (L)

# HELD OPPONENT TO 100 OR FEWER NET YARDS PASSING

**By Titans**—at Miami (78 net yards), 10/8/17 (L) **By Opponents**—at New England (85 net yards), 11/28/21 (L)

# SEVEN OR MORE SACKS BY TEAM

By Titans—at Arizona (8 sacks), 12/10/17 (L) By Opponents—at N.Y. Jets (7 sacks), 10/3/21 (L)

### SIX OR MORE SACKS BY TEAM

By Titans—at Arizona (8 sacks), 12/10/17 (L) By Opponents—at N.Y. Jets (7 sacks), 10/3/21 (L)

### FIVE OR MORE SACKS BY TEAM

By Titans—at L.A. Rams (5 sacks), 11/7/21 (W) By Opponents—at N.Y. Jets (7 sacks), 10/3/21 (L)

# FORCED FIVE OR MORE OPPONENT TURNOVERS

By Titans—vs. N.Y. Jets (4 interceptions, 1 fumble), 12/17/12 (W)

**By Opponents**—vs. Houston (4 interceptions, 1 fumble), 11/21/21 (L)

# FORCED FOUR OR MORE OPPONENT TURNOVERS

**By Titans**—vs. Jacksonville (4 interceptions, 0 fumbles), 12/12/21 (W)

**By Opponents**—at Pittsburgh (1 interception, 3 fumbles), 12/19/21 (L)

# SPECIAL TEAMS

# KICKOFF RETURNED FOR TOUCHDOWN

**By Titans**—A.J. Brown (42 yards) at Indianapolis, 11/29/20 (W)

By Opponents—Jakeem Grant (102 yards) at Miami, 9/9/18 (L)

# **OPENING KICKOFF RETURNED FOR TOUCHDOWN**

By Titans—Derrick Mason (101 yards) at Cincinnati, 11/18/01 (W) By Opponents—Josh Huff (107 yards) at Philadelphia, 11/23/14 (L)

# PUNT RETURNED FOR TOUCHDOWN

**By Titans**—Darius Reynaud (twice—69 yards and 81 yards) vs. Jacksonville, 12/30/12 (W) **By Opponents**—Jakeem Grant (74 yards) at Miami, 10/9/16 (W)

# FIELD GOAL BLOCKED

**By Titans**—Denico Autry vs. Miami (Jason Sanders), 1/2/22 (W)

By Opponents—Justin Reid, vs. Houston (Stephen Gostkowski), 10/18/20 (W)

### FIELD GOAL BLOCKED, RETURNED FOR TD

**By Titans**—Tye Smith (63 yards) at Indianapolis (Adam Vinatieri's FG blocked by Dane Cruikshank), 12/1/19 (W)

**By Opponents**—Rob Morris (68 yards) at Indianapolis (Gary Anderson's FG blocked by Montae Reagor), 12/5/04 (L)

# PUNT BLOCKED

**By Titans**—Tim Shaw vs. Pittsburgh (Drew Butler), 10/11/12 (W)

**By Opponents**—E.J. Speed, vs. Indianapolis (Trevor Daniel), 11/12/20 (L)

### PUNT BLOCKED AND RETURNED FOR TD

**By Titans**—Jason McCourty vs. Indianapolis (Pat McAfee's punt blocked by Patrick Bailey and recovered in end zone by McCourty), 10/30/11 (W)

By Opponents—T.J. Carrie (6 yards), vs. Indianapolis (Trevor Daniel's punt blocked by E.J. Speed), 11/12/20 (L)

# FIVE FIELD GOALS

**By Titans**—Stephen Gostkowski (6) at Minnesota, 9/27/20 (W)

**By Opponents**—Nick Folk (5), at New England, 11/28/21 (L)

# FOUR FIELD GOALS

By Titans—Randy Bullock at Seattle, 9/19/21 (W)

By Opponents—Chris Boswell, at Pittsburgh, 12/19/21 (L)

# THREE FIELD GOALS

**By Titans**—Randy Bullock (3) vs. New Orleans, 11/14/21 (W)

**By Opponents**—Chris Boswell (4), at Pittsburgh, 12/19/21 (L)

# TATISTICS

# 07

ROSTERS

# REGULAR SEASON: THE LAST TIME THE TENNESSEE TITANS ...

### SUCCESSFUL ONSIDE KICK

**By Titans**—Rob Bironas kicks and Daimion Stafford recovers, vs. Arizona, 12/15/13 (L) **By Opponents**—Connar Barth kicks and Adrian Amos recovers, at Chicago, 11/27/16 (W)

# MISSED PAT

**By Titans**—Randy Bullock, at New England, 11/28/21 (L)

**By Opponents**— Ka'imi Fairbairn, vs. Houston, 11/21/21 (L)

# TWO-POINT CONVERSIONS

# TWO-POINT CONVERSION MADE

**By Titans**—MyCole Pruitt (pass from Ryan Tannehill) at N.Y. Jets, 10/3/21 (L) **By Opponents**—Danny Amendola (pass from Davis Mills), at Houston, 1/9/22 (W)

### TWO-POINT CONVERSION FAILED

By Titans—vs. Cleveland (run failed), 12/6/20 (L) By Opponents—vs. New Orleans (pass failed),

11/14/21 (W)

# INDIVIDUAL OFFENSIVE PERFORMANCES

# INDIVIDUAL WITH 200 SCRIMMAGE YARDS

**By Titans**—Derrick Henry (237 yards) at Seattle, 9/19/21 (W)

**By Opponents**—Todd Gurley (276 yards), vs. Los Angeles Rams, 12/24/17 (L)

### RUSHING TOUCHDOWN AND RECEIVING TOUCHDOWN

**By Titans**—Derrick Henry (1 rushing, 1 receiving) at Carolina, 11/3/19 (L)

**By Opponents**—Nyheim Hines (1 rushing, 1 receiving), vs. Indianapolis, 11/12/20 (L)

### RUSHING TOUCHDOWN AND PASSING TOUCHDOWN

By Titans—Ryan Tannehill (1 passing, 1 rushing) vs. New Orleans, 11/14/21 (W) By Opponents—Trevor Lawrence (1 passing, 1 rushing), at Jacksonville, 10/10/21 (W)

# INDIVIDUAL RUSHING

# 200 YARDS RUSHING

By TitansDerrick Henry (250 yards) atHouston, 1/3/21 (W)By OpponentsLe'Veon Bell (204 yards) vs.

Pittsburgh, 11/17/14 (L)

# 150 YARDS RUSHING

By Titans—Derrick Henry (157 yards) at N.Y. Jets, 10/3/21 (L)

By Opponents—Dalvin Cook (181 yards), at Minnesota, 9/27/20 (W)

# 100 YARDS RUSHING

By Titans—D'Onta Foreman (132), vs. Miami, 1/2/22 (W)

By Opponents—James Robinson (149 yards), at Jacksonville, 10/10/21 (W)

# CONSECUTIVE 100-YARD RUSHING GAMES

By Titans— Derrick Henry at Seattle (182 yards), 9/19/21 (W); vs. Indianapolis, 9/26/21 (W); at N.Y. Jets, 10/3/21 (L); at Jacksonville, 10/10/21 (W); vs. Buffalo, 10/18/21 (W)

# 30 OR MORE CARRIES

By Titans—Derrick Henry (33 att) at N.Y. Jets, 10/3/21 (L)

**By Opponents**—Melvin Gordon (32 carries) at San Diego, 11/6/16 (L)

# RUSHING PLAY OF 80 OR MORE YARDS

**By Titans**—Derrick Henry (94 yards) vs. Houston, 10/18/20 (W)

By Opponents—Lamar Miller (97 yards), at Houston, 11/26/18 (L)

# **RUSHING PLAY OF 50 OR MORE YARDS**

By Titans—Dontrell Hilliard (68 yards) at New England, 11/28/21 (L) By Opponents—James Robinson (58 yards), at Jacksonville, 10/10/21 (W)

# THREE TOUCHDOWNS RUSHING

By Titans—Derrick Henry (3) vs. Buffalo, 10/18/21 (W)

By Opponents—Corey Dillon (4) at Cincinnati, 12/4/97 (L)

### **TWO TOUCHDOWNS RUSHING**

By Titans—Derrick Henry (3) vs. Buffalo, 10/18/21 (W)

By Opponents—Tyrod Taylor (2), vs. Houston, 11/21/21 (L)

# INDIVIDUAL PASSING

# 400 YARDS PASSING

**By Titans**—Ryan Fitzpatrick (402 yards) vs. Arizona, 12/15/13 (L)

**By Opponents**—Patrick Mahomes (446 yards), vs. Kansas City, 11/10/19 (W)

# 300 YARDS PASSING

By Titans—Ryan Tannehill (323 yards) vs. Houston, 11/21/21 (L) By Opponents—Davis Mills (301 yards), at Houston, 1/9/22 (W)

# CONSECUTIVE 300-YARD PASSING GAMES

By Titans—Matt Hasselbeck vs. Baltimore (358 yards), 9/18/11 (W), vs. Denver (311 yards), 9/25/11 (W)

# FIVE TOUCHDOWN PASSES

By Titans—Steve McNair vs. Jacksonville, 12/26/99 (W)

**By Opponents**—Blake Bortles vs. Jacksonville, 12/6/15 (W)

# FOUR TOUCHDOWN PASSES

**By Titans**—Ryan Tannehill at Houston, 1/9/22 (W)

**By Opponents**—Kyler Murray, vs. Arizona, 9/12/21 (L)

# 50 OR MORE PASS ATTEMPTS

**By Titans**—Ryan Tannehill (52 att) vs. Houston, 11/21/21 (L)

By Opponents—Carson Wentz (51 att), at Indianapolis, 10/31/21 (W)

# 40 OR MORE PASS ATTEMPTS

By Titans—Ryan Tannehill (52 att) vs. Houston, 11/21/21 (L) By Opponents—Trevor Lawrence (40 att), vs. Jacksonville, 12/12/21 (W)

# 30 OR MORE COMPLETIONS

- **By Titans**—Ryan Tannehill (35 comp) vs. Houston, 11/21/21 (L)
- By Opponents—Matthew Stafford (31 comp), at L.A. Rams, 11/7/21 (W)

# NO SACKS ALLOWED

- By Titans—vs. Buffalo, 10/18/21 (W)
- By Opponents-vs. Houston, 11/21/21 (L)

# COMPLETION OF 80 OR MORE YARDS

By Titans—Ryan Tannehill (91 yards) at Oakland, 12/8/19 (W) By Opponents—Jared Goff (80 yards), vs. Los Angeles Rams, 12/24/17 (L)

# COMPLETION OF 50 OR MORE YARDS

**By Titans**—Ryan Tannehill (50 yards) vs. New Orleans, 11/14/21 (W)

By Opponents—Jimmy Garoppolo (56 yards), vs. San Francisco, 12/23/21 (W)

# INDIVIDUAL RECEIVING

# 200 YARDS RECEIVING

By Titans—Kenny Britt (225 yards) vs. Philadelphia, 10/24/10 (W) By Opponents—DeAndre Hopkins (238 yards)

at Houston, 11/30/14 (L)

# **150 YARDS RECEIVING**

By Titans—A.J.	Brown	(155	yards)	at
Indianapolis, 10/31/2	21 (W)			
By Opponents-D	eebo Sa	amuel (	159 yaro	ds),

vs. San Francisco, 12/23/21 (W)

# 100 YARDS RECEIVING

By Titans—A.J. Brown (145 yards) vs. San Francisco, 12/23/21 (W)

By Opponents—Danny Amendola (113 yards), at Houston, 1/9/22 (W)

# CONSECUTIVE 100-YARD RECEIVING GAMES

**By Titans**—A.J. Brown vs. Kansas City (133 yards), 10/24/21 (W), at Indianapolis (155 yards), 10/31/21 (W)

### **10 OR MORE RECEPTIONS**

By Titans—A.J. Brown (11 rec.) vs. San Francisco, 12/23/21 (W) By Opponents—Cooper Kupp (11 rec.), at L.A. Rams, 11/7/21 (W) 2021 RECAP

# DRAFT

PLAYER NOTES

ROSTERS

# **REGULAR SEASON: THE LAST TIME THE TENNESSEE TITANS ...**

# **RECEPTION OF 80 OR MORE YARDS**

By Titans—A.J. Brown (91 yards) at Oakland, 12/8/19 (W) By Opponents—Todd Gurley (80 yards), vs.

Los Angeles Rams, 12/24/17 (L)

### **RECEPTION OF 50 OR MORE YARDS**

**By Titans**—Marcus Johnson (50 yards) vs. New Orleans, 11/14/21 (W)

**By Opponents**—Deebo Samuel (56 yards),vs. San Francisco, 12/23/21 (W)

### THREE TOUCHDOWN RECEPTIONS

By Titans—Kenny Britt vs. Philadelphia, 10/24/10 (W)

**By Opponents**—Davante Adams, at Green Bay, 12/27/20 (L)

# TWO TOUCHDOWN RECEPTIONS

By Titans—A.J. Brown vs. Houston, 10/18/20 (W)

**By Opponents**—Danny Amendola, at Houston, 1/9/22 (W)

# COMBINED OFFENSIVE PERFORMANCES BY TEAMMATES

# 100-YARD RUSHER AND 100-YARD RECEIVER IN A GAME

**By Titans**—Derrick Henry (182 rush.) and Julio Jones (128 rec.) at Seattle, 9/19/21 (W)

**By Opponents**—AJ Dillon (124 rush.) and Davante Adams (142 rec.), at Green Bay, 12/27/20 (L)

**By One Player (Opponent)**—Todd Gurley (118 rush. and 158 receiving), vs. Los Angeles Rams, 12/24/17 (L)

# 100-YARD RUSHER, 100-YARD RECEIVER AND 300-YARD PASSER IN A GAME

By Titans—Derrick Henry (182 rush.), Julio Jones (128 rec.) and Ryan Tannehill (347 pass.) at Seattle, 9/19/21 (W)

**By Opponents**—Todd Gurley (118 rush. and 158 rec.) and Jared Goff (301 pass.), vs. Los Angeles Rams, 12/24/17 (L)

# 300-YARD PASSER AND 100-YARD RECEIVER IN A GAME

By Titans— Ryan Tannehill (323 pass.) and Nick Westbrook-Ikhine (107 rec.) vs. Houston, 11/21/21 (L)

By Opponents—Davis Mills (301 pass.), Danny Amendola (113 rec.), at Houston, 1/9/22 (W)

### 100-YARD RUSHER AND 300-YARD PASSER IN A GAME

**By Titans**—Derrick Henry (182 rush.) and Ryan Tannehill (347 pass.) at Seattle, 9/19/21 (W)

By Opponents— Gardner Minshew II (339 pass.) and James Robinson (102 rush.), vs. Jacksonville, 9/20/20 (W)

### **TWO 100-YARD RUSHERS IN A GAME**

**By Titans**—Dontrell Hilliard (131 yards) and D'Onta Foreman (109), at New England, 11/28/21 (L)

**By Opponents**—Arian Foster (115 yards) and Ben Tate (104 yards) vs. Houston, 10/23/11 (L)

# TWO 100-YARD RECEIVERS IN A GAME

By Titans—Justin Hunter (109 yards) and Kendall Wright (103 yards) at Oakland, 11/24/13 (W)

By Opponents—Zach Ertz (112 rec.) and Alshon Jeffery (105 rec.), vs. Philadelphia, 9/30/18 (W)

# INDIVIDUAL DEFENSE

### INTERCEPTION RETURNED FOR TOUCHDOWN

By Titans— Kevin Byard (24 yards) at L.A. Rams, 11/7/21 (W)

By Opponents—Trumaine Johnson (31 yards), vs. New York Jets, 12/2/18 (W)

# FUMBLE RETURNED FOR TOUCHDOWN

**By Titans**—Kevin Byard (30 yards) at Jacksonville, 10/10/21 (W)

**By Opponents**—Yannick Ngakoue (67 yards) vs. Jacksonville, 12/31/17 (W)

# SAFETY SCORED

By Titans—Browns quarterback Baker Mayfield sacked in end zone by Cameron Wake, at Cleveland, 9/8/19 (W)

**By Opponents**—Ryan Tannehill sacked in end zone by Romeo Okwara vs. Detroit, 12/20/20 (W)

### **THREE INTERCEPTIONS**

**By Titans**—Kevin Byard (3) at Cleveland, 10/22/17 (W)

By Opponents—Glover Quin (3) at Houston, 11/28/10 (L)

# TWO INTERCEPTIONS

By Titans—Malcolm Butler (2) vs. Buffalo, 10/13/20 (W) By Opponents—Desmond King (2), vs. Houston, 11/21/21 (L)

### THREE SACKS

By Titans—Jeffery Simmons (3.0) at L.A. Rams, 11/7/21 (W)

**By Opponents**—Chandler Jones (5.0), vs. Arizona, 9/12/21 (L)

# POSTSEASON: THE LAST TIME THE TENNESSEE TITANS ...

# GAMES WON (PLAYOFFS)

# WON BY SCORING IN THE LAST TWO MINUTES

OF REGULATION By Titans—Gary Anderson 46-yard field goal with 0:29 remaining, at Baltimore, 1/3/04 (W)

By Opponents—Evan McPherson 52-yard field goal with 0:00 remaining, vs. Cincinnati, 1/22/22 (L)

### WON OVERTIME GAME

By Titans—Tennessee 34, vs. Pittsburgh 31, 1/11/03 (W)

By Opponents—at Buffalo 41, Houston 38, 1/3/93 (L)

# WON BY 20 OR MORE POINTS

By Titans/Oilers—Never Happened By Opponents—at New England 35, Tennessee 14, 1/13/18 (L)

### WON BY SHUTOUT

By Titans/Oilers—Never Happened By Opponents—Never Happened

# \_\_\_\_\_

# SCORED 50 POINTS

By Titans/Oilers—Never Happened By Opponents—at Oakland 56, Houston 7, 12/21/69 (L)

# SCORED 40 POINTS

# By Titans/Oilers-Never Happened

By Opponents—at Oakland 41, Tennessee 24, 1/19/03 (L)

# SCORED 20 POINTS IN A QUARTER

**By Titans**—Never in Titans era (since 1999) **By Oilers**—21 points in second quarter, at Buffalo, 1/3/93 (L)

**By Opponents**—21 points in second quarter, at New England, 1/13/18 (L)

# SCORED 30 POINTS IN A HALF

Buffalo, 1/3/93 (L)

By Titans/Oilers—Never Happened By Opponents—35 points in second half, at SCORED TOUCHDOWNS ON OFFENSE, DEFENSE AND SPECIAL TEAMS By Titans/Oilers—Never Happened

By Opponents—Never Happened

# SCORED A TOUCHDOWN ON FIRST OFFENSIVE POSSESSION

By Titans—Anthony Firkser 12-yard pass from Ryan Tannehill, at New England, 1/4/20 (W) By Opponents—Bethel Johnson 41-yard pass from Tom Brady, at New England, 1/10/04 (L)

# TEAM YARDAGE TOTALS (PLAYOFFS)

# 500 TOTAL NET YARDS

By Titans/Oilers—Never Happened By Opponents—at Baltimore (530 yards), 1/11/20 (W)

# 400 TOTAL NET YARDS

By Titans—vs. Pittsburgh (430 yards), 1/11/03 (W)

By Opponents—vs Baltimore (401 yards), 1/10/21 (L)

ROSTERS

# PLAYER NOTES

2021 RECAP

DRAFT

*IEAM NOTES* 



2021 RECAP

DRAFI

**TEAM NOTES** 

PLAYER NOTES

STATISTICS

# POSTSEASON: THE LAST TIME THE TENNESSEE TITANS ...

# **TEAM DEFENSE (PLAYOFFS)**

# HELD OPPONENT WITHOUT A TOUCHDOWN

By Titans—Never in Titans era (since 1999) By Oilers—Houston 10, at San Diego 3, 12/24/61 (W) By Opponents—at San Diego 17, Tennessee 6, 1/6/08 (L)

# HELD OPPONENT TO 200 OR FEWER NET YARDS OF OFFENSE

**By Titans**—vs. Baltimore (134 net yards), 1/7/01 (L)

**By Opponents**—vs. Buffalo (194 net yards), 1/8/00 (W)

# HELD OPPONENT TO 50 OR FEWER YARDS RUSHING

By Titans—vs. Baltimore (50 yards), 1/10/09 (L) By Opponents—vs. Kansas City (39 yards), 1/16/94 (L)

# HELD OPPONENT TO 100 OR FEWER NET YARDS PASSING

By Titans—vs. Buffalo (97 net yards), 1/8/00 (W)

By Opponents—at Baltimore (83 net yards), 1/11/20 (W)

# SEVEN OR MORE SACKS BY TEAM

By Titans/Oilers—vs. Cincinnati (9 sacks), 1/22/22 (L) By Opponents—at New England (8 sacks), 1/13/18 (L)

# SPECIAL TEAMS (PLAYOFFS)

# KICKOFF RETURNED FOR TOUCHDOWN

By Titans—Derrick Mason (80 yards) at Jacksonville, 1/23/00 (W) By Opponents—Never Happened

# RETURNED OPENING KICKOFF FOR TOUCHDOWN

By Titans/Oilers—Never Happened By Opponents—Never Happened

# \_\_\_\_\_

# PUNT RETURNED FOR TOUCHDOWN

By Titans/Oilers—Never Happened By Opponents—Never Happened

# FIELD GOAL BLOCKED

By Titans/Oilers—Never Happened By Opponents—Richard Seymour at New

England (Gary Anderson), 1/10/04 (L)

# FIELD GOAL BLOCKED, RETURNED FOR TD

# By Titans/Oilers—Never Happened

**By Opponents**—Anthony Mitchell (90 yards) vs. Baltimore (Al Del Greco's FG blocked by Keith Washington), 1/7/01 (L)

# PUNT BLOCKED

By Titans—Chris Coleman vs. Baltimore (Kyle Richardson, twice), 1/7/01 (L) By Opponents—Jerry Olsavsky vs. Pittsburgh (Greg Montgomery), 12/31/89 (L)

# PUNT BLOCKED AND RETURNED FOR TD By Titans/Oilers—Never Happened

By Opponents—Never Happened

# FIVE FIELD GOALS

By Titans/Oilers—Never Happened By Opponents—Never Happened

# FOUR FIELD GOALS

By Titans—Al Del Greco at Indianapolis, 1/16/00 (W) By Opponents—Evan McPherson, vs. Cincinnati, 1/22/22 (L)

# THREE FIELD GOALS

By Titans—Al Del Greco (4) at Indianapolis, 1/16/00 (W)

By Opponents—Evan McPherson (4), vs. Cincinnati, 1/22/22 (L)

# MISSED PAT (KICK)

By Titans/Oilers—Never Happened By Opponents—David Treadwell (Wide Left) at Denver, 1/4/92 (L)

# TWO-POINT CONVERSIONS (PLAYOFFS)

# TWO-POINT CONVERSION MADE

By Titans/Oilers—Never Happened By Opponents—Plaxico Burress (pass from Hines Ward) vs. Pittsburgh, 1/11/03 (W)

# TWO-POINT CONVERSION FAILED

By Titans—vs. Cincinnati (run failed), 1/22/22 (L)

By Opponents—at Baltimore (pass failed), 1/11/20 (W)

# INDIVIDUAL OFFENSIVE PERFORMANCES (PLAYOFFS)

# INDIVIDUAL WITH 200 SCRIMMAGE YARDS

**By Titans**—Derrick Henry (202 yards) at Baltimore, 1/11/20 (W)

By Opponents-Never Happened

# RUSHING TOUCHDOWN AND RECEIVING TOUCHDOWN

By Titans—Never in Titans era (since 1999) By Oilers—Allen Pinkett at Cleveland, 12/24/88 (W)

**By Opponents**—James White at New England, 1/13/18 (L)

# RUSHING TOUCHDOWN AND PASSING TOUCHDOWN

**By Titans**—Ryan Tannehill at Baltimore, 1/11/20 (W)

By Opponents—Patrick Mahomes at Kansas City, 1/19/20 (L)

# INDIVIDUAL RUSHING (PLAYOFFS)

# 200 YARDS RUSHING

By Titans/Oilers—Never Happened By Opponents—Never Happened

# 150 YARDS RUSHING

**By Titans**—Derrick Henry (195 yards) at Baltimore, 1/11/20 (W)

By Opponents—Paul Lowe (165 yards) vs. Los Angeles Chargers, 1/1/61 (W)

# 100 YARDS RUSHING

**By Titans**—Derrick Henry (195 yards) at Baltimore, 1/11/20 (W)

By Opponents—Lamar Jackson (136 yards), vs. Baltimore, 1/10/21 (L)

# CONSECUTIVE 100-YARD RUSHING GAMES

**By Titans**—Derrick Henry at New England (182 yards), 1/4/20 (W), at Baltimore (195 yards), 1/11/20 (W)

# 30 OR MORE CARRIES

By Titans—Derrick Henry (30) at Baltimore, 1/11/20 (W) By Opponents—Never Happened

# RUSHING PLAY OF 80 OR MORE YARDS

By Titans/Oilers—Never Happened By Opponents—Never Happened

# RUSHING PLAY OF 50 OR MORE YARDS

By Titans—Derrick Henry (66 yards) at Baltimore, 1/11/20 (W) By Opponents—Never Happened

# THREE TOUCHDOWNS RUSHING

By Titans/Oilers—Never Happened By Opponents—Never Happened

# TWO TOUCHDOWNS RUSHING

- By Titans—Steve McNair at Oakland, 1/19/03 (L)
- By Opponents—Antowain Smith vs. Buffalo, 1/8/00 (W)

# INDIVIDUAL PASSING (PLAYOFFS)

# 400 YARDS PASSING

By Titans/Oilers—Never Happened

**By Opponents**—Kurt Warner (414 yards) vs. St. Louis, 1/30/00 (L)

# 300 YARDS PASSING

- By Titans—Steve McNair (338 yards) vs. Pittsburgh, 1/11/03 (W)
  - **By Opponents**—Joe Burrow (348 yards), vs. Cincinnati, 1/22/22 (L)

# CONSECUTIVE 300-YARD PASSING GAMES Playoffs:

By Titans/Oilers—Never Happened

# ever Happened

# POSTSEASON: THE LAST TIME THE TENNESSEE TITANS ...

# FIVE TOUCHDOWN PASSES

By Titans/Oilers—Never Happened By Opponents—Daryle Lamonica (6) at Oakland, 12/21/69 (L)

# FOUR TOUCHDOWN PASSES

# By Titans—Never in Titans era (since 1999)

**By Oilers**—Warren Moon at Buffalo, 1/3/93 (L) **By Opponents**—Frank Reich at Buffalo, 1/3/93 (L)

# 50 OR MORE PASS ATTEMPTS

**By Titans**—Never in Titans era (since 1999) **By Oilers**—Warren Moon (50 att) at Buffalo, 1/3/93 (L)

**By Opponents**—Lamar Jackson (59 att), at Baltimore, 1/11/20 (W)

# 40 OR MORE PASS ATTEMPTS

By Titans—Kerry Collins (42 att) vs. Baltimore, 1/10/09 (L) By Opponents—Lamar Jackson (59 att), at Baltimore, 1/11/20 (W)

### 30 OR MORE COMPLETIONS

**By Titans**—Never in Titans era (since 1999) **By Oilers**— Warren Moon (32 comp) vs. Kansas City, 1/16/94 (L)

**By Opponents**—Lamar Jackson (31 comp), at Baltimore, 1/11/20 (W)

# NO SACKS ALLOWED

By Titans—at Baltimore, 1/3/04 (W) By Opponents—at New England, 1/4/20 (W)

# COMPLETION OF 80 OR MORE YARDS

- By Titans/Oilers-Never Happened
- By Opponents—Never Happened

# COMPLETION OF 50 OR MORE YARDS

**By Titans**—Never in Titans era (since 1999) **By Oilers**— Dan Pastorini (71 yards) at New England, 12/31/78 (L)

**By Opponents**—Joe Burrow (57 yards), vs. Cincinnati, 1/22/22 (L)

# INDIVIDUAL RECEIVING (PLAYOFFS)

### 200 YARDS RECEIVING

By Titans/Oilers—Never Happened By Opponents—Never Happened

### **150 YARDS RECEIVING**

By Titans/Oilers—Never Happened By Opponents—Isaac Bruce (162 yards) vs. St. Louis, 1/30/00 (L)

# 100 YARDS RECEIVING

By Titans—A.J. Brown (142 yards) vs. Cincinnati, 1/22/22 (L) By Opponents—Ja'Marr Chase (109 yards), vs. Cincinnati, 1/22/22 (L)

# CONSECUTIVE 100-YARD RECEIVING GAMES

By Titans—Never in Titans era (since 1999) By Oilers—Ernest Givins at Denver (111 yards), 1/4/92 (L), at Buffalo (117 yards), 1/3/93 (L)

# **10 OR MORE RECEPTIONS**

By Titans—Justin Gage (11 rec.) vs. Baltimore, 1/10/09 (L)

**By Opponents**—Danny Amendola (11 rec.) at New England, 1/13/18 (L)

# RECEPTION OF 80 OR MORE YARDS

By Titans/Oilers—Never Happened By Opponents—Never Happened

### **RECEPTION OF 50 OR MORE YARDS**

By Titans—Never in Titans era (since 1999) By Oilers—Ken Burrough (71 yards) at New England, 12/31/78 (L)

**By Opponents**—Ja'Marr Chase (57 yards), vs. Cincinnati, 1/22/22 (L)

### THREE TOUCHDOWN RECEPTIONS

By Titans/Oilers—Never Happened By Opponents—Andre Reed at Buffalo, 1/3/93 (L)

### **TWO TOUCHDOWN RECEPTIONS**

**By Titans/Oilers**—Corey Davis at New England, 1/13/18 (L)

**By Opponents**—Tyreek Hill, at Kansas City, 1/19/20 (L)

# COMBINED OFFENSIVE PERFORMANCES BY TEAMMATES (PLAYOFFS)

# 100-YARD RUSHER AND 100-YARD RECEIVER IN A GAME

By Titans/Oilers—Never Happened By Opponents—Lamar Jackson (136 rush.) and Marquise Brown (109 rec.), vs. Baltimore, 1/10/21 (L)

# 100-YARD RUSHER, 100-YARD RECEIVER AND 300-YARD PASSER IN A GAME

By Titans/Oilers—Never Happened By Opponents—Lamar Jackson (143 rush.), Lamar Jackson (365 pass.) and Marquis Brown (126 rec.), at Baltimore, 1/11/20 (W)

# 300-YARD PASSER AND 100-YARD RECEIVER IN A GAME

By Titans—Steve McNair (338 pass.) and Frank Wycheck (123 rec.) vs. Pittsburgh, 1/11/03 (W) By Opponents—Joe Burrow (348 pass.) and Ja'Marr Chase (109 rec.), vs. Cincinnati, 1/22/22 (L)

### 100-YARD RUSHER AND 300-YARD PASSER IN A GAME

# By Titans/Oilers-Never Happened

**By Opponents**—Lamar Jackson (143 rush. and 365 pass.), at Baltimore, 1/11/20 (W)

### **TWO 100-YARD RUSHERS IN A GAME**

**By Titans/Oilers**—Never Happened **By Opponents**—Hewritt Dixon (144 yards) and Pete Banaszak (116 yards) at Oakland, 12/31/67 (L)

# TWO 100-YARD RECEIVERS IN A GAME

By Titans—Never in Titans era (since 1999) By Oilers—Mike Barber (112 yards) and Ken Burrough (103 yards) at Miami, 12/24/78 (W) By Opponents—Chris Chambers (121 yards) and Vincent Jackson (114 yards) at San Diego, 1/6/08 (L)

# INDIVIDUAL DEFENSE (PLAYOFFS)

# INTERCEPTION RETURNED FOR TOUCHDOWN

- By Titans—Logan Ryan (9 yards) at New England, 1/4/20 (W) By Opponents—Will Demps (56 yards), at Baltimore, 1/3/04 (W)
- FUMBLE RETURNED FOR TOUCHDOWN
  - By Titans/Oilers-Never Happened
  - By Opponents-Never Happened

# SAFETY SCORED

By Titans—Josh Evans and Jason Fisk (sacked Mark Brunell), at Jacksonville, 1/23/00 (W) By Opponents— Dan Pastorini ran out of the End Zone, at Miami, 12/24/78 (W)

### THREE INTERCEPTIONS

**By Titans**—Never in Titans era (since 1999) **By Oilers**—Vernon Perry (4\*) at San Diego, 12/29/79 (W)

By Opponents—Never Happened

### **TWO INTERCEPTIONS**

By Titans—Never in Titans era (since 1999) By Oilers—Bubba McDowell vs. N.Y. Jets, 12/29/91 (W) By Opponents—Johnny Robinson vs. Dallas Texans, 12/23/62 (L)

### THREE SACKS

By Titans—Jeffery Simmons vs. Cincinnati, 1/22/22 (L)

By Opponents—Willie McGinest at New England, 1/10/04 (L)

**STATISTICS** 

**FEAM NOTES** 

PLAYER NOTES

2021 RECAP

# Page 117

# LAST TIME IN A SEASON THE TITANS ...

# TEAM OFFENSE

Ranked 1st in Overall Offense — 1990 Ranked 1st in Rushing Offense — 1967 (AFL) Ranked 1st in Passing Offense — 1992

# TEAM DEFENSE

Ranked 1st in Overall Defense — 2000 Ranked 1st in Rushing Defense — 2003 Ranked 1st in Passing Defense — 2000

# GAMES WON (REGULAR SEASON)

10 Wins — 2021 (12-5) 11 Wins — 2021 (12-5) 12 Wins — 2021 (12-5) 13 Wins — 2008 (13-3)

# ADVANCED IN PLAYOFFS

Wild Card Round — 2021 Divisional Round — 2021 Conference Championship — 2019 Super Bowl — 1999

# RUSHING

1,000 Yards — Derrick Henry (2,027), 2020 1,500 Yards — Derrick Henry (2,027), 2020 2,000 Yards — Derrick Henry (2,027), 2020 300 Attempts — Derrick Henry (378), 2020 400 Attempts — Eddie George (403), 2000 10 Touchdowns — Derrick Henry (10), 2021 15 Touchdowns — Derrick Henry (17), 2020

# PASSING

3,000 Yards — Ryan Tannehill (3,734), 2021 3,500 Yards — Ryan Tannehill (3,734), 2021 4,000 Yards — Warren Moon (4,690), 1991 400 Attempts — Ryan Tannehill (531), 2021 500 Attempts — Ryan Tannehill (531), 2021 600 Attempts — Warren Moon (655), 1991 20 Touchdowns — Ryan Tannehill (21), 2021 30 Touchdowns — Ryan Tannehill (33), 2020 90.0 Passer Rating — Ryan Tannehill (106.5), 2020 100.0 Passer Rating — Ryan Tannehill (106.5), 2020

# RECEIVING

80 Receptions — Delanie Walker (94), 2015
90 Receptions — Delanie Walker (94), 2015
100 Receptions — Haywood Jeffires (100), 1991
1,000 Yards — A.J. Brown (1,075), 2020
1,500 Yards — Charlie Hennigan (1,546), 1964
10 Touchdowns — A.J. Brown (11), 2020
15 Touchdowns — Bill Groman (17), 1961

# SCORING

 100 Points — Randy Bullock (120), 2021

 110 Points — Randy Bullock (120), 2021

 120 Points — Randy Bullock (120), 2021

 130 Points — Ryan Succop (136), 2017

 30 Field Goals — Ryan Succop (35), 2017

 35 Field Goals — Ryan Succop (35), 2017

 10 Touchdowns — Derrick Henry (10), 2021

 15 Touchdowns — Derrick Henry (17), 2020

# DEFENSE

7 Interceptions — Kevin Byard (8), 2017 8 Interceptions — Kevin Byard (8), 2017 9 Interceptions — Mike Reinfeldt (12), 1979 10 Interceptions — Mike Reinfeldt (12), 1979 10 Sacks — Harold Landry III (12), 2021 12 Sacks — Harold Landry III (12), 2021 14 Sacks — Jevon Kearse (14.5), 1999 150 Tackles — Wesley Woodyard (172), 2017 175 Tackles — Keith Bulluck (180), 2002 200 Tackles — Gregg Bingham (212), 1980

# TITANS RECORDS AT A GLANCE

# Team record holders in major statistical categories

# SCORING

Points (Game) — 30 by Billy Cannon (5 TDs) at N.Y. Titans, 12/10/61 Points (Season) — 136 by Al Del Greco, 1998; by Ryan Succop, 2017 Points (Career) — 1,060 by Al Del Greco, 1991-00 Touchdowns (Game) — 5 by Billy Cannon at N.Y. Titans, 12/10/61 Touchdowns (Season) — 19 by Earl Campbell, 1979 Touchdowns (Career) — 74 by Eddie George, 1996-03 Field Goals (Game) — 8 by Rob Bironas at Hou., 10/21/07 Field Goals (Season) — 36 by Al Del Greco, 1998 Field Goals (Career) — 246 by Al Del Greco, 1991-00

# RUSHING

Rushing Yards (Game) — 250 by Derrick Henry at Hou., 1/3/21 Rushing Yards (Season) — 2,027 by Derrick Henry, 2020 Rushing Yards (Career) — 10,009 by Eddie George, 1996-03 Rushing Touchdowns (Game) — 4 by Earl Campbell vs. Mia., 11/20/78; Lorenzo White vs. Cle., 12/9/90; Derrick Henry vs. Jax, 12/6/18 Rushing Touchdowns (Season) — 19 by Earl Campbell, 1979 Rushing Touchdowns (Career) — 73 by Earl Campbell, 1978-84

# PASSING

Passing Yards (Game) — 527 by Warren Moon at K.C., 12/16/90
Passing Yards (Season) — 4,690 by Warren Moon, 1991
Passing Yards (Career) — 33,685 by Warren Moon, 1984-93
Passing Touchdowns (Game) — 7 by George Blanda vs. N.Y. Titans, 11/19/61
Passing Touchdowns (Season) — 36 by George Blanda, 1961

Passing Touchdowns (Career) — 196 by Warren Moon, 1984-93 Passer Rating (Game) — 158.3 by Chris Chandler at Cin., 9/24/95 Passer Rating (Season) — 117.5 by Ryan Tannehill, 2019 Passer Rating (Career) — 90.5 by Marcus Mariota, 2015-19

# RECEIVING

**Receptions (Game)** — 13 (three times, last by Drew Bennett at Oak., (12/19/04)

Receptions (Season) — 101 by Charlie Hennigan, 1964 Receptions (Career) — 542 by Ernest Givins, 1986-94 Receiving Yards (Game) — 272 by Charlie Hennigan at Bos., 10/13/61 Receiving Yards (Season) — 1,746 by Charlie Hennigan, 1961 Receiving Yards (Career) — 7,935 by Ernest Givins, 1986-94 Receiving Touchdowns (Game) — 3 (17 times, last by Kenny Britt vs. Phi., 10/24/10) Receiving Touchdowns (Season) — 17 by Bill Groman, 1961

Receiving Touchdowns (Season) — 17 by Bill Groman, 1961 Receiving Touchdowns (Career) — 51 by Charlie Hennigan, 1960-66

# PUNTING

Punts (Game) — 11 (twice by Rich Camarillo, last at Pit., 12/3/95) Punts (Season) — 96 by Rich Camarillo, 1994 Punts (Career) — 923 by Brett Kern, 2009-21

# PUNT RETURNS

Punt Return Yards (Game) — 160 by Darius Reynaud vs. Jax., 12/30/12 Punt Return Average (Season) — 15.4 by Billy Johnson, 1977 Punt Return Average (Career) — 13.2 by Billy Johnson, 1974-80

# **KICKOFF RETURNS**

Kickoff Return Yards (Game) — 240 by Bobby Jancik at Oak., 12/22/63

Kickoff Return Average (Season) — 31.7 by Darius Jennings, 2018 Kickoff Return Average (Career) — 26.5 by Bobby Jancik, 1962-67

# INTERCEPTIONS

Interceptions (Game) — 3 (nine times, last by Kevin Byard at Cle., 10/22/17) Interceptions (Season) — 12 by Freddy Glick, 1963; by Mike Reinfeldt, 1979 Interceptions (Career) — 45 by Jim Norton, 1960-68

# SACKS

Sacks (Game) — 4 (five times, last by William Fuller vs. Pit., 11/28/93) Sacks (Season) — 17 by Elvin Bethea, 1973 Sacks (Career) — 105 by Elvin Bethea, 1968-83 2021 TENNESSEE TITANS REGULAR SEASON PARTICIPATION CHART

2021 RECAP

laver	9/12 Ari	9/19 @Sea	9/26 Ind	10/3 @NYJ		10/18 Buf	10/24 KC	10/31 @Ind	11/7 @LAR	11/14 NO	11/21 Hou	11/28 @NE	12/12 Jax	12/19 @Pit	12/23 SF	1/2 Mia	1/9 @Hou	GP	Season GS	Totals DNP
dams, Paul	X	X	X	X	X	X	X	X	X	X	X	X	X		<u>эг</u> Х	PS	R/PSC	0	0	0
deniyi, Ola	P	P	P	P	P	P	P	P	P	P	P	IA	P	P	P	P	P	16	0	0
nderson, Abdullah	Х	Х	Х	PS	PS	PS	PS	Х	Х	Х	Х	X	Х	X	Х	Х	г Х	0	0	0
nkou, Eli	x	X	x	X	x	x	X	NT	x	X	x	x	x	X	x	X	x		1	0
utry, Denico	P	P	DE	DE	DE	DE	DE	DE	DE	DE	DE	DE	DE	P	P	P	P	17	11	0
adgley, Michael	 P	Х	X	X	X	X	X	X	X	X	X	X	X	Х	<u>г</u> Х	<u>г</u> Х	<u>г</u> Х	1	0	0
arkley, Matt	PS	PS	PS	PS	PS	PS	PS	PS	PS	x	x	x	x	x	x	x	x	0	0	0
atson, Cameron	IA	IA	P	P	P	P	IR	IR	IR	IR	iR	IR	iR	iR	iR	iR	IR	4	0	0
ello, B.J.	IR	IR	IR	IR	IR	IR	IR	IR	IR	IR	IR	IR	IR	IR	IR	IR	IR	0	0	0
lasingame, Khari	P	FB	IA	P	FB	P	FB	IA	IR	IR	IR	P	IA	P	P	P	P	11	3	0
ledsoe, Amani	PS	PS	PS	DE	DE	Р	IA	 P	IA	P	PS	PS	PS	PS	PS	PS	PS	5	2	0
oddy-Calhoun, Briear		PS	PS	PS	PS	PS	PS	PS	PS	PS	PS	PS	PS	PS	PS	R/PSC		0	2	0
,	P	P	P	P	P	P	P	P	P	PS	P	P	PS		X		, <sub>гз</sub> Х	11	0	0
orders, Breon	-	IR	IR	IR	IR	IR	P	IA	P	PS	P	P	X	X		X X	x	5	0	0
reeze, Brady	R/C		P	P					-	P			P	X	X	P	P			1
rewer, Aaron	DNP	P X			IR	IR	IR	IR	RG PS		RG	RG		LG	LG PS			12	5	0
rooks, Nate	Х		X	Х	Х	Х	Х	Х		X	Х	Х	Х	PS		Х	X	0		
rown, Andrew	X	X	PS	X	X	X	X	X	X	X	X	X	Х	X	X	Х	X	0	0	0
rown, A.J.	WR	WR	WR	IA	WR	WR	WR	WR	WR	WR	WR	IR	IR	IR	WR	WR	WR	13	13	0
rown, Jayon	ILB	IA	P	Р	IR	IR	IR	IR	ILB	ILB	ILB	ILB	ILB	P	Р	R/C	IA	10	6	0
ullock, Randy	PS	P	P	P	P	Р	P	P	P	P	P	P	P	P	P	P	P	16	0	0
yard, Kevin	S	S	S	S	S	S	S	S	S	S	S	S	S	S	S	S	S	17	17	0
arter, Jamal	PS	PS	PS	PS	Р	PS	PS	PS	PS	PS	PS	PS	PS-I	R/PSC			PS-I	1	0	0
arter, Shyheim	Х	X	X	X	Х	X	Х	X	Х	X	X	X	X	X	Х	PS	X	0	0	0
arter, Tory	PS	PS	Ρ	Р	PS	Р	PS	Р	IA	Р	FB	FB	Р	IR	IR	IR	IR	8	2	0
lemons, Rodney	Х	Х	Х	Х	Х	Х	Х	Х	Х	Х	Х	Х	PS	PS	PS	PS	Х	0	0	0
ole, Dylan	Х	Х	Х	Х	Х	PS	PS	Х	Р	Р	Р	Р	Р	Р	Р	Р	Р	9	0	0
oley, Trevon	IR	IR	IR	IR	IR	IR	IR	IR	IR	IR	IR	IR	IR	IR	IR	IR	IR	0	0	0
ox, Morgan	Ρ	Р	Ρ	Р	Р	Р	Ρ	Р	Р	Р	Р	Р	Р	Р	Ρ	Р	Ρ	17	0	0
ruikshank, Dane	Ρ	Р	S	S	S	Р	S	Р	Р	IR	IR	IR	Р	Р	Ρ	Р	Р	14	4	0
unningham, Zach	Х	Х	Х	Х	Х	Х	Х	Х	Х	Х	Х	Х	IA	ILB	ILB	ILB	ILB	4	4	0
avis, Nate	RG	RG	RG	RG	RG	RG	RG	RG	IA	RG	IA	IA	RG	RG	RG	RG	RG	14	14	0
iLauro, Christian	Х	Х	PS	PS	PS	PS	PS	PS	PS	PS	PS	PS	PS	PS	Р	PS	PS	1	0	0
upree, Bud	OLB	OLB	DNP	IA	IA	Р	Р	Р	Р	Р	IR	IR	IR	OLB	OLB	OLB	OLB	11	6	1
zubnar, Nick	Р	Р	Р	Р	Р	Р	Р	Р	Р	Р	Р	Р	Р	Р	Р	Р	Р	17	0	0
vans, Darrynton	IR	IR	IR	IR	IR	IR	Р	IR	IR	IR	IR	IR	IR	IR	IR	IR	IR	1	0	0
vans, Rashaan	ILB	ILB	ILB	ILB	ILB	ILB	ILB	IA	IA	IA	IA	IA	ILB	ILB	ILB	ILB	P	12	11	0
arley, Caleb	Р	IA	IA	IA	Р	CB	IR	IR	IR	IR	IR	IR	IR	IR	IR	IR	IR	3	1	0
arley, Matthias	P	P	P	P	P	P	P	P	P	P	P	P	P	P	P	P	P	17	0	õ
icken, Sam	IR	IR	IR	IR	IR	IR	IR	IR	IR	IR	IR	IR	IR	IR	IR	IR	IR	0	Ő	Õ
inch, Sharif	X	X	X	P	X	X	X	X	X	X	X	X	Х	X	X	Х	X		0	Õ
irkser, Anthony	 P	IA	IA	TE	 P	P	P	 P	 P	P	 P	 P	 P	P	P	 P	P	15	1	0
itzpatrick, Dez	PS	PS	PS	PS	PS	PS	PS	PS	PS	P	P	P	İA	R/C	R/C	P	IA	4	0	Õ
oreman, D'Onta	X	X	x	X	x	X	X	x	P	RB	P	P	RB	P	P	P	RB	9	3	0
ort, Austin	X	PS	PS	PS	PS	PS	PS	PS	PS	PS	PS	R/PSC	PS	PS	PS	PS	PS	Ö	0	Ő
ulton, Kristian	CB	CB	CB	CB	CB	IR	IR	IR	IR	CB	CB	CB	CB	CB	CB	CB	CB	13	13	0
ary, Derwin	X	X	X	X	X	PS	PS	PS	PS	PS	PS	PS	PS	PS	PS	PS	PS	0	0	0
amilton IV, Woodrow		PS	P	P	IA	X	X	X	x	X	X	x	X	X	X	X	x	2	0	0
and, Da'Shawn	X	X	X	Х	X	x	x	X	x	x	x	x	x	x	x	x	P		0	0
art, Bobby	x	x	x	x	x	x	P	P	ĹŤ	IA	x	x	x	x	x	x	г Х	3	1	0
, ,																			1	
enry, Derrick	RB	RB	RB	RB	RB	RB	RB	RB	IR	IR	IR	IR	IR	IR	IR	IR	IR	8	8	0
illiard, Dontrell	X	X	X	X	X	X	X	Р	PS	PS	P	RB	RB	RB	RB	RB	P	8	5	0
ogan, Kevin	Х	X	X	X	Х	Х	Х	Х	X	PS	PS	P	PS	PS	PS	PS	PS		0	0
ollister, Cody	X	Х	Х	X	Х	Х	Х	Х	X	X	PS	WR	P	P	PS	PS	PS	3	1	0
ooker, Amani	S	IR	IR	IR	IR	S	IA	S	S	S	S	S	S	S	S	S	S	12	12	0
udson, Tommy	IA	P	P	<u>P</u>	IR	IR	IR	IR	IR	IR	P	P	IR	IR	IR	IR	IR	5	0	0
zo, Ryan	Х	Х	Х	Х	X	X	Х	Х	Х	X	Х	Х	Х	X	Х	Х	Р	1	0	0
ackson, Chris	IA	P	DB	Р	Р	P	IA	P	CB	P	CB	IR	IR	IR	Р	Р	Р	12	3	0
enkins, Jackrabbit	CB	CB	CB	CB	CB	CB	CB	CB	CB	CB	IA	CB	IA	IA	Р	CB	CB	14	13	0
ohnson, Jan	PS	Х	Х	Х	Х	Х	Х	Х	Х	Х	Х	Х	Х	Х	Х	Х	Х	0	0	0
ohnson, Marcus	IR	IR	IR	IR	WR	Р	Р	WR	Р	Р	WR	IR	IR	IR	IR	IR	IR	7	3	0
ones, Ben	С	С	С	С	С	С	С	С	С	С	С	С	С	С	С	С	С	17	17	0
ones, Chris	PS	PS	PS	PS	PS	PS	Ρ	PS	Ρ	Р	Р	Р	Р	Р	IA	IA	PS	7	0	0
ones, Joe	Х	PS	PS	PS	Р	Р	Ρ	Р	Ρ	Р	Р	R/C	Р	IA	IA	Р	PS	9	0	0
ones, Julio	WR	WR	WR	IA	IA	WR	WR	IA	WR	IR	IR	IR	WR	WR	WR	R/C	WR	10	10	0
ones, Naquan	PS	PS	IA	Р	Р	Р	Р	Р	Р	NT	Р	Р	NT	NT	NT	DE	IA	13	5	0
emp, Brandon	IR	IR	IR	IR	IR	IR	IR	IR	IR	IR	IR	IR	IR	IR	IR	IR	IR	0	0	0
ern, Brett	Р	P	P	IA	IA	R/C	P	P	P	Р	P	P	P	P	P	P	P	14	0	0
insey, Mason	PS	PS	PS	PS	PS	PS	P	PS	PS	PS	PS	PS	PS	PS	PS	PS	PS	1	0	Õ
zer, DeShone	X	X	X	X	X	X	X	X	X	X	X	PS	X	X	X	X	X	0	Ő	Õ
amm, Kendall	P	P	P	P	P	P	LT	IA	IA	P	P	P	P	P	R/C	R/C	IA	12	1	0
andry III, Harold	OLB	OLB	OLB	OLB	OLB	OLB	OLB	OLB	OLB	OLB	OLB	OLB	OLB	OLB	OLB	OLB	OLB	17	17	0
evin, Corey	PS	PS	PS	PS	P	DNP	P	P	P	P	P	P	P	P	P	P	P	12	0	1
					LT				-		LT	LT		LT		LT				1
ewan, Taylor	LT	IA	LT	LT		LT	IA	LT		LT			LT		IA		LT	13	13	-
ong Jr., David	IA	ILB	ILB	ILB	ILB	ILB	ILB	ILB	ILB	IA	IA	IA	IA	IA	IA	P	ILB	10	9	0
labin, Greg	X	X	X	<u>X</u>	<u>X</u>	X	CB	CB	IA	IA	IA	IA	P	P	P	IA	IA	5	2	0
lack, Austin	Х	Х	Х	X	Х	Х	Х	Х	Х	Х	Х	PS	Х	X	Х	Х	Х	0	0	0
lcCann, Tucker	IR	IR	IR	IR	Х	Х	Х	Х	Х	Х	Х	Х	Х	Х	Х	Х	Х	0	0	0
lcDougald, Bradley	Ρ	S	Х	Х	Х	Х	Х	Х	Х	Х	Х	Х	Х	Х	Х	Х	Х	2	1	0
lcMath, Racey	Ρ	Р	Ρ	Р	IR	IR	IR	IR	IR	IR	IR	IR	Ρ	Р	Р	Р	Р	9	0	0
	Р	Р	Р	Р	Р	Р	Р	Р	Р	Р	IA	IA	Р	Р	Р	Р	Х	14	0	0

Page	1	1	9
------	---	---	---

2021 RECAP

DRAFT

2021 TENNESSEE TITANS REGULAR SEASON PARTICIPATION CHART																					
	9/12	9/19	9/26	10/3	10/10	10/18	10/24	10/31	11/7	11/14	11/21	11/28	12/12	12/19	12/23	1/2	1/9	1 5	Season	Totals	
Plaver	Ari	@Sea			@Jax	Buf	KC		@LAR	NO	Hou	@NE	Jax	@Pit	SF	Mia	@Hou		GS	DNP	IA
Molden, Elijah	P	P	P	P	P	CB	CB	CB	CB	P	P	CB	CB	P	R/C	CB	P	16	7	0	(
Moore, Briley	IR	IR	IR	IR	IR	IR	IR	IR	IR	IR	IR	IR	IR	IR	IR	IR	IR	0	0	0	(
Munyer, Daniel	IR	IR	IR	IR	IR	IR	IR	IR	PS	PS	PS	PS	PS	IA	DNP	PS	PS	Ō	0	1	1
Murchison, Larrell	DE	DE	Р	IR	IR	IR	P	P	P	DE	DE	P	P	IA	IA	IA	DE	11	5	0	3
Murray, Jimmy	Х	X	Х	Х	Х	PS	PS	X	X	X	X	X	X	X	Х	X	X	0	0	0	(
Peko, Kyle	X	X	X	X	X	PS	PS	PS	PS	P	P	NT	P	DE	P	P	NT	8	3	0	(
Peterson, Adrian	Х	X	Х	Х	X	X	Х	Х	RB	P	RB	Х	X	X	X	Х	Х	3	2	0	(
Pruitt, MyCole	TE	P	P	TE	P	P	P	TE	TE	TE	TE	P	P	TE	TE	TE	IR	16	9	õ	Č
Quessenberry, David	RT	RT	RT	RT	RT	RT	RT	RT	RT	RT	RT	RT	RT	RT	RT	RT	RT	17	17	Õ	Č
Radunz. Dillon	IA	P	IA	IA	P	P	P	P	P	IA	P	P	IA	P	LT	P	P	12	1	Õ	5
Reid, Caraun	X	X	X	X	P	PS	PS	PS	X	X	X	X	X	X	X	X	X	1	0	0	0
Reynolds, Josh	IA	P	IA	P	P	IA	P	P	IA	X	x	x	X	x	X	X	X	5	0	0	2
Rice. Montv	P	P	P	P	P	IA	IA	ILB	P	ILB	ILB	ILB	IR	IR	IR	iR	IR	10	4	Ő	5
Roberson, Derick	P	IA	IA	IR	IR	IR	IR	IR	IR	IR	P	P	P	P	IA	IA	IA	5	0	õ	5
Rogers, Chester	P	P	P	P	P	WR	IA	P	P	P	P	P	P	P	P	P	WR	16	2	õ	1
Roos, Jordan	PS	PS	PS	PS	PS	PS	PS	PS	PS	PS	PS	PS	PS	PS	PS	PS	PS	0	0	0	0
Rowland, Chris	X	X	X	x	X	X	X	X	X	PS	PS	x	X	X	X	X	X	0	0	0	C
Rush, Anthony	P	P	X	X	x	x	X	x	x	X	X	x	X	x	x	X	x	2	0	0	0
Saffold III, Rodger	ĹĠ	LG	LG	LG	LG	LG	LG	LG	LG	LG	LG	LG	LG	IA	R/C	LG	LG	15	15	0	1
Sambrailo, Ty	P	LT	P	P	IA	X	X	X	X	X	X	X	X	X	X	X	X	4	1	õ	1
Santoso, Ryan	X	PS	X	X	X	X	X	X	X	X	X	X	X	X	X	X	X	0	0	0	0
Sargent, Mekhi	P	P	P	IA	IA	IA	X	PS	X	X	X	x	X	X	x	X	X	3	0	õ	3
Scott, Niles	X	x	X	X	X	X	X	X	PS	PS	PS	X	X	X	X	X	X	ŏ	Ő	õ	C
Simon, John	X	X	X	X	P	IA	IA	IA	X	X	X	P	X	X	X	X	X	2	Ő	õ	3
Simmons, Jeffery	DT	DT	DT	DT	DT	DT	DT	DT	DT	DT	DT	DT	DT	DT	DT	DT	DT	17	17	Õ	0
Skipper, Tuzar	X	X	X	X	X	X	X	X	X	X	X	X	PS	PS	PS	PS	PS	0	0	0	0
Skrine, Buster	X	X	X	X	X	X	X	X	X	X	X	P	CB	CB	CB	P	P	6	3	Õ	0
Smith, Rodney	X	X	X	X	X	x	X	x	X	X	X	PS	X	X	X	X	x	Ő	0	Õ	0
Strong, Kevin	X	X	X	X	X	X	X	X	X	X	X	P	P	P	P	PS	P	5	Ő	õ	C
Swaim, Geoff	TE	TE	TE	TE	TE	TE	TE	TE	TE	TE	IA	TE	ŤE	TE	TE	TE	ŤE	16	16	Õ	1
Tannehill, Ryan	QB	QB	QB	QB	QB	QB	QB	QB	QB	QB	QB	QB	QB	QB	QB	QB	QB	17	17	0	0
Tart, Teair	NT	NT	NT	NT	NT	NT	NT	ĨĂ	NT	IA	DT	ĨA	IA	ĨA	DT	P	IA	11	10	Õ	e
Tate, Golden	X	X	X	X	X	X	X	X	X	X	X	PS	PS	PS	PS	PS	X	0	0	Ő	0
Townsend, Johnny	X	X	x	P	P	P	X	x	x	X	x	x	X	X	X	X	X	3	0	Ő	0
Weaver, Rashad	IA	P	P	IR	IR	IR	IR	IR	IR	IR	IR	IR	IR	IR	IR	IR	IR	2	0	0	1
Westbrook-Ikhine, Nic		P	WR	WR	IA	P	P	P	P	WR	P	WR	WR	WR	P	WR	P	16	7	0	1
Wilkins, Jordan	Х	X	X	X	X	X	X	X	X	X	X	X	PS	PS	PS	PS	P	1	0	0	C
Williamson, Avery	x	X	x	x	x	DNP	P	P	x	X	X	x	X	X	x	X	x	2	0	1	0
Woodside, Logan	DNP	DNP	DNP	DNP	DNP	DNP	P	P	P	DNP	DNP	R/C	P	DNP	DNP	P	DNP	5	0	11	0

Starters indicated by position (QB, RB, ILB, etc.); P = played but did not start; DNP = active but did not play; IA = inactive for game; PS = practice squad; PS-I = practice squad injured; P/SUS = practice squad/suspended; X = not on roster; IR = injured reserve; SUS = reserve/suspended; NFI = non-football illness; PUP = physically unable to perform; R/O = reserve/pot-out; R/C = reserve/COVID-19; R/PSC=reserve/practice squad COVID-19

# 2021 TENNESSEE TITANS POSTSEASON PARTICIPATION CHART

	1/22	Po	Postseason Totals			1/22	Po	stsease	on Total	s		1/22	Po	stseaso	on Total	s	
Player	Cin	GP	GS	DNP	IA	Player	Cin	GP	GS	DNP	IA	Player	Cin	GP	GS	DNP	IA
Adeniyi, Ola	Р	1	0	0	0	Foreman, D'Onta	Р	1	0	0	0	McNichols, Jeremy	PS	0	0	0	0
Autry, Denico	DE	1	1	0	0	Fort, Austin	PS	0	0	0	0	Molden, Elijah	CB	1	1	0	0
Batson, Cameron	IR	0	0	0	0	Fulton, Kristian	CB	1	1	0	0	Moore, Briley	IR	0	0	0	0
Bello, B.J.	IR	0	0	0	0	Gary, Derwin	PS	0	0	0	0	Munyer, Daniel	PS	0	0	0	0
Blasingame, Khari	Р	1	0	0	0	Hand, Da'Shawn	PS	0	0	0	0	Murchison, Larrell	IA	0	0	0	1
Bledsoe, Amani	PS	0	0	0	0	Henry, Derrick	RB	1	1	0	0	Peko, Kyle	Р	1	0	0	0
Boddy-Calhoun, Briea	n PS	0	0	0	0	Hilliard, Dontrell	Р	1	0	0	0	Pruitt, MyCole	IR	0	0	0	0
Brewer, Aaron	Р	1	0	0	0	Hogan, Kevin	PS	0	0	0	0	Quessenberry, David	I RT	1	1	0	0
Brown, A.J.	WR	1	1	0	0	Hollister, Cody	PS	0	0	0	0	Radunz, Dillon	IA	0	0	0	1
Brown, Jayon	Р	1	0	0	0	Hooker, Amani	S	1	1	0	0	Rice, Monty	IR	0	0	0	0
Bullock, Randy	Р	1	0	0	0	Hudson, Tommy	IR	0	0	0	0	Roberson, Derick	IA	0	0	0	1
Byard, Kevin	S	1	1	0	0	Izzo, Ryan	TE	1	1	0	0	Rogers, Chester	Р	1	0	0	0
Carter, Jamal	PS-I	0	0	0	0	Jackson, Chris	Р	1	0	0	0	Roos, Jordan	PS	0	0	0	0
Carter, Tory	IR	0	0	0	0	Jenkins, Jackrabbit	CB	1	1	0	0	Saffold III, Rodger	LG	1	1	0	0
Cole, Dylan	Р	1	0	0	0	Johnson, Marcus	IR	0	0	0	0	Simmons, Jeffery	DT	1	1	0	0
Coley, Trevon	IR	0	0	0	0	Jones, Ben	С	1	1	0	0	Skipper, Tuzar	PS	0	0	0	0
Cox, Morgan	Р	1	0	0	0	Jones, Chris	DNP	0	0	1	0	Skrine, Buster	Р	1	0	0	0
Cruikshank, Dane	Р	1	0	0	0	Jones, Joe	PS	0	0	0	0	Strong, Kevin	Р	1	0	0	0
Cunningham, Zach	ILB	1	1	0	0	Jones, Julio	WR	1	1	0	0	Swaim, Geoff	TE	1	1	0	0
Davis, Nate	RG	1	1	0	0	Jones, Naquan	NT	1	1	0	0	Tannehill, Ryan	QB	1	1	0	0
DiLauro, Christian	PS	0	0	0	0	Kemp, Brandon	IR	0	0	0	0	Tart, Teair	IA	0	0	0	1
Dupree, Bud	Р	1	0	0	0	Kern, Brett	Р	1	0	0	0	Weaver, Rashad	IR	0	0	0	0
Dzubnar, Nick	Р	1	0	0	0	Kinsey, Mason	PS	0	0	0	0	Westbrook-Ikhine, Nic		1	0	0	0
Evans, Darrynton	IR	0	0	0	0	Lamm, Kendall	Р	1	0	0	0	Wilkins, Jordan	PS	0	0	0	0
Evans, Rashaan	IA	0	0	0	1	Landry III, Harold	OLB	1	1	0	0	Woodside, Logan	DNP	0	0	1	0
Farley, Caleb	IR	0	0	0	0	Levin, Corey	Р	1	0	0	0						
Farley, Matthias	Р	1	0	0	0	Lewan, Taylor	LT	1	1	0	0						
Ficken, Sam	IR	0	0	0	0	Long Jr., David	ILB	1	1	0	0						
Firkser, Anthony	Р	1	0	0	0	Mabin, Greg	R/C	0	0	0	0						
Fitzpatrick, Dez	IA	0	0	0	1	McMath, Racey	Р	<b>I</b> 1	0	0	0						

Starters indicated by position (QB, RB, ILB, etc.); P = played but did not start; DNP = active but did not play; IA = inactive for game; PS = practice squad; PS-I = practice squad injured; P/SUS = practice squad/suspended; X = not on roster; IR = injured reserve; SUS = reserve/suspended; NFI = non-football illness; PUP = physically unable to perform; R/O = reserve/pot-out; R/C = reserve/COVID-19; R/PSC=reserve/practice squad COVID-19

**TEAM NOTES** 

# 2021 TENNESSEE TITANS GAME-BY-GAME STARTERS

OFFENSE

2021 RECAP

PLAYER NOTES

STATISTICS

Date		Орр	WR/TE	LT	LG	С	RG	RT	TE	TE/WR/FB	QB	WR	RB
Sep 12		Ari	J. Jones (WR)	T. Lewan	R. Saffold	B. Jones	N. Davis	D. Quessenberry	G. Swaim	M. Pruitt (TE)	R. Tannehill	A. Brown	D. Henry
Sep 19	@	Sea	J. Jones (WR)	T. Sambrailo	R. Saffold	B. Jones	N. Davis	D. Quessenberry	G. Swaim	K. Blasingame (FB)	R. Tannehill	A. Brown	D. Henry
Sep 26		Ind	J. Jones (WR)	T. Lewan	R. Saffold	B. Jones	N. Davis	D. Quessenberry	G. Swaim	N. Westbrook- Ikhine (WR)	R. Tannehill	A. Brown	D. Henry
Oct 3	@	NYJ	A. Firkser (TE)	T. Lewan	R. Saffold	B. Jones	N. Davis	D. Quessenberry	G. Swaim	M. Pruitt (TE)	R. Tannehill	N. Westbrook- Ikhine	D. Henry
Oct 10	@	Jax	M. Johnson (WR)	T. Lewan	R. Saffold	B. Jones	N. Davis	D. Quessenberry	G. Swaim	K. Blasingame (FB)	R. Tannehill	A. Brown	D. Henry
Oct 18		Buf	J. Jones (WR)	T. Lewan	R. Saffold	B. Jones	N. Davis	D. Quessenberry	G. Swaim	C. Rogers (WR)	R. Tannehill	A. Brown	D. Henry
Oct 24		кс	J. Jones (WR)	K. Lamm	R. Saffold	B. Jones	N. Davis	D. Quessenberry	G. Swaim	K. Blasingame (FB)	R. Tannehill	A. Brown	D. Henry
Oct 31	@	Ind	M. Johnson (WR)	T. Lewan	R. Saffold	B. Jones	N. Davis	D. Quessenberry	G. Swaim	M. Pruitt (TE)	R. Tannehill	A. Brown	D. Henry
Nov 7	@	LAR	J. Jones (WR)	B. Hart	R. Saffold	B. Jones	A. Brewer	D. Quessenberry	G. Swaim	M. Pruitt (TE)	R. Tannehill	A. Brown	A. Peterson
Nov 14		NO	N. Westbrook- Ikhine (WR)	T. Lewan	R. Saffold	B. Jones	N. Davis	D. Quessenberry	G. Swaim	M. Pruitt (TE)	R. Tannehill	A. Brown	D. Foreman
Nov 21		Hou	M. Johnson (WR)	T. Lewan	R. Saffold	B. Jones	A. Brewer	D. Quessenberry	M. Pruitt	T. Carter (FB)	R. Tannehill	A. Brown	A. Peterson
Nov 28	@	NE	N. Westbrook- Ikhine (WR)	T. Lewan	R. Saffold	B. Jones	A. Brewer	D. Quessenberry	G. Swaim	T. Carter (FB)	R. Tannehill	C. Hollister	D. Hilliard
Dec 12		Jax	J. Jones (WR)	T. Lewan	R. Saffold	B. Jones	N. Davis	D. Quessenberry	G. Swaim	D. Foreman (RB)	R. Tannehill	N. Westbrook- Ikhine	D. Hilliard
Dec 19	@	Pit	J. Jones (WR)	T. Lewan	A. Brewer	B. Jones	N. Davis	D. Quessenberry	G. Swaim	M. Pruitt (TE)	R. Tannehill	N. Westbrook- Ikhine	D. Hilliard
Dec 23		SF	J. Jones (WR)	D. Radunz	A. Brewer	B. Jones	N. Davis	D. Quessenberry	G. Swaim	M. Pruitt (TE)	R. Tannehill	A. Brown	D. Hilliard
Jan 2		Mia	N. Westbrook- Ikhine (WR)	T. Lewan	R. Saffold	B. Jones	N. Davis	D. Quessenberry	G. Swaim	M. Pruitt (TE)	R. Tannehill	A. Brown	D. Hilliard
Jan 9	@	Hou	J. Jones (WR)	T. Lewan	R. Saffold	B. Jones	N. Davis	D. Quessenberry	G. Swaim	C. Rogers (WR)	R. Tannehill	A. Brown	D. Foreman
PLAYOF	FS												
Jan 22		Cin	J. Jones (WR)	T. Lewan	R. Saffold	B. Jones	N. Davis	D. Quessenberry	G. Swaim	R. Izzo (TE)	R. Tannehill	A. Brown	D. Henry

# DEFENSE

Date		Орр	DE/OLB	NT/DE	DT	OLB	ILB	ILB	DE/OLB/DB	СВ	СВ	S	S
Sep 12		Ari	L. Murchinson (DE)	T. Tart (NT)	J. Simmons	H. Landry III	J. Brown	R. Evans	B. Dupree (OLB)	K. Fulton	J. Jenkins	A. Hooker	K. Byard
Sep 19	@	Sea	L. Murchinson (DE)	T. Tart (NT)	J. Simmons	H. Landry III	D. Long Jr.	R. Evans	B. Dupree (OLB)	K. Fulton	J. Jenkins	B. McDougald	K. Byard
Sep 26		Ind	D. Autry (DE)	T. Tart (NT)	J. Simmons	H. Landry III	D. Long Jr.	R. Evans	C. Jackson (DB)	K. Fulton	J. Jenkins	D. Cruikshank	K. Byard
Oct 3	@	NYJ	D. Autry (DE)	T. Tart (NT)	J. Simmons	H. Landry III	D. Long Jr.	R. Evans	A. Bledsoe (DE)	K. Fulton	J. Jenkins	D. Cruikshank	K. Byard
Oct 10	@	Jax	D. Autry (DE)	T. Tart (NT)	J. Simmons	H. Landry III	D. Long Jr.	R. Evans	A. Bledsoe (DE)	K. Fulton	J. Jenkins	D. Cruikshank	K. Byard
Oct 18		Buf	D. Autry (DE)	T. Tart (NT)	J. Simmons	H. Landry III	D. Long Jr.	R. Evans	E. Molden (DB)	C. Farley	J. Jenkins	A. Hooker	K. Byard
Oct 24		кс	D. Autry (DE)	T. Tart (NT)	J. Simmons	H. Landry III	D. Long Jr.	R. Evans	E. Molden (DB)	G. Mabin	J. Jenkins	D. Cruikshank	K. Byard
Oct 31	@	Ind	D. Autry (DE)	E. Ankou (NT)	J. Simmons	H. Landry III	D. Long Jr.	M. Rice	E. Molden (DB)	G. Mabin	J. Jenkins	A. Hooker	K. Byard
Nov 7	@	LAR	D. Autry (DE)	T. Tart (NT)	J. Simmons	H. Landry III	D. Long Jr.	J. Brown	E. Molden (DB)	C. Jackson	J. Jenkins	A. Hooker	K. Byard
Nov 14		NO	D. Autry (DE)	N. Jones (NT)	J. Simmons	H. Landry III	J. Brown	M. Rice	L. Murchison (DE)	K. Fulton	J. Jenkins	A. Hooker	K. Byard
Nov 21		Hou	D. Autry (DE)	T. Tart (NT)	J. Simmons	H. Landry III	J. Brown	M. Rice	L. Murchison (DE)	K. Fulton	C. Jackson	A. Hooker	K. Byard
Nov 28	@	NE	D. Autry (DE)	K. Peko (NT)	J. Simmons	H. Landry III	J. Brown	M. Rice	E. Molden (DB)	K. Fulton	J. Jenkins	A. Hooker	K. Byard
Dec 12		Jax	D. Autry (DE)	N. Jones (NT)	J. Simmons	H. Landry III	J. Brown	R. Evans	E. Molden (DB)	K. Fulton	B. Skrine	A. Hooker	K. Byard
Dec 19	@	Pit	K. Peko (DE)	N. Jones (NT)	J. Simmons	H. Landry III	Z. Cunningham	R. Evans	B. Dupree (OLB)	K. Fulton	B. Skrine	A. Hooker	K. Byard
Dec 23		SF	T. Tart (DE)	N. Jones (NT)	J. Simmons	H. Landry III	Z. Cunningham	R. Evans	B. Dupree (OLB)	K. Fulton	B. Skrine	A. Hooker	K. Byard
Jan 2		Mia	B. Dupree (OLB)	N. Jones (DE)	J. Simmons	H. Landry III	Z. Cunningham	R. Evans	E. Molden (DB)	K. Fulton	J. Jenkins	A. Hooker	K. Byard
Jan 9	@	Hou	L. Murchinson (DE)	K. Peko (NT)	J. Simmons	H. Landry III	D. Long Jr.	Z. Cunningham	B. Dupree (OLB)	K. Fulton	J. Jenkins	A. Hooker	K. Byard
PLAYOF	FS												
Jan 22		Cin	D. Autry (DE)	N. Jones (NT)	J. Simmons	H. Landry III	D. Long Jr.	Z. Cunningham	E. Molden (DB)	K. Fulton	J. Jenkins	A. Hooker	K. Byard

# 2021-2022 TENNESSEE TITANS TRANSACTIONS

	2021-2022 TENNESSEE	TITANS T	RANSACTIONS
January 2	Activated <b>P BRETT KERN</b> from reserve/COVID-19; activated <b>K</b> <b>SAM SLOMAN</b> from the practice squad to the active roster standard	May 17	Waived WR RASHARD DAVIS; waived non-football injury LB DAV BELLAMY; signed free agent WR KALIJA LIPSCOMB
	elevation; activated <b>OLB BROOKS REED</b> from the practice squad to the active roster COVID-19 replacement	May 26	Signed free agent T CHRISTIAN DILAURO
January 3	Placed DT TEAIR TART on reserve/COVID-19	June 3	Waived DT DAYLON MACK; waived DT JULLIAN TAYLOR w injury waiver; signed free agents DT TREVON COLEY and DT AB
January 6	Released WR RASHARD DAVIS from the practice squad; signed WR MARCUS JOHNSON to the practice squad; restored OLB TUZAR SKIPPER to the practice from practice squad injured	June 4	JONES Waived injured T ANTHONY McKINNEY; placed CB KEV
anuary 7	Activated K STEPHEN GOSTKOWSKI from reserve/COVID-19; placed G/C AARON BREWER on reserve/COVID-19	June 8	JOHNSON on reserve/retired; signed free agent G ADAM COON Waived T ANTHONY MCKINNEY from reserve/injured with an inj
anuary 11	Signed T PAUL ADAMS, WR RASHARD DAVIS, TE PARKER	June 9	settlement Traded a second-round pick in the 2022 NFL Draft and a conditio
	HESSE, WR CODY HOLLISTER, TE TOMMY HUDSON, LB JAN JOHNSON, T BRANDON KEMP, QB DeSHONE KIZER, K TUCKER McCANN, C DANIEL MUNYER, OLB NATE ORCHARD, LS MATT	lune 40	fourth-round pick in the 2023 NFL Draft to the Atlanta Falcons for V JULIO JONES and a sixth-round draft pick in the 2023 NFL Draft Signed fourth sound share OLB DRAFT DATE
	ORZECH, WR CHESTER ROGERS and OLB TUZAR SKIPPER to future contracts	June 10 June 17	Signed fourth-round choice OLB RASHAD WEAVER Waived OLB JUSTUS REED; signed free agent CB KEV
January 13	Signed TE JARED PINKNEY to a future contract	July 22	PETERSON
January 14	Signed LB DAVIN BELLAMY and DT DAYLON MACK to future contracts	July 23 July 24	Signed third-round choice CB ELIJAH MOLDEN Signed third-round choice LB MONTY RICE; placed DT ABRY JON
January 15	Offensive coordinator <b>ARTHUR SMITH</b> is named head coach of the Atlanta Falcons		on reserve/retired; placed G/C AARON BREWER and CB CAL FARLEY on non-football injury; placed OLB BUD DUPREE, I JEREMY MCNICHOLS and T TY SAMBRAILO on physically una
January 18	Activated G/C AARON BREWER and DT TEAIR TART from reserve/ COVID-19	July 25	to perform Waived OLB TUZAR SKIPPER; signed free agent OLB JOHN SIM
January 21	Signed WR MASON KINSEY to a future contract	July 26	Waived DT BRUCE HECTOR; signed free agents DT KYLE PE
January 29	Elevated SHANE BOWEN to defensive coordinator, TODD DOWNING to offensive coordinator, RYAN CROW to outside linebackers coach,	July 28	and DT ANTHONY RUSH Placed CB CHRIS JONES on reserve/COVID-19; signed free ag
	MATT EDWARDS to assistant special teams coach, ZAK KUHR to inside linebackers assistant and LUKE STECKEL to tight ends coach; block USESCIUMEDESE of detending the second secon	July 29	CB BRIEAN BODDY-CALHOUN Placed OLB BUD DUPREE on reserve/COVID-19
	hired <b>KENECHI UDEZE</b> as defensive line assistant	-	Waived injured OL ELIJAH NKANSAH; signed free agents
February 1 February 11	Signed <b>DB MAURICE SMITH</b> to a future contract Hired <b>ERIK FRAZIER</b> as offensive skill assistant and <b>JASON</b>	July 30	PATRICK MORRIS and C SPENCER PULLEY
February 25	HOUGHTALING as offensive line assistant Terminated vested veterans WR ADAM HUMPHRIES and CB CHRIS MILTON; waived CB BREON BORDERS; signed free agent DT	July 31	Activated OLB BUD DUPREE from reserve/COVID-19; placed BRANDON KEMP on injured reserve; waived CB QUENTON MEEP signed free agent TE LUKE STOCKER
March 1	JULLIAN TAYLOR Signed free agent CB BREON BORDERS	August 1	Waived K BLAKE HAUBEIL; claimed K SAM FICKEN off waiv from the N.Y. Jets; placed TE BRILEY MOORE on injured reserve
March 9	Signed free agent WR MARCUS JOHNSON	August 2	Moved RB JEREMY McNICHOLS and T TY SAMBRAILO fr
March 10	Terminated vested veterans CB MALCOLM BUTLER and S KENNY VACCARO		physically unable to perform to the active roster; moved CB CAL FARLEY from non-football injury to the active roster
March 16	Terminated vested veterans CB ADOREE' JACKSON and T DENNIS KELLY	August 3	Waived OL ELIJAH NKANSAH from reserve/injured with an inj settlement
March 17	Traded <b>T ISAIAH WILSON</b> and a 2022 seventh-round selection to the Miami Dolphins for their 2021 seventh-round selection; signed free agent <b>TE ANTHONY FIRKSER</b>	August 5	Terminated vested veteran QB DeSHONE KIZER; placed CB GRI MABIN and C SPENCER PULLEY on injured reserve; signed fi agents QB MATT BARKLEY, TE DONNIE ERNSBERGER, T BRE QVALE and G ROSS REYNOLDS
March 19	Signed unrestricted free agents DL DENICO AUTRY, LS MORGAN COX, OLB BUD DUPREE and T KENDALL LAMM; signed free agent CB JANORIS JENKINS	August 6	Moved OLB BUD DUPREE from physically unable to perform to active roster; waived C PATRICK MORRIS; activated CB CHF JONES from reserve/COVID-19
March 22	Signed unrestricted free agents CB KEVIN JOHNSON and T TY SAMBRAILO	August 7	Placed WR CODY HOLLISTER on injured reserve; signed free ag G JORDAN ROOS
March 23	Signed unrestricted free agents LB JAYON BROWN, WR JOSH REYNOLDS and TE GEOFF SWAIM; signed free agent OLB OLA ADENIYI	August 10	Waived injured TE DONNIE ERNSBERGER; terminated ves veterans CB GREG MABIN and C SPENCER PULLEY from reser injured with injury settlements
March 30	Signed unrestricted free agent S MATTHIAS FARLEY	August 11	Signed free agent TE GABE HOLMES
April 7 April 22	Hired JIM SCHWARTZ as senior defensive assistant	August 12	Waived injured G ADAM COON; waived WR KALIJA LIPSCOM
April 23	Signed free agents LB B.J. BELLO, DT WOODROW HAMILTON IV, DT BRUCE HECTOR and CB CHRIS JONES	August 14	signed free agents S REGGIE FLOYD and S TEDRIC THOMPSOI Waived TE DONNIE ERNSBERGER from reserve/injured with
April 29	Claimed OL ELIJAH NKANSAH off waivers from the Indianapolis Colts; drafted CB CALEB FARLEY (first round, 22nd overall)	August 15	injury settlement Terminated vested veteran <b>TE GABE HOLMES</b> ; placed LB I
April 30	Drafted OL DILLON RADUNZ (second round, 53rd overall), LB MONTY RICE (third round, 92nd overall) and CB ELIJAH MOLDEN (third round, 100th overall)	August 16	BELLO on injured reserve; signed free agent TE DEON YELDER Waived S REGGIE FLOYD, P JAMES SMITH and TE DEON YELD waived injured DB MAURICE SMITH; placed CB KEVIN PETERS
May 1	Drafted WR DEZ FITZPATRICK (fourth round, 109th overall), OLB RASHAD WEAVER (fourth round, 135th overall), WR RACEY McMATH (sixth round, 205th overall), S BRADY BREEZE (sixth	August 17	on injured reserve; signed free agents S CLAYTON GEATHERS S BRADLEY McDOUGALD
	round, 215th overall)	August 17	Signed free agent LB NICK DZUBNAR; waived T PAUL ADAI placed DT TREVON COLEY and S TEDRIC THOMPSON on inju
May 4 May 6	Signed free agent WR FRED BROWN Waived CB KAREEM ORR; signed free agents RB BRIAN HILL, CB		reserve; waived WR CODY HOLLISTER from reserve/injured with injury settlement
	GREG MABIN and LB JUSTIN MARCH-LILLARD	August 18	Signed free agent S JAMAL CARTER
May 10	Terminated vested veteran OLB NATE ORCHARD; waived TE PARKER HESSE and LS MATT ORZECH	August 19	Placed T BRENT QVALE on injured reserve; signed free agen PAUL ADAMS
May 11 May 14	Signed free agent CB QUENTON MEEKS Signed the following undrafted free agents: G/C COLE BANWART, FB	August 20	Waived G ADAM COON from reserve/injured with an injury settleme terminated vested veteran S TEDRIC THOMPSON from reserved
	TORY CARTER, TE MILLER FORRISTALL, K BLAKE HAUBEIL, OL	August 23	injured with an injury settlement Placed <b>DT ANTHONY RUSH</b> on reserve/COVID-19; waived inju
	CHANDON HERRING, DT NAQUAN JONES, TE BRILEY MOORE, OLB JUSTUS REED, RB MEKHI SARGENT and P JAMES SMITH;	August 20	
		August 24	T PAUL ADAMS, K TUCKER MCCANN and G ROSS REYNOLI claimed DL FREEDOM AKINMOLADUN off waivers from Cincinnati Bengals Placed LB NICK DZUBNAR and RB JEREMY MCNICHOLS

2021 RECAP

### 2021 Tennessee Titans Season Review 2021-2022 TENNESSEE TITANS TRANSACTIONS reserve/COVID-19; terminated vested veteran CB KEVIN PETERSON Activated TE TOMMY HUDSON from the practice squad to the active September 18 from injured reserve roster standard elevation Placed OLB HAROLD LANDRY III on reserve/COVID-19; claimed OL Released K RYAN SANTOSO from the practice squad; signed T September 20 DERWIN GRAY off waivers from the Jacksonville Jaguars; waived DB CHRISTIAN DILAURO to the practice squad MAURICE SMITH from reserve/injured with an injury settlement Terminated vested veteran S BRADLEY McDOUGALD; waived DT September 21 Placed LB JUSTIN MARCH-LILLARD, TE GEOFF SWAIM and ANTHONY RUSH QB RYAN TANNEHILL on reserve/COVID-19; moved G/C AARON Signed DT NAQUAN JONES from the practice squad to the active September 22 BREWER from non-football injury to the active roster; signed free roster; signed DL ANDREW BROWN to the practice squad agents DB NATE BROOKS, RB JAVIAN HAWKINS and LB CASSH Signed TE TOMMY HUDSON from the practice squad to the active September 24 MALUIA; placed DT KYLE PEKO on injured reserve roster Activated DT ANTHONY RUSH from reserve/COVID-19 Activated FB TORY CARTER and DT WOODROW HAMILTON IV September 25 Placed WR RACEY McMATH on reserve/COVID-19; waived T PAUL from the practice squad to the active roster standard elevation ADAMS from reserve/injured with an injury settlement Placed OLB DERICK ROBERSON and OLB RASHAD WEAVER on September 28 Terminated vested veterans S CLAYTON GEATHERS and OLB JOHN injured reserve; released DL ANDREW BROWN from the practice SIMON; waived DL FREEDOM AKINMOLADUN, DB NATE BROOKS squad; signed OLB SHARIF FINCH to the practice squad and LB CASSH MALUIA; placed RB BRIAN HILL on injured reserve; September 29 Designated S BRADY BREEZE and WR MARCUS JOHNSON to placed C BEN JONES on reserve/COVID-19 return to practice; signed DE ABDULLAH ANDERSON to the practice Placed G NATE DAVIS on reserve/COVID-19; waived injured OL squad CHANDON HERRING; waived G ROSS REYNOLDS from reserve/ Signed free agent P JOHNNY TOWNSEND September 30 injured with an injury settlement; terminated vested veteran T BRENT Placed DL LARRELL MURCHISON on injured reserve; signed October 1 QVALE from reserve/injured with an injury settlement DL WOODROW HAMILTON IV and OLB SHARIF FINCH from the Terminated vested veterans CB BRIEAN BODDY-CALHOUN, S practice squad to the active roster JAMAL CARTER and DL WOODROW HAMILTON IV; waived Activated DE AMANI BLEDSOE and FB TORY CARTER from the October 2 G/C COLE BANWART, WR FRED BROWN, FB TORY CARTER, practice squad to the active roster standard elevation T CHRISTIAN DILAURO, WR DEZ FITZPATRICK, TE MILLER FORRISTALL, OL DERWIN GRAY, RB JAVIAN HAWKINS, LB JAN Signed OLB JOHN SIMON and DT CARAUN REID to the practice October 5 JOHNSON, DT NAQUAN JONES, WR MASON KINSEY, TE JARED squad; waived K TUCKER McCANN from injured reserve PINKNEY, OLB WYATT RAY and G JORDAN ROOS October 6 Designated RB DARRYNTON EVANS to return to practice Terminated vested veteran QB MATT BARKLEY; claimed C/G COREY October 8 Placed G/C AARON BREWER, LB JAYON BROWN, TE TOMMY LEVIN off waivers from the N.Y. Jets; signed CB BRIEAN BODDY-HUDSON and WR RACEY McMATH on injured reserve; signed DE CALHOUN, S JAMAL CARTER, FB TORY CARTER, T CHRISTIAN AMANI BLEDSOE, LB JOE JONES and C/G COREY LEVIN from the DILAURO, WR DEZ FITZPATRICK, TE MILLER FORRISTALL, OL practice squad to the active roster DERWIN GRAY, DL WOODROW HAMILTON IV, LB JAN JOHNSON, October 9 Waived OLB SHARIF FINCH; signed OLB JOHN SIMON from DT NAQUAN JONES, WR MASON KINSEY and G JORDAN ROOS the practice squad to the active roster; Activated WR MARCUS to the practice squad; placed G/C COLE BANWART on reserve/ JOHNSON from reserve/injured, designated for return; activated S COVID-19 JAMAL CARTER and DT CARAUN REID from the practice squad to Terminated vested veteran TE LUKE STOCKER; placed RB the active roster standard elevation DARRYNTON EVANS, WR MARCUS JOHNSON and C DANIEL October 12 Terminated vested veteran DT WOODROW HAMILTON IV; placed MUNYER on injured reserve; signed QB MATT BARKLEY and DE T TY SAMBRAILO on reserve/retired; placed P BRETT KERN on AMANI BLEDSOE to the practice squad; terminated vested veteran reserve/COVID-19; signed T DERWIN GRAY and C JIMMY MURRAY RB BRIAN HILL from reserve/injured with an injury settlement; to the practice squad activated LB NICK DZUBNAR from reserve/COVID-19 Signed LB AVERY WILLIAMSON from the Denver Broncos practice October 13 Placed S BRADY BREEZE on injured reserve; activated OLB squad; signed LB DYLAN COLE and DT KYLE PEKO to the practice HAROLD LANDRY III and WR RACEY MCMATH from reserve/ squad; designated S AMANI HOOKER to return to practice COVID-19; released TE MILLER FORRISTALL from the practice Placed CB KRISTIAN FULTON on injured reserve; activated S AMANI October 18 squad; signed TE MYCOLE PRUITT to the practice squad HOOKER from reserve/injured, designated for return; activated FB Activated RB JEREMY MCNICHOLS and QB RYAN TANNEHILL from TORY CARTER from the practice squad to the active roster COVID-19 reserve/COVID-19; terminated vested veteran DT KYLE PEKO from replacement reserve/injured with an injury settlement Placed WR CAMERON BATSON and CB CALEB FARLEY on October 19 Waived CB CHRIS JONES and C/G COREY LEVIN; activated LB injured reserve; waived P JOHNNY TOWNSEND; activated S BRADY JUSTIN MARCH-LILLARD and TE GEOFF SWAIM from reserve/ BREEZE from reserve/injured, designated for return COVID-19; terminated vested veteran LB JUSTIN MARCH-LILLARD Signed T BOBBY HART from the Buffalo Bills practice squad; October 20 Terminated vested veteran S BRADLEY McDOUGALD; placed S signed CB GREG MABIN from the Arizona Cardinals practice squad; BRADY BREEZE on reserve/COVID-19; waived OL CHANDON designated DL LARRELL MURCHISON and C DANIEL MUNYER to HERRING from reserve/injured with an injury settlement; released OL return to practice DERWIN GRAY from the practice squad October 22 Activated P BRETT KERN from reserve/COVID-19 Activated G NATE DAVIS and C BEN JONES from reserve/COVID-19; Waived RB MEKHI SARGENT; activated RB DARRYNTON EVANS October 23 signed CB CHRIS JONES, C/G COREY LEVIN and S BRADLEY and DL LARRELL MURCHISON from reserve/injured, designated for McDOUGALD to the practice squad return; activated CB CHRIS JONES and WR MASON KINSEY from Activated G/C COLE BANWART from reserve/COVID-19; waived G/C the practice squad to the active roster standard elevation COLE BANWART October 26 Released DE ABDULLAH ANDERSON, LB DYLAN COLE and C Released T CHRISTIAN DILAURO from the practice squad; signed K JIMMY MURRAY from the practice squad; signed DT ELI ANKOU and MICHAEL BADGLEY to the practice squad **RB MEKHI SARGENT** to the practice squad Placed K SAM FICKEN on injured reserve: signed K MICHAEL Designated C/G AARON BREWER, LB JAYON BROWN and OLB October 27 BADGLEY from the practice squad to the active roster: activated S DERICK ROBERSON to return to practice; signed RB DONTRELL BRADLEY McDOUGALD and TE MYCOLE PRUITT from the practice HILLIARD to the practice squad squad to the active roster standard elevation; signed K RANDY October 29 Placed RB DARRYNTON EVANS on injured reserve BULLOCK to the practice squad Signed FB TORY CARTER from the practice squad to the active October 30 Waived K MICHAEL BADGLEY and TE TOMMY HUDSON; signed S roster; activated DT ELI ANKOU and RB DONTRELL HILLIARD from BRADLEY McDOUGALD and TE MYCOLE PRUITT from the practice the practice squad to the active roster standard elevation squad to the active roster; released LB JAN JOHNSON from the Placed RB DERRICK HENRY on injured reserve; activated C DANIEL practice squad; signed T CHRISTIAN DILAURO and LB JOE JONES November 1 to the practice squad MUNYER from reserve/injured, designated for return Terminated vested veteran LB AVERY WILLIAMSON; released DT Signed TE AUSTIN FORT to the practice squad November 2 ELI ANKOU, DT CARAUN REID and RB MEKHI SARGENT from the Placed S AMANI HOOKER on injured reserve; signed K RANDY practice squad; signed CB NATE BROOKS, RB D'ONTA FOREMAN, BULLOCK from the practice squad to the active roster; signed TE RB ADRIAN PETERSON and NT NILES SCOTT to the practice squad TOMMY HUDSON to the practice squad November 4 Waived C DANIEL MUNYER

September 16	Activated S BRADY BREEZE from reserve/COVID-19 returning him
	back to injured reserve

- Released T CHRISTIAN DILAURO from the practice squad; signed K September 17 RYAN SANTOSO to the practice squad
- November 5 Signed RB ADRIAN PETERSON from the practice squad to the active roster
- Waived OLB JOHN SIMON; placed FB KHARI BLASINGAME on November 6 injured reserve; activated G/C AARON BREWER and LB JAYON

August 25

August 26

August 27

August 28

August 29

August 30

August 31

September 1

September 2

September 3

September 4

September 6

September 7

September 8

September 9

September 10

September 11

September 13

September 14

September 15

ERS

ROST

**2021 RECAP** 

DRAFI

# 2021-2022 TENNESSEE TITANS TRANSACTIONS

BROWN from reserve/injured, designated for return; signed RB D'ONTA FOREMAN from the practice squad to the active roster; signed LB DYLAN COLE and C DANIEL MUNYER to the practice squad; activated LB DYLAN COLE and CB CHRIS JONES from the practice squad to the active roster standard elevation November 9 Waived CB BREON BORDERS and WR JOSH REYNOLDS; released CB NATE BROOKS from the practice squad November 10 Designated CB KRISTIAN FULTON to return to practice; signed CB CHRIS JONES from the practice squad to the active roster; practice squad QB MATT BARKLEY signed to the Carolina Panthers active roster; signed QB KEVIN HOGAN and WR CHRIS ROWLAND to the practice squad November 11 Signed CB BREON BORDERS to the practice squad November 13 Placed DB DANE CRUIKSHANK and WR JULIO JONES on injured reserve; activated CB KRISTIAN FULTON from reserve/injured, designated for return; signed WR DEZ FITZPATRICK from the practice squad to the active roster; activated LB DYLAN COLE and DT KYLE PEKO from the practice squad to the active roster standard elevation November 15 Waived DE AMANI BLEDSOE and T BOBBY HART Activated OLB DERICK ROBERSON from reserve/injured, designated November 16 for return; signed LB DYLAN COLE from the practice squad to the active roster; signed WR CODY HOLLISTER to the practice squad Signed DT KYLE PEKO from the practice squad to the active roster; November 17 signed DE AMANI BLEDSOE and T BOBBY HART to the practice squad; designated TE TOMMY HUDSON to return to practice November 19 Practice squad T BOBBY HART signed to the Buffalo Bills active roster November 20 Placed OLB BUD DUPREE on injured reserve; activated TE TOMMY HUDSON from reserve/injured, designated for return; activated CB BREON BORDERS and RB DONTRELL HILLIARD from the practice squad to the active roster standard elevation November 22 Placed LB JOE JONES on reserve/COVID-19 Waived RB ADRIAN PETERSON; placed CB CHRIS JACKSON and November 23 WR MARCUS JOHNSON on injured reserve; signed RB DONTRELL HILLIARD from the practice squad to the active roster; signed free agents OLB JOHN SIMON and CB BUSTER SKRINE; released WR CHRIS ROWLAND and NT NILES SCOTT from the practice squad: signed WR AUSTIN MACK RB RODNEY SMITH DE KEVIN STRONG and WR GOLDEN TATE to the practice squad; designated FB KHARI BLASINGAME to return to practice Placed QB LOGAN WOODSIDE on reserve/COVID-19 November 24 Placed TE AUSTIN FORT on practice squad reserve/COVID-19; November 26 signed QB DeSHONE KIZER to the practice squad November 27 Placed WR A.J. BROWN on injured reserve; activated FB KHARI BLASINGAME from reserve/injured, designated for return; activated QB KEVIN HOGAN and DE KEVIN STRONG from the practice squad to the active roster standard elevation; activated CB BREON BORDERS and WR CODY HOLLISTER from the practice squad to the active roster COVID-19 replacement Activated LB JOE JONES from reserve/COVID-19; placed S KEVIN November 29 BYARD on reserve/COVID-19; released QB DeSHONE KIZER from the practice squad Placed LB MONTY RICE on injured reserve; released WR AUSTIN November 30 MACK from the practice squad Activated QB LOGAN WOODSIDE from reserve/COVID-19 December 4 Waived OLB JOHN SIMON; designated DB DANE CRUIKSHANK, December 6 WR JULIO JONES and WR RACEY McMATH to return to practice; signed OLB TUZAR SKIPPER to the practice squad; activated TE AUSTIN FORT from practice squad reserve/COVID-19 December 7 Activated S KEVIN BYARD from reserve/COVID-19 Released RB RODNEY SMITH from the practice squad; placed S December 8 JAMAL CARTER on practice squad/injured: signed DB RODNEY CLEMONS and RB JORDAN WILKINS to the practice squad December 9 Claimed LB ZACH CUNNINGHAM off waivers from the Houston Texans Waived S BRADY BREEZE; placed TE TOMMY HUDSON on injured December 11 reserve; activated DB DANE CRUIKSHANK, WR JULIO JONES and WR RACEY McMATH from reserve/injured, designated for return; activated WR CODY HOLLISTER and DE KEVIN STRONG from the practice squad to the active roster standard elevation December 13 Placed S JAMAL CARTER on practice squad reserve/COVID-19 December 14 Placed WR DEZ FITZPATRICK on reserve/COVID-19 Designated OLB BUD DUPREE to return to practice; practice squad December 15 CB BREON BORDERS signed to the Arizona Cardinals active roster: signed CB NATE BROOKS to the practice squad Placed FB TORY CARTER on injured reserve; activated OLB BUD December 18 DUPREE from reserve/injured, designated for return; activated WR CODY HOLLISTER and C DANIEL MUNYER from the practice squad to the active roster standard elevation: activated DE KEVIN STRONG

from the practice squad to the active roster COVID-19 replacement

	RANSACTIONS
December 20	Placed CB ELIJAH MOLDEN on reserve/COVID-19; designated WR A.J. BROWN and CB CHRIS JACKSON to return to practice
December 22	Placed G RODGER SAFFOLD III on reserve/COVID-19
December 23	Placed T KENDALL LAMM on reserve/COVID-19; activated WR A.J. BROWN and CB CHRIS JACKSON from reserve/injured, designated for return; activated T CHRISTIAN DILAURO from the practice squad to the active roster standard elevation; activated C DANIEL MUNYER and DE KEVIN STRONG from the practice squad to the active roster COVID-19 replacement
December 24	Placed <b>T TAYLOR LEWAN</b> on reserve/COVID-19; activated <b>WR DEZ</b> <b>FITZPATRICK</b> from reserve/COVID-19; restored <b>S JAMAL CARTER</b> to practice squad/injured reserve from practice squad reserve/ COVID-19
December 25	Placed G NATE DAVIS on reserve/COVID-19
December 26	Placed WR NICK WESTBROOK-IKHINE on reserve/COVID-19
December 27	Activated CB ELIJAH MOLDEN and G RODGER SAFFOLD III from reserve/COVID-19; placed OLB BUD DUPREE, CB CALEB FARLEY, WR JULIO JONES and CB BUSTER SKRINE on reserve/COVID-19; released CB NATE BROOKS from the practice squad; signed T CEDRIC OGBUEHI to the practice squad
December 28	Placed <b>DE DENICO AUTRY</b> and <b>LB JAYON BROWN</b> on reserve/ COVID-19; placed <b>WR CODY HOLLISTER</b> on practice squad reserve/ COVID-19
December 29	Activated T TAYLOR LEWAN from reserve/COVID-19; placed CB BRIEAN BODDY-CALHOUN on practice squad reserve/COVID-19; released T CEDRIC OGBUEHI from the practice squad; signed WR CALEB SCOTT to the practice squad
December 30	Activated <b>G NATE DAVIS</b> and <b>CB CALEB FARLEY</b> from reserve/ COVID-19; signed <b>T PAUL ADAMS</b> and <b>DB SHYHEIM CARTER</b> to the practice squad
December 31	Activated WR NICK WESTBROOK-IKHINE from reserve/COVID-19
January 1	Activated DE DENICO AUTRY, OLB BUD DUPREE and CB BUSTER SKRINE from reserve/COVID-19; activated WR CODY HOLLISTER from practice squad reserve/COVID-19; released WR CALEB SCOTT from the practice squad
January 3	Activated LB JAYON BROWN, WR JULIO JONES and T KENDALL LAMM from reserve/COVID-19; activated CB BRIEAN BODDY- CALHOUN from practice squad reserve/COVID-19; placed TE MYCOLE PRUITT on injured reserve; placed T PAUL ADAMS on practice squad reserve/COVID-19
January 4	Waived CB CHRIS JONES and LB JOE JONES; released DB SHYHEIM CARTER, DB RODNEY CLEMONS and WR GOLDEN TATE from the practice squad; placed LB MONTY RICE on reserve/ COVID-19
January 5	Signed TE RYAN IZZO from the Seattle Seahawks practice squad; designated RB DERRICK HENRY to return to practice; signed DE Da'SHAWN HAND to the practice squad
January 6	Signed CB CHRIS JONES and LB JOE JONES to the practice squad
January 8	Waived <b>RB JEREMY McNICHOLS</b> ; signed <b>DE KEVIN STRONG</b> from the practice squad to the active roster; activated <b>DE Da'SHAWN</b> <b>HAND</b> and <b>RB JORDAN WILKINS</b> from the practice squad to the active roster standard elevation
January 10	Activated LB MONTY RICE from reserve/COVID-19; activated T PAUL ADAMS from practice squad reserve/COVID-19; released T PAUL ADAMS from the practice squad
January 11	Signed RB JEREMY McNICHOLS to the practice squad; placed RB JORDAN WILKINS on practice squad reserve/COVID-19; signed LB KOBE JONES and DB CHRIS WILLIAMSON to future contracts
January 17	Designated FB TORY CARTER to return to practice; activated RB JORDAN WILKINS from practice squad reserve/COVID-19
January 19	Placed CB GREG MABIN on reserve/COVID-19
January 21	Activated <b>RB DERRICK HENRY</b> from reserve/injured, designated for return; activated <b>CB CHRIS JONES</b> from the practice squad to the active roster standard elevation

ROSTERS

STATISTICS

# **TENNESSEE TITANS UNOFFICIAL DEPTH CHART**

# **OFFENSE**

WR	11	A.J. Brown	10	Dez Fitzpatrick		
TE	87	Geoff Swaim	86	Anthony Firkser	83	Ryan Izzo
LT	77	Taylor Lewan	75	Dillon Radunz		
LG	76	Rodger Saffold III	62	Aaron Brewer	75	Dillon Radunz
С	60	Ben Jones	61	Corey Levin	62	Aaron Brewer
RG	64	Nate Davis	62	Aaron Brewer		
RT	72	David Quessenberry	71	Kendall Lamm		
WR	15	Nick Westbrook-Ikhine	80	Chester Rogers		
WR	2	Julio Jones	<u>81</u>	Racey McMath		
QB	17	Ryan Tannehill	5	Logan Woodside		
RB	22	Derrick Henry	7	D'Onta Foreman	40	Dontrell Hilliard
					45	Khari Blasingame (FB)

# **DEFENSE**

DE	96	Denico Autry	90	Naguan Jones		
NT	93	Teair Tart	95	Kyle Peko		
DT	98	Jeffery Simmons	91	Larrell Murchison	97	Kevin Strong
OLB	48	Bud Dupree	92	Ola Adeniyi		
ILB	51	David Long Jr.	55	Jayon Brown	49	Nick Dzubnar
ILB	41	Zach Cunningham	54	Rashaan Evans	53	Dylan Cole
OLB	58	Harold Landry III	50	Derick Roberson		
СВ	20	Jackrabbit Jenkins	<u>2</u> 4	<u>Elijah Molden</u>	35	Chris Jackson
S	31	Kevin Byard	21	Matthias Farley		
S	37	Amani Hooker	29	Dane Cruikshank		

38

# SPECIAL TEAMS

Buster Skrine

	14	Randy Bullock	6	Brett Kern
	14	Randy Bullock	6	Brett Kern
	6	Brett Kern	14	Randy Bullock
	6	Brett Kern	5	Logan Woodside
	80	Chester Rogers	37	Amani Hooker
2	80	Chester Rogers	40	Dontrell Hilliard
	46	Morgan Cox	60	Ben Jones

### Rookies are underlined

СВ

к ко

Ρ

н

PR

LS

KOR

26

Injured Reserve (starters when injured in italics): CB Caleb Farley, K Sam Ficken, WR Cameron Batson, RB Darrynton Evans, FB Tory Carter, TE Briley Moore, LB B.J. Bello, ILB Monty Rice, T Brandon Kemp, *TE MyCole Pruitt, WR Marcus Johnson*, TE Tommy Hudson, DT Trevon Coley, OLB Rashad Weaver

Reserve/COVID-19: CB Greg Mabin

Kristian Fulton

As of Jan. 22, 2022

# **TITANS PRONUNCIATION GUIDE**

OLA ADENIYI (OH-la ah-DAY-nee); Randy BULLOCK (BULL-luck); Kevin BYARD (BY-urd); Dane CRUIKSHANK (CROOK-shank); Nick DZUBNAR (duh-ZOOB-nar); MATTHIAS Farley (ma-THIGH-us); Anthony FIRKSER (FERK-sir); D'ONTA Foreman (dee-AHN-tay); Taylor LEWAN (leh-WAHN); Kyle PEKO (PECK-oh); David QUESSENBERRY (KWESS-en-berry); Dillon RADUNZ (RAY-dinz); Derick ROBERSON (ROW-ber-son); Buster SKRINE (Screen); Ryan TANNEHILL (TAN-uh-hill); TEAIR Tart (tee-AIR); Nick Westbrook-IKHINE (uh-KEEN-uh)

ROSTERS

# **TENNESSEE TITANS ROSTER BY EXPERIENCE**

<u>14TH YEAR</u>		<u>6TH YEAR</u>		<u>3RD YEAR</u>		<u>1ST YEAR</u>	
Brett Kern	Р	Kevin Byard	S	Khari Blasingame	FB	Tommy Hudson (IR)	TE
		Matthias Farley	S	A.J. Brown	WR	Brandon Kemp (IR)	Т
<u>12TH YEAR</u>		Derrick Henry	RB	Nate Davis	OL		
Morgan Cox	LS	MyCole Pruitt (IR)	TE	Sam Ficken (IR)	K	ROOKIE DRAFT PIC	CKS
Rodger Saffold III	G			Amani Hooker	S	Caleb Farley (IR)	CB
		<u>5TH YEAR</u>		Corey Levin	C/G	Dez Fitzpatrick	WF
<u>11TH YEAR</u>		Jayon Brown	ILB	David Long Jr.	LB	Racey McMath	WF
Julio Jones	WR	Dylan Cole	ILB	Kyle Peko	DT	Elijah Molden	CB
Buster Skrine	CB	Trevon Coley (IR)	DT	David Quessenberry	OL	Dillon Radunz	OL
		Zach Cunningham	ILB	Derick Roberson	OLB	Monty Rice (IR)	LB
<u>10TH YEAR</u>		Marcus Johnson (IR)	WR	Jeffery Simmons	DT	Rashad Weaver (IR)	OL
Randy Bullock	К	Greg Mabin (R/COVID-19)	CB	Kevin Strong	DE		
Jackrabbit Jenkins	CB	Chester Rogers	WR			ROOKIE FREE AGE	NTS
Ben Jones	С			2ND YEAR		Tory Carter (IR)	FB
Ryan Tannehill	QB	<u>4TH YEAR</u>		Aaron Brewer	G/C	Naquan Jones	DT
		Ola Adeniyi	OLB	Darrynton Evans (IR)	CB	Briley Moore (IR)	TE
<u>8TH YEAR</u>		Cameron Batson (IR)	WR	Kristian Fulton	RB		
Denico Autry	DL	B.J. Bello (IR)	ILB	Chris Jackson	DB	As of Jan. 22, 2022	
Taylor Lewan	Т	Dane Cruikshank	DB	Larrell Murchison	DL		
		Rashaan Evans	LB	Teair Tart	DT		
<u>7TH YEAR</u>		Anthony Firkser	TE	Nick Westbrook-Ikhine	WR		
Bud Dupree	OLB	D'Onta Foreman	RB	Logan Woodside	QB		
Nick Dzubnar	ILB	Dontrell Hilliard	RB	_			
Kendall Lamm	Т	Ryan Izzo	TE				
Geoff Swaim	TE	Harold Landry III	OLB				

		TENNE	SSEE TITANS RO	STER E	BY DRAFT	ROI
ROUND 1			ROUND 5			
Player	Pos.	Year	Player	Pos.	Year	Play
Caleb Farley (IR)	CB	2021	Larrell Murchison	DL	2020	Tory
Jeffery Simmons	DT	2019	Dane Cruikshank	DB	2018	Nac
Rashaan Evans	LB	2018	Jayon Brown	LB	2017	Brile
Bud Dupree	OLB	2015 (Pit)	MyCole Pruitt (IR)	TE	2015 (Min)	Aar
Taylor Lewan	Т	2014	Randy Bullock	K	2012 (Hou)	Tom
Ryan Tannehill	QB	2012 (Mia)	Buster Skrine	CB	2011 (Cle)	Brai
Julio Jones	WR	2011 (Atl)				Tea
			ROUND 6			Nick
ROUND 2			Player	Pos.	Year	Kha
Player	Pos.	Year	David Long Jr.	LB	2019	Deri
Dillon Radunz	Т	2021	David Quessenberry	OL	2013 (Hou)	Kev
Kristian Fulton	CB	2020				Ola
A.J. Brown	WR	2019	ROUND 7			Can
Harold Landry III	OLB	2018	Player	Pos.	Year	Don
Zach Cunningham	ILB	2017 (Hou)	Racey McMath	WR	2021	B.J.
Derrick Henry	RB	2016	Chris Jackson	DB	2020	Dyla
Jackrabbit Jenkins	CB	2012 (StL)	Ryan Izzo	TE	2018 (NE)	Anth
Rodger Saffold III	G	2010 (StL)	Logan Woodside	QB	2018 (Cin)	Cor
			Geoff Swaim	TE	2015 (Dal)	Gre
ROUND 3	_					Trev
Player	Pos.	Year				Matt
Elijah Molden	CB	2021				Sam
Monty Rice (IR)	ILB	2021				Mar
Darrynton Evans (IR)	RB	2020				Kyle
Nate Davis	OL	2019				Che
D'Onta Foreman	RB	2017 (Hou)				Nick
Kevin Byard	S	2016				Ken
						Den
ROUND 4	Dec	Veee				Mor
Player	Pos.	Year				Bret
Dez Fitzpatrick	WR	2021				1
Rashad Weaver (IR)	OLB	2021				As c
Amani Hooker	S C	2019 2012 (Haw)				
Ben Jones	C	2012 (Hou)				

ROUND 5				
Player	Pos.	Year		
Larrell Murchison	DL	2020		
Dane Cruikshank	DB	2018		
Jayon Brown	LB	2017		
MyCole Pruitt (IR)	TE	2015 (Min)		
Randy Bullock	K	2012 (Hou)		
Buster Skrine	CB	2011 (Cle)		
ROUND 6				
Player	Pos.	Year		
David Long Jr.	LB	2019		
David Quessenberry	OL	2013 (Hou)		
ROUND 7				
Player	Pos.	Year		
Racey McMath	WR	2021		
Chris Jackson	DB	2020		
Ryan Izzo	TE	2018 (NE)		
Logan Woodside	QB	2018 (Cin)		
Geoff Swaim	TE	2015 (Dal)		
		( )		

UNDRAFTED		
Player	Pos.	Year
Tory Carter (IR)	FB	2021
Naquan Jones	DT	2021
Briley Moore (IR)	TE	2021
Aaron Brewer	G/C	2020
Tommy Hudson (IR)	TE	2020
Brandon Kemp (IR)	Т	2020
Teair Tart	DT	2020
Nick Westbrook-Ikhine	WR	2020
Khari Blasingame	FB	2019 (Min)
Derick Roberson	OLB	2019
Kevin Strong	DE	2019 (Det)
Ola Adeniyi	OLB	2018 (Pit)
Cameron Batson (IR)	WR	2018
Dontrell Hilliard	RB	2018 (Cle)
B.J. Bello (IR)	ILB	2017 (Cle)
Dylan Cole	ILB	2017 (Hou)
Anthony Firkser	TE	2017 (NYJ)
Corey Levin	C/G	2017
Greg Mabin (R/COVID-19)	CB	2017 (TB)
Trevon Coley (IR)	DT	2016 (Bal)
Matthias Farley	S	2016 (Ari)
Sam Ficken (IR)	K	2016 (Jax)
Marcus Johnson (IR)	WR	2016 (Phi)
Kyle Peko	DT	2016 (Den)
Chester Rogers	WR	2016 (Ind)
Nick Dzubnar	ILB	2015 (SD)
Kendall Lamm	Т	2015 (Hou)
Denico Autry	DL	2014 (Oak)
Morgan Cox	LS	2010 (Bal)
Brett Kern	Р	2008 (Den)
As of Jan. 22, 2022		

ΤE Т

СВ WR WR СВ OL LB

OLB

FB DT

ΤE

<b>EAR</b>	DRAFTEES (19)	FREE AGENTS (29)	TRADES/WAIVERS (5)		
2021	OL Dillon Radunz (2) CB Elijah Molden (3b) WR Dez Fitzpatrick (4a) WR Racey McMath (6a)	DLDenico Autry (UFA-IND)LSMorgan Cox (UFA-BAL)OLBBud Dupree (UFA-PIT)CBJackrabbit Jenkins (FA)TKendall Lamm (UFA-CLE)OLBOla Adeniyi (FA)SMatthias Farley (UFA-NYJ)DTNaquan Jones (FA)KRandy Bullock (FA)RBD'Onta Foreman (FA)LBDylan Cole (FA)RBDontrell Hilliard (FA)DEKevin Strong (FA)CBBuster Skrine (FA)TERyan Izzo (FA)	WR Julio Jones (T-ATL) C/G Corey Levin (W-NYJ) LB Zach Cunningham (W-HOU)		
2020	CB Kristian Fulton (2) DL Larrell Murchison (5) CB Chris Jackson (7b)	LB Nick Dzubnar (UFA-LAC) G/C Aaron Brewer (FA) DT Teair Tart (FA) WR Nick Westbrook-Ikhine (FA) TE Geoff Swaim (FA) WR Chester Rogers (FA)			
2019	DTJeffery Simmons (1)WRA.J. Brown (2)GNate Davis (3)SAmani Hooker (4)LBDavid Long Jr. (6)	G Rodger Saffold III (UFA-LAR) QB Logan Woodside (FA) OLB Derick Roberson (FA) FB Khari Blasingame (FA)	QB Ryan Tannehill (T-MIA)		
2018	LB Rashaan Evans (1) OLB Harold Landry III (2) DB Dane Cruikshank (5)	TE Anthony Firkser (FA) OL David Quessenberry (FA)			
2017	LB Jayon Brown (5)				
2016	RB Derrick Henry (2c) S Kevin Byard (3)	C Ben Jones (UFA-HOU)			
2014	T Taylor Lewan (1)				

Reserve/Injured: WR Cameron Batson (FA-2018), LB B.J. Bello (FA-2021), FB Tory Carter (FA-2021), DT Trevon Coley (FA-2021), RB Darrynton Evans (D3-2020), CB Caleb Farley (D1-2021), K Sam Ficken (W-2021), TE Tommy Hudson (FA-2020), WR Marcus Johnson (FA-2020), T Brandon Kemp (FA-2020), TE Briley Moore (FA-2021), TE MyCole Pruitt (FA-2021), LB Monty Rice (D3-2021), OLB Rashad Weaver (D4b-2021)

Reserve/COVID-19: CB Greg Mabin (FA-2021)

As of Jan. 22, 2022

# **TENNESSEE TITANS POSITIONAL ROSTER - OFFENSE**

QUA	RTERBACKS (2)								
17	Tannehill, Ryan	QB	6-4	217	7/27/88	10	Texas A&M	Big Spring, Texas	T (MIA)-'19
5	Woodside, Logan	QB	6-1	213	1/27/95	2	Toledo	Frankfort, Ky.	FA-'19
	NING BACKS (4)								
45	Blasingame, Khari	FB	6-0	233	7/1/96	3	Vanderbilt	New Market, Ala.	FA-'19
7	Foreman, D'Onta	RB	6-1	236	4/24/96	4	Texas	Texas City, Texas	FA-'21
22	Henry, Derrick	RB	6-3	247	1/4/94	6	Alabama	Yulee, Fla.	D2c-'16
40	Hilliard, Dontrell	RB	5-11	202	2/26/95	4	Tulane	Baton Rouge, La.	FA-'21
WID	E RECEIVERS (6)								
11	Brown, A.J.	WR	6-1	226	6/30/97	3	Mississippi	Starkville, Miss.	D2-'19
10	Fitzpatrick, Dez	WR	6-2	208	12/17/97	R	Louisville	Farmington Hills, Mich.	D4a-'21
2	Jones, Julio	WR	6-3	200	2/8/89	11	Alabama	Foley, Ala.	T (ATL)-'21
2 81	McMath, Racey	WR	6-3	217	6/14/99	R	Louisiana State	New Orleans, La.	D6a-'21
80	Rogers, Chester	WR	6-0	184	1/12/94	5	Grambling State	Huntsville, Ala.	FA-'20
15	Westbrook-Ikhine, Nick		6-2	211	3/21/97	2	Indiana	Lake Mary, Fla.	FA-'20
15	Westbrook-Infillite, Nick	VVIX	0-2	211	5/21/97	2	Indiana	Lake Mary, Tia.	17-20
TIGH	IT ENDS (3)								
86	Firkser, Anthony	TE	6-2	246	2/19/95	4	Harvard	Manalapan, N.J.	FA-'18
83	Izzo, Ryan	TE	6-5	255	12/21/95	4	Florida State	Highland Lakes, N.J.	FA-'21
87	Swaim, Geoff	TE	6-4	260	9/16/93	7	Texas	Chico, Calif.	FA-'20
	<u>TERS (2)</u>								
60	Jones, Ben	С	6-3	308	7/2/89	10	Georgia	Brent, Ala.	UFA (HOU)-'16
61	Levin, Corey	C/G	6-4	307	8/12/94	3	Chattanooga	Dacula, Ga.	FA-'21
GUA	<u>RDS (3)</u>								
62	Brewer, Aaron	G/C	6-1	295	10/28/97	2	Texas State	Dallas, Texas	FA-'20
62 64	Davis, Nate	G	6-3	295 316	9/23/96	2	Charlotte	Ashburn, Va.	D3-'19
76	Saffold III, Rodger	G	6-5	325	6/6/88	12	Indiana	Bedford, Ohio	UFA (LAR)-'19
70	Saliolu III, Rougel	9	0-5	525	0/0/00	12	IIIulalla	Bediora, Offic	01A (LAIX)- 19
TACI	KLES (4)								
71	Lamm, Kendall	Т	6-5	310	6/5/92	7	Appalachian State	Matthews, N.C.	UFA (CLE)-'21
77	Lewan, Taylor	Т	6-7	309	7/22/91	8	Michigan	Cave Creek, Ariz.	D1-'14
72	Quessenberry, David	OL	6-5	310	8/24/90	3	San Jose State	La Jolla, Calif.	FA-'18
75	Radunz, Dillon	OL	6-6	301	3/28/98	R	North Dakota State	Becker, Minn.	D2-'21
	<u>G SNAPPER (1)</u>						_	• ··· ··· -	
46	Cox, Morgan	LS	6-4	233	4/26/86	12	Tennessee	Collierville, Tenn.	UFA (BAL)-'21
	CEKICKERS (1)								
14	Bullock, Randy	К	5-9	210	12/16/89	10	Texas A&M	Klein, Texas	FA-'21
14	Dullock, INdiluy	iX.	5-9	210	12/10/09	10	ICAS MOIN	NGIII, ICAOS	171-21

Reserve/Injured (Offense): WR Cameron Batson, FB Tory Carter, RB Darrynton Evans, K Sam Ficken, TE Tommy Hudson, WR Marcus Johnson, T Brandon Kemp, TE Briley Moore, TE MyCole Pruitt

As of Jan. 22, 2022

2021 RECAP

DRAFT

**TEAM NOTES** 

PLAYER NOTES

2021 RECAP

DRAFT

TEAM NOTES

PLAYER NOTES

# **TENNESSEE TITANS POSITIONAL ROSTER - DEFENSE**

D	EFENSIVE LINEMEN (7)								
96	6 Autry, Denico	DL	6-5	285	7/15/90	8	Mississippi State	Albemarle, N.C.	UFA (IND)-'21
90	) Jones, Naquan	DT	6-3	313	2/5/98	R	Michigan State	Evanston, III.	FA-'21
91	Murchison, Larrell	DL	6-2	297	4/24/97	2	North Carolina State	Elizabethtown, N.C.	D5-'20
95	5 Peko, Kyle	DT	6-1	305	7/23/93	3	Oregon State	La Habra, Calif.	FA-'21
98	8 Simmons, Jeffery	DL	6-4	305	7/28/97	3	Mississippi State	Macon, Miss.	D1-'19
97	' Strong, Kevin	DE	6-4	295	8/5/96	3	Texas-San Antonio	Cleveland, Texas	FA-'21
93	B Tart, Teair	DT	6-2	304	2/28/97	2	Florida International	Philadelphia, Pa.	FA-'20
LI	NEBACKERS (10)								
92	2 Adeniyi, Ola	OLB	6-1	248	9/12/97	4	Toledo	Fort Bend County, Texas	FA-'21
55	<b>3</b>	LB	6-0	226	2/26/95	5	UCLA	Long Beach, Calif.	D5-'17
53		LB	6-0	237	5/19/94	5	Missouri State	Springfield, Mo.	FA-'21
41	-	LB	6-3	238	12/12/94	5	Vanderbilt	Pinson, Ala.	W (HOU)-'21
48	B Dupree, Bud	OLB	6-4	269	2/12/93	7	Kentucky	Irwinton, Ga.	UFA (PIT)-'21
49	Dzubnar, Nick	LB	6-1	240	8/15/91	7	Cal Poly - San Luis Obispo	Mission Viejo, Calif.	UFA (LAC)-'20
54	Evans, Rashaan	LB	6-2	232	11/8/95	4	Alabama	Auburn, Ala.	D1-'18
58	B Landry III, Harold	OLB	6-2	252	6/5/96	4	Boston College	Spring Lake, N.C.	D2-'18
51	Long Jr., David	LB	5-11	227	10/12/96	3	West Virginia	Cincinnati, Ohio	D6-'19
50	Roberson, Derick	OLB	6-3	250	11/15/95	3	Sam Houston State	San Antonio, Texas	FA-'19
<u>C(</u>	ORNERBACKS (5)								
26	6 Fulton, Kristian	CB	5-11	197	9/3/98	2	Louisiana State	New Orleans, La.	D2-'20
35	Jackson, Chris	DB	5-10	193	4/13/98	2	Marshall	Tallahassee, Fla.	D7b-'20
20	) Jenkins, Jackrabbit	CB	5-10	190	10/29/88	10	North Alabama	Pahokee, Fla.	FA-'21
24	Molden, Elijah	CB	5-10	192	1/30/99	R	Washington	West Linn, Ore.	D3b-'21
38	3 Skrine, Buster	CB	5-9	187	4/26/89	11	Chattanooga	Woodstock, Ga.	FA-'21
<u>s/</u>	AFETIES (4)								
31	Byard, Kevin	S	5-11	212	8/17/93	6	Middle Tennessee State	Lithonia, Ga.	D3-'16
29	-	DB	6-1	209	4/27/95	4	Arizona	Chino Hills, Calif.	D5-'18
21	Farley, Matthias	S	5-11	209	7/15/92	6	Notre Dame	Charlotte, N.C.	UFA (NYJ)-'21
37		S	5-11	210	6/14/98	3	Iowa	Minneapolis, Minn.	D4-'19
PL	JNTERS (1)								
6	Kern, Brett	Р	6-2	214	2/17/86	14	Toledo	Grand Island, N.Y.	W (DEN)-'09
	,		-					,	

Reserve/Injured (Defense): LB B.J. Bello, DT Trevon Coley, CB Caleb Farley, LB Monty Rice, OLB Rashad Weaver

Reserve/COVID-19: CB Greg Mabin

As of Jan. 22, 2022

2021 RECAP

DRAFT

**TEAM NOTES** 

PLAYER NOTES

STATISTICS

ROSTERS

							LPHABETICAL R		
<b>)</b> .	NAME Adapivi Ola	POS.	HT.	WT.	BIRTHDATE	EXP.	COLLEGE	HOMETOWN	ACQUIRED
2 6	Adeniyi, Ola Autry, Denico	OLB DL	6-1 6-5	248 285	9/12/97 7/15/90	4 8	Toledo Mississippi State	Fort Bend County, Texas Albemarle, N.C.	FA-'21 UFA (IND)-'21
5	Blasingame, Khari	FB	6-0	205	7/1/96	о 3	Vanderbilt	New Market, Ala.	FA-'19
2	Brewer, Aaron	G/C	6-1	233	10/28/97	2	Texas State	Dallas, Texas	FA-19 FA-'20
1	Brown, A.J.	WR	6-1	235	6/30/97	3	Mississippi	Starkville, Miss.	D2-'19
5	Brown, Jayon	LB	6-0	226	2/26/95	5	UCLA	Long Beach, Calif.	D5-'17
4	Bullock, Randy	ĸ	5-9	210	12/16/89	10	Texas A&M	Klein, Texas	FA-'21
31	Byard, Kevin	S	5-11	212	8/17/93	6	Middle Tennessee State	Lithonia, Ga.	D3-'16
53	Cole, Dylan	LB	6-0	237	5/19/94	5	Missouri State	Springfield, Mo.	FA-'21
6	Cox, Morgan	LS	6-4	233	4/26/86	12	Tennessee	Collierville, Tenn.	UFA (BAL)-'21
29	Cruikshank, Dane	DB	6-1	209	4/27/95	4	Arizona	Chino Hills, Calif.	D5-'18
1	Cunningham, Zach	LB	6-3	238	12/12/94	5	Vanderbilt	Pinson, Ala.	W (HOU)-'21
64	Davis, Nate	G	6-3	316	9/23/96	3	Charlotte	Ashburn, Va.	D3-'19
8	Dupree, Bud	OLB	6-4	269	2/12/93	7	Kentucky	Irwinton, Ga.	UFA (PIT)-'21
9	Dzubnar, Nick	LB	6-1	240	8/15/91	7	Cal Poly - San Luis Obispo	Mission Viejo, Calif.	UFA (LAĆ)-'20
54	Evans, Rashaan	LB	6-2	232	11/8/95	4	Alabama	Auburn, Ala.	D1-'18
21	Farley, Matthias	S	5-11	209	7/15/92	6	Notre Dame	Charlotte, N.C.	UFA (NYJ)-'21
6	Firkser, Anthony	TE	6-2	246	2/19/95	4	Harvard	Manalapan, N.J.	FA-'18
0	Fitzpatrick, Dez	WR	6-2	208	12/17/97	R	Louisville	Farmington Hills, Mich.	D4a-'21
,	Foreman, D'Onta	RB	6-1	236	4/24/96	4	Texas	Texas City, Texas	FA-'21
26	Fulton, Kristian	CB	5-11	197	9/3/98	2	Louisiana State	New Orleans, La.	D2-'20
22	Henry, Derrick	RB	6-3	247	1/4/94	6	Alabama	Yulee, Fla.	D2c-'16
0	Hilliard, Dontrell	RB	5-11	202	2/26/95	4	Tulane	Baton Rouge, La.	FA-'21
37	Hooker, Amani	S	5-11	210	6/14/98	3	lowa	Minneapolis, Minn.	D4-'19
33	Izzo, Ryan	TE	6-5	255	12/21/95	4	Florida State	Highland Lakes, N.J.	FA-'21
15	Jackson, Chris	DB	5-10	193	4/13/98	2	Marshall	Tallahassee, Fla.	D7b-'20
20	Jenkins, Jackrabbit	CB	5-10	190	10/29/88	10	North Alabama	Pahokee, Fla.	FA-'21
60	Jones, Ben	C	6-3	308	7/2/89	10	Georgia	Brent, Ala.	UFA (HOU)-'16
2	Jones, Julio	WR	6-3	220	2/8/89	11	Alabama	Foley, Ala.	T (ATL)-'21
0	Jones, Naquan	DT	6-3	313	2/5/98	R	Michigan State	Evanston, III.	FA-'21
5	Kern, Brett	P	6-2	214	2/17/86	14	Toledo	Grand Island, N.Y.	W (DEN)-'09
'1	Lamm, Kendall	Т	6-5	310	6/5/92	7	Appalachian State	Matthews, N.C.	UFA (CLE)-'21
8	Landry III, Harold	OLB	6-2	252	6/5/96	4	Boston College	Spring Lake, N.C.	D2-'18
51	Levin, Corey	C/G	6-4	307	8/12/94	3	Chattanooga	Dacula, Ga.	FA-'21
7	Lewan, Taylor	Т	6-7	309	7/22/91	8	Michigan	Cave Creek, Ariz.	D1-'14
i1	Long Jr., David	LB	5-11	227	10/12/96	3	West Virginia	Cincinnati, Ohio	D6-'19
31	McMath, Racey	WR	6-3	217	6/14/99	R	Louisiana State	New Orleans, La.	D6a-'21
4	Molden, Elijah	CB	5-10	192	1/30/99	R	Washington	West Linn, Ore.	D3b-'21
)1	Murchison, Larrell	DL	6-2	297	4/24/97	2	North Carolina State	Elizabethtown, N.C.	D5-'20
95	Peko, Kyle	DT	6-1	305	7/23/93	3	Oregon State	La Habra, Calif.	FA-'21
'2	Quessenberry, David	OL	6-5	310	8/24/90	3	San Jose State	La Jolla, Calif.	FA-'18
'5	Radunz, Dillon	OL	6-6	301	3/28/98	R	North Dakota State	Becker, Minn.	D2-'21
50	Roberson, Derick	OLB	6-3	250	11/15/95	3	Sam Houston State	San Antonio, Texas	FA-'19
80	Rogers, Chester	WR	6-0	184	1/12/94	5	Grambling State	Huntsville, Ala.	FA-'20
6	Saffold III, Rodger	G	6-5	325	6/6/88	12	Indiana	Bedford, Ohio	UFA (LAR)-'19
8	Simmons, Jeffery	DT	6-4	305	7/28/97	3	Mississippi State	Macon, Miss.	D1-'19
8	Skrine, Buster	CB	5-9	187	4/26/89	11	Chattanooga	Woodstock, Ga.	FA-'21
97	Strong, Kevin	DE	6-4	295	8/5/96	3	Texas-San Antonio	Cleveland, Texas	FA-'21
37	Swaim, Geoff	TE	6-4	260	9/16/93	7	Texas	Chico, Calif.	FA-'20
7	Tannehill, Ryan	QB	6-4	217	7/27/88	10	Texas A&M	Big Spring, Texas	T (MIA)-'19
)3	Tart, Teair	DT	6-2	304	2/28/97	2	Florida International	Philadelphia, Pa.	FA-'20
5	Westbrook-Ikhine, Nick	WR	6-2	211	3/21/97	2	Indiana	Lake Mary, Fla.	FA-'20
,	Woodside, Logan	QB	6-1	213	1/27/95	2	Toledo	Frankfort, Ky.	FA-'19
	CTICE SQUAD (16):							-	
4	Bledsoe, Amani	DE	6-4	280	2/6/98	2	Oklahoma	Lawrence, Kan.	FA-'21
6	Boddy-Calhoun, Briean	CB	5-9	193	1/21/93	4	Minnesota	Wilmington, Del.	FA-'21
9	DiLauro, Christian	Т	6-6	300	11/11/94	1	Illinois	Uniontown, Ohio	FA-'21
34	Fort, Austin	TE	6-4	244	5/14/95	3	Wyoming	Gillette, Wyo.	FA-'21
6	Gray, Derwin	OL	6-4	320	5/10/95	2	Maryland	Washington, D.C.	FA-'21
'8	Hand, Da'Shawn	DE	6-3	297	11/14/95	4	Alabama	Woodbridge, Va.	FA-'21
3	Hogan, Kevin	QB	6-3	218	10/20/92	4	Stanford	McLean, Va.	FA-'21
6	Hollister, Cody	WR	6-4	216	11/18/93	3	Arkansas	Bend, Ore.	FA-'19
3	Jones, Chris	CB	6-0	200	8/13/95	3	Nebraska	Jacksonville, Fla.	FA-'21
2	Jones, Joe	LB	6-0	240	2/21/94	5	Northwestern	Plano, III.	FA-'21
2	Kinsey, Mason	WR	5-10	198	8/29/98	1	Berry College	Demorest, Ga.	FA-'21
8	McNichols, Jeremy	RB	5-9	205	12/26/95	2	Boise State	Santa Margarita, Calif.	FA-'20
2	Munyer, Daniel	С	6-1	305	3/4/92	4	Colorado	Harbor City, Calif.	FA-'19
0	Roos, Jordan	G	6-3	302	7/6/93	3	Purdue	Celina, Texas	FA-'21
59	Skipper, Tuzar	OLB	6-3	246	6/5/95	2	Toledo	Norwich, Conn.	FA-'20
3	Wilkins, Jordan	RB	6-1	212	7/18/94	4	Mississippi	Cordova, Tenn.	FA-'21
	ERVE/COVID-19 (1):								
80	Mabin, Greg	CB	6-2	200	6/25/94	5	lowa	Fort Lauderdale, Fla.	FA-'21
	ERVE/INJURED (14):								
3	Batson, Cameron * (10/19)	WR	5-8	175	12/20/95	4	Texas Tech	Oklahoma City, Okla.	FA-'18
3	Bello, B.J. (8/15)	LB	6-3	229	10/31/94	4	Illinois State	New Lenox, III.	FA-'21
4	Carter, Tory * (12/18)	FB	6-0	229	3/16/99	R	Louisiana State	Valdosta, Ga.	FA-'21
	Coley, Trevon (8/17)	DT	6-1	300	7/13/94	5	Florida Atlantic	Miramar, Fla.	FA-'21
32	Evans, Darrynton (10/29)	RB	5-10	203	7/9/98	2	Appalachian State	Oak Hill, Fla.	D3-'20
}	Farley, Caleb * (10/19)	CB	6-2	197	11/2/98	R	Virginia Tech	Maiden, N.C.	D3-20 D1-'21
) 	Ficken, Sam * (9/11)	K	6-1	197	12/14/92	3	Penn State	Valparaiso, Ind.	W (NYJ)-'21
9 19		TE	6-3	255	2/22/97	3 1	Arizona State		FA-'20
	Hudson, Tommy (12/11)					-		San Jose, Calif.	
8	Johnson, Marcus (11/23)	WR	6-1	207	8/5/94	4	Texas	Clear Springs, Texas	FA-'20
6	Kemp, Brandon (7/31)	T	6-6	317	1/18/97	1	Valdosta State	Atlanta, Ga.	FA-'20
9	Moore, Briley (8/1)	TE	6-4	240	1/13/98	R	Kansas State	Blue Springs, Mo.	FA-'21
5	Pruitt, MyCole * (1/3)	TE	6-2	245	3/24/92	6	Southern Illinois	South Bend, Ind.	FA-'18
6	Rice, Monty * (11/30)	LB	6-0	233	1/8/99	R	Georgia	Huntsville, Ala.	D3a-'21
	Maguer Dechad * (0/20)	OLB	6-4	259	11/10/97	R	Pittsburgh	Fort Lauderdale, Fla.	D4b-'21
9	Weaver, Rashad * (9/28) CTICE SQUAD RESERVE/IN.								

Active Roster Count: 53

HEAD COACH: MIKE VRABEL

As of Jan. 22, 2022

ASSISTANT COACHES: SHARE BOWEN (defensive coordinator), TODD DOWNING (offensive coordinator), CRAIG AUKERMAN (special teams), BRIAN BELL (strength and conditioning assistant), SCOTT BOOKER (safeties), KEITH CARTER (offensive line), RYAN CROW (outside linebackers), TONY DEWS (running backs), MATT EDWARDS (assistant special teams), ERIK FRAZIER (offensive skill assistant), MONDRAY GEE (strength and conditioning assistant), JIM HASLETT (inside linebackers), JASON HOUGHTALING (offensive line assistant), ZAK KUHR (inside linebackers assistant), ANTHONY MIDGET (secondary), ROB MOORE (wide receivers), PAT O'HARA (quarterbacks), FRANK PIRAINO (strength and conditioning), JIM SCHWARTZ (senior defensive assistant), LIKE STECKEL (tight ends), JOHN STREICHER (coordinator of football development), MIKE SULLIVAN (assistant offensive line), KENECHI UDEZE (defensive line assistant), TERRELL WILLIAMS (defensive line)

() - date placed on IR

\* - Eligible to Return From Reserve/Injured

**TENNESSEE TITANS NUMERICAL ROSTER** 

2021 RECAP

DRAFT

		200	1.175	14/7	105	EVP			
<u>NO.</u> 2	NAME Julio Jones	POS. WR	HT. 6-3	220	32	EXP. 11	COLLEGE Alabama	HOMETOWN Foley, Ala.	ACQUIRED T (ATL)-'21
2 5	Logan Woodside	QB	6-1	220	26	2	Toledo	Frankfort, Ky.	FA-'19
6	Brett Kern	P	6-2	213	35	2 14	Toledo	Grand Island, N.Y.	W (DEN)-'09
7	D'Onta Foreman	RB	6-1	236	25	4	Texas	Texas City, Texas	FA-'21
10	Dez Fitzpatrick	WR	6-2	208	24	R	Louisville	Farmington Hills, Mich.	D4a-'21
11	A.J. Brown	WR	6-1	226	24	3	Mississippi	Starkville, Miss.	D2-'19
14	Randy Bullock	К	5-9	210	32	10	Texas A&M	Klein, Texas	FA-'21
15	Nick Westbrook-Ikhine	WR	6-2	211	24	2	Indiana	Lake Mary, Fla.	FA-'20
17	Ryan Tannehill	QB	6-4	217	33	10	Texas A&M	Big Spring, Texas	T (MIA)-'19
20	Jackrabbit Jenkins	CB	5-10	190	33	10	North Alabama	Pahokee, Fla.	FA-'21
21	Matthias Farley	S	5-11	209	29	6	Notre Dame	Charlotte, N.C.	UFA (NYJ)-'21
22	Derrick Henry	RB	6-3	247	28	6	Alabama	Yulee, Fla.	D2c-'16
24	Elijah Molden	CB	5-10	192	22	R	Washington	West Linn, Ore.	D3b-'21
	Kristian Fulton	CB	5-11	197	23	2	Louisiana State	New Orleans, La.	D2-'20
29	Dane Cruikshank	DB	6-1	209	26	4	Arizona	Chino Hills, Calif.	D5-'18
31	Kevin Byard	S	5-11	212	28	6	Middle Tennessee State	Lithonia, Ga.	D3-'16
35	Chris Jackson	DB	5-10	193	23	2	Marshall	Tallahassee, Fla.	D7b-'20
37	Amani Hooker	S	5-11	210	23	3	lowa	Minneapolis, Minn.	D4-'19
38	Buster Skrine	CB RB	5-9	187	32	11	Chattanooga	Woodstock, Ga.	FA-'21
40	Dontrell Hilliard	LB	5-11	202	26 27	<u>4</u> 5	Tulane Vanderbilt	Baton Rouge, La.	FA-'21
41	Zach Cunningham	FB	6-3 6-0	238	27 25	5 3	Vanderbilt	Pinson, Ala. New Market, Ala.	W (HOU)-'21 FA-'19
	Khari Blasingame Morgan Cox	LS	6-0 6-4	233	25 35	3 12	Tennessee	Collierville, Tenn.	UFA (BAL)-'21
40	Bud Dupree	OLB	6-4 6-4	269	28	7	Kentucky	Irwinton, Ga.	UFA (BAL)-21 UFA (PIT)-'21
	Nick Dzubnar	LB	6-1	209	30	7	Cal Poly - San Luis Obispo	Mission Viejo, Calif.	UFA (LAC)-'20
50	Derick Roberson	OLB	6-3	250	26	3	Sam Houston State	San Antonio, Texas	FA-'19
51	David Long Jr.	LB	5-11	230	25	3	West Virginia	Cincinnati, Ohio	D6-'19
	Dylan Cole	LB	6-0	237	27	5	Missouri State	Springfield, Mo.	FA-'21
54	Rashaan Evans	LB	6-2	232	26	4	Alabama	Auburn, Ala.	D1-'18
55	Jayon Brown	LB	6-0	226	26	5	UCLA	Long Beach, Calif.	D5-'17
58	Harold Landry III	OLB	6-2	252	25	4	Boston College	Spring Lake, N.C.	D2-'18
60	Ben Jones	C	6-3	308	32	10	Georgia	Brent, Ala.	UFA (HOU)-'16
61	Corey Levin	C/G	6-4	307	27	3	Chattanooga	Dacula, Ga.	FA-'21
	Aaron Brewer	G/C	6-1	295	24	2	Texas State	Dallas, Texas	FA-'20
64	Nate Davis	G	6-3	316	25	3	Charlotte	Ashburn, Va.	D3-'19
71	Kendall Lamm	Т	6-5	310	29	7	Appalachian State	Matthews, N.C.	UFA (CLE)-'21
72	David Quessenberry	OL	6-5	305	31	3	San Jose State	La Jolla, Calif.	FA-'18
75	Dillon Radunz	OL	6-6	301	23	R	North Dakota State	Becker, Minn.	D2-'21
76	Rodger Saffold III	G	6-5	325	33	12	Indiana	Bedford, Ohio	UFA (LAR)-'19
77	Taylor Lewan	Т	6-7	309	30	8	Michigan	Cave Creek, Ariz.	D1-'14
80	Chester Rogers	WR	6-0	184	28	5	Grambling State	Huntsville, Ala.	FA-'20
81	Racey McMath	WR	6-3	217	22	R	Louisiana State	New Orleans, La.	D6a-'21
83	Ryan Izzo	TE	6-5	255	26	4	Florida State	Highland Lakes, N.J.	FA-'21
	Anthony Firkser	TE	6-2	246	26	4	Harvard	Manalapan, N.J.	FA-'18
87	Geoff Swaim	TE	6-4	260	28	7	Texas	Chico, Calif.	FA-'20
90	Naquan Jones	DT	6-3	313	23	R	Michigan State	Evanston, III.	FA-'21
91	Larrell Murchison	DL	6-2	297	24	2	North Carolina State	Elizabethtown, N.C.	D5-'20
92	Ola Adeniyi	OLB DT	6-1	248	24	4	Toledo	Fort Bend County, Texas	FA-'21
93 95	Teair Tart Kyle Peko	DT	6-2 6-1	304 305	24 28	2 3	Florida International Oregon State	Philadelphia, Pa. La Habra, Calif.	FA-'20 FA-'21
95 96	Denico Autry	DL	6-5	285	31	8	Mississippi State	Albemarle, N.C.	UFA (IND)-'21
90 97	Kevin Strong	DE	6-4	205	25	3	Texas-San Antonio	Cleveland, Texas	FA-'21
98	Jeffery Simmons	DT	6-4	305	24	3	Mississippi State	Macon, Miss.	D1-'19
	TICE SQUAD (16):		0-4	505	24	5	Mississippi Otate	Macon, Miss.	B1-13
8	Kevin Hogan	QB	6-3	218	29	4	Stanford	McLean, Va.	FA-'21
	Mason Kinsey	ŴŔ	5-10	198	23	1	Berry College	Demorest, Ga.	FA-'21
16	Cody Hollister	WR	6-4	216	28	3	Arkansas	Bend, Ore.	FA-'19
23	Chris Jones	CB	6-0	200	26	3	Nebraska	Jacksonville, Fla.	FA-'21
28	Jeremy McNichols	RB	5-9	205	26	2	Boise State	Santa Margarita, Calif.	FA-'20
33	Jordan Wilkins	RB	6-1	212	27	4	Mississippi	Cordova, Tenn.	FA-'21
36	Briean Boddy-Calhoun	СВ	5-9	193	29	4	Minnesota	Wilmington, Del.	FA-'21
42	Joe Jones	LB	6-0	240	27	5	Northwestern	Plano, III.	FA-'21
52	Daniel Munyer	С	6-1	305	29	4	Colorado	Harbor City, Calif.	FA-'19
59	Tuzar Skipper	OLB	6-3	246	26	2	Toledo	Norwich, Conn.	FA-'20
66	Derwin Gray	OL	6-4	320	26	2	Maryland	Washington, D.C.	FA-'21
69	Christian DiLauro	Т	6-6	300	27	1	Illinois	Uniontown, Ohio	FA-'21
70	Jordan Roos	G	6-3	302	28	3	Purdue	Celina, Texas	FA-'21
78	Da'Shawn Hand	DE	6-3	297	26	4	Alabama	Woodbridge, Va.	FA-'21
84	Austin Fort	TE	6-4	244	26	3	Wyoming	Gillette, Wyo.	FA-'21
94	Amani Bledsoe	DE	6-4	280	23	2	Oklahoma	Lawrence, Kan.	FA-'21
	RVE/COVID-19 (1):	CB	6.2	200	27	F	lowa	Fort Lauderdala Ela	EA 121
30 DESE	Greg Mabin RVE/INJURED (14):	CB	6-2	200	27	5	Iowa	Fort Lauderdale, Fla.	FA-'21
3	Caleb Farley * (10/19)	СВ	6-2	197	23	R	Virginia Tech	Maiden, N.C.	D1-'21
3 4	Sam Ficken * (9/11)	К	6-2 6-1	197	23 29	3	Penn State	Valparaiso, Ind.	W (NYJ)-'21
4 13	Cameron Batson * (10/19)		5-8	192	29 26	3 4	Texas Tech	Oklahoma City, Okla.	FA-'18
	Darrynton Evans (10/29)	RB	5-0 5-10	203	20	2	Appalachian State	Oak Hill. Fla.	D3-'20
44	Tory Carter * (12/18)	FB	6-0	203	22	R	Louisiana State	Valdosta, Ga.	FA-'21
49	Briley Moore (8/1)	TE	6-4	240	24	R	Kansas State	Blue Springs, Mo.	FA-'21
53	B.J. Bello (8/15)	LB	6-3	229	27	4	Illinois State	New Lenox, III.	FA-'21
56	Monty Rice * (11/30)	LB	6-0	233	23	R	Georgia	Huntsville, Ala.	D3a-'21
66	Brandon Kemp (7/31)	T	6-6	317	25	1	Valdosta State	Atlanta, Ga.	FA-'20
85	MyCole Pruitt * (1/3)	TE	6-2	245	29	6	Southern Illinois	South Bend, Ind.	FA-'21
88	Marcus Johnson (11/23)	WR	6-1	207	27	5	Texas	Clear Springs, Texas	FA-'20
89	Tommy Hudson (12/11)	TE	6-3	255	24	1	Arizona State	San Jose, Calif.	FA-'20
97	Trevon Coley (8/17)	DT	6-1	300	27	5	Florida Atlantic	Miramar, Fla.	FA-'21
99	Rashad Weaver * (9/28)	OLB	6-4	259	24	R	Pittsburgh	Fort Lauderdale, Fla.	D4b-'21
	TICE SQUAD RESERVE/IN								
25	Jamal Carter * (12/8)	S	6-1	215	27	4	Miami (Fla.)	Naranja, Fla.	FA-'21

As of Jan. 22, 2022

Active Roster Count: 53

HEAD COACH: MIKE VRABEL ASSISTANT COACHES: SHANE BOWEN (defensive coordinator), TODD DOWNING (offensive coordinator), CRAIG AUKERMAN (special teams), BRIAN BELL (strength and conditioning assistant), SCOTT BOOKER (safeties), KEITH CARTER (offensive line), RYAN CROW (outside linebackers), TONY DEWS (running backs), MATT EDWARDS (assistant special teams), ERIK FRAZIER (offensive skill assistant), MONDRAY GEE (strength and conditioning assistant), JIM HASLETT (inside linebackers), JASON HOUGHTALING (offensive line assistant), ZAK KUHR (inside linebackers), JACN HOUGHTALING (strength and conditioning), JIM SCHWARTZ (senior defensive assistant), LUKE STECKEL (tight ends), JOHN STREICHER (coordinator of football development), MIKE SULLIVAN (assistant offensive line), KENECHI UDEZE (defensive line assistant), TERRELL WILLIAMS (defensive line)

() - date placed on IR

HOW ACQUIRED KEY: FA (free agent), UFA (unrestricted free agent), RFA (restricted free agent), D (draft pick), W (waivers), T (trade)

\* - Eligible to Return From Reserve/Injured